2009-10 BASKETBALL

CAROLINA










TABLE OF CONTENTS

GENERAL INFORMATION

Table of Contents	1
2009-10 Schedule	2
2009-10 Roster	3
2009-10 Season Preview	4-6

PLAYER PROFILES

Marc Campbell	7
Marcus Ginyard	8-12
Deon Thompson	13-17
Will Graves	18-19
Ed Davis	20-22
Larry Drew II	23-24
Justin Watts	25
Tyler Zeller	26-27
John Henson	28
Leslie McDonald	29
Dexter Strickland	30
David Wear	31
Travis Wear	32

COACH & STAFF PROFILES

Roy Williams	33-41
Steve Robinson	42
Jerod Haase	43
C.B. McGrath	44
Joe Holladay	45
Jonas Sahratian, Chris Hirth, Eric Hoots and	
Jenn Townsend	46
Support Staff	47

CAROLINA BASKETBALL TRADITION

Six National Championships	48-50
Roy Williams — The Best	51-53
18 Final Fours	54-55
Academic Excellence	56-57
Why Carolina?	58-59
The Carolina Family	60-61
Over-the-Top Atmosphere	62-63
Unmatched Facilities	64-65
Tar Heels in the NBA	66-68
Carolina Basketball Museum	69
National Exposure	70-71
Michael Jordan	72
Carolina in the Community	73
2009 NCAA Champions	74-79
Late Night with Roy Williams	80
-	

INSIDE BACK COVER: Alumni Game photo

Standing (left to right) - Jackie Manuel, Danny Green, Wayne Ellington, Rashad McCants, Jawad Williams, Jerry Stackhouse, Tyler Hansbrough, Sean May, Brendan Haywood, Antawn Jamison, Vince Carter, Marvin Williams, Brandan Wright, Ademola Okulaja, Julius Peppers, Dante Calabria, Bobby Frasor

Seated (left to right) - Ed Cota, Jeff McInnis, Shammond

Seated (left to right) - Ed Cota, Jeff McInnis, Shammond Williams, John Kuester, Dave Hanners, Phil Ford, Larry Brown, Michael Jordan, Dean Smith, Roy Williams, Bill Guthridge, George Karl, Doug Moe, Pat Sullivan, Buzz Peterson, Raymond Felton, Ty Lawson

2008-09 SEASON REVIEW

2008-09 Review Notes	81-83
Departed Player Bios	84
2008-09 Statistics & Results	85
2008-09 Game-by-Game Team Statistics	86
2008-09 Highs and Lows	87

HISTORY

nistoki	
Carolina Basketball Fast Facts	88-89
Carolina Basketball Timeline	90-97
Dean Smith	98-100
Bill Guthridge & Frank McGuire	101
Coaching Records	101
NCAA Tournament History	102-103
NCAA Tournament Results	104-106
NCAA Tournament Records	107-108
1957 NCAA Champions	109
1982 NCAA Champions	110
1993 NCAA Champions	111
2005 NCAA Champions	112
2009 NCAA Champions	113
18 Final Fours	114-117
ACC Tournament History	118-121
Fantastic Finishes	122-125
Smith Center Jerseys	126-135
Tar Heels in the NBA	136-138
NBA Award Winners	139-140
Tar Heels in the NBA Draft	141-142
All-Time Pro Roster	143-145
Tar Heel Hall of Famers	146

RECORD BOOK

KECUKU BUUK	
Team Records	147-149
Scoring Records	150-153
Field Goal Records	154
Three-Point Field Goal Records	155
Free Throw Records	156
Rebounding Records	157
Assist Records	158
Steal Records	159
Blocked Shot Records	160
Miscellaneous Records	161
Opponent Records	162-163
Bests vs. the ACC	164
Top Single-Game Performances	165
Yearly Statistical Leaders	166-167
Annual Team Statistics	168-169
UNC Team Awards	170-171
Honor Roll	172-175
ACC Honor Roll	176
Career Stats for 1,000-Point Scorers	177

Winning & Losing Streaks	178
Year-by-Year Records	179-180
Scores Since 1953-54	181-190
Series History vs. 2009-10 Opponents	191-197
Associated Press Poll History	198
2009-10 Opponent Information	199

THE UNIVERSITY OF NORTH CAROLINA

UNC Athletics Administration	200
University of North Carolina Profile	201
Rams Club	202-203
Dean E. Smith Center	204
Smith Center Records	205-206

MISCELLANEOUS

Media Information	207
Tyler Hansbrough & Ty Lawson Bios	208



The 2009-10
University of North
Carolina men's
basketball media
guide is published
by the UNC Athletic
Communications office.
Additional copies
may be purchased by
sending a check for
\$25 to: UNC Athletic
Communications, P.O.
Box 3760, Chapel Hill,
N.C., 27515.

Edited & Designed by: Matt Bowers

Written by: Steve Kirschner

Editorial Assistance: Joe Amati (NBA Photos), Helen Buchanan, Ivan Corriher, Chris Gallo, Dana Gelin, Davis Harper, Brad Harrison, Dale Herman, Gary Johnson (NCAA), Jon Kimball, Maya Nachmani, Blake Rahn, Terry Kermit Roberts, T.J. Scholl, Courtney Stern, Sara Walker and Michael Wintrob

Photography: Player, coach and staff head shots by Jeffrey Camarati. Action photos as noted. Photos of NBA players are courtesy of NBA Entertainment unless otherwise noted.

Covers: Designed by Dana Gelin

Cover Photos: FRONT: Camarati; INSIDE FRONT: Camarati, Hugh Morton, Bob Donnan, Jim Bounds, Jayson Singe, Sally Sather and Peyton Williams; INSIDE BACK: Camarati and J.D. Lyon Jr.; BACK: Camarati, Donnan and Getty Images

"Carolina Basketball Tradition" section:
Designed by Dana Gelin

Printing: Phillips Brothers Printers, a Mignone Communications, Inc. company, of Huntington, Ind.





ESPN2/Raycom

ESPN/Raycom

ESPN/Raycom

2009-10 SCHEDULE

Day Fri.	Date Nov. 6	Opponent/Event Belmont Abbey (exhibition)	Site Chapel Hill	Time 7:30 p.m.	TV TarHeelBlue.com
ok s	PORTS CO	DACHES VS. CANCER CLASSIC			
	Nov. 9	Florida International	Chapel Hill	7 p.m.	ESPNU
	Nov. 11	North Carolina Central	Chapel Hill	9 p.m.	ESPNU
rvcu.	1404. 11	North Garolina Gential	Onaper riiii	5 p.m.	LOI NO
Sun.	Nov. 15	Valparaiso	Chapel Hill	4 p.m.	Fox SS
k s	PORTS CO	DACHES VS. CANCER CLASSIC			
hu.	Nov. 19	vs. Ohio State (Madison Square Garden)	New York, N.Y.	9:15 p.m.	ESPN2
ri.	Nov. 20	vs. California or Syracuse (Madison Square Garden)	New York, N.Y.	5 or 7:15 p.m.	ESPN2
lon.	Nov. 23	Gardner-Webb	Chapel Hill	7:30 p.m.	Fox SS
	Nov. 29	Nevada	Chapel Hill	6:45 p.m.	Fox Net
ACC/	RIG TEN	CHALLENGE			
Tue.	Dec. 1	Michigan State	Chapel Hill	9 p.m.	ESPN
Sat.	Dec. 5	at Kentucky (Rupp Arena)	Lexington, Ky.	12:30 p.m.	CBS
Sat.	Dec. 12	Presbyterian	Chapel Hill	7:30 p.m.	TBA
at.	Dec. 12	vs. Texas (Dallas Cowboys Stadium)	Arlington, Texas	2 p.m.	ESPN
ue.	Dec. 22	Marshall	Chapel Hill	7 p.m.	Fox SS/NESN
	Dec. 28	Rutgers	Chapel Hill	8:30 p.m.	ESPN2
	Dec. 30	Albany	Chapel Hill	7 p.m.	ESPNU
	Jan. 4	at College of Charleston (Carolina First Arena)	Charleston, S.C.	7 p.m.	ESPNU
un.	Jan. 10	Virginia Tech	Chapel Hill	7 p.m. 7:45 p.m.	Fox Net
	Jan. 13	at Clemson (Littlejohn Coliseum)	Clemson, S.C.	9 p.m.	ESPN
sat.	Jan. 16	Georgia Tech	Chapel Hill	2 p.m.	ESPN
	Jan. 20	Wake Forest	•	2 p.m. 7 p.m.	ESPN
ue.	Jan. 20 Jan. 26		Chapel Hill		
		at NC State (RBC Center)	Raleigh, N.C.	9 p.m.	Raycom
un.	Jan. 31	Virginia	Chapel Hill	7:45 p.m.	Fox Net
	Feb. 4	at Virginia Tech (Cassell Coliseum)	Blacksburg, Va.	9 p.m.	Raycom
Sun.	Feb. 7	at Maryland (Comcast Center)	College Park, Md.	2 p.m.	Fox Net
	Feb. 10	Duke	Chapel Hill	9 p.m.	ESPN/Raycom
at.	Feb. 13	NC State	Chapel Hill	4 p.m.	ESPN
ue.	Feb. 16	at Georgia Tech (Alexander Memorial Coliseum)	Atlanta, Ga.	9 p.m.	Raycom
at.	Feb. 20	at Boston College (Conte Forum)	Chestnut Hill, Mass.	Noon	CBS
	Feb. 24	Florida State	Chapel Hill	7 p.m.	ESPN
at.	Feb. 27	at Wake Forest (Lawrence Joel Coliseum)	Winston-Salem, N.C.	2 p.m.	CBS
ue.	March 2	Miami	Chapel Hill	8 p.m.	Raycom
at.	March 6	at Duke (Cameron Indoor Stadium)	Durham, N.C.	9 p.m.	ESPN
:010	ATLANTI	C COAST CONFERENCE TOURNAMENT, GREI	ENSBORO COLISEU	M, GREENSBOR	0, N.C.
hu.	March 11	#8 seed vs. #9 seed	Greensboro, N.C.	Noon	Raycom
		#5 seed vs. #12 seed	Greensboro, N.C.	2:30 p.m.	Raycom
		#7 seed vs. #10 seed	Greensboro, N.C.	7 p.m.	ESPN
		#6 seed vs. #11 seed	Greensboro, N.C.	9:30 p.m.	Raycom
ri.	March 12	#1 seed vs. 8/9 winner	Greensboro, N.C.	Noon	ESPN2/Raycom
		#4 seed vs. 5/12 winner	Greensboro, N.C.	2:30 p.m.	ESPN2/Raycom
		#2 seed vs. 7/10 winner	Greensboro, N.C.	7 p.m.	ESPN2/Raycom

2010 NCAA TOURNAMENT SITES

Semifinals

Championship

First & Second Rounds: March 18 & 20–New Orleans, La., Providence, R.I., San Jose, Calif., and Spokane, Wash.; March 19 & 21–Buffalo, N.Y., Jacksonville, Fla., Milwaukee, Wis., and Oklahoma City, Okla.

Regionals: March 25 & 27–Salt Lake City, Utah, and Syracuse, N.Y.; March 26 & 28–Houston, Texas, and St. Louis, Mo. Final Four: April 3 & 5–Indianapolis, Ind.

all times are Eastern

March 13

March 14

Sat. Sun.

TV key: Fox SS = Fox Sports South; NESN = New England Sports Network



#3 seed vs. 6/11 winner

The University of North Carolina and Nike extended their agreement for 10 more years beginning in July 2008. The agreement provides each varsity team with shoes, apparel, equipment bags and other products. It also provides \$2 million to the Chancellor's Academic Enhancement Fund for faculty support.

Greensboro, N.C.

Greensboro, N.C.

Greensboro, N.C.

9:30 p.m.

1 p.m.

1:30 & 4 p.m.

The Tar Heel men's basketball team wears the Jumpman line, named after UNC's Michael Jordan.





2009-10 ROSTER

NUMERICAL

No.	Player	Yr.	Pos.	Ht.	Wt.	Hometown	High School
_1	Marcus Ginyard	Sr.	G/F	6-5	210	Alexandria, Va.	Bishop O'Connell
2	Marc Campbell	Sr.	G	6-0	175	Raleigh, N.C.	Ravenscroft
5	Dexter Strickland	Fr.	G	6-3	180	Rahway, N.J.	St. Patrick
11	Larry Drew II	So.	G	6-2	180	Encino, Calif.	Woodland Hills Taft
13	Will Graves	Jr.	F/G	6-6	240	Greensboro, N.C.	Dudley
15	Leslie McDonald	Fr.	G	6-4	215	Memphis, Tenn.	Briarcrest Christian
21	Deon Thompson	Sr.	F	6-9	245	Torrance, Calif.	Torrance
24	Justin Watts	So.	G	6-4	210	Durham, N.C.	Jordan
31	John Henson	Fr.	F	6-10	195	Tampa, Fla.	Sickles
32	Ed Davis	So.	F	6-10	225	Richmond, Va.	Benedictine
34	David Wear	Fr.	F	6-10	225	Huntington Beach, Calif.	Mater Dei
43	Travis Wear	Fr.	F	6-10	235	Huntington Beach, Calif.	Mater Dei
44	Tyler Zeller	So.	F	7-0	240	Washington, Ind.	Washington

ALPHABETICAL

No.	Player	Yr.	Pos.	Ht.	Wt.	Hometown	High School
2	Marc Campbell	Sr.	G	6-0	175	Raleigh, N.C.	Ravenscroft
32	Ed Davis	So.	F	6-10	225	Richmond, Va.	Benedictine
11	Larry Drew II	So.	G	6-2	180	Encino, Calif.	Woodland Hills Taft
1	Marcus Ginyard	Sr.	G/F	6-5	210	Alexandria, Va.	Bishop O'Connell
13	Will Graves	Jr.	F/G	6-6	240	Greensboro, N.C.	Dudley
31	John Henson	Fr.	F	6-10	195	Tampa, Fla.	Sickles
15	Leslie McDonald	Fr.	G	6-4	215	Memphis, Tenn.	Briarcrest Christian
5	Dexter Strickland	Fr.	G	6-3	180	Rahway, N.J.	St. Patrick
21	Deon Thompson	Sr.	F	6-9	245	Torrance, Calif.	Torrance
24	Justin Watts	So.	G	6-4	210	Durham, N.C.	Jordan
34	David Wear	Fr.	F	6-10	225	Huntington Beach, Calif.	Mater Dei
43	Travis Wear	Fr.	F	6-10	235	Huntington Beach, Calif.	Mater Dei
44	Tyler Zeller	So.	F	7-0	240	Washington, Ind.	Washington

Head Coach: Roy Williams (22nd year, seventh at Carolina) **Assistant Coaches:** Steve Robinson, Jerod Haase, C.B. McGrath

Director of Basketball Operations: Joe Holladay **Strength & Conditioning Coordinator:** Jonas Sahratian

Head Athletic Trainer: Chris Hirth

Director of Player Relations/Video Coordinator: Eric Hoots

P	R	10	U	IN	CI	AT	101	1 G	UI	DE
---	---	----	----------	----	----	----	-----	-----	----	----

Ginyard	ginn-yard
Haase	rhymes with "class"
Sahratian	suh-ray-shun
Wear	ware



2009 NCAA ehampions

Peyton Williams

2009-10 SEASON PREVIEW

Carolina Basketball blends a little bit of new and old as the Tar Heels play their 100th season, this time as the defending national champions. Last year UNC defeated Michigan State to win the school's fifth NCAA Tournament crown and the second in five seasons under Hall of Fame head coach Roy Williams.

Gone from that championship squad are the cornerstones of the winningest four-year run in Carolina history — Tyler Hansbrough, the most honored and accomplished Tar Heel ever; Ty Lawson, the 2009 Bob Cousy Award winner as the nation's best point guard; Wayne Ellington, the Most Outstanding Player in the Final Four; Danny Green, who played in more wins than any Tar Heel; and Bobby Frasor, the team's best defender and a clutch three-point shooter.

Unlike the 2005-06 season, when the most experienced returning player following the national championship averaged three points a game, the 2009-10 Tar Heels include eight returnees led by seniors **Marcus Ginyard** and **Deon Thompson**. The duo has combined for 131 starts and more than 1,500 points.

Ginyard started all 39 games at small forward in 2007-08 when Carolina won 36 times, including the ACC regular-season and Tournament titles and reached the Final Four. The Alexandria, Va., native is a fifth-year senior. He received a medical hardship waiver last year due to a stress fracture in his left foot. He underwent surgery in October and returned to play in three games in late December and early January but was unable to finish the season.

Ginyard has scored 620 points, (an average of 5.6 per game) with a high of 6.9 ppg as a junior. He won Carolina's defensive player of the year award in 2007 and 2008, and earned All-ACC Tournament honors and was the leading votegetter on the coaches' ACC all-defensive team as a junior.

"Marcus's health is better than it's been in the last year and a half," says Williams. "He's got his explosiveness back and he's more confident than he's been in a long time."

Ginyard will begin the season at the two-guard, but Williams envisions him playing any of four positions, including point guard.

"He has enough savvy to handle that," adds Williams. "I think it's a great asset to have someone with Marcus's kind of versatility."

Ginyard, a team captain in 2008, will again provide leadership. However, Williams says his role should be different than the one David Noel played in 2006.


"I do believe Marcus will be the

Eight lettermen return to defend NCAA title

main leader, but he has more help," says Williams. "He has Deon (Thompson) who has been through a great deal himself. Ed Davis and Tyler Zeller played big roles as freshmen, Will Graves has played some, and Larry Drew gained valuable experience last year. I think we are going to ask Marcus to be a great leader, but it is not going to be all-consuming like it was at times for David Noel."

Thompson, a 6-8 forward from Torrance, Calif., should become the 63rd Tar Heel to score 1,000 points. He enters the season with 907, an average of 7.9 per game. Last year, he averaged a career-best 10.6 points and 5.7 rebounds per game while shooting 49.2 percent from the floor. He has scored in double figures 38 times in 115 games, including 22 times as a junior. He played arguably his four finest games of the season in marquee matchups against Kentucky (careerhigh 20 points), Notre Dame (19 points and 13 rebounds), at Duke (10 of his 14 points in the first half) and in the NCAA title-game win over Michigan State (nine first-half

"Deon is much more prepared to handle a leadership role," says Williams. "It will be good for him. Sometimes in the past he has gotten too tough on himself. But now he can't allow himself just to focus on what he's doing. He can't allow the tough moments to dominate him because he has to be more of



a leader. That will help him a great deal."

Sophomore forwards Ed Davis and Tyler Zeller and point guard Larry Drew II gained valuable experience in the NCAA title run and are primed for feature roles this season.

Davis averaged 6.7 points and 6.6 rebounds, the secondhighest figure on the team. He led Carolina 65 blocked with shots, including six at Virginia Tech. He finished fourth in the ACC in blocks per game (1.7) and earned a spot on the ACC's All-Freshman team. Davis led UNC in rebounding 12 times, including the national championship game when he had 11 points and eight rebounds.

"Ed has tremendous ability to rebound the ball in a crowd," says Williams. "The ball seems to find his hands. He is an exceptional shot blocker, which really helps erase







CAROLINA BASKETBALL 2009-10 QUICK FACTS

GENERA	L INFORMATION
Location	Chapel Hill, N.C.
Founded	1789
Enrollment	28,000
Nickname	Tar Heels
School Colors	Carolina Blue & White
Conference	Atlantic Coast
Chancellor	Holden Thorp
Athletic Director	Dick Baddour
Arena	Dean E. Smith Center (21,750)
2008-09 Record	34-4 (NCAA champion)
2008-09 ACC Record	13-3 (1st place;
	Tournament semifinalist)

Head Coach	Roy Williams
Record at Carolina	176-37 (six seasons)
Record Overall (seasons)	594-138 (21 seasons)

Assistant Coaches

Steve Robinson, Jerod Haase,	C.B.	McGrath
Director of Basketball Operations	Joe	Holladay
Strength & Conditioning Coordinator		

	Jonas Sanratian
Head Athletic Trainer	Chris Hirth
Dir. Player Relations/Video Coordin	nator Eric Hoots

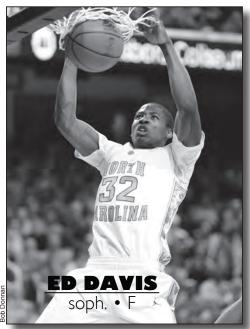
STARTERS RETURNING (2)

No.	Player	Ht.	Wt.	CI.	Pos.		
1	Marcus Ginyard*	6-5	210	Sr.	G/F		
21	Deon Thompson	6-9	245	Sr.	F		
*Ginyard started in 2007-08 and redshirted in 2008-09							



OTHER LETTERWINNERS RETURNING (6)									
No.	Player	Ht.	Wt.	CI.	Pos.				
2	Marc Campbell	6-0	175	Sr.	G				
11	Larry Drew II	6-2	180	So.	G				
13	Will Graves	6-6	240	Jr.	F/G				
24	Justin Watts	6-4	210	So.	G				
32	Ed Davis	6-10	225	So.	F				
11	Tyler Zeller	7-0	240	So	F				

NEWCOMERS (5)								
No.	Player	Ht.	Wt.	CI.	Pos.			
5	Dexter Strickland	6-3	180	Fr.	G			
15	Leslie McDonald	6-4	215	Fr.	G			
31	John Henson	6-10	195	Fr.	F			
34	David Wear	6-10	225	Fr.	F			
43	Travis Wear	6-10	235	Fr.	F			



some of his teammates' defensive mistakes."

The 6-10 native of Richmond, Va., scored in double figures eight times last year, including three postseason games. He had a seasonhigh 15 points against in the first round of the NCAA Tournament.

"Ed wants to be a complete player," says Williams. "He doesn't want to be thought of as just a banger and a bruiser, a rebounder and a shot blocker. He knows he has some offensive skills he really wants to improve on and that is what he focused on in the offseason."

Zeller started the first two games of last season in place of the injured Hansbrough but missed the next 23 games because of a broken left

wrist. The seven-footer Washington, Ind., scored 18 points in the season-opener against Penn, and then was injured on a breakaway dunk against Kentucky. He returned on February 18th and played in the final 13 games. He scored an ACChigh of eight points against Georgia Tech and grabbed eight rebounds in the first round of the NCAA Tournament.

Williams says the fact Zeller played during the year-end stretch will pay immediate dividends this season.

"It's mind-boggling the level of comfort and amount of knowledge Tyler gained by playing in those last 13 games," says Williams. "He will be a completely different player early in the season than we would have seen had he not played. He knows how physical the game is, plus the speed, the power and strength you need to be successful. He learned you can't lose your concentration, you have to play every possession, things he would not have known if he hadn't played in those games."

Drew II was one of six Tar Heels to appear in every game last year. The fleet-footed 6-2 guard from Encino, Calif., averaged almost 10 minutes a game and had 74 assists and 45 turnovers. He played some of his best basketball in the ACC and NCAA Tournaments, handing out 13 assists with just three turnovers in 72 minutes of postseason action.

Williams knows there will be plenty of attention on Drew II as he headlines a group of players vying for the role of running the attack.

"Larry understands the focus on him. He will enjoy that part of it, of being extremely important to our team. I think with all the work he has done this summer he will benefit from that challenge."

Drew II scored 53 points (nine in the last 17 games) with a seasonhigh five at Michigan State in early December and handed out a high of seven assists against Chaminade.

Williams expects Drew II to mature into the role similar to how other young guards have developed.

"Freshmen point guards don't understand the intensity you have to have on every single play," says Williams. "Freshmen point guards don't understand you have to dominate the entire game. You call the defenses, talk to people, call the offensive plays. A freshman point guard sometimes just goes out and plays. A sophomore point guard can remember all the things we've talked about and worked on in practice every day.

"Larry's play in the ACC Tournament and in particular the first round of the NCAA Tournament (five assists) gave him some confidence, and it should have," adds Williams. "Those minutes were important and he should use them as a springboard to begin this season."

Will Graves, a 6-6 junior swing man from Greensboro, N.C., missed the final 18 games last year for violating team rules. He averaged 4.0 points with a seasonhigh of 10 against Evansville. He also had nine points against Rutgers, eight vs. Kentucky, seven in the loss to Boston College and six at Wake Forest. He has made 37 percent of his three-point attempts and has improved greatly on the defensive end.


"Will is an extremely important part of our team because he is the best perimeter shooter," says Williams. "He is a tremendous threat to shoot the ball from really deep and that can open up the court for the rest of his teammates. With his size and strength and power, he can also be a big-time offensive rebounder. Over the years he has learned to slide his feet and I think he can be a really good defensive player, as well."

Graves is key because Williams says identifying consistent shooters and the lack of experience and depth along the perimeter are his biggest concerns leading into the season.

Senior Marc Campbell (Raleigh, N.C.) and sophomore Justin Watts add depth in the backcourt. Watts, a 6-4 native of Durham, N.C., played in 27 games, and scored a seasonhigh nine against Chaminade. He played three minutes in the first half of the NCAA South Regional final against Oklahoma and played







well in that stint.

"Justin really improved defensively," says Williams. "His biggest challenge is to take care of the basketball. Athletically he gives you a chance because his explosiveness allows him to do things defensively and allows him to get the ball off the backboard. If he gets more fundamentally sound passing the ball and knocks in some shots, he's going to be able to help us a lot."

The Tar Heels welcome a fiveman freshman class that reminds Williams of the Hansbrough, Frasor, Green, Ginyard and Mike Copeland class four years ago.

"This is a strong, talented group; it's a nucleus class," says Williams. "It's our staff's job to build around these kids for the next couple of years."

John Henson, a 6-10 forward, attended Sickles High School in Tampa, Fla.

"John will begin the season on the perimeter as a three and I think he will stay there all season," says Williams. "He has tremendously long arms and will probably block more shots than any perimeter player in college basketball. With Ed (Davis) and Deon (Thompson), we may block more shots than any team I've ever coached. John has the ability with his length to hurt you inside and also step out and put the ball on the floor or shoot

Leslie McDonald, guard from 6-4 Tenn.. Memphis, attended Briarcrest Christian High nearby Eads.

"Leslie is sound fundamentally and a very good shooter," savs Williams. "We hope and think he can develop into a great shooter. He has a wonderful mid-range game where he can drive into that 12 to 16 foot range and score. He's very good defensively. We'll ask him to handle

the ball some at the point and I think he will be able to handle that. He's just a really good all-around basketball player."

Dexter Strickland, a 6-3 guard from Rahway, N.J., attended St. Patrick High School in Elizabeth.

"He's a tremendous athlete with speed and quickness," says Williams. "Dexter has played some point guard and we are going to ask him to play more point guard. Defensively, it's been a long time since we've had a guy like him. He's such a threat with his speed and quickness. He will be able to push the ball and run with the guys when they have the ball at a pace that is hard for people to match."

David Wear and Travis Wear, 6-10 forwards from Huntington Beach, Calif., attended Mater Dei High School in Santa Ana.

"David and Travis fundamentally sound basketball players with size who both have tremendous attitudes and work ethics," says Williams. "They handle the ball well and can score inside and outside. I am impressed that their school won two state titles in what we know is a very competitive high school system. They will be able to do a lot of things that will help our team win games, too."

Williams begins his 22nd season

as a head coach with the thirdhighest winning percentage (.811) in history and just six wins shy of 600. The Tar Heels have won ACC regular-season titles and earned No. 1 seeds in the NCAA Tournament in each of the last three seasons. Duplicating those feats certainly will be a challenge given the personnel losses from a year ago.

"We had two unbelievable threats in Lawson and Hansbrough that are hard to match, hard to simulate and hard to replace," Williams says. "You're talking about the most explosive guard and the best inside scorer in college basketball.

"This preseason will involve a lot of decision-making. Can we play exactly the same way? In 2006 we didn't have to change the way we played very much because we had Tyler Hansbrough replacing Sean May. It was an easier transition, even though we were counting on so many freshmen. But we had maybe the greatest leader in David Noel that I have ever been around.

"This year we will probably change the way we play a little bit. We'll make sure the personnel will still fit what we do. You will see more team play. There will be fewer situations where we move the ball two or three times and then our guy goes ahead and beats his man. That's what we've done the last couple of years. Our guys, if we gave them a little advantage, they could take advantage of that. What we will have to do this year is give our guys a big advantage.

"When I say change the way we play, I don't mean pace of play. There are a lot of different things we can do in a basketball game but slowing the pace is not going to be one of them."

Regardless of the change in personnel, Williams is excited to begin another season.

"The quality of the kids we have and the eagerness they have is something we are all going to enjoy working with. I know I am going to enjoy coaching this team because of the character of the kids. They're going to play their tails off when they walk on the court. That's for certain."

ROSTER BREAKDOWN BY CLASS

Seniors (3)

Marc Campbell Marcus Ginyard Deon Thompson

Junior (1)

Will Graves

Sophomores (4)

Ed Davis Larry Drew II Justin Watts Tyler Zeller

Freshmen (5)

John Henson Leslie McDonald Dexter Strickland David Wear Travis Wear

RETURNING STATISTICAL LEADERS

Scoring

Deon Thompson	10.6 ppg
Marcus Ginyard*	6.9 ppg
Ed Davis	6.7 ppg
Will Graves	4.0 ppg
Tyler Zeller	3.1 ppg

Rebounding

Ed Davis	6.6 rpg
Deon Thompson	5.7 rpg
Marcus Ginyard*	4.5 rpg
Will Graves	2.6 rpg

Assists

Marcus Ginyard*	85
Larry Drew II	74
Deon Thompson	26
Ed Davis	22
*Ginvard's stats from 2007-08	





NOTING CAMPBELL

Senior guard is in his fourth year in the program • Transferred to UNC after playing a year at UNC Greensboro • Has played 72 minutes in 39 UNC games • Has scored 12 points and has 16 career assists • Member of 2009 national champions • Played in 20 games last year, scoring four points and handing out nine assists • Scored in wins at UC Santa Barbara and in the Maui championship game against Notre Dame • Had a careerhigh four assists against UNC Asheville • Played in 19 games in 2007-08, including four in the NCAA Tournament • Scored eight points and had seven assists as a junior • Scored his first points against UC Santa Barbara • Made a three-pointer vs. Nevada • Added a three-pointer in the NCAA second round win over Arkansas • Had a season-high three assists in the NCAA win vs. Mount St. Mary's • Played at UNC Greensboro in 2005-06, appearing in nine games, averaging 1.9 points and 0.4 rebounds per contest • Made 5 of 8 field goal attempts and 3 of 6 theepoint field goal tries.

PREP/PERSONAL

Graduated from Ravenscroft High School as its all-time assists

and steals leader and finished second all-time in scoring • Twoyear starter at point guard • TISAC Conference Player of the Year as a senior • Twice earned allconference and all-state honors • Averaged 21.7 ppg as a junior and 17.8 ppg as a senior • Team won three conference titles during his Ravenscroft career and was the NCSIAA state runner-up in 2003 and 2005 • Born Marc G. Campbell on July 16, 1986, in Raleigh, N.C. • Son of Greg and Anne Marie Campbell • His father lettered at Carolina during the 1965-66 season, appearing in 15 games and scoring 12 points • Majoring in communication studies.





THE CAMPBELL FILE

PERSONAL

- Full Name: Marc G. Campbell
- Born: July 16, 1986, in Raleigh, N.C.

MAJOR

· Communication Studies

PARENTS

Greg & Anne Marie Campbell

PREP COACH

Kevin Billerman

GET TO KNOW MARC

Hobbies: Going to the beach, hanging with friends Favorite video games: NCAA Football, Tiger Woods Golf

Favorite foods: My chicken parm, BBQ chicken Favorite TV shows: Entourage, Man vs. Food Nobody can believe I watch: Keeping Up with the Kardashians

Favorite movie: The Usual Suspects, Dark Knight My best friend on another college team: Cam Sexton (Catawba football)

If I could play another sport at Carolina, it would be: Baseball

The best player I've ever guarded: Ty Lawson My greatest sports moment: Winning NCAA title I pretended to be (this player) as a kid: Hubert

Favorite former Carolina basketball player: Donald Williams

This summer I worked on these parts of my game: Getting stronger, shooting, ball-handling
Talent I have outside of basketball: Cooking Non-basketball skill (or activity) I wish I could do better: Golf

Person in history I'd most like to meet: Ari Gold Person I admire the most: My mother

The best advice I ever received (and who told me that): "Be true to you."- Mrs. Ginyard My most prized possession is: My MacBook Post-school ambitions: Play in Italy, then coach My SportsCenter dream highlight would be: Winning the national championship again

The best part about being a Tar Heel basketball player is: Being part of the Carolina family The best thing about Coach Williams is: His honesty

	CAMPBELL'S CAREER STATISTICS																		
YEAR	GP-GS	MIN	AVG	FGM-A	PCT	3FGM-A	PCT	FTM-A	PCT	OFF	DEF	REB	AVG	Α	TO	В	S	PTS	AVG
2005-06*	9-0	59	6.6	5-8	62.5	3-6	50.0	4-6	66.7	0	4	4	0.4	6	10	0	4	17	1.9
2007-08	19-0	35	1.8	3-10	30.0	2-6	33.3	0-0	_	0	3	3	0.2	7	8	0	3	8	0.4
2008-09	20-0	37	1.9	1-3	33.3	0-1	0.0	2-2	100.0	1	4	5	0.3	9	7	0	2	4	0.2
TOTALS	48-0	131	2.7	9-21	42.9	5-13	38.5	6-8	75.0	1	11	12	0.3	22	25	0	9	29	0.6
*2005-06	at UNC Gree	ensboro																	



CAREER NOTES

Fifth-year senior has played in 110 games at Carolina • Was team captain in 2007-08 when the Tar Heels won the ACC championship and played in the Final Four in San Antonio • Missed all but three games in 2008-09 because of injury and received a medical hardship waiver from the ACC to play a fifth season • Started 55 games • Missed only one game in his first three seasons (was sick at Arizona in 2006-07) • Has played in 91 wins as a Tar Heel • Carolina's 2006-07 and 2007-08 defensive player of the year • Voted to the media and coaches' ACC all-defensive teams in 2007-08 • Earned ACC All-Tournament Team honors in 2008 after leading UNC to its record 17th title • Carolina's defensive player of the game 20 times (once as a freshman at Duke, eight times as a sophomore and a team-leading 11 times in 2007-08) • Scored in double figures 17 times with a high of 17 points against UC Santa Barbara on Dec. 22, 2007 • Scored his 600th career point in the 2008 ACC Tournament final • Has played four different positions at Carolina • Serves as president of UNC's Student-Athlete Advisory Council.

REDSHIRT SEASON (2008-09)

Underwent surgery on Oct. 8, 2008, to repair a stress fracture in his left fifth metatarsal • Missed the first 11 games, then returned to action with an 11-minute stint against Rutgers on Dec. 28 • Had three points, four rebounds (three offensive), two assists and two steals in his return against the Scarlet Knights • Did not score a field goal in the next two games at Nevada and against Boston College, the first time that happened since his sophomore season (four points in three games were his fewest in any three-game span at UNC) • Did not attempt a field goal against Boston College, for only the second time • Did not play again after the BC game on Jan. 4th, 2009 • Announced on Feb. 3 that he would miss the rest of the season • Won the team's most inspirational player award in a post-season vote by his teammates and coaches.

JUNIOR SEASON (2007-08)

Voted a co-captain with senior Quentin Thomas • Carolina's defensive player of the year for the second straight year • One of the premier defensive players in

college basketball • Leading votegetter on the ACC coaches' alldefensive team • One of only two players (with Duke's DeMarcus Nelson) to get votes from more than half the league's head coaches • Also selected to the media's alldefensive team • Joined Brendan Havwood and Jackie Manuel as Tar Heels selected to the media's all-defensive team and Haywood, Manuel, David Noel and Vince Carter to the coaches' teams Ginyard earned Carolina's defensive player of the game award a team-leading 11 times, including in the NCAA East Regional title game vs. Louisville • Scored in double figures nine times, seven in ACC play . Scored in double figures in consecutive games against Nicholls State and UC Santa Barbara and all three games in the ACC Tournament • Made 12 of 25 from three-point range after starting the year 0 for 5 in the first 18 games • Started all 39 games at small forward • Averaged a careerhigh 6.9 points and 4.5 rebounds per game • Had 75 offensive rebounds (1.9 per game), the second most on the team • Had 36 assists in the last 12 games.



THE GINYARD FILE

PERSONAL

- Full Name: Marcus Darrel Ginyard • Born: May 8, 1987, in Rochester, N.Y.
- MAJORS
- Communication Studies & Sociology

PARENTS

Annise & Ronald Ginyard

PREP COACH

Joseph Wootten

GET TO KNOW MARCUS

Favorite video game: Tiger Woods Golf Favorite TV shows: Hard Knocks, 24/7,

Entourage, Intervention

Favorite movie: Dark Knight

If I could spend three hours doing anything, it would be: Test driving my dream cars

If I could play another sport at Carolina, it would be: Baseball or lacrosse

The best players I've ever guarded: Kyle Lowry, Rudy Gay

Lowry, Rudy Gay
My greatest sports moment: Carrying the

NCAA championship trophy
I pretended to be (this player) as a kid: Shawn

Favorite NBA player: Kevin Durant Favorite NBA team: Washington Wizards Favorite former Carolina basketball player:

Joseph Forte
This summer I worked on these parts of my

game: Ball-handling, shooting
People in history I'd most like to meet:

Socrates, Plato, etc. — the great philosophers
Person I admire the most and why: My mother,
for overcoming obstacles and making things work
The best advice I ever received: "Do work!"
My most prized possession is: 1995 Chevy
Capting

Post-school ambitions: Business owner/ entrepreneur

The best things about going to school at

Carolina are: Students, fans, scenery

The best part about being a Tar Heel basketball player is: Winning

The best thing about Coach Williams is: He's the best in college basketball on and off the court

29

39

42

194

151

AVG


6.3


41

6.9 1.3

																_
						GINYARD	'S CAF	REER STA	TISTIC	s						
YEAR	GP-GS	MIN	AVG	FGM-A	PCT	3FGM-A	PCT	FTM-A	PCT	OFF	DEF	REB	AVG	Α	TO	В
2005-06	31-14	591	19.1	70-172	40.7	10-41	24.4	44-61	72.1	30	52	82	2.6	38	43	1
2006-07	37-2	625	16.9	53-112	47.3	3-11	27.3	42-53	79.2	54	64	118	3.2	56	42	5
2007-08	39-39	1099	28.2	98-222	44.1	12-30	40.0	63-97	64.9	75	100	175	4.5	85	62	3
2008-09	3-0	37	12.3	1-4	25.0	0-0	_	2-4	50.0	6	2	8	2.7	4	3	C
TOTALS	110-55	2352	21.4	222-510	43.5	25-82	30.5	151-215	70.2	165	218	383	3.5	183	150	9







2007-08 GAME HIGHLIGHTS

Pre-ACC: Played exceptional defense in the second half of the win at Davidson, holding Stephen Curry to 2 of 12 shooting from three-point range • Five points, seven rebounds, three assists and three steals and was UNC's defensive player of the game in the win over South Carolina State • Had nine points and eight rebounds, five of which came off the offensive glass, and was Carolina's defensive player of the game at Ohio State • Helped hold the Buckeyes to 27.1 percent shooting from the floor • Ohio State went 10:52 in the second half without a field goal • Scored 12 points on 5 of 7 shooting from the floor, had four offensive rebounds and was UNC's defensive player of the game against Nicholls State • Added four assists and two steals • Playing against UC Santa Barbara he scored a career-high 17 points and added five rebounds, two assists and outstanding defense • Held UCSB leading scorer Alex Harris to six points below his

average • Made a career-high eight field goals • Defensive player of the game against Kent.

January: Had a career-high 10 rebounds with six points, four assists and two steals and was UNC's defensive player of the game in a career-high 36 minutes at Clemson • Carolina's defensive player of the game and had a career-high five assists in home win against NC State • Had eight points (all on dunks), four rebounds and two steals at Georgia Tech • Earned defensive player of the game honors for the fifth game in a row •He is only the second Tar Heel to accomplish that in the Roy Williams Era (with Jackie Manuel in 2004-05) • Hit his first two three-pointers of the season and finished with nine points in the loss to Maryland • Scored nine points and was the defensive player of the game at Miami.

February: Scored 10 points against Boston College, the first time in 2007-08 he scored in double figures in an ACC game • Made one three-pointer, the first

time in his career he made one in three straight games • Played 31 minutes of exceptional defense despite playing with a painful turf toe on his left foot • Helped limit the Noles to 40 percent shooting from the floor • Scored 16 points, the most he has scored in an ACC game as a Tar Heel, and added five boards and three assists in a home loss against Duke • Had a career high in free throw attempts, going 8 for 8 at the line, and hit two three-pointers • Third time in his career against Duke that he scored in double figures • Sprained his right ankle in the double overtime win vs. Clemson • Attempted one shot from the floor, a three-pointer he made • Came out of the game with 4:04 to play in regulation and did not return • Played 35 minutes, 20 of which he played at the point, in the win at Virginia • Had seven points, six rebounds and three assists • Hit a three-pointer to give UNC a 63-59 lead with 6:38 to play • Outstanding all-around effort at NC State as he scored 13 points and added six rebounds and


two steals • Was 6 for 9 from the floor after making just eight field goals in the previous five games • Six field goals were an ACC career high • Had career highs in both assists (six) and turnovers (six) against Wake Forest.

ACC Tournament: Named first-team all-tournament along with Tyler Hansbrough, Wayne Ellington and Clemson's KC Rivers and Trevor Booker • Scored in double figures in all three wins over Florida State, Virginia Tech and Clemson games, the first time on the season he did that in two or more consecutive games against ACC teams (first time since his freshman year) • Had 10 points, six rebounds and four assists against Florida State, 10 points, five boards, four assists and two steals vs. Virginia Tech and 10 points, nine rebounds and two steals against Clemson in the championship game • Went 13 for 24 from the floor (54.2) percent, well above his season average • Led the Tar Heels in assists in the first two games.





Jeffrey Camarati



NCAA Tournament: Had six points, seven rebounds, two assists and two steals and was UNC's defensive player of the game in the regional final vs. Louisville • Had four assists against Washington State • Tied his career high with six assists and played exceptional defense against Razorback forward Sonny Weems (holding him to 8 for 20 shooting from the floor) in second round win over Arkansas • Went scoreless in 32 minutes vs. Kansas in Final Four.

SOPHOMORE SEASON (2006-07)

Season Notes: Carolina's defensive player of the year as selected by the coaches • Second on the team with eight defensive player of the game honors (Sacred Heart, Gonzaga, Ohio State, UNC Asheville, Virginia, at NC State, at Georgia Tech, Eastern Kentucky) • Third on the team with 54 offensive rebounds and 39 steals • Scored in double figures three times (13 vs. Duke, 10 vs. High Point and 10 vs. USC).

2006-07 GAME HIGHLIGHTS

November: Played sensational defense in the second half of Carolina's NIT win over Winthrop • Held Winthrop's leading scorer (Torrell Martin) to one second-half three-pointer after Martin hit six in the first half • Had eight points and career-high eight rebounds in the win over Ohio State • Had five offensive rebounds against the Buckeyes.

December: Scored 10 points (5 for 6 from the floor) against High Point • That was his first time in double figures since he had 12 in the win at No. 1-ranked Duke on March 4, 2006 • Had three assists and no turnovers vs. Florida Atlantic and four assists without a turnover at Saint Louis • Hit his first three-point field goal of the year at Saint Louis.

January: Scored seven points and had three rebounds, two assists and no turnovers against Florida State • Scored four points, had six rebounds (four on the

MARCUS GINYARD, GAME-BY-GAME													
				2005-0									
Game	FG	3FG	FT	REB	PF	PTS	Α	TO		(STL			
Gardner-Webb* Cleveland State*	4-9 4-9	0-1 1-3	0-0 3-5	1-2-3 1-3-4	0	8 12	2	<u>3</u> 1	0	4 0	26 23		
UCSB*	3-5	0-1	0-1	2-1-3	0	6	0	1	0	1	19		
Illinois*	6-11	1-2	1-2	0-3-3	1	14	1	3	0	4	32		
at Kentucky*	3-9	0-4	2-2	0-1-1	2	8	3	1	0	1	27		
Saint Louis*	2-7	1-4	2-2	0-2-2	2	7	0	2	0	0	27		
Santa Clara*	1-5	0-1	4-5	1-5-6	0	6	2	1	0	1	27		
at USC*	2-9	0-1	2-4	3-1-4	0	6	2_	3	0	0	27		
UNC Asheville*	4-8 3-9	0-2	6-6	3-2-5	<u>1</u> 1	14 8	3	0	0	3 4	22		
Davidson* NC State*	2-4	0-0 1-1	2-2 0-0	1-0-1 0-1-1	2	5	1	2	0	1	17 21		
at Virginia Tech*	1-4	0-2	1-2	1-1-2	2	3	2	1	0	0	17		
Miami*	0-4	0-1	0-0	1-2-3	2	0	0	2	0	0	16		
at Virginia*	2-4	2-3	0-0	0-0-0	2	6	0	0	0	0	19		
at Florida State	2-4	1-1	0-0	1-3-4	1	5	2	2	0	0	18		
Boston College	2-6	0-2	1-2	2-0-2	3	5	1	1	0	0	21		
Arizona	1-1	0-0	1-2	0-3-3	0	3	0	4	0	0	11		
at Maryland	0-4	0-0	0-0	1-3-4	0	0	2	0	0	0	16		
Clemson	1-3	0-1	1-2	0-1-1	2	3	0	0	0	1	10		
Duke et Miemi	3-5 2-5	0-1 0-1	0-0 2-4	2-0-2 2-1-3	2	6	1	<u>1</u> 1	0	2	14 17		
at Miami Georgia Tech	0-3	0-1	0-1	1-1-2	1	0	1	0	0	0	13		
at Wake Forest	2-3	0-0	2-2	0-5-5	0	6	0	1	0	1	18		
at NC State	4-7	1-3	0-0	0-1-1	0	9	1	1	0	1	9		
Maryland	4-8	1-1	3-4	2-0-2	2	12	2	1	0	2	18		
Virginia	3-4	1-2	3-3	1-4-5	2	10	2	2	0	0	15		
at Duke	4-8	0-0	4-6	2-2-4	1	12	2	2	1	1	23		
Virginia (ACC)	3-4	0-0	0-0	0-2-2	0	6	1	2	0	0	17		
BC (ACC)	1-2	0-1	0-0	0-1-1	0	2	1	1	0	0	17		
Murray St. (NCAA)	0-3	0-1	4-4	1-0-1	0	4	3	2	0	1	21		
GMason (NCAA)	1-5	0-1	0-0	1-1-2	0	2	1	2	0	0	13		
				2006-0	7								
Game	FG	3FG	FT	REB	PF	PTS	Α	то	BL	(STL	MP		
vs. Sacred Heart	1-2	0-0	0-0	0-3-3	0	2	1	1	0	0	12		
vs. Winthrop	1-1	0-0	2-4	3-4-7	1	4	2	1	0	1	17		
Gardner-Webb	3-6	0-0	1-2	1-2-3	2	7	4	1	0	3	21		
vs. Gonzaga	1-3	0-1	0-0	1-0-1	0	2	0	_1_	0	0	12		
vs. Tennessee	1-2	0-0	0-0	3-0-3	2	2	2	2	0	3	18		
Ohio State Kentucky	3-6 0-2	0-0	2-2	5 -3-8 1-2-3	3	2	1	2	1	<u> </u>	25 17		
High Point	5-6	0-0	0-0	2-1-3	1	10	2	0	0	1	19		
UNC Asheville	3-5	0-0	0-0	0-4-4	3	6	1	3	0	3	14		
Florida Atlantic	1-1	0-0	4-4	0-3-3	0	6	3	0	0	0	14		
at Saint Louis	1-4	1-1	0-0	2-1-3	0	3	4	0	0	0	21		
Rutgers	0-1	0-0	1-2	0-0-0	0	1	3	1	0	2	13		
Dayton	1-1	0-0	0-0	0-1-1	3	2	0	2	1	1	14		
Penn	1-3	0-0	0-0	0-2-2	_1_	2	1	0	0	2	13		
Florida State	3-4	0-0	1-2	2-1-3	0	7	2	0	0	0	19		
Virginia	2-5	0-0 0-1	0-0 1-2	4-2-6 3-0-3	1 5	5	0	0	0	0	17 19		
at Virginia Tech at Clemson	2-6 0-1	0-1	0-0	0-2-2	3	0	1	3	0	3	15		
Georgia Tech	2-3	0-0	0-0	1-0-1	1	4	0	2	0	1	12		
at Wake Forest	1-1	0-0	2-2	1-1-2	0	4	2	0	0	2	12		
at Arizona				DNP -	illness								
Miami	2-3	0-0	1-1	1-4-5	1	5	2	1	0	1	19		
at NC State	2-3	0-0	0-0	1-1-2	1	4	2	0	0	2	20		
at Duke	1-2	0-1	3-4	2-0-2	0	5	3	0	0	0	18		
Wake Forest	2-5	0-2	1-1	3-2-5	0	5	3	0	1	1	17		
Virginia Tech	1-2	0-0	2-2	1-2-3	2	4	1	1	0	0	24		
at Boston College NC State	0-1 1-2	0-0 1-1	2-2 1-2	0-3-3	3	4	1	0	0	1	17		
at Maryland	0-3	0-1	2-2	0-1-1 1-3-4	1	2	3	<u>3</u> 1	0	3	13 18		
at Georgia Tech	0-3	0-0	2-2	1-0-1	2	2	1	2	0	1	17		
Duke	4-6	1-1	4-4	1-2-3	2	13	2	1	0	1	20		
vs. FSU (ACC)	1-2	0-0	0-0	2-2-4	1	2	1	3	1	0	17		
vs. BC (ACC)	2-3	0-0	0-0	3-1-4	1	4	2	2	0	1	13		
vs. NC State (ACC)	0-3	0-1	2-2	1-0-1	2	2	0	0	0	0	13		
vs. EKU (NCAA)	1-2	0-0	0-0	1-2-3	0	2	4	1	0	2	14		
vs. Mich St (NCAA)	1-1	0-0	0-0	2-1-3	4	2	0	1	0	2	17		
vs. USC (NCAA)*	3-9	0-1	4-5	4-5-9	2	10	0	<u>1</u> 1	0	0	26		
vs. G'town (NCAA)*	0-0	0-0	2-2	0-3-3	0	2	2	- 1	0	0	18		

offensive glass) and was defensive player of the game vs. Virginia • Helped UNC grab a season-high 21 offensive boards and score 21 second-chance points • Had a key offensive rebound and put-back basket to give UNC a 57-52 lead midway through the second half • Did not play at Arizona due to

a stomach illness • Scored five points and had five rebounds and two assists in win over Miami.

February: Carolina's defensive player of the game at NC State when the Tar Heels forced 22 turnovers that led to 30 points • Scored four points with two assists, two steals and no turnovers in 20





GINYARD, GAME-BY-GAME (continued)

Game at Davidson* FG 3FG FT REB PF PTS A TO BLK STL MP at Davidson* 2-5 0-0 2-4 2-4-6 2 6 0 2 2 0 28 Iona* 2-5 0-1 3-4 0-2-2 2 7 1 0 3 23 SC State* 1-5 0-1 3-4 4-3-7 3 5 3 1 0 3 26 vs. DId Dominion* 2-4 0-0 3-4 1-3-4 2 7 3 0 0 0 29 vs. DId Dominion* 3-6 0-0 3-4 1-2-3 0 9 2 0 0 0 29 vs. DId Dominion* 3-6 0-0 1-1 5-6 1-3-4 0 0 0 0 0 0 2 1 0 0 0 0 0 0 0 0					2007-08	}						
Iona*	Game	FG	3FG	FT	REB	PF	PTS	Α	TO	BLK	STL	MP
SC State* 1-5 0-1 3-4 4-3-7 3 5 3 1 0 3 26 vs. Old Dominion* 2-4 0-0 3-4 1-3-4 2 7 3 0 0 0 0 29 vs. BYU* 3-6 0-0 3-4 1-3-4 2 7 3 0 0 0 0 29 vs. BYU* 3-6 0-0 3-4 1-2-3 0 9 2 0 0 1 30 at Ohio State* 4-8 0-1 1-1 5-3-8 1 9 2 1 0 0 24 at Kentucky* 1-8 0-1 5-6 1-3-4 3 7 2 1 0 2 34 at Penn* 1-4 0-0 4-4 2-3-5 2 6 2 2 0 1 25 at Rutgers* 1-4 0-0 3-5 3-3-6 2 5 1 0 0 1 28 Nicholls State* 5-7 0-0 2-7 4-0-4 2 12 4 1 0 2 28 UCSB* 8-10 0-0 1-3 3-2-5 1 17 2 2 0 0 24 Nevada* 1-3 0-0 0-0 2-3-5 0 2 1 1 0 0 23 Valparaiso* 3-7 0-0 0-0 2-1-3 4 6 4 2 0 3 26 Kent State* 1-7 0-1 0-0 2-0-2 1 2 1 0 0 2 24 at Clemson* 2-8 0-0 1-4 2-5-7 3 5 1 0 0 2 24 at Clemson* 2-8 0-0 1-3 3-2-5 1 17 0 0 2 26 UNC Asheville* 2-6 0-0 1-4 2-5-7 3 5 1 0 0 2 2 at Georgia Tech* 4-7 0-0 0-1 3-14 3 8 0 1 0 2 33 Maryland* 2-9 2-3 3-4 2-0-2 4 9 1 1 0 1 26 at Miami* 3-4 1-1 2-2 1-2-3 3 9 0 0 0 0 2 23 at Maryland* 2-9 2-3 3-4 2-0-2 4 9 1 1 0 1 26 at Miami* 3-5 1-2 0-0 0-6-6 1 7 3 2 0 0 3 26 Clemson* 1-1 1-1 3-6 0-1-1 2 6 0 3 1 3 1 2 0 2 33 Clemson* 1-1 1-1 3-6 0-1-1 2 6 0 3 0 1 24 at Virginia* 3-5 1-2 0-0 0-6-6 1 7 3 2 0 0 3 26 Clemson* 1-1 1-1 3-6 0-1-1 2 6 0 3 0 1 24 at Virginia* 3-5 1-2 0-0 0-6-6 1 7 3 2 0 0 3 26 First NC State* 6-9 0-0 1-2 4-2-6 3 13 1 0 0 0 2 at Most NC State* 6-9 0-0 1-2 4-2-6 3 13 1 0 0 0 2 33 Clemson* 1-1 1-1 3-6 0-1-1 2 6 0 3 0 1 24 at Virginia* 3-5 1-2 0-0 0-6-6 1 7 3 2 0 0 3 35 Virginia Tech* 1-4 1-2 2-2 2-3 3 3 0 0 0 0 0 3 29 Florida State* 5-7 1-2 2-2 3-0 3 5 13 1 0 0 0 1 29 Florida State* 5-7 1-2 2-2 3-0 3 5 13 1 0 0 0 23 at Duke* 1-6 0-1 0-0 0-3 3 3 2 2 5 5 0 0 27 FSU (ACC)* 4-5 2-2 0-0 2-4-6 2 10 4 3 0 0 32 Valparaison* 1-4 1-2 2-2 2-2 3 3 1 1 2 2 2 Va. Tech (ACC)* 5-8 0-1 0-0 1-2 2-2-4 3 3 1 0 0 0 1 14 Arkansas (NCAA)* 1-4 0-0 1-2 2-2-4 3 3 0 0 0 0 0 28 Vash Ki (NCAA)* 1-4 0-0 1-2 2-2-7 3 6 2 0 0 0 2 35	at Davidson*	2-5	0-0	2-4	2-4-6	2	6	0	2	2	0	28
vs. Old Dominion* 2-4 0-0 3-4 1-3-4 2 7 3 0 0 0 29 vs. BYU* 3-6 0-0 3-4 1-2-3 0 9 2 0 0 1 30 at Ohio State* 4-8 0-1 1-1 5-3-8 1 9 2 1 0 24 at Kentucky* 1-8 0-1 5-6 1-3-4 3 7 2 1 0 24 at Rutgers* 1-4 0-0 4-4 2-3-5 2 6 2 2 0 1 25 Micholls State* 5-7 0-0 2-7 4-0-4 2 1 1 0 0 1 28 UCSB* 8-10 0-0 1-3 3-2-5 1 17 2 2 0 2 2 Valparaiso* 3-7 0-0 0-0 2-1-3 4 6 4 2	lona*	2-5	0-1	3-4	0-2-2	2			0	0	3	23
vs. BYU" 3-6 0-0 3-4 1-2-3 0 9 2 0 0 1 30 at Ohio State* 4-8 0-1 1-1 5-3-8 1 9 2 1 0 0 24 at Kentucky* 1-8 0-1 5-6 1-3-4 3 7 2 1 0 2 34 at Penn* 1-4 0-0 4-4 2-3-5 2 6 2 2 0 1 25 at Rutgers* 1-4 0-0 3-5 3-3-6 2 5 1 0 0 1 28 Nicholls State* 5-7 0-0 2-7 4-0-4 2 12 4 1 0 2 28 UCSB* 8-10 0-0 1-3 3-2-5 1 17 2 2 0 0 24 Nevada* 1-3 0-0 0-0 2-3-5 0 2 1 1 0 0 23 Valparaiso* 3-7 0-0 0-0 2-1-3 4 6 4 2 0 3 26 Kent State* 1-7 0-1 0-0 2-0-2 1 2 1 0 0 2 24 at Clemson* 2-8 0-0 2-2 4-6-10 0 6 4 1 0 2 36 UNC State* 2-6 0-0 1-4 2-5-7 3 5 1 0 0 1 30 NIC State* 2-6 0-0 1-2 1-3-4 2 5 5 4 0 0 2 4 at Georgia Tech* 4-7 0-0 0-1 3-1-4 3 8 0 1 0 2 33 Maryland* 2-9 2-3 3-4 2-0-2 4 9 1 1 0 1 2 2 33 Maryland* 2-9 2-3 3-4 2-0-2 4 9 1 1 0 1 2 2 33 Maryland* 3-4 1-1 2-2 1-2-3 3 9 0 0 0 0 2-2 at Mimini* 3-4 1-1 1-2 0-2-2 2 1 1 0 0 3 25 at Florida State* 0-3 0-1 4-4 1-3-4 3 4 1 4 0 0 3 31 Duke* 3-10 2-4 8-8 3-2-5 1 16 3 2 0 1 33 Virginia Tech* 4-7 1-4 1-3 2-4 0-4 4 1 5 2 3 1 1 2 7 Elemson* 1-1 1-1 3-6 0-1-1 2 6 3 1 1 1 2 7 Elemson* 1-1 1-1 3-6 0-1-1 2 6 3 1 1 1 2 7 Elemson* 1-1 1-1 3-6 0-1 1 2 6 3 1 1 1 2 7 Elemson* 1-1 1-1 3-6 0-1 1 2 6 3 1 1 1 2 7 Elemson* 1-1 1-1 3-6 0-1 1 2 6 3 1 1 1 2 7 Elemson* 1-1 1-1 3-6 0-1 1 2 6 3 1 1 1 2 7 Elemson* 1-1 1-1 3-6 0-1 1 2 6 3 1 1 1 2 7 Elemson* 1-1 1-1 3-6 0-1 1 2 6 3 1 1 0 1 2 9 Florida State* 5-7 1-2 2-2 3-0-3 5 13 1 0 0 1 2 9 Elemson* 1-1 1-1 3-6 0-1 1 2 4-2-6 3 13 1 0 0 0 2 3 Elemson* 1-1 1-1 3-6 0-1 1 2 4-2-6 3 13 1 0 0 0 2 3 Elemson* 1-1 1-1 3-6 0-1 1 2 4-2-6 3 13 1 0 0 0 2 3 Elemson* 1-1 1-1 3-6 0-1 1 2 4-2-6 3 13 1 0 0 0 2 3 Elemson* 1-1 1-1 3-6 0-1 1 2 4-2-6 3 13 1 0 0 0 2 3 Elemson* 1-1 1-1 3-6 0-1 1 2 4-2-6 3 13 1 0 0 0 2 3 Elemson* 1-1 1-1 3-6 0-1 1 2 4-2-6 3 13 1 0 0 0 2 3 Elemson* 1-1 1-1 3-6 0-1 1 2 2-2 3-2-3 3 3 1 1 0 0 0 2 3 Elemson* 1-1 1-1 3-6 0-1 1 2 2-2 3-2-3 3 3 1 1 0 0 0 2 3 Elemson* 1-1 1-1 3-6 0-1 1 2 2-2-4 3 3 3 1 0 0 0 2 3 Elemson* 1-1 1-1 3-6 0-1 1 2 2-2-4 3 3 3 1 0 0 0 1 1 4 Elemson* 1-1 1-1 1 2-2 2-2-4 3 3 3 1 0 0 0 2 3 Elemson* 1-1 1 1 1 2 3-2-2 3-2-3 5	SC State*	1-5	0-1	3-4	4-3-7	3	5	3	1	0	3	26
at Ohio State* 4-8 0-1 1-1 5-3-8 1 9 2 1 0 0 24 at Kentucky* 1-8 0-1 5-6 1-3-4 3 7 2 1 0 2 34 at Penn* 1-4 0-0 4-4 2-3-5 2 6 2 2 0 1 25 at Rutgers* 1-4 0-0 3-5 3-3-6 2 5 1 0 0 1 28 Nicholls State* 5-7 0-0 2-7 4-0-4 2 12 4 1 0 2 28 UCSB** 8-10 0-0 1-3 3-2-5 1 17 2 2 0 24 Newada* 1-3 0-0 0-0 2-3-5 0 2 1 1 0 0 22 4 4 2 0 3 26 Kent State* 1-7 0-	vs. Old Dominion*	2-4	0-0	3-4	1-3-4	2	7	3	0	0	0	29
at Kentucky*	vs. BYU*	3-6	0-0	3-4	1-2-3	0	9	2	0	0	1	30
at Penn* 1-4 0-0 4-4 2-3-5 2 6 2 2 0 1 25 at Rutgers* 1-4 0-0 3-5 3-3-6 2 5 1 0 0 1 28 Nicholls State* 5-7 0-0 2-7 4-0-4 2 12 4 1 0 2 28 UCSB* 8-10 0-0 1-3 3-2-5 1 17 2 2 0 0 24 Nevada* 1-3 0-0 0-0 2-3-5 0 2 1 1 0 0 23 Valparaiso* 3-7 0-0 0-0 2-1-3 4 6 4 2 0 3 26 Kent State* 1-7 0-1 0-0 2-0 1 2 1 0 0 2 24 4 1 0 2 36 UNC Astaville* 2-6 0-0 1-4<	at Ohio State*	4-8	0-1	1-1	5 -3-8	1	9	2	1	0	0	24
at Rutgers* 1-4 0-0 3-5 3-3-6 2 5 1 0 0 1 28 Nicholls State* 5-7 0-0 2-7 4-0-4 2 12 4 1 0 2 28 UCSB* 8-10 0-0 1-3 3-2-5 1 177 2 2 0 0 24 Nevada* 1-3 0-0 0-0 2-3-5 0 2 1 1 0 0 23 Valparaiso* 3-7 0-0 0-0 2-3-5 0 2 1 1 0 0 23 Valparaiso* 3-7 0-0 0-0 2-1-3 4 6 4 2 0 3 26 Kent State* 1-7 0-1 0-0 2-0-2 1 2 1 0 0 2 24 at Clemson* 2-8 0-0 2-2 4-6-10 0 6 4 1 0 2 36 UNC Asheville* 2-6 0-0 1-2 1-3-4 2 5 5 1 0 0 1 30 NC State* 2-6 0-0 1-2 1-3-4 2 5 5 4 0 0 2 24 at Georgia Tech* 4-7 0-0 0-1 3-1-4 3 8 0 1 0 2 33 Maryland* 2-9 2-3 3-4 2-0-2 4 9 1 1 0 1 26 at Mimmi* 3-4 1-1 2-2 1-2-3 3 9 0 0 0 0 0 2 29 Boston College* 4-6 1-1 1-2 0-2-2 2 10 0 1 0 3 25 at Florida State* 0-3 0-1 4-4 1-3-4 3 4 1 4 0 0 31 Duke* 3-10 2-4 8-8 3-2-5 1 16 3 2 0 1 33 Uclemson* 1-1 1-1 3-6 0-1-1 2 6 0 3 0 1 24 at Virginia* 3-5 1-2 0-0 0-6-6 1 7 3 2 0 0 32 at NC State* 6-9 0-0 1-2 4-2-6 3 13 1 2 0 2 32 tir NC State* 6-9 0-0 1-2 4-2-6 3 13 1 0 0 1 29 Florida State* 5-7 1-2 2-2 3-0-3 5 13 1 0 0 0 23 at Boston College* 3-4 0-0 0-0 2-1-3 1 6 3 1 0 0 2 32 tir NC State* 6-9 0-0 1-2 4-2-6 3 13 1 0 0 0 23 at Boston College* 3-4 0-0 0-0 2-1-3 1 6 3 10 1 29 Florida State* 5-7 1-2 2-2 3-0-3 5 13 1 0 0 0 23 at Boston College* 3-4 0-0 0-0 2-1-3 1 6 3 1 0 0 1 29 Florida State* 5-7 1-2 2-2 3-0-3 5 13 1 0 0 0 23 at Boston College* 1-6 0-1 0-0 0-3-3 3 2 2 2 5 0 0 27 FSU (ACC)* 4-5 2-2 0-0 2-4-6 2 10 4 3 0 0 32 Va. Tech (ACC)* 5-8 0-1 0-0 1-2-3 2 4 6 3 0 0 2 28 Wash SM (NCAA)* 0-1 0-0 1-2 2-2-4 3 3 1 0 0 0 1 1 4 Arkansas (NCAA)* 2-3 0-1 0-0 1-2-2-7 3 6 2 0 4 0 0 0 28 Vash St (NCAA)* 0-1 0-0 0-2 2-5-7 3 6 2 0 0 0 2 35	at Kentucky*	1-8	0-1	5-6	1-3-4	3	7	2	1	0	2	34
Nicholls State* 5-7 0-0 2-7 4-0-4 2 12 4 1 0 2 28 UCSB* 8-10 0-0 1-3 3-2-5 1 17 2 2 0 0 24 Nevada* 1-3 0-0 0-0 2-3-5 0 2 1 1 0 0 23 Valparaiso* 3-7 0-0 0-0 2-1-3 4 6 4 2 0 3 26 Kent State* 1-7 0-1 0-0 2-0-2 1 2 1 0 0 2 24 at Clemson* 2-8 0-0 2-2 4-6-10 0 6 4 1 0 2 36 UNC Asheville* 2-6 0-0 1-4 2-5-7 3 5 1 0 0 1 30 NC State* 2-6 0-0 1-2 1-3-4 2 5 5 4 0 0 24 at Georgia Tech* 4-7 0-0 0-1 3-1-4 2 5 5 5 4 0 0 24 at Georgia Tech* 4-7 0-0 0-1 3-1-4 2 5 5 5 4 0 0 24 at Georgia Tech* 4-7 0-0 0-1 3-1-4 3 8 0 1 0 2 33 Maryland* 2-9 2-3 3-4 2-0-2 4 9 1 1 0 1 2 33 Maryland* 3-4 1-1 2-2 1-2-3 3 9 0 0 0 0 0 29 Boston College* 4-6 1-1 1-2 0-2-2 2 10 0 1 0 1 0 3 25 at Florida State* 0-3 0-1 4-4 1-3-4 3 4 1 4 0 0 31 Duke* 3-10 2-4 8-8 3-2-5 1 1 6 3 2 0 1 33 Clemson* 1-1 1-1 3-6 0-1-1 2 6 0 3 0 1 24 at NC State* 3-5 1-2 0-0 0-6-6 1 7 3 2 0 0 35 Virginia Tech* 1-4 1-2 2-4 0-4-4 1 5 2 3 1 1 2 7 at NC State* 2-4 0-1 0-0 1-4-5 3 4 6 6 0 2 30 at Boston College* 3-4 0-0 0-0 2-1-3 1 6 3 1 0 1 29 Wake Forest* 2-4 0-1 0-0 1-4-5 3 4 6 6 0 2 30 at Boston College* 3-4 0-0 0-0 2-1-3 1 6 3 1 0 1 29 FISIORIA State* 5-7 1-2 2-2 3-0 3 5 13 1 0 0 2 23 Vake Forest* 2-4 0-1 0-0 1-4-5 3 4 6 6 0 2 30 at Boston College* 3-4 0-0 0-0 2-1-3 1 6 3 1 0 1 29 FISIORIA State* 1-6 0-1 0-0 0-3-3 3 2 2 5 5 0 0 27 FSU (ACC)* 4-5 2-2 0-0 2-4-6 2 10 4 3 0 0 32 VX. Tech (ACC)* 5-8 0-1 0-0 4-1-5 1 10 4 4 0 2 31 Clemson (ACC)* 5-8 0-1 0-0 4-1-5 1 10 4 4 0 2 31 Clemson (ACC)* 5-8 0-1 0-0 1-2 2-2-4 3 3 1 0 0 0 1 14 Arkansas (NCAA)* 2-3 0-1 0-0 1-2 2-2-4 3 6 2 0 0 2 35	at Penn*	1-4	0-0	4-4	2-3-5	2	6	2	2	0	1	25
UCSB*	at Rutgers*	1-4	0-0	3-5	3-3-6	2	5	1	0	0	1	28
Nevada*	Nicholls State*	5-7	0-0	2-7	4-0-4	2	12	4	1	0	2	28
Valparaiso* 3-7 0-0 0-0 2-1-3 4 6 4 2 0 3 26 Kent State* 1-7 0-1 0-0 2-0-2 1 2 1 0 0 2 24 at Clemson* 2-8 0-0 2-2 4-6-10 0 6 4 1 0 2 36 UNC Asheville* 2-6 0-0 1-4 2-5-7 3 5 1 0 0 1 30 NC State* 2-6 0-0 1-2 1-3-4 2 5 5 4 0 0 24 at Georgia Tech* 4-7 0-0 0-1 3-1-4 3 8 0 1 0 2 33 Maryland* 2-9 2-3 3-4 2-0-2 4 9 1 1 0 2 2 Boston College* 4-6 1-1 1-2 0-2-2 2 10 <td>UCSB*</td> <td>8-10</td> <td>0-0</td> <td>1-3</td> <td>3-2-5</td> <td>1</td> <td>17</td> <td>2</td> <td>2</td> <td>0</td> <td>0</td> <td>24</td>	UCSB*	8 -10	0-0	1-3	3-2-5	1	17	2	2	0	0	24
Kent State* 1-7 0-1 0-0 2-0-2 1 2 1 0 0 2 24 at Clemson* 2-8 0-0 2-2 4-6-10 0 6 4 1 0 2 36 UNC Asheville* 2-6 0-0 1-4 2-5-7 3 5 1 0 0 1 30 NC State* 2-6 0-0 1-2 1-3-4 2 5 5 4 0 0 24 at Georgia Tech* 4-7 0-0 0-1 3-14 3 8 0 1 0 2 33 34 2-0-2 4 9 1 1 0 2 33 34 2-0-2 4 9 1 1 0 1 2 33 34 2-0-2 4 9 1 1 0 1 2 4 4 1 0 0 0 2 9 3 1	Nevada*	1-3	0-0	0-0	2-3-5	0	2	1	1	0	0	23
at Clemson* 2-8 0-0 2-2 4-6-10 0 6 4 1 0 2 36 UNC Asheville* 2-6 0-0 1-4 2-5-7 3 5 1 0 0 1 30 NC State* 2-6 0-0 1-2 1-3-4 2 5 5 4 0 0 24 at Georgia Tech* 4-7 0-0 0-1 3-1-4 3 8 0 1 0 2 33 Maryland* 2-9 2-3 3-4 2-0-2 4 9 1 1 0 1 26 at Miami* 3-4 1-1 1-2-2 1-2-3 3 9 0 0 0 0 29 Boston College* 4-6 1-1 1-2 2-2-2 2 10 0 1 0 3 25 at Florida State* 0-3 0-1 4-4 1-3-4 3 4 <		3-7	0-0	0-0	2-1-3	4	6	4	2	0	3	26
UNC Asheville* 2-6 0-0 1-4 2-5-7 3 5 1 0 0 1 30 NC State* 2-6 0-0 1-2 1-3-4 2 5 5 5 4 0 0 24 at Georgia Tech* 4-7 0-0 0-1 3-1-4 3 8 0 1 0 2 33 Maryland* 2-9 2-3 3-4 2-0-2 4 9 1 1 0 1 26 at Miami* 3-4 1-1 2-2 1-2-3 3 9 0 0 0 0 0 29 Boston College* 4-6 1-1 1-2 0-2-2 2 10 0 1 0 3 25 at Florida State* 0-3 0-1 4-4 1-3-4 3 4 1 4 0 0 31 Duke* 3-10 2-4 8-8 3-2-5 1 16 3 2 0 1 33 Clemson* 1-1 1-1 3-6 0-1-1 2 6 0 3 0 1 24 at Virginia* 3-5 1-2 0-0 0-6-6 1 7 3 2 0 0 35 Virginia Tech* 1-4 1-2 2-4 0-4 4 1 5 2 3 1 1 27 at NC State* 6-9 0-0 1-2 4-2-6 3 13 1 2 0 2 32 Wake Forest* 2-4 0-1 0-0 1-4-5 3 4 6 6 6 0 2 30 at Boston College* 3-4 0-0 0-0 2-1-3 1 6 3 1 0 1 29 Florida State* 5-7 1-2 2-2 3-0-3 5 13 1 0 0 0 23 at Duke* 1-6 0-1 0-0 0-3-3 3 2 2 5 0 0 27 FSU (ACC)* 4-5 2-2 0-0 2-4-6 2 10 4 3 0 0 32 VIA. Tech (ACC)* 5-8 0-1 0-0 4-1-5 1 10 4 4 0 2 34 MSM (NCAA)* 1-4 0-0 1-2 2-2-4 3 6-9 0 10 1 2 0 2 34 MSM (NCAA)* 2-3 0-1 0-0 1-2 2-2-4 3 3 1 1 0 0 1 14 Arkansas (NCAA)* 2-3 0-1 0-0 0-1-2 2-2-4 3 6-3 0 0 0 28 Wash St (NCAA)* 0-1 0-0 0-0 2-1-3 2 4 6 3 0 0 28 Wash St (NCAA)* 2-3 0-1 0-0 0-1-2 2-2-5 3 6 2 0 0 2 35	Kent State*	1-7	0-1	0-0	2-0-2	1	2	1	0	0	2	24
NC State* 2-6 0-0 1-2 1-3-4 2 5 5 4 0 0 24 at Georgia Tech* 4-7 0-0 0-1 3-1-4 3 8 0 1 0 2 33 Maryland* 2-9 2-3 3-4 2-0-2 4 9 1 1 0 1 26 at Miami* 3-4 1-1 2-2 1-2-3 3 9 0 0 0 0 0 29 Boston College* 4-6 1-1 1-2 0-2-2 2 10 0 1 0 3 25 at Florida State* 0-3 0-1 4-4 1-3-4 3 4 1 4 0 0 31 Duke* 3-10 2-4 8-8 3-2-5 1 1 6 3 2 0 1 33 Clemson* 1-1 1-1 3-6 0-1-1 2 6 0 3 0 1 24 at Virginia* 3-5 1-2 0-0 0-6-6 1 7 3 2 0 0 35 Virginia Tech* 1-4 1-2 2-4 0-4-4 1 5 2 3 1 1 2 2 32 Wake Forest* 2-4 0-1 0-0 1-2 4-2-6 3 13 1 1 2 0 2 32 Wake Forest* 2-4 0-1 0-0 1-4-5 3 4 6 6 0 2 30 at Boston College* 3-4 0-0 0-0 2-1-3 1 6 3 1 0 1 29 Florida State* 5-7 1-2 2-2 3-0-3 5 13 1 0 0 23 at Duke* 1-6 0-1 0-0 0-3-3 3 2 2 5 5 0 0 27 FSU (ACC)* 4-5 2-2 0-0 2-4-6 2 10 4 3 0 0 32 VA. Tech (ACC)* 5-8 0-1 0-0 4-1-5 1 10 4 4 0 2 31 Clemson (ACC)* 4-11 0-0 1-2 2-2-4 3 3 1 1 0 0 0 22 Wake Missing (NCAA)* 1-4 0-0 1-2 2-2-4 3 3 1 1 0 0 0 22 Wash (NCAA)* 1-4 0-0 1-2 2-2-4 3 3 1 1 0 0 0 1 1 4 0 2 3 1 0 0 0 22 0 0 0 0 0 0 0 0 0 0 0 0 0 0	at Clemson*	2-8	0-0	2-2	4-6-10	0	6	4	1	0	2	36
at Georgia Tech* 4-7 0-0 0-1 3-1-4 3 8 0 1 0 2 33 Maryland* 2-9 2-3 3-4 2-0-2 4 9 1 1 0 1 26 at Miami* 3-4 1-1 2-2 1-2-3 3 9 0 0 0 0 29 Boston College* 4-6 1-1 1-2 0-2-2 2 10 0 1 0 3 25 at Florida State* 0-3 0-1 4-4 1-3-4 3 4 1 4 0 0 31 Duke* 3-10 2-4 8-8 3-2-5 1 16 3 2 0 1 33 Clemson* 1-1 1-1 3-6 0-1-1 2 6 0 3 0 1 2 4 at Virginia* 3-5 1-2 0-0 0-6-6 1 7	UNC Asheville*	2-6	0-0	1-4	2-5-7	3	5	1	0	0	1	30
Maryland* 2-9 2-3 3-4 2-0-2 4 9 1 1 0 1 26 at Miami* 3-4 1-1 2-2 1-2-3 3 9 0 0 0 0 29 Boston College* 4-6 1-1 1-2 0-2-2 2 10 0 1 0 3 25 at Florida State* 0-3 0-1 4-4 1-3-4 3 4 1 4 0 0 31 Duke* 3-10 2-4 8-8 3-2-5 1 16 3 2 0 1 33 Clemson* 1-1 1-1 3-6 0-1.1 2 6 0 3 0 1 24 at Virginia* 3-5 1-2 0-0 0-6-6 1 7 3 2 0 0 35 Virginia** 1-4 1-2 2-4 0-4-4 1 5	NC State*	2-6	0-0	1-2	1-3-4	2	5	5	4	0	0	24
Maryland* 2-9 2-3 3-4 2-0-2 4 9 1 1 0 1 26 at Mimiri* 3-4 1-1 2-2 1-2-3 3 9 0 0 0 0 29 Boston College* 4-6 1-1 1-2 2-2 2 10 0 1 0 3 25 at Florida State* 0-3 0-1 4-4 1-3-4 3 4 1 4 0 0 31 Duke* 3-10 2-4 8-8 3-2-5 1 16 3 2 0 1 33 Clemson* 1-1 1-1 3-6 0-1-1 2 6 0 3 0 1 24 at Virginia* 3-5 1-2 0-0 0-6-6 1 7 3 2 0 0 35 Virginia Tech* 1-4 1-2 2-4 0-4-4 1 5	at Georgia Tech*	4-7	0-0	0-1	3-1-4	3	8	0	1	0	2	33
Boston College* 4-6	Maryland*	2-9	2-3	3-4	2-0-2	4	9	1	1	0	1	26
at Florida State* 0-3 0-1 4-4 1-3-4 3 4 1 4 0 0 31 Duke* 3-10 2-4 8-8 3-2-5 1 16 3 2 0 1 33 Clemson* 1-1 1-1 3-6 0-1-1 2 6 0 3 0 1 24 at Virginia* 3-5 1-2 0-0 0-6-6 1 7 3 2 0 0 35 Virginia Tech* 1-4 1-2 2-4 0-4-4 1 5 2 3 1 1 27 at NC State* 6-9 0-0 1-2 4-2-6 3 13 1 2 0 2 32 Wake Forest* 2-4 0-1 0-0 1-2 4-2-6 3 13 1 2 0 2 32 Wake Forest* 2-4 0-1 0-0 1-4-5 3 4 6 6 0 2 30 at Boston College* 3-4 0-0 0-0 2-1-3 1 6 3 1 0 0 1 29 Florida State* 5-7 1-2 2-2 3-0-3 5 13 1 0 0 0 23 at Duke* 1-6 0-1 0-0 0-3-3 3 2 2 5 0 0 27 FSU (ACC)* 4-5 2-2 0-0 2-4-6 2 10 4 3 0 0 32 Va. Tech (ACC)* 5-8 0-1 0-0 4-1-5 1 10 4 4 0 2 31 Clemson (ACC)* 5-8 0-1 0-0 2-4 3-6-9 0 10 1 2 0 34 MSM (NCAA)* 1-4 0-0 1-2 2-2-4 3 3 1 0 0 1 14 Arkansas (NCAA)* 2-3 0-1 0-0 1-2 3 2 4 6 3 0 0 28 Wash St (NCAA)* 2-3 0-1 0-0 1-2 2-5-7 3 6 2 0 0 2 35	at Miami*	3-4	1-1	2-2	1-2-3	3	9	0	0	0	0	29
at Florida State* 0-3 0-1 4-4 1-3-4 3 4 1 4 0 0 3 31 Duke* 3-10 2-4 8-8 3-2-5 1 166 3 2 0 1 33 32 Clemson 1-1 1-1 3-6 0-1-1 2 6 0 3 0 1 24 at Virginia* 3-5 1-2 0-0 0-6-6 1 7 3 2 0 0 35 Virginia Tech* 1-4 1-2 2-4 0-4-4 1 5 2 3 1 1 2 7 3 2 0 0 35 Virginia Tech* 6-9 0-0 1-2 4-2-6 3 13 1 2 0 2 32 Wake Forest* 2-4 0-1 0-0 1-4-5 3 4 6 6 0 2 30 at Boston College* 3-4 0-0 0-0 2-1-3 1 6 3 1 1 0 1 29 Florida State* 5-7 1-2 2-2 3-0-3 5 13 1 0 0 1 29 Florida State* 5-7 1-2 2-2 3-0-3 5 13 1 0 0 0 23 at Duke* 1-6 0-1 0-0 0-3-3 3 2 2 5 0 0 27 FSU (ACC)* 4-5 2-2 0-0 2-4-6 2 10 4 3 0 0 32 Va. Tech (ACC)* 5-8 0-1 0-0 4-1-5 1 10 4 4 0 2 31 Clemson (ACC)* 4-11 0-0 2-4 3-6-9 0 10 1 2 0 2 34 MSM (NCAA)* 1-4 0-0 1-2 2-2-4 3 3 1 0 0 1 1 2 34 MSM (NCAA)* 1-4 0-0 1-2 2-2-4 3 3 1 0 0 0 1 1 14 Arkansas (NCAA)* 2-3 0-1 0-0 1-2-3 2 4 6 3 0 0 0 28 Wash St (NCAA)* 2-3 0-1 0-0 0-2 2-5-7 3 6 2 0 0 0 2 35	Boston College*	4-6	1-1	1-2	0-2-2	2	10	0	1	0	3	25
Clemson* 1-1 1-1 3-6 0-1-1 2 6 0 3 0 1 24 at Virginia* 3-5 1-2 0-0 0-6-6 1 7 3 2 0 0 35 Virginia Tech* 1-4 1-2 2-4 0-4-4 1 5 2 3 1 1 27 at NC State* 6-9 0-0 1-2 4-2-6 3 13 1 2 0 2 32 Wake Forest* 2-4 0-1 0-0 1-4-5 3 4 6 6 0 2 30 at Boston College* 3-4 0-0 0-0 2-1-3 1 6 3 1 0 1 29 Florida State* 5-7 1-2 2-2 3-0-3 3 1 0 0 23 FSU (ACC)* 4-5 2-2 0-0 2-4-6 2 10 4 <td< td=""><td></td><td>0-3</td><td>0-1</td><td>4-4</td><td>1-3-4</td><td>3</td><td>4</td><td>1</td><td>4</td><td>0</td><td>0</td><td>31</td></td<>		0-3	0-1	4-4	1-3-4	3	4	1	4	0	0	31
at Virginia* 3-5 1-2 0-0 0-6-6 1 7 3 2 0 0 35 Virginia Tech* 1-4 1-2 2-4 0-4-4 1 5 2 3 1 1 2 27 at NC State* 6-9 0-0 1-2 4-2-6 3 13 1 2 0 2 32 Wake Forest* 2-4 0-1 0-0 1-4-5 3 4 6 6 0 2 30 at Boston College* 3-4 0-0 0-0 2-1-3 1 6 3 1 0 1 29 Florida State* 5-7 1-2 2-2 3-0-3 5 13 1 0 0 1 29 at Duke* 1-6 0-1 0-0 0-3-3 3 2 2 5 0 0 27 FSU (ACC)* 4-5 2-2 0-0 2-4-6 2 10 4 3 0 0 32 Va. Tech (ACC)* 5-8 0-1 0-0 4-1-5 1 10 4 4 0 2 31 Clemson (ACC)* 1-4 1 0-0 1-2 2-2-4 3 3 1 0 0 1 1 2 34 MSM (NCAA)* 1-4 0-0 1-2 2-2-4 3 3 1 0 0 1 1 4 Arkansas (NCAA)* 2-3 0-1 0-0 1-2-3 2 4 6 3 0 0 28 Wash St (NCAA)* 0-1 0-0 0-0 1-1-2 2 0 4 0 0 0 27 Louisville (NCAA)* 3-5 0-0 0-2 2-5-7 3 6 2 0 0 2 3 5	Duke*	3-10	2-4	8-8	3-2-5	1	16	3	2	0	1	33
Virginia Tech* 1-4 1-2 2-4 0-4-4 1 5 2 3 1 1 27 at NC State* 6-9 0-0 1-2 4-2-6 3 13 1 2 0 2 32 Wake Forest* 2-4 0-1 0-0 1-4-5 3 4 6 6 0 2 30 at Boston College* 3-4 0-0 0-0 2-1-3 1 6 3 1 0 1 29 Florida State* 5-7 1-2 2-2 3-0-3 5 13 1 0 0 0 23 at Duke* 1-6 0-1 0-0 0-3-3 3 2 2 5 0 0 27 FSU (ACC)* 4-5 2-2 0-0 2-4-6 2 10 4 3 0 0 32 Va. Tech (ACC)* 5-8 0-1 0-0 2-4-15 1 10	Clemson*	1-1	1-1	3-6	0-1-1	2	6	0	3	0	1	24
at NC State* 6-9 0-0 1-2 4-2-6 3 13 1 2 0 2 32 Wake Forest* 2-4 0-1 0-0 1-4-5 3 4 6 6 0 2 30 at Boston College* 3-4 0-0 0-0 2-1-3 1 6 3 1 0 1 29 Florida State* 5-7 1-2 2-2 2-0-3 3 5 13 1 0 0 0 23 at Duke* 1-6 0-1 0-0 0-3-3 3 2 2 5 0 0 27 FSU (ACC)* 4-5 2-2 0-0 2-4-6 2 10 4 3 0 0 32 Va. Tech (ACC)* 5-8 0-1 0-0 2-15 1 10 4 4 0 2 31 Clemson (ACC)* 4-11 0-0 2-4 3-6-9	at Virginia*	3-5	1-2	0-0	0- 6 -6	1	7	3	2	0	0	35
at NC State* 6-9 0-0 1-2 4-2-6 3 13 1 2 0 2 32 Wake Forest* 2-4 0-1 0-0 1-4-5 3 4 6 6 0 2 30 at Boston College* 3-4 0-0 0-0 2-1-3 1 6 3 1 0 1 29 Florida State* 5-7 1-2 2-2 2-0.0 3 5 13 1 0 0 0 23 at Duke* 1-6 0-1 0-0 0-3-3 3 2 2 5 0 0 27 FSU (ACC)* 4-5 2-2 0-0 2-4-6 2 10 4 3 0 0 32 Va. Tech (ACC)* 5-8 0-1 0-0 2-1-5 1 10 4 4 0 2 31 Clemson (ACC)* 4-11 0-0 2-4 3-6-9	Virginia Tech*	1-4	1-2	2-4	0-4-4	1	5	2	3	1	1	27
Wake Forest* 2-4 0-1 0-0 1-4-5 3 4 6 6 0 2 30 at Boston College* 3-4 0-0 0-0 2-1-3 1 6 3 1 0 1 29 Florida State* 5-7 1-2 2-2 3-0-3 5 13 1 0 0 0 23 at Duke* 1-6 0-1 0-0 0-3-3 3 2 2 5 0 0 27 FSU (ACC)* 4-5 2-2 0-0 2-4-6 2 10 4 3 0 0 32 Va. Tech (ACC)* 5-8 0-1 0-0 2-4-5 1 10 4 4 0 2 31 Clemson (ACC)* 4-11 0-0 2-4 3-6-9 0 10 1 2 0 2 34 MSM (NCAA)* 1-4 0-0 1-2 2-2-4 3		6-9	0-0	1-2	4-2-6	3	13	1	2	0	2	32
Florida State* 5-7 1-2 2-2 3-0-3 5 13 1 0 0 0 23 at Duke* 1-6 0-1 0-0 0-3-3 3 2 2 2 5 0 0 27 FSU (ACC)* 4-5 2-2 0-0 2-4-6 2 10 4 3 0 0 32 VA. Tech (ACC)* 5-8 0-1 0-0 4-1-5 1 10 0 4 4 0 2 31 Clemson (ACC)* 4-11 0-0 2-4 3-6-9 0 10 1 2 0 2 34 MSM (NCAA)* 1-4 0-0 1-2 2-2-4 3 3 1 0 0 1 14 Arkansas (NCAA)* 2-3 0-1 0-0 1-2-3 2 4 6 3 0 0 28 Wash St (NCAA)* 0-1 0-0 0-0 1-1-2 2 0 4 0 0 0 27 Louisville (NCAA)* 3-5 0-0 0-2 2-5-7 3 6 2 0 0 2 35		2-4	0-1	0-0	1-4-5	3	4	6	6	0	2	30
at Duke* 1-6 0-1 0-0 0-3-3 3 2 2 5 0 0 27 FSU (ACC)* 4-5 2-2 0-0 2-4-6 2 10 4 3 0 0 32 Va. Tech (ACC)* 5-8 0-1 0-0 4-15 1 10 4 4 0 2 31 Clemson (ACC)* 4-11 0-0 2-4 3-6-9 0 10 1 2 0 2 34 MSM (NCAA)* 1-4 0-0 1-2 2-2-4 3 3 1 0 0 1 14 Arkansas (NCAA)* 2-3 0-1 0-0 1-2-3 2 4 6 3 0 0 28 Wash St (NCAA)* 0-1 0-0 0-0 1-1-2 2 0 4 0 0 2 7 Louisville (NCAA)* 3-5 0-0 0-2 2-5-7 3	at Boston College*	3-4	0-0	0-0	2-1-3	1	6	3	1	0	1	29
FSU (ACC)*	Florida State*	5-7	1-2	2-2	3-0-3	5	13	1	0	0	0	23
FSU (ACC)*	at Duke*	1-6	0-1	0-0	0-3-3	3	2	2	5	0	0	27
Va. Tech (ACC)* 5-8 0-1 0-0 4-1-5 1 10 4 4 0 2 31 Clemson (ACC)* 4-11 0-0 2-4 3-6-9 0 10 1 2 0 2 34 MSM (NCAA)* 1-4 0-0 1-2 2-2-4 3 3 1 0 0 1 14 Arkansas (NCAA)* 2-3 0-1 0-0 1-2-3 2 4 6 3 0 0 28 Wash St (NCAA)* 0-1 0-0 0-0 1-1-2 2 0 4 0 0 2 Louisville (NCAA)* 3-5 0-0 0-2 2-5-7 3 6 2 0 0 2 35			2 -2	0-0						0	0	
Clemson (ACC)* 4-11 0-0 2-4 3-6-9 0 10 1 2 0 2 34 MSM (NCAA)* 1-4 0-0 1-2 2-2-4 3 3 1 0 0 1 14 Arkansas (NCAA)* 2-3 0-1 0-0 1-2-3 2 4 6 3 0 0 28 Wash St (NCAA)* 0-1 0-0 0-0 1-1-2 2 0 4 0 0 0 27 Louisville (NCAA)* 3-5 0-0 0-2 2-5-7 3 6 2 0 0 2 35		5-8				1		4		0	2	
MSM (NCAA)* 1-4 0-0 1-2 2-2-4 3 3 1 0 0 1 14 Arkansas (NCAA)* 2-3 0-1 0-0 1-2-3 2 4 6 3 0 0 28 Wash St (NCAA)* 0-1 0-0 0-0 1-1-2 2 0 4 0 0 0 27 Louisville (NCAA)* 3-5 0-0 0-2 2-5-7 3 6 2 0 0 2 35						0		1	2	0		
Arkansas (NCAA)* 2-3 0-1 0-0 1-2-3 2 4 6 3 0 0 28 Wash St (NCAA)* 0-1 0-0 0-0 1-1-2 2 0 4 0 0 0 27 Louisville (NCAA)* 3-5 0-0 0-2 2-5-7 3 6 2 0 0 2 35			0-0	1-2		3	3	1	0	0	1	14
Wash St (NCAA)* 0-1 0-0 0-0 1-1-2 2 0 4 0 0 0 27 Louisville (NCAA)* 3-5 0-0 0-2 2-5-7 3 6 2 0 0 2 35		2-3	0-1			2	4	6	3	0	0	28
Louisville (NCAA)* 3-5 0-0 0-2 2-5-7 3 6 2 0 0 2 35												
										_		
	Kansas (NCAA)*	0-3	0-2	0-0	1-2-3							32

Game	FG	3FG	FT	2008-0 REB		PTS	Α	то	BL	K STI	_ MP
Rutgers	1-2	0-0	1-2	3-1-4	1	3	2	0	0	2	11
at Nevada	0-2	0-0	1-2	1-0-1	2	1	1	1	0	0	14
Boston College	0-0	0-0	0-0	2-1-3	2	0	1	1	0	0	14

Ginyard's Career Highs

Points: 17 vs. UC Santa Barbara (12/22/07); Field Goals: 8 vs. UC Santa Barbara (12/22/07) Three-Pointers: 2 on three occasions; Free Throws Made: 8 vs. Duke (2/6/08); Offensive Rebounds: 5 vs. Ohio State (11/29/06), at Ohio State (11/28/07); Rebounds: 10 at Clemson (1/6/08); Assists: 6 vs. Wake Forest (2/24/08); Turnovers: 6 vs. Wake Forest (2/24/08); Blocks: 2 at Davidson (11/14/07); Steals: 4 on three occasions (latest: 1/3/06 vs. Davidson)

minutes • Played significant role on both ends of the court in win at Duke • Tar Heels were plus 11 in scoring against the Blue Devils with him on the floor, including plus 10 in the second half • Had five points, three assists, no turnovers and two offensive rebounds and played solid defense at the twoguard and small forward positions • Played 13 minutes in the second half • In the 104-67 win over Wake Forest he grabbed three more offensive rebounds and had five points, three assists, a block and steal • Made both ends of a 1-and-1 with 22.1 seconds to play to give Carolina a 75-72 lead in its win at Boston College • Were his only two points of the game • First-half three-pointer in win over NC State was his second three-pointer of the season and first since Saint Louis

on Dec. 21.

March: Scored a season-high 13 points and added three rebounds, two assists and a steal in 86-72 win over Duke • Scored 11 second-half points, which is more than he scored in any previous game all year • Three-pointer with 11:24 to play may have been the key shot in the game • His third three of the year gave UNC a 56-50 lead moments after Duke had pulled within two at 50-48.

ACC Tournament: Averaged 14.3 minutes per game in the three wins • Six of his nine rebounds were on the offensive glass • Had four rebounds against Florida State and Boston College • Had three offensive boards and two assists vs. BC.


NCAA Tournament: Matched his career assist high with four and

was Carolina's defensive player of the game against Eastern Kentucky • Had two steals in each game • Played 17 minutes of solid defense against Michigan State • Helped limit Spartan star Drew Neitzel to 4 of 13 shooting in the second half • Made his first start of the year (first since Jan. 19, 2006) and helped UNC come from 16 points down to beat USC • Had 10 points and a career-high nine rebounds (four offensive) • Scored nine second-half points • Scored seven points on three offensive rebounds in a span of 3:28 midway through the second half that helped bring UNC from 10 points down (49-59) to within one point at 58-59 • First time in double figures since he had 13 vs. Duke on March 4 • Made second start of the season vs. Georgetown • Had three rebounds

and two assists • Only two points came from the free throw line.



Season Notes: Scored in double figures six times, including each of the last three regular-season ACC games • Shot 22 for 44 (.500) from the floor in the last nine games • Started the first 14 games at the two-guard slot • Had a season-high 14 points against Illinois and UNC Asheville • Had a season-high four steals against Gardner-Webb, Illinois and Davidson • Averaged 9.8 points in a five-game stretch in February that included wins over Wake Forest, NC State, Maryland, Virginia and Duke • Had surgery in September to repair a torn ligament in his left wrist, then battled a series of illnesses in January.







2005-06 GAME HIGHLIGHTS

December: Scored eight points, all in the second half in the win at No. 10 Kentucky, and sank a pair of free throws with 19 seconds left • Had 14 points, five rebounds, three assists and three steals vs. UNC Asheville and went 6 for 6 from the line.


January: Made two three-pointers at Virginia, the first time he hit multiple three-pointers in a game • Came off the bench for the first time and hit a key three-pointer in the second-half comeback win at Florida State • Had five points, four rebounds and two assists in 18 minutes • His three-pointer from the corner gave the Tar Heels a 64-59 lead.

February: Had six points, two offensive rebounds and a key steal on Feb. 7 vs. Duke • Had six points and five rebounds in win at Wake Forest • Had a key steal and layup in the decisive 8-0 run • Scored nine points in the win at NC State • Was 4 for 7 from the field and hit a three-pointer that cut into State's 18-14 lead (the Pack's largest lead of the night) • Scored three times in a span of 1:30 midway through the second half to increase UNC's lead to 18 • Scored in double figures for the first time in ACC play in the Feb. 26 win over Maryland • Had 12 points, two offensive rebounds, two assists and two steals.

March: Had 10 points, five rebounds and two assists in win over Virginia • This marked the first time as a Tar Heel he scored in double figures in consecutive games • Carolina's defensive player of the game after limiting J.J. Redick to one field goal in his last 16 attempts from the floor in UNC's 83-76 win at No. 1 Duke • Matched his ACC scoring high with 12 points • Added four rebounds, two assists and a steal in 23 minutes, his most extensive playing time in 19 games (since Southern California) · Matched his season-high with three assists in NCAA first round win over Murray State • Clinched the 69-65 NCAA Tournament win by making both ends of a 1-and-1 with 16.5 seconds to play.

PREP/PERSONAL

Ginyard was the Virginia Independent Schools Player of the Year, Gatorade Player of the Year and Mr. Basketball in Virginia • Attended Bishop O'Connell High School in Arlington, Va., and was coached by Joseph Wootten • First-team all-metro by the Washington Post and first-team All-Northern Virginia • Four-year starter, team went 116-19 in his four seasons • Career statistics include 1,615 points (14.2 per game), 520 rebounds (4.6 per game), 298 steals and 289 assists • Finished 31-3 as a senior winning the Virginia Independent Schools Division I state championship and the Catholic Invitational • As a senior he averaged 20.4 points, 4.9 rebounds, 3.0 steals and 2.7 assists • Shot 56 percent from the floor (34 percent from three-point range) • Scored a season-high 31 points on two occasions • MVP of Alhambra Invitational • Virginia Independent Schools Division I state champions in 2002, 2003 and 2005 • As a junior he averaged 13.2 points, 5.5 rebounds, 2.5 steals and 2.6 assists • Named MVP of the 2004 GlaxoSmithKline Holiday Invitational in Raleigh • Had 27 points and nine rebounds in leading Bishop O'Connell to win in finals • National Honor Society member and National Merit Scholar • Born Marcus Darrel Ginvard on May 8, 1987 • Son of Ronald Sr. and Annise Ginyard • Double-majoring in communication studies and sociology.



GINYARD BACK IN NEW ROLE

The fifth-year senior is glad to be healthy again.



by Adam Lucas, TarHeelBlue.com

Watching Marcus Ginyard shoot in the Smith Center practice gym one late summer afternoon, it's difficult to ignore the obvious.

That was also the case the last time he was seen on the court in public, unfortunately. Even Roy Williams said Ginyard "wasn't the old Marcus" when Ginyard made his abbreviated three-game appearance during the 2008-09 season. That year was eventually cut short by a lingering foot injury.

So as he moves around the three-point line firing jumper after jumper, you expect to see some slight evidence of favoritism for

that injured foot. But he never does, which allows you to focus on something even more striking: Ginyard's shot looks as good as it's ever looked in Chapel Hill.

"My shot feels great right now," he says. "I spent a lot of time working on it. In previous summers I've spent time working on it, but there's no question that I've been after it harder this summer than in the past. I've been in the gym every day, and tried to put in enough work that I feel comfortable with it. I don't want to think about it, I just want to let it go. That's what the best shooters do. I want to get confident in it and let it fly."

Technically, he's focused on holding his follow-through and keeping the ball off the palm of his hand. And while his offense will be a nice bonus, it's his defense that holds the key to his 2009-10 contributions. Before the Tar Heels applied the clamps in the postseason, a well-documented procession of perimeter players had big scoring nights against Carolina last season. It will be Ginyard's job—one he relishes—to defend those high-scoring opponents. Finally healthy again, he's ready to chase the league's best around screens.

Ginyard admitted that watching Carolina's championship season from the bench occasionally sparked conflicting emotions. His best friends were achieving their goals on the march to Detroit...but he was wearing a suit instead of the Tar Heel argyle.

Those mixed feelings remained as his 2009 senior classmates moved on to the next stage of their lives, while he prepared to return for a do-over 2010 senior year. Over the summer, however, a familiar feeling finally returned—excitement for a new season.

"When I got home at the end of the second summer session and started really working out hard, that's when I started getting excited about this year," Ginyard says. "Doing that work got me excited about looking forward to what I get to do this year."

CAREER NOTES

Carolina's leading returning scorer and rebounder and the most experienced player on the squad • Named to the preseason watch list for the John R. Wooden National Player of the Year award • Averaging 7.9 points and 4.3 rebounds in 115 games • Shooting 50.0 percent from the floor • Has 907 points • Scored his 900th point against Michigan State in the national championship game • Scored in double figures 38 times with a career high of 22 against Oral Roberts on Dec. 13, 2008 • Played for Team USA in the 2009 World University Games in Belgrade, Serbia • Helped the USA win a bronze medal • Was USA's second-leading scorer (9.6 per) and rebounder (5.9) in the seven-game tournament.

JUNIOR SEASON (2008-09)

Scored nine first-half points in national championship win over Michigan State, helping UNC build a 55-34 lead • Was fifth on the team in scoring with a careerbest 10.6 points per game and third in rebounding with 5.7 per game • Scored in double figures in the first 12 games, the longest stretch of his career (previous longest stretch was four), and 22 of 38 overall (nine of the last 20 games) • Made

46 for 99 from the floor in the last 12 games (.465) • Made 71 of his first 117 from the floor over the first 11 games (.607) • Averaged 14.6 points over the first 12 games • Scored 14 points in each of the two wins over Duke.

Scored a then-career-high 20 points on 10 of 16 shooting from the floor against Kentucky • Scored 14 first-half points as UNC built a 41-25 lead • Scored six straight points to give UNC an 8-2 lead and had 10 points in the first seven minutes • Added a career-high seven offensive boards, helping UNC to a 21-4 edge in secondchance points • Tied his previous career scoring high with 17 points in season opener vs. Penn • Was 7 for 11 from the floor, the first time he attempted 10 or more field goals since he hyperextended his knee at Virginia in February 2008 • Registered his second career double-double (first since Penn last year) when he scored 12 points and grabbed 10 boards at UC Santa Barbara.

Posted his third career doubledouble (and second on the road trip) in the Maui championship game against Notre Dame with 19 points and a career-high 13 rebounds • Was 8 for 12 from the floor and 3 for 3 from the line • Scored 13 second-half points • His emphatic slam dunk in the first half was one

of the most memorable plays of the three-day event.

Had nine rebounds, three blocks

and three steals to go with 17 points against UNC Asheville • Scored a career-high 22 points on 10 of 12 shooting from the floor against Oral Roberts • Scored 16 points in the first half, his highest scoring figure in a half in his career • Scored 15 against College of Charleston - had 10 points in the first half, which exceeded his scoring in the previous two games • Grabbed eight rebounds against Wake Forest and Miami (home) • Broke out of a scoring slump against Clemson with 15 points on 6 of 9 shooting from the floor (was his first double-figure scoring effort in an ACC game on the season) · Also played exceptional post defense, helping limit Trevor Booker to 3 of 6 field goals and seven points • Made two free throws with 3:30 to play to break a 71-all tie in the win at Florida State • Matched his season high with three blocks against Virginia (Feb. 7).

Scored 10 of his 14 points in the win at Duke in the first half • Was Carolina's leading scorer at the half as he made five field goals in the first seven minutes • Those five baskets helped Carolina build a 25-16 lead • Had two blocks and three steals in the home win over NC



THE THOMPSON FILE

• Full Name: Deon Marshall Thompson

• Born: Sept. 16, 1988, in Torrance, Calif. MAJOR

Sociology

MOTHER

Pat Thompson

PREP COACH

George Tachibana

GET TO KNOW DEON

Hobby: Finding new music Favorite video game: NBA 2K10

Favorite foods: Mac n' cheese, Mexican Favorite TV shows: 24/7, Entourage

Nobody can believe I watch: Animal Planet

Favorite movies: Ali, Lords of Dog Town, Casino Favorite musical performers: Jay-Z, Lil' Wayne,

If I could spend three hours doing anything, it

would be: sleeping If I could play another sport at Carolina, it

would be: Baseball

I chose my jersey number because: Kevin Garnett

The best player I've ever guarded: Marvin

Williams

My greatest sports moment: NCAA title I pretended to be (this player) as a kid: Michael

Jordan
Favorite NBA player: Kevin Garnett

Favorite NBA team: Los Angeles Lakers

Favorite former Carolina basketball player:

Rasheed Wallace

Talent I have outside of basketball: Beat boxing

Person I admire the most: My mom

My most prized possession is: NCAA

championship ring Post-school ambition: NBA

My SportsCenter dream highlight would be:

Back-to-back NCAA titles

The best thing about going to school at


Carolina is: The nice people

The best part about being a Tar Heel basketball player is: Wearing that jersey

The best thing about Coach Williams is: His

	THOMPSON'S CAREER STATISTICS																		
YEAR	GP-GS	MIN	AVG	FGM-A	PCT	3FGM-A	PCT	FTM-A	PCT	OFF	DEF	REB	AVG	Α	то	В	s	PTS	AVG
2006-07	38-1	473	12.4	77-138	55.8	0-0	_	24-37	64.9	40	53	93	2.4	16	36	17	18	178	4.7
2007-08	39-38	836	21.4	142-295	48.1	0-0		44-74	59.5	74	113	187	4.8	41	53	51	27	328	8.4
2008-09	38-37	943	24.8	164-333	49.2	0-0	_	73-113	64.6	70	146	216	5.7	26	48	40	35	401	10.6
Totals	115-76	2252	19.6	383-766	50.0	0-0		141-224	62.9	184	312	496	4.3	83	137	108	80	907	7.9







State • Scored 11 of his 13 points at Maryland in the first half, helping the Tar Heels to a 39-30 lead at the break • One of five Tar Heels to score in double figures in 79-71 home win over Duke • Had 14 points on 6 of 10 shooting against the Blue Devils • Made one of the game's biggest plays as he scored and converted a free throw to give UNC a 68-63 lead with 4:46 to play.

2009 ACC Tournament: Averaged 12.0 points and 6.0 rebounds in two games • Had 12 points against both Virginia Tech and Florida State • Made 10 of 18 shots from the floor (.556) • Was UNC's defensive player of the game against FSU, his first award of the season and fourth career (three of the four against FSU).

2009 NCAA Tournament: Had six points, eight rebounds, two blocks and two steals against Radford in the 2009 first round • Played a season-low 15 minutes against LSU, but was 3 for 3 from the floor • One of three Tar Heels in double figures with 10 points in regional final vs. Oklahoma • Made

all four of his shots from the floor in the second half • Had nine points and three rebounds (all in the first half) against Michigan State in the national championship • Averaged 8.2 points and 3.3 rebounds in the six games.

SOPHOMORE SEASON (2007-08)

Led UNC in blocks with 51 • Carolina's fifth-leading scorer at 8.4 points per game • Started 38 games at power forward • Third-leading rebounder at 4.8 per game • Scored in double figures 14 times with highs of 17 vs. Boston College and 16 vs. NC State and Arkansas • Scored eight or more points in 14 straight games prior to being injured on a breakaway attemp at Virginia on Feb. 12 • Began the year 3 for 16 (.188) from the free throw line, but made 41 of his last 58 (.707).

2007-08 GAME HIGHLIGHTS

Pre-ACC: Had 13 points, six boards and two blocks against Iona • Had 14 points and seven


rebounds at Ohio State • Scored 10 of his 14 in the second half, in which UNC rallied from a threepoint deficit • Scored eight points in an 11-2 Tar Heel run that gave UNC a 53-42 lead • First career double-double with 12 points and 10 rebounds at Penn • Had nine rebounds (five offensive) and three blocked shots at Rutgers • Careerhigh 12 rebounds, including six on the offensive glass vs. UC Santa Barbara • Blocked a career-high five shots and added 11 points, eight rebounds and three assists against Valparaiso • Blocks helped key the 27-2 run in the second half that secured the win.

January: Had eight points, five boards, two blocks and two steals against Kent State • An active game at Clemson with nine points, seven boards, a career-high four assists and two steals • Matched his career high with six offensive rebounds against UNC Asheville • Finished with eight points and nine rebounds • Scored a then-career-high 16 points against NC State • Had 10 points and three blocks in the first half as UNC built a 43-13

lead • Attempted a career-high 15 shots from the floor • Strong game on both ends of the floor against Boston College - won his first-ever defensive player of the game award and scored a career-high 17 points (13 in the first half) • Also tied his career highs with four assists and three steals • Made a career-high eight field goals in 10 attempts • Was 6 for 7 from the floor in the opening half as UNC built a 47-31 lead • All three steals led to Tar Heel baskets • Helped UNC force 17 turnovers and limited the Eagles to 42.4 percent shooting from the floor.

February: Had 11 points and five rebounds and was UNC's defensive player of the game at Florida State.
• Scored eight of his 11 points in the first half as Carolina weathered the loss of Ty Lawson and kept a 31-29 lead at the half • Made 5 of 6 shots from the floor and had 12 points and five rebounds before fouling out in home loss against Duke • Played only 18 minutes due to foul trouble • Picked up his fourth foul with 17 minutes to play and UNC trailing by four points •





Peyton William



Scored nine points in the opening half then added a three-point play to pull UNC within a point early in the second half • Had eight points, eight boards and two blocks in the double-OT win over Clemson • Had a big block on James Mays with 1:03 to play in regulation and the Tigers holding an 82-80 lead • Scored 12 points, eight in the second half, and had six rebounds and two steals despite playing with a hyperextended left knee for the last 36 minutes in the win at Virginia • Suffered the injury when he was fouled from behind on a breakaway attempt after he stole the ball near midcourt.

March: Had eight points, three assists and two blocked shots in the home win over Florida State • Scored seven points, grabbed nine rebounds (five offensive) and tied a career high with five blocks in the win at Duke • Helped UNC block 15 shots, second-most in UNC history.

2008 ACC Tournament: Had eight points, 10 rebounds and four blocks in the three wins • Made 3 of 15 shots from the floor • Carolina's

defensive player of the game against Florida State • Did not score against Virginia Tech, the first time all year he failed to register a point • Had five rebounds, two blocks and two steals in the championship game against Clemson.

2008 NCAA Tournament: He scored in double figures in three of the five NCAA Tournament games • Had 10 points against Louisville and six points, eight rebounds against Washington State in Charlotte • Key basket in the lane gave UNC a 68-64 lead over Louisville • Made 14 of 16 shots from the floor (87.5 percent) and averaged 15.5 points in opening weekend wins over Mount St. Mary's and Arkansas • The 31 points mark the highest back-to-back scoring totals in his career • Made all eight of his field goal attempts, scored 16 and added three assists and three blocks in 108-77 win over the Razorbacks • Had 15 points and eight rebounds against Mount St. Mary's • Scored nine first-half points (one more than he scored in three ACC Tourney games the previous week) • Was 6 for 8 from the floor and added four offensive boards.

FRESHMAN SEASON (2006-07)


Made 14 of his last 19 shots from the floor over the last six games • Shot 55.8 percent from the floor • Eleven of his final 16 rebounds came on the offensive glass • Scored in double figures twice -14 at Arizona and in the NCAA Tournament vs. Georgetown • Scored nine points against High Point, his highest output off the bench until the Georgetown game • Scored six points in nine minutes (3 of 4 from the floor) in the win over Ohio State, then the No. 1 ranked team in the coaches poll • Grabbed five rebounds in the win over Tennessee • Had eight points and three assists against Florida Atlantic • Scored eight points, including six straight UNC points in a key second-half run, in the win over Virginia • The Cavaliers led 46-41 before Thompson scored three straight UNC baskets • Also added two blocks and two steals in an active 13-minute stint • Scored all seven of his points in the first

half of UNC's win at 14th-ranked Clemson • Added two assists and a steal • Had two points, two offensive boards and three steals vs. Georgia Tech • Made his first collegiate start at Arizona in place of Brandan Wright (who was sick) and responded with season highs of 14 points and six rebounds • Made 7 of 8 shots from the floor • Played a season-high 23 minutes • Had six points and a season-high seven rebounds in 104-67 win over Wake Forest • Scored six points and had five rebounds in home win over NC State • Was 2 for 2 from the floor in the ACC Tournament finals vs. NC State • Scored four points against both Eastern Kentucky and Michigan State • Had three offensive rebounds in 13 minutes against the Spartans • Was outstanding in the East Regional final vs. Georgetown as he scored 14 points on 6 of 7 shooting from the floor and had six rebounds (four offensive) in 21 minutes.

Played for Team USA in the summer of 2007 in the Under 19 World Championships in Serbia, where he was the team's third-







leading scorer (10.0 ppg) and the leading rebounder (6.1) • Had 18 points and 13 rebounds in the semifinal win over France, 17 points in an earlier game against Lithuania and 16 in the gold medal loss to host Serbia • Led the team in scoring in the last two medal-round games • Shot 56.3 percent from the floor in the nine games, eight of which the USA won.

PREP/PERSONAL

Scored 30 or more points five times and had 20 or more rebounds on six occasions as a senior at Torrance High School • Had a foot injury early in his senior season • Played for head coach George Tachibana • Torrance Daily Breeze 2006 Player of the Year • Averaged

21.5 points, 13.8 rebounds and 4.6 blocked shots as a senior and 19.4 points, 11.3 boards and 4.6 blocks in 2005 • Senior scoring high of 36 points against Reno • Had 22 points and 22 rebounds in playoff win over South Torrance and 27 points, 16 rebounds and six blocks in regional loss to Hoover • Led Torrance to California Division II-A finals in 2006 and quarterfinals in 2005 • Had 28 points and 10 rebounds in upset win over No. 2 seed Paso Robles in 2006 Division II-A semifinals • Pioneer League co-MVP in 2005 • Majoring in sociology.

DE	ON 1	ГНО	MPS	son,	GAI	ME-E	3 Y -	GAN	ΛE		
				2006-07	7						
Game	FG 0-3	3FG	FT	REB	PF 1	PTS	A 1	TO		K STL	
vs. Sacred Heart vs. Winthrop	2-3	0-0	0-0	1-2-3 0-1-1	0	<u>0</u> 4	0	0	0	0	
Gardner-Webb	2-4	0-0	1-2	1-3-4	2	5	1	2	1	0	11
vs. Gonzaga	1-2	0-0	2-2	2-1-3	0	4	0	0	0	0	8
vs. Tennessee Ohio State	1-2 3-4	0-0	0-0 0-0	1-4-5 1-1-2	1	6	0	<u>2</u> 1	1	0	<u>10</u> 9
Kentucky	2-5	0-0	0-0	2-2-4	1	4	0	0	0	0	11
High Point	2-2	0-0	5-6	0-2-2	1	9	0	1	0	0	16
UNC Asheville	2-5	0-0	0-0	2-1-3	2	4	1	0	0	0	15
Florida Atlantic at Saint Louis	3-4 2-3	0-0	2-2 0-0	0-2-2	<u>3</u> 0	8	0	<u>3</u>	0	<u>1</u> 0	21 7
Rutgers	3-6	0-0	1-2	1-2-3	3	7	1	0	1	1	14
Dayton	0-2	0-0	2-2	0-2-2	4	2	1	4	2	2	14
Penn	2-3	0-0	2-3	1-1-2	3	6	0	1	0	0	12
Florida State Virginia	1-1 4-8	0-0	2-2 0-0	0-0-0 3-1-4	0	8	0	<u>1</u>	2	1 2	16 13
at Virginia Tech	3-3	0-0	0-2	0-0-0	2	6	0	0	0	0	10
at Clemson	3-6	0-0	1-1	1-1-2	1	7	2	0	0	1	13
Georgia Tech	1-2	0-0	0-0	2-0-2	0	2	1	2	1_	3	13
at Wake Forest at Arizona*	1-1 7 - 8	0-0	0-0 0-1	0-1-1 1-5-6	<u>3</u> 4	14	0	0	1	<u>0</u> 1	14 23
Miami	3-4	0-0	0-0	0-4-4	1	6	0	0	1	0	15
at NC State	1-2	0-0	0-0	0-1-1	2	2	0	2	0	1	12
at Duke	0-1	0-0	0-0	0-0-0	2	0	0	1	2	0	8
Wake Forest Virginia Tech	3-8 1-2	0-0	0-2 2-2	3-4-7 0-2-2	2	<u>6</u> 4	0	0	0	<u>1</u> 0	20 13
at Boston College	2-6	0-0	1-2	3-0-3	2	5	1	2	0	1	12
NC State	3-6	0-0	0-0	3-2-5	0	6	0	0	1	0	12
at Maryland	2-4	0-0	0-0	0-0-0	4	4	0	1	1	0	11
at Georgia Tech	1-3 1-4	0-0	1-2 0-0	0-1-1	<u>0</u> 1	2	0	0	0	<u>0</u> 1	<u>8</u>
Duke FSU (ACC)	1-4	0-0	0-0	2-1-3	4	2	1	3	0	0	14
BC (ACC)	1-1	0-0	0-0	2-0-2	2	2	0	0	0	0	10
NC State (ACC)	2-2	0-0	0-0	0-2-2	1	4	0	1	0	1	14
EKU (NCAA)	2-2 2-4	0-0	0-0 0-0	0-0-0 3-0-3	2	4	0	0	0	0	<u>5</u> 13
Mich St (NCAA) vs. USC (NCAA)	1-4	0-0	0-0	1-1-2	2	2	0	0	1	0	9
				<u> </u>							
vs. G'town (NCAA)	6-7	0-0	2-2	4-2-6	1	14	0	1	2	1	21
	6-7	0-0	2-2			14	0	1	2	1	21
vs. G'town (NCAA)				2007-08							
	6-7 FG 2-5	0-0 3FG 0-0	2-2 FT 0-0		3	14 PTS 4	A	1 TO 4		1 . K STL 0	
vs. G'town (NCAA) Game at Davidson* lona*	FG 2-5 6-8	3FG 0-0 0-0	FT 0-0 1-2	2007-08 REB 0-0-0 2-4-6	PF 2 4	PTS 4 13	A 1 2	TO 4 2	BL 0 2	. K STL 0 1	MP 15 23
vs. G'town (NCAA) Game at Davidson* lona* SC State*	FG 2-5 6-8 4-8	3FG 0-0 0-0 0-0	FT 0-0 1-2 0-2	2007-08 REB 0-0-0 2-4-6 2-2-4	PF 2 4 3	PTS 4 13 8	A 1 2 1	TO 4 2 2	BL 0 2 0	.K STL 0 1	MP 15 23 21
vs. G'town (NCAA) Game at Davidson* lona* SC State* vs. Old Dominion*	FG 2-5 6-8 4-8 3-5	3FG 0-0 0-0 0-0 0-0	FT 0-0 1-2 0-2 0-0	2007-08 REB 0-0-0 2-4-6 2-2-4 1-3-4	PF 2 4 3 4	PTS 4 13 8 6	A 1 2 1	TO 4 2 2 1	BL 0 2 0	0 1 1	MP 15 23 21 25
vs. G'town (NCAA) Game at Davidson* lona* SC State*	FG 2-5 6-8 4-8	3FG 0-0 0-0 0-0	FT 0-0 1-2 0-2	2007-08 REB 0-0-0 2-4-6 2-2-4	PF 2 4 3	PTS 4 13 8	A 1 2 1	TO 4 2 2	BL 0 2 0	.K STL 0 1	MP 15 23 21
vs. G'town (NCAA) Game at Davidson* lona* SC State* vs. Old Dominion* vs. BYU* at Ohio State* at Kentucky*	FG 2-5 6-8 4-8 3-5 3-8 7-12 2-6	3FG 0-0 0-0 0-0 0-0 0-0 0-0	FT 0-0 1-2 0-2 0-0 1-2 0-2 0-0	2007-08 REB 0-0-0 2-4-6 2-2-4 1-3-4 0-0-0 2-5-7 2-4-6	PF 2 4 3 4 4 2 0	PTS 4 13 8 6 7 14 4	A 1 2 1 1 0 1	TO 4 2 2 1 1 2 3 2 2	BL 0 2 0 1 0 0	.K STL 0 1 1 1 2 0 1 1	MP 15 23 21 25 20 20 22
vs. G'town (NCAA) Game at Davidson* Iona* SC State* vs. Old Dominion* vs. BYU* at Ohio State* at Kentucky* at Penn*	FG 2-5 6-8 4-8 3-5 3-8 7-12 2-6 6-10	3FG 0-0 0-0 0-0 0-0 0-0 0-0 0-0 0-0	FT 0-0 1-2 0-2 0-2 0-0 0-2	2007-08 REB 0-0-0 2-4-6 2-2-4 1-3-4 0-0-0 2-5-7 2-4-6 5-5-10	PF 2 4 3 4 4 2 0 2	PTS 4 13 8 6 7 14 4 12	A 1 2 1 1 0 1 1	TO 4 2 2 1 2 3 2 1	BL 0 2 0 1 0 0 1	K STL 0 1 1 1 2 0 1	MP 15 23 21 25 20 20 22 22
vs. G'town (NCAA) Game at Davidson* lona* SC State* vs. Old Dominion* vs. BYU* at Ohio State* at Kentucky* at Penn* at Rutgers*	FG 2-5 6-8 4-8 3-5 3-8 7-12 2-6 6-10 3-10	3FG 0-0 0-0 0-0 0-0 0-0 0-0 0-0 0-0 0-0	FT 0-0 1-2 0-2 0-0 0-2 0-0 0-2 0-0	2007-08 REB 0-0-0 2-4-6 2-2-4 1-3-4 0-0-0 2-5-7 2-4-6 5-5-10 5-4-9	PF 2 4 3 4 4 2 0 2 4	PTS 4 13 8 6 7 14 4 12 6	A 1 2 1 1 0 1 1 0 1	TO 4 2 2 1 2 3 2 1 1 1	BL 0 2 0 1 0 0 1 0 3	.K STL 0 1 1 1 2 0 1 1 1 1 1 1 1 1 1 1 1 1 1 1	MP 15 23 21 25 20 20 22 22 24
vs. G'town (NCAA) Game at Davidson* Iona* SC State* vs. Old Dominion* vs. BYU* at Ohio State* at Kentucky* at Penn*	FG 2-5 6-8 4-8 3-5 3-8 7-12 2-6 6-10	3FG 0-0 0-0 0-0 0-0 0-0 0-0 0-0	FT 0-0 1-2 0-2 0-2 0-0 0-2	2007-08 REB 0-0-0 2-4-6 2-2-4 1-3-4 0-0-0 2-5-7 2-4-6 5-5-10	PF 2 4 3 4 4 2 0 2	PTS 4 13 8 6 7 14 4 12	A 1 2 1 1 0 1 1	TO 4 2 2 1 2 3 2 1	BL 0 2 0 1 0 0 1	K STL 0 1 1 1 2 0 1	MP 15 23 21 25 20 20 22 22
vs. G'town (NCAA) Game at Davidson* Iona* SC State* vs. Old Dominion* vs. BYU* at Ohio State* at Kentucky* at Penn* at Rutgers* Nicholls State* UCSB* Nevada*	FG 2-5 6-8 4-8 3-5 3-8 7-12 2-6 6-10 3-10 2-5 3-7 5-10	3FG 0-0 0-0 0-0 0-0 0-0 0-0 0-0 0-0 0-0 0-	FT 0-0 1-2 0-2 0-0 1-2 0-0 0-0 1-6 2-2	2007-08 REB 0-0-0 2-4-6 2-2-4 1-3-4 0-0-0 2-5-7 2-4-6 5-5-10 5-4-9 0-3-3 6-6-12 1-3-4	PF 2 4 3 4 4 2 0 2 4 4 1 1 1	PTS 4 13 8 6 7 14 4 12 6 4 7 12	A 1 2 1 1 0 1 1 0 1 0 1 0 3 2	TO 4 2 2 1 2 3 2 1 1 0 1	BL 0 2 0 1 0 0 1 0 3 1 3 2	.K STL 0 1 1 1 2 0 1 1 1 1 0 0 0 1 1	MP 15 23 21 25 20 20 22 22 24 16 21 29
vs. G'town (NCAA) Game at Davidson* lona* SC State* vs. Old Dominion* vs. BYU* at Ohio State* at Kentucky* at Penn* at Rutgers* Nicholls State* UCSB* Nevada* Valparaiso*	FG 2-5 6-8 4-8 3-5 3-8 7-12 2-6 6-10 2-5 3-7 5-10 4-8	3FG 0-0 0-0 0-0 0-0 0-0 0-0 0-0 0-0 0-0 0-	FT 0-0 1-2 0-2 0-0 0-2 0-0 1-6 2-2 3-4	2007-08 REB 0-0-0 2-4-6 2-2-4 1-3-4 0-0-0 2-5-7 2-4-6 5-5-10 5-4-9 0-3-3 6-6-12 1-3-4 2-6-8	PF 2 4 3 4 4 2 0 2 4 4 1 1 0 0	PTS 4 13 8 6 7 14 4 12 6 4 7 12 11	A 1 2 1 1 0 1 1 0 1 0 1 0 3 2 3	TO 4 2 2 1 2 3 2 1 1 0 1 0 1	BL 0 2 0 1 0 0 1 1 0 3 1 1 3 2 5 5	.K STL 0 1 1 1 2 0 1 1 1 1 0 0 0 1 1 1 1 1 1 1	MP 15 23 21 25 20 20 22 22 24 16 21 29 26
vs. G'town (NCAA) Game at Davidson* lona* SC State* vs. Old Dominion* vs. BYU* at Ohio State* at Kentucky* at Penn* at Rutgers* Nicholls State* UCSB* Nevada* Valparaiso* Kent State*	FG 2-5 6-8 4-8 3-5 3-8 7-12 2-6 6-10 3-10 2-5 3-7 5-10 4-8 3-6	3FG 0-0 0-0 0-0 0-0 0-0 0-0 0-0 0-0 0-0 0-	FT 0-0 1-2 0-2 0-0 0-2 0-0 1-6 2-2 3-4 2-2	2007-08 REB 0-0-0 2-4-6 2-2-4 1-3-4 0-0-0 2-5-7 2-4-6 5-5-10 5-4-9 0-3-3 6-6-12 1-3-4 2-6-8 2-3-5	PF 2 4 3 4 4 2 0 0 2 4 4 1 1 0 0 1	PTS 4 13 8 6 7 14 4 12 6 4 7 12 11 8	A 1 2 1 1 0 1 1 0 1 0 3 2 3 0	TO 4 2 2 1 2 3 2 1 1 0 1 0 1 2	BL 0 2 0 1 0 0 1 0 3 1 3 2 5	.K STL 0 1 1 1 2 0 1 1 1 1 0 0 0 1 1 1 2 2 1 1 1 2 1 1 2 1 1 1 1	MP 15 23 21 25 20 20 22 22 24 16 21 29 26 27
vs. G'town (NCAA) Game at Davidson* lona* SC State* vs. Old Dominion* vs. BYU* at Ohio State* at Kentucky* at Penn* at Rutgers* Nicholls State* UCSB* Nevada* Valparaiso*	FG 2-5 6-8 4-8 3-5 3-8 7-12 2-6 6-10 2-5 3-7 5-10 4-8	3FG 0-0 0-0 0-0 0-0 0-0 0-0 0-0 0-0 0-0 0-	FT 0-0 1-2 0-2 0-0 0-2 0-0 1-6 2-2 3-4	2007-08 REB 0-0-0 2-4-6 2-2-4 1-3-4 0-0-0 2-5-7 2-4-6 5-5-10 5-4-9 0-3-3 6-6-12 1-3-4 2-6-8	PF 2 4 3 4 4 2 0 2 4 4 1 1 0 0	PTS 4 13 8 6 7 14 4 12 6 4 7 12 11	A 1 2 1 1 0 1 1 0 1 0 1 0 3 2 3	TO 4 2 2 1 2 3 2 1 1 0 1 0 1	BL 0 2 0 1 0 0 1 1 0 3 1 1 3 2 5 5	.K STL 0 1 1 1 2 0 1 1 1 1 0 0 0 1 1 1 1 1 1 1	MP 15 23 21 25 20 20 22 22 24 16 21 29 26
vs. G'town (NCAA) Game at Davidson* lona* SC State* vs. Old Dominion* vs. BYU* at Ohio State* at Kentucky* at Penn* at Rutgers* Nicholls State* UCSB* Nevada* Valparaiso* Kent State* at Clemson* UNC Asheville* NC State*	FG 2-5 6-8 4-8 3-5 3-8 7-12 2-6 6-10 3-10 2-5 3-7 5-10 4-8 3-6 4-10 3-14 7-15	3FG 0-0 0-0 0-0 0-0 0-0 0-0 0-0 0-0 0-0 0-	FT 0-0 1-2 0-2 0-0 1-2 0-2 0-0 0-2 0-0 1-6 2-2 3-4 2-2 2-2 2-2	2007-08 REB 0-0-0-0 2-4-6 2-2-4 1-3-4 0-0-0-0 2-5-7 2-4-6 5-5-19 0-3-3 6-6-12 1-3-4 2-6-8 2-3-5 3-4-7 6-3-9 2-3-5	PF 2 4 3 4 4 2 0 2 4 4 1 1 0 1 3 2 3	PTS 4 13 8 6 7 14 4 12 6 4 7 12 11 8 9 8 16	A 1 2 1 1 0 1 1 0 3 3 2 3 3 0 4 0 0 0	TO 4 2 2 1 2 3 2 1 1 0 1 2 2 1 1 1 0 1 1 2 1 1 1	BL 0 2 0 1 0 0 3 1 3 2 5 5 2 0 1 3	K STL 0 1 1 1 2 0 1 1 1 1 2 0 1 1 1 2 0 1 1 1 1	MP 15 23 21 25 20 22 22 24 16 21 29 26 27 31 27 25
vs. G'town (NCAA) Game at Davidson* lona* SC State* vs. Old Dominion* vs. BYU* at Ohio State* at Kentucky* at Penn* at Rutgers* Nicholls State* UCSB* Nevada* Valparaiso* Kent State* at Clemson* UNC Asheville* NC State* at Georgia Tech*	FG 2-5 6-8 4-8 3-5 3-8 7-12 2-6 6-10 3-10 2-5 3-7 5-10 4-8 3-6 4-10 3-14 7-15 4-7	3FG 0-0 0-0 0-0 0-0 0-0 0-0 0-0 0-0 0-0 0-	FT 0-0 1-2 0-0 1-2 0-0 0-0 0-0 1-6 2-2 1-2 2-2 1-1	2007-08 REB 0-0-0 2-4-6 2-2-4 0-0-0 2-5-7 2-4-6 5-5-10 5-4-9 0-3-3 6-6-12 1-3-4 2-6-8 2-3-5 3-4-7 6-3-9 2-3-5 1-2-3	PF 2 4 3 4 4 2 0 2 4 4 1 1 0 1 1 3 2 3 1 1	PTS 4 13 8 6 7 14 4 12 6 4 7 12 11 8 9 8 16 9	A 1 2 1 1 0 0 1 1 0 0 3 3 0 4 0 0 0 0 0	TO 4 2 2 1 2 3 2 1 1 0 1 0 1 2 2 1 1 1 1	BL 0 2 0 1 0 0 3 1 3 2 5 5 2 0 1 3 1 1	K STL 0 1 1 1 2 0 1 1 1 1 2 0 1 1 1 2 1 0 0 1 1 1 0 0 0 1 1 1 0 0 0 1 1 0 0 0 1 0	MP 15 23 21 25 20 20 22 22 24 16 21 29 26 27 31 27 31 27 25 24
vs. G'town (NCAA) Game at Davidson* lona* SC State* vs. Old Dominion* vs. BYU* at Ohio State* at Kentucky* at Penn* at Rutgers* Nicholls State* UCSB* Nevada* Valparaiso* Kent State* at Clemson* UNC Asheville* NC State* at Georgia Tech* Maryland*	FG 2-5 6-8 4-8 3-5 3-8 7-12 2-6 6-10 3-10 2-5 3-7 5-10 3-14 7-15 4-7 4-10	3FG 0-0 0-0 0-0 0-0 0-0 0-0 0-0 0-0 0-0 0-	FT 0-0 1-2 0-2 0-0 1-2 0-0 0-2 0-0 0-2 0-0 1-6 2-2 1-2 2-2 1-1 0-0	2007-08 REB 0-0-0 2-4-6 2-2-4 1-3-4 0-0-0 2-5-7 2-4-6 5-5-10 5-4-9 0-3-3 6-6-12 1-3-4 2-6-8 2-3-5 3-4-7 6-3-9 2-3-5 1-2-3	PF 2 4 3 4 4 4 2 0 0 2 4 4 1 1 1 0 1 3 3 2 3 1 1 2	PTS 4 13 8 6 7 14 4 12 6 4 7 12 11 8 9 8 16 9 8	A 1 2 1 1 0 0 1 1 0 0 3 3 0 4 0 0 0 0 2 2	TO 4 2 2 1 1 2 3 2 1 1 0 1 1 0 1 1 0 1 1 0 1 0 1 1 0 0 1 1 0 0 1 1 0 0 1 0 0 1 0	BL 0 2 0 1 1 0 0 1 3 1 3 2 5 2 0 1 3 1 2 2	.K STL 0 1 1 1 2 0 0 1 1 1 1 2 2 1 1 1 0 0 0 0	MP 15 23 21 25 20 20 22 24 16 27 31 27 25 24 17
vs. G'town (NCAA) Game at Davidson* lona* SC State* vs. Old Dominion* vs. BYU* at Ohio State* at Kentucky* at Penn* at Rutgers* Nicholls State* UCSB* Nevada* Valparaiso* Kent State* at Clemson* UNC Asheville* NC State* at Georgia Tech*	FG 2-5 6-8 4-8 3-5 3-8 7-12 2-6 6-10 3-10 2-5 3-7 5-10 4-8 3-6 4-10 3-14 7-15 4-7	3FG 0-0 0-0 0-0 0-0 0-0 0-0 0-0 0-0 0-0 0-	FT 0-0 1-2 0-0 1-2 0-0 0-0 0-0 1-6 2-2 1-2 2-2 1-1	2007-08 REB 0-0-0 2-4-6 2-2-4 0-0-0 2-5-7 2-4-6 5-5-10 5-4-9 0-3-3 6-6-12 1-3-4 2-6-8 2-3-5 3-4-7 6-3-9 2-3-5 1-2-3	PF 2 4 3 4 4 2 0 2 4 4 1 1 0 1 1 3 2 3 1 1	PTS 4 13 8 6 7 14 4 12 6 4 7 12 11 8 9 8 16 9	A 1 2 1 1 0 0 1 1 0 0 3 3 0 4 0 0 0 0 0	TO 4 2 2 1 2 3 2 1 1 0 1 0 1 2 2 1 1 1 1	BL 0 2 0 1 0 0 3 1 3 2 5 5 2 0 1 3 1 1	K STL 0 1 1 1 2 0 1 1 1 1 2 0 1 1 1 2 1 0 0 1 1 1 0 0 0 1 1 1 0 0 0 1 1 0 0 0 1 0	MP 15 23 21 25 20 20 22 22 24 16 21 29 26 27 31 27 31 27 25 24
vs. G'town (NCAA) Game at Davidson* lona* SC State* vs. Old Dominion* vs. BYU* at Ohio State* at Kentucky* at Penn* at Rutgers* Nicholls State* UCSB* Nevada* Valparaiso* Kent State* at Clemson* UNC Asheville* NC State* at Georgia Tech* Maryland* at Miami* Boston College* at Florida State*	FG 2-5 6-8 4-8 3-5 3-8 7-12 2-6 6-10 2-5 3-7 5-10 3-14 4-8 3-6 4-10 5-10 6-10 4-7 4-10 4-7	3FG 0-0 0-0 0-0 0-0 0-0 0-0 0-0 0-0 0-0 0-	FT 0-0 1-2 0-2 0-0 0-0 0-0 0-2 1-2 1-2 1-2 1-1 0-0 0-0 0-0 1-4 3-4	2007-08 REB 0-0-0 2-4-6 2-2-4 1-3-4 0-0-0 2-5-7 2-4-6 5-5-10 5-4-9 0-3-3 1-3-4 2-6-8 2-3-5 3-4-7 6-3-9 2-3-5 1-2-3 3-0-3 2-3-5 0-6-6 2-3-5	PF 2 4 3 4 4 2 0 2 4 4 4 1 1 1 3 2 2 3 1 1 2 2 3 1 2 2	PTS 4 13 8 6 7 14 4 12 6 4 7 12 11 8 9 8 10 10 17 11	A 1 2 1 1 1 0 0 1 1 0 0 3 3 2 3 0 0 4 0 0 0 0 0 0 0 0 0 0 0 0 0 0 0 0	TO 4 2 2 1 1 0 1 1 0 1 1 0 3	BL 0 2 0 1 1 0 0 3 1 1 3 2 2 5 2 0 1 1 3 1 1 2 1 1 1 1	K STL 0 1 1 1 2 0 0 1 1 1 1 2 2 2 1 1 1 0 0 0 0	MP 15 23 21 25 20 20 22 24 16 21 29 26 27 31 27 25 24 17 22 26 28
vs. G'town (NCAA) Game at Davidson* lona* SC State* vs. Old Dominion* vs. BYU* at Ohio State* at Kentucky* at Penn* at Rutgers* Nicholls State* UCSB* Nevada* Valparaiso* Kent State* at Clemson* UNC Asheville* NC State* at Georgia Tech* Maryland* at Miami* Boston College* at Florida State* Duke*	FG 2-5 6-8 4-8 3-5 3-8 7-12 2-6 6-10 3-10 2-5 3-7 3-7 4-8 3-6 4-10 3-14 7-15 4-7 4-10 5-10 8-10 8-10 5-10 8-10 5-10 8-10 5-10 8-10 5-10 5-10 5-10 5-10 5-10 5-10 5-10 5	3FG 0-0 0-0 0-0 0-0 0-0 0-0 0-0 0-0 0-0 0-	FT 0-0 1-2 0-2 0-0 0-2 0-0 1-6 2-2 2-2 2-2 2-2 1-1 0-0 0-0 1-4 2-3 3-4 2-3	2007-08 REB 0-0-0 2-4-6 2-2-4 1-3-4 0-0-0 2-5-7 2-4-6 5-5-10 5-4-9 0-3-3 6-6-12 1-3-4 2-6-8 2-3-5 3-4-7 6-3-9 2-3-5 1-2-3 2-3-5 1-2-3 2-3-5 0-6-6-6 2-3-5 3-2-5	PF 2 4 3 4 4 2 0 2 4 4 1 1 1 0 1 3 3 2 3 1 1 2 2 5	PTS 4 13 8 6 7 14 4 12 6 4 7 12 11 8 9 8 10 17 11 11	A 1 2 1 1 1 0 1 1 0 1 1 0 0 1 0 0 0 0 0 0	TO 4 2 2 1 2 3 2 1 1 0 1 1 2 2 1 1 0 3 1 1 0 3 1	BLC 0 2 0 1 0 0 0 3 1 3 2 2 0 0 1 1 3 1 2 1 1 1 1 1	K STL 0 1 1 1 2 0 0 1 1 1 1 0 0 0 1 1 1 1 1 2 2 1 1 1 0 0 0 1 1 1 1	MP 15 23 21 25 20 20 22 24 16 21 29 26 27 25 24 17 22 26 28 18
vs. G'town (NCAA) Game at Davidson* lona* SC State* vs. Old Dominion* vs. BYU* at Ohio State* at Kentucky* at Penn* at Rutgers* Nicholls State* UCSB* Nevada* Valparaiso* Kent State* at Clemson* UNC Asheville* NC State* at Georgia Tech* Maryland* at Miami* Boston College* at Florida State* Duke* Clemson*	FG 2-5 6-8 4-8 3-5 3-8 7-12 2-6 6-10 3-10 3-10 4-8 4-10 3-14 4-7 4-7 4-10 8-10 8-10 8-10 8-10 8-10 8-10 8-10 8	3FG 0-0 0-0 0-0 0-0 0-0 0-0 0-0 0-0 0-0 0-	FT 0-0 1-2 0-2 0-0 0-2 0-0 1-6 2-2 2-2 1-1 1-2 0-0 0-0 1-4 3-4 3-2 2-2 2-2 3-4	2007-08 REB 0-0-0 2-4-6 2-2-4 0-0-0 2-5-7 2-4-6 5-5-10 5-4-9 0-3-3 6-6-12 1-3-4 2-6-8 2-3-5 1-2-3 3-0-3 2-3-5 1-2-3 3-0-3 2-3-5 0-6-6 2-3-5 3-2-5	PF 2 4 3 4 4 4 2 2 0 0 2 2 4 4 4 1 1 1 3 2 2 3 1 1 2 2 5 3 3	PTS 4 13 8 6 6 7 14 4 4 7 12 6 4 7 12 11 8 9 8 16 9 17 11 11 2 8	A 1 2 1 1 0 1 1 0 3 2 3 0 0 0 0 0 0 0 0 0 0 0 0 0	TO 4 2 2 1 2 3 2 1 1 0 1 1 0 1 1 0 1 1 2 2 1 1 1 0 1 2 2 1 1 1 0 1 2 2 1 1 1 0 1 2 2 1 1 1 0 1 1 0 1 2 1 1 0 1 1 0 1 1 0 1 1 0 1 1 0 1 1 0 1 1 0 1 1 0 1 1 0 1 1 0 1 1 0 1 1 0 1 1 0 1 1 0 1 0 1 1 0 1 1 0 1 1 0 1 1 0 1 1 0 1 1 0 1 1 0 1 1 0 1 1 0 1 1 0 1 0 1 1 0 1 1 0 1 1 0 1 1 0 1 1 0 1 1 0 1 1 0 1 1 0 1 1 0 1 1 0 1 0 1 1 0 1 0 1 1 0 0 1 0 1 0 0 1 0	BLC 0 2 0 1 0 0 0 3 1 3 2 2 0 0 1 1 2 1 1 1 1 2 2	K STL 0 1 1 1 2 0 0 1 1 1 1 1 1 1 1 1 1 1 1 1	MP 15 23 21 25 20 20 22 24 46 21 29 26 27 31 27 25 24 17 22 26 28 18 34
vs. G'town (NCAA) Game at Davidson* lona* SC State* vs. Old Dominion* vs. BYU* at Ohio State* at Kentucky* at Penn* at Rutgers* Nicholls State* UCSB* Nevada* Valparaiso* Kent State* at Clemson* UNC Asheville* NC State* at Georgia Tech* Maryland* at Miami* Boston College* at Florida State* Duke*	FG 2-5 6-8 4-8 3-5 3-8 7-12 2-6 6-10 3-10 2-5 3-7 3-7 4-8 3-6 4-10 3-14 7-15 4-7 4-10 5-10 8-10 8-10 5-10 8-10 5-10 8-10 5-10 8-10 5-10 5-10 5-10 5-10 5-10 5-10 5-10 5	3FG 0-0 0-0 0-0 0-0 0-0 0-0 0-0 0-0 0-0 0-	FT 0-0 1-2 0-2 0-0 0-2 0-0 1-6 2-2 2-2 2-2 2-2 1-1 0-0 0-0 1-4 2-3 3-4 2-3	2007-08 REB 0-0-0 2-4-6 2-2-4 1-3-4 0-0-0 2-5-7 2-4-6 5-5-10 5-4-9 0-3-3 6-6-12 1-3-4 2-6-8 2-3-5 3-4-7 6-3-9 2-3-5 1-2-3 2-3-5 1-2-3 2-3-5 0-6-6-6 2-3-5 3-2-5	PF 2 4 3 4 4 2 0 2 4 4 1 1 1 0 1 3 3 2 3 1 1 2 2 5	PTS 4 13 8 6 6 7 14 4 12 6 4 7 12 11 8 9 8 10 17 11 11 12 8 112 4 4	A 1 2 1 1 1 0 1 1 0 1 1 0 0 1 0 0 0 0 0 0	TO 4 2 2 1 2 3 2 1 1 0 1 1 2 2 1 1 0 3 1 1 0 3 1	BLC 0 2 0 1 0 0 0 3 1 3 2 2 0 0 1 1 3 1 2 1 1 1 1 1	K STL 0 1 1 1 2 0 0 1 1 1 1 0 0 0 1 1 1 1 1 2 2 1 1 1 0 0 0 1 1 1 1	MP 15 23 21 25 20 20 22 24 16 21 29 26 27 25 24 17 22 26 28 18
vs. G'town (NCAA) Game at Davidson* lona* SC State* vs. Old Dominion* vs. BYU* at Ohio State* at Kentucky* at Penn* at Rutgers* Nicholls State* UCSB* Nevada* Valparaiso* Kent State* at Clemson* UNC Asheville* NC State* at Georgia Tech* Maryland* at Miami* Boston College* at Florida State* Duke* Clemson* at Virginia* Virginia Tech* at NC State*	FG 2-5 6-8 4-8 3-5 3-8 7-12 2-6 6-10 3-10 3-10 4-7 4-10 8-10 8-10 8-10 8-10 8-10 8-10 8-10 8	3FG 0-0 0-0 0-0 0-0 0-0 0-0 0-0 0-0 0-0 0-	FT 0-0 1-2 0-2 0-0 0-0 1-6 6 2-2 2-1-1 3-4 3-4 3-2 2-2 2-2 2-2 2-2 0-0 0-0 0-0 0-0 0-0 0	2007-08 REB 0-0-0 2-4-6 2-2-4 0-0-0 2-5-7 2-4-6 5-5-10 5-4-9 0-3-3 6-6-12 1-3-4 2-6-8 2-3-5 3-4-7 6-3-9 1-2-3 3-0-3 2-3-5 0-6-6 2-3-5 3-2-5 2-6-8 2-4-6 1-0-0	PF 2 4 3 4 4 2 0 0 2 4 4 1 1 1 3 2 2 3 1 1 2 2 5 3 1 1 2 1 1	PTS 4 13 8 6 7 14 4 12 6 4 7 12 8 10 17 11 12 8 12 4 2 2	A 1 2 1 1 0 0 1 1 1 0 1 0 3 3 2 3 3 0 0 0 0 0 0 0 0 1 0 0 1 1 1 0 1 0 0 0 0	TO 4 2 2 2 3 3 2 1 1 0 1 1 2 2 1 1 1 0 3 1 1 2 1 1 1 1 0 1 1 1 0 1 1 1 1 0 1 1 1 1	BL 0 2 0 1 1 0 0 0 3 1 1 3 2 2 1 1 1 1 1 1 2 1 1 0 0 0	K STL 0 1 1 1 2 0 1 1 1 1 1 0 0 1 1 1 1 1 1 1	MP 15 23 21 25 20 20 20 22 24 16 21 29 26 27 31 27 25 24 17 22 26 28 34 25 9 9
vs. G'town (NCAA) Game at Davidson* lona* SC State* vs. Old Dominion* vs. BYU* at Ohio State* at Kentucky* at Penn* at Rutgers* Nicholls State* UCSB* Nevada* Valparaiso* Kent State* at Clemson* UNC Asheville* NC State* at Georgia Tech* Maryland* at Miami* Boston College* at Florida State* Duke* Clemson* at Virginia* Virginia Tech* at NC State*	FG 2-5 6-8 4-8 4-8 3-5 3-8 7-12 2-6 6-10 3-10 2-5 3-7 5-10 4-8 4-7 4-10 5-10 4-7 5-10 4-7 4-10 5-11 2-5 4-7 4-10 4-7 5-10 4-7 4-10 4-7 4-10 4-7 4-10 4-7 4-10 4-7 4-10 4-7 4-10 4-7 4-10 4-7 4-10 4-7 4-10 4-7 4-10 4-7 4-7 4-10 4-7 4-10 4-7 4-7 4-7 4-7 4-7 4-7 4-7 4-7 4-7 4-7	3FG 0-0 0-0 0-0 0-0 0-0 0-0 0-0 0-0 0-0 0-	FT 0-0 1-2 0-2 0-2 0-0 0-0 1-6 2-2 1-2 2-2 1-1 0-0 0-0 1-4 3-4 2-3 2-2 2-2 0-0 0-1-2 1-2 1-2 1-2 1-4 1-4 1-4 1-4 1-4 1-4 1-4 1-4 1-4 1-4	2007-08 REB 0-0-0 2-4-6 2-2-4 0-0-0 2-5-7 2-4-6 5-5-10 5-4-9 0-3-3 6-6-12 1-3-4 2-6-8 2-3-5 3-4-7 6-3-9 1-2-3 3-0-3 2-3-5 1-2-3 3-0-3 2-3-5 1-2-3 3-0-6-6 2-3-5 3-2-5 2-6-6 1-0-1 0-0-0 0-1-1	PF 2 4 3 4 4 4 2 0 2 4 4 1 1 0 0 1 3 2 3 1 1 2 5 5 3 1 1 2 1 1 1	PTS 4 13 8 6 7 14 4 12 6 4 7 12 11 8 9 9 8 10 10 17 11 12 4 4 2 3 3	A 1 2 1 1 0 1 1 1 0 0 1 1 0 0 3 3 2 3 3 0 0 4 4 0 0 0 0 0 1 1 0 0 1 1 0 0 0 0 0 0 0 0 0	TO 4 2 2 1 1 2 3 1 1 0 1 1 0 1 1 0 3 1 1 1 1 1 1 2 1 1 1 1 1 1 2 1 1 1 1 1	BL 0 2 2 0 1 1 0 0 1 1 1 1 1 1 1 1 0 0 1 1	K STL 0 1 1 1 2 2 0 1 1 1 1 1 1 1 1 1 1 1 1 1	MP 15 23 21 25 20 20 22 24 16 21 29 26 27 31 27 25 24 17 22 26 28 18 34 25 9 13 14
vs. G'town (NCAA) Game at Davidson* lona* SC State* vs. Old Dominion* vs. BYU* at Ohio State* at Kentucky* at Penn* at Rutgers* Nicholls State* UCSB* Nevada* Valparaiso* Kent State* at Clemson* UNC Asheville* NC State* at Georgia Tech* Maryland* at Miami* Boston College* at Virginia* Virginia Tech* at NC State* Uksex Ukse	FG 2-5 6-8 4-8 3-5 3-8 7-12 2-6 6-10 3-10 2-5 5-10 4-8 4-7 4-10 5-10 8-10 5-6 3-10 5-10 4-7 4-7 5-6 3-10 5-10 4-7 5-10 4-7 4-7 5-10 4-7 5-10 5-10 5-10 5-10 5-10 5-10 5-10 5-10	3FG 0-0 0-0 0-0 0-0 0-0 0-0 0-0 0-0 0-0 0-	FT 0-0 1-2 0-2 0-2 0-2 0-0 0-0 1-2 0-0 0-0 2-2 0-0 0-0 1-6 2-2 2-2 2-2 2-2 2-2 2-2 2-2 2-2 2-2 2	2007-08 REB 0-0-0 2-4-6 2-2-4 1-3-4 0-0-0 2-5-7 2-4-6 5-5-10 5-4-9 0-3-3 2-3-5 1-3-4 2-6-8 2-3-5 3-4-7 6-3-9 2-3-5 3-2-5 2-6-8 2-4-6 1-0-1 0-0-0 0-1-1	PF 2 4 3 4 4 2 0 2 4 4 1 1 0 0 1 3 3 1 1 2 5 5 3 1 1 2 1 1 2 2 1 1 1 2 2	PTS 4 13 8 6 7 7 14 4 12 6 4 7 7 12 11 8 9 8 10 17 17 11 12 8 11 12 8 12 4 2 3 3 6 6	A 1 2 1 1 1 0 0 1 1 1 0 0 0 0 1 1 1 0 0 0 0	TO 4 2 2 3 2 1 1 1 0 1 0 1 2 2 1 1 1 1 1 0 1 2 1 1 1 1	BL 0 2 2 0 1 1 0 0 1 3 3 1 2 2 5 5 2 1 1 1 1 1 1 2 1 1 0 0 0 1 1 1 1 1 1 1	K STL 0 1 1 1 2 2 0 1 1 1 1 1 1 1 1 1 1 1 1 1	MP 15 23 21 25 20 20 22 24 16 27 31 27 25 24 17 22 26 28 18 34 19 11 11
vs. G'town (NCAA) Game at Davidson* lona* SC State* vs. Old Dominion* vs. BYU* at Ohio State* at Kentucky* at Penn* at Rutgers* Nicholls State* UCSB* Nevada* Valparaiso* Kent State* at Clemson* UNC Asheville* NC State* at Georgia Tech* Maryland* at Miami* Boston College* at Florida State* Duke* Clemson* at Virginia* Virginia Tech* at NC State*	FG 2-5 6-8 4-8 4-8 3-5 3-8 7-12 2-6 6-10 3-10 2-5 3-7 5-10 4-8 4-7 4-10 5-10 4-7 5-10 4-7 4-10 5-11 2-5 4-7 4-10 4-7 5-10 4-7 4-10 4-7 4-10 4-7 4-10 4-7 4-10 4-7 4-10 4-7 4-10 4-7 4-10 4-7 4-10 4-7 4-10 4-7 4-10 4-7 4-7 4-10 4-7 4-10 4-7 4-7 4-7 4-7 4-7 4-7 4-7 4-7 4-7 4-7	3FG 0-0 0-0 0-0 0-0 0-0 0-0 0-0 0-0 0-0 0-	FT 0-0 1-2 0-2 0-2 0-0 0-0 1-6 2-2 1-2 2-2 1-1 0-0 0-0 1-4 3-4 2-3 2-2 2-2 0-0 0-1-2 1-2 1-2 1-2 1-4 1-4 1-4 1-4 1-4 1-4 1-4 1-4 1-4 1-4	2007-08 REB 0-0-0 2-4-6 2-2-4 0-0-0 2-5-7 2-4-6 5-5-10 5-4-9 0-3-3 6-6-12 1-3-4 2-6-8 2-3-5 3-4-7 6-3-9 1-2-3 3-0-3 2-3-5 1-2-3 3-0-3 2-3-5 1-2-3 3-0-6-6 2-3-5 3-2-5 2-6-6 1-0-1 0-0-0 0-1-1	PF 2 4 3 4 4 4 2 0 2 4 4 1 1 0 0 1 3 2 3 1 1 2 5 5 3 1 1 2 1 1 1	PTS 4 13 8 6 7 14 4 12 6 4 7 12 11 8 9 9 8 10 10 17 11 12 4 4 2 3 3	A 1 2 1 1 0 1 1 1 0 0 1 1 0 0 3 3 2 3 3 0 0 4 4 0 0 0 0 0 1 1 0 0 1 1 0 0 0 0 0 0 0 0 0	TO 4 2 2 1 1 2 3 1 1 0 1 1 0 1 1 0 3 1 1 1 1 1 1 2 1 1 1 1 1 1 2 1 1 1 1 1	BL 0 2 2 0 1 1 0 0 1 1 1 1 1 1 1 1 0 0 1 1	K STL 0 1 1 1 2 2 0 1 1 1 1 1 1 1 1 1 1 1 1 1	MP 15 23 21 25 20 20 22 24 16 21 29 26 27 31 27 25 24 17 22 26 28 18 34 25 9 13 14
vs. G'town (NCAA) Game at Davidson* Iona* SC State* vs. Old Dominion* vs. BYU* at Ohio State* at Kentucky* at Penn* at Rutgers* Nicholls State* UCSB* Nevada* Valparaiso* Kent State* at Clemson* UNC Asheville* NC State* at Georgia Tech* Maryland* at Miami* Boston College* at Virginia* Virginia Tech* at NC State* Uke* Clemson* at Virginia* Virginia Tech* at NC State* at Virginia Tech* at NC State* at State* buke* Forest* at Boston College* at It of State* buke* Forest* at Boston College* at State* at State* buke* Forest* at Boston College* at Boston College* at Boston College* at State* buke* FSU (ACC)*	FG 2-5 6-8 4-8 3-5 3-8 7-12 2-6 6-10 3-10 2-5 5-10 4-8 4-7 4-10 5-10 4-7 5-10 5-10 5-10 5-10 5-10 5-10 5-10 5-10	3FG 0-0 0-0 0-0 0-0 0-0 0-0 0-0 0-0 0-0 0-	FT 0-0 1-2 0-2 0-2 0-0 0-0 0-0 1-6 2-2 1-2 2-2 1-1 1-1 0-0 0-0 0-0 0-0 0-0 0-0 0-0 0-0	2007-08 REB 0-0-0 2-4-6 2-2-4 1-3-4 0-0-0 2-5-7 2-4-6 5-5-10 5-4-9 0-3-3 6-6-12 1-3-4 2-6-8 2-3-5 3-4-7 6-3-9 2-3-5 3-2-5 3-2-5 2-6-8 1-0-1 0-1-1 0-1-1 1-1-2 5-4-9	PF 2 4 3 4 4 2 0 0 2 2 4 4 1 1 1 0 1 1 3 2 2 3 1 1 2 2 5 5 3 1 1 2 2 2 1 1 1 3 3 1 1 2 2 2 1 1 1 3 3 1 1 2 2 2 1 1 1 3 3 1 1 2 2 2 1 1 1 3 3 1 1 2 2 2 1 1 1 3 3 1 1 2 2 2 1 1 1 3 3 1 1 2 2 2 1 1 1 3 3 1 1 2 2 2 1 1 1 3 3 1 1 2 2 2 1 1 1 3 3 1 1 2 2 2 1 1 1 3 3 1 1 1 2 2 2 2	PTS 4 13 8 6 7 7 14 4 12 6 4 7 12 11 12 8 10 10 17 11 12 4 2 3 6 6 8 7 7 5	A 1 2 1 1 0 0 1 1 1 0 0 1 1 0 0 0 0 0 0 0	TO 4 2 2 1 1 2 3 2 1 1 0 1 0 1 2 2 1 1 1 1 2 1 1 1 2 1 1 0 0 3 1 1 1 1 2 1 0 0 0 0	BL 0 2 0 1 1 0 0 3 1 1 3 2 2 5 5 2 0 1 1 1 1 1 1 1 1 2 2 1 1 1 1 1 2 2 5 5 0 0 1 1 1 1 2 2 5 5 0 0 1 1 1 1 2 2 5 5 0 0 1 1 1 1 2 2 5 5 0 0 1 1 1 1 2 2 5 5 0 0 0 1 1 1 1 2 2 5 5 0 0 0 1 1 1 1 2 2 5 5 0 0 0 1 1 1 1 2 2 5 5 0 0 0 1 1 1 1 1 1 1 1 1 1 1 1 1 1 1	K STL 0 1 1 2 0 1 1 1 1 1 0 0 1 1 1 1 0 0 1 1 1 0 0 0 1 0 0 0 0 0 0 0 0 0 0	MP 15 23 21 25 20 20 20 22 24 16 21 29 26 27 31 27 25 24 17 22 26 28 18 34 25 9 13 14 12 21 24 20
vs. G'town (NCAA) Game at Davidson* lona* SC State* vs. Old Dominion* vs. BYU* at Ohio State* at Kentucky* at Penn* at Rutgers* Nicholls State* UCSB* Nevada* Valparaiso* Kent State* at Clemson* UNC Asheville* NC State* at Georgia Tech* Maryland* at Miami* Boston College* at Florida State* UKS tirginia* Virginia Tech* at NC State* at NC State* at Florida State* UKSB* Duke* Clemson* at Virginia Tech* at NC State* at NC State* Tolke* Florida State State* UKSB* NC State* State	FG 2-5 6-8 4-8 4-8 3-5 3-8 7-12 2-6 6-10 3-10 5-10 4-7 4-10 8-10 4-7 1-3 1-5 2-4 1-3 1-5 2-4 2-7 2-6 0-5 0-5 0-8	3FG 0-0 0-0 0-0 0-0 0-0 0-0 0-0 0-0 0-0 0-	FT 0-0 1-2 0-2 0-0 1-2 0-0 0-0 1-6 2-2 1-1 0-0 0-0 1-4 3-4 3-4 3-4 3-4 3-4 3-4 3-4 3-4 3-4 3	2007-08 REB 0-0-0 2-4-6 2-2-4 1-3-4 0-0-0 2-5-7 0-3-3 6-6-12 1-3-4 2-6-8 2-3-5 3-4-7 6-3-9 2-3-5 1-2-3 3-0-3 3-0-3 2-3-5 1-2-1 1-1-1 1-1-2 5-4-9 1-2-3	PF 2 4 4 2 0 2 4 4 1 1 1 3 1 2 5 5 3 1 1 2 2 1 1 3 2 2 1 3 3 2	PTS 4 13 8 6 7 14 4 12 6 4 7 12 8 16 9 8 10 17 11 12 8 8 12 2 3 6 6 8 7 5 5 0 0	A 1 2 1 1 0 0 1 1 0 0 1 1 0 0 3 2 2 3 0 0 0 0 0 0 0 0 0 0 0 0 0 0	TO 4 2 2 1 1 2 1 1 0 1 1 0 1 1 1 0 0 1 1 1 1	BL 0 2 0 1 1 0 0 3 1 3 2 2 5 2 0 1 1 1 1 2 1 1 0 0 0 1 1 1 2 5 5 0 2	K STL 0 1 1 1 2 0 1 1 1 1 0 0 1 1 1 1 0 0 1 1 1 2 2 0 0 1 1 0 0 0 0	MP 15 23 21 25 20 20 20 22 24 16 21 29 26 27 31 27 25 24 17 22 26 28 18 34 25 13 14 20 16
vs. G'town (NCAA) Game at Davidson* lona* SC State* vs. Old Dominion* vs. BYU* at Ohio State* at Kentucky* at Penn* at Rutgers* Nicholls State* UCSB* Nevada* Valparaiso* Kent State* at Clemson* UNC Asheville* NC State* at Georgia Tech* Maryland* at Miami* Boston College* at Florida State* Ulemson* Uvirginia* Virginia Tech* at NC State* at NC State* at NC State* st NC State* clemson at Virginia Tech* at NC State* at NC State* st NC State* SVirginia Tech* at NC State* SVir	FG 2-5 6-8 4-8 3-5 3-5 3-7 5-10 4-8 4-10 3-14 4-7 4-7 4-10 5-11 2-4 5-6 3-10 8-10 8-10 8-10 8-10 8-10 8-10 8-10 8	3FG 0-0 0-0 0-0 0-0 0-0 0-0 0-0 0-0 0-0 0-	FT 0-0 1-2 0-2 0-2 0-0 0-0 1-6 2-2 1-1 0-0 1-4 3-4 2-3 2-2 2-2 0-0 1-2 2-2 0-0 1-2 2-2 0-0 1-2 2-2 0-0 1-2 2-2 0-0 1-2 2-2 0-0 1-2 1-2 1-2 1-2 1-2 1-2 1-2 1-2 1-2 1-2	2007-08 REB 0-0-0 2-4-6 2-2-4 0-0-0 2-5-7 2-4-6 5-5-10 5-4-9 0-3-3 6-6-12 1-3-4 2-6-8 2-3-5 1-2-3 3-0-3 2-3-5 1-2-3 3-0-6-6 2-3-5 3-2-5 0-6-6 1-0-1 0-1-1 0-1-1 0-1-1 1-1-2 5-4-9 1-2-3 0-2-2 3-2-5	PF 2 4 3 4 4 2 0 0 2 4 1 1 1 0 1 1 3 3 1 1 2 5 5 3 1 1 2 2 1 1 3 2 2 3 3 2 3 3 2 3 3 3 3	PTS 4 13 8 6 7 14 4 12 6 4 7 12 8 8 16 9 8 10 17 11 12 4 2 2 3 6 8 7 5 0 0 3 3	A 1 2 1 1 0 1 1 0 1 1 0 0 1 1 0 0 0 0 0 0	TO 4 2 2 1 1 2 3 3 1 1 0 1 1 0 3 1 1 1 1 1 0 3 1 1 2 1 1 1 1 1 2 1 1 1 2 1 1 1 2 1 1 2 1 1 2 1 1 2 1 1 2 1 2 1 1 2 2 1 2	BL 0 2 0 1 1 0 0 3 1 1 3 2 2 5 5 2 1 1 1 1 1 2 1 1 0 0 0 1 1 2 5 5 0 2 2 2	K STL 0 1 1 1 2 0 1 1 1 1 1 1 1 1 1 1 1 1 1 1	MP 15 23 21 25 20 20 20 22 24 4 6 21 29 26 27 31 27 25 24 17 22 26 28 18 34 25 9 13 14 12 21 24 20 16 17
vs. G'town (NCAA) Game at Davidson* lona* SC State* vs. Old Dominion* vs. BYU* at Ohio State* at Kentucky* at Penn* at Rutgers* Nicholls State* UCSB* Nevada* Valparaiso* Kent State* at Clemson* UNC Asheville* NC State* at Georgia Tech* Maryland* at Miami* Boston College* at Florida State* UKS tirginia* Virginia Tech* at NC State* at NC State* at Florida State* UKSB* Duke* Clemson* at Virginia Tech* at NC State* at NC State* Tolke* Florida State State* UKSB* NC State* State	FG 2-5 6-8 4-8 4-8 3-5 3-8 7-12 2-6 6-10 3-10 5-10 4-7 4-10 8-10 4-7 1-3 1-5 2-4 1-3 1-5 2-4 2-7 2-6 0-5 0-5 0-8	3FG 0-0 0-0 0-0 0-0 0-0 0-0 0-0 0-0 0-0 0-	FT 0-0 1-2 0-2 0-0 1-2 0-0 0-0 1-6 2-2 1-1 0-0 0-0 1-4 3-4 3-4 3-4 3-4 3-4 3-4 3-4 3-4 3-4 3	2007-08 REB 0-0-0 2-4-6 2-2-4 1-3-4 0-0-0 2-5-7 0-3-3 6-6-12 1-3-4 2-6-8 2-3-5 3-4-7 6-3-9 2-3-5 1-2-3 3-0-3 3-0-3 2-3-5 1-2-1 1-1-1 1-1-2 5-4-9 1-2-3	PF 2 4 4 2 0 2 4 4 1 1 1 3 1 2 5 5 3 1 1 2 2 1 1 3 2 2 1 3 3 2	PTS 4 13 8 6 7 14 4 12 6 4 7 12 8 16 9 8 10 17 11 12 8 8 12 2 3 6 6 8 7 5 5 0 0	A 1 2 1 1 0 0 1 1 0 0 1 1 0 0 3 2 2 3 0 0 0 0 0 0 0 0 0 0 0 0 0 0	TO 4 2 2 1 1 2 1 1 0 1 1 0 1 1 1 0 0 1 1 1 1	BL 0 2 0 1 1 0 0 3 1 3 2 2 5 2 0 1 1 1 1 2 1 1 0 0 0 1 1 1 2 5 5 0 2	K STL 0 1 1 1 2 0 1 1 1 1 0 0 1 1 1 1 0 0 1 1 1 2 2 0 0 1 1 0 0 0 0	MP 15 23 21 25 20 20 20 22 24 16 21 29 26 27 31 27 25 24 17 22 26 28 18 34 25 13 14 20 16

Louisville (NCAA)






ТНОМ	PSO	N,	GAM	IE-BY	-GA	ME	(co	ntir	าน	ed)	
Game	FG	3FG	FT	2008-09 REB	PF	PTS	А	то	В	s	MP
Penn*	7-11	0-0	3-4	2-5-7	2	17	1	1	1	ა 1	29
Kentucky*	10 -16		0-2	7 -2-9	5	20	1	2	1	1	29
at UCSB*	6-11	0-0	0-2	2-8-10	2	12	0	1	1	2	29
vs. Chaminade*	6-11	0-0	1-4	0-2-2	2	13	0	0	2	1	24
vs. Oregon*	5-7	0-0	1-2	1-5-6	4	11	0	1	3	0	22
vs. Notre Dame*	8-12	0-0	3-3	5- 8-13	3	19	1	1	1	2	28
UNC Asheville*	7-12	0-0	3-4	4-5-9	0	17	0	2	3	3	27
at Michigan State*	4-10	0-0	2-2	3-4-7	4	10	0	4	1	2	28
Oral Roberts*	10 -12		2-3	1-7-8	2	22	1	1	2	1	26
Evansville*	5-11	0-0	3-4	0-5-5	3	13	2	3	2	1	29
vs. Valparaiso*	3-4	0-0	6-8	2-4-6	2	12	0	2	0	1	24
Rutgers*	3-8	0-0	4-5	0-3-3	0	10	2	2	1	1	23
at Nevada*	3-5	0-0	0-0	1-2-3	3	6	1	0	0	0	20
Boston College*	2-6	0-0	1-6	3-2-5	0	5	1	2	1	0	20
Coll. Charleston*	5-11	0-0	5-6	0-6-6	2	15	0	0	1	0	23
at Wake Forest*	3-13	0-0	2-4	3-5-8	4	8	0	1	1	0	21
at Virginia*	2-6	0-0	0-0	0-5-5	0	4	0	0	1	0	28
Miami*	1-3	0-0	0-0	0-8-8	2	2	1	0	0	1	29
Clemson*	6-9	0-0	3-4	1-4-5	2	15	1	1	2	0	28
at Florida State*	2-10	0-0	4-6	3-4-7	4	8	1	2	0	0	32
at NC State*	4-8	0-0	2-2	1-6-7	2	10	0	1	0	1	28
Marvland*	2-5	0-0	2-2	1-6-7	1	6	2	2	0	1	21
Virginia*	2-6	0-0	2-2	3-3-6	1	6	1	2	3	0	29
at Duke*	6-11	0-0	2-2	3-1-4	2	14	0	1	0	1	24
at Miami*	4-11	0-0	1-2	1-3-4	1	9	0	2	1	0	28
NC State*	2-5	0-0	2-3	2-1-3	2	6	1	0	2	3	21
at Maryland*	5-11	0-0	3-4	5-2-7	4	13	1	1	0	1	30
Georgia Tech*	4-10	0-0	2-3	1-3-4	0	10	1	2	0	2	22
at Virginia Tech*	3-7	0-0	2-3	3-2-5	1	8	1	0	2	2	26
Duke	6-10	0-0	2-3	1-4-5	4	14	0	1	1	1	27
Va Tech (ACC)*	5-10	0-0	2-4	3-4-7	2	12	1	2	2	1	23
FSU (ACC)*	5-8	0-0	2-2	3-2-5	2	12	1	1	1	2	22
Radford (NCAA)*	3-9	0-0	0-0	3-5-8	2	6	2	0	2	2	21
LSU (NCAA)*	3-3	0-0	0-0	1-0-1	2	6	0	1	0	0	15
Gonzaga (NCAA)*	2-8	0-0	1-4	0-3-3	2	5	0	1	0	0	18
Oklahoma (NCAA)*	5-9	0-0	0-0	0-1-1	3	10	2	2	0	1	26
Villanova (NCAA)*	2-6	0-0	2-3	1-3-4	4	6	0	1	2	0	20
Michigan St (NCAA)*	3-8	0-0	3-4	0-3-3	4	9	0	2	0	0	23

Thompson's Career Highs

Points: 22 vs. Oral Roberts (12/13/08); Field Goals: 10 vs. Kentucky (11/18/08) and Oral Roberts (12/13/08); Free Throws Made: 6 vs. Valparaiso (12/20/08); Offensive Rebounds: 7 vs. Kentucky (11/18/08); Rebounds: 13 vs. Notre Dame (11/26/08); Assists: 4 at Clemson (1/6/08), vs. Boston College (1/31/08); Turnovers: 4 on three occasions; Blocks: 5 vs. Valparaiso (12/30/07), at Duke (3/8/08); Steals: 3 on four occasions





A LONG WAY FROM TORRANCE

Deon Thompson is now a main man for the Tar Heels.

......

by Adam Lucas, TarHeelBlue.com

Under the direction of Roy Williams, Carolina's recruiting has stretched Tobacco Road into an interstate that spans from the Outer Banks to the Space Needle. Four of this year's 13 scholarship players hail from California; prior to Williams's arrival, the last Tar Heel from the Golden State was Scott Williams, class of '90.

The out-of-staters often require some indoctrination about the powerhouse overall athletic department they're joining. That was the case for Deon Thompson, who spoke on that topic at the Rams Club's fall scholarship dinner in mid-September.

"It's been an education for me," the senior says. "You don't know about how good everything is here until you get here. Everything is on the highest level, and it seems like there's always a team winning a national championship.'

Thompson's Tar Heels were the most recent team to add a banner in Chapel Hill. The Torrance native contributed six quick points in the tone-setting first six minutes of the national title win over Michigan State and finished with nine points and three rebounds.

He spent his first three seasons as a complementary piece on star-studded teams. This year, however, Thompson and fellow senior-and housemate-Marcus Ginyard have ascended to main man status. There's some evidence to suggest he might thrive in the role. When Tyler Hansbrough was limited by a shin injury in the first month of last season, Thompson averaged 15.3 points and 6.2 rebounds per game as the Tar Heels' primary post threat.

He hopes to reprise that type of play in a stockpiled 2010 UNC frontcourt that includes six players who stand at least 6-foot-9-but only one upperclassman among the skyscrapers.


"Coach wants me to keep working on being consistent on a day-in, day-out basis," Thompson says. "I'm going to have more back to the basket touches this year, so I want to continue to work on finishing with my hook shots. And I've worked a little bit on my outside game.'

Since his arrival as a pudgy freshman prone to gorging at the In-n-Out Burger near his Torrance home, both his game and his frame have changed dramatically. He's hung a banner and studied some Carolina history, and now he's ready to fulfill one of those Tar Heel traditions he's learned to appreciate: the senior leader.

"The time goes by so fast," Thompson says. "When he came on my home recruiting visit, Coach Williams told me four years would go by just like that. It seems like I just got here, but I've paid my dues. In a way, Marcus and I will be the leaders on this team, and I'm excited to do that.'









PERSONAL

- Full Name: William Thomas Graves • Born: May 15, 1988, in Greensboro, N.C.
- MAJOR Sociology
- **PARENTS**
- William & Gloria Graves

PREP COACH

David Price

GET TO KNOW WILL

Favorite video games: NBA Live and Madden Favorite food: Bacon, egg and cheese sandwich Favorite TV shows: Martin, SportsCenter

Favorite movie: He Got Game

Favorite musical performers: T.I., Lil Wayne. Joe Budden If I could spend three hours doing anything, it

would be: Riding jet skis If I could play another sport at Carolina, it

would be: Football I chose my jersey number because: It is my

mother's favorite number The best player I've ever guarded: Jerry

Stackhouse My greatest sports moment: Winning the NCAA championship

I pretended to be (this player) as a kid: Michael

Favorite NBA player: Tracy McGrady Favorite former Carolina basketball player:

I did this for fun this summer: Sleep

Talent I have outside of basketball: Shower singing My most prized possession is: My basketball

My SportsCenter dream highlight would be: Hitting a shot to win the national championship The best thing about going to school at

Carolina is: Fan support The best part about being a Tar Heel basketball

player is: Tradition
The best thing about Coach Williams is: He is

like a second father

CAREER NOTES

Has 160 points and 103 rebounds in 56 games • Shooting 36.7 percent from three-point range • Has made 29 of his 79 field goals from beyond the three-point line • In his fourth year in the program after redshirting in 2006-07.

SOPHOMORE SEASON (2008-09)

Played in the first 20 games and averaged 4.0 points and 2.6 rebounds • Was suspended for the remainder of the season in early February for violating team rules • Had a season-high 10 points against Evansville and seven rebounds against Boston College • Hit a pair of threes and finished with eight points in the win over Kentucky • Had six points against Chaminade and seven against Oregon in the first two rounds in Maui • Had a season-high nine points and tied his career best with six rebounds in win over UNC Asheville • Saw time at the 4/5 against Asheville • Reached double figures for the first time on the year and third in his career with 10 points against Evansville • Was 4 for 6 from the floor with two threes and five rebounds against the Purple Aces • Had nine points and four boards against Rutgers • Career-high seven rebounds against Boston College and added seven points • Career-high three as-

sists and six rebounds against College of Charleston • Was Carolina's defensive winner at Virginia, the first time in his career he won that award.

FRESHMAN SEASON (2007-08)

Fourth on the team in threepointers made with 19 • Played in all but three games • Was 9 for his last 17 from three-point range • Scored 42 points in his last 82 minutes of action • Shot 44.2 percent from three-point range • Made 19 of his 27 field goals from three-point range • No turnovers in nine of his last 11 games.

Had five rebounds in his collegiate debut against Iona • Scored his first collegiate points as he hit a pair of three-pointers against South Carolina State and finished with seven points • Scored five points and had two rebounds at Rutgers • Scored in double figures for the first time as a Tar Heel when he rang up four three-pointers and was 5 for 6 from the floor overall en route to 14 points against Valparaiso • Made 4 of 5 from three-point range against Valpo • Scored the last five points of UNC's decisive 27-2 run in the second half after the game had been tied at 37all • Grabbed a season-high six rebounds against Kent State.

Did not play against NC State on


in double figures in an ACC game for the first time as he netted 10 points on 4 of 5 shooting from the floor against Virginia Tech • Hit two three-pointers, the first time since December 30 he hit more than one three in a game • Also played turnover-free ball in 10 minutes • Hit a three-pointer against Maryland with 4:20 to play to give UNC a 73-72 lead, but the Tar Heels eventually lost, 82-80 · Hit a pair of three-pointers and assisted on a Danny Green three in the 89-73 win over Wake Forest.

Hit a three-pointer and tallied five points and a steal in win at Boston College • Was in the fiveman substitution that sparked the comeback from 17 points behind · Scored six points and had three rebounds and two assists in the home win over Florida State • Hit a three-pointer from the corner to give UNC a 62-53 lead, moments after FSU closed to within six points, the closest margin of the second half • Played 10 minutes against Virginia Tech in ACC semifinals • His second-half bucket cut Tech's lead to two.

Scored seven points and added six rebounds and two assists in 13 minutes in NCAA Tourney first round win over Mount St. Mary's • Tied season highs for rebounds and assists • Played three minutes

						GRAVES	' CARE	ER STAT	ISTICS	;									
YEAR	GP-GS	MIN	AVG	FGM-A	PCT	3FGM-A	PCT	FTM-A	PCT	OFF	DEF	REB	AVG	Α	TO	В	S	PTS	AVG
2007-08	36-0	186	5.2	27-69	39.1	19-43	44.2	7-12	58.3	19	33	52	1.4	12	11	3	5	80	2.2
2008-09	20-0	224	11.2	31-71	43.7	10-36	27.8	8-9	88.9	22	29	51	2.6	15	23	2	7	80	4.0
TOTALS	56-0	410	7.3	58-140	41.4	29-79	36.7	15-21	71.4	41	62	103	1.8	27	34	5	12	160	2.9

18





against Kansas in the Final Four.

Led Greensboro Dudley to backto-back state 3-A championships (both won at the Smith Center) • Had 28 points and eight rebounds and was named Most Outstanding Player of the 2006 state title game • 2006 North Carolina High School Player of the Year and the leading vote-getter on the all-state team by the AP • Was a second-team allstate pick in 2004 and 2005 • Had 24 points and nine rebounds and was named MVP of the 2006 N.C. East-West All-Star Game • Coached by David Price • Set a record with 30 points vs. South Carolina in

the Carolina All-Stars Classic • Led Dudley to a 25-4 record as a senior • Averaged 25.1 points, 10.6 rebounds and 3.7 assists in 2006 and 20.8 points, 8.8 rebounds and 3.4 assists in 2005 • Shot 44 percent from three-point range as a senior • Had a season-high 48 points in conference tournament win over Western Guilford • Hit six three-pointers en route to 42 points against Northwest Guilford • Majoring in sociology.



	WILL	GR.	AVE	S, GA	ME	-BY	-G/	ME			
Game at Davidson	FG	3FG	FT	2007-08 REB DNP	PF	PTS	Α	то	BL	(STL	MP
Iona	0-2	0-2	0-0	3-2-5	2	0	1	2	0	0	10
SC State	2-2	2-2	1-2	0-2-2	0	7	0	0	1	0	6
vs. Old Dominion	0-0	0-0	0-0	0-0-0	0	0	0	0	0	0	1
vs. BYU	0-0	0-0	0-0	0-0-0	0	0	0	1	0	0	1
at Ohio State	0-0	0-0	0-0	0-0-0	0	0	0	0	0	0	1
at Kentucky	0-0	0-0	0-0	0-0-0	0	0	0	0	0	0	1
at Penn	1-2	1-1	0-0	1-2-3	1	3	0	0	0	0	6
at Rutgers	2-3	1-2	0-0	0-2-2	0	5	0	0	0	0	1
Nicholls State	0-0	0-0	0-0	0-0-0	0	0	0	0	0	0	1
UCSB	0-2	0-1	0-0	1-0-1	0	0	0	0	0	0	2
Nevada	0-1	0-1	0-0	1-0-1	0	0	0	0	0	0	2
Valparaiso	5 -6	4-5	0-1	0-1-1	2	14	0	0	0	1	8
Kent State	1-5	0-1	0-0	2- 4 -6	0	2	2	1	0	0	14
at Clemson	0-4	0-2	0-0	0-0-0	1	0	0	1	0	0	7
UNC Asheville	1-2	1-2	0-0	0-0-0	0	3	0	0	0	0	2
NC State				DNP - ill	ness						
at Georgia Tech	0-0	0-0	0-0	0-0-0	0	0	0	0	0	0	2
Maryland	1-2	1-2	0-0	1-0-1	0	3	0	0	0	0	2
at Miami	0-0	0-0	0-0	0-1-1	0	0	0	0	0	0	3
Boston College	0-2	0-1	0-0	1-2-3	0	0	1	0	0	0	7
at Florida State	0-3	0-1	0-0	2-0-2	4	0	0	2	0	0	8
Duke	0-0	0-0	1-2	1-0-1	3	1	1	0	0	0	6
Clemson	0-3	0-2	0-0	0-1-1	0	0	0	0	0	0	5
at Virginia	0-1	0-1	0-0	1-1-2	0	0	0	1	0	0	8
Virginia Tech	4-5	2-3	0-0	0-2-2	0	10	1	0	0	1	10
at NC State	0-1	0-0	0-0	0-0-0	1	0	0	1	0	0	3
Wake Forest	2-3	2-3	0-0	0-1-1	0	6	1	0	0	0	6
at Boston College	1-1	1-1	2-2	0-1-1	0	5	0	0	0	1	4
Florida State	2-4	1-3	1-2	1-2-3	0	6	2	0	0	1	11
at Duke	0-0	0-0	0-0	0-0-0	0	0	0	0	1	0	6
FSU (ACC)	1-1	1-1	0-0	0-1-1	0	3	1	0	0	0	5
Va. Tech (ACC)	1-3	0-1	0-1	0-2-2	2	2	0	0	1	0	10
Clemson (ACC)	0-2	0-0	0-0	1-1-2	0	0	0	0	0	0	4
MSM (NCAA)	2-6	1-3	2-2	2- 4 -6	1	7	2	1	0	1	13
Arkansas (NCAA)	1-1	1-1	0-0	0-1-1	1	3	0	0	0	0	6
Wash St (NCAA)	0-0	0-0	0-0	0-0-0	0	0	0	0	0	0	1
Louisville (NCAA)				DNP							
Kansas (NCAA)	0-2	0-1	0-0	1-0-1	0	0	0	1	0	0	3

				2000-0	9						
Game	FG	3FG	FT	REB	PF	PTS	Α	TO	BL	K STL	MP
Penn	0-2	0-1	0-0	1-1-2	2	0	1	0	0	0	8
Kentucky	2-2	2-2	2-2	0-0-0	1	8	0	1	0	0	7
at UCSB	0-2	0-1	0-0	0-2-2	2	0	1	0	0	0	9
vs. Chaminade	3-7	0-4	0-0	0-1-1	3	6	2	1	0	2	21
vs. Oregon	3-6	1-4	0-0	1- 4 -5	4	7	0	3	0	1	16
vs. Notre Dame	0-1	0-1	0-0	0-0-0	2	0	1	0	1	0	10
UNC Asheville	4-6	1-1	0-0	4-2-6	2	9	1	0	0	0	18
at Michigan State	2-3	0-1	0-0	0-1-1	2	4	1	0	0	1	10
Oral Roberts	0-2	0-2	1-2	1-1-2	0	1	1	2	0	0	11
Evansville	4-6	2-4	0-0	1- 4 -5	4	10	1	2	0	0	14
vs. Valparaiso	1-3	1-2	0-0	1-0-1	1	3	1	1	0	1	11
Rutgers	2-6	1-2	4-4	3-1-4	1	9	1	2	0	0	13
at Nevada	2-4	0-1	0-0	2-1-3	2	4	0	1	0	0	9
Boston College	3-6	1-3	0-0	4 -3- 7	1	7	0	1	0	0	14
Coll. Charleston	2-3	0-1	0-0	2-4-6	1	4	3	0	0	1	17
at Wake Forest	2-5	1-3	1-1	1-1-2	4	6	0	2	1	0	12
at Virginia	0-2	0-1	0-0	0-1-1	0	0	0	1	0	0	9
Miami	0-1	0-0	0-0	0-2-2	0	0	0	3	0	1	7
Clemson	1-2	0-1	0-0	1-0-1	0	2	1	2	0	0	5
at Florida State	0-2	0-1	0-0	0-0-0	0	0	0	1	0	0	3

2008-00

Graves' Career Highs
Points: 14 vs. Valparaiso (12/30/07); Field Goals: 5 vs. Valparaiso (12/30/07); Three-Point Field Goals: 4 vs. Valparaiso (12/30/07); Free Throws: 4 vs. Rutgers (12/28/08); Rebounds: 7 vs. Boston College (1/4/09); Assists: 3 vs. College of Charleston (1/7/09)



Named to the preseason watch list for the John R. Wooden National Player of the Year award • Nominated as a preseason thirdteam All-America by FoxSports. com.


FRESHMAN SEASON (2008-09)

Shared honors with Wayne Ellington as co-most improved players on the Tar Heels • Scored 11 points and grabbed eight rebounds in 14 minutes against Michigan State in the 2009 NCAA championship game • Had seven points and five boards in the first half as the Tar Heels raced to a 55-34 lead over the Spartans • Selected to the ACC's All-Freshman Team, the 15th Tar Heel to make that team since 1994 • Averaged 6.7 points, 6.6 rebounds and 1.7 blocks per game • Played in all 38 games and made two early-season starts • Second on the Tar Heels and tied for 12th in the ACC in rebounding • Led the Tar Heels in rebounding 12 times, including eight boards in the national championship game • Grabbed double-figure boards in six games • Led the team with 65 blocked shots (most since freshman Brandan Wright had 65 in 2007) and was fourth in the ACC in blocks • Blocked three or more shots in nine games with a high of six at Virginia Tech on March 4 • Scored in double figures eight

times, including five of the first eight games and three times in the postseason • Second in the ACC among freshmen in rebounds and blocks • Won UNC's defensive player of the game award six times.

November: Led all players with 14 rebounds in collegiate debut vs. Penn • Added 10 points for his first double-double • Had four offensive rebounds that led to six

second-chance points • Had nine points, 10 rebounds and two steals in win over Kentucky • Went 4 for 4 from the foul line and had 10 points at Santa Barbara • Had three blocks vs. Chaminade • Posted second double-double with 11 points and 13 rebounds against Oregon • Played well defensively in the post against Notre Dame, helping to hold Luke Harangody to 13 points · Had his third double-double of



THE DAVIS FILE

PERSONAL

- Full Name: Edward A. Davis
- Born: June 5, 1989, in Washington D.C.

MAJOR Undeclared

PARENTS

Angela Jones & Terry Davis

PREP COACH

Sean McAloon

GET TO KNOW ED

Favorite food: Baked chicken
Favorite TV show: SportsCente

Favorite musical performers: Gucci Mane, Lil

Wayne, Lil Boosie

My best friend on another college team: Devin Ebanks (West Virginia) If I could play another sport at Carolina, it

would be: Football

I chose my jersey number because: Could not get number 21

The best player I've ever guarded: Marvin

Williams I pretended to be (this player) as a kid: Kevin

Garnett Favorite NBA player: Chris Bosh

Favorite former Carolina basketball player:

Vince Carter

This summer I worked on this part of my

game: Strength

Talent I have outside of basketball: Dancing Non-basketball skill (or activity) I wish I could

do better: Play football Person in history I'd most like to meet: Martin

Luther King Jr. People I admire the most and why: Mom and

dad because of their inspiration.

My most prized possessions are: NCAA

championship ring

Post-school ambition: NBA

My SportsCenter dream highlight would be: Windmill dunk while getting fouled for a threepoint play.

The best thing about going to school at

Carolina is: The fan support
The best parts about being a Tar Heel


basketball player are: The love you get around campus and the tradition


The best thing about Coach Williams is: He gets the best out of you with everything you do

						DAVIS'	CAREE	R STATIS	STICS										
YEAR	GP-GS	MIN	AVG	FGM-A	PCT	3FGM-A	PCT	FTM-A	PCT	OFF	DEF	REB	AVG	Α	TO	В	S	PTS	AVG
2008-09	38-2	716	18.8	99-191	51.8	0-0		55-96	57.3	83	167	250	6.6	22	40	65	14	253	6.7

20







	ED	DAV	is, c	GAME-E	3 Y -0	BAMI					
			2	2008-09							
Game	FG	3FG	FT	REB	PF	PTS	Α	TO	В	s	MP
Penn	3-4	0-0	4-8	4-10-14	1	10	0	4	1	0	22
Kentucky	4-6	0-0	1-2	4 -6-10	2	9	0	1	1	2	23
at UCSB	3-5	0-0	4-4	1-2-3	2	10	0	3	0	0	23
vs. Chaminade*	4-6	0-0	1-2	2-6-8	0	9	1	3	3	1	28
vs. Oregon	4-9	0-0	3-6	3- 10 -13	3	11	0	2	1	1	23
vs. Notre Dame	1-5	0-0	1-2	3-2-5	2	3	0	1	0	0	19
UNC Asheville*	6-9	0-0	1-3	1-9-10	1	13	1	1	4	0	27
at Michigan State	2-2	0-0	6-8	1-6-7	2	10	1	0	2	0	17
Oral Roberts	2-5	0-0	1-2	3-5-8	2	5	2	1	3	0	20
Evansville	3-6	0-0	0-1	1-9-10	0	6	4	1	4	0	18
vs. Valparaiso	0-2	0-0	2-2	3-1-4	5	2	0	0	0	0	16
Rutgers	1-3	0-0	1-2	2-5-7	0	3	0	0	2	0	16
at Nevada	3-5	0-0	2-2	3-5-8	1	8	0	1	1	0	18
Boston College	3-4	0-0	0-1	2-3-5	1	6	1	0	2	0	16
Coll. Charleston	2-4	0-0	4-4	0-7-7	2	8	2	1	2	2	18
at Wake Forest	2-4	0-0	0-0	1-5-6	4	4	0	0	3	0	20
at Virginia	3-7	0-0	0-0	3-4-7	2	6	0	2	3	0	17
Miami	3-6	0-0	1-2	3-5-8	4	7	0	1	3	0	16
Clemson	1-4	0-0	1-2	3-3-6	4	3	1	2	1	1	21
at Florida State	3-8	0-0	2-3	4 -4-8	0	8	0	1	2	0	22
at NC State	3-6	0-0	0-0	3-4-7	3	6	1	1	2	0	17
Maryland	1-4	0-0	1-4	3-4-7	4	3	1	2	1	0	19
Virginia	2-3	0-0	0-0	0-2-2	0	4	0	0	2	0	11
at Duke	2-3	0-0	2-2	3-1-4	2	6	0	1	1	1	14
at Miami	3-5	0-0	0-0	3-8-11	0	6	0	3	2	1	21
NC State	1-4	0-0	0-1	1-3-4	4	2	1	0	2	0	17
at Maryland	1-3	0-0	1-2	3-1-4	1	3	0	2	0	0	17
Georgia Tech	2-4	0-0	1-1	0-4-4	1	5	3	0	0	0	15
at Virginia Tech	2-4	0-0	4-6	2-1-3	2	8	1	2	6	0	17
Duke	2-3	0-0	0-0	1-3-4	2	4	0	0	0	0	10
Va Tech (ACC)	4-6	0-0	2-4	4 -2-6	1	10	0	2	1	1	19
FSU (ACC)	3-7	0-0	0-0	3-4-7	2	6	1	0	2	1	23
Radford (NCAA)	5-7	0-0	5-7	2-3-5	3	15	0	0	4	0	19
LSU (NCAA)	4-6	0-0	1-2	1-6-7	1	9	0	1	2	0	25
Gonzaga (NCAA)	2-6	0-0	1-4	3-2-5	0	5	1	0	1	1	20
Oklahoma (NCAA)	2-4	0-0	0-0	1-2-3	4	4	0	1	0	2	16
Villanova (NCAA)	2-5	0-0	1-3	1-4-5	2	5	0	0	1	0	22
Michigan St (NCAA)	5-7	0-0	1-4	2-6-8	4	11	0	0	0	0	14

Davis' Career Highs

Points: 15 vs. Radford (3/19/09); Field Goals: 6 vs. UNC Asheville (11/30/08); Free Throws: 6 vs. Michigan State (12/3/08); Rebounds: 14 vs. Penn (11/15/08); Assists: 4 vs. Evansville (12/18/08); Turnovers: 4 vs. Penn (11/15/08); Blocks: 6 at Virginia Tech (3/4/09); Steals: 2 vs. Kentucky (11/18/08), College of Charleston (1/7/09)

the season against UNC Asheville (13 points, 10 boards) and blocked a season-best four shots.

December: Had 10 points and seven rebounds against Michigan State • Had six points, 10 rebounds, four blocks, four assists and just one turnover against Evansville • Had eight points and eight rebounds at Nevada.

January: Had six points, five rebounds and two blocks against Boston College • Had eight points, seven boards, two assists, two blocks and two steals against College of Charleston • Was UNC's defensive player of the game and had four points, six rebounds and three blocks in 20 minutes at Wake Forest • Returned to his native state of Virginia and had six points, seven rebounds and three blocks against the Cavaliers • Had seven points, eight rebounds and three blocks against Miami • Had eight points, eight rebounds and two blocks in the win at Florida State • Played 13 minutes in the first half with Tyler Hansbrough in

foul trouble and had eight points, six boards and two blocks as UNC erased a nine-point deficit and built a 46-35 lead.


February: Had six points, four boards, a block and a steal and was Carolina's defensive player of the game in the win at Duke • Had an ACC personal best with 11 rebounds in the win at Miami, his first double-digit rebounding game since Dec. 18 against Evansville • Had three assists in win over Georgia Tech.

March: Was sensational in the win at Virginia Tech as he scored eight points and blocked six shots in just 17 minutes • That was a season high by any Tar Heel • Blocked five second-half shots as the Tar Heels held the Hokies to 38.9 percent shooting in the period.

2009 ACC Tournament: Averaged 8.0 points and 6.5 boards
• Made 7 of 13 shots from the floor (.539) • Scored in double figures for the first time since the first Michigan State game with 10 points against Virginia Tech • Had








seven offensive rebounds in the two games • Played 21 minutes per game, including 23 against Florida State in the semis, his longest outing since UNC Asheville.

2009 NCAA Tournament: Averaged 8.2 points and 5.5 rebounds • Made 20 of 35 shots from the floor (.571) • Was Carolina's defensive player of the game in the first three wins • Averaged 12.0 points, 6.0 rebounds and 3.0 blocks, was 9 for 13 from the floor and 6 of 9 from the line in Greensboro against Radford and LSU in the first two games • Scored a season-high 15 points against Radford • Went 5 for 7 from the floor and the free throw line • Added five boards and four blocks • Had nine points, seven boards and two blocks against LSU • Played 25 minutes against the Tigers, his longest in any game in which Tyler Hansbrough also played • Limited to 16 minutes against Oklahoma due to foul trouble, but was effective going against Blake Griffin, especially in the first half when he played 13 minutes and helped limit the OU star to three field goals • Had 11 points and a team-high eight rebounds against Michigan State in the NCAA championship.

PREP/PERSONAL

Played for Coach Sean McAloon at Benedictine High School • Led Benedictine to two state championships • Averaged 22 points, 14 rebounds and seven blocks as a senior • Named 2008 Mr. Basketball in Virginia by the Roanoke News • Played in the McDonald's All-Star Game and the Jordan Classic • Averaged 18.5 points and 13.2 rebounds and 4.4 blocks as a junior in leading Benedictine to a 29-3 record and Virginia Independent Schools Division I championship • Played first two years at Mechanicsville (Va.) Hanover High School • Three-time all-metro, co-player of the year in 2007 • His dad, Terry, played 10 seasons (1989-2001) in the NBA with Miami, Dallas, Denver and Washington • Born on June 5, 1989, in Washington, D.C. • Son of Angela Jones and Terry Davis.



READY TO BREAK OUT

Ed Davis should play a larger role in 2009-10.

REPORTER'S NOTEBOOK

by Adam Lucas, TarHeelBlue.com

After Ed Davis exploded onto the college basketball scene during the 2009 NCAA Tournament, it seemed like everyone knew the slender power forward from Richmond.

Almost everyone, that is. His event management professor somehow had a particular problem telling the 6-foot-10 Davis and his 6-foot-2 classmate Larry Drew II apart. Eventually, Davis decided it would be easier to accept his new identity than to explain the significant difference.

"Finally I just said, 'OK, I'm Larry,"' Davis said with a grin. "But it didn't last for long. I think Larry just wants to be me. I don't want to be him."


Drew II isn't the only one who wants to be Davis. The Tar Heel big man averaged a respectable 6.7 points and 6.6 rebounds per game (second only to Tyler Hansbrough's 8.1 in 300 fewer minutes) as a freshman, but his scoring spiked to 8.2 points per game in NCAA Tournament play, when he played nearly 20 minutes per game and also blocked over one shot per game.

His return gives the Tar Heels one of the most sizable front lines in school history. Each big man on the roster has his own unique set of skills. Tyler Zeller is the gazelle, Deon Thompson is the ox, and Davis has a knack for blocking shots and an almost guard-like ability to see the floor. As a freshman, he impressed with a beyond-his-years ability to throw high-low passes to other post players, and his court vision still occasionally takes his teammates by surprise.

"The thing about $\vec{E}d$ is that he wants to pass," Zeller said. "A lot of guys catch the ball and their instinct is to score. Ed wants to score, but he's looking for cutters at the same time. He can see the passing lanes and he can get the ball to you. He catches you off guard at first. If you're not ready, he'll throw it to you and you'll catch it and think, 'Uh oh, what do I do now?'"

As it turns out, Davis developed those advanced skills by necessity. After his decadelong NBA career—during which he became close friends with the elder Larry Drew, a relationship that helped steer Ed towards Carolina—Terry Davis spent some time as an assistant coach at his alma mater, Virginia Union. As a middle schooler, Ed frequently tagged along for film sessions...and sometimes pickup games against much older players.

"I'd go over there with my dad to watch practice and watch film," Davis said. "In the summer, my dad would have me out there playing pickup. That's how I learned to never back down and always be strong. You never shy away from contact."



FRESHMAN SEASON (2008-09)

Played in all 38 games, an average of 9.6 minutes per contest • Had 74 assists and 45 turnovers • Assist-error ratio of 1.6 to 1 • Had more assists than turnovers in 17 games • Scored 53 points with a season-high five at Michigan State on Dec. 3 • Season-high seven assists in Maui vs. Chaminade • Had 13 assists and three turnovers in 72 minutes of action in the eight postseason contests (ACC and NCAA).

Hit a first-half three-pointer against Kentucky, his first basket as a Tar Heel • Had seven assists and three steals against Chaminade and five more assists against Oregon • Had six assists, four rebounds and two steals against UNC Asheville • Had three assists in 97-75 win over Rutgers and three more in the win at Nevada • Had four points and five assists in 16 minutes against College of Charleston • Had three assists and no turnovers in win over Clemson • Handed out an ACC-high four assists in the 108-91 win over Maryland • Set up Wayne Ellington's three-pointer at Duke on a drive-and-kick that gave UNC a 67-65 lead, a lead it would not relinquish.


2009 ACC Tournament: Backed up starter Bobby Frasor against Virginia Tech and Florida State • Played 31 minutes (14 vs. the

Hokies and 17 vs. the Seminoles) and compiled seven assists and just two turnovers • The 17 minutes in the semifinals tied his season high (Chaminade on Nov. 24) • Had played 29 minutes in the previous five games combined • Had four assists in the 79-76 win over the Hokies • That was his highest assist output since he had four against Maryland on Feb. 3 • Had three assists and no turnovers against FSU.

2009 NCAA Tournament: Played four minutes in the national championship game against Michigan State • Played seven minutes and had one assist vs. Villanova in 2009 semifinal • Hit a three-pointer against Gonzaga in the Sweet 16 and added an offensive rebound basket in the regional final gainst Oklahoma • Played a season-high 19 minutes against Radford in the first round of the NCAA Tournament • Had five assists and only one turnover • Was his highest assist output since he had five against the College of Charleston on Jan.

PREP/PERSONAL

Played for Coach Derrick Taylor at Woodland Hills Taft High School • Won the John Wooden Award as the 2008 Los Angeles City Section Player of the Year • Averaged 13.9 points, 9.2 assists and 4.5 rebounds as a senior and 14.8 points, 6.3 as-







THE DREW FILE

PERSONAL

• Full Name: Larry Donelle Drew II • Born: March 5, 1990, in Los Angeles

MAJOR

Undeclared

PARENTS

· Larry & Sharon Drew

PREP COACH

Derrick Taylor

GET TO KNOW LARRY

Hobbies: Going to movies, swimming
Favorite video games: Halo 3, Guitar Hero
Favorite food: Mexican

Favorite TV shows: Lost, Heroes

Nobody can believe I watch: Desperate Housewives

Favorite movie: Dark Knight

Favorite musical performers: Lil Wayne, Eminem

If I could play another sport at Carolina, it would be: Track and field

I chose my jersey number because: I was 10 all my life and it's retired, so 11 is the next step.

The best player I've ever guarded: Chauncey Billups

I pretended to be (this player) as a kid:

Isiah Thomas

Vince Carter

Favorite NBA player: Kobe Bryant

Favorite NBA team: San Antonio Spurs
Favorite former Carolina basketball player:

This summer I worked on this part of my game: My jump shot

I did this for fun this summer: Went to

Disneyworld

Talent I have outside of basketball: Guitar

Hero 3
Person or people in history I'd most like to

meet: Malcolm X
Person I admire the most and why: My

Person I admire the most and why: My mother, because of her hard work and determination


My SportsCenter dream highlight would be: A 360-degree, two-handed reverse dunk The best thing about going to school at

Carolina is: The support system
The best part about being a Tar Heel
basketball player is: The exposure
The best thing about Coach Williams is:
Never steers you wrong

						DREW's	CARE	ER STATI	STICS										
YEAR	GP-GS	MIN	AVG	FGM-A	PCT	3FGM-A	PCT	FTM-A	PCT	OFF	DEF	REB	AVG	Α	TO	В	S	PTS	AVG
2008-09	38-0	364	9.6	20-57	35.1	6-26	23.1	7-17	41.2	5	36	41	1.1	74	45	1	15	53	1.4



Jeffrey Camarat



HOME-COURT ADVANTAGE Larry Drew II worked on his shot in L.A. this summer.



by Adam Lucas, TarHeelBlue.com

In a college sports world where year-round efforts are expected, going home for the summer can carry a somewhat negative connotation.

That's not the case for Larry Drew II.

Before breaking for the summer, Roy Williams gave him three tasks: gain confidence, improve his jump shot, and continue to improve his strength and conditioning.

With those directions, the Tar Heel point guard spent much of his summer at home in Los Angeles, where he worked out as much as three times per day under the watchful eye of an NBA assistant

coach. Of course, that assistant coach just happens to sleep in the room down the hall; Larry Drew is entering his sixth season as an Atlanta Hawks assistant coach. An 11-year pro player, the elder Drew has a reputation among current players-including Tar Heel Marvin Williams-as a shooting guru.

That means he understands there's a difference between being a good shooter in an empty gym and being a good shooter in game conditions. That's why the daily workouts he prepared for Drew II included lots of shooting on the run and more than just catchand-shoot jumpers.

"He worked on my mechanics a lot with me," Drew II says of his father. "I want to keep my feet underneath me, keep my shoulders straight, and keep my elbow in. Everything we did was designed to take out the hitch in my shot."

Drew II's offseason was spent largely on the West Coast. His day usually began with some form of conditioning, which he varied between running flats, hills, sand dunes, or the exhausting Santa Monica Stairs. He also lifted weights, something he never did until his senior year of high school, and has added 15 pounds of muscle since first enrolling

In the early afternoon, he'd find a pickup game-UCLA, where most of the current Bruins play, was a frequent location—and then he'd cap his day by hoisting hundreds of jump shots.

That preparation is necessary for what's likely to be a significantly expanded role. With Ty Lawson having an All-America 2009, backup minutes were extremely limited. But when Lawson missed three postseason games with a toe injury, Drew II compiled a 4:1 overall assist:turnover ratio, dishing out 12 assists against just three turnovers in 50 minutes of game action.

"In the backup role, I wasn't sure when I was getting into the game, and I had to perform right away," Drew said. "That was a learning process for me. Until that point I had always been the main guy. I think I'll be in more of that kind of role this year.

LA	RRY	DRE	W II	, GAN	IE-B	Y-G	λM	E			
			200	08-09							
Game	FG	3FG	FT	REB	PF	PTS	Α	то	В	s	MP
Penn	0-0	0-0	1-2	0-3-3	2	1	2	2	1	0	12
Kentucky	1-2	1-1	0-0	0-1-1	1	3	2	2	0	1	11
at UCSB	0-1	0-1	0-0	0-2-2	0	0	2	0	0	0	8
vs. Chaminade	1-1	0-0	1-2	0-2-2	2	3	7	1	0	3	17
vs. Oregon	1-2	1-2	0-0	0-1-1	2	3	5	3	0	0	16
vs. Notre Dame	0-3	0-1	2 -2	0-1-1	0	1	2	0	0	1	10
UNC Asheville	2-6	0-2	0-0	1-3-4	1	4	6	1	0	2	15
vs. Michigan State	2 -4	1-2	0-0	0-0-0	0	5	1	2	0	0	10
Oral Roberts	0-1	0-0	0-0	0-1-1	1	0	2	2	0	1	11
Evansville	1-1	1 -1	0-0	0-0-0	3	0	0	0	0	1	12
vs. Valparaiso	1-2	1-2	0-0	1 -1-2	2	3	2	2	0	1	14
Rutgers	0-1	0-1	0-0	0-0-0	2	0	3	1	0	1	9
at Nevada	1-1	0-0	0-0	0-1-1	3	2	3	1	0	0	11
Boston College	0-1	0-1	1-2	0-1-1	1	1	1	3	0	0	9
Coll. Charleston	2 -3	0-1	0-0	1-2-3	1	4	5	2	0	1	16
at Wake Forest	1-3	0-1	2 -2	0-2-2	0	4	0	4	0	0	6
at Virginia	0-1	0-1	0-0	0-2-2	1	0	2	0	0	0	11
Miami	1-2	0-0	0-0	1 -1-2	0	2	1	2	0	1	7
Clemson	1-2	0-0	0-0	0-1-1	1	2	3	0	0	0	9
at Florida State	0-0	0-0	1-2	0-0-0	1	1	1	1	0	0	3
at NC State	1-1	0-0	0-0	0-2-2	1	2	1	1	0	0	9
Maryland	0-1	0-1	0-0	0-0-0	0	0	4	1	0	0	15
Virginia	0-1	0-0	0-2	0-1-1	0	0	0	2	0	0	7
at Duke	0-0	0-0	0-0	0-0-0	0	0	1	2	0	0	7
at Miami	0-1	0-1	0-0	0-1-1	0	0	1	0	0	0	6
NC State	0-1	0-0	0-0	0-1-1	0	0	0	2	0	0	5
at Maryland	0-0	0-0	0-0	0-0-0	1	0	0	1	0	0	4
Georgia Tech	1-2	0-1	0-0	0-0-0	1	2	2	3	0	1	12
at Virginia Tech	0-1	0-0	0-0	0-0-0	0	0	1	0	0	0	4
Duke	0-0	0-0	0-0	0-0-0	1	0	1	1	0	0	4
Virginia Tech (ACC)	0-2	0-1	0-0	0- 3 -3	2	0	4	2	0	0	14
FSU (ACC)	0-2	0-1	0-0	0-0-0	1	0	3	0	0	1	17
Radford (NCAA)	1-3	0-2	0-0	0- 3 -3	4	2	5	1	0	0	19
LSU (NCAA)	0-0	0-0	0-0	0-0-0	0	0	0	0	0	0	3
Gonzaga (NCAA)	1-2	1 -1	0-3	0-0-0	1	3	0	0	0	0	8
Oklahoma (NCAA)	1-2	0-1	0-0	1 -0-1	0	2	0	0	0	0	2
Villanova (NCAA)	0-0	0-0	0-0	0-0-0	0	0	1	0	0	0	7

Drew's Career Highs

Points: 5 vs. Michigan State; Field Goals: 2 vs. UNC Asheville, Michigan State and College of Charleston; Three-Pointers: 1 several times; Free Throws Made: 2 vs. Notre Dame, at Wake Forest; Rebounds: 4 vs. UNC Asheville; Assists: 7 vs. Chaminade; Turnovers: 4 at Wake Forest; Steals: 3 vs. Chaminade

0-0

sists and 4.5 rebounds as a junior • Had 24 points and six assists to beat Los Angeles Fairfax High to win the L.A. City Championship final at the Sports Arena • Four-time all-region, three-time all-state and three-time all-city selection • Won the three-point contest at the 2008 McDonald's All-Star Game in Milwaukee • Also played in the Kentucky Derby Classic in Louisville • His dad, Larry Drew Sr., played

Michigan St (NCAA)

10 years in the NBA, handed out more than 3,700 career assists and is an assistant coach with the Atlanta Hawks • Also competed in track and field as a senior, running the 100 and 200 meters, the 4x100and the high jump • Born Larry Donelle Drew II on March 5, 1990, in Los Angeles • Son of Larry and Sharon Drew.






FRESHMAN SEASON (2008-09)

Member of the 2009 national champions • Played in 27 games, including four of the six games in the NCAA Tournament • Scored the final two points against Michigan State in the NCAA championship game in Detroit • Played 85 minutes with a seasonhigh 11 against Chaminade and UNC Asheville • Scored 19 points and had five assists • Had a seasonhigh nine points and four rebounds in Maui against Chaminade • Had a pair of assists against Radford in the opening round of the NCAA Tournament • Played three firsthalf minutes against Oklahoma in the South Regional final.

PREP/PERSONAL

Played for Coach Kim Annas at Jordan, where he averaged 24.4 points, 8.7 rebounds and 2.0 rebounds per game • Had a seasonhigh 34 points against Northern Durham • Also an outstanding student • Was the Pac-6 Conference Player of the Year, District 6 Player of the Year, three-time allconference selection and Jordan MVP • Made the all-tournament team at the GlaxoSmithKline event • Two-time team captain • Born Justin Lee Watts on July 1, 1990, in Durham, N.C. • Son of Gregory and Linda Watts • His dad played at Troy State • His cousin, Hank Poteat, played eight NFL seasons with Pittsburgh, Tampa Bay, New England and the New York Jets.



Jeffrev Camarati





THE WATTS FILE

PERSONAL

• Full Name: Justin Lee Watts

• Born: July 1, 1990, in Durham, N.C.

MAJOR Undeclared

PARENTS

Gregory & Linda Watts

PREP COACH

Kim Annas

GET TO KNOW JUSTIN

Hobbies: Playing ball and listening to music Favorite video games: NBA 2K10, Grand Theft

Favorite food: Macaroni and Cheese

Favorite TV shows: Jamie Foxx, Fresh Prince of Bel Air and SportsCenter

Favorite musical performers: Lil Wayne

If I could spend three hours doing anything, it would be: Playing basketball

My best friend on another college team: Julian

Gamble (Miami)

If I could play another sport at Carolina, it would be: Football

I pretended to be (this player) as a kid: Michael

Favorite NBA player: Kobe Bryant

Favorite NBA team: Los Angeles Lakers

Favorite former Carolina basketball player: Vince Carter

This summer I worked on these parts of my game: Shooting and ball handling

I did this for fun this summer: Workout Non-basketball skill (or activity) I wish I could

do better: Sing or Rap The best advice I ever received (and who told

me that): Stay at work - my father My most prized possession is: Grandmother's

iewelrv Post-school ambitions: Be an engineer or own


my own business

The best thing about going to school at Carolina is: The people

The best parts about being a Tar Heel basketball player are: The teammates and former players, coaching staff

The best thing about Coach Williams is: His ability to relate to you on and off the court.

Γ							WATTS	CARE	ER STATI	STICS										
П	YEAR	GP-GS	MIN	AVG	FGM-A	PCT	3FGM-A	PCT	FTM-A	PCT	OFF	DEF	REB	AVG	Α	TO	В	S	PTS	AVG
П	2008-09	27-0	44	2.1	7-12	24.2	0-6	0.0	3-7	42.9	7	13	20	0.7	5	9	3	2	19	0.7



FRESHMAN SEASON (2008-09)

Member of the 2009 national champions • Named to All-ACC Academic Basketball Team • Made 17 of 36 shots from the floor and 13 of 17 from the free throw line • Started the first two games he played • Led Carolina with 18 points in his collegiate debut against Penn • Was 5 for 8 from the floor and 8 for 10 from the line • Was the first time a player making his college debut led the Tar Heels in scoring since Tyler Hansbrough had 21 against Gardner-Webb to begin the 2005-06 season • Had two of UNC's 16 steals against Kentucky • Suffered a broken left wrist in the final minutes the Kentucky game • Underwent surgery on Nov. 19 to repair broken left radius and ulna • Was injured when he was fouled on a breakaway dunk attempt with 1:26 to play • Played in 13 games after returning from a 13-week layoff due to the wrist injury • Began practicing again on Feb. 5 • Returned to action against NC State on Feb. 18 after missing 23 contests • Had two points and three rebounds in eight minutes in his return against NC State • Scored an ACC high eight points against Georgia Tech • Scored four points and had three rebounds in ACC Tournament win over Virginia Tech • Scored four points against Gonzaga in the Sweet 16 and added two points, two boards and an assist against Oklahoma in the South Region championship game • Grabbed a season-high eight rebounds in 13 minutes in the NCAA opener against Radford • It was his most minutes played since he came back from a 13-week injury layoff • Hit one free throw in the national title game against Michigan State.

PREP/PERSONAL

Played for Coach Gene Miiller at Washington High School • Selected Indiana's Mr. Basketball in 2008 • Also won Gatorade Player of the Year honors for the Hoosier State • Averaged 33.1 points and 11.0 rebounds per game as a senior and shot 69 percent from the floor and 82 percent from the free throw line • Led Washington to 2005 and 2008 3-A state titles and four sectional crowns • Scored 43 points in the state finals in the win over Fort Wayne Harding • The 43 points are the most ever scored in any Indiana state title game (previous high was 40 set in 1970) • Earned Most Valuable Player honors in leading the Indiana high school all-stars to win over the Kentucky all-stars in Indianapolis with 22 points, seven rebounds and two blocks • McDonald's All-America







3

THE ZELLER FILE

PERSONAL

- Full Name: Tyler Paul Zeller
- Born: January 17, 1990, in Visalia, Calif. MAJOR
- Undeclared

PARENTS

- Steve & Lorri Zeller
- PREP COACH
- · Gene Miller

GET TO KNOW TYLER

Favorite video game: March Madness

Favorite food: Cookies of any type Nobody can believe I watch: Friends Favorite movie: Hoosiers

If I could spend three hours doing anything, it would be: Hanging out at the beach

My best friend on another college team: Zach Novak (Michigan)

If I could play another sport at Carolina, it would be: Tennis

I chose my jersey number because: My uncle wore it when he played for the Pistons

The best player I've ever guarded: Marvin Williams

My greatest sports moment: NCAA title Favorite NBA player: Tim Duncan

Favorite NBA team: San Antonio Spurs
Favorite former Carolina basketball player:

This summer I worked on this part of my game: Every part

Non-basketball skill I wish I could do better:

People I admire the most and why: My parents because no matter what, we always make time for family time

The best advice I ever received (and who told me that): "Do the best you can in everything you do." (my dad)

do." (my dad)

My most prized possession: NCAA ring

Post-school ambition: Start a business
The best thing about going to school at
Carolina is: The tradition

The best part about being a Tar Heel basketball player is: Knowing I'm part of one of the most storied programs in history

The best things about Coach Williams are: That he's a Hall of Fame coach and still treats everyone with the utmost respect

						ZELLER'	S CARI	EER STAT	ISTICS	5									
YEAR	GP-GS	MIN	AVG	FGM-A	PCT	3FGM-A	PCT	FTM-A	PCT	OFF	DEF	REB	AVG	Α	TO	В	S	PTS	AVG
2008-09	15-2	117	7.8	17-36	47.2	0-0		13-17	76.5	11	19	30	2.0	3	8	3	3	47	3.1









EVERYBODY'S TALKING

Zeller hopes to turn heads on the court this season.



by Adam Lucas, TarHeelBlue.com

Tyler Zeller's offseason had everyone talking.

Or, more correctly, it had everyone tweeting.

The Tar Heel big man was a regular in the summer pickup games attended by a collection of Carolina alums. After several of those games Zeller's performance drew raves via Sean May's Twitter feed. It used to be that it took months for offseason feedback to trickle out to fans; nowadays, it reaches them before the players even get to the parking lot.

No matter what method is used to convey the compliments, it's good news for Zeller, who went through perhaps the most up and down freshman campaign in Carolina history. He started his first game, suffered what

was thought to be a season-ending broken wrist against Kentucky in the second game, then worked his way back ahead of schedule to play in the season's final 13 games.

By the time he returned to action on Feb. 18, Ed Davis had emerged and the post rotation was essentially set.

"It was really challenging," Zeller said. "For the most part, I focused on practice and working against Tyler (Hansbrough), Deon (Thompson) and Ed. They needed a big body to compete against, because down the road we might run into someone like Blake Griffin.'

The Tar Heels did eventually run into Griffin, dispatching the player of the year's Oklahoma squad in the regional final. Zeller scored two points and grabbed two rebounds in that game despite never feeling fully comfortable on the court.

He spent the summer correcting some of the more physical details that didn't benefit from an extended layoff. Zeller has gained 30 pounds of muscle since arriving in Chapel Hill in the summer of 2008, and he's corrected a hitch at the top of his shot that contributed to a freshman shooting percentage of 47.2 percent.

He also spent time on his footwork and athleticism, although his ability to run the court was one of the first factors that attracted Roy Williams during the recruiting process. Zeller's long strides make him the perfect finisher in the Williams tempo. Watching the Indiana native sprint the length of the court, it's hard to imagine he used to despise running drills.

"I have to credit my AAU coach, J.C. Hall, in 6th or 7th grade," Zeller said. "I used to be terrified to go to practice because he made us do a lot of running drills. I hated them at the time. But on the court, he was always after me, and I give him all the credit for my ability to run. He'd always say, 'Even if you don't think you have a chance, get down the court and you might find something.'

TY	LER	ZEL	LER,	, GAM	E-B	Y-G/	MA	Ξ			
			20	08-09							
Game	FG	3FG	FT	REB	PF	PTS	Α	TO	В	S	MP
Penn*	5-8	0-0	8-10	2 -0-2	2	18	1	1	1	1	23
Kentucky*	1-6	0-0	0-0	0-1-1	3	2	0	1	1	2	22
NC State	1-4	0-0	0-0	0-3-3	4	2	0	1	0	0	8
at Maryland	0-3	0-0	2-2	1-1-2	0	2	0	0	0	0	6
Georgia Tech	3-4	0-0	2-2	2 -1-3	0	8	1	1	0	0	10
at Virginia Tech	0-0	0-0	0-0	0-1-1	1	0	0	1	0	0	3 5
Duke	0-0	0-0	0-0	0-0-0	1	0	0	0	0	0	5
Va Tech (ACC)	2-2	0-0	0-0	2 -1-3	1	4	0	0	0	0	4
FSU (ACC)	0-0	0-0	0-0	0-1-1	2	0	0	1	0	0	4
Radford (NCAA)	2-3	0-0	0-1	1-7-8	2	4	0	0	1	0	13
LSU (NCAA)	0-0	0-0	0-0	0-1-1	0	0	0	0	0	0	4
Gonzaga (NCAA)	2-4	0-0	0-0	2-0-2	0	4	0	0	0	0	5
Oklahoma (NCAA)	1-1	0-0	0-0	1-1-2	2	2	1	1	0	0	6
Villanova (NCAA)	0-1	0-0	0-0	0-0-0	1	0	0	1	0	0	3
Michigan St (NCAA)	0-0	0-0	1-2	0-1-1	1	1	0	0	0	0	1

Zeller's Career Highs

Points: 18 vs. Penn; Field Goals: 5 vs. Penn; Free Throws: 8 vs. Penn; Rebounds: 8 vs. Radford; Steals: 2 vs. Kentucky



• Had 15 points, five boards and three blocks in 2008 Kentucky Derby Festival in Louisville • Won the three-point contest at the Derby Festival • Was MVP of the 2007 Bob Gibbons Memorial Day Tournament • Averaged 18.3 points and 9.5 rebounds as a junior in leading Washington to the sectional title • Three-time all-conference selection • Won the best post player award at the 2007 NBA Players Top 100 camp • Also played on the

tennis team for three years • 3.97 GPA, was third in his senior class academically • His older brother, Luke, was a 2005 McDonald's All-America and played at Notre Dame · Volunteered with Habitat for Humanity, Read Across America and the United Way • Born Tyler Paul Zeller on Jan. 17, 1990 in Visalia, Calif. • Son of Steve and Lorri Zeller • His uncle, Al Eberhard, played for four seasons with the NBA's Detroit Pistons.







Played for Coach Renaldo Garcia at Sickles High School in Tampa, Fla. • Previously attended Round Rock High School in Texas for three years • Played in the Mc-Donald's and Jordan All-American games and the Nike Hoop Summit • Also earned first-team All-America honors from Parade magazine • Averaged 17.6 points, 12.2 rebounds and 6.1 blocks per game at Sickles . Scored a season-


high 29 points against Tampa Bay Tech • Blocked 10 or more shots five times as a senior with a high of 11 on four occasions • First-team all-state selection and Tampa Bay Coaches Association Player of the Year • Born John Allen Henson on Dec. 28, 1990, in Greensboro, N.C. • Son of Matt and Annette Henson • His father played basketball at Norfolk







Jim Hawkins/IC



Jeffrey Camarati

THE HENSON FILE

PERSONAL

• Full Name: John Allen Henson

• Born: Dec. 28, 1990, in Greensboro,

MAJOR

Undeclared

FAMILY

• Parents: Matt & Annette Henson

PREP COACH

· Renaldo Garcia

GET TO KNOW JOHN

Hobbies: Fishing, bowling, movies, mall Favorite food: Hibachi chicken & shrimp Favorite TV shows: Family Guy,

SportsCenter

Nobody can believe I watch: Sanford & Son Favorite movie: The Dark Knight
Favorite musical performers: Young Jeezy,

Lil' Wayne

If I could spend three hours doing anything, it would be: Fishing

My greatest sports moment: Final game of

my senior year of high school I pretended to be (this player) as a kid: Tracy McGrady

Favorite NBA player: Tracy McGrady Favorite NBA team: Houston Rockets

Favorite former Carolina basketball player: Michael Jordan

This summer I worked on this part of my game: My shot I did this for fun this summer: Summer

school, worked out My most prized possession is: My

BlackBerry

Post-school ambitions: Make money and be happy My SportsCenter dream highlight would

be: To be the #1 play on Top 10 plays The best thing about going to school at Carolina is: The atmosphere

The best parts about being a Tar Heel **basketball player are:** The support from within the program and the fans

The best things about Coach Williams are: He's down-to-earth and easy-going yet on the court he gets down to business


28



Played for Coach John Harrington at Briarcrest Christian High School in Eads, Tenn. • Twotime Tennessee Division 2 AA Mr. Basketball • All-time leading scorer in Memphis private school history with 2,353 points • Also set the school career mark with 875 rebounds • Started 129 of 133 games at Briarcrest • Averaged 20.7 points, 6.5 rebounds and 2.3 assists as a senior • Averaged 21.5 points as a junior • Led Briarcrest to the state title in 2008 • Scored a single-game best 37 points as a sophomore • Won Gatorade Player of the Year honors in Tennessee in 2008 • Also earned prep Academic All-America honors · Member of the drama and art clubs • Played for Team USA in Nike Hoop Summit in Oregon · Also earned fourth-team All-America honors from Parade magazine • Played for the USA U18 National Team in the 2008 FIBA Americas Championships in Argentina with David and Travis Wear • Born Leslie Vernard McDonald on Feb. 4, 1991, in Memphis • Son of Leslie Sr. and Wanda McDonald.











THE McDONALD FILE

PERSONAL

• Full Name: Leslie Vernard McDonald

• Born: Feb. 4, 1991, in Memphis, Tenn. **MAJOR**

Undeclared

FAMILY

Parents: Leslie Sr. & Wanda McDonald

PREP COACH

John Harrington

GET TO KNOW LESLIE

Hobbies: Basketball, drawing

Favorite video game: NBA 2K, NBA Live Favorite TV show: Fresh Prince of Bel Air Nobody can believe I watch: Cartoons Favorite movie: Next Friday

My best friend on another college team: Elliot Williams (Memphis)

If I could play another sport at Carolina, it would be: Football

The best player I've ever guarded: Isiah **Thomas**

I pretended to be (this player) as a kid: George Gervin (The Iceman)

Favorite former Carolina basketball player: Michael Jordan

This summer I worked on this part of

my game: Ball-handling Non-basketball skill (or activity) I wish I

could do better: Dance People I admire the most: My family The best advice I ever received (and

who told me that): "Use basketball, don't let basketball use you" - Gregg Turner My most prized possession is: My

Post-school ambition: Be an architect The best thing about going to school at Carolina is: The academics

The best part about being a Tar Heel basketball player is: Part of a dynasty The best things about Coach Williams are: His personality and charisma







Played for Coach Kevin Boyle at St. Patrick High School in Elizabeth, N.J. • Led St. Patrick to three consecutive New Jersey Tournament of Champions titles (which match state championships in all divisions, private and public schools) • St. Patrick's finished No. 4 in USA Today's national rankings • Named to Newark Star-Ledger's all-state team for the second year in a row


as a senior • Scored 20 points and had seven rebounds in non-public state title game • Played in the 2009 McDonald's All-American Game in Miami and the 2008 Elite 24 All-Star Game in Harlem • Also earned first-team All-America honors from Parade magazine • Son of Dexter L. and Sheronne Strickland • Born Dexter Terrez Strickland on Oct. 1, 1990, in Newark, N.J.

Jeffrey Camarati



Jim Hawkins/IC





8

THE STRICKLAND FILE

PERSONAL

• Full Name: Dexter Terrez Strickland

• Born: Oct. 1, 1990, in Newark, N.J.

MAJOR

Undeclared

FAMILY

• Parents: Dexter L. & Sheronne Strickland

PREP COACH

Kevin Boyle

GET TO KNOW DEXTER

Hobbies: Swimming, cooking, movies
Favorite video game: Madden, NBA2K

Favorite food: Chili grilled shrimp
Favorite TV shows: Martin, Fresh Prince

of Bel Air, MTV Jams
Nobody can believe I watch: SpongeBob

Favorite movie: Rain Man

If I could spend three hours doing anything, it would be: Hanging out with LeBron James

My best friend on another college team: Paris Bennett (George Mason)

If I could play another sport at Carolina, it would be: Swimming

The best player I've ever guarded: O.J. Mayo

I pretended to be (this player) as a kid: Michael Jordan

Favorite NBA player: LeBron James Favorite former Carolina basketball

player: Michael Jordan
This summer I worked on these parts of

my game: Ball-handling, creating my own shot

Talents I have outside of basketball: Singing, football

Non-basketball skill (or activity) I wish I could do better: Singing

People I admire the most and why: My parents — they taught me right from wrong The best advice I ever received: "Take risks, if you win you will be bear but if you

risks - if you win you will be happy but if you lose you'll be wise"


My SportsCenter dream highlight would be: Dunking on Yao Ming or LeBron James

The best part about being a Tar Heel basketball player is: The Tar Heel family The best things about Coach Williams are: He's loyal, trustworthy, willing and caring to every player on the team



Played for Coach Gary McKnight at Mater Dei High School in Santa Ana, Calif. • Team finished ninth nationally in USA Today rankings in 2009 • Played in the McDonald's All-American Game • Also earned fourth-team All-America honors from Parade magazine • Earned second-team All-California honors in 2009 from MaxPreps • Named the County's Most Valuable Player by the Orange County Register • Averaged 16.4 points and 7.5 rebounds as a senior and 18.9 points and 10 rebounds as a junior • Helped Mater Dei win a pair of state championships • Named California Interscholastic Federation Player of the Year in 2008 and 2009 • Played for the USA U18 National Team in the 2008 FIBA Americas Championships in Argentina with his brother and Leslie McDonald • Honor roll student • His father, David Sr. played college basketball at Fresno State and Cal-State Fullerton and professionally overseas • Born on September 21, 1990, in Long Beach, Calif. • Son of David and Gloria Wear.











THE DAVID WEAR FILE

PERSONAL

• Full Name: David E. Wear

• Born: Sept. 21, 1990, in Long Beach, Calif

MAJOR

Undeclared

FAMILY

· Parents: David & Gloria Wear

PREP COACH

Gary McKnight

GET TO KNOW DAVID

Favorite video games: UFC Unleashed, Call of Duty

Favorite food: Steak

Favorite TV shows: The Office, SportsCenter

Favorite movie: The Hangover
Favorite musical performers: Jay-Z, Lil

Wayne

If I could spend three hours doing anything,

it would be: Playing video games

My best friend on another college team:

Andy Brown (Stanford) If I could play another sport at Carolina, it

would be: Football

The best player I've ever guarded: Vince

I pretended to be (this player) as a kid:

Kobe Bryant Favorité NBA player: LeBron James

Favorite NBA team: Los Angeles Lakers

Favorite former Carolina basketball player: Michael Jordan

This summer I worked on this part of my

game: Pull-up jumpshot

Person in history I'd most like to meet: Neil

Armstrong People I admire the most: My parents

The best advice I ever received (and who

told me that): "Be a leader, not a follower."my father

My most prized possession is: My family

Post-school ambitions: Pro ball, be happy The best part about being a Tar Heel

basketball player is: The tradition

The best things about Coach Williams are: He's real and down-to-Earth




Scored a career-high 34 points

against Orange Lutheran • Aver-

aged 14.9 points and 6.4 rebounds

as a senior and 16.1 points and 8.3 rebounds as a junior • Helped Mater Dei win a pair of state championships • First-team allstate, all-league and All-CIF as a junior • Played for the USA U18 National Team in the 2008 FIBA Americas Championships in Argentina with his brother and Leslie McDonald • His father, David Sr., played basketball at Fresno State and Cal-State Fullerton and professionally overseas • Born Travis James Wear on September 21, 1990, in Long Beach, Calif. • Son of David and Gloria Wear.







USA Baskethall





THE TRAVIS WEAR FILE

PERSONAL

• Full Name: Travis James Wear • Born: Sept. 21, 1990, in Long Beach, Calif

MAJOR

Undeclared

FAMILY

Parents: David & Gloria Wear

PREP COACH

Gary McKnight

GET TO KNOW TRAVIS

Hobbies: Ping pong, video games Favorite video games: Madden, NBA Live, Call

of Duty

Favorite foods: Steak & pasta Favorite TV shows: SportsCenter, Entourage

Nobody can believe I watch: Discovery Channel

Favorite movie: The Hangover

Favorite musical performers: Lil' Wayne, Jay-Z If I could spend three hours doing anything, it

would be: Hanging out with friends & family My best friend on another college team: Andy Brown (Stanford)

If I could play another sport at Carolina, it would be: Football

The best players I've ever quarded: Marvin

Williams, Vince Carter, Antawn Jamison My greatest sports moment: Winning back-to-

back state championships

I pretended to be (this player) as a kid: Michael Jordan

Favorite NBA player: LeBron James

Favorite NBA team: Los Angeles Lakers Favorite former Carolina basketball player: Michael Jordan

This summer I worked on these parts of my

game: Jump shot, strength
Non-basketball skill (or activity) I wish I could do better: Singing

People I admire the most: My parents

The best advice I ever received: "Be a leader. not a follower

My most prized possession is: My family Post-school ambition: Be a successful businessman

My SportsCenter dream highlight would be: Winning the NCAA championship


The best things about going to school at Carolina are: The atmosphere and love for Carolina basketball

The best part about being a Tar Heel basketball player is: Playing with the best players in the country every day

The best thing about Coach Williams is: His

honestv





When the Tar Heels cut down the nets in Detroit after winning the 2009 NCAA championship, they put an exclamation point on the most successful five-year stretch in the history of North Carolina Basketball — two national titles ... three Final Fours ... four Final Eights ... four NCAA Tournament No. 1 seeds ... five Top 10 Associated Press final rankings (four in the Top 4) ... four Atlantic Coast Conference regular-season titles ... two ACC Tournament crowns ... four 30-win seasons ... eight NBA first-round draft picks.

The man at the center of it all is Roy Williams, a 1972 UNC graduate and member of the Naismith Basketball Hall of Fame.

The Tar Heels beat Michigan State, 89-72, to capture UNC's fifth NCAA Tournament title and second in the last five years. In 2005, Carolina beat Illinois to win

Williams' first national title. He is one of 13 coaches to win multiple national championships, joining an illustrious list that includes only two other ACC coaches – Dean Smith and Mike Krzyzewski.

Overthelasteightyears, Williams has won 239 games, including 30 in the NCAA Tournament, and led Kansas and UNC to the Final Four five times. That's more wins, more NCAA Tournament victories and more Final Fours than any coach in the nation. He also coached National Players of the Year in four of the eight seasons.

The Sporting News and Lindy's named the Asheville, N.C., native the Coach of the Decade for 2000-2009. Williams led the Jayhawks and Tar Heels to 33 NCAA Tournament wins in the 2000s, eight more than any other coach (Tom Izzo was second with 25). His teams' winning percentage in

the NCAA Tournament in the last 10 years was .805. No other coach whose teams played in at least 10 NCAA Tournament games won at least 80 percent of them.

"For him to bring Carolina back to what it was and take it even beyond that, it just shows you what type of coach and person and mentor he is," says NBA All-Star Antawn Jamison. "It's that same philosophy Coach Smith has. It's not about basketball – it's about life and doing what's expected of you. Live life to the fullest."

He has led Carolina to a 176-37 mark in six seasons, a win percentage of .826. His teams have set UNC records for most wins for one year (36 in 2007-08), two years (70 in 2008-09), three years (101 from 2007-09), four years (124 from 2006-09), five years (157 from 2005-09) and six years (176 from 2004-09).

"Williams is building a new monument to Carolina, which now sets the standard for every other program in the country," wrote New York Daily News columnist Dick Weiss after the Tar Heels set NCAA records by scoring 55 points and building a 21-point halftime lead in the 2009 national championship game.

In his tenure at Carolina, Williams has already coached two National Players of the Year (Sean May in 2005 and Tyler Hansbrough in 2008), two Bob Cousy Award recipients as the best point guard in the country (Raymond Felton in 2005 and Ty Lawson in 2009), two ACC Players of the Year (Hansbrough in 2008 and Lawson in 2009), an ACC Athlete of the Year (May in 2005), three ACC Rookies of the Year (Marvin Williams in 2005, Hansbrough in 2006 and Brandan Wright in 2007),





ROY WILLIAMS BY THE NUMBERS

HIGHEST WINNING PERCENTAGE, ACTIVE COACHES (minimum five years as a Division I head coach in Division I)									
81.1	Roy Williams	North Carolina	594-138						
80.0	Mark Few	Gonzaga	264-66						
78.4	Jamie Dixon	Pittsburgh	163-45						
77.4	Bruce Pearl	Tennessee	415-121						
76.6	Bo Ryan	Wisconsin	576-176						

HIGHEST WINNING PERCENTAGE, ALL-TIME

(minimum 10 years as a head coach in Division I)

82.6	Clair Bee	Rider, Long Island	412-87	
82.2	Adolph Rupp	Kentucky	876-190	Ī
81.1	Roy Williams	Kansas, North Carolina	594-138	Ī
80.4	John Wooden	Indiana State, UCLA	664-162	
80.0	Mark Few	Gonzaga	264-66	

MOST WINS AFTER 21 SEASONS AS A HEAD COACH

594	Roy Williams	Kansas, North Carolina	
530	Jerry Tarkanian	Long Beach State, UNLV	
502	Jim Boeheim	Syracuse	
500	Bob Huggins	Walsh, Akron, Cincinnati	
496	Denny Crum	Louisville	

MOST 30-WIN SEASONS

10	Mike Krzyzewski	Duke
9	Roy Williams	Kansas,
		North Carolina
7	Jim Calhoun	Connecticut
6	John Calipari	Massachusetts,
		Memphis
5	Rick Pitino	Boston U., Providence
		Kentucky, Louisville

	MOST WINS, ACTIV	VE COACHES
833	Mike Krzyzewski	Duke (4th all-time)
805	Jim Calhoun	Connecticut (6th)
799	Jim Boeheim	Syracuse (8th)
639	Bob Huggins	West Virginia (25th)
629	Tom Penders	Houston (29th)
625	Gary Williams	Maryland (30th)
602	Homer Drew	Valparaiso (32nd)
594	Roy Williams	North Carolina (37th)
576	Bo Ryan	Wisconsin (39th)
569	Mike Montgomery	California (40th)



two Final Four MOPs (May in 2005 and Wayne Ellington in 2009) and 11 NBA Draft picks.

Hansbrough set the all-time ACC scoring record and became the first player in league history earn first-team All-America and first-team All-ACC honors in each of his four seasons. He also became Carolina's all-time leading rebounder and set the NCAA record for made free throws.

"Coach's philosophy every day in practice is that you get a little bit better every time you walk on the court," says Hansbrough, who was named the National Player of the Decade by The Sporting News and Lindy's. "That's the same kind of mentality I have. He helped me so much in becoming better every day."

Williams has a 594-138 record in 21 seasons as a college head coach. His winning percentage of


81.1 is the highest among active coaches and the third-best in history behind only Clair Bee and Adolph Rupp. He also has the third-highest winning percentage in NCAA Tournament history (75.3) among coaches whose teams have played at least 30 games.

Williams is one of the most accomplished coaches in college basketball. His ledger includes:

- ✓ 418 wins at Kansas and 176 at Carolina, the second-most at each school behind Phog Allen and Smith, respectively
- ✓ A record of 869-199 in 31 seasons as a collegiate head coach and assistant coach
- ✓ Seven Final Fours, the fourth-most in history behind John Wooden, Smith and Krzyzewski
- ✓ Nine 30-win seasons, the second-most all-time (and 16 seasons with 25 or more wins)
 - ✓ 19 seasons with 20 or more



Williams accepts induction into the Naismith Hall of Fame in 2007 with Dean Smith and Larry Brown by his side.



wins, including every year except when he won 19 in his first year at both Kansas and Carolina

- ✓ Three consecutive 30-win seasons, the first time Carolina has accomplished that
- ✓ 55 NCAA Tournament wins, the third-most all-time behind Krzyzewski (71) and Smith (65)
- ✓ 73 NCAA Tournament games, tied for the third-most in history
- 20 consecutive Tournament appearances, officially the second-longest streak in NCAA history behind Smith's 23
- ✓ 20 consecutive seasons with a win in the NCAA Tournament, the only coach to accomplish that
- ✓ Seven seasons as the National Coach of the Year (1990, 1991, 1992, 1997, 2005, 2006 and 2009), eight years as conference Coach of





the Year (1990, 1992, 1995, 1996, 1997, 2002, 2003 and 2006)

- ✓ The 2003 recipient of the John Wooden Legends of Coaching Award
- ✓ One of three coaches (with Frank McGuire and Larry Brown) to lead two different schools to the national championship game, but the only coach to lead two schools to two appearances in the finals (Kansas in 1991 and 2003; Carolina in 2005 and 2009)
- ✓ Four ACC regular-season championships in six seasons, tied for the fourth-most in ACC history (Smith won 17 in 36 years, Krzyzewski 11 in 29, McGuire six in 24 and Vic Bubas four in 10)
- ✓ 13 conference regular-season championships and 17 times in 21 years finishing either first or second in the conference standings
- ✓ Winning his 500th game on Dec. 9, 2006, in his 19th season (only coach to do so in less than 20 years)
- ✓ Winning more games than any coach after eight, nine, 10, 11, 12, 13, 14, 15, 16, 17, 18, 19, 20 and 21 seasons
- ✓ 64 more wins than any other coach in their first 21 years
- ✓ 72-24 record in ACC regularseason games
- ✓ 165 wins in his first 200 games at an ACC school, more than any coach in history

- ✓ 285-27 record at home, a combined winning percentage of 91.4 at Allen Fieldhouse and the Smith Center
- ✓ His teams have been ranked No. 1 in the nation in 10 seasons and at least No. 2 in the country in 15 of 21 seasons
- ✓ In six years at Carolina, the Associated Press has ranked the Tar Heels in the Top 25 in 109 of 115 polls (all six exceptions were in 2005-06, although UNC finished that year ranked No. 10). That includes 79 Top 10 rankings, 70 times in the Top 5 and 24 weeks as the No. 1 team in the country.
- ✓ Teams have averaged 80 or more points 18 times in 21 seasons
- ✓ Coaching four National Players of the Year, 13 first-team All-Americas, eight conference player or athletes of the year, two Bob Cousy Award winners, 25 first-team all-conference players, 33 academic all-conference selections and 19 NBA first-round draft picks.

Dan Wetzel, national columnist for Yahoo! Sports, wrote in April 2009: "There isn't a more perfect union in college basketball than Roy and Carolina; the ideal combination of style and substance, recruiting might and coaching acumen, of championships won and won and, most certainly, won again."

In February 2009, Forbes named

ROY WILLIAMS' NCAA TOURNAMENT RANKS

MOST NCAA CHAMPIONSHIPS								
10	John Wooden	UCLA (1964-65-67-68-69-70-71-72-73-75)						
4	Adolph Rupp	Kentucky (1948-49-51-58)						
3	Bob Knight	Indiana (1976-81-87)						
3	Mike Krzyzewski	Duke (1991-92-2001)						
3 2 2	Roy Williams	North Carolina (2005-09)						
2	Billy Donovan (Florida 2004), Denny Crum (I	ncluding Dean Smith (North Carolina, 1982-93), a, 2006-07), Jim Calhoun (Connecticut, 1999- Louisville, 1980-86), Ed Jucker (Cincinnati,						
		ert (San Francisco, 1955-56), Branch McCracken d Henry Iba (Oklahoma A&M, 1945-46)						

MOST NCAA FINAL FOUR APPEARANCES

12	John Wooden, UCLA
11 10 7	Dean Smith, North Carolina
10	Mike Krzyzewski, Duke
	Roy Williams, Kansas/North Carolina
7 6	Roy Williams, Kansas/North Carolina Denny Crum, Louisville

MOST NCAA TOURNAMENT WINS

	MOOT HOAA TOOKHAMERT WING
71	Mike Krzyzewski, Duke
65	Dean Smith, North Carolina
55	Roy Williams, Kansas/North Carolina
47	John Wooden, UCLA
46	Lute Olson, Iowa/Arizona



Bob Donna

MOST NCAA TOURNAMENT WINS, 2000-09

33	Roy Williams	Kansas/North Carolina
25 23	Tom Izzo	Michigan State
23	Mike Krzyzewski	Duke
23	Bill Self	Illinois/Kansas
20	Jim Calhoun	Connecticut
20	Billy Donovan	Florida

HIGHEST NCAA TOURNAMENT WINNING PERCENTAGE (minimum 30 games)

82.5	John Wooden	UCLA	47-10	
82.5 76.3	Mike Krzyzewski	Duke	71-22	
75.3	Roy Williams	Kansas/UNC	55-18	
74.5	Rick Pitino	four teams	38-13	
73.8	Tom Izzo	Michigan State	31-11	

MOST NCAA TOURNAMENT APPEARANCES

28	Bob Knight	Indiana, Texas Tech	1973-2007
27	Dean Smith	North Carolina	1961-1997
27	Lute Olson	Iowa, Arizona	1979-2007
26	Jim Boeheim	Syracuse	1977-active
25	Mike Krzyzewski	Duke	1981-active
25 23	Eddie Sutton	four teams	1974-2005
23	Denny Crum	Louisville	1972-2000
20	Roy Williams	Kansas, North Carolina	1988-active
20	Jim Calhoun	Northeastern, Connecticut	1981-active
20	Adolph Rupp	Kentucky	1942-72
20	John Thompson	Georgetown	1975-97

MOST CONSECUTIVE NCAA TOURNAMENT APPEARANCES

23	Dean Smith	North Carolina	1975-97
20 15	Roy Williams	Kansas, North Carolina	1990-active
15	Bob Knight	Indiana	1986-2000
14	John Thompson	Georgetown	1979-92
14	Bob Huggins	Cincinnati	1992-2005
14	Tubby Smith	Tulsa, Georgia, Kentucky	1994-2007
14	Lute Olson	Arizona	1985-98
14	Rick Barnes	Clemson, Texas	1996-active
14	Mike Krzyzewski	Duke	1996-active

CURRENT CONSECUTIVE NCAA TOURNAMENT APPEARANCES

	20	Roy Williams	Kansas, North Carolina	1990-
ı	14	Rick Barnes	Clemson, Texas	1996-
ı	14	Mike Krzyzewski	Duke	1996-
	14 12 11	Tom Izzo	Michigan State	1998-
	11	Bill Self	Tulsa, Illinois, Kansas	1999-
	11	Mike Montgomery	Stanford, California	1995-2004, 2009-
ı				

MOST NCAA TOURNAMENT GAMES

93	Mike Krzyzewski	Duke	1981-active
92	Dean Smith	North Carolina	1961-97
73	Roy Williams	Kansas, North Carolina	1988-active
93 92 73 73 70	Lute Olson	Iowa, Arizona	1979-2007
70	Bob Knight	Indiana, Texas Tech	1973-2007



Williams the best basketball coach in the country, choosing him by analyzing win-loss percentages, NCAA Tournament appearances, Final Fours, national championships and recruiting.

Forbes wrote: "A top-notch recruiter and motivator, Williams coaches with an unflappable cool, a trait reflected in his players' calm on the court."

"We had Dean Smith – now we have Roy Williams," says John Kuester, the 1977 ACC Tournament MVP and the head coach of the Detroit Pistons. "Roy has done a phenomenal job of sustaining this program to the highest level. He has a commitment to excellence, attention to detail and the ability to recruit some outstanding student-athletes."

Williams' ability to relate to players and their families, both in the recruiting process and throughout their careers, is something his players speak of when they account for his success.

"The amazing thing about Coach Williams is the person everyone sees on TV all the time is really the same guy we see every day," says fifth-year senior Marcus Ginyard. "There's nothing fake about him. He's the embodiment of hard work, a guy who never quits, is humble yet confident, is willing to give back to the game, and who teaches us every day the values of education and his players growing as people and players. He's the best there is."

On March 8, 2009, Senior Day at Carolina, an emotional Hansbrough thanked Williams for living up to a promise Williams made during his recruitment that the coach would always be honest with him.

"He always tells you the straight up truth about what you need to hear, not just what you want to hear," says Hansbrough. "That helped me not only as a player but also as a person."

Senior forward Deon Thompson says Coach Williams is like a second father to him.

"I love honesty and Coach Williams is going to give you that every time you talk to him about any subject," says Thompson, a starter on the 2009 national championship team. "He is absolutely what he was

when he came in my house to recruit me. I got lucky for someone to come into my house who is a great person, a great man and is still the same person today."

Williams prides himself on a work ethic that helped lead a small-town boy to the Naismith Basketball Hall of Fame. He is one of nine Tar Heels to be enshrined in the Hall of Fame, joining an elite group that includes Dean Smith, Michael Jordan, Larry Brown, Billy Cunningham, James Worthy and Bob McAdoo.

Twenty-three of his former players from Carolina and Kansas joined

BEST RECORDS IN ACC, LAST 3 SEASONS (since start of 2006-07 season)

North Carolina Duke Clemson	101-14	87.8
Duke	80-24	76.9
Clemson	72-30	70.6

BEST RECORDS IN ACC, LAST 6 SEASONS (since start of 2003-04 season)

North Carolina	176-37	82.6					
Duke	170-40	81.0					
Wake Forest	121-69	63.7					
Boston College*	85-49	63.4					
Maryland	123-76	61.8					
Clemson	117-76	60.6					
Florida State	117-81	59.1					
NC State	115-80	59.0					
Virginia Tech*	92-71	56.4					
Georgia Tech	106-87	54.9					
Miami*	88-73	54.7					
Virginia	95-88	51.9					
*includes only years as member of ACC							



ROY WILLIAMS YEAR-BY-YEAR

	AS A HEAD COACH										
	Overall Big 8/12 Big 8/12 NCAA AP Coaches										
Year	School	W	L	Pct.	W	L	Finish	Tournament	Tournament	Poll	Poll
1988-89	Kansas	19	12	61.3	6	8	6th	1st Round	-	NR	NR
1989-90	Kansas	30	5	85.7	11	3	T-2nd	Semifinals	2nd Round	5	5
1990-91	Kansas	27	8	77.1	10	4	T-1st	Semifinals	Final Four, 2nd	12	12
1991-92	Kansas	27	5	84.4	11	3	1st	Champions	2nd Round	2	2
1992-93	Kansas	29	7	80.6	11	3	1st	Semifinals	Final Four, T-3rd	9	8
1993-94	Kansas	27	8	77.1	9	5	3rd	Semifinals	Sweet 16	13	12
1994-95	Kansas	25	6	80.8	11	3	1st	Semifinals	Sweet 16	5	10
1995-96	Kansas	29	5	85.3	12	2	1st	Finals	Final Eight	4	5
1996-97	Kansas	34	2	94.4	15	1	1st	Champions	Sweet 16	1	5
1997-98	Kansas	35	4	89.7	15	1	1st	Champions	2nd Round	2	8
1998-99	Kansas	23	10	69.7	11	5	T-2nd	Champions	2nd Round	22	23
1999-00	Kansas	24	10	70.6	11	5	5th	Semifinals	2nd Round	NR	NR
2000-01	Kansas	26	7	78.8	12	4	T-2nd	Semifinals	Sweet 16	12	7
2001-02	Kansas	33	4	89.2	16	0	1st	Finals	Final Four, T-3rd	2	2
2002-03	Kansas	30	8	78.9	14	2	1st	Semifinals	Final Four, 2nd	6	2

		Ove	rall		AC	С		ACC	NCAA	AP	Coaches
Year	School	W	L	Pct.	W	L	Finish	Tournament	Tournament	Poll	Poll
2003-04	UNC	19	11	63.3	8	8	5th	Quarterfinals	2nd Round	18	22
2004-05	UNC	33	4	89.2	14	2	1st	Semifinals	Champions	2	1
2005-06	UNC	23	8	74.2	12	4	2nd	Semifinals	2nd Round	10	14
2006-07	UNC	31	7	81.6	11	5	T-1st	Champions	Final Eight	4	T-5
2007-08	UNC	36	3	92.3	14	2	1st	Champions	Final Four, T-3rd	1	3
2008-09	UNC	34	4	89.5	13	3	1st	Semifinals	Champions	2	1

Ourcei	Z i Scusons	004	.00	01.1		
at Kansas	15 seasons	418	101	80.5	175	49
at UNC	six seasons	176	37	82.6	72	24

ΔS	ΔN	ASS	ISTA	NT	CO	ACH

		Ove	rall		ACC	;		ACC	NCAA	AP	Coaches
Year	School	W	L	Pct.	W	L	Finish	Tournament	Tournament	Poll	Poll
1978-79	UNC	23	6	79.3	9	3	T-1st	Champions	1st Round	9	3
1979-80	UNC	21	8	72.4	9	5	T-2nd	Semifinals	1st Round	15	15
1980-81	UNC	29	8	78.4	10	4	2nd	Champions	Final Four, 2nd	6	6
1981-82	UNC	32	2	94.1	12	2	T-1st	Champions	Champions	1	1
1982-83	UNC	28	8	77.8	12	2	T-1st	Semifinals	Final Eight	8	8
1983-84	UNC	28	3	90.3	14	0	1st	Semifinals	2nd Round	1	1
1984-85	UNC	27	9	75.0	9	5	T-1st	Finals	Final Eight	7	7
1985-86	UNC	28	6	82.4	10	4	3rd	Quarterfinals	Sweet 16	8	8
1986-87	UNC	32	4	88.9	14	0	1st	Finals	Final Eight	2	3
1987-88	UNC	27	7	79.4	11	3	1st	Finals	Final Eight	7	8
Totals	10 seasons	275	61	81.8	110	28					



ROY WILLIAMS



100

85

Robert Crawford

WILLIAMS IN THE RECORD BOOK

NC	CAA CHAMPIONSHI	PS, UNC COACHES					
2	Roy Williams	2005, 2009					
2	Dean Smith	1982, 1993					
1	Frank McGuire	1957					
	FINAL FOURS, U	INC COACHES					
11	Dean Smith	1967, 1968, 1969, 1972,					
		1977, 1981, 1982, 1991,					
		1993, 1995, 1997					
3	Roy Williams	2005, 2008, 2009					
3 2 1	Bill Guthridge	1998, 2000					
1	Ben Carnevale	1946					
1	Frank McGuire	1957					
MOST WINS, UNC COACHES							
879	Dean Smith	1961-97					
176	Roy Williams	2003-active					
164	Frank McGuire	1952-61					

MOST ACC REGULAR-SEASON WINS AT UNC

1947-52 1940-44

Tom Scott

Bill Lange


364	Dean Smith	1961-97
84	Frank McGuire	1953-61
72	Roy Williams	2003-active
32	Bill Guthridge	1997-2000
23	Matt Doherty	2000-03

WILLIAMS' MOST WINS AGAINST OPPONENT (ALL YEARS)

	(~==	~ <i>,</i>	
35	Kansas State	35-4	
33	Colorado	33-2	
25	Nebraska	25-8	
25	Iowa State	25-11	
20	Oklahoma State	20-8	

WILLIAMS' MOST WINS AGAINST OPPONENT

(AI UNC)							
12	NC State	12-1					
10	Clemson	10-1					
10	Florida State	10-2					
9	Virginia	9-2					
7	Miami	7-1					
7	Duke	7-5					



him in Springfield, Mass., for the induction ceremony in 2007.

"Coach Williams helped me become a man," said Marvin Williams, who was the second player selected in the 2005 NBA Draft. "He always held me accountable for my actions on the court. He's a father figure and he's my coach. He'll always be my coach."

Wayne Simien, who played two seasons for Williams at Kansas and was on the team that Williams left for Chapel Hill, echoes those thoughts: "Coach means so much to me. He's been not only a coach, but a positive role model and a father figure."

"His willingness to understand the athlete and get the best out of the athlete is what makes Roy a Hall of Famer," said Michael Jordan. "His patience, his knowledge for the game, his effort and diligence to understand the game and understand the player and how they can co-exist. To me, that's a Hall of Fame-type guy, someone who makes adjustments according to the personnel rather than forcing his way of thinking on a team or a player."

An editorial in the Lawrence (Kan.) Journal-World stated:

"Williams is a winner, not only on the basketball court but also as a person. Collegiate sports need more coaches such as Williams, men and women who set an example for others to try and match."

Williams has led Carolina to more wins in the last six years than any other program in the ACC and over the last three years the Tar Heels are 101-14. Duke is second in that span with 80 wins. The Tar Heels are 42-4 away from the Smith Center in the last two seasons, including a 14-2 ACC road record. Over the last five seasons, Carolina is 31-9 in ACC road games.

Williams says the 2008-09 season was the most challenging of his career because of injuries


"His willingness to understand the athlete and get the best out of the athlete is what makes Roy a Hall of Famer — his patience, his knowledge for the game, his effort and diligence to understand the game and understand the player and how they can co-exist.

"To me, that's a Hall of Fame type guy, someone who makes adjustments according to the personnel rather than forcing his way of thinking on a team or a player. That's not Coach Williams."

— Former Tar Heel & Hall of Famer Michael Jordan



	ROY WILLIAMS' MILESTONE WINS						
Win	Date	Score, Opponent	Note				
1	11/25/88	94-81, Alaska-Anchorage	First win as college head coach				
75	3/23/91	93-81, Arkansas	Advances to first Final Four				
76	3/30/91	79-73, North Carolina	Advances to national championship game				
100	3/13/92	84-66, Colorado	100th win in 129 games				
102	3/15/92	66-57, Oklahoma State	First Big 8 Tournament championship				
132	3/27/93	83-77, Indiana	Beats No. 1 ranked Hoosiers to reach 2nd Final Four				
200	1/28/96	88-73, Nebraska	8th-fastest ever to 200 wins				
285	11/21/98	91-67, Fort Hays State	Last of school-record 62 straight home wins				
300	2/20/99	60-50, Oklahoma	Tied for 3rd-fastest to 300 behind Bee, Rupp				
304	3/7/99	53-47, Oklahoma State	Third straight Big 12 Tournament title				
388	3/24/02	104-86, Oregon	Returns Kansas to Final Four				
400	1/15/03	98-70, Wyoming	4th fastest to 400 wins				
417	3/29/03	78-75, Arizona	Earns second straight trip to Final Four				
418	4/5/03	94-61, Marquette	Last win at Kansas, advances to national title game				
419	11/22/03	90-64, Old Dominion	First win as head coach at North Carolina				
463	3/6/05	75-73, Duke	Clinches first outright ACC regular-season title				
468	3/27/05	88-82, Wisconsin	First Final Four as UNC head coach				
470	4/4/05	75-70, Illinois	Beats No. 1-ranked Illinois for NCAA championship				
500	12/9/06	94-69, High Point	Fastest to 500 wins				
521	3/11/07	89-80, NC State	First ACC Tournament title				
560	3/29/08	83-73, Louisville	Wins NCAA East Regional				
583	2/15/09	69-65, Miami	Passes Frank McGuire as UNC's				
			second-winningest coach				
590	3/21/09	84-70, LSU	First UNC coach to win 30 in three straight seasons				
592	3/29/09	72-60, Oklahoma	Advances to fifth Final Four in eight years				
594	4/6/09	89-72, Michigan State	Wins second NCAA championship				
Overall	Record: 594-13	38	Against No. 1-Ranked Teams: 6-4				
Confer	ence Record: 2	47-73	In Conference Tournament: 33-15				
Home F	Record: 285-27		In NCAA Tournament: 55-18				
Agains	t Ranked Team	s : 110-70	In Overtime: 14-14				



to Hansbrough, Lawson, Ginyard and freshman Tyler Zeller. The Tar Heels were unanimous preseason choices to win the national title in both the media and coaches' polls. They won their first 13 games, but lost their first two ACC games. However, Williams kept his team together and UNC won 13 of its

Led by Hansbrough, Lawson, Ellington and Danny Green, the Tar Heels clinched their fourth ACC regular-season title in the last

final 14 ACC games.

five years, won their fourth straight game at Duke and landed a No. 1 seed in the NCAA Tournament for the third consecutive year. In the NCAA Tournament, Carolina put on a stunning display, winning six games by an average of 20.2 points, the highest margin in 13 years. UNC became the first team to win all six games by a dozen or more points. Carolina never trailed in the second half of the last four games against Gonzaga, Oklahoma, Villanova and Michigan State.

UNC led the nation in winning percentage (89.5) and scoring margin (+17.8) and was second in scoring (89.9 ppg). That was the seventh time in the last eight years his teams have been in the top four nationally in scoring (first in 2002 and 2005, second in 2007, 2008 and 2009, third in 2003 and fourth in 2004). His teams have averaged 85.9 points at UNC with the Tar Heels reaching 100 or more points 35 times.

His teams have finished in the Top 10 nationally in scoring in 10 of his 21 seasons, in scoring margin 15 times, in field goal percentage 12 times, in win-loss percentage 10 times and in field goal defense four times. Also, his squads have finished in the top seven nationally in assists per game in seven of the last eight years and in the top eight nationally in rebounding margin in 10 of the last 13 years.

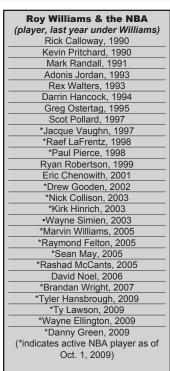
In 2008, Williams led the Tar Heels to a schoolrecord 36 wins, ACC

NCAA STATISTICAL LEADERS UNDER ROY WILLIAMS (TOP-10 RANKINGS)

at North Carolina						
Category	Year	Stat	Rank			
Points per game	2008-09	89.8	2nd			
Winning pct.	2008-09	89.5	1st			
Scoring margin	2008-09	17.8	1st			
Assists per game	2008-09	18.0	5th			
Assist/TO ratio	2008-09	1.45	4th			
Rebound margin	2007-08	11.0	1st			
Points per game	2007-08	88.6	2nd			
Scoring margin	2007-08	16.1	3rd			
Winning pct.	2007-08	92.3	3rd			
Field Goal pct.	2007-08	48.8	10th			
Points per game	2006-07	85.7	2nd			
Scoring margin	2006-07	17.1	2nd			
Assists per game	2006-07	18.3	3rd			
Rebound margin	2006-07	8.5	3rd			
Field Goal pct.	2006-07	49.9	4th			
Winning pct.	2006-07	81.6	10th			
Rebound margin	2005-06	8.1	5th			
Assists per game	2005-06	17.8	6th			
Points per game	2004-05	88.0	1st			
Scoring margin	2004-05	17.8	1st			
Assists per game	2004-05	19.1	1st			
Winning pct.	2004-05	89.2	2nd			
Field Goal pct.	2004-05	49.9	5th			
3FG pct.	2004-05	40.3	7th			
Rebound margin	2004-05	7.5	8th			
Points per game	2003-04	82.1	4th			
Assists per game	2003-04	17.9	5th			

	at Kansas		
Category	Year	Stat	Rank
Scoring margin	2002-03	15.8	1st
Rebound margin	2002-03	7.9	2nd
Points per game	2002-03	82.7	3rd
Field goal pct.	2002-03	49.4	6th
Assists per game	2002-03	17.2	7th
Steals per game	2002-03	9.9	9th
Points per game	2001-02	90.9	1st
Field goal pct.	2001-02	50.6	1st
Assists per game	2001-02	20.7	1st
Winning pct.	2001-02	89.2	1st
Scoring margin	2001-02	16.2	3rd
Rebound margin	2001-02	8.7	3rd
3FG pct.	2001-02	41.8	3rd
Blocks per game	2001-02	5.7	10th
Field goal defense	2000-01	37.8	1st
Field goal pct.	2000-01	50.2	4th
Rebound margin	2000-01	7.6	7th
Rebound margin	1999-2000	8.2	4th
Winning pct.	1997-98	89.7	2nd
Scoring margin	1997-98	17.2	3rd
Rebound margin	1997-98	8.9	4th
Field goal pct.	1997-98	49.3	7th
Points per game	1997-98	84.6	8th
Winning pct.	1996-97	94.4	1st
Points per game	1996-97	84.9	2nd
Scoring margin	1996-97	18.8	2nd
Rebound margin	1996-97	10.4	2nd
Scoring margin	1995-96	15.4	5th
Field goal defense	1995-96	38.7	5th
Winning pct.	1995-96	85.3	8th
Field goal defense	1994-95	37.8	2nd
Scoring margin	1994-95	13.0	9th
Field goal defense	1993-94	38.3	4th
Scoring margin	1993-94	12.1	7th
Field goal pct.	1992-93	51.5	5th
Scoring margin	1992-93	14.7	6th
Scoring margin	1991-92	16.4	2nd
Field goal pct.	1991-92	51.5	4th
Winning pct.	1991-92	84.4	8th
Field goal pct.	1990-91	51.8	5th
Scoring margin	1990-91	14.6	T-7th
Field goal pct.	1989-90	53.3	1st
Scoring margin	1989-90	19.7	2nd
Winning pct.	1989-90	85.7	3rd
Points per game	1989-90	92.1	9th
Field goal pct.	1988-89	53.2	6th





Roy Williams' First-Round NBA Draft Picks

Mark Randall, 1991 Rex Walters, 1993 Greg Ostertag, 1995 Scot Pollard, 1997 Jacque Vaughn, 1997 Raef LaFrentz, 1998 Paul Pierce, 1998 Drew Gooden, 2002 Kirk Hinrich, 2003 Nick Collison, 2003 Marvin Williams, 2005 Raymond Felton, 2005 Sean May, 2005 Rashad McCants, 2005 Wayne Simien, 2005 Brandan Wright, 2007 Tyler Hansbrough, 2009 Ty Lawson, 2009

Wayne Ellington, 2009



The Williams family — Kimberly, Roy, Wanda, Scott and Katie — celebrate in Detroit after the 2009 NCAA championship.

regular-season and Tournament titles and a berth in the Final Four with a win over Louisville in the regional final. Hansbrough won every major National Player of the Year award. He is the fourth to play for Williams – along with Jayhawks Drew Gooden and Nick Collison and UNC's Sean May – to win National Player of the Year honors since 2002.

The 2005 national championship capped a season in which the Tar Heels went 33-4, including a 14-2 mark in the ACC. Carolina led the nation in scoring average, scoring margin and assists and became the third team in history to lead the nation in scoring and win the NCAA championship.

"We all wanted to win for the

seniors, but I especially wanted a national championship for Coach Williams," May said. "He's a great person and a great coach and I wanted to be on his first national championship team."

In 2006, Carolina faced the loss of its top seven scorers, which was unprecedented in ACC history. Sports Illustrated predicted Carolina would miss the NCAA Tournament and the Tar Heels were picked by the media to finish sixth in the ACC. However, Williams earned National and ACC Coach of the Year honors by leading the youngest team in Carolina history to a second-place ACC finish, a win at top-ranked Duke and a No. 3 seed in the NCAA Tournament.

"UNC's starting lineup consists of two true freshmen, two former walk-ons and a guy who wasn't even first-team all-state in high school," wrote David Glenn at ACCSports.com. "All of this is a tribute to the players, of course, but it's an even bigger tribute to their leader. Williams wasn't the only coach in America who lost all five starters from last season. He's the only one who's winning big anyway."

"Roy's really a bright man," says Dean Smith. "He has the whole package of what you want as a college head coach. You want somebody who knows basketball, can judge talent, is a competent leader and can teach it in practice, makes good decisions in the game, is highly organized, and also is honest in recruiting.

"He's like Tiger Woods in golf

– they have the whole package,"

Smith adds. "I don't know anyone
else who does. I certainly consider
him to be the best college coach in
the country."

Williams became the UNC head coach on April 14, 2003, 10 days after leading Kansas to the NCAA championship game against Syracuse.

"Roy Williams is one of the select few of the greatest coaches in the entire game of basketball," says Hall of Famer Bill Walton. "His impact on young people's lives throughout this great land will change the course of history."

Williams is one of the most respected men in basketball. That was evident by the number of well-wishes, congratulatory calls and letters Williams received before and after winning the national championships and being elected to the Hall of Fame, including many from former Kansas players and parents.

"Coach Williams has so much knowledge about the game it is unbelievable," says Marvin Williams. "He is a great coach and he loves to teach."

"He reminds me a lot of Coach Smith," says former Tar Heel National Player of the Year and NBA All-Star Jamison. "Not just basketball, but knowing the importance of having good people, caring about making sure they are successful after basketball. He'll have a big influence over every player that comes through the program, preparing them for life."

"He's going to teach you the fundamentals of the game and off the court he cares about his kids," says Jackie Manuel, starting guard on the 2005 national champions. "He wants the best for his kids. He's going to push you; he's trying to bring the best out of you. If I have a son, I would definitely let him play for Coach Williams."

"Roy is as good as it gets in a person," says legendary Hall of Famer Jerry West. "There's nothing deceptive about him. He is what he is – a wonderful person and a great coach. If you watch his teams, you know they've been coached. If you go to his practices, you know why his teams are successful. His



Each year, Williams hosts a clinic for N.C. Special Olympians.





players play the right way. They're team-oriented. They play a fun way offensively. They're aggressive. He changes defenses. He's just a wonderful coach."

Williams was assistant coach at Carolina from 1978-88. Working for Dean Smith, he helped coach such standouts as Mike O'Koren, Al Wood, James Worthy, Sam Perkins, Matt Doherty, Michael Jordan, Brad Daugherty, Kenny Smith, Joe Wolf, Steve Hale, Jeff Lebo, J.R. Reid and Scott Williams.

Carolina won the NCAA title in 1982, finished second in 1981 and won or shared six ACC regular-season titles and three ACC Tournament championships.

"I think of his honesty, integrity and tremendous work ethic," says Daugherty, a five-time NBA All-Star. "He is a classy, classy individual. But he is also one of the toughest people I have ever met in my life. No one is tougher than Roy Williams, but he is fair. That's why the kids love him so much. When you have played four years for him he will be a friend for life and you will be a better man, and appreciate every ounce of the experience when you are gone."

Kansas hired Williams on July 8, 1988, replacing another UNC Hall of Famer, Larry Brown. "He's as good a coach as our sport has," says Brown. "If you ask people around the country, they'll say there's no better college coach than Roy Williams."

Williams coached a number of the finest Kansas players in history, including Mark Randall, Adonis Jordan, Rex Walters, Greg Ostertag, Scot Pollard, Jacque Vaughn, Raef LaFrentz, Paul Pierce, Drew Gooden, Nick Collison and Kirk Hinrich.

The Jayhawks averaged 27.9 wins per season with a high of 35 in 1997-98. He also won 30 in 1989-90, 34 in 1996-97, 33 in 2001-02 and 30 in 2002-03. The Jayhawks reached the Sweet 16 nine times and the Final Eight on five occasions.

Kansas went 30-8 in 2002-03, his final year in Lawrence. Led by Collison, the NABC National Player of the Year, and Hinrich, an All-America, the Jayhawks reached the national championship game. It was KU's first back-to-back appearance in the Final Four since 1952-53.

In seven years of Big 12 Conference play, his teams went 94-18, capturing the regular-season title in 1997, 1998, 2002 and 2003 and the postseason tournament crown in 1997, 1998 and 1999. In 2001-02, KU became the first Big 12 team to go 16-0 in league play. From 1995-98, Kansas was a combined 123-17 - an average of 30.8 wins per season. Kansas was a regular in the AP Top 25 from 1991 to 1999, placing in the AP poll for 145 consecutive weeks. Overall, Williams had Kansas in the AP Top 25 in 242 of 268 weekly polls. Kansas reached the No. 1 ranking in the country in six different seasons and was ranked at least No. 2 in the nation in 11 of the 15 seasons.

The Jayhawks went 201-17 (92.2) in Allen Fieldhouse, and

won 62 consecutive games in Allen from February 1994 to December 1998.

Williams has coached players to 25 first-team all-conference honors, including eight UNC selections (McCants in 2003-04, Felton and May in 2004-05, Hansbrough in each of his four seasons, and Lawson in 2009). Seven players – five Jayhawks, Hansbrough and Lawson – have won conference player of the year honors. The 2009 NCAA Tournament marked the first time in history that two ACC Players of the Year were on the court at the same time.

Hansbrough and Lawson both earned first-team All-America honors in 2009. This marked the 12th and 13th first-team All-America seasons by one of Williams' players. It also marked the fifth straight year that Carolina's top inside threat earned first-team All-America honors.

Gooden (2002), Collison (2003), May (2005) and Hansbrough (2008) won National Player of the Year honors and LaFrentz (1997 and 1998), Pierce (1998), Gooden (2002), Collison (2003) and Hansbrough (2007, 2008 and 2009) have earned consensus firstteam All-America honors.

"I was just coming (to Kansas) to play basketball for a man I knew I could trust and a man I hoped would make my dreams a reality," said LaFrentz, a two-time Big 12 Player of the Year.

The NBA has selected 19 of his players in the first round, including Hansbrough (13th), Lawson

(18th) and Ellington (28th) in 2009. In 2005, UNC became the first program to have four players chosen in the NBA Lottery.

Williams emphasizes academic development, as well. Every Carolina senior in his tenure has either received his degree or is on track to do so. Sean May, the 2005 Final Four MVP, entered the NBA Draft after his junior year but earned his degree this past summer. Marvin Williams, who went to the NBA in 2005 after just one season,





has taken summer classes in Chapel Hill each year since and is now a junior in academic standing.

Three players have earned first-team Academic All-America honors – Vaughn (twice), Haase and Ryan Robertson – and 34 have earned first-team academic all-conference honors, including Tyler Zeller in 2009.

Williams grew up in Biltmore, in south Asheville. He attended Roberson High, where he played basketball and baseball. He played basketball for Coach Buddy Baldwin, was named all-county and all-conference in 1967 and 1968, all-region in 1968 and served as captain in the North Carolina Blue-White All-Star Game.

Williams played on Carolina's freshman team in 1968-69 under Bill Guthridge and earned two degrees from Carolina — a bachelor's in education in 1972 and a master's in teaching in 1973.

He began his coaching career in 1973 at Owen High School in

Swannanoa, N.C., coached for USA Basketball teams in the 1991 World University Games, the 1992 U.S. Olympic Development Team, a U-22 tournament in Argentina in 1993, and the 2004 Olympics in Greece. He was NABC president in 2001-02 and served on the NCAA rules committee for six years.

Several of his staff and players have gone on to head coaching positions, including Matt Doherty, Neil Dougherty, Jerry Green, Steve Robinson, Kevin Stallings, Mark Turgeon and Rex Walters.

Born August 1, 1950, he and his wife, Wanda, a 1972 Carolina graduate, have a son, Scott, and a daughter, Kimberly. Scott earned a business degree from UNC and played point guard on the basketball team in 1997-98 and 1998-99. He and his wife, Katie (Wolford), live in Charlotte. Katie is a 2001 Carolina graduate and former cheerleader. She earned a doctorate in physical therapy from Boston University. Kimberly, who also lives in Charlotte, is a 2002 Carolina graduate with a degree in English and a former member of the UNC dance team.

The Williams family has contributed more than \$250,000 to the Carolina Covenant, an initiative at UNC that allows low-income students to attend the University debt free. Roy and Wanda serve as honorary chairs of a \$10 million campaign to endow the program. Coach Williams hosts an annual Coaches vs. Cancer breakfast that has raised more than \$750,000 and direct the autographed basketball program that has contributed more than \$500,000 to local charities.

ROY WILLIAMS FAST FACTS

- ✓ No.1 in the country in win percentage among active coaches (81.1)
- ✓ Third all-time in win percentage behind Clair Bee and Adolph Rupp
- ✓ One of 13 coaches all-time (four active) to win multiple NCAA championships
- ✓ Reached 500 wins in fewer seasons than any coach in history
- ✓ Inducted into the Naismith Hall of Fame in September 2007
- ✓ Fourth all-time in Final Four appearances with seven, including five in the last eight years
- ✓ Third all-time in NCAA Tournament wins with 55
- ✓ Second all-time in consecutive NCAA Tournament appearances (20) behind only Dean Smith (23)
- ✓ Only coach to win an NCAA Tournament game in each of the last 20 seasons (an NCAA record)
- ✓ Third among active coaches in NCAA Tournament win percentage (75.3)
- ✓ Third coach in history to lead two schools to the NCAA championship game
- ✓ Second coach in history to lead two different teams to multiple Final Fours
- ✓ His teams have been a No. 1 seed in the NCAA Tournament nine times
- ✓ Won regular-season conference titles 13 times
- ✓ 34 wins in 2009 marked his ninth 30-win season, second-most all-time
- ✓ Won 20 or more games 19 times (and 19 or

- more in all 21 years)
- ✓ Averaged 80 points or more per game 18 times in 21 years
- ✓ Unbeaten home record seven times
- ✓ Second-winningest coach in UNC and Kansas history
- ✓ Has won more games than any coach after eight, nine, 10, 11, 12, 13, 14, 15, 16, 17, 18, 19, 20 and 21 seasons as a head coach
- ✓ One of three UNC coaches (with Frank McGuire and Dean Smith) to win an NCAA title
- ✓ 31-year record as assistant and head coach 869 wins, 199 losses
- ✓ Served as a 2004 United States Olympic Team assistant coach
- ✓ National Coach of the Year in 1990, 1991, 1992, 1997, 2005, 2006 and 2009
- ✓ Conference Coach of the Year eight times
- ✓ Received the John Wooden Legends of Coaching Award from the Los Angeles Athletic Club in 2003
- ✓ Home record (at Allen Fieldhouse and Dean E. Smith Center) of 285-27, a win rate of 91.4 percent
- ✓ Teams have been ranked No. 1 in the nation in 10 seasons and at least No. 2 in the country in 15 of 21 seasons
- ✓ Has coached four National Players of the Year, 12 first-team All-Americas, eight conference player or athletes of the year, 25 first-team all-conference players and 34 academic all-conference selections
- ✓ Has coached 19 first-round NBA Draft picks

One of the nation's top recruiters and a former head coach. Steve Robinson is in his seventh year as an assistant coach at the University of North Carolina and his 15th as a member of Roy Williams' coaching staff.

Now Williams' top assistant on the bench, Robinson has been named one of the top 25 recruiters in college basketball three times since coming to Carolina.

His primary responsibilities include scouting, recruiting and bench coaching. He helped recruit future NBA Draft Lottery picks Marvin Williams, Brandan Wright and Paul Pierce to Carolina and Kansas.

Robinson works directly with the Tar Heel perimeter players, helping to mentor Cousy Award-winning point guards Raymond Felton and Ty Lawson.

Last season, UNC won its second NCAA championship and made its third Final Four appearance in the last five years.

In 2007-08 the Tar Heels won the ACC Tournament and conference regular season championships for the second straight year while also reaching the NCAA Final Four.

In 2006-07 Carolina won a share of the ACC regular season crown and the ACC Tournament, reaching the NCAA regional finals.

In 2004-05 the Tar Heels went 33-4, won the ACC regular-season title and beat the No. 1 ranked team in the nation to win the NCAA championship.

Robinson was head coach at the University of Tulsa for two years (1995-97) and at Florida State

TOP UNC MEMORY

"Carolina Basketball has the fines history in all of college basketball The tradition, the players and the overal success of the program tell it all. To be a part of North Carolina Basketball is a dream come true for me."

> University for five years (1997-2002).

> As head coach at Florida State, he led the

Seminoles to the second round of the 1998 NCAA Tournament. becoming the first coach in school history to reach the NCAA field in his first season.

Robinson was head coach at Tulsa in 1995-96 and 1996-97. He led the Golden Hurricane to a 46-18 record and back-to-back appearances in the NCAA Tournament. In his first year, Tulsa won 22 games and won the Missouri Valley Tournament for the first time in 10 years. In 1996-97, Tulsa went 24-10 and advanced to the second round of the NCAA Tournament. For his efforts, Robinson was named the Coach of the Year in the WAC Mountain Division. The 24 wins were the second-most in Tulsa history.

Robinson has a record of 367-88 (.807) on the bench with Williams. He was an assistant at Kansas from 1988-95 and in 2002-03, during which the Jayhawks posted a combined record of 214-59.

Before joining Williams in 1988, Robinson spent two years as an assistant coach at Cornell and three seasons at his alma mater, Radford. In 1988, Cornell won the Ivy League title and advanced to the NCAA Tournament for the first time in 35 years.

A native of Roanoke, Va., Robinson graduated from William Fleming High School, and attended



Ferrum Junior College, where he played basketball for seasons. He was one of three student-athletes to receive Radford's first scholarships, athletic and was team captain in 1980 and 1981. While at Radford, he earned

his bachelor's degree in health and physical education in 1981 and his master's degree in counseling in

He is a member of both the Ferrum Junior College and Radford

THE ROBINSON FILE

- Three times named one of the top 25 recruiters in the nation among assistant coaches
- Duties at UNC include recruiting, scouting and bench coaching
- Has seven years of head coaching experience, including two at Tulsa (1995-97) and five at Florida State (1997-2002)
- Born: October 29, 1957
- Education: Radford, 1981;
- Radford, 1985 (Master's)
- Playing experience: Ferrum JC (1976-78); Radford (1978-80)
- · Previous head coaching experience: Tulsa (1995-97), Florida State (1997-2002)
- · Previous assistant coaching experience: Radford (1983-86); Cornell (1986-88), Kansas (1988-95: 2002-03). North Carolina (2004-present)
- Family: Wife Lisa; Has two sons, Tarron and Denzel, and two daughters, Shauna and Kiaya

University Halls of Fame.

Robinson was born Oct. 29, 1957. He and his wife, Lisa, have four children - daughters Shauna and Kiaya and sons Tarron and Denzel. Tarron is a junior at Carolina and a member of the Tar Heel baseball team.





Among the top rising coaches in college basketball, Jerod Haase returns to the sidelines as an assistant coach in his seventh year with Roy Williams at Carolina.

A Naismith and Wooden Award candidate while playing shooting guard at the University of Kansas, Haase is in his 11th season as a member of Williams' staff.

In addition to his coaching and team duties, Haase is in his fourth season as the head coach of UNC's junior varsity program.

Last season, UNC won its second NCAA championship and made its third Final Four appearance in the last five years.

Carolina won the 2008 Atlantic Coast Conference Tournament after also capturing the conference regular season title. UNC also reached the NCAA Final Four.

Kansas and Carolina have combined to win 289 of 355 games (81.4 percent) in his 10 years on Williams' staff.

Haase attended the University of California in 1992-93, and then transferred to Kansas. He helped lead the Jayhawks to three consecutive conference titles and finished his career ranked in the Top 10 among school leaders in assists, three-point field goals and steals.

He started 99 of 101 games at Kansas and scored 1,264 points, averaging 12.5 per game and reaching double figures 74 times.

As a senior, Haase started with Jacque Vaughn, Scot Pollard, Paul Pierce and Raef LaFrentz as Kansas went 34-2. He averaged 12.0 points despite playing with a

TOP UNC MEMORY

"I remember Coach Williams' reaction after winning the NCAA championship in 2005. There was so much work throughout his career to get to that moment, and it was fun for me to see it all pay off for him."

broken wrist.

He scored a careerhigh 30 points against Temple as a junior. That

year he was named to the Big Eight All-Defensive Team. He scored 16 points, including the gamewinning three-point field goal, to beat Arizona, 83-80, in the 1996 NCAA regional semifinal.

As a sophomore in 1994-95, the South Lake Tahoe, Calif., native was named the Big Eight Conference Newcomer of the Year and was a second-team all-conference selection. He led Kansas with 15.0 points a game.

He started 23 games in 1992-93 as a freshman at Cal, where he teamed in the backcourt with Jason Kidd. Haase scored 13 points in the Bears' NCAA second round win over Duke.

In 1995, Haase teamed with Tim Duncan, Allen Iverson and Kerry Kittles to win the gold medal at the World University Games.

A 1997 Kansas graduate in business administration, Haase was a first-team GTE Academic All-America as a senior. He was also a second-team Academic All-America in 1996 and was academic all-conference for three years. He earned a Master's of Science degree in business at KU in 2000.

Haase, who roomed with C.B. McGrath in college, co-wrote Floor Burns, detailing the 1996-97 KU season, which sold more than




30,000 copies. Floor burns are a statistic the Kansas stat crew created in honor of Haase, who had 165 of them as a junior. He has also produced a basketball instructional video.

Born April 1, 1974, Haase is one of five brothers and sisters to play intercollegiate sports. He was married to the former Mindy Meidinger of Lenexa, Kan., in 1999. The couple has two sons, Gavin (born in September 2006) and Garrett (born in July 2009).

THE HAASE FILE

- · Also served as an assistant coach in 2003-04, 2005-06 and 2007-08 and Director of Basketball Operations in 2004-05, 2006-07 and
- In his fourth season as head coach of the UNC junior varsity team
- · Was a Naismith and Wooden Award candidate as a player at
- · Was a first-team Academic All-America as a senior in 1997 at Kansas
- Born: April 1, 1974
- Education: Kansas, 1997; Kansas,
- Playing experience: California, 1992-93: Kansas, 1994-97
- Previous coaching experience: Kansas (Administrative Assistant, 1999-2003); North Carolina (Assistant Coach, 2003-04, 2005-06 and 2007-08; Director of Basketball Operations, 2004-05, 2006-07 and
- Family: Wife Mindy; Has two sons - Gavin, born in 2006, and Garrett, born in 2009





A bright young mind in college coaching, assistant coach C.B. McGrath is in his seventh year at North Carolina and his 11th season as a member of Roy Williams' basketball staff. McGrath played point guard for Williams at Kansas. He was a team captain in 1997-98 and lettered in four seasons.

In addition to his bench duties, McGrath oversees the Roy Williams Carolina Basketball Camp and the team's coaches clinic. He has served for three seasons as the head coach of the UNC junior varsity program.

Last season, UNC won its second NCAA championship in the last five seasons and made its third Final Four appearance in five years. Ty Lawson won the Cousy Award as the nation's top point guard.

Carolina won the 2008 Atlantic Coast Conference Tournament and regular season titles. The Tar Heels also reached the NCAA Final Four.

In 2007 McGrath helped guide Carolina to a 31-7 record, a share of the Atlantic Coast Conference regular season title and the 2007 ACC Tournament championship.

In his first season as an assistant, the Tar Heels went 33-4, won the ACC regular-season title with a 14-2 record and claimed the 2005 NCAA championship. Point guard Raymond Felton earned first-team All-ACC and was the winner of the Bob Cousy Award.

In his 10 years on Williams' staff at Kansas and Carolina, those teams have a combined record of 289-66 (81.4 percent) and played

TOP UNC MEMORIES

"A list would include seeing the play ers' joy when we made the 2005 Final Four, then beating Illinois for the title. Others would be winning the 2009 championship and the Alumni Game weekend in September 2009. There are so many great memories, which means I have a job coaching great kids at a tremendous university.

in five Final Fours.

McGrath earned scholarship prior to the start of his freshman season at Kansas. He was the top reserve behind firstteam All-America Jacque Vaughn in 1994-95 and Ryan Robertson as a senior.

During his playing career the Jayhawks won four Big Eight or Big 12 regular-season championships and the Big 12 Tournament championship in 1997 and 1998. Kansas went 123-17 and was ranked No. 5, 4, 1 and 2 in the nation, respectively, in the final Associated Press polls.

The Jayhawks were a perfect 58-0 at Allen Fieldhouse in McGrath's career.

In 1997-98 McGrath was a tricaptain. McGrath roomed with current Tar Heel assistant coach Jerod Haase.

McGrath played in 112 career games, scored 82 points, had 113 assists and 35 steals. He had a better than 2:1 assist to turnover ratio, including 61 assists and just 24 turnovers as a senior. His first basket as a freshman came on a three-pointer at NC State's Reynolds Coliseum.

He was a two-time Academic All-Big 12 selection.

Colin Bryan (C.B.) McGrath was born Nov. 21, 1975, in Indianapolis, Ind. He is one of 20 members of his family who attended the University



McGrath attended Topeka West High School, where he earned 13 varsity letters in basketball, cross country, track and golf. He was the Kansas High School Player of the Year in basketball as a

senior and placed in the top 10 in the state in cross country and golf.

He earned a B.A. in human biology and a master's degree in education. McGrath's wife, Kris, played tennis at KU, where she was the Big 12 Player of the Year. The couple have twin daughters, Kate

THE McGRATH FILE

- · Also served as an assistant coach in 2004-05, 2006-07 and 2008-09 and Director of Basketball Operations in 2003-04, 2005-06 and
- · Has served as head coach of the Carolina junior varsity team for three seasons
- · Supervises the administrative aspects of team clinics and the Roy Williams Carolina Basketball Camp
- Was a member of two NCAA Final Four teams at Kansas
- Began his career as a walk-on but earned a scholarship prior to his freshman season
- Born: November 21, 1975
- Education: Kansas, 1998; Kansas, 2000 (Master's)
- Playing experience: Kansas,
- Previous coaching experience: Kansas (Administrative Assistant. 1999-2003); North Carolina (Director of Basketball Operations, 2003-04, 2005-06 and 2007-08; Assistant Coach 2004-05, 2006-07 and 2008-
- Family: Wife Kris; Has twin daughters, Kate and Addison, born in 2006, and a son, Hunter, born in

and Addison, born in 2006. Their son, Hunter, was born in August



One of the nation's most experienced college basketball minds. Joe Holladay is in his seventh season with the Tar Heels and his 17th as a member of Roy Williams' coaching staff.

Holladay will serve as Director of Basketball Operations this season after 16 years as an assistant coach. He has a combined record of 488-108 (81.9 percent) on the bench with Williams.

Holladay's duties include a number of behind-the-scenes and operational duties and he oversees the team's academic progress.

Holladay has worked closely over the years with the Tar Heel big men, including four-time first-team All-America and 2008 National Player of the Year Tyler Hansbrough. Under Holladay's tutelage, Hansbrough and Sean May have earned national player-of-theyear honors. Last season UNC won its second NCAA championship in the last five seasons and made its third Final Four appearance in five years.

Carolina won the 2008 Atlantic Coast Conference Tournament after also capturing the conference regular season title.

Holladay came to Carolina prior to the 2003-04 season and helped the Tar Heels return to the NCAA Tournament.

Seventeen of Holladay's players have been selected in the first round of the NBA Draft. Four of his student-athletes earned firstteam academic All-America honors and he has coached 26 first-team academic all-conference honorees in the last 13 years.

TOP UNC MEMORY

get chills just walking into the Smith Center. To be a part of two NCAA championships these last six years has been very special. Our players have embraced our rich tradition and added to it. Special players with big dreams come to UNC and I'm honored to get to help guide them.

> Holladay joined Williams at the University of Kansas

prior to the 1993-94 season after 23 stellar years as a high school coach, teacher and administrator. The Jayhawks posted a cumulative record of 312-71 (.815) during his tenure.

A 1969 University of Oklahoma graduate with a degree in history, Holladay was a standout guard for the Sooners from 1966-69. As a senior he served as team captain.

Holladay earned a master's degree in counseling in 1975 from East Central State University in Oklahoma.

He went to Kansas after working 13 years as head coach and eight years as athletics director at Jenks (Okla.) High School. Holladay previously served as a prep coach in the Oklahoma towns of Norman, Bart-lesville, Tulsa, and Lindsay.

In 1998 Holladay was inducted into the Oklahoma High School Coaches Association Hall of Fame, and in 2002 he was inducted into the inaugural 20-member group of the Oklahoma Basketball Coaches Association Hall of Fame.

One of his top players at Jenks High School, Steve Hale, played at North Carolina from 1982-86 under then-assistant coach Roy Williams.


Holladay was an outstanding prep baseball player. He was



selected by the Chicago White Sox in the Major League Baseball Draft.

Holladay and his wife, Roi, have a daughter, Heather, who is in television commercial production and is married to David Vigil. The couple's son,

Boston Vigil, was born in 2009. The Holladays' son, Mathew,



- In his first year as director of
- operations after 16 years as an assistant coach under Roy Williams • Is in his 17th year as a member of
- Has been named one of the top 25 recruiters in the nation among assistant coaches
- Born: September 14, 1947
- Education: Oklahoma, 1969; East Central State, 1975 (Master's)
- Playing experience: Oklahoma (1966-69)
- · Previous head coaching experience: Jenks (Okla.) HS, 13 seasons: also served as a prep head coach in the Oklahoma towns of
- · Previous assistant coaching experience: Kansas (1993-2003); North Carolina (2004-present)
- · Family: Wife Roi; Has a daughter, Heather, and a son, Mathew. Has a grandson, Boston, born in April 2009.

is a graduate of the U.S. Military Academy and UNC's Kenan-Flagler Business School who works for Bank of America. He and his wife, Mishelle, live in Charlotte.





2009 NCAA ehampions

BASKETBALL STAFF

JONAS SAHRATIAN Strength & Conditioning Coordinator



Among the top strength & conditioning coordinators in the college game, Jonas Sahratian enters his sixth season with the Tar Heel men's basketball program after serving in the same capacity at the University of Kansas for five seasons.

Sahratian coordinates strength and conditioning for men's basketball and also works with the diving team. He has been a part of three Final Fours and NCAA championships in 2005 and 2009.

He worked with Carolina head coach Roy Williams in Lawrence from January 1999 to April 2003. He also coordinated strength and conditioning for the volleyball, swimming and diving teams at Kansas.

A native of Detroit, Mich., Sahratian graduated from Western Michigan University in 1997 with a bachelor of science degree in exercise science. In 2000 he received his master's in exercise physiology from Kansas.

In addition to working with Kansas athletics, Sahratian interned for two years at the Chicago Bulls/Vermeil's Sports and Fitness in Deerfield, Ill. He worked in Chicago during the Bulls' NBA championship seasons in 1996-97 and 1997-98.

He is a certified strength and conditioning specialist through the National Strength and Conditioning Association and a certified club coach through USA Weightlifting.

Sahratian (pronounced suh-RAY-shun) and his wife, Grechen, reside in Durham.



CHRIS HIRTH Head Athletic Trainer



Chris Hirth enters his second season as the head athletic trainer for men's basketball at UNC and his 14th year overall working in the Carolina athletic department.

In addition to his duties with the basketball team, Hirth is the head trainer for

the UNC swimming and diving teams, supervisor of the Smith Center athletic training room and a lecturer in the Exercise and Sport Science Department. He also is a staff physical therapist with Carolina's Campus Health Services. In his tenure at UNC, Hirth has worked with the men's soccer, gymnastics, women's lacrosse and track and field squads. He was the trainer for the 2001 Tar Heel men's soccer team that won the NCAA championship.

Hirth earned a BS in physical therapy from the University of Wisconsin-LaCrosse in 1989 and a MS in human movement science from UNC in 1994.

Hirth is a member of the National Athletic Trainers Association and the American Physical Therapy Association. He has a PES and CES through the National Academy of Sports Medicine.

Hirth is a native of Milwaukee, Wis. He and his wife, Anna, have a son, Blake.



ERIC HOOTS Video Coordinator/ Director of Player Relations



Eric Hoots is in his sixth season as video coordinator and director of player relations in the UNC Basketball office. His primary duties include serving as a primary contact for former Tar Heel players, taping games and practices

and supervising day-to-day video needs.

Hoots, a 2004 UNC graduate with a degree in African-American Studies and Interpersonal Communications, was a three-year Tar Heel letterman as a varsity manager from 2001-2004. He served as head manager as a senior.

A native of Newton, N.C., Hoots attended Bandys High School in Catawba, where he played two years of varsity basketball.

Hoots is curently working toward his Master's in Sports Administration from Virginia Commonwealth University.

In 2009, he married the former Amy Howe, the assistant director of tickets and parking for the Rams Club.

JENN TOWNSEND Academic Advisor



Jenn Townsend is in her first season as an academic advisor at Carolina, working with the men's basketball and women's swimming and diving teams.

Townsend comes to UNC after spending three years at the

University of Minnesota, where she was an academic counselor for the men's and women's basketball and softball squads.

Prior to her stint with the Golden Gophers, she worked for nearly four years at Indiana University, where she was an academic advisor for the men's and women's basketball, men's and women's soccer, baseball and field hockey teams. She also spent one year as a high school social studies teacher in Ann Arbor, Mich.

A 1998 graduate of the University of Pittsburgh, Townsend earned an M.A. from the University of Michigan in 2000. She is a native of Saginaw, Mich.







Brandon Rhodes Head Manager



Bobby Cooper Manager



Katherine Johnson Manager



Zach Lagod Manager



Ryan Riedel Manager



Sean Stout Manager



Mary Youngblood
Manager



Kaye Chase Office Staff



Nadia Lynch Office Staff



Cynthia Stone Office Staff



Catherine Frank Academic Support



Janet Huffstetler Academic Support



Angie Bitting Smith Center Managing Director



Clara Andrews
Assistant to Smith Center
Managing Director



Ronnie Sykes Smith Center Security



Dr. Tom Brickner Team Physician



Dr. Alex Creighton *Team Orthopaedist*





Smith Center Maintenance Staff (left to right): David Thomas, Chad Wade, Michael Copeland, Mitchell Kivett, Randy Young (Director), Jonathan Guthrie, Ron Pendleton, Randy Morris, Danny Maddox, Chris Sparrow, Billy Modlin


National Champions Six times, Carolina has worn the crown



Carolina and the NCAA Tournament


- 41 appearances (No. 2 all-time)
- Five championships (tied for No. 3 all-time)
- 18 Final Fours (No. 1 all-time)
- 102 wins (No. 1 all-time)
- 72.3 winning percentage (No. 3 all-time)
- 141 games (No. 2 all-time)
- 13 times as a No. 1 seed (No. 1 all-time)





arolina basketball NCAA CHAMPIONSHIPS carolina basketball NCAA CHAI







TAR HEEL TITLES 1924 • 1957 • 1982 • 1993 • 2005 • 2009

MPIONSHIPS carolina basketball NCAA CHAMPIONSHIPS carolina basektba

NCAA SUCCESS Tar Heels celebrate in the postseason













NCAA Championships since 1975

(When the NCAA Tournament field expanded to allow multiple bids from same conference)

North Carolina - 4 Duke - 3

Indiana - 3 Kentucky - 3





















1957

1982

2009


1993

2005

carolina basketball NCAA CHAMPIONSHIPS carolina basketba

ROY WILLIAMS outstanding coach and mentor





and Dean Smith.

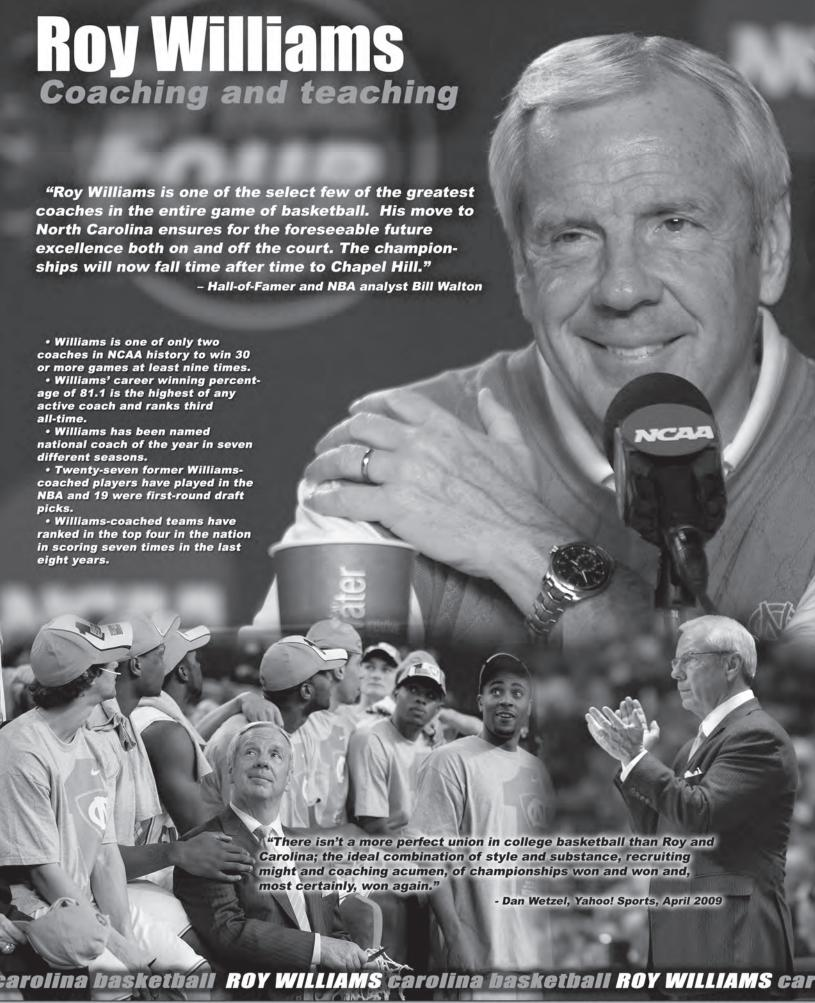
Williams was inducted into the Basketball Hall of Fame in 2007.




Williams in the NCAA Tournament

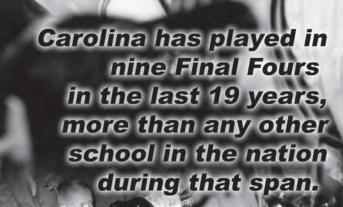
- Roy Williams is one of only four active coaches to win multiple NCAA championships.
- · Williams is fourth in NCAA history with seven Final Four appearances as a head coach.
- · Williams has led his teams to five Final Four berths in the last eight seasons, including three in the last five years at Carolina.
- UNC is 21-4 in NCAA Tournament play under Williams.
- Williams ranks third in NCAA Tournament history with 55 wins.
- Williams won more NCAA Tournament games (33) from 2000-09 than any coach in the country.


MPIONSHIPS carolina basketball ROY WILLIAMS carolina basektball ROY l







UNC in the Final Four Tar Heels lead in all-time appearances







carolina basketball FINAL FOUR carolina basketball FINAL FOUR carolina l



ACACEMIC EXCEllence Tar Heels are true student-athletes

When the NCAA released its multiyear Academic Progress Rate (APR) figures in 2009, the Carolina men's basketball team passed with flying colors. The Tar Heels' APR of 995 ranked in the top 10 percent among all Division I basketball programs and was the highest of any school in the six major conferences (ACC, Big East, Big Ten, Big 12, Pac-10 and SEC).



RALEIGH NEWS & OBSERVER, JULY 17, 2008:

Sean May and Atlanta Hawks forward Marvin Williams are the latest former Tar Heels to trade their pro playbooks for steno notebooks each offseason, taking courses in hopes of getting their degrees. When May and Williams jumped to the NBA early after the 2005 national championship season, each promised coach Roy Williams he would return to earn his diploma.

"Every summer, at least one person asks me, 'Why are you here?' " said Marvin Williams, who averaged 14.8 points and 5.7 rebounds during the Hawks' regular season. "I say, 'Why not?' It's something you started, so why not finish it?"

"When you've got youngsters thinking about going pro early, and they see guys like Marvin and Sean come back ... I think it plants a seed that carries on, so it does nothing but help our program. Those are just special kids. I know they know about Vince Carter coming back, Antawn [Jamison] coming back, Michael Jordan coming back, JR Reid ..."

- Director of Operations Joe Holladay

Every senior during Roy Williams' years at Carolina has graduated or is on track to receive his degree.





arolina basketball ACADEMIC EXCELLENCE carolina basketball ACADEMIC


ACADEMIC AND ON-COURT NATIONAL CHAMPION

The website Inside Higher Ed filled out a 2009 NCAA Tournament bracket based on the NCAA's APR ratings, and Carolina was declared champion.





2008-09 ACC Academic Honor Roll Tyler Hansbrough, J.B. Tanner, Jack 🤋






Wooten, Tyler Zeller



Carolina ranked second among major U.S. universities in the percentage of African-American students in the 2008 first-year class, according to The Journal of Blacks in Higher Education.

"My service on our Faculty Athletics Committee, our Undergraduate Admissions Committee and the Athletics Council has given me an intimate perspective on Carolina athletics, and the more I have seen, the more impressed I have become with our unwavering commitment to doing the right thing in the right way for the right reasons. – Professor J. Steven Reznick,

UNC Dept. of Psychology, 2009



Senior Marcus Ginyard, with Director of Athletics Dick Baddour, is a recipient of the Carolina Leadership Academy's highest honor, the Leader of Distinction Award. He also serves as president of UNC's Student-**Athlete Advisory Council.**



As the nation's premier leadership development program in collegiate athletics, the Carolina Leadership Academy develops, challenges and supports student-athletes, coaches and staff in their continual quest to become world class leaders in athletics, academics and life.

EXCELLENCE carolina basketball ACADEMIC EXCELLENCE carolina basektb

Why Carolina? UNC's program sets the standard

Carolina ...

6 national championships

18 NCAA Final Fours

11 National Players of the Year

34 first-team All-Americas

17 ACC Tournament titles

27 ACC regular-season crowns

13 ACC Players of the Year

9 Naismith Hall of Famers

40 NBA championship rings

No. 2 all-time in NCAA wins

39 NBA first-round draft picks



"Simply put, North Carolina has everything you want in a basketball program: tradition, historical success, current success, an enormous and passionate fan base, quality facilities, complete national recruiting reach and a Hall of Fame coach who already has won a national title at the school."

- ESPN.com, 2007



carolina basketball WHY CAROLINA? carolina basketball WHY CAROLINA?

"I came to Carolina because I wanted to play for Coach Williams. Being a Carolina basketball player is that pride you have, the tradition of winning, being a part of something so special.

"That feeling of running out of the tunnel in the Smith Center is amazing. I remember the first time I did it. I was speechless. It's been a dream of mine to play at Carolina my whole life, so to run out of that tunnel every game is a special feeling."

- Marvin Williams, Atlanta Hawks



Hansbrough

Carolina's National Awards

National Player of the Year

Tu Jack Cobb (1926)

George Glamack (1940, 1941)

Lennie Rosenbluth (1957)

Phil Ford (1978)

James Worthy (1982)

Michael Jordan (1983, 1984)

Kenny Smith (1987)


Jerry Stackhouse (1995)

Antawn Jamison (1998)

Sean May (2005)

Tyler Hansbrough (2008)

Bob Cousy Award (Nation's Best Point Guard) Raymond Felton (2005) Ty Lawson (2009)



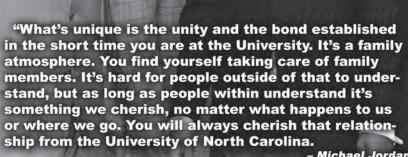
Lawson with Roy Williams and Michael Jordan

ACC Player of the Year
Lennie Rosenbluth (1957)
Pete Brennan (1958)
Lee Shaffer (1960)
Billy Cunningham (1965)
Larry Miller (1967, 1968)
Mitch Kupchak (1976)
Phil Ford (1978)
Michael Jordan (1984)
Antawn Jamison (1998)
Joseph Forte (2001)
Tyler Hansbrough (2008)
Ty Lawson (2009)

 Carolina has won 101 games in the last three seasons, the most wins in any three-year stretch in program history. UNC has won 30 or more games in each of those three seasons.

carolina basketball WHY CAROLINA? carolina basektball WHY CAROLINA

Carolina Family Once a Tar Heel, always a Tar Heel



- Michael Jordan

GATORADE C

"Coach Williams has done a phenomenal job. He's brought the pride back to this program. We're respected and hated all at the same time. Everybody wishes they could be like us. They wish they could have the love and togetherness like we have. But they can't do it, because here it's instilled from day one. It's not like you're told to do it. It's there, every day, and you live it. When you come to Carolina, this is how you're supposed to be. You learn it, and that's how you grow. Anytime a guy is drafted out of Carolina you know they will know the game. Ask any NBA player or coach about a Carolina player they've played with or coached, and they will tell you that they always know the game."

- Vince Carter

arolina basketball Carolina family carolina basketball Carolina fami

"There is no place like this. The relationships we have with one another, the loyalty we have to players and coaches that have been here is unsurpassed. I've been able to participate in a lot of NBA All-Star games. Because of the relationships we've been able to have, there's always a sense of pride among the Carolina guys there. And there's a sense of envy among everyone else." - Larry Brown At the 2009 Final Four in Detroit: Pat Sullivan, Ed Cota and Vince Carter "It's pretty cool, the family - the fraternity, they call it. Everyone who is a part of this program at some point, in some way, is going to be a part of it for the rest of their lives. "They're big-time NBA players making tons of money — to come back to a college game just to watch us have a chance to win a national championship, it just says how much tradition, history and how cool Carolina Basketball is. To be a part of this is unlike anything else." - 2009 senior Bobby Frasor,

– 2009 senior Bobby Frasor, April 2009




Ly carolina basketball Carolina family carolina basektball Carolina Fa

Over-the-Top Atmosphere The Dean E. Smith Center

"I think I've never been in a building that was as loud as that building." - Ohio State head coach Thad Matta

 The Smith Center's lights and sound system were upgraded in the summer of 2009.





carolina basketball ATMOSPHERE carolina basketball ATMOSPHERE carol

Carolina averaged 21,035 fans last season, ranking third in the NCAA. The Tar Heels have been in the top five nationally in home attendance in 22 of the last 23 seasons.



"This is one heck of a home court advantage."

Connecticut head coach Jim Calhoun





Carolina students receive approximately 6,000 tickets for home games, more than at any other ACC school.

ina basketball ATMOSPHERE carolina basektball ATMOSPHERE carolina

Unmatched Facilities Nothing but the best at UNC

The Tar Heels receive top-notch training and instruction from strength & conditioning coordinator Jonas Sahratian, formerly of the NBA's Chicago Bulls. The weight room was expanded and remodeled in 2009.

"It means the world to me for Coach Williams to allow me to come back and train there. Jonas Sahratian, the strength coach there, he's kind of been my mentor and a big part of my life. I don't know what my career would look like if it weren't for him. I get back there and train with him when I can."

- Marvin Williams








The Tar Heels can take advantage of a completely remod-eled Smith Center training room, completed in the summer of 2009.



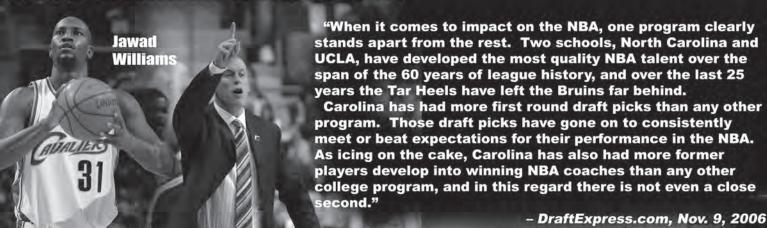
carolina basketball unmatched facilities carolina basketball unmatc







Tar Heels in the NBA UNC alumni stand out



Larry Brown Charlotte Bobcats Head Coach

Assistant Coach

Pat Sullivan

Detroit Pistons

Sean May

> Michael Jordan Charlotte Bobcats **Managing Member** of Bask. Operations

"Everywhere you go people say, 'Here comes a Carolina guy.' They would always tell us how Carolina is taking over the NBA. It's really cool to be part of that Carolina family when you go into the pro world, because everybody knows you as a Carolina guy."

- Wayne Ellington

Mitch Kupchak General Manager

arolina basketball TAR HEELS IN THE NBA carolina basketball TAR HEELS IN

John Kuester

Detroit Pistons

Head Coach

ISTON

Rashad

NATIONAL CHAMPIONSHIPS

Baskethall Museum Celebrating Carolina's proud history



• Opened in January 2008, the Carolina Basketball Museum features artifacts, videos, photos and statistical and historical panels that highlight the history of the Carolina basketball program. The museum experience begins with a sixminute theater presentation and includes video tributes to Dean Smith, Roy Williams, Phil Ford, Tyler Hansbrough, Michael Jordan and the history of UNC Basketball.

1957

• The museum includes interactive presentations highlighting Carolina's six national titles, 18 Final Four appearances, 17 Atlantic Coast Conference Tournament championships and many of the greatest games and most exciting finishes in Tar Heel history.

• The museum is open on game days and has become a must-see attraction for Tar Heel fans.







I THE NBA carolina basketball MUSEUM carolina basektball MUSEUM caro

National Exposure Tar Heels in the spotlight

WCAA.com

NCAA.com

Sales of licensed UNC apparel annually rank among the top five schools in the nation.

(C.) (O)





The Tar Heels played on national TV 32 times in 2008-09. Over 80 percent of UNC games in the last six years have been nationally televised.


















arolina basketbali NATIONAL EXPOSURE carolina basketbali NATIONAL EX

ESPN's College Gameday program originated live from the Smith Center twice last season.

COLLEGE GAMEDAY: State Farm

"This hoops jersey is so synonymous with college basketball – and legends like four-time All-America Tyler Hansbrough – it has become its own color: 'Carolina Blue."

-New York Daily News July 21, 2009
























POSURE carolina basketball NATIONAL EXPOSURE carolina basektball NA





carolina basketbali Michael Jordan carolina basketbali Michael Jordal

Carolina in the Community Reaching out in Chapel Hill and beyond

Tar Heel players host an annual clinic for Special Olympians during the season.

- Coach Roy Williams donated approximately \$100,000 raised from the team's holiday clinic and the sale of team-autographed basketballs to Chapel Hill-area charities in 2008-09. Williams has donated over \$500,000 in his first six seasons at Carolina.
- Vince Carter and his mother donated \$1.6 million in 2009 to help fund the Vince Carter Sanctuary, a residential substance abuse facility in Florida.
- Jerry Stackhouse's Triple Threat Foundation made a \$50,000 donation to the diabetes program at Lenoir Memorial Hospital in Kinston, N.C., in 2008.
- Antawn Jamison's "A Better Tomorrow" campaign has helped countless individuals across the country via scholarships, clothing and food donations and financial contributions. He funded and helped build playgrounds for children in New Orleans and Charlotte in recent years.
- Former Tar Heel All-America and 17-year NBA veteran Sam Perkins is the Indiana Pacers Vice President of Player Relations, heading up the team's community service efforts.







PPD PRESENTS

ROYWILLIAMS'

BREAK

AGBIRST CORCER

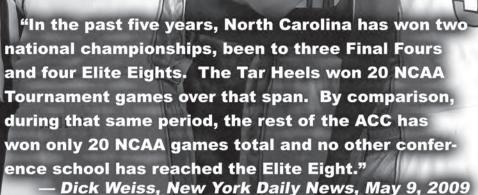
"Roy Williams' Fast Break Against Cancer" is a charity breakfast raising money for cancer research at UNC Hospitals.

The Carolina team shops for area families during each holiday season, donating gifts and toys to those in need.




carolina basketball COMMUNITY SERVICE carolina basektball COMMUNI

2009 National Champions Tar Heels finished on top once more



GREEN


Dick Weiss, New York Daily News, May 9, 2009




2009 DETROT

On April 6, 2009, in Detroit, **UNC** defeated Michigan State 89-72 to claim the NCAA Championship, the program's sixth national crown.

arolina basketball 2009 NCAA CHAMPIONS carolina basketball 2009 NCA








2009 National Champions Celebrating success on and off the court

Upon arriving back in Chapel Hill from Detroit, the Tar Heels joined thousands of fans for a celebration at the Smith Center.

> "I know Coach Williams instills the importance of academics into all of these guys, which is why they didn't just plow through the [NCAA] Tournament, they also had the highest graduation rate. What they understood is that being a champion doesn't stop when you step off the court."

– President Barack Obama, May 11, 2009

arolina basketball 2009 NCAA CHAMPIONS carolina basketball 2009 NC



Late Night With Roy Season kicks off with an evening of fun









Before the Tar Heels open each season, they take to the court for an evening of fun at a packed Smith Center. Emceed by ESPN's Stuart Scott, a UNC alum, the event includes skits and other amusements prior to the unofficial start of basketball season.



lina basketball LATE NIGHT WITH ROY



2008-09 REVIEW NOTES

Jeffrev Camarati



TAR HEELS WIN FIFTH NCAA TITLE

- ◆ North Carolina (34-4) won its fifth NCAA title and its second in five seasons in 2008-09, beating Michigan State 89-72 in the NCAA championship game on April 6 at Ford Field in Detroit.
- ◆ Carolina was in the Final Four for the second year in a row and the third time in the last five years under head coach Roy Williams.
- ◆ Williams made his seventh appearance in the Final Four as a head coach, including his third at Carolina. Williams is one of 13 head coaches to win multiple NCAA championships. He also guided the Tar Heels to the 2005 NCAA title in St. Louis.
- ◆ The 2009 postseason marked the first time Carolina has won all six of its NCAA Tournament games by double figures and the first time any team has done so since 2001. UNC's average margin of victory in Tournament play was 20.2 ppg, the largest of any champion since Kentucky in 1996.

QUICK LOOKS: UNC'S WIN IN THE NCAA CHAMPIONSHIP GAME ...

- ◆ ... brought North Carolina its fifth NCAA championship, tying Indiana for third-most alltime (behind only UCLA's 11 and Kentucky's seven). UNC has won NCAA titles in 1957, 1982, 1993, 2005 and 2009.
- ◆ ... improved the Tar Heels to 21-4 in NCAA Tournament play in six seasons under Williams and 13-2 in the last three campaigns. The Tar Heels have played in the Final Four three times in the last five years. No other Atlantic Coast Conference school has reached a regional final in those five years. Carolina is 20-3 in the

NCAA Tournament in the last five years. The rest of the ACC is 20-22 in the NCAA Tournament in that span.

- ♦ ... gave Carolina its fourth consecutive win in NCAA championship games, joining 1982, 1993 and 2005.
- ♦ ... gave the 2009 UNC senior class the most wins of any four-year class in school history with 124.
- ... improved UNC to 42-4 in games played outside of Chapel Hill in the last two seasons.

NCAA-RECORD 18 FINAL FOURS

- ◆ North Carolina made its NCAA-record 18th Final Four appearance in 2009. The Tar Heels have reached at least one Final Four in each of the last seven decades.
- ◆ Carolina's 18 Final Four appearances have come in 1946, 1957, 1967, 1968, 1969, 1972, 1977, 1981, 1982, 1991, 1993, 1995, 1997, 1998, 2000, 2005, 2008 and 2009.

NINE FINAL FOURS IN 19 YEARS

◆ In 2009, Carolina made its ninth Final Four appearance in a 19-season span. Only five other programs in the nation have played in more Final Fours in their entire histories than UNC has in that 19-season period.

ROY WILLIAMS & THE FINAL FOUR

- ◆ The 2009 NCAA title makes **Roy Williams** the 13th coach in history to win multiple NCAA championships as a head coach and the fourth active coach to do so (joining Mike Krzyzewski of Duke, Jim Calhoun of Connecticut and Billy Donovan of Florida).
 - ◆ The 2008-09 season marked Williams

2008-09 INDIVIDUAL HONORS

Ed Davis

◆ ACC All-Freshman Team

Wayne Ellington

- ◆ 2009 Final Four Most Outstanding Player
- ◆ 2009 Final Four All-Tournament team ◆ Honorable Mention All-ACC
- ◆ Second-Team All-ACC Tournament

Marcus Ginyard

◆ Nominee for Lowe's Senior CLASS Award

Danny Green

- ♦ All-NCAA South Regional team
- ◆ Third-Team All-ACC
- ◆ ACC All-Defensive Team
- Maui Invitational all-tournament team

Tyler Hansbrough

- ◆ Consensus First-Team All-America (AP, Sporting News, USBWA, NABC, Sports Illustrated, Rupp,
- ◆ Second-Team All-America (FoxSports.com, CBS-Sports.com)
- ◆ 2009 Final Four All-Tournament team
- ◆ All-NCAA South Regional team
- ◆ First-Team All-ACC (unanimous)
- First-Team All-ACC Tournament
- ◆ All-District (USBWA)
- ◆ National Player of the Year finalist (consensus)
- ◆ Winner of Lowe's Senior CLASS Award
- Finalist for Sullivan Award
- ◆ ACC Player of the Week (Dec. 15)◆ Maui Invitational all-tournament team

Ty Lawson

- ◆ Cousy Award winner (nation's best point guard) ◆ First-Team All-America (Wooden, CBSSports.com,
- Sports Illustrated, Basketball Times)
- ◆ Second-Team All-America (AP, Sporting News, NABC, Rupp)
- ◆ Third-Team All-America (FoxSports.com)
- ◆ 2009 Final Four All-Tournament team
- ◆ NCAA South Regional MVP
- ◆ All-NCAA South Regional team
- ◆ ACC Player of the Year ◆ First-Team All-ACC
- ◆ USBWA District III Player of the Year
- ◆ All-District (USBWA)◆ Honorable Mention ACC All-Defensive Team
- ◆ ACC Player of the Week (Dec. 1, Feb. 16)
- ◆ Maui Invitational MVP

Carolina	in	the	Polls

	Caronna	ill the rons
Date	AP	ESPN/USA Today
Preseason	1	1
Nov. 17	1	1
Nov. 24	1	1
Dec. 1	1	1
Dec. 8	1	1
Dec. 15	1	1
Dec. 22	1	1
Dec. 29	1	1
Jan. 5	3	3
Jan. 12	5	6
Jan. 19	5	6
Jan. 26	5	6
Feb. 2	3	4
Feb. 9	3	3
Feb. 16	3	3
Feb. 23	4	5
March 2	2	2
March 9	1	1
March 16	2*	3
April 7	_	1*
*final rank of	season	<u> </u>

Current consecutive weeks in AP poll: 64 Most consecutive weeks in AP poll: 172 All-time weeks ranked in AP poll: 761 All-time weeks in AP Top 10: 591 All-time weeks at AP No. 1: 105 Times ranked preseason No. 1 by AP: 7





seventh NCAA Final Four appearance as a head coach. Previously, Williams guided Kansas to the Final Four in 1991, 1993, 2002 and 2003 and the Tar Heels to the 2005, 2008 and 2009 Final Fours, winning the NCAA championship in '05 and '09. Williams is fourth in NCAA history in Final Four appearances.

NOT EVEN CLOSE

- ◆ Carolina in 2009 became the first team to win six games by at least 12 points in the same NCAA Tournament. The closest margin was a 72-60 win over Oklahoma in the regional final. The only other team to win its first five games by at least 12 points was the 1981 Indiana team that beat UNC in the championship game. The Hoosiers had a first-round bye and played only five times to win the title.
- ◆ UNC's average margin of victory was 20.2 points per game in the NCAA Tournament, the highest since Kentucky blitzed the field in 1996.
- ♦ The Tar Heels trailed for a combined 9:50 in the six NCAA games, including 7:15 in the second round against LSU.

HANSBROUGH REWRITES RECORD BOOK

Tyler Hansbrough set a number of NCAA, ACC and Carolina records in his career, including:

- ◆ NCAA: most free throws made (982)
- ◆ ACC: most points (2,872), most games scoring in double figures (133), most games scoring 20 or more points (78), most free throw attempts (1,241)
- ◆ Carolina: most field goals made (939), most field goals attempted (1,752), most rebounds (1,219), most career points in the NCAA Tournament (325), most career rebounds in the NCAA Tournament (146)
- ♦ Hansbrough, the 2008 National Player of the Year, finished in the top three in voting for ACC Player of the Year in all four seasons and was a unanimous pick for the All-ACC team each year.
- ◆ The Poplar Bluff, Mo., native is the only player in ACC history to lead his school in scoring and rebounding four times.
- ♦ How successful were the Tar Heels throughout his career? Hansbrough scored 2,452 of his ACC record 2,872 points in Carolina victories or 162 more than the great Phil Ford scored in his entire Tar Heel career en route to setting the UNC scoring mark that Hansbrough broke on Dec. 18, 2008.



TAR HEELS EXCEL AWAY FROM HOME

- ♦ While the NCAA championship game was played on a neutral court in Detroit, Ford Field is located less than 100 miles from Michigan State's campus and there were far more Spartan fans than Tar Heel supporters in the building for the championship game.
- ◆ Including neutral site games, UNC is 42-4 away from the Smith Center in the last two seasons.
- ◆ Carolina has won 21 of its last 23 overall road games.
- ◆ Carolina has won 14 of its last 16 ACC road games, dating to the start of the 2007-08 season.

LAWSON, HANSBROUGH NAMED TEAM CO-MVPS

- ♦ Tyler Hansbrough and Ty Lawson were named co-Most Valuable Players and Bobby Frasor, who overcame a season-ending knee injury in 2007-08, was named the team's best defensive player at UNC's end-of-season awards ceremony in April at the Smith Center.
- ◆ Frasor was selected a permanent team captain with **Danny Green** and Hansbrough.
- ◆ Junior guard **Wayne Ellington** and freshman forward **Ed Davis** received the Jimmie Dempsey Award as the team's Most Improved Players.

CAROLINA WINS ACADEMIC BRACKET

♦ The website *Inside Higher Ed* filled out a 2009 NCAA Tournament bracket based on the NCAA's Academic Progress Rate (APR) ratings, and Carolina was declared champion of the fourth annual Academic Performance Tournament.

CAROLINA'S ACC PLAYERS OF THE YEAR

LAWSON WINS COUSY AWARD

- ◆ North Carolina junior **Ty Lawson** was the recipient of the 2009 Bob Cousy Award as the nation's top point guard. Lawson accepted the award on Monday April 6 in Detroit.
- ◆ The Clinton, Md., native was the Atlantic Coast Conference Player of the Year and the Most Outstanding Player of the NCAA South Regional.

HANSBROUGH, LAWSON EARN ALL-AMERICA HONORS

- ◆ Tyler Hansbrough and Ty Lawson earned a number of All-America honors during the 2008-09 season.
- ♦ Hansbrough was named first-team All-America by the Associated Press, NABC, US-BWA, Sporting News and the Los Angeles Athletic Club (Wooden). He earned second-team honors from CBS and Fox.
- ◆ Lawson earned first-team honors from the NABC, the Los Angeles Athletic Club (Wooden), Sports Illustrated, Basketball Times and CBS. Lawson was a second-team pick by the AP.

101 WINS IN THREE SEASONS

- ◆ UNC has a record of 101-14 in the last three seasons, the best three-year stretch in school history.
- ◆ Previously, Carolina's best three-year win total was 90 in 1993-95 and 2006-08.
- ◆ The current three-year stretch marks the first time UNC has won 30 or more games in three consecutive seasons.

SENIOR CLASS WINS 124TH GAME

◆ The Tar Heel senior class of Mike Copeland, Bobby Frasor, Danny Green and Tyler Hansbrough won its 124th game vs. Michigan State to break the school record for wins by a senior class.





- ◆ The class posted a record of 124-22 since the start of its freshman season (2005-06).
- ♦ The 124 wins broke the previous school record for wins by a class of 123, set by Quentin Thomas in 2008.
- ◆ Green played in a school-record 123 of those victories and Hansbrough played in 120.
- ◆ Green played in 145 career games, which is the most in Carolina history (Brendan Haywood played in 141 from 1997-2001).

UNC HAS WON MORE NCAA TOURNAMENT GAMES THAN ANY OTHER PROGRAM

◆ UNC is 102-39 in its 141 NCAA Tournament games. This is the most wins in NCAA Tournament history by any school. Kentucky is second with 98 (the Wildcats actually won 100 but had two wins vacated by the NCAA).

TAR HEELS EARN NCAA-RECORD 13TH NO. 1 SEED

- ♦ The 2008-09 season marked the 13th time Carolina has been a No. 1 seed in the NCAA Tournament, the third year in a row, the fourth time in the last five years and the 10th time in the last 19 years.
- ◆ The Tar Heels have earned more No. 1 seeds than any team in NCAA Tournament history (Duke is second with 10).
- ◆ 2009 marked the first time Carolina has earned a No. 1 seed three years in a row.

UNC CAREER ASSIST/TURNOVER RATIO LEADERS

Player	A/TO Ratio
Ty Lawson	2.78
King Rice	2.36
Matt Doherty	2.26
Jeff Lebo	2.21
Ed Cota	2.19

Turnovers not recorded for:

Phil Ford	George Karl
Jimmy Black	John Kuester
Walter Davis	Mike O'Koren

FOURTH ACC REGULAR-SEASON TITLE IN FIVE YEARS

- ♦ When North Carolina beat Duke on March 8, it clinched the outright 2008-09 ACC regular season championship for the third time in the last five years under **Roy Williams** (2005, 2008 and 2009).
- ◆ Including a tie atop the ACC standings with Virginia in 2007, Carolina has won or tied for the ACC regular season title in four of the last five years.
- ◆ The 2009 season marked the 27th time in school history Carolina won at least a share of the ACC regular-season title. UNC has 17 outright regular-season crowns and has tied for the title 10 times.
- ◆ Williams is the first coach to win four regular-season ACC championships in his first six years as a conference head coach.

HANSBROUGH IS FIRST FOUR-TIME, FIRST-TEAM ALL-AMERICA IN ACC HISTORY

◆ Tyler Hansbrough is the first men's basketball player in ACC history to earn at least one first-team All-America honor in four seasons. The Poplar Bluff, Mo., native was a *Sporting News* selection in 2006 and earned consensus first-team honors as a sophomore, junior and senior.

LAWSON NAMED ACC PLAYER OF THE YEAR, FIRST-TEAM ALL-ACC

- ◆ Junior Ty Lawson is the 2009 Atlantic Coast Conference Player of the Year selected by the Atlantic Coast Sports Media Association. Lawson also was the third-leading vote-getter on the first-team All-ACC squad, earning all-conference honors for the first time.
- ◆ Lawson is the first point guard in 31 years to win ACC Player of the Year, joining UNC's Phil Ford, who won the award as a senior in 1978.

HANSBROUGH SETS NCAA FREE THROW RECORD

- ◆ Tyler Hansbrough set a new NCAA record for most free throws made in a career on Feb. 28 versus Georgia Tech.
- ♦ Hansbrough finished his career with 982 career free throws made.

UNC SINGLE-SEASON ASSIST-TURNOVER RATIO LEADERS

Player	Year	Α	TO	A/TO Ratio
Ty Lawson	2009	230	66	3.48
Jeff Lebo	1986	137	46	2.98
King Rice	1991	207	76	2.72
Ty Lawson	2007	213	83	2.57
Jeff McInnis	1995	180	72	2.50

◆ Hansbrough is second in NCAA history in career free throw attempts with 1,241.

HANSBROUGH LEADS UNC IN SCORING & REBOUNDING ALL FOUR SEASONS

♦ Senior **Tyler Hansbrough**, who led Carolina in both scoring and rebounding in 2008-09, is the first player in ACC history to lead his team in both scoring and rebounding four times.

30 WINS, AGAIN

- ◆ Carolina defeated LSU in the NCAA second round on March 21 to win its 30th game of the 2008-09 season, reaching the 30-win plateau for the third consecutive season and the 10th time overall.
- ♦ That marks the first time UNC has won 30 games in three straight seasons (31-7 in 2006-07, 36-3 in 2007-08 and 34-4 in 2008-09). The Tar Heels are 101-14 in the last three seasons, the most wins in any three-year span in school history.

BEST IN ACC UNDER WILLIAMS

- ♦ Head coach **Roy Williams** has led UNC to a 176-37 overall record (.826) in his six seasons as the Tar Heels head coach, the most wins and highest winning percentage in the ACC during that stretch. Duke's Mike Krzyzewski is second in both categories at 170-40 (.810).
- ♦ Williams has a record of 81-28 (.743) against ACC opponents (including both regular season and ACC Tournament games). That ranks second among conference coaches in winning percentage and wins since the start of the 2003-04 season. Krzyzewski is 84-29 (.752) in the span.
- ♦ In the last three seasons, Williams has led the Tar Heels to a record of 101-14 (.878), the most wins and best winning percentage in the ACC during that stretch by a wide margin. Krzyzewski is second in both categories at 80-24 (.769).
- ♦ In the last five seasons, Carolina has advanced to four NCAA regional finals, three NCAA Final Fours and won the 2005 and 2009 national titles. The rest of the ACC has combined to make zero regional final appearances during the last five seasons. Carolina is 20-3 in the NCAA Tournament in the last five years. The rest of the ACC is 20-22 in the NCAA Tournament in that span.







Mike Copeland 6-7 ♦ 235 ♦ Forward

Finished his career with 241 points and 66 rebounds in 78 games • Graduated in May 2009 with a degree in African and African-American Studies.



Wayne Ellington 6-4 ♦ 200 ♦ Guard

The 2009 Final Four Most Outstanding Player after scoring 39 points and grabbing 13 rebounds in two games in Detroit • Set Final Four re-

cord for highest three-point percentage • Made 8 of 10 threes in the two games in Detroit • Scored 1,694 career points, an average of 14.7 per game • Made 229 three-pointers, second-most in UNC history • Scored 17 first-half points in national championship game win over Michigan State • Third on the team in scoring at 15.8 points per game in 2008-09 • Entered the NBA Draft after his junior season and was a first-round choice of Minnesota.



Bobby Frasor 6-3 ♦ 210 ♦ Guard

Played in 109 games with 42 starts • The Tar Heels went 31-11 with him in the starting lineup • Started 37 times in his first two seasons including ev-

ery game as a freshman when he led the Tar Heels to a 23-8 record • Scored 402 points • Had 261 assists and 132 turnovers, an assist-error ratio of nearly 2.0 • Made 70 three-point field goals • Made the ACC All-Freshman Team in 2005-06 • Won the Carmichael-Cobb Award as the team's Most Outstanding Defensive Player for 2008-09 • Also selected as one of three permanent team captains with Danny Green and Tyler Hansbrough • Graduated with a degree in Communication Studies.



Danny Green 6-6 ♦ 210 ♦ Forward/Guard

Played in more games (145) and more wins (123) than any Tar Heel in history • Tied for second in ACC history in wins with Duke's Chris Duhon behind only Duke's Shane Battier

(131) • Tied for fourth in ACC history in games played • Only player in ACC history with 1,000 points, 500 rebounds, 250 assists, 150 three-pointers, 150 blocks and 150 steals • One of four players in ACC history with 100 blocked shots and 100 three-point field goals • Scored 1,368 career points • Is eighth in UNC history with 155 blocked shots • Eighth in UNC history in three-pointers made with 186 • Voted one of three permanent team captains for 2008-09 with Bobby Frasor and Tyler Hansbrough • NCAA South Regional All-Tourney selection, ACC All-Defensive Team selection and a third-team All-ACC pick in 2009 • Graduated with a degree in Communication Studies.



Tyler Hansbrough 6-9 ♦ 250 ♦ Forward

The most decorated and honored player in UNC Basketball history • First player since 1985 and the 14th since 1945 to earn consensus first-team

All-America honors three times • The 2008 National Player of the Year and is the only player in ACC history to earn first-team All-America and first-team all-conference honors four times • ACC's all-time leading scorer with 2,872 points • Finished 982 of 1,241 from the free throw line, making more free throws than any player in NCAA history • Grabbed 1,219 rebounds, best in UNC history and ninth in ACC annals • Co-MVP of the 2008-09 team with Ty Lawson • Consembly of the 2008-09 team with Ty Lawson • Consensus first-team All-America for the third year in a row • Earned first-team All-America honors from The Associated Press (second time), Sporting News (fourth time), the USBWA (third time) and the NABC (third time) • Graduated with a degree in Communication Studies • Named to the '09 Academic All-ACC team.



Ty Lawson 5-11 ♦ 195 ♦ Guard

One of the top point guards in ACC history • Led Carolina to the 2009 national championship with a spectacular performance in the NCAA Tournament

• Won the 2009 Bob Cousy Award as the best point guard in the country • Named to 2009 Final Four All-Tournament Team, was the NCAA South Regional Most Outstanding Player and the Atlantic Coast Conference Player of the Year • Was the 18th Tar Heel and the first UNC point guard to win NCAA regional MVP honors • First-team All-America by the NABC, the Los Angeles Athletic Club (Wooden), Sports Illustrated, CBSSports.com and Basketball Times, secondteam by The Associated Press, Sporting News and Rupp and third-team by Fox • Seventh in UNC history with 608 assists • Scored 1,375 points.



Patrick Moody 6-4 ♦ 195 ♦ Forward

Played two years on the varsity team after two years on the junior varsity team • Played in 38 career games and totaled 27 points and 24 rebounds.



J.B. Tanner 6-0 ♦ 185 ♦ Guard

Played two years on the varsity team after two years on the junior varsity team • Played in 39 career games and tallied 38 points and 10 three-

pointers made.



Jack Wooten 6-2 ♦ 190 ♦ Guard

Played two years on the varsity team after two years on the junior varsity team • Played in 37 career games and totaled 15 points and 11 rebounds.





2008-09 RESULTS & STAT

Overall record: 34-4; ACC: 13-3 Home: 14-1; Away: 8-2; Neutral Sites: 12-1

Maui Invitational: 3-0; ACC Tournament: 1-1; NCAA Tournament: 6-0

Nov	ember						
	Opponent	Site	W/L	Score	Leading Scorer	Leading Rebounder	Assist Leader
15	Penn	Home	W	86-71	Zeller 18	Davis 14	Ellington, Lawson 5
18	Kentucky	Home	W	77-58	Thompson 20	Davis 10	Lawson 9
21	UC Santa Barbara	Away	W	84-67	Lawson 19	Thompson 10	Frasor 3
24	Chaminade	Maui-1	W	115-70	Green 26	Davis 8	Drew II 7
25	Oregon	Maui-1	W	98-69	Green 21	Davis 13	Drew II, Lawson 5
26	Notre Dame	Maui-1	W	102-87	Hansbrough 34	Thompson 13	Lawson 11
30	UNC Asheville	Home	W	116-48	Lawson 22	Davis 10	Lawson 8
Dec	ember						
_3	Michigan State	Detroit-2	W	98-63	Hansbrough 25	Hansbrough 11	Lawson 8
13	Oral Roberts	Home	W	100-84	Hansbrough 26	Hansbrough 9	Lawson 7
18	Evansville	Home	W	91-73	Hansbrough 20	Davis 10	Lawson 6
21	Valparaiso	Chicago	W	85-63	Hansbrough 25	Thompson 6	Ellington, Lawson 5
28	Rutgers	Home	W	97-75	Hansbrough 26	Hansbrough 10	Lawson 6
31	Nevada	Away	W	84-61	Hansbrough 22	Davis 8	Lawson 7
	uary						
_4	Boston College	Home	L	78-85	Hansbrough 21	Hansbrough 9	Lawson 4
7	C of Charleston	Home	W	108-70	Hansbrough 24	Davis, Hansbrough 7	Lawson 8
11	Wake Forest	Away	L	89-92	Green 22	Hansbrough 11	Lawson 5
15	Virginia	Away	W	83-61	Hansbrough 28	Hansbrough 12	Lawson 9
17	Miami	Home	W	82-65	Hansbrough 24	Davis, Thompson 8	Lawson 8
21	Clemson	Home	W	94-70	Ellington 25	Hansbrough 10	Ellington, Lawson 7
28	Florida State	Away	W	80-77	Lawson 21	Lawson 9	Lawson 4
31	NC State	Away	W	93-76	Hansbrough 31	Davis, Thompson 7	Lawson 5
Feb	ruary						
3	Maryland	Home	W	108-91	Ellington 34	Ellington 9	Lawson 6
7	Virginia	Home	W	76-61	Ellington 20	Hansbrough 13	Lawson 9
11	Duke	Away	W	101-87	Lawson 25	Ellington 7	Lawson 5
15	Miami	Away	W	69-65	Lawson 21	Davis 11	Ellington 5
18	NC State	Home	W	89-80	Hansbrough 27	Hansbrough 7	Lawson 9
21	Maryland	Away	L (ot)	85-88	Lawson 24	Hansbrough 11	Lawson 2
28	Georgia Tech	Home	W	104-74	Hansbrough 28	Hansbrough 10	Lawson 11
Mar							
4	Virginia Tech	Away	W	86-78	Hansbrough, Lawson 22	Hansbrough 15	Lawson 5
8	Duke	Home	W	79-71	Hansbrough 17	Hansbrough, Lawson 8	Lawson 9
13	Virginia Tech	Atlanta-3	W	79-76	Hansbrough 28	Hansbrough 8	Drew II, Ellington 4
14	Florida State	Atlanta-3	L	70-73	Ellington 24	Hansbrough 11	Drew II, Ellington 3
19	Radford	Greensboro-4	W	101-58	Ellington 25	Green 10	Drew II 5
21	LSU	Greensboro-4	W	84-70	Ellington, Lawson 23	Hansbrough 8	Lawson 6
27	Gonzaga	Memphis-5	W	98-77	Hansbrough 24	Hansbrough 10	Lawson 9
29	Oklahoma	Memphis-5	W	72-60	Lawson 19	Hansbrough 6	Lawson 5
		•				-	
Apr							
4	Villanova	Detroit-6	W	83-69	Lawson 22	Hansbrough 11	Lawson 8
6	Michigan State	Detroit-6	W	89-72	Lawson 21	Davis 8	Lawson 6





Neutral Site Key

- 1 EA Sports Maui Invitational, Lahaina, Maui 2 ACC/Big Ten Challenge, Detroit, Mich.
- 3 ACC Tournament, Atlanta, Ga.

- 4 NCAA Tournament, Greensboro, N.C.
- 5 NCAA South Regional, Memphis, Tenn. 6 NCAA Final Four, Detroit, Mich.

Individual Statistics

Player	GP-GS	MIN	AVG	FG	FG%	3FG	3FG%	FT	FT%	OFF	DEF	REB	AVG	PF	Α	TO	BL	ST	PTS	AVG
Hansbrough	34-34	1029	30.3	223-434	.514	9-23	.391	249-296	.841	103	173	276	8.1	77	34	63	12	42	704	20.7
Lawson	35-35	1048	29.9	182-342	.532	51-108	.472	166-208	.798	23	81	104	3.0	59	230	66	5	75	581	16.6
Ellington	38-37	1155	30.4	215-445	.483	85-204	.417	87-112	.777	57	129	186	4.9	57	101	62	6	36	602	15.8
Green	38-38	1040	27.4	184-391	.471	77-184	.418	52-61	.852	70	108	178	4.7	84	104	63	51	67	497	13.1
Thompson	38-37	943	24.8	164-333	.492	0-0		73-113	.646	70	146	216	5.7	85	26	48	40	35	401	10.6
Davis	38-2	716	18.8	99-191	.518	0-0		55-96	.573	83	167	250	6.6	74	22	40	65	14	253	6.7
Graves	20-0	224	11.2	31-71	.437	10-36	.278	8-9	.889	22	29	51	2.6	32	15	23	2	7	80	4.0
Zeller	15-2	117	7.8	17-36	.472	0-0		13-17	.765	11	19	30	2.0	20	3	8	3	3	47	3.1
Frasor	38-4	662	17.4	37-111	.333	20-73	.274	6-13	.462	23	52	75	2.0	52	54	26	5	22	100	2.6
Drew II	38-0	364	9.6	20-57	.351	6-26	.231	7-17	.412	5	36	41	1.1	36	74	45	1	15	53	1.4
Ginyard	3-0	37	12.3	1-4	.250	0-0		2-4	.500	6	2	8	2.7	5	4	3	0	2	4	1.3
Tanner	21-0	45	2.1	8-19	.421	5-14	.357	2-6	.333	2	5	7	0.3	4	1	1	0	1	23	1.1
Moody	21-0	44	2.1	7-12	.583	0-0		8-13	.615	4	11	15	0.7	7	0	3	3	2	22	1.0
Copeland	17-1	42	2.5	4-16	.250	0-2	.000	5-5	1.000	4	9	13	0.8	8	1	2	0	0	13	0.8
Watts	27-0	85	3.1	8-33	.242	0-6	.000	3-7	.429	7	13	20	0.7	6	5	9	3	2	19	0.7
Wooten	19-0	37	1.9	4-11	.364	1-5	.200	1-4	.250	0	5	5	0.3	1	2	2	0	0	10	0.5
Campbell	20-0	37	1.9	1-3	.333	0-1	.000	2-2	1.000	1	4	5	0.3	2	9	7	0	2	4	0.2
UNC	38	7625		1205-2509	.480	264-682	.387	739-983	.752	556	1041	1597	42.0	609	685	472	196	325	3413	89.9
Opponents	38	7625		1013-2468	.410	274-814	.337	435-627	.694	494	863	1357	35.7	785	518	605	167	266	2735	72.0







2008-09 TEAM STATISTICS (GAME-BY-GAME)

	Pts	FG	FG%	1st	2nd	3FG	3FG%	l FT	FT%	O-D-Reb	PF	Α	то	В	St
Carolina, W	86	28-60	.467	.576	.333	7-22	.318	23-33	.697	14-28-42	18	22	13	6	9
Penn	71	24-60	.400	.419	.379	11-33	.333	12-17	.706	9-23-32	30	14	16	3	10
Carolina, W	77	29-70	.414		.382	7-13	.538	12-18	.667	16-19-35	18	16	10	4	16
Kentucky	58	20-45 28-59	.444	<u>.375</u> .448	.524 .500	3-12	.250	15-19 22-31	.789	8-29-37 14-26-40	20	<u>14</u> 15	<u>28</u> 15	<u>10</u> 3	<u>6</u> 11
Carolina, W at UCSB	84 67	25-55	.475 .455	.519	.393	6-19 7-19	.316 .368	10-13	.710 .769	6-22-28	16 23	18	21	3	10
Carolina, W	115	48-79	.608	.525	.692	10-22	.455	9-17	.529	12-24-36	17	26	7	7	14
at Chaminade	70	25-60	.417	.286	.531	8-23	.348	12-16	.750	11-21-32	15	13	24	1	2
Carolina, W	98	33-65	.508	.516	.500	10-23	.435	22-33	.667	16-42-58	20	21	18	8	6
vs. Oregon	69	22-73	.301	.211	.400	9-29	.310	16-21	.762	11-22-33	25	14	14	4	14_
Carolina, W vs. Notre Dame	102 87	39-70 32-78	.557 .410	.529	.583 .462	5-13	.385 .417	19-21 8-11	.905 .727	14-30-44 17-19-36	14 18	19 20	8 8	4	7
Carolina, W	<u>07</u> 116	44-77	. <u>.410</u> .571	.553		15-36 14-27	. <u>417</u> .519	14-21	.667	15-37-52	12	30	<u>o</u> 11	<u>3</u>	3_ 17
UNC Asheville	48	18-68	.265	.242	.286	3-18	.167	9-17	.529	18-21-39	16	8	25	7	7_
Carolina, W	98	34-71	.479	.513	.438	6-19	.316	24-29	.828	11-35-46	18	20	9	7	15
vs. Michigan State	63	23-66	.348	.516	.200	4-17	.235	13-21	.619	12-28-40	20	15	22	7	4
Carolina, W	100	37-69	.536	.594	.486	4-11	.364	22-30	.733	11-25-36	14	20	16	8	8
Oral Roberts Carolina W	84 91	33-74 33-66	.446 .500	.424	.463 .515	10-25 6-16	.400 .375	8-13 19-26	.615 .731	18-25-43 12-32-44	25 16	<u>16</u> 17	25 16	11	10 7
Evansville	73	32-69	.464	.414	.514	2-10	.200	7-15	.467	8-25-33	21	19	14	3	5
Carolina, W	85	26-56	.464	.500	.438	8-27	.296	25-31	.806	16-18-34	23	20	17	2	14
vs. Valparaiso	63	21-46	.457	.500	.409	4-12	.333	17-27	.630	12-15-27	25	11	25	11	9
Carolina, W	97	35-68	.515		.500	4-14	.286	23-28	.821	18-22-40	12	23	12	4	10
Rutgers	75	28-59	.475	.517	.433	7-19	.368	12-13	.923	10-16-26	21	15	19	2	8
Carolina, W at Nevada	84 61	30-59 22-63	.508 .349	.517 .429	.500 .286	5-15 1-10	.333 .100	19-27 16-24	.704 .667	13-25-38 20-19-39	17 19	19 9	13 15	5 4	8 8
Carolina, L	78	28-73	.384	.500	.293	7-22	.318	15-27	.556	28-22-50	15	15	15	5	5
Boston College	85	32-70	.457	.442	.481	9-24	.375	12-16	.750	16-24-40	18	12	11	8	11
Carolina W	108	41-70	.586	.595		7-15	.467	19-22	.864	10-37-47	13	25	14	5	9
College of Charleston	70	23-69	.333	.469	.216	10-33	.303	14-16	.875	7-19-26	16	10	12	4	9
Carolina L	89	26-74	.351		.282	6-23	.261	31-38	.816	21-30-51	28	9	18	8	6
at Wake Forest	92	29-61	.475	.424	.536	6-14	.429	28-39	.718	8-29-37	27	13	16	7	8
Carolina, W at Virginia	83 61	27-64 25-82	.422 .305	.389	.353 .239	5-14 4-27	.357 .148	24-28 7-9	.857 .778	14-33-47 24-26-50	9 17	21 9	9 10	10 6	3 4
Carolina, W	82	28-63	.444		.459	11-23	.478	15-18	.833	11-29-40	14	18	14	7	5
Miami	65	27-68	.397	.351	.452	6-21	.286	5-11	.455	16-25-41	16	10	14	4	9
Carolina, W	94	35-66	.530	.533	528	5-16	.312	19-27	.704	13-28-41	15	25	13	6	8
Clemson	70	24-68	.353	.424	.286	9-22	.409	13-19	.684	17-22-39	21	14	17	5	6
Carolina, W	80	24-63	.381			7-19	.368	25-32	.781	21-21-42	19	11	21	4	7
at Florida State Carolina, W	77 93	28-60 35-62	.467 .565	.467 563	<u>.467</u> .567	6-16 5-15	.375 .333	15-21 18-20	.714	13-21-34 11-28-39	<u>25</u> 17	<u>11</u> 14	<u>19</u> 11	4	12 4
at NC State	76	28-67	.418	.324	.533	11-26	.423	9-13	.692	13-17-30	21	13	9	3	6
Carolina, W	108	36-70	.514		.536	16-25	.640	20-27	.741	16-23-39	18	24	16	4	10
Maryland	91	36-75	.480	.556	.410	3-10	.300	16-21	.762	18-21-39	20	22	16	4	8
Carolina, W	76	28-67	.418	.333	.500	9-25	.360	11-17	.647	16-30-46	9	22	12	6	5
Virginia Carolina W	61 101	23-63 34-62	.365 .548	.314	.429 .594	10-20 6-15	.500 .400	5-7 27-31	.714 .871	8-26-34 12-24-36	16 17	17 13	12 15	2	9 8
Carolina W at Duke	87	34-02	.486	.618	.361	8-24	.333	11-18	.611	14-17-31	23	18	15	3	12
Carolina, W	69	26-67	.388	.364	.412	10-25	.400	7-8	.875	16-28-44	8	18	13	4	4
at Miami	65	26-68	.382	.306	.469	11-29	.379	2-2	1.000	14-25-39	12	14	12	6	5
Carolina, W	89	36-65	.554		.625	4-12	.333	13-15	.867	12-22-34	15	18	9	5	12
NC State	80	33-61	.541	.455	.643	11-20	.550	3-7	.429	10-18-28	16	20	15	5	2
Carolina, L (ot) at Maryland	85 88	29-77 31-68	.377 .456	.395	.353 .615	5-19 13-30	.263 .433	22-28 13-17	.786 .765	25-26-51 13-27-40	21 23	5 18	15 16	1 10	5 6
Carolina, W	104	37-69	.536		.606	4-14	.286	26-29	.897	14-31-45	10	26	15	1	12
Georgia Tech	74	31-69	.449	.438	.459	9-25	.360	3-10	.300	11-20-31	24	17	18	7	8
Carolina, W	86	27-66	.409	.429		6-19	.316	26-34	.765	14-27-41	15	16	8	9	5
at Virginia Tech	78	28-69	.406	.424	.389	5-19	.263	17-17	1.000	13-29-42	25	12	11	3	5
Carolina, W	79	28-53	.528		.500	6-12	.500	17-25	.680	12-25-37	19	14	11	4	5
Duke Carolina W	<u>71</u> 79	22-50	.440	.560	.320	8-21	.381	19-27	.704	6-16-22	22	12	<u>11</u> 9	<u>3</u> 4	<u>9</u> 5
Carolina, W vs. Virginia Tech (ACC)	79 76	29-65 30-67	.446 .448	.500	.361 .405	6-19 8-19	.316 .421	15-21 8-11	.714 .727	19-25-44 12-21-33	14 20	16 15	9 7	4	<u>4</u>
Carolina, L	70	22-59	.373		.471	4-15	.267	22-29	.759	16-19-35	17	12	7	4	11
vs. Florida State (ACC)	73	28-57	.491	.364		8-20	.400	9-15	.600	14-24-38	19	14	14	6	3
Carolina, W	101	38-84	.452	.500	.405	5-14	.357	20-24	.833	20-39-59	13	17	12	8	11
vs. Radford (NCAA)	58	22-80	.275		.167	5-17	.294	9-14	.643	20-28-48	17	9	18	6	9
Carolina, W	84	32-59	.542			6-13	.462	14-18	.778	11-21-32	9	13	10	5	11
vs. LSU (NCAA) Carolina, W	70	29-64	.453	.400 .594	.500	9-22	.409 .579	3-6 15.27	.500	16-17-33	16 17	12 23	<u>15</u> 9	4	5
vs. Gonzaga (NCAA)	98 77	36-68 27-58	.529 .466	.485	.472 .440	11-19 7-23	.304	15-27 16-23	.556 .696	11-31-42 4-27-31	17 19	23 10	9 12	4 5	8 <u>5</u>
Carolina, W	72	26-51	.510		.619	5-14	.357	15-16	.938	6-21-27	19	13	12	2	9
vs. Oklahoma (NCAA)	60	24-54	.444	.364		2-19	.105	10-16	.625	12-19-31	20	9	16	0	6
Carolina, W	83	25-62	.403	.485	.310	11-22	.500	22-37	.595	14-34-48	20	16	12	6	6
vs. Villanova (NCAA)	69	26-79	.329	.390		5-27	.185	12-16	.650	22-31-53	26	8	12	3	7
Carolina, W	89	28-61	.459		.370	5-12	.417	28-40	.700	11-24-35	22	13	7	0	9
Michigan State (NCAA)	72	22-55	.400	.444	.357	7-23	.304	21-29	.724	13-29-42	28	13	21	5	1

Low



Carolina



2008-09 HIGHS & LOWS

High


TEAM

Field Cools		
Field Goals	48 at Chaminade	22 vs. Florida State (March 14)
Field Goal Attempts	84 vs. Radford	51 vs. Oklahoma
FG Percentage	.608 at Chaminade (48x79)	.351 at Wake Forest (26x74)
FG Percentage in a Half	.692, 2nd at Chaminade (27x39)	.282, 2nd at Wake Forest (11x39)
3-Point Field Goals	16 vs. Maryland (Feb. 3)	4 on five occasions
3-Point Attempts	27 vs. UNC Asheville, vs. Valparaiso	11 vs. Oral Roberts
3-Point Percentage	.640 (16x25) vs. Maryland (Feb. 3)	.261 at Wake Forest (6x23)
Free Throws Made	31 at Wake Forest	7 at Miami (Feb. 15)
Free Throw Attempts	38 at Wake Forest	8 at Miami (Feb. 15)
FT Pct. (min. 10 att.)	.938 (15x16) vs. Oklahoma	.529 at Chaminade (9x17)
Offensive Rebounds	28 vs. Boston College	6 vs. Oklahoma
Defensive Rebounds	42 vs. Oregon	18 vs. Valparaiso
Total Rebounds	59 vs. Radford	27 vs. Oklahoma
Rebound Margin	+25 vs. Oregon (58-33)	-7 vs. Oral Roberts (36-43)
Assists	30 vs. UNC Asheville	5 at Maryland (Feb. 21)
Turnovers	21 at Florida State	7 at Chaminade, vs. Florida State (March 14)
Blocked Shots	11 vs. Evansville	1 at Maryland (Feb. 21), Georgia Tech
Steals	17 vs. UNC Asheville	3 at Virginia (Jan. 15)
Points	116 vs. UNC Asheville	69 at Miami (Feb. 15)
Points in a Half	67 in 2nd half vs. Chaminade	29 in 1st half at Miami (Feb. 15)
Scoring Margin	+68 vs. UNC Asheville (116-48)	-7 vs. Boston College (78-85)
Opponents	High	Low
Field Goals	36 by Maryland (Feb. 3)	18 by UNC Asheville
	36 by Maryland (Feb. 3) 82 at Virginia	18 by UNC Asheville 45 by Kentucky
Field Goal Attempts		
Field Goals Field Goal Attempts FG Percentage FG Percentage in a Half	82 at Virginia	45 by Kentucky
Field Goal Attempts FG Percentage FG Percentage in a Half	82 at Virginia .541 (33x61), NC State (Feb. 18)	45 by Kentucky .265 by UNC Asheville (18x68)
Field Goal Attempts FG Percentage	82 at Virginia .541 (33x61), NC State (Feb. 18) .667 (16x24) 2nd half by Florida State (March 14)	45 by Kentucky .265 by UNC Asheville (18x68) .167 (7x42), 2nd half by Radford
Field Goal Attempts FG Percentage FG Percentage in a Half 3-Point Field Goals 3-Point Attempts	82 at Virginia .541 (33x61), NC State (Feb. 18) .667 (16x24) 2nd half by Florida State (March 14) 15 by Notre Dame	45 by Kentucky .265 by UNC Asheville (18x68) .167 (7x42), 2nd half by Radford 1 by Nevada
Field Goal Attempts FG Percentage FG Percentage in a Half 3-Point Field Goals 3-Point Attempts 3-Point Percentage	82 at Virginia .541 (33x61), NC State (Feb. 18) .667 (16x24) 2nd half by Florida State (March 14) 15 by Notre Dame 36 by Notre Dame	45 by Kentucky .265 by UNC Asheville (18x68) .167 (7x42), 2nd half by Radford 1 by Nevada 10 by Evansville, Nevada, Maryland (Feb. 3)
Field Goal Attempts FG Percentage FG Percentage in a Half 3-Point Field Goals 3-Point Attempts 3-Point Percentage Free Throws Made	82 at Virginia .541 (33x61), NC State (Feb. 18) .667 (16x24) 2nd half by Florida State (March 14) 15 by Notre Dame 36 by Notre Dame .550 (11x20) by NC State (Feb. 18)	45 by Kentucky .265 by UNC Asheville (18x68) .167 (7x42), 2nd half by Radford 1 by Nevada 10 by Evansville, Nevada, Maryland (Feb. 3) .100 by Nevada (1x10)
Field Goal Attempts FG Percentage FG Percentage in a Half 3-Point Field Goals 3-Point Attempts 3-Point Percentage Free Throws Made Free Throw Attempts	82 at Virginia .541 (33x61), NC State (Feb. 18) .667 (16x24) 2nd half by Florida State (March 14) 15 by Notre Dame 36 by Notre Dame .550 (11x20) by NC State (Feb. 18) 28 at Wake Forest	45 by Kentucky .265 by UNC Asheville (18x68) .167 (7x42), 2nd half by Radford 1 by Nevada 10 by Evansville, Nevada, Maryland (Feb. 3) .100 by Nevada (1x10) 2 at Miami (Feb. 15)
Field Goal Attempts FG Percentage FG Percentage in a Half 3-Point Field Goals 3-Point Attempts 3-Point Percentage Free Throws Made Free Throw Attempts FT Pct. (min. 10 att.)	82 at Virginia .541 (33x61), NC State (Feb. 18) .667 (16x24) 2nd half by Florida State (March 14) 15 by Notre Dame .550 (11x20) by NC State (Feb. 18) 28 at Wake Forest 39 at Wake Forest	45 by Kentucky .265 by UNC Asheville (18x68) .167 (7x42), 2nd half by Radford 1 by Nevada 10 by Evansville, Nevada, Maryland (Feb. 3) .100 by Nevada (1x10) 2 at Miami (Feb. 15) 2 at Miami (Feb. 15)
Field Goal Attempts FG Percentage FG Percentage in a Half 3-Point Field Goals 3-Point Attempts 3-Point Percentage Free Throws Made Free Throw Attempts FT Pct. (min. 10 att.) Offensive Rebounds	82 at Virginia .541 (33x61), NC State (Feb. 18) .667 (16x24) 2nd half by Florida State (March 14) 15 by Notre Dame 36 by Notre Dame .550 (11x20) by NC State (Feb. 18) 28 at Wake Forest 39 at Wake Forest 1.000 at Virginia Tech (17x17)	45 by Kentucky .265 by UNC Asheville (18x68) .167 (7x42), 2nd half by Radford 1 by Nevada 10 by Evansville, Nevada, Maryland (Feb. 3) .100 by Nevada (1x10) 2 at Miami (Feb. 15) 2 at Miami (Feb. 15) .300 by Georgia Tech (3x10)
Field Goal Attempts FG Percentage FG Percentage in a Half 3-Point Field Goals 3-Point Attempts 3-Point Percentage Free Throws Made Free Throw Attempts	82 at Virginia .541 (33x61), NC State (Feb. 18) .667 (16x24) 2nd half by Florida State (March 14) 15 by Notre Dame 36 by Notre Dame .550 (11x20) by NC State (Feb. 18) 28 at Wake Forest 39 at Wake Forest 1.000 at Virginia Tech (17x17) 24 at Virginia (Jan. 15)	45 by Kentucky .265 by UNC Asheville (18x68) .167 (7x42), 2nd half by Radford 1 by Nevada 10 by Evansville, Nevada, Maryland (Feb. 3) .100 by Nevada (1x10) 2 at Miami (Feb. 15) 2 at Miami (Feb. 15) .300 by Georgia Tech (3x10) 4 by Gonzaga
Field Goal Attempts FG Percentage FG Percentage in a Half 3-Point Field Goals 3-Point Attempts 3-Point Percentage Free Throws Made Free Throw Attempts FT Pct. (min. 10 att.) Offensive Rebounds Defensive Rebounds Total Rebounds	82 at Virginia .541 (33x61), NC State (Feb. 18) .667 (16x24) 2nd half by Florida State (March 14) 15 by Notre Dame 36 by Notre Dame .550 (11x20) by NC State (Feb. 18) 28 at Wake Forest 39 at Wake Forest 1.000 at Virginia Tech (17x17) 24 at Virginia (Jan. 15) 31 by Villanova	45 by Kentucky .265 by UNC Asheville (18x68) .167 (7x42), 2nd half by Radford 1 by Nevada 10 by Evansville, Nevada, Maryland (Feb. 3) .100 by Nevada (1x10) 2 at Miami (Feb. 15) 2 at Miami (Feb. 15) .300 by Georgia Tech (3x10) 4 by Gonzaga 15 by Valparaiso
Field Goal Attempts FG Percentage FG Percentage in a Half 3-Point Field Goals 3-Point Attempts 3-Point Percentage Free Throws Made Free Throw Attempts FT Pct. (min. 10 att.) Offensive Rebounds Defensive Rebounds	82 at Virginia .541 (33x61), NC State (Feb. 18) .667 (16x24) 2nd half by Florida State (March 14) 15 by Notre Dame 36 by Notre Dame .550 (11x20) by NC State (Feb. 18) 28 at Wake Forest 39 at Wake Forest 1.000 at Virginia Tech (17x17) 24 at Virginia (Jan. 15) 31 by Villanova	45 by Kentucky .265 by UNC Asheville (18x68) .167 (7x42), 2nd half by Radford 1 by Nevada 10 by Evansville, Nevada, Maryland (Feb. 3) .100 by Nevada (1x10) 2 at Miami (Feb. 15) 2 at Miami (Feb. 15) .300 by Georgia Tech (3x10) 4 by Gonzaga 15 by Valparaiso 22 by Duke (March 8)
Field Goal Attempts FG Percentage FG Percentage in a Half 3-Point Field Goals 3-Point Attempts 3-Point Percentage Free Throws Made Free Throw Attempts FT Pct. (min. 10 att.) Offensive Rebounds Defensive Rebounds Total Rebounds Assists	82 at Virginia .541 (33x61), NC State (Feb. 18) .667 (16x24) 2nd half by Florida State (March 14) 15 by Notre Dame 36 by Notre Dame .550 (11x20) by NC State (Feb. 18) 28 at Wake Forest 39 at Wake Forest 1.000 at Virginia Tech (17x17) 24 at Virginia (Jan. 15) 31 by Villanova 53 by Villanova 22 by Maryland (Feb. 3)	45 by Kentucky .265 by UNC Asheville (18x68) .167 (7x42), 2nd half by Radford 1 by Nevada 10 by Evansville, Nevada, Maryland (Feb. 3) .100 by Nevada (1x10) 2 at Miami (Feb. 15) 2 at Miami (Feb. 15) .300 by Georgia Tech (3x10) 4 by Gonzaga 15 by Valparaiso 22 by Duke (March 8) 8 by UNC Asheville, Villanova
Field Goal Attempts FG Percentage FG Percentage in a Half 3-Point Field Goals 3-Point Attempts 3-Point Percentage Free Throws Made Free Throw Attempts FT Pct. (min. 10 att.) Offensive Rebounds Defensive Rebounds Total Rebounds Assists Turnovers	82 at Virginia .541 (33x61), NC State (Feb. 18) .667 (16x24) 2nd half by Florida State (March 14) 15 by Notre Dame 36 by Notre Dame .550 (11x20) by NC State (Feb. 18) 28 at Wake Forest 39 at Wake Forest 1.000 at Virginia Tech (17x17) 24 at Virginia (Jan. 15) 31 by Villanova 53 by Villanova 22 by Maryland (Feb. 3) 28 by Kentucky	45 by Kentucky .265 by UNC Asheville (18x68) .167 (7x42), 2nd half by Radford 1 by Nevada 10 by Evansville, Nevada, Maryland (Feb. 3) .100 by Nevada (1x10) 2 at Miami (Feb. 15) 2 at Miami (Feb. 15) .300 by Georgia Tech (3x10) 4 by Gonzaga 15 by Valparaiso 22 by Duke (March 8) 8 by UNC Asheville, Villanova 7 by Virginia Tech (March 13)
Field Goal Attempts FG Percentage FG Percentage in a Half 3-Point Field Goals 3-Point Attempts 3-Point Percentage Free Throws Made Free Throw Attempts FT Pct. (min. 10 att.) Offensive Rebounds Defensive Rebounds Total Rebounds Assists Turnovers Blocked Shots	82 at Virginia .541 (33x61), NC State (Feb. 18) .667 (16x24) 2nd half by Florida State (March 14) 15 by Notre Dame 36 by Notre Dame .550 (11x20) by NC State (Feb. 18) 28 at Wake Forest 39 at Wake Forest 1.000 at Virginia Tech (17x17) 24 at Virginia (Jan. 15) 31 by Villanova 53 by Villanova 22 by Maryland (Feb. 3) 28 by Kentucky 10 by Kentucky, at Maryland (Feb. 21)	45 by Kentucky .265 by UNC Asheville (18x68) .167 (7x42), 2nd half by Radford 1 by Nevada 10 by Evansville, Nevada, Maryland (Feb. 3) .100 by Nevada (1x10) 2 at Miami (Feb. 15) 2 at Miami (Feb. 15) .300 by Georgia Tech (3x10) 4 by Gonzaga 15 by Valparaiso 22 by Duke (March 8) 8 by UNC Asheville, Villanova 7 by Virginia Tech (March 13) 0 by Oklahoma
Field Goal Attempts FG Percentage FG Percentage in a Half 3-Point Field Goals 3-Point Field Goals 3-Point Attempts 3-Point Percentage Free Throws Made Free Throw Attempts FT Pct. (min. 10 att.) Offensive Rebounds Defensive Rebounds Total Rebounds Assists Turnovers Blocked Shots Steals	82 at Virginia .541 (33x61), NC State (Feb. 18) .667 (16x24) 2nd half by Florida State (March 14) 15 by Notre Dame 36 by Notre Dame .550 (11x20) by NC State (Feb. 18) 28 at Wake Forest 39 at Wake Forest 1.000 at Virginia Tech (17x17) 24 at Virginia (Jan. 15) 31 by Villanova 53 by Villanova 22 by Maryland (Feb. 3) 28 by Kentucky 10 by Kentucky, at Maryland (Feb. 21) 14 by Oregon	45 by Kentucky .265 by UNC Asheville (18x68) .167 (7x42), 2nd half by Radford 1 by Nevada 10 by Evansville, Nevada, Maryland (Feb. 3) .100 by Nevada (1x10) 2 at Miami (Feb. 15) 2 at Miami (Feb. 15) .300 by Georgia Tech (3x10) 4 by Gonzaga 15 by Valparaiso 22 by Duke (March 8) 8 by UNC Asheville, Villanova 7 by Virginia Tech (March 13) 0 by Oklahoma 2 by Chaminade NC State (Feb. 18)

INDIVIDUALS

	INDIVIDUALS	
Category	High	Low
Points	34 by Tyler Hansbrough vs. Notre Dame	39 by Kyle McAlarney, Notre Dame
	34 by Wayne Ellington vs. Maryland	
Field Goals	13 by Hansbrough vs. Notre Dame	13 by Jack McClinton at Miami (Feb. 15)
		13 by Greivis Vasquez at Maryland (Feb. 21)
Field Goal Attempts	20 by Ty Lawson at Maryland (Feb. 21)	26 by Kyle McAlarney, Notre Dame
		26 by Robert Jarvis, Oral Roberts
Field Goal Percentage (min. 10 att.)	.833 (10x12) by Deon Thompson vs. Oral Roberts	.750 (12x15) by Blake Griffin, Oklahoma
3-Point Field Goals	7 by Ellington vs. Miami (Jan. 17)	10 by Kyle McAlarney, Notre Dame
	7 by Ellington vs. Maryland	
3-Field Goal Attempts	11 by Ellington vs. Miami (Jan. 17)	18 by Kyle McAlarney, Notre Dame
3-Point Field Goal Pct (min. 3 made)	1.000 by Lawson (3x3) at Virginia (Jan. 15)	1.000 (4x4) by Javier Gonzalez, NC State (Feb. 18)
Free Throws Made	15 by Hansbrough at Virginia (Jan. 15)	13 by Jeff Teague, Wake Forest
		13 by Toney Douglas at Florida State
Free Throw Attempts	17 by Hansbrough at Virginia (Jan. 15)	15 by Jeff Teague, Wake Forest
Free Throw Percentage (min. 5 made)	1.000 by Hansbrough vs. Michigan State (13x13)	1.000 (10x10) by Malcolm Delaney at Virginia Tech
Offensive Rebounds	7 by Thompson vs. Kentucky	7 by Mike Scott, at Virginia (Jan. 15)
	7 by Ellington vs. Maryland	7 by Joey Lynch-Flour, Radford
		7 by Dante Cunningham, Villanova
Defensive Rebounds	11 by Hansbrough vs. Virginia (Feb. 7)	11 by Austin Daye, Gonzaga
Total Rebounds	15 by Hansbrough at Virginia Tech	16 by Blake Griffin, Oklahoma
Assists	11 by Lawson vs. Notre Dame, Georgia Tech	10 by Greivis Vasquez at Maryland (Feb. 21)
		10 by Malcolm Delaney, Virginia Tech (March 13)
Turnovers	6 by Danny Green at Florida State	7 by Darrell Birton, Chaminade
		7 by Greivis Vasquez at Maryland (Feb. 21)
Blocked Shots	6 by Ed Davis at Virginia Tech	5 by Jerai Grant, Clemson
		5 by Jimmy Graham, at Miami (Feb. 15)
Steals	8 by Lawson vs. Michigan State (April 6)	7 by Rakim Sanders, Boston College
Minutes Played	41 by Lawson at Maryland (Feb. 21)	44 by Greivis Vasquez at Maryland (Feb. 21)

CAROLINA FAST FACTS



ACC CHAMPIONSHIPS

The Tar Heels went 13-3 in ACC play in 2009, winning their 27th regular-season Atlantic Coast Conference championship. UNC has won 17 regular-season championships outright, shared 10 others and won 17 ACC Tournament titles. Carolina's 27 regular-season titles are nine more than Duke and four more than the other 10 ACC teams combined.

ACC 50

The Tar Heels placed 12 on the ACC 50th Anniversary Team, more than any other school. Carolina's honorees included Lennie Rosenbluth, Billy Cunningham, Larry Miller, Charles Scott, Bobby Jones, Walter Davis, Phil Ford, James Worthy, Sam Perkins, Michael Jordan, Brad Daugherty and Antawn Jamison.


ACC PLAYERS OF THE YEAR

Twelve Tar Heels have been named ACC Player of the Year, including Larry Miller, who won the award in 1967 and 1968. Other Tar Heel recipients include Lennie Rosenbluth (1957), Pete Brennan (1958), Lee Shaffer (1960), Billy Cunningham (1965), Mitch Kupchak (1976), Phil Ford (1978), Michael Jordan (1984), Antawn Jamison (1998), Joseph Forte (2001), Tyler Hansbrough (2008) and Ty Lawson (2009).

When Hansbrough and Lawson started against LSU in the second round of the 2009 NCAA Tournament, it marked the first time in ACC history that two active ACC Players of the Year were on the court at the same time.

ALL-AMERICAS

Forty-nine Tar Heels have earned All-Ameri-



ca honors, including 34 first-team honorees. The most recent first-team selections are Tyler Hansbrough in 2005-06, 2006-07, 2007-08 and 2008-09, and Ty Lawson in 2008-09. Hansbrough is the first player in ACC history to earn first-team All-America honors in each of his four seasons.

Jack Cobb (1924-26), Phil Ford (1976-78), Mike O'Koren (1978-80) and Sam Perkins (1982-84) earned first-team All-America honors on three occasions. Hansbrough, Ford, O'Koren, Perkins, NC State's David Thompson and Virginia's Ralph Sampson are the only players in ACC history to earn first-team All-America honors at least three times.

Sixteen Tar Heels have earned consensus first-team All-America honors a total of 25 times, which is second in NCAA history. They include Cartwright Carmichael (1923 and 1924), Jack Cobb (1924, 1925 and 1926), George Glamack (1940 and 1941), Lennie Rosenbluth (1957), Larry Miller (1968), Robert McAdoo (1972), Ford (1977 and 1978), James Worthy (1982), Michael Jordan (1983 and 1984), Perkins (1983 and 1984), Kenny Smith (1987), J.R. Reid (1988), Jerry Stackhouse (1995), Antawn Jamison (1998), Joseph Forte (2001) and Tyler Hansbrough (2007, 2008 and 2009).

Hansbrough became the 14th player since 1945 to earn consensus first-team All-America honors three times. He was the first since Georgetown's Patrick Ewing and Oklahoma's Wayman Tisdale in 1985.

ALL-ACC

Carolina has placed 69 players on the All-ACC first team, the most in league history. Duke is second with 56. Tyler Hansbrough was a unanimous selection in 2005-06, 2006-07,

2007-08 and 2008-09. He is the only player to earn first-team All-ACC honors four times. Point guard Ty Lawson was also a first-team selection in 2008-09 and was the ACC Player of the Year, the first point guard to win the award since Carolina's Phil Ford in 1978.

Last year marked the 22nd season in which two Tar Heels made first-team All-ACC. Duke is second with 15 seasons with multiple selections. The rest of the ACC has combined to accomplish that just 21 times.

In addition to Hansbrough, six Tar Heels earned first-team honors three times – Lennie Rosenbluth (1956-58), York Larese (1959-61), Billy Cunningham (1963-65), Charles Scott (1968-70), Phil Ford (1976-78), Sam Perkins (1982-84) and Antawn Jamison (1996-98).

DRAFT DAY

Carolina has had 96 players selected in the NBA Draft, including 39 players taken in the first round. The Tar Heels have had 20 players drafted in the first round in the last 21 years, including Tyler Hansbrough, Ty Lawson and Wayne Ellington in 2009.

Carolina has had more first round draft picks – 28 – since 1980 than any school in the country

In 2005, Marvin Williams (2nd), Raymond Felton (5th), Sean May (13th) and Rashad Mc-Cants (14th) made UNC the first school to have four players taken in the NBA Draft Lottery.

UNC's James Worthy and Brad Daugherty were selected No. 1 overall in the draft. The Los Angeles Lakers selected Worthy in 1982; the Cleveland Cavaliers took Daugherty No. 1 in 1986.

Michael Jordan was the third player selected in the 1984 Draft behind Hakeem Olajuwon (Houston) and Sam Bowie (Portland).

FINAL FOUR

Carolina has played in 18 Final Fours, more than any school in the nation. The Tar Heels played in the Final Four in 1946, 1957, 1967, 1968, 1969, 1972, 1977, 1981, 1982, 1991, 1993, 1995, 1997, 1998, 2000, 2005, 2008 and 2009. The Tar Heels won the NCAA title in 1957, 1982, 1993, 2005 and 2009.

Carolina is the only school to play in the Final Four in each of the last seven decades.

Rusty Clark (1967-69), Bill Bunting (1967-69) and Ed Cota (1997-98, 2000) started in three different Final Fours. Carolina holds the NCAA record for most players who have played in a Final Four with 155.

FINAL FOUR MVPS

Wayne Ellington scored 19 points, 17 in the decisive opening half, to lead UNC past Michigan State and earn Most Outstanding Player honors at the 2009 Final Four. Ellington is the fourth Tar Heel to win the award, along with





James Worthy in 1982 (28 points vs. Georgetown), Donald Williams in 1993 (25 points in semifinals vs. Kansas and 25 points vs. Michigan in championship) and Sean May in 2005 (26 points and 10 rebounds vs. Illinois in championship). Ellington set the Final Four record for highest three-point percentage in the Final Four. Ellington made 8 of 10 three-pointers (.800) and broke Donald Williams' record (10 of 14, .714) set in 1993.

500 ACC WINS

The Tar Heels have won 575 regular-season ACC games, more than any other school in league history. Duke is second with 520. Maryland (405) and NC State (397) are the only other ACC schools with at least 350 ACC wins.

FRESHMEN

Ed Davis was an ACC All-Freshman Team selection in 2008-09. He is the 14th Tar Heel named to the ACC All-Freshman Team since its inception in 1992-93. Davis joins a list that includes Ty Lawson and Brandan Wright (2007), Tyler Hansbrough (2006), Marvin Williams (2005), Raymond Felton (2003), Rashad McCants (2003), Jawad Williams (2002), Joseph Forte (2000), Kris Lang (1999), Ed Cota (1997), Antawn Jamison (1996), Jerry Stackhouse (1994) and Rasheed Wallace (1994) as All-ACC Freshman selections.

Eight Carolina players have been named ACC Rookie of the Year, including Sam Perkins (1981), Michael Jordan (1982), J.R. Reid (1987), Ed Cota (1997), Joseph Forte (2000), Marvin Williams (2005), Tyler Hansbrough (2006) and Brandan Wright (2007).

Twenty-six Tar Heels have started their first game, the most recent being Tyler Zeller against Penn on Nov. 15, 2008.

HALL OF FAMERS

Nine Tar Heel coaches and

players are members of the Naismith Basketball Hall of Fame, including 2009 inductee Michael Jordan and Carolina head coach Roy Williams, who was inducted in 2007. Larry Brown, Ben Carnevale (coach), Billy Cunningham (player/coach), Jordan, Robert McAdoo, Frank McGuire (coach), Dean Smith (coach), Williams (coach) and James Worthy are Carolina's Hall of Famers.

NATIONAL PLAYERS OF THE YEAR

Eleven Tar Heels have won National Player of the Year honors, including consensus winners Phil Ford (1978), Michael Jordan (1984), Antawn Jamison (1998) and Tyler Hansbrough (2008). Other winners include Jack Cobb

(1926), George Glamack (1940 and 1941), Lennie Rosenbluth (1957), James Worthy (1982), Kenny Smith (1987), Jerry Stackhouse (1995) and Sean May (2005). Jordan, named by eight organizations as a junior, also was the Sporting News' pick as a sophomore in 1983.

Associated Press (since 1961) – Jordan (1984), Jamison (1998), Hansbrough (2008)

Wooden Award (since 1977) – Ford (1978), Jordan (1984), Jamison (1998), Hansbrough (2008)

Naismith Award (since 1969) – Jordan (1984), Jamison (1998), Hansbrough (2008)

NABC (since 1975) – Ford (1978), Jordan (1984), Jamison (1998), Hansbrough (2008)

USBWA (since 1959) – Ford (1978), Jordan (1984), Jamison (1998), Hansbrough (2008)

NBA CHAMPIONS

Mitch Kupchak has won nine NBA championship rings and Michael Jordan has won six. They are among 13 former Tar Heels who have gone on to win NBA championship rings as players. Those 13 players have accounted for 29 rings.

NBA 50

In the late 1990s, the NBA selected its All-Time 50 Greatest Players. Former Tar Heels Billy Cunningham, Michael Jordan and James Worthy were named to the team. Carolina, Houston and LSU were the only schools to have three players on the team.

NCAA TOURNAMENT


Carolina has won 102 games in the NCAA Tournament, more than any other school in the history of the

event. The Tar Heels are second in appearances with 41 and in games played with 141, which is one fewer than Kentucky. The Tar Heels established an all-time record with 27 consecutive trips to the Tournament from 1975-2001. UNC has the third-best win percentage (.723) in Tournament history.

NO. 1

Carolina has been ranked No. 1 in the nation in the Associated Press poll in 18 different seasons since the AP began its rankings in 1948-49. Those seasons include 1957, 1958, 1959, 1978, 1982, 1983, 1984, 1986, 1987, 1988, 1993, 1994, 1995, 1998, 2001, 2007, 2008 and 2009.

The Tar Heels have been No. 1 on 105 occa-



sions. Carolina is second in weeks ranked No. 1 in the country behind UCLA (128).

Carolina has been ranked in the Top 10 in 591 polls. That is the second-highest figure in NCAA basketball history. Carolina has appeared in the AP poll 761 times, more than any other school in history. Duke is second in ACC history, having been ranked 621 times.

Carolina is the only school in the country with 12 wins over the No. 1 ranked team in the AP poll, including most recently a victory at Duke in 2006.

NO. 1 VS. NO. 2

Carolina has played in seven games involving the top two ranked teams in the country in the Associated Press poll and the Tar Heels are 7-0 in those games (4-0 as No. 1 and 3-0 as No. 2).

A list of those games:

March 23, 1957 – No. 1 UNC 54, No. 2 Kansas 53 Dec. 26, 1981 – No. 1 UNC 82, No. 2 Kentucky 69 Jan. 9, 1982 – No. 1 UNC 65, No. 2 Virginia 60 Feb. 4, 1986 – No. 1 UNC 78, No. 2 Ga. Tech 77 Feb. 3, 1994 – No. 2 UNC 89, No. 1 Duke 78 Feb. 5, 1998 – No. 2 UNC 97, No. 1 Duke 73 Apr. 4, 2005 – No. 2 UNC 75, No. 1 Illinois 70

1,000-POINT SCORERS

Carolina has had 62 players score 1,000 points. That figure is the highest in the nation. Tar Heels Tyler Hansbrough (2,872), Phil Ford (2,290), Sam Perkins (2,145), Lennie Rosenbluth (2,045), Al Wood (2,015) and Charles Scott (2,007) each netted at least 2,000 points.


WINS

The Tar Heels have won 1,984 basketball games, the second-most in NCAA history. Kentucky is first with 1,988 wins, four more than the Tar Heels. Carolina, Kentucky and Kansas are the only programs in the country with at least 1,900 wins. Carolina is also second in NCAA history in winning percentage at .738.





CAROLINA BASKETBALL TIMELINE



Two-time All-America George "The Blind Bomber" Glamack once scored 45 points in a game and led Carolina to its first NCAA Tournament appearance in 1941.

Jan. 27, 1911: Carolina defeats Virginia Christian, 42-21, in first game.

Feb. 20, 1915: Lynchburg YMCA wins 63-20, the most lopsided loss in UNC history (43 points).

Feb. 28, 1922: Cartwright Carmichael and Monk McDonald lead UNC to a 40-26 win over Mercer for Southern Conference (SoCon) Tournament title.

March 4, 1924: 26-16 win over Alabama wins SoCon title and caps 26-0 season. Helms Foundation later selects Carolina as national champions.

Feb. 18, 1926: A 17-8 loss to NC State marks the fewest points in UNC history, but two weeks later, Carolina beats Mississippi State to win the SoCon Tournament.

Feb. 10, 1941: Two-time All-America **George Glamack** scores a record 45 points in 76-53 win over Clemson. Later that year, UNC loses to Pittsburgh and Dartmouth in first-ever NCAA Tournament appearance.

March 21, 1946: 57-49 win over NYU in Madison Square Garden is Carolina's first in the NCAA Tournament. Five days later, Oklahoma A&M beats UNC, 43-40, in NCAA championship game. **John "Hook" Dillon** scores 16 for Tar Heels in title game, but Bob Kurland leads A&M with 23.

Dec. 3, 1951: 100-57 win over Furman marks the first of 169 games in which Carolina scores 100 or more points. The Tar Heels are 151-18 in those games.

Feb. 29, 1952: Duke's Dick Groat scores 48, Bernie Jernicki grabs 31 rebounds in 94-64 Blue Devil win.

Dec. 1, 1952: Frank McGuire Era begins with 70-50 win over The Citadel. McGuire would post a 164-58 record in nine seasons.

Dec. 12, 1953: 82-56 win over South Carolina is UNC's first ACC game and win.

Feb. 8, 1954: Virginia's Buzz Wilkinson scores 48 in 83-69 Wahoo win, most points ever vs. UNC in an ACC game.

March 4, 1954: UNC loses first-ever ACC Tournament game, 52-51, to eventual champion NC State.

Dec. 14, 1955: Lennie Rosenbluth scores 29 as 16th-ranked Carolina beats fifth-ranked Alabama, 99-77, in UNC's first game as ranked team in AP poll.

Jan. 14, 1956: Rosenbluth ties UNC record with 45 points in a 103-99 win at Clemson. The Bronx native goes 15 for 23 from the floor and 15 for 24 from the line.

Feb. 24, 1956: Rosenbluth has 31 points and 14 boards in 73-65 win over Duke that clinches UNC's first-ever ACC regular-season title. Tar Heels, 11-3 in ACC, get first ACC Tournament win (over Virginia in quarterfinal), but are upset by No. 20 Wake Forest in semifinals.

Dec. 4, 1956: Rosenbluth sets UNC scoring record with 47 in season-opening win over Furman. Rosenbluth makes 20 of 37 shots from the floor and adds 17 rebounds.

Dec. 29, 1956: Carolina beats Wake Forest, 63-55, to win Dixie Classic for first time, one of four UNC wins that year over the Deacons (by a combined 18 points).

Jan. 30, 1957: Tar Heels beat Western Carolina, 77-59, in UNC's first-ever game as No. 1 ranked team in the nation (poll released Jan. 22).

Feb. 5-9, 1957: Rosenbluth scores eight of UNC's extra-session points in double-overtime win at Maryland followed by a 75-73 win over Duke as **Tommy Kearns** hits two free throws in the final minute to keep their unbeaten streak alive.

March 1, 1957: Rosenbluth scores 40 at Duke to cap perfect 14-0 ACC record. Rosenbluth, the National Player of the Year, sets UNC record averaging 28.0 points for the season.

March 7-9, 1957: Carolina wins first ACC Tournament title with wins over Clemson, Wake Forest and South Carolina. Rosenbluth has 45 in

	NCA	A DIVISIO	N I LEAD	ERS IN AL	L-TIME WI	NS	
		(enteri	ng the 2	009-10 sea	son)		
No.	School	Season	Yrs.	Won	Ĺost	Tied	Pct.
1.	Kentucky	1903	106	1,988	635	1	75.8
2.	North Carolina	1911	99	1,984	703	0	73.8
3.	Kansas	1899	111	1,970	793	0	71.3
4.	Duke	1906	104	1,876	817	0	69.7
5.	Syracuse	1901	108	1,753	806	0	68.5
6.	Temple	1895	113	1,711	960	0	64.1
7.	St. John's (NY)	1908	102	1,686	868	0	66.0
8.	UCLA	1920	90	1,672	726	0	69.7
9.	Penn	1897	109	1,658	949	2	63.6
10.	Notre Dame	1898	104	1,651	908	1	64.5

NCAA DIVISION I LEADERS IN ALL-TIME WINNING PERCENTAGE (entering the 2009-10 season) No. School Season Yrs. Won Lost Tied Pct. Kentucky 1903 106 1,988 635 75.8 North Carolina 1911 1.984 703 0 73.8 99 Kansas 1899 111 1,970 793 0 71.3 UNLV 1959 51 1.058 429 UCLA 90 69.7 1920 1,672 726 0 1906 104 Duke 1.876 817 69.7 Syracuse 1901 108 1,753 806 0 68.5

1,602

1,686

1,587

780

868

831

0

67.3

66.0

65.6

90

102

r

1915

1908

1912

Western Ky

Louisville

(source: NCAA)

St. John's (NY)





CAROI	_INA'S	FINAL	
NATIONAL	POLL	RANKING	S

Vaan	Media Poll	Coaches Poll
Year	(Started 1949)	(Started 1951) 11th
1955-56	13th	
1956-57	1st	1st
1957-58	13th	12th
1958-59	9th	6th
1959-60	Not Ranked	14th
1960-61	5th	6th
1966-67	4th	3rd
1967-68	4th	4th
<u>1968-69</u>	4th	2nd
1970-71	13th	13th
1971-72	2nd	2nd
1972-73	11th	12th
1973-74	12th	8th
1974-75	9th	10th
1975-76	8th	6th
1976-77	5th	3rd
1977-78	16th	10th
1978-79	9th	3rd
1979-80	15th	15th
1980-81	6th	6th
1981-82	1st	1st
1982-83	8th	8th
1983-84	1st	1st
1984-85	7th	7th
1985-86	8th	8th
1986-87	2nd	3rd
1987-88	7th	8th
1988-89	5th	4th
1990-91	4th	4th
1991-92	18th	12th
1992-93	4th	1st
1993-94	1st	9th
1994-95	4th	3rd
1995-96	25th	24th
1996-97	4th	4th
1997-98	1st	3rd
1998-99	13th	18th
1999-00	Not Ranked	11th
2000-01	6th	10th
2000-01	18th	22nd
2003-04	2nd	1st
		14th
2005-06	10th	
2006-07	4th	tied 5th
2007-08	1st	3rd
2008-09	2nd	1st

first round over Tigers and hits three-point play to beat Deacs in semifinals. The 45 points stand today as the ACC Tournament single-game record.

March 22, 1957: Pete Brennan sends national semifinal vs. Michigan State into second overtime with four seconds left and UNC wins, 74-70 in triple overtime. Rosenbluth (31) and Bob Cunningham (19) lead the Tar Heels.

March 23, 1957: No. 1 Carolina beats No. 2 Kansas, 54-53, in another triple overtime classic. Kearns jumps center against 7-0 All-America center Wilt Chamberlain. Rosenbluth scores 20, but fouls out in regulation. UNC center Joe Quigg hits the winning free throws with six seconds left in the third OT and Carolina caps perfect 32-0 season as national champions.

Dec. 21, 1957: Jerry West leads eighthranked West Virginia to 75-64 win over No. 1 Carolina in the finals of the Kentucky Invitational, ending UNC's 37-game win streak.

Jan. 14, 1959: Third-ranked UNC beats No. 1 NC State, 72-68, the first of an NCAA record 12 wins over No. 1 ranked teams.

Dec. 29, 1959: York Larese sets ACC record in 75-53 win over Duke by making 21 free throw attempts.

Dec. 2, 1961: Bryan McSweeney and Jim Hudock each score 20 and Larry Brown has 12 points and eight rebounds as Carolina beats Virginia, 80-46, in **Dean Smith's** first game as head coach.


Dec. 17, 1962: Yogi Poteet scores 17 and Billy Cunningham grabs 17 rebounds in Dean Smith's first of 13 wins against Kentucky (against only three losses), a 68-66 victory in

Lexington.

Jan. 13, 1964: Cunningham scores 40 and has 28 rebounds in 97-88 win over Maryland, one of the Kangaroo Kid's 40 consecutive double-doubles.

Dec. 7, 1964: Bob Lewis and Cunningham score 23 and 22 points, respectively, and Carolina beats 11th-ranked Kentucky, 82-67, in Charlotte, Dean Smith's first win over a ranked opponent.

Dec. 4, 1965: UNC beats William and Mary, 82-68, in the first game



Jan. 13, 1964: Billy Cunningham has 40 points and 28 rebounds against Maryland, one of his 40 consecutive double-doubles.

played at Carmichael Auditorium.

Dec. 16, 1965: Lewis scores a UNC-record 49 points in 115-80 win over Florida State, a mark that stands today. Lewis goes 18 of 25 from the floor and 13 of 16 from the line and adds seven boards and five assists. He averages 27.4 points that year, second-best ever by a Tar Heel.

March 4, 1966: Mike Lewis hits a free throw to break a 20-all tie and give secondranked Duke a 21-20 win in the ACC semifinals. **John Yokley** and Duke's Steve Vacendak share game-scoring honors with six points. Only a combined 36 field goal attempts are taken in a classic delay game. The Blue Devils led 7-5 at halftime.

March 11, 1967: Carolina had won the ACC regular-season title for the first time under Dean Smith, then beat Duke for the third time, 82-73, to win Smith's first ACC Tournament crown. MVP **Larry Miller** had 32 points and Lewis added 26.

March 17, 1967: Fourth-ranked Carolina beats No. 5 Princeton for Dean Smith's first NCAA Tournament win. Lewis earns regional MVP honors as UNC beats Boston College the next day to advance to the Final Four, where they lose to Dayton in the national semifinal.

Feb. 21, 1968: Rusty Clark sets a UNC record with 30 rebounds in 83-60 win over Maryland.



March 23, 1957: Fans celebrate on Franklin Street in Chapel Hill after Carolina wins its first NCAA title.





March 2, 1968: Thirdranked UNC had already clinched its second straight ACC regular-season title, but loses in triple overtime at 10th-ranked Duke, 87-86. Miller plays all 55 minutes and has 15 points and 15 rebounds.

March 9, 1968: Miller (21 points) earns his second ACC Tournament MVP in a row as Carolina beats NC State, 87-50, still the largest margin in ACC championship game history.

March 15-16, 1968: Fourth-ranked Tar Heels beat No. 3 St. Bonaventure and No. 8 Davidson behind regional MVP Clark to advance to Final Four. Clark has 22 points and 17 rebounds in regional final. Tar Heels beat Ohio State in Final Four, but fall to Lew Alcindor and UCLA, 78-55, for national title in Los Angeles Sports Arena.

Feb. 26, 1969: Bill Bunting leads balanced effort with 14 points as Tar Heels beat South Carolina in Columbia to wrap up third straight ACC regular-season title.

March 8, 1969: Charles Scott scores 40 points, 29 in the second

half, as Carolina beats Duke, 85-74 in ACC title game. Duke leads by nine at the half, but Scott sets ACC championship game scoring record and wins MVP honors.

March 15, 1969: Scott hits the game-winning jumper at the buzzer to beat Lefty Driesell's Davidson Wildcats, 87-85, to win the NCAA East Regional and advance to a third consecutive Final Four. Carolina loses to Purdue behind Rick Mount's 36 points.

Jan. 17, 1970: Scott scores 43 in 91-90 loss to Wake Forest. Later that year, the ACC's leading scorer and co-Male Athlete of the Year scores 41 points in ACC Tournament loss to Virginia. Scott averages 27.1 points, the third-highest mark by a Tar Heel.

March 13, 1971: South Carolina beats UNC, 52-51, on a Tom Owens lay-up at the buzzer in the ACC championship game. Ow-

FOUR-YEAR STARTERS (since 1972-73)

,
Seasons
1974-77
1975-78
1977-80
1981-84
1983-86
1984-87
1986-89
1996-99
1999-2002
1999-2002
2006-09

FIRST-GAME STARTERS (since 1972-73)

The following Carolina players started their first game as freshmen:

their first game as fres	shmen:
Name	Season
Phil Ford	1974-75
Mike O'Koren	1976-77
James Worthy	1979-80
Michael Jordan	1981-82
Kenny Smith	1983-84
J.R. Reid	1986-87
Pete Chilcutt	1987-88
Rick Fox	1987-88
Vince Carter	1995-96
Antawn Jamison	1995-96
Ed Cota	1996-97
Brendan Haywood	1997-98
Jason Capel	1998-99
Kris Lang	1998-99
Joseph Forte	1999-00
Adam Boone	2000-01
Jawad Williams	2001-02
Raymond Felton	2002-03
Sean May	2002-03
Rashad McCants	2002-03
Quentin Thomas	2004-05
Bobby Frasor	2005-06
Marcus Ginyard	2005-06
Tyler Hansbrough	2005-06
Wayne Ellington	2006-07
Brandan Wright	2006-07
Tyler Zeller	2008-09

ens' basket followed a jump ball with just three seconds to play. **Lee Dedmon** shared MVP honors as a member of the second-place team.

March 27, 1971: Bill Chamberlain scores 34 points and has 10 rebounds as UNC beats Georgia Tech, 84-66, to win the NIT. The Tar Heels also beat Julius Erving and Massachusetts in the first round, Providence and Duke (in the semifinal), all in Madison Square Gar-

Jan. 29, 1972: A 92-72 win over Maryland is Carolina's 1,000th victory. The Terps won the rematch in overtime, but Carolina won the rubber match, 73-59, to win the ACC Tournament. MVP Robert McAdoo averaged 15 points in the Tournament and Dennis Wuycik scored 24 in the championship game.


March 18, 1972:
Second-ranked Carolina
beats No. 3 Penn, 73-59, to
advance to the Final Four.
Wuycik (18), McAdoo (17)
and George Karl (16) lead
Carolina past the Quakers.
McAdoo has 24 points and
15 rebounds in Final Four
loss to Florida State, but
fouled out with 13 minutes
to play. McAdoo declares

for the NBA after his junior year, his only year as a Tar Heel, and was selected No. 1 in the NBA Draft.


Jan. 19, 1974: All-America **Bobby Jones** steals the ball and drives the length of the floor for a game-winning lay-up as time expires in 73-71 win at Duke.

March 2, 1974: Freshman Walter Davis banks in a 35-footer at the buzzer to send the game to overtime, where the Tar Heels beat Duke, 96-92. Carolina trails the Blue Devils by eight points with 17 seconds to play in regulation, but UNC rallies behind Jones, who had four points and a steal.

March 6-8, 1975: Phil Ford becomes first freshman to win ACC Tournament MVP honors after leading Carolina to the title with 70-66 victory over defending NCAA champion NC State and David Thompson. Tar Heels beat Wake For-



March 15, 1969: Charles Scott hits a gamewinning jump shot to beat Davidson and send Carolina to a third consecutive Final Four.



Feb. 25, 1978: Phil Ford races off the court in celebration of his career-high 34 points in his final home game, an 87-83 win that clinched a third consecutive ACC regular-season title for Carolina.



Victory No.	Score	Opponent
1	42-21	Virginia Christian, Jan. 27, 1911
100	29-23	at Duke, March 7, 1922
200	45-14	Salisbury YMCA, Dec. 10, 1927
300	24-23	at Virginia, Jan. 29, 1934
400	42-38	at Asheboro McCrary Eagles, Dec. 30, 1939
500	55-28	NC State in Southern Conf. Tournament, Feb. 22,1945
600	64-42	South Carolina, Jan. 18, 1950
700	63-55	Wake Forest in Dixie Classic, Dec. 29, 1956
800	100-71	Virginia at Greensboro, N.C., Jan. 13, 1962
900	82-54	Georgia Tech at Charlotte, N.C., Jan. 27, 1968
1,000	92-72	Maryland, Jan. 29, 1972
1,100	79-74	Georgia Tech at Charlotte, N.C., Feb. 6, 1976
1,200	73-70 (OT)	Rutgers at Madison Square Garden, Feb. 14,1980
1,300	64-51	St. John's at Madison Square Garden, Dec. 29, 1983
1,400	96-80	Clemson, Feb. 21, 1987
1,500	92-70	N.C. State, Feb. 7, 1991
1,600	90-67	Pittsburgh, Nov. 29, 1994
1,700	60-45	Virginia, Feb. 11, 1998
1,800	68-65	Connecticut, Jan. 18, 2003
1,900	77-61	Georgia Tech, Jan. 20, 2007
1st ACC Win	82-56	South Carolina, Dec. 12, 1953
1st ACC Tournament Win	81-77	Virginia at Raleigh, N.C., March 1, 1956
1st Win in ACC Final	95-75	South Carolina at Raleigh, N.C., March 9, 1957
1st NCAA Tournament Win	57-49	NYU at Madison Square Garden, March 21, 1946
1st NCAA championship	54-53 (3 OT)	Kansas at Kansas City, Mo., March 23, 1957
1st win under Dean Smith	80-46	Virginia, Dec. 2, 1961
1st NCAA championship	54-53 (3 OT)	Kansas at Kansas City, Mo., March 23, 1957
1st Final Four under Dean Smith	96-80	Boston College at College Park, Md., March 18, 1967
Dean Smith's 1st NCAA title	63-62	Georgetown at New Orleans, March 29, 1982
Last win in Carmichael Auditorium	90-79	NC State, Jan. 4, 1986
1st win in Smith Center	95-92	Duke, Jan. 18, 1986
Dean Smith's 2nd NCAA title	77-71	Michigan at New Orleans, April 5, 1993
877th win under Dean Smith	73-56	Colorado at Winston-Salem, N.C., March 15, 1997
1st win under Bill Guthridge	84-56	Middle Tennessee State, Nov. 14, 1997
500th ACC win	61-60	Florida State, Feb. 8, 2003
1st win under Roy Williams	90-64	Old Dominion, Nov. 22, 2003
1st Final Four under Roy Williams	88-82	Wisconsin at Syracuse, N.Y., March 27, 2005
Roy Williams' 1st NCAA title	75-70	Illinois at St. Louis, Mo., April 4, 2005
17th ACC Tournament title	86-81	Clemson at Charlotte, N.C., March 16, 2008
18th Final Four	72-60	Oklahoma at Memphis, Tenn., March 29, 2009
UNC's 5th NCAA title	89-72	Michigan State at Detroit, Mich., April 6, 2009

est, 101-100, in overtime in the quarterfinal after trailing by eight points with 50 seconds to play. **Brad Hoffman** sends the game into overtime with a 12-foot jumper with two seconds to play. Ford scores 29 and UNC needs overtime again to knock out Clemson in semifinals, then scores 24 in the championship game win over Norm Sloan's Wolfpack.

Feb. 14, 1976: Mitch Kupchak has 35 points and 21 rebounds and Davis has 26 points, 11 boards and six steals as Carolina works four overtimes to beat Tulane, 113-106, in the Louisiana Superdome. It is the longest game in Carolina history.

March 8, 1976: Wally Walker scores 21 points to lead sixth-seeded Virginia to 67-62 win over regular-season champion UNC in ACC championship game.

March 5, 1977: Ford scores 26 and freshman **Mike O'Koren** adds 21 as Carolina returns the favor from a year before, beating Virginia, 75-69, in the ACC final. Tournament MVP **John Kuester** handles the ball after Ford fouls out with 5:45 to play and goes 6 for 6 from the line. Ford scores 19 of his 26 in the first half. **Bruce**

Buckley gives UNC the lead for good, breaking a 67-all tie.

March 17, 1977: Ford hyper-extends his right elbow, but scores 29 points, including the winning free throw with two seconds left in 79-77 win over Notre Dame (on St. Patrick's Day) in the NCAA East Regional semifinal.

March 19, 1977: Davis, playing with a broken finger on his shooting hand, scores 21 points as fifth-ranked UNC beats No. 13 Kentucky, 79-72, to reach the Final Four.

March 26, 1977: O'Koren scores 31 as Tar Heels edge No. 4 UNLV, 84-83, in national semifinal. Carolina loses a second-half lead and the championship two days later to Al McGuire's Marquette Warriors, 67-59.

Jan. 7, 1978: The Tar Heels set an NCAA field goal percentage record by making 16 of 17 shots from the floor in the second half. Carolina shoots 94.1 percent in second half of 76-61 victory over Virginia.

Feb. 25, 1978: Ford scores a career-high 34 points on 13 of 19 shooting from the floor in

his final game at Carmichael Auditorium, an 87-83 win over Duke. Ford clinches third straight ACC regular-season title with two free throws with six seconds left.

Dec. 16, 1978: O'Koren's 18 points and six assists out-duels "Magic" Johnson's 18 points, six assists and eight turnovers in UNC's 70-69 win over No. 3 Michigan State. The Spartans went on to win the 1979 NCAA title.

Jan. 17, 1979: Dudley Bradley steals the ball from Clyde Austin and dunks home the game-winner with seconds to play in a 70-69 win over NC State in a game that stuns the Reynolds Coliseum crowd. Carolina led 40-19, but the Pack came back to take the lead before Bradley's heroics.

Feb. 24, 1979: Carolina holds the ball in the first half and fails to score as Duke leads, 7-0, at intermission. The Tar Heels wait 12:25 into the game before attempting a shot. Both teams score 40 in the second half and Duke wins, 47-40, in one of the most famous delay games ever played.

March 3, 1979: One week after the 47-40 game in Durham, No. 7 Carolina beats No. 5 Duke, 71-63, in ACC Tournament final. Bradley, the MVP, had 16 points, seven steals and four assists and O'Koren led with 18 points.

March 11, 1979: ACC champion Tar Heels, ranked No. 3 in the nation, are upset by Penn, 72-71, in Raleigh in the NCAA Tournament. Quaker forward Tony Price scores 25. Duke loses to St. John's the same day in what was dubbed "Black Sunday."

Jan. 12, 1980: Al Wood scores 20 and **Dave Colescott** adds 18 as 15th-ranked Tar Heels knock off No. 1 Duke at Cameron.

Feb. 28, 1981: Duke's Gene Banks hit a turnaround baseline jumper to beat Carolina, 66-65, in overtime. Banks scored 25 points. Freshman **Sam Perkins** led UNC with 24.

March 7, 1981: Carolina overcomes a 36-32 halftime deficit by shooting 63 percent in the second half and beats Maryland, 61-60, in the ACC championship game. James Worthy leads with 19. Jimmy Black's steal and lay-up give Carolina the lead for good. Perkins scores 22 in quarterfinal vs. NC State and 18 in semifinal vs. Wake Forest and becomes the second freshman to earn ACC Tournament MVP honors.

March 28, 1981: Senior forward Wood, who was the West Regional MVP after a 21-point, 17-rebound effort in Final 8 win over Kansas State, torches Virginia for 39 points in the Final Four. Wood sets a national semifinal scoring record by making 14 of 19 from the





floor and 11 of 13 from the line. Perkins holds National Player of the Year Ralph Sampson to three field goals and 11 points.

March 30, 1981: Isiah Thomas has 23 points, five assists and four steals to lead Indiana past UNC, 63-50, in the NCAA championship game in Philadelphia. Wood leads Carolina with 18 points. The game tips off less than eight hours after an assassination attempt on President Ronald Reagan. The game is almost postponed due to the events in Washington, D.C.

Nov. 28, 1981: Michael Jordan scores 12 points in his debut with the top-ranked Tar Heels, a 74-67 win over Kansas.

Dec. 26, 1981: Worthy (26), Perkins (21) and Jordan (19) combine for 66 points as No. 1 Carolina beats No. 2 Kentucky, 82-69, in the N.J. Meadowlands. It's the first and only time the two schools that rank 1-2 in all-time victories will play as the top two ranked teams in the AP poll.

Jan. 9, 1982: In another No. 1 vs. No. 2 match-up, top-rated Carolina edges Virginia, 65-60, despite Sampson's 30 points and 19 rebounds. Worthy and Jordan combine for 33 points.

March 7, 1982: Leading 44-43 with 7:34 to play, Carolina spreads the floor and beats the Cavaliers, 47-45, for the ACC championship. Matt Doherty makes three of four free throws in the final 28 seconds to secure the win and the ACC title. Virginia shoots 67 percent from the floor, but only gets 33 field goal attempts. Worthy leads UNC with 16 points.

March 27, 1982: Perkins scores 25 points and grabs 10 rebounds and Jordan drops in 18 as UNC beats Houston, 68-63, in the Final Four semifinal in New Orleans. The Tar Heels shoot 59 percent from the floor.

March 29, 1982: Final Four MVP Worthy scores a game-high 28 points and Michael Jordan hits the game-winning shot from the left wing with 17 seconds to play as Carolina beats Georgetown 63-62 in one of the Final Four's greatest championship games ever played. Worthy makes 13 of 17 shots from the floor and has three steals, including one at the end of the game that seals the victory. Jordan scores 16, and Georgetown's freshman center Patrick Ewing has 23 points and 11 rebounds. The win gives Dean Smith his first of two NCAA championships. The Tar Heels trail, 32-31, at halftime, but shoot 61 percent in the second half (11 of 18).

Nov. 30, 1982: Defending NCAA champs drop their first two games against St. John's and Missouri but avoid an 0-3 start when Jordan comes up with a steal and a spinning, 24-foot

NCAA CHAMPIONSHIPS	
School	Titles
UCLA	11
Kentucky	7
North Carolina	5
Indiana	5
Kansas	3
Duke	3
Cincinnati	2
Connecticut	2
Louisville	2
Michigan State	2
NC State	2
Oklahoma State	2
San Francisco	2
Florida	2

Player/Coach	Team
Larry Brown	1964
Charles Scott	1968
Bobby Jones	1972
Walter Davis	1976
Phil Ford	1976
Bill Guthridge (Assistant Coach)	1976
Mitch Kupchak	1976
Tommy LaGarde	1976
Dean Smith (Head Coach)	1976
Al Wood	1980
Michael Jordan	1984, 1992
Sam Perkins	1984
J.R. Reid	1988
Henrik Rodl (Germany)	1992
Vince Carter	2000
Larry Brown (Assistant Coach)	2000
Larry Brown (Head Coach)	2004
Roy Williams (Assistant Coach)	2004
Note: With the exception of Rodl, all oti	her UNC
players and coaches have represented	the United
States.	

TAR HEELS IN THE OLYMPIC GAMES



March 29, 1982: Freshman Michael Jordan hits this game-winning jump shot to lift UNC to a 63-62 win over Georgetown in the 1982 NCAA championship game in New Orleans.

jumper at the buzzer to send the Tulane game into overtime. UNC wins, 70-68 in triple OT.

Jan. 15, 1983: Perkins scores 36 in Charlottesville and Tar Heels knock off second-ranked Virginia, 101-95.

Feb. 10, 1983: Top-ranked Carolina trails No. 3 Virginia by 16 points in the second half and by 10 with 4:12 to play, but pulls out an improbable 64-63 win, one of the most memorable ever in Carmichael Auditorium. Jordan's offensive rebound basket pulls the Tar Heels to within a point, then Jordan strips Rick Carlisle of the ball and slams home the go-ahead basket.

Dec. 3, 1983: Second-ranked Carolina wins at Stanford, 88-75, to give Dean Smith his 500th victory.

Feb. 12, 1984: Joe Klein scores 20 as Eddie Sutton's Arkansas Razorbacks upset No. 1 Carolina, 66-65, in Pine Bluff, Ark. Jordan scores 21 in defeat.

March 3, 1984: Playing his final home game, Doherty hits a runner in the lane that ties the game at the end of regulation and the Tar Heels beat Duke in two overtimes, 96-83, to preserve a perfect 14-0 mark in the ACC. Jordan and Perkins, also playing in their Carmichael finales, score 25 apiece and Steve Hale has 13

March 22, 1984: Freshman guard Steve Alford scores 27 points to lead unranked Indiana to a 72-68 win over No. 1 Carolina in the NCAA second round in Atlanta. Perkins scores 26 in his final game as a Tar Heel and finishes his career first at UNC in rebounding and sec-



ond in scoring. Jordan battles foul trouble and an injured finger, scoring 13 points in just 26 minutes before fouling out. The Hoosiers shoot 69 percent (11 for 16) in the second half and 65 percent for the game.

Dec. 27, 1985: Ranzino Smith and Kevin Madden both score 17 points to lead nine players in double figures as Carolina scores a school-record 129 points in 129-45 win over Manahattan in Miami.

Jan. 4, 1986: Brad Daugherty scores 28 points in 90-79 win over NC State in the final regular-season game played in Carmichael Auditorium. The Tar Heels conclude play there with a 169-20 record.

Jan. 18, 1986: Hale scores 28 and Daugherty adds 23 and 11 rebounds as No. 1 Carolina beats No. 3 Duke, 95-92, in first game played in the Smith Center.

Feb. 4, 1986: Daugherty's 22 points and Joe Wolf's 14 points and 13 rebounds lead No. 1 UNC past No. 2 Georgia Tech, 78-77, in overtime in Atlanta.

Feb. 20, 1986: Len Bias scores 35 points to lead Maryland to a 77-72 overtime win, UNC's first loss in the Smith Center.


March 7, 1987: Joe Wolf scores 27 and Jeff Lebo nets 22 in 84-82, double-overtime win over Virginia in the ACC semifinals. The next day, sixth-seeded NC State goes 14 for 14 from the line and beats the top-seeded Tar Heels, 67-66, for the ACC title.

March 21, 1987: No. 10 Syracuse upsets No. 2-ranked Carolina, 79-75, in the NCAA East Regional final. Rony Seikaly leads the Orange with 26 points. **Kenny Smith** has 25 points and seven assists in his final game as a Tar Heel.

Nov. 21, 1987: In a rematch of the previous year's regional final, Carolina beats No. 1 ranked Syracuse, 96-93, in overtime in the Hall of Fame Classic. Playing without a suspended **J.R. Reid**, the Tar Heels rally from an 11-point halftime deficit. Ranzino Smith (21), Lebo (20) and freshmen **Rick Fox** (15) and **Pete Chilcutt** (14) lead UNC.

March 19, 1988: Carolina shoots a school-record 79.0 percent from the floor (49 of 62) in 123-97 rout over Loyola Marymount in NCAA Tournament second round. Ranzino Smith makes 11 of 14 shots, scoring 27 points. UNC has 36 assists on 49 baskets. Carolina has 26 turnovers, 20 more than Loyola, and wins by 26.

Nov. 18, 1988: Lebo sets school record with 17 assists in 111-84 win over Chattanooga in Preseason NIT.



Feb. 5, 1992: A bloodied Eric Montross and UNC beat No. 1-ranked Duke, 75-73.

Jan. 18, 1989: Playing without Lebo, who was injured in 106-83 loss at Virginia the previous game, UNC defeats No. 1 and unbeaten Duke, 91-71, in Durham. **Scott Williams** scores 22 to lead the Tar Heels.

March 12, 1989: Steve Bucknall's three-point play with 1:46 left breaks a 66-all tie and Tournament MVP Reid leads with 14 points as UNC beats Duke, 77-74, in Atlanta to win Carolina's first ACC championship in seven years. The game is one of the most intense in ACC history. Carolina commits 26 turnovers, but holds Duke to 39 percent shooting, including 3 of 23 from three-point range.

Nov. 24, 1989: King Rice's bank shot at the buzzer beats James Madison, 80-79, in the first round of the Maui Invitational. Carolina rallies from a 79-70 deficit with less than a minute to play.

Dec. 27, 1989: Rice (22) and Fox (20) lead seven Tar Heels in double figures as UNC beats Kentucky, 121-110, in Louisville.

March 17, 1990: Fox banks in the gamewinner as time expires and eighth-seeded Carolina beats No. 1-ranked Oklahoma, 79-77, in the NCAA second round to send UNC to its ninth consecutive Sweet 16.

Jan. 9, 1991: Hubert Davis scores 25 in a 105-73 win over Maryland, Dean Smith's 700th win. He is the first ACC coach to win 700 games.

Feb. 7, 1991: Carolina beats NC State, 92-70, in Chapel Hill. The night before, the same teams play in Raleigh, a 97-91 Wolfpack win. The Feb. 7 game, which is also Carolina's 1500th victory, is re-scheduled from Jan. 15, 1991, because of the outbreak of the Gulf War.

March 10, 1991: Tournament MVP Fox scores 25, Davis adds 17 and Rice has seven assists and no turnovers as Carolina routs Duke, 96-74, in ACC championship game. Duke had won both regular-season games.

March 24, 1991: NCAA East Regional MVP Fox and Davis each score 19 points as Carolina holds off Mark Macon and Temple, 75-72, to advance to the Final Four for the first time since 1982. Macon scores 31 and narrowly misses a long three-pointer at the buzzer that would have sent the game into overtime.

March 30, 1991: Davis leads all scorers with 25 points, but Carolina shoots 38 percent in the game (3 of 18 from three-point range) and falls to Kansas, 79-73, in Indianapolis in the Final Four. The Jayhawks are coached by former UNC assistant **Roy Williams**.

Feb. 2, 1992: Derrick Phelps sets UNC record for steals with nine in 86-76 win at Georgia Tech

Feb. 5, 1992: In a game most remembered for blood streaming down the back of **Eric Montross'** head, UNC beats defending NCAA champion and No. 1 Duke, 75-73, causing the students to rush the floor for the first time ever at the Smith Center.

Feb. 8, 1992: Carolina trails Wake Forest by 22 points but rallies for an 80-78 win on **Brian Reese's** buzzer-beating jumper. The Deacons led by 11 with 6:17 to play, before a 10-0 run by UNC. Davis led the Tar Heels with 30.

Dec. 29, 1992: Jalen Rose's offensive rebound basket at the buzzer gives No. 6 Michigan a 79-78 win over No. 5 Carolina in the semifinals of the Rainbow Classic in Honolulu. The teams would meet again later that season.


Jan. 27, 1993: Florida State leads by 17 at halftime and 73-54 with less than nine minutes to play. Carolina reels off 15 straight points, however, and takes the lead for good on a **George Lynch** steal and dunk with just under two minutes to play. **Donald Williams** seals the win at the free throw line as UNC outscores the Seminoles, 28-4, over the last nine minutes.

March 28, 1993: Cincinnati's Nick Van Exel scores 21 first-half points and the Bearcats lead Carolina by as many as 15 in the first half. Then **Derrick Phelps** clamps down on Van Exel and East Regional MVP Lynch scores 21 and



95





Jan. 27, 1993: George Lynch dunks to give UNC the lead in a 19-point, second-half comeback win over Florida State.

grabs 14 rebounds in 75-68 overtime win to send Carolina to the Final Four. Lynch had 22 against Arkansas in the regional semifinal. Williams had 22 and 20 in the two regional games.

April 5, 1993: Final Four MVP Williams score 25 points for the second Final Four game in a row, Montross scores 16 and Lynch posts his fourth straight double-double as Carolina avenges earlier loss to Michigan with 77-71 victory. The win gives Dean Smith his second NCAA championship. Williams hits 5 of 7 three-pointers in both Final Four games, including a 78-68 win over Roy Williams-led Kansas in the semifinal.

Feb. 3, 1994: Carolina prevails, 89-78, in the first-ever meeting against Duke in which the schools are ranked 1-2 in the country. Secondranked Tar Heels get 18 points, six assists and no turnovers from Phelps.

March 12, 1994: ACC Tournament classic as UNC erases five-point deficit late in regulation and beats Wake Forest, 86-84 in overtime. **Dante Calabria** send the game to overtime and **Jerry Stackhouse** wins it. It is Dean Smith's 800th win.

March 20, 1994: No. 1 Carolina is knocked out of the NCAA Tournament in the second round, 75-72, by Boston College.

Feb. 2, 1995: Stackhouse (25), **Rasheed Wallace** (25) and Williams (24) combined for 74 points as Carolina beats Duke, 102-100, in double overtime. Blue Devil guard Jeff Capel sends the game into a second overtime with a

halfcourt three-pointer, but a **Jeff McInnis** steal and basket provides the winning margin for LINC

March 11-12, 1995: Wallace scores 33 in overtime win over Maryland in ACC semifinals, then sprains an ankle late in the championship game against Wake Forest. The Deacons, led by 37 points from Randolph Childress, beat Carolina, 82-80, in overtime.

March 25, 1995: No. 4 Carolina beats No. 2 Kentucky, 74-61, in Birmingham to advance to Final Four. Regional MVP Stackhouse has 18 points, 12 rebounds, six assists, two steals and two blocks. UNC falls to Arkansas in the Final Four, in part due to a leg injury Stackhouse suffers 12 seconds into the national semifinal.

Jan. 8, 1997: Carolina leads Maryland in Chapel Hill by 22, but the Terps outscore UNC, 41-9, to win 85-75. UNC would begin ACC play 0-3 and avoids an 0-4 start by outscoring NC State 12-0 in the final two minutes of a 59-56 win on Jan. 15.

Feb. 12, 1997: Ed Cota's baseline floater with 4.5 seconds to play gives Carolina a 45-44 win at NC State. It is the fewest points ever by Carolina in a Dean Smith victory.

March 8-9, 1997: ACC Tournament MVP Shammond Williams scores 24 in semifinals vs. Wake Forest and 23 in championship vs. NC State as Carolina wins ACC Tournament for 13th and final time under Dean Smith.

March 15, 1997: Carolina beats Colorado, 73-56, in NCAA Tournament second round in Winston-Salem. The news of the day is Dean Smith's 877th victory, breaking Adolph Rupp's all-time record for coaches.

March 23, 1997: Shammond Williams scores 22 and **Vince Carter** adds 18 as Carolina beats Louisville, 97-74, to send Dean Smith to his 11th Final Four. Smith would coach his final game, a 66-58 loss to Arizona, in Indianapolis on March 29, 1997.

Oct. 9, 1997: Dean Smith retires after 36 years as head coach. **Bill Guthridge**, Smith's assistant for 30 years, is named head coach. Guthridge leads UNC to a 34-4 record, ACC title and Final Four berth, and is named National Coach of the Year.

Feb. 5, 1998: Antawn Jamison, the 1998 National Player of the Year, scores 35 points as No. 2 Carolina beats No. 1 Duke, 97-73.

Feb. 8, 1998: Shammond Williams scores 42 in 107-100 double overtime win at Georgia

Feb. 11, 1998: Carolina wins its 1700th game, a 60-45 victory at Virginia.

March 8, 1998: Jamison shakes off a leg injury and earns ACC Tournament MVP honors with 22 points and 18 rebounds. The Tar Heels score last 15 points in 83-68 win over top-ranked Duke in ACC Tournament championship. Carolina later advances to Final Four as the top-ranked team with a 75-64 win over Connecticut, but is upset by 7th-ranked Utah, 65-59.


March 19, 2000: Joseph Forte scores 17 points and Cota has 10 assists to lead No. 8 seed Carolina to a 60-53 win over top seed Stanford in the NCAA second round.

March 24-26, 2000: Wins over Tennessee and Tulsa send Guthridge to his second Final Four in three years as head coach. Freshman Forte scores 28 in 59-55 regional final win over Tulsa. Guthridge retires in June 2000 with a three-year record of 80-28.

Nov. 10-11, 2000: Carolina beats Winthrop, 66-61, in **Matt Doherty's** first game as head coach. The next night, Forte drops 38 on Tulsa to set the Smith Center scoring record (since broken by Tyler Hansbrough).

Dec. 4/17, 2000: Brendan Haywood and **Jason Capel** post triple-doubles in wins over Miami and Buffalo, respectively.

Feb. 1, 2001: Haywood hits two free throws with one second to play to give UNC an 85-83 win at Duke. Forte is sensational with 24 points, 16 rebounds, six assists and three steals.



Feb. 2, 1995: Jerry Stackhouse (above) and Rasheed Wallace both score 25 points in a 102-100, double overtime win at Duke.



Jan. 9, 2002: Juan Dixon scores 29 as Maryland beats UNC, 112-79, the most points ever allowed by Carolina in a regulation game. The Tar Heels would finish the year 8-20, missing the NCAA Tournament for the first time since 1974.

Nov. 18, 2002: Rashad McCants scores 28 points in his freshman debut and starts with **Raymond Felton** and **Sean May** – the first time in history the Tar Heels start three freshmen – in 85-55 win over Penn State.

Nov. 27, 2002: McCants scores 25 as Tar Heels upset Roy Williams and No. 2 Kansas, 67-56, in Preseason NIT semifinals. UNC knocks off Stanford two nights later to win the title.

Feb. 8, 2003: Jawad Williams scores 20 in 61-60 win over Florida State, making UNC the first school with 500 ACC victories.

March 14, 2003: Three weeks after losing by 40 points at Maryland, Carolina upsets the Terps, 84-72, in ACC quarterfinals behind 25 points from Jawad Williams and 20 points, 10 assists from Felton.

Nov. 22, 2003: Carolina beats Old Dominion, 90-64, in **Roy Williams'** first game as head coach. Williams took over the program on April 14, 2003, two weeks after Doherty resigned. Doherty went 53-43 in three seasons.

Dec. 7, 2003: Felton sets a UNC record with 18 assists against George Mason.

Dec. 20, 2003: Wake Forest tops Carolina, 119-114 in triple overtime, in one of the ACC's most memorable regular-season games ever played.

Jan. 17, 2004: No. 9 Carolina beats No. 1 Connecticut, 86-83, as McCants scores 27, including UNC's final 10 points. His three-pointer with six seconds to play beats the Huskies, who later that year win the NCAA title.

March 6, 2005: Marvin Williams' three-point play with 17 seconds left gives Carolina a 75-73 win over Duke as the Tar Heels clinch first in the ACC regular-season standings outright for the first time since 1993. May has a game-high 26 points and 24 rebounds, the most ever by a player in the Smith Center.

March 27, 2005: May earns Syracuse Regional MVP honors with 29 points and 12 rebounds in an 88-82 win over Wisconsin that sends Roy Williams to the Final Four for the first time as UNC's head coach. McCants hits a go-ahead three-pointer late and blocks a Badger three-point attempt to preserve the win.

April 2, 2005: Senior captain Jawad Williams scores 20 points and the Tar Heels hold Michigan State to 29 percent shooting from the floor in the second half in an 87-71 UNC win in the national semifinals.

April 4, 2005: Marvin Williams tips in the game-winner with 1:17 to play, Final Four MVP Sean May has a game-high 26 points and Raymond Felton makes key plays down the stretch as No. 2 Carolina beats No. 1 Illinois, 75-70, to win UNC's fourth NCAA title and the first for Coach Roy Williams. Felton hits a three to break a 65-all tie, then adds a steal and three clutch free throws in the final minute. The Illini went 12 for 40 from three-point range.

June 28, 2005: Carolina becomes the first school to have four lottery selections in one NBA Draft as Marvin Williams (2), Felton (5), May (13) and McCants (14) go in the first 14 picks.

Feb. 15, 2006: Tyler Hansbrough scores an ACC-freshman-record 40 points in an 82-75 win over Georgia Tech in the Smith Center.

March 4, 2006: Carolina beats No. 1 Duke 83-76 on Senior Night in Durham. The Tar Heels' four freshmen (Bobby Frasor, Marcus Ginyard, Danny Green and Hansbrough) outscored Duke's four seniors (including first-team All-Americas J.J. Redick and Shelden Williams), 55-51.


Dec. 9, 2006: Hansbrough scores 24 and Carolina routs High Point, 94-69, to give Roy Williams his 500th win as a college head coach. Williams reached the mark in his 19th season, faster than any coach in history.

March 11, 2007: Brandan Wright becomes the fifth freshman to win ACC Tournament MVP honors after leading UNC to its first ACC title since 1998. Wright had 20 points in the semifinal and 16 in the championship against NC State.

March 16, 2008: Wayne Ellington scores 24 points as Carolina wins its 17th ACC Tournament with an 86-81 win over Clemson.

March 23, 2008: Hansbrough breaks Christian Laettner's ACC record for career free throws against Arkansas in the NCAA Tournament second round in Raleigh, N.C. Hansbrough set the UNC record on Feb. 3 at Florida State.

March 29, 2008: Hansbrough has 28 points and 13 rebounds and is named East Regional MVP as UNC beats Louisville to reach its 17th NCAA Final Four.



April 6, 2009: Wayne Ellington wins Final Four MOP honors after scoring 19 points in the title-game victory over Michigan State.

Dec. 18, 2008: Hansbrough scores with 7:42 to play in the first half against Evansville for his 2,292nd point, breaking Phil Ford's UNC scoring record.

Feb. 28, 2009: Hansbrough makes his 906th career free throw in UNC's win over Georgia Tech, breaking Dickie Hemric's (Wake Forest) NCAA record, set in 1955. Hansbrough finishes his career with 982 made free throws.

March 19, 2009: Hansbrough sinks a free throw in the first half of the NCAA Tournament first round win over Radford, giving him 2,770 points and breaking J.J. Redick's (Duke) ACC scoring mark. He finished with 2,872 points, 12th in NCAA history.

March 29, 2009: Ty Lawson, the 2009 Bob Cousy Award winner, scores 21 points and earns South Regional MVP honors as No. 1 seed UNC beats No. 2 seed Oklahoma, 72-60, in Memphis, Tenn., to send the Tar Heels to their record 18th Final Four.

April 6, 2009: Final Four MVP Ellington scores 17 of his 19 points in the first half, Lawson has a game-high 21 points and sets a Final Four record with eight steals and Hansbrough scores 18 points to cap his brilliant career as the Tar Heels beat Michigan State, 89-72, in Detroit to win the national championship. Ellington sets a Final Four record by making 8 of 10 three-pointers in the two games. Carolina leads the Spartans, 55-34, at the half, setting championship game records for most points in a first half and largest lead at the break.



DEAN SMITH



36 Seasons 879-254 (77.6 pct.)

EDUCATION

B.A., Communications Kansas '53

- ✓ Smith retired with more wins (879) than any other coach in NCAA Division I history, a total since surpassed by Bob Knight.
- ✓ In 36 years, Smith coached Carolina to 11 Final Fours, two national titles and 13 ACC Tournament Championships.
- ✓ More than 96 percent of Smith's lettermen graduated.
- ✓ From 1981 to 1989, Carolina was ranked in the final Top 10 of both the Associated Press and coaches' poll each year.
- ✓ Smith was named the second-best coach in college basketball history (behind John Wooden) by the NABC in 2000.
- ✓ Smith was inducted into the Naismith Memorial Basketball Hall of Fame in Springfield, Mass., in 1983. He was also inducted into the North Carolina Hall of Fame in 1981. In 2006, he was named to the inaugural class of the National Collegiate Basketball Hall of Fame (along with James Naismith, John Wooden, Oscar Robertson and Bill Russell). He was inducted into the FIBA Hall of Fame in 2007.
- ✓ Smith was voted ACC Coach of the Year eight times - in 1967, 1968, 1971, 1976, 1977, 1979, 1988 and 1993.

When ESPN's award-winning SportsCentury program selected the greatest coaches of the 20th Century, it came as no surprise that Carolina basketball coach Dean Smith was among the top seven of all-time. Smith joined other legends Red Auerbach, Bear Bryant, George Halas, Vince Lombardi, John McGraw and John Wooden as the preeminent coaches in sports history.

Smith's tenure as Carolina's basketball coach from 1960-97 is a record of remarkable achievement and consistency. In 36 seasons at UNC, Smith's teams had a record of 879-254. His teams won more games than those of any other Division I men's basketball college coach in history, a record broken in 2007 by Bob Knight.

- Smith coached Carolina to the 1982 and 1993 NCAA championships and the 1971 NIT title.
- Under Smith, the Tar Heels won at least 20 games for 27 straight years and 30 of his final 31. No coach in history has ever produced that many consecutive 20-win seasons.
- Carolina was ranked in the final Top 10 of both the Associated Press and coaches' polls each year from 1981-89. That nine-year run is the second-longest streak of Top 10 finishes in history, exceeded only by UCLA's 13-year string from 1967 to 1979.
- The Tar Heels were ranked among the nation's final Top 15 teams in 28 of his last 31 seasons, missing only in 1970, 1990 and 1996, and were among the Top 10 on 23 occasions during that period. Smith's teams finished the season ranked No. 1 in at least one of the two major polls four times (1982, 1984, 1993 and 1994).
- · Smith's teams were also the dominant force in the ACC. The Tar Heels under Smith had a record of 364-136 in ACC regular-season play, a winning percentage of .728.
- The Tar Heels finished at least third in the ACC regular-season standings for 33 successive seasons. In that span, Carolina finished first 17 times, second 11 times and third five times.



- Smith's teams finished in the ACC upper division all but one time. That was in 1964, when Carolina was fifth and had its only losing record in ACC regular-season play under Smith at 6-8.
- Carolina won 13 ACC Tournaments under Smith. Mike Krzyzewski of Duke ranks second in ACC Tournament titles with 11.
- His teams played in 11 Final Fours, second in number only to Wooden, who had 12.
- Smith's teams made 23 consecutive appearances in the NCAA Tournament.
- In his last 31 years, Smith led the Tar Heels into the NCAA Tournament 27 times.
- Carolina reached the Sweet 16 of NCAA play each season from 1981-93. That 13-year streak is the secondlongest in Tournament history to a 14-year stretch by UCLA from 1967 to 1980.

The awards and accolades continue to be given to Smith, even after he stepped down as Carolina's head coach on October 9, 1997. Smith was named Sportsman of the Year by Sports Illustrated, Honorary Coach of the Year by the United States Olympic Committee, received the Arthur Ashe Award for Courage at the annual ESPY Awards, and was honored with special awards for contributions to basketball by the Atlanta Tipoff Club and New York Athletic Club. He was inducted into the FIBA Hall of Fame in 2007.

In 2006, he was named to the inaugural class of the National Collegiate Basketball Hall of Fame (along with James Naismith, John Wooden, Oscar Robertson and Bill Russell).

Smith also became the first recipient of the Mentor Award for Lifetime Achievement, given by the University of North Carolina Committee on Teaching Awards for "a broader range of teaching beyond the classroom."

He's recognized throughout the sports world for his character, his innovations to the game and his ability to have established Carolina's program as one of the greatest in college basketball. Smith's players consistently produce on the floor, in the classroom and in life.

When Smith broke Rupp's record in 1997, his coaching peers had this to say.

John Wooden: "What's more impressive to me about Dean than the record is how good he is as a teacher of basketball. I've always said he's a better teacher of basketball than anyone else. I couldn't begin to teach players the things Dean has taught them. I've admired him because there's more to him than just wins."

Bob Knight: "Let me say some things that he won't say. He's going to say an awful lot about teams and that's the way it should be. But let me put it in perspective. His being able to do that and do it at a single institution, do it through all the years without ever having a problem with any kind of recruiting violation or probation, is a very singular accomplishment in college basketball. I think it's a great achievement, indicative of a guy who really knows how to coach and has decided from day one that things are going to be done the absolute right way. He's not going to tell you, but just take my word for it. That's a great, great accomplishment for a coach."

Mike Krzyzewski: "It's singularly such a tremendous accomplishment. Whatever is written about him in a positive







WINNINGEST NCAA DIVISION I MEN'S BASKETBALL COACHES				
BY VICTORIES ENTERING THE 2009-10 SEAS	ON			
Coach (Teams Coached)	Yrs	Wins		
Bob Knight (Army, Indiana, Texas Tech)	42	902		
2. Dean Smith (North Carolina)	36	879		
3. Adolph Rupp (Kentucky)	41	876		
4. Mike Krzyzewski* (Army, Duke)	34	833		
5. Jim Phelan (Mt. St. Mary's)	49	830		
6. Jim Calhoun* (American Int'l, Northeastern, Connecticut)	37	805		
7. Eddie Sutton (Creighton, Arkansas, Kentucky, Oklahoma St.)	37	804		
8. Jim Boeheim* (Syracuse)	33	799		
9. "Lefty" Driesell (Davidson, Maryland, James Madison, Ga. St.)	41	786		
10. Lute Olson (Long Beach State, Iowa, Arizona)	34	780		
*indicates active coach in 2009-10				
(minimum 10 seasons in Division I)				
(source: NCAA)				

sense he justly deserves. I know he'll give credit, as we all would, to the players who have played for him, but in this situation the praise for him should rise well above that for the players who played for him."

Roy Williams: "He has a basketball program, he doesn't have a team. And when you have a program, you're concerned about the kids' entire lives, their entire existence ... and what they're going to do after they leave you and what kind of effect you can have on them as they mature."

Dave Odom: "What boggles the mind about him, at least to me, are the numbers of nights he's gone into the arena and been ready to compete on every single possession. I've not done it anywhere close to half as often and there are nights when it seems the season will never end. And yet, he's there, ready to go, always figuring out a way to beat you. Whenever I think about it, I shake my head in wonder."

Terry Holland: "He has been a target for all of us who coached in the ACC to shoot for. It is not always the most pleasant position to be in. The Carolina program was the measuring stick to everybody who came into the league. He has been willing to be the measuring stick. He helped create national exposure not only for North Carolina, but also for the other ACC teams as well and made us all improve our programs."

Perhaps his greatest form of praise on a worldwide level came when a group of his peers, including Hall of Fame coaches Henry Iba, Pete Newell and Auerbach, chose Smith to coach the U.S. Olympic basketball team in the 1976 Montreal Games. The Americans finished a controversial

second to the Soviet Union at Munich in 1972. Smith was given the challenge of trying to develop a team to regain the Gold Medal against a group of improving international teams.

He named his long-time assistant, Bill Guthridge, and Georgetown's John Thompson, to be his assistants on the Olympic Team staff. Smith's teaching skills were put to one of their toughest tests.

Smith molded a group of college all-stars into a cohesive unit during a few short weeks in that summer of 1976 and led them to the gold medal, sweeping through the Games undefeated and beating Yugoslavia in the championship game. Emphasizing a tough pressure defense and a fast-breaking, attacking style on offense, the Americans returned to the top of the international game.

Just as Smith used his talents to develop that 1976 all-star team into an Olympic champion, he has prepared a host of players for successful careers in the NBA.

"UNC is a plus-four school," Orlando Magic Vice President of Basketball Operations-Player Personnel John Gabriel said about Smith's teams, "meaning that if I rate a player as the 10th-best player in the NBA Draft, being a Tar Heel automatically jumps him to number six. The plus-four rating is based upon the success of former Tar Heels in the NBA."

The Miami Heat's Pat Riley, who coached former Tar Heel standout James Worthy to three world titles with the Los Angeles Lakers, is another believer in Smith's program.

"We always look for players from North Carolina," said Riley. "If we could draft players every year from North Carolina, we'd do it. You know they know how to play. The players are so full of character like James and Michael Jordan. I have a lot of respect for Coach Smith. I'm the beneficiary of a man who has taught all these guys how to play the game. When they come to the pros, they're refined. They're ready to step right in."

During his last 31 seasons, since Smith's Tar Heels won their first ACC title in 1967, the Tar Heels had a record of 813-207, winning 79.7 percent of their games.

In 23 of those 31 seasons, Carolina won either the ACC regular-season, tournament or both. Most schools are happy just to win 20 games in a season. At Carolina, it became a habit. No school in the country won more total games in that 31-year period than Carolina. UCLA was second with 751. The Tar Heels also had the most wins over his last 20 seasons with 539, and over his last 10 years with 268.

For Smith and his players, the word "class" applied to the team's exemplary sportsmanship on the court, to its excellent academic performance and to Smith's belief that basketball involves many complexities that must be learned over the course of time — that coaching and playing the game is a classroom situation in its own right.

Smith's teams have won championships at every level. There were NCAA titles in 1982 and 1993 and the NIT in 1971. His gold medal-winning team at the 1976 Summer Olympic Games makes Smith one of only three men in history to coach teams to that troika of an NCAA title, NIT championship and Olympic victory. The others are Pete Newell and Bob Knight.

Smith's coaching skills and dedication to playing with class are the reasons he was inducted into the Naismith Memorial Basketball Hall of Fame in Springfield, Mass., in 1983. He was also inducted into the North Carolina Sports Hall of Fame in 1981.


A key to Smith's success was his ability to change Carolina's style to fit his personnel. He favored an offense which used the fast break whenever

possible and featured a quick passing attack. But, he was also comfortable in a more disciplined style of play. He liked to play multiple defenses to confuse opponents. However, his preference was a pressure, man-to-man to speed up the action.

The fast-breaking attack, great teamwork in a set offense and steals produced by the defense resulted in a number of easy baskets. Along with good shot selection, those things have helped Carolina annually rank among the best shooting teams in the nation. Carolina failed to hit at least 50 percent from the field just four time in his last 27 years. Even in those four seasons, Carolina topped the ACC in field goal shooting each year.

Among Smith's many innovations were the Four Corners offense, crediting the passer, the run-and-jump defense, the scramble defense out of man-to-man pressure, the point zone, team huddles at the foul line, double-teaming the screen-and-roll, the freelance passing game and multiple screens against zone defenses.

Born February 28, 1931, in Emporia, Kan., Dean Edwards Smith grew up as the son of public school teachers. He graduated from To-









NCAA Final 4

NCAA Final 16

NCAA Final 32

NCAA Final 32 NCAA Final 4

2 NCAA titles

11 Final Fours

NCAA Champion

peka High School in 1949 and went to the University of Kansas on an academic scholarship. He played varsity basketball and baseball and freshman football for the Jayhawks. He was a member of Jayhawk basketball teams that won the NCAA title in 1952 and finished second in 1953.

Smith was an assistant coach at Kansas to Phog Allen and Dick Harp, then served in the U.S. Air Force as a lieutenant. While in the service, he played and coached basketball in Germany. Smith served for three years as an assistant basketball coach under Bob Spear, recognized by his peers as one of the outstanding coaches in the history of the game, and one year each as head baseball and head golf coach at the United States Air Force Academy. In 1958, the late Frank McGuire asked him to join his staff at Carolina as an assistant coach. Smith served as an assistant under McGuire for three years before McGuire resigned to become head coach of the NBA's Philadelphia Warriors in the summer of 1961. At that time, Carolina Chancellor William Aycock tapped the 30-year-old Smith to become UNC's head coach.

Smith shared his knowledge of the game with a talented group of assistants. Many of his assistants went on to head coaching jobs, including Larry Brown, Roy Williams, John Lotz, Kenny Rosemond, Eddie Fogler, Randy Wiel and Bill Guthridge.

Smith's talents do not lie solely in tutoring quality college coaches, as is evidenced by the number of outstanding players who have gone on to professional careers after their days in Chapel Hill. In Smith's 36-year tenure, more than 50 of his players went on to play pro basketball in the NBA or ABA and more played in other professional leagues both in the U.S. and overseas.

Six of Smith's players won rookie of the year awards in either the NBA or ABA, including Charlie Scott, Robert McAdoo, Walter Davis, Phil Ford, Michael Jordan and Vince Carter.

"Coach taught me the game, when to apply speed, how to use your quickness, when to use that first step, or how to apply certain skills in certain situations," says Jordan. "Dean Smith gave me the knowledge to

Name, School

Dean Smith (North Carolina)

Dean Smith (North Carolina)

Mike Krzyzewski (Duke) Vic Bubas (Duke)

Everett Case (NC State)

Mike Krzyzewski (Duke)

Name, School(s)

Vic Bubas (Duke)

score 37 points a game and that's something people don't understand."

Smith coached players who went on to become doctors, lawyers and businessmen. Better than 95 percent of his lettermen earned their degrees.

NBA head coach George Karl: "I don't think any of the lettermen can really express the family atmosphere that he's built, the tradition that he's built of loyalty and camaraderie. It's a fraternity that's very much admired by basketball people in the world."

Hall of Famer Michael Jordan: "The camaraderie that he has with his players goes a long way. He's taught a lot of us similar traits and we've accepted that and we've moved on as players and people. That's something we treasure more so than maybe our basketball experience — the things that we learned away from the game.

"He's like a second father to me. When I first left school I was unsure, nervous, scared, going into a situation I wasn't really comfortable with and I didn't know if I was ready for it. He calmed me down with a fatherly attitude, taking me under his wing and teaching me a lot of things about being an adult."

Phil Ford: "My first impression of Coach Smith was honesty. He didn't promise me playing time. In fact, he told me I might have to play on the junior varsity my first year. That kind of set me back. But my mom really liked that because she said, 'Phil, if he's not out here promising you that you will start, that means you go there and work hard and do the best

	Overall		ACC	ACC Regular	ACC Tournament	Natio	nal Polls	Post-Season
Year	W-L	Pct.	W-L	Season Finish	Finish	Medi	Coaches	Finish
1961-62	8-9	47.1	7-7	Tied 4th	Quarterfinalist			
1962-63	15-6	71.4	10-4	3rd	Semifinalist			
1963-64	12-12	50.0	6-8	5th	Semifinalist			
1964-65	15-9	62.5	10-4	Tied 2nd	Quarterfinalist			
1965-66	16-11	59.3	8-6	Tied 3rd	Semifinalist			
1966-67	26-6	81.3	12-2	1st	Champion	4th	3rd	NCAA 4th Place
1967-68	28-4	87.5	12-2	1st	Champion	4th	4th	NCAA Finalist
1968-69	27-5	84.4	12-2	1st	Champion	4th	2nd	NCAA 4th Place
1969-70	18-9	66.7	9-5	Tied 2nd	Quarterfinalist			NIT Final 16
1970-71	26-6	81.3	11-3	1st	Finalist	13th	13th	NIT Champion
1971-72	26-5	83.9	9-3	1st	Champion	2nd	2nd	NCAA 3rd Place
1972-73	25-8	75.8	8-4	2nd	Quarterfinalist	11th	12th	NIT 3rd Place
1973-74	22-6	78.6	9-3	Tied 2nd	Semifinalist	12th	8th	NIT Final 16
1974-75	23-8	74.2	8-4	Tied 2nd	Champion	9th	10th	NCAA Final 16
1975-76	25-4	86.2	11-1	1st	Finalist	8th	6th	NCAA Final 32
1976-77	28-5	84.8	9-3	1st	Champion	5th	3rd	NCAA Finalist
1977-78	23-8	74.2	9-3	1st	Semifinalist	16th	10th	NCAA Final 32
1978-79	23-6	79.3	9-3	Tied 1st	Champion	9th	3rd	NCAA Final 32
1979-80	21-8	72.4	9-5	Tied 2nd	Semifinalist	15th	15th	NCAA Final 32
1980-81	29-8	78.4	10-4	2nd	Champion	6th	6th	NCAA Finalist
1981-82	32-2	94.1	12-2	Tied 1st	Champion	1st	1st	NCAA Champion
1982-83	28-8	77.8	12-2	Tied 1st	Semifinalist	8th	8th	NCAA Final 8
1983-84	28-3	90.3	14-0	1st	Semifinalist	1st	1st	NCAA Final 16
1984-85	27-9	75.0	9-5	Tied 1st	Finalist	7th	7th	NCAA Final 8
1985-86	28-6	82.4	10-4	3rd	Quarterfinalist	8th	8th	NCAA Final 16
1986-87	32-4	88.9	14-0	1st	Finalist	2nd	3rd	NCAA Final 8
1987-88	27-7	79.4	11-3	1st	Finalist	7th	8th	NCAA Final 8
1988-89	29-8	78.4	9-5	Tied 2nd	Champion	5th	4th	NCAA Final 16
1989-90	21-13	61.8	8-6	Tied 3rd	Quarterfinalist			NCAA Final 16

10-4 2nd

14-2 1st

11-5 2nd

Tied 1st

10-6 3rd 11-5 Tied 2nd

Years in ACC

Years in ACC

11

36

23-10 34-4

28-7

21-11

ACC TOURNAMENT TITLES WON BY COACH

ACC REGULAR-SEASON TITLES WON BY COACH

69.7

89.5

80.0

65.6

Titles

Titles

1991-92

1992-93

1993-94

1995-96

1996-97

36 Years

YEAR-BY-YEAR WITH DEAN SMITH AT NORTH CAROLINA

that you can do, then he won't be out promising your job to another high school player.' And if you think about it, that made a lot of sense."

Champion

Champion

Quarterfinalist

Champion 13 ACC titles

Finalist

Finalist

Hall of Famer Larry Brown: "Nobody's done it better over a longer period of time than he has. He won in the '60s, '70s, '80s and '90s and if you look at his teams, they've always been innovative, he hasn't been lost

or left behind. He's always stayed ahead. He's kept young. He's learned to deal with all kinds of athletes and the changes we've all faced."

12th

4th

1st

25th 24th

4th 4th

Smith was the winningest coach in the history of the NCAA Tournament with 65 victories (currently second). In 36 ACC Tournaments, he had a coaching record of 58-23, a winning percentage of .716.

Smith, who played for the legendary Phog Allen at Kansas in the early 1950s, is one of only two men to both play on and coach an NCAA championship team. Smith was a mem-

ber of the Jayhawk squad that won college basketball's top prize in 1952. He then coached the Tar Heels to national titles in 1982 and 1993. Bob Knight is the other person to accomplish the feat. Knight played on Ohio State's 1960 championship team and then coached Indiana to three titles.

After taking Carolina to the NCAA championship game in 1977, Smith was named National Coach of the Year by the NABC. He received similar honors from the U.S. Basketball Writers Association and Basketball Weekly in 1979 and from Medalist in 1982. He was named the Naismith National Coach of the Year in 1993 after leading the Tar Heels to the national crown.

In 1993, the Atlantic Coast Sportswriters Association named Smith the ACC Coach of the Year, an honor he received on seven previous occasions as well—1967, 1968, 1971, 1976, 1977, 1979 and 1988.



FRANK McGUIRE



EDUCATION

✓ St. John's '36

different schools

NCAA championship

coach of the year.

Hall of Fame

COACHING HIGHLIGHTS

✓ Is the only coach in history to

win ACC championships at two

✓ Is a member of the Naismith

✓ Coached Carolina to the 1957

✓ Was a three-time national

Frank McGuire came to Chapel Hill prior to the 1952-53 season after five seasons at St. John's. His 1952 team had reached the NCAA championship game before losing to Kansas.

His nine-year record was 164-58. Carolina finished first or tied for first place in the Atlantic Coast Conference standings five times in this period.

With his many contacts among New York high school coaches, he developed a pipeline of top talent for Carolina. This "underground railroad" brought players like Lennie Rosenbluth, Tommy Kearns, Pete Brennan, Joe Quigg and Bob Cunningham to Chapel Hill. They were the starters on McGuire's greatest team — the 1957 squad that went 32-0 and swept the NCAA title.

McGuire also brought New York-area stars like York Larese, Doug Moe, Donnie Walsh, Larry Brown and Billy Cunningham to Carolina.

The highlight of McGuire's Tar Heel career was the 1957 season. Rosenbluth was one of the national scoring leaders, averaging 28.0 points a game. Of Carolina's 32 victories, 13 were by 10 points or less.

The 1957 Final Four is regarded as one of the most exciting ever played. Carolina topped Michigan State, 74-70, in a triple-overtime semi-final game. The next game the Tar Heels had to go three overtimes again before outlasting Kansas, featuring Wilt Chamberlain, 54-53.

McGuire hired Dean Smith to be his top assistant prior to the 1958-59

season. Smith replaced McGuire when he moved to the NBA in 1961.

As coach of the Philadelphia Warriors, he led his team to a 49-31 record. The Warriors—with Hall of Famers Paul Arizin, Tom Gola and Chamberlain—lost to the Boston Celtics in the Eastern Conference finals.

McGuire returned to the college ranks for the 1964-65 season at South Carolina. He compiled a 283-142 record in 16 seasons with the Gamecocks. That gave him a career record of 549-236 in 30 years. He led South Carolina to its only ACC regular-season title in 1970 and only ACC Tournament championship in 1971.

McGuire, a member of the Naismith Hall of Fame, was the first coach in history to win 100 games at three schools and also to take two schools to the NCAA championship game. He remains the only man in history to win ACC titles at two schools.

He was named national coach of the year three times—in 1952 at St. John's, 1957 at Carolina and 1970 at South Carolina.

A banner honoring the 1957 perfect season was hung in the Smith Center in 2007.



Lennie Rosenbluth and McGuire led the Tar Heels to the 1957 NCAA title.

Seasons	Name	No. of Years	W-L	Pct.
1911-14	Nat Cartmell	4	25-24	51.0
1915-16	Charles Doak	2	18-16	52.9
1917-19	Howell Peacock	3	23-14	62.2
1920-21	Fred Boye	2	19-17	52.8
1922-23	No Coach	2	30-7	81.1
1924	Norman Shepard	1	26-0	100.0
1925	Monk McDonald	1	20-5	80.0
1926	Harlan Sanborn	1	20-5	80.0
1927-31	James Ashmore	5	80-37	68.4
1932-35	George Shepard	4	69-16	81.2
1936-39	Walter Skidmore	4	65-25	72.2
1940-44	Bill Lange	5	85-41	67.5
1945-46	Ben Carnevale	2	52-11	82.5
1947-52	Tom Scott	6	100-65	60.6
1953-61	Frank McGuire	9	164-58	73.9
1962-97	Dean Smith	36	879-254	77.6
1997-2000	Bill Guthridge	3	80-28	74.1
2000-03	Matt Doherty	3	53-43	55.2
2003-present	Roy Williams	6	176-37	81.1
Totals		99	1,984-703	73.8

BILL GUTHRIDGE



HEAD COACHING RECORD

80-28, three seasons

✓ B.S., Mathematics
Kansas State '60
✓ M.A., Education
Kansas State '63

COACHING HIGHLIGHTS

✓ Won more games (58) in his first two years than any coach in NCAA history and shares the NCAA record for most wins by a three-year coach (80).

✓ Was just the second coach in history to lead teams to two Final Fours in his first three seasons as a head coach.

a head coach.

Was the consensus national coach of the year in 1997-98.

Was a part of 14 Final Fours, including one as a player, 11 as an assistant coach and two as a head coach.

Bill Guthridge led the Tar Heels to two Final Fours in three years as head coach and was consensus National Coach of the Year in 1998. He won more games than any college head coach in history after one and two seasons and tied Everett Case for most coaching victories after three years. He played or coached in 14 Final Fours, more than any person in NCAA history.

That includes two as a head coach at Carolina, 10 as a Tar Heel assistant coach, and one each as a player and assistant coach at his alma mater, Kansas State.

Guthridge was Dean Smith's assistant for 30 years. He joined the UNC staff in 1967 after five years as assistant to Tex Winter at Kansas State. In his 33 seasons at Carolina, the Tar Heels won two NCAA championships (1982 and 1993), played in 12 Final Fours, won the ACC Tournament championship 13 times and played in the ACC Tournament championship game a total of 22 times.

He was a part of 867 wins in 33 seasons at Carolina and 960 college coaching victories overall, including 93 wins on the staff at Kansas State. He was on the sidelines for a record 73 NCAA Tournament victories, in-

cluding 71 at Carolina and two at Kansas State.

The Parsons, Kan., native posted an 80-28 record in three seasons as Carolina's head coach. Guthridge led the 1998 and 2000 UNC teams


to the Final Four, becoming just the second man in history to lead teams to two Final Fours in his first three seasons as a head coach. He was the consensus National Coach of the Year in 1997-98. That year, UNC went 34-4, and Guthridge set the NCAA record for wins by a first-year head coach with 34. He led UNC to the 1998 ACC Tournament championship and was the ACC Coach of the Year.

He coached 1997-98 National

He coached 1997-98 National Player of the Year Antawn Jamison and 1998-99 NBA Rookie of the Year Vince Carter. In his tenure at UNC, he coached five National Players of the Year, six ACC Players of the Year, five ACC Rookies of the Year and 28 first-team All-ACC players. He also coached 66 players who were selected in the NBA and/or ABA Drafts.

Guthridge was an assistant coach under Dean Smith in 1976 when the United States won the Olympic gold medal in Montreal.

A banner honoring his many contributions to UNC basketball hangs in the rafters of the Smith Center. The Tar Heels' locker-room was dedicated in his honor in 2007.







NCAA TOURNAMENT HISTORY

ALL-TIME APPEARANCES				
Team	No.			
Kentucky	49			
North Carolina	41			
UCLA	41			
Kansas	38			
Indiana	35			
Louisville	35			

NCAA TOURNAMENT RECORDS

ALL-TIME CONSECUTIVE APPEARANCES

Team	No.
North Carolina, 1975-2001	27
Kansas, 1990-present	20
Indiana, 1986-2003	18
Kentucky, 1992-2008	17
five teams, most recently Duke (active)	14

ALL-TIME TOURNAMENT GAMES

ream	NO.
Kentucky	142
North Carolina	141
UCLA	128
Kansas	121
Duke	118

ALL-TIME TOURNAMENT WINS

leam	No.
North Carolina	102
Kentucky	98
UCLA	95
Duke	88
Kansas	84

TOURNAMENT WINNING PERCENTAGE

Team	Pct. (Record)
Duke	74.6 (88-30)
UCLA	73.4 (94-34)
North Carolina	72.3 (102-39)
Florida	72.2 (26-10)
Kansas	69.4 (84-37)

CAROLINA'S NCAA TOURNAMENT SUCCESS

NCAA Tournament Appearances (41)

1941, 1946, 1957, 1959, 1967, 1968, 1969, 1972, 1975, 1976, 1977, 1978, 1979, 1980, 1981, 1982, 1983, 1984, 1985, 1986, 1987, 1988, 1989, 1990, 1991, 1992, 1993, 1994, 1995, 1996, 1997, 1998, 1999, 2000, 2001, 2004, 2005, 2006, 2007, 2008, 2009

NCAA Championships (5)

1957, 1982, 1993, 2005, 2009

NCAA Championship Game Appearances (9) 1946, 1957, 1968, 1977, 1981, 1982, 1993, 2005,

1946, 1957, 1968, 1977, 1981, 1982, 1993, 2005, 2009

NCAA Final Four Appearances (18*)

1946, 1957, 1967, 1968, 1969, 1972, 1977, 1981, 1982, 1991, 1993, 1995, 1997, 1998, 2000, 2005, 2008, 2009

NCAA Regional Final Appearances (24)

1941, 1946, 1957, 1967, 1968, 1969, 1972, 1977, 1981, 1982, 1983, 1985, 1987, 1988, 1991, 1993, 1995, 1997, 1998, 2000, 2005, 2007, 2008, 2009

NCAA Sweet 16 Appearances (23*)

1975, 1977, 1981, 1982, 1983, 1984, 1985, 1986, 1987, 1988, 1989, 1990, 1991, 1992, 1993, 1995, 1997, 1998, 2000, 2005, 2007, 2008, 2009

*NCAA record













CAROLII	NA VS. O	PPONENTS
Opponent	Record	Last Played
Air Force	1-0	2004
Alabama-Birmingham	1-0	1986
Alabama	2-1	1992
Arizona	0-2	1997
Arkansas	2-2	2008
Auburn	1-0	1985
Boston College	2-1	1994
California	1-0	1997
Canisius	1-0	1957
Charlotte	1-0	1998
Cincinnati	1-0	1993
Colorado	1-0	1997
Connecticut	1-0	1998
Dartmouth	0-1	1941
Davidson	2-0	1969
Dayton	0-1	1967
Drake	0-1	1969
Dusquene	1-0	1969
East Carolina	1-0	1993
Eastern Kentucky	1-0	2007
Eastern Michigan	1-0	1991
Fairfield	1-0	1997
Florida	0-1	2000
Florida State	0-1	1972
George Mason	0-1	2006
Georgetown	2-1	2007
Georgia	0-1	1983
Gonzaga	1-0	2009
Houston	1-1	1992
Illinois	1-0	2005
Indiana	0-2	1984
Iowa State	2-0	2005
James Madison	2-0	1983
Kansas	2-2	2008
Kansas State	1-0	1981
Kentucky	2-0	1995
Liberty	1-0	1994
Louisiana State	1-0	2009
Louisville	3-1	2008
Loyola Marymount	1-0	1988
Marquette	0-1	1977
Miami (Ohio)	1-0	1992
Michigan	3-1	1993
Michigan State	5-0	2009
Middle Tennessee State	1-0	1985

IN THE NCAA TO	URNAM	ENT
Opponent	Record	Last Played
Missouri	1-0	2000
Mount St. Mary's	1-0	2008
Murray State	2-0	2006
Navy	1-1	1998
New Mexico State	1-0	1975
New Orleans	1-0	1996
New York	1-0	1946
North Texas	1-0	1988
Northeastern	1-0	1991
Notre Dame	3-0	1987
Oakland	1-0	2005
Ohio State	3-1	1992
Oklahoma	2-0	2009
Oklahoma A&M	0-1	1946
Pennsylvania	2-1	1987
Penn State	0-1	2001
Pittsburgh	1-1	1981
Princeton	2-0	2001
Purdue	1-1	1977
Radford	1-0	2009
Rhode Island	1-0	1993
San Francisco	0-1	1978
South Carolina	1-0	1972
Southern	1-0	1989
Southern California (USC)	1-0	2007
St. Bonaventure	1-0	1968
Southwest Missouri St.	1-0	1990
Stanford	1-0	2000
Syracuse	1-2	1987
Temple	2-0	1991
Tennessee	1-0	2000
Texas	0-1	2004
Texas A&M	0-1	1980
Texas Tech	0-1	1996
Tulsa	1-0	2000
UCLA	1-1	1989
UNLV	1-0	1977
Utah	2-1	1998
Villanova	4-1	2009
Virginia	1-0	1981
Washington State	1-0	2008
Weber State	0-1	1999
Wisconsin	1-0	2005
Yale	1-0	1957
Total	102-39	





The Tar Heels hoist the 1993 NCAA championship trophy.



Carolina reached its fourth Final Four in six years in 1972.

HOW UNC PERFORMS (by seed)						
Seed	W-L	Year(s)				
1	47-9	1979, 1982, 1984, 1987, 1991,				
		1993, 1994, 1997, 1998, 2005,				
		2007, 2008, 2009				
2	19-7	1981, 1983, 1985, 1988, 1989,				
		1995, 2001				
3	3-4	1980, 1986, 1999, 2006				
4	2-1	1992				
6	2-2	1996, 2004				
8	6-2	1990, 2000				

U	INC VS. SEEDS	
IN NCAA	TOURNAMENT PLAY	r

Seed	W-L	Last Faced (opponent)
1	7-3	2008 (Kansas)
2	5-5	2009 (Michigan State)
2 3 4 5 6 7 8 9	6-5	2009 (Villanova)
4	6-4	2009 (Gonzaga)
5	6-1	2007 (USC)
6	5-1	2005 (Wisconsin)
7	4-1	2001 (Penn State)
8	5-1	2009 (LSU)
9	9-2	2008 (Arkansas)
	4-0	1991 (Temple)
11	3-1	2006 (George Mason)
12	1-0	1991 (Eastern Michigan)
13	1-0	1992 (Miami of Ohio)
14	2-1	2006 (Murray State)
15	5-0	2001 (Princeton)
16	10-0	2009 (Radford)

UNC'S WON-LOSS RECORD AT NCAA TOURNAMENT SITES

AI NCAA IO		I SIIES
Site	Record	Last
Atlanta, Ga.	3-2	1989
Austin, Texas	4-0	2000
Birmingham, Ala.	5-1	2000
Charlotte, N.C.	9-0	2008
Cincinnati, Ohio	2-0	1992
College Park, Md.	6-0	1977
Dallas, Texas	0-1	1990
Dayton, Ohio	1-2	2006
Denton, Texas	0-1	1980
Denver, Colo.	1-1	2004
Detroit, Mich.	2-0	2009
East Rutherford, N.J.	6-2	2007
El Paso, Texas	1-0	1981
Greensboro, N.C.	5-0	2009
Hartford, Conn.	2-0	1998
Houston, Texas	0-1	1986
Indianapolis, Ind.	0-3	2000
Kansas City, Mo.	2-0	1957
Landover, Md.	1-1	1994
Lexington, Ky.	0-2	1992
Los Angeles, Calif.	2-2	1972
Louisville, Ky.	0-4	1969
Madison, Wis.	0-2	1941
Memphis, Tenn.	2-0	2009
Morgantown, W.Va.	2-0	1972
New Orleans, La.	5-1	2001
New York, N.Y.	3-2	1959
Ogden, Utah	2-0	1986
Philadelphia, Pa.	3-1	1981
Providence, R.I.	1-1	1975
Raleigh, N.C.	7-1	2008
Richmond, Va.	1-1	1996
St. Louis, Mo.	2-0	2005
Salt Lake City, Utah	4-0	1988
San Antonio, Texas	0-2	2008
Seattle, Wash.	1-3	1999
South Bend, Ind.	2-0	1985
Syracuse, N.Y.	7-1	2005
Tallahassee, Fla.	2-0	1995
Tempe, Ariz.	0-1	1978
Winston Salem, N.C.	6-0	2007
Total	102-39	

CAROLINA BASKETBALL 2009-10



NCAA TOURNAMENT RESULTS

			ILNI IILSU				
Year	Date	Round	Opponent (Seeds-UNC/Opp.) W/L	Score	Site	Arena
1941	March 21	East Semifinal	Pittsburgh	<u> </u>	20-26	Madison, Wis.	Wisconsin Field House
1941	March 22	East Consolation	Dartmouth	L	59-60	Madison, Wis.	Wisconsin Field House
1946	March 21	East Semifinal	NYU	W	57-49	New York, N.Y.	Madison Square Garden
1946	March 23	FF- East Final	Ohio State	W (ot)	60-57	New York, N.Y.	Madison Square Garden
1946	March 26	FF- National Championship	Oklahoma A&M	Ĺ	40-43	New York, N.Y.	Madison Square Garden
1957	March 12	East First	Yale	W	90-74	New York, N.Y.	Madison Square Garden
1957	March 15	East Semifinal	Canisius	W	87-75	Philadelphia, Pa.	Palestra
1957	March 16	East Final	Syracuse	W	67-58	Philadelphia, Pa.	Palestra
1957	March 22	FF- National Semifinal	Michigan State	W (3ot)		Kansas City, Mo.	Municipal Auditorium
1957	March 23	FF- National Championship	Kansas	W (3ot)	54-53	Kansas City, Mo.	Municipal Auditorium
1959	March 10	East First Round	Navy	L	63-76	New York, N.Y.	Madison Square Garden
1967	March 17	East Semifinal	Princeton	W (ot)		College Park, Md.	Cole Field House
1967	March 18	East Final	Boston College	W	96-80	College Park, Md.	Cole Field House
1967	March 24	FF- National Semifinal	Dayton	L	62-76	Louisville, Ky.	Freedom Hall
1967	March 25	FF- National Consolation	Houston	L	62-84	Louisville, Ky.	Freedom Hall
1968	March 15	East Semifinal	St. Bonaventure	W	91-72	Raleigh, N.C.	Reynolds Coliseum
1968	March 16	East Final	Davidson	W	70-66	Raleigh, N.C.	Reynolds Coliseum
1968	March 22	FF- National Semifinal	Ohio State	W	80-66	Los Angeles, Calif.	Sports Arena
1968	March 23	FF- National Championship	UCLA	L	55-78	Los Angeles, Calif.	Sports Arena
1969	March 13	East Semifinal	Duquesne	W	79-78	College Park, Md.	Cole Field House
1969	March 15	East Final	Davidson	W	87-85	College Park, Md.	Cole Field House
1969	March 20	FF- National Semifinal	Purdue	L	65-92	Louisville, Ky.	Freedom Hall
1969	March 22	FF- National Consolation	Drake	L	84-104	Louisville, Ky.	Freedom Hall
1972	March 16	East Semifinal	South Carolina	W	92-69	Morgantown, W. Va.	WVU Coliseum
1972	March 18	East Final	Penn	W	73-59	Morgantown, W. Va.	WVU Coliseum
1972	March 23	FF- National Semifinal	Florida State	L	75-79	Los Angeles, Calif.	Sports Arena
1972	March 25	FF- National Consolation	Louisville	W	105-91	Los Angeles, Calif.	Sports Arena
1975	March 15	East First	New Mexico State	W	93-69	Charlotte, N.C.	Charlotte Coliseum
1975	March 20	East Semifinal	Syracuse	L	76-78	Providence, R.I.	Providence Civic Center
1975	March 22	East Consolation	Boston College	W	110-90	Providence, R.I.	Providence Civic Center
1976	March 13	Mideast First	Alabama	L	64-79	Dayton, Ohio	University of Dayton Arena
1977	March 12	East First	Purdue	W	69-66	Raleigh, N.C.	Reynolds Coliseum
1977	March 17	East Semifinal	Notre Dame	W	79-77	College Park, Md.	Cole Field House
1977	March 19	East Final	Kentucky	W	79-72	College Park, Md.	Cole Field House
1977	March 26	FF- National Semifinal	UNLV	W	84-83	Atlanta, Ga.	Omni
1977	March 28	FF- National Championship	Marquette	L	59-67	Atlanta, Ga.	Omni
1978	March 11	West Second	San Francisco	L	64-68	Tempe, Ariz.	University Activities Center
1979	March 11	East Second	Penn (1/9)	L	71-72	Raleigh, N.C.	Reynolds Coliseum
1980	March 9	Midwest Second	Texas A&M (3/6)	L (2ot)	61-78	Denton, Texas	NTSU Coliseum
1981	March 15	West Second	Pittsburgh (2/10)	W	74-57	El Paso, Texas	Special Events Center
<u>1981</u>	March 19	West Semifinal	Utah (2/3)	W	61-56	Salt Lake City, Utah	Special Events Center
1981	March 21	West Final	Kansas State (2/8)	W	82-68	Salt Lake City, Utah	Special Events Center
1981	March 28	FF- National Semifinal	Virginia (2/1)	W	78-65	Philadelphia, Pa.	Spectrum
1981	March 30	FF- National Championship	Indiana (2/3)	L	50-63	Philadelphia, Pa.	Spectrum
1982	March 13	East Second	James Madison (1/9)	W	52-50	Charlotte, N.C.	Charlotte Coliseum
1982	March 19	East Semifinal	Alabama (1/4)	W	74-69	Raleigh, N.C.	Reynolds Coliseum
1982	March 21	East Final	Villanova (1/3)	W	70-60	Raleigh, N.C.	Reynolds Coliseum
1982	March 27	FF- National Semifinal	Houston (1/6)	W	68-63	New Orleans, La.	Superdome
1982	March 29	FF- National Championship	Georgetown (1/1)	W	63-62	New Orleans, La.	Superdome
1983	March 19	East Second	James Madison (2/10)	W	68-49	Greensboro, N.C.	Greensboro Coliseum
1983	March 25	East Semifinal	Ohio State (2/3)	W	64-51	Syracuse, N.Y.	Carrier Dome
1983	March 27	East Final	Georgia (2/4)	L	77-82	Syracuse, N.Y.	Carrier Dome
			5 , ,			•	




mm.	IASTERNILL T	K				
-19			HIS	то	RY	,

		waterial .					
Year	Date	Round	Opponent (Seeds-UNC/Opp.)	W/L	Score	Site	Arena
1984	March 17	East Second	Temple (1/8)	W	77-66	Charlotte, N.C.	Charlotte Coliseum
1984	March 22	East Semifinal	Indiana (1/4)	L	68-72	Atlanta, Ga.	Omni
			,			,	
1985	March 14	Southeast First	Middle Tennessee State (2/15)	W	76-57	South Bend, Ind.	Joyce Athletic Center
1985	March 16	Southeast Second	Notre Dame (2/7)	W	60-58	South Bend, Ind.	Joyce Athletic Center
1985	March 22	Southeast Semifinal	Auburn (2/11)	W	62-56	Birmingham, Ala.	Jefferson Coliseum
1985	March 24	Southeast Final	Villanova (2/8)	Ë	44-56	Birmingham, Ala.	Jefferson Coliseum
1000	Maron 24	Courredot i mai	VIII a 110 V a (270)	_	11 00	Birriingham, 7 ia.	denergen Gondeum
1986	March 13	West First	Utah (3/14)	W	84-72	Ogden, Utah	Dee Events Center
1986	March 15	West Second	Alabama-Birmingham (3/6)	W	77-59	Ogden, Utah	Dee Events Center
1986	March 20	West Semifinal	Louisville (3/2)	L	79-94	Houston, Texas	Summit
1900	March 20	west semilinal	Louisville (3/2)	L	79-94	nousion, lexas	Summi
4007	M	Foot First	D (4/40)	14/	440.00	01	01
1987	March 12	East First	Penn (1/16)	W	113-82	Charlotte, N.C.	Charlotte Coliseum
1987	March 14	East Second	Michigan (1/9)	W	109-97	Charlotte, N.C.	Charlotte Coliseum
1987	March 19	East Semifinal	Notre Dame (1/5)	W	74-68	East Rutherford, N.J.	Meadowlands
1987	March 21	East Final	Syracuse (1/2)	L	75-79	East Rutherford, N.J.	Meadowlands
1988	March 17	West First	North Texas State (2/15)	W	83-65	Salt Lake City, Utah	Huntsman Center
1988	March 19	West Second	Loyola Marymount (2/10)	W	123-97	Salt Lake City, Utah	Huntsman Center
1988	March 25	West Semifinal	Michigan (2/3)	W	78-69	Seattle, Wash.	Kingdome
1988	March 27	West Final	Arizona (2/1)	L	52-70	Seattle, Wash.	Kingdome
1989	March 17	Southeast First	Southern (2/15)	W	93-79	Atlanta, Ga.	Omni
1989	March 19	Southeast Second	UCLA (2/7)	W	88-81	Atlanta, Ga.	Omni
1989	March 23	Southeast Semifinal	Michigan (2/3)	L	87-92	Lexington, Ky.	Rupp Arena
			3			5 , ,	
1990	March 15	Midwest First	SW Missouri State (8/9)	W	83-70	Austin, Texas	Erwin Center
1990	March 17	Midwest Second	Oklahoma (8/1)	W	79-77	Austin, Texas	Erwin Center
1990	March 22	Midwest Semifinal	Arkansas (8/4)	L	73-96	Dallas, Texas	Reunion Arena
			7	_		zanas, rexas	
1991	March 15	East First	Northeastern (1/16)	W	101-66	Syracuse, N.Y.	Carrier Dome
1991	March 17	East Second	Villanova (1/9)	W	84-69	Syracuse, N.Y.	Carrier Dome
1991	March 22	East Semifinal	Eastern Michigan (1/12)	W	93-67	East Rutherford, N.J.	Meadowlands
1991	March 24	East Final	Temple (1/10)	W	75-72	East Rutherford, N.J.	Meadowlands
1991	March 30	FF- National Semifinal	Kansas (1/3)	L	73-72	Indianapolis, Ind.	Hoosier Dome
1991	March 30	FF- National Semininal	Kansas (1/3)	L	13-19	mulanapolis, mu.	Hoosier Dome
4000	Manala 10	Couldback First	Miami (Ohia) (4/42)	14/	CO CO	Cincinnati Ohia	Diversity California
1992	March 19	Southeast First	Miami (Ohio) (4/13)	W	68-63	Cincinnati, Ohio	Riverfront Coliseum
1992	March 21	Southeast Second	Alabama (4/5)	W	64-55	Cincinnati, Ohio	Riverfront Coliseum
1992	March 27	Southeast Semifinal	Ohio State (4/1)	L	73-80	Lexington, Ky.	Rupp Arena
1993	March 18	East First	East Carolina (1/16)	W	85-65	Winston-Salem, N.C.	Joel Coliseum
1993	March 20	East Second	Rhode Island (1/8)	W	112-67	Winston-Salem, N.C.	Joel Coliseum
1993	March 26	East Semifinal	Arkansas (1/4)	W	80-74	East Rutherford, N.J.	Meadowlands
<u>1993 </u>	March 28	East Final			75-68	East Rutherford, N.J.	Meadowlands
1993	April 3	FF- National Semifinal	Kansas (1/2)		78-68	New Orleans, La.	Superdome
1993	April 5	FF- National Championship	Michigan (1/1)	W	77-71	New Orleans, La.	Superdome
1994	March 18	East First	Liberty (1/16)	W	71-51	Landover, Md.	US Air Arena
1994	March 20	East Second	Boston College (1/9)	L	72-75	Landover, Md.	US Air Arena
1995	March 17	Southeast First	Murray State (2/15)	W	80-70	Tallahassee, Fla.	Leon County Civic Center
1995	March 19	Southeast Second	Iowa State (2/7)	W	73-51	Tallahassee, Fla.	Leon County Civic Center
1995	March 23	Southeast Semifinal	Georgetown (2/6)	W	74-64	Birmingham, Ala.	Jefferson Civic Center
1995	March 25	Southeast Final	Kentucky (2/1)	W	74-61	Birmingham, Ala.	Jefferson Civic Center
1995	April 1	FF- National Semifinal	Arkansas (2/2)	L	68-75	Seattle, Wash.	Kingdome
	, .p		,aeae (=/=/	_		o outilo, rruo	g
1996	March 15	East First	New Orleans (6/11)	W	83-62	Richmond, Va.	Richmond Coliseum
1996	March 17	East Second	Texas Tech (6/3)	L	73-92	Richmond, Va.	Richmond Coliseum
1330	Maich 17	Last Second	Texas Tech (0/5)	_	13-32	McIlliona, va.	Niciliiona Collseam
1997	March 13	East First	Fairfield (1/16)	W	82-74	Winston-Salem, N.C.	Joel Coliseum
1997	March 15	East Second	Colorado (1/9)	W	73-56	Winston-Salem, N.C.	Joel Coliseum
1997	March 21	East Semifinal	California (1/5)	W	63-57	Syracuse, N.Y.	Carrier Dome
1997	March 23	East Final	Louisville (1/6)	W	97-74	Syracuse, N.Y.	Carrier Dome
1997	March 29	FF- National Semifinal	Arizona (1/4)	L	58-66	Indianapolis, Ind.	RCA Dome
4000	N4	Foot Firet	NI=: ::: (4 (4 0)	141	00.50	Handfand C	Handfand Obda O
1998	March 12	East First	Navy (1/16)	W	88-52	Hartford, Conn.	Hartford Civic Center
1998	March 14	East Second			93-83	Hartford, Conn.	Hartford Civic Center
1998	March 19	East Semifinal	Michigan State (1/4)	W	73-58	Greensboro, N.C.	Greensboro Coliseum
1998	March 21	East Final	Connecticut (1/2)	W	75-64	Greensboro, N.C.	Greensboro Coliseum
1998	March 28	FF- National Semifinal	Utah (1/2)	L	59-65	San Antonio, Texas	Alamodome


CAROLINA BASKETBALL 2009-10

		10	
d	A A	作こ	E ral
	8	1 11	数
		XE	

Year 1999	Date March 11	Round West First	Opponent (Seeds-UNC/Opp.) Weber State (3/14)	W/L L	Score 74-76	Site Seattle, Wash.	Arena Key Arena
2000	March 17	South First	Missouri (8/9)	W	84-70	Birmingham, Ala.	Jefferson Civic Center
2000	March 19	South Second	Stanford (8/1)	W	60-53	Birmingham, Ala.	Jefferson Civic Center
2000	March 24	South Semifinal	Tennessee (8/4)	W	74-69	Austin, Texas	Erwin Center
2000	March 26	South Final	Tulsa (8/7)	W	59-55	Austin, Texas	Erwin Center
2000	April 3	FF- National Semifinal	Florida (8/5)	L	59-71	Indianapolis, Ind.	RCA Dome
2001	March 16	South First	Princeton (2/15)	W	70-48	New Orleans, La.	Superdome
2001	March 18	South Second	Penn State (2/7)	L	74-82	New Orleans, La.	Superdome
2004	March 18	South First	Air Force (6/11)	W	63-52	Denver, Colo.	Pepsi Center
2004	March 20	South Second	Texas (6/3)	L	75-78	Denver, Colo.	Pepsi Center
2005	March 18	East First	Oakland (Mich.) (1/16)	W	96-68	Charlotte, N.C.	Charlotte Coliseum
2005	March 20	East Second	Iowa State (1/8)	W	92-65	Charlotte, N.C.	Charlotte Coliseum
2005	March 25	East Semifinal	Villanova (1/5)	W	67-66	Syracuse, N.Y.	Carrier Dome
2005	March 27	East Final	Wisconsin (1/6)	W	88-82	Syracuse, N.Y.	Carrier Dome
2005	April 2	FF- National Semifinal	Michigan State (1/5)	W	87-71	St. Louis, Mo.	Edward Jones Dome
2005	April 4	FF- National Championship	Illinois (1/1)	W	75-70	St. Louis, Mo.	Edward Jones Dome
2006	March 17	East First	Murray State (3/14)	W	69-65	Dayton, Ohio	University of Dayton Arena
2006	March 19	East Second	George Mason (3/11)	L	60-65	Dayton, Ohio	University of Dayton Arena
2007	March 15	East First	Eastern Kentucky (1/16)	W	86-65	Winston-Salem, N.C.	Joel Coliseum
2007	March 17	East Second	Michigan State (1/9)	W	81-67	Winston-Salem, N.C.	Joel Coliseum
2007	March 23	East Semifinal	Southern California (1/5)	W	74-64	East Rutherford, N.J.	Meadowlands
2007	March 25	East Final	Georgetown (1/2)	L (ot)	84-96	East Rutherford, N.J.	Meadowlands
2008	March 21	East First	Mount St. Mary's (1/16)	W	113-74	Raleigh, N.C.	RBC Center
2008	March 23	East Second	Arkansas (1/9)	W	108-77	Raleigh, N.C.	RBC Center
2008	March 27	East Semifinal	Washington State (1/4)	W	68-47	Charlotte, N.C.	Bobcats Arena
2008	March 29	East Final	Louisville (1/3)	W	83-73	Charlotte, N.C.	Bobcats Arena
2008	April 5	FF- National Semifinal	Kansas (1/1)	L	66-84	San Antonio, Texas	Alamaodome
2009	March 19	South First	Radford (1/16)	W	101-58	Greensboro, N.C.	Greensboro Coliseum
2009	March 21	South Second	LSU (1/8)	W	84-70	Greensboro, N.C.	Greensboro Coliseum
2009	March 27	South Semifinal	Gonzaga (1/4)	W	98-77	Memphis, Tenn.	FedExForum
2009	March 29	South Final	Oklahoma (1/2)	W	72-60	Memphis, Tenn.	FedExForum
2009	April 4	FF- National Semifinal	Villanova (1/3)	W	83-69	Detroit, Mich.	Ford Field
2009	April 6	FF-National Championship	Michigan State (1/2)	W	89-72	Detroit, Mich.	Ford Field



Marvin Williams slams home two points in the 2005 NCAA championship game.



Reyshawn Terry dunks in the 2006 win over Murray State.



The Tar Heels beat Louisville in the 2008 East Regional final to reach their 17th Final Four.



Ed Davis dunks over Oklahoma on the way to the 2009 NCAA championship.





CAA TOURNAMENT TEAM RECORDS

POINTS

123 vs. Loyola Marymount, 1988 (West 2nd Round)

113 vs. Pennsylvania, 1987 (East 1st Round)

113 vs. Mount St. Mary's, 2008 (East 1st Round)

112 vs. Rhode Island, 1993 (East 2nd Round) 110 vs. Boston College, 1975 (East 3rd Place)

Most Points by an Opponent

104 by Drake, 1969 (NCAA 3rd Place)

FIELD GOALS

49 vs. Loyola Marymount, 1988 (West 2nd Round)

44 vs. Boston College, 1975 (East 3rd Place)

44 vs. Arkansas, 2008 (East 2nd Round)

43 vs. Mount St. Mary's, 2008 (East 1st Round)

42 vs. Rhode Island, 1993 (East 2nd Round) Most Field Goals by an Opponent

45 by Drake, 1969 (NCAA 3rd Place)

FIELD GOALS ATTEMPTED

91 vs. Ohio State, 1946 (East Finals)

88 vs. Michigan State, 1957 (NCAA Semifinals)

85 vs. Houston, 1967 (NCAA 3rd Place)

84 vs. Radford, 2009 (South 1st Round)

77 vs. Boston College, 1975 (East 3rd Place)

77 vs. Southern California, 2007 (East Semifinals) Most Field Goals Attempted by an Opponent

103 by Loyola Marymount, 1988 (West 2nd Round)

FIELD GOAL PERCENTAGE

79.0 vs. Loyola Marymount (49-62), 1988 (West 2nd Round)

67.7 vs. Arkansas (44-65), 2008 (East 2nd Round) 65.8 vs. James Madison (25-38), 1983 (East 2nd

65.4 vs. Notre Dame (34-52), 1987 (East Semifinals) 65.3 vs. Syracuse (32-49), 1975 (East Semifinals)

Top Field Goal Percentage by an Opponent 66.7 by Notre Dame (30-45), 1977 (East Semifinals)

FREE THROWS MADE

33 vs. Syracuse, 1957 (East Finals)

33 vs. Louisville, 1972 (NCAA 3rd Place)

33 vs. Kentucky, 1977 (East Finals)

33 vs. Pennsylvania, 1987 (East 1st Round)

32 vs. Princeton, 1967 (East Semifinals)

Most Free Throws by an Opponent

30 by Texas A&M, 1980 (Midwest 2nd Round)

FREE THROWS ATTEMPTED

45 vs. Syracuse, 1957 (East Finals)

45 vs. Pennsylvania, 1987 (East 1st Round) 44 vs. Louisville, 1972 (NCAA 3rd Place)

43 vs. Princeton, 1967 (East Semifinals)

40 vs. Yale, 1957 (East 1st Round)

40 vs. South Carolina, 1972 (East Semifinals)

40 vs. Michigan State, 2009 (NCAA Finals)

Most Free Throws Attempted by an Opponent

48 by Texas A&M, 1980 (Midwest 2nd Round)

FREE THROW PERCENTAGE (at least 10 attempts)

93.8 vs. Oklahoma (15-16), 2009 (South Finals)

91.7 vs. Kentucky (33-36), 1977 (East Finals)

90.0 vs. Ohio State (18-20), 1992 (Southeast Semifinals)

89.5 vs. Notre Dame (17-19), 1977 (East Semifinals)

88.2 vs. Georgia (15-17), 1983 (East Finals)

Top Free Throw Percentage by an Opponent

100.0 by Villanova (12-12), 1991 (East 2nd Round)

REBOUNDS

64 vs. Princeton, 1967 (East Semifinals)

59 vs. Radford, 2009 (South 1st Round)

57 vs. Navy, 1998 (East 1st Round)

56 vs. Loyola Marymount, 1988 (West 2nd Round)

55 vs. Missouri, 2000 (South 1st Round)

Most Rebounds by an Opponent

76 by Houston, 1967 (NCAA 3rd Place)

PERSONAL FOULS

36 vs. Texas A&M, 1980 (Midwest 2nd Round)

27 vs. Florida State, 1972 (NCAA Semifinals)

27 vs. Indiana, 1984 (East Semifinals) 27 vs. Kansas, 1991 (NCAA Semifinals)

26 vs. Georgia, 1983 (East Finals)

26 vs. Louisville, 1986 (West Semifinals)

Most Personal Fouls by an Opponent

31 by Louisville, 1972 (NCAA 3rd Place)

STEALS

16 vs. Alabama, 1976 (Mideast 1st Round)

15 vs. New Mexico State, 1975 (East 1st Round)

14 vs. Iowa State, 2005 (East 2nd Round) 13 vs. Villanova, 1991 (East 2nd Round)

12 vs. San Francisco, 1978 (West 1st Round)

12 vs. Louisville, 1997 (East Finals)

Most Steals by an Opponent

18 by Penn State, 2001 (South 2nd Round)

TURNOVERS

36 vs. Drake, 1969 (NCAA 3rd Place)

30 vs. Louisville, 1972 (NCAA 3rd Place)

27 vs. UNLV, 1977 (NCAA Semifinals) 26 vs. Purdue, 1969 (NCAA Semifinals)

26 vs. Florida State, 1972 (NCAA Semifinals) 26 vs. Loyola Marymount, 1988 (West 2nd Round)

Most Turnovers by an Opponent

28 by New Mexico State, 1975 (East 1st Round)

FEWEST TURNOVERS

2 vs. Fairfield, 1997 (East 2nd Round)

7 vs. San Francisco, 1978 (West 1st Round)

7 vs. UCLA, 1989 (Southeast 2nd Round)

7 vs. Temple, 1991 (East Finals)

7 vs. Arkansas, 2008 (East 2nd Round)

7 vs. Michigan State, 2009 (NCAA Finals)

Fewest Turnovers by an Opponent 5 by Auburn, 1985 (Southeast Semifinals)

5 by Michigan State, 1998 (East Semifinals)

SCORING MARGIN

45 vs. Rhode Island (112-67), 1993 (East 2nd Round)

43 vs. Radford (101-58), 2009 (South 1st)

39 vs. Mount St. Mary's (113-74), 2008 (East 1st

Round)

36 vs. Navy (88-52), 1998 (East 1st Round) 35 vs. Northeastern (101-66), 1991 (East 1st Round)

Highest Scoring Margin by an Opponent

27 by Purdue (92-65), 1969 (NCAA Semifinals)

REBOUND MARGIN

26 vs. Mount St. Mary's (48-22), 2008 (East 1st Round)

25 vs. Missouri (55-30), 2000 (South 1st Round)

24 vs. Navy (57-33), 1998 (East 1st Round)

22 vs. Eastern Kentucky (38-16), 2007 (East 1st Round)

21 vs. Boston College (52-31), 1975 (East 3rd Place)

21 vs. Colorado (52-31), 1997 (East 2nd Round) Highest Rebound Margin by an Opponent

24 by Houston (76-52), 1967 (NCAA 3rd Place)

BLOCKED SHOTS

11 vs. Georgetown, 1995 (Southeast Semifinals)

10 vs. Temple, 1984 (East 2nd Round)

10 vs. Middle Tennessee St., 1985 (Southeast 1st Round)

10 vs. George Mason, 2006 (East 2nd Round)

9 vs. Tennessee, 2000 (South Semifinals)


Most Blocked Shots by an Opponent

11 by Georgetown, 2007 (East Finals)

THREE-POINT FIELD GOALS MADE 12 vs. Oakland, 2005 (East 1st Round)

11 vs. Gonzaga, 2009 (South Semifinals)

11 vs. Villanova, 2009 (NCAA Semifinals) 10 on five occasions, most recently vs. George Mason, 2006 (East 2nd Round)



Tyler Hansbrough broke the ACC scoring record on this free throw during the 43-point win over Radford in the 2009 first round in Greensboro.

Most 3-Point Field Goals Made by an Opponent 14 by Weber State, 1999 (West 1st Round)

THREE-POINT FIELD GOAL ATTEMPTS 30 vs. George Mason, 2006 (East 2nd Round)

28 vs. Arkansas, 1995 (NCAA Semifinals)

28 vs. Texas, 2004 (South 2nd Round)

26 vs. Texas Tech, 1996 (East 2nd Round)

25 vs. Iowa State, 2005 (East 2nd Round) Most 3-Point Field Goal Attempts by an Opponent 40 by Illinois, 2005 (NCAA Final)

THREE-POINT FIELD GOAL PERCENTAGE (at least 7 attempts)

71.4 vs. Kansas (5-7), 1993 (NCAA Semifinals)

70.0 vs. Oklahoma (7-10), 1990 (Midwest 2nd Round) 66.7 vs. Loyola Marymount (6-9), 1988

(West 2nd Round) 66.7 vs. Eastern Michigan (6-9), 1991

(East Semifinals) 63.2 vs. Oakland (12-19), 2005 (East 1st Round)

Highest 3-Point Field Goal Pct. by an Opponent 57.1 by Georgetown (8-14), 2007 (East Finals) -

min. 5 made 55.0 by Kansas (11-20), 1993 (NCAA Semifinals) min. 10 made



NAMENT INDIVIDUAL RECORDS NCAA TO

POINTS

- 39 by Lennie Rosenbluth vs. Canisius, 1957 (East Semifinals)
- 39 by Al Wood vs. Virginia, 1981 (NCAA Semifinals)
- 36 by Mitch Kupchak vs. Boston College, 1975 (East 3rd Place)
- 35 by Charles Scott vs. Drake, 1969 (NCAA 3rd Place) 33 by Tyler Hansbrough vs. Michigan State, 2007
- (East 2nd Round) 32 by Charles Scott vs. Davidson, 1969 (East Finals)
- 32 by Shammond Williams vs. Charlotte, 1998 (East 2nd Round)

Most Points by an Opponent

36 by Rick Mount, Purdue, 1969 (NCAA Semifinals)

36 by Harold Arceneaux, Weber State, 1999 (West 1st Round)

REBOUNDS

- 19 by Lennie Rosenbluth vs. Yale, 1957 (East 1st Round)
- 19 by Robert McAdoo vs. Louisville, 1972 (NCAA 3rd Place)
- 18 by Rusty Clark vs. Boston College, 1967 (East Semifinals)
- 18 by Mike O'Koren vs. Texas A&M, 1980 (Midwest 2nd Round)
- 17 on four occasions; latest: Sean May vs. Iowa State, 2005 (East 2nd Round)

Most Rebounds by an Opponent

20 by Jared Homan, Iowa State, 2005 (East 2nd Round)

FIELD GOALS MADE

- 16 by Charles Scott vs. Drake, 1969 (NCAA 3rd Place)
- 15 by Lennie Rosenbluth vs. Canisius, 1957 (East 1st Round)
- 15 by J.R. Reid vs. Notre Dame, 1987 (East Semifinals)
- 14 on four occasions; latest: Al Wood vs. Virginia, 1981 (NCAA Semifinals)

Most Field Goals Made by an Opponent

16 by Leon Douglas, Alabama, 1976 (Mideast 1st

FIELD GOAL ATTEMPTS

- 42 by Lennie Rosenbluth vs. Michigan State, 1957 (NCAA Semifinals)
- 30 by Lennie Rosenbluth vs. Canisius, 1957 (East 1st Round)
- 26 by Charles Scott vs. Drake, 1969 (NCAA 3rd Place) 23 on four occasions; latest: Rashad McCants vs.
- Texas, 2004 (South 2nd Round) Most Field Goal Attempts by an Opponent
- 28 by Rick Mount, Purdue, 1969 (NCAA Semifinals)

FREE THROWS MADE

- 15 by Ty Lawson vs. Michigan State, 2009 (NCAA Finals)
- 14 by Tyler Hansbrough vs. Georgetown, 2007 (East Finals)
- 14 by Tommy Kearns vs. Syracuse, 1957 (East Finals)
- 13 by Tyler Hansbrough vs. Michigan State, 2007 (East 2nd Round)
- 13 by John Kuester vs. Kentucky, 1977 (East Finals) Most Free Throws by an Opponent
- 11 by Wilt Chamberlain, Kansas, 1957 (NCAA Finals)
- 11 by Sean Elliott, Arizona, 1988 (West Finals)

FREE THROW ATTEMPTS

- 19 by Tommy Kearns vs. Syracuse, 1957 (East Finals) 18 by Ty Lawson vs. Michigan State, 2009 (NCAA
- 17 by Tyler Hansbrough vs. Michigan State, 2007 (East 2nd Round)
- 17 by Ty Lawson vs. Villanova, 2009 (NCAA Semifinals)
- 16 by Tyler Hansbrough vs. Georgetown, 2007 (East Finals)

- 16 by Dick Grubar vs. Princeton, 1967 (East Semifinals)
- 16 by Dennis Wuycik vs. Louisville, 1972 (NCAA 3rd Place)

Most Free Throw Attempts by an Opponent 16 by Wilt Chamberlain, Kansas, 1957 (NCAA Finals)

THREE-POINT FIELD GOALS MADE

- 6 by Shammond Williams vs. Charlotte, 1998 (East 2nd Round)
- 5 on 10 occasions; latest: Wayne Ellington vs. Villanova, 2009 (NCAA Semifinals)
- Most 3-Point Field Goals Made by an Opponent 8 by Greg Francis, Fairfield, 1997 (East 1st Round)

THREE-POINT FIELD GOAL ATTEMPTS

- 12 by Donald Williams vs. Arkansas, 1995 (NCAA Semifinals)
- 12 by Ademola Okulaja vs. Weber State, 1999 (West 1st Round)
- 12 by Rashad McCants vs. Texas, 2004 (South 2nd Round)
- 11 by Kenny Smith vs. Syracuse, 1987 (East Finals) 10 by Ranzino Smith vs. Arizona, 1988 (West Finals)
- 10 by Joseph Forte vs. Florida, 2000 (NCAA Semifinals)
- 10 by Danny Green vs. Villanova, 2009 (NCAA Semifinals)

Most 3-Point Field Goal Attempts by an Opponent

17 by Drew Neitzel, Michigan State, 2007 (East 2nd Round)

ASSISTS

- 12 by Kenny Smith vs. Notre Dame, 1987 (East Semifinals)
- 11 by Kenny Smith vs. Pennsylvania, 1987 (East 1st Round)
- 11 by Steve Bucknall vs. UCLA, 1989 (Southeast 2nd Round)
- 11 by Jeff McInnis vs. New Orleans, 1996 (East 1st Round)
- 10 on seven occasions; latest: Ed Cota vs. Stanford, 2000 (South 2nd Round) Most Assists by an Opponent

11 by Willie McCarter, Drake, 1969 (NCAA 3rd Place)

STEALS

- 8 by Ty Lawson vs. Michigan State, 2009 (NCAA Finals)
- 6 by George Lynch vs. Cincinnati, 1993 (East Finals) 5 by Dave Hanners vs. Alabama, 1976 (Mideast 1st Round)
- 4 on 11 occasions; latest: Tyler Hansbrough vs. Villanova, 2009 (NCAA Semifinals) Most Steals by an Opponent

6 by Vincent Rainey, Murray State, 1995 (Southeast 1st Round)

- **BLOCKED SHOTS** 6 by Warren Martin vs. Middle Tennessee State, 1985 (Southeast 1st Round)
- 6 by Rasheed Wallace vs. Georgetown, 1995 (Southeast Semifinals)
- 5 by George Lynch vs. Oklahoma, 1990 (Midwest 1st Round)
- 4 on 10 occasions, latest: Ed Davis vs. Radford, 2009 (South 1st Round)

Most Blocked Shots by an Opponent


6 by Roy Hibbert, Georgetown, 2007 (East 2nd Round)



Kenny Smith tallied 12 assists in the 1987 East Semifinal win over Notre Dame.



Tyler Hansbrough scored 33 points versus Michigan State in the 2007 NCAA second round in Winston-Salem



Ty Lawson had eight steals in the 2009 NCAA title game win over Michigan State.





09-10

1957 NCAA CHAMPIONS

North Carolina's march toward the NCAA championship in the 1957 Final Four provided legendary head coach Frank McGuire with the defining moment of his career and the Tar Heel faithful with more than a few tense moments.

Battle-torn and weary, the Tar Heels faced a seemingly insurmountable challenge as they headed into the third overtime period against Kansas in the national championship game.

Having already taken three overtime periods to defeat Michigan State in the semifinals, the Tar Heels found themselves without national player of the year Lennie Rosenbluth, who had fouled out in the waning moments of regulation. They were playing a Kansas team led by Hall of Famer Wilt Chamberlain in the not so friendly confines of Kansas City, Mo.

The Tar Heels fought on without Rosenbluth and found themselves

behind by one point in the final seconds of the third overtime. After a missed shot, the ball landed in the hands of junior center Joe Quigg near the top of the key. All that stood between him and the national title was Chamberlain.

Quigg drove the lane, drawing a foul from Chamberlain with six seconds remaining. After a Carolina time out, Quigg, a 72 percent free throw shooter, calmly stepped to the line and drained both shots, securing a 54-53 victory and Carolina's second national championship. Carolina finished the season a perfect 32-0 en route to the Tar Heels' first NCAA title.

Rosenbluth had 20 points and five rebounds in the championship game and Quigg scored 10 points and garnered nine rebounds.

Carolina had its fair share of overtime experience entering the Final

Four, securing an overtime victory over South Carolina and a double overtime victory over Maryland in the regular season.

That experience may have been the difference as the Tar Heels continually came through with clutch plays throughout the Final Four. In the semifinal, neither team was able to open more than a six-point lead as Michigan State tested Carolina's mettle throughout the game.

Junior forward Pete Brennan kept Carolina's championship hopes alive when he nailed



Tommy Kearns and Lennie Rosenbluth in Times Square.

with three seconds remaining in the first overtime to extend the game to another period. Both teams struggled in the second overtime, scoring only one bucket each. Carolina finally pulled away in

the third overtime period, scoring the first six points and holding on to a 74-70 victory.

COACH FRANK McGUIRE

Rosenbluth was the star of the 1957 squad. His 27 points and 8.6 rebounds a game in regular season play led the Tar Heels to the ACC championship and an NCAA tournament berth. Four of the victories came over fellow Big Four and ACC team Wake Forest, with whom Carolina had developed an intense rivalry.

At the end of his senior season, Rosenbluth held on to every major Carolina basketball record except for free-throw percentage and total rebounds in a season.

The championship season was Carolina's only trip to the Final Four under the tutelage of Frank McGuire, who left in 1961 to coach in the NBA. He later went on to coach at South Carolina. In nine years, McGuire led the Tar Heels to three Top 10 finishes and six Top 20 finishes.

	1957 NCAA CHAMPIONSHIP GAME NORTH CAROLINA 54, KANSAS 53 (30T)						
			4057	`	,		
Municina		larch 23,		y, Mo. (7,	778)		
Mullicipa	Auditoi	iuiii, ixai	1303 Oil	y, IVIO. (7,	770)		
Kansas	FG	FT	REB	PF	TP		
King	3-12	5-6	4	4	11		
Elstun	4-12	3-6	4	2	11		
Chamberlain	6-13	11-16	14	3	23		
Parker	2-4	0-0	0	0	4		
Loneski	0-5	2-3	3	2	2		
Billings	0-0	0-0	0	2	0		
Johnson	0-1	2-2	0	1	2		
Totals	15-47	23-33	28	14	53		
	.319	.697					
North Carolina	FG	FT	REB	PF	TP		
Rosenbluth	8-15	4-4	5	5	20		
Cunningham	0-3	0-1	5	4	0		
Brennan	4-8	3-7	11	3	11		
Kearns	4-8	3-7	1	4	11		
Quigg	4-10	2-3	9	4	10		
Lotz	0-0	0-0	2	0	0		
Young	1-1	0-0	3	1	2		
Totals	21-45	12-22	42	21	54		
	.467	.545					
Kansas	22	24	2	0 5	- 53		
North Carolina		17	2	0 6	- 54		
	-						
Rebounds: Kansas 28, North Carolina 42 Officials: Conway, Anderson							

1956-57 STATISTICAL LEADERS					
Player	PPG	RPG			
Lennie Rosenbluth	28.0	8.8			
Pete Brennan	14.7	10.4			
Tommy Kearns	12.8	3.1			
Joe Quigg	10.3	8.6			
Bob Cunningham	7.2	6.7			





Every Carolina Basketball fan remembers "The Shot." It is the most famous play in Tar Heel history and one of the most famous in college athletics. It won Dean Smith his first national championship and launched Michael Jordan as the greatest player in the sport's history.

Eric "Sleepy" Floyd had just hit a jumper in the lane to give Georgetown a 62-61 lead as 61,612 fans looked on at the New Orleans Superdome. Carolina called a timeout with 32 seconds remaining. Smith instructed point guard Jimmy Black to draw the Hoya zone defense to one side of the court and look to get the ball inside to James Worthy. But Black couldn't get the ball to Worthy. Smith had designed the play so that if that happened, Black could swing the ball to an open man on the far side of the court. Black found that open man, freshman Michael Jordan.

Jordan stood 16 feet to the left of the basket. Catch-jump-shoot. No hesitation. The ball found the bottom of the net. Carolina 63, Georgetown 62. Fifteen seconds remained on the clock.

Georgetown's Fred Brown got the ball near mid-court and looked for

an open teammate. He passed the ball in Floyd's direction, but instead found Worthy, who raced downcourt with the ball to seal the victory. It was appropriate that Worthy clinched the win, since he had already muscled and finessed his way through the Hoya defense en route to five dunks and 28 points.

Worthy was not intimidated by the tenacious defense of Hoya freshman center Patrick Ewing, who logged two blocked shots and three steals to go with his 23 points and 11 rebounds. Throughout the game, Wor-

1982 NCAA CHAMPIONSHIP GAME NORTH CAROLINA 63, GEORGETOWN 62

March 29, 1982 Superdome, New Orleans, La. (61,612)

Georgetown	FG	FT	REB	Α	PF	BS	ST	TP
Smith, E.	6-8	2-2	3	5	5	0	0	14
Hancock	0-2	0-0	0	0	1	0	0	0
Ewing	10-15	3-3	11	1	4	2	3	23
Brown	1-2	2-2	2	5	4	0	2	4
Floyd	9-17	0-0	3	5	2	0	4	18
Spriggs	0-2	1-2	1	0	2	0	2	1
Jones	1-3	0-0	0	0	0	0	0	2
Martin	0-2	0-0	0	0	1	0	0	0
Smith, G.	0-0	0-0	0	0	1	0	0	0
Totals	27-51	8-9	22	16	20	2	11	62
	.529	.889						
UNC	FG	FT	REB	Α	PF	BS	ST	TP
Doherty	1-3	2-3	3	1	0	0	0	4
Worthy	13-17	2-7	4	0	3	0	3	28
Perkins	3-7	4-6	7	1	2	1	0	10
Black	1-4	2-2	3	7	2	0	1	4
Jordan	7-13	2-2	9	2	2	0	2	16

Georgetown 32 30 - 62 **North Carolina** 31 32 - 63

25-47

13-22

Turnovers: Georgetown 12 (Brown 4); North Carolina 13 (Do-


herty, Worthy, Jordan 3)

Petersor

Braddock

Totals

Officials: Dabrow, Dibbler, Nichols




thy challenged the Hoyas frontline and hit 13 of his 17 field goal attempts.

Carolina advanced to the title game with a 68-63 semifinal victory over Houston. Sam Perkins had 25 points and 10 rebounds.

UNC began and finished the year ranked No. 1 in the country in the Associated Press poll. In fact, Carolina held the No. 1 ranking for all but five weeks in 1981-82.

The Tar Heels posted a 32-2 record, losing only to Wake Forest at home when Perkins was sick and did not play and at Virginia. Carolina did beat the Cavaliers, 47-45, in the ACC Tournament championship game in Greensboro.



Worthy had 16 points and Matt Doherty had 11 points and four assists. Carolina led 34-31 at the half, but the game is most remembered for the Tar Heels' use of a delay game in the second half. Leading 44-43 with 7:34 to play, Carolina held the ball. Doherty hit three free throws in the last 28 seconds to win the game.

Top-ranked and top-seeded Carolina then survived a scare from James Madison in the first round of the NCAA Tournament, beating the Dukes 52-50 in Charlotte. A 74-69 win over Alabama and a 70-60 triumph over Villanova in Raleigh's Reynolds Coliseum sent the Tar Heels to New Orleans for the Final Four.

Senior guard Jimmy Black was one of five starters in double figures in the regional final win over Villanova. Black had 11 points and 10 assists.

Dean Smith on 1982 — "We had three starters back from the year before, plus Matt Doherty, who I counted as a co-starter in 1981. Two of our best games all year were in New Orleans against Houston and Georgetown. Jordan had his best game as a freshman in the final, but Worthy was the obvious MVP. His play gets overshadowed because of Michael's shot. And Perkins was a true hero for his play against Olajuwon in the semifinals. He was sensational.

"The play was No. 1 to post up Worthy, then have Perkins come in behind him. Or you could go crosscourt to the wing for Michael and he was wide open from 17-18 feet. It looked good, I was right in line with him. Then we we put on our scramble defense. Worthy was out of position, but Jordan stopped the pass that made Fred Brown throw it away."

1981-82 STATISTICAL	L LEADER	เร	
Player	PPG	RPG	
James Worthy	15.6	6.3	
Sam Perkins	14.3	7.8	
Michael Jordan	13.5	4.4	
Matt Doherty	9.3	3.0	
Jimmy Black	7.6	1.7	
Assist leader: Jimmy Black, 213			_



Dean Smith had been there before. The last time his Tar Heels walked on the Superdome floor, they walked off as NCAA champions.

Now, after a grueling ACC season that included five other Top 25 teams; after a tough road through the East Regional bracket that required an overtime victory to escape the final; after defeating a Roy Williamscoached Kansas squad that had beaten the Tar Heels just two years prior in the national semifinal — Carolina was back on the Superdome floor playing for the national championship.

The 1993 Tar Heels were ready. Center Eric Montross and senior forward George Lynch anchored the team and shooting guard Donald Williams provided the spark from the outside. Point guard Derrick Phelps ran the offense and a handful of role players brought everything together in typical Dean Smith fashion.

Michigan was ready too, though. The raucous Wolverines, led by vocal center Chris Webber and the rest of the "Fab Five," had lost the championship game in 1992 and were hungry to redeem themselves. They won a hard-fought overtime battle against Jamal Mashburn and the Kentucky Wildcats in the national semifinal, 81-78, and were confident they would return to Ann Arbor with a championship.

The styles of the two teams couldn't have been any farther apart. The Tar Heels were a traditional Dean Smith team — talented, disciplined and focused. The Wolverines had brought a brash, new feel to the game, famous for their black shoes, baggy shorts and playground style of play.

The teams battled back and forth throughout the game. Michigan led by 10 in the first half, but Carolina rallied for a 42-36 lead at intermis-

sion. The Wolverines built a 67-63 lead with 4:30 left to play, but the Tar Heels scored nine unanswered points to take a 72-67 lead with 1:03 to play.

Trailing by four, Williams began the 9-0 run with a three-pointer, then Phelps hit a fastbreak layup to give UNC the lead with 3:07 to play. Baskets by Lynch and Montross upped the lead to five with a minute to go.

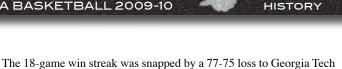
Michigan responded with a Ray Jackson jump shot and a Chris Webber put-back to bring the Wolverines back to within 72-71 with 36 seconds to play.

Carolina junior forward Pat Sullivan was fouled with 20 seconds left and went to the line for a one-and-one. Sullivan connected on the first but missed the second and Webber got the rebound with the Wolverines trailing 73-71.

Webber stumbled and appeared to travel, but the officials made no call. He then dribbled past halfcourt and found himself surrounded by the Tar Heels and called a timeout. However, Michigan did not have any timeouts remaining, and the officials called a technical foul on the Michigan bench.

Williams hit two free throws and Carolina marched on to a 77-71 victory. It was only appropriate that Williams stood at the line at the end of the game, as he dominated the Final Four en route to Most Outstanding Player honors. Williams made five of seven three pointers and scored 25 points in both the national semifinal and championship games.

The Tar Heels finished the season 34-4, winning 18 consecutive games at one point. Carolina had even faced Michigan early on in the season at the Rainbow Classic and lost 79-78 courtesy a last-second shot from Wolverine point guard Jalen Rose.



behind on a layup attempt in the ACC semifinal against Virginia. Despite the loss to the Yellow Jackets, Carolina was No. 1 in the East Regional. Wins over East Carolina, Rhode Island and Arkansas set up a regional championship against Cincinnati in the Meadowlands. The Bearcats had played in the Final Four in 1992.

in the ACC Tournament championship game. The Tar Heels played that

game without Phelps, who injured his back when he was fouled from

Nick Van Exel hit six three-pointers in the first half as the Bearcats built a 29-14 lead with 7:08 left in the opening half, but the Tar Heels rallied to pull within one at halftime.

In the second half, Phelps clamped down on Van Exel, limiting him to just one field goal.

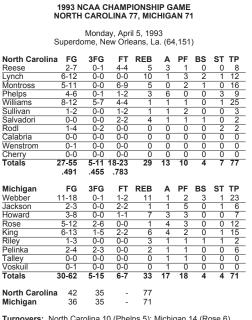
Carolina led late in regulation, but Tarrance Gibson's driving layup with 35 seconds to play tied the game. The Tar Heels had a a chance to win at the buzzer, but Brian Reese's dunk attempt after an out-of-bounds play with 0.8 seconds left ricocheted off the back iron.

Williams starred in overtime, hitting back-to-back three-pointers, and the Tar Heels hung on for a 75-68 win.


Lynch was the heart and soul of the team and recorded double-doubles in each of the last four NCAA Tournament victories.

Dean Smith on 1993 — "We had a such great leader in George Lynch and our team had a lot of confidence. We were very poised. I know I had a lot of confidence in Derrick Phelps and Lynch. The last

four games all were close games. Arkansas went down to the wire, Cincinnati we should have won in regulation, but won in overtime. Michigan was a great game with Donald Williams hitting key shots. So many of those games could have gone either way."



Turnovers: North Carolina 10 (Phelps 5); Michigan 14 (Rose 6) Officials: Hightower, Harrington, Stupin



1992-93 STATISTICAL	LEADE	เร
Player	PPG	RPG
Eric Montross	15.8	7.6
George Lynch	14.7	9.6
Donald Williams	14.3	1.9
Brian Reese	11.4	3.6
Derrick Phelps	8.1	4.4
Assist leader: Derrick Phelps, 196		



It began with an upset loss to Santa Clara and ended by beating No. 1 ranked Illinois in St. Louis. Along the way, the Tar Heels went 33-4, won the ACC regular-season title with a 14-2 record and defied the experts who said they were too selfish to win a national title.

Instead, led by seniors Jawad Williams, Jackie Manuel and Melvin Scott, and under the tutelage of second-year head coach Roy Williams, the Tar Heels became the best team in the nation. Carolina led the country in scoring and assists and held the opposition to 40 percent shooting.

Center Sean May arguably became the finest player in the country, racking up eight straight double-doubles and averaging 17.5 points and 10.7 rebounds.

Point guard Raymond Felton joined May on the All-ACC first team and won the Bob Cousy Award as the best point guard in the country. He led the ACC in assists and hit 44 percent from three-point range.

Carolina lost at Wake Forest and Duke, but clinched its first outright conference title since 1993 with a 75-73 win over the Blue Devils in the regular-season finale. May had 26 points and 24 rebounds and Marvin Williams capped a rally from nine points behind with a three-point play with 17 seconds remaining.

UNC survived a first round scare in the ACC Tournament from Clemson in large part thanks to Felton's career-high 29 points, but Georgia Tech bounced the Tar Heels from in the semifinals behind Will Bynum's 35 points.

Carolina earned a No. 1 seed and opened NCAA play against Oakland in front of a raucous crowd in Charlotte. UNC took out any lingering frustrations from the ACC Tournament in the first half, shooting 73 percent from the floor en route to a 59-33 advantage. Marvin Williams and Sean May combined for 39 points and 16 rebounds, and Carolina opened its title run with a 96-68 win.

Iowa State was next in round two. Leading 36-33, UNC closed the first half with nine unanswered points. Iowa State never came within single digits in the second half. May had 24 points and 17 rebounds, and Marvin Williams added 20 points and 15 boards.

Fifth-seeded Villanova gave Carolina a stern test in Syracuse in the Sweet 16. The Wildcats went to a four-guard offense and built a 21-9 lead midway through the first half behind Randy Foye's hot shooting. May scored 12 of UNC's 29 points as the Tar Heels clawed to within four at the break. UNC took the lead for good on a McCants three with 7:20 to play and extended its lead to 10 points with 3:45 remaining.

But, Felton fouled out with 2:13 to play, and the Wildcats pulled to within 64-62 with 40 seconds left. Scott, who took over the point, canned

2004-05 STATISTICAL I	LEADE	RS	
Player	PPG	RPG	
Sean May	17.5	10.7	
Rashad McCants	16.0	3.0	
Jawad Williams	13.1	4.0	
Raymond Felton	12.9	4.3	
Marvin Williams	11.3	6.6	
Assist leader: Raymond Felton, 249			

2005 NCAA CHAMPIONSHIP GAME NORTH CAROLINA 75, ILLINOIS 70

Monday, April 4, 2005 Edward Jones Dome, St. Louis, Mo. (47,262)

UNC		FG	3FG	FT	Reb.					
	MP	M-A	M-A	M-A	O-D-T	Α	В	s	Pts.	
J. Williams*	22	3-6	3-4	0-0	1-4-5	0	1	1	9	
McCants*	31	6-15	2-5	0-0	1-1-2	1	0	1	14	
May*	34	10-11	0-0	6-8	2-8-10	2	1	0	26	
Felton*	35	4-9	4-5	5-6	0-3-3	7	0	2	17	
Manuel*	18	0-1	0-0	0-2	0-3-3	2	0	0	0	
Scott	13	0-2	0-1	0-0	0-2-2	0	0	0	0	
Terry	2	0-0	0-0	0-0	0-0-0	0	0	0	0	
Thomas	1	0-0	0-0	0-0	0-1-1	0	0	0	0	
M. Williams	24	4-8	0-1	0-1	3-2-5	0	0	0	8	
Noel	20	0-0	0-0	1-2	1-2-3	0	0	0	1	
		27-52	9-16	12-19	8-26-34	12	2	4	75	
		.519	.563	.632						

UI		FG	3FG	FT	Reb.					
	MP	M-A	M-A	M-A	O-D-T	Α	В	S	Pts.	
Augustine*	9	0-3	0-0	0-0	1-1-2	0	0	0	0	
Powell*	38	4-10	1-2	0-0	8-6-14	1	0	1	9	
Head*	37	8-21	5-16	0-0	1-4-5	3	1	2	21	
Williams*	40	7-16	3-10	0-2	0-4-4	7	0	1	17	
Brown*	38	4-10	2-8	2-2	0-4-4	7	0	3	12	
McBride	2	0-0	0-0	0-0	0-0-0	0	0	0	0	
Carter	5	0-1	0-1	0-0	1-0-1	0	0	1	0	
Smith	1	0-0	0-0	0-0	0-0-0	0	0	0	0	
Ingram	30	4-9	1-3	2-2	5-2-7	0	0	0	11	
Team					1-1-2					
		27-70	12-40	4-6	17-22-39	18	1	8	70	

Turnovers: UNC 10 (four with 2); UI 8 (Head 4)
Officials: Ed Corbett, John Cahill, Verne Harris

.386 .300 .667

UNC 40 35 - 75

two free throws for a four-point lead. Villanova made one free throw and had a chance to tie, but Allen Ray was whistled for a travel with nine seconds to play.

May dominated the re-

gional final against Wisconsin with 29 points and 12 rebounds. The game was tied at 44 at halftime, but UNC went on a 14-0 run early in the second half. McCants had a key block and three-pointer in the final three minutes to secure the win.


Michigan State led UNC by five at halftime in the national semifinals, but UNC outscored the Spartans 54-33 in the second half to post an 87-71 win. May scored 22 and Jawad Williams had 20. The Tar Heels held Michigan State to 34 percent shooting.

No. 2-ranked Carolina squared off against top-ranked Illinois in the championship. The Illini had been ranked No. 1 since Dec. 6th, but the Tar Heels built a 40-27 halftime lead behind 14 points from McCants and eight points and six assists from Felton.

The Illini made 5 of 19 threes in the first half but got hot and tied the game at 65-65 with 5:34 to play. Felton knocked home a long three moments later, but the game was tied again at 70 with 2:40 to play.

The Tar Heels took the lead for good with 1:27 to play as Marvin Williams tipped in a missed shot. Illinois missed a pair of three-pointers; then Felton stole a pass. Felton hit three free throws in the final seconds to give Carolina a 75-70 win and Roy Williams his first NCAA title. May, the Final Four MOP, had 26 points and 10 rebounds.

Roy Williams on 2005 — "I had watched *One Shining Moment* for so many years, and I had always wanted to watch it from the arena, from the floor, when it was about my team. It was a moment where I reached up to wipe a tear away because as a coach, that is the moment. That's what you dream about."







The Tar Heels began 2008-09 with lofty expectations as five starters returned from a team that won a school-record 36 games and a trip to the Final Four the previous year. Carolina was an unprecedented unanimous No. 1 pick in both the media and coaches' polls.

Injuries took an early toll on the championship hopes, however, as 2008 National Player of the Year Tyler Hansbrough, senior Marcus Ginyard and freshman Tyler Zeller all saw time on the injured list early in the season. Hansbrough would miss four games with a stress reaction in his leg and ankle sprain, Ginyard would play in only three games all year because of a stress fracture in his foot, and Zeller suffered a broken wrist in the second game that sidelined him for 23 contests.

The Tar Heels retained their top ranking through early January by winning their first 13 games, routing Kentucky and Michigan State and winning the Maui Invitational along the way. On December 18th, Hansbrough set the UNC scoring record, surpassing Phil Ford's mark against Evansville.

Carolina lost its first two games in ACC play to Boston College and Wake Forest.

The Tar Heels then won 13 of their next 14 games to capture the ACC regular-season crown with a 13-3 record. Ty Lawson knocked off Florida State with a buzzer-beating three-pointer, scored 21 second-half points in a 101-87 win at Duke, hit numerous clutch three-pointers in a close win at Miami and earned ACC Player of the Year honors. Lawson also earned first-team All-America accolades and

won the Cousy Award as the top point guard in the country. He became the first point guard to be ACC Player of the Year in 31 years.

Lawson severely injured a toe two days before UNC's Senior Day win over Duke. He played in that game but was unable to play in the ACC Tournament as Florida State knocked the Tar Heels out in the semifinals.

Carolina was a No. 1 seed in the NCAA Tournament South Regional. Wayne Ellington began his stellar NCAA Tournament with 25 points and Carolina held Radford under 28 percent shooting from the floor as the Tar Heels overwhelmed the Highlanders 101-58 in the opening round. In the first half, Hansbrough set the ACC career scoring record, breaking the mark held by Duke's J.J. Redick.

LSU in the second round proved to be the most challenging test en route to the title. Carolina led by nine at the half, but the Tigers surged ahead by five points early in the second period. Lawson, who did not play against Radford and was a gametime decision to play against LSU, was spectacular. He scored 21 second-half points, leading Carolina to an 84-70 win.

2008-09 STATISTIC	AL LEADEI	RS	
Player	PPG	RPG	
Tyler Hansbrough	20.7	8.1	
Ty Lawson	16.6	3.0	
Wayne Ellington	15.8	4.9	
Danny Green	13.1	4.7	
Deon Thompson	10.6	5.7	
Assist leader: Ty Lawson, 230			

2009 NCAA CHAMPIONSHIP GAME NORTH CAROLINA 89, MICHIGAN STATE 72 Monday, April 6, 2009 Ford Field, Detroit, Mich. (72,922) MSU M-A M-A Morgan 0-0 Suton 0-0-0 Lucas 0-2 0-0 Allen 0-7 1-0-1 Thorntor 0-3-3 2-3-5 4-10 Dahlman Crandell 0-0 0-0-0 Lucious 0-0 0-0-0 0-0-0 1-0-1 Herzog 0-0 22-55 7-23 21-29 13-29-42 .304 UNC O-D-T Pts. Thompson* 0-0 Hansbrough* Lawson 3-10 0-3 15-18 7-12 Ellington 0-1 0-0 Fraso 0-0-0 Drew II 0-0 0-0 Tanner Watts 0-0 0-0 Mood 0-0 0-0 0-0 0-0-0 Copeland Team 28-61 5-12 28-40 11-24-35

Turnovers: MSU 21 (Lucas 6); UNC 7 (three with 2) Attendance: 72,922 Officials: Tom O'Neill, Curtis Shaw, Tony Greene

MSU 34 38 - 72 UNC 55 34 - 89



Lawson and Ellington scored 23 points apiece and Danny Green hit a key three-pointer to help UNC advance.

The Tar Heels dominated both games in the regional in Memphis, beating Gonzaga in the Sweet 16 98-77 behind Hansbrough's 24

points and 10 rebounds. In the regional final, UNC never trailed, toppling Player of the Year Blake Griffin and Oklahoma 72-60. Lawson earned regional MVP honors as Carolina shot 61.9 percent from the field in the second half against the Sooners.

The Tar Heels beat Villanova in the national semifinals, in which UNC was appearing for the third time in five years. Lawson had 22 points and eight assists and Hansbrough added his 47th career double-double with 18 points and 11 rebounds. The Tar Heels led 49-40 at the half, but the Wildcats closed to within five early in the second. That would prove to be the closest any opponent got to UNC in the second half of the last four NCAA Tournament games. Green hit a three, Lawson scored on a fast break layup and the lead shot back to double figures. That win setup a rematch with Michigan State, whom the Tar Heels beat 98-63 in December.

The championship game was all Carolina. Played in front of nearly 73,000 fans, most of whom wore Michigan State green, the Tar Heels scored 55 first-half points and led by 21 at the break, both NCAA records. Ellington scored 17 points in the opening stanza and earned Most Outstanding Player honors. Hansbrough added 18 points and Lawson dominated on both ends of the floor with 21 points, six assists and a championship game record eight steals. The game was never closer than 13 points in the second half as Carolina won, 89-72.

Roy Williams on 2009 — "My hats are off to the guys in our locker room, because they took me on one fantastic ride, and it's something I'll never forget."

18 FINAL FOURS



"Bones" McKinney grabs a rebound in the 1946 NCAA title game. Carolina has been to at least one Final Four in each of the last seven decades.

1946

Carolina finished first in Southern Conference play with a 13-1 record, but was beaten by Wake Forest in the SoCon Tournament semifinals. Duke won the postseason title, but the NCAA Committee selected Carolina to represent District 3 in the NCAA Tournament at New York's Madison Square Garden.

NYU was favored to beat UNC in the East Regional semifinal, but 27-year-old Bones McKinney scored 11 points to lead Carolina to a 57-49 win. McKinney originally played at NC State, but enrolled at Carolina in January 1946 after being discharged from the U.S. Army.

John "Hook" Dillon, a sophomore from Georgia and Carolina's leading scorer with 12.9 points per game, and Bob Paxton led Carolina past Ohio State in the East Regional final. The Buckeyes led by five with less than three minutes to play, but Paxton sent the game into overtime with a jump shot with under 20 seconds to play. Dillon scored the key shot in overtime as UNC held on for a 60-57 win.

Defending national champion Oklahoma A&M beat Carolina, 43-40, in the champion-ship game, despite Dillon's 16 points. Seven-foot center Bob Kurland had 23 points to lead the Aggies.

<u> 1967</u>

Junior forward Larry Miller, the ACC Player of the Year, and five heralded sophomores led the Tar Heels to a 22-6 record, an ACC title and first Final Four under head coach Dean Smith.

Carolina reached the Final Four with a 96-80 victory over Boston College in the East Re-

FINAL FOUR APPEARANCES

Team	Appearances
North Carolina	18
UCLA	17
Duke	14
Kansas	13
Kentucky	13

gional final. Senior forward Bob Lewis earned regional MVP honors after scoring 31 points in the championship game. Miller added 22 points and center Rusty Clark posted a double-double with 18 points and 18 rebounds.


The Tar Heels lost to Dayton, 76-62, in the national semifinals in Louisville, Ky. Flyer forward Don May scored 34 points and grabbed 15 rebounds. Clark had 19 points and 11 rebounds and Miller scored 13 points and grabbed 13 rebounds.

"The big thing is we had to win the ACC Tournament before we could even go to the NCAA Tournament," says Coach Smith. "I was concerned about how we would do in the NCAAs in overcoming the excitement of winning the ACC Tournament. We did go to the Final Four with three sophomore starters that year. That was a thrilling time."

1968

Carolina beat Ohio State, 80-66, to advance to the national championship game. Junior forward Bill Bunting had 17 points and 12 rebounds and Miller logged 20 points and six rebounds. Miller had earned All-America honors and was the MVP at the ACC Tournament for the second year in a row.

Carolina played defending champion UCLA for the championship in the Los Angeles Sports



Larry Brown coached Charles Scott and Eddie Fogler on the UNC freshman team in 1967. UNC made three straight Final Four appearances from 1967-69.

Arena. National Player of the Year Lew Alcindor scored 34 points and pulled down 16 rebounds to lead the Bruins to a 78-55 win, their fourth title in five years. Miller led the Tar Heels with 14 points and six rebounds.

"We were ready this time for the NCAAs, based on the year before," says Coach Smith. "We were great against undefeated St. Bonaventure with Bob Lanier in the opening round. The field was not seeded in those days. We faced Lew Alcindor and UCLA in the championship game. I do think that was the best college team I had ever seen to that date."



The Tar Heels won the first of three straight ACC and NCAA regional titles in 1967.



Robert McAdoo was the 1972 ACC Tournament MVP and later had 24 points and 15 rebounds in the Final Four vs. Florida State.

1969

First-team All-America Charles Scott led Carolina with 22.3 points and 7.1 rebounds per game. Carolina advanced to the NCAA Tournament with a stellar comeback victory over Duke in the ACC finals. Led by Scott, who scored 40 points and nabbed five rebounds, the Tar Heels rallied from a nine-point halftime deficit to defeat the Blue Devils 85-74.

Scott had 22 points, nine rebounds and six assists against Duquesne and 32 points, six rebounds and four assists against Davidson in the regional final. He hit the game-winner as time expired to give the Tar Heels the 87-85 win over Lefty Driesell's Wildcats to send Carolina to the Final Four.

The Boilermakers' Rick Mount scored 36 and Bill Keller added 20 to lead Purdue to a 92-65 victory in the national semifinals.

1972

The Tar Heels earned an NCAA bid with a 73-64 victory over Maryland in the ACC Championship, avenging an earlier 79-77 overtime loss to the Terps.


George Karl had 18 points and Dennis Wuycik added 16 to lead UNC to a 92-69 rout of South Carolina in the opening round of the NCAA Tournament. Wuycik (18), Robert McAdoo (17) and Karl (16) led UNC to a 73-59 win over Penn in the regional final.

Carolina lost to Florida State, 79-75, in the Final Four. McAdoo had 24 points and 15 rebounds, but his teammates made 19 of 51 shots from the floor, and the Tar Heels could not overcome a 13-point halftime deficit. Ron King led Florida State with 22 points.



Phil Ford, Dean Smith and the Tar Heels reached the 1977 NCAA championship game.

"This was one of our great teams," says Coach Smith. "We played extremely well to get to the Final Four, paying back South Carolina for beating us in the ACC Tournament the year before. We beat a very good Penn team. We were ranked No. 2 in the nation and UCLA was No.1. I think we looked past Florida State ahead to UCLA. McAdoo fouled out with 13 minutes to play."



Al Wood scored a Final Four-record 39 points in the 1981 win over Virginia.

1977

Injuries dominated the storylines in the incredible run to the championship game.

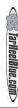
In the second round, Phil Ford scored 27 points to lead the Tar Heels, playing without an injured Walter Davis, to a 69-66 win over Purdue. On St. Patrick's Day, the Tar Heels trailed Notre Dame by 14 in the second half, but John Kuester had 14 points, eight assists and seven steals and Ford scored 29 points, including two free throws with two seconds remaining, to earn a 79-77 win.

Davis, despite a broken finger, scored 21 points as the Tar Heels beat Kentucky, 79-72, in the East Regional final.


The Tar Heels trailed UNLV, 49-43, at the half, in the national semifinals, but the Tar Heels prevailed, 84-83, behind freshman Mike O'Koren's 31 points and eight rebounds. Davis made all seven of his field goal attempts and finished with 19 points.

In the championship, Al McGuire's Warriors built a 39-27 lead, but Carolina surged ahead in the second half. However, Butch Lee (19), Bo Ellis and Jim Boylan (14 apiece) led Marquette to the title.

"Coach Guthridge called that our most amazing year," says Coach Smith. "We had more huggers that year – that means when the game is over we are all hugging in the dressing room. We lost our All-America center Tom LaGarde in February; then we had a great run. Walter couldn't shoot against Notre Dame, but Phil happened to make free throws even with his hyper-extended elbow. We held the ball against Kentucky in the second half to go to the Final Four. Then O'Koren came on and was great against UNLV. We lost to a really good Mar-







Senior Rick Fox celebrates Carolina's 1991 Final Four berth.

quette team. Jimmy Boylan was terrific against us in the final – he once called wanting to transfer to Carolina, but I suggested he call Coach McGuire instead."

1981

The Tar Heels swept through the West Regional with little trouble, beating Pittsburgh, Utah and Kansas State. Sam Perkins had 15 points, 11 rebounds and four blocks in the regional semifinals and 16 points and 11 boards in

the regional final against Kansas State. Al Wood was outstanding against the Wildcats, scoring 21 points and pulling down 17 rebounds.

The national semifinal was a clash between the ACC regular season champion Virginia and ACC Tournament champion UNC.

This time, the Tar Heels kept Ralph Sampson in check. Sampson scored only 11 points and Virginia could not find an answer for Wood, who scored 39 points and added 10 rebounds. The game was tied at 27 at halftime, but Carolina outscored Virginia, 51-38, in the second half to earn a 78-65 victory.

Bob Knight's Indiana Hoosiers beat the Tar Heels 63-50 in the national championship game. The game was played only hours after an assassination attempt on President Ronald Reagan. Isiah Thomas led the Hoosiers with 23 points. Wood and Perkins combined for 29 points for UNC.

1991


Toronto-born and Bahamas-raised Rick Fox was joined in the starting lineup by seniors Pete Chilcutt (center) and King Rice (point guard), junior guard Hubert Davis and sophomore forward George Lynch.

Carolina cruised to the East Regional final, beating Northeastern, Villanova and Eastern Michigan, all by double digits, then beat Temple, 75-72, in the New Jersey Meadowlands to return to the Final Four for the first time since 1982. Davis and Fox each scored 19 points and Rice added 12 points and seven assists to get by the Owls. Temple guard Mark Macon scored 31 points, but missed a 30-footer at the buzzer that would have sent the game into overtime.

Kansas, coached by former UNC assistant Roy Williams, beat the Tar Heels, 79-73, in the national

semifinals in the Hoosier Dome in Indianapolis. Davis led all scorers with 25 points, but Carolina shot just 38.4 percent for the game. Adonis Jordan led the Jayhawks with 16 points and seven assists.

"We were glad to get back to the Final Four in 1991," says Coach Smith. "We had great leadership with King Rice, Rick Fox and Pete Chilcutt. We didn't play well in Indianapolis against Kansas. We hadn't been to the Final Four in a while and I think we were happy to be there."



Rasheed Wallace helped lead UNC to the 1995 Final Four.

1995

UNC earned the No. 2 seed in the Southeast Region after losing in overtime to Randolph Childress, Tim Duncan and Wake Forest in the ACC championship game. Carolina trailed Murray State by a point at halftime in the first round, but won 80-70 behind Jerry Stackhouse's 25 points, 11 rebounds and five assists. Wins over Iowa State and Allen Iverson-led Georgetown set up a regional final between No. 2 UNC and No. 1 Kentucky in Birmingham, Ala., the heart of SEC country.

Stackhouse was brilliant with 18 points, 12 boards and six assists as Carolina won, 74-61. Donald Williams had 18 points, Rasheed Wallace added 12 and the Tar Heels held Kentucky to 28 percent shooting from the floor (7 of 36 from three-point range).

Defending NCAA champion Arkansas beat the Tar Heels, 75-68, in the national semifinals in Seattle. Stackhouse scored 18 points, but could only play 28 minutes due to a deep thigh bruise, an injury he suffered 12 seconds into the game.

"That was a special year," says Coach Smith. "We lost five seniors and were not deep, but Stackhouse and Wallace were a year older and very talented. Before the regional final, we told the team Kentucky had their celebration party scheduled, and Stackhouse held up his hand and said, 'Yeah, I'm going to go to it and celebrate.' He was so fired up. What a great competitor. Kentucky was very good. It was tough winning

in Birmingham. But I was really worried about stopping Allen Iverson and beating Georgetown. You never know what would have happened if Stackhouse had not gotten hurt against Arkansas."

1997

Carolina began ACC play with three consecutive losses for the first time ever. The second of those losses was a Smith Center debacle in which Carolina led Maryland by 22 in the second half but lost by 10.

However, the Tar Heels ran off an improbable 16-game win streak, won the ACC Tournament and earned another trip to the Final Four

After sneaking by Fairfield in the first round, the Tar Heels beat Colorado, 73-56, in Winston-Salem to give Smith his 877th win, breaking Adolph Rupp's all-time record.

All-America forward Antawn Jamison scored 21 points and grabbed eight rebounds in the East Region semifinal against California. Shammond Williams scored 22 points and Vince Carter notched 18





points and seven rebounds against Louisville in the East Regional final.

Carolina shot poorly in Indianapolis in the Final Four, connecting on a season-low 31.1 percent from the floor, and was beaten by Arizona, 66-58. Carter had 21 points and Jamison had 18 points and 11 rebounds. Arizona guards Miles Simon and Mike Bibby scored 24 and 20, respectively.

"Fairfield was a remarkable game," says Smith. "That was probably our best offensive game since Loyola Marymount (1988), but they kept making threes. There was too much going on about the number of wins and the record. I thought it could affect us against Colorado. Then I was really impressed with our team against Louisville. We had a big lead and they cut it to six and I took a timeout. I said, 'We could let them have it, we've had a pretty good year,' and Ademola Okulaja spoke up and said 'What do you mean?' And we went on to beat them pretty badly."

1998

Most of the players from the 1997 Final Four squad returned, including All-America candidates Jamison, Carter and Williams and ACC assist leader Ed Cota.

Although the players were the same, Bill Guthridge was in his rookie season as head coach. Dean Smith resigned in October and turned over the reins to Guthridge, who was an assistant under Smith for the previous 30 years.

Jamison averaged 22.9 points and 10.2 rebounds to win ACC and National Player of the Year honors. Carolina was No. 1 in the country for eight weeks and regained the top spot in the

final poll after an 83-68 win over Duke in the ACC Tournament championship game.

Carolina beat Charlotte in overtime in the second round behind Williams' 32 points, then toppled rising powers Michigan State and Connecticut in Greensboro by double-digit margins.

Utah built a 13-point halftime lead in the national semifinal and Carolina could never pull even, despite Carter's 21 points. The Tar Heels shot just 39.1 percent in the game, and Jamison was held to 14 points in his final collegiate contest.

2000

The Tar Heels entered NCAA Tournament play as a No. 8 seed after a disappointing season that included a four-game losing streak and a first-round exit in the ACC Tournament. The No. 8 seed equaled the lowest in UNC history.

Center Brendan Haywood scored a career high 28 points and grabbed 15 rebounds to lead the Tar Heels to an 84-70 victory over Missouri in the first round.

Carolina, led by forward Jason Capel, stymied third-ranked and No. 1 seed Stanford in the second round, holding the Cardinal to 34 percent shooting. Freshman Joseph Forte led all scorers with 17 points.

Forte scored 22 points and Carolina overcame a seven-point deficit with Haywood on the bench to beat Tennessee, 74-69, in Austin, Texas, in the regional semifinal. Cota scored key late baskets and Carolina got stellar post play off the bench from Julius Peppers.

Forte had 28 points and eight rebounds in the regional final to beat Tulsa.


Carolina lost to Florida in the national semifinals in Indianapolis despite Haywood's 20 points and 12 rebounds. The Tar Heels overcame a 15-point deficit to take the lead in the second half, but fell behind after Cota went to the bench with four fouls.

2008


The Tar Heels were the No. 1 overall seed in the NCAA Tournament and East Regional in 2008. Carolina was a No. 1 seed for an NCAA-record 12th time and the third time in four years (2005-07-08).

Carolina opened the NCAA Tournament by reaching the 100-point mark in consecutive games. The Tar Heels trounced Mount St. Mary's 113-74 and Arkansas 108-77 at the RBC Center in Raleigh. Danny Green's 12 first-half points keyed a 68-47 win over Washington State in Charlotte in the Sweet 16. Tyler Hansbrough was sensational in the 83-73 win over Louisville in the East Regional final. Hansbrough, who earned regional MVP honors, had 28 points and 13 rebounds against the Cardinals. He scored 20 second-half points, including a pair of jump shots in the final minutes that sealed the victory.


Kansas jumped out to a 40-12 lead over the Tar Heels in the national semifinals in San Antonio. UNC staged a dramatic comeback to pull within 54-50 with 11:15 to play before the Jayhaks pulled away for an 84-66 win.



Makhtar Ndiaye played on Tar Heel Final Four teams in 1997 and '98.



Jason Capel and Kris Lang celebrate the improbable 2000 Final Four berth.



Tyler Hansbrough was named MVP of the 2008 East Regional in Charlotte.



CAROLINA IN THE ACC TOURNAMENT

✓ North Carolina has won 17 Atlantic Coast Conference Tournament championships and played in the championship game a record 29 times.

✓ The Tar Heels have an 84-38 record and are tied with Duke for the most wins and titles in ACC Tournament history.

✓ Dean Smith won 13 Tournament titles, more than any other coach in history. Smith's teams were 58-23 and played in the championship game 21 times.

✓ The Tar Heels have been the No. 1 seed 22 times.

✓ Carolina is one of only two schools that have won three consecutive ACC regular-season titles and ACC Tournament championships. UNC accomplished that feat in 1967-68-69.

✓ Roy Williams is one of eight coaches to win back-to-back ACC Tournament titles (with Everett Case, Bones McKinney, Vic Bubas, Dean Smith, Norm Sloan, Dave Odom and Mike Krzyzewski).

✓ A Tar Heel has won the Most Valuable Player award 18 times. The MVPs include: Lennie Rosenbluth (1957), Larry Miller (1967, 1968), Charles Scott (1969), Lee

Dedmon (1971), Robert McAdoo (1972), Phil Ford (1975), John Kuester (1977), Dudley Bradley (1979), Sam Perkins (1981), James Worthy (1982), J.R. Reid (1989), Rick Fox (1991), Jerry Stackhouse (1994), Shammond Williams (1997), Antawn Jamison (1998), Brandan Wright (2007) and Tyler Hansbrough (2008).

✓ Tyler Hansbrough earned first-team All-Tournament honors in 2009, making him the first Tar Heel and 13th player overall to earn first-team All-Tournament accolades in three seasons.

1957

Frank McGuire's eventual national champions ran the table in the regular season, winning all 14 games. That year marked the first time UNC reached the conference tournament final since the 1947 Southern Conference Tournament. The Tar Heels held off Wake Forest, 61-59, in the semifinal and defeated South Carolina by 20 to earn their first ACC championship. In the semifinal, Wake Forest took a one-point lead with less than a minute to play, but National Player of the Year Lennie Rosenbluth hit a hook shot from the circle and a free throw for a three-point play and the win.

Rosenbluth made 8 of 11 shots from the floor

CAROLINA'S ACC TOURNAMENT LEDGER

Record in: Quarterfinals: 38-12 Semifinals: 29-14 Championship: 17-12

Record as a:

#1 seed:	43-12
#2 seed:	24-8
#3 seed:	11-7
#4 seed:	4-5
#5 seed:	1-4
#7 seed:	1-2

Record vs:

#1 seeds:	2-7
#2 seeds:	10-5
#3 seeds:	10-4
#4 seeds:	13-8
#5 seeds:	9-6
#6 seeds:	8-5
#7 seeds:	11-3
#8 seeds:	16-0
#9 seeds:	4-0
#10 seeds:	1-0

Record at:

Atlanta:	9-4
Charlotte:	21-7
Greensboro:	32-13
Landover:	6-2
Raleigh:	12-11
Tampa:	3-0
Washington, D.C.	1-1
Overall Record:	84-38



Carolina won its 17th ACC Tournament championship in 2008.

in the championship, scored 38 points and was named MVP.

1967

The Tournament moved to the Greensboro Coliseum for the first time and was the site of Dean Smith's first title. Fittingly, Carolina won the title by sweeping its in-state rivals, beating NC State by

three points, Wake Forest by 10 and Duke by nine in the title match. Larry Miller was selected MVP after scoring 25.7 points and grabbing 8.3 rebounds per game. Bob Lewis (18.0 points, 5.0 rebounds) joined Miller on the first-team all-tournament squad.

1968

The Tournament moved again in 1968 for the first year of a three-year stay in Charlotte. UNC's semifinal game against South Carolina was a fierce battle. The Gamecocks sent the game into overtime with an 18-4 run to tie the score at 74. The Tar Heels came from behind in overtime and won on baskets by Dick Grubar and Gerald Tuttle.

In the championship, Carolina led NC State by only five at the half, but the final tally was a lopsided 87-50 victory. Miller (25.3 points, 8.7 rebounds) became the second player ever (Len Chappell of Wake Forest) to repeat as MVP. Grubar (13.3 points, 4.7 rebounds) was also a first-team selection.

The 37-point margin of victory is the largest in championship game history.


1969

Carolina entered as the No. 1 seed for the third year in a row. Carolina's Charles Scott battled Wake's Charlie Davis in the semifinals. Davis won the first half, as the Deacons led 37-29 at intermission. Scott took over in the second stanza, enabling UNC to win, 80-72. Scott and Grubar led the Tar Heels with 23 points apiece.

	CAROLINA'S 17 ACC	TOURNAMENT CHAMPIONSHIPS
Year	Tournament Site	Championship Game Result
1957	Raleigh, N.C.	North Carolina 95, South Carolina 75
1967	Greensboro, N.C.	North Carolina 82, Duke 73
1968	Charlotte, N.C.	North Carolina 87, N.C. State 50
1969	Charlotte, N.C.	North Carolina 85, Duke 74
1972	Greensboro, N.C.	North Carolina 73, Maryland 64
1975	Greensboro, N.C.	North Carolina 70, N.C. State 66
1977	Greensboro, N.C.	North Carolina 75, Virginia 69
1979	Greensboro, N.C.	North Carolina 71, Duke 63
1981	Landover, Md.	North Carolina 61, Maryland 60
1982	Greensboro, N.C.	North Carolina 47, Virginia 45
1989	Atlanta, Ga.	North Carolina 77, Duke 74
1991	Charlotte, N.C.	North Carolina 96, Duke 74
1994	Charlotte, N.C.	North Carolina 73, Virginia 66
1997	Greensboro, N.C.	North Carolina 64, N.C. State 54
1998	Greensboro, N.C.	North Carolina 83, Duke 68
2007	Tampa, Fla.	North Carolina 89, NC State 80
2008	Charlotte, N.C.	North Carolina 86, Clemson 81







Vince Carter and the Tar Heels won back-toback ACC titles in 1997 and 1998.

Carolina and Duke squared off in the championship game. The Blue Devils led by nine at halftime and the Tar Heels lost Grubar to a first-half knee injury. The second half featured one of the most memorable performances in ACC history as Scott scored 25 of his game-high 40 points on 12 of 13 shooting. Carolina won its third straight ACC title, 85-74, and Scott earned MVP honors.

1972

South Carolina's departure from the ACC left only seven teams, and Carolina received a bye into the semifinal against Duke. Four Tar Heels scored in double figures, led by Bobby Jones, who carded a double-double (14 points, 11 rebounds) as the Tar Heels won, 63-48.

Carolina was in the championship game for the fifth time in six years. Maryland was in the finals for the first time since 1958. Robert McAdoo (15 points, 7.5 rebounds per game) became the fifth Tar Heel in six years to earn the MVP award as Carolina held on for a 73-64 win. Dennis Wuycik (17.5 points, 5 rebounds) and George Karl (13 points, 2.5 rebounds) joined McAdoo on the all-tournament first team.

1975

The Tar Heels trailed Wake Forest in the quarterfinal by eight points with 50 seconds left. Freshman point guard Phil Ford (44 seconds to play), Mitch Kupchak (36 seconds), Walter Davis (30 seconds) and Brad Hoffman (two seconds) hit jump shots and the Deacs missed a pair of free throws to force overtime. In the extra session with the game tied at 96-96,

Carolina took possession with 58 seconds to play. UNC went Four Corners and drew a technical against Wake Forest with 29 seconds to play for not forcing UNC to take action. Ford hit the free throw and another free throw six seconds later as Carolina triumphed, 101-100. Davis (31 points, 12 rebounds), Kupchak (16 points, 14 rebounds) and Ford (25 points) led the Tar Heels.

Clemson came back from 11 down at the half to force overtime in the semi-finals. A tip-in by Kupchak gave Carolina an overtime lead it would not relinquish. Ford led UNC with 29, making 15 of 18 from the free throw line.

Ford was outstanding in the championship game against defending NCAA champion NC State. Carolina took the lead, 56-55, on a jumper by Davis with nine minutes left and then went into its delay offense. Ford hit two baskets in the next two and one-half minutes, and NC State did not score during a 5:18 stretch, leading to a 70-66 Tar Heel victory. Ford (26 points per game) was the MVP and was joined on the first-team by Kupchak (13.7 points, 13.7 rebounds). Davis netted 19 points and grabbed 7.7 rebounds over the three games.

1977

No. 1 seed Carolina met No. 7 Virginia in the finals in a rematch of the 1976 final won by the Cavaliers. Ford scored 19 points in the first half, but the Cavaliers led by one at the break. Virginia led 64-56 with 7:08 remaining, but over the next 5:03 the Tar Heels outscored the Wahoos, 15-1. Freshman Mike O'Koren and John Kuester led the final charge after Ford fouled out with 5:45



The 1977 Tar Heels won the ACC Tournament and advanced to the NCAA championship game. Hugh Morton

ACC TOURNAMENT SERIES RECORDS

Boston College	1-1
Clemson	14-1
Duke	8-11
Florida State	4-1
Georgia Tech	4-4
Maryland	12-3
NC State	11-4
South Carolina	4-2
Virginia	11-3
Virginia Tech	2-0
Wake Forest	13-8
Total	84-38

to play and Virginia still holding a 64-61 advantage. A layup by Bruce Buckley with 3:37 to play broke a 67-all tie and gave UNC the lead for good. Kuester's take-charge attitude and perfect free throw shooting earned him MVP honors after the Tar Heel title.

1979

Duke defeated UNC in the final game of the regular season to share the regular-season title,

but the Tar Heels won the draw for the tournament's top seed and first-round bye. Carolina defeated Maryland, 102-79, in the semifinals, as five Tar Heels scored in double figures. Al Wood led with 19 points on 8 of 10 shooting.

Carolina beat Duke in the finals, 71-63. Dudley Bradley scored 16 points with seven steals and four assists and earned MVP honors. O'Koren had 18 points and eight rebounds and was 10 for 11 from the free throw line. The Tar Heels turned the ball over just seven times and forced 14 Duke miscues. O'Koren and Dave Colescott, who averaged 15 and 12.5 points per game in the tournament, respectively, also were first-team selections.

1981

UNC beat Wake Forest, 58-57, in one semifinal as Mike Pepper nailed a 16-foot jumper with eight seconds to play. Sam Perkins scored 18 points and pulled down 15 rebounds and James Worthy added 12 points and 11 rebounds. The Deacons led 53-46 but Pepper and Perkins each hit two baskets. The second basket by Perkins gave UNC a 56-55 lead with 4:12 to play. Alvis Rogers hit an 11-foot jumper to give Wake the lead back with 1:30 to play, but Pepper hit the

game-winner with eight seconds to go.

Carolina and Maryland met in the final in the Capital Centre in Landover, Md. The game was tied seven times in the second half, but the Tar Heels went ahead for good with 2:53 to play on a Jimmy Plack

good with 2:53 to play on a Jimmy Black steal and lay-up. Wood scored twice in the final two minutes to secure a 61-60 triumph.

Perkins (17.7 points, 8.3 rebounds) became just the second freshman ever, and first since Ford, to be named MVP. Worthy (13 points, 7.7 rebounds) joined Perkins as a first-team all-tournament selection.

1982

No. 1-ranked Carolina led No. 2 Virginia, 34-31, at halftime behind Worthy's 16 points. Michael Jordan scored four of the Tar Heels' first five field goals in the second half. His fourth straight field goal, with 8:44 to play, was Carolina's last of





		Seeds					1 0/0/4005	014	0.0	NO 01 1	14/	57.54	0 '5
Date	Site	(UNC-Opp.)	Opponent	W/L	Score	Round	3/9/1985	OM	2-3	NC State	W	57-51	Semifinals
3/4/1954	RAL	5-4	NC State	L	51-52	Quarterfinals	3/10/1985	OM	2-1	Georgia Tech	L	54-57	Championship
3/3/1955	RAL	5-4	Wake Forest	L	82-95	Quarterfinals	3/7/1986	GR	3-6	Maryland	L	75-85	Quarterfinals
3/1/1956	RAL	2-7	Virginia	W	81-77	Quarterfinals	3/6/1987	CC	1-8	Maryland	W	82-63	Quarterfinals
3/2/1956	RAL	2-3	Wake Forest	L	56-77	Semifinals	3/7/1987	CC	1-4	Virginia NC State	W	84-82 (2OT)	Semifinals
3/7/1957	RAL	1-8	Clemson	W	81-61	Quarterfinals	3/8/1987	CC GR	1-6 1-8	Wake Forest	W	67-68	Championship
3/8/1957	RAL	1-4	Wake Forest	W	61-59	Semifinals	3/11/1988					83-62	Quarterfinals
3/9/1957	RAL	1-6	South Carolina	W	95-75	Championship	3/12/1988	GR GR	1-5	Maryland	W	74-64	Semifinals
3/6/1958	RAL	3-6	Clemson	W	63-51	Quarterfinals	3/13/1988 3/10/1989	OM	1-3 4-5	Duke Coorgin Took	W	61-65 77-62	Championship
3/7/1958	RAL	3-2	NC State	W	64-58	Semifinals	3/10/1989	OM	4-5 4-8	Georgia Tech Maryland	W	88-58	Quarterfinals
3/8/1958	RAL	3-4	Maryland	L	74-86	Championship	3/11/1989	OM	4-6 4-2	*		77-74	Semifinals
3/5/1959	RAL	2-7	Clemson	W	93-69	Quarterfinals	3/9/1990	CH	4-2 4-5	Duke Virginia	W	85-92 (OT)	Championship Quarterfinals
3/6/1959	RAL	2-3	Duke	W	74-71	Semifinals	3/8/1991	CH	2-7	Clemson	W	67-59	Quarterfinals
3/7/1959	RAL	2-1	NC State	L	56-80	Championship	3/9/1991	CH	2-6	Virginia	W	76-71	Semifinals
3/3/1960	RAL	1-8	Virginia	W	84-63	Quarterfinals	3/10/1991	CH	2-1	Duke	W	96-74	Championship
3/4/1960	RAL	1-4	Duke	L	69-71	Semifinals	3/13/1992	CH	3-6	Wake Forest	W	80-65	Quarterfinals
3/1/1962	RAL	4-5	South Carolina	L	55-57	Quarterfinals	3/14/1992	CH	3-2	Florida State	W	80-76	Semifinals
2/28/1963	RAL	3-6	South Carolina	W	93-76	Quarterfinals	3/15/1992	CH	3-1	Duke	i	74-94	Championship
3/1/1963	RAL	3-2	Wake Forest	L	55-56	Semifinals	3/12/1993	CH	1-8	Maryland	W	102-66	Quarterfinals
3/5/1964	RAL	5-4	South Carolina	W	80-63	Quarterfinals	3/13/1993	CH	1-5	Virginia	W	74-56	Semifinals
3/6/1964	RAL	5-1	Duke	L	49-65	Semifinals	3/14/1993	CH	1-6	Georgia Tech	L	75-77	Championship
3/4/1965	RAL	4-5	Wake Forest	L	76-92	Quarterfinals	3/11/1994	CH	2-7	Florida State	W	83-69	Quarterfinals
3/3/1966	RAL	4-5	Maryland	W	77-70	Quarterfinals	3/12/1994	CH	2-3	Wake Forest	W	86-84 (OT)	Semifinals
3/4/1966	RAL	4-1	Duke	L	20-21	Semifinals	3/13/1994	CH	2-4	Virginia	W	73-66	Championship
3/9/1967	GR	1-8	NC State	W	56-53	Quarterfinals	3/10/1995	GR	2-7	Clemson	W	78-62	Quarterfinals
3/10/1967	GR	1-5	Wake Forest	W	89-79	Semifinals	3/11/1995	GR	2-3	Maryland	W	97-92 (OT)	Semifinals
3/11/1967	GR	1-2	Duke	W	82-73	Championship	3/12/1995	GR	2-1	Wake Forest	L	80-82 (OT)	Championship
3/7/1968	CH	1-8	Wake Forest	W	83-70	Quarterfinals	3/8/1996	GR	3-6	Clemson	L	73-75	Quarterfinals
3/8/1968	CH	1-4	South Carolina	W	82-79 (OT)	Semifinals	3/7/1997	GR	3-6	Virginia	W	78-68	Quarterfinals
3/9/1968	CH	1-3	NC State	W	87-50	Championship	3/8/1997	GR	3-2	Wake Forest	W	86-73	Semifinals
3/6/1969 3/7/1969	CH CH	1-8 1-5	Clemson	W	94-70 80-72	Quarterfinals Semifinals	3/9/1997	GR	3-8	NC State	W	64-54	Championship
		1-3	Wake Forest	W			3/6/1998	GR	2-8	NC State	W	73-46	Quarterfinals
3/8/1969 3/5/1970	CH CH	2-7	Duke Virginia		85-74 93-95	Championship Quarterfinals	3/7/1998	GR	2-3	Maryland	W	83-73 (OT)	Semifinals
3/11/1971	GR	1-8	Clemson	W	76-41	Quarterfinals	3/8/1998	GR	2-1	Duke	W	83-68	Championship
3/12/1971	GR	1-5	Virginia	W	78-68	Semifinals	3/5/1999	CH	3-6	Georgia Tech	W	78-49	Quarterfinals
3/13/1971	GR	1-2	South Carolina	i	51-52	Championship	3/6/1999	CH	3-2	Maryland	W	86-79	Semifinals
3/10/1972	GR	1-4	Duke	W	63-48	Semifinals	3/7/1999	CH	3-1	Duke	L	73-96	Championship
3/11/1972	GR	1-2	Maryland	W	73-64	Championship	3/10/2000	CH	4-5	Wake Forest	L	52-58	Quarterfinals
3/8/1973	GR	2-7	Wake Forest	L	52-54 (OT)	Quarterfinals	3/9/2001	ATL	1-9	Clemson	W	99-81	Quarterfinals
3/7/1974	GR	3-6	Wake Forest	W	76-62	Quarterfinals	3/10/2001	ATL	1-5	Georgia Tech	W	70-63	Semifinals
3/8/1974	GR	3-2	Maryland	L	85-105	Semifinals	3/11/2001	ATL	1-2	Duke	L	53-79	Championship
3/6/1975	GR	2-7	Wake Forest	W	101-100 (OT)	Quarterfinals	3/8/2002	CH	7-2	Duke	L	48-60	Quarterfinals
3/7/1975	GR	2-3	Clemson	W	76-71 (OT)	Semifinals	3/14/2003	GR	7-2	Maryland	W	84-72	Quarterfinals
3/8/1975	GR	2-4	NC State	W	70-66	Championship	3/15/2003	GR	7-3	Duke Coordin Took	<u> </u>	63-75	Semifinals
3/5/1976	CC	1-4	Clemson	W	82-74	Semifinals	3/12/2004	GR DC	5-4	Georgia Tech	W	82-83	Quarterfinals
3/6/1976	CC	1-6	Virginia	L	62-67	Championship	3/11/2005 3/12/2005	DC	1-9 1-5	Clemson	VV	88-81	Quarterfinals
3/4/1977	GR	1-5	NC State	W	70-56	Semifinals	3/10/2006	GR	2-7	Georgia Tech Virginia	W	75-78 79-67	Semifinals Quarterfinals
3/5/1977	GR	1-7	Virginia	W	75-69	Championship	3/11/2006	GR	2-7	Boston College	1	82-85	Semifinals
3/2/1978	GR	1-5	Wake Forest	L	77-82	Semifinals	3/9/2007	TAM	1-9	Florida State	W	73-58	Quarterfinals
3/2/1979	GR	1-4	Maryland	W	102-79	Semifinals	3/10/2007	TAM	1-4	Boston College	W	71-56	Semifinals
3/3/1979	GR	1-2	Duke	W	71-63	Championship	3/11/2007	TAM	1-10	NC State	W	89-80	Championship
2/28/1980	GR	2-7	Wake Forest	W	75-62	Quarterfinals	3/14/2008	CHB	1-9	Florida State	W	82-70	Quarterfinals
2/29/1980	GR	2-6	Duke	L	61-75	Semifinals	3/15/2008	CHB	1-4	Virginia Tech	W	68-66	Semifinals
3/5/1981	CC	2-7	NC State	W	69-54	Quarterfinals	3/16/2008	CHB	1-3	Clemson	W	86-81	Championship
3/6/1981	CC	2-3	Wake Forest	W	58-57	Semifinals	3/13/2009	ATL	1-8	Virginia Tech	W	79-76	Quarterfinals
3/7/1981	CC	2-4	Maryland	W	61-60	Championship	3/14/2009	ATL	1-4	Florida State	L	70-73	Semifinals
3/5/1982	GR	1-8	Georgia Tech	W	55-39	Quarterfinals							22
3/6/1982	GR	1-4	NC State	W	58-46	Semifinals	*UNC did n	ot compe	te in the ACC	Tournament in 1961	1		
3/7/1982	<u>GR</u>	1-2	Virginia	W	47-45	Championship				in 1972, '76, '77, '78			
3/11/1983	OM	1-8	Clemson	W	105-79	Quarterfinals				seum, Raleigh, N.C.;		reensboro Colise	eum, Greensboro
3/12/1983	OM	1-4	NC State	L	84-91 (OT)	Semifinals	1 ,		•	arlotte, N.C.; CC= Ca			
3/9/1984	GR	1-8	Clemson	W	78-66	Quarterfinals				e, Atlanta; DC=MCI			
3/10/1984	GR	1-4	Duke	L	75-77	Semifinals				Charlotte Bobcats A			
3/8/1985	OM	2-7	Wake Forest	W	72-61 (OT)	Quarterfinals	1				, -		

the game. Leading 44-43 with 7:34 remaining, Carolina spread the floor and held the ball. Virginia fouled six times over the next 7:06, finally putting Matt Doherty on the foul line for 1-and-1 with 28 seconds left. Doherty hit the first for a two-point edge. Virginia turned the ball over with three seconds to play. Doherty hit two free throws and Ralph Sampson had an uncontested dunk with one second left as Carolina prevailed, 47-45. The field goal by Sampson was the first by the Cavaliers since the 7:34 mark.

Worthy (13.3 points, 8 rebounds), Perkins (9.7 points, 7.3 rebounds) and Jordan (11.7 points, 3

rebounds) were named to the first-team all-tournament team, and Worthy was named MVP.

1989

Carolina breezed to the championship game, recording a 15-point win over Georgia Tech and a 30-point rout of eighth-seeded Maryland, which had knocked off No. 1 seed NC State.

The 1989 ACC championship game was one of the most memorable and intense meetings ever between Carolina and Duke. Both teams had won regular-season games on the other's home floor.

Stifling defense by both teams led to 44 turnovers, 26 of which the Tar Heels committed. J.R. Reid had 14 points and nine rebounds and Steve Bucknall had 10 points and five assists to lead UNC. The game was tied five times in the second half and Duke led just once, with 5:28 to play. Bucknall hit a driving basket and free throw with 1:46 remaining to break a 66-all tie. Bucknall and King Rice both went 4 for 4 from the line to clinch the win.

Reid (16.0 points, 8.0 rebounds per game) won MVP honors. Point guard Jeff Lebo (10.7 points, 3.0 assists) joined him on the first-team.



1991

After hard-fought victories over Clemson and Virginia, the Tar Heels met a Duke team in the championship game that had swept the regular-season series from UNC. Carolina raced out to a 15-4 lead and thrashed Duke, 96-74. Fox made 10 of 16 field goal attempts for 25 points and Hubert Davis netted 17. Rice had 12 points and seven assists and did not commit a turnover. Fox averaged 17.3 points and 9 rebounds over the three games and was named MVP. Davis averaged 13.7 points and hit nearly 64 percent from three-point range in the Tournament.

The win was the largest in the finals since Carolina beat NC State, 87-50, in 1968.

1994

Carolina faced Wake Forest in the semifinal in what proved to be one of the most exciting games in ACC Tournament history. Wake Forest led, 76-70, with 2:15 to play, but Derrick Phelps helped cut the deficit to three with 11 seconds left. Phelps then made the first of two free throws and rebounded his own miss on the second. He fed Dante Calabria who drove the lane and hit a twisting bank shot with three seconds remaining for a tie at 81.

Carolina led 84-81 in overtime, but a three-pointer by Rusty LaRue tied the game with 39 seconds left. UNC freshman Jerry Stackhouse, the Tournament's MVP, hit the game-winner on a baseline drive with five seconds to play. Wake Forest guard Randolph Childress, who scored 31 points, just missed a long three-pointer as the clock expired.

Stackhouse had 14 points and seven rebounds and Eric Montross added 12 points and nine rebounds to lead Carolina past Virginia, 73-66, in the title game.

1997

The Tar Heels lost their first three ACC regular-season games, but rallied to go 8-0 in the second half to finish tied for second place. Carolina then swept past Virginia, Wake Forest and NC State to claim its 14th Tournament title. Junior guard Shammond Williams earned MVP honors, averaging 20.0 points and 5.0 assists.

Antawn Jamison scored 24 points and grabbed 10 rebounds and point guard Ed Cota had 11 points and 10 assists in the 78-68 quarterfinal win over Virginia. Williams made eight of 11 shots, including four of seven three-pointers, in an 86-73 triumph over the Tim Duncan-led Demon Deacons in the semifinals.

In the championship game, Williams again led Carolina with 23 points, nine of which came on a trio of three-point baskets in a 2:02 span midway through the second half. Jamison added 17 points and a game-high 11 rebounds. Carolina shot 59.0 percent from the floor, the third-highest percentage ever by the winning team in an ACC final.

	CAROLINA'S ACC TOURNAMENT MATRIX											
Opp. Seed		#1	#2	#3	#4	#5	#6	#7	#8	#9	#10	Total
	#1	_	4-2	3-1	9-4	7-2	1-3	1-0	13-0	4-0	1-0	43-12
UNC's	#2	2-3	_	7-2	3-0	0-0	1-1	10-2	1-0	0-0	_	24-8
Seed	#3	0-2	4-2	_	0-1	0-0	6-1	0-1	1-0	0-0	_	11-7
	#4	0-1	1-0	0-0	_	2-4	0-0	0-0	1-0	0-0	_	4-5
	#5	0-1	0-0	0-0	1-3	_	0-0	0-0	0-0	0-0	_	1-4
	#7	_	1-1	0-1	_	_	_	_	_	_	_	1-2
Overall Record							84-38					

1998

Carolina repeated as Tournament champions for the first time since 1981-82 with victories over NC State, Maryland and Duke. Those wins avenged regular-season losses against the same three opponents. Jamison injured a muscle in the overtime win over the Terrapins in the semifinal, and was questionable for Sunday's championship game. However, Jamison was relentless against the Blue Devils, sparking UNC to a 15-point win over the nation's top-ranked team with a 22-point, 18-rebound effort that ranks as one of the finest in championship game history.

Jamison had 25 points in the opening round win over the Wolfpack. The Tar Heels trailed throughout much of the second half against Maryland, but rallied behind Shammond Williams to force overtime. Williams added 10 points in the extra stanza to lead Carolina to an 83-73 triumph.

Carolina's win over Duke in the championship game was UNC's sixth in title game matchups against the Blue Devils. The game was tied at 57 with less than 11 minutes to play, but the Tar Heels reeled off the next 13 points. Carolina finished the game shooting 54.4 percent from the floor, while Duke hit on just 32.8 percent of its field goal attempts. Williams and Vince Carter had 19 and 16 points, respectively.


2007

Carolina won its 16th ACC Tournament in 2007 in Tampa, Fla., with wins over Florida State, Boston College and NC State. Prior to 2007, the last time UNC had won both a share of the ACC regular season title and the ACC Tournament in the same season was 1982.

As the Tournament's top seed, Carolina beat No. 9 seed Florida State in the quarterfinals. Wayne Ellington scored 18 points to lead four double-figure scorers in the win over the Seminoles. Brandan Wright scored 20 points to lead the top-seeded Tar Heels to a 71-56 win over No. 4 seed Boston College in the semifinals.

All five Tar Heel starters scored in double figures as Carolina beat NC State, 89-80, in the final. Reyshawn Terry scored eight consecutive points in a late-game stretch to capture the win.

Wright was named MVP, becoming the fifth freshman and fourth Tar Heel freshman to do so. Wright joined UNC's Phil Ford (1978), Sam Perkins (1981) and Jerry Stackhouse (1994) and Duke's Jason Williams (2000) as those to



Freshman MVP Jerry Stackhouse helped Carolina win the 1994 ACC Tournament.

accomplish the feat. Wright, Ellington and Ty Lawson made the All-ACC Tournament team, the first time three freshmen from the same team ever earned that honor.

The 2007 championship was Roy Williams' first as the Tar Heel head coach.

2008

Carolina beat Florida State, Virginia Tech and Clemson to win the 2008 ACC title, its second in a row and an ACC-record 17th overall. The Tar Heels have won back-to-back ACC Tournament titles five times — 1967-68, 1968-69, 1981-82, 1997-98 and 2007-08.

Tyler Hansbrough, Wayne Ellington and Marcus Ginyard were named to the ACC All-Tournament First Team.

Virginia Tech led most of the game in the semifinals. Ellington hit a pair of three-pointers late to tie the game before Hansbrough hit a baseline jump shot with 0.8 seconds left for a 68-66 win. Ellington made 10 of 13 shots from the floor and had 24 points in the championship game win over Clemson.

Hansbrough had 26 points and nine rebounds against the Hokies and 18 points and 11 rebounds in the finals to earn MVP honors.





FANTASTIC FINISHES

1957 Season

The Tar Heels had to pull out numerous close games to preserve their perfect 32-0 record and NCAA title. Win No. 17 was a 65-61 triumph over Maryland in double overtime. Tommy Kearns' free throws provided the winning margin in the 18th consecutive win, 75-73, over Duke. The Tar Heels beat Wake Forest for the fourth time in that one year in the ACC Tournament semifinals. Carolina trailed with less than a minute left, but squeaked out a 61-59 win.

Those close games were nothing compared to the drama that unfolded in the Final Four in Kansas City. The Tar Heels won back-to-back triple overtime games against Michigan State and Kansas to capture UNC's first NCAA championship. Pete Brennan's jumper against Michigan State was a key play that extended the game into the second overtime. Joe Quigg's two free throws with six seconds remaining in the third overtime gave Carolina a 54-53 win over Kansas and Wilt Chamberlain in the final. In 1999, Sports Illustrated selected the 1957 NCAA title game as its second-favorite game of all-time.



UNC 87, Davidson 85 March 15, 1969

Charles Scott almost single-handedly carried the Tar Heels to victory in the NCAA East Regional final in College Park, Md. Scott connected on 10 of 14 field goal attempts in the second half. Davidson had the ball with 1:05 remaining and the score tied, 85-85, but Gerald Tuttle drew a charge for the Tar Heels. Scott hit a 20-footer with three seconds left and Carolina advanced to its third consecutive Final Four.



UNC 73, Duke 71 January 19, 1974

The Tar Heels defeated the Blue Devils on a last-second shot at Cameron Indoor Stadium. The Tar Heels rallied to tie the score and Duke had the ball at half-court with four seconds left. Bobby Jones stole the inbounds pass and hit an off-balance lay-up with one second left to give Carolina a 73-71 win.



UNC 96, Duke 92 (OT) March 2, 1974

In one of the most famous comebacks in college basketball, the Tar Heels rallied from eight points down with 17 seconds remaining against Duke to force overtime. Trailing 86-78, Bobby Jones made both ends of a one-and-one with just 17 seconds left. John Kuester cut the deficit to four with 13 seconds to play with a lay-up after Duke threw away the inbounds pass. The Blue Devils again lost the inbounds pass and Jones cut the deficit to two on a put-back off an Ed Stahl miss. Six seconds remained. The Tar Heels fouled Pete Kramer with four seconds left, and



The UNC bench jumps for joy as Charles Scott hits the game-winner as time expires, giving the Tar Heels an 87-85 win over Davidson in the 1969 NCAA East Regional Final.

he missed the front end of the one-and-one. Stahl grabbed the rebound and called a timeout with three ticks left. Mitch Kupchak in-bounded the ball to Walter Davis, who launched a 25-foot shot as time expired. The shot banked off the glass to tie the score at 86-86. Carmichael Auditorium erupted and Carolina went on to win 96-92 in overtime.




UNC 101, Wake Forest 100 (OT) March 6, 1975

Carolina trailed Wake Forest, 90-82, with 50 seconds remaining in the ACC quarterfinals. Phil Ford hit a 20-footer with 43 ticks left and Mitch Kupchak followed a Deacon turnover with a driving layup with 34 seconds to play. Wake Forest's inbounds pass grazed the scoreboard, turning the ball back to Carolina. Walter Davis scored to make it 90-88 with 29 seconds left. The Deacons failed to convert two one-and-one opportunities before Brad Hoffman drove the baseline and nailed a 12-footer to tie the game with two seconds left. The Tar Heels pulled out the 101-100 win in overtime and went on to capture the ACC title two days later.



UNC 70, NC State 69 January 17, 1979

Carolina charged out to a 40-19 halftime lead and led by 17 with 10:30 to play, but the Wolfpack got hot. Kenny Matthews hit a jumper with 32 seconds left that gave State a 69-68 lead. Dudley Bradley missed a jumper for the Tar Heels and State grabbed the rebound with



Dudley Bradley's steal and dunk in the final seconds gave the Tar Heels a 70-69 win at NC State on January 17, 1979.



16 seconds left. Reynolds Coliseum celebrated. But Bradley stole the ball from Clyde Austin at mid-court and drove in for the game-winning dunk and a 70-69 triumph.



UNC 63, Georgetown 62 March 29, 1982

Michael Jordan hit a jumper from the left wing with 17 seconds to play to give Dean Smith his first national championship. Final Four MOP James Worthy had 28 points, but it was the freshman Jordan who took a pass from Jimmy Black and made the game-winning shot. Worthy stole an errant pass from Hoya forward Fred Brown in the final seconds to clinch the title.



UNC 70, Tulane 68 (3 OT)

November 30, 1982

John Williams made two free throws with eight seconds to play to give Tulane a 53-51 edge. Michael Jordan was whistled for an offensive foul with four seconds remaining, and it appeared the Tar Heels would start a season with three successive

losses for the first time since 1928-29. However, Jordan stole the inbounds pass and hit a 24-foot prayer at the buzzer to tie the game. Carolina prevailed, 70-68, in triple overtime.



UNC 64, Virginia 63 February 10, 1983

Carolina trailed second-ranked Virginia by 16 points in the second half and was down 63-53 with 4:12 remaining. Jimmy Braddock hit a three-pointer and Matt Doherty and Sam Perkins each converted one-and-ones to close the gap to 63-60 with 2:54 remaining. Virginia held the ball and Perkins was forced to foul Ralph Sampson with 1:20 left. The All-America center missed the front end of his one-and-one. Braddock missed a three-pointer, but Michael Jordan was there to put in the rebound. As Rick Carlisle dribbled up-court, Jordan stole the ball and slammed it home for a 64-63 Tar Heel lead. Carlisle missed a last-second shot and Jordan grabbed the rebound in front of a delirious Carmichael crowd.



UNC 75, Maryland 74 January 9, 1985

Lefty Driesell's Maryland Terrapins seemed poised to knock off Carolina at Carmichael Auditorium. The Terps led 72-69 with 23 seconds left and Keith Gatlin on the line for a one-andone. The 83 percent foul shooter missed the front end and UNC's Kenny Smith sank a jump shot with 16 seconds left. Adrian Branch. a 78



Walter Davis (No. 24) capped a furious, eight-point comeback in the final 17 seconds of regulation with this 25-foot shot at the buzzer on March 2, 1974. Carolina went on to defeat Duke, 96-92, in overtime.

percent free-throw shooter, also missed. Dave Popson provided the winning points with a high-arcing jumper with nine seconds to play. Curtis Hunter's steal and free throws secured the win.



UNC 60, Notre Dame 58 March 16, 1985

In the second round of the NCAA Tournament, the higher-seeded Tar Heels had to play at Notre Dame. Tied at 58 with 1:38 left, the Irish held for the last shot. Irish point guard David Rivers lost control of the ball, enabling Curtis Hunter to scoop it up and make a lead pass to Kenny Smith. Smith slammed it home, then stole the inbounds pass to seal the win.



UNC 96, Syracuse 93 (OT) November 21, 1987

Undermanned Carolina faced top-ranked Syracuse in the Hall of Fame Tip-Off Classic and the Orange led by 14 with 15:39 to play. Carolina stormed back and sent the game into overtime when freshman Pete Chilcutt hit a turnaround jumper at the horn to tie the game at 85.



UNC 80, James Madison 79 November 24, 1989

The Tar Heels trailed Lefty Driesell's Dukes, 79-70, with less than a minute to play in the Maui Classic. An offensive rebound basket by Rick Fox and a steal and three-pointer by Hu-

bert Davis cut the deficit to four with 48 seconds to play. Pete Chilcutt hit a three to pull within one with 10 ticks remaining. The Tar Heels had one last chance after a JMU player stepped out of bounds and King Rice tossed an off-balance runner from the top of the key that banked in at the buzzer.



UNC 79, Oklahoma 77 March 17, 1990

The Tar Heels trailed No. 1 ranked Oklahoma, 74-73, with 55 seconds to play when Rick Fox nailed a three-pointer from 25 feet away. The Sooners answered with a conventional three-point play and led, 77-76, but King Rice was fouled with 10 seconds left. Rice hit the first shot, but missed the second. The rebound went out-of-bounds to Carolina with eight seconds to play. Fox hit a driving bank shot off the glass as time expired that gave the Tar Heels a 79-77 win and a 10th consecutive trip to the Sweet 16.



UNC 80, Wake Forest 78 February 8, 1992

Just three days after knocking off No. 1 Duke, Carolina rallied from 22 points behind to defeat Wake Forest, 80-78, on Brian Reese's jumper at the buzzer. The comeback was the largest in Tar Heel history. UNC trailed by 20 with 14:49 to play and by 11 with 6:17 to go before a 10-0 run cut the Deacs lead to 75-74. Pat Sullivan tied the game at 78 with a pair of free throws with 38 seconds left. Reese set up the final possession with a steal with 16 seconds to go. He drove the lane and missed, but grabbed his own rebound and launched a 12-footer at the buzzer for the win.



UNC 82, Florida State 77 January 27, 1993

The Seminoles jumped out to a 45-28 advantage at the half and later extended the lead to as many as 21 points. Carolina trailed 73-54 with less than nine minutes to play. The Tar Heels, keyed by a pair of three-pointers by Henrik Rodl, then ran off 15 straight points and Eric Montross hit a jump hook with 1:59 left to cut the FSU lead to 77-76. George Lynch stole a crosscourt pass by Charlie Ward and slammed the ball home to give Carolina a 78-77 lead. Clutch foul shooting by Donald Williams sealed the 82-77 victory. The Tar Heels outscored the Seminoles 28-4 over the last nine minutes.





1993 NCAA Tournament

In the run to the national championship, the Tar Heels had to overcome double-digit deficits on three different occasions. Carolina trailed Arkansas, 25-14, more than 10 minutes into the first half of the East Regional semifinal. Sparked by George Lynch and Donald Williams, the Tar Heels went on a 14-3 run to tie the game at 28. Carolina fell behind 38-31 before knotting the score at 45 at halftime and eventually prevailing 80-74.

The Tar Heels trailed Cincinnati 29-14 in the regional final with less than seven minutes remaining in the first half. The Bearcats' Nick Van Exel hit his sixth three-pointer of the half with 4:50 remaining to chalk up his 21st point and a 33-20 lead. Led by Derrick Phelps' defense, Carolina cut the deficit to one by halftime, held Van Exel to only two points in the final 20 minutes and pulled out a 75-68 overtime win.

The Tar Heels fell behind Michigan, 23-13, in the national championship game. Carolina went on a 12-2 run to tie the game, capped off by a three-pointer by Donald Williams. Carolina took a 42-36 halftime lead and went on to win the title, 77-71. Williams finished with 25 points and hit four free throws in the final minutes to secure the win.

2


UNC 86, Wake Forest 84 (OT) March 12, 1994

The Tar Heels erased a five-point deficit in the final 1:15 of regulation to down the Demon Deacons, 86-84, in overtime in the ACC semifinals. Leading 81-78, Wake Forest chose to foul Derrick Phelps with 11.8 seconds left. Phelps made the first free throw and missed the second, but grabbed the rebound. He found Dante Calabria, whose baseline drive and basket with 3.8 ticks left tied the score at 81. Freshman Jerry Stackhouse took a pass from Phelps and hit a driving shot to win the game, 86-84. Carolina went on to win its 13th ACC title the next day with a 73-66 victory over Virginia.



UNC 62, Wake Forest 61 January 28, 1995

Winston-Salem was the stage for a battle between sophomore centers Rasheed Wallace and Tim Duncan. Duncan had 18 points, 17 rebounds and seven blocks, and Wallace countered with 17 points, 10 rebounds and three blocks. Carolina trailed Wake Forest 53-43 with 6:39 left. Strong inside play from Wallace and the three-point shooting of Jeff McInnis and Donald Williams brought UNC to within one at 61-60. Williams then hit a running one-hander from the right side of the lane with 5.5 seconds remaining for a 62-61 win.



Dante Calabria's tip-in gave the Tar Heels a 73-72 win over Duke on Jan. 31, 1996. Carolina trailed by 17 points in the first half.



UNC 102, Duke 100 (2 OT) February 2, 1995

The Tar Heels jumped out to a 26-9 lead on a spectacular reverse dunk by Jerry Stackhouse over two Blue Devils. Duke pulled within five at halftime and led by as many as 12 in the second half. UNC battled back from a nine-point deficit with 6:18 remaining to force overtime. The Tar Heels led by nine, but Duke made three threepointers, including a 30-footer from Jeff Capel at the buzzer, to knot the score at 95 and force a second overtime. Donald Williams hit a pair of 12-footers in the second OT and Jeff McInnis had a steal and lay-up with under a minute to play to give Carolina a 102-100 win. Stackhouse and Rasheed Wallace each had 25 points and Williams added 24 in one of the greatest college basketball games ever played.



UNC 73, Duke 72 January 31, 1996

The Blue Devils' lead was three when Ademola Okulaja grabbed an offensive rebound and scored to make it 69-68 with 1:55 to go. Steve Wojciechowski hit a three-pointer for a 72-68 Duke lead with 1:13 to play, but Shammond Williams countered with a three of his own 15 seconds later. Duke turned the ball over and the Tar Heels nearly returned the favor, but Williams forced a jump ball after a scramble. Possession favored UNC and Jeff McInnis drove into the lane and fed Serge Zwikker, whose shot

was blocked by Greg Newton. Dante Calabria tipped the loose ball in for a 73-72 lead. Duke had one final chance to win, but Ricky Price's baseline jumper at the buzzer hit the front of the rim.



UNC 59, NC State 56 January 15, 1997

The Tar Heels began ACC play with three straight losses for the first time in history. Carolina led 36-28 at halftime, but did not score a field goal in the second half until the 8:09 mark and had just two baskets in the first 18 minutes of the second stanza. The Wolfpack led 56-47 with 2:00 to play, but the Tar Heels went on a 12-0 run to finish the game. Antawn Jamison began the rally by forcing a steal and Shammond Williams hit a lay-up to pull within seven. Williams hit a three-pointer and Jamison added a lay-up to pull within two points with 50 seconds to play. Trailing by one with 28 seconds left, Carolina fouled and State missed the front end of a one-and-one. The Tar Heels went ahead for good with 12 seconds to play as Ademola Okulaja fed Jamison on the low block for a lay-up. Vince Carter stole the inbounds pass after the go-ahead score to secure the win.



UNC 45, NC State 44 February 12, 1997

This was the lowest scoring output in a win during Dean Smith's 36 years as head coach. The Tar Heels trailed 28-19 at the half, but pulled within 42-41 with 7:25 to play. Neither team scored until a Damon Thornton basket with 2:03 left gave State a 44-41 advantage. Serge Zwikker scored for UNC to make it 44-43. With 12.3 seconds to play, Antawn Jamison forced a turnover and freshman point guard Ed Cota drove to the left baseline and lofted a floater that



Freshman Ed Cota's running jumper with 4.5 seconds left to play lifted Carolina to a 45-44 win at NC State on Feb. 12, 1997.



found the net with 4.5 seconds remaining. Vince Carter blocked State's last shot at the buzzer to clinch the victory.



UNC 107, Ga. Tech 100 (2 OT) February 8, 1998

The Tar Heels let a seven-point lead slip away in the final minute of regulation, but Shammond Williams put on an awesome three-point shooting display as Carolina prevailed, 107-100, in double-overtime in Atlanta. Williams forced a second overtime with a pair of free throws with six seconds left in the first extra period. In the second OT, Williams scored 12 of his careerhigh 42 points, including two three-pointers.



UNC 74, Tennessee 69 March 24, 2000

Carolina was unranked for the first time in 10 years and entered the NCAA Tournament as the No. 8 seed. The Tar Heels trailed 10th-ranked Tennessee, 39-36, at halftime of the regional semifinal. The Vols led by two when UNC center Brendan Haywood fouled out with 8:03 left and led, 64-57, with 4:48 to play. But freshman Joseph Forte hit a three-pointer and Jason Capel had a steal and lay-up to make it 64-62 with 3:41 left. Ed Cota tied the game on a driving lay-up and followed with a jumper to give UNC the lead with 1:59 left. Forte, Julius Peppers and Cota each hit two free throws in the final 0:34 to cap a 15-3 Tar Heel run and a 74-69 win.



UNC 70, Wake Forest 69 January 6, 2001

Brendan Haywood grabbed a loose ball in the lane and scored with 3.3 seconds to play to give the Tar Heels the win over No. 4-ranked and previously undefeated Wake Forest. Haywood finished with 24 points and 10 rebounds. His basket marked the fourth lead change in the final 1:22.



UNC 85, Duke 83 February 1, 2001

Joseph Forte had 24 points, 16 rebounds (a UNC record for guards), six assists and three steals. The Tar Heels blistered the Cameron Indoor Stadium nets by shooting 51.5 percent from the floor. Carolina led by as many as 13 in the first half, but Duke took the lead midway through the second half. Ronald Curry scored six straight points in 48 seconds to give the Tar Heels a 63-59 lead. UNC later built a seven-point lead, but the Blue Devils tied the score with three seconds left. On the ensuing inbounds play, Shane Battier fouled Brendan Haywood and the UNC seven-footer hit both free throws with one second left for the win.



UNC 86, Connecticut 83 January 17, 2004

Rashad McCants scored 27 points against the Huskies for the second straight year and for the second year in a row the Tar Heels upset Connecticut in the Smith Center. McCants scored the last 10 points of the game for Carolina, including a three-pointer with just over six seconds to play. The Huskies would go on to win the national championship. It was Roy Williams' first win as UNC's head coach over a No. 1 ranked team.



UNC 75, Duke 73 March 6, 2005

Carolina trailed, 73-64, after Blue Devil forward Lee Melchionni hit a three with 3:03 to play. But the Tar Heels outscored Duke, 11-0, the rest of the way to clinch the regular-season ACC title. Trailing by two with less than 30 sec-



Ty Lawson sank this running three-pointer as time expired and the Tar Heels beat Florida State, 80-77, on Jan. 28, 2009.

onds to play, David Noel stripped Daniel Ewing of the ball and Raymond Felton grabbed the loose ball and called timeout. On the ensuing possession, Felton hit the first of two free throws, Marvin Williams rebounded his missed second free throw and scored the go-ahead basket with 17 seconds to play. Sean May led UNC with 26 points and 24 rebounds.



UNC 75, Illinois 70 April 4, 2005

Final Four MOP Sean May led UNC with 26 points and 10 rebounds, while Raymond Felton's and Marvin Williams' late heroics gave Roy Williams his first NCAA title. Marvin Williams broke a 70-all tie with a tip-in basket with 1:27 to play. Leading 72-70, Felton, who earlier hit a three-pointer to break a 65-65 tie, stole an Illini pass with 31 seconds to play and hit three of four free throws to cap the win.



UNC vs. Clemson 2007-08 Regular Season

Carolina beat Clemson in a pair of close games during the 2007-08 regular season. In the first meeting on Jan. 6, 2008, in Clemson, Wayne Ellington hit a three-pointer with 0.4 seconds remaining in overtime to give UNC a 90-88 win. Ellington scored a career-high 36 points in the game, connecting on five three-pointers. The final shot by Ellington marked UNC's first late game-winner since David Noel rattled in a three-pointer with 1.8 seconds left on Nov. 19, 2005, to beat Gardner-Webb in the Smith Center and marked Carolina's first overtime win under head coach Roy Williams.

In the return matchup in Chapel Hill on Feb. 10, Tyler Hansbrough scored 13 of his 39 points in the two overtime periods as Carolina rallied from 15 points down to beat the Tigers, 103-93, in double overtime. The Tar Heels trailed by 11 points with 3:12 left to play in regulation beforing scoring nine straight points to cut the lead to 79-77. Quentin Thomas hit a driving layup to force the first overtime and UNC eventually won in the second extra stanza.



UNC 80, Florida State 77 Jan. 28, 2009

Ty Lawson sank a game-winning three-pointer as time expired to beat Florida State, 80-77, in Tallahassee in a game in which UNC led by 11 at the half, but trailed by as many as five with less than seven minutes to play. Danny Green's steal and three-point play tied the game at 77 with 1:12 to play, then Tyler Hansbrough forced a turnover by Toney Douglas with 3.2 seconds remaining. Hansbrough inbounded the ball to Lawson, who raced from his own free throw line to just outside the top of the key before launching a floater that found the bottom of the net as the buzzer sounded.



SMITH CENTER JERSEYS

Criteria for Retired and Honored Jerseys

✓ **Retired:** National Player of the Year (Associated Press, NABC, USBWA, The Sporting News, Wooden Award, Naismith Award)

✓ Honored: Atlantic Coast Conference Player of the Year; First- or second-team All-America; Most Valuable Player as voted by coaches and teammates of NCAA Tournament winning team; Most Outstanding Player of the NCAA Final Four; Olympic gold medalist

#35 Pete Brennan (1955-58)


Brooklyn, N.Y. **Honored:** First-team All-America,
ACC Player of the Year

Scored 1,332 points and grabbed 854 rebounds • Averaged 16.4 points, 10.5 rebounds and is one of seven Tar Heels to average a career double-double • Extended the 1957 national semifinal against Michigan State with a game-tying shot with four seconds left in the first overtime • First-team All-America and ACC Player of the Year in 1957-58 after leading UNC in scoring at 21.3 a game.

#11 Larry Brown (1960-63)

Long Beach, N.Y. **Honored:** Olympic gold medalist

First Tar Heel basketball player to play in the Olympics (1964 gold medalist in Tokyo) • Was leading scorer (16.5) in Dean Smith's first season as head coach • Earned All-ACC honors in 1962-63 as top assist man for Billy Cunningham • Assistant coach under Smith at Carolina from 1965-67 • Won an NCAA title as head coach at Kansas in 1988 and an NBA title with the Detroit Pistons in 2004 • Enshrined in the Naismith Basketball Hall of Fame in 2003.



Cartwright Carmichael (1921-24)

Durham, N.C.

Honored: First-team All-America

The first Tar Heel to earn first-team All-America honors in any sport • Three-time All-Southern Conference selection and All-America in 1923 and 1924 • Led Carolina to a 56-7 record, two league titles and two league postseason championships • The 1924 team went 26-0 and was named national champions by the Helms Foundation.

#15 Vince Carter (1995-98)

Daytona Beach, Fla. **Honored:** First-team All-America,
Olympic Gold Medalist


First-team All-America selection in 1997-98 • Helped lead Carolina to ACC championships and Final Four appearances in 1997 and 1998 • One of the most spectacular dunkers in Tar Heel history • First-team All-ACC as a junior after averaging 15.6 points and 5.1 rebounds per game and shooting an ACC-leading 59.1 percent from the field • Entered the NBA Draft after his junior season and was the fifth pick in the first round by Golden State • Won NBA Rookie of the Year honors in 1999 and a gold medal with the U.S. Olympic Team in Sydney in 2000 • Entering his 12th season in the NBA.


#31 Bill Chamberlain (1969-72)

New York, N.Y.

Honored: Second-team All-America

Earned MVP honors in the 1971 NIT after scoring a career-high 34 points in the title game against Georgia Tech • Hit 13 of 18 shots from the field in the championship game and had 10 rebounds • Scored 24 points and held Massa-





chusetts star Julius Erving to 13 in the NIT first round • Earned second-team All-America honors in 1972.

Jack Cobb (1923-26)

Durham, N.C.

Retired: National Player of the Year

UNC's first three-time All-America • Teamed with Cartwright Carmichael in 1924 to lead the Tar Heels to their first national championship • Named National Player of the Year in 1926

• Averaged 15 points per game in an era when the team averaged only 35 points per contest

• Three-time all-conference selection • Led Carolina to three straight Southern Conference tournament and regular-season championships • Member of the Helms Hall of Fame and North Carolina Sports Hall of Fame.


#32 Billy Cunningham (1962-65)

Brooklyn, N.Y.

Honored: First-team All-America, ACC Player of the Year

"The Kangaroo Kid" led the ACC in rebounding three times • ACC Player of the Year in 1965 and a three-time All-ACC selection • USBWA All-America in 1964 and 1965 • Led the ACC in scoring in 1964 (26.0) and 1965 (25.4) • Averaged 24.8 points and 15.4 rebounds per game





in his career • Holds UNC records with 60 career double-doubles, including an NCAA record 40 in a row • Academic All-America • NBA Rookie of the Year with Philadelphia • Played on a world championship team with the 76ers in 1967 and coached Philadelphia to the NBA title in 1983 • Inducted into the Naismith Basketball Hall of Fame in 1985 and was named one of the NBA's 50 greatest players of all time.

#42 Brad Daugherty (1982-86)

Black Mountain, N.C. **Honored:** First-team All-America

Set record (since broken) as Carolina's all-time leader in career field goal percentage at .620 • Consensus second-team All-America in 1986 • Was a USBWA first-team All-America that year • Scored 1,912 points and had 1,003 rebounds • Top 10 at UNC in field goal shooting, rebounding, points and blocks • Led UNC to 111-26 record • Led the ACC in scoring and rebounding in 1986 • Two-time All-ACC selection and finalist for the Wooden Award in 1986 • Was the first pick overall in the 1986 NBA Draft • Averaged 19.0 points in eight NBA seasons, was a five-time all-star and had his number retired by the Cleveland Cavaliers.

#24 Walter Davis (1973-77)

Pineville, N.C. **Honored:** Olympic Gold medalist

Olympic gold medalist in 1976 • Scored 1,863 points, grabbed 670 rebounds and had 409 assists as a Tar Heel • Among UNC leaders in scoring and assists • Banked in a 25-footer at buzzer to cap famous 17-second comeback against Duke in 1974 • Scored 31 points in 1975 ACC quarterfinal against Wake Forest, then held NC State star David Thompson to 7 of 21 shooting in



championship game • NBA Rookie of the Year with Phoenix in 1978 • Five-time NBA All-Star • Had his jersey retired by the Suns.

#13 John "Hook" Dillon (1945-48)


Savannah, Ga. **Honored:** First-team All-America

Earned All-America honors in 1946 and 1947 and was the leading scorer on the 1946 squad, Carolina's first Final Four team • Had great performances in the 1946 NCAA Tournament in Madison Square Garden, scoring 16 points against NYU, 15 versus Ohio State and 16 in the finals against Oklahoma A&M • Played for the Tar Heels from 1945 through 1948 after playing three years in the Savannah (Ga.) Ice Delivery city league and Benedictine Military Academy.

#22 Wayne Ellington (2006-09)

Wynnewood, Pa. **Honored:** Most Outstanding Player of the Final Four

Most Outstanding Player of the 2009 Final Four • Scored 17 first-half points in championship game win over Michigan State, helping the Tar Heels sprint to a 55-34 lead • Made five threepointers, scored 20 points and grabbed nine rebounds against Villanova in the semifinals • Set Final Four record for highest three-point percentage as he made 8 of 10 threes (80 percent) • Finished his career 18th in UNC scoring with 1,694 points, an average of 14.7 per game • Made 229 three-pointers, the second-most in UNC history • Earned All-ACC Tournament honors in three seasons (first team in 2007 & 2008, second team in 2009) • Carolina was 52-0 in his career when he shot 50 percent or better from the floor • Averaged 19.2 points and 5.7 rebounds in the 2009 NCAA Tournament, shoot-




ing 55.0 percent from the floor (44 of 80) and 17 of 32 from three-point range (.531) • First round pick by the Minnesota Timberwolves in the 2009 NBA Draft.

#2 Raymond Felton (2002-05)

Latta, S.C.


Honored: MVP of NCAA champions

Won the 2005 Bob Cousy Award as the nation's top point guard • Voted by his teammates as co-MVP of 2005 Tar Heels • First-team All-ACC and All-Final Four in 2005 in leading the Tar Heels to the NCAA title • Scored 1,260 points and had 698 assists • Led the ACC in assists in 2004 and 2005 in three-point accuracy (44.0 percent) as a junior • Tied NIT record with 17 assists against Wyoming in 2003 • Late three-










pointer then last-minute steal and free throws helped beat No. 1 ranked Illinois in 2005 NCAA final • Was MVP of the 2004 Maui Invitational • Started a UNC record 92 consecutive games • First Tar Heel to have 1,000 points, 600 assists, 300 rebounds, 100 steals and 100 three-pointers.

#12 Phil Ford (1974-78)

Rocky Mount, N.C. **Retired:** National Player of the Year, First-Team All-America, ACC Player of the Year, Olympic Gold Medalist

Named one of the ACC's Top 10 Male Athletes in history • Held Carolina career scoring mark for 31 years with 2,290 points and is third in assists with 753 • Ran the famed Four Corners • Averaged 18.6 points and 6.1 assists • Firstteam All-America in 1976, 1977 and 1978, ACC Male Athlete of the Year in 1977 and 1978 • ACC Player of the Year in 1978 • Directed Carolina to three straight first-place ACC regular-season finishes, ACC Tournament titles in 1975 and 1977 and NCAA championship game in 1977 • National Player of the Year in 1978 by the Wooden Award, USBWA, NABC and Sporting News • Olympic gold medalist in 1976 • ACC Tournament Most Valuable Player in 1975 when he led UNC to the title as a freshman • Scored career-high 34 points against Duke in his last game at Carmichael Auditorium • Led UNC to a 99-24 record • NBA Rookie of the Year in 1979 with the Kansas City Kings • Spent 12 years (1988-2000) as a Tar Heel assistant coach, leading UNC to six Final Fours • Now an assistant coach with Charlotte Bobcats.



#40 Joseph Forte (1999-2001)
Greenbelt, Md.
Honored: ACC Player of the Year,
First-team All-America


Co-ACC Player of the Year and consensus first-team All-America in 2001 • MVP of the NCAA South Regional as a freshman • ACC Rookie of the Year in 2000 after setting UNC freshman scoring record (16.7) • Averaged 20.9 points as a sophomore as he led UNC to a share of the ACC regular-season title • Set Tar Heel rebounding record for guards with 16 in win at Duke in 2001 • Scored 28 points against Tulsa in 2000 regional final and a career-high 38 against Tulsa a year later in Chapel Hill.

#20 George Glamack (1938-41)

Johnston, Pa.

Retired: National Player of the Year, First-team All-America

Because of poor eyesight, he shot the ball according to the lines painted on the court and was nicknamed "The Blind Bomber" • In 1940 and 1941, he was named All-Southern Conference, All-America and National Player of the Year • Accurate hook shot with either hand • Led Carolina to 1940 Southern Conference championship • Averaged 20.6 points and led the 1941 team to the SoCon regular-season title and first appearance in the NCAA Tournament • Played five professional seasons.



#50 Tyler Hansbrough (2005-09)


Poplar Bluff, Mo.

Retired: National Player of the Year, FirstTeam All-America, ACC Player of the Year,

MVP of NCAA champions

Earned first-team All-America and first-team All-ACC honors in each of his four seasons, the only player in ACC history to accomplish those feats • First in ACC and 12th in NCAA history with 2.872 points • Carolina's all-time leading scorer in NCAA Tournament play with 325 points, fourth-most in NCAA history behind only Christian Laettner, Elvin Hayes and Danny Manning • Holds NCAA career record for made free throws (982) and is second in free throw attempts (1,241) • The 2008 National Player of the Year, ACC Player of the Year, ACC Male Athlete of the Year, ACC Tournament MVP, NCAA East Regional Player of the Year • Consensus first-team All-America in 2007, 2008 and 2009, the 14th three-time consensus All-America since 1945 and the first since 1985 • Only player in ACC history to lead his school in scoring and rebounding for four seasons • Became the 13th player in ACC history and the first Tar Heel to earn first-team All-ACC Tournament honors three times • Third Tar Heel to earn a spot on All-NCAA Regional Team in three seasons • Set the ACC record for career 20-point games • Set the ACC record for career double-figure games with 133 • Broke Sam Perkins' UNC rebounding record (finished with 1,219) • Averaged 20.2 points, the sixth-highest average in UNC history • Helped Carolina achieve a 120-22 record, including 50-14 in ACC regular-season play, 8-2 in ACC Tournament action and 14-3 in the NCAA Tournament • Three consecutive No. 1 seeds in the NCAA Tournament (and a No. 3 in 2006), two Final Fours (2008, 2009) and





the 2009 NCAA title • Three consecutive ACC regular-season championships • Won all four games at Duke • First round pick by the Indiana Pacers in the 2009 NBA Draft.

#00 Brendan Haywood (1997-2001)

Greensboro, N.C. **Honored:** Second-team All-America


ACC's career field goal percentage leader at 63.7 percent • Is eighth in ACC history with 304 blocked shots, a UNC record • Second-team All-America by The Sporting News in 2001 • Set single-season UNC blocked shot record with 120 as a senior • Registered triple-double against Miami with 18 points, 14 rebounds and 10 blocks • Led the nation in field goal percentage (.697) in 2000 • Scored 28 points and had 15 rebounds in win over Missouri in 2000 NCAA first round • Had 20 points and 12 rebounds vs. Florida in 2000 Final Four • Currently in his ninth year in the NBA.

#33 Antawn Jamison (1995-98)

Charlotte, N.C.

Retired: National Player of the Year, ACC Player of the Year, First-team All-America

Unanimous National Player of the Year in 1998
• Second Tar Heel and third player in ACC history to be named ACC Player of the Year, ACC Tournament MVP, NCAA Regional MVP and National Player of the Year in the same season ('98) • Scored 822 points, the second-highest figure in UNC history, and grabbed a single-season UNC-record 389 rebounds that year • Averaged 22.2 points and 10.5 rebounds, the first




double-double by a Tar Heel since Mitch Kupchak in 1976 • ACC Male Athlete of the Year • First player in ACC history to earn first-team All-ACC honors as a freshman, sophomore and junior • Led UNC to ACC Tournament titles and Final Fours in 1997 and 1998 • First freshman to ever lead the ACC in field goal percentage • Had 20 rebounds at Virginia as a freshman • Averaged 30.3 points and 12.0 rebounds in three home wins over Duke • Overcame a leg injury to tally 22 points and 18 rebounds in 1998 ACC final versus Duke • Still is fourth at UNC in career rebounding with 1,027 and eighth in scoring with 1,974 points • Played in the NBA All-Star Game in 2005 and 2008 • Entering his 12th season in the NBA.

#34 Bobby Jones (1971-74)

Charlotte, N.C.

Honored: First-team All-America

Shot 66.8 percent from the floor in 1972, still the ACC single-season record, and one of three seasons in which he led the ACC • Averaged 15.0 points, 10.5 rebounds and 4.0 assists as a junior • In 1974 game at Duke, he stole an inbounds pass and dribbled the length of the floor for a lay-up at the buzzer to give Carolina a 73-71 victory • In the rematch, Jones scored four points in Tar Heel rally from eight points down with 17 seconds left in regulation • Scored 24 points as UNC won in overtime, 96-92 • Member of U.S. Olympic Team that won controversial silver medal in the 1972 Munich Games after his sophomore year • Earned first-team All-America honors from USBWA as a senior • One of best defensive players in NBA history • Earned All-Defensive First Team honors eight consecutive years • Won the NBA Sixth Man Award in 1983 and was a member of the world champion Philadelphia 76ers in 1983 • Past fi-



#8 Jim Jordan (1944-46)

Chester, W. Va.

Honored: Second-team All-America

The U.S. Navy transferred him from Mt. St. Mary's College to the ROTC unit at UNC • Helped UNC post a 22-6 record and was the only unanimous selection to the All-Southern Conference team in 1945 • Was standout for 1946 team that posted a 30-5 record and reached the NCAA finals before losing to Oklahoma A&M • Was a second-team All-America in 1945 and a first-team selection in 1946.

#23 Michael Jordan (1981-84)

Wilmington, N.C.

Retired: National Player of the Year, ACC Player of the Year, First-team All-America, Olympic Gold Medalist

Enshrined in the Naismith Basketball Hall of Fame in 2009 • Selected ESPN's Greatest Athlete of the 20th Century • ACC's No. 1 Male Athlete in the league's first 50 years • Consensus All-America in 1983 and 1984 • Sporting News National Player of the Year as a sophomore and unanimous selection in 1984 • Hit game-



nalist for the Basketball Hall of Fame.



winning jump shot to beat Georgetown for 1982 NCAA title • Averaged 17.7 points and 5.0 rebounds as a Tar Heel • Led the ACC in scoring in 1984 with 19.4 points per game • Won gold medals in the 1984 and 1992 Olympics • Leading U.S. scorer in 1983 Pan American Games and 1984 Olympics • ACC Rookie of the Year in 1982, Player and Male Athlete of the Year in 1984 • Steal and dunk against Virginia in 1983 is one of the most memorable plays in Carolina history • Capped a 16-point second-half comeback with the slam dunk • Third overall selection by the Chicago Bulls in 1984 Draft • Led Bulls to six NBA championships • Five-time MVP (1988, 1991, 1992, 1996, 1998) • Tentime All-NBA selection, nine-time all-defensive team, six-time NBA Finals MVP, three-time All-Star game MVP, led NBA in scoring a record 10 times • Currently an executive with the Charlotte Bobcats.

#40 Tommy Kearns (1955-58)

Bergenfield, N.J. **Honored:** Second-team All-America

Carolina's third-leading scorer (12.8) and leading assist man on undefeated 1957 NCAA champions • Scored 29 points in double overtime win at Maryland and hit winning free throws with 11 seconds to play in 75-73 win over Duke to preserve the perfect record • Jumped center (despite being 5-11) against 7-footer Wilt Chamberlain in 1957 NCAA final vs. Kansas • First-team All-ACC guard in 1957 and 1958 and a second-team Converse All-America in 1957.

#21 Mitch Kupchak (1972-76)

Brentwood, N.Y.

Honored: ACC Player of the Year, First-team All-America, Olympic Gold Medalist

First to play at Carolina after freshman eligibility rule went into effect • Averaged double-doubles in points and rebounds in 1975 and 1976 • Fifth in UNC history in rebounds with 1,006 • Two-time All-ACC selection as a junior and senior • ACC Player of the Year and All-America in 1976 • Starting center on the gold medal winning 1976 U.S. Olympic Team • Played on three NBA championship teams with the Washington Bullets and Los Angeles Lakers • Currently general manager of the Lakers, who he has worked for since 1986-87 season and won six NBA titles as an executive.

#45 Tommy LaGarde (1973-77)

Detroit, Mich. **Honored:** Olympic Gold Medalist,
Second-team All-America

Won a gold medal on the 1976 U.S. Olympic Team • Named second-team All-America in 1977, despite missing final third of season after injuring his knee at Maryland • Averaged 15.1 points and 7.4 rebounds that year • Led the ACC in 1976 in field goal percentage at 61.2 percent and was second in free throw percentage at 80.9 • Is 10th at UNC in field goal percentage at 58.3 percent • Two-time Academic All-America • Played six seasons in the NBA and was a member of the 1978-79 NBA champion Seattle SuperSonics.

#22 York Larese (1958-61)

New York, N.Y.

Honored: Second-team All-America


Three-time All-ACC selection from 1959-61 and a second-team All-America as a senior • Led the ACC in foul shooting in 1960 at 86.8 percent, including a 21 for 21 effort against Duke, which stands today as the ACC record • Shot 86.8 percent from the free throw line in 1959-60, which was the single-season UNC record for 25 years and is still the fifth-best by a Tar Heel • Scored 1,287 points as a Tar Heel.


#5 Ty Lawson (2006-09)


Clinton, Md.

Honored: First-team All-America, MVP of NCAA champions, ACC Player of the Year


The 2009 ACC Player of the Year, MVP of the NCAA South Regional and a Final Four All-Tournament Team selection • Won the 2009 Bob Cousy Award as the best point guard in the country • First point guard to win ACC Player of the Year honors in 31 years • First-team All-America by the NABC, Wooden, Sports Illustrated • Career assist-error ratio of 2.78 is second in ACC history • Averaged a team-high 20.8 points with 34 assists, seven turnovers and 16 steals in the 2009 NCAA Tournament • Set Final Four records for most free throws made with 25 and attempts with 35 • Led all players on both teams with 21 points and eight steals (set championship game record) and added six assists and one turnover in the NCAA championship game win over Michigan State • Had seven steals in the first half as UNC shot 52.9 percent from the floor and built a 55-34 lead (most points ever in first half of an NCAA final) • Led the ACC in assists (230, 6.6 per), assist-error and steals (75) • First point guard to ever lead UNC in field goal











percentage • Had 230 assists and only 66 turnovers in 2009, an assist-error ratio of 3.49 that is the best in ACC history • MVP at the 2008 Maui Invitational • First round pick in the 2009 NBA Draft.

#22 Bob Lewis (1964-67)


Washington, D.C. **Honored:** First-team All-America

Averaged 27.4 points as a junior in 1966, the second-highest single-season figure in UNC history • Is 11th at UNC with 1,836 points • Scored 49 points against Florida State on Dec. 16, 1965, most ever by a Tar Heel • Holds UNC record with five consecutive 30-point games • MVP of the 1967 NCAA East Regional after scoring 31 points against Boston College in the championship game • An All-America and All-ACC selection in 1966 and 1967 • Senior co-captain of Dean Smith's first ACC championship and Final Four team in 1967.

#34 George Lynch (1989-93)

Roanoke, Va. **Honored:** MVP of NCAA champions

Voted by his teammates as the MVP of the 1993 NCAA champions • Was one of only two players in ACC history to compile 1,500 points, 1,000 rebounds, 200 steals and 200 assists • Still is second at Carolina in steals (241) and third in rebounds (1,097) • His dunk gave Carolina the lead for good after stealing a cross-court pass in a memorable comeback win over Florida State in 1993 home win • Had double-doubles in points and rebounds in each of Carolina's last four games during the 1993 title run, averaging 17.5 points and 11.0 rebounds in wins over Arkansas, Cincinnati, Kansas and Michigan • Most Outstanding Player of the 1993 NCAA East



Regional and a member of the Final Four All-Tournament team • First-team All-ACC in 1993 • Played 12 seasons in the NBA mostly with the Lakers and 76ers.

#42 Sean May (2002-05)

Bloomington, Ind. **Honored:** First-team All-America,

MVP of NCAA champions,


Most Outstanding Player of the Final Four

Averaged 22.3 points and 17.3 rebounds in 2005 NCAA Tournament and was named MVP of the Final Four • Had 26 points and 10 rebounds in NCAA final vs. No. 1 Illinois • Had 29 points and 12 rebounds in regional final vs. Wisconsin and was MVP of the East Regional • Sports Illustrated's National Player of the Year in 2005 • First-team All-ACC and All-America (ESPN) and consensus second-team All-America • Averaged 17.5 points and 10.7 rebounds as a junior and 15.8 points and 10.0 rebounds in his career • One of seven Tar Heels to average a career double-double • Posted eight consecutive double-doubles as a junior • Had 26 points and 24 rebounds against Duke in last home game, a 75-73 win that clinched ACC title • Set a UNC single-season record in 2005 with 397 boards • First round pick by Charlotte in 2005.

#35 Robert McAdoo (1971-72)

Greensboro, N.C. **Honored:** First-team All-America

Naismith Hall of Fame inductee • Transfer from Vincennes Junior College who helped Carolina to a 26-5 record in 1971-72 • The Tar Heels won the ACC regular-season and tournament titles and advanced to the Final Four • Led UNC in scoring (19.5) and rebounding (10.1) • All-ACC, ACC Tournament MVP and all-tournament se-



lection in the NCAA East Regional and Final Four • First UNC player to enter the NBA Draft with college eligibility remaining • NBA Rookie of the Year for the Buffalo Braves in 1973 and the MVP in 1975 • Five-time NBA All-Star and NBA champion with the Lakers in 1982 and 1985 • Currently an assistant coach with the Miami Heat.

#32 Rashad McCants (2002-05)

Asheville, N.C.

Honored: Second-team All-America

Second-team All-America by Sports Illustrated and Basketball Times as a sophomore in 2004 when he led the ACC in scoring (20.0) • Earned first-team All-ACC honors in 2004 and third-team honors in 2005 • Averaged 16.0 points and led UNC with 71 three-pointers on the 2005 NCAA title team • Scored 14 first-half points in NCAA final vs. Illinois • Earned NCAA All-Syracuse Regional and Final Four honors • Scored 28 points in his freshman debut and broke UNC freshman scoring record with 17.0 points per game • MVP of 2002 Preseason NIT • Is third at UNC with 221 three-pointers and in the Top 20 in scoring with 1,721 points.

#44 Larry Miller (1965-68)

Catasauqua, Pa. **Honored:** First-team All-America,

ACC Player of the Year

First-team All-America, ACC Player of the Year and ACC Tournament MVP in 1967 and 1968 • Led Dean Smith to first two ACC titles and Final Four appearances • ACC Male Athlete of the Year in 1968 • Scored in double figures a school-record 64 consecutive games • Still seventh at UNC in scoring with 1,982 points and is fifth in scoring average at 21.8 per game • Aver-





aged a double-double as a sophomore • Scored 30 or more points 11 times with a high of 38 at Virginia in 1967 • Had 834 rebounds as one of the top rebounding small forwards to play for the Tar Heels • Scored 32 points on 13 of 14 shooting from the floor in an 82-73 victory over Duke in the 1967 ACC Tournament championship game • Played seven seasons in the ABA and set the league's single-game record with 67 points.

#35 Doug Moe (1958-61)

Brooklyn, N.Y. **Honored:** First-team All-America

Two-time All-ACC selection and a first-team USBWA All-America as a senior in 1961 • Averaged 20.4 points and 14.0 rebounds as a senior and 10.6 rebounds in his career • Billy Cunningham is the only Tar Heel to average more rebounds in a season or career • MVP of the 1960 Dixie Classic, with 22 points and 18 rebounds in the semifinal versus Villanova and a stifling defensive effort against Duke's Art Heyman in the final • Played professionally in Italy and twice was European Player of the Year • Three-time all-star in the ABA • Head coach for 15 seasons with the San Antonio Spurs, Denver Nuggets and Philadelphia 76ers • NBA Coach of the Year (Denver) in 1988.

#00 Eric Montross (1990-94)

Indianapolis, Ind. **Honored:** First-team All-America

Two-time second-team All-America selection and member of the 1994 John Wooden All-America team • Averaged 15.8 points and 7.6 rebounds as starting center for the 1993 NCAA

Eric Montross

champions • First-team All-ACC selection that year • Named to all-tournament teams at the ACC Tournament, NCAA East Regional and Final Four in 1993 • Scored 1,627 points, is eighth at UNC in rebounds with 941 and fifth in blocked shots with 169 • Played nine seasons in the NBA after being selected in the first round by the Boston Celtics.

#31 Mike O'Koren (1976-80)


Jersey City, N.J. **Honored:** First-team All-America

First-team All-America in 1978, 1979 and 1980 · Led the ACC and was second nationally in field goal shooting as a sophomore • Earned first-team All-ACC honors in 1978 and 1980 • Scored 21 points in the 1977 ACC Tournament final against Virginia to lead the Tar Heels to a 75-69 victory • Scored a career-high 31 against UNLV in the 1977 Final Four • Had 17 points, 20 rebounds, seven assists and four steals while holding Gene Banks scoreless in the second half of 74-68 victory over Duke on Jan. 13, 1979 • Co-captain of 1979 U.S. Pan American Games team which captured the gold medal • Averaged 15.1 points and 7.0 rebounds as a Tar Heel • Played eight seasons in the NBA with the New Jersey Nets and Washington Bullets and now is an assistant coach with the Washington Wizards.

#41 Sam Perkins (1980-84)


Latham, N.Y. **Honored:** First-team All-America,
Olympic Gold medalist

Fnished his career as Carolina's all-time leading rebounder (1,167) and second-leading scorer



(2,145) • Twenty-five years after his UNC career ended he is still second in rebounding and third in scoring • Three-time first-team All-America and All-ACC selection from 1982-84 ACC Rookie of the Year and ACC Tournament MVP in 1981 • Won three ACC regular-season championships, two ACC Tournament crowns and played in the Final Four in 1981 and 1982 • 1982 NCAA champions • All-Tournament at 1981 NCAA West Regional, 1982 NCAA East Regional and the 1982 Final Four • Averaged 15.9 points and 8.6 rebounds • Won gold medals at 1983 Pan American Games and 1984 Olympics • Outstanding 17-year NBA career in which he reached the NBA Finals with three different teams (Lakers, Sonics and Pacers).









#34 J.R. Reid (1986-89)

Virginia Beach, Va. **Honored:** First-team All-America


Consensus All-America in 1988 after averaging 18.0 points, 8.9 rebounds and shooting 60.7 percent from the floor • ACC Rookie of the Year in 1987 with 528 points and 268 rebounds • Scored 31 points twice as a freshman, including an NCAA Tournament game versus Notre Dame in which he went 15 for 18 from the floor • MVP of the 1989 ACC Tournament • Earned All-NCAA Tournament honors three times, still one of only three Tar Heels to accomplish that • Is fifth in career field goal percentage (.601) at Carolina.

#10 Lennie Rosenbluth (1954-57)

Bronx, N.Y.

Retired: National Player of the Year, ACC Player of the Year, First-team All-America, MVP of NCAA champions

Carolina's single-season (28.0 in 1956-57) and career (26.9) scoring average leader • National Player of the Year on undefeated 1957 squad, leading UNC to the national championship in a triple-overtime victory over Kansas • Held UNC career points mark (2,045) for 21 years and is now fourth • Still holds UNC record for points in a season and is second in free throws made and attempted in both a season and a career • Three-time All-ACC selection and ACC Player and Athlete of the Year in 1957 • Second-team All-America as a junior • One of four players (with Tyler Hansbrough, Antawn Jamison and Duke's Christian Laettner) to win ACC Player of the Year, ACC Tournament MVP, NCAA Regional MVP and National Player of the Year honors in the same season.



#33 Charles Scott (1967-70)

New York, N.Y. **Honored:** Olympic Gold medalist,
First-team All-America


Key player on 1968 and 1969 ACC championship and Final Four teams • First-team All-America in 1969 and 1970 and a three-time All-ACC selection • First black scholarship athlete at Carolina • MVP of the NCAA East Regional in 1969 and co-ACC Athlete of the Year in 1970 • Sixth in scoring at Carolina with 2,007 points and fourth in scoring average at 22.1 per game • Averaged 7.1 rebounds per game • Led ACC with 27.1 points per game as a senior, third-best ever at UNC • Scored in double figures in 52 straight games, the third-longest streak by a Tar Heel • Scored 40 points in 1969 ACC Tournament final against Duke, rallying Carolina from a nine-point halftime deficit to an 11-point victory, and was named MVP • Jump shot at the buzzer gave Carolina an 87-85 win over Davidson in NCAA East Regional final • Academic All-America • Won gold medal at 1968 Olympics in Mexico City • Played 10 seasons in ABA and NBA, winning NBA title with Boston in 1976.

#12 Lee Shaffer (1957-60)

Pittsburgh, Pa. **Honored:** First-team All-America,
ACC Player of the Year

First-team All-America and ACC Player of the Year in 1960 after leading the league in scoring at 18.2 points and grabbing 11.2 rebounds per game • Had 20 rebounds versus Notre Dame • All-ACC Tournament as junior and senior, scoring 21, 23, 11, 29 and 21 points in five tournament games over two seasons • Two-time All-





Dixie Classic selection.


#30 Kenny Smith (1983-87)

Queens, N.Y.

Honored: First-team All-America

Consensus first-team All-America and All-ACC choice in 1987 after leading UNC with 16.9 points and 209 assists • 1987 National Player of the Year by Basketball Times • Set record (since broken) with 86 assists in NCAA Tournament play • Averaged 12.9 points and 6.0 assists as a Tar Heel • Led UNC to 14-0 ACC records and No. 1 rankings in 1984 and 1987 • Scored career-high 41 points in 1987 season at Clemson • Broke Phil Ford's UNC assist record • Smith finished his career as Carolina's all-time assists (768) and steals leader (195) • Still is second in assists and fourth in steals • Played 11 years in the NBA and won titles with Houston in 1994 and 1995 • Currently a popular NBA analyst for TNT.





#42 Jerry Stackhouse (1993-95)
Kinston, N.C.


Honored: First-team All-America

Consensus first-team All-America in 1995 and All-ACC selection that year • Sports Illustrated's National Player of the Year in 1995 • ACC Tournament MVP as a freshman in 1994 • Averaged 19.2 points and shot 41 percent from three-point range in 1995 • Scored 25 points, 11 rebounds and four assists in UNC's 102-100 win at Duke in 1995 • Had 18 points and 12 rebounds and led No. 2 seed Carolina past No. 1 Kentucky in the 1995 Southeast Regional final • Third player selected in the 1995 NBA Draft • Currently in his 15th year in the NBA • An NBA All-Star in 2000 and 2001.

#30 Rasheed Wallace (1993-95)

Philadelphia, Pa. **Honored:** First-team All-America

First-team All-America and first-team All-ACC as a sophomore in 1995 • Helped Carolina beat top-seeded Kentucky in Birmingham, Ala., to advance to the 1995 Final Four • Led the ACC in field goal percentage at 65.4 percent, the third-best mark in ACC history • Is second at Carolina and in the ACC in career field goal accuracy at 63.5 percent • Scored 25 points in UNC's 102-100 win at Duke in 1995 • Fourth



player selected in the 1995 NBA Draft • Currently in his 15th year in the NBA • A four-time NBA All-Star.


#21 Donald Williams (1991-95)

Garner, N.C.

Honored: Most Outstanding Player of the Final Four

The Most Outstanding Player of the 1993 Final Four after scoring 25 points in both the national semifinals against Kansas and the championship game against Michigan's Fab Five • Made 8 of 12 shots from the floor, including five three-pointers, and clinched the win with four free throws in the final 11 seconds • Scored 109 points in the last five games of the 1993 NCAA Tournament, an average of 21.8 points per game Set Final Four records making 10 three-pointers and by shooting 71.4 percent from threepoint range • Made 10 of 14 threes in the Final Four, 5 of 7 in both games • Sent UNC to the Final Four by connecting on consecutive threepointers in overtime win over Cincinnati in the East Regional final • Scored 1,492 points as a Tar Heel, an average of 11.8 per contest • Scored in double figures 77 times, with 20 or more points on 25 occasions • Is tied for third at UNC with 221 three-pointers • Scored a career-high 28 points against Minnesota in Madison Square Garden in the 1993 Preseason NIT • Scored 24





points in the 102-100, double overtime win at Duke in 1995.

#30 Al Wood (1977-81)

Gray, Ga.

Honored: First-team All-America

Led Carolina in scoring three times with averages of 17.8, 19.0 and 18.1 from 1979-81 • First-team All-America in 1981 after he led UNC to the NCAA final • Was MVP at the 1981 West Regional, then scored 39 points, an NCAA semifinal record, and had 10 rebounds in beating Virginia • Still is fifth in scoring at UNC with 2,015 points • First-team All-ACC in 1979 and 1981 • Member of the 1980 U.S. Olympic Team • Played six seasons in the NBA.

#52 James Worthy (1979-82)


Gastonia, N.C.

Retired: National Player of the Year, First-team All-America, MVP of NCAA champions, Most Outstanding Player of the Final Four

Naismith Hall of Fame inductee in 2003 • Named one of the 50 greatest NBA and ACC players • Scored 28 points to earn MVP honors at 1982 Final Four • Also MVP of the 1982 ACC Tournament and East Regional • First-team All-America in 1981 and 1982 • Helms








Foundation's 1982 National Player of the Year • Averaged 14.5 points and 7.4 rebounds • ACC Athlete of the Year and first-team All-ACC as a junior • First player selected in 1982 NBA Draft • Seven-time NBA All-Star, won championships with the Lakers in 1985, 1987 and 1988 • MVP of the 1988 NBA Finals.

#44 Dennis Wuycik (1969-72)

Ambridge, Pa. **Honored:** First-team All-America

Led the ACC in field goal percentage in 1971 at 60.7 percent • Led the ACC in free throw percentage in 1972 at .854 • Two-time All-ACC selection after scoring 18.4 and 18.0 points his last two seasons • Earned All-America honors in 1972 from the Helms Foundation and Basketball Weekly and was an Academic All-America • Scored 24 versus Maryland in 1972 ACC championship game • MVP of 1972 NCAA East Regional and scored 47 points in two games at the Final Four • Still is sixth at UNC in free throw shooting at 83.4 percent and seventh in field goal accuracy at 59.0 percent.



Carolina's Retired Jerseys

Jack Cobb (Class of '26)

#10 • Lennie Rosenbluth ('57)

#12 • Phil Ford ('78)

#20 • George Glamack ('41)

#23 • Michael Jordan ('85)

#33 • Antawn Jamison ('99)

#50 • Tyler Hansbrough ('09)

#52 • James Worthy ('83)

Carolina's Honored Jerseys

Cartwright Carmichael ('24)

#00 • Eric Montross ('94)

#00 • Brendan Haywood ('01)

#2 • Raymond Felton ('06)

#5 • Ty Lawson ('10)

#8 • Jim Jordan ('46)

#11 • Larry Brown ('63)

#12 • Lee Shaffer ('60)

#13 • John Dillon ('48)

#15 • Vince Carter ('99)

#21 • Mitch Kupchak ('76)

#21 • Donald Williams ('95)

#22 • York Larese ('61)

#22 • Bob Lewis ('67)

#22 • Wayne Ellington ('10)

#24 • Walter Davis ('77)

#30 • Al Wood ('81)

#30 • Kenny Smith ('87)

#30 • Rasheed Wallace ('97)

#31 • Bill Chamberlain ('72)

#31 • Mike O'Koren ('80)

#32 • Billy Cunningham ('65)

#32 • Rashad McCants ('06)

#33 • Charles Scott ('70)

#34 • Bobby Jones ('74)

#34 • J.R. Reid ('90)

#34 • George Lynch ('93)

#25 - Data Brannan (FO)

#35 • Pete Brennan ('58)

#35 • Doug Moe ('61)

#35 • Robert McAdoo ('73)

#40 • Tommy Kearns ('58)

#40 • Joseph Forte ('03)

#41 • Sam Perkins ('84)

#42 • Brad Daugherty ('86)

#42 • Jerry Stackhouse ('97)

#42 • Sean May ('06)

#44 • Larry Miller ('68)


#44 • Dennis Wuycik ('72)

#45 • Tommy LaGarde ('77)





TAR HEELS IN THE NBA



The following former Tar Heels are slated to be on NBA opening-day rosters for the 2009-10 season:

Vince Carter (Orlando)

- Eleven-year NBA veteran with career averages of 23.5 ppg, 5.5 rpg and 4.3 apg
- Traded to Orlando on draft night in 2009
- Eight-time All-Star selection, receiving the most votes on three occasions
- Started 80 games for the New Jersey Nets in 2008-09, averaging 20.8 ppg, 5.1 rpg and 4.7 apg
- Led the Raptors to the Eastern Conference semifinals for the first time in franchise history in 2001
- Won a gold medal with the U.S. Olympic Team in Sydney, Australia in the summer of 2000
- Selected to the All-NBA second team in 2000-01 and the All-NBA third team in 1999-2000
- Unanimously selected for the 1998-99 All-Rookie first team
- Selected fifth overall in the first round of the 1998 NBA Draft by the Golden State Warriors
- Traded on the night of the draft to the Raptors for former UNC teammate Antawn Jamison
- Received his degree from Carolina on May 20, 2001

Wayne Ellington (Minnesota)

• First-round pick (28th overall) by the Timberwolves in 2009



Raymond Felton (Charlotte)

- Started 81 games for the Charlotte Bobcats in 2008-09 at point guard in his fourth NBA season
- Averaged 14.2 ppg, 3.8 rpg, 37.6 mpg and 6.7 apg in 82 games for the Bobcats in 2008-09
- Ranked 10th in the NBA in total assists and 14th in the NBA in assists per game
- Set career highs of 32 points in 2008-09 season against Philadelphia
- Selected to the NBA All-Rookie second team in 2005-06 along with fellow former Tar Heel Marvin Williams
- Selected fifth overall in the 2005 NBA Draft first round

Danny Green (Cleveland)


• 2009 second-round pick signed a contract with the Cavaliers in August

Tyler Hansbrough (Indiana)

• First-round lottery pick (13th overall) of the Pacers in the 2009 NBA Draft

Brendan Haywood (Washington)

- Seven-year NBA veteran with career averages of 7.5 ppg, 5.9 rpg, and 1.4 bpg
- Re-signed with Wizards prior to 2007-08 season
- Limited by injury to six games for Wizards in 2008-09, averaging 9.7 points and 7.3 rebounds per contest on the season




- Scored a career high 25 points at Chicago 4/5/08 and a career high five assists against Charlotte 2/23/08
- Selected by the Cleveland Cavaliers in the first round (20th overall) of the 2001 NBA Draft

Antawn Jamison (Washington)

- One of the best small forwards in the league
- Signed a four-year \$50 million contract with Wizards prior to 2008-09 season
- Eleven-year NBA veteran with career averages of 19.9 ppg and 8.0 rpg
- Started 81 games for Washington in 2008-09, averaging 22.2 ppg and 8.9 rpg
- Averaged a double-double in 2007-08 and was named to 2008 Eastern Conference All-Star Team, his second All-Star appearance
- In six playoff games in 2008, averaged 16.8 ppg and a career-playoff best 12.0 rpg in first round loss to Cleveland Cavaliers
- Averaged 32.0 ppg and 9.8 rpg in four Eastern Conference Playoff games for the Wizards in 2007
- Received the NBA's Sixth Man Award in 2003-04 as a member of the Dallas Mavericks
- Selected fourth overall in the first round of the 1998 NBA Draft by the Toronto Raptors
- Traded on the night of the draft to the Warriors for former UNC teammate Vince Carter
- Graduated from UNC in December 1999
- Played for Team USA in 2006 in the World Basketball Championship







Ty Lawson (Denver)

• Chosen 18th overall in the 2009 NBA Draft by Minnesota, then traded on draft night to Denver, where he will play for head coach and former Tar Heel George Karl

Sean May (Sacramento)

- Signed a free-agent contract with the Kings prior to the 2009-10 season
- Limited by injury to 24 games played and 12 starts in 2008-09, averaging 3.9 points and 2.9 rebounds in 12.5 minutes per contest
- Missed the entire 2007-08 season after undergoing microfacture surgery on his right knee
- Played in 35 games for the Charlotte Bobcats in 2006-2007, averaging 11.9 ppg and 6.9 rpg
- Set career highs of 32 points, 17 rebounds and six assists in 2006-07 season
- Third of four Tar Heels selected in the 2005 NBA Draft Lottery, going 13th overall to the Bobcats

Rashad McCants (free agent)


- Started three games and played in 58 for Minnesota and Sacramento in 2008-09, averaging 9.6 ppg, 1.9 rpg, and 1.2 apg
- Traded to Sacramento during the 2008-09 campaign
- After four seasons in the NBA, posts career averages of 10.0 ppg, 2.0 rpg, 1.3 apg
- Scored a career high 34 points against Denver 1/4/08 and a career best eight rebounds against Miami 1/8/08
- Sidelined for over half of his second season after undergoing microfracture knee surgery in June 2006
- Started 12 of the Timberwolves' final 15 games in his rookie season
- Fourth and final Tar Heel selected in the 2005 NBA Draft Lottery, going 14th overall

Jerry Stackhouse (free agent)

- 14-year NBA veteran with career averages of 18.4 ppg, 3.4 rpg and 3.7 apg
- Has averaged better than 20 points per game in eight NBA seasons
- In 2008-09, his fifth season with Dallas, Stackhouse averaged 4.2 ppg, 1.7 rpg, and 1.2 apg off the bench
- Two-time NBA All-Star helped the Dallas Mavericks to their franchise-best record of 67-15 in 2006-07
- Contributed to Mavericks' NBA Finals run in 2005-06, averaging 12.8 ppg, 3.4 rpg and 3.0 apg in his first NBA Finals appearance
- Had arguably his best season as a pro in 2001-02, leading the Detroit Pistons in scoring (21.4 ppg) and assists (5.3 apg) en route to a Central Division championship
- Ranked second in the NBA with 29.8 ppg in 2000-01
- Graduated from Carolina in December 1999 after completing his degree via summer school and correspondence courses
- Named to the NBA All-Rookie first team in 1996
- Selected by the Philadelphia 76ers with the third overall pick in the 1995 NBA Draft

Rasheed Wallace (Boston)

- Signed a free-agent contract with the Celtics prior to the 2009-10 season
- 14-year NBA veteran with career averages of 15.0 ppg and 6.9 rpg
- One of the best power forwards in the league, named to his fourth All-Star game in 2007-08
- Started 63 games for Detroit in 2008-09, averaging 12.0 ppg, 7.4 rpg, and 1.3 bpg
- Helped the Pistons advance to their fifth straight Eastern Conference championship series in 2008, losing in six games to Boston Celtics
- Traded to the Detroit Pistons in 2004 and made an immediate impact, helping them win the









NBA championship

- Led the Blazers to the Western Conference Finals in 2000
- Named to the NBA Western Conference All-Star Team in 2000 and 2001
- Named to the 1995-96 NBA All-Rookie second team
- Selected by the Washington Bullets in the first round (fourth pick overall) of the 1995 NBA Draft

Jawad Williams (Cleveland)


• Signed with Cleveland at midseason in 2008-09 and appeared in 10 games, averaging 1.2 points and 0.2 rebounds in 2.0 minutes per contest

Marvin Williams (Atlanta)


- Resigned with Atlanta in July 2009, inking a five-year contract worth approximately \$40 million
- In four NBA seasons, posts career averages of 12.5 ppg, 5.5 rpg and 1.4 apg
- Started 59 games in 2008-09 for the Hawks, averaging 13.9 ppg, 6.3 rpg, and 1.3 apg in 61 contests
- Has helped guide Hawks to the playoffs in each of the last two seasons after the team missed the postseason for 10 straight years
- Set career highs of 33 points at Seattle 1/25/08 and 14 rebounds at Golden State 2/22/08
- Suffered a broken hand at the beginning of the 2006-07 season and was sidelined for 17 games
- Named to the NBA All-Rookie second team in 2005-06 along with fellow former Tar Heel Raymond Felton
- First of four Tar Heels taken in the 2005 NBA
- Selected by the Atlanta Hawks in the first round (second pick overall) of the 2005 NBA Draft

Brandan Wright (Golden State)

- Appeared in 39 games and started 23 in his second NBA season for Golden State in 2008-
- In 39 games, Wright averaged career-bests of 8.3 ppg, 4.0 rpg, and 17.6 mpg
- Posted career highs of 25 points against Philadelphia on March 20, 2009, and 13 rebounds vs. Denver Nov. 5, 2008
- Selected by the Charlotte Bobcats in the first round (eighth pick overall) of the 2008 NBA Draft
- Traded on draft night to Golden State for Jason Richardson and Jermareo Davidson













TAR HEEL NBA AWARD WINNERS

NBA Most	Valuable	Player
ert McAdoo	Buffalo Bra	ves

1974-75	Robert McAdoo	Buffalo Braves	
1987-88	Michael Jordan	Chicago Bulls	
1990-91	Michael Jordan	Chicago Bulls	
1991-92	Michael Jordan	Chicago Bulls	
1995-96	Michael Jordan	Chicago Bulls	
1997-98	Michael Jordan	Chicago Bulls	

NBA Coach of the Year

1987-88	Doug Moe	Denver Nuggets
2000-01	Larry Brown	Philadelphia 76ers

NBA Rookie of the Year

1972-73	Robert McAdoo	Buffalo Braves	
1977-78	Walter Davis	Phoenix Suns	
1978-79	Phil Ford	Kansas City Kings	
1984-85	Michael Jordan	Chicago Bulls	
1998-99	Vince Carter	Toronto Raptors	

NBA Defensive Player of the Year

1987-88 Michael Jordan Chicago Bulls

NBA Sixth-Man Award

1982-83	Bobby Jones	Philadelphia 76ers
2003-04	Antawn Jamison	Dallas Mavericks

NBA Finals Most Valuable Player

1988	James Worthy	Los Angeles Lakers	
1991	Michael Jordan	Chicago Bulls	
1992	Michael Jordan	Chicago Bulls	
1993	Michael Jordan	Chicago Bulls	
1996	Michael Jordan	Chicago Bulls	
1997	Michael Jordan	Chicago Bulls	
1998	Michael Jordan	Chicago Bulls	


All-NBA Team Selections

1968-69	Billy Cunningham	Philadelphia 76ers	First-team
1969-70	Billy Cunningham	Philadelphia 76ers	First-team
1970-71	Billy Cunningham	Philadelphia 76ers	First-team
1971-72	Billy Cunningham	Philadelphia 76ers	Second-team
1973-74	Robert McAdoo	Buffalo Braves	Second-team
1974-75	Robert McAdoo	Buffalo Braves	First-team
1977-78	Walter Davis	Phoenix Suns	Second-team
1978-79	Walter Davis	Phoenix Suns	Second-team
	Phil Ford	Kansas City Kings	Second-team
1984-85	Michael Jordan	Chicago Bulls	Second-team
1986-87	Michael Jordan	Chicago Bulls	First-team
1987-88	Michael Jordan	Chicago Bulls	First-team
1988-89	Michael Jordan	Chicago Bulls	First-team
1989-90	Michael Jordan	Chicago Bulls	First-team
	James Worthy	Los Angeles Lakers	Third-team
1990-91	Michael Jordan	Chicago Bulls	First-team
	James Worthy	Los Angeles Lakers	Third-team
1991-92	Michael Jordan	Chicago Bulls	First-team
	Brad Daugherty	Cleveland Cavaliers	Third-team
1992-93	Michael Jordan	Chicago Bulls	First-team
1995-96	Michael Jordan	Chicago Bulls	First-team
1996-97	Michael Jordan	Chicago Bulls	First-team
1997-98	Michael Jordan	Chicago Bulls	First-team
1999-00	Vince Carter	Toronto Raptors	Third-team
2000-01	Vince Carter	Toronto Raptors	Second-team


Totals: 25 All-NBA Team Selections (14 first-team, seven second-team, four third-team)

NBA All-Rookie Team Selections

1972-73	Robert McAdoo	Buffalo Braves	First-team
1976-77	Mitch Kupchak	Washington Bullets	First-team
1977-78	Walter Davis	Phoenix Suns	First-team
1978-79	Phil Ford	Kansas City Kings	First-team
1982-83	James Worthy	Los Angeles Lakers	First-team



Michael Jordan — Six-time NBA Finals MVP and five-time NBA MVP




2005 NBA All-Stars Antawn Jamison and Vince Carter









Seven-time NBA All-Star & Hall of Famer James Worthy

1984-85	Michael Jordan	Chicago Bulls	First-team
	Sam Perkins	Dallas Mavericks	First-team
1986-87	Brad Daugherty	Cleveland Cavaliers	First-team
1987-88	Kenny Smith	Sacramento Kings	First-team
1989-90	J.R. Reid	Charlotte Hornets	Second-team
1991-92	Rick Fox	Boston Celtics	Second-team
1994-95	Eric Montross	Boston Celtics	Second-team
1995-96	Jerry Stackhouse	Philadelphia 76ers	First-team
	Rasheed Wallace	Washington Bullets	Second-team
1998-99	Vince Carter	Toronto Raptors	First-team
	Antawn Jamison	Golden State Warriors	Second-team
2005-06	Raymond Felton	Charlotte Bobcatss	Second-team
	Marvin Williams	Atlanta Hawks	Second-team

Totals: 18 All-Rookie Team Selections (11 1st-team, seven 2nd-team)

NBA All-Defensive Team Selections Penyor Muggets First-team

	INDA AII-DUIGI	isive realli delection	/113
1976-77	Bobby Jones	Denver Nuggets	First-team
1977-78	Bobby Jones	Denver Nuggets	First-team
1978-79	Bobby Jones	Philadelphia 76ers	First-team
1979-80	Bobby Jones	Philadelphia 76ers	First-team
1980-81	Bobby Jones	Philadelphia 76ers	First-team
	Dudley Bradley	Indiana Pacers	Second-team
1981-82	Bobby Jones	Philadelphia 76ers	First-team
1982-83	Bobby Jones	Philadelphia 76ers	First-team
1983-84	Bobby Jones	Philadelphia 76ers	First-team
1984-85	Bobby Jones	Philadelphia 76ers	Second-team
1987-88	Michael Jordan	Chicago Bulls	First-team
1988-89	Michael Jordan	Chicago Bulls	First-team
1989-90	Michael Jordan	Chicago Bulls	First-team
1990-91	Michael Jordan	Chicago Bulls	First-team
1991-92	Michael Jordan	Chicago Bulls	First-team
1992-93	Michael Jordan	Chicago Bulls	First-team

	NBA All-Star Game Selections
Player	Number (Years)
Vince Carter	8 (2000, 2001, 2002, 2003, 2004, 2005, 2006, 2007)
Billy Cunningham	4 (1969, 1970, 1971, 1972)
Brad Daugherty	5 (1988, 1989, 1991, 1992, 1993)
Walter Davis	6 (1978, 1979, 1980, 1981, 1984, 1987)
Antawn Jamison	2 (2005, 2008)
Bobby Jones	4 (1977, 1978, 1981, 1982)
Michael Jordan	14 (1985, 1986, 1987, 1988*, 1989,
	1990, 1991, 1992, 1993, 1996*, 1997, 1998*, 2002, 2003)
Robert McAdoo	5 (1974, 1975, 1976, 1977, 1978)
Charles Scott	3 (1973, 1974, 1975)
Lee Shaffer	1 (1963)
Jerry Stackhouse	2 (2000, 2001)
Rasheed Wallace	4 (2000, 2001, 2006, 2008)
James Worthy	7 (1986, 1987, 1988, 1989, 1990, 1991, 1992)
*Indicates NBA A	II-Star Game MVP
	ABA All-Star Game Selections
Player	Number (Years)
Larry Brown	3 (1968*, 1969, 1970)
Billy Cunningham	1 (1973)
Bobby Jones	1 (1976)
Davis Mas	3 (1968, 1969, 1970)
Doug Moe Charles Scott	

1995-96 Michael Jordan Chicago Bulls First-team						
1996-97	Michael Jordan	Chicago Bulls	First-team			
1997-98	Michael Jordan	Chicago Bulls	First-team			
Totals: 19 A	All-Defensive Team S	Selections (17 first-t	eam, two second-			
team)		`				

A	BΑ	Most	Val	uab	le	Player
_			_		_	

1972-73	Billy Cunningham	Carolina Cougars
101210		

ABA Rookie of the Year

1970-71	Charles Scott	Virginia Squire
1970-71	Charles Scott	virginia Squire

ABA Coach of the Year

1972-73	Larry Brown	Carolina Cougars	
1974-75	Larry Brown	Denver Nuggets	
1975-76	Larry Brown	Denver Nuggets	

All-ABA Team Selections

Larry Brown (2nd team)	
Billy Cunningham (1st team)	
Bobby Jones (2nd team)	
Doug Moe (1st team, 2nd team)	
Charles Scott (1st team, 2nd team)	


TAR HEEL NBA RETIRE	ED JERSEYS
Player	Team
Billy Cunningham (player and coach)	Philadelphia 76ers
Brad Daugherty	Cleveland Cavaliers
Walter Davis	Phoenix Suns
Bobby Jones	Philadelphia 76ers
Michael Jordan	Chicago Bulls
Doug Moe (coach)	Denver Nuggets
James Worthy	Los Angeles Lakers







TAR HEELS IN THE NBA DRAFT

Year	Player	NBA Team	Round	# Pick	# Overall
1948	Norman Kohler	Indianapolis Olympians	n/a	n/a	n/a
1948	Bob Paxton	Indianapolis Olympians	n/a	n/a	n/a
1957	Lennie Rosenbluth	Philadelphia Warriors	1st	6	6
1958	Pete Brennan	New York Knicks	1st	4	4
1958	Joe Quigg	New York Knicks	2nd	4	12
1958	Tommy Kearns	Syracuse Nationals	4th	6	29
1960	Lee Shaffer	Syracuse Nationals	1st	5	5
1960	Doug Moe	Detroit Pistons	7th	4	52
1961	York Larese	Chicago Packers	2nd	11	20
1961 1961	Doug Moe	Chicago Packers	2nd 11th	13 7	22 98
1962	Dick Kepley Jim Hudock	St. Louis Hawks Philadelphia Warriors	6th	7	50
1962	Ken McComb	Philadelphia Warriors	10th	6	84
1962	Donnie Walsh	Philadelphia Warriors	10th	5	89
1963	Larry Brown	Baltimore Bullets	7th	2	55
1965	Billy Cunningham	Philadelphia 76ers	1st	4	4
1966	Bob Bennett	New York Knicks	13th	1	101
1967	Bob Lewis	San Francisco Warriors	4th	8	39
1967	Mark Mirken	New York Knicks	11th	4	117
1968	Larry Miller	Philadelphia 76ers	5th	12	62
1969	Bill Bunting	New York Knicks	2nd	11	26
1969	Dick Grubar	Los Angeles Lakers	6th	12	83
1969	Rusty Clark	Detroit Pistons	11th	4	145
1970	Charles Scott	Boston Celtics	7th	4	106
1971	Lee Dedmon	Los Angeles Lakers	5th	13	81
1972	Robert McAdoo	Buffalo Braves	1st	2	2
1972	Dennis Wuycik	Boston Celtics	2nd	14	27
1972	Bill Chamberlain	Golden State Warriors	3rd	13	43
1972	Steve Previs	Boston Celtics	7th	14	111
1973	George Karl	New York Knicks	4th	14	66
1973	Donn Johnston	Buffalo Braves	18th	1	207
1974	Bobby Jones	Houston Rockets	1st	5	5
1974	Darrell Elston	Atlanta Hawks	3rd	7	43
1974	John O'Donnell	New York Knicks	10th	14	174
1975	Donald Washington	New York Knicks	5th	8	80
1975	Ed Stahl	Kansas City-Omaha Kings	5th	13	85
1976	Mitch Kupchak	Washington Bullets	1st	13	13
1977	Walter Davis	Phoenix Suns	1st	5	5
1977 1977	Tommy LaGarde John Kuester	Denver Nuggets Kansas City Kings	1st 3rd	9 9	9 53
1977	Bruce Buckley	San Antonio Spurs	6th	9 15	125
1978	Phil Ford	Kansas City Kings	1st	2	2
1978	Geff Crompton	Kansas City Kings Kansas City Kings	4th	4	70
1978	Tom Zaliagiris	Milwaukee Bucks	8th	12	164
1979	Dudley Bradley	Indiana Pacers	1st	13	13
1980	Mike O'Koren	New Jersey Nets	1st	6	6
1980	John Virgil	Golden State Warriors	3rd	3	49
1980	Rich Yonakor	San Antonio Spurs	3rd	15	61
1980	Jeff Wolf	Milwaukee Bucks	4th	17	86
1980	Dave Colescott	Utah Jazz	7th	2	140
1981	Al Wood	Atlanta Hawks	1st	4	4
1981	Pete Budko	Dallas Mavericks	5th	1	93
1981	Mike Pepper	San Diego Clippers	6th	8	123
1982	James Worthy	Los Angeles Lakers	1st	1	1
1982	Jimmy Black	New Jersey Nets	3rd	13	59
1982	Chris Brust	Denver Nuggets	6th	16	131
1982	Jeb Barlow	Denver Nuggets	7th	15	153
1983	Jimmy Braddock	Denver Nuggets	5th	14	107
1984	Michael Jordan	Chicago Bulls	1st	3	3
1984	Sam Perkins	Dallas Mavericks	1st	4	4
1984	Matt Doherty	Cleveland Cavaliers	6th	8	119
1984	Cecil Exum	Denver Nuggets	9th	10	194
1985	Buzz Peterson	Cleveland Cavaliers	7th	8	147
1986	Brad Daugherty	Cleveland Cavaliers	1st	1	1
1986	Warren Martin	Cleveland Cavaliers	4th	3	73 01
1986	Steve Hale	New Jersey Nets	4th	11	81
1987 1987	Kenny Smith Joe Wolf	Sacramento Kings Los Angeles Clippers	1st	6 13	6 13
1987	Dave Popson	Detroit Pistons	1st 4th	19	88
1907	Dave Fupson	Deliair Liaiaia	+u1	19	00














Year	Player	NBA Team	Round	# Pick	# Overall
1987	Curtis Hunter	Denver Nuggets 7th		18	156
1989	J.R. Reid	Charlotte Hornets	1st	5	5
1991	Rick Fox	Boston Celtics 1st		24	24
1991	Pete Chilcutt	Sacramento Kings	1st	27	27
1992	Hubert Davis	New York Knicks 1st		20	20
1993	George Lynch	Los Angeles Lakers 1st 12		12	12
1994	Eric Montross	Boston Celtics 1st 9		9	
1995	Jerry Stackhouse	Philadelphia 76ers 1st 3 3		3	
1995	Rasheed Wallace	Washington Bullets	1st	4	4
1996	Jeff McInnis	Denver Nuggets	2nd	8	37
1997	Serge Zwikker	Houston Rockets	2nd	1	29
1998	Antawn Jamison	Toronto Raptors	1st	4	4
1998	Vince Carter	Golden State Warriors	1st	5	5
1998	Shammond Williams	Chicago Bulls	2nd	5	34
2001	Brendan Haywood	Cleveland Cavaliers	1st	20	20
2001	Joseph Forte	Boston Celtics	1st	21	21
2005	Marvin Williams	Atlanta Hawks	1st	2	2
2005	Raymond Felton	Charlotte Bobcats	1st	5	5
2005	Sean May	Charlotte Bobcats	1st	13	13
2005	Rashad McCants	Minnesota Timberwolves	1st	14	14
2006	David Noel	Milwaukee Bucks	2nd	9	39
2007	Brandan Wright	Charlotte Bobcats	1st	8	8
2007	Reyshawn Terry	Orlando Magic	2nd	14	44
2009	Tyler Hansbrough	Indiana Pacers	1st	13	13
2009	Ty Lawson	Minnesota Tiberwolves	1st	18	18
2009	Wayne Ellington	Minnesota Timberwolves	1st	28	28
2009	Danny Green	Cleveland Cavaliers	2nd	16	46

96 Carolina players drafted by NBA	teams
------------------------------------	-------

39 first-round picks

MOST NBA FIRST-ROUND DRAFT PICKS SINCE 1980				
	School	First-Round Picks		
_1.	North Carolina	28		
2.	Duke	22		
3.	Kentucky	16		
	Arizona	16		
5.	Connecticut	15		
(Source: NBA)				



Mitch Kupchak (right) has been the L.A. Lakers General Manager since 1992.


19 FIRST-ROUND NBA DRAFT PICKS IN THE LAST 19 YEARS



Rick Fox, 1991




Pete Chilcutt, 1991




Hubert Davis, 1992




George Lynch, 1993









Eric Montross, 1994 Jerry Stackhouse, 1995 Rasheed Wallace, 1995




Antawn Jamison, 1998




Vince Carter, 1998



Brendan Haywood, 2001



Joseph Forte, 2001




Marvin Williams, 2005



Raymond Felton, 2005



Sean May, 2005



Rashad McCants, 2005



Brandan Wright, 2007



Tyler Hansbrough, 2009



Ty Lawson, 2009



Wayne Ellington, 2009







ALL-TIME NBA ROSTER

The following is a list of coaches, administrators or players who played at least one regular-season game or appeared on a regular-season roster in either the NBA (1947-present), the ABA (1968-76) the Basketball Association of America (1947-49) or the National Basketball League (1938-49).

(*Indicates active player/coach/administrator as of start of 2009-10 training camp)

Bradley, Dudley — Indiana, 1979-81; Phoenix, 1981-82; Chicago, 1982-83; Washington, 1984-86; Milwaukee, 1986-88; New Jersey, 1987-88; Atlanta, 1988-89

Brennan, Pete — New York, 1958-59

*Brown, Larry — Player: New Orleans (ABA), 1967-68; Oakland (ABA), 1968-69; Washington Capitols (ABA), 1969-70; Virginia Squires (ABA), 1970-71; Virginia (ABA), 1970-71; Denver (ABA), 1970-72; Head Coach: Denver (ABA), 1974-76; Denver (NBA), 1976-79; New Jersey, 1981-83; San Antonio, 1988-1992; Los Angeles Clippers, 1992-93; Indiana, 1993-97; Philadelphia, 1997-2003; Detroit, 2003-2005; New York, 2005-06; Charlotte, 2008-present

Bucknall, Steve — Los Angeles Lakers, 1989-90

Bunting, Bill — Carolina (ABA), 1969-70; New Jersey (ABA), 1969-70; Virginia (ABA), 1969-71

*Carter, Vince — Toronto, 1998-2005; New Jersey, 2005-09; Orlando, 2009-present

Chamberlain, Bill — Kentucky (ABA), 1972-73; Memphis (ABA), 1972-73; Phoenix, 1973-74

Chilcutt, Pete — Sacramento, 1991-94; Detroit, 1993-94; Houston, 1994-96; Vancouver, 1996-99; Utah, 1999-2000; Cleveland, 1999-2000; Los Angeles Clippers, 2000; Atlanta Hawks, 2000-01

Crompton, Geff — Denver, 1978-79; Portland, 1980-81; Milwaukee, 1981-82; San Antonio, 1982-83; Cleveland, 1983-84

Cunningham, Billy — Player: Philadelphia, 1965-72; Carolina (ABA), 1972-74; Philadelphia, 1974-76; Head Coach: Philadelphia, 1977-1985; Owner: Miami, 1988-95

Daugherty, Brad — Cleveland, 1986-96

Davis, Hubert — New York, 1992-96; Toronto, 1996-97; Dallas, 1997-2001; Washington, 2001-02; Detroit, 2002-03; New Jersey, 2003-04

Davis, Walter — Phoenix, 1977-1988; Denver, 1988-1991; Portland, 1990-91; Denver, 1991-92; *Advance Scout*: Washington, 2000-2005

Dedmon, Lee — Utah (ABA), 1971-72

Dillon, John — Washington, 1949-50

*Ellington, Wayne — Minnesota, 2009-present

Elston, Darrell — Virginia (ABA), 1974-75; Indiana, 1976-77

*Felton, Raymond — Charlotte, 2005-present

*Ford, Phil — Kansas City, 1978-1982; New Jersey, 1982-83; Milwaukee, 1982-83; Houston, 1983-85; *Assistant Coach:* Detroit, 2004-05; New York, 2005-07; Charlotte, 2007-present

Forte, Joseph — Boston, 2001-02; Seattle, 2002-2003

Fox, Rick — Boston, 1991-97; Los Angeles Lakers, 1997-2004

Glamack, George — Akron, 1941-42 (NBL); Rochester, 1945-47 (NBL); Indianapolis Kautskys, 1947-48 (NBL); Hammond 1948-49 (NBL); Indianapolis Jets, 1948-49 (NBL)

*Green, Danny - Cleveland, 2009-present

Grubar, Dick — Indiana (ABA), 1969-70

*Hanners, Dave — Assistant Coach: Philadelphia, 2000-2003; Detroit, 2003-2005; New York, 2005-08; Charlotte, 2008-present

*Hansbrough, Tyler — Indiana, 2009-present

*Haywood Brendan — Washington, 2001-present

*Jamison, Antawn — Golden State, 1998-2003; Dallas, 2003-04; Washington, 2004-present

Jones, Bobby — Denver (ABA), 1974-76; Denver (NBA), 1976-78; Philadelphia, 1978-86

*Jordan, Michael — Chicago, 1984-93; 1994-98; Washington, 2001-2003; Part-Owner and President, Washington, 2000-03; Managing Member of Basketball Operations, Charlotte, 2006-present

*Karl, George — Player: San Antonio (ABA), 1973-76; San Antonio (NBA), 1976-78; Assistant Coach: San Antonio, 1978-80; Director of Player Acquisition: Cleveland, 1983-84; Head Coach: Cleveland, 1984-86; Golden State, 1986-88; Seattle, 1991-98; Milwaukee, 1998-2003; Denver, 2005-present

Kearns, Tommy — Syracuse, 1958-59

TAR HEELS WITH NBA CHAMPIONSHIP RINGS

Billy Cunningham Player 1966-67 Philadelphia 76ers Charles Scott Player 1975-76 Boston Celtics Mitch Kupchak Player 1978-778 Washington Bullets Tommy LaGarde Player 1978-79 Seattle SuperSonics Mitch Kupchak Player 1981-82 Los Angeles Lakers Robert McAdoo Player 1981-82 Los Angeles Lakers Billy Cunningham Head Coach 1982-83 Philadelphia 76ers Mitch Kupchak Player 1982-83 Philadelphia 76ers Mitch Kupchak Player 1984-85 Los Angeles Lakers Robert McAdoo Player 1984-85 Los Angeles Lakers Robert McAdoo Player 1984-85 Los Angeles Lakers Mitch Kupchak Player 1984-85 Los Angeles Lakers James Worthy Player 1986-87 Los Angeles Lakers Mitch Kupchak Asst. GM 1986-87 Los Angeles Lakers James Worthy Player 1987-88 Los Angeles Lakers Mitch Kupchak Asst. GM 1987-88 Los Angeles Lakers James Worthy Player 1987-88 Los Angeles Lakers James Worthy Player 1990-91 Chicago Bulls Scott Williams Player 1990-91 Chicago Bulls Michael Jordan Player 1991-92 Chicago Bulls Michael Jordan Player 1991-92 Chicago Bulls Scott Williams Player 1992-93 Chicago Bulls Michael Jordan Player 1992-93 Chicago Bulls Scott Williams Player 1992-93 Chicago Bulls Michael Jordan Player 1992-93 Chicago Bulls Michael Jordan Player 1993-94 Houston Rockets Kenny Smith Player 1994-95 Los Angeles Lakers Mitch Kupchak General Manager 2000-01 Los Angeles Lakers Mitch Kupchak General Manager 2000-01 Los Angeles Lakers Mitch Kupchak General Manager 2000-01 Los Angeles Lakers Mitch Kupchak General Manager 2001-02 Los Angeles Lakers Mitch Kupchak General Manager 2001-02 Los Angeles Lakers Mitch Kupchak General Manager 2001-02 Los Angeles Lakers Mitch Kupchak General Manager 2003-04 Detroit Pistons Dave Hanners Assistant Coach 2003-04 Detroit Pistons Pats Sullivan Video Coordinator 2003-04 Detroit Pistons Pats Sullivan Video Coordinator 2003-04 Detroit Pistons Pats Sullivan Rockets Mitch Kupchak General Ma	Name	Affiliation	Season	Team
Mitch Kupchak Player 1977-78 Washington Bullets Tommy LaGarde Player 1978-79 Seattle SuperSonics Mitch Kupchak Player 1981-82 Los Angeles Lakers Robert McAdoo Player 1981-82 Los Angeles Lakers Billy Cunningham Head Coach 1982-83 Philadelphia 76ers Bibby Jones Player 1984-85 Los Angeles Lakers Bibto Jones Player 1984-85 Los Angeles Lakers Mitch Kupchak Player 1984-85 Los Angeles Lakers James Worthy Player 1986-87 Los Angeles Lakers James Worthy Player 1987-88 Los Angeles Lakers James Worthy Player 1987-88 Los Angeles Lakers Mitch Kupchak Asst. GM 1987-88 Los Angeles Lakers <t< td=""><td>Billy Cunningham</td><td>Player</td><td>1966-67</td><td>Philadelphia 76ers</td></t<>	Billy Cunningham	Player	1966-67	Philadelphia 76ers
Tommy LaGarde Player 1987-79 Seattle SuperSonics Mitch Kupchak Player 1981-82 Los Angeles Lakers Robert McAdoo Player 1981-82 Los Angeles Lakers Billy Cunningham Head Coach 1982-83 Philadelphia 76ers Bobby Jones Player 1982-83 Philadelphia 76ers Mitch Kupchak Player 1984-85 Los Angeles Lakers Robert McAdoo Player 1984-85 Los Angeles Lakers Robert McAdoo Player 1984-85 Los Angeles Lakers James Worthy Player 1984-85 Los Angeles Lakers Mitch Kupchak Asst. GM 1986-87 Los Angeles Lakers Mitch Kupchak Asst. GM 1987-88 Los Angeles Lakers James Worthy Player 1987-88 Los Angeles Lakers Mitch Kupchak Asst. GM 1987-88 Los Angeles Lakers James Worthy Player 1987-88 Los Angeles Lakers Michael Jordan Player 1990-91 Chicago Bulls Scott Williams Player 1990-91 Chicago Bulls Cott Williams Player 1991-92 Chicago Bulls Scott Williams Player 1991-92 Chicago Bulls Scott Williams Player 1992-93 Chicago Bulls Scott Williams Player 1992-93 Chicago Bulls Scott Williams Player 1992-93 Chicago Bulls Kenny Smith Player 1993-94 Houston Rockets Kenny Smith Player 1994-95 Houston Rockets Kenny Smith Player 1994-95 Houston Rockets Kenny Smith Player 1994-95 Houston Rockets Kenny Smith Player 1995-96 Chicago Bulls Michael Jordan Player 1995-96 Chicago Bulls Michael Jordan Player 1996-97 Chicago Bulls Michael Jordan Player 1997-98 Chicago Bulls Michael Jordan Player 1996-97 Chicago Bulls Michael J	Charles Scott	Player	1975-76	Boston Celtics
Mitch KupchakPlayer1981-82Los Angeles LakersRobert McAdooPlayer1981-82Los Angeles LakersBilly CunninghamHead Coach1982-83Philadelphia 76ersBobby JonesPlayer1982-83Philadelphia 76ersMitch KupchakPlayer1984-85Los Angeles LakersRobert McAdooPlayer1984-85Los Angeles LakersJames WorthyPlayer1984-85Los Angeles LakersMitch KupchakAsst. GM1986-87Los Angeles LakersJames WorthyPlayer1986-87Los Angeles LakersJames WorthyPlayer1987-88Los Angeles LakersJames WorthyPlayer1987-88Los Angeles LakersJames WorthyPlayer1990-91Chicago BullsScott WilliamsPlayer1990-91Chicago BullsMichael JordanPlayer1991-92Chicago BullsMichael JordanPlayer1991-92Chicago BullsMichael JordanPlayer1992-93Chicago BullsScott WilliamsPlayer1992-93Chicago BullsKenny SmithPlayer1993-94Houston RocketsPete ChilcuttPlayer1994-95Houston RocketsKenny SmithPlayer1994-95Houston RocketsMichael JordanPlayer1995-96Chicago BullsMichael JordanPlayer1996-97Chicago BullsMichael JordanPlayer1996-97Chicago BullsMichael JordanPlayer </td <td>Mitch Kupchak</td> <td>Player</td> <td>1977-78</td> <td>Washington Bullets</td>	Mitch Kupchak	Player	1977-78	Washington Bullets
Robert McAdooPlayer1981-82Los Angeles LakersBilly CunninghamHead Coach1982-83Philadelphia 76ersBobby JonesPlayer1982-83Philadelphia 76ersMitch KupchakPlayer1984-85Los Angeles LakersMitch KupchakPlayer1984-85Los Angeles LakersJames WorthyPlayer1984-85Los Angeles LakersMitch KupchakAsst. GM1986-87Los Angeles LakersJames WorthyPlayer1986-87Los Angeles LakersMitch KupchakAsst. GM1987-88Los Angeles LakersJames WorthyPlayer1987-88Los Angeles LakersMichael JordanPlayer1990-91Chicago BullsScott WilliamsPlayer1990-91Chicago BullsMichael JordanPlayer1991-92Chicago BullsScott WilliamsPlayer1991-92Chicago BullsMichael JordanPlayer1992-93Chicago BullsKenny SmithPlayer1992-93Chicago BullsKenny SmithPlayer1994-95Houston RocketsPete ChilcuttPlayer1994-95Houston RocketsMichael JordanPlayer1995-96Chicago BullsMichael JordanPlayer1995-96Chicago BullsMichael JordanPlayer1995-90Los Angeles LakersMichael JordanPlayer1997-98Chicago BullsMichael JordanPlayer1997-90Los Angeles LakersMitch Kupchak	Tommy LaGarde	Player	1978-79	Seattle SuperSonics
Billy CunninghamHead Coach1982-83Philadelphia 76ersBobby JonesPlayer1982-83Philadelphia 76ersMitch KupchakPlayer1984-85Los Angeles LakersRobert McAdooPlayer1984-85Los Angeles LakersJames WorthyPlayer1984-85Los Angeles LakersMitch KupchakAsst. GM1986-87Los Angeles LakersJames WorthyPlayer1986-87Los Angeles LakersMitch KupchakAsst. GM1987-88Los Angeles LakersJames WorthyPlayer1987-88Los Angeles LakersMichael JordanPlayer1998-91Chicago BullsScott WilliamsPlayer1990-91Chicago BullsMichael JordanPlayer1991-92Chicago BullsScott WilliamsPlayer1991-92Chicago BullsMichael JordanPlayer1992-93Chicago BullsScott WilliamsPlayer1992-93Chicago BullsScott WilliamsPlayer1992-93Chicago BullsScott WilliamsPlayer1993-94Houston RocketsPete ChilcuttPlayer1994-95Houston RocketsKenny SmithPlayer1994-95Houston RocketsMichael JordanPlayer1995-96Chicago BullsMichael JordanPlayer1995-96Chicago BullsMichael JordanPlayer1996-97Chicago BullsMichael JordanPlayer1999-00Los Angeles LakersMitch KupchakGene	Mitch Kupchak	Player	1981-82	Los Angeles Lakers
Bobby Jones Player 1982-83 Philadelphia 76ers	Robert McAdoo	Player	1981-82	Los Angeles Lakers
Mitch Kupchak Player 1984-85 Los Angeles Lakers Robert McAdoo Player 1984-85 Los Angeles Lakers James Worthy Player 1984-85 Los Angeles Lakers Mitch Kupchak Asst. GM 1986-87 Los Angeles Lakers James Worthy Player 1986-87 Los Angeles Lakers Mitch Kupchak Asst. GM 1987-88 Los Angeles Lakers Mitch Kupchak Asst. GM 1987-88 Los Angeles Lakers Mitch Kupchak Asst. GM 1987-88 Los Angeles Lakers Mitch Supchak Asst. GM 1987-88 Los Angeles Lakers Mitch Supchak Asst. GM 1987-88 Los Angeles Lakers Mitch Supchak Asst. GM 1987-88 Los Angeles Lakers Michael Jordan Player 1990-91 Chicago Bulls Scott Williams Player 1991-92 Chicago Bulls Kenny Smith Player 1992-93 Chicago Bulls Kenny Smith Player 1993-94 Houston Rockets Kenny	Billy Cunningham	Head Coach	1982-83	Philadelphia 76ers
Robert McAdooPlayer1984-85Los Angeles LakersJames WorthyPlayer1984-85Los Angeles LakersMitch KupchakAsst. GM1986-87Los Angeles LakersJames WorthyPlayer1986-87Los Angeles LakersMitch KupchakAsst. GM1987-88Los Angeles LakersJames WorthyPlayer1987-88Los Angeles LakersMichael JordanPlayer1990-91Chicago BullsScott WilliamsPlayer1990-91Chicago BullsMichael JordanPlayer1991-92Chicago BullsScott WilliamsPlayer1991-92Chicago BullsMichael JordanPlayer1992-93Chicago BullsScott WilliamsPlayer1992-93Chicago BullsKenny SmithPlayer1992-93Chicago BullsKenny SmithPlayer1993-94Houston RocketsPete ChilcuttPlayer1994-95Houston RocketsKenny SmithPlayer1994-95Houston RocketsMichael JordanPlayer1995-96Chicago BullsMichael JordanPlayer1996-97Chicago BullsMichael JordanPlayer1997-98Chicago BullsMichael JordanPlayer1997-90Los Angeles LakersMitch KupchakGeneral Manager1999-00Los Angeles LakersRick FoxPlayer2000-01Los Angeles LakersMitch KupchakGeneral Manager2001-02Los Angeles LakersMitch KupchakGe	Bobby Jones	Player	1982-83	Philadelphia 76ers
Robert McAdooPlayer1984-85Los Angeles LakersJames WorthyPlayer1984-85Los Angeles LakersMitch KupchakAsst. GM1986-87Los Angeles LakersJames WorthyPlayer1986-87Los Angeles LakersMitch KupchakAsst. GM1987-88Los Angeles LakersJames WorthyPlayer1987-88Los Angeles LakersMichael JordanPlayer1990-91Chicago BullsScott WilliamsPlayer1990-91Chicago BullsMichael JordanPlayer1991-92Chicago BullsScott WilliamsPlayer1991-92Chicago BullsMichael JordanPlayer1992-93Chicago BullsScott WilliamsPlayer1992-93Chicago BullsKenny SmithPlayer1992-93Chicago BullsKenny SmithPlayer1993-94Houston RocketsPete ChilcuttPlayer1994-95Houston RocketsKenny SmithPlayer1994-95Houston RocketsMichael JordanPlayer1995-96Chicago BullsMichael JordanPlayer1996-97Chicago BullsMichael JordanPlayer1997-98Chicago BullsMichael JordanPlayer1997-90Los Angeles LakersMitch KupchakGeneral Manager1999-00Los Angeles LakersRick FoxPlayer2000-01Los Angeles LakersMitch KupchakGeneral Manager2001-02Los Angeles LakersMitch KupchakGe	Mitch Kupchak	Player	1984-85	Los Angeles Lakers
James WorthyPlayer1984-85Los Angeles LakersMitch KupchakAsst. GM1986-87Los Angeles LakersJames WorthyPlayer1986-87Los Angeles LakersMitch KupchakAsst. GM1987-88Los Angeles LakersJames WorthyPlayer1987-88Los Angeles LakersMichael JordanPlayer1990-91Chicago BullsScott WilliamsPlayer1990-91Chicago BullsMichael JordanPlayer1991-92Chicago BullsScott WilliamsPlayer1991-92Chicago BullsMichael JordanPlayer1992-93Chicago BullsScott WilliamsPlayer1992-93Chicago BullsKenny SmithPlayer1992-93Chicago BullsKenny SmithPlayer1993-94Houston RocketsPete ChilcuttPlayer1994-95Houston RocketsMichael JordanPlayer1994-95Houston RocketsMichael JordanPlayer1995-96Chicago BullsMichael JordanPlayer1996-97Chicago BullsMichael JordanPlayer1997-98Chicago BullsMichael JordanPlayer1999-00Los Angeles LakersMitch KupchakGeneral Manager1999-00Los Angeles LakersMitch KupchakGeneral Manager2000-01Los Angeles LakersMitch KupchakGeneral Manager2001-02Los Angeles LakersMitch KupchakGeneral Manager2001-02Los Angeles Lakers <t< td=""><td>Robert McAdoo</td><td></td><td>1984-85</td><td></td></t<>	Robert McAdoo		1984-85	
James WorthyPlayer1986-87Los Angeles LakersMitch KupchakAsst. GM1987-88Los Angeles LakersJames WorthyPlayer1987-88Los Angeles LakersMichael JordanPlayer1990-91Chicago BullsScott WilliamsPlayer1990-91Chicago BullsMichael JordanPlayer1991-92Chicago BullsScott WilliamsPlayer1991-92Chicago BullsMichael JordanPlayer1992-93Chicago BullsScott WilliamsPlayer1992-93Chicago BullsScott WilliamsPlayer1992-93Chicago BullsKenny SmithPlayer1993-94Houston RocketsPete ChilcuttPlayer1993-94Houston RocketsKenny SmithPlayer1994-95Houston RocketsMichael JordanPlayer1995-96Chicago BullsMichael JordanPlayer1996-97Chicago BullsMichael JordanPlayer1997-98Chicago BullsMichael JordanPlayer1999-00Los Angeles LakersMitch KupchakGeneral Manager1999-00Los Angeles LakersMitch KupchakGeneral Manager2000-01Los Angeles LakersRick FoxPlayer2001-02Los Angeles LakersMitch KupchakGeneral Manager2001-02Los Angeles LakersLarry BrownHead Coach2003-04Detroit PistonsDave HannersAssistant Coach2003-04Detroit PistonsPat Sulli	James Worthy		1984-85	Los Angeles Lakers
Mitch Kupchak Asst. GM 1987-88 Los Angeles Lakers James Worthy Player 1987-88 Los Angeles Lakers Michael Jordan Player 1990-91 Chicago Bulls Scott Williams Player 1990-91 Chicago Bulls Michael Jordan Player 1991-92 Chicago Bulls Scott Williams Player 1991-92 Chicago Bulls Michael Jordan Player 1992-93 Chicago Bulls Kenny Smith Player 1992-93 Chicago Bulls Kenny Smith Player 1993-94 Houston Rockets Kenny Smith Player 1994-95 Houston Rockets Kenny Smith Player 1994-95 Houston Rockets Michael Jordan Player 1995-96 Chicago Bulls Michael Jordan Player 1995-96 Chicago Bulls Michael Jordan Player 1997-98 Chicago Bulls Mich Kupchak General Manager 1999-90 Los Angeles Lakers Mitch Kupchak General Mana	Mitch Kupchak	Asst. GM	1986-87	Los Angeles Lakers
Mitch Kupchak Asst. GM 1987-88 Los Angeles Lakers James Worthy Player 1987-88 Los Angeles Lakers Michael Jordan Player 1990-91 Chicago Bulls Scott Williams Player 1990-91 Chicago Bulls Michael Jordan Player 1991-92 Chicago Bulls Scott Williams Player 1991-92 Chicago Bulls Michael Jordan Player 1992-93 Chicago Bulls Kenny Smith Player 1992-93 Chicago Bulls Kenny Smith Player 1993-94 Houston Rockets Kenny Smith Player 1994-95 Houston Rockets Kenny Smith Player 1994-95 Houston Rockets Michael Jordan Player 1995-96 Chicago Bulls Michael Jordan Player 1995-96 Chicago Bulls Michael Jordan Player 1997-98 Chicago Bulls Mich Kupchak General Manager 1999-90 Los Angeles Lakers Mitch Kupchak General Mana	James Worthy	Player	1986-87	Los Angeles Lakers
James Worthy Player 1987-88 Los Angeles Lakers Michael Jordan Player 1990-91 Chicago Bulls Scott Williams Player 1990-91 Chicago Bulls Michael Jordan Player 1991-92 Chicago Bulls Scott Williams Player 1991-92 Chicago Bulls Michael Jordan Player 1992-93 Chicago Bulls Scott Williams Player 1992-93 Chicago Bulls Kenny Smith Player 1993-94 Houston Rockets Pete Chilcutt Player 1994-95 Houston Rockets Kenny Smith Player 1994-95 Houston Rockets Michael Jordan Player 1995-96 Chicago Bulls Michael Jordan Player 1995-96 Chicago Bulls Michael Jordan Player 1997-98 Chicago Bulls Michael Jordan Player 1997-99 Chicago Bulls Mitch Kupchak General Manager 1999-00 Los Angeles Lakers Mitch Kupchak General Mana			1987-88	
Scott WilliamsPlayer1990-91Chicago BullsMichael JordanPlayer1991-92Chicago BullsScott WilliamsPlayer1991-92Chicago BullsMichael JordanPlayer1992-93Chicago BullsMichael JordanPlayer1992-93Chicago BullsKenny SmithPlayer1993-94Houston RocketsPete ChilcuttPlayer1994-95Houston RocketsKenny SmithPlayer1994-95Houston RocketsMichael JordanPlayer1995-96Chicago BullsMichael JordanPlayer1996-97Chicago BullsMichael JordanPlayer1997-98Chicago BullsRick FoxPlayer1999-00Los Angeles LakersMitch KupchakGeneral Manager1999-00Los Angeles LakersRick FoxPlayer2000-01Los Angeles LakersMitch KupchakGeneral Manager2001-02Los Angeles LakersMitch KupchakGeneral Manager2001-02Los Angeles LakersMitch KupchakGeneral Manager2001-02Los Angeles LakersLarry BrownHead Coach2003-04Detroit PistonsDave HannersAssistant Coach2003-04Detroit PistonsPat SullivanVideo Coordinator2003-04Detroit PistonsRasheed WallacePlayer2003-04Detroit PistonsRobert McAdooAssistant Coach2005-06Miami HeatMitch KupchakGeneral Manager2008-09Los Angeles Lakers	James Worthy	Player	1987-88	Los Angeles Lakers
Scott Williams Player 1990-91 Chicago Bulls Michael Jordan Player 1991-92 Chicago Bulls Scott Williams Player 1991-92 Chicago Bulls Michael Jordan Player 1992-93 Chicago Bulls Scott Williams Player 1992-93 Chicago Bulls Kenny Smith Player 1993-94 Houston Rockets Pete Chilcutt Player 1994-95 Houston Rockets Kenny Smith Player 1994-95 Houston Rockets Michael Jordan Player 1995-96 Chicago Bulls Michael Jordan Player 1996-97 Chicago Bulls Michael Jordan Player 1996-97 Chicago Bulls Rick Fox Player 1999-90 Los Angeles Lakers Mitch Kupchak General Manager 1999-00 Los Angeles Lakers Mitch Kupchak General Manager 2000-01 Los Angeles Lakers Mitch Kupchak General Manager 2001-02 Los Angeles Lakers Mitch Kupchak	Michael Jordan	Player	1990-91	Chicago Bulls
Michael JordanPlayer1991-92Chicago BullsScott WilliamsPlayer1992-93Chicago BullsMichael JordanPlayer1992-93Chicago BullsScott WilliamsPlayer1992-93Chicago BullsKenny SmithPlayer1993-94Houston RocketsPete ChilcuttPlayer1994-95Houston RocketsKenny SmithPlayer1994-95Houston RocketsMichael JordanPlayer1995-96Chicago BullsMichael JordanPlayer1996-97Chicago BullsMichael JordanPlayer1997-98Chicago BullsRick FoxPlayer1999-00Los Angeles LakersMitch KupchakGeneral Manager1999-00Los Angeles LakersRick FoxPlayer2000-01Los Angeles LakersMitch KupchakGeneral Manager2001-02Los Angeles LakersLarry BrownHead Coach2001-02Los Angeles LakersLarry BrownHead Coach2003-04Detroit PistonsDave HannersAssistant Coach2003-04Detroit PistonsPat SullivanVideo Coordinator2003-04Detroit PistonsRasheed WallacePlayer2003-04Detroit PistonsRobert McAdooAssistant Coach2005-06Miami HeatMitch KupchakGeneral Manager2008-09Los Angeles Lakers	Scott Williams		1990-91	
Scott WilliamsPlayer1991-92Chicago BullsMichael JordanPlayer1992-93Chicago BullsScott WilliamsPlayer1992-93Chicago BullsKenny SmithPlayer1993-94Houston RocketsPete ChilcuttPlayer1994-95Houston RocketsKenny SmithPlayer1994-95Houston RocketsMichael JordanPlayer1995-96Chicago BullsMichael JordanPlayer1996-97Chicago BullsMichael JordanPlayer1997-98Chicago BullsMichael JordanPlayer1999-00Los Angeles LakersMitch KupchakGeneral Manager1999-00Los Angeles LakersMitch KupchakGeneral Manager2000-01Los Angeles LakersRick FoxPlayer2000-01Los Angeles LakersMitch KupchakGeneral Manager2001-02Los Angeles LakersLarry BrownHead Coach2003-04Detroit PistonsDave HannersAssistant Coach2003-04Detroit PistonsPat SullivanVideo Coordinator2003-04Detroit PistonsRasheed WallacePlayer2003-04Detroit PistonsRobert McAdooAssistant Coach2005-06Miami HeatMitch KupchakGeneral Manager2008-09Los Angeles Lakers				
Michael Jordan Player 1992-93 Chicago Bulls Scott Williams Player 1992-93 Chicago Bulls Kenny Smith Player 1993-94 Houston Rockets Pete Chilcutt Player 1994-95 Houston Rockets Kenny Smith Player 1994-95 Houston Rockets Michael Jordan Player 1995-96 Chicago Bulls Michael Jordan Player 1996-97 Chicago Bulls Michael Jordan Player 1997-98 Chicago Bulls Michael Jordan Player 1997-98 Chicago Bulls Michael Jordan Player 1997-90 Los Angeles Lakers Mitch Kupchak General Manager 1999-00 Los Angeles Lakers Mitch Kupchak General Manager 2000-01 Los Angeles Lakers Mitch Kupchak General Manager 2000-01 Los Angeles Lakers Mitch Kupchak General Manager 2001-02 Los Angeles Lakers Mitch Kupchak General Manager 2003-04 Detroit Pistons Dave Hanners Assistant Coach 2003-04 Detroit Pistons Date Hanners Assistant Coach 2003-04 Detroit Pistons Pat Sullivan Video Coordinator 2003-04 Detroit Pistons Rasheed Wallace Player 2003-04 Detroit Pistons Robert McAdoo Assistant Coach 2005-06 Miami Heat Mitch Kupchak General Manager 2008-09 Los Angeles Lakers				
Scott WilliamsPlayer1992-93Chicago BullsKenny SmithPlayer1993-94Houston RocketsPete ChilcuttPlayer1994-95Houston RocketsKenny SmithPlayer1994-95Houston RocketsMichael JordanPlayer1995-96Chicago BullsMichael JordanPlayer1996-97Chicago BullsMichael JordanPlayer1997-98Chicago BullsMichael JordanPlayer1999-00Los Angeles LakersMitch KupchakGeneral Manager1999-00Los Angeles LakersRick FoxPlayer2000-01Los Angeles LakersMitch KupchakGeneral Manager2000-01Los Angeles LakersMitch KupchakGeneral Manager2001-02Los Angeles LakersMitch KupchakGeneral Manager2001-02Los Angeles LakersLarry BrownHead Coach2003-04Detroit PistonsDave HannersAssistant Coach2003-04Detroit PistonsPat SullivanVideo Coordinator2003-04Detroit PistonsRasheed WallacePlayer2003-04Detroit PistonsRobert McAdooAssistant Coach2005-06Miami HeatMitch KupchakGeneral Manager2008-09Los Angeles Lakers	Michael Jordan		1992-93	
Kenny SmithPlayer1993-94Houston RocketsPete ChilcuttPlayer1994-95Houston RocketsKenny SmithPlayer1994-95Houston RocketsMichael JordanPlayer1995-96Chicago BullsMichael JordanPlayer1996-97Chicago BullsMichael JordanPlayer1997-98Chicago BullsRick FoxPlayer1999-00Los Angeles LakersMitch KupchakGeneral Manager1999-00Los Angeles LakersRick FoxPlayer2000-01Los Angeles LakersMitch KupchakGeneral Manager2000-01Los Angeles LakersMitch KupchakGeneral Manager2001-02Los Angeles LakersMitch KupchakGeneral Manager2001-02Los Angeles LakersLarry BrownHead Coach2003-04Detroit PistonsDave HannersAssistant Coach2003-04Detroit PistonsPat SullivanVideo Coordinator2003-04Detroit PistonsRasheed WallacePlayer2003-04Detroit PistonsRobert McAdooAssistant Coach2005-06Miami HeatMitch KupchakGeneral Manager2008-09Los Angeles Lakers				
Pete Chilcutt Player 1994-95 Houston Rockets Kenny Smith Player 1994-95 Houston Rockets Michael Jordan Player 1995-96 Chicago Bulls Michael Jordan Player 1996-97 Chicago Bulls Michael Jordan Player 1997-98 Chicago Bulls Rick Fox Player 1999-00 Los Angeles Lakers Mitch Kupchak General Manager 1999-00 Los Angeles Lakers Mitch Kupchak General Manager 2000-01 Los Angeles Lakers Mitch Kupchak General Manager 2001-02 Los Angeles Lakers Mitch Kupchak General Manager 2001-02 Los Angeles Lakers Larry Brown Head Coach 2003-04 Detroit Pistons Dave Hanners Assistant Coach 2003-04 Detroit Pistons John Kuester Assistant Coach 2003-04 Detroit Pistons Pat Sullivan Video Coordinator 2003-04 Detroit Pistons Rasheed Wallace Player 2003-04 Detroit Pistons	Kenny Smith		1993-94	
Kenny Smith Player 1994-95 Houston Rockets Michael Jordan Player 1995-96 Chicago Bulls Michael Jordan Player 1996-97 Chicago Bulls Michael Jordan Player 1997-98 Chicago Bulls Rick Fox Player 1999-00 Los Angeles Lakers Mitch Kupchak General Manager 1999-00 Los Angeles Lakers Rick Fox Player 2000-01 Los Angeles Lakers Mitch Kupchak General Manager 2001-02 Los Angeles Lakers Mitch Kupchak General Manager 2001-02 Los Angeles Lakers Mitch Kupchak General Manager 2001-02 Los Angeles Lakers Larry Brown Head Coach 2003-04 Detroit Pistons Dave Hanners Assistant Coach 2003-04 Detroit Pistons John Kuester Assistant Coach 2003-04 Detroit Pistons Pat Sullivan Video Coordinator 2003-04 Detroit Pistons Robert McAdoo Assistant Coach 2005-06 Miami Heat	Pete Chilcutt	Player	1994-95	Houston Rockets
Michael Jordan Player 1996-97 Chicago Bulls Michael Jordan Player 1997-98 Chicago Bulls Rick Fox Player 1999-00 Los Angeles Lakers Mitch Kupchak General Manager 1999-00 Los Angeles Lakers Rick Fox Player 2000-01 Los Angeles Lakers Mitch Kupchak General Manager 2000-01 Los Angeles Lakers Rick Fox Player 2001-02 Los Angeles Lakers Mitch Kupchak General Manager 2001-02 Los Angeles Lakers Mitch Kupchak General Manager 2001-02 Los Angeles Lakers Larry Brown Head Coach 2003-04 Detroit Pistons Dave Hanners Assistant Coach 2003-04 Detroit Pistons John Kuester Assistant Coach 2003-04 Detroit Pistons Pat Sullivan Video Coordinator 2003-04 Detroit Pistons Rasheed Wallace Player 2003-04 Detroit Pistons Robert McAdoo Assistant Coach 2005-06 Miami Heat Mitch Kupchak General Manager 2008-09 Los Angeles Lakers	Kenny Smith	Player	1994-95	Houston Rockets
Michael Jordan Player 1996-97 Chicago Bulls Michael Jordan Player 1997-98 Chicago Bulls Rick Fox Player 1999-00 Los Angeles Lakers Mitch Kupchak General Manager 1999-00 Los Angeles Lakers Rick Fox Player 2000-01 Los Angeles Lakers Mitch Kupchak General Manager 2000-01 Los Angeles Lakers Rick Fox Player 2001-02 Los Angeles Lakers Mitch Kupchak General Manager 2001-02 Los Angeles Lakers Mitch Kupchak General Manager 2001-02 Los Angeles Lakers Larry Brown Head Coach 2003-04 Detroit Pistons Dave Hanners Assistant Coach 2003-04 Detroit Pistons John Kuester Assistant Coach 2003-04 Detroit Pistons Pat Sullivan Video Coordinator 2003-04 Detroit Pistons Rasheed Wallace Player 2003-04 Detroit Pistons Robert McAdoo Assistant Coach 2005-06 Miami Heat Mitch Kupchak General Manager 2008-09 Los Angeles Lakers	Michael Jordan	Player	1995-96	Chicago Bulls
Michael Jordan Player 1997-98 Chicago Bulls Rick Fox Player 1999-00 Los Angeles Lakers Mitch Kupchak General Manager 2000-01 Los Angeles Lakers Rick Fox Player 2000-01 Los Angeles Lakers Mitch Kupchak General Manager 2000-01 Los Angeles Lakers Rick Fox Player 2001-02 Los Angeles Lakers Rick Fox Player 2001-02 Los Angeles Lakers Mitch Kupchak General Manager 2001-02 Los Angeles Lakers Mitch Kupchak General Manager 2001-02 Los Angeles Lakers Larry Brown Head Coach 2003-04 Detroit Pistons Dave Hanners Assistant Coach 2003-04 Detroit Pistons John Kuester Assistant Coach 2003-04 Detroit Pistons Pat Sullivan Video Coordinator 2003-04 Detroit Pistons Rasheed Wallace Player 2003-04 Detroit Pistons Robert McAdoo Assistant Coach 2005-06 Miami Heat Mitch Kupchak General Manager 2008-09 Los Angeles Lakers	Michael Jordan		1996-97	
Rick Fox Player 1999-00 Los Angeles Lakers Mitch Kupchak General Manager 2000-01 Los Angeles Lakers Rick Fox Player 2000-01 Los Angeles Lakers Mitch Kupchak General Manager 2000-01 Los Angeles Lakers Mitch Kupchak General Manager 2001-02 Los Angeles Lakers Mitch Kupchak General Manager 2001-02 Los Angeles Lakers Mitch Kupchak General Manager 2001-02 Los Angeles Lakers Larry Brown Head Coach 2003-04 Detroit Pistons Dave Hanners Assistant Coach 2003-04 Detroit Pistons John Kuester Assistant Coach 2003-04 Detroit Pistons Pat Sullivan Video Coordinator 2003-04 Detroit Pistons Rasheed Wallace Player 2003-04 Detroit Pistons Robert McAdoo Assistant Coach 2005-06 Miami Heat Mitch Kupchak General Manager 2008-09 Los Angeles Lakers	Michael Jordan			
Rick Fox Player 2000-01 Los Angeles Lakers Mitch Kupchak General Manager 2001-02 Los Angeles Lakers Rick Fox Player 2001-02 Los Angeles Lakers Mitch Kupchak General Manager 2001-02 Los Angeles Lakers Mitch Kupchak General Manager 2001-02 Los Angeles Lakers Larry Brown Head Coach 2003-04 Detroit Pistons Dave Hanners Assistant Coach 2003-04 Detroit Pistons John Kuester Assistant Coach 2003-04 Detroit Pistons Pat Sullivan Video Coordinator 2003-04 Detroit Pistons Rasheed Wallace Player 2003-04 Detroit Pistons Robert McAdoo Assistant Coach 2005-06 Miami Heat Mitch Kupchak General Manager 2008-09 Los Angeles Lakers	Rick Fox	Player	1999-00	
Rick Fox Player 2000-01 Los Angeles Lakers Mitch Kupchak General Manager 2001-02 Los Angeles Lakers Rick Fox Player 2001-02 Los Angeles Lakers Mitch Kupchak General Manager 2001-02 Los Angeles Lakers Mitch Kupchak General Manager 2001-02 Los Angeles Lakers Larry Brown Head Coach 2003-04 Detroit Pistons Dave Hanners Assistant Coach 2003-04 Detroit Pistons John Kuester Assistant Coach 2003-04 Detroit Pistons Pat Sullivan Video Coordinator 2003-04 Detroit Pistons Rasheed Wallace Player 2003-04 Detroit Pistons Robert McAdoo Assistant Coach 2005-06 Miami Heat Mitch Kupchak General Manager 2008-09 Los Angeles Lakers	Mitch Kupchak	General Manager	1999-00	Los Angeles Lakers
Mitch Kupchak General Manager 2000-01 Los Angeles Lakers Rick Fox Player 2001-02 Los Angeles Lakers Mitch Kupchak General Manager 2001-02 Los Angeles Lakers Larry Brown Head Coach 2003-04 Detroit Pistons Dave Hanners Assistant Coach 2003-04 Detroit Pistons John Kuester Assistant Coach 2003-04 Detroit Pistons Pat Sullivan Video Coordinator 2003-04 Detroit Pistons Rasheed Wallace Player 2003-04 Detroit Pistons Robert McAdoo Assistant Coach 2005-06 Miami Heat Mitch Kupchak General Manager 2008-09 Los Angeles Lakers	Rick Fox		2000-01	Los Angeles Lakers
Rick Fox Player 2001-02 Los Angeles Lakers Mitch Kupchak General Manager 2001-02 Los Angeles Lakers Larry Brown Head Coach 2003-04 Detroit Pistons Dave Hanners Assistant Coach 2003-04 Detroit Pistons John Kuester Assistant Coach 2003-04 Detroit Pistons Pat Sullivan Video Coordinator 2003-04 Detroit Pistons Rasheed Wallace Player 2003-04 Detroit Pistons Robert McAdoo Assistant Coach 2005-06 Miami Heat Mitch Kupchak General Manager 2008-09 Los Angeles Lakers	Mitch Kupchak		2000-01	
Mitch Kupchak General Manager 2001-02 Los Angeles Lakers Larry Brown Head Coach 2003-04 Detroit Pistons Dave Hanners Assistant Coach 2003-04 Detroit Pistons John Kuester Assistant Coach 2003-04 Detroit Pistons Pat Sullivan Video Coordinator 2003-04 Detroit Pistons Rasheed Wallace Player 2003-04 Detroit Pistons Robert McAdoo Assistant Coach 2005-06 Miami Heat Mitch Kupchak General Manager 2008-09 Los Angeles Lakers				
Larry Brown Head Coach 2003-04 Detroit Pistons Dave Hanners Assistant Coach 2003-04 Detroit Pistons John Kuester Assistant Coach 2003-04 Detroit Pistons Pat Sullivan Video Coordinator 2003-04 Detroit Pistons Rasheed Wallace Player 2003-04 Detroit Pistons Robert McAdoo Assistant Coach 2005-06 Miami Heat Mitch Kupchak General Manager 2008-09 Los Angeles Lakers	Mitch Kupchak		2001-02	
Dave Hanners Assistant Coach 2003-04 Detroit Pistons John Kuester Assistant Coach 2003-04 Detroit Pistons Pat Sullivan Video Coordinator 2003-04 Detroit Pistons Rasheed Wallace Player 2003-04 Detroit Pistons Robert McAdoo Assistant Coach 2005-06 Miami Heat Mitch Kupchak General Manager 2008-09 Los Angeles Lakers				
Pat Sullivan Video Coordinator 2003-04 Detroit Pistons Rasheed Wallace Player 2003-04 Detroit Pistons Robert McAdoo Assistant Coach 2005-06 Miami Heat Mitch Kupchak General Manager 2008-09 Los Angeles Lakers		Assistant Coach	2003-04	Detroit Pistons
Pat Sullivan Video Coordinator 2003-04 Detroit Pistons Rasheed Wallace Player 2003-04 Detroit Pistons Robert McAdoo Assistant Coach 2005-06 Miami Heat Mitch Kupchak General Manager 2008-09 Los Angeles Lakers	John Kuester	Assistant Coach	2003-04	Detroit Pistons
Rasheed Wallace Player 2003-04 Detroit Pistons Robert McAdoo Assistant Coach 2005-06 Miami Heat Mitch Kupchak General Manager 2008-09 Los Angeles Lakers	Pat Sullivan	Video Coordinator	2003-04	Detroit Pistons
Robert McAdoo Assistant Coach 2005-06 Miami Heat Mitch Kupchak General Manager 2008-09 Los Angeles Lakers				
	Robert McAdoo			
	Mitch Kupchak	General Manager	2008-09	Los Angeles Lakers
40 members of the last 43 NBA champions have been Carolina alumni.	40 members of the		ons have b	peen Carolina alumni.



George Karl (right) is the head coach of the Denver Nuggets, which traded for Ty Lawson (left) on draft night in 2009.







Raymond Felton and Phil Ford of the Charlotte Bobcats

Kepley, Dick — St. Louis, 1961-62

*Kuester, John — Player: Kansas City, 1977-78; Denver, 1978-79; Indiana, 1979-80; Assistant Coach: Boston, 1996-97; Philadelphia, 1997-2003; Detroit, 2003-04; New Jersey, 2004-05; Philadelphia, 2005-06; Orlando, 2006-07; Cleveland, 2007-09; Head Coach: Detroit, 2009-present

*Kupchak, Mitch — Player: Washington, 1976-1981; Los Angeles Lakers, 1981-86; Assistant General Manager: Los Angeles Lakers, 1986-92; General Manager: Los Angeles Lakers, 1992-present

LaGarde, Tommy — Denver, 1977-78; Seattle, 1978-80; Dallas, 1980-82; New Jersey, 1984-85

Larese, York — Player: Chicago Packers, 1961-62; Philadelphia Warriors, 1961-62; Head Coach: New York Nets (ABA), 1969-70

*Lawson, Ty — Denver, 2009-present

Lebo, Jeff — San Antonio, 1989-90

Lewis, Bob — San Francisco, 1967-70; Cleveland, 1970-71

Lynch, George — Los Angeles Lakers, 1993-96; Vancouver, 1996-98; Philadelphia 1998-2001; Charlotte/New Orleans, 2001-05

*May, Sean — Charlotte, 2005-09; Sacramento, 2009-present

*McAdoo, Robert — Player: Buffalo, 1972-1977; New York, 1977-78; Boston, 1978-79; Detroit, 1979-81; New Jersey, 1980-81; Los Angeles Lakers, 1981-1985; Philadelphia, 1985-86; Assistant Coach: Miami, 1995-present

*McCants, Rashad — Minnesota, 2005-09; Sacramento, 2009
McGuire, Frank — Head Coach: Philadelphia Warriors, 1961-62

McInnis, Jeff — Denver, 1996-97; Washington, 1998-99; Los Angeles Clippers, 2000-2002; Portland, 2002-2004; Cleveland, 2004-2005; New Jersey, 2005-07; Charlotte, 2007-08

McKinney, Horace (Bones) — Player: Washington, 1946-51; Head Coach: Washington, 1950-51; Boston, 1950-52

Miller, Larry — Los Angeles Stars (ABA), 1968-70; Carolina (ABA), 1969-72; San Diego (ABA), 1972-74; Virginia (ABA), 1973-74; Utah (ABA), 1974-75

Moe, Doug — Player: New Orleans (ABA), 1967-68; Oakland (ABA), 1968-69; Carolina (ABA), 1969-70; Virginia (ABA), 1970-72; Assistant Coach: Carolina (ABA), 1972-74; Denver (ABA), 1974-76, 1979-80; Head Coach: San Antonio, 1976-80; Denver, 1980-90; Philadelphia, 1992-93; Assistant Coach: Denver, 2005-08

Montross, Eric — Boston, 1994-96; Dallas, 1996-97; New Jersey, 1996-97; Philadelphia, 1997-98; Detroit, 1998-2001; Toronto, 2001-2003

Ndiaye, Makhtar — Vancouver, 1998-99

Noel, David — Milwaukee, 2006-08

*O'Koren, Mike — New Jersey, 1980-86, Washington, 1986-87; New Jersey, 1987-88; Assistant Coach: New Jersey, 1999-2003; Washington, 2003-09; Philadelphia, 2009-present

*Perkins, Sam — Dallas, 1984-90; Los Angeles Lakers, 1990-93; Seattle, 1993-98; Indiana, 1998-2001; Vice President of Player Relations:

TAR HEELS IN NBA ADMINISTRATION

*Larry Brown: Head Coach: Denver (ABA), 1974-76; Denver (NBA), 1976-79; New Jersey, 1981-83; San Antonio, 1988-1992; Los Angeles Clippers, 1992-93; Indiana, 1993-97; Philadelphia, 1997-2003; Detroit, 2003-2005; New York, 2005-06; Charlotte, 2008-present

Billy Cunningham: Head Coach: Philadelphia, 1977-1985; Part-Owner: Miami, 1988-95

Walter Davis: Advance Scout: Washington, 2000-04

*Phil Ford: Assistant Coach: Detroit, 2004-2005; New York, 2005-07; Charlotte, 2007-present

*Dave Hanners: Advance Scout/Assistant Coach: Philadelphia, 2000-03; Assistant Coach: Detroit, 2003-2005; New York, 2005-08; Charlotte, 2008-present

*Michael Jordan: Part Owner & President: Washington Wizards, 2000-03; Managing Member of Basketball Operations: Charlotte Bobcats, 2006-present

*George Karl: Assistant Coach: San Antonio, 1978-80; Director of Player Acquisition: Cleveland, 1983-84; Head Coach: Cleveland, 1984-86; Golden State, 1986-88; Seattle, 1991-98; Milwaukee, 1998-2003; Denver, 2005-present

*John Kuester: Assistant Coach: Boston, 1996-97; Philadelphia, 1997-2003; Detroit, 2003-04; New Jersey, 2004-06; Orlando, 2006-07; Cleveland, 2007-09; Head Coach: Detroit, 2009-present

*Mitch Kupchak: Assistant General Manager: Los Angeles Lakers, 1986-92; General Manager: Los Angeles Lakers, 1992-present

York Larese: Head Coach: New York Nets (ABA), 1969-70

*Robert McAdoo: Assistant Coach: Miami, 1995-present

Frank McGuire: Head Coach: Philadelphia Warriors, 1961-62
Horace (Bones) McKinney: Head Coach: Washington, 1950-51;

Boston, 1950-52 **Doug Moe:** Assistant Coach: Carolina (ABA), 1972-74; Denver

(ABA), 1974-76, 1979-80; *Head Coach:* San Antonio, 1976-80; Denver, 1980-90; Philadelphia, 1992-93; *Assistant Coach:* Denver, 2005-09

*Mike O'Koren: *Assistant Coach:* New Jersey, 1999-2003; Wash-


ington, 2003-09; Philadelphia, 2009-present

*Sam Perkins: Vice President of Player Relations: Indiana, 2008-present

Buzz Peterson: Director of Player Personnel, Charlotte, 2007-09
*Pat Sullivan: Video Coordinator: Detroit, 2003-2004; Assistant
Coach: Detroit, 2004-2005; New Jersey, 2005-08; Detroit, 2008-present

*Donnie Walsh: Assistant Coach: Denver, 1978-81; Indiana, 1984-86; General Manager: Indiana, 1985-88; President: Indiana, 1988-2003; CEO, 2003-08; President: New York, 2008-present

*Joe Wolf: Assistant Coach: Milwaukee, 2009-present



TAR HEELS IN CHARLOTTE: Bobcats' executive Michael Jordan hired Larry Brown as head coach in 2008.





Indiana, 2008-present

Peterson, Buzz — Director of Player Personnel, Charlotte, 2007-09

Phelps, Derrick — Sacramento, 1994-95

Popson, Dave — Los Angeles Clippers, 1988-89; Miami, 1988-89; Boston, 1990-91; Milwaukee, 1991-92

Previs, Steve — Carolina (ABA), 1972-73

Quigg, Joe — New York, 1958-59

Reid, J.R. — Charlotte, 1989-93; San Antonio, 1992-96; New York, 1995-96; Charlotte, 1997-99; Los Angeles Lakers, 1999; Milwaukee, 1999-2000; Cleveland, 2000-01

Rosenbluth, Lennie — Philadelphia Warriors, 1957-59

Rozier, Clifford — Golden State, 1994-96; Orlando, 1996-97; Toronto, 1996-97; Minnesota, 1997-98

Salvadori, Kevin — Sacramento, 1996-98 Scott, Charles — Virginia (ABA), 1970-72; Phoenix, 1971-75; Boston, 1975-78; Los Angeles Lakers, 1977-78; Denver, 1978-80

Shaffer, Lee - Syracuse, 1961-63; Philadelphia, 1963-64

Smith, Kenny — Sacramanto, 1987-90; Atlanta, 1989-90; Houston, 1990-96; Denver, 1996-97; Detroit, 1996-97

*Stackhouse, Jerry — Philadelphia, 1995-98; Detroit, 1998-2002; Washington, 2002-04; Dallas, 2004-09

*Sullivan, Pat — Video Coordinator. Detroit, 2003-2004; Assistant Coach: Detroit, 2004-2005; New Jersey, 2005-08; Detroit, 2008-present

Wallace, Rasheed — Washington, 1995-96; Portland, 1996-present; Atlanta, 2004; Detroit, 2004-09; Boston, 2009-present

*Walsh, Donnie — Assistant Coach: Denver, 1978-81; Indiana, 1984-86; General Manager: Indiana, 1985-88; President: Indiana, 1988-2003; CEO: 2003-08; President: New York, 2008-present

Washington, Donald — Denver (ABA), 1974-75; Utah (ABA), 1975-76 Wenstrom, Matt — Boston, 1993-94

*Williams, Marvin - Atlanta, 2005-present

Williams, Scott — Chicago, 1990-94; Philadelphia, 1994-99; Milwaukee, 1999-2001; Denver, 2001-02; Phoenix, 2002-04; Dallas, 2004; Phoenix, 2004; Cleveland, 2004-present

Williams, Shammond — Atlanta, 1998-99; Seattle, 1999-2002; Boston, 2002-2003; Denver, 2003; New Orleans, 2004, Los Angles Lakers,

*Wolf, Joe — Los Angeles Clippers, 1987-90; Denver, 1990-92; Boston, 1992-93; Portland, 1992-93; Charlotte, 1994-96; Orlando, 1995-96; Milwaukee, 1996-97; Denver, 1997-98; Charlotte, 1998-99; Assistant Coach: Milwaukee, 2009-present

Wood, Al — Atlanta, 1981-82; San Diego, 1981-83; Seattle, 1983-86; Dallas, 1986-87

Worthy, James - Los Angeles Lakers, 1982-94

*Wright, Brandan — Golden State Warriors, 2007-present

Wuycik, Dennis — Carolina (ABA), 1972-74; St. Louis (ABA), 1974-75

Yonakor, Rich — San Antonio, 1981-82

Zwikker, Serge — Houston, 1997-98



Tar Heel NBA All-Stars (I-r): James Worthy, Michael Jordan and **Walter Davis**

CAROLINA IN THE NBA DRAFT (By round)

First Round

Lennie Rosenbluth, 1957 Pete Brennan, 1958 Lee Shaffer, 1960 Billy Cunningham, 1965 Robert McAdoo, 1972 Bobby Jones, 1974 Mitch Kupchak, 1976 Walter Davis, 1977 Tommy LaGarde, 1977 Phil Ford, 1978 Dudley Bradley, 1979 Mike O'Koren, 1980 Al Wood, 1981 James Worthy, 1982 Michael Jordan, 1984 Sam Perkins, 1984 Brad Daugherty, 1986 Kenny Smith, 1987 Joe Wolf, 1987 J.R. Reid, 1989 Rick Fox, 1991 Pete Chilcutt, 1991 Hubert Davis, 1992 George Lynch, 1993 Eric Montross, 1994 Jerry Stackhouse, 1995 Rasheed Wallace, 1995 Antawn Jamison, 1998 Vince Carter, 1998 Brendan Haywood, 2001 Joseph Forte, 2001 Marvin Williams, 2005 Raymond Felton, 2005 Sean May, 2005 Rashad McCants, 2005 Brandan Wright, 2007 Tyler Hansbrough, 2009 Ty Lawson, 2009 Wavne Ellington, 2009

Second Round

Joe Quigg, 1958 York Laresse, 1961 Doug Moe, 1961 (ABA) Bill Bunting, 1969 Dennis Wuycik, 1972 Jeff McInnis, 1996 Serge Zwikker, 1997 Shammond Williams, 1998 David Noel, 2006 Reyshawn Terry, 2007 Danny Green, 2009

Third Round Bill Chamberlain, 1972 Darrell Elston, 1974 John Kuester, 1977 John Virgil, 1980 Rich Yonaker, 1980

Jimmy Black, 1982

Fourth Round

Tommy Kearns, 1958 Bob Lewis, 1967 George Karl, 1973 Geff Crompton, 1978 Jeff Wolf, 1980 Warren Martin, 1986 Steve Hale, 1986 Dave Popson, 1987

Fifth Round

Larry Miller, 1968 Lee Dedmon, 1971 Donald Washington, 1975 Ed Stahl, 1975 Pete Budko, 1981 Jimmy Braddock, 1983

Sixth Round

Jim Hudock, 1962 Bruce Buckley, 1977 Dick Grubar, 1969 Mike Pepper, 1981 Chris Brust, 1982 Matt Doherty, 1984

Seventh Round

Doug Moe, 1960 (NBA) Larry Brown, 1963 Charlie Scott, 1970 Steve Previs, 1972 Dave Colescott, 1980 Jeb Barlow, 1982 Buzz Peterson, 1985 Curtis Hunter, 1987

Eighth Round

Tom Zaliagiris, 1978

Ninth Round

Cecil Exum, 1984

Tenth Round

Ken McComb. 1962 John O'Donnell, 1974

Eleventh Round

Dick Kepley, 1961 Donnie Walsh, 1962 Mark Mirken, 1967 Rusty Clark, 1969

Thirteenth Round

Bob Bennett, 1966

Eighteenth Round

Donn Johnston, 1973

School	Number of Players With NBA Rings	Total Number of NBA Rings
North Carolina	13	29
NC State	4	4
Virginia	3	4
Maryland	3	3
Clemson	2	5
Florida State	2	5
Wake Forest	2	6
Duke	2	2
Georgia Tech	1	4
Miami	1	1
Virginia Tech	1	1
Boston College	1	1







TAR HEELS IN THE HALL OF FAME



"Big Game" JAMES WORTHY — 1982 Final Four MVP, seven-time NBA All-Star and 1988 **NBA Finals MVP**

ROBERT McADOO NBA MVP in 1974-75



NAISMITH HALL OF FAME Larry Brown (coach) Ben Carnevale (coach) Billy Cunningham (player/coach) Michael Jordan (player) Robert McAdoo (player) Frank McGuire (coach) Dean Smith (coach)

Roy Williams (coach)

James Worthy (player)

TAR HEELS IN THE


"The Kangaroo

Kid" BILLY CUNNINGHAM


was voted one of the NBA's top 50 players of all-time.




BEN CARNEVALE led Carolina to the 1946 Final Four.



LARRY BROWN — the only head coach to win NCAA and NBA championships.









TEAM RECORDS: SEASON

MOST GAMES PLAYED

39 in 2007-08 (36-3)
38 in 1992-93 (34-4)
38 in 1997-98 (34-4)
38 in 2006-07 (31-8)
38 in 2008-09 (34-4)
37 in 1980-81 (29-8)
37 in 1988-89 (29-8)
37 in 2004-05 (33-4)

MOST WINS (30 or more)

36 in 2007-08 (36-3)	
34 in 1992-93 (34-4)	
34 in 1997-98 (34-4)	
34 in 2008-09 (34-4)	
33 in 2004-05 (33-4)	
32 in 1956-57 (32-0)	
32 in 1981-82 (32-2)	
32 in 1986-87 (32-4)	
31 in 2006-07 (31-7)	
30 in 1945-46 (30-5)	

MOST WINS WITHOUT A LOSS (1 Season)

32 in 1956-57

(Ties NCAA Record with Indiana, 1975-76)

MOST CONSECUTIVE WINS (20 or more)

37 (All 32 games in 1956-57 and first five games in
1957-58) (ACC Record)
34 (1923-25)
21 (1983-84)
21 (1985-86)
20 (1967-68)

MOST LOSSES

20 in 2001	-02 (8-20)	
16 in 2002	-03 (19-16)	
15 in 1950	-51 (12-15)	
15 in 1951	-52 (12-15)	
14 in 1999	-00 (22-14)	

MOST POINTS SCORED

3,454 in 2007-08	
3,413 in 2008-09	
3,331 in 1988-89	
3,285 in 1986-87	
3 272 in 1992-93	

HIGHEST SCORING AVERAGE PER GAME

INCIDED I COCKING AVENAGE I ER CAME
91.3 in 1986-87 (3,285 points in 36 games)
90.0 in 1988-89 (3,331 points in 37 games)
89.9 in 2008-09 (3,413 points in 38 games)
89.1 in 1971-72 (2,762 points in 31 games)
88.9 in 1968-69 (2,844 points in 32 games)
88.9 in 1969-70 (2.399 points in 27 games)

HIGHEST AVERAGE SCORING MARGIN

17.8 points in 2008-09 (89.8-72.0)
17.8 points in 1992-93 (86.1-68.3)
17.7 points in 1971-72 (89.1-71.4)
17.7 points in 2004-05 (88.0-70.3)
17.6 points in 1985-86 (86.6-69.0)

MOST POINTS ALLOWED

2,949 in 1988-89	
2,828 in 2007-08	
2,735 in 2008-09	
2,695 in 1986-87	
2,650 in 1989-90	

HIGHEST SCORING AVERAGE PER GAME ALLOWED

79.7 in 1988-89 (2,949 points in 37 games)	
78.9 in 2001-02 (2,208 points in 28 games)	
78.8 in 1969-70 (2,128 points in 27 games)	
78.0 in 1974-75 (2,417 points in 31 games)	
77.9 in 1989-90 (2,650 points in 34 games)	Ī

MOST FIELD GOALS MADE

MOST FIELD GOALS MADE	
1,250 in 2007-08	
1,238 in 1986-87	Ī
1,228 in 1988-89	Ī
1,219 in 1992-93	
1,205 in 2008-09	

MOST FIELD GOALS ATTEMPTED
2,564 in 2007-08
2,509 in 2008-09
2,407 in 1992-93
2,379 in 2006-07
2,328 in 1988-89

HIGHEST FIELD GOAL PERCENTAGE

55.9 in 1985-86 (1,197 of 2,140) (ACC Record)	
54.3 in 1983-84 (966 of 1,779)	
54.0 in 1984-85 (1,039 of 1,925)	
53.7 in 1976-77 (1,054 of 1,961)	
53.7 in 1986-87 (1,238 of 2,304)	

MOST EDEE THROWS MADE

817 in 1956-57	
739 in 2008-09	Ī
738 in 2007-08	
724 in 2004-05	
700 in 1971-72	Ī

MOST EDEE THROWS ATTEMPTED

MOST FREE THROWS ATTEMPTED
1,167 in 1956-57 (ACC Record)
1,108 in 1993-94
998 in 2004-05
983 in 2008-09
975 in 2007-08

HIGHEST FREE THROW PERCENTAGE

78.3 in 1983-84 (551 of 704)
76.1 in 1984-85 (569 of 748)
75.8 in 1959-60 (542 of 715)
75.7 in 2007-08 (738 of 975)
75.2 in 2008-09 (739 of 983)

MOST THREE-POINT FIELD GOALS MADE
290 in 2002-03
277 in 2004-05
266 in 1994-95
264 in 2008-09
235 in 1995-96

MOST THREE-POINT FIELD GOALS ATTEMPTED

		~	1	
822 in 2	2002-03			
687 in 2	2004-05			
682 in 2	2008-09			
648 in '	1994-95			
606 in 2	2001-02			


HIGHEST THREE-POINT FIELD GOAL

PERCENTAGE
43.7 in 1982-83 (132 of 302)
43.6 in 1986-87 (213 of 488)
43.0 in 1987-88 (169 of 393)
41.0 in 1994-95 (266 of 648)
40.3 in 2004-05 (277 of 687)

MO21 KE	зопир2
1,695 in 2007-08	
1,597 in 2008-09	
1,561 in 1992-93	
1,551 in 2006-07	
1,531 in 1993-94	

HIGHEST REBOUNDING AVERAGE PER GAME

49.9 in 1960-61 (1,148 rebounds in 23 games)
48.8 in 1963-64 (1,171 rebounds in 24 games)
48.1 in 1955-56 (1,106 rebounds in 23 games)
47.2 in 1967-68 (1,511 rebounds in 32 games)
47.0 in 1966-67 (1,505 rebounds in 32 games)



Danny Green and the Tar Heels scored the second-most points in UNC history in 2008-09.

MOST ASSISTS

855 in 1972-73 (ACC Record)
800 in 1985-86
788 in 1988-89
782 in 1986-87
706 in 2004-05

HIGHEST ASSIST AVERAGE PER GAME

25.9 in 1972-73 (855 assists in 33 games)
(ACC Record)
24.2 in 1973-74 (677 assists in 28 games)
23.5 in 1985-86 (800 assists in 34 games)
22.0 in 1971-72 (683 assists in 31 games)
21.7 in 1986-87 (782 assists in 36 games)

MOST BLOCKED SHOTS


WOST BLOCKED SHOTS
219 in 1993-94
196 in 2008-09
188 in 1997-98
184 in 2000-01
178 in 1999-2000

	MOSI SIEALS
362 in 2004-05	
357 in 1992-93	
356 in 1976-77	
325 in 2008-09	
319 in 1986-87	

MOST PERSONAL TOOLS
699 in 1974-75
684 in 1976-77
675 in 1972-73
673 in 1982-83
662 in 1986-87
662 in 2004-05



TEAM RECORDS: SINGLE-GA



Eric Montross and Carolina grabbed a school-record 32 offensive rebounds against Pittsburgh on Dec. 20, 1993.

211 at Tulane, Dec. 23, 1977 (108-211 vs. Iowa State, Dec. 1, 1990 (118-93) in Charlotte

FEWEST POINTS, BOTH TEAMS

24 vs. Elon, Jan. 11, 1915 (15-9) 25 at NC State, Feb. 18, 1926 (8-17) 29 vs. Davidson, Feb. 24, 1930 (19-

32 vs. Durham YMCA, Dec. 15, 1915

32 at NC State, Feb. 12, 1927 (19-13)

MOST FIELD GOALS MADE (50 OR MORE)

57 vs. Manhattan, Dec. 27, 1985 (57 of 78) in Miami, Fla.

56 vs. Dartmouth, Dec. 5, 1972 (56 of 93) in Greensboro

53 vs. VMI, Dec. 17, 1994 (53 of 80) 52 vs. Richmond, Dec. 8, 1965 (52

52 vs. Rice, Dec. 12, 1971 (52 of 76) 51 vs. Virginia, Feb. 6, 1968 (51 of 99)

51 vs. Howard, Nov. 29, 1975 (51 of

50 at East Tennessee State, Dec. 20, 1975 (50 of 78) **FEWEST FIELD GOALS MADE** (SINCE 1954)

50 at St. Thomas, Dec. 28, 1973 (50 of 70)

7 vs. Duke, March 4, 1966 (7 of 15) in Raleigh 10 at NC State, Dec. 28, 1957 (10 of 22) 12 at Georgia Tech, Feb. 11, 1980 (12 of 32) 15 vs. Duke, March 8, 2002 (15 of 29) in Charlotte 15 at South Carolina, Feb. 20, 1971 (15 of 41)

MOST FIELD GOAL ATTEMPTS

102 vs. Clemson, Dec. 4, 1954 (38 of 102) 99 vs. Virginia, Feb. 6, 1968 (51 of 99) 97 at South Carolina, Feb. 1, 1958 (44 of 97) 95 at Tulane, Feb. 14, 1976 (43 of 95) 94 vs. Georgia, Dec. 18, 1963 (41 of 94) 94 vs. Georgia Tech, Feb. 9, 1973 (46 of 94) in Char-

HIGHEST FIELD GOAL PERCENTAGE (.700 OR BETTER)

79.0 vs. Loyola Marymount, March 19, 1988 (49 of 62 attempts) in Salt Lake City, Utah 76.7 at Virginia, Jan. 7, 1978 (33 of 43)

75.4 vs. Old Dominion, Dec. 1, 1992 (43 of 57) 75.0 vs. Dartmouth, Dec. 21, 1983 (45 of 60)

75.0 vs. NC State, Jan. 18, 1987 (36 of 63) 73.6 vs. Wake Forest, Feb. 8 1986 (39 of 53)

73.5 vs. Wake Forest, Jan. 25, 1989 (36 of 49) in Greensboro

73.0 vs. Manhattan, Dec. 27, 1985 (57 of 78) in Miami 72.7 vs. East Tennessee State, Dec. 1, 1970 (40 of 55) 72.0 vs. Virginia, Jan. 8, 1977 (36 of 50)

71.4 at St. Thomas, Dec. 28, 1973 (50 of 70)

71.1 vs. NC State, Jan. 8, 2000 (27 of 38) 70.9 vs. Old Dominion, Nov. 23, 2007 (39 of 55) in Las

70.0 at Georgia Tech, Jan. 23, 1982 (28 of 40)

HIGHEST FIELD GOAL PERCENTAGE

IN A HALF 94.1 at Virginia, Jan. 7, 1978 (16 of 17, 2nd half)

(NCAA Record)

LOWEST FIELD GOAL PERCENTAGE (UNDER 30 PERCENT)

25.3 vs. Wake Forest, March 2, 1956 (19 of 75) in Raleigh 25.3 at Alabama, Jan. 4, 1955 (19 of 75)

25.7 at NC State, Dec. 31, 1955 (19 of 74) 28.2 vs. Houston, March 25, 1967 (24 of 85) in

29.0 vs. Maryland, Dec. 18, 1954 (18 of 62) 29.1 vs. Duke, Feb. 4, 1955 (16 of 55) 29.2 vs. Duke, March 11, 2001 (19 of 65) in Atlanta 29.5 at NC State, Feb. 22, 1964 (18 of 61) 29.6 at Florida, Dec. 21, 1964 (21 of 71) 29.7 at Duke, Feb. 28, 1958 (19 of 64)

MOST FREE THROWS MADE

43 at NC State, Jan. 15, 1957 (43 of 51 attempts) 43 vs. South Carolina, Dec. 5, 1959 (43 of 53) 41 vs. Clemson, Jan. 28, 1998 (41 of 59) 37 at NC State, Feb. 18, 1958 (37 of 46) 37 at NC State, Feb. 24, 1976 (37 of 46) 37 at Nevada, Dec. 30, 1987 (37 of 47) 37 vs. Louisville, Dec. 17, 1998 (37 of 54) 37 vs. Clemson, March 11, 2005 (37 of 47) in Washington, D.C.

MOST FREE THROW ATTEMPTS

59 at Clemson, Jan. 14, 1956 (33 of 59 attempts) 59 vs. Clemson, Jan. 28, 1998 (41 of 59) 54 at Duke, March 1, 1957 (36 of 54) 54 vs. Louisville, Dec. 17, 1998 (37 of 54) 53 vs. South Carolina, Dec. 5, 1959 (43 of 53) 51 at NC State, Jan. 15, 1957 (43 of 51) 51 at Clemson, Jan. 14, 1995 (34 of 51) 50 vs. Georgia Tech, Dec. 9, 1955 (26 of 50) in Charlotte 50 vs. Oregon State, Dec. 30, 1967 (34 of 50) in Portland, Ore. 50 vs. Maryland, Jan. 7, 1995 (30 of 50) 50 vs. Maryland, Feb. 15, 2004 (36 of 50)

FEWEST FREE THROWS MADE

2 vs. Clemson, March 2, 2004 (2 of 4) 2 at Wake Forest, Jan. 23, 1999 (2 of 6) 2 vs. Utah, March 28, 1998 (2 of 7) in San Antonio 2 vs. Duke, Jan. 17, 1990 (2 of 12) 2 vs. NC State, March 8, 1987 (2 of 4) in Landover

FEWEST FREE THROW ATTEMPTS

4 vs. George Mason, March 19, 2006 (4 of 4) in Dayton 4 vs. Clemson, March 2, 2004 (2 of 4) 4 vs. NC State, March 8, 1987 (2 of 4) in Landover 5 at Virginia, Feb. 3, 1982 (4 of 5) 5 at Maryland, Jan. 14, 1986 (5 of 5)

HIGHEST FREE THROW PERCENTAGE (95 PERCENT OR BETTER, **MINIMUM 10 ATTEMPTS)**

100.0 at Duke, March 5, 1994 (16 of 16) 100.0 at LSU, Feb. 10, 1985 (13 of 13) 100.0 at Georgia Tech, Jan. 29, 2000 (12 of 12) 100.0 vs. Wake Forest, Feb. 24, 1998 (12 of 12) 100.0 at Georgia Tech, March 10, 1985 (12 of 12) 100.0 vs. Maryland, Feb. 19, 1984 (12 of 12) 100.0 vs. Rutgers, Dec. 22, 1980 (11 of 11) in Charlotte 96.4 vs. Niagara, Dec. 30, 1978 (27 of 28) in Rochester 95.8 vs. NC State, March 11, 2007 (23 of 24) in Tampa

95.0 vs. Maryland, Feb. 10, 2001 (19 of 20) 95.0 vs. Florida State, Feb. 17, 1973 (19 of 20) in New

LOWEST FREE THROW PERCENTAGE

(MIN. 10 ATTEMPTS) 16.7 vs. Duke, Jan. 17, 1990 (2 of 12) 30.0 vs. South Florida, Dec. 3, 1979 (3 of 10) in St. Petersburg, Fla. 31.6 at Virginia, Feb. 24, 1964 (6 of 19) 36.4 at Virginia, Feb. 25, 2001 (4 of 11) 36.4 vs. Duke, Dec. 2, 1978 (4 of 11) in Greensboro 36.8 vs. NC State, Feb. 25, 2003 (7 of 19) 40.0 at Duke, March 2, 1986 (6 of 15) 42.1 at Michigan State, Nov. 29, 2000 (8 of 19) 42.9 vs. Virginia, Feb. 6, 1968 (6 of 14) 43.5 vs. Wake Forest, Feb. 19, 1997 (10 of 23)

MOST POINTS SCORED

129 vs. VMI, Dec. 17, 1994 (129-89) 129 vs. Manhattan, Dec. 27, 1985 (129-45) in Miami

128 vs. Dartmouth, Dec. 5, 1972 (128-86) in Greensboro

127 vs. Richmond, Dec. 8, 1965 (127-76) 127 vs. Rice, Dec. 2, 1971 (127-69)

MOST POINTS SCORED IN A HALF

77 vs. VMI, Dec. 17, 1994 (1st half: 77-42)

LARGEST HALFTIME LEAD

47 vs. Florida Atlantic, Dec. 19, 2006 (65-18)

LARGEST MARGIN OF VICTORY

84 vs. Manhattan, Dec. 27, 1985 (129-45) in Miami (ACC Record)

69 vs. Davidson, Feb. 7, 1945 (89-20) 68 vs. The Citadel, Feb. 18, 1991 (118-50)

68 vs. UNC Asheville, Nov. 30, 2008 (116-48)

65 vs. Florida Southern, Dec. 1, 1969 (112-47)

in Greensboro

MOST POINTS SCORED IN A LOSS

114 vs. Wake Forest, Dec. 20, 2003 (114-119, 3 OT) 97 vs. West Virginia, Dec. 31, 1965 (97-102) in Raleigh 97 vs. Iowa, Jan. 7, 1989 (97-98)

96 vs. Duke, Jan. 3, 1975 (96-99) in Greensboro 96 vs. Wake Forest, Nov. 27, 1976 (96-97),

96 at Florida State, Feb. 27, 1992 (96-110)

LARGEST MARGIN OF DEFEAT

43 at Lynchburg Elks, Feb. 20, 1915 (20-63) 42 at Kentucky, Jan. 9, 1950 (44-86) 40 vs. NC State, Feb. 19, 1949 (39-79) 40 at Maryland, Feb. 22, 2003 (56-96) 39 at NC State, Feb. 3, 1948 (42-81)

FEWEST POINTS SCORED

8 at NC State, Feb. 18, 1926 (8-17) 13 at Roanoke, Feb. 9, 1916 (13-45) 14 at Virginia Tech, Feb. 19, 1919 (14-37) 14 vs. Duke, Feb. 1, 1930 (14-36) 15 on several occasions

MOST POINTS, BOTH TEAMS

233 vs. Wake Forest, Dec. 20, 2003 (114-119, 3OT) 231 vs. Kentucky, Dec. 27, 1989 (121-110) in Louisville 220 vs. Loyola Marymount, March 19, 1988 (123-97) in Salt Lake City, Utah

219 at Tulane, Feb. 14, 1976 (113-106) 214 vs. Dartmouth, Dec. 5, 1972 (128-96) in Greens-

boro





MOST THREE-POINT FIELD GOALS MADE

17 vs. Florida State, Jan. 25, 1995 (17 of 25)

16 vs. North Carolina A & T, Dec. 27, 2001 (16 of 33) 16 at Maryland, Feb. 3, 2009 (16 of 25)

14 vs. Clemson, March 11, 1983 (14 of 24) in Atlanta

14 at NC State, Feb. 6, 1991 (14 of 25)

14 vs. VMI, Dec. 17, 1994 (14 of 28)

14 vs. Florida State, Feb. 24, 1996 (14 of 31)

14 at Georgia Tech, Feb. 2, 2002 (14 of 31)

14 at Virginia, Jan. 29, 2005 (14 of 23)

14 vs. UNC Asheville, Nov. 30, 2008 (14 of 27)

MOST THREE-POINT FIELD GOAL ATTEMPTS

35 vs. Davidson, Jan. 8, 2003 (13 of 35)

34 vs. Hampton, Nov. 16, 2001 (6 of 34)

34 vs. Wake Forest, Feb. 2, 2003 (10 of 34)

34 at Clemson, Feb. 15, 2003 (12 of 34) 33 vs. N.C. A & T, Dec. 27, 2001 (16 of 33)

HIGHEST THREE-POINT FIELD GOAL PERCENTAGE

88.9 vs. Stetson, Dec. 3, 1986 (8 of 9)

87.5 vs. Texas, Dec. 5, 1992 (7 of 8) in Charlotte

85.7 at Virginia, Jan. 14, 1987 (6 of 7) 83.3 vs. NC State, Jan. 5, 1994 (5 of 6)

75.0 at Georgia Tech, Mar. 10, 1989 (6 of 8)

75.0 at Florida State, Jan. 24, 1996 (6 of 8)

MOST REBOUNDS

78 vs. Furman, Dec. 4, 1956

72 vs. Clemson, Dec. 4, 1954 69 vs. Tulane, Dec. 9, 1966

68 at VMI, Dec. 15, 1996

68 vs. LSU, Jan. 3, 1956

68 vs. Georgia Tech, Dec. 9, 1955 in Charlotte

67 vs. Tulane, Dec. 10, 1964

65 vs. Maryland, Feb. 21, 1968

65 vs. Clemson, Feb. 16, 1968 in Charlotte

65 vs. Utah, Dec. 27, 1956 in Raleigh

MOST OFFENSIVE REBOUNDS (STATISTIC FIRST KEPT IN 1986-87)

32 at Pittsburgh, Dec. 20, 1993

28 vs. Boston College, Jan. 4, 2009

28 vs. LSU, Dec. 19, 1996 in Greensboro

26 vs. Missouri, March 17, 2000 in Birmingham, Ala

26 at VMI, Dec. 15, 1996

26 vs. Georgetown, Dec. 7, 1989 in

East Rutherford, N.J.

25 at Maryland, Feb. 21, 2009

25 vs. Akron, Dec. 14, 2003

25 vs. Duke, Feb. 3, 2000 25 vs. Connecticut, Dec. 6, 1990

MOST DEFENSIVE REBOUNDS (STATISTIC FIRST KEPT IN 1986-87)

47 vs. Loyola Marymount, March 19, 1988 in Salt Lake

City, Utah

42 vs. Oregon, Nov. 25, 2008 in Maui

42 vs. Navy, March 15, 1998 in Hartford, Conn.

42 at VMI, Dec. 15, 1996

41 vs. Virginia, Jan. 21, 1999

41 vs. Texas, Dec. 5, 1992 in Charlotte 40 at Ohio State, Nov. 28, 2007

40 vs. Miami, Dec. 4, 2000

40 vs. VMI, Feb. 22, 1996

39 vs. Radford, March 19, 2009 in Greensboro

39 vs. Gardner-Webb, Nov. 19, 2006

39 vs. Georgia Tech, Feb. 3, 2001

39 vs. Dartmouth, Dec. 16, 1995

MOST ASSISTS

41 vs. Manhattan, Dec. 27, 1985 in Miami, Fla.

(Tied NCAA Record)

41 vs. Rice, Dec. 2, 1971

40 at East Tennessee State, Dec. 20, 1975

40 vs. Dartmouth, Dec. 5, 1972 in Greensboro

39 vs. Howard, Nov. 29, 1975

38 vs. Oral Roberts, March 17, 1973 in New York

38 at Georgia Tech, Jan. 14, 1969

37 vs. VMI, Dec. 17, 1994

36 vs. Loyola Marymount, March 19, 1988 in

Salt Lake City, Utah

36 vs. Florida State, Feb. 16, 1974 in Greensboro

MOST TURNOVERS

34 at NC State, Feb. 15, 1966

29 vs. Miami, Dec. 4, 2000

29 vs. Temple, Feb. 21, 1988

28 vs. Kentucky, Dec. 10, 1990

28 vs. Connecticut, Dec. 6, 1990

28 vs. South Carolina, Nov. 30, 1990 in Charlotte

28 at Hawaii-Loa. Nov. 29, 1986

26 vs. Duke, March 12, 1989 in Atlanta, Ga.

26 vs. Loyola Marymount, March 19, 1988 in

Salt Lake City, Utah

26 at Duke, March 6, 1988

FEWEST TURNOVERS

2 vs. Fairfield, March 13, 1997 in Winston-Salem

3 vs. Virginia, March 7, 1982 in Greensboro

5 vs. Wake Forest, Jan. 30, 1994

5 vs. NC State, March 12, 1983

6 at NC State, Feb. 22, 2006

6 at Wake Forest, Jan. 28, 1995

6 vs. Hawaii, Dec. 1, 1993 6 at Georgia Tech, Feb. 28, 1991

6 vs. Maryland, Feb. 11, 1982

6 at Duke, Jan. 16, 1982

MOST BLOCKED SHOTS

18 vs. Stanford, Dec. 20, 1985 (ACC Record)

15 at Duke, March 8, 2008

14 vs. NC State, Jan. 5, 1994

14 vs. Virginia, Feb. 19, 1994

13 vs. Maryland, Jan. 9, 1991

MOST STEALS

23 at Tulane, Feb. 14, 1976

21 vs. The Citadel, Nov. 24, 1991

21 vs. Clemson, Jan. 5, 1977 in Greensboro 20 vs. UNC Asheville, Dec. 28, 2005

20 vs. Marshall, Jan. 2, 1994

20 vs. Manhattan, Dec. 27, 1985 in Miami, Fla.

20 vs. Dartmouth, Dec. 21, 1983

20 vs. Oregon State, Nov. 28, 1971 in Charlotte 19 vs. Cleveland State, Dec. 30, 2004

19 vs. Coastal Carolina, Dec. 30, 2003 19 vs. NC State, Feb. 6, 1993

MOST PERSONAL FOULS

38 vs. NC State, Jan. 19, 1954

36 vs. Texas A&M, March 9, 1980 in Denton, Teaxs

34 at Maryland, Feb. 17, 1971

33 vs. Maryland, March 8, 1958 in Raleigh

32 at Hawaii, Nov. 28, 1986

FEWEST PERSONAL FOULS

5 vs. Princeton, Dec. 22, 1996

6 vs. UNC Asheville, Dec. 28, 1995

6 vs. NC State, Jan. 4, 1974 in Greensboro

7 vs. Kent State, Jan. 2, 2008

7 at Virginia, Feb. 11, 1998 7 vs. Stetson, Dec. 3, 1987

7 vs. Manhattan, Dec. 27, 1985 in Miami, Fla.

MOST OVERTIMES

4 at Tulane, Feb. 14, 1976 (113-106) 3 vs. Michigan State, March 22, 1957 (74-70) in Kan-

3 vs. Kansas, March 23, 1957 (54-53) in Kansas City,

3 at Duke, March 2, 1968 (86-87) 3 vs. Tulane, Nov. 30, 1982 (70-68)

3 vs. Wake Forest, Dec. 20, 2003 (114-119)



Rasheed Wallace and UNC scored a school-record 129 points vs. VMI on December 17, 1994.



Jeff Lebo and his teammates dished out a **UNC-record 41 assists against Manhattan** on Dec. 27, 1985.











Lennie Rosenbluth (center) tallied five 40-point scoring games in his career.

or more)



Tyler Hansbrough is the leading scorer in Carolina and ACC history.

	SINGLE-GAN	/IE
	MOST POINTS SCORED (40
Date I.		

49	Bob Lewis vs. Florida State, Dec. 16, 1965
48	Billy Cunningham vs. Tulane, Dec. 10, 1964
47	Lennie Rosenbluth vs. Furman, Dec. 3, 1956
45	George Glamack vs. Clemson, Feb. 10, 1941
45	Lennie Rosenbluth at Clemson, Jan. 14, 1956
45	Lennie Rosenbluth vs. William & Mary, Feb. 7, 1956
45	Lennie Rosenbluth vs. Clemson, March 7, 1957, in Raleigh
43	Bob Lewis vs. Richmond, Dec. 8, 1965
43	Charles Scott vs. Wake Forest, Jan. 17, 1970
42	Shammond Williams at Georgia Tech, Feb. 8, 1998
41	Charles Scott vs. Virginia, March 5, 1970, in Charlotte
41	Kenny Smith at Clemson, Jan. 28, 1987
40	Lennie Rosenbluth at Duke, March 1, 1957
40	Billy Cunningham vs. Maryland, Jan. 13, 1964
40	Charles Scott vs. Duke, March 8, 1969, in Charlotte
40	Tyler Hansbrough vs. Georgia Tech, Feb. 15, 2006

MOST 40-POINT GAMES, CAREER

5	Lennie Rosenbluth
3	Charles Scott
2	Billy Cunningham
2	Bobby Lewis
1	George Glamack, Kenny Smith, Shammond Williams and Tyler Hansbough

MOST CONSECUTIVE 40-POINT GAMES

Lennie Rosenbluth (40 at Duke, March 1, 1957; 45 vs. Clemson, March 7, 1957 in Raleigh)

MOST CONSECUTIVE 30-POINT GAMES

5	Bobby Lewis (34 vs. William and Mary, Dec. 4, 1965; 30 at Onio State,
	Dec. 6, 1965; 43 vs. Richmond, Dec. 8, 1965; 33 at Vanderbilt, Dec. 11,
	1965; 49 vs. Florida State, Dec. 16, 1965)
4	Charles Scott, 1969-70
2	Lennie Rosenbluth, 1956-57 (twice)
	Lennie Rosenbluth, 1956-57
2	York Larese in 1960-61
2	Billy Cunningham in 1964-65 (twice)
	Bob Lewis, 1965-66 (twice)
2	Larry Miller, 1966-67 (twice)
2	Charles Scott, 1969-70
2 2 2	Dennis Wuycik, 1970-71
2	Phil Ford, 1977-78
2	Brad Daugherty, 1985-86
2	Hubert Davis, 1991-92
2	Antawn Jamison, 1997-98

TWO TAR HEELS SCORING 30 POINTS IN SAME GAME

Jan.	11,	1955 vs.	Virginia (Lennie Rosenbluth 32, Tony Radovich 30)	
Dec.	14,	1964 vs.	Vanderbilt in Greensboro (Bob Lewis 31, Billy Cunningham 30)	

Jan. 16, 1965 at Virginia (Bob Lewis 35, Billy Cunningham 33)

Feb. 9, 1965 vs. Wake Forest (Billy Cunningham 35, Bob Lewis 35)

Jec.	6,	1965	at	Ohio	State	(Larry	Miller	33,	Bob	Lewis 30)
)ec	8	1965 \	V S	Rich	mond	(Roh	Lewis	43	Larry	Miller 32	7)

Feb. 8, 1998 at Georgia Tech (Shammond Williams 42, Antawn Jamison 31)

MOST 20-POINT GAMES, CAREER

78	Tyler Hansbrough, 2005-09 (ACC record)
63	Lennie Rosenbluth, 1954-57
60	Larry Miller, 1965-68
57	Phil Ford, 1974-78
50	Billy Cunningham, 1962-65
50	Charles Scott, 1967-70

MOST CONSECUTIVE 20 DOINT GAMES

	MOST CONSECUTIVE 20-FORM CAMES
20	Lennie Rosenbluth in 1956-57
13	Lennie Rosenbluth in 1955-56
13	Charles Scott in 1969-70
12	Bobby Lewis in 1965-66
10	Larry Miller in 1966-67

MOST POINTS SCORED — ACC REGULAR-SEASON GAME

45 Lennie Rosenbluth at Clemson, Jan. 14, 1956

MOST POINTS SCORED — ACC TOURNAMENT GAME

Lennie Rosenbluth vs. Clemson, quarterfinal, March 7, 1957, in 45 Raleigh (ACC Record)

${f MOST}$ POINTS SCORED — ACC CHAMPIONSHIP GAME

40 Charles Scott vs. Duke, March 8, 1969, in Charlotte (ACC Record)

MOST POINTS SCORED — NCAA TOURNAMENT 39 Lennie Rosenbluth vs. Canisius, March 15, 1957, East Regional semifinal in Philadelphia

39 Al Wood vs. Virginia, March 28, 1981, NCAA semifinal in Philadelphia

MOST POINTS SCORED — NCAA CHAMPIONSHIP GAME

28 James Worthy vs. Georgetown, March 29, 1982, in New Orleans

MOST POINTS SCORED — SMITH CENTER GAME

40 Tyler Hansbrough vs. Georgia Tech, Feb. 15, 2006

MOST POINTS SCORED — BY A FRESHMAN Tyler Hansbrough vs. Georgia Tech, Feb. 15, 2006

40	Tyler Hansbrough vs. Georgia Tech, Feb. 15, 2006
31	Walter Davis vs. Duke, March 2, 1974
31	Mike O'Koren vs. UNLV, March 26, 1977, NCAA Final Four in Atlanta
31	J.R. Reid vs. NC State, Jan. 18, 1987
31	J.R. Reid vs. Notre Dame, NCAA East Regional semifinal in East
	Putherford N I

Antawn Jamison at Maryland, Jan. 6, 1996



602 600 600





York Larese averaged 23.1 points during the 1960-61 season.

Joseph Forte scored 1,290 career points, more than any two-year player in Carolina history. $\,$

	SEASO	ON
	MOST POINTS SCORED – S	EASON (600 or more)
895	Lennie Rosenbluth, 1956-57	· ·
882	Tyler Hansbrough, 2007-08	
822	Antawn Jamison, 1997-98	- CAN
740	Bob Lewis, 1965-66	
731	Charles Scott, 1969-70	66
721	Michael Jordan, 1982-83	
717	Larry Miller, 1967-68	10.70
714	Charles Scott, 1968-69	88
707	Hubert Davis, 1991-92	AL LA
704	Tyler Hansbrough, 2008-09	
700	Larry Miller, 1966-67	
699	Tyler Hansbrough, 2006-07	
690	Joseph Forte, 2000-01	
687	Brad Daugherty, 1985-86	
669	Al Wood, 1980-81	
668	Antawn Jamison, 1996-97	
652	Jerry Stackhouse, 1994-95	
647	Sean May, 2004-05	
647	Wayne Ellington, 2007-08	1 18-31
637	Shammond Williams, 1997-98	
625	Phil Ford, 1977-78	3.8
623	Brad Daugherty, 1984-85	Bob Lewis, 1964-67
623	Billy Cunningham, 1963-64	Billy Cunningham, 1962-65
617	Phil Ford, 1976-77	Diny Cullingham, 1902-05
614	Lennie Rosenbluth, 1955-56	
609	Billy Cunningham, 1964-65	
607	Michael Jordan, 1983-84	
604	Robert McAdoo, 1971-72	
000	14/ FILL - 1 - 0000 00	

Wayne Ellington, 2008-09 Joseph Forte, 1999-00 Eric Montross, 1992-93

HIGHEST SCORING AVERAGE

(20.0 points or more per game)

28.0	Lennie Rosenbluth, 1956-57
27.4	Bob Lewis, 1965-66
27.1	Charles Scott, 1969-70
26.7	Lennie Rosenbluth, 1955-56
26.0	Billy Cunningham, 1963-64
25.5	Lennie Rosenbluth, 1954-55
25.4	Billy Cunningham, 1964-65
23.1	York Larese, 1960-61
22.7	Billy Cunningham, 1962-63
22.6	Tyler Hansbrough, 2007-08
22.4	Larry Miller, 1967-68
22.3	Charles Scott, 1968-69
22.2	Antawn Jamison, 1997-98
21.9	Larry Miller, 1966-67
21.4	Hubert Davis, 1991-92
21.3	Pete Brennan, 1957-58
21.0	Bob Lewis, 1964-65
20.9	Joseph Forte, 2000-01
20.9	Larry Miller, 1965-66
20.8	Phil Ford, 1977-78

20.7	Tyler Hansbrough, 2008-09	
20.4	Doug Moe, 1960-61	
20.2	Brad Daugherty, 1985-86	
20.0	Michael Jordan, 1982-83	
20.0	Rashad McCants, 2003-04	

	MOST POINTS IN A SEASON (by class)
Senior	895 by Lennie Rosenbluth, 1956-57
Junior	882 by Tyler Hansbrough, 2007-08
Sophomore	721 by Michael Jordan, 1982-83
Freshman	600 by Joseph Forte, 1999-00

HIGHEST SCORING AVERAGE IN A SEASON (by class)

Senior	28.0 by Lennie Rosenbluth, 1956-57
Junior	27.4 by Bob Lewis, 1965-66
Sophomore	25.5 by Lennie Rosenbluth, 1954-55
Freshman	18.9 by Tyler Hansbrough, 2005-06

MOST POINTS BY TWO PLAYERS (same season)

1,529	Tyler Hansbrough (882) and Wayne Ellington (647), 2007-08	
1,459	Antawn Jamison (822) and Shammond Williams (637), 1997-98	
1,414	Antawn Jamison (822) and Vince Carter (592), 1997-98	
1,366	Lennie Rosenbluth (895) and Pete Brennan (471), 1956-57	
1,314	Michael Jordan (721) and Sam Perkins (593), 1982-83	

MOST POINTS BY THREE PLAYERS (same season)

2,001	Allawii Jailisoli (022), Shammond Williams (037) and Vilice		
	Carter (592), 1997-98		
1,976	Tyler Hansbrough (882), Wayne Ellington (647) and Danny Green		
	(447), 2007-08		
1,887	Tyler Hansbrough (704), Wayne Ellington (602), Ty Lawson (581),		
	2008-09		
1,777	Lennie Rosenbluth (895), Pete Brennan (471) and Tommy Kearns		
	(411), 1956-57		
1,768	Larry Miller (717), Charles Scott (562) and Rusty Clark (489), 1967-68		


HIGHEST SCORING AVERAGE BY TWO PLAYERS (same season)

48.3	Bob Lewis (27.4) and Larry Miller (20.9), 1965-66	
46.4	Billy Cunningham (25.4) and Bob Lewis (21.0), 1964-65	
43.5	York Larese (23.1) and Doug Moe (20.4), 1960-61	
42.7	Lennie Rosenbluth (28.0) and Pete Brennan (14.7), 1956-57	
41.1	Charles Scott (27.1) and Dennis Wuycik (14.0), 1969-70	

HIGHEST SCORING AVERAGE BY THREE PLAYERS (same season)

58.1	Bob Lewis (27.4), Larry Miller (20.9) and Tom Gauntlett (9.8), 1965-66		
55.8	Larry Miller (22.4), Charles Scott (17.6) and Rusty Clark (15.8), 1967-68		
55.5	Lennie Rosenbluth (28.0), Pete Brennan (14.7) and Tommy		
	Kearns (12.8), 1956-57		
55.1	Billy Cunningham (25.4), Bob Lewis (21.0) and Ray Respess (8.7),		
	1964-65		
55.1	York Larese (23.1), Doug Moe (20.4) and Jim Hudock (11.6), 1960-61		






Two-time ACC Player of the Year Larry Miller scored 1,982 career points, seventh-most in Carolina history.

1988-89	SIX PLAYERS IN DOUBLE FIGURES (same season) J.R. Reid (15.9), Kevin Madden (14.6), Steve Bucknall (13.1), Jeff Lebo (12.2), Rick Fox (11.5) and Scott Williams (11.4)
	FIVE PLAYERS IN DOUBLE FIGURES (same season)
2008-09	Tyler Hansbrough (20.7), Ty Lawson (16.6), Wayne Ellington
	(15.8), Danny Green (13.1) and Deon Thompson (10.6)
2004-05	Sean May (17.5), Rashad McCants (16.0), Jawad Williams
	(13.1), Raymond Felton (12.9) and Marvin Williams (11.3)
1994-95	Jerry Stackhouse (19.2), Rasheed Wallace (16.6), Donald
	Williams (15.5), Jeff McInnis (12.4) and Dante Calabria (10.5)
1986-87	Kenny Smith (16.9), Joe Wolf (15.2), J.R. Reid (14.7), Jeff Lebo
	(13.5) and Dave Popson (10.0)
1971-72	Robert McAdoo (19.5), Dennis Wuycik (18.0), George Karl
	(11.0), Bill Chamberlain (10.9) and Bobby Jones (10.2)
1958-59	York Larese (15.1), Lee Shaffer (13.2), Doug Moe (12.6),
	Harvey Salz (11.9) and Dick Kepley (10.6)

CAREER

MOST BOINTS SCORED	(4 000 mainta au mana)
MOST POINTS SCORED	(1.000 points or more)

Rk.	Name (Years Played)	Total Points
1.	Tyler Hansbrough (2005-09)	2,872
2.	Phil Ford (1974-78)	2,072
3.	Sam Perkins (1980-84)	2,290
4.	Lennie Rosenbluth (1954-57)	2,143
5.	Al Wood (1977-81)	2,043
6.	Charles Scott (1967-70)	2,013
7.	Larry Miller (1965-68)	1,982
8.	Antawn Jamison (1995-98)	1,962
9.	Brad Daugherty (1982-86)	1,912
10.	Walter Davis (1973-77)	1,863
11.	Bob Lewis (1964-67)	1,836
12.	Michael Jordan (1981-84)	1,788
13.	Mike O'Koren (1976-80)	1,765
14.	George Lynch (1989-93)	1,747
15.	Rashad McCants (2002-05)	1,721
16.	Billy Cunningham (1962-65)	1,721
17.	Rick Fox (1987-91)	1,703
18.	Wayne Ellington (2006-09)	1,694
19.	Kenny Smith (1983-87)	1,636
20.	Eric Montross (1990-94)	1,627
21.	Jawad Williams (2001-05)	1,626
22.	Hubert Davis (1988-92)	1,615
23.	Mitch Kupchak (1972-76)	1,611
24.	Jeff Lebo (1985-89)	1,567
25.	J.R. Reid (1986-89)	1,552
26.	Scott Williams (1986-90)	1,508
27.	Donald Williams (1991-95)	1,492
28.	Dennis Wuycik (1969-72)	1,469
29.	Jason Capel (1998-2002)	1,447
30.	Shammond Williams (1994-98)	1,445
31.	Brendan Haywood (1997-2001)	1,445
32.	Kris Lang (1998-2002)	1,392
33.	Ty Lawson (2006-09)	1,392
34.	Danny Green (2005-09)	1,368
UT.	Daility Green (2000-03)	1,300



Mitch Kupchak averaged a double-double in each of his last two collegiate seasons and now is GM of the Los Angeles Lakers.

35.	Rusty Clark (1966-69)	1,339
36.	Pete Brennan (1955-58)	1,332
37.	Al Lifson (1952-55)	1,322
38.	Kevin Madden (1985-90)	1,296
39.	George Karl (1970-73)	1,293
40.	Joseph Forte (1999-01)	1,290
41.	York Larese (1958-61)	1,287
42.	Vince Carter (1995-98)	1,267
43.	Bobby Jones (1971-74)	1,264
44.	Ed Cota (1996-2000)	1,261
45.	Raymond Felton (2002-05)	1,260
46.	Ademola Okulaja (1995-99)	1,254
47.	Joe Wolf (1983-87)	1,231
48.	James Worthy (1979-82)	1,219
49.	Sean May (2002-05)	1,213
50.	Jerry Vayda (1952-56)	1,187
51.	Matt Doherty (1980-84)	1,165
52.	Pete Chilcutt (1987-91)	1,150
53.	Jeff McInnis (1993-96)	1,128
54.	Brian Reese (1990-94)	1,113
55.	Dante Calabria (1992-96)	1,098
56.	Jerry Stackhouse (1993-95)	1,080
57.	Bill Bunting (1966-69)	1,069
58.	Lee Shaffer (1957-60)	1,053
59.	Lee Dedmon (1968-71)	1,019
60.	John "Hook" Dillon (1944-48)	1,021
61.	Vince Grimaldi (1950-53)	1,018
62.	Tommy LaGarde (1973-77)	1,007

${\bf MOST\ POINTS\ SCORED-NCAA\ TOURNAMENT\ CAREER}$

325 Tyler Hansbrough, 2005-09 (17 games)

MOST POINTS SCORED BY YEARS PLAYED

Four-year career:	2,872 by Tyler Hansbrough, 2005-09
Three-year career:	2,045 by Lennie Rosenbluth, 1954-57
Two-year career:	1,290 by Joseph Forte, 1999-2001

HIGHEST SCORING AVERAGE

26.9	Lennie Rosenbluth, 1954-57
24.8	Billy Cunningham, 1962-65
22.1	Bobby Lewis, 1964-67
22.1	Charles Scott, 1967-70
21.8	Larry Miller 1965-68

MISCELLANEOUS

MOST GAMES SCORING IN DOUBLE FIGURES (in a season)


39	Tyler Hansbrough, 2007-08	
36	Eric Montross, 1992-93	
36	Antawn Jamison, 1997-98	

MOST GAMES SCORING IN DOUBLE FIGURES (in a career)

ı	133	Tyler Hansbrough, 2005-09
ı	118	Sam Perkins, 1980-84
ı	112	Phil Ford, 1974-78
Į	104	Al Wood, 1977-81







POINT GUARD GREATS — Raymond Felton (left) and Phil Ford totaled 26 double-doubles (points & assists) between them.

100 Mike O'Koren, 1976-80

MOST CONSECUTIVE GAMES SCORING IN DOUBLE FIGURES

64	Larry Miller (all 32 games in both 1966-67 and 1967-68)		
Tyler Hansbrough (last game in 2006-07, all 39 games in 2007-08			
	and his first 15 games in 2008-09)		
52	52 Charles Scott (last 10 games in 1967-68, all 32 games in 1968-69		
	and first 10 games in 1969-70)		
43	Al Wood		
40	Bob Lewis		
40	Billy Cunningham		

MOST POINTS IN A SEASON BY A FRESHMAN

600	Joseph Forte, 1999-2000
594	Rashad McCants, 2002-03
587	Tyler Hansbrough, 2005-06
550	Sam Perkins, 1980-81
545	Brandan Wright, 2006-07

HIGHEST SCORING AVERAGE AS A FRESHMAN

	HIGHEST SCOKING AVERAGE AS A FRESHMAN
18.9	Tyler Hansbrough, 2005-06
17.0	Rashad McCants, 2002-03
16.7	Joseph Forte, 1999-2000
16.4	Phil Ford, 1974-75
15.1	Antawn Jamison, 1995-96

MOST POINTS IN FIRST GAME AS A FRESHMAN

28 Rashad McCants vs. Penn State in Preseason NIT, Nov. 18, 2002, in Chapel Hill

MOST DOUBLE-FIGURE SCORING GAMES TO START A FRESHMAN SEASON

20 Rashad McCants, 2002-03

DOUBLE-DOUBLES

	MOST DOUBLE-DOUBLES, POINTS & REBOUNDS, CAREER
60	Billy Cunningham, 1962-65
51	Antawn Jamison, 1995-98
47	Tyler Hansbrough, 2005-09
47	Sam Perkins, 1980-84
11	Mitch Kunchak 1972-76

MOST DOUBLE-DOUBLES, POINTS & REBOUNDS, SEASON

22	Billy Cunningham, 1963-64	
21	Antawn Jamison, 1997-98	
20	Doug Moe, 1960-61	
20	Billy Cunningham, 1962-63	
20	Mitch Kupchak, 1974-75	

MOST CONSECUTIVE DOUBLE-DOUBLES,

	PUINTS & REBUUNDS
40	Billy Cunningham, last 20 games in 1962-63 and first 20 games in 1963-64
11	Doug Moe, last two games in 1959-60, first nine games in 1960-61
11	Doug Moe, 1960-61
10	Billy Cunningham, 1964-65
8	Mitch Kunchak 1975-76



Sean May averaged a double-double for his career and led Carolina to the 2005 NCAA championship.

8 Sean May, 2004-05

MOST DOUBLE-DOUBLES, POINTS & ASSISTS, CAREER

15	Phil Ford, 1974-78	
13	Ed Cota, 1996-2000	
11	Raymond Felton, 2002-05	
8	Kenny Smith, 1983-87	
6	Jeff McInnis, 1993-96	

MOST DOUBLE-DOUBLES, POINTS & ASSISTS, SEASON

9	Phil Ford, 1975-76
5	Raymond Feton, 2004-05
4	Raymond Felton, 2002-03
4	Ed Cota, 1999-2000
4	Jeff McInnis, 1995-96
4	Kenny Smith, 1986-87
4	Phil Ford. 1976-77

MOST CONSECUTIVE DOUBLE-DOUBLES, POINTS & ASSISTS


2	Phil Ford (three times, all in 1975-76)
2	Raymond Felton (three times)
2	Steve Bucknall, 1988-89
2	Jeff McInnis, 1995-96
2	Ed Cota, 1996-97

AVERAGED A DOUBLE-DOUBLE (in the same season)

AVERAGED A DOG	DLL-DOODLL (iii tile saille seasoil)
Tyler Hansbrough	22.6 points & 10.2 rebounds, 2007-08
Sean May	17.5 points & 10.7 rebounds, 2004-05
Antawn Jamison	22.2 points & 10.5 rebounds, 1997-98
Mitch Kupchak	17.6 points & 11.3 rebounds, 1975-76
Mitch Kupchak	18.5 points & 10.8 rebounds, 1974-75
Bobby Jones	15.0 points & 10.5 rebounds, 1972-73
Robert McAdoo	19.5 points & 10.1 rebounds, 1971-72
Rusty Clark	15.8 points & 11.0 rebounds, 1967-68
Rusty Clark	13.9 points & 10.3 rebounds, 1966-67
Larry Miller	20.9 points & 10.3 rebounds, 1965-66
Billy Cunningham	25.4 points & 14.3 rebounds, 1964-65
Billy Cunningham	26.0 points & 15.8 rebounds, 1963-64
Billy Cunningham	22.7 points & 16.1 rebounds, 1962-63
Jim Hudock	14.9 points & 10.1 rebounds, 1961-62
Doug Moe	20.4 points & 14.0 rebounds, 1960-61
Lee Shaffer	18.2 points & 11.2 rebounds, 1959-60
Doug Moe	16.8 points & 11.3 rebounds, 1959-60
Pete Brennan	21.3 points & 11.7 rebounds, 1957-58
Pete Brennan	14.7 points & 10.4 rebounds, 1956-57
Lennie Rosenbluth	26.7 points & 11.5 rebounds, 1955-56
Lennie Rosenbluth	25.5 points & 11.7 rebounds, 1954-55

AVERAGED A DOUBLE-DOUBLE (in a career)

Sean May	15.8 points & 10.0 rebounds, 2002-05
Robert McAdoo	19.5 points & 10.1 rebounds, 1971-72
Rusty Clark	14.7 points & 10.2 rebounds, 1966-69
Billy Cunningham	24.8 points & 15.4 rebounds, 1962-65
Doug Moe	16.5 points & 10.6 rebounds, 1958-61
Pete Brennan	16.4 points & 10.5 rebounds, 1955-58
Lennie Rosenbluth	26.9 points & 10.4 rebounds, 1954-57





FIELD GOAL RECORDS

FIELD GOALS MADE

MOST FIELD GOALS MADE — GAME

- 21 Billy Cunningham vs. Tulane, Dec. 10, 1964
- 20 Lennie Rosenbluth vs. Furman, Dec. 4, 1956

MOST FIELD GOALS MADE — ACC TOURNAMENT

19 Lennie Rosenbluth vs. Clemson, quarterfinal, March 7, 1957, in Raleigh (ACC Record)

MOST FIELD GOALS MADE — NCAA TOURNAMENT

16 Charles Scott vs. Drake, NCAA 3rd place, March 22, 1969, in Louisville, Ky.

MOST FIELD GOALS MADE — SMITH CENTER GAME

16 Antawn Jamison vs. Maryland, Feb. 14, 1998

MOST FIELD GOALS MADE — SEASON

316	Antawn Jamison, 1997-98
305	Lennie Rosenbluth, 1956-57
290	Charles Scott, 1968-69
289	Tyler Hansbrough, 2007-08
284	Brad Daugherty, 1985-86
282	Michael Jordan, 1982-83
281	Charles Scott, 1969-70
278	Larry Miller, 1966-67
274	Al Wood, 1980-81
270	Antawn Jamison, 1996-97

MOST FIELD GOALS MADE — CAREER

939	Tyler Hansbrough, 2005-09
865	Phil Ford, 1974-78
825	Al Wood, 1977-81
805	Charles Scott, 1967-70
787	Antawn Jamison, 1995-98
786	Sam Perkins, 1980-84
765	Larry Miller, 1965-68
760	Brad Daugherty, 1982-86
754	Walter Davis, 1973-77
721	Lennie Rosenbluth, 1954-57

MOST CONSECUTIVE FIELD GOALS MADE

16 Brad Daugherty (first 16 attempts in 1985–86 vs. UCLA and Iona)

MOST CONSECUTIVE FIELD GOALS MADE — GAME


Brad Daugherty vs. UCLA, Nov. 24, 1985Scott Williams vs. Virginia, Jan. 13, 1990

FIELD GOALS ATTEMPTED

MOST FIELD GOALS ATTEMPTED — SEASON

631	Lennie Rosenbluth, 1956-57
611	Charles Scott, 1969-70
577	Charles Scott, 1968-69
558	Joseph Forte, 2000-01
553	Larry Miller, 1966-67
546	Antawn Jamison, 1997-98
545	Larry Miller, 1967-68
535	Tyler Hansbrough, 2007-08
527	Michael Jordan, 1982-83
526	Billy Cunningham, 1963-64

	MOST FIELD GOALS ATTEMPTED — CAREER
1,752	Tyler Hansbrough, 2005-09
1,678	Charles Scott, 1967-70
1,640	Phil Ford, 1974-78
1,571	Lennie Rosenbluth, 1954-57
1,498	Larry Miller, 1965-68
1,474	Al Wood, 1977-81
1,420	Walter Davis, 1973-77
1,387	Billy Cunningham, 1962-65
1,369	George Lynch, 1989-93
1,364	Antawn Jamison, 1995-98
1,364	Sam Perkins, 1980-84



National Player of the Year Antawn Jamison made a UNC-record 316 field goals in 1997-98, leading Carolina to the Final Four.

FIELD GOAL PERCENTAGE

HIGHEST FIELD GOAL PERCENTAGE — GAME (min. 10 made)

HIGHEST FIELD GOAL PERCENTAGE — SEASON

ı	09.7	Brendan Haywood, 1999-2000 (191 of 274)
ı	66.8	Bobby Jones, 1971-72 (127 of 190)
ı	65.4	Rasheed Wallace, 1994-95 (238 of 364)
ı	64.8	Brad Daugherty, 1985-86 (284 of 438)
ı	64.8	Brendan Haywood, 1998-99 (160 of 247)
ı	64.6	Brandan Wright, 2006-07 (228 of 353)
ı	64.3	Mike O'Koren, 1977-78 (173 of 269)
	62.6	Sam Perkins, 1980-81 (199 of 318)
ı	62.5	Brad Daugherty, 1984-85 (238 of 381)
ı	62.4	Antawn Jamison, 1995-96 (201 of 322)
ı	61.5	Fric Montross 1992-93 (222 of 361)

HIGHEST FIELD GOAL PERCENTAGE — CAREER (min. 100 made and two seasons played)

	(min. 100 made and	two s	easons	s piayeu)	
Rk.	Name (Years Played)	Made	Att.	Pct.	
1.	Brendan Haywood (1997-01)	541	849	63.7	(ACC record)
2.	Rasheed Wallace (1993-95)	377	594	63.5	
3.	Brad Daugherty (1982-86)	760	1,226	62.0	
4.	Bobby Jones (1971-74)	522	859	60.8	
5.	J.R. Reid (1986-89)	584	972	60.1	
6.	Warren Martin (1981-86)	256	431	59.4	
7.	Dennis Wuycik (1969-72)	519	880	59.0	
8.	Mitch Kupchak (1972-76)	651	1,110	58.9	
9.	Eric Montross (1990-94)	626	1,070	58.5	
10.	Tommy LaGarde (1973-77)	367	630	58.3	
11.	Kevin Madden (1985-90)	519	893	58.1	
12.	Antawn Jamison (1995-98)	787	1,364	57.7	
13.	Sam Perkins (1980-84)	786	1,364	57.6	
14.	Mike O'Koren (1976-80)	643	1,124	57.2	
15.	Dave Chadwick (1968-71)	179	315	56.8	
16.	Curtis Hunter (1982-87)	201	357	56.3	
17.	Al Wood (1977-81)	825	1,474	56.0	
18.	John Virgil (1976-80)	233	419	55.6	
19.	Scott Williams (1986-90)	595	1,080	55.1	
20.	Joe Wolf (1983-87)	511	928	55.1	
21.	Vince Carter (1995-98)	481	880	54.7	
22.	Charlie Shaffer (1961-64)	221	406	54.4	
23.	James Worthy (1979-82)	485	896	54.1	
24.	Bill Chamberlain (1969-72)	389	720	54.0	
25.	Michael Jordan (1981-84)	720	1333	54.0	



6



EE-POINT FIELD GOAL RECORDS

THREE-POINT FIELD GOALS MADE

	MOST THREE-POINTERS — GAME
8	Hubert Davis at Florida State, Feb. 27, 1992
8	Dante Calabria vs. Florida State, Jan. 25, 1995
8	Jeff McInnis at Clemson, Feb. 14, 1996
8	Shammond Williams at Georgia Tech, Feb. 8, 1998 (2OT)
8	Raymond Felton at NC State, Jan. 26, 2003
8	Rashad McCants vs. Clemson, March 2, 2004
7	Jeff Lebo at Richmond, Nov. 28, 1987
7	Hubert Davis vs. Florida State, Dec. 15, 1991
7	Wayne Ellington vs. Miami, Jan. 17, 2009
7	Wayne Ellington vs. Maryland, Feb. 3, 2009

MOST THREE-POINTERS — HALF

7	Wayne Ellington vs. Miami, Jan. 17, 2009 (2nd half)
6	Hubert Davis at Florida State, Feb. 27, 1992 (2nd half)
6	Danny Green vs. UNC Asheville, Nov. 30, 2008 (2nd half)

MOST THREE-POINTERS - ACC REGULAR SEASON GAME

	MOOT TIME TO THE ACCURATE CLASSIC CAME
8	Hubert Davis at Florida State, Feb. 27, 1992
8	Dante Calabria vs. Florida State, Jan. 25, 1995
8	Jeff McInnis at Clemson, Feb. 14, 1996
8	Shammond Williams at Georgia Tech, Feb. 8, 1998 (2OT)
8	Raymond Felton at NC State, Jan. 26, 2003
8	Rashad McCants vs. Clemson, March 2, 2004

MOST THREE-POINTERS — ACC TOURNAMENT GAME

Jason Capel vs. Clemson, quarterfinal, March 9, 2001, in Atlanta

MOST THREE-POINTERS — NCAA TOURNAMENT GAME

Shammond Williams vs. UNC Charlotte, East Regional 2nd round, March 6 14, 1998, in Hartford, Conn.

MOST THREE-POINTERS — NCAA CHAMPIONSHIP GAME

Donald Williams vs. Michigan, April 5, 1993, in New Orleans

MOST THREE-POINTERS — SMITH CENTER GAME

8	Dante Calabria vs. Florida State, Jan. 25, 1995
8	Rashad McCants vs. Clemson, March 2, 2004

MOST CONSECUTIVE GAMES WITH A THREE-POINTER MADE

34	Rashad McCants (last 19 games in 2003-04 and first 15 in 2004-05)
34	Shammond Williams (last 27 games in 1996-97 and first seven in
	1997-98)
34	Hubert Davis (last 21 games in 1990-91 and first 13 in 1991-92)
28	Kenny Smith (first 28 games in 1986-87)

MOST CONSECUTIVE THREE-POINTERS MADE

12 Raymond Felton, 2004-05 (ACC Record)

MOST THREE-POINTERS — SEASON

95	Snammond Williams, 1996-97
87	Kenny Smith, 1986-87
87	Donald Williams, 1994-95
86	Shammond Williams, 1997-98
85	Hubert Davis 1991-92
85	Wayne Ellington, 2008-09
83	Donald Williams, 1992-93
78	Jeff Lebo, 1987-88
95 87 86 85 85 83 78 78	Rashad McCants, 2003-04
78	Wayne Ellington, 2007-08

	MOST THREE-POINTERS — CAREER
233	Shammond Williams, 1994-98
229 221	Wayne Ellington, 2006-09
221	Donald Williams, 1991-95
221	Rashad McCants, 2002-05
211	Jeff Lebo, 1985-89
197	Hubert Davis, 1988-92
193	Dante Calabria, 1992-96
184	Danny Green, 2005-09
183	Melvin Scott, 2001-05
174	Raymond Felton, 2002-05

THREE-POINT FIELD GOALS ATTEMPTED

	MOST THREE-POINT ATTEMPTS — GAME
14	Shammond Williams vs. Maryland, Jan. 8, 1997
14	Kenny Smith vs. SMU, Dec. 30, 1986
14	Jeff Lebo vs. Temple, Feb. 21, 1988



Shammond Williams holds Carolina records for most three-pointers made in a game, a season and a career.

	14	Jeπ Lebo vs. Iowa, Jan. 7, 1989
	14	Rick Fox vs. NC State, Feb. 6, 1991
	14	Rashad McCants at Florida State, Jan. 22, 2004
_		
		MOST THREE-POINT ATTEMPTS — SEASON
_	227	Shammond Williams, 1996-97
	218	Donald Williams, 1994-95
	215	Shammond Williams, 1997-98
	213	Kenny Smith, 1986-87
	204	Wayne Ellington, 2008-09
	199	Donald Williams, 1992-93
	198	Hubert Davis, 1991-92
	196	Rick Fox, 1990-91
	195	Dante Calabria, 1995-96
	195	Wayne Ellington, 2007-08
		MOST THREE-POINT ATTEMPTS — CAREER
	578	Shammond Williams, 1994-98
	577	Wayne Ellington, 2006-09
_	572	Donald Wiilliams, 1991-95
	533	Rashad McCants, 2002-05
	498	Melvin Scott, 2001-05
	493	Jeff Lebo, 1985-89
_	491	Danny Green, 2005-09
	469	Dante Calabria, 1992-96
	464	Raymond Felton, 2002-05

THREE-POINT FIELD GOAL PERCENTAGE

HIGHEST THREE-POINT FG PCT. — GAME (min. 5 made)

100.0	Hubert Davis at Alabama, Nov. 30, 1989 (5 of 5)
100.0	Hubert Davis vs. Eastern Michigan, March 22, 1991, in East Rutherford,
	N.J. (5 of 5)
85.7	Jim Braddock vs. Rutgers, Jan. 5, 1983 (6 of 7), in Greensboro
85.7	Michael Jordan vs. Georgia Tech, Jan. 29, 1983 (6 of 7), in Greensboro
85.7	Dante Calabria vs. VMI, Dec. 17, 1994 (6 of 7)

HIGHEST THREE-POINT FG PCT. — SEASON (min. 50 made)

49.6	Dante Calabria, 1994–95 (66 of 133)
48.9	Hubert Davis, 1990–91 (64 of 131)
47.2	Ty Lawson, 2008-09 (51 of 108)
46.4	Jeff Lebo, 1987-88 (78 of 168)
46.2	Jim Braddock, 1982-83 (43 of 93)
45.0	Jeff Lebo, 1986-87 (67 of 149)
44.7	Michael Jordan, 1982-83 (34 of 76)
44.1	Wes Miller, 2005-06 (64 of 145)
44.0	Raymond Felton, 2004-05 (70 of 159)
43.8	Rick Fox, 1989-90 (70 of 160)

nignest inkee-point rg pct. — Cakeek (min. 100 mage)		
43.5	Hubert Davis, 1988-92 (197 of 453)	
42.8	Jeff Lebo, 1985-89 (211 of 493)	
41.9	Reyshawn Terry, 2003-07 (103 of 246)	
41.5	Rashad McCants, 2002-05 (221 of 533)	
41.2	Dante Calabria, 1992-96 (193 of 469)	
40.3	Shammond Williams, 1994-98 (233 of 578)	
40.3	Ty Lawson, 2006-09 (112 of 278)	
39.7	Jeff McInnis, 1993-96 (138 of 348)	
39.7	Wayne Ellington, 2006-09 (229 of 577)	
38.8	Rick Fox, 1987-91 (153 of 394)	
38.6	Donald Williams, 1991-95 (221 of 572)	



453

Hubert Davis, 1988-92





FREE THROW RECORDS



Tyler Hansbrough made more free throws than any player in NCAA history.

FREE THROWS MADE

MOST FREE THROWS MADE — GAME

21 York Larese vs. Duke, Dec. 29, 1959, in Raleigh (Ties ACC Record)

MOST FREE THROWS MADE — ACC TOURNAMENT GAME

Charles Scott vs. Virginia, quarterfinal, March 5, 1970, (ACC Record) in Charlotte

MOST FREE THROWS MADE — NCAA TOURNAMENT GAME

Ty Lawson vs. Michigan State, April 6, 2009, in Detroit, Mich. (national championshio game)

MOST FREE THROWS MADE — SMITH CENTER GAME

17	Tyler Hansbrough vs. Clemson, Feb. 10, 2008
14	Tyler Hansbrough vs. NC State, Jan. 7, 2006
14	Tyler Hansbrough vs. Georgia Tech, Feb. 15, 2006
14	Tyler Hansbrough vs. Georgia Tech, Jan. 20, 2007
1/1	Tyler Hanshrough vs. Virginia Tech. Feb. 13, 2007

MOST CONSECUTIVE FREE THROWS MADE

41 Jeff Lebo (from Jan. 3 to March 12, 1989)

MOST FREE THROWS MADE — SEASON

304	Tyler Hansbrough, 2007-08	(ACC record)
285	Lennie Rosenbluth, 1956-57	
249	Tyler Hansbrough, 2008-09	
242	Tyler Hansbrough, 2006-07	
222	Bob Lewis, 1965-66	
214	Pete Brennan, 1957-58	
191	Sean May, 2004-05	
189	Lennie Rosenbluth, 1954-55	
187	Tyler Hansbrough, 2005-06	
185	Pete Brennan, 1956-57	
185	Jerry Stackhouse, 1994-95	

MOST FREE THROWS MADE $\,-\,$ CAREER

982	Tyler Hansbrough, 2005-2009	(NCAA record)
603	Lennie Rosenbluth, 1954-57	
561	Sam Perkins, 1980-84	
560	Phil Ford, 1974-78	
512	Bob Lewis, 1964-67	
506	Pete Brennan, 1955-58	
479	Mike O'Koren, 1976-80	
452	Larry Miller, 1965-68	
431	Dennis Wuycik, 1969-72	
397	Charles Scott, 1967-70	
397	Billy Cunningham, 1962-65	

FREE THROWS ATTEMPTED

MOST FREE THROWS ATTEMPTED — GAME

Lennie Rosenbluth at Clemson, Jan. 14, 1956 Billy Cunningham vs. Maryland, Jan. 13, 1964

MOST FREE THROWS ATTEMPTED — ACC TOURNAMENT GAME 21 Charles Scott vs. Virginia (made 17), quarterfinal, March 5, 1970.

Charles Scott vs. Virginia (made 17), quarterfinal, March 5, 1970, in Charlotte

MOST FREE THROWS ATTEMPTED — NCAA TOURNAMENT GAME

Tommy Kearns vs. Syracuse, East Regional final, March 16, 1957, in Philadelphia

MOST FREE THROWS ATTEMPTED — SEASON

377	Tyler Hansbrough, 2007-08	(ACC record)
376	Lennie Rosenbluth, 1956-57	
315	Tyler Hansbrough, 2006-07	
296	Tyler Hansbrough, 2008-09	
291	Pete Brennan, 1957-58	
276	Antawn Jamison, 1997-98	
274	Bob Lewis, 1965-66	
262	Pete Brennan, 1956-57	
260	Jerry Stackhouse, 1994-95	
256	Larry Miller, 1967-68	

MOST FREE THROWS ATTEMPTED — CAREER

1241	Tyler Hansbrough, 2005-2009	(ACC record)
815	Lennie Rosenbluth, 1954-57	
715	Pete Brennan, 1955-58	
705	Sam Perkins, 1980-84	
693	Phil Ford, 1974-78	
661	Larry Miller, 1965-68	
660	Mike O'Koren, 1976-80	
660	Bob Lewis, 1964-67	
635	Antawn Jamison, 1995-98	
633	Billy Cunningham, 1962-65	

FREE THROW PERCENTAGE

HIGHEST FT PERCENTAGE — GAME (min. 15 made)

1.000 York Larese vs. Duke, Dec. 29, 1959 (21 of 21), in Raleigh, N.C.1.000 Phil Ford at NC State, Feb. 24, 1976 (16 of 16)

HIGHEST FT PERCENTAGE — NCAA TOURNAMENT GAME (min. 10 made)

1.000 Tyler Hansbrough vs. Radford, March 19, 2009 (12 of 12), in Greensboro, N.C.

HIGHEST FT PERCENTAGE — SEASON (min. 75 made) Shammond Williams 1997-98 (133 of 146)

01.1	Onaminona Williams, 1997 90 (199 of 140)
87.8	Jeff Lebo, 1987-88 (86 of 98)
87.6	Steve Hale, 1984-85 (85 of 97)
87.1	Darrell Elston, 1973-74 (81 of 93)
86.8	York Larese, 1959-60 (131 of 151)
86.0	Kenny Smith, 1984-85 (98 of 114)
85.8	Dennis Wuycik, 1970-71 (169 of 197)
85.6	Sam Perkins, 1983-84 (155 of 181)
85.4	Jason Capel, 1998-99 (76 of 89)
85.3	Joseph Forte, 2000-01 (133 of 156)
85.3	Phil Ford 1976-77 (157 of 184)

HIGHEST FT PERCENTAGE — CAREER (min. 100 made)

Rk.	Name (Years Played)	Made	Att.	Pct.
1.	Shammond Williams (1994-98)	292	344	84.9
2.	Marvin Williams (2004-05)	138	163	84.7
3.	Danny Green (2005-2009)	202	239	84.5
4.	Jeff Lebo (1985-89)	308	367	83.9
5.	Jim Braddock (1979-83)	106	127	83.5
6.	Dennis Wuycik (1969-72)	431	517	83.4
7.	Darrell Elston (1971-74)	125	150	83.3
8.	Ed Stahl (1972-75)	124	149	83.2
9.	Wayne Ellington (2006-)	146	176	83.0
10.	Ranzino Smith (1984-88)	136	165	82.4
11.	Jason Capel (1998-02)	377	458	82.3
	Kenny Smith (1983-87)	293	356	82.3
13.	Hubert Davis (1989-92)	304	371	81.9
14.	Steve Hale (1982-86)	230	283	81.3
15.	Joseph Forte (1999-01)	221	273	81.0
16.	Wayne Ellington (2006-09)	233	288	80.9
17.	Phil Ford (1974-78)	560	693	80.8
18.	York Larese (1958-61)	351	441	79.6
	Sam Perkins (1980-84)	561	705	79.6
20.	Tyler Hansbrough (2005-09)	982	1241	79.1
21.	Larry Brown (1960-63)	221	282	78.4
22.	Tony Radovich (1952-56)	216	276	78.3
23.	Ray Respess (1962-65)	110	141	78.0
	George Karl (1970-73)	305	391	78.0
	Ty Lawson (2006-09)	337	432	78.0

17

01 1





19

EBOUNDING RECORDS

SINGLE-GAME

	MOST REBOUNDS — GAME
30	Rusty Clark vs. Maryland, Feb. 21, 1968
28	Billy Cunningham vs. Maryland, Jan. 13, 1964
27	Billy Cunningham vs. Clemson, Feb. 16, 1963
25	Lennie Rosenbluth vs. South Carolina, Dec. 9, 1954
30 28 27 25 25 25	Lennie Rosenbluth vs. Virginia, Jan. 11, 1955
25	Billy Cunningham vs. Tulane, Dec. 10, 1964

MOST REBOUNDS — ACC REGULAR SEASON GAME

30 Rusty Clark vs. Maryland, Feb. 21, 1968

MOST REBOUNDS — ACC TOURNAMENT GAME

Lee Shaffer vs. Clemson, quarterfinal, March 5, 1959, in Raleigh 21

MOST REBOUNDS — ACC CHAMPIONSHIP GAME

Pete Brennan vs. South Carolina, March 9, 1957, in Raleigh

MOST REPOLINDS - NCAA TOURNAMENT GAME

	MOOT REDOUTED - HOAR TOOKHAMENT CAME
19	Lennie Rosenbluth vs. Yale, East 1st round, March 12, 1957,
	in New York N Y

Robert McAdoo vs. Louisville, NCAA 3rd place, March 25, 1972, 19 in Los Angeles, Calif.

MOST REBOUNDS — GAME (by a guard)

Joseph Forte at Duke, Feb. 1, 2001 16

MOST REBOUNDS — SMITH CENTER GAME

24	Sean May vs. Duke, March 6, 2005	
21	Sean May vs. Akron, Dec. 14, 2003	
21	Sean May vs. Duke, Feb. 5, 2004	
19	Sean May vs. Kentucky, Dec. 4, 2004	
18	Tyler Hansbrough vs. Duke, Feb. 6, 2008	

MOST REBOUNDS — **GAME** (by a freshman)

Antawn Jamison at Virginia, Jan. 17, 1996

SEASON

	MOST REBOUNDS — SEASO	N (300 or more)
399	Tyler Hansbrough, 2007-08	•
397	Sean May, 2004-05	
389	Antawn Jamison, 1997-98	
379	Billy Cunningham, 1963-64	
365	George Lynch, 1992-93	
349	Brad Daugherty, 1984-85	
348	Bobby Jones, 1972-73	
344	Billy Cunningham, 1964-65	
341	Rusty Clark, 1967-68	
339	Billy Cunningham, 1962-63	
334	Mitch Kupchak, 1974-75	
332	Pete Brennan, 1956-57	
330	Sam Perkins, 1982-83	
330	Rusty Clark, 1966-67	
329	Antawn Jamison, 1996-97	
321	Doug Moe, 1960-61	
316	Mitch Kupchak, 1975-76	
312	Robert McAdoo, 1971-72	
309	Antawn Jamison, 1995-96	
306	Brad Daugherty, 1985-86	
303	Pete Brennan, 1957-58	
301	James Worthy, 1980-81	
301	Tyler Hansbrough, 2006-07	

HIGHEST REBOUNDING AVERAGE PER GAME — SEASON	
Billy Cunningham, 1962-63 (339 reb. in 21 games)	

10.1	billy Cullilligitatii, 1902-03 (339 feb. iii 21 gaines)
15.8	Billy Cunningham, 1963-64
14.3	Billy Cunningham, 1964-65
14.0	Doug Moe, 1960-61
11.7	Lennie Rosenbluth, 1954-55
11.7	Pete Brennan, 1957-58
11.6	Bud Maddie, 1952-53
11.5	Lennie Rosenbluth, 1955-56
11.3	Mitch Kupchak, 1975-76
11.3	Doug Moe, 1959-60



Sam Perkins held the UNC career rebounding mark until Tyler Hansbrough broke the record in 2008-09.

Total Rebounds Name, Years Played

CAREER

MOST REBOUNDS	— CAREER	(700 or more)

	Total Hobourius	rumo, rouro r layou
1.	1,219	Tyler Hansbrough, 2005-2009
1. 2. 3. 4. 5. 6. 7.	1,167	Sam Perkins, 1980-84
3.	1,097	George Lynch, 1989-93
4.	1,062	Billy Cunningham, 1962-65
5.	1,027	Antawn Jamison, 1995-98
6.	1,006	Mitch Kupchak, 1972-76
	1,003	Brad Daugherty, 1982-86
8. 9.	941	Eric Montross, 1990-94
9.	929	Rusty Clark, 1966-69
10.	890	Ademola Okulaja, 1995-99
11.	861	Scott Williams, 1986-90
12.	854	Pete Brennan, 1955-58
13.	839	Brendan Haywood, 1997-01
14.	834	Larry Miller, 1965-68
15.	817	Bobby Jones, 1971-74
16.	815	Mike O'Koren, 1976-80
17.	807	Jason Capel, 1998-02
18.	790	Lennie Rosenbluth, 1954-57
19.	771	Sean May, 2002-05
20.	766	Pete Chilcutt, 1987-91
21.	731	J.R. Reid, 1986-89
22	729	Lee Dedmon 1968-71

	HIGHEST REBOUNDING AVERAGE PER GAME — CAREER
15.4	Billy Cunningham, 1962-65 (1,062 in 69 games)
10.6	Doug Moe, 1958-61
10.5	Pete Brennan, 1955-58
10.4	Lennie Rosenbluth, 1954-57
10.2	Rusty Clark, 1966-69
10.0	Bud Maddie, 1953-54
10.0	Sean May, 2002-05
9.9	Antawn Jamison, 1995-98
9.9	Larry Miller, 1965-68
8.9	Bobby Jones, 1971-74

DOUBLE-DIGIT REBOUNDING GAMES

MOST GAMES REBOUNDING IN DOUBLE-FIGURES — SEASON

Billy Cunningham, 1963-64

MOST GAMES REBOUNDING IN DOUBLE-FIGURES — CAREER

Billy Cunningham, 1962–65

CONSECUTIVE GAMES REBOUNDING IN DOUBLE-FIGURES

40 Billy Cunningham (last 20 games in 1962–63 and first 20 games in 1963–64)



22

61


Rk.







ASSIST RECORDS



Ed Cota holds numerous Carolina assist records. He started on Final Four squads in 1997, 1998 and 2000.

	MOST ASSISTS — SINGLE GAME
18	Raymond Felton vs. George Mason, Dec. 7, 2003
17	Jeff Lebo vs. UT Chattanooga, Nov. 18, 1988
17	Ed Cota vs. UNLV, Dec. 4, 1999, in Charlotte
14	Phil Ford vs. Howard, Jan. 11, 1975
14	Phil Ford vs. Brigham Young, Dec. 20, 1976
14	Phil Ford at NC State, Feb. 23, 1977
14	Ed Cota vs. Appalachian State, Jan. 17, 1998
14	Ed Cota vs. Florida State, Jan. 24, 1998
14	Raymond Felton vs. Wyoming, March 24, 2003, NIT

MOST ASSISTS — ACC REGULAR-SEASON GAME

14	Phil Ford	at NC	State,	Feb.	23,	197	7

Ed Cota vs. Florida State, Jan. 24, 1998

${\color{red}\mathsf{MOST}}\ \mathbf{ASSISTS} - \mathbf{ACC}\ \mathbf{TOURNAMENT}\ \mathbf{GAME}$

Larry Brown vs. South Carolina, quarterfinal, Feb. 28, 1963, in Raleigh 13

MOST ASSISTS — NCAA TOURNAMENT GAME

12 Kenny Smith vs. Notre Dame, 1987 East Regional semifinal, March 19, 1987, in East Rutherford, N.J.

${\bf MOST\ ASSISTS-SMITH\ CENTER\ GAME}$

10	Raymond Fellon vs. George Mason, Dec. 7, 2005
47	Leff Labourg LIT Chattanages Described NIT 4st assess No. 40

Jeff Lebo vs. UT Chattanooga, Preseason NIT 1st round, Nov. 18, 1988

MOST ASSISTS BY A FRESHMAN — GAME

Raymond Felton vs. Wyoming, March 24, 2003, NIT

MOST ASSISTS IN FIRST GAME AS A FRESHMAN

10 Raymond Felton vs. Penn State, Nov. 18, 2002, Preseason NIT

SEASON

MOST ASSISTS — SINGLE SEASON

	moo! Accio!	CIIICEL CLACCII
284	Ed Cota, 1999-2000	
274	Ed Cota, 1997-98	
249	Raymond Felton, 2004-05	
238	Ed Cota, 1998-99	
236	Raymond Felton, 2002-03	
235	Kenny Smith, 1984-85	
234	Ed Cota, 1996-97	
230	Ty Lawson, 2008-09	
217	King Rice, 1989-90	
217	Phil Ford, 1975-76	
213	Jimmy Black, 1981-82	
213	Raymond Felton, 2003-04	
213	Ty Lawson, 2006-07	
	LICUEST ASSIST AVERAGE R	DED CAME SINCLE SEASON

213	Raymond Felton, 2003-04
213	Ty Lawson, 2006-07
	HIGHEST ASSIST AVERAGE PER GAME — SINGLE SEASON
8.1	Ed Cota, 1999-2000 (284 assists in 35 games)
7.44	Ed Cota, 1998-99
7.41	Ed Cota, 1997-98
7.1	Raymond Felton, 2003-04
7.0	Phil Ford, 1975-76

CAREER

MOST ASSISTS — CAREER (300 or more)				
Rk.	Total Assists Name, Years Played			
1.	1,030	Ed Cota, 1996-2000		
2.	768	Kenny Smith, 1983-87		
3.	753	Phil Ford, 1974-78		
4.	698	Raymond Felton, 2002-05		
5.	637	Derrick Phelps, 1990-94		
6.	629	King Rice, 1987-91		
7.	608	Ty Lawson, 2006-09		
8.	580	Jeff Lebo, 1985-89		
9.	525	Jimmy Black, 1978-82		
10.	503	Steve Hale, 1982-86		
11.	446	Matt Doherty, 1980-84		
12.	435	Jeff McInnis, 1993-96		
13.	409	Walter Davis, 1973-77		
14.	399	Shammond Williams, 1994-98		
15.	394	George Karl, 1970-73		
16.	382	Steve Bucknall, 1985-89		
17.	370	John Kuester, 1973-77		
18.	348	Mike O'Koren, 1976-80		
19.	336	Dante Calabria, 1992-96		
20.	329	Jason Capel, 1998-02		
21.	327	Ademola Okulaja, 1995-99		
22.	323	Rick Fox, 1987-91		

HIGHEST ASSIST AVERAGE PER GAME — CAREER

	IIIOIILOI AGGIGI AVERAGE PER GAME — CAREER
7.5	Ed Cota, 1996-2000 (1,030 assists in 138 games)
6.9	Raymond Felton, 2002-05
6.1	Phil Ford, 1974-78
6.1	Kenny Smith, 1983-87
5.8	Ty Lawson, 2006-09
5.2	Larry Brown, 1960-63
4.8	Derrick Phelps, 1990-94
4.5	King Rice, 1987-91
4.4	Jeff McInnis, 1993-96
4.4	Jeff Lebo, 1985-89

MISCELLANEOUS

MOST GAMES WITH 10 OR MORE ASSISTS — SEASON

2	Ed	Cota.	1997-98

Phil Ford, 1975-76

MOST GAMES WITH 10 OR MORE ASSISTS — CAREER

	MOOT CAMED WITH TO CK MOKE ACCIONS CARLER
32	Ed Cota, 1996-00
18 16	Raymond Felton, 2002-05
16	Phil Ford, 1974-78
13	Kenny Smith, 1983-87
10	Jeff McInnis, 1993-96

MOST ASSISTS IN THREE CONSECUTIVE GAMES

41 Ed Cota vs. Appalachian State (14), at NC State (13) and vs. Florida State (14), 1997-98

MOST ASSISTS — BY A FRESMAN

	mosi Assisis —	 _
236	Raymond Felton, 2002-03	

234

HIGHEST ASSIST AVERAGE — BY A FRESHMAN

6.9	Ed Cota,	1996-97

Raymond Felton, 2002-03

пк	THEST ASSIST-TURNOVER RATIO — CAREER (Min. 300 assists)
2.78	Ty Lawson, 2006-09 (608 assists, 219 turnovers)
2.36	King Rice, 1987-91 (629 assists, 287 turnovers)
2.26	Matt Doherty, 1980-84 (446 assists, 197 turnovers)
2.21	Jeff Lebo, 1985-89 (580 assists, 263 turnovers)
2 19	Ed Cota, 1996-2000 (1,030 assists, 470 turnovers)

HIGHEST ASSIST-TURNOVER RATIO — SEASON (min. 200 assists)

3.49	Ty Lawson, 2008-09 (230 assists, 66 turnovers)	ACC record
2.72	King Rice, 1990-91 (207 assists, 76 turnovers)	
2.57	Ty Lawson, 2006-07 (213 assists, 83 turnovers)	
2.47	Ed Cota, 1999-2000 (284 assists, 115 turnovers)	
2.45	Jimmy Black, 1981-82 (213 assists, 87 turnovers)	



STEAL RECORDS

	SINGLE-GAME
	MOST STEALS — SINGLE GAME
9	Derrick Phelps at Georgia Tech, Feb. 2, 1992
8	Derrick Phelps vs. Central Florida, Dec. 7, 1991
8	Dudley Bradley vs. Oregon State, Nov. 30, 1977
8	Tyler Hansbrough vs. UNC Asheville, Dec. 28, 2005
8	Ty Lawson vs. Michigan State, April 6, 2009, in Detroit, Mich.
7	Dudley Bradley vs. Wake Forest, Dec. 1, 1978, in Greensboro
7	Dudley Bradley vs. Duke, March 3, 1979, in Greensboro
7	Jimmy Black vs. Tulsa, Dec. 3, 1981
7	Derrick Phelps vs. Houston, Dec. 13, 1992
7	Derrick Phelps vs. Cornell, Jan. 4, 1993
7	George Lynch vs. Florida State, Jan. 27, 1993
7	Derrick Phelps vs. Maryland, Feb. 10, 1994
7	Ty Lawson vs. Michigan State, Dec. 3, 2008, in Detroit, Mich.

MOST STEALS — ACC REGULAR SEASON GAME

Derrick Phelps at Georgia Tech, Feb. 2, 1992

${\color{red} \textbf{MOST STEALS}} \ - {\color{red} \textbf{ACC TOURNAMENT GAME}}$

Dudley Bradley vs. Duke, championship, March 3, 1979, in Greensboro

MOST STEALS — NCAA TOURNAMENT GAME

Ty Lawson vs. Michigan State, April 6, 2009, in Detroit, Mich. (national championship game)

${\bf MOST\ STEALS\ -SMITH\ CENTER\ GAME}$

0	Deffick Frielps vs. Certifal Florida, Dec. 7, 1991
8	Tyler Hansbrough vs. UNC Asheville, Dec. 28, 2005

SEASON

MOST STEALS — SINGLE SEASON


97	Dudley Bradley, 1978-79
89	George Lynch, 1992-93
82	Derrick Phelps, 1992-93
78	Derrick Phelps, 1991-92
78	Michael Jordan, 1982-83
78	Walter Davis, 1976-77
75	Ty Lawson, 2008-09
72	Raymond Felton, 2004-05
71	Walter Davis, 1975-76
70	Pick Fox 1000 01

CAREER


	WUSI STEALS — CAREER
247	Derrick Phelps, 1990-94
241	George Lynch, 1989-93
197	Rick Fox, 1987-91
195	Kenny Smith, 1983-87
192	Ed Cota, 1997-00
192	Raymond Felton, 2002-05
190	Dudley Bradley, 1975-79
184	Ty Lawson, 2006-09
183	Mike O'Koren, 1976-80
180	Tyler Hansbrough, 2005-09



Derrick Phelps stifled Cincinnati's Nick Van Exel during the 1993 NCAA Tournament regional final. Phelps holds Carolina records for steals in a game and a career.



George Lynch ranks second in Carolina history in steals.



8



BLOCKED SHOT RECORDS

SINGLE-GAME

MOST BLOCKED SHOTS — SINGLE GAME

- Brendan Haywood vs. Miami (Fla.), Dec. 4, 2000
 - Warren Martin vs. Stanford, Dec. 20, 1985

MOST BLOCKED SHOTS — ACC REGULAR-SEASON GAME

Warren Martin vs. NC State, Jan. 16, 1985

MOST BLOCKED SHOTS — ACC TOURNAMENT GAME

6 Eric Montross vs. Florida State, quarterfinal, March 11, 1994, in Charlotte

MOST BLOCKED SHOTS - NCAA TOURNAMENT GAME

- Warren Martin vs. Middle Tennessee State, Southeast Regional 1st round, March 14, 1985, South Bend, Ind.
- 6 Rasheed Wallace vs. Georgetown, Southeast Regional semifinal, March 23, 1995, in Birmingham, Ala.

MOST BLOCKED SHOTS $\,-\,$ SMITH CENTER GAME

10 Brendan Haywood vs. Miami (Fla.), Dec. 4, 2000

SEASON


MOST BLOCKED SHOTS — SINGLE SEASON

	moor become one	, onitoll olason
120	Brendan Haywood, 2000-01	
93	Rasheed Wallace, 1994–95	
91	Brendan Haywood, 1999-00	
81	Warren Martin, 1985-86	
81	Warren Martin, 1984-85	
67	Sam Perkins, 1980-81	
65	Sam Perkins, 1982-83	
65	Brandan Wright, 2006-07	
65	Ed Davis, 2008-09	
63	Rasheed Wallace, 1993-94	
63	Kevin Salvadori, 1991-92	


CAREER

MOST BLOCKED SHOTS — CAREER


304	Brendan Haywood, 1997-2001
245	Sam Perkins, 1980–84
190	Warren Martin, 1981-86
174	Kevin Salvadori, 1990-94
169	Eric Montross, 1990-94
161	Scott Williams, 1986-90
156	Rasheed Wallace, 1993-95
155	Danny Green, 2005-2009
146	Brad Daugherty, 1982-86
400	C 7.:: - 1002.07




Warren Martin (right) and Brad Daugherty (left) both rank in the top 10 in school history in carear blocks



Danny Green blocked seven shots at Duke in 2008 and finished his career eighth in school history in the category.





Brendan Haywood holds UNC records for blocks in a game, a season and a career.



34

MISCELLANEOUS RECORDS

MOST GAMES PLAYED — SINGLE SEASON

39	Tyler Hansbrough, Wayne Ellington, Danny Green, Deon Thompson, Marcus
	Ginyard in 2007-08
38	George Lynch, Eric Montross, Henrik Rodl, Kevin Salvadori, Pat Sullivan in
	1992–93
38	Vince Carter, Brendan Haywood, Makhtar Ndiaye, Ademola Okulaja and
	Shammond Williams in 1997-98
38	Wayne Ellington, Tyler Hansbrough, Ty Lawson, Wes Miller, Alex Stepheson,

Reyshawn Terry and Deon Thompson in 2006-07

38 Ed Davis, Larry Drew II, Wayne Ellington, Bobby Frasor, Danny Green and Deon Thompson in 2008-09

MOST GAMES PLAYED — CAREER

145	Danny Green, 2005-09
142	Tyler Hansbrough, 2005-09
141	Brendan Haywood, 1997-2001
140	Pete Chilcutt, 1987–91
140	Rick Fox, 1987–91
140	King Rice, 1987–91
140	George Lynch, 1989–93
140	Henrik Rodl 1989–93

MOST CAROLINA WINS PLAYED — SINGLE SEASON

(36	Tyler Hansbrough, Wayne Ellington, Danny Green, Deon Thompson, Marcus
		Ginyard in 2007-08
3	34	George Lynch, Eric Montross, Henrik Rodl, Kevin Salvadori and Pat Sullivan
		in 1992–93
7	2.4	Vines Center Decedes Hermand Malibter Nidious Ademals Obuleis and

Vince Carter, Brendan Haywood, Makhtar Ndiaye, Ademola Okulaja and Shammond Williams in 1997–98

Ed Davis, Larry Drew II, Wayne Ellington, Bobby Frasor, Danny Green and Deon Thompson in 2008-09

MOST CAROLINA WINS PLAYED — CAREER

123	Danny Green, 2005-09 (23 in 2005-06, 30 in 2006-07, 36 in 2007-08, 34 in
	2008-09)

Tyler Hansbrough, 2005-09 (23 in 2005-06, 31 in 2006-07, 36 in 2007-08, 30 in 2008-09)

115 Sam Perkins, 1980-84 (29 in 1980-81, 31 in 1981-82, 27 in 1982-83, 28 in 1983-84)

MOST ACC WINS PLAYED — CAREER (includes ACC Tournament games)

58	Danny Green, 2005-09
58	Tyler Hansbrough, 2005-09
57	Quentin Thomas, 2004-08
56	Sam Perkins, 1980-84
54	Eric Montross, 1990-94

TRIPLE-DOUBLE

(10 or More Points, Rebounds and Blocked Shots in Same Game)

Brendan Haywood vs. Miami (Fla.), Dec. 4, 2000 (18 points, 14 rebounds, 10 blocks)

TRIPLE-DOUBLE

(10 or More Points, Rebounds and Assists in Same Game)

Jason Capel vs. Buffalo, Dec. 17, 2000 (16 points, 11 rebounds, 10 assists)

(*Note: According to the Charlotte Observer, Billy Cunningham had 33 points, 16 rebounds and 11 assists vs. Virginia on Jan. 16, 1965. However, assists were not an official statistic at that point.)

ONLY PLAYER IN NCAA HISTORY WITH 1,000 POINTS, 1,000 ASSISTS AND 500 REBOUNDS

Ed Cota (1,261 points, 1,030 assists and 517 rebounds)

MOST WINS BY A CLASS (Four-year span)


124	2008-09					
123	2007-08					
117	1983-84					
116	1988-89					
115	1984-85, 19	986-87				

MOST GAMES PLAYED WITHOUT FOULING OUT

138 Ed Cota (1996-2000)



The 2009 senior class won 124 games, the most in Carolina history.



Pete Chilcutt, King Rice and Rick Fox hoist the 1991 ACC championship trophy. The trio played in 140 games from 1988-91.





OPPONENT RECORDS

TEAM

MOST POINTS

119 by Wake Forest, Dec. 20, 2003 (119-114, 3 OT)

112 at Maryland, Jan. 9, 2002 (79-112)

110 by Kentucky, Dec. 27, 1989 (121-110) in Louisville, Ky.

110 at Florida State, Feb. 27, 1992 (96-110) 107 at Indiana, Dec. 12, 1964 (81-107)

107 at Wake Forest, Jan. 6, 1965 (85-107)

FEWEST POINTS

5 by Elon, Jan. 9, 1912 (36-5)

5 by Durham YMCA, Dec. 1, 1927 (40-5)

5 by Hampden-Sydney, Jan. 15, 1927 (64-5)

6 by Florida, Feb. 13, 1926 (42-6)

7 by Davidson, Feb. 22, 1929 (45-7)

HIGHEST FIELD GOAL PERCENTAGE

73.9 at Duke, Feb. 24, 1979 (17 of 23) 73.5 at NC State, Feb. 20, 1980 (25 of 34)

71.7 by Duke, Feb. 29, 1980 (33 of 46) in Greensboro

67.3 by Maryland, Jan. 20, 1980 (35 of 52)

66.7 by Notre Dame, March 17, 1977 (30 of 45) in College Park, Md.

66.7 by Virginia, March 7, 1982 (22 of 33) in Greensboro

LOWEST FIELD GOAL PERCENTAGE

21.5 by Rutgers, Dec. 19, 1981 (14 of 64)

21.7 by Chattanooga, Dec. 5, 1997 (15 of 69)

23.4 by Miami (Fla.), Dec. 4, 2000 (18 of 77) 23.8 by Southern California, Dec. 27, 1954 (20 of 84)

24.1 by NYU, Dec. 17, 1966 (19 of 79)

MOST FIELD GOALS MADE

48 by Wake Forest, Jan. 6, 1965

46 by Wake Forest, Dec. 20, 2003

46 by Indiana, Dec. 12, 1964

45 by Wake Forest, March 6, 1975

45 by Drake, March 22, 1969

FEWEST FIELD GOALS MADE (since 1954)

7 by Duke, March 4, 1966 12 by Wake Forest, Jan. 8, 1959

12 by NC State, Dec. 28, 1957

13 by NC State, March 6, 1998 14 by Virginia Tech, Feb. 16, 2008

14 by Clemson, Feb. 14, 1996 14 by Rutgers, Dec. 19, 1981

14 by Kansas, Dec. 11, 1959

MOST FREE THROWS MADE

40 by Georgia Tech, Feb. 14, 1970 in Charlotte 40 by Maryland, March 8, 1958 in Raleigh*

40 by Virginia, Feb. 11, 1955 in Greensboro

39 by Furman, Feb. 3, 1978 in Charlotte

37 by Clemson, Dec. 8, 1956 in Charlotte

37 by NC State, Feb. 22, 1955

HIGHEST FREE THROW PERCENTAGE (min. 20 attempts)

100.0 at Wake Forest, Jan. 15, 2005 (32 of 32)

100.0 by NC State, Feb. 25, 2003 (22 of 22)

95.5 at Virginia, Jan.15, 1983 (21 of 22)

95.5 at Duke, Feb. 9, 2005 (21 of 22)

93.8 by NC State, Feb. 21, 1998 (30 of 32)

MOST THREE-POINT FIELD GOALS MADE

21 by Kentucky, Dec. 27, 1989 in Louisville, Ky.

18 at Wake Forest, Jan. 31, 1998

17 by Duke, March 2, 1997

16 by Georgia Tech, Feb. 10, 1996 15 six times (most recent: by Notre Dame, Nov. 26, 2008 in Maui, Hawaii)

MOST THREE-POINT FIELD GOAL ATTEMPTS

48 by Kentucky, Dec. 27, 1989 in Louisville (21 of 48)

43 at Wake Forest, Jan. 31, 1998 (18 of 43)

42 by Clemson, Jan. 15, 1994 (12 of 42)

41 by NC State, Jan. 4, 1996 (10 of 41)

40 by Illinois, April 4, 2005 in St. Louis (12 of 40) 40 by Tennessee Tech, Dec. 12, 1999 (13 of 40)

40 by VMI, Dec. 17, 1994 (10 of 40)



Future NBA point guards Raymond Felton and Chris Paul dueled in the 119-114, triple-overtime Carolina-Wake Forest game on Dec. 20, 2003.

THREE-POINT FIELD GOAL PERCENTAGE (min. 10 attempts)

84.6 at Clemson, Jan. 31, 2004 (11 of 13)

66.7 at Richmond, Nov. 28, 1987 (8 of 12)

64.7 by Florida State, Feb. 24,1996 (11 of 17)

64.7 at Maryland, Feb. 27, 2005 (11 of 17) 64.3 by Florida State, Feb. 22, 2001 (9 of 14)

MOST REBOUNDS

68 at Duke, Feb. 25, 1955

65 by Michigan State, March 22, 1957 in Kansas City, Mo.

62 at NC State, Jan. 14, 1959

62 by Clemson, Dec. 3, 1955

62 at Alabama, Jan. 4, 1955

MOST ASSISTS (since 1968-69)

32 at Maryland, Jan. 9, 2002 29 by NC State, Feb. 22, 1992

28 at Maryland, Feb. 22, 2003

26 by Georgetown, March 25, 2007 in East Rutherford, N.J.

26 by Notre Dame, Jan. 11, 1992 in New York, N.Y.

26 at SMU, Dec. 30, 1986

26 at Tulane, Feb. 14, 1976

MOST TURNOVERS (since 1978-79)

37 at Hawaii Loa, Nov. 29, 1986

33 by The Citadel, Nov. 24, 1991

32 by South Carolina State, Nov. 20, 2007

32 by Iona, Nov. 26, 1985

32 by Furman, Feb. 5, 1983 in Charlotte

FEWEST TURNOVERS (since 1978-79)

3 by Duke, March 8, 2002 in Charlotte*

3 by NC State, March 9, 1997 in Greensboro* 3 by Clemson, March 10, 1995 in Greensboro*

4 by Virginia, March 7, 1997 in Greensboro*

5 eight times (most recent: by Miami, Dec. 18, 1999 in Sunrise, Fla.)

MOST BLOCKED SHOTS (since 1968-69)

16 at Connecticut, Feb. 13, 2005

15 by Georgetown, Dec. 7, 1989 in East Rutherford, N.J.

14 at Miami, Jan. 4, 2003

14 at Maryland, Feb. 13, 1999

12 at Clemson, Jan. 17, 1007 12 at Virginia, Jan. 19, 2006

12 by Iowa, Nov. 24, 2004 in Maui 12 at Marquette, Jan. 19, 1986

162





MOST STEALS (since 1975-76)

20 at Clemson, Jan. 17, 2007

19 at Maryland, Jan. 9, 2002

19 at Clemson, Jan. 31, 1991

18 at Duke, March 3, 2002

18 by Penn State, March 18, 2001 in New Orleans

18 at Duke, Jan. 29, 1997

INDIVIDUAL

MOST POINTS

48 by Dick Groat, at Duke, Feb. 29, 1952

47 by Rich Yunkus, Georgia Tech, Feb. 14, 1970, in Charlotte

46 by Tyrese Rice at Boston College, March 1, 2008

46 by Anthony Roberts, Oral Roberts, Dec. 27, 1976 in Portland, Ore.

44 by Luther Burden, Utah, Dec. 28, 1974 in Greensboro

MOST REBOUNDS

24 by Art Heyman at Duke, Feb. 23, 1963

24 by Ronnie Shavlik at NC State, Dec. 31, 1955

23 by Ronnie Shavlik, NC State, Feb. 21, 1953

23 by Ronnie Shavlik at NC State, Feb. 21, 1956

22 by Robert Martell, Virginia, March 3, 1960 in Raleigh*

MOST ASSISTS

17 by Kenny Anderson at Georgia Tech, Feb. 1, 1990

17 by Muggsy Bogues, Wake Forest, Feb. 8, 1986

15 by Muggsy Bogues, Wake Forest, Jan. 22, 1987 in Greensboro

14 by Steve Blake at Maryland, Jan. 9, 2002

14 by Tate Armstrong, Duke, March 2, 1974 in Greensboro*

MOST STEALS

9 h	/ Johnny	Rhodes	Maryland	Feh 6	1996
a ni	/ JOHIIII	KIIDUES.	, iviai yiai iu	, reb. 0	, 1990

8 by Juan Dixon at Maryland, Jan. 9, 2002

8 by Kurk Lee, Towson State, Dec. 12, 1988 in Hershey, Pa.

7 by Ishua Benjamin, NC State, Feb. 21, 1998

7 by Kenny Brooks, James Madison, Nov. 24, 1989 in Maui

7 by Rakim Sanders, Bostom College, Jan. 4, 2009

MOST BLOCKED SHOTS

10 by Dikembe Mutumbo, Georgetown, Dec. 7, 1989 in East Rutherford, N.J.

8 by Kerry Trotter at Marquette, Jan. 19, 1986

7 by Tree Rollins at Clemson, Jan. 29, 1977

7 by Tim Duncan at Wake Forest, Jan. 28, 1995

7 by Sharone Wright, Clemson, Feb. 17, 1993 7 by James Jones at Miami (Fla.), Jan. 4, 2003

THREE-POINT FIELD GOAL PERCENTAGE (min. 5 attempts)

100.0 by Geoff Brewer, Florida State, Feb. 24, 1996 (5 of 5)

88.9 by CC Harrison, NC State, Feb. 21, 1998 (8 of 9)

85.7 by Will Solomon at Clemson, Feb. 6, 2000 (6 of 7)

85.7 by Steve Wojciechowski, Duke, March 2, 1997

85.7 by Jeff Horner, Iowa, Nov. 24, 2004 in Maui

MOST THREE-POINT GOALS

10 by Kyle McAlarney, Notre Dame, Nov. 26, 2008 in Maui (10 of 18)

9 by Drew Barry, Georgia Tech, Feb. 10, 1996 (9 of 17)

9 by Randolph Childress, Wake Forest, March 12, 1995 in Greensboro (9 of 17)*

9 by Dennis Scott, Georgia Tech, Jan. 28, 1989 (9 of 18)


8 by 13 players (most recent: Tyrese Rice at Boston College, March 1, 2008

OPPONENT SERIES RECORDS

TEAMS WITH WINNING RECORD VS. UNC (multiple games played)

Opponent	UNC Record vs.	UNC Winning Pct.	Last time played
Georgetown	4-5	44.4	2006-07
Indiana	5-7	41.7	2004-05
NYU	7-10	41.2	1966-67
George Washington	4-6	40.0	1993-94
lowa	1-2	33.3	2004-05
Rhode Island	1-2	33.3	1992-93
Navy	6-14	30.0	1997-98
Army	0-3	00.0	1934-35
West Virginia	0-5	00.0	1965-66





Carolina has beaten Duke 130 times, including four consecutive meetings in Cameron Indoor Stadium.

MOST WINS BY UNC VS. OPPONENT

Wins	Opponent
151	vs. Wake Forest
140	vs. NC State
130	vs. Duke
124	vs. Virginia
122	vs. Clemson
114	vs. Maryland
61	vs. Davidson
59	vs. Georgia Tech
114 61 59 56 38	vs. South Carolina
38	vs. Florida State

MOST WINS BY OPPONENT VS. UNC

Wins	Opponent	
97	by Duke	
97 75	by NC State	
64	by Wake Forest	
<u>56</u> 48	by Maryland	
48	by Virginia	

MOST CONSECUTIVE WINS BY UNC VS. AN OPPONENT

Consecutive Wins	Opponent
33	vs. VMI (1922-1996)
33 25 23 20 19	vs. Clemson (1952-1963)
23	vs. Guilford (1914-1948)
20	vs. Georgia Tech (1971-1984)
19	vs. The Citadel (1940-1991)
19	vs. Wake Forest (1927-1936)

MOST CONSECUTIVE WINS BY OPPONENT VS. UNC

l	Consecutive Wins	Opponent
l	15	by NC State (1947-1952)
l	9	by NC State (1972-1975)
l	8	by Virginia (1911-1915)
l	8	by Duke (1951-1954)
l	7	by Duke (1962-1964)

MOST GAMES PLAYED VS. OPPONENT

Games	Opponent	
227	vs. Duke	
227 215 215 172	vs. Wake Forest	
215	vs. NC State	
172	vs. Virginia	
170	vs Maryland	



BESTS VS. THE ACC



BOSTON COLLEGE

Most Points: 26 by Tyler Hansbrough, Jan. 25, 2006

Most Rebounds: 13 by Tyler Hansbrough, March 10, 2007, in Tampa, Fla. (ACC Tournament)

Most Assists: 10 by Ty Lawson, Jan. 31, 2008 Most Steals: 3 by Wayne Ellington, March 1, 2008, in Chestnut Hill, Mass., and Ty Lawson, Jan. 4, 2009 Most Blocked Shots: 3 by Reyshawn Terry, Jan. 25, 2006, and Brandan Wright, Feb. 17, 2007, in Chestnut Hill, Mass

Most Three-Point Field Goals: 4 by three players, most recently by Danny Green, March 1, 2008, in Chestnut Hill, Mass

Most Points by BC vs. UNC: 46 by Tyrese Rice, March 1, 2008 in Chestnut Hill, Mass

Most Rebounds by BC vs. UNC: 11 by Craig Smith, March 11, 2006 in Greensboro, N.C. (ACC Tournament) Most Assists by BC vs. UNC: 11 by Louis Hinnant, March 11, 2006 in Greensboro, N.C. (ACC Tournament)



CLEMSON

Most Points: 45 by Lennie Rosenbluth, Jan. 14, 1956 in Clemson, S.C.; 45 by Lennie Rosenbluth, March 7, 1957 in Raleigh, N.C. (ACC Tournament)

Most Rebounds: 27 by Billy Cunning-

ham, Feb. 16, 1963, in Charlotte, N.C. (North-South Doubleheader)

Most Assists: 13 by Steve Hale, Feb. 23, 1985 Most Steals: 6 by Dudley Bradley, Jan. 27, 1979 in Clemson, S.C.

Most Blocked Shots: 6 by Brendan Haywood, Jan. 17, 2001

Most Three-Point Field Goals: 8 by Jeff McInnis, Feb. 14, 1996, in Clemson, S.C.; 8 by Rashad McCants, March 2, 2004

Most Points by Clemson vs. UNC: 35 by Butch Zatezalo, Feb. 15, 1969

Most Rebounds by Clemson vs. UNC: 21 by Earle Maxwell, Feb. 18, 1961; 21 by Dale Davis, Feb. 1, 1989 Most Assists by Clemson vs. UNC: 12 by Grayson Marshall, Jan. 28, 1987





Most Points: 40 by Lennie Rosenbluth, March 1, 1957, in Durham, N.C.; 40 by Charles Scott, March 8, 1969, in Charlotte, N.C. (ACC Tournament) Most Rebounds: 24 by Sean May,

March 6, 2005

Most Assists: 13 by Steve Hale, March 3, 1984; 13 by Ed Cota, March 4, 2000, in Durham, N.C.

Most Steals: 7 by Dudley Bradley, March 3, 1979, in Greensboro, N.C. (ACC Tournament)

Most Blocked Shots: 7 by Danny Green, March 8, 2008, in Durham, N.C.

Most Three-Point Field Goals: 6 by Hubert Davis,

March 8, 1992, in Durham, N.C.

Most Points by Duke vs. UNC: 40 by Art Heyman, Feb. 23, 1963

Most Rebounds by Duke vs. UNC: 24 by Art Heyman, Feb. 23, 1963

Most Assists by Duke vs. UNC: 14 by Kevin Billerman, March 2, 1974



FLORIDA STATE

Most Points: 36 by Joseph Forte, Feb. 22, 2001

Most Rebounds: 21 by Tyler Hansbrouogh, Feb. 3, 2008 in Tallahassee, Fla

Most Assists: 14 by Ed Cota, Jan. 24, 1998 Most Steals: 7 by George Lynch, Jan. 27, 1993 Most Blocked Shots: 7 by Brendan Haywood, Jan. 20, 2001, in Tallahassee, Fla.

Most Three-Point Field Goals: 8 by Hubert Davis, Feb. 27, 1992, in Tallahassee, Fla.; 8 by Dante Calabria, Jan. 25, 1995

Most Points by FSU vs. UNC: 32 by Toney Douglas, Jan. 28, 2009, in Tallahassee, Fla.

Most Rebounds by FSU vs. UNC: 12 on four occasions, most recently by Al Thornton, Jan. 7, 2007 Most Assists by FSU vs. UNC: 11 by Kerry Thompson, Jan. 22, 1997, in Tallahassee, Fla.



GEORGIA TECH

Most Points: 42 by Shammond Williams, Feb. 8, 1998, at Atlanta, Ga. Most Rebounds: 17 by Eric Montross, March 14, 1993 in Charlotte, N.C. (ACC Tournament)

Most Assists: 12 by Ed Cota, Dec. 22, 1998, in Atlanta, Ga

Most Steals: 9 by Derrick Phelps, Feb. 2, 1992, in Atlanta, Ga.

Most Blocked Shots: 5 on three occasions, most recently by Brendan Haywood, Feb. 3, 2001

Most Three-Point Field Goals: 8 by Shammond Williams, Feb. 8, 1998, in Atlanta, Ga.

Most Points by Georgia Tech vs. UNC: 37 by Dennis Scott, Feb. 1, 1990, in Atlanta, Ga.

Most Rebounds by Georgia Tech vs. UNC: 18 by Alvin Jones, Feb. 3, 2001

Most Assists by Georgia Tech vs. UNC: 17 by Kenny Anderson, Feb. 1, 1990, in Atlanta, Ga.



MARYLAND

Most Points: 40 by Billy Cunningham, Dec. 18, 1963

Most Rebounds: 30 by Rusty Clark, Feb. 21, 1968

Most Assists: 11 by Steve Bucknall, Jan. 11, 1989; 11 by Ed Cota, Jan. 13, 1999

Most Steals: 7 by Derrick Phelps, Feb. 10, 1994 Most Blocked Shots: 6 by Kevin Salvadori, Jan. 9, 1993

Most Three-Point Field Goals: 6 by Rick Fox, Jan. 10, 1990 in College Park, Md.

Most Points by Maryland vs. UNC: 38 by Jim O'Brien, Jan. 27, 1973

Most Rebounds by Maryland vs. UNC: 21 by Len Elmore, Feb. 13, 1974

Most Assists by Maryland vs. UNC: 14 by Steve Blake, Jan. 9, 2002



MIAMI

Most Points: 35 by Tyler Hansbrough, Jan. 23, 2008 in Coral Gables, Fla.

Most Rebounds: 15 by Sean May, Jan. 22, 2005

Most Assists: 10 by Ty Lawson, Jan. 23, 2008 in Coral Gables, Fla.

Most Steals: 3 by Jawad Williams, Jan. 22, 2005 Most Blocked Shots: 4 by Brandan Wright, Jan. 31, 2007

Most Three-Point Field Goals: 7 by Wayne Ellington, Jan. 17, 2009

Most Points by Miami vs. UNC: 35 by Jack McClinton, Feb. 15, 2009, in Coral Gables, Fla.

Most Rebounds by Miami vs. UNC: 15 by Jimmy Graham, Feb. 15, 2009, in Coral Gables, Fla.

Most Assists by Miami vs. UNC: 7 by Jack McClinton, Jan. 23, 2008, in Coral Gables, Fla.



NC STATE

Most Points: 36 by Antawn Jamison, Jan. 21, 1998, in Raleigh, N.C.

Most Rebounds: 18 by Billy Cunningham, Jan. 13, 1965

Most Assists: 14 by Phil Ford, Feb. 23, 1977 Most Steals: 6 by Michael Jordan, Feb. 18, 1984; 6 by George Lynch, Jan. 7, 1993, in Raleigh, N.C Most Blocked Shots: 8 by Warren Martin, Jan. 16,

Most Three-Point Field Goals: 8 by Raymond Felton, Jan. 26, 2003, in Raleigh, N.C.

Most Points by NC State vs. UNC: 37 by Rodney Monroe, Feb. 6, 1991

Most Rebounds by NC State vs. UNC: 24 by Ronnie Shavlik, Dec. 31, 1955

Most Assists by NC State vs. UNC: 13 by Nate McMillan, Feb. 16, 1985

VIRGINIA



Most Points: 41 by Charles Scott, March 5, 1970, in Charlotte, N.C. (ACC Tournament)

Most Rebounds: 25 by Lennie Rosenbluth, Jan. 11, 1955

Most Assists: 10 by George Karl,

Feb. 24, 1973, in Charlottesville, Va.; 10 by Ed Cota vs. Virginia, March 7, 1997, in Greensboro, N.C. (ACC Tournament); 10 by Ed Cota, Jan. 18, 2000, in Charlottesville, Va.

Most Steals: 6 by Al Wood, Feb. 3, 1981; 6 by Michael Jordan, Jan. 15, 1983

Most Blocked Shots: 6 by Rasheed Wallace, Feb. 19, 1994; 6 by Rasheed Wallace Feb. 19, 1995, in Charlottesville, Va.

Most Three-Point Field Goals: 5 by Joe Wolf, March 7, 1987, in Landover, Md. (ACC Tournament); 5 by Rick Fox, March 9, 1990, in Charlotte, N.C. (ACC Tournament); 5 by Donald Williams, Jan. 18, 1995; 5 by David Noel, March 1, 2006

Most Points by Virginia vs. UNC: 45 by Buzzy Wilkinson, Feb. 8, 1954

Most Rebounds by Virginia vs. UNC: 19 by Ralph Sampson, Jan. 9, 1982

Most Assists by Virginia vs. UNC: 12 by John Johnson, March 7, 1987



VIRGINIA TECH

Most Points: 26 by Tyler Hansbrough, March 15, 2008, in Charlotte, N.C. (ACC Tournament)

Most Rebounds: 15 by Tyler Hansbrough, Jan. 13, 2007, in Blacksburg, Va., and Hansbrough, March 4, 2009, in Blacksburg, Va.

Most Assists: 7 by Quentin Thomas, Feb. 16, 2008 Most Steals: 3 by Ty Lawson, Jan. 13, 2007, in Blacksburg, Va., and Tyler Hansbrough, March 13, 2009, in Atlanta, Ga. (ACC Tournament)

Most Blocked Shots: 6 by Ed Davis, March 4, 2009, in Blacksburg, Va.

Most Three-Point Field Goals: 4 by Wayne Ellington, March 13, 2008 in Atlanta, Ga. (ACC Tournament) Most Points by Virginia Tech vs. UNC: 33 by Zabian Dowdell, Feb. 13, 2007

Most Rebounds by Virginia Tech vs. UNC: 14 by Deron Washington, Feb. 13, 2007

Most Assists by Virginia Tech vs. UNC: 10 by Malcolm Delaney, March 13, 2009, in Atlanta, Ga. (ACC Tournament)



1986

WAKE FOREST

Most Points: 43 by Charles Scott, Jan. 17, 1970

Most Rebounds: 19 by Billy Cunningham, Feb. 9, 1965

Most Assists: 13 by Ed Cota, Feb. 12, 2000 Most Steals: 7 by Dudley Bradley, Dec. 1, 1978, in Greensboro, N.C. (Big Four Tournament) Most Blocked Shots: 5 by Warren Martin, Feb. 8,

Most Three-Point Field Goals: 6 by Joseph Forte, Feb. 12, 2000

Most Points by Wake Forest vs. UNC: 41 by Charlie Davis, Feb. 5, 1970, in Winston-Salem, N.C.

Most Rebounds by Wake Forest vs. UNC: 20 by Tim Duncan, March 12, 1995, in Greensboro, N.C. (ACC

Most Assists by Wake Forest vs. UNC: 17 by Tyrone Bogues, Feb. 8, 1986

- All games in Chapel Hill unless otherwise noted
- · Single-game bests vs. ACC teams reflect stats only from ACC regular-season or Tournament games (while opponents were members of the ACC).

164




38

Joseph Forte



TOP SINGLE-GAME POINTS, REBOUNDS, ASSISTS

	TOP 25 TAR HEEL SCORING GAMES					
Pts.	Player	Opponent	Date and Site			
49	Bob Lewis	Florida State	Dec. 16, 1965 in Chapel Hill			
48	Billy Cunningham	Tulane	Dec. 10, 1964 in Chapel Hill			
47	Lennie Rosenbluth	Furman	Dec. 4, 1956 in Chapel Hill			
45	George Glamack	Clemson	Feb. 10, 1941 in Chapel Hill			
45	Lennie Rosenbluth	Clemson	Jan. 14, 1956 at Clemson, S.C.			
45	Lennie Rosenbluth	William & Mary	Feb. 7, 1956 in Chapel Hill			
45*	Lennie Rosenbluth	Clemson	Mar. 7, 1957 at Raleigh, N.C.			
43	Bob Lewis	Richmond	Dec. 8, 1965 in Chapel Hill			
43	Charles Scott	Wake Forest	Jan. 17, 1970 in Chapel Hill			
42	Shammond Williams	Georgia Tech	Feb. 8, 1998 at Atlanta, Ga.			
41*	Charles Scott	Virginia	Mar. 5, 1970 at Charlotte, N.C.			
41	Kenny Smith	Clemson	Jan. 28, 1987 at Clemson, S.C.			
40	Lennie Rosenbluth	Duke	Mar. 1, 1957 at Durham, N.C.			
40	Billy Cunningham	Maryland	Jan. 13, 1964 in Chapel Hill			
40*	Charles Scott	Duke	Mar. 8, 1969 at Charlotte, N.C.			
40	Tyler Hansbrough	Georgia Tech	Feb. 15, 2006 in Chapel Hill			
39	Lennie Rosenbluth	William & Mary	Dec. 11, 1954 at Williamsburg, Va.			
39^	Lennie Rosenbluth	Canisius	Mar. 15, 1957 at Philadelphia, Pa.			
39	Dennis Wuycik	Creighton	Dec. 12, 1970 at Charlotte, N.C.			
39^	Al Wood	Virginia	Mar. 28, 1981 at Philadelphia, Pa.			
39	Michael Jordan	Georgia Tech	Jan. 29, 1983 at Greensboro, N.C.			
39	Tyler Hansbrough	Clemson	Feb. 10, 2008 in Chapel Hill			
38*	Lennie Rosenbluth	South Carolina	Mar. 9, 1957 at Raleigh, N.C.			
38	Billy Cunningham	Virginia	Feb. 23, 1965 in Chapel Hill			
38	Larry Miller	Virginia	Jan. 28, 1967 in Chapel Hill			
00	La caracte English	T 1	NI. 44 0000 '- Ob I I I'II			



Pete Brennan grabbed 22 rebounds in a 1958 game against Wake Forest.



Sean May had a career-high 24 rebounds in the win over Duke in 2005 in Chapel Hill.

Key to symbols:

*ACC Tournament game
^NCAA Tournament game

#Dixie Classic game

~NIT game

(Bold indicates active player)

TOD SE TA	D LIEFI	DEBAHN	DING GAMES
		- 1 - 1 - 1 0 1 0 1 7 I	11 1 1 1 1 1 1 1 1 1 1 1 1 1 1 1 1 1 1


Tulsa


Nov. 11, 2000 in Chapel Hill


Reb.	Player	Opponent	Date and Site
30	Rusty Clark	Maryland	Feb. 21, 1968 in Chapel Hill
28	Billy Cunningham	Maryland	Jan. 13, 1964 in Chapel Hill
27	Billy Cunningham	Clemson	Feb. 16, 1963 at Charlotte, N.C.
25	Lennie Rosenbluth	South Carolina	Dec. 9, 1954 in Chapel Hill
25	Lennie Rosenbluth	Virginia	Jan. 11, 1955 in Chapel Hill
25	Billy Cunningham	Virginia Tech	Jan. 18, 1964 in Chapel Hill
25	Billy Cunningham	South Carolina	Feb. 15, 1964 at Charlotte, N.C.
25	Billy Cunningham	Tulane	Dec. 10, 1964 in Chapel Hill
24	Billy Cunningham	Georgia	Dec. 3, 1964 at Athens, Ga.
24	Sean May	Duke	Mar. 6, 2005 in Chapel Hill
23	Lennie Rosenbluth	Clemson	Dec. 4, 1955 in Chapel Hill
23	Paul Likins	Clemson	Dec. 4, 1955 in Chapel Hill
23	Billy Cunningham	Virginia	Feb. 20, 1963 in Chapel Hill
22	Lennie Rosenbluth	William & Mary	Feb. 7, 1956 in Chapel Hill
22	Pete Brennan	Wake Forest	Jan. 4, 1958 in Chapel Hill
22	Billy Cunningham	Maryland	Feb. 18, 1964 at College Park, Md.
21	Lennie Rosenbluth	Virginia	Jan. 10, 1956 in Chapel Hill
21*	Lee Shaffer	Clemson	Mar. 5, 1959 at Raleigh, N.C.
21	Doug Moe	Virginia	Jan. 14, 1961 at Charlottesville, Va.
21	Billy Cunningham	South Carolina	Feb. 15, 1963 at Charlotte, N.C.
21	Billy Cunningham	South Carolina	Feb. 19, 1965 at Charlotte, N.C.
21	Bobby Jones	Duke	Jan. 20, 1973 in Chapel Hill
21	Mitch Kupchak	Tulane	Feb. 14, 1976 at New Orleans, La.
21	Sean May	Akron	Dec. 14, 2003 in Chapel Hill
21	Sean May	Duke	Feb. 5, 2004 in Chapel Hill




Ass.	Player	Opponent	Date and Site
18	Raymond Felton	George Mason	Dec. 7, 2003 in Chapel Hill
17	Jeff Lebo	UT-Chattanooga	Nov. 18, 1988 in Chapel Hill
17	Ed Cota	UNLV	Dec. 4, 1999 at Charlotte, N.C.
14	Phil Ford	Howard	Nov. 29, 1975 in Chapel Hill
14	Phil Ford	Brigham Young	Dec. 20, 1976 in Chapel Hill
14	Phil Ford	N.C. State	Feb. 23, 1977 in Chapel Hill
14	Ed Cota	Appalachian St.	Jan. 17, 1998 in Chapel Hill
14	Ed Cota	Florida State	Jan. 24, 1998 in Chapel Hill
14~	Raymond Felton	Wyoming	March 24, 2003 in Chapel Hill
13*	Larry Brown	South Carolina	Feb. 28, 1963 at Raleigh, N.C.
13	Steve Hale	Duke	Mar. 3, 1984 in Chapel Hill
13	Kenny Smith	Oral Roberts	Dec. 8, 1984 in Chapel Hill
13	Kenny Smith	SMU	Jan. 13, 1985 at Greensboro, N.C.
13	Kenny Smith	The Citadel	Feb. 1, 1985 at Charlotte, N.C.
13	Steve Hale	Clemson	Feb. 23, 1985 in Chapel Hill
13	Kenny Smith	UCLA	Nov. 24, 1985 in Chapel Hill
13	Jeff Lebo	Manhattan	Dec. 27, 1985 at Miami, Fla.
13	Kenny Smith	Miami (Fla.)	Dec. 6, 1986 in Chapel Hill
13	King Rice	Kentucky	Dec. 27, 1989 at Louisville, Ky.
13	Jeff McInnis	Florida State	Jan. 25, 1995 in Chapel Hill
13	Shammond Williams	Richmond	Nov. 19, 1997 at Richmond, Va.
13	Ed Cota	N.C. State	Jan. 21, 1998 at Raleigh, N.C.
13	Ed Cota	Georgia Tech	Feb. 8, 1998 at Atlanta, Ga.
13	Ed Cota	Hampton	Nov. 23, 1998 at Hampton, Va.
13	Ed Cota	Wake Forest	Feb. 12, 2000 in Chapel Hill
13	Ed Cota	Duke	Mar. 4, 2000 at Durham, N.C.















YEARLY LEADERS

*Denotes ACC leader #Denotes NCAA leader

FIELD GOAL PERCENTAGE (min. 85 field goals made)


(min. 85 field goals made)				
Year	Player	FGM	FGA	Pct.
1951-52	Al Lifson	163	401	40.6
1952-53	Jerry Vayda	111	266	41.7
1953-54	Jerry Vayda	123	298	41.3
1954-55	Tony Radovich	85	194	43.8
1955-56	Lennie Rosenbluth	227	496	45.6
1956-57	Lennie Rosenbluth	305	631	48.3
1957-58	Pete Brennan	170	388	43.8
1958-59	Lee Shaffer	128	273	46.8
1959-60	Lee Shaffer	169	388	43.6
1960-61	Jim Hudock	94	188	50.0
1961-62		85	152	55.9
	Donnie Walsh*			
1962-63	Billy Cunningham	186	380	48.7
1963-64	Charlie Shaffer	117	221	52.5
1964-65	Billy Cunningham	237	481	49.1
1965-66	Larry Miller	219	400	54.8
1966-67	Rusty Clark*	181	328	55.2
1967-68	Charles Scott	234	470	49.8
1968-69	Bill Bunting*	217	363	59.8
1969-70	Dennis Wuycik	148	270	54.8
1970-71	Dennis Wuycik*	182	300	60.7
1971-72	Bobby Jones*	127	190	66.8
1972-73	Mitch Kupchak	99	164	60.4
1973-74	Bobby Jones*	189	326	58.0
1974-75	Mitch Kupchak	239	397	60.2
1975-76	Tommy LaGarde*	156	255	61.2
1976-77	Tommy LaGarde	108	182	59.3
1977-78	Mike O'Koren*	173	269	64.3
1978-79	Al Wood*	210	367	57.2
1979-80	Al Wood	216	378	57.1
1980-81	Sam Perkins	199	318	62.6
1981-82	Sam Perkins	174	301	57.8
1982-83	Brad Daugherty	110	197	55.8
1983-84	Brad Daugherty	128	210	61.0
1984-85	Brad Daugherty	238	381	62.5
1985-86	Brad Daugherty*#	284	438	64.8
1986-87	J.R. Reid	198	339	58.4
1987-88	J.R. Reid	222	366	60.7
1988-89	J.R. Reid	164	267	61.4
1989-90	Kevin Madden	120	211	56.9
1990-91	Pete Chilcutt	175	325	53.8
1990-91	Eric Montross	140	244	57.4
1991-92		222		
	Eric Montross		361	61.5
1993-94	Rasheed Wallace	139	230	60.4
1994-95	Rasheed Wallace*	238	364	65.4
1995-96	Antawn Jamison*	201	322	62.4
1996-97	Antawn Jamison	270	496	54.4
1997-98	Vince Carter*	224	379	59.1
1998-99	Brendan Haywood	160	247	64.8
1999-00	Brendan Haywood*#	191	274	69.7
2000-01	Brendan Haywood	155	262	59.2
2001-02	Jawad Williams	104	202	51.5
2002-03	Rashad McCants	215	438	49.1
2003-04	Rashad McCants	216	451	47.9
2004-05	Sean May	228	402	56.7
2005-06	Tyler Hansbrough	199	349	57.0
2006-07	Brandan Wright*	228	353	64.6
2007-08	Tyler Hansbrough	289	535	54.0
0000 00	- '	100	0.40	=0.0

FREE THROW PERCENTAGE (min. 50 free throws made)

Ty Lawson

53.2

(min. 50 free throws made)					
Year	Player	FTM	FTA	Pct.	
1951-52	Al Lifson	99	140	70.7	
1952-53	Al Lifson	100	142	70.4	
1953-54	Al Lifson	74	97	76.3	
1954-55	Tony Radovich	60	80	75.0	
1955-56	Tony Radovich	63	76	82.9	
1956-57	Lennie Rosenbluth	285	376	75.8	
1957-58	Harvey Salz	64	84	76.1	
1958-59	Lee Shaffer	74	96	77.0	
1959-60	York Larese*	131	151	86.8	
1960-61	York Larese	124	158	78.5	
1961-62	Larry Brown	101	127	79.5	
1962-63	Larry Brown	95	122	77.9	



Tyler Hansbrough led UNC in scoring and rebounding four seasons in a row.

1963-64	Ray Respess	52	66	78.8
1964-65	Bob Lewis	123	175	70.3
1965-66	Bob Lewis	222	274	81.0
1966-67	Bob Lewis	167	211	79.1
1967-68	Dick Grubar	64	90	71.1
1968-69	Bill Bunting	143	173	82.7
1969-70	Charles Scott	169	215	78.6
1970-71	Dennis Wuycik	169	197	85.8
1971-72	Kim Huband	53	57	93.0
1972-73	Ed Stahl	73	88	83.0
1973-74	Darrell Elston	81	93	87.1
1974-75	Phil Ford	126	161	78.3
1975-76	Tommy LaGarde	106	131	80.9
1976-77	Phil Ford*	157	184	85.3
1977-78	Phil Ford	149	184	81.0
1978-79	Mike O'Koren	144	188	76.6
1979-80	Al Wood	118	154	76.6
1980-81	Jimmy Black	93	118	78.8
1981-82	Matt Doherty	71	92	77.2
1982-83	Jim Braddock	67	81	82.7
1983-84	Sam Perkins*	155	181	85.6
1984-85	Steve Hale*	85	97	87.6
1985-86	Steve Hale	85	103	82.5
1986-87	Jeff Lebo*	79	93	84.9
1987-88	Ranzino Smith	52	58	89.7
1988-89	Jeff Lebo	89	103	86.4
1989-90	Hubert Davis	59	74	79.7
1990-91	Hubert Davis	81	97	83.5
1991-92	Hubert Davis*	140	169	82.8
1992-93	Donald Williams*	97	117	82.9
1993-94	Donald Williams	77	100	77.0
1994-95	Jerry Stackhouse	185	260	71.2
1995-96	Jeff McInnis	88	110	80.0
1996-97	Shammond Williams	88	108	81.5
1997-98	Shammond Williams*	133	146	91.1
1998-99	Jason Capel	76	89	85.4
1999-00	Jason Capel	116	140	82.9
2000-01	Joseph Forte	133	156	85.3
2001-02	Jason Capel	112	136	82.4
2002-03	Jawad Williams	97	129	75.2
2003-04	Raymond Felton	85	105	81.0
2004-05	Marvin Williams	138	163	84.7

2005-06	Reyshawn Terry	108	135	80.0
2006-07	Wayne Ellington	51	61	83.6
2007-08	Danny Green	69	79	87.3
2008-09	Danny Green	52	61	85.2

THREE-POINT FIELD GOAL PERCENTAGE

(min. 25 field goals made)				
Year	Player	FGM	FGA	Pct.
1982-83	Jim Braddock	43	93	46.2
1986-87	Jeff Lebo	67	149	45.0
1987-88	Jeff Lebo	78	168	46.4
1988-89	Steve Bucknall	62	148	41.9
1989-90	Rick Fox	70	160	43.8
1990-91	Hubert Davis*	64	131	48.9
1991-92	Hubert Davis	85	198	42.9
1992-93	Donald Williams	83	199	41.7
1993-94	Jeff McInnis	27	65	41.5
1994-95	Dante Calabria*	66	133	49.6
1995-96	Shammond Williams	46	116	39.7
1996-97	Shammond Williams	95	227	41.9
1997-98	Vince Carter	44	107	41.1
1998-99	Ademola Okulaja	59	137	43.1
1999-00	Jason Capel	46	121	38.0
2000-01	Jason Capel	56	134	41.8
2001-02	Adam Boone	34	79	43.0
2002-03	Rashad McCants	72	174	41.4
2003-04	Rashad McCants	78	191	40.8
2004-05	Raymond Felton*	70	159	44.0
2005-06	Wes Miller	64	145	44.1
2006-07	Reyshawn Terry	45	103	43.7
2007-08	Wayne Ellington	78	195	40.0
2008-09	Ty Lawson	51	108	47.2

SCORING AVERAGE

Year	Player	PPG
1951-52	Al Lifson	15.8
1952-53	Al Lifson	14.7
1953-54	Jerry Vayda	17.0
1954-55	Lennie Rosenbluth	25.5
1955-56	Lennie Rosenbluth*	26.7
1956-57	Lennie Rosenbluth	28.0
1957-58	Pete Brennan*	21.3
1958-59	York Larese	15.1
1959-60	Lee Shaffer*	18.2
1960-61	York Larese	23.1
1961-62	Larry Brown	16.5
1962-63	Billy Cunningham	22.7
1963-64	Billy Cunningham*	26.0
1964-65	Billy Cunningham*	25.4
1965-66	Bob Lewis*	27.4
1966-67	Larry Miller	21.9
1967-68	Larry Miller	22.4
1968-69	Charles Scott	22.3
1969-70	Charles Scott*	27.1
1970-71	Dennis Wuycik	18.4
1971-72	Robert McAdoo	19.5
1972-73	George Karl	17.0
1973-74	Bobby Jones	16.1
1974-75	Mitch Kupchak	18.5
1975-76	Phil Ford	18.6
1976-77	Phil Ford	18.7
1977-78	Phil Ford	20.8
1978-79	Al Wood	17.8
1979-80	Al Wood	19.0
1980-81	Al Wood	18.1
1981-82	James Worthy	15.6
1982-83	Michael Jordan	20.0
1983-84	Michael Jordan*	19.6
1984-85	Brad Daugherty	17.3
1985-86	Brad Daugherty	20.2
1986-87	Kenny Smith	16.9
1987-88	J.R. Reid	18.0
1988-89	J.R. Reid	15.9
1989-90	Rick Fox	16.2
1990-91	Rick Fox	16.9
1991-92	Hubert Davis	21.4
1992-93	Eric Montross	15.8
1993-94	Donald Williams	14.3
1994-95	Jerry Stackhouse	19.2
1995-96	Jeff McInnis	16.5

2008-09






1996-97	Antawn Jamison	19.1
1997-98	Antawn Jamison*	22.2
1998-99	Ademola Okulaja	13.9
1999-00	Joseph Forte	16.7
2000-01	Joseph Forte	20.9
2001-02	Jason Capel	15.6
2002-03	Rashad McCants	17.0
2003-04	Rashad McCants*	20.0
2004-05	Sean May	17.5
2005-06	Tyler Hansbrough	18.9
2006-07	Tyler Hansbrough	18.4
2007-08	Tyler Hansbrough*	22.6
2008-09	Tyler Hansbrough	20.7

Year	Player	RPG
	REBOUNDING AVERAGE	
2008-09	Tyler Hansbrough	20.7
2007-08	Tyler Hansbrough*	22.6
2006-07	Tyler Hansbrough	18.4
2005-06	Tyler Hansbrough	18.9
2004-05	Sean May	17.5
2003-04	Rashad McCants*	20.0
2002-03	Rashad McCants	17.0
2001-02	Jason Capel	15.6
2000-01	Joseph Forte	20.9
1999-00	Joseph Forte	16.7
1998-99	Ademola Okulaja	13.9
1997-98	Antawn Jamison*	22.2
1000 07	7 III CANTI CANTISCIT	10.1

	REBOUNDING AVERAGE	
Year	Player	RPG
1951-52	Howard Deasy	10.7
1952-53	Bud Maddie	11.6
1953-54	Paul Likins	10.9
1954-55	Lennie Rosenbluth	11.7
1955-56	Lennie Rosenbluth	11.5
1956-57	Pete Brennan	10.4
1957-58	Pete Brennan*	11.7
1958-59	Dick Kepley	7.3
1959-60	Doug Moe	11.3
1960-61	Doug Moe	14.0
1961-62	Jim Hudock	10.1
1962-63	Billy Cunningham*	16.1
1963-64	Billy Cunningham*	15.8
1964-65	Billy Cunningham*	14.3
1965-66	Larry Miller	10.3
1966-67	Rusty Clark	10.3
1967-68	Rusty Clark	11.0
1968-69	Rusty Clark	9.2
1969-70	Lee Dedmon	9.4
1970-71	Lee Dedmon	8.5
1971-72	Robert McAdoo	10.1
1972-73	Bobby Jones	10.5
1973-74	Bobby Jones	9.8
1974-75	Mitch Kupchak	10.8
1975-76	Mitch Kupchak*	11.3
1976-77	Tommy LaGarde	7.4
1977-78	Mike O'Koren	6.7
1978-79	Mike O'Koren	7.2
1979-80	Mike O'Koren	7.4
1980-81	James Worthy	8.4
1981-82	Sam Perkins	7.8
1982-83	Sam Perkins	9.4
1983-84	Sam Perkins	9.6
1984-85	Brad Daugherty*	9.7
1985-86	Brad Daugherty	9.0
1986-87	J.R. Reid	7.4
1987-88	J.R. Reid	8.9
1988-89	Scott Williams	7.3
1989-90	Scott Williams	7.3
1990-91	George Lynch	7.4
1991-92	George Lynch	8.8
1992-93	George Lynch	9.6
1993-94	Eric Montross	8.1
1994-95	Jerry Stackhouse	8.2
1995-96	Antawn Jamison	9.7
1996-97	Antawn Jamison	9.4
1997-98	Antawn Jamison*	10.5
1998-99	Ademola Okulaja	8.4
1999-00	Brendan Haywood	7.5
2000-01	Jason Capel	7.3
0004.00	Brendan Haywood	7.3
2001-02	Jason Capel	8.6
2002-03	Jawad Williams	5.6
2003-04	Sean May*	9.8
2004-05	Sean May	10.7
2005-06	Tyler Hansbrough	7.8
2006-07	Tyler Hansbrough	7.9
2007-08	Tyler Hansbrough*	10.2
2008-09	Tyler Hansbrough	8.1

BLOCKED SHOTS						
Year	Player	Blocks				
1975-76	Mitch Kupchak	32				
1976-77	Tommy LaGarde	31				
1977-78	Jeff Wolf	23				



Ty Lawson led the ACC in steals and assists last season.

1978-79	Pete Budko	27
1979-80	Jeff Wolf	28
1980-81	Sam Perkins	67
1981-82	Sam Perkins	53
1982-83	Sam Perkins	65
1983-84	Sam Perkins	60
1984-85	Warren Martin	81
1985-86	Warren Martin	81
1986-87	Dave Popson	27
	J.R. Reid	27
	Scott Williams	27
1987-88	Scott Williams	43
1988-89	Scott Williams	50
1989-90	Scott Williams	41
1990-91	Pete Chilcutt	35
1991-92	Kevin Salvadori	63
1992-93	Eric Montross	47
1993-94	Rasheed Wallace	63
1994-95	Rasheed Wallace	93
1995-96	Serge Zwikker	49_
1996-97	Serge Zwikker	61
1997-98	Makhtar Ndiaye	54
1998-99	Brendan Haywood	60
1999-00	Brendan Haywood	91
2000-01	Brendan Haywood*	120
2001-02	Kris Lang	33
2002-03	Jawad Williams	37
2003-04	Sean May	37
2004-05	Sean May	38
2005-06	Danny Green	32
2006-07	Brandan Wright	65
2007-08	Deon Thompson	51
2008-09	Ed Davis	65

ASSISTS Assists

Year	Player	Assists
1968-69	Charles Scott	108
1969-70	Eddie Fogler	92
1970-71	Steve Previs	90
1971-72	Steve Previs	151
1972-73	George Karl	192
1973-74	Darrell Elston	158
1974-75	Phil Ford	161

1975-76	Phil Ford*	203
1976-77	Phil Ford*	217
1977-78	Phil Ford*	172
1978-79	Mike O'Koren	99
1979-80	Mike O'Koren	104
1980-81	Jimmy Black	188
1981-82	Jimmy Black*	213
1982-83	Matt Doherty	150
1983-84	Matt Doherty	124
1984-85	Kenny Smith	235
1985-86	Kenny Smith	210
1986-87	Kenny Smith	209
1987-88	Jeff Lebo	159
1988-89	Steve Bucknall	196
1989-90	King Rice	217
1990-91	King Rice	207
1991-92	Derrick Phelps	207
1992-93	Derrick Phelps	196
1993-94	Derrick Phelps	176
1994-95	Jeff McInnis	180
1995-96	Jeff McInnis	170
1996-97	Ed Cota*	234
1997-98	Ed Cota*	274
1998-99	Ed Cota*	238
1999-00	Ed Cota*	284
2000-01	Ronald Curry	119
2001-02	Adam Boone	89
2002-03	Raymond Felton	236
2003-04	Raymond Felton*	213
2004-05	Raymond Felton*	248
2005-06	Bobby Frasor	136
2006-07	Ty Lawson	213
2007-08	Ty Lawson	165
2008-09	Ty Lawson*	230

STEALS

	SIEALS	
Year	Player	Steals
1975-76	Walter Davis	71
1976-77	Walter Davis	78
1977-78	Dudley Bradley	61
1978-79	Dudley Bradley*	97
1979-80	Mike O'Koren	43
1980-81	Jimmy Black	64
1981-82	Jimmy Black	58
1982-83	Michael Jordan	78
1983-84	Michael Jordan	50
1984-85	Kenny Smith	64
1985-86	Steve Hale	55
1986-87	Kenny Smith	51
1987-88	Scott Williams	45
1988-89	Rick Fox	47
1989-90	Rick Fox	54
	King Rice	54
1990-91	Rick Fox	70
1991-92	Derrick Phelps	78
1992-93	George Lynch	89
1993-94	Derrick Phelps	60
1994-95	Jerry Stackhouse	50
1995-96	Jeff McInnis	38
1996-97	Ed Cota	57
1997-98	Ed Cota	58
1998-99	Ademola Okulaja	46
1999-00	Joseph Forte	54
2000-01	Joseph Forte	67
2001-02	Jason Capel	29
2002-03	Raymond Felton	56
2003-04	Raymond Felton	63
2004-05	Raymond Felton	72
2005-06	Tyler Hansbrough	38
2006-07	Ty Lawson	58
2007-08	Tyler Hansbrough	59
2008-09	Ty Lawson*	75

*Denotes ACC leader #Denotes NCAA leader



CAROLINA BASKETBALL 2009-10

ANNUAL UNC TEAM STATISTICS

		Field Goals		3Pt. Field	Goals	Free Three	ows	Rebounds							
'ear 946-47	GP	Made-Att.	Pct.	Made-Att.		Made-Att		Off-Def	Tot-Avg.	Α	то	BLK	STL	PF-D	Points-Avg. 1433-53.1
47-48															1452-53.8
948-49															1486-59.4
949-50	25	614				416								526	1652-57.0
50-51	27	682-2025	33.6			402-709	66.8								1767-65.1
51-52	27														1741-64.5
52-53	27	659				423									2014-74.6
53-54	21	499-1322	37.7			441-701	62.9		859-40.9					478	1439-68.5
54-55 55-56	21 23	549-1386 623-1515	39.6 41.1			494-722 593-862	68.4		794-37.8 1106-48.1					396-21 417	1592-75.8 1839-80.0
56-57	32	860-1996	43.1			817-1165			1495-46.7					586	2537-79.3
57-58	26	642-1621	39.6			583-840	69.4		1157-44.5					493	1867-71.8
58-59	25	648-1509	42.9			501-742	69.1		1132-45.3					444	1797-71.9
959-60	24	606-1467	41.3			542-715	75.8		1101-45.9					563	1754-73.1
960-61	23	664-1497	44.4			437-651	67.1		1148-49.9					429	1765-76.7
961-62	17	450-959	46.9			330-495	66.7		708-41.6					374	1230-72.4
62-63	21	628-1368	45.9			352-520	67.6		918-43.7					390	1608-76.6
63-64	24	731-1625	45.0			399-607	65.7		1171-48.8					477	1861-77.6
964-65	24	757-1600	47.3			400-605	66.1		1092-45.5					438	1914-79.8
965-66	27	838-1620	51.7			508-693	78.3		1007-37.3					453	2184-80.9
966-67	32	1016-2154	47.2			598-894	66.9		1505-47.0					598	2630-82.2
967-68	32	1028-2261	45.5			624-916	68.1		1511-47.2	40-				570	2680-83.8
968-69	32	1094-2228	49.1			656-912	71.7		1468-45.9	485				584	2844-88.9
969-70	27	931-1936	48.1			537-747	71.9		1236-45.8	403				530	2399-88.9
970-71	32	1010-1935	52.2			686-923	74.3		1382-43.2	586				654	2706-84.6
971-72	31	1031-1954	52.8			700-942	74.3		1378-44.5	683				641	2762-89.1
72-73	33	1150-2181	52.7			496-703	70.6		1405-42.6	855				675	2796-84.7
973-74	28	1015-1952	52.0			407-577	70.5		1144-40.9	677				574	2437-87.0
974-75	31	1037-1933	53.6			549-556	70.1		1090-35.2	391		74	270	699	2417-78.0
975-76 976-77	29 33	966-1838 1054-1961	52.6 53.7			537-715 651-873	75.1 74.6		1086-37.4 1124-34.1	598 656		74 93	279 356	567 684	2469-85.1 2759-83.6
977-78	31	1008-1895	53.2			497-756	65.7		1111-35.8	595		93	294	633-18	2513-81.1
978-79	29	861-1614	53.3			496-688	72.1		936-32.3	428		112	278	533-8	2218-76.5
070.00	20	020 4602	E0.0			449.660	67.0		004 33 6	460		110	225	EEO 40	2424 72 2
979-80 980-81	29 37	838-1603 1028-1969	52.3 52.2			448-669 604-826	67.0 73.1		994-32.6 1264-34.2	462 545		110 146	225 272	559-18 636-17	2124-73.2 2660-71.9
981-82	34	895-1668	53.7			477-689	69.2		999-29.4	583	438	110	239	471-6	2269-66.7
982-83	36	1072-2082	51.5			629-849	74.1		1268-35.2	597	509	173	248	673-19	2905-80.7
983-84	31	966-1779	54.3			551-704	78.3		1073-34.6	605	476	157	221	499-10	2483-80.1
984-85	36	1039-1925	54.0			569-748	76.1		1215-33.8	702	556	159	220	604-24	2647-73.5
985-86	34	1197-2140	55.9			551-747	73.8		1272-37.4	800	522	152	271	642-20	2945-86.6
986-87	36	1238-2304	53.7	213-488	43.6	596-826	72.2		1329-36.9	782	567	103	319	662-15	3285-91.3
987-88	34	1013-1892	53.5	169-393	43.0	596-820	72.7		1175-34.6	618	581	105	252	574-15	2791-82.1
988-89	37	1228-2328	52.7	186-478	38.9	689-950	72.5		1418-38.3	788	634	122	285	645-17	3331-90.0
989-90	34	1044-2098	49.8	206-565	36.5	525-765	68.6		1281-37.7	594	584	114	309	607-21	2808-82.6
90-91	35	1134-2257	50.2	192-483	39.8	607-866	70.1		1455-41.6	699	566	148	315	574-6	3067-87.6
91-92	33	1039-2080	50.0	232-599	38.7	534-746	71.6		1264-38.3	616	538	142	283	598-15	2756-83.5
92-93	38	1219-2407	50.6	168-452	37.2	666-943	70.6		1561-41.1	698	581	145	357	602-10	3272-86.1
993-94	35	1091-2188	49.9	144-437	33.0	670-1008			1531-43.7	649	532	219	285	579-11	2996-85.6
94-95	34	1044-2055	50.8	266-648	41.0	517-763	67.8	400.000	1290-37.9	576	437	177	211	476-5	2871-84.4
95-96	32 35	919-1869 1018-2124	49.2 47.9	235-593	39.6 37.2	411-613 485-713	67.0 68.0	420-823 530-925	1243-38.8 1455-41.6	559 632	429 495	110 142	172 261	471-6 547-10	2484-77.6
996-97 997-98	38	1131-2184	51.8	188-506 185-511	36.2	666-937	71.1	490-1022	1512-39.8	699	495	188	259	533-13	2709-77.4 3113-81.9
98-99	34	868-1841	47.1	175-460	38.0	517-720	71.8	435-923	1358-39.9	541	530	134	192	505-8	2428-71.4
000 00	20	1014 2000	10.1	160 400	24.2	E10 740	70.0	120 050	1204 20 7	600	ESS	470	240	E00 44	2745 75 4
999-00 000-01	36	1014-2066 945-1972	49.1	169-492	34.3	518-740	70.0	438-956 411-952	1394-38.7	609	536	178 184	210 244	580-11 576-8	2715-75.4 2611-79.1
001-01	33 28	707-1612	47.9 43.9	189-519 212-606	36.4 35.0	532-794 396-534	67.0 69.0	305-666	1363-41.3 971-34.7	576 477	518 461	99	167	576-8 508-14	2022-72.2
02-03	35	900-2062	43.9	290-822	35.0	434-655	66.3	400-796	1196-34.2	555	522	<u>99</u> 163	293	601-8	2524-72.1
03-04	30	877-1913	45.8	195-555	35.1	515-749	68.8	460-731	1191-39.7	540	462	120	285	554-11	2464-82.1
003-04	37	1128-2260	49.9	277-687	40.3	724-998	72.5	502-997	1499-40.5	706	594	142	362	662-9	3257-88.0
05-06	31	863-1809	47.7	215-573	37.5	519-733	70.8	432-805	1237-39.9	552	512	127	242	531-6	2460-79.4
06-07	38	1187-2379	49.9	215-600	35.8	669-940	71.2	522-1029	1551-40.8	696	524	173	309	647-7	3258-85.7
007-08	39	1250-2564	48.8	216-580	37.2	738-975	75.7	605-1090	1695-43.5	656	560	174	318	658-9	3454-88.6
008-09	38	1205-2509		264-682	38.7	739-983	75.2	556-1041	1597-42.0	685	472	196	325	609-6	3413-89.8





ANNUAL OPPONENT TEAM STATISTICS

		Field Goals		3Pt. Field	Goals	Free Thre	ows	Rebounds	•						
Year	GP	Made-Att.	Pct.	Made-Att		Made-Att		Off-Def	Tot-Avg.	Α	то	BLK	STL	PF-D	Points-Avg.
1953-54	21	422-1320	32.0			491-725	67.7		797-37.9					452	1335-63.6
1954-55	21	563-1542	36.5			471-625	75.4		993-47.3					422-20	1599-76.1
1955-56	23	569-1636	34.8			495-747	66.3		991-43.1					487	1633-71.0
1956-57	32	720-2043	35.2			658-956	68.8		1151-35.9					761	2098-65.5
1957-58	26	605-1563	38.7			475-602	78.9		106140.8					565	1688-64.9
1958-59	25	627-1606	39.0			375-598	62.7		1113-44.5					500	1629-65.2
1959-60	24	531-1415	37.5			432-634	68.1		1019-42.5					471	1494-62.3
1960-61	23	549-1381	39.8			414-605	68.4		922-40.1					450	1512-65.7
1961-62	17	472-1042	45.3			291-475	61.3		720-42.4					381	1235-72.6
1962-63	21	576-1316	43.8			335-483	69.4		878-41.8					404	1487-70.8
1963-64	24	723-1657	43.6			413-602	68.6		1054-44.0					477	1859-77.5
1964-65	24	752-1681	44.7			359-531	67.6		1057-44.0					463	1863-77.6
	27	818-1709	47.9			369-551									2005-75.3
1965-66 1966-67		873-1854				531-772	66.9		1035-39.0					533	
	32 32		47.1 44.4				68.8		1392-43.5					701	2277-71.2
1967-68 1968-69	32	912-2052 937-2076	45.1			492-708 547-781	69.5 70.0		1370-42.8 1295-40.5	319				684 672	2316-72.4 2421-75.7
1000 00	02	201 2010	10.1			011 101	70.0		1200 10.0	0.0				0,2	212170.7
1969-70	27	798-1810	44.1			532-742	71.7		1201-44.5	255				567	2128-78.8
1970-71	16	437-1020	42.8			248-378	65.6		611-38.2	200				322	1122-70.1
1971-72	31	808-1918	42.1			597-853	70.0		1153-37.2	368				695	2213-71.4
1972-73	33	967-2161	44.7			469-679	69.1		1237-37.5	419				725	2403-72.8
1973-74	28	870-1895	45.9			368-521	70.6		1049-37.5	354				594	2108-75.3
1974-75	31	1014-2154	47.1			389-556	70.0		1090-35.2	391				699	2417-78.0
1974-75	29	886-1886	47.1			382-541	70.6		1010-34.8	403			170	699	2154-74.3
1976-77	33	978-2050	47.7			440-626	70.3		1078-32.7	417			218	762	2396-72.6
1977-78	31	875-1769	49.5			442-618	71.5		935-30.2	453			216	710-40	2192-70.7
1977-78	29	761-1620	49.5			376-508	74.0		847-29.2				171	619-27	
1970-79	29	701-1020	47.0			3/0-306	74.0		047-29.2	336			171	019-21	1898-65.4
1979-80	29	798-1610	49.6			375-542	69.2		861-29.7	401			182	584-29	1971-68.0
1980-81	37	975-2128	45.8			394-579	68.0		1065-28.8	467	302		302	752-30	2344-63.4
1981-82	34	811-1742	46.6			263-407	64.6		873-25.7	418	493		188	641-22	1885-55.4
1982-83	36	945-2130	44.4			476-701	67.9		1151-32.0	489	569		233	779-33	2469-68.6
1983-84	31	851-1892	45.0			308-476	64.7		940-30.3	455	524		203	631-28	2010-64.8
1984-85	36	989-2197	45.0			398-600	66.3		1085-30.1	534	453		285	607-23	2376-66.0
1985-86	34	942-2163	43.6			462-672	68.8		1108-32.6	523	561		255	697-25	2346-69.0
1986-87	36	1043-2210	47.2	130-342	38.0	479-689	69.5		1125-31.3	589	660		236	742-31	2695-74.9
1987-88	34	939-2063	45.5	195-519	37.6	417-605	68.9		1043-30.7	490	536		260	687-21	2490-73.2
1988-89	37	1147-2530	45.3	216-637	33.9	439-648	67.7		1338-36.2	603	654		343	808-21	2949-79.7
1989-90	34	996-2168	45.9	206-565	36.5	452-652	69.3		1281-35.1	555	581		293	697-18	2650-77.9
1990-91	35	974-2329	41.8	197-622	31.7	362-568	63.7		1225-35.0	519	635		270	708-21	2507-71.6
1991-92	33	909-2093	43.4	232-599	38.7	444-630	70.5		1119-33.9	526	566	118	252	614-19	2494-75.6
1992-93	38	978-2370	43.1	235-716	32.8	405-603	67.2		1222-32.2	536	581	138	273	750-20	2596-68.3
1993-94	35	923-2336	39.5	273-802	34.0	414-636	65.1		1234-35.3	498	549	134	261	791-34	2533-72.4
1994-95	34	960-2326	41.3	299-879	34.0	297-423	70.2		1230-36.2	503	434	95	226	652-22	2516-74.0
1995-96	32	826-2004	41.2	308-857	35.9	313-469	66.7	401-642	1043-32.6	462	369	80	224	603-9	2273-71.0
1996-97	35	867-2154	40.3	275-849	32.4	325-523	62.1	447-680	1127-32.2	453	479	98	256	644-19	2334-66.7
1997-98	38	923-2403	38.4	282-879	32.1	366-542	67.5	525-703	1228-32.3	472	503	81	230	758-26	2494-65.6
1998-99	34	822-2091	39.3	246-752	32.7	316-480	65.8	426-628	1054-31.0	434	378	121	267	615-13	2206-64.9
1999-00	36	953-2338	40.8	229-744	30.8	393-569	69.1	510-735	1245-34.6	516	419	117	298	662-12	2528-70.2
2000-01	33	859-2196	39.1	243-749	32.4	380-578	65.7	469-758	1227-37.2	461	447	108	298	669-16	2341-70.9
2001-02	28	803-1776	45.2	216-596	36.2	386-546	70.7	362-685	1047-37.4	394	357	99	259	534-13	2208-78.9
2002-03	35	920-2103	43.7	225-651	34.6	427-618	69.1	472-877	1349-38.5	489	581	153	288	637-15	2492-71.2
2003-04	30	799-1798	44.4	229-650	35.2	416-597	69.7	364-697	1061-35.4	452	541	125	247	625-22	2243-74.8
2004-05	37	913-2274	40.1	284-834	34.1	490-689	71.1	452-770	1222-33.0	500	658	173	328	808-30	2600-70.3
2005-06	31	779-1894	41.1	200-605	33.1	370-522	70.8	377-609	986-31.8	406	465	114	282	639-10	2128-68.6
2006-07	38	962-2311	41.6	254-751	33.8	430-646	66.6	425-802	1227-32.3	509	613	152	284	792-29	2608-68.6
2007-08	39	1061-2490	42.6	278-852	32.6	428-641	66.8	446-820	1266-32.5	534	628	195	309	807-25	2828-72.5
2008-09	38	1013-2468	41.0	274-814	33.7	435-627	69.4	494-863	1357-35.7	518	605	167	266	785-28	2735-72.0



UNCTEAM AWARDS

BURGESS McSWAIN SCHOLAR-ATHLETE AWARD


(Presented annually to the varsity team member recommended by coaches as one who best exemplifies the term "student-athlete." Given in memory of former academic advisor Burgess McSwain.)

1985-86	Steve Hale
1986-87	Jeff Lebo
1987-88	Jeff Lebo
1988-89	Jeff Lebo
1989-90	Scott Williams
1990-91	Henrik Rodl
1991-92	Henrik Rodl
1992-93	Henrik Rodl
1993-94	Eric Montross
1994-95	Pearce Landry
1995-96	Dante Calabria
1996-97	Charlie McNairy
1997-98	Brad Frederick
1998-99	Brad Frederick
1999-00	Brian Bersticker
2000-01	Michael Brooker
2001-02	Will Johnson
2002-03	Will Johnson
2003-04	Phillip McLamb
2004-05	Byron Sanders
2005-06	Byron Sanders
2006-07	Wes Miller
2007-08	Bobby Frasor
2008-09	Jack Wooten


BUTCH BENNETT AWARD

(Given to the freshman member of the varsity or junior varsity who exemplifies determination, sportsmanship and sacrifice for the good of the team. Given in memory of a member of the 1967-68 freshman team who died of leukemia. Winner is determined by a vote of his teammates.)

or mo teamin	or mo teammates.)					
1967-68	Lee Dedmon					
1968-69	Steve Previs					
1969-70	Donn Johnston					
1970-71	Bobby Jones					
1971-72	Brad Hoffman					
1972-73	Tony Shaver					
1973-74	Woody Coley					
1974-75	Phil Ford					
1975-76	Ged Doughton					
1976-77	Mike O'Koren					
1977-78	Al Wood					



Jack Wooten won the Burgess McSwain Scholar-Athlete Award in 2009.



Michael Jordan and Sam Perkins were UNC's co-MVPs in both 1983 and 1984.

1978-79	Jimmy Black
1979-80	James Worthy
1980-81	Matt Doherty
1981-82	Michael Jordan
1982-83	Brad Daugherty
1983-84	Kenny Smith
1984-85	Ranzino Smith
1985-86	Jeff Lebo
1986-87	J.R. Reid
1987-88	Rick Fox
1988-89	Hubert Davis
1989-90	George Lynch
1990-91	Pat Sullivan
1991-92	Donald Williams
1992-93	Dante Calabria
1993-94	Rasheed Wallace
1994-95	Shammond Williams
1995-96	Antawn Jamison
1996-97	Ed Cota
1997-98	Brian Bersticker
1998-99	Kris Lang
1999-00	Jonathan Holmes
2000-01	Brian Morrison
2001-02	Jawad Williams
2002-03	David Noel
2003-04	Reyshawn Terry
2004-05	Marvin Williams
2005-06	Tyler Hansbrough
2006-07	Brandan Wright
2007-08	no recipient
2008-09	Tyler Zeller

CARMICHAEL-COBB AWARD

(Given by Whit Cobb in memory of Cartwright Carmichael and Jack Cobb, Carolina's first All-Americas and stars on the first national championship team in 1924. Awarded to the outstanding defensive player according to coaches' game statistics.)

1967-68	Rusty Clark & Dick Grubar
1968-69	Bill Bunting
1969-70	Charles Scott
1970-71	Steve Previs
1971-72	Steve Previs
1972-73	Bobby Jones
1973-74	Bobby Jones
1974-75	Mickey Bell
1975-76	John Kuester
1976-77	John Kuester

1977-78	Dudley Bradley
1978-79	Dudley Bradley
1979-80	Mike O'Koren
1980-81	Al Wood
1981-82	Jimmy Black
1982-83	Matt Doherty
1983-84	Michael Jordan
1984-85	Steve Hale
1985-86	Steve Hale
1986-87	Joe Wolf
1987-88	Steve Bucknall
1988-89	Jeff Lebo
1989-90	King Rice
1990-91	Rick Fox
1991-92	Derrick Phelps
1992-93	Derrick Phelps
1993-94	Derrick Phelps
1994-95	Rasheed Wallace
1995-96	Dante Calabria
1996-97	Ademola Okulaja
1997-98	Vince Carter, Makhtar Ndiaye
1998-99	Brendan Haywood
1999-00	Brendan Haywood
2000-01	Brendan Haywood
2001-02	Kris Lang
2002-03	Raymond Felton
2003-04	Jackie Manuel
2004-05	Jackie Manuel
2005-06	Wes Miller
2006-07	Marcus Ginyard
2007-08	Marcus Ginyard
2008-09	Bobby Frasor

Dudlov Bradle


1077 78

MOST VALUARI E DI AVER

MOST VALUABLE PLAYER						
(Wil	nner dete	rmined by a vote of team members.)				
195	0-51	Hugo Kappler				
195	1-52	Al Lifson				
195	2-53	Vince Grimaldi				
195	3-54	Jerry Vayda				
195	4-55	Lennie Rosenbluth				
195	5-56	Lennie Rosenbluth				
195	6-57	Lennie Rosenbluth				
195	7-58	Pete Brennan				
195	8-59	Harvey Salz				
195	9-60	Lee Shaffer				
196	0-61	Doug Moe				
196	1-62	Jim Hudock				
196	2-63	Billy Cunningham				
196	3-64	Billy Cunningham				
196	4-65	Billy Cunningham				
196	5-66	Bob Lewis				
196	6-67	Bob Lewis, Larry Miller				
196	7-68	Larry Miller				
196	8-69	Charles Scott				
196	9-70	Charles Scott				
197	0-71	Dennis Wuycik				
197	1-72	Robert McAdoo, Dennis Wuycik				
197	2-73	Bobby Jones				
197	3-74	Bobby Jones				
197	4-75	Mitch Kupchak				
197	5-76	Mitch Kupchak				
197	6-77	Walter Davis				
	7-78	Phil Ford				
197	8-79	Dudley Bradley				
_	9-80	Mike O'Koren				
198	0-81	Al Wood				
	1-82	James Worthy				
_	2-83	Michael Jordan, Sam Perkins				
198	3-84	Michael Jordan, Sam Perkins				
198	4-85	Brad Daugherty				
198	5-86	Brad Daugherty				
	6-87	Kenny Smith				
	7-88	J.R. Reid				
198	8-89	Steve Bucknall				
	9-90	Rick Fox				
	0-91	Rick Fox				
	1-92	Hubert Davis				
199	2-93	George Lynch				

1993-94

Derrick Phelps



Quentin Thomas won the Foy Roberson and Jimmy Dempsey Awards in 2008.

1994-95	Jerry Stackhouse
1995-96	Jeff McInnis
1996-97	Antawn Jamison
1997-98	Antawn Jamison
1998-99	Ademola Okulaja
1999-00	Ed Cota
2000-01	Joseph Forte
2001-02	Jason Capel, Kris Lang
2002-03	Raymond Felton
2003-04	Rashad McCants
2004-05	Raymond Felton, Sean May
2005-06	David Noel
2006-07	Tyler Hansbrough
2007-08	Tyler Hansbrough
2008-09	Tyler Hansbrough, Ty Lawson

JIMMIE DEMPSEY AWARD

(The Jimmie Dempsey Award is given now to the team's most improved player. It was given to the

team's overal	l statistical leader through 2005.)
1971-72	Dennis Wuycik
1972-73	Bobby Jones
1973-74	Darrell Elston
1974-75	Mitch Kupchak
1975-76	Walter Davis
1976-77	Walter Davis
1977-78	Mike O'Koren
1978-79	Mike O'Koren
1979-80	Mike O'Koren
1980-81	Al Wood
1981-82	Sam Perkins, James Worthy
1982-83	Sam Perkins
1983-84	Sam Perkins
1984-85	Brad Daugherty
1985-86	Steve Hale
1986-87	Joe Wolf
1987-88	J.R. Reid
1988-89	J.R. Reid
1989-90	Rick Fox
1990-91	Rick Fox
1991-92	George Lynch
1992-93	George Lynch, Brian Reese
1993-94	Derrick Phelps
1994-95	Jerry Stackhouse
1995-96	Ademola Okulaja
1996-97	Vince Carter
1997-98	Vince Carter
1998-99	Ademola Okulaja
1999-00	Joseph Forte
2000-01	Joseph Forte
2001-02	Jason Capel

2002-03	Rashad McCants	
2003-04	Rashad McCants	
2004-05	Sean May	
2005-06	Wes Miller	
2006-07	Ty Lawson	
2007-08	Quentin Thomas	
2008-09	Ed Davis, Wayne Ellington	

FOY ROBERSON AWARD

(Most Inspira	tional Player Award in memory of a former						
basketball pla	ayer who was killed in World War II. Voted						
upon by teammates and coaches.)							
1942-43	George McCachren						
1943-44	Jack Fitch						
1944-45	Jim Jordan						
1945-46	Bob Paxton						
1946-47	James White						
1947-48	Taylor Thorne						
1948-49	Dan Nyimicz						
1949-50	John Tsantes						
1950-51	Charles Thorne						
1951-52	Howard Deasy						
1952-53	Vince Grimaldi						
1953-54	Skippy Winstead						
1954-55	Jerry Vayda						
1955-56	Jerry Vayda						
1956-57	Lennie Rosenbluth						
1957-58	Tommy Kearns						
1958-59	Danny Lotz						
1959-60	Ray Stanley						
1960-61	Dick Kepley						
1961-62	Donnie Walsh						
1962-63	Peppy Callahan						
1963-64	Charlie Shaffer						
1964-65	Ray Respess						
1965-66	Jimmy Moore						
1966-67	Donnie Moe						
1967-68	Ralph Fletcher						
1968-69	Joe Brown						
1969-70	Jim Delany						
1970-71	Steve Previs						
1971-72	Bill Chambers						
1972-73	Donn Johnston						
1973-74	Ray Hite						
1974-75	Mickey Bell						
1975-76	Dave Hanners						
1976-77	Woody Coley						
1977-78	Ged Doughton						
1978-79	Ged Doughton						
1979-80	John Virgil						
1980-81	Eric Kenny						
1981-82	Cecil Exum						
1982-83	Cecil Exum						
1983-84	Cecil Exum						
1984-85	Steve Hale						
1985-86	Steve Hale						

1986-87	Dave Popson
1987-88	Jeff Lebo
1988-89	Steve Bucknall
1989-90	Jeff Denny
1990-91	King Rice
1991-92	George Lynch
1992-93	Derrick Phelps
1993-94	Brian Reese
1994-95	Pat Sullivan
1995-96	Webb Tyndall
1996-97	Makhtar Ndiaye
1997-98	Ademola Okulaja
1998-99	Ademola Okulaja
1999-00	Jason Capel
2000-01	Jonathan Holmes
2001-02	Will Johnson
2002-03	Will Johnson
2003-04	Jackie Manuel
2004-05	Jackie Manuel
2005-06	Dewey Burke
2006-07	Dewey Burke
2007-08	Quentin Thomas
2008-09	Marcus Ginyard

RICK SHARP AWARD

(Award given in memory of Rick Sharp, the Emmy award-winning producer of CBS College Basketball and CBS Sports and a 1964 UNC graduate. Given to the player who contributed the most to the team in practice sessions and behind the scenes as determined by a vote of the team and coaches.)


Tillileu by a vo	ole of the teath and coaches.)
1984-85	Cliff Morris
1985-86	James Daye
1986-87	Michael Norwood
1987-88	Joe Jenkins
1988-89	David May
1989-90	Matt Wenstrom
1990-91	Scott Cherry
1991-92	Jason Burgess
1992-93	Scott Cherry, Matt Wenstrom
1993-94	Pat Sullivan
1994-95	Charlie McNairy
1995-96	David Neal
1996-97	Charlie McNairy
1997-98	Brad Frederick
1998-99	Scott Williams
1999-00	Michael Brooker
2000-01	Jim Everett
2001-02	Jonathan Holmes
2002-03	Jonathan Holmes
2003-04	Wes Miller
2004-05	Wes Miller

(Beginning in 2005-06, the Rick Sharp Award was combined with the Foy Roberson Award.)



Ged Doughton was a two-time winner of the Foy Roberson Award in 1978 and '79.

CAROLINA HONOR ROLL



Roy Williams, Ty Lawson and Michael Jordan in Detroit after Lawson won the Cousy Award and Jordan was announced as a member of the Naismith Hall of Fame Class of 2009.

NAISMITH MEMORIAL BASKETBALL HALL OF FAME MEMBERS

Bernard Carnevale: Coach, 1970
Frank J. McGuire: Coach, 1977
Dean Smith: Coach, 1983
Billy Cunningham: Player, 1986
Robert McAdoo: Player, 2000
Larry Brown: Coach, 2002
James Worthy: Player, 2003
Roy Williams: Coach, 2007
Michael Jordan: Player, 2009

ALL-AMERICAS

(All first-team selections unless otherwise noted)

Cartwright Carmichael: 1923, 1924 Jack Cobb: 1924, 1925, 1926 George Glamack: 1940, 1941

Jim Jordan: Helms Foundation, 1945 (2nd Team) John "Hook" Dillon: The Sporting News, 1946; Maxwell, 1946; Converse,1946

Lennie Rosenbluth: Associated Press, 1956 (2nd Team), 1957; United Press International, 1956 (2nd Team), 1957; Helms Foundation, 1956, 1957; NEA, 1956 (3rd Team), 1957; Converse, 1956 (2nd Team), 1957; USBWA, 1957

Tommy Kearns: Converse, 1957 (2nd Team); Associated Press, 1958 (3rd Team)

Pete Brennan: Associated Press, 1958; The Sporting News, 1958; USBWA, 1958; Converse, 1958; United Press International, 1958 (2nd Team), Helms Foundation, 1958 (2nd Team)

Lee Shaffer: American Weekly, 1959 (3rd Team); USBWA, 1960

York Larese: Associated Press, 1959 (3rd Team); Coaches, 1960 (3rd Team), 1961 (2nd Team); The Sporting News, 1961 (2nd Team); NEA, 1961 (2nd Team); United Press International, 1961 (3rd Team); Converse, 1961 (2nd Team)

Doug Moe: The Sporting News, 1959 (2nd Team); US-BWA, 1961, The Sporting News, 1961 (2nd Team)
Billy Cunningham: USBWA, 1964, 1965; Helms Foundation, 1965; The Sporting News, 1965 (2nd Team)
Bob Lewis: Helms Foundation, 1966, 1967; Associated Press, 1966 (2nd Team)

Larry Miller: USBWA, 1967, 1968; Helms Foundation, 1967, 1968; Converse, 1967, 1968; Associated Press, 1968; United Press International, 1968; Coaches, 1968 Charles Scott: USBWA, 1969, 1970; Coaches, 1969, 1970; Helms Foundation, 1969, 1970; Converse, 1969, 1970; Basketball Weekly, 1969, 1970; NBA Coaches,

1970; Associated Press, 1970 (2nd Team); United Press International, 1970 (2nd Team); NEA, 1970

Bill Chamberlain: NBA Coaches, 1972

(2nd Team)

Robert McAdoo: NBA Coaches, 1972; Helms Foundation, 1972; NEA, 1972; The Sporting News, 1972; Associated Press, 1972 (2nd Team)

Dennis Wuycik: Helms Foundation, 1972; Basketball Weekly, 1972

Bobby Jones: USBWA, 1974; Coaches, 1974 (2nd Team); Associated Press, 1974 (2nd Team); United Press International, 1974 (2nd Team)

Mitch Kupchak: Citizen Savings (Helms Foundation), 1975, 1976; US-BWA, 1976; Coaches, 1976; Converse, 1976; Associated Press, 1976 (2nd Team); United Press International, 1976 (2nd Team); Basketball Weekly, 1976 (3rd Team)

Phil Ford: Basketball Weekly, 1976, 1977, 1978; Coaches, 1976, 1977, 1978; Associated Press, 1976 (2nd

Team), 1977, 1978; United Press International, 1976 (2nd Team), 1977 (2nd Team), 1978; Citizen Savings (Helms Foundation), 1976, 1977, 1978; Sporting News, 1976, 1977 (2nd Team), 1978; USBWA, 1977, 1978

Tommy LaGarde: The Sporting News, 1977 (2nd Team)

Mike O'Koren: Citizen Savings (Helms Foundation), 1978, 1979, 1980; Converse, 1978, 1979, 1980; Basketball Weekly, 1978 (2nd Team), 1979, 1980 (2nd Team); USBWA, 1979, 1980; The Sporting News, 1979, 1980; Coaches, 1979 (2nd Team), 1980 (2nd Team); United Press International, 1979 (2nd Team), 1980 (3rd Team)

Al Wood: Converse, 1980, 1981; USBWA, 1981; Citizen Savings (Helms Foundation), 1981; Associated Press, 1981 (2nd Team); NABC, 1981 (2nd Team)

James Worthy: USBWA, 1981, 1982; United Press International, 1982; NABC, 1982; The Sporting News, 1982; Basketball Weekly, 1982; Naismith, 1982; NBA Coaches, 1982; Converse, 1982; First Interstate Bank (Helms Foundation), 1982; Associated Press, 1982 (2nd Team)

Sam Perkins: USBWA, 1982, 1983, 1984; Converse, 1982, 1983, 1984; First Interstate Bank (Helms Foundation), 1982, 1983, 1984; United Press International, 1982 (2nd Team), 1983, 1984; Naismith, 1982 (2nd

11 NATIONAL PLAYERS OF THE YEAR

By Player

Jack Cobb: 1926 (Helms Foundation)

George Glamack: 1940 (Helms Foundation), 1941 (Helms Foundation)

Lennie Rosenbluth: 1957 (Helms Foundation)

Phil Ford: 1978 (USBWA, NABC, Sporting News, John Wooden

Award)

James Worthy: 1982 (Helms Foundation)

Michael Jordan: 1983 (The Sporting News), 1984 (Sporting News, Associated Press, United Press International, USBWA, NABC, Basketball Weekly, John Wooden Award, Naismith Award, Rupp Trophy)

Kenny Smith: 1987 (Basketball Times)
Jerry Stackhouse: 1995 (Sports Illustrated)

Antawn Jamison: 1998 (Associated Press, John Wooden Award, Naismith Award, NABC, USBWA, Sporting News, CBS/Chevrolet, Basketball America, Basketball Times, Basketball News, Rupp Trophy)

Sean May: 2005 (Sports Illustrated)

Tyler Hansbrough: 2008 (Associated Press, USBWA, NABC, John Wooden Award, Naismith Award, Sports Illustrated, Sporting News, ESPN.com, Rupp Trophy, CBS/Chevrolet, Basketball Times)

By Award

Associated Press: Jordan (1984), Jamison (1998), Hansbrough (2008)

Wooden: Ford (1978), Jordan (1984), Jamison (1998), Hansbrough (2008)

Naismith: Jordan (1984), Jamison (1998), Hansbrough (2008)

NABC: Ford (1978), Jordan (1984), Jamison (1998), Hansbrough (2008)

USBWA: Ford (1978), Jordan (1984), Jamison (1998), Hansbrough

Helms Foundation: Cobb (1926), Glamack (1940, 1941), Rosenbluth (1957), Worthy (1982)

Rupp Trophy: Jordan (1984), Jamison (1998), Hansbrough (2008) Sporting News: Ford (1978), Jordan (1983, 1984), Jamison (1998), Hansbrough (2008)

Sports Illustrated: Stackhouse (1995), May (2005), Hansbrough (2008)

Basketball Times: Smith (1987), Jamison (1998), Hansbrough (2008)

ESPN.com: Hansbrough (2008)

CBS/Chevrolet: Jamison (1998), Hansbrough (2008)

UPI: Jordan (1984)

Basketball Weekly: Jordan (1984) Basketball America: Jamison (1998) Basketball News: Jamison (1998)

Team), 1983, 1984; The Sporting News, 1982 (2nd Team), 1983 (2nd Team), 1984; Basketball Weekly, 1982 (2nd Team), 1983 (2nd Team), 1984; NABC, 1982 (2nd Team), 1983 (2nd Team), 1984 (2nd Team); ESPN, 1983, 1984; ABAUSA, 1983, 1984; Associated Press, 1983 (3rd Team), 1984; Basketball Times, 1983 (3rd Team), 1984; NBA Coaches, 1984

Michael Jordan: Associated Press, 1983, 1984; United

Press International, 1983, 1984; The Sporting News, 1983, 1984; USBWA, 1983, 1984; NABC, 1983, 1984; Naismith, 1983, 1984; NBA Coaches, 1983, 1984; Basketball Weekly, 1983, 1984; ESPN, 1983, 1984; ABAUSA, 1983, 1984; Basketball Times, 1983, 1984; First Interstate Bank (Helms Foundation), 1983, 1984; Converse, 1983, 1984

Brad Daugherty: USBWA, 1986; Basketball Weekly, 1986; Associated Press, 1986 (2nd Team); United Press International, 1986 (2nd Team); NABC, 1986 (2nd Team); The Sporting News, 1986 (2nd Team) Kenny Smith: Associated Press, 1987; United Press International, 1987; USBWA, 1987; NABC, 1987; Basketball Times, 1987; Basketball Weekly, 1987; The Sporting News, 1987; Naismith Board, 1987; First Interstate Bank (Helms Foundation), 1987; Converse,

J.R. Reid: Associated Press, 1988; Basketball Weekly, 1988; USBWA, 1988; United Press International, 1988





(2nd Team); The Sporting News, 1988 (2nd Team); Basketball Times, 1988, 1989 (3rd Team); NABC, 1988, 1989 (3rd Team)

Rick Fox: Sporting News, 1991 (3rd Team) Eric Montross: Naismith, 1994; Classic Games John R. Wooden All-America Team, 1993, 1994; Associated Press, 1993 (2nd Team), 1994 (2nd Team); NABC, 1993 (2nd Team), 1994; The Sporting News, 1993 (2nd Team), 1994 (2nd Team); Basketball Weekly, 1993 (2nd Team), 1994: United Press International, 1993 (3rd Team); Basketball Times, 1993 (3rd Team), 1994; USBWA, 1994 (Honorable Mention)

George Lynch: United Press International, 1993 (Honorable Mention)

Derrick Phelps: Associated Press, 1994 (Honorable Mention)

Jerry Stackhouse: Associated Press, 1995; United Press International, 1995; USBWA, 1995; NABC, 1995; John Wooden Team, 1995; The Sporting News, 1995 (2nd Team); Basketball Times, 1995 (2nd Team) Rasheed Wallace: The Sporting News, 1995; Basketball Times, 1995; John Wooden Team, 1995; Associated Press, 1995 (2nd Team); United Press International, 1995 (2nd Team); USBWA, 1995 (2nd Team); NABC, 1995 (2nd Team)

Antawn Jamison: Basketball Weekly, 1996 (Honorable Mention); John Wooden Team, 1997; Associated Press, 1997 (2nd Team); NABC, 1997 (2nd Team); The Sporting News, 1997 (2nd Team); Basketball Weekly, 1997 (2nd Team); Basketball Times, 1997 (3rd Team); Associated Press, 1998; NABC, 1998; USBWA, 1998; John Wooden Team, 1998; The Sporting News, 1998; Basketball Times, 1998; Basketball Weekly, 1998; Basketball America, 1998; Basketball News, 1998 Vince Carter: John Wooden Team, 1998; Associated

Press, 1998 (2nd Team); The Sporting News, 1998 (2nd Team); Basketball Times, 1998 (2nd Team); Basketball Weekly, 1998 (3rd Team); Basketball News, 1998 (2nd Team); USBWA, 1998 (2nd Team)

Shammond Williams: Basketball News, 1998 (3rd Team); Associated Press, 1998 (Honorable Mention); The Sporting News, 1998 (Honorable Mention); Basketball Weekly, 1998 (Honorable Mention)

Ed Cota: Basketball Weekly, 1998 (Honorable Mention); USBWA, 1999 (Honorable Mention); Basketball Times, 1999 (Honorable Mention); The Sporting News (Honorable Mention), 2000

Ademola Okulaja: USBWA, 1999 (Honorable Mention) Brendan Haywood: The Sporting News, 2001 (2nd Team); NABC (3rd Team)

Joseph Forte: Associated Press, 2001; NABC, 2001; USBWA, 2001; The Sporting News, 2001; Basketball Times, 2001; CBS Sportsline, 2001; ESPN, 2001 Sean May: Associated Press, 2004 (Honorable Mention); ESPN, 2004 (3rd Team); John Wooden Team, 2005; ESPN, 2005; Rupp, 2005; Associated Press,

2005 (2nd Team); Sports Illustrated, 2005 (2nd Team); USBWA, 2005 (2nd Team); The Sporting News (2nd Team); Basketball Times (2nd Team) Rashad McCants: Associated Press, 2004 (3rd Team);

Basketball Times, 2004 (2nd Team); CBS, 2004 (2nd Team); Sports Illustrated, 2004 (2nd Team); NABC, 2005 (3rd Team)

Raymond Felton: Associated Press, 2005 (3rd Team) Tyler Hansbrough: The Sporting News, 2006, 2007, 2008, 2009; USBWA, 2007, 2008, 2009; Rupp Award, 2006, 2007, 2008, 2009; Associated Press, 2006 (3rd), 2007 (2nd), 2008, 2009; NABC 2006 (3rd), 2007, 2008,



Phil Ford (center) won the Wooden Award and was the consensus National Player of the Year as a senior in 1978.

2009; Basketball Times 2006 (3rd), 2007 (2nd), 2008, 2009 (2nd); John Wooden Team, 2007, 2008, 2009; Sports Illustrated, 2007 (2nd), 2008, 2009; Fox, 2008,

Wayne Ellington: Associated Press, 2008 (Honorable Mention)

Ty Lawson: Associated Press, 2008 (Honorable Mention), 2009 (2nd); NABC, 2009; Wooden, 2009; Sports Illustrated, 2009; CBS Sportsline, 2009; Basketball Times, 2009; The Sporting News, 2009 (2nd); Rupp, 2009 (2nd); Fox, 2009 (3rd)

FRESHMAN ALL-AMERICAS

Phil Ford: Basketball Weekly, 1975

Michael Jordan: Basketball Weekly, 1982; NBC, 1982 Brad Daugherty: Basketball Weekly, 1983 (2nd Team) J.R. Reid: Basketball Times, 1987; Basketball Weekly,

Jerry Stackhouse: Basketball Weekly, 1994; Basketball Times, 1994

Rasheed Wallace: Basketball Weekly, 1994 (4th Team)

Antawn Jamison: Basketball Weekly, 1996 (2nd Team); Basketball Times, 1996 (2nd Team)

Ed Cota: Basketball Weekly, 1997; Basketball Times, 1997 (2nd Team)

Kris Lang: College Hoops Insider, 1999

Joseph Forte: The Sporting News, 2000; Basketball Times, 2000 (2nd Team)

Marvin Williams: Basketball Times, 2005; The Sporting News, 2005

Tyler Hansbrough: The Sporting News, 2006; Basketball Times, 2006

Brandan Wright: The Sporting News, 2007; Basketball Times, 2007

NATIONAL COACHES OF THE YEAR

Frank McGuire: United Press International, 1957 Dean Smith: National Association of Basketball Coaches, 1977; U.S. Basketball Writers Association. Basketball Weekly, 1979; Medalist, 1982; Naismith,

Bill Guthridge: National Association of Basketball Coaches, Naismith Award, The Sporting News, CBS/ Chevrolet, 1998

Matt Doherty: Associated Press, 2001

Roy Williams: New York Athletic Club, 2005, 2009; Associated Press, USBWA, Rupp Award, SportsIllustrated.com, 2006

U.S. BASKETBALL WRITERS ASSOCIATION DISTRICT COACH OF THE YEAR

Dean Smith: 1993

Matt Doherty: 2001 Rov Williams: 2006

JOE LAPCHICK TROPHY

(Top senior) Sam Perkins: 1984

BOB COUSY AWARD

(Top college point guard) Raymond Felton: 2005 Ty Lawson: 2009

MOST VALUABLE PLAYERS OF REGULAR-SEASON **TOURNAMENTS**

Pete Brennan: Dixie Classic, 1957 Doug Moe: Dixie Classic, 1960 Bob Lewis: Tampa Invitational, 1966 (Co-Winner)

Larry Miller: Tampa Invitational, 1966 (Co-Winner); Far West Classic, 1967

Al Wood: Kodak Classic, 1978 Jimmy Black: Cable Car Classic,

Michael Jordan: Greece Invitational, 1983

Sam Perkins: Stanford Invitational,

1983; ECAC Holiday Festival, 1983

Brad Daugherty: Great Alaska Shootout, 1985 Jeff Lebo: Central Fidelity Holiday Classic, 1987 Rick Fox: Diet Pepsi Tournament of Champions, 1988;

Red Lobster Classic, 1990 George Lynch: Diet Pepsi Tournament of Champions,

Eric Montross: Diet Pepsi Tournament of Champions,

Jerry Stackhouse: Diet Pepsi Tournament of Champions, 1994

Jeff McInnis: Diet Pepsi Tournament of Champions, 1995

Antawn Jamison: Harris Teeter Pepsi Challenge 1996; Carrs Great Alaska Shootout, 1997; Harris Teeter Pepsi Challenge, 1997

Ed Cota: Chase Preseason NIT, 1998

Jason Capel: Food Lion MVP Classic, 1998; Orange Bowl Classic, 1999

Joseph Forte: Maui Classic, 1999; NABC Classic, 2000; Hardee's Tournament of Champions, 2000 Kris Lang: Food Lion MVP Classic, 1999

Rashad McCants: Preseason NIT, 2002 Raymond Felton: Maui Invitational, 2004 Tyler Hansbrough: Las Vegas Invitational, 2007

Ty Lawson: Maui Invitational, 2008

MOST VALUABLE PLAYERS OF POSTSEASON TOURNAMENTS

Lennie Rosenbluth: NCAA East Regional, 1957

Bob Lewis: NCAA East Regional, 1967 Rusty Clark: NCAA East Regional, 1968

Charles Scott: NCAA East Regional, 1969

Bill Chamberlain: NIT, 1971 Dennis Wuycik: NCAA East Regional, 1972 John Kuester: NCAA East Regional, 1977 Al Wood: NCAA West Regional, 1981

James Worthy: NCAA East Regional, 1982; NCAA Final Four, 1982

Brad Daugherty: NCAA Southeast Regional, 1985

George Lynch: NCAA East Regional, 1993 Donald Williams: NCAA Final Four, 1993

Jerry Stackhouse: NCAA Southeast Regional, 1995

Shammond Williams: NCAA East Regional, 1997 Antawn Jamison: NCAA East Regional, 1998 Joseph Forte: NCAA South Regional, 2000 Sean May: NCAA East Regional, 2005; NCAA Final

Four, 2005 Tyler Hansbrough: NCAA East Regional, 2008

Ty Lawson: NCAA South Regional, 2009 Wayne Ellington: NCAA Final Four, 2009





ALL-SOUTHERN CONFERENCE TEAMS

Cartwright Carmichael: 1922, 1923, 1924 Monk McDonald: 1922, 1924

Jack Cobb: 1924, 1925, 1926 Bill Dodderer: 1924, 1925, 1926 Artie Newcombe: 1926 Tom Alexander: 1932

Virgil Weathers: 1932 Jim McCachren: 1934, 1935, 1936 Stewart "Snooks" Aitken: 1935

Ivan "Jack" Glace: 1935 Earl Ruth: 1937 Paul Severin: 1940

George Glamack: 1940, 1941 Bob Rose: 1941, 1942

Boyce Box: 1944 Bernie Mock: 1944 Manny Alvarez: 1945 Jim Jordan: 1945 John "Hook" Dillon: 1946 Jim White: 1947 **Bob Paxton:** 1947, 1948

Coy Carson: 1949 Hugo Kappler: 1949

ALL-SOUTHERN CONFERENCE TOURNAMENT TEAMS

(All first-team selections unless otherwise noted)

Cartwright Carmichael: 1924 Monk McDonald: 1924 Jack Cobb: 1925, 1926

Bunn Hackney: 1926, 1927 (2nd Team)

Artie Newcombe: 1926 Bill Dodderer: 1926 (2nd Team) John Purser: 1927 (2nd Team) Tom Alexander: 1932

Virgil Weathers: 1932, 1933 (2nd Team), 1934 Wilmer Hines: 1932 (2nd Team), 1933 (2nd Team)

Stewart "Snooks" Aitken: 1934, 1935 Ivan "Jack" Glace: 1934, 1935 Jim McCachren: 1934, 1935, 1936 Melvin Nelson: 1935 (2nd Team)

Andy Bershak: 1936 (2nd Team), 1937 (2nd Team) Earl Ruth: 1936 (2nd Team), 1937, 1938 (2nd Team)

Ramsay Potts: 1937 (2nd Team) George Glamack: 1940, 1941 (2nd Team)

Jimmy Howard: 1940 (2nd Team)

Bob Rose: 1941 Bernie Mock: 1944 Boyce Box: 1944 John Dewell: 1944 (2nd Team)

Jack Fitch: 1944 (2nd Team) Manny Alvarez: 1945

Jim Jordan: 1945, 1946 (2nd Team) John Dillon: 1945 (2nd Team), 1946 (2nd Team)

Bob Paxton: 1945 (2nd Team), 1947, 1948 Horace "Bones" McKinney: 1946 (2nd Team)

Jim White: 1947

Jim Hamilton: 1947 (2nd Team)

U.S. BASKETBALL WRITERS ASSOCIATION (USBWA) ALL-DISTRICT TEAMS Lennie Rosenbluth: 1956, 1957

Pete Brennan: 1958 Lee Shaffer: 1960 York Larese: 1961

Doug Moe: 1961

Billy Cunningham: 1963, 1964, 1965

Bob Lewis: 1966 Larry Miller: 1967, 1968 **Charles Scott:** 1969, 1970

Dennis Wuycik: 1971, 1972 Robert McAdoo: 1972 George Karl: 1973

Bobby Jones: 1974 Mitch Kupchak: 1976 Phil Ford: 1976, 1977, 1978 Mike O'Koren: 1979, 1980

Al Wood: 1979, 1981 James Worthy: 1981, 1982 Sam Perkins: 1982, 1983, 1984

Michael Jordan: 1983, 1984 Brad Daugherty: 1985, 1986 Kenny Smith: 1985, 1986, 1987

Steve Hale: 1986 Joe Wolf: 1987

J.R. Reid: 1987, 1988, 1989

Jeff Lebo: 1988 Rick Fox: 1990, 1991 Hubert Davis: 1992 George Lynch: 1993 Eric Montross: 1993, 1994

Derrick Phelps: 1994 Jerry Stackhouse: 1995 Rasheed Wallace: 1995

Antawn Jamison: 1996, 1997, 1998

Jeff McInnis: 1996 Vince Carter: 1998

Ed Cota: 1998, 1999, 2000 (2nd Team)

Ademola Okulaja: 1999 Brendan Haywood: 2001 Joseph Forte: 2001

Sean May: 2004 (2nd Team), 2005 Rashad McCants: 2004, 2005 Raymond Felton: 2005

David Noel: 2006 Tyler Hansbrough: 2006, 2007, 2008, 2009

Wayne Ellington: 2008 Ty Lawson: 2009

NATIONAL ASSOCIATION OF BASKETBALL **COACHES (NABC) ALL-DISTRICT TEAMS**

(All first-team selections unless otherwise noted)

Al Wood: 1981

James Worthy: 1981 (2nd Team), 1982 Sam Perkins: 1982, 1983, 1984 Michael Jordan: 1983, 1984 Eric Montross: 1993, 1994 George Lynch: 1993

Derrick Phelps: 1994 (2nd Team) Jerry Stackhouse: 1995

Rasheed Wallace: 1995 Jeff McInnis: 1996

Dante Calabria: 1996 (2nd Team)

Antawn Jamison: 1996 (2nd Team), 1997, 1998

Vince Carter: 1998

Shammond Williams: 1998 (2nd Team)

Brendan Haywood: 2001 Joseph Forte: 2001

Rashad McCants: 2003 (2nd Team); 2004 (2nd

Team), 2005

Raymond Felton: 2004, 2005 Sean May: 2004 (2nd Team), 2005 (2nd Team)

Tyler Hansbrough: 2006, 2007, 2008, 2009

Brandan Wright: 2007 Tv Lawson: 2008. 2009

REGULAR-SEASON ALL-TOURNAMENT TEAMS

(All first-team selections unless otherwise noted) Lennie Rosenbluth: Dixie Classic, 1954, 1955, 1956
Pete Brennan: Dixie Classic, 1956, 1957; Kentucky Invitational, 1957

Dick Kepley: Blue Grass Festival, 1958

Lee Shaffer: Dixie Classic, 1958, 1959; Kentucky Invitational, 1959

York Larese: Kentucky Invitational, 1959; Dixie Classic. 1959. 1960

Doug Moe: Dixie Classic, 1960 Bob Lewis: Tampa Invitational, 1966

Larry Miller: Tampa Invitational, 1966; Far West Clas-

Charles Scott: Far West Classic, 1967; ECAC Holiday

Festival, 1968; Carolina Classic, 1969 Bill Bunting: ECAC Holiday Festival, 1968

Bill Chamberlain: Carolina Classic, 1969; Big Four Tournament, 1970

Dennis Wuycik: Big Four Tournament, 1971; Sugar Bowl Tournament, 1971

Robert McAdoo: Big Four Tournament, 1971; Sugar

Jeffrey Camarati



Dean Smith and Roy Williams have been named National Coach of the Year a combined 11 times, including seven by Williams.

Bowl Tournament, 1971

George Karl: Big Four Tournament, 1971; Rainbow

Bobby Jones: Big Four Tournament, 1972; Rainbow Classic, 1972

Ed Stahl: Big Four Tournament, 1972

Mitch Kupchak: International Christmas Tournament,

Phil Ford: International Christmas Tournament, 1974; Big Four Tournament, January 1976, November 1976 (2nd Team), 1977; Far West Classic, 1976; Rainbow Classic, 1977

Tommy LaGarde: Big Four Tournament, January 1976, November 1976 (2nd Team); Far West Classic,

Walter Davis: Big Four Tournament, November 1976 (2nd Team); Far West Classic, 1976

Mike O'Koren: Big Four Tournament, November 1976 (2nd Team), 1977, 1978, 1979; Rainbow Classic, 1977; Kodak Classic, 1978

Dudley Bradley: Kodak Classic, 1978

Al Wood: Big Four Tournament, 1978, 1979; Kodak Classic, 1978; Great Alaska Shootout, 1980

James Worthy: Great Alaska Shootout, 1980: Big Four Tournament, 1980; Cable Car Classic, 1981

Sam Perkins: Great Alaska Shootout, 1980; Big Four Tournament, 1980 (2nd Team); Rainbow Classic, 1982; Greece Invitational, 1983; Stanford Invitational, 1983; ECAC Holiday Festival, 1983

Jimmy Black: Cable Car Classic, 1981

Michael Jordan: Rainbow Classic, 1982; Greece Invitational, 1983

Buzz Peterson: Greece Invitational, 1983; Stanford Invitational, 1983

Matt Doherty: Stanford Invitational, 1983; ECAC

Holiday Festival, 1983

Brad Daugherty: ECAC Holiday Festival, 1983; Great Alaska Shootout, 1985; Orange Bowl Classic, 1985 Kenny Smith: Great Alaska Shootout, 1985; Dallas Morning News Classic, 1986

Jeff Lebo: Orange Bowl Classic, 1985; Central Fidelity Holiday Classic, 1987

Joe Wolf: Dallas Morning News Classic, 1986 Scott Williams: Central Fidelity Holiday Classic, 1987; Diet Pepsi Tournament of Champions, 1988

Rick Fox: Diet Pepsi Tournament of Champions, 1988; Maui Classic, 1989; Mile High Classic, 1989; Red

174





Lobster Classic, 1990 George Lynch: Diet Pepsi Tournament of Champions, 1990 & 1992; Red Lobster Classic, 1990; Kraft Rainbow Classic, 1992

Pete Chilcutt: Red Lobster Classic, 1990

Eric Montross: Diet Pepsi Tournament of Champions, 1991, 1992; Kraft Rainbow Classic, 1992

Donald Williams: Diet Pepsi Tournament of Champions, 1992, 1993; Preseason NIT, 1993

Jerry Stackhouse: Diet Pepsi Tournament of Champions, 1994

Rasheed Wallace: Diet Pepsi Tournament of Champions, 1994

Jeff McInnis: Diet Pepsi Tournament of Champions, 1994, 1995; Maui Classic, 1995

Dante Calabria: Diet Pepsi Tournament of Champions, 1995

Antawn Jamison: Diet Pepsi Tournament of Champions, 1995; Harris Teeter Pepsi Challenge, 1996; Carrs Great Alaska Shootout, 1997

Serge Zwikker: Harris Teeter Pepsi Challenge, 1996

Vince Carter: Carrs Great Alaska Shootout, 1997

Ed Cota: Carrs Great Alaska Shootout, 1997; Chase Preseason NIT, 1998; Harris Teeter Pepsi Challenge, 1998; Maui Invitational, 1999; Food Lion MVP Classic, 1999

Brendan Haywood: Chase Preseason NIT, 1998; Maui Invitational, 1999; NABC Classic, 2000

Jason Capel: Harris Teeter Pepsi Challenge, 1998; Food Lion MVP Classic, 1999

Kris Lang: Food Lion MVP Classic, 1999; Hardee's Tournament of Champions, 2000

Joseph Forte: Maui Invitational, 1999; NABC Classic, 2000; Hardee's Tournament of Champions, 2000

Raymond Felton: Preseason NIT, 2002; Maui Invita-

Jackie Manuel: Preseason NIT, 2002

Rashad McCants: Preseason NIT, 2002; Maui Invitational, 2004

Tyler Hansbrough: Preseason NIT, 2006; Las Vegas Invitational, 2007; Maui Invitational, 2008

Brandan Wright: Preseason NIT, 2006 Wayne Ellington: Las Vegas Invitational, 2007

Danny Green: Las Vegas Invitational, 2007; Maui Invitational, 2008

Ty Lawson: Maui Invitational, 2008

POSTSEASON ALL-TOURNAMENT TEAMS

(All first-team selections unless otherwise noted) Lennie Rosenbluth: NCAA Final Four, 1957

Pete Brennan: NCAA Final Four, 1957

Bob Lewis: NCAA East Regional, 1967 Rusty Clark: NCAA East Regional, 1967, 1968; NCAA Final Four, 1967 (2nd Team)

Larry Miller: NCAA East Regional, 1967, 1968; NCAA Final Four, 1968

Charles Scott: NCAA East Regional, 1968, 1969;

NCAA Final Four, 1968 (2nd Team)

Bill Bunting: NCAA East Regional, 1969 Bill Chamberlain: NIT, 1971

Dennis Wuycik: NCAA East Regional, 1972


Robert McAdoo: NCAA East Regional, 1972; NCAA Final Four, 1972

George Karl: NCAA East Regional, 1972; NIT, 1973

Bobby Jones: NIT, 1973

Brad Hoffman: NCAA East Regional, 1975 Mitch Kupchak: NCAA East Regional, 1975 Phil Ford: NCAA East Regional, 1975 (2nd Team) Walter Davis: NCAA East Regional, 1977

Jeffrey Camarati



Tyler Hansbrough was the consensus National Player of the Year in 2008 and is the only four-time, first-team All-America in ACC history.

John Kuester: NCAA East Regional, 1977

Mike O'Koren: NCAA Final Four, 1977
Al Wood: NCAA West Regional, 1981; NCAA Final Four, 1981

James Worthy: NCAA West Regional, 1981; NCAA East Regional, 1982; NCAA Final Four, 1982

Sam Perkins: NCAA West Regional, 1981; NCAA East Regional, 1982; NCAA Final Four, 1982

Jimmy Black: NCAA East Regional, 1982

Michael Jordan: NCAA Final Four, 1982; NCAA East Regional, 1983

Brad Daugherty: NCAA Southeast Sub-Regional, 1985; NCAA Southeast Regional, 1985; NCAA West Regional, 1986

Kenny Smith: NCAA Southeast Sub-Regional, 1985; NCAA Southeast Regional, 1985

J.R. Reid: NCAA East Regional, 1987; NCAA West Regional, 1988; NCAA Southeast Regional, 1989

Rick Fox: NCAA East Regional, 1991

Hubert Davis: NCAA East Regional, 1991 Eric Montross: NCAA Southeast Regional, 1992;

NCAA East Regional, 1993; NCAA Final Four, 1993 George Lynch: NCAA East Regional, 1993; NCAA Final Four, 1993

Donald Williams: NCAA East Regional, 1993; NCAA Final Four, 1993; NCAA Southeast Regional, 1995

Jerry Stackhouse: NCAA Southeast Regional, 1995 Rasheed Wallace: NCAA Southeast Regional, 1995 Shammond Williams: NCAA East Regional, 1997;

NCAA East Regional, 1998 Antawn Jamison: NCAA East Regional, 1997; NCAA East Regional, 1998

Vince Carter: NCAA East Regional, 1997; NCAA East

Ed Cota: NCAA East Regional, 1997; NCAA East Regional, 1998; NCAA South Regional, 2000 Jason Capel: NCAA South Regional, 2000

Joseph Forte: NCAA South Regional, 2000 Sean May: NCAA East Regional, 2005; NCAA Final

Four, 2005

Rashad McCants: NCAA East Regional, 2005; NCAA Final Four, 2005 Raymond Felton: NCAA Final Four,

Tyler Hansbrough: NCAA East Regional, 2007, 2008; NCAA South Regional, 2009; NCAA Final Four, 2009 Brandan Wright: NCAA East Regional,

Wayne Ellington: NCAA East Regional, 2008; NCAA Final Four, 2009 Ty Lawson: NCAA East Regional, 2008; NCAA South Regional, 2009; NCAA Final Four, 2009

Danny Green: NCAA South Regional,

COLLEGE SPORTS INFORMA-TION DIRECTORS OF AMERICA (CoSIDA) ACADEMIC **ALL-AMERICA TEAMS**

(All first-team selections unless otherwise noted)

Billy Cunningham: 1965 Charles Scott: 1970 Steve Previs: 1972

Dennis Wuycik: 1972 Kim Huband: 1972 (3rd Team) **Brad Hoffman:** 1975

Ed Stahl: 1975 **Tommy LaGarde:** 1975, 1976

Bruce Buckley: 1976 (2nd Team) Steve Hale: 1986

Henrik Rodl: 1993 (3rd Team) Eric Montross: 1994

NCAA POST-GRADUATE SCHOLARSHIP WINNERS

Bob Bennett: 1966 John O'Donnell: 1974 Bruce Buckley: 1977

Steve Hale: 1986 Pearce Landry: 1995

ACADEMIC ALL-ACC TEAM

Charlie Shaffer: 1963, 1964 Billy Cunningham: 1965 Tom Gauntlett: 1967 Charles Scott: 1970 Dave Chadwick: 1971 Kim Huband: 1972 Steve Previs: 1972 Dennis Wuycik: 1972

John O'Donnell: 1973, 1974 **Brad Hoffman:** 1975 **Ed Stahl:** 1975

Tommy LaGarde: 1975, 1976, 1977 **Bruce Buckley: 1976, 1977** Eric Kenny: 1981

Matt Doherty: 1984 Steve Hale: 1984, 1985, 1986

James Daye: 1986 Jeff Lebo: 1988 David May: 1988, 1989

Henrik Rodl: 1990, 1991, 1992, 1993 Jason Burgess: 1992

Eric Montross: 1993, 1994 Matt Wenstrom: 1993 Pearce Landry: 1994, 1995 Pat Sullivan: 1995

Will Johnson: 2001, 2003 Jason Capel: 2002 Kris Lang: 2002

Byron Sanders: 2004, 2006 Melvin Scott: 2005

Tyler Zeller: 2009

ROLL ACC HONOR

ACC 50TH ANNIVERSARY TEAM Lennie Rosenbluth: 1955-57

Billy Cunningham: 1963-65 Larry Miller: 1966-68 Charles Scott: 1968-70 Bobby Jones: 1972-74 Walter Davis: 1974-77 Phil Ford: 1974-78 James Worthy: 1980-82 Sam Perkins: 1981-84 Michael Jordan: 1982-84

Brad Daugherty: 1983-86 Antawn Jamison: 1996-98

ACC PLAYERS OF THE YEAR

Lennie Rosenbluth: 1957 Pete Brennan: 1958 Lee Shaffer: 1960 Billy Cunningham: 1965 Larry Miller: 1967, 1968 Mitch Kupchak: 1976 Phil Ford: 1978 Michael Jordan: 1984 Antawn Jamison: 1998 Joseph Forte: 2001 (co-winner) Tyler Hansbrough: 2008 Ty Lawson: 2009

ACC COACHES OF THE YEAR

Frank McGuire: 1957

Dean Smith: 1967, 1968, 1971, 1976, 1977, 1979, 1988, 1993

Bill Guthridge: 1998 Roy Williams: 2006

ACC ATHLETES OF THE YEAR

(The Anthony J. McKevlin Award) Lennie Rosenbluth: 1957

Larry Miller: 1967 Charles Scott: 1970 (co-winner) Phil Ford: 1977, 1978 James Worthy: 1982

Michael Jordan: 1984 Antawn Jamison: 1998 Sean May: 2005 Tyler Hansbrough: 2008

ACC ROOKIES OF THE YEAR

Sam Perkins: 1981 Michael Jordan: 1982 J.R. Reid: 1987 Ed Cota: 1997 Joseph Forte: 2000 Marvin Williams: 2005 Tyler Hansbrough: 2006 Brandan Wright: 2007

ACC TOURNAMENT MVPs

Lennie Rosenbluth: 1957 Larry Miller: 1967, 1968 Charles Scott: 1969 Lee Dedmon: 1971 (co-Winner) Robert McAdoo: 1972 Phil Ford: 1975 John Kuester: 1977 **Dudley Bradley: 1979** Sam Perkins: 1981

James Worthy: 1982 J.R. Reid: 1989 Rick Fox: 1991 Jerry Stackhouse: 1994

Shammond Williams: 1997 Antawn Jamison: 1998

Brandan Wright: 2007 Tyler Hansbrough: 2008

ALL-ACC TEAMS

(All first-team selections unless otherwise noted)

Jerry Vayda: 1954 (2nd Team) Lennie Rosenbluth: 1955, 1956, 1957

Tommy Kearns: 1957, 1958

Pete Brennan: 1957 (2nd Team), 1958 Doug Moe: 1959, 1961

Lee Shaffer: 1959 (2nd Team), 1960 York Larese: 1959, 1960, 1961 Larry Brown: 1962 (2nd Team), 1963

Jim Hudock: 1962 (2nd Team) Billy Cunningham: 1963, 1964, 1965 Bob Lewis: 1965 (2nd Team), 1966,

Larry Miller: 1966 (2nd Team), 1967, 1968

Rusty Clark: 1968 (2nd Team) Charles Scott: 1968, 1969, 1970

Bill Bunting: 1969 Dick Grubar: 1969 (2nd Team)

Dennis Wuycik: 1971, 1972 George Karl: 1971 (2nd Team), 1972

(2nd Team), 1973 Robert McAdoo: 1972

Bill Chamberlain: 1972 (2nd Team)

Bobby Jones: 1973 (2nd Team), 1974 Darrell Elston: 1974 (2nd Team) Mitch Kupchak: 1975, 1976 Walter Davis: 1976 (2nd Team), 1977

Phil Ford: 1976, 1977, 1978
Tommy LaGarde: 1977 (2nd Team) Mike O'Koren: 1978, 1979 (2nd Team),

1980 Al Wood: 1979, 1980 (2nd Team), 1981 James Worthy: 1981 (2nd Team), 1982

Sam Perkins: 1982, 1983, 1984 Michael Jordan: 1983, 1984 **Brad Daugherty:** 1985, 1986 **Kenny Smith:** 1985 (2nd Team), 1986

(2nd Team), 1987 Steve Hale: 1986 (2nd Team)

Joe Wolf: 1987

J.R. Reid: 1987 (2nd Team), 1988 Jeff Lebo: 1988 (2nd Team)

Steve Bucknall: 1989 (2nd Team) Kevin Madden: 1989 (2nd Team) Rick Fox: 1990 (3rd Team), 1991

Pete Chilcutt: 1991 (3rd Team) Hubert Davis: 1992 (2nd Team) George Lynch: 1992 (3rd Team), 1993

Eric Montross: 1993, 1994 (2nd Team)
Derrick Phelps: 1994 (2nd Team)


Rasheed Wallace: 1995 Jerry Stackhouse: 1995 Dante Calabria: 1996 (3rd Team) Jeff McInnis: 1995 (3rd Team), 1996

(2nd Team) Antawn Jamison: 1996, 1997, 1998 Serge Zwikker: 1997 (3rd Team) Vince Carter: 1997 (3rd Team), 1998 Shammond Williams: 1997 (3rd Team),

1998 (2nd Team) Ed Cota: 1998 (2nd Team), 1999 (2nd

Team), 2000 (2nd Team) Ademola Okulaja: 1999

Brendan Haywood: 2000 (3rd Team), 2001 (2nd Team)



James Worthy was the 1982 ACC Athlete of the Year.

Joseph Forte: 2000 (2nd Team), 2001 Jason Capel: 2001 (3rd Team), 2002 (3rd Team)

Raymond Felton: 2003 (3rd Team), 2004 (3rd Team), 2005

Sean May: 2004 (2nd Team), 2005 Rashad McCants: 2004, 2005 (3rd

Jawad Williams: 2005 (3rd Team) David Noel: 2006 (2nd Team)

Reyshawn Terry: 2006 (3rd Team) Tyler Hansbrough: 2006, 2007, 2008, 2009

Brandan Wright: 2007 (2nd Team) Wayne Ellington: 2008 (2nd Team)

Ty Lawson: 2009 Danny Green: 2009 (3rd Team)

ALL-ACC TOURNAMENT TEAMS

(All first-team selections unless otherwise noted)

Skippy Winstead: 1954 ennie Rosenbluth: 1956, 1957

Tommy Kearns: 1957 (2nd Team),

Joe Quigg: 1957 (2nd Team) Bob Cunningham: 1957 (2nd Team) Pete Brennan: 1957, 1958

Ray Stanley: 1958 (2nd Team) Lee Shaffer: 1959, 1960 Doug Moe: 1959 (2nd Team)

York Larese: 1959 (2nd Team), 1960 Larry Brown: 1963 (2nd Team) Billy Cunningham: 1963, 1964

Bob Lewis: 1966 (2nd Team), 1967 Larry Miller: 1966 (2nd Team), 1967, 1968

Rusty Clark: 1967 (2nd Team), 1968 (2nd Team)

Dick Grubar: 1967 (2nd Team), 1968, 1969 (2nd Team)

Charles Scott: 1968, 1969, 1970 (2nd Team)

Bill Bunting: 1969 (2nd Team)

Lee Dedmon: 1971

George Karl: 1971 (2nd Team), 1972 Robert McAdoo: 1972

Steve Previs: 1972 (2nd Team) Dennis Wuycik: 1972 Mitch Kupchak: 1975, 1976

Walter Davis: 1975 (2nd Team), 1976 (2nd Team), 1977 (2nd Team) Phil Ford: 1975, 1977, 1978 (2nd

Team) John Kuester: 1977 Mike O'Koren: 1977, 1979 Dudley Bradley: 1979 Dave Colescott: 1979

Al Wood: 1979 (2nd Team), 1980, 1981 (2nd Team)

Jimmy Black: 1981 (2nd Team) James Worthy: 1981, 1982 Sam Perkins: 1981, 1982, 1983 (2nd

Michael Jordan: 1982, 1983 (2nd Team), 1984 (2nd Team)

Matt Doherty: 1982 (2nd Team), 1983 (2nd Team), 1984


Brad Daugherty: 1985 Kenny Smith: 1985, 1987 (2nd Team)

Joe Wolf: 1987 Jeff Lebo: 1987, 1988 (2nd Team),

1989 J.R. Reid: 1987 (2nd Team), 1988, 1989 Scott Williams: 1988

Steve Bucknall: 1989 (2nd Team) Rick Fox: 1989 (2nd Team), 1991 Hubert Davis: 1991, 1992 Pete Chilcutt: 1991 (2nd Team)

King Rice: 1991 (2nd Team) George Lynch: 1992, 1993 (2nd Team) Eric Montross: 1993, 1994 (2nd Team)



Marcus Ginyard — ACC All-Defensive team in 2008.

Brian Reese: 1993

Donald Williams: 1993 (2nd Team),

1995 (2nd Team)

Derrick Phelps: 1994 Jerry Stackhouse: 1994, 1995 Rasheed Wallace: 1994 (2nd Team),

Dante Calabria: 1995 (2nd Team)
Jeff McInnis: 1995 (2nd Team) Antawn Jamison: 1997, 1998 Shammond Williams: 1997, 1998 Ed Cota: 1997 (2nd Team), 1998 (2nd

Team), 1999 (2nd Team) Serge Zwikker: 1997 (2nd Team)

Vince Carter: 1998 (2nd Team) Ademola Okulaja: 1998 (2nd Team),

Kris Lang: 1999 (2nd Team)

Max Owens: 1999 Joseph Forte: 2001

Brendan Haywood: 2001 (2nd Team)
Jason Capel: 2001 (2nd Team)
Raymond Felton: 2003, 2005 Jawad Williams: 2003 (2nd Team)

Reyshawn Terry: 2006 (2nd Team) Tyler Hansbrough: 2006, 2008, 2009 Wayne Ellington: 2007, 2008, 2009 (2nd Team)

Ty Lawson: 2007 Brandan Wright: 2007 Marcus Ginyard: 2008

ALL-ACC FRESHMAN TEAMS

(All first-team selections unless otherwise noted)

Dante Calabria: 1993 (2nd Team) Jerry Stackhouse: 1994

Rasheed Wallace: 1994 Jeff McInnis: 1994 (Honorable Men-

Antawn Jamison: 1996 Ed Cota: 1997

Kris Lang: 1999 Joseph Forte: 2000 Jawad Williams: 2002

Raymond Felton: 2003 Rashad McCants: 2003 Marvin Williams: 2005

Tyler Hansbrough: 2006 Bobby Frasor: 2006 Ty Lawson: 2007

Brandan Wright: 2007 Ed Davis: 2009

ALL-ACC DEFENSIVE TEAMS

Brendan Haywood: 2001 Jackie Manuel: 2004, 2005 Marcus Ginyard: 2008 Danny Green: 2009

176





STATISTICS FOR 1,000-POINT SCORERS

Year	Name	G	FG	FGA	PCT	3РТ	3PA	РСТ	FT	FTA	РСТ	OR	TR	AVG	AST	то	PF	STL	BLK	PTS	AVG
05-09	Hansbrough, Tyler	142	939	1752	53.6	12	38	31.6	982	124	1 79.1	482	1219	8.6	154	297	348	180	65	2872	20.2
74-78	Ford, Phil	123	865	1640	52.7	0	0	0.0	560	693	80.8	0	261	2.1	753	0	228	163	5	2290	18.6
80-84	Perkins, Sam	135	786	1364	57.6	12	28	42.9	561	705	79.6	0	1167	8.6	160	185	350	125	245	2145	15.9
54-57	Rosenbluth, Lennie	76	721	1571	45.9	0	0	0.0	603	815	74.0	0	790	10.4	0	0	210	0	0	2045	26.9
77-81	Wood, Al	126	825	1474	56.0	0	0	0.0	365	478	76.4	0	624	5.0	171	0	328	126	64	2015	16.0
67-70	Scott, Charles	91	805	1678	48.0	0	0	0.0	397	547	72.6	0	649	7.1	193	0	217	0	0	2007	22.1
65-68	Miller, Larry	91	765	1498	51.1	0	0	0.0	452	661	68.4	0	834	9.2	0	0	224	0	0	1982	21.8
95-98	Jamison, Antawn	104	787	1364	57.7	8	27	29.6	392	635	61.7	376	1027	9.9	93	183	256	93	85	1974	19.0
82-86	Daugherty, Brad	135	760	1226	62.0	0	1	0.0	392	560	70.0	0	1003	7.4	214	295	402	92	146	1912	14.2
73-77	Davis, Walter	119	754	1420	53.1	0	0	0.0	355	459	77.3	0	670	5.6	409	0	247	149	38	1863	15.7
64-67	Lewis, Bob	83	662	1352	49.0	0	0	0.0	512	660	77.6	0	510	6.1	0	0	194	0	0	1836	22.1
81-84	Jordan, Michael	101	720	1333	54.0	34	76	44.7	314	420	74.8	0	509	5.0	181	200	271	169	71	1788	17.7
76-80	O'Koren, Mike	117	643	1124	57.2	0	0	0.0	479	660	72.6	0	815	7.0	348	0	327	183	37	1765	15.1
89-93	Lynch, George	140	711	1369	51.9	11	32	34.4	314	482	65.1	431	1097	7.8	233	318	386	241	60	1747	12.5
02-05	McCants, Rashad	98	614	1263	48.6	221	553	41.5	272	377	72.1	147	397	4.1	204	221	237	145	61	1721	17.6
62-65	Cunningham, Billy	69	656	1387	47.3	0	0	0.0	397	633	62.7	0	1062	15.4	0	0	262	0	0	1709	24.8
87-91	Fox, Rick	140	633	1221	51.8	153	394	38.8	284	375	75.7	0	594	4.2	323	339	405	197	44	1703	12.2
06-09	Ellington, Wayne	115	616	1331	46.3	229	577	39.7	233	288	80.9	126	469	4.1	258	175	168	109	14	1694	14.7
83-87	Smith, Kenny	127	628	1226	51.2	87	213	40.8	293	356	82.3	0	283	2.2	768	373	185	195	6	1636	12.9
90-94	Montross, Eric	139	626	1070	58.5	0	0	0.0	375	601	62.4	381	941	6.8	86	211	408	63	169	1627	11.7
01-05	Williams, Jawad	128	591	1214	48.7	124	355	34.9	320	442	72.4	231	615	4.8	192	288	225	90	86	1626	12.7
88-92	Davis, Hubert	137	557	1118	49.8	197	453	43.5	304	371	81.9	98	248	1.8	179	135	129	108	23	1615	11.8
72-76	Kupchak, Mitch	119	651	1110	58.6	0	0	0.0	309	465	66.5	0	1006	8.5	160	0	214	15	32	1611	13.5
85-89	Lebo, Jeff	133	524	1095	47.9	211	493	42.8	308	367	83.9	0	327	2.5	580	263	284	159	7	1567	11.8
86-89	Reid, J.R.	96	584	972	60.1	0	0	0.0	384	575	66.8	0	731	7.6	159	292	304	109	86	1552	16.2
86-90	Williams, Scott	138	595	1080	55.1	4	17	23.5	314	496	63.3	0	861	6.2	124	266	443	140	161	1508	10.9
91-95	Williams, Donald	126	516	1192	43.3	221	572	38.6	239	321	74.5	62	252	2.0	202	132	130	93	6	1492	11.8
69-72	Wuycik, Dennis	87	519	880	59.0	0	0	0.0	431	517	83.4	0	556	6.4	193	0	266	0	0	1469	16.9
98-02	Capel, Jason	120	453	1022	44.3	164	437	37.5	377	458	82.3	214	807	6.7	329	257	302	123	23	1447	12.1
94-98	Williams, Shammond	134	460	1012	45.5	233	578	40.3	292	344	84.9	55	332	2.5	399	271	164	92	2	1445	10.8
97-01	Haywood, Brendan	141	541	849	63.7	0	0	0.0	329	554	59.2	323	839	6.0	118	223	345	47	304	1411	10.0
98-02	Lang, Kris	128	576	1078	53.4	0	1	0.0	240	387	62.0	219	678	5.3	74	155	216	81	81	1392	10.9
06-09	Lawson, Ty	105	463	896	51.7	112	278	40.3	337	432	78.0	65	303	2.9	608	219	205	184	10	1375	13.1
05-09	Green, Danny	145	491	1079	45.5	184	491	37.5		239	84.5	204	590	4.1	256	209	277	160	155	1368	9.4
66-69	Clark, Rusty	91	513	1003	51.1	0	0	0.0	313	448	69.9	0	929	10.2		0	282	0	0	1339	14.7
55-58	Brennan, Pete	81	413	991	41.7	0	0	0.0	506	715	70.8	0	854	10.5		0	248	0	0	1332	16.4
51-55	Lifson, Al	90	477	1211	39.4	0	0	0.0	368	581	63.3	0	154	3.9	0	0	0	0	0	1322	14.7
85-90	Madden, Kevin	134	519	893	58.1	29	84	34.5		346	66.2	0	475	3.5	217	210	199	100	35	1296	9.7
70-73	Karl, George	94	494	964	51.2	0	0	0.0	305	391	78.0	0	279	3.0	394	0	278	0	0	1293	13.8
99-01	Forte, Joseph	69	479	1055	45.4	111	302	36.8	221	273	81.0	99	399	5.8	210	169	138	121	12	1290	18.7
58-61	Larese, York	72	468	1057	44.3	0	0	0.0	351	441	79.6	0	407	5.7	73	0	206	0	0	1287	17.9
95-98	Carter, Vince	103	481	880	54.7	99	269	36.8	206	292	70.5	183	466	4.5	197	123	190	114	80	1267	12.3
71-74	Jones, Bobby	92	522	859	60.8	0	0	0.0	220	343	64.1	0	817	8.9	285	0	239	0	0	1264	13.7
96-00	Cota, Ed	138	438	969	45.2	93	250	37.2	292	398	73.4	106	517	3.7	1030	470	176	192	25	1261	9.1
02-05	Felton, Raymond	101	414	978	42.3		464	37.5		353	73.1	69	417	4.1	698	233	233	192	27	1260	12.5
95-99	Okulaja, Ademola	139	424	967	43.8		382	37.4		387	68.0	310	890	6.4	327	256	273	175	33	1254	9.0
83-87	Wolf, Joe	128	511	928	55.1		40	57.5			76.5	0	707		243	207	279	84	39	1231	9.6
79-82	Worthy, James	84	485	896	54.1	0	0	0.0	249		65.2	0	620		208	94		117	94	1219	14.5
02-05	May, Sean	77	442	862	51.3	0	11	0.0	329		71.7		771			183	188		94	1213	15.8
53-56	Vayda, Jerry	92	398	981	40.6	0	0	0.0	391		67.0	0	508		64	81	185		4	1187	12.9
80-84	Doherty, Matt	129	418	876	47.7		49	40.8			76.1	0	446		446	197	230		30	1165	9.0
87-91	Chilcutt, Pete	140	483	904	53.4	20	58	34.5			71.0	0	766		188	226	155		83	1150	8.2
93-96	McInnis, Jeff	100	403	878	45.9			39.7			71.9	63	277		435	200	177		0	1128	11.3
90-94	Reese, Brian	134	435	869	50.1	47		31.8			64.3		436		266	260	140		17	1113	8.3
92-96	Calabria, Dante	135	373	825	45.2			41.2			71.9	115	426		336	195	226		8	1098	8.1
93-95	Stackhouse, Jerry	69	353	712	49.6		110	35.5			72.0		456		162	198	129		76	1080	15.7
66-69	Bunting, Bill	95	398	774	51.4	0	0	0.0	273		74.0	0	612		42	0	264		0	1069	11.3
57-60	Shaffer, Lee	75	400	901	44.4		0	0.0	253		76.7	0	606		30	0	199		0	1053	14.0
68-71	Dedmon, Lee	89	378	786	48.1	0	0	0.0	263	300	67.8	0	729	0.2	180	U	303	U	U	1019 1018	11.4
44-48 50-53	Dillon, John Grimaldi, Vince	81	380 424	1261	33.6		0	0.0	258 170	310	54.8									1018	12.6
73-77	LaGarde, Tommy	102	367	630	58.3	0	0	0.0	273		76.3	0	545	5.3	82	0	191	11	46	1007	9.9
13-11	LaGarde, Torring	102	307	030	30.3	U	J	0.0	213	336	10.5	U	J 4 5	5.5	02	U	191		40	1007	9.9

Note: Complete statistics are not available for players prior to the formation of the Atlantic Coast Conference in 1953-54.





WINNING & LOSING STREAKS

ALL-TIME	WINNING	STREAK
----------	----------------	---------------

Games	Started	Ended
37	12/4/56 vs. Furman	12/21/57 by West Virginia (64-75)
34	12/15/23 vs. Durham Elks	2/2/25 by Harvard (22-23)
21	11/26/83 vs. Missouri	2/12/84 by Arkansas (64-65)
21	11/24/85 vs. UCLA	1/30/86 by Virginia (73-86)
20	12/12/67 vs. Kentucky	2/28/68 by South Carolina (86-87)
18	12/18/82 vs. Texas Pan American	2/13/83 by Villanova (53-56)
18	12/4/2000 vs. Miami (Fla.)	2/18/2001 by Clemson (65-75)
18	11/14/2007 at Davidson	1/19/2008 by Maryland (80-82)
17	1/11/46 vs. Virginia	2/23/46 by Little Creek A.B. (46-60)
17	11/14/97 vs. Middle Tennessee St	1/14/98 by Maryland (83-89) OT
16	2/5/82 vs. Furman	11/20/83 by St. John's (74-78) OT
16	12/3/86 vs. Stetson	2/1/87 by Notre Dame (58-60)
16	2/1/97 vs. Middle Tennessee St.	3/29/97 by Arizona (58-66)

ALL-TIME LOSING STREAK

Games	Started	Ended
8	12/20/50 by Eastern Kentucky	1/11/51 vs. Wake Forest (65-56)
6	2/3/21 by VMI	2/10/21 vs. Lynchburg Elks (38-15)
6	1/5/02 by Wake Forest	1/27/02 vs. Clemson (87-69)
5	1/17/39 by Wake Forest	1/31/39 vs. Wake Forest (56-54)
5	2/12/52 by South Carolina	12/1/53 vs. The Citadel (70-50)
5 5	1/31/02 by Duke	2/17/02 vs. Florida State (95-85)
5	1/22/03 by Maryland	2/8/03 vs. Florida State (61-60)
4	on 14 occasions (latest: 3/18/2001-	-11/28/2001)

HOME WINNING STREAK

Games	Started	Ended
32	1/12/26 vs. Durham YMCA	1/17/29 by South Carolina (25-28)
26	2/2/22 vs. Wofford	2/12/25 by South Carolina (27-28)
25	2/9/77 vs. Maryland	1/20/80 by Maryland (86-92)
25	3/4/92 vs. Georgia Tech	2/12/94 by Georgia Tech (89-96)
23	12/3/55 vs. Clemson	1/15/58 by NC State (57-58)
23	2/25/70 vs. Virginia Tech	1/25/73 by Virginia (78-84)
21	2/15/04 vs. Maryland	11/29/05 by Illinois (64-68)
21	2/21/07 vs. NC State	1/4/09 by Boston College (78-85)
19	1/26/37 vs. Virginia	1/3/39 by Princeton (20-30)
19	1/15/97 vs. NC State	2/21/98 by NC State (72-86)
18	2/26/86 vs. Virginia	1/21/88 by Duke (69-70)

HOME LOSING STREAK

Games	Started	Ended
5	1/5/02 by Wake Forest	2/17/02 vs. Florida State (95-85)
4	2/1/30 by Duke	2/21/30 vs. Virginia Tech (41-23)
4	12/4/43 by Cherry Point M.A.S.	1/11/44 vs. Florence A.A.B. (41-19)
4	3/4/01 by Duke	12/2/01 vs. Georgia Tech (83-77)
3	1/17/39 by Wake Forest	2/4/39 vs. VMI (43-41)
3	1/6/45 by South Carolina	1/24/45 vs. Virginia Tech (60-28)
3	1/26/52 by NC State	2/8/52 vs. The Citadel (80-62)
3	2/6/53 by Duke	12/11/53 vs. William & Mary (71-61)

SMITH CENTER WINNING STREAK

Games	Started	Ended
25	3/4/92 vs. Georgia Tech	2/12/94 by Georgia Tech (89-96)
21	2/15/04 vs. Maryland	11/29/05 by Illinois (64-68)
21	2/21/07 vs. NC State	1/4/09 by Boston College (78-85)
19	1/15/97 vs. NC State	2/21/98 by NC State (72-86)
18	2/26/86 vs. Virginia	1/21/88 by Duke (69-70)

SMITH CENTER LOSING STREAK

Games	Started	Ended
5	1/5/02 by Wake Forest	2/17/02 vs. Florida State (95-85)
4	3/4/01 by Duke	12/2/01 vs. Georgia Tech (83-77)
2 2 2	2/7/90 by NC State	2/28/90 vs. Georgia Tech (81-79)
2	2/6/96 by Maryland	2/17/96 vs. Virginia (71-66)
2	2/27/99 by Duke	12/12/99 vs. Tennessee Tech (85-59)
2	1/22/00 by UCLA	1/27/2000 vs. Maryland (75-63)
2	1/22/03 by Maryland	2/8/03 vs. Florida State (61-60)

CARMICHAEL AUDITORIUM WINNING STREAK

Games	Started	Ended
25	2/9/77 vs. Maryland	1/20/80 by Maryland (86-92)
23	2/25/70 vs. Virginia Tech	1/25/73 by Virginia (78-84)

CARMICHAEL AUDITORIUM LOSING STREAK

Games	Started	Ended
2	2/21/73 by Miami (Ohio)	12/5/73 vs. California (74-70)
2	2/3/81 by Virginia	2/21/81 vs. Clemson (75-61)
2	1/19/85 by Duke	2/7/85 vs. Virginia (82-73)

ROAD WINNING STREAK

Games	Started	Ended
23	3/7/22 vs. Duke	2/2/25 by Harvard (22-23)
14	12/27/45 vs. NYU	2/23/45 by Little Creek A.B. (46-60)
14	3/1/75 vs. Duke	1/19/77 by NC State (73-75)
14	11/14/07 vs. Davidson	1/11/09 by Wake Forest (89-92)
11	3/2/83 vs. Georgia Tech	2/12/84 by Arkansas (64-65)

ROAD LOSING STREAK


Games	Started	Ended
8	3/1/11 by Virginia	12/29/13 vs. Charlotte YMCA (43-32)
8	1/4/03 by Miami (Fla.)	11/24/03 vs. Davidson (91-68)
7	1/9/64 by Wake Forest	12/5/64 vs. South Carolina (82-71)
6	2/3/21 by VMI	2/10/21 vs. Lynchburg Elks (38-15)
6	1/16/43 by Washington & Lee	12/20/43 vs. Seymour Johnson Field
		(48-42)
6	2/18/01 by Clemson	1/27/02 vs. Clemson (87-69)
5	on eight occasions (latest: 2/2/02-3	3/4/02)

WINNING STREAK VS. ACC OPPONENTS

Games	Started	Ended
25	12/8/56 vs. Clemson	1/11/58 by Maryland (61-74)
25 17 17 16 15	3/4/67 vs. Duke	2/28/68 by South Carolina (86-87)
17	2/11/82 vs. Maryland	2/16/83 by Maryland (94-106)
16	1/8/86 vs. Maryland	3/8/87 by NC State (67-68)
15	1/7/84 vs. NC State	3/10/84 by Duke (75-77)
15	2/6/97 vs. Florida State	1/14/98 by Maryland (83-89) OT

LOSING STREAK VS. ACC OPPONENTS

Games	Started	Ended
5	1/5/02 by Wake Forest	1/27/02 vs. Clemson (87-69)
5	1/31/02 by Duke	2/17/02 vs. Florida State (95-85)
5	1/22/03 by Maryland	2/8/03 vs. Florida State (61-60)
4	1/19/54 by NC State	2/13/54 vs. Clemson (72-56)
4	2/3/62 by Duke	2/16/62 vs. Clemson (69-59)
4	2/18/64 by Maryland	3/5/64 vs. South Carolina (80-63)
4	2/19/92 by Virginia	3/4/92 vs. Georgia Tech (79-75)
4	3/8/96 by Clemson	1/15/97 vs. NC State (59-56)



Michael Jordan and Sam Perkins led the Tar Heels to a 21-game winning streak to begin the 1983-84 season.





R-BY-YEAR RECORDS

Southern

	Overall	Southern Conference	SC Tournament	Writers	Coaches	Postseason		
Year	W-L	W-L	Finish	Poll	Poll	Results	Head Coach	Captains
1910–11	7–4	**	i iiii3ii	1 011	1 011	results	Nat Cartmell	Marvin Ritch
1911–12	4–5						Nat Cartmell	Junius Smith
1912–13	4–7						Nat Cartmell	Ben Edwards
1913–14	10–8						Nat Cartmell	Meb Long
1914–15	6–10						Charles Doak	Meb Long
191 5 –15 1915–16	12–6						Charles Doak Charles Doak	John Johnson
1916–17	5–4						Howell Peacock	George Tennent
1917–18	9–3						Howell Peacock	George Tennent
1918–19	9–7						Howell Peacock	Reynolds Cuthbertson
1919–19	7–9						Fred Boye	Billy Carmichael
1919–20 1920–21	12–8						Fred Boye	Carlyle Shepard
1920–21	15–6	3–3, Tied 7th	Champion				No Coach	Cartwright Carmichael
1921–22			Champion Champion					
1922–23 1923–24	15–1	5–0, Tied 1st	Second Round				No Coach	Monk McDonald
	26–0	7–0, Tied 1st	Champion				Norman Shepard	Winton Green
1924–25	20–5	8–0, 1st	Champion				Monk McDonald	Jack Cobb
1925–26	20–5	7–0, Tied 1st	Champion				Harlan Sanborn	Bill Dodderer
1926–27	17–7	7–3, 8th	Semifinalist				James Ashmore	Bunn Hackney
1927–28	17–2	8–1, Tied 3rd	Round of 16				James Ashmore	Billy Morris
1928–29	17–8	12–2, 2nd	Quarterfinalist				James Ashmore	Rufus Hackney
1929–30	14–11	4–7, 16th	Round of 16				James Ashmore	Puny Harper
1930–31	15–9	6–6, Tied 9th	Quarterfinalist				James Ashmore	Artie Marpet
1931–32	16–5	6–3, Tied 5th	Finalist				George Shepard	Tom Alexander
1932–33	12–5	5–3, Tied 5th	Semifinalist				George Shepard	Wilmer Hines
1933–34	18–4	12–2, Tied 2nd	Semifinalist				George Shepard	Dave McCachren
1934–35	23–2	12–1, 1st	Champion				George Shepard	Stewart Aitken
1935–36	21–4	13–3, 2nd	Champion				Walter Skidmore	Jim McCachren
1936–37	18–5	14-3, 2nd	Finalist				Walter Skidmore	Earl Ruth
1937–38	16–5	13–3, 1st	Quarterfinalist				Walter Skidmore	Earl Ruth
1938–39	10–11	8–7, 7th	First Round				Walter Skidmore	Bill McCachren
1939–40	23–3	11–2, 2nd	Champion				Bill Lange	Ben Dilworth
1940–41	19–9	14–1, 1st	Quarterfinalist			NCAA Final 8	Bill Lange	George Glamack
1941–42	14–9	9–5, 7th	Quarterfinalist				Bill Lange	Bob Rose
1942–43	12–10	8–9, 11th	Did Not Compete				Bill Lange	George McCachren,
		, -					3.	George Payne
1943–44	17–10	9–1, 1st	Finalist				Bill Lange	Game Captains
1944–45	22–6	11–3, 4th	Champion				Ben Carnevale	Game Captains
1945–46	30–5	13–1, 1st	Semifinalist			NCAA Finalist	Ben Carnevale	Jim Hayworth
1946–47	19–8	10–2, 2nd	Finalist				Tom Scott	Jim Hamilton, Jim White
1947–48	20–7	11–4, 3rd	Semifinalist				Tom Scott	Bob Paxton
1948–49	20–8	13–5, 3rd	Semifinalist				Tom Scott	Dan Nyimicz
1949–50	17–12	13–6, 5th	Quarterfinalist				Tom Scott	Nemo Nearman
1950–51	12–15	9–8, 9th	Did Not Compete				Tom Scott	Hugo Kappler,
1930-31	12-15	9-0, 9til	Did Not Compete				TOTAL SCOUL	Charlie Thorne
1951–52	12–15	8–11, 11th	Did Not Compete				Tom Scott	Howard Deasy
1951–52	17–10	15–6, 8th	Quarterfinalist				Frank McGuire	Vince Grimaldi,
	1/-10	1:0-0 0111	Colanellinalist				CIAUK MUSTURA	VIIICE CITITIZIOI

SOUTHERN CONFERENCE TOTALS: 43 seasons 304–111 (73.3)

Regular-Seasor	n Titles. 8	Tournament	Championships

	Overall	ACC	ACC Tournament	Writers		Postseason		
Year	W–L	W–L	Finish	Poll	Poll	Results	Head Coach	Captains
1953–54	11–10	5–6, 5th	Quarterfinalist				Frank McGuire	Game Captains
1954–55	10–11	8–6, Tied 4th	Quarterfinalist				Frank McGuire	Al Lifson, Paul Likins
1955–56	18–5	11–3, Tied 1st	Semifinalist	13th	11th		Frank McGuire	Jerry Vayda
1956–57	32–0	14–0, 1st	Champion	1st	1st	NCAA Champs	Frank McGuire	Lennie Rosenbluth
1957–58	19–7	10-4, Tied 2nd	Finalist	13th	12th		Frank McGuire	Pete Brennan
1958–59	20–5	12-2, Tied 1st	Finalist	9th	6th	NCAA 1st Rd.	Frank McGuire	Danny Lotz
1959–60	18–6	12-2, Tied 1st	Semifinalist		14th		Frank McGuire	Harvey Salz
1960-61	19–4	12–2, 1st	Did Not Compete	5th	6th		Frank McGuire	Doug Moe, York Larese, Dick
								Kepley
1961–62	8–9	7–7, Tied 4th	Quarterfinalist				Dean Smith	Jim Hudock
1962–63	15–6	10-4, 3rd	Semifinalist				Dean Smith	Larry Brown, Yogi Poteet
1963–64	12–12	6-8, 5th	Semifinalist				Dean Smith	Mike Cooke,
								Charlie Shaffer
1964–65	15–9	10-4, Tied 2nd	Quarterfinalist				Dean Smith	Billy Cunningham
1965–66	16–11	8–6, Tied 3rd	Semifinalist				Dean Smith	Bob Bennett, John Yokley
1966–67	26–6	12–2, 1st	Champion	4th	3rd	NCAA 4th Place	Dean Smith	Tom Gauntlett, Bob Lewis
1967–68	28–4	12–2, 1st	Champion	4th	4th	NCAA Finalist	Dean Smith	Larry Miller
1968–69	27–5	12–2, 1st	Champion	4th	2nd	NCAA 4th Place	Dean Smith	Joe Brown, Bill Bunting,
								Rusty Clark, Dick Grubar,
								Gerald Tuttle
1969–70	18–9	9–5, Tied 2nd	Quarterfinalist			NIT First Round	Dean Smith	Jim Delany, Eddie Fogler,
								Charles Scott





CAROLINA BASKETBALL 2009-10



Year	Overall W-L	ACC W-L	ACC Tournament Finish	Writers Poll	Poll	Postseason Results	Head Coach	Captains
1970–71	26–6	11–3, 1st	Finalist	13th	13th	NIT Champion	Dean Smith	Lee Dedmon, Dale Gipple
1971–72	26–5	9–3, 1st	Champion	2nd	2nd	NCAA 3rd Place	Dean Smith	Steve Previs, Dennis Wuycik
1972–73	25–8	8–4, 2nd	First Round	11th	12th	NIT 3rd Place	Dean Smith	Donn Johnston, George Karl
1973–74	22–6	9–3, Tied 2nd	Semifinalist	12th	8th	NIT First Round	Dean Smith	Darrell Elston, Bobby Jones
1974–75	23–8	8–4, Tied 2nd	Champion	9th	10th	NCAA Final 16	Dean Smith	Mickey Bell, Brad Hoffman, Ed Stahl
1975–76	25–4	11–1, 1st	Finalist	8th	6th	NCAA 1st Rd.	Dean Smith	Bill Chambers, Dave Hanners, Mitch Kupchak
1976–77	28–5	9–3, 1st	Champion	5th	3rd	NCAA Finalist	Dean Smith	Bruce Buckley, Woody Coley, Walter Davis, John Kuester, Tommy LaGarde
1977–78	23–8	9–3, 1st	Semifinalist	16th	10th	NCAA 1st Rd.	Dean Smith	Phil Ford, Tom Zaliagiris
1978–79	23–6	9–3, Tied 1st	Champion	9th	3rd	NCAA 2nd Rd.	Dean Smith	Dudley Bradley, Ged Doughton
1979–80	21–8	9–5, Tied 2nd	Semifinalist	15th	15th	NCAA 2nd Rd.	Dean Smith	Dave Colescott, Mike O'Koren, John Virgil, Jeff Wolf, Rich Yona kor
1980–81	29–8	10–4, 2nd	Champion	6th	6th	NCAA Finalist	Dean Smith	Pete Budko, Eric Kenny, Mike Pepper, Al Wood
1981–82	32–2	12–2, Tied 1st	Champion	1st	1st	NCAA Champion	Dean Smith	Jeb Barlow, Jimmy Black, Chris Brust
1982–83	28–8	12-2, Tied 1st	Semifinalist	8th	8th	NCAA Final 8	Dean Smith	Jim Braddock
1983–84	28–3	14–0, 1st	Semifinalist	1st	1st	NCAA Final 16	Dean Smith	Matt Doherty, Cecil Exum, Sam Perkins
1984–85	27–9	9–5, Tied 1st	Finalist	7th	7th	NCAA Final 8	Dean Smith	Buzz Peterson
1985–86	28–6	10-4, 3rd	Quarterfinalist	8th	8th	NCAA Final 16	Dean Smith	Brad Daugherty, Steve Hale
1986–87	32–4	14–0, 1st	Finalist	2nd	3rd	NCAA Final 8	Dean Smith	Kenny Smith, Joe Wolf
1987–88	27–7	11–3, 1st	Finalist	7th	8th	NCAA Final 8	Dean Smith	Joe Jenkins, Ranzino Smith
1988–89	29–8	9-5, Tied 2nd	Champion	5th	4th	NCAA Final 16	Dean Smith	Steve Bucknall, Jeff Lebo
1989–90	21-13	8–6, Tied 3rd	Quarterfinalist			NCAA Final 16	Dean Smith	Kevin Madden, Scott Williams
1990–91	29–6	10-4, 2nd	Champion	4th	4th	NCAA Final 4	Dean Smith	Pete Chilcutt, Rick Fox, King Rice
1991–92	23-10	9–7, 3rd	Finalist	18th	12th	NCAA Final 16	Dean Smith	Hubert Davis
1992–93	34–4	14–2, 1st	Finalist	4th	1st	NCAA Champion	Dean Smith	George Lynch, Henrik Rodl
1993–94	28-7	11-5, 2nd	Champion	1st	9th	NCAA 2nd Rd.	Dean Smith	Eric Montross, Derrick Phelps
1994–95	28-6	12-4, Tied 1st	Finalist	4th	3rd	NCAA Final 4	Dean Smith	Pearce Landry, Pat Sullivan, Donald Williams
1995-96	21-11	10-6, 3rd	Quarterfinalist	25th	24th	NCAA 2nd Rd.	Dean Smith	Dante Calabria
1996-97	28-7	11-5, Tied 2nd	Champion	4th	4th	NCAA Final 4	Dean Smith	Serge Zwikker Shammond Williams
1997-98	34-4	13-3, 2nd	Champion	1st	3rd	NCAA Final 4	Bill Guthridge	Shammond Williams, Makhtar Ndiaye
1998-99	24-10	10-6, 3rd	Finalist	13th	18th	NCAA 1st Rd.	Bill Guthridge	Ademola Okulaja
1999-00	22-14	9-7, Tied 3rd	Quarterfinalist		11th	NCAA Final 4	Bill Guthridge	Ed Cota
2000-01	26-7	13-3, Tied 1st	Finalist	6th	10th	NCAA 2nd Rd.	Matt Doherty	Brendan Haywood
2001-02	8-20	4-12, Tied 7th	Quarterfinalist				Matt Doherty	Jason Capel, Kris Lang
2002-03	19-16	6-10, Tied 6th	Semifinalist			NIT Quarterfinalist	Matt Doherty	Jonathan Holmes, Will Johnson
2003-04	19-11	8-8, 5th	Quarterfinalist	18th	22nd	NCAA 2nd Rd.	Roy Williams	(no captains selected)
2004-05	33-4	14-2, 1st	Semifinalist	2nd	1st	NCAA Champion	Roy Williams	Jackie Manuel, Melvin Scott, Jawad Williams
2005-06	23-8	12-4, 2nd	Semifinalist	10th	14th	NCAA 2nd Rd.	Roy Williams	David Noel, Byron Sanders
2006-07	31-7	11-5, Tied 1st	Champion	4th	Tied 5th	NCAA Final 8	Roy Williams	Wes Miller, Reyshawn Terry
2007-08	36-3	14-2, 1st	Champion	1st	Tied 3rd		Roy Williams	Quentin Thomas, Marcus Ginyard
2008-09	34-4	13-3, 1st	Semifinalist	2nd	1st	NCAA Champion	Roy Williams	Bobby Frasor, Danny Green, Tyler Hansbrough
OVERALL 8	& ACC TOTA	LS						, g

OVERALL & ACC TOTALS 99 1,984-703 575-226 seasons (73.8) (71.8)

27 ACC Regular-Season Titles 43 Top-25 Media Poll Finishes 45 Top-25 Coaches Poll Finishes 41 NCAA, 5 NIT Appearances

17 ACC Tournament Championships

Five NCAA Championships

18 NCAA Final Fours





ES SINCE 1953-54

(For years prior to 1953-54, please see Tar-HeelBlue.com.)

*Indicates overtime game
**Indicates double-overtime game

***Indicates triple-overtime game

1953-54 Record: 11-10; H: 6-3, A: 4-3, N: 1-4 ACC 5-6, 5th Place Coach: Frank McGuire

D11	William & Mary	Н	W	71-61
	South Carolina	Н	W	82-56
D19	Clemson	Н	W	85-48
Dixi	e Classic			
D28	Navy	RAL	L	62-86
D29	Seton Hall	RAL	L	63-73
D30	Oregon State (-/4)	RAL	L	53-65
J8	The Citadel	Н	W	83-42
J9	Wake Forest	Α	W	66-65
J11	Davidson	Α	W	70-54
J16	Virginia	Н	W	78-66
J19	NC State	Н	L	77-84
F2	Washington & Lee	LYN	W	69-60
F4	Duke (-/8)	Α	L	47-63
F8	Virginia	Α	L	69-83
F11	Wake Forest	Н	L	62-76
F13	Clemson (-/14)	Α	W	72-56
F16	Davidson	Н	W	89-69
F20	Duke (-/14)	Н	L	63-67
F24	NC State	Α	L	48-57
F27	The Citadel	Α	W	79-52
ACC	C Tournament			
M4	NC State (-/18)	RAL	L	51-52

Monogram Winners: Dick Kocornik, Al Lifson, Paul Likins, Albert Long, Bud Maddie, Gerry McCabe, Tony Radovich, Cooper Taylor, Jerry Vayda, Skippy Winstead.

1954-55 Record: 10-11; H: 4-3, A: 4-5, N: 2-3 ACC 8-6, Tied 4th Place Coach: Frank McGuire

D4	Clemson	Н	W	99-66
D9	South Carolina	Н	W	88-69
D11	William & Mary	Α	L	76-79
D18	Maryland	Н	L	60-70
Dixi	e Classic			
D27	S. California (-/13)	RAL	W	67-58
D28	NC State (-/2)	RAL	L	44-47
D29	Duke (-/18)	RAL	W	65-52
J3	LSU	Α	L	77-84
J4	Alabama (-/13)	Α	L	55-77
J8	Wake Forest	Н	W	95-78
J11	Virginia	Н	W	96-87
J14	South Carolina	Α	W	73-64
J15	Clemson	Α	W	95-87
J18	NC State (-/2)	Α	W	84-80
F4	Duke	Н	L	68-91
F11	Virginia	GBO	L	73-98
F12	Maryland (-/11)	Α	L	61-63
F16	Wake Forest	Α	W	83-79
F22	NC State (-/6)	Н	L	75-79
F25	Duke	Α	L	74-96
ACC	Tournament			
МЗ	Wake Forest	RAL	L	82-95

Monogram Winners: Buddy Clark, Frank Goodwin, Hilliard Greene, Willis Henderson, Al Lifson, Paul Likins, Gerry McCabe, Tony Radovich, Lennie Rosenbluth, Ed Sutton, Jerry Vavda, Bob Young,

Record: 18-5; H: 10-0, A: 3-3, N: 5-2 ACC 11-3, Regular-Season Champion Coach: Frank McGuire

D3	Clemson	Н	W	73-58
D9	Georgia Tech	CHAR	W	88-76
D10	South Carolina	Н	W	92-75
D14	Alabama (16/5)	Н	W	99-77
D17	Maryland (16/-)	Α	W	68-62
Dixie	Classic			
	Villanova (4/-)	RAL	W	86-63
D30	Duke (4/8)	RAL	W	74-64
D31	NC State (4/3)	RAL	L	60-82
J3	LSU (4/-)	Н	W	95-69
J7	Wake Forest (5/-)	Α	L	71-76



Lennie Rosenbluth led UNC's undefeated 1957 NCAA championship team.

J10	Virginia (5/-)	Н	W	101-65
J13	S. Carolina (9/-)	CHAR	W	75-73
J14	Clemson (9/-)	Α	W	103-99
J16	Maryland (9/-)	Н	W	64-55
J18	NC State (9/3)	Н	W	73-69
F4	Duke (9/10)	Α	L	59-64
F7	Wm & Mary (9/-)	Н	W	115-63
F11	Virginia (12/-)	Α	W	83-72
F15	Wake Forest (10/-)	Н	W	77-73
F21	NC State (10/6)	Α	L	73-79
F24	Duke (9/11)	Н	W	73-65
ACC	Tournament			
M1	Virginia (8/-)	RAL	W	81-77
M2	Wake Forest (8/20)	RAL	L	56-77

Monogram Winners: Pete Brennan, Bob Cunningham, Hilliard Greene, Tommy Kearns, Gerry McCabe, Joe Quigg, Tony Radovich, Ken Rosemond, Lennie Rosenbluth, Roy Searcy, Jerry Vayda, Bob Young.

1956-57 Record: 32-0; H: 8-0, A: 8-0, N: 16-0 ACC 14-0, Regular-Season & Tournament Champion **NCAA** Champion Coach: Frank McGuire

D4	Furman	Н	W	94-66
D8	Clemson	CHAR	W	94-75
D12	G. Washington (6/-)	NOR	W	82-55
D15	S. Carolina (6/-)	Α	W*	90-86
D17	Maryland (6/-)	Н	W	70-61
D20	NYU (3/-)	NYC	W	64-59
D21	Dartmouth (3/-)	BOS	W	89-61
D22	Holy Cross (3/-)	BOS	W	83-70
Dixie	Classic			
D27	Utah (2/-)	RAL	W	97-76
D28	Duke (2/9)	RAL	W	87-71
D29	Wake Forest	RAL	W	63-55
J8	Wm. & Mary (2/-)	Α	W	71-61
J11	Clemson (2/-)	Н	W	86-54
J12	Virginia (2/-)	Н	W	102-90
J15	NC State (2/-)	Α	W	83-57
J30	W. Carolina (1/-)	Α	W	77-59
F5	Maryland (1/-)	Α	W**	65-61
F9	Duke (1/-)	Н	W	75-73
F11	Virginia (1/-)	Α	W	68-59
F13	Wake Forest (1/11)	Н	W	72-69
F19	NC State (1/-)	Н	W	86-57
F22	S. Carolina (1/-)	Н	W	75-62
F26	Wake Forest (1/13)	Α	W	69-64
M1	Duke (1/-)	Α	W	86-72
ACC	Tournament			
M7	Clemson (1/-)	RAL	W	81-61
M8	Wake Forest (1/20)	RAL	W	61-59
M9	S. Carolina (1/-)	RAL	W	95-75
NCA	A East Regional			
M12	Yale (1/-)	NYC	W	90-74
M15	Canisius (1/20)	PHI	W	87-75
M16	Syracuse (1/-)	PHI	W	67-58

NCAA Final Four W*** 74-70 M22 Michigan St. (1/11) M23 Kansas (1/2) W*** 54-53

Monogram Winners: Pete Brennan, Bob Cunningham, Gehrmann Holland, Tommy Kearns, Danny Lotz, Joe Quigg, Tony Radovich, Ken Rosemond, Lennie Rosenbluth, Roy Searcy, Bob Young.

1957-58 1957-58 Record: 19-7; H: 6-2, A: 6-2, N: 7-3 ACC 10-4, Tied 2nd Place Coach: Frank McGuire

D7	Clemson	Н	W	79-55
D10	Geo. Washington	Α	W	86-59
D12	Furman (1/-)	CHAR	W	91-74
D14	S. Carolina (1/-)	Н	W	70-58
Univ	ersity of Kentucky Inv	/itation	al	
	Minnesota (1/10)	LEX	W	73-67
D21	W. Virginia (1/8)	LEX	L	64-75
Dixie	Classic			
	St. Louis (4/18)	RAL	W	63-48
D27	Duke (4/-)	RAL	W	76-62
D28	NC State (4/13)	RAL	W	39-30
J4	Wake Forest (4/-)	Н	W	71-45
J7	Wm. & Mary (4/-)	Н	W	79-63
J9	Virginia (3/-)	Н	W	82-66
J11	Maryland (3/11)	Α	L	61-74
J15	NC State (6/20)	Н	L*	57-58
J18	Clemson (6/-)	Α	W	90-81
F1	S. Carolina (7/-)	Α	W	115-88
F8	Duke (7/13)	Н	L	75-91
F11	Virginia (7/-)	Α	W	73-66
F13	Wake Forest (11/-)	Α	W	60-57
F15	Notre Dame (11/-)	CHI	L	70-89
F18	NC State (11/9)	Α	W	81-69
F22	Maryland (16/14)	Н	W	66-59
F28	Duke (9/6)	Α	L	46-59
ACC	Tournament			
M6	Clemson (13/-)	RAL	W	62-51
M7	NC State (13/14)	RAL	W	64-58
M8	Maryland (13/17)	RAL	L	74-86

Monogram Winners: Pete Brennan, John Crotty, Bob Cunningham, Tommy Kearns, Dick Kepley, Danny Lotz, Grey Poole, Harvey Salz, Roy Searcy, Lee Shaffer, Ray Stanley.

1958-59 Record: 20-5; H: 6-0, A: 5-2, N: 9-3 ACC 12-2, Regular-Season Champion NCAA 1st Round Coach: Frank McGuire

-	01			00.07
D3		Н	W	83-67
D8	Virginia	Н	W	83-61
	S. Carolina (13/-)	Α	W	70-57
	Grass Festival			
	Notre Dame (10/-)	LOU	W	81-77
	N'Western (10/6)	LOU	W	78-64
	Classic			
D29	Yale (3/-)	RAL	W	92-65
D30	Michigan St. (3/7)	RAL	L	58-75
D31	Cincinnati (4/2)	RAL	W	90-88
J3	Notre Dame (3/-)	CHAR	W	69-54
J8	Wake Forest (3/-)	Н	W	44-34
J14	NC State (3/1)	Α	W	72-68
Nort	h-South Doubleheade	er		
J30	Clemson (2/-)	CHAR	W	60-46
J31	S. Carolina (2/-)	CHAR	W	62-50
F4	Maryland (2/-)	Н	W	64-57
F6	Duke (2/-)	Α	W	89-80
F12	Wake Forest (2/-)	Α	W	75-66
F14		Α	W	76-57
F18		Н	W	74-67
F21		Α	Ĺ	51-69
F25	Virginia (3/-)	Α	L	68-69
F28	Duke (3/-)	Н	W	72-62
	Tournament			
M5	Clemson (5/-)	RAL	W	93-69
M6	Duke (5/-)	RAL	W	74-71
M7	NC State (5/10)	RAL	ï	56-80
	A East Regional	TO AL	_	00 00
	Navy (9/-)	NYC	1	63-76
IVI I U	1444 y (3/-)	1410	_	03-70

Monogram Winners: Lou Brown, John Crotty, Hugh Donohue, Gehrmann Holland, Dick Kepley, York Larese, Danny Lotz, Doug Moe, Grey Poole, Harvey Salz, Lee Shaffer, Ray

1959-60 Record: 18-6; H: 5-1, A: 4-0, N: 9-5 ACC 12-2, Regular-Season Champion Coach: Frank McGuire

D5	South Carolina	Н	W	93-56
D11	Kansas	RAL	W	60-49
D12	Kansas State	RAL	W	68-52
Univ	ersity of Kentucky Inv	vitation	al	
D18	Kentucky (-/13)	LEX	L	70-76
D19	St. Louis (-/7)	LEX	L	52-68
Dixie	Classic			
D28	Minnesota	RAL	W	72-65
D29	Duke (-/18)	RAL	W	75-53
D30	Wake Forest (-/19)	RAL	L	50-53
J2	Notre Dame	CHAR	W	75-65
J9	Wake Forest (19/8)	GBO	W	62-59
J13	NC State (16/-)	Н	W	62-51
J16	Virginia (16/-)	GBO	W	76-57
F3	Maryland (17/-)	Α	W	75-66
F8	Clemson (17/-)	Α	W	73-54
F11	Wake Forest (13/-)	Н	L	69-80
F13	Duke (13/-)	Н	W	84-57
F17	NC State (19/-)	Α	W	66-62
Nort	h-South Doubleheade	er		
F19	Clemson (19/-)	CHAR	W	85-80
F20	S. Carolina (19/-)	CHAR	L	81-85
F23	Maryland	Н	W	81-64
F25	Virginia	Н	W	97-58
F27	Duke	Α	W	75-50
ACC	Tournament			
МЗ	Virginia (16/-)	RAL	W	84-63
M4	Duke (16/-)	RAL	L	69-71


Monogram Winners: Lou Brown, John Crotty, Hugh Donohue, Jim Hudock, York Larese, Doug Moe, Grey Poole, Yogi Poteet, Harvey Salz, Lee Shaffer, Ray Stanley, Donnie Walsh

Record: 19-4; H: 7-0, A: 6-3, N: 6-1 ACC 12-2, Regular-Season Champion Coach: Frank McGuire

D5	LSU	Н	W	77-61
D6	Virginia	Н	W	81-47
D13	Kentucky (5/20)	GBO	L	65-70
D16	Kansas St. (5/20)	Α	L	69-77
D17	Kansas (5/16)	Α	W	78-70
D19	Creighton (5/-)	Α	W	72-64
Dixi	Classic			
D29	Maryland (11/-)	RAL	W	81-57
D30	Villanova (11/-)	RAL	W	87-67
D31	Duke (11/6)	RAL	W	76-71
J7	Notre Dame (6/-)	CHAR	W	73-71
J10	Wake Forest (6/-)	Н	W	83-74
J14	Virginia (7/-)	Α	W	92-70
J16	Maryland (7/-)	Α	W	58-52
J18	NC State (6/-)	Α	W	97-66
J31	Clemson (4/-)	Н	W	77-46
F2	Maryland (5/-)	Н	W	63-56
F4	Duke (5/4)	Α	L	77-81
F8	S. Carolina (6/-)	Α	L	82-89
F11	Wake Forest (6/-)	Α	W	93-78
F15	NC State (7/-)	Н	W	62-56
Nort	h-South Doubleheade	er		
	S. Carolina (7/-)	CHAR		92-68
	Clemson (7/-)	CHAR		61-55
F25	Duke (7/6)	Н	W*	69-66

Monogram Winners: Larry Brown, Martin Conlon, Jim Hudock, Harry Jones, Dick Kepley, Dieter Krause, York Larese, Ken McComb, Doug Moe, Yogi Poteet, Donnie Walsh.

Record: 8-9; H: 4-2, A: 1-4, N: 3-3 ACC 7-7, Tied 4th Place Coach: Dean Smith





North-South Doubleheader

F	16	Clemson	CHAR	W	69-59
F	17	South Carolina	CHAR	L	82-97
F	19	Maryland	Н	W	70-67
F	24	Duke (-/8)	Н	L	74-82
F	ACC	Tournament			
Ν	<i>l</i> 11	South Carolina	RAL	L	55-57

Monogram Winners: Bruce Bowers, Larry Brown, Charlie Burns, Peppy Callahan, Mike Cooke, Hugh Donohue, Jim Hudock, Harry Jones, Art Katz, Dieter Krause, Bryan Mc-Sweeney, Charlie Shaffer, Richard Vinroot,

1962-63 Record: 15-6; H: 6-2, A: 6-3, N: 3-1 ACC 10-4, 3rd Place Coach: Dean Smith

D1	Georgia	Н	W	89-65
D5	Clemson	Н	W	64-48
D8	South Carolina	Α	W	75-65
D15	Indiana	Α	L	76-90
D17	Kentucky	Α	W	68-66
J2	Yale	Н	W	86-77
J5	Notre Dame	Α	W*	76-68
J9	Wake Forest (10/-)	Α	L	70-78
J14	Maryland (10/-)	Α	W	78-56
J16	NC State	Н	W*	67-65
J19	Virginia	Α	W	86-81
F2	Duke (-/3)	Н	L	69-77
F7	Maryland	Н	W	82-68
F9	Wake Forest	Н	L	71-72
F12	NC State	Α	W	68-63
Nort	h-South Doubleheade	er		
F15	South Carolina	CHAR	W	78-74
F16	Clemson	CHAR	W	79-63
F20	Virginia	Н	W	85-73
F23	Duke (-/2)	Α	L	93-106
ACC	Tournament			
F28	South Carolina	RAL	W	93-76
M1	Wake Forest	RAL	L	55-56

Monogram Winners: Bill Brown, Larry Brown, Charlie Burns, Peppy Callahan, Mike Cooke, Billy Cunningham, Bill Galantai, Art Katz, Dieter Krause, Bryan McSweeney, Yogi Poteet, Ray Respess, Charlie Shaffer.

1963-64 Record: 12-12; H: 6-2, A: 2-8, N: 4-2 ACC 6-8, 5th Place Coach: Dean Smith

Н

D2 South Carolina

W 92-87

02	Oddin Garolina		vv	32-01
D3	Clemson	Α	L**	64-66
D7	Indiana	CHAR	W	77-70
D9	Kentucky (-/9)	Α	L	80-100
D14	LSU	Α	W	76-71
D16	Tulane	Α	W	109-81
D18	Georgia	Н	W	99-71
J4	Notre Dame	GBO	W	78-68
J9	Wake Forest	Α	L	71-80
J11	Duke (-/9)	Α	L	64-84
J13	Maryland	Н	W	97-88
J15	NC State	Н	W	79-71
J18	Virginia Tech	Н	L**	88-90
F3	Virginia	Н	W	89-76
F8	Wake Forest	Н	W	81-73
F12	NYU	Α	L	68-69
Nort	h-South Doubleheade	r		
F14	Clemson	CHAR	L**	90-97
F15	South Carolina	CHAR	W	84-81
F18	Maryland	Α	L	64-74
F22	NC State	Α	L	49-51
	Virginia	Α	L	64-79
F29	Duke (-/4)	Н	L	69-104
ACC	Tournament			
M5	South Carolina	RAL	W	80-63
M6	Duke (-/4)	RAL	L	49-65

Monogram Winners: Bob Bennett, Bill Brown, Mike Cooke, Billy Cunningham, Bill Galantai, Billy Harrison, Pud Hassel, Ray Hassel, Art Katz, Bryan McSweeney, Ray Respess, Charlie Shaffer, John Yokley.



The 1961-62 team was Dean Smith's first as Carolina's head coach. Hall of Fame coach Larry Brown (kneeling, third from right) was a member of that squad.


1964-65 Record: 15-9; H: 5-2, A: 4-5, N: 6-2 ACC 10-4, Tied 2nd Place Coach: Dean Smith

D1	Clemson (13/-)	Н	W	77-59
D3	Georgia (13/-)	Α	L	61-64
D5	S. Carolina (13/-)	Α	W	82-71
D7	Kentucky (13/11)	CHAR	W	82-67
D10	Tulane	Н	W	111-74
D12	Indiana	Α	L	81-107
D14	Vanderbilt (-/3)	GBO	W	84-78
Virgi	inia Tech Tournament			
D18	Mississippi State	BL	W	84-80
D19	Alabama	BL	L	61-66
D21	Florida	Α	L	54-73
J4	Maryland	Α	L	68-76
J6	Wake Forest	Α	L	85-107
J9	Duke (-/8)	Α	W	65-62
	NC State	Н	L	62-65
	Virginia	Α	W	87-80
J30	Maryland	Н	L	81-90
F6	NYU	GBO	W	100-78
F9	Wake Forest	Н	W	107-91
	NC State	Α	W	69-68
	h-South Doubleheade	-		
F19		CHAR		76-63
F20		CHAR	• •	86-84
F23	Virginia	Н		105-101
F27	Duke (-/5)	Н	W	71-66
	Tournament			
M4	Wake Forest	RAL	L	76-92

Monogram Winners: Bob Bennett, Bill Brown, Billy Cunningham, Tom Gauntlett, Pud Hassel, Ray Hassel, Bob Lewis, Mark Mirken, Ian Morrison, Ray Respess, Jim Smithwick, John Yokley.

1965-66 Record: 16-11; H: 8-2, A: 2-7, N: 6-2 ACC 8-6, Tied 3rd Place Coach: Dean Smith

D1	Clemson	Α	L	74-84
D4	William & Mary	Н	W	82-68
D6	Ohio State	Α	W	82-72
D8	Richmond	Н	W	127-76
D11	Vanderbilt (-/4)	Α	L	72-81
D16	Florida State	Н	W	115-80
D18	Florida	CHAR	W	66-59
D27	Princeton	GBO	W	75-61
Triar	ngle Doubleheader			
D30	Utah	RAL	W	90-85
D31	West Virginia	RAL	L	97-102
J3	Maryland	Н	W	67-52
J5	Wake Forest	Α	W	99-83



"The Kangaroo Kid" Billy Cunningham was an Academic All-America at Carolina and a member of the Naismith Hall of Fame.

J8	Duke (-/1)	Н	L	77-88
J13	NC State	Н	W	83-75
J15	Virginia	Α	L	69-70
F3	Wake Forest	Н	W	115-87
F5	Maryland	Α	L	66-77
F7	South Carolina	Н	W	104-70
F9	NYU	Α	L	78-83
F12	Virginia Tech	Н	L	75-81
F15	NC State	Α	L	77-87
Nor	th-South Doubleheade	er		
F18	Clemson	CHAR	W	70-66
F19	South Carolina	CHAR	W	83-71
F22	Virginia	Н	W	81-79
F26	Duke (-/2)	Α	L	63-77
ACC	Tournament			
M3	Maryland	RAL	W	77-70
M4	Duke (-/2)	RAL	L	20-21
Mor	ogram Winners: Bob	Bennett	, Gre	g

Campbell, Ralph Fletcher, Jim Frye, Tom Gauntlett, Dickson Gribble, Ray Hassell, Bob Lewis, Larry Miller, Mark Mirkin, Donnie Moe, Jim Moore, Mike Smith, Jim Smithwick, John Yokley.

1966-67

Record: 26-6; H: 8-1, A: 6-2, N: 12-3 ACC 12-2, Regular-Season & Tournament Champion, NCAA Final Four Coach: Dean Smith

D1	Clemson (9/-)	Н	W	76-65
D3	Penn State (9/-)	GBO	W	93-63
D9	Tulane (8/-)	Н	W	92-69
D13	Kentucky (8/4)	Α	W	64-55
D17	' NYU (6/-)	GBO	W	95-58
Tan	npa Invitational Tour	nament		
D19	Columbia (6/-)	TAM	W	98-66



D20	Florida State (6/-)	TAM	W	81-54
D27	Furman (3/-)	GBO	W	101-56
D30	Ohio State (3/-)	CHAR	W	105-82
J2	Princeton (3/-)	Н	L	81-91
J4	Wake Forest (3/-)	Α	W	76-74
J7	Duke (3/-)	Α	W	59-56
J11	NC State (5/-)	Н	W	79-78
J28	Virginia (2/-)	Н	W	103-76
F4	Maryland (2/-)	Н	W	85-77
F7	Virginia (2/-)	Α	W	79-75
F9	Wake Forest (2/-)	Н	W	75-73
F11	Ga. Tech (2/-)	Α	L	80-82
F14	NC State (2/-)	Α	W	77-60
Nort	h-South Doubleheade			
F17	S. Carolina (4/-)	CHAR	W	80-55
F18	Clemson (4/-)	CHAR	L	88-92
F22	Maryland (5/-)	Α	W	79-78
F25	Virginia Tech (5/-)	Н	W	110-78
M1	S. Carolina (3/-)	Α	L	57-70
M4	Duke (3/-)	Н	W	92-79
ACC	Tournament			
M9	NC State (4/-)	GBO	W	56-53
M10	Wake Forest (4/-)	GBO	W	89-79
M11	Duke (4/-)	GBO	W	82-73
NCA	A East Regional			
M17	Princeton (4/5)	CP	W	78-70
M18	Boston Coll. (4/9)	CP	W	96-80
NCA	A Final Four			
	Dayton (4/-)	LOU	L	62-76
M25	Houston (4/7)	LOU	L	62-84

Monogram Winners: Jim Bostick, Joe Brown, Bill Bunting, Rusty Clark, Ralph Fletcher, Jim Frye, Tom Gauntlett, Dick Grubar, Bob Lewis, Larry Miller, Mark Mirken, Donnie Moe, Gerald Tuttle.

1967-68 Record: 28-4; H: 8-1, A: 6-2, N: 14-1 ACC 12-2, Regular-Season & Tournament Champion, NCAA Finalist Coach: Dean Smith

D2	Virginia Tech (4/-)	Н	W	89-76
D6	Kent (5/-)	Н	W	107-83
D9	Vanderbilt (5/8)	Α	L	76-89
D12	Kentucky (5/4)	GBO	W	84-77
D16	Princeton (7/10)	GBO	W	71-63



Larry Miller was named ACC Player of the Year in 1967 and 1968.

Farl	West Classic			
	Stanford (5/-)	PORT	W	87-78
D29		PORT	W	86-84
D30		PORT	W	68-61
J3	Wake Forest (3/-)	Н	W	74-62
J6	Duke (3/-)	Н	W	75-72
J10	NC State (3/-)	Α	W	68-66
J13	Clemson (3/-)	Α	W	115-83
J27	Ga. Tech (3/-)	CHAR	W	82-54
F1	Florida State (3/-)	Н	W	86-80
F3	Maryland (3/-)	Α	W	73-67
F6	Virginia (3/-)	Н	W	108-64
F8	Wake Forest (3/-)	Α	W	80-60
F10	Virginia Tech (3/-)	Α	W	80-70
F12	NC State (3/-)	Н	W	96-84
Nort	h-South Doubleheade	er		
F16	Clemson (3/-)	CHAR	W	96-74
F17	S. Carolina (3/-)	CHAR	W	84-80
F21	Maryland (3/-)	Н	W	83-60
		11	V V	
	Virginia (3/-)	A	W	92-74
	Virginia (3/-)		W L	92-74 86-87
F24	Virginia (3/-)	Α	W	
F24 F28 M2	Virginia (3/-) S. Carolina (3/-)	A H A	W L L***	86-87
F24 F28 M2	Virginia (3/-) S. Carolina (3/-) Duke (3/10) Tournament Wake Forest (5/-)	A H A CHAR	W L L***	86-87 86-87 83-70
F24 F28 M2 ACC	Virginia (3/-) S. Carolina (3/-) Duke (3/10) Tournament	A H A	W L L***	86-87 86-87
F24 F28 M2 ACC M7 M8 M9	Virginia (3/-) S. Carolina (3/-) Duke (3/10) Tournament Wake Forest (5/-) S. Carolina (5/-) NC State (5/-)	A H A CHAR	W L L***	86-87 86-87 83-70
F24 F28 M2 ACC M7 M8 M9	Virginia (3/-) S. Carolina (3/-) Duke (3/10) Tournament Wake Forest (5/-) S. Carolina (5/-)	A H A CHAR	W L L***	86-87 86-87 83-70 82-79
F24 F28 M2 ACC M7 M8 M9 NCA	Virginia (3/-) S. Carolina (3/-) Duke (3/10) Tournament Wake Forest (5/-) S. Carolina (5/-) NC State (5/-)	A H A CHAR	W L L***	86-87 86-87 83-70 82-79
F24 F28 M2 ACC M7 M8 M9 NCA M15 M16	Virginia (3/-) S. Carolina (3/-) Duke (3/10) Tournament Wake Forest (5/-) S. Carolina (5/-) NC State (5/-) A East Regional St. Bonaventure (4/3) Davidson (4/8)	A H A CHAR CHAR CHAR	W L L*** W W* W	86-87 86-87 83-70 82-79 87-50
F24 F28 M2 ACC M7 M8 M9 NCA M15 M16 NCA	Virginia (3/-) S. Carolina (3/-) Duke (3/10) Tournament Wake Forest (5/-) S. Carolina (5/-) NC State (5/-) A East Regional St. Bonaventure (4/3) Davidson (4/8) A Final Four	A H A CHAR CHAR CHAR	W L L*** W W* W	86-87 86-87 83-70 82-79 87-50
F24 F28 M2 ACC M7 M8 M9 NCA M15 M16 NCA	Virginia (3/-) S. Carolina (3/-) Duke (3/10) Tournament Wake Forest (5/-) S. Carolina (5/-) NC State (5/-) A East Regional St. Bonaventure (4/3) Davidson (4/8) A Final Four Ohio State (4/-)	A H A CHAR CHAR CHAR RAL RAL	W L L*** W W* W	86-87 86-87 83-70 82-79 87-50 91-72 70-66 80-66
F24 F28 M2 ACC M7 M8 M9 NCA M15 M16 NCA	Virginia (3/-) S. Carolina (3/-) Duke (3/10) Tournament Wake Forest (5/-) S. Carolina (5/-) NC State (5/-) A East Regional St. Bonaventure (4/3) Davidson (4/8) A Final Four	A H A CHAR CHAR CHAR RAL RAL	W L L*** W W* W	86-87 86-87 83-70 82-79 87-50 91-72 70-66

Monogram Winners: Joe Brown, Bill Bunting, Rusty Clark, Jim Delany, Ralph Fletcher, Eddie Fogler, Jim Frye, Dick Grubar, Larry Miller, Charlie Scott, Gerald Tuttle, Ricky Webb, Gra Whitehead

1968-69

Record: 27-5; H: 9-0, A: 7-1, N: 11-4 ACC 12-2, Regular-Season & Tournament Champion, NCAA Final Four Coach: Dean Smith

D2	Oregon (2/-)	GBO	W	89-78
D3	Oregon (2/-)	Н	W	106-73
D7	Kentucky (2/3)	Α	W	87-77
D9	Vanderbilt (2/12)	CHAR	W	100-78
D16	Clemson (2/-)	Н	W	90-69
D17	Virginia (2/-)	Н	W	94-67
ECA	C Holiday Festival			
D27	Villanova (2/8)	NYC	W	69-61
D28	St. John's (N.Y.) (2/-)	NYC	L	70-72
D30	Princeton (2/-)	NYC	W	103-76
J4	Duke (4/-)	Н	W	94-70
J8	NC State (2/-)	Н	W	83-63
J11	Virginia Tech (2/-)	Н	W	99-77
	Ga. Tech (2/-)	Α	W	101-70
J18	Wake Forest (2/-)	Α	W	94-89
F1	Maryland (2/-)	Н	W	107-87
F4	Virginia (2/-)	Α	W	99-76
F6	Wake Forest (2/-)	Н	W	84-76
F8	Florida State (2/-)	GBO	W	100-82
F10	NC State (2/-)	Α	W	85-62
	h-South Doubleheade			
F14	S. Carolina (2/-)	CHAR		66-68
F15	Clemson (2/-)	CHAR		107-81
F19	Maryland (3/-)	Α	W	88-86
F22	The Citadel (3/-)	Н	W	106-59
F26	S. Carolina (2/8)	Α	W	68-62
M1	Duke (2/-)	Α	L	81-87
	Tournament			
M6	Clemson (4/-)	CHAR		94-70
M7	Wake Forest (4/-)	CHAR		80-72
M8	Duke (4/-)	CHAR	W	85-74
	A East Regional			
	Duquesne (4/9)	CP	W	79-78
	Davidson (4/5)	CP	W	87-85
	A Final Four			
	Purdue (4/6)	LOU	L	65-92
M22	Drake (4/11)	LOU	L	84-104

Monogram Winners: Joe Brown, Bill Bunting, Dave Chadwick, Rusty Clark, Lee Dedmon, Jim Delany, Don Eggleston, Eddie Fogler, Dale Gipple, Dick Grubar, Charlie Scott, Gerald Tuttle, Richard Tuttle, Ricky Webb.



Steve Previs drives to the hoop in the 1971 NIT semifinal against Duke. The Tar Heels won the '71 NIT championship.

1969-70 Record: 18-9; H: 7-2, A: 6-3, N: 5-4 ACC 9-5, Tied 2nd Place; NIT Participant Coach: Dean Smith

D1	Fla. Southern (7/-)	Н	W	112-47
D3	Mercer (7/-)	Н	W	100-52
D8	Kentucky (7/2)	CHAR	L	87-94
D13	Florida State (5/-)	GBO	W	86-75
D16	Virginia (5/-)	Α	W	80-76
D20	Tulane (7/-)	Α	W	96-87
D22	Rice (7/-)	Α	W	99-87
Card	lina Classic			
D29	Harvard (4/-)	GBO	W	92-74
D30	Bowling Green (4/-)	GBO	W	89-72
J3	Rice (4/-)	CHAR	W	98-72
J5	S. Carolina (4/3)	Α	L	52-65
J7	NC State (4/10)	Α	W	78-69
J10	Duke (4/19)	Н	W	86-78
J15		Α	W	96-91
J17	Wake Forest (7/-)	Н	L	90-91
J31	Maryland (9/-)	Α	W	77-69
F3	Virginia (9/-)	Н	W	87-72
F5	Wake Forest (7/-)	Α	L	85-88
F9	NC State (7/5)	Н	W	88-86
	h-South Doubleheade			
F13		CHAR	W	110-66
	Ga. Tech (10/-)	CHAR	L	95-104
F18		Н	W	90-83
F21		Н	L	62-79
F25	Va. Tech (19/-)	Н	W	98-70
F28	(- /	Α	L	83-91
ACC	Tournament			
M5	Virginia	CHAR	L	93-95
	onal Invitation Tourna			
M14	Manhattan	NYC	L	90-95

Monogram Winners: Dave Chadwick, Bill Chamberlain, Bill L. Chambers, Craig Corson, Lee Dedmon, Jim Delany, Mike Earey, Don Eggleston, Eddie Fogler, Dale Gipple, Kim Huband, Steve Previs, Charlie Scott, Richard Tuttle, Dennis Wuycik.

1970-71 Record: 26-6; H: 9-0, A: 4-4, N: 13-2 ACC 11-3, Regular-Season Champion NIT Champion Coach: Dean Smith

D1	East Tenn. State	Н	W	109-79
D5	William & Mary	Α	W	101-72
D12	Creighton	CHAR	W	106-86
D15	Virginia	Н	W	80-75
Big	Four Tournament			
D18	NC State (20/-)	GBO	L	70-82
D19	Duke (20/-)	GBO	W	83-81
D22	Utah (20/-)	Α	L	86-105
D29	Penn State (17/-)	GBO	W	73-57
D30	Northwestern	GBO	W	98-74
J2	Tulane	CHAR	W	101-79
J4	S. Carolina (-/2)	Н	W	79-64

J9	Duke (20/-)	Н	W	79-74
J14	Clemson (15/-)	Н	W	92-72
J16	Wake Forest (15/-)	Α	L	84-96
J30	Maryland (20/-)	Н	W	105-79
F4	Wake Forest (16/-)	Н	W	93-75
F8	NC State (16/-)	Α	W	65-63
Nort	h-South Doubleheade	er		
F12	Ga. Tech (11/-)	CHAR	W	87-58
F13	Clemson (11/-)	CHAR	W	86-48
F17	Maryland (8/-)	Α	W	100-76
F20	S. Carolina (8/7)	Α	L	66-72
F22	Florida State (8/-)	Н	W	70-61
F27	Virginia (13/-)	Α	W	75-74
M3	NC State (12/-)	Н	W	97-81
M6	Duke (12/-)	Α	L	83-92
ACC	Tournament			
M11	Clemson (13/-)	GBO	W	76-41
	Virginia (13/-)	GBO	W	78-68
M13	S. Carolina (13/6)	GBO	L	51-52
	onal Invitation Tourna			
	Massachusetts (13/-)	NYC	W	90-49
	Providence (13/-)	NYC	W	86-79
	Duke (13/-)	NYC	W	73-67
M27	Ga Tech (13/-)	NYC	W	84-66


Monogram Winners: John Austin, Dave Chadwick, Bill Chamberlain, Bill L. Chambers, Craig Corson, John Cox, Lee Dedmon, Don Eggleston, Dale Gipple, Kim Huband, Donn Johnston, George Karl, Steve Previs, Richard Tuttle. Dennis Wuycik.

1971-7

Record: 26-5; H: 9-0, A: 4-4, N: 13-1 ACC 9-3, Regular-Season & Tournament Champion, NCAA Final Four Coach: Dean Smith

	Oodell. Deall	Omman			
02	Rice (2/-)	Н	W	127-69	
D4	Pittsburgh (2/-)	Α	W	90-75	
D6	Princeton (2/-)	Α	L	73-89	
D11	Virginia Tech (3/-)	Н	W	93-60	
3ig I	Four Tournament				
017	Wake Forest (4/-)	GR	W	99-76	
D18	NC\ State (4/-)	GR	W	99-68	
027	Harvard (4/-)	CH	W	96-78	
Suga	ar Bowl Tournament				
D29	St. Joseph's (Pa.) (4/-)	NO	W	93-77	
D30	Bradley (4/-)	NO	W	75-69	
J8	Furman (3/-)	Н	W	118-66	
		Α	W	81-61	
J15	Virginia (3/8)	Α	W	85-79	
J19	Wake Forest (3/-)	Н	W	92-77	
J22	Duke (3/-)	Α	L	74-76	
J29	Maryland (3/18)	Н	W	92-72	
-3	Wake Forest (4/-)	A-GBO	W	71-59	
-7	NC State (4/-)	Н	W	101-78	
	h-South Doubleheade	r			
	Clemson (3/-)	CHAR	W	73-50	
-12	Ga. Tech (3/-)	CHAR		118-73	
-16	Maryland (3/19)	Α	L*	77-79	

F19 Notre Dame (3/-)



NYC W 99-74



F23 Ga. Tech (5/-)	Н	W	87-66
F26 Virginia (5/13)	Н	W	91-78
F29 NC State (5/-)	Α	L	84-85
M4 Duke (3/-)	Н	W	93-69
ACC Tournament			
M10 Duke (3/-)	GBO	W	63-48
M11 Maryland (3/13)	GBO	W	73-64
NCAA East Regional			
M16 S. Carolina (2/6)	MOR	W	92-69
M18 Pennsylvania (2/3)	MOR	W	73-59
NCAA Final Four			
M23 Florida State (2/10)	LA	L	75-79
M25 Louisville (2/4)	LA	W	105-91

Monogram Winners: Bill Chamberlain, Bill L. Chambers, Craig Corson, Darrell Elston, Ray Hite, Kim Huband, Donn Johnston, Bobby Jones, George Karl, Robert McAdoo, John O'Donnell, Steve Previs, Dennis Wuycik.

1972-73 Record: 25-8; H: 6-3, A: 4-2, N: 15-3 ACC 8-4, 2nd Place; NIT Semifinalist Coach: Dean Smith

N25	St. Thomas (Fla.)	Н	W	107-62
D2	Pittsburgh	Н	W	99-70
D5	Dartmouth	GBO	W	128-86
D9	Va. Tech (13/-)	CHAR	W	96-82
D11	Kentucky (13/8)	LOU	W	78-70
Big I	Four Tournament			
D15	Duke (11/-)	GBO	W	91-86
D16	NC State (11/6)	GBO	L	61-68
D22	California (13/-)	Α	W	64-61
Rain	bow Classic			
D28	Utah (11/-)	HON	W	73-61
D29	Washington (11/-)	HON	W	89-72
D30	Louisville (11/-)	HON	W	89-86
J4	Furman (9/-)	CHAR	W	100-67
J6	Nebraska (9/-)	GBO	W	79-62
J10	Clemson (7/-)	Н	W	92-58
J17	Wake Forest (4/-)	A-GBC	W	99-80
J20	Duke (4/-)	Н	W	82-71
J25	Virginia (3/-)	Н	L	78-84
J27	Maryland (3/4)	Α	L	88-94
J31	Wake Forest (8/-)	Н	W	69-51
F5	NC State (8/2)	Α	L	73-76
Nort	h-South Doubleheade	er		
F9	Ga. Tech (6/-)	CHAR	W	107-72
F10	Clemson (6/-)	CHAR	W	84-69
F14	Maryland (6/10)	Н	W	95-85
F17	Florida State (6/-)	NYC	W	91-79
F21	Miami (Ohio) (6/-)	Н	L	92-102
F24	Virginia (6/-)	Α	W	76-68
F27	NC State (6/2)	Н	L	78-82
M3	Duke (7/-)	Α	W	72-70
ACC	Tournament			
M8	Wake Forest (8/-)	GBO	L*	52-54
Nati	onal Invitation Tourna	ment		
M17	Oral Roberts (11/-)	NYC	W	82-65
M20	Massachusetts (11/-)	NYC	W	73-63
	Notre Dame (11/-)	NYC	L	71-78
M25	Alabama (11/-)	NYC	W	88-69

Monogram Winners: Mickey Bell, Bill B. Chambers, Darrell Elston, Ray Harrison, Ray Hite, Brad Hoffman, Donn Johnston, Bobby Jones, George Karl, Mitch Kupchak, John O'Donnell, Ed Stahl, Charles Waddell, Donald Washington.

1973-74 Record: 22-6; H: 9-1, A: 5-2, N: 8-3 ACC 9-3, Tied 2nd Place; NIT Participant Coach: Dean Smith

D1	Houston (5/14)	GBO	W	97-74
D5	California (5/-)	Н	W	74-70
D8	Vermont (5/-)	Н	W	103-48
D10	Kentucky (5/10)	GBO	W	101-84
D15	E. Tennessee St. (5/-)	Н	W	81-63
D20	Virginia Tech (4/-)	CHAR	W	83-78
D28	St. Thomas (Fla.) (4/-)	Α	W	112-72
Big I	Four Tournament			
J4	NC State (4/5)	GBO	L	77-78
J5	Duke (4/-)	GBO	W	84-75
J9	Clemson (5/-)	Α	W	102-90
J12	Virginia (5/-)	Α	W	87-75
J16	Wake Forest (5/-)	Н	W	95-78
J19	Duke (5/-)	Α	W	73-71
J22	NC State (5/3)	Н	L	80-83
J26	Maryland (4/5)	Н	W	82-73
J30				
J30	Wake Forest (4/-)	Α	W	77-67



Walter Davis won an Olympic Gold Medal in 1976.

F8	Furman (4/-)	CHAR	W	95-69	
F9	Ga. Tech (4/-)	CHAR	W	112-70	
F13	Maryland (4/6)	Α	L	80-91	
F16	Florida State (4/-)	GBO	W	104-85	
F20	Miami (Ohio) (6/-)	Н	W	83-69	
F23	Virginia (6/-)	Н	W	94-61	
F26	NC State (6/1)	Α	L	72-83	
M2	Duke (4/-)	Н	W*	96-92	
ACC	Tournament				
M7	Wake Forest (6/-)	GBO	W	76-62	
M8	Maryland (6/4)	GBO	L	85-105	
National Invitation Tournament					
M16	Purdue (8/-)	NYC	L	71-82	

Monogram Winners: Mickey Bell, Bruce Buckley, Bill B. Chambers, Geff Crompton. Walter Davis, Darrell Elston, Dave Hanners, Ray Harrison, Ray Hite, Brad Hoffman, Bobby Jones, John Kuester, Mitch Kupchak, Tommy LaGarde, John O'Donnell, Tony Shaver, James Smith, Ed Stahl, Charles Waddell.

1974-75 Record: 23-8; H: 9-1, A: 6-3, N: 8-4 ACC 8-4, Tied 2nd Place, Tournament Champion; NCAA Final 16 Coach: Dean Smith

N30	St. Thomas (Fla.) (11/-)	H	W	101-74
D4	E. Tennessee St. (9/-)	Н	W	93-71
D7	Houston (9/20)	Α	W	96-87
D9	Kentucky (9/15)	LOU	L	78-90
D21	Yale (10/-)	Α	W	70-53
D28	Utah (8/-)	GBO	W	94-91
Big	Four Tournament			
J3	Duke (8/-)	GBO	L*	96-99
J4	NC State (8/1)	GBO	L	67-82
J9	Clemson (15/-)	Н	W	74-72
J11	Howard (15/-)	Н	W	109-67
	Wake Forest (14/-)	Α	W	80-78
	NC State (14/4)	Α	L*	85-88
J22	Virginia (14/-)	Н	W	85-70
J25	Maryland (14/2)	Α	W	69-66
J29	Wake Forest (10/-)	Н	W	101-91
F1	Clemson (10/-)	Α	L	72-80
F3	S. Florida (10/-)	Н	W	79-72
	h-South Doubleheade	-		
F7	Furman (12/-)	CHAR		86-81
F8	Ga. Tech (12/-)	CHAR		111-81
	Duke (11/-)	Н	W	78-70
	Maryland (11/3)	Н	L	74-96
	Va. Tech (11/-)	Α	W	87-75
F22	Virginia (13/-)	Α	L	62-65
F25	NC State (13/7)	Н	W	76-74
M1	Duke (14/-)	Α	W	74-70
	Tournament			
M6	Wake Forest (12/-)	GBO		01-100
M7		GBO	W*	76-71
M8		GBO	W	70-66
	A East Regional			
	New Mexico St. (7/-)	CHAR		93-69
M20	Syracuse (6/20)	PROV	L	76-78


M22 Boston Coll (6/-) PROV W 110-90

Monogram Winners: Mickey Bell, Bruce Buckley, Bill B. Chambers, Woody Coley, Walter Davis, Phil Ford, Dave Hanners, Eric Harry, Brad Hoffman, John Kuester, Mitch Kupchak, Tommy LaGarde, Ed Stahl, Tom Zaliagiris.

1975-76 Record: 25-4; H: 8-1, A: 11-0, N: 6-3 ACC 11-1, Regular-Season Champion NCAA Tournament Participant Coach: Dean Smith

N29	Howard (5/-)	Н	W	115-75
D4	Seton Hall (4/-)	NYC	W	75-63
D6	Virginia Tech (4/-)	Н	W	88-75
D8	Kentucky (4/7)	CHAR	W	90-77
D20	E. Tennessee St. (4/-)	Α	W	104-67
D22	South Florida (4/-)	Α	W	70-64
Big I	Four Tournament			
J2	Wake Forest (3/-)	GBO	L	88-95
J3	Duke (3/-)	GBO	W	77-74
J5	Yale (3/-)	Н	W	81-42
J7	Clemson (6/-)	Α	W	83-64
J10	Virginia (6/-)	Α	W	85-82
J14	Wake Forest (7/5)	Н	W	99-75
J17	Duke (7/-)	Α	W	89-87
J18	NC State (7/13)	Н	L	67-68
J25	Maryland (5/2)	Н	W*	95-93
J28	Wake Forest (4/-)	Α	W*	88-85
J31	Clemson (4/-)	Н	W	79-64
F4	Detroit Mercy (4/-)	Α	W	91-76
Nort	h-South Doubleheade	er		
F6	Ga. Tech (4/-)	CHAR	W	79-74
F7	Furman (4/-)	CHAR	W	97-64
F11	Maryland (3/4)	Α	W	81-69
F14	Tulane (3/-)	Α		113-106
F18	Miami (Ohio) (3/-)	Α	W	77-75
F21	Virginia (3/-)	Н	W	73-71
F24	NC State (3/15)	Α	W	91-79
F28	Duke (4/-)	Н	W	91-71
ACC	Tournament			
M5	Clemson (4/-)	MD	W	82-74
M6	Virginia (4/-)	MD	L	62-67
	A Mideast Regional			
M13	Alabama (5/8)	DAY	L	64-79

Monogram Winners: Dudley Bradley, Bruce Buckley, Bill B. Chambers, Woody Coley, Walter Davis, Phil Ford, Dave Hanners, Eric Harry, John Kuester, Mitch Kupchak, Tommy LaGarde, Loren Lutz, Keith Valentine, Randy Wiel, Tom Zaliagiris.



Phil Ford was UNC's all-time leading scorer for 30 years.

1976-77

Big Four Tournament

Record: 28-5; H: 7-1, A: 5-2, N: 16-2 ACC 9-3, Regular-Season & Tournament Champion; NCAA Finalist Coach: Dean Smith

N26	NC State (3/15)	GBO	W	78-66
	Wake Forest (3/-)	GBO	L*	96-97
D1	Marshall (9/-)	Н	W	90-70
D6	Michigan St. (9/-)	Α	W	81-58
D11	Va. Tech (12/-)	ROA	W	81-77
D20	BYU (11/-)	Н	W	113-93
Far \	Nest Classic			
	Oral Roberts (10/-)	PORT		100-84
	Oregon (9/-)	PORT	W	86-60
D30	Weber State (9/-)	PORT	W	75-54
J5	Clemson (6/16)	GBO	W	91-63
J8	Virginia (6/-)	Н	W	91-67
J13	Wake Forest (5/7)	Α	W	77-75
J15	Duke (5/-)	Н	W	77-68
J19	NC State (4/-)	Α	L	73-75
J22	Maryland (4/13)	Α	W	71-68
J26	Wake Forest (4/10)	Н	L	66-67
J29	Clemson (4/19)	Α	L	73-93
	h-South Doubleheade			
F4	Ga. Tech (13/-)	CHAR		98-74
F5	Furman (13/-)	CHAR		88-71
F9	Maryland (14/-)	Н	W	97-70
F12	Tulane (14/-)	GBO	W	106-94
F16		Н	W	100-65
F20	Virginia (13/-)	Α	W	66-64
F23		Н	W	90-73
	Duke (9/-)	Α	W	84-71
	Louisville (9/10)	CHAR	W	96-89
	Tournament			
M4	NC State (6/-)	GBO	W	70-56
	Virginia (6/-)	GBO	W	75-69
	A East Regional			
	Purdue (4/-)	RAL	W	69-66
	Notre Dame (5/10)	CP	W	79-77
	Kentucky (5/13)	CP	W	79-72
	A Final Four			
	UNLV (5/4)	ATL	W	84-83
M28	Marquette (5/7)	ATL	L	59-67

Monogram Winners: Dudley Bradley, Bruce Buckley, Dave Colescott, Woody Coley, Walter Davis, Ged Doughton, Phil Ford, Steve Krafcisin, John Kuester, Tommy LaGarde, Mike O'Koren, John Virgil, Randy Wiel, Jeff Wolf, Rich Yonakor, Tom Zaliagiris.

Record: 23-8; H: 10-0, A: 4-5, N: 9-3 ACC 9-3, Regular-Season Champion; NCAA Tournament Participant

	Coach: Dean	Smith		
N28	Oregon St. (1/-)	CHAR	W	94-63
N30	Oregon St. (2/-)	Н	W	90-64
Big I	Four Tournament			
D2	Duke (2/-)	GBO	W	79-66
D3	NC State (2/-)	GBO	W	87-82
D7	Wm. & Mary (2/-)	Α	L	75-78
D10	Rochester (2/-)	Н	W	101-43
D17	Cincinnati (5/6)	GBO	W	67-59
	Tulane (3/-)	Α	W	108-103
	bow Classic			
	Brigham Young (2/-)	HON	W	94-81
D29	Texas Tech (2/-)	HON	W	88-76
D30	Stanford (2/-)	HON	W	92-61
J4	Clemson (2/-)	Α	W*	
J7	Virginia (2/13)	Α	W	76-61
J14	Duke (2/-)	Α	L	84-92
J15	Wake Forest (2/-)	Н	W	71-69
J18	NC State (5/-)	Н	W	69-64
J21	Maryland (5/-)	Н	W	85-71
J26	Wake Forest (3/-)	Α	L	62-71
J28	Clemson (3/-)	Н	W	98-64
J30	Mercer (3/-)	Н	W	73-70
	h-South Doubleheade			
F3	Furman (6/-)	CHAR		83-89
F4	Va. Tech (6/-)	CHAR		101-88
F8	Maryland (7/-)	A	W	66-64
F11	Rutgers (7/-)	NYC	W	74-57
F12	Providence (7/20)	A	L	59-61
F15	Kent (11/-)	Н	W	92-59
F18	Virginia (11/-)	Н	W	71-54
F23	NC State (8/-)	A	L	67-72
F25	Duke (8/13)	Н	W	87-83
	Tournament	000		
M2	Wake Forest (10/-)	GBO	L	77-82





Dean Smith was honored as an ACC Legend at the 2008 ACC Tournament in Charlotte.

1978 NCAA West Regional
M11 San Francisco (11/20) TEMPE L 64-68

Monogram Winners: Dudley Bradley, Pete Budko, Dave Colescott, Geff Crompton, Ged Doughton, Phil Ford, Mike O'Koren, Mike Pepper, John Virgil, Randy Wiel, Jeff Wolf, Al Wood, Rich Yonakor, Tom Zaliagiris.

1978-79 Record: 23-6; H: 9-0, A: 5-3, N: 9-3 ACC 9-3, Regular-Season & Tournament Champion; NCAA Tournament Participant Coach: Dean Smith

	Northwestern Four Tournament	Α	W	97-67
D1	Wake Forest (14/-)	GBO	W	73-55
D2	Duke (14/1)	GBO	L	68-78
D2 D4		H	W	93-76
D4 D9	Detroit Mercy (14/-)	Н	W	95-76 85-56
	Jacksonville (14/-)	Н	W	70-69
	Michigan St. (13/3)	А	W	
D22	Cincinnati (6/-)	А	VV	62-59
	ak Classic	DOOL	14/	00.07
D29		ROCH		86-67
D30	Niagara (5/-)	ROCH	W	121-69
J3	Clemson (5/-)	GBO	W	90-68
J6	Virginia (3/-)	Н	W**	86-74
J10	Wake Forest (3/-)	A	L	56-59
J13	Duke (3/7)	Н	W	74-68
J14	Arkansas (3/10)	GBO	W	63-57
J17	NC State (2/14)	A	W	70-69
J20	Maryland (2/19)	Α	W	54-53
J25	Wake Forest (2/-)	Н	W	76-69
J27	Clemson (2/-)	Α	L	61-66
	h-South Doubleheade			
F2	Furman (4/-)	CHAR	L	70-83
F3	Virginia Tech (4/-)	CHAR	W*	92-80
F7	Maryland (6/-)	Н	W	76-67
F10	Providence (6/-)		W	89-55
F14	Wm. & Mary (4/-)	Н	W	85-60
F17	Virginia (4/-)	Α	W	66-57
F22	NC State (4/-)	Н	W	71-56
F24	Duke (4/6)	Α	L	40-47
ACC	Tournament			
M2	Maryland (7/-)	GBO	W	102-79
M3	Duke (7/5)	GBO	W	71-63
NCA	A East Regional			
M11	Pennsylvania (3/-)	RAL	L	71-72

Monogram Winners: Jimmy Black, Dudley Bradley, Chris Brust, Pete Budko, Dave Colescott, Ged Doughton, Eric Kenny, Mike O'Koren, Mike Pepper, John Virgil, Randy Wiel, Jeff Wolf, Al Wood, Rich Yonakor.

1979-80 Record: 21-8; H: 8-1, A: 5-4, N: 8-3 ACC 9-5, Tied 2nd Place; NCAA Tournament Participant Coach: Dean Smith

Big I	Four Tournament			
N30	NC State (6/-)	GBO	W	97-84
D1	Duke (6/3)	GBO	L	74-86
D3	South Florida (6/-)	SPR	W	93-62
D8	Cincinnati (8/-)	GBO	W	68-63
D15	Detroit Mercy (8/-)	Н	W	90-72
D22	Indiana (8/5)	Α	W	61-57
J2	Clemson (6/-)	Α	L	76-93
J5	Virginia (6/13)	Α	L	82-88
J7	Mercer (6/-)	Α	W	81-63
J9	Wake Forest (15/-)	Н	W	72-68
J12	Duke (15/1)	Α	W	82-67
J14	Ga. Tech (15/-)	GBO	W	54-53
J16	NC State (9/16)	Н	W	67-64
J20	Maryland (9/16)	Н	L	86-92
J23	Wake Forest (13/-)	Α	W	73-61
J26	Clemson (13/12)	Н	W	73-70
J29	Wm. & Mary (13/-)	Н	W	71-61
	h-South Doubleheade	er		
F1	The Citadel (11/-)	CHAR	W	51-40
F2	Furman (11/-)	CHAR	W	75-63
F4	Yale (11/-)	Н	W	85-74
F7	Maryland (11/7)	Α	L	69-70
F11	Ga. Tech (11/-)	Α	W	60-50
F14	Rutgers (11/-)	NYC	W*	73-70
F16	Virginia (11/-)	Н	W	68-51
F20	NC State (8/-)	Α	L	50-63
F23	Duke (8/17)	Н	W	96-71
ACC	Tournament			
F28	Wake Forest (10/-)	GBO	W	75-62
F29	Duke (10/-)	GBO	L	61-75
NCA	A Midwest Regional			
M9	Texas A&M (15/-)	DTX	L**	61-78

Monogram Winners: Jimmy Black, Jim Braddock, Chris Brust, Pete Budko, Dave Colescott, Eric Kenny, Mike O'Koren, Mike Pepper, John Virgil, Jeff Wolf, Al Wood, James Worthy, Rich Yonakor.

1980-81 Record: 29-8; H: 7-2, A: 8-2, N: 14-4 ACC 10-4, 2nd Place, Tournament Champion; NCAA Finalist Coach: Dean Smith


Great Alaska Shootout			
N28 AK-Anchorage (13/-)	Α	W	69-50
N29 Georgetown (13/16)	AN	W	83-71
N30 Arkansas (13/20)	AN	W	64-58
D2 Mercer (13/-)	Н	W	89-74
Big Four Tournament			
D5 Duke (10/-)	GBO	W	78-76

D6	Wake Forest (10/-)	GBO	L	71-82
D13		GBO	W	73-64
	Indiana (8/11)	Н	W	65-56
	Rutgers (8/-)	CHAR	W	71-64
	ston Tire Holiday Clas			
	Louisville (6/-)	LA	W	86-64
D30	Minnesota (6/-)	LA	L	60-76
J3	Kansas (6/-)	KC	L	55-56
J7	Maryland (16/8)	H	W	75-66
J10	Virginia (16/3)	Α	L	57-63
J14	NC State (17/-)	Н	W	73-70
J17	Duke (17/-)	Н	W	80-65
J22	Wake Forest (17/3)	Α	W	74-60
J24	Ga. Tech (17/-)	Н	W	100-60
J28	Clemson (12/-)	Α	W	61-47
J31	NC State (12/-)	Α	W	57-54
F3	Virginia (12/1)	Н	L*	79-80
	h-South Doubleheade			
F6	St. Joseph's (Pa.) (11/-)		W	87-64
F7	Furman (11/-)	CHAR	W	79-64
F11	Wake Forest (10/7)	Н	L	68-84
F15	Maryland (10/19)	Α	W	76-63
F18		Α	W	81-55
F21	Clemson (13/-)	Н	W	75-61
F25	Georgia Tech (11/-)	Α	W	76-51
F28	Duke (11/-)	Α	L*	65-66
ACC	Tournament			
M5	NC State (12/-)	MD	W	69-54
M6	Wake Forest (12/11)	MD	W	58-57
M7	Maryland (12/20)	MD	W	61-60
NCA	A West Regional			
M15	Pittsburgh (6/-)	EP	W	74-57
M19	Utah (6/14)	Α	W	61-56
M21	Kansas State (6/-)	SLC	W	82-68
NCA	A Final Four			
M28	Virginia (6/5)	PHI	W	78-65
M30	Indiana (6/9)	PHI	L	50-63

Monogram Winners: Jeb Barlow, Jimmy Black, Jim Braddock, Chris Brust, Pete Budko, Matt Doherty, Cecil Exum, Eric Kenny, Timo Makkonen, Mike Pepper, Sam Perkins, Dean Shaffer, Al Wood, James Worthy.

1981-82 Record: 32-2; H: 9-1, A: 7-1, N: 16-0 ACC 12-2, Regular-Season & Tournament Champion NCAA Champion Coach: Dean Smith

N28 Kansas (1/-) N30 S. California (1/-) D3 Tulsa (1/9) D12 South Florida (1/-) D19 Rutgers (1/-) D26 Kentucky (1/2)	CHAR GBO H H NYC ERNJ	W W W W W	74-67 73-62 78-70 75-39 59-36 82-69
Cable Car Classic			
D28 Penn State (1/-)	SC	W*	56-50



Sam Perkins and James Worthy celebrate the 1982 NCAA championship in New Orleans.

D29	Santa Clara (1/-)	Α	W	76-57
J4	Wm. & Mary (1/-)	Н	W	64-40
J6	Maryland (1/-)	Α	W	66-50
J9	Virginia (1/2)	Н	W	65-60
J13	NC State (1/12)	Α	W	61-41
J16	Duke (1/-)	Α	W	73-63
J21	Wake Forest (1/-)	Н	L	48-55
J23	Ga. Tech (1/-)	Α	W	66-54
J27	Clemson (2/-)	Н	W	77-72
J30	NC State (2/17)	Н	W	58-44
F3	Virginia (2/3)	Α	L	58-74
Nort	h-South Doublehead	er		
F5	Furman (2/-)	CHAR	W	96-69
F6	The Citadel (2/-)	CHAR	W	67-46
F11	Maryland (2/-)	Н	W	59-56
F14	Georgia (2/-)	GBO	W	66-57
F17	Wake Forest (2/14)	A-GBC	W	69-51
F20	Clemson (2/-)	Α	W	55-49
F24	Ga. Tech (2/-)	Н	W	77-54
F27	Duke (2/-)	Н	W	84-66
ACC	Tournament			
M5	()	GBO	W	55-39
M6	NC State (1/-)	GBO	W	58-46
M7		GBO	W	47-45
	A East Regional			
	James Madison (1/-)	CHAR	W	52-50
	Alabama (1/13)	RAL	W	74-69
	Villanova (1/-)	RAL	W	70-60
	A Final Four			
	Houston (1/-)	NO	W	68-63
M29	Georgetown (1/6)	NO	W	63-62

Monogram Winners: Jeb Barlow, Jimmy Black, Jim Braddock, John Brownlee, Chris Brust, Matt Doherty, Cecil Exum, Michael Jordan, Timo Makkonen, Warren Martin, Sam Perkins, Buzz Peterson, Lynwood Robinson, Dean Shaffer, James Worthy.

1982-83 Record: 28-8; H: 8-1, A: 6-3, N: 14-4 ACC 12-2, Regular-Season Champion; NCAA Final Eight Coach: Dean Smith


N20	St. John's (N.Y.) (3/19)	SPR	L*	74-78
N27	Missouri (3/15)	STL	L	60-64
N30	Tulane (3/-)	Н	W***	70-68
D4		ERNJ	W	47-43
D11	Santa Clara (17/-)	GBO	W	79-56
Oil C	ity Classic `			
D17	Tulsa (17/-)	Α	L	74-84
	Texas-Pan Am. (17/-)	TUL	W	106-50
D21	Chattanooga (17/-)	A	W	73-66
Rain	bow Classic			
D28	Texas Tech	HON	W	79-47
D29	Oklahoma	HON	W	77-69
D30	Missouri (-/12)	HON	W	73-58
J5	Rutgers (18/-)	GBO	W	86-69
J8	Syracuse (18/9)	CHAR	W	87-64
J12	Maryland (11/-)	Н	W	72-71
J15	Virginia (11/2)	Α	W	101-95
J19	NC State (3/-)	Н	W	99-81
J22	Duke (3/-)	Н	W	103-82
J24	Ga. State (3/-)	Н	W	99-55
J27	Wake Forest (3/19)	A-GBO	W	80-78
J29	Ga. Tech (3/-)	GBO	W	72-65
F2	Clemson (1/-)	Α	W	84-81
Nort	h-South Doubleheade			
F4	The Citadel (1/-)	CHAR	W	81-36
F5	Furman (1/-)	CHAR	W	78-43
F10	Virginia (1/3)	Н	W	64-63
F13	Villanova (1/12)	Н	L	53-56
F16	Maryland (3/-)	Α		94-106
F19	NC State (3/-)	Α	L	63-70
F24	Wake Forest (11/-)	Н		100-85
F27	Clemson (11/-)	Н	W	93-80
M2	Ga. Tech (8/-)	Α	W	85-73
M5		Α	W	105-81
	Tournament			
	Clemson (5/-)	ATL		105-79
	NC State (5/-)	ATL	L*	84-91
	A East Regional			
	James Madison (8/-)	GBO	W	68-49
	Ohio State (8/-)	SYR	W	64-51
M27	Georgia (8/18)	SYR	L	77-82

Monogram Winners: Jim Braddock, John Brownlee, Brad Daugherty, Matt Doherty, Cecil Exum, Steve Hale, Curtis Hunter, Michael Jordan, Timo Makkonen, Warren Martin, Sam Perkins, Buzz Peterson.









Michael Jordan won National Player of the Year honors in both 1983 and 1984.

1983-84
Record: 28-3; H: 9-0, A: 9-0, N: 10-3
ACC 14-0, Regular-Season Champion;
NCAA Final 16
Coach: Dean Smith

N26	Missouri (1/-)	GBO	W	64-57
N28	Chattanooga (1/-)	Н	W	85-63
Stan	ford Invitational			
D2	Fordham (2/-)	STAN	W	73-56
D3	Stanford (2/-)	Α	W	88-75
	Syracuse (1/-)	Α	W	87-64
	Dartmouth (1/-)	Н	W	103-58
	C Holiday Festival			
D27		NYC	W	74-61
D29	St. John's (N.Y.) (1/8)	NYC	W	64-51
J5	Boston Univ. (1/-)	CHAR	W	87-54
J7	NC State (1/12)	Α	W	81-60
J12	Maryland (1/5)	Α	W	74-62
J14	Wake Forest (1/12)	A-GBC		70-62
J18	Virginia (1/-)	Н	W	69-66
J21	Duke (1/-)	Α	W	78-73
J25	Wake Forest (1/17)	Н	W	100-63
J28	Ga. Tech (1/-)	Н	W	73-61
J29	LSU (1/10)	Н	W	90-79
F1	Clemson (1/-)	GBO	W	97-75
	h-South Doubleheade			
F3	Furman (1/-)	CHAR		83-48
F4	The Citadel (1/-)	CHAR	W	76-60
F9	Virginia (1/-)	Α	W	85-72
F12	Arkansas (1/-)	PBA	L	64-65
F18	NC State (1/-)	Н	W	95-71
F19	Maryland (1/-)	Н	W	78-63
F26	Clemson (1/-)	Α	W	82-71
F29	Ga. Tech (1/-)	Α	W	69-56
МЗ	Duke (1/15)	Н	W**	96-83
	Tournament			
M9	Clemson (1/-)	GBO	W	78-66
	Duke (1/16)	GBO	L	75-77
	A East Regional			
	Temple (1/20)	CHAR		77-66
M22	Indiana (1/-)	ATL	L	68-72

Monogram Winners: Brad Daugherty, Matt Doherty, Cecil Exum, Steve Hale, Michael Jordan, Timo Makkonen, Cliff Morris, Sam Perkins, Buzz Peterson, Dave Popson, Kenny Smith, Joe Wolf.

1984-85 Record: 27-9; H: 7-2, A: 8-3, N: 12-4 ACC 9-5, Regular-Season Champion; NCAA Final Eight Coach: Dean Smith

D2	Fordham Boston Univ. (19/-) Howard (19/-)	CHA A H	AR W W W	81-65 89-72 77-63
D8	Oral Roberts (16/-)	Н	W	87-65
D15	Wake Forest (13/-)	A-G	BOW	79-73

Suntory Bowl						
D21	Wichita St. (10/-)	OS	W	80-69		
D23	Arizona St. (10/-)	TOK	W	85-66		
Haw	Hawaii Pacific Invitational					
D29	Hawaii Pacific (7/-)	Α	W	88-69		
D30	Missouri (7/-)	HON	L	76-81		
J3	Stetson (9/-)	ORL	W	85-71		
J5	Florida State (9/-)	MIA	W	78-69		
J9	Maryland (5/-)	Н	W	75-74		
J12	Virginia (5/-)	Α	W	65-61		
J13	SMU (5/4)	GBO	L	82-84		
J16	NC State (6/-)	Н	W	86-76		
J19	Duke (6/2)	Н	L	77-93		
J21	Jacksonville (6/-)	GBO	W	74-68		
J27	Ga. Tech (8/16)	Н	L	62-66		
J30	Clemson (11/-)	Α	L	50-52		
Nort	h-South Doubleheade	er				
F1	The Citadel (11/-)	CHAR	W	83-62		
F2	Furman (11/-)	CHAR	W	77-55		
F7	Virginia (15/-)	Н	W	82-73		
F10	LSU (15/-)	Α	W	75-70		
F13	Maryland (13/20)	Α	W	60-54		
F16	NC State (13/-)	Α	L	76-85		
F20	Wake Forest (13/-)	Н	W	69-59		
F23	Clemson (13/-)	Н	W	84-50		
F27	Ga. Tech (8/10)	Α	L	62-67		
M2	Duke (8/5)	Α	W	78-68		



Brad Daugherty was the first overall pick in the 1986 NBA Draft.

ACC	Tournament			
M8	Wake Forest (6/-)	ATL	W*	72-61
M9	NC State (6/18)	ATL	W	57-51
M10	Ga. Tech (6/9)	ATL	L	54-57
NCAA Southeast Regional				
M14	Middle Tenn. St. (7/-)	ND	W	76-57
M16	Notre Dame (7/-)	Α	W	60-58
M22	Auburn (7/-)	BIR	W	62-56
M24	Villanova (7/-)	BIR	L	44-56

Monogram Winners: Brad Daugherty, James Daye, Steve Hale, Curtis Hunter, Warren Martin, Cliff Morris, Buzz Peterson, Dave Popson, Gary Roper, Kenny Smith, Ranzino Smith, Joe Wolf.

1985-86 Record: 28-6; H: 11-1, A: 6-3, N: 11-2 ACC 10-4, 3rd Place; NCAA Final 16 Coach: Dean Smith

N24 UCLA (2/-)	Н	W	107-70
N26 Iona (2/-)	Н	W	110-67
Great Alaska Shootou			
N29 Missouri (1/-)	AN	W	84-63
N30 Purdue (1/-)	AN	W	73-62
D1 UNLV (1/16)	AN	W	65-60
D7 Rutgers (1/-)	GBO	W	114-71
D14 Ohio Univ. (1/-)	Н	W	99-57
D17 Jacksonville (1/-)	Α	W	69-65
D20 Stanford (1/-)	Н	W	89-55
D22 The Citadel (1/-)	CHAR	W	104-51
Orange Bowl Classic			
D27 Manhattan (1/-)	MIA	W	129-45
D28 Brown (1/-)	MIA	W	115-63
D31 Florida State (1/-)		W	109-64
J4 NC State (1/-)	Н	W	90-79
J9 Fordham (1/-)	NYC	W	92-68
J11 Wake Forest (1/-)			89-65
J14 Maryland (1/-)	Α	W	71-67
J18 Duke (1/3)	Н	W	95-92
J19 Marquette (1/-)	Α	W	66-64
J25 Ga. Tech (1/4)	Н	W	85-77
J26 Notre Dame (1/16		W	73-61
J30 Virginia (1/-)	Α	L	73-86
F1 Clemson (1/-)	Н	W	85-67
F4 Ga. Tech (1/2)	Α	W*	78-77
F8 Wake Forest (1/-)		W	91-62
F12 Clemson (1/-)	Α	W	79-64
F20 Maryland (1/-)	Н	L*	72-77
F23 NC State (1/20)	Α	L	65-76
F26 Virginia (3/-)	Н	W	85-79
M2 Duke (3/1)	Α	L	74-82
ACC Tournament			
M7 Maryland (4/-)	GBO	L	75-85
NCAA West Regional			
M13 Utah (8/-)	OG	W	84-72
M15 AlaBirm. (8/-)	OG	W	77-59
M20 Louisville (8/7)	HOU	L	79-94

Monogram Winners: Steve Bucknall, Brad Daugherty, James Daye, Steve Hale, Curtis Hunter, Jeff Lebo, Kevin Madden, Warren Martin, Michael Norwood, Dave Popson, Kenny Smith, Ranzino Smith, Joe Wolf.

1986-87 Record: 32-4; H: 13-0, A: 11-2, N: 8-2 ACC 14-0, Regular-Season Champion; NCAA Final Eight Coach: Dean Smith


Hawaii Thanksgiving Festival						
N28	Hawaii (1/-)	Α	W	98-78		
N29	Hawaii Loa (1/-)	Α	W	118-80		
D1	UCLA (1/-)	Α	L	84-89		
D3	Stetson (1/-)	Н	W	100-64		
D6	Miami (1/-)	Н	W	122-77		
D13	Jacksonville (5/-)	Н	W	98-69		
D20	Illinois (4/5)	Н	W	90-77		
D22	Furman (4/-)	CHAR	W	95-65		
D27	Kansas State (4/-)	KC	W	81-62		
Dalla	Dallas Morning News Classic					
	D 1 (1/0)	D 4.1		0404		
D29	Purdue (4/2)	DAL	W	94-81		
	SMU (4/-)	A	W*	94-81 88-86		
D30	SMU (4/-)	A	W*	88-86		
D30 J3	SMU (4/-) La Salle (4/-)	A	W*	88-86 79-72		
D30 J3 J8	SMU (4/-) La Salle (4/-) Maryland (3/-)	A H	W* W	88-86 79-72 98-65		
D30 J3 J8 J10	SMU (4/-) La Salle (4/-) Maryland (3/-) Duke (3/17)	A A H A	W* W W W	88-86 79-72 98-65 85-77		
D30 J3 J8 J10 J14	SMU (4/-) La Salle (4/-) Maryland (3/-) Duke (3/17) Virginia (3/-)	A A H A	W* W W W W W	88-86 79-72 98-65 85-77 95-80		
D30 J3 J8 J10 J14 J18	SMU (4/-) La Salle (4/-) Maryland (3/-) Duke (3/17) Virginia (3/-) NC State (3/-)	A A H A A	W* W W W W W	88-86 79-72 98-65 85-77 95-80 96-78		
D30 J3 J8 J10 J14 J18 J22	SMU (4/-) La Salle (4/-) Maryland (3/-) Duke (3/17) Virginia (3/-) NC State (3/-) Wake Forest (2/-)	A A H A A H A-GBO	W* W W W W W W W W W	88-86 79-72 98-65 85-77 95-80 96-78 79-53		

F5	NC State (3/-)	Α	W	96-79
F8	Virginia (3/-)	Н	W*	74-73
F11	Wake Forest (3/-)	Н	W	94-85
F14	Maryland (3/-)	Α	W	93-86
F15	Marquette (3/-)	Н	W	83-74
F18	East Tenn. St. (3/-)	Н	W	118-65
F21	Clemson (3/10)	Н	W	96-80
F26	Duke (2/17)	Н	W	77-71
M1	Ga. Tech (2/-)	Α	W	92-76
ACC	Tournament			
M6	Maryland (2/-)	MD	W	82-63
M7	Virginia (2/-)	MD	W**	84-82
M8	NC State (2/-)	MD	L	67-68
NCA	A East Regional			
M12	Pennsylvania (2/-)	CHAR	W	113-82
M14	Michigan (2/-)	CHAR	W	109-97
M19	Notre Dame (2/18)	ERNJ	W	74-68
M21	Syracuse (2/10)	ERNJ	L	75-79

Monogram Winners: Steve Bucknall, Jeff Denny, Marty Hensley, Curtis Hunter, Rodney Hyatt, Jeff Lebo, Michael Norwood, Dave Popson, J.R. Reid, Kenny Smith, Ranzino Smith, Scott Williams, Joe Wolf.

1987-88 Record: 27-7; H: 9-2, A: 9-3, N: 9-2 ACC 11-3, Regular-Season Champion; NCAA Final Eight Coach: Dean Smith

Hall of Fame Game			
N21 Syracuse (3/1)	SPR	W*	96-93
Central Fidelity Holiday C	lassic		
N27 S. California (3/-)	RICH	W	82-77
N28 Richmond (3/-)	Α	W	87-76
D3 Stetson (1/-)	Н	W	86-74
D5 Vanderbilt (1/-)	Α	L	76-78
D12 SMU (5/-)	Н	W	90-74
D17 The Citadel (4/-)	CHAR	W	98-74
D19 Illinois (4/-)	Α	W	85-74
D30 Nevada (4/-)	Α	W	115-91
J2 UCLA (4/-)	Α	W	80-73
J6 Fordham (4/-)	GBO	W*	76-67
J9 La Salle (4/-)	Н	W	96-82
J14 Maryland (2/-)	Α	W	71-65
J16 Virginia (2/-)	Н	W	87-62
J21 Duke (2/9)	Н	L	69-70
J24 NC State (2/20)	Α	W	77-73
J28 Wake Forest (3/-)	A-GBC) L	80-83
J30 Ga. Tech (3/-)	Н	W	73-71
F4 Clemson (8/-)	Α	W	88-64



Point guard Kenny Smith and UNC went undefeated in the ACC in 1983-84 and 1986-87.





F11 NC State (6/16)	Н	W*	75-73
F14 Virginia (6/-)	Α	W	64-58
F17 Wake Forest (5/-)	Н	W	80-62
F20 Maryland (5/-)	Н	W	74-73
F21 Temple (5/1)	Н	L	66-83
F28 Clemson (9/-)	Н	W	88-52
M2 Ga. Tech (6/13)	Α	W	97-80
M6 Duke (6/9)	Α	L	81-96
ACC Tournament			
M11 Wake Forest (9/-)	GBO	W	83-62
M12 Maryland (9/-)	GBO	W	74-64
M13 Duke (9/8)	GBO	L	61-65
NCAA West Regional			
M17 North Texas (7/-)	SLC	W	83-65
M19 Loyola Mary. (7/15)	SLC	W	123-97
M25 Michigan (7/10)	SEA	W	78-69
M27 Arizona (7/2)	SEA	L	52-70

Monogram Winners: Steve Bucknall, Pete Chilcutt, Jeff Denny, Doug Elstun, Rick Fox, Rodney Hyatt, Joe Jenkins, Jeff Lebo, Kevin Madden, David May, J.R. Reid, King Rice, Ranzino Smith, Scott Williams.

Record: 29-8; H: 12-2, A: 7-4, N: 10-2 ACC 9-5, Tied 2nd Place, Tournament Champion; NCAA Final 16

Coach: Dean Smith

W 111-84

Dodge Preseason NIT N18 Chattanooga (6/-)

	Georgia (6/-)	Н	W	99-91
	Missouri (5/13)	NYC	L	81-91
	Indiana (5/20)	NYC	W	106-92
	Stanford (5/-)	Н	W	87-76
Diet	Pepsi Tournament Of	Champ	oions	3
D2	Arizona (10/11)	CHAR		79-72
D3	Missouri (10/8)	CHAR		76-60
D7	Vanderbilt (8/-)	Н	W	89-77
	Richmond (8/-)	GBO	W	76-68
	UCLA (8/20)	Н	W	104-78
	Towson State (8/-)	HER	W	102-74
	San Diego St. (7/-)	Α	W	103-92
J3	Pepperdine (7/-)	Α	W	102-80
J5	DePaul (6/-)	Α	W	87-67
J7	lowa (6/-)	Н	L	97-98
J11	Maryland (8/-)	Н	W	88-72
J15	Virginia (8/-)	Α	L	83-106
J18	Duke (13/1)	Α	W	91-71
J21	NC State (13/15)	Н	W	84-81
J25	Wake Forest (7/-)	A-GBO	W	88-74
J28	Ga. Tech (7/-)	Н	W	92-85
F1	Clemson (3/-)	Α	L	82-85
F9	NC State (6/17)	Α	L	88-98
F12	Virginia (6/-)	Н	W	85-67
F14	Old Dominion (6/-)	Α	W	87-77
F16	Wake Forest (8/-)	Н	W	99-76
F19	Maryland (8/-)	Α	W	86-75
F21	Nevada (8/-)	Н	W	109-86
F25	Clemson (5/-)	Н	W	100-86
M1	Ga. Tech (5/-)	Α	L	74-76
M5	Duke (5/9)	Н	L	86-88
	Tournament			
	Ga. Tech (9/-)	ATL	W	77-62
	Maryland (9/-)	ATL	W	88-58
	Duke (9/7)	ATL	W	77-74
NCA	A Southeast Regiona	l		
M17	Southern (5/-)	ATL	W	93-79
	UCLA (5/-)	ATL	W	88-81
M23	Michigan (5/10)	LEX	L	87-92

Monogram Winners: Steve Bucknall, Pete Chilcutt, Hubert Davis, Jeff Denny, Rick Fox, John Greene, Marty Hensley, Jeff Lebo, Kevin Madden, David May, J.R. Reid, King Rice, Scott Williams.

1989-90 Record: 21-13, H: 11-2, A: 3-6, N: 7-5 ACC 8-6, Tied 3rd Place; NCAA Final 16 Coach: Dean Smith

Mau	i Invitational			
N24	James Madison (7/-)	MAUI	W	80-79
N25	Villanova (7/-)	MAUI	W	78-68
N26	Missouri (7/11)	MAUI	L	73-80
N30	Alabama (12/-)	Α	L	93-101
D2	Central Fla. (12/-)	Н	W	92-42
D3	Towson St. (12/-)	Н	W	87-70
ACC	-BIG EAST Challenge	•		
D7	Georgetown (17/3)	ERNJ	L	81-93
D9	lowa (17/-)	Α	L	74-87
D16	DePaul	Н	W	70-5

D23	Kansas State	CHAR	۱۸/	79-63
	Kentucky (24/-)	LOU	W	
	High Classic	LOU	vv	121-110
	Colorado St. (24/-)	DEN	L	67-78
	Colorado (24/-)	DEN	W	106-101
J3	Old Dominion	H	W	90-78
J6	Pepperdine	Н	W	95-69
J10		A	L	88-98
J13	Virginia	Ĥ	W	92-70
J17	Duke (-/8)	Н	W	79-60
J20	NC State (-/19)	A	W	91-81
J22	Wake Forest	Ĥ	W	73-61
J27	Clemson	Н	W	83-60
F1	Ga. Tech (25/13)	A	L	75-102
F5	Miami (25/-)	Ĥ	W	87-74
F7	NC State	Н	L	77-88
F11	Wake Forest	A	W	72-67
	Virginia	A	L	80-81
		Н	L	76-80
F24	Maryland	А	L	
	Clemson (-/23)	Н	W	61-69
F28	,			81-79
M4	Duke (-/5)	Α	W	87-75
	Tournament	01145		05.00
	Virginia	CHAR	L^	85-92
	A Midwest Regional			
	SW Missouri State	AUS	W	83-70
	Oklahoma (-/1)	AUS	W	79-77
M22	Arkansas (-/7)	DAL	L	73-96

Monogram Winners: Scott Cherry, Pete Chilcutt, Hubert Davis, Jeff Denny, Rick Fox, John Greene, Kenny Harris, Marty Hensley, George Lynch, Kevin Madden, King Rice, Henrik Rodl, Matt Wenstrom, Scott Williams.

1990-91 Record: 29-6; H: 11-2 A: 7-2 N: 11-2 ACC 10-4, Tournament Champion; NCAA Final Four Coach: Dean Smith

	Coach: Dean Smith				
N24	San Diego St. (5/-)	Н	W	99-63	
	Jacksonville (5/-)	Н	W	104-61	
	Pepsi Tournament Of		• •		
	S. Carolina (4/-)	CHAR		74-76	
D1	lowa State (4/-)	CHAR		118-93	
	-BIG EAST Challenge				
D6	Connecticut (10/14)	Н	W	79-64	
D10	Kentucky (10/25)	Н	W	84-81	
	Alabama (9/20)	Н	W	95-79	
D22	Purdue (8/-)	Α	W	86-74	
Red	Lobster Classic				
	DePaul (7/-)	ORL	W	90-75	
D30	Stanford (7/-)	ORL	W	71-60	
J3	Cornell (7/-)	Α	W	108-64	
J5	Notre Dame (7/-)	ERNJ	W	82-47	
J9	Maryland (5/-)	Н	W	105-73	
J12	Virginia (5/13)	Α	W**	89-86	
	Duke (5/12)	Α	L	60-74	
J23	Wake Forest (7/-)	Α	W	91-81	
J27	Ga. Tech (7/-)	Н	L	86-88	
J31	Clemson (9/-)	Α	W	90-77	
F6	NC State (9/-)	Α	L	91-97	
F7	NC State (9/-)	Н	W	92-70	
F9	Virginia (9/11)	Н	W	77-58	
F13	Wake Forest (8/-)	Н	W	85-70	
F16	Maryland (8/-)	Α	W	87-75	
F18	The Citadel (8/-)	Н	W	118-50	
F23	Clemson (6/-)	H	W	73-57	
F28	Ga. Tech (4/-)	A	W	91-74	
M3	Duke (4/8)	Н	L	77-83	
	Tournament	01145		07.50	
M8	Clemson (7/-)	CHAR		67-59	
M9	Virginia (7/-)	CHAR CHAR		76-71	
	Duke (7/6)	CHAR	VV	96-74	
	A East Regional	OVD	14/	101.00	
	Northeastern (4/-)	SYR	W	101-66	
	Villanova (4/-) E. Michigan (4/-)	SYR ERNJ	W	84-69 93-67	
	Temple (4/-)	ERNJ	W	75-72	
	A Final Four	EKNJ	VV	15-12	
	Kansas (4/12)	INDY	L	73-79	
IVIOU	Nalisas (4/12)	INDT	_	13-19	

Monogram Winners: Scott Cherry, Pete Chilcutt, Hubert Davis, Rick Fox, Kenny Harris, George Lynch, Eric Montross, Derrick Phelps, Brian Reese, King Rice, Henrik Rodl, Clifford Rozier, Kevin Salvadori, Pat Sullivan, Matt Wenstrom



Pat Sullivan played in three Final Fours from 1991-95.

N24 The Citadel (8/-)

1991-92 Record: 23-10; H: 13-2 A: 5-5 N: 5-3 ACC 9-7, 3rd Place; NCAA Final 16 Coach: Dean Smith

W 97-58

N27	Houston (6/-)	Α	W	68-65	
N30	Towson State (6/-)	Н	W	98-88	
D1	Cornell (6/-)	Н	W	109-66	
ACC	-BIG EAST Challenge				
D4	Seton Hall (5/6)	ERNJ	W	83-54	
D7	Central Fla. (5/-)	Н	W	101-72	
D15	Florida State (5/-)	Н	L	74-86	
D17	Jacksonville (9/-)	Α	W	98-87	
J2	Purdue (8/-)	Н	W	78-50	
J4	Colorado (8/-)	Н	W	85-64	
J9	Clemson (8/-)	Н	W	103-69	
J11	Notre Dame (8/-)	NYC	L	76-88	
J13	Maryland (8/-)	Н	W	96-76	
J16	Wake Forest (14/-)	Α	W	90-79	
J19	Villanova (14/-)	Н	W	76-64	
J22	NC State (10/-)	Α	L	88-99	
J25	Virginia (10/-)	Н	W	77-56	
F2	Ga. Tech (11/20)	Α	W	86-76	
F5	Duke (9/1)	Н	W	75-73	
F8	Wake Forest (9/-)	Н	W	80-78	
F15	Clemson (6/-)	Α	W	80-72	
F19	Virginia (4/-)	Α	L	73-86	
F22	NC State (4/-)	Н	L	94-99	
F27	Florida St. (10/22)	Α	L	96-110	
M1	Maryland (10/-)	Α	L	80-82	
M4	Ga. Tech (16/-)	Н	W	79-75	
M8	Duke (16/1)	Α	L	77-89	
ACC	Tournament				
	Wake Forest (20/-)	CHAR		80-65	
M14	Florida St. (20/18)	CHAR		80-76	
M15	Duke (20/1)	CHAR	L	74-94	
NCA	A Southeast Regiona	I			
	Miami (Ohio) (18/-)	CIN	W	68-63	
M21	Alabama (18/13)	CIN	W	64-55	
M27	Ohio State (18/3)	LEX	L	73-80	
Mon	Monogram Winners: Jason Burgess, Scott				

Monogram Winners: Jason Burgess, Sco Cherry, Hubert Davis, George Lynch, Eric Montross, Derrick Phelps, Brian Reese, Henrik Rodl, Kevin Salvadori, Larry Smith, Travis Stephenson, Pat Sullivan, Matt Wenstrom, Donald Williams.

1992-93 Record: 34-4; H: 12-0 A: 10-2 N: 12-2 ACC 14-2, Regular-Season Champion; NCAA Champion Coach: Dean Smith

D1	Old Dominion (7/-)	Н	W	119-82			
Diet	Diet Pepsi Tournament Of Champions						
D4	S. Carolina (7/-)	CHAR	W	108-67			
D5	Texas (7/-)	CHAR	W	104-68			
D9	Virginia Tech (5/-)	ROA	W	78-62			
D13	Houston (5/-)	Н	W	84-76			
D20	Butler (5/-)	Α	W	103-56			
D22	Ohio State (5/-)	Α	W	84-64			
Rain	Rainbow Classic						
D28	SW Louisiana (5/-)	HON	W	80-59			
D29	Michigan (5/6)	HON	1	78-79			

D30	Hawaii (5/-)	Α	W	101-84
J4	Cornell (5/-)	Н	W	98-60
J7	NC State (6/-)	Α	W	100-67
J9	Maryland (6/-)	Н	W	101-73
J13	Ga. Tech (5/8)	Н	W	80-67
J16	Clemson (5/-)	Α	W	82-72
J20	Virginia (3/17)	Н	W	80-58
J24	Seton Hall (3/10)	Α	W	70-66
J27	Florida St. (3/19)	Н	W	82-77
J30	Wake Forest (3/-)	Α	L	62-88
F3	Duke (6/5)	Α	L	67-81
F6	NC State (6/-)	Н	W	104-58
F9	Maryland (6/-)	Α	W	77-63
F14	Ga. Tech (6/-)	Α	W	77-66
F17	Clemson (3/-)	Н	W	80-67
F21	Virginia (3/23)	Α	W	78-58
F23	Notre Dame (3/-)	Н	W	85-56
F27	Florida St. (3/6)	Α	W	86-76
М3	Wake Forest (1/14)	Н	W	83-65
M7	Duke (1/6)	Н	W	83-69
ACC	Tournament			
M12	Maryland (1/-)	CHAR	W	102-66
M13	Virginia (1/-)	CHAR	W	74-56
M14	Ga. Tech (1/-)	CHAR	L	75-77
	A East Regional			
M18	E. Carolina (4/-)	W-S	W	85-65
M20	Rhode Island (4/-)	W-S	W	112-67
M26	Arkansas (4/12)	ERNJ	W	80-74
	Cincinnati (4/7)	ERNJ	W*	75-68
NCA	A Final Four			
A3	Kansas (4/9)	NO	W	78-68
A5	Michigan (4/3)	NO	W	77-71

Monogram Winners: Dante Calabria. Scott Cherry, Larry Davis, Ed Geth, George Lynch, Eric Montross, Derrick Phelps, Brian Reese Henrik Rodl, Kevin Salvadori, Travis Stephenson, Pat Sullivan, Matt Wenstrom, Donald

1993-94

Record: 28-7; H: 14-1 A: 6-4 N: 8-2 ACC 11-5, 2nd Place, Tournament Champion; NCAA 2nd Round Coach: Dean Smith


D	NUT			
	eason NIT		14/	404.07
	W. Kentucky (1/-)	Н	W	101-87
	Cincinnati (1/22)	H	W L*	90-63
	Massachusetts (1/18)	NYC		86-91
	Minnesota (1/9)	NYC H	W	90-76
D1	Hawaii (4/-) Pepsi Tournament Of		W	92-77
Diet D3	Geo. Washington (4/22			s 87-62
D3	BYU (4/-)	CHAR	W	97-65
D9	Colorado St. (2/-)	H	W	89-66
D18	Ohio State (2/-)	H	W	81-68
	Pittsburgh (2/-)	А	W	106-93
J2	Marshall (2/-)	Ĥ	W	116-62
J5	NC State (2/-)	н	W	88-58
J8	Maryland (2/-)	A	W	75-70
J12	Ga. Tech (1/17)	A	L	69-89
J15	Clemson (1/-)	H	W	106-62
J19	Virginia (4/-)	A	Ĺ	77-81
J22	Louisiana St. (4/-)	NO	W	88-65
J24	Butler (4/-)	Н	W	104-64
J26	Florida State (4/-)	Α	W	90-77
J30	Wake Forest (4/-)	Н	W	85-61
F3	Duke (2/1)	Н	W	89-78
F5	NC State (2/-)	Α	W	77-64
F10	Maryland (1/-)	Н	W	95-89
F12	Ga. Tech (1/-)	Н	L	89-96
F17	Clemson (2/-)	Α	L	69-77
F19	Virginia (2/-)	Н	W	69-56
F23	Notre Dame (4/-)	Α	W	80-71
F26	Florida State (4/-)	Н	W	78-75
M2	Wake Forest (5/-)	Α	L	61-68
M5	Duke (5/2)	Α	W	87-77
ACC	Tournament			
M11	Florida State (4/-)	CHAR	W	83-69
	Wake Forest (4/-)	CHAR		86-84
M13	Virginia (4/-)	CHAR	W	73-66
	A East Regional			
	Liberty (1/-)	MD	W	71-51
M20	Boston Coll. (1/-)	MD	L	72-75

Monogram Winners: Dante Calabria, Larry Davis, Pearce Landry, Jeff McInnis, Eric Montross, Derrick Phelps, Brian Reese, Kevin Salvadori, Jerry Stackhouse, Rasheed Wallace, Donald Williams, Serge Zwikker.





Hugh Morton



Future NBA standouts Jerry Stackhouse, Rasheed Wallace and Jeff McInnis were freshmen at Carolina together in 1993-94.

Record: 28-6; H: 12-1 A: 7-3 N: 9-2 ACC 12-4, Tied 1st Place, Tournament Finalist; NCAA Final Four Coach: Dean Smith

	N26	Texas (2/-)	Н	w	96-92
		Pittsburgh (2/-)	Н	W	90-67
Diet Pepsi Tournament Of Champions					
	D2	S. Carolina (2/-)	CHAR		95-58
	D3	Cincinnati (2/10)	CHAR		86-76
	D8	Villanova (1/24)	H	W	75-66
	D17		H		129-89
	D22		Α	W	88-76
	D29	Old Dominion (1/-)	Α	W	98-79
	D31	UNC Asheville (1/-)	Н	W	95-77
	J4	NC State (1/-)	Α	Ĺ	70-80
	J7	Maryland (1/7)	Н	W	100-90
	J11	Ga. Tech (4/22)	Н	W	86-75
	J14	Clemson (4/18)	Α	W	83-66
	J18	Virginia (3/18)	Н	W	79-76
	J21	Virginia Tech (3/-)	GBO	W	87-76
	J25	Florida State (3/-)	Н	W	100-70
	J28	Wake Forest (3/16)	Α	W	62-61
	F2	Duke (2/-)	Α	W**1	102-100
	F4	NC State (2/-)	Н	W	82-63
	F7	Maryland (1/8)	Α	L	73-86
	F12	Ga. Tech (1/18)	Α	W	85-81
	F16	Clemson (2/-)	Н	W	66-39
	F19	Virginia (2/16)	Α	L	71-73
	F25	Florida State (3/-)	Α	W	80-78
	F28	Wake Forest (2/9)	Н	L	70-79
	M4	Duke (2/-)	Н	W	99-86
		Tournament			
		Clemson (4/-)	GBO	W	78-62
		Maryland (4/10)	GBO	W*	97-92
		Wake Forest (4/7)	GBO	L*	80-82
		A Southeast Regiona			
		Murray State (4/-)	TAL	W	80-70
		lowa State (4/24)	TAL	W	73-51
		Georgetown (4/22)	BIR	W	74-64
		Kentucky (4/2)	BIR	W	74-61
		A Final Four	054		00.75
	A1	Arkansas (4/6)	SEA	L	68-75

Monogram Winners: Octavus Barnes, Dante Calabria, Ed Geth, Pearce Landry, Clyde Lynn, Jeff McInnis, Charles McNairy, David Neal, Jerry Stackhouse, Patrick Sullivan, Rasheed Wallace, Donald Williams, Shammond Williams, Serge Zwikker.

1995-96 Record: 21-11; H: 9-3, A: 7-5 N: 5-3 ACC 10-6, 3rd Place; NCAA 2nd Round Coach: Dean Smith

Mau	i Invitational				
N20	Vanderbilt (20/-)	MAUI	W	71-63	
N21	Michigan St. (20/-)	MAUI	W	92-70	
N22	Villanova (20/3)	MAUI	L	75-77	
N28	Richmond (17/-)	Н	W	83-76	
Diet Pepsi Tournament Of Champions					
D1	Tulane (17/-)	CHAR	W	89-71	

D2	Stanford (17/16)	CHAR	W	87-63
D7	Georgia (13/-)	Н	W	85-74
D16	Dartmouth (10/-)	Н	W	96-66
D20	Pittsburgh (11/-)	Α	W	66-49
D28	UNC Asheville (11/-)	Α	W	66-49
D30	Texas (11/-)	Α	L	72-74
J4	NC State (16/-)	Н	W	96-72
J6	Maryland (16/-)	Α	W*	88-86
J10	Ga. Tech (10/-)	Α	L	77-80
J14	Clemson (10/16)	Н	W	86-53
J17	Virginia (10/-)	Α	W	67-53
J20	Villanova (10/7)	Α	L	56-76
J24	Florida St. (11/-)	Α	W	82-71
J27	Wake Forest (11/9)	Н	W	65-59
J31	Duke (8/-)	Н	W	73-72
F3	NC State (8/-)	Α	L	75-78
F6	Maryland (12/-)	Н	L	78-84
F10	Ga. Tech (12/-)	Н	L*	83-92
F14	Clemson (17/-)	Α	W	53-48
F17	Virginia (17/-)	Н	W	71-66
F22	VMI (17/-)	Н	W	99-76
F24	Florida St. (17/-)	Н	L	80-84
F27	Wake Forest (19/13)	Α	L	60-84
M3	Duke (19/-)	Α	W	84-78
ACC	Tournament			
	Clemson (20/-)	GBO	L	73-75
NCA	A East Regional			
M15	New Orleans (25/-)	RICH	W	83-62
M17	Texas Tech (25/8)	RICH	L	73-92

Monogram Winners: Dante Calabria, Vince Carter, Ed Geth, Antawn Jamison, Clyde Lynn, Jeff McInnis, Charlie McNairy, David Neal, Ademola Okulaja, Ryan Sullivan, Webb Tyndall, Shammond Williams, Serge Zwikker.

1996-97 Record: 28-7; H: 11-1 A: 6-4 N: 11-2 ACC 11-5, Tied 2nd Place, Tournament Cham-pion; NCAA Final Four Coach: Dean Smith

Hall Of Fame Tip-Off Classic

N22	Arizona (7/19)	SPR	L	72-83
N25	Richmond (7/-)	Н	W	86-75
N29	Pittsburgh (14/-)	Н	W	82-61
D2	BethCookman (14/-)	Н	W	106-62
Harr	is Teeter Pepsi Challe	nge		
D6	S. California (14/-)	CHAR	W	99-84
D7	S. Carolina (14/-)	CHAR	W	86-75
D15	VMI (11/-)	Α	W	105-61
D18	Louisiana St. (12/-)	GBO	W	67-48
Jimr	ny V Classic			
D20	Massachusetts (12/-)	ERNJ	W	83-69
D22	Princeton (12/-)	Α	W	69-60
J4	Wake Forest (11/2)	Α	L	57-81
J8	Maryland (13/19)	Н	L	75-85
J11	Virginia (13/-)	Α	L	63-75
J15	NC State (22/-)	Н	W	59-56
J18	Ga. Tech (22/-)	Н	W	73-50
J22	Florida St. (19/-)	Α	L	71-84
J26	Clemson (19/2)	Н	W	61-48
J29	Duke (19/12)	Α	L	73-80
F1	Mid. Tenn. St. (19/-)	Н	W	99-49

F6 Florida St. (20/-)	Н	W	90-62
F8 Virginia (20/-)	Н	W	81-57
F12 NC State (16/-)	Α	W	45-44
F15 Ga. Tech (16/-)	Α	W	72-68
F19 Wake Forest (12/4)	Н	W	74-60
F22 Maryland (12/14)	Α	W	93-81
F26 Clemson (8/12)	Α	W	76-69
M2 Duke (8/7)	Н	W	91-85
ACC Tournament			
M7 Virginia (5/-)	GBO	W	78-68
M8 Wake Forest (5/8)	GBO	W	86-73
M9 NC State (5/-)	GBO	W	64-54
NCAA East Regional			
M13 Fairfield (4/-)	W-S	W	82-74
M15 Colorado (4/24)	W-S	W	73-56
M21 California (4/-)	SYR	W	63-57
M23 Louisville (4/25)	SYR	W	97-74
NCAA Final Four			
M29 Arizona (4/15)	INDY	L	58-66
, ,			

Monogram Winners: Vince Carter, Ed Cota, Vasco Evtimov, Brad Frederick, Antawn Jamison, Charlie McNairy, Makhtar Ndiaye, Terrence Newby, Ademola Okulaja, Ryan Sullivan, Webb Tyndall, Shammond Williams, Serge Zwikker.

1997-98 Record: 34-4; H: 12-1 A: 9-2 N: 13-1 ACC 13-3, 2nd Place, Tournament Champion; NCAA Final Four Coach: Bill Guthridge

N14	Mid. Tenn. St. (4/-)	Н	W	84-56
N19	Richmond (4/-)	Α	W	84-65
N22	California (4/-)	Н	W	71-47
Carr	s Great Alaska Shoote	out		
N27	UCLA (4/7)	AN	W	109-68
N28	Seton Hall (4/-)	AN	W	95-65
N29	Purdue (4/6)	AN	W	73-69
Dire	cTV Great Eight Class			
D3	Louisville (3/-)	CHI	W	81-72
	is Teeter Pepsi Challe			
D5	Chattanooga (3/-)	CHAR	W	68-38
D6	Virginia Tech (3/-)		W	78-57
	Princeton (2/22)	Н	W	50-42
	Hampton (1/-)	Н	W	92-69
D20	Florida St. (1/17)	Α	W	81-73
D27	Georgia (1/-)	Α	W*	82-80
D29	Bethune-Cookman (1/-)		W	97-46
J3	Clemson (1/21)	Α	W	73-70
J8	Ga. Tech (1/-)	Н	W	96-75
J10	Virginia (1/-)	Н	W	81-73
J14	Maryland (1/-)	Α	L*	83-89
J17	Appalachian St. (1/-)	Н	W	96-63
J21	NC State (2/-)	Α	W	74-60
J24	Florida St. (2/20)	Н	W	103-55
J28	Clemson (2/-)	Н	W	88-79
J31	Wake Forest (2/-)	Α	W	79-73
F5	Duke (2/1)	Н	W	97-73
F8	Ga. Tech (2/-)	Α		107-100
F11	Virginia (1/-)	Α	W	60-45
F14	Maryland (1/24)	Н	W	85-67
F21	NC State (1/-)	Н	L	72-86
F24	Wake Forest (3/-)	Н	W	72-53
F28	Duke (3/1)	Α	L	75-77


ı	ACC To	urnament			
	M6 NC	State (4/-)	GBO	W	73-46
	M7 Ma	ryland (4/20)	GBO	W*	83-73
	M8 Du	ke (4/1)	GBO	W	83-68
	NCAA E	ast Regional			
	M12 Na	vy (1/-)	HTF	W	88-52
	M14 UN	IC Charlotte (1/-)	HTF	W*	93-83
	M19 Mid	chigan St. (1/16)	GBO	W	73-58
	M21 Co	nnecticut (1/6)	GBO	W	75-64
	NCAA F	inal Four			
	M28 Uta	ah (1/7)	SA	L	59-65

Monogram Winners: Brian Bersticker, Michael Brooker, Vince Carter, Ed Cota, Brad Frederick, Brendan Haywood, Antawn Jamison, Makhtar Ndiaye, Terrence Newby, Ademola Okulaja, Max Owens, Scott Williams, Shammond Williams.

1998-99 Record: 24-10; H: 12-2; A: 7-5; N: 5-3 ACC 10-6, 3rd Place, Tournament Finalist; NCAA West 1st Round Coach: Bill Guthridge

N13	Appalachian St. (11/-)	Н	W	87-64
Pres	eason NIT			
N16	Fla. Internat'l (10/-)	Н	W	65-44
N18	Georgia (10/-)	Н	W	65-58
N23	Hampton (9/-)	Α	W	86-75
Pres	eason NIT			
N25	Purdue (9/14)	NYC	W	54-47
N27	Stanford (9/3)	NYC	W	57-49
	Mid. Tenn. St. (3/-)	Α	W	75-54
Food	d Lion MVP Classic			
D4	Old Dominion (3/-)	CHAR	W	63-61
D5	Coll. Charleston (3/-)	CHAR	L	64-66
D8	Buffalo (7/-)	Н	W	98-49
D12	UNC Charlotte (7/-)	Н	W*	75-73
D17	Louisville (7/-)	Н	W	77-72
D19	Dartmouth (7/-)	Α	W	82-68
D22	Ga. Tech (7/-)	Α	L	64-66
D29	California (9/-)	Α	L	71-78
J2	Clemson (9/14)	Н	W	69-53
J6	Florida St. (11/-)	Α	W	72-54
J13	Maryland (9/5)	Н	L	76-89
J16	NC State (9/-)	Α	W	59-56
J21	Virginia (10/-)	Н	W	71-47
J23	Wake Forest (10/-)	Α	W	52-40
J27	Duke (10/2)	Α	L	77-89
J31	Ga. Tech (10/-)	Н	W	75-66
F4	Clemson (12/-)	Α	L	63-78
F7	Florida St. (12/-)	Н	W	98-64
F13	Maryland (12/7)	Α	L	64-81
F17	NC State (14/-)	Н	W	62-53
F20	Virginia (14/-)	Α	W	67-66
F23	Wake Forest (14/-)	Н	W*	68-65
F27	Duke (14/1)	Н	L	61-81
ACC	Tournament			
M5	Ga. Tech (15/-)	CHAR	W	78-49
M6	Maryland (15/5)	CHAR	W	86-79
M7	Duke (15/1)	CHAR	L	73-96
NCA	A West Regional			
M11	Weber St. (13/-)	SEA	L	74-76

Monogram Winners: Brian Bersticker, Michael Brooker, Jason Capel, Ed Cota, Ronald Curry, Vasco Evtimov, Brad Frederick, Brendan Hay-



Antawn Jamison was the unanimous National Player of the Year in 1997-98 before becoming an NBA All-Star.





wood, Kris Lang, Orlando Melendez, Terrence Newby, Ademola Okulaja, Max Owens, Scott Williams

1999-2000 Record: 22-14; H: 7-5; A: 6-5; N: 9-4 ACC 9-7, Tied 3rd Place; NCAA Final Four Coach: Bill Guthridge

Mau	i Invitational			
N22	S. California (5/-)	MAUI	W	82-65
N23	Georgetown (4/-)	MAUI	W	85-79
	Purdue (4/24)	MAUI	W	90-75
	-Big Ten Challenge			
	Michigan St. (2/8)	Н	L	76-86
	d Lion MVP Classic			
	Coll. of Charleston (2/-			72-54
	UNLV (2/-)			102-78
	Buffalo (7/-)	Α	W	91-67
	it 8 Basketball Challer			
D8	Cincinnati (7/1)	CHI	L	68-77
D12	Tenn. Tech (7/-)	Н	W	85-59
Orar	nge Bowl Classic			
	Miami (7/-)	SUN	W	78-68
	ny V Classic			
D21		ERNJ	L	73-82
	Louisville (6/-)	Α	L	80-97
J2	Howard (13/-)	Н	W	86-53
J6	Clemson (14/-)	Н	W	65-45
J8	NC State (14/-)	Н	W	83-75
J12	Wake Forest (13/-)	Α	L	57-66
	UCLA (13/-)	Н	L	68-71
J18	Virginia (20/-)	Α	L	85-87
J22	Florida St. (21/-)	Н	L	71-76
J27	Maryland (-/22)	Н	W	75-63
J29	Georgia Tech	Α	W	70-53
F3	Duke (-/3)	Н	L*	86-90
F6	Clemson	Α	W	73-60
F9	NC State	Α	W	70-62
F12	Wake Forest	Н	W	87-64
F20	Virginia	Н	L	76-90
	Florida State	Α	W	70-67
F26	Maryland (-/19)	Α	L	73-81
M1	Georgia Tech	Н	W*	74-72
M4	Duke (-/4)	Α	L	76-90
	Tournament			
	Wake Forest	CHAR	L	52-58
	A South Regional			
	Missouri	BIR	W	84-70
	Stanford (-/3)	BIR	W	60-53
	Tennessee (-/11)	AUS	W	74-69
	Tulsa (-/18)	AUS	W	59-55
	A Final Four			
A1	Florida (-/13)	INDY	L	59-71

Monogram Winners: Michael Brooker, Jason Capel, Ed Cota, Jim Everett, Joseph Forte, Brendan Haywood, Jonathan Holmes, Will Johnson, Matt Laczkowski, Kris Lang, Orlando Melendez, Terrence Newby, Max Owens, Julius Peppers, Kenny White

2000-01 Record: 26-7; H: 12-2; A: 8-3; N: 6-2 ACC 13-3, Tied 1st Place, Tournament Finalist; NCAA 2nd Round Coach: Matt Doherty

NABC Classic			
N10 Winthrop (6/-)	Н	W	66-61
N11 Tulsa (6/-)	Н	W	91-81
N17 Appalachian St. (7/-)	Α	W	99-69
ACC-Big Ten Challenge			
N29 Michigan St. (6/3)	Α	L	64-77
D2 Kentucky (6/-)	Н	L	76-93
D4 Miami (14/-)	Н	W	67-45
D9 Texas A&M (14/-)	HOU	W	82-60
D17 Buffalo (15/-)	Н	W	95-74
D23 UCLA (15/-)	Α	W	80-70
Food Lion MVP Classic			
D29 Massachusetts (14/-)	CHAR	W	91-60
D30 Coll. of Charleston (14/-)CHAR	W	64-60
J2 Ga. Tech (13/-)	Α	W	70-69
J6 Wake Forest (13/4)	Н	W	70-69
J10 Maryland (9/6)	Α	W	86-83
J13 Marquette (9/-)	Н	W	84-54
J17 Clemson (6/-)	Н	W	92-65
J20 Florida State (6/-)	Α	W	80-70
J24 Virginia (5/13)	Н	W	88-81
J28 NC State (5/-)	Α	W	60-52
F1 Duke (4/2)	Α	W	85-83
F3 Ga. Tech (4/-)	Н	W	82-69
F6 Wake Forest (1/19)	Α	W	80-74



Future NFL All-Pro Julius Peppers played on the hardwood at Carolina in 1999-2000 and 2000-01.

F10 Maryland (1/13)	Н	W	96-82
F18 Clemson (1/-)	Α	L	65-75
F22 Florida State (2/-)	Н	W	95-67
F25 Virginia (2/9)	Α	L	66-86
F28 NC State (4/-)	Н	W	76-63
M4 Duke (4/2)	Н	L	81-95
ACC Tournament			
M9 Clemson (6/-)	ATL	W	99-81
M10 Ga. Tech (6/-)	ATL	W	70-63
M11 Duke (6/3)	ATL	L	53-79
NCAA South Regional			
M16 Princeton (6/-)	NO	W	70-48
M18 Penn State (6/-)	NO	L	74-82

Monogram Winners: Brian Bersticker, Adam Boone, Michael Brooker, Jason Capel, Ronald Curry, Jim Everett, Joseph Forte, Brendan Haywood, Jonathan Holmes, Will Johnson, Kris Lang, Orlando Melendez, Brian Morrison, Max Owens, Julius Peppers

2001-02 Record: 8-20; H: 6-9; A: 1-9; N: 1-2 ACC 4-12, Tied 7th Place Coach: Matt Doherty

N16	Hampton	Н	L	69-77
N20	Davidson	Н	L	54-58
ACC	-Big Ten Challenge			
N28	Indiana (-/24))	Н	L	76-86
D2	Georgia Tech	Н	W	83-77
D8	Kentucky (-/11)	Α	L	59-79
D16	Binghamton	Н	W	61-60
Tour	nament of Champions	s		
D21	Coll. of Charleston	CHAR	L	60-66
D22	St. Joseph's (-/15)	CHAR	W	92-76
D27	NC A&T	Н	W	104-66
D30	Texas A&M	Н	W	92-62
J5	Wake Forest (-/23)	Н	L	62-84
J9	Maryland (-/4)	Α	L	79-112
J12	Virginia (-/7)	Н	L	67-71
J16	Florida State	Α	L	71-81
J19	Connecticut	Α	L	54-86
J23	NC State	Н	L	59-77
J27	Clemson	Α	W	87-69
J31	Duke (-/1)	Н	L	58-87
F2	Georgia Tech	Α	L	74-86
F6	Wake Forest (-/19)	Α	L	66-90
F10	Maryland (-/3)	Н	L	77-92
F12	Virginia (-/10)	Α	L	63-73
F17	Florida State	Н	W	95-85
F20	Ohio	Н	L	78-86
E24	NIC State	٨	1	76 00

F27 Clemson	H W	96-78
M3 Duke (-/3)	A L	68-93
ACC Tournament M8 Duke (-/3)	CHAR L	48-60

Monogram Winners: Brian Bersticker, Adam Boone, Jason Capel, Joe Everett, Jonathan Holmes, Will Johnson, Kris Lang, Jackie Manuel, Phillip McLamb, Orlando Melendez, Brian Morrison, Damien Price, Melvin Scott, Jawad Williams

2002-03 Record: 19-16; H: 13-5; A: 3-9; N: 3-2 ACC 6-10, Tied 6th Place Coach: Matt Doherty

Pres	Preseason NIT						
N18	Penn State	Н	W	85-55			
N20	Rutgers	Н	W	71-67			
N24	Old Dominion	Α	W	67-59			
Pres	eason NIT						
N27	Kansas (-/2)	NYC	W	67-56			
N29	Stanford	NYC	W	74-57			
ACC	-Big Ten Challenge						
D3	Illinois (12/25)	Α	L	65-92			
D7	Kentucky (12/18)	Н	L	81-98			
	Vermont (23/-)	Н	W	80-54			
	Florida State (23/-)	Α	W	69-48			
	C Holiday Classic						
	Iona (22/-)	NYC	L	56-65			
D28	St. John's (22/-)	A	W	63-59			
J4	Miami	A	L*	61-64			
J8	Davidson	Н	W	79-64			
J11	Virginia	A	L	72-79			
	Clemson	Н	W	68-66			
J18	Connecticut (-/6)	Н	W	68-65			
J22	Maryland (-/12)	H	L	66-81			
J26	NC State	Α	L	77-86			
J29	Georgia Tech	A	L	68-88			
F2	Wake Forest (-/17)	H	L	75-79			
F5	Duke (-/9)	Α	L	74-83			
F8	Florida State	Н	W	61-60			
F12	Virginia	H	W	81-67			
	Clemson	A	L	77-80			
F18	NC A&T	H	W	93-57			
F22	Maryland (-/13)	A	L	56-96			
F25	NC State	Н	L*	67-75			
M1	Georgia Tech	H	W	67-66			
M5	Wake Forest (-/9)	A	L	60-75			
M9	Duke (-/10)	Н	W	82-79			
	Tournament						
	Maryland (-/14)	GBO	W	84-72			
	Duke (-/12)	GBO	L	63-75			
	onal Invitation Tourna		141	00.70			
	DePaul	H	W	83-72			
	Wyoming	H	W	90-74			
M26	Georgetown	Н	L	74-79			

Monogram Winners: Raymond Felton, Damion Grant, Jonathan Holmes, Will Johnson, Jackie Manuel, Sean May, Rashad McCants, Phillip McLamb, Jonathan Miller, David Noel, Damien Price, Byron Sanders, Melvin Scott, Jawad Williams

2003-04 Record: 19-11; H: 12-2; A: 4-7; N: 3-2 ACC 8-8, 5th Place Coach: Roy Williams

76-86	N22	Old Dominion (9/-)	Н	W	90-64
83-77	N24	at Davidson (9/-)	CHAR	W	91-68
59-79	N29	at Cleveland St. (9/-)	Α	W	82-76
61-60	ACC	-Big Ten Challenge			
01-00	D2	Illinois (10/11)	GBO	W	88-81
60-66	D7	George Mason (10/-)	Н	W	115-81
92-76	D14	Akron (7/-)	Н	W	64-53
104-66	D20	Wake Forest (4/14)	Н	L***	114-119
92-62	D28	UNC Wilmington (9/-)	MYR	W	71-54
62-84	D30	Coastal Carolina (9/-)	Н	W	105-72
79-112	J3	at Kentucky (9/8)	Α	L	56-61
67-71	J7	Miami (12/-)	Н	W	89-64
71-81	J11	Georgia Tech (12/8)	Н	W	103-88
54-86	J14	at Maryland (9/-)	Α	L	84-90
59-77	J17	Connecticut (9/1)	Н	W	86-83
	J22	at Florida State (7/-)	Α	L*	81-90
87-69	J24	Virginia (7/-)	Н	W	96-77
58-87	J28	NC State (12/-)	H	W	68-66
74-86	J31	at Clemson (12/-)	Α	ï	72-81
66-90	F5	Duke (17/1)	Н	Ľ*	81-83
77-92	F7	at Wake Forest (17/16)		w	79-73
63-73	F10	at Georgia Tech (14/15)		i	77-88
95-85	F15	Maryland (14/-)	H	W	97-86
78-86	F21	Florida State (16/-)	Н	W	78-71
76-98	121	Tioriua State (10/-)	11	٧V	70-71

F24 at Virginia (12/-) F29 at NC State (12/14)	A A	L W	72-74 71-64
M2 Clemson (14/-)	Н	W	69-53
M6 at Duke (14/3)	Α	L	65-70
ACC Tournament			
M12 Georgia Tech (16/14)	GBO	L	82-83
NCAA South Regional			
M18 Air Force (18/-)	DEN	W	63-52
M20 Texas (18/12)	DEN	L	75-78

Monogram Winners: Justin Bohlander, Raymond Felton, Damion Grant, Jesse Holley, C.J. Hooker, Jackie Manuel, Sean May, Rashad McCants, Phillip McLamb, Jonathan Miller, David Noel, Damien Price, Byron Sanders, Melvin Scott, Reyshawn Terry, Jawad Williams


2004-05 Record: 33-4; H: 15-0 A: 8-2 N: 10-2 ACC 14-2, Regular-Season Champion; NCAA Champion Coach: Roy Williams

	Santa Clara (4/-)	OAK	L	66-77
	i Invitational			
	BYU (11/-)	MAUI	W	86-50
	Tennessee (11/-)	MAUI	W	94-81
	lowa (11/-)	MAUI	W	106-92
N28		Н	W	97-65
	-Big Ten Challenge			
D1	Indiana (9/-)	Α	W	70-63
D4	Kentucky (9/8)	Н	W	91-78
D12	Loyola (8/-)	Н	W	109-60
D19	Virginia Tech (5/-)	Α	W	85-51
D21	Vermont (4/-)	Н	W	93-65
D28	UNC Wilmington (9/-)	Н	W	96-75
D30	Cleveland State (4/-)	Н	W	107-64
J2	Wm. & Mary (4/-)	Н	W	105-66
J8	Maryland (3/22)	Н	W	109-75
J12	Georgia Tech (3/8)	Н	W	91-69
J15	Wake Forest (3/4)	Α	L	82-95
J19	Clemson (6/-)	Α	W	77-58
J22	Miami (6/-)	Н	W	87-67
J29	Virginia (3/-)	Α	W	110-76
F3	NC State (2/-)	Н	W	95-71
F6	Florida State (2/-)	Α	W	81-60
F9	Duke (2/7)	Α	L	70-71
F13	Connecticut (2/19)	HTF	W	77-70
F16	Virginia (4/-)	Н	W	85-61
F19	Clemson (4/-)	Н	W	88-56
F22	NC State (2/-)	Α	W	81-71
F27	Maryland (2/-)	Α	W	85-83
M3	Florida State (2/-)	Н	W	91-76
M6	Duke (2/6)	Н	W	75-73
ACC	Tournament			
M11	Clemson (2/-)	DC	W	88-81
M12	Georgia Tech (2/-)	DC	L	75-78
NCA	A East Regional			
M18	Oakland (2/-)	CHAR	W	96-68
M20	Iowa State (2/-)	CHAR	W	92-65
M25	Villanova (2/19)	SYR	W	67-66
M27	Wisconsin (2/20)	SYR	W	88-82
	A Final Four			
A2	Michigan St. (2/15)	STL	W	87-71
A4	Illinois (2/1)	STL	W	75-70

Monogram Winners: Charlie Everett, Raymond Felton, Brooks Foster, Damion Grant, Jesse Holley, C.J. Hooker, Jackie Manuel, Sean May, Rashad McCants, Wes Miller, David Noel, Byron Sanders, Melvin Scott, Reyshawn Terry, Quentin Thomas, Jawad Williams, Marvin Williams

2005-06 Record: 23-8; H: 13-4 A: 8-2 N: 2-2 ACC 12-4, 2nd Place; Coach: Roy Williams

N19	Gardner-Webb	Н	W	83-80	
N22	Cleveland State	Н	W	112-55	
N25	UC Santa Barbara	Н	W	83-66	
ACC	-Big Ten Challenge				
N29	Illinois (-/12)	Н	L	64-68	
D3	Kentucky (-/10)	Α	W	83-79	
D7	Saint Louis (23/-)	Н	W	75-63	
D17	Santa Clara (19/-)	Н	W	76-58	
D21	USC (17/-)	Α	L	59-74	
D28	UNC Asheville (23/-)	Н	W	89-47	
J3	Davidson (25/-)	Н	W	82-58	
J7	NC State (25/13)	Н	W	82-69	
J10	Virginia Tech (20/-)	Α	W	64-61	
J14	Miami (20/-)	Н	L	70-81	
J19	Virginia (24/-)	Α	L	68-72	
J22	Florida State (24/-)	Α	W	81-80	









J25	Boston College (-/20)	Н	L	74-81
J28	Arizona	Н	W	86-69
F2	Maryland	Α	W	77-62
F4	Clemson	Н	W	76-61
F7	Duke (23/2)	Н	L	83-87
F12	Miami (23/-)	Α	W	80-70
F15	Georgia Tech (23/-)	Н	W	82-75
F19	Wake Forest (23/-)	Α	W	83-72
F22	NC State (21/15)	Α	W	95-71
F26	Maryland (21/-)	Н	W	81-57
M1	Virginia (13/-)	Н	W	99-54
M4	Duke (13/1)	Α	W	83-76
ACC	Tournament			
	Virginia (10/-)	GBO	W	79-67
M11	Boston College (10/11)	GBO	L	82-85
NCA	A East Regional			
	Murray State (10/-)	DAY	W	69-65
M19	George Mason (10/-)	DAY	L	60-65

Monogram Winners: Dewey Burke, Mike Copeland, Bobby Frasor, Marcus Ginyard, Danny Green, Tyler Hansbrough, Wes Miller, David Noel, Will Robinson, Byron Sanders, Reyshawn Terry, Quentin Thomas, Thomas Wilkins, Surry

2006-07 Record: 31-7; H: 16-1 A: 6-4 N: 9-2 ACC 11-5, Tied 1st Place; Coach: Roy Williams

Preseason NIT Tipoff

N14	Sacred Heart (2/-)	CHAR	W	103-81
	Winthrop 2/-)	CHAR	W	73-66
	Gardner-Webb 2/-)	Н	W	103-50
Pres	eason NIT Tipoff			
N22	Gonzaga (2/-)	NYC	L	74-82
	Tennessee (2-22)	NYC	W	101-87
	-Big Ten Challenge			
	Ohio State (7/3)	Н	W	98-89
D2	Kentucky (7/-)	Н	W	75-63
D9	High Point (3/-)	Н	W	94-69
D16	UNC Asheville (3/-)	Н	W	93-62
	Florida Atlantic (2/-)	Н	W	105-52
D22	Saint Louis (2/-)	Α	W	69-48
D28	Rutgers (2/-)	Н	W	87-48
D31	Dayton (2/-)	Н	W	81-51
J2	Penn (2/-)	Н	W	102-64
J7	Florida State (2/-)	Н	W	84-58
J10	Virginia (1/-)	Н	W	79-69
J13	Virginia Tech (1/-)	Α	L	88-94
J17	Clemson (4/19)	Α	W	77-55
J20	Georgia Tech (4/-)	Н	W	77-61
J24	Wake Forest (4/-)	Α	W	88-60
J27	Arizona (4/17)	Α	W	92-64
J31	Miami (3/-)	Н	W	105-64
F2	NC State (3/-)	Α	L	79-83
F7	Duke (5/16)	Α	W	79-73
F10	Wake Forest (5/-)	Н	W	104-67
F13	Virginia Tech (4/-)	Н	L*	80-81
F17	Boston College (4/-)	Α	W	77-72
F21	NC State (5/-)	Н	W	83-64
F25	Maryland (5/-)	Α	L	87-89
M1	Georgia Tech (8/-)	Α	L	77-84
M4	Duke (8/14)	Н	W	86-72
	Tournament			
M9	Florida State (8/-)	SPF	W	73-58
	Boston College (8/-)	SPF	W	71-56
	NC State (8/-)	SPF	W	89-80
	A East Regional			
	Eastern Kentucky (4/-)		W	86-65
	Michigan State (4/-)	W-S	W	81-67
	Southern Cal (4/23)	ERNJ	W	74-64
M25	Georgetown (4/8)	ERNJ	L*	84-96

Monogram Winners: Dewey Burke, Mike Copeland, Wayne Ellington, Bobby Frasor, Marcus Ginyard, Danny Green, Tyler Hansbrough, Ty Lawson, Wes Miller, Alex Stepheson, Reyshawn Terry, Quentin Thomas, Deon Thompson, Surry Wood, Brandan Wright



Danny Green and Carolina won the NCAA championship in 2009.

2007-08 Record: 36-3; H: 14-2 A: 13-0 N: 9-1 ACC 14-2, 1st Place; **NCAA Final Four** Coach: Roy Williams

	Davidson (1/-)	Α	W	72-68
	Vegas Invitational			
	Iona (1/-)	Н	W	107-72
	SC State (1/-)	Н	W	110-64
	Old Dominion (1-)	LV	W	99-82
	BYU (1/-)	LV	W	73-63
	-Big Ten Challenge			
N28	Ohio State (1/-)	Α	W	66-55
D1	Kentucky (1/-)	Α	W	86-77
D4	Penn (1/-)	Α	W	106-71
	Rutgers (1/-)	Α	W	93-71
D19	Nicholls (1/-)	Н	W	88-78
D22	UC Santa Barbara (1/-))H	W	105-70
D27	Nevada (1/-)	Н	W	106-70
D30	Valparaiso (1/-)	Н	W	90-58
J2	Kent State (1/-)	Н	W	90-61
J6	Clemson (1/19)	Α	W*	90-88
J9	UNC Asheville (1/-)	Н	W	93-81
J12	NC State (1/-)	Н	W	93-62
J16	Georgia Tech (1/-)	Α	W	83-82
J19	Maryland (1/-)	Н	L	80-82
J23	Miami (5/-)	Α	W	98-82
J31	Boston College (4/-)	Н	W	91-69
F3	Florida State (4/-)	Α	W*	84-73
F6	Duke (3/2)	Н	L	78-89
F10	Clemson (3/-)	Н	W**	103-93
F12		Α	W	75-74
F16	Virginia Tech (5/-)	Н	W	92-53
F20		Α	W	84-70
	Wake Forest (3/-)	Н	W	89-73
M1	Boston College (3/-)	Α	W	90-80
M4	Florida State (1/-)	Н	W	90-77
	Duke (1/6)	Α	W	76-68
	Tournament	,,	**	70 00
	Florida State (1/-)	CHAR	\//	82-70
	Virginia Tech (1/-)	CHAR		68-66
	Clemson (1/22)	CHAR		86-81
	A East Regional	011/111	**	00 0 1
	Mt. St. Mary's (1/-)	RAL	W	113-74
	Arkansas (1/-)	RAL	W	108-77
	Washington St (1/21)	CHAR		68-47
	Louisville (1/13)	CHAR		83-73
	A Final Four	CHAR	VV	03-73
		CA		66.04
Ao	Kansas (1/4)	SA	L	66-84

Monogram Winners: Marc Campbell, Mike Copeland, Wayne Ellington, Bobby Frasor, Marcus Ginyard, Will Graves, Danny Green, Tyler Hansbrough, Ty Lawson, Greg Little,

LEGEND FOR NEUTRAL SITES

AN-Anchorage, Alaska (Sullivan Center) ASH- Asheville, N.C.

ATL-Atlanta, Ga. (Omni, 1977-89; Georgia Dome, 2001-2009)

AUS-Austin, Texas (Erwin Center) BIR-Birmingham, Ala. (Jefferson Civic Center)

BL- Blacksburg, Va.

BOS- Boston, Mass. (Boston Garden) CHAR- Charlotte, N.C.

CHI- Chicago, III. (Chicago Stadium, 1958; United Center 1998, 2000, 2009)

CIN- Cincinnati, Ohio (Riverfront Coliseum) CP- College Park, Md. (Cole Field House) DAL- Dallas, Texas (Reunion Arena)

DAN- Danville, Va. DAY- Dayton, Ohio (Dayton Arena)

DC- Washington, D.C. (MCI Center)
DEN- Denver, Colo. (McNichol Arena/Pepsi

Center) DET- Detroit, Mich. (Ford Field)

DTX- Denton, Texas

DUR- Durham, N.C. (Duke Indoor Stadium) ELK- Elkin, N.C.

EP- El Paso, Texas (Special Events Center) ERNJ- East Rutherford, N.J. (Meadowlands)

GBO- Greensboro, N.C. (Greensboro Coliseum)

HER- Hershey Park, Pa. (Herskey Arena) HON- Honolulu, Hawaii (Blaisdell Center) HOU- Houston, Texas (Summit/Compac Center)

HTF- Hartford, Conn. (Hartford Civic Center)

INDY- Indianapolis, Ind. (Hoosier/RCA Dome)

KC- Kansas City, Mo. (Memorial Auditorium, 1957; Kemper Arena, 1981, 1987)

LA-Los Angeles, Calif. (Sports Arena) LAF- Lafayette, La. (Camelia Bowl) LEX- Lexington, Ky. (Memorial Coliseum,

1958, 1960; Rupp Arena, 1989, 1992) LOU- Louisville, Ky. (Freedom Hall) LV- Las Vegas, Nev. (Orleans Center)

LYN- Lynchburg, Va. MAD- Madison, Wis.

MAUI- Maui, Hawaii (Lahaina Civic Center) MD- Landover, Md. (Capital Centre/US Air

MEM- Memphis, Tenn., (FedExArena) MIA- Miami, Fla. (Knight Center) MOR- Morgantown, W.Va.

MYR- Myrtle Beach, S.C.

ND- South Bend, Ind. (Joyce Center) NO- New Orleans, La. (Municipal Auditorium, 1972; Louisiana Superdome, 1982, 1993, 1994, 2001)

NOR- Norfolk, Va

NYC- New York, N.Y. (Madison Square Garden)

OAK- The Arena, Oakland, Calif. OG- Dee Events Center, Ogden, Utah

ORL- Orlando, Fla. (Orlando Civic Center, 1985; Orlando Arena, 1991) OS- Osaka, Japan (Osakajo Hall)

PBA- Pine Bluff, Ark. (Convention Center) PHI– Philadelphia, Pa. (Palestra, 1957; Spectrum, 1996)

PK- Pikeville, Ky.

PORT- Portland, Ore.

PROV– Providence, R.I. (Providence Civic

RAL- Raleigh, N.C. (Memorial Auditorium through 1946; Reynolds Coliseum through 1999; RBC Center since 2000)

RICH- Richmond, Va.

ROA- Roanoke, Va.

ROCH- Rochester, N.Y. (War Memorial Coliseum)

SA- San Antonio, Texas (Alamodome) SC- Santa Clara, Calif. (Toso Pavilion) SEA- Seattle, Wash., (Kingdome, 1988, 1995; Key Arena, 1999)

SLC- Salt Lake City, Utah (Hunstsman Center)

SP-St. Petersburg, Fla. (Bayfront Arena) SPF- Tampa, Fla. (St. Pete Times Forum) SPR- Springfield, Mass. (Civic Center) STAN- Stanford, Calif. (Maples Pavilion)

STL- St. Louis, Mo. (Checkerdome, 1983; Edward Jones Dome, 2005)

STV- Statesville, N.C. SUN- Sunrise, Fla. (National Car Rental Center)

SY-Syracuse, N.Y. (Carrier Dome) TAL- Tallahassee, Fla. (Leon County Civic Center)

TAM- Tampa, Fla

TEMPE- Tempe, Ariz. (University Activity Center)

TOK- Tokyo, Japan (Aoyoma Gaukin Hall) TUL- Tulsa, Okla. (Mabee Center)

W-S- Winston-Salem, N.C. (Lawrence Joel Coliseum)

Patrick Moody, Alex Stepheson, J.B. Tanner, Quentin Thomas, Deon Thompson, Surry Wood, Jack Wooten

2008-09 Record: 34-4; H: 14-1 A: 8-2 N: 12-1 ACC 13-3, 1st Place; NCAA Champion Coach: Roy Williams

	•			
N15	Penn (1/-)	Н	W	86-71
N18	Kentucky (1/-)	Н	W	77-58
N21	UC Santa Barbara (1/-)	Α	W	84-67
Mau	i Invitational			
N24	Chaminade (1/-)	MAUI	W	115-70
N25	Oregon (1/-)	MAUI	W	98-69
N26	Notre Dame (1/8)	MAUI	W	102-87
N30	UNC Asheville (1/-)	Н	W	116-48
ACC	-Big Ten Challenge			
D3	Michigan State (1/13)	DET	W	98-63
D13	Oral Roberts (1/-)	Н	W	100-84
D18	Evansville (1/-)	Н	W	91-73
D20	Valparaiso (1/-)	CHI	W	85-63
D28		Н	W	97-75
D31	Nevada (1/-)	Α	W	84-61
J4	Boston College (1/-)	Н	L	78-85
J7	Coll of Charleston (1/-)	Н	W	108-70
J11	Wake Forest (3/4)	Α	L	89-92
J15	Virginia (5/-)	Α	W	83-61
J17	Miami (5/-)	Н	W	82-65
J21	Clemson (5/10)	Н	W	94-70
J28	Florida State (5/-)	Α	W	80-77
J31	NC State (5/-)	Α	W	93-76
F3	Maryland (3/-)	Н	W	108-91
F7	Virginia (3/-)	Н	W	76-61
F11	Duke (3/6)	Α	W	101-87
F15	Miami (3/-)	Α	W	69-65

F18	NC State (3/-)	Н	W	89-80
F21	Maryland (3/-)	Α	L*	85-88
F28	Georgia Tech (4/-)	Н	W	104-74
M4	Virginia Tech (2/-)	Α	W	86-78
M8	Duke (2/7)	Н	W	79-71
ACC	Tournament			
M13	Virginia Tech (1/-)	ATL	W	79-76
M14	Florida State (1/22)	ATL	L	70-73
NCA	A South Regional			
M19	Radford (2/-)	GBO	W	101-58
M21	LSU (2/21)	GBO	W	84-70
M27	Gonzaga (2/10)	MEM	W	98-77
M29	Oklahoma (2/8)	MEM	W	72-60
NCA	A Final Four			
A4	Villanova (2/11)	DET	W	83-69
A6	Michigan State (2/7)	DET	W	89-72

Monogram Winners: Marc Campbell, Mike Copeland, Ed Davis, Larry Drew II, Wayne Ellington, Bobby Frasor, Marcus Ginyard, Will Graves, Danny Green, Tyler Hansbrough, Ty Lawson, Patrick Moody, J.B. Tanner, Deon Thompson, Justin Watts, Jack Wooten, Tyler Zeller





ES VS. 2009-10 OPPONENTS

ALBANY

(first meeting)

	BOST	ON CO	LLE	GE (UNC LEADS, 6-4)	
Date	W-L	NC	вс	Site	Rank
3-18-67	W	96	80	(College Park, NCAAe)	4/9
3-22-75	W	110	90	(Providence, NCAAe)	6/-
3-20-94	L	72	75	(Landover, NCAAe)	1/-
1-25-06	L	74	81	(home)	-/20
3-11-06	L	82	85	(Greensboro, ACC)	10/11
2-17-07	W	77	72	(away)	4/21
3-10-07	W	71	56	(Tampa, ACC)	8/-
1-31-08	W	91	69	(home)	4/-
3-1-08	W	90	80	(away)	3/-
1-4-09	L	78	85	(home)	1/-

UNC-Boston College Series Notes

UNC vs. BC in the ACC: 4-3 UNC at Smith Center: 1-2 UNC at Conte Forum: 2-0 UNC at home: 1-2 UNC on the road: 2-0 UNC at neutral sites: 3-2 Dean Smith vs. BC: 2-1 Roy Williams vs. BC: 4-3

UNC in Overtime: 0-0
UNC Biggest Win: 22 (91-69, 2007-08)
UNC Biggest Loss: 7 (74-81, 2005-06; 78-85, 2008-09)
UNC Most Points: 110 (1974-75)

C	ALIF	0	RN	IA	(U	NC	LE	AD:	3,	4-1)

Date	W-L	NC	UC	Site	Rank
12-22-72	W	64	61	(away)	13/-
12-5-73	W	74	70	(home)	5/-
3-21-97	W	63	57	(Syracuse, NCAAe)	4/-
11-22-97	W	71	47	(home)	4/-
12-29-98	L	71	78	(away)	9/-

CLEMSON	(UNC	LEADS.	122-19))
---------	------	--------	---------	---

	CLE	NSO	U) N	NC LEADS, 122-19)	
Date	W-L	NC	CU	Site	Rank
1-15-26	W	50	20	(home)	
2-26-26	W	52	21	(Atlanta, SoCon)	_
1-3-34	W	38	26	(home)	_
1-3-36	W	24	23	(home)	_
2-24-36	W (ot)	35	34	(away)	_
2-1-38	W	44	34	(home)	_
3-1-39	L	43	44	(Raleigh, SoCon)	
2-3-40	W	39	31	(away)	_
2-19-40	W	47	30	(home)	
2-29-40	W	50	41	(Raleigh, SoCon)	
2-10-41	W	76	53	(home)	
1-16-42	W	54	34	(away)	
2-2-43	W	52	32	(home)	
1-5-52	W	65	59	(home)	
2-16-52	L	69	77	(away)	
12-10-52	W	82	55	(home)	
1-31-53	W	91	80	(away)	
12-19-53	W	85	48	(home)	
2-13-53	W	72	56	(away)	-/14
12-4-54	W	99	66	(home)	
1-15-55	W	95	87	(away)	
12-3-55	W	73	58	(home)	
1-14-56	W	103		(away)	9/-
12-8-56	W	94	75	(Charlotte)	
1-11-57	W	86	54	(home)	2/-
3-7-57	W	81	61	(Raleigh, ACC)	1/-
12-7-57	W	79	55	(home)	17-
1-18-58	W	90	81	(away)	6/-
3-6-58	W	62	51	(Raleigh, ACC)	13/-
12-3-58	W	83	67	(home)	- 15/-
1-30-59	W	60	46	(Charlotte, North-South)	2/-
3-5-59	W	93	69	(Raleigh, ACC)	5/-
2-8-60	W	73	54	(away)	17/-
2-19-60	W	85	80	(Charlotte, North-South)	19/-
1-31-61	W	77	46	(home)	4/-
2-18-61	W	61	55	(Charlotte, North-South)	7/-
12-5-61	W	54	52	(away)	
	W	69		(Charlotte, North-South)	
2-16-62	W	64	59 48	(home)	
12-5-62	W				
2-16-63		79	63	(Charlotte, North-South)	
12-3-63	L (20t)	64	66	(away)	
2-14-64	L (2ot)	90	97	(Charlotte, North-South)	401
12-1-64	W	77	59	(home)	13/-
2-20-65	W	86	84	(Charlotte, North-South)	
12-1-65	L	74	84	(away)	
2-18-66	W	70	66	(Charlotte, North-South)	
12-1-66	W	76	65	(home)	9/-
2-18-67	L	88	92	(Charlotte, North-South)	4/-
1-13-68	W	115	83	(away)	3/-

	9 (PURERI	
2-16-68	W	96	74	(Charlotte, North-South)	3/-
12-16-68	W	90	69	(home)	2/-
2-15-69	W	107	81	(Charlotte, North-South)	2/-
3-6-69	W	94	70	(Charlotte, ACC)	4/-
1-15-70	W	96	91	(away)	7/-
2-13-70	W	110	66	(Charlotte, North-South)	10/-
1-14-71	W	92	72	(home)	15/-
2-13-71	W	86	48	(Charlotte, North-South)	11/-
3-11-71	W	76	41	(Greensboro, ACC)	13/-
1-12-72	W	81	61	(away)	3/-
2-11-72	W	73	50	(Charlotte, North-South)	3/-
1-10-73	W	92	58	(home)	7/-
2-10-73	W	84	69	(Charlotte, North-South)	6/-
1-9-74	W	102	90	(away)	5/-
2-2-74	W	61	60	(home)	4/-
1-9-75	W	74	72		15/-
2-1-75	L	72	80	(home)	10/-
3-7-75			71	(away) (Greensboro, ACC)	12/14
	W (ot)	76			6/-
1-7-76		83	64	(away)	
1-31-76	W	79	64	(home)	4/-
3-5-76	W	82	74	(Landover, ACC)	4/-
1-5-77	W	91	63	(Greensboro)	6/16
1-29-77	L	73	93	(away)	4/19
1-4-78	W (ot)	79	77	(away)	2/-
1-28-78	W	98	64	(home)	3/-
1-3-79	W	90	68	(Greensboro)	5/-
1-27-79	L	61	66	(away)	2/-
1-2-80	L	76	93	(away)	6/-
1-26-80	W	73	70	(home)	13/12
1-28-81	W	61	47	(away)	12/-
2-21-81	W	75	61	(home)	13/-
1-27-82	W	77	72	(home)	2/-
2-20-82	W	55	49	(away)	2/-
2-2-83	W	84	81	(away)	1/-
2-27-83	W	93	80	(home)	11/-
3-11-83	W	105	79	(Atlanta, Omni, ACC)	5/-
2-1-84	W	97	75	(Greensboro)	1/-
2-26-84	W	82	71	(away)	1/-
3-9-84	W	78	66	(Greensboro, ACC)	1/-
1-30-85	L	50	52	(away)	11/-
2-23-85	W	84	50	(home)	13/-
2-1-86	W	85	67	(home)	1/-
2-12-86	W	79	64	(away)	1/-
1-28-87	W	108	99	(away)	1/14
2-21-87	W	96	80	(home)	3/10
2-4-88	W	88	64	(away)	8/-
2-28-88	W	88	52	(home)	9/-
2-1-89	L	82	85	(away)	3/-
2-25-89	W	100	86	(home)	5/-
1-27-90	W	83	60	(home)	
2-24-90	L	61	69	(away)	-/23
1-31-91	W	90	77	(away)	9/-
2-23-91	W	73	57	(home)	6/-
3-8-91	W	67	59	(Charlotte, ACC)	7/-
1-9-92	W	103	69	(home)	8/-
2-15-92	W	80	72	(away)	6/-
1-16-93	W	82	72	(away)	5/-
2-17-93	W	80	67	(home)	3/-
1-15-94	W	106	62	(home)	1/-
2-17-94	L	69	77	(away)	2/-
1-14-95	W	83	66	(away)	4/18
2-16-95	W	66	39	(home)	2/-
3-10-95	W	78	62	(Greensboro, ACC)	4/-
1-14-96	W	86	53	(home)	10/16
2-14-96	W	53	48	(away)	17/-
3-8-96	L	73	75	(Greensboro, ACC)	20/-
1-26-97	W	61	48	(home)	19/2
2-26-97	W	76	69	(away)	8/12
1-3-98	W	73	70	(away)	1/21
1-28-98	W	88	79	(home)	2/-
1-2-99	W	69	53		9/14
2-4-99	L	63	78	(home) (away)	12/-
1-6-00	W	65	45	(home)	11/-
2-6-00	W	73	60	(away)	11/-
1-17-01	W	92	65		6/-
				(home)	1/-
2-18-01 3-9-01	W	65	75	(Atlanta Georgia Dome AC	
1-27-02	W	99 87	81 69	(Atlanta, Georgia Dome, AC	C) 6/-
				(away)	
2-27-02	W	96	78	(home)	
1-14-03	W	68	66	(home)	
2-15-03	L	77	80	(away)	464
1-31-04	L	72	81	(away)	12/-
3-2-04	W	69	53	(home)	14/-
1-19-05	W	77	58	(away)	6/-
2-19-05	W	88	56	(home)	4/-
3-11-05	W	88	81	(Washington DC, MCI, ACC)) 2/-
2-4-06	W	76	61	(home)	
1-17-07	W	77	55	(away)	4/19
1-6-08	W (ot)	90	88	(away)	1/19

2	2-10-08	W (2ot)	103	93	(home)	3/-
3	3-16-08	W	86	81	(Charlotte, ACC)	1/22
1	1-21-09	W	94	70	(home)	5/10

UNC-Clemson Series Notes

UNC at Smith Center: 23-0 UNC at Littlejohn Coliseum: 24-12 UNC at home: 54-0

UNC on the road: 35-15 UNC at neutral sites: 31-4 Dean Smith vs. Clemson: 68-13 Bill Guthridge vs. Clemson: 5-1

Matt Doherty vs. Clemson: 5-2 Roy Williams vs. Clemson: 10-1 UNC in Overtime: 5-2

Date

UNC Biggest Win: 44 (110-66, 1969-70; 106-62, 1993-94)

UNC Biggest Loss: 20 (73-93, 1976-77) **UNC Most Points: 115 (1967-68)**


COLLEGE OF CHARLESTON (UNC LEADS, 3-2)

Date	W-L	NC	CC	Site Rank
12-5-98	L	64	66	(Charlotte, Food Lion Classic) 3/-
12-3-99	W	72	54	(Charlotte, Food Lion Classic) 2/-
12-30-00	W	64	60	(Charlotte, Food Lion Classic) 14/-
12-21-01	L	60	66	(Charlotte, Tourn of Champions)-
1-7-09	W	108	70	(home) 3/-

DUKE (UNC LEADS, 130-97) W-L NC DU Site

Rank

Date	VV-L	NC	טע	Site	Rank
1-24-20	W	36	25	(away)	_
3-1-20	L	18	19	(home)	_
1-26-21	L	22	25	(away)	_
2-23-21	W	41	19	(home)	_
3-5-21	W	55	18	(home)	_
2-4-22	W	38	22	(home)	
3-7-22	W	29	23	(away)	
2-3-23	W	20	19		
				(away)	
2-17-23	W	36	22	(home)	
1-31-24	W	31	20	(home)	
2-19-24	W	23	20	(away)	
1-24-25	W	25	21	(away)	
2-14-25	W	34	18	(home)	
1-13-26	W	38	20	(home)	_
2-20-26	W	44	21	(away)	_
1-31-27	W	40	33	(away)	_
2-22-27	W	37	21	(home)	_
2-4-28	W	27	23	(home)	_
2-11-28	W	32	23	(away)	
2-2-29	L	20	36	(away)	
2-16-29	W	27			
			24	(home)	
3-2-29	L	17	34	(Atlanta, SoCon)	
2-1-30	L	14	36	(home)	
2-15-30	L	36	37	(away)	
1-31-31	L	18	30	(away)	
2-14-31	L	23	34	(home)	_
1-30-32	W	37	20	(home)	_
2-13-32	L	18	24	(away)	_
1-31-33	L	32	36	(away)	_
2-11-33	L	24	31	(home)	_
2-3-34	W	25	21	(home)	_
2-16-34	W	30	25	(away)	
3-2-34	L	18	22	(Raleigh, SoCon)	
2-5-35	L	27	33		
2-16-35	W	24	20	(away)	
				(home)	
2-6-36	L (ot)	34	36	(home)	
2-21-36	W	30	28	(away)	
2-12-37	W	41	35	(away)	
2-25-37	W	37	32	(home)	
3-4-37	W	34	30	(Raleigh, SoCon)	
2-12-38	W	34	24	(home)	_
2-25-38	L	33	39	(away)	_
2-10-39	W	37	32	(home)	_
2-24-39	L	38	41	(away)	_
2-10-40	L	44	50	(home)	_
2-23-40	W	31	27	(away)	_
3-2-40	W	39	23	(Raleigh, SoCon)	_
2-7-41	W	51	33	(home)	
2-20-41	L	33	35		
		37		(away)	
2-27-41	L		38	(Raleigh, SoCon)	
2-7-42	L	40	52	(home)	
2-27-42	L	40	41	(away)	
2-6-43	L	39	51	(home)	
2-26-43	L	24	43	(away)	
1-18-44	W	37	33	(away)	
2-5-44	L	40	41	(home)	
2-10-44	W	39	30	(away)	
2-26-44	L	27	43	(Raleigh, SoCon)	_
1-20-45	L	41	50	(home)	_
2-15-45	W	50	38	(away)	_
0 .0			20	())	







2-24-45	W (at)	49	38	(Raleigh, SoCon)	
1-9-46 2-16-46	L (ot)	46 54	51 44	(home) (away)	
2-10-40	W	49	28	(home)	
2-28-47	W	57	47	(away)	
2-7-48	W	48	42	(home)	
2-27-48	L	45	56	(away)	
2-5-49	W	64	34	(home)	
2-25-49	W	64	40	(away)	
12-27-49	W	59	52	(Raleigh, Dixie Classic)	
2-17-50 2-24-50	W	58 63	55 46	(home)	
12-29-50	L	63	71	(away) (Raleigh, Dixie Classic)	
2-2-51	W	71	68	(home)	
2-23-51	L	72	84	(away)	
12-5-51	L	59	77	(away)	
2-2-52	L	66	73	(home)	
2-29-52	L	64	94	(away)	
2-6-53	<u>L</u>	89	95	(home)	
2-27-53	L	58 47	83 63	(away)	<u>-/8</u>
2-4-54 2-20-54	l l	63	67	(away) (home)	-/14
12-29-54	W	65	52	(Raleigh, Dixie Classic)	-/18
2-4-55	L	68	91	(home)	
2-25-55	L	74	96	(away)	
12-30-55	W	74	64	(Raleigh, Dixie Classic)	4/8
2-4-56	L	59	64	(away)	9/10
2-24-56	W	73	65	(home)	9/11
12-28-56 2-9-57	W	87 75	71 73	(Raleigh, Dixie Classic)	<u>2/9</u> 1/-
3-1-57	W	86	72	(home) (away)	1/-
12-27-57	W	76	62	(Raleigh, Dixie Classic)	4/-
2-8-58	L	75	91	(home)	7/13
2-28-58	L	46	59	(away)	9/6
2-6-59	W	89	80	(away)	2/-
2-28-59	W	72	62	(home)	3/-
3-6-59	W	74	71	(Raleigh, ACC)	5/-
12-29-59	W	75	53	(Raleigh, Dixie Classic)	-/18 13/-
2-13-60 2-27-60	W	84 75	57 50	(home) (away)	13/-
3-4-60	L	69	71	(Raleigh, ACC)	16/-
12-31-60	W	76	71	(Raleigh, Dixie Classic)	11/6
2-4-61	L	77	81	(away)	5/4
2-25-61	W (ot)	69	66	(home)	7/6
2-3-62	L	57	79	(away)	-/6
2-24-62	<u>L</u>	74	82	(home)	-/8
2-2-63 2-23-63	L	69 93	77 106	(home) (away)	-/3 -/2
1-11-64	L	64	84	(away)	-/2
2-29-64	L	69	104	(home)	-/4
3-6-64	L	49	65	(Raleigh, ACC)	-/4
1-9-65	W	65	62	(away)	-/8
2-27-65	W	71	66	(home)	-/5
1-8-66	<u>L</u>	77	88	(home)	-/1
2-26-66	L	63 20	77 21	(away)	-/2 -/2
3-4-66 1-7-67	W	59	56	(Raleigh, ACC) (away)	3/-
3-4-67	W	92	79	(home)	3/-
3-11-67	W	82	73	(Greensboro, ACC)	4/-
1-6-68	W	75	72	(home)	3/-
3-2-68	L (3ot)	86	87	(away)	3/10
1-4-69	W	94	70	(home)	4/-
3-1-69	L	81	87	(away)	2/-
3-8-69	W	85	74	(Charlotte, ACC)	4/-
1-10-70 2-28-70	L	86 83	78 91	(home) (away)	19/-
12-19-70	W	83	81	(Greensboro, Big Four)	20/-
1-9-71	W	79	74	(home)	20/-
3-6-71	L	83	92	(away)	12/-
3-25-71	W	73	67	(New York, MSG, NIT)	13/-
1-22-72	L	74	76	(away)	3/-
3-4-72	W	93	69	(home)	3/-
3-10-72 12-15-72	W	63 91	48 86	(Greensboro, ACC) (Greensboro, Big Four)	3/-
1-20-73	W	82	71	(home)	4/-
3-3-73	W	72	70	(away)	7/-
1-5-74	W	84	75	(Greensboro, Big Four)	4/-
1-19-74	W	73	71	(away)	5/-
3-2-74	W (ot)	96	92	(home)	4/-
1-3-75	L (ot)	96	99	(Greensboro, Big Four)	8/-
2-12-75	W	78 74	70	(home)	11/-
3-1-75 1-3-76	W	77	70 74	(away) (Greensboro, Big Four)	3/-
1-17-76	W	89	87	(away)	7/-
2-28-76	W	91	71	(home)	4/-
1-15-77	W	77	68	(home)	5/-
2-26-77	W	84	71	(away)	9/-
12-2-77	W	79	66	(Greensboro, Big Four)	2/-
1-14-78	W	84	92	(away)	2/-
2-25-78	VV	87	83	(home)	8/13

12-2-78	L	68	78	(Greensboro, Big Four)	14/1					
1-13-79	W	74	68	(home)	3/7					
2-24-79	L	40	47	(away)	4/6					
3-3-79	W	71	63	(Greensboro, ACC)	7/5					
12-1-79	L	74	86	(Greensboro, Big Four)	6/3					
1-12-80	W	82	67	(away)	15/1					
2-23-80	W	96	71	(home)	8/17					
2-29-80	L	61	75	(Greensboro, ACC)	10/-					
12-5-80	W	78	76	(Greensboro, Big Four)	10/-					
1-17-81	W	80	65	(home)	17/-					
2-28-81	L (ot)	65	66	(away)	11/-					
1-16-82	W	73	63	(away)	1/-					
2-27-82	W	84	66	(home)	2/-					
1-22-83	W	103	82	(home)	3/-					
3-5-83	W	105	81	(away)	8/-					
1-21-84	W	78	73	(away)	1/-					
3-3-84	W (2ot)	96	83	(home)	1/15					
3-10-84	L	75	77	(Greensboro, ACC)	1/16					
1-19-85	L	77	93	(home)	6/2					
3-2-85	W	78	68	(away)	8/5					
1-18-86	W	95	92	(home)	1/3					
3-2-86	L	74	82	(away)	3/1					
1-10-87	W	85	77	(away)	3/17					
2-26-87	W	77	71	(home)	2/17					
1-21-88	L	69	70	(home)	2/9					
3-6-88	L	81	96	(away)	6/9					
3-13-88	L	61	65	(Greensboro, ACC)	9/8					
1-18-89	W	91	71	(away)	13/1					
3-5-89	L	86	88	(home)	5/9					
3-12-89	W	77	74	(Atlanta, Omni, ACC)	9/7					
1-17-90	W	79	60	(home)	-/8					
3-4-90	W	87	75	(away)	-/5					
1-19-91	L	60	74	(away)	5/12					
3-3-91	L	77	83	(home)	4/8					
3-10-91	W	96	74	(Charlotte, ACC)	7/6					
2-5-92	W	75	73	(home)	9/1					
3-8-92	L	77	89	(away)	16/1					
3-15-92	L	74	94	(Charlotte, ACC)	20/1					
2-3-93	L	67	81	(away)	6/5					
3-7-93	W	83	69	(home)	1/6					
2-3-94	W	89	78	(home)	2/1					
3-5-94	W	87	77	(away)	5/2					
2-2-95	W (2ot)	102	100	(away)	2/-					
3-4-95	W	99	86	(home)	2/-					
1-31-96	W	73	72	(home)	8/-					
3-3-96	W	84	78	(away)	19/-					
1-29-97	L	73	80	(away)	19/12					
3-2-97	W	91	85	(home)	8/7					
2-5-98	W	97	73	(home)	2/1					
2-28-98	L	75	77	(away)	3/1					
3-8-98	W	83	68	(Greensboro, ACC)	4/1					
1-27-99	L	77	89	(away)	10/2					
2-27-99	L	61	81	(home)	14/1					
3-7-99	L	73	96	(Charlotte, ACC)	15/1					
2-3-00	L (ot)	86	90	(home)	-/3					
3-4-00	L	76	90	(away)	-/4					
2-1-01	W	85	83	(away)	4/2					
3-4-01	L	81	95	(home)	4/2					
3-11-01	Ĺ	53	79	(Atlanta, Georgia Dome,						
1-31-02	L	58		(home)	-/1					
3-3-02	L	68	93	(away)	-/3					
3-8-02	L	48	60	(Charlotte, ACC)	-/3					
2-5-03	L	74	83	(away)	-/9					
3-9-03	W	82	79	(home)	-/10					
3-15-03	L	63	75	(Greensboro, ACC)	-/12					
2-5-04	L (ot)	81	83	(home)	17/1					
3-6-04	L	65	70	(away)	14/3					
2-9-05	L	70	71	(away)	2/7					
3-6-05	W	75	73	(home)	2/6					
2-7-06	L	83	87	(home)	23/2					
3-4-06	W	83	76	(away)	13/1					
2-7-07	W	79	73	(away)	5/16					
3-3-07	W	86	72	(home)	8/14					
2-6-08	L	78	89	(home)	3/2					
3-8-08	W	76		(away)	1/6					
2-11-09	W	101		(away)	3/6					
3-8-09	W	79	71	(home)	2/7					
3-0-09	**	13	, ,	(Home)	2/1					
IINC at S	UNC-Duke Series Notes									


UNC at Smith Center: 14-10
UNC at Cameron Indoor Stadium: 34-38

UNC at home: 59-31 UNC on the road: 46-47 UNC at neutral sites: 25-19 Dean Smith vs. Duke: 59-35 Bill Guthridge vs. Duke: 2-6 Matt Doherty vs. Duke: 2-7 Roy Williams vs. Duke: 7-5

UNC in Overtime: 4-7 UNC Biggest Win: 37 (55-18, 1920-21)







Carolina has won six of its last seven games against Duke, including four in a row in Cameron Indoor Stadium.

UNC Biggest Loss: 35 (69-104, 1963-64) UNC Most Points: 105 (1982-83)

FLORIDA INTERNATIONAL (UNC LEADS, 1-0)

Date W–L NC FIU Site 11-16-98 W 65 44 (h, preNIT) 10/-

-	ODIDA	 /11110	LEADO	40.01	

				E (UNC LEADS, 40-9)	
Date	W-L	NC	FSU	Site	Rank
12-16-65	W	115	80	(home)	_
12-20-66	W	81	54	(Tampa Invitational)	6/-
2-1-68	W	86	80	(home)	3/-
2-8-69	W	100	82	(Greensboro)	2/-
12-13-69	W	86	75	(Greensboro)	5/-
2-22-71	W	70	61	(home)	8/-
3-23-72	L	75	79	(Los Angeles, Final Four)	2/10
2-17-73	W	91	79	(New York, MSG)	6/-
2-16-74	W	104	85	(Greensboro)	4/-
1-5-85	W	78	69	(Miami, Knight Center)	9/-
12-31-85	W	109	64	(Charlotte)	1/-
12-15-91	L	74	86	(home)	5/-
2-27-92	L	96	110	(away)	10/22
3-14-92	W	80	76	(Charlotte, ACC)	20/18
1-27-93	W	82	77	(home)	3/19
2-27-93	W	86	76	(away)	3/6
1-26-94	W	90	77	(away)	4/-
2-26-94	W	78	75	(home)	4/-
3-11-94	W	83	69	(Charlotte, ACC)	4/-
1-25-95	W	100	70	(home)	3/-
2-25-95	W	80	78	(away)	3/-
1-24-96	W	82	71	(away)	11/-
2-24-96	L	80	84	(home)	17/-
1-22-97	L	71	84	(away)	19/-
2-6-97	W	90	62	(home)	20/-
12-20-97	W	81	73	(away)	1/17
1-24-98	W	103	55	(home)	2/20
1-6-99	W	72	54	(away)	11/-
2-7-99	W	98	64	(home)	12/-
1-22-00	L	71	76	(home)	21/-
2-23-00	W	70	67	(away)	_
1-20-01	W	80	70	(away)	6/-
2-22-01	W	95	67	(home)	2/-
1-16-02	L	71	81	(away)	_
2-17-02	W	95	85	(home)	_
12-22-02	W	69	48	(away)	23/-
2-8-03	W	61	60	(home)	_
1-22-04	L (ot)	81	90	(away)	7/-
2-21-04	W	78	71	(home)	16/-
2-6-05	W	81	60	(away)	2/-
3-3-05	W	91	76	(home)	2/-
1-22-06	W	81	80	(away)	24/-
1-7-07	W	84	58	(home)	2/-
3-9-07	W	73	58	(Tampa, ACC)	8/-
2-3-08	W (ot)	84	73	(away)	4/-
3-4-08	W	90	77	(home)	1/-
3-14-08	W	82	70	(Charlotte, ACC)	1/-
1-28-09	W	80	77	(away)	5/-

CAROLINA BASKETBALL 2009-10





Carolina celebrates Ty Lawson's last-second three-pointer to win at Florida State in 2009.

3-14-09 L 70 73 (Atlanta, Georgia Dome, ACC) 1/22

<u>UNC-Florida State Series Notes</u> UNC at Smith Center: 13-3 UNC at Tallahassee-Leon Co. Civic Center: 13-4

UNC at home: 16-3 UNC on the road: 13-4 UNC at neutral sites: 11-2 Dean Smith vs. Florida State: 20-5 Bill Guthridge vs. Florida State: 5-1 Matt Doherty vs. Florida State: 5-1 Roy Williams vs. Florida State: 10-2 UNC Biggest Win: 48 (103-55, 1997-98)

UNC Biggest Loss: 14 (96-110, 1991-92) UNC Most Points: 109 (1985-86)

GARDNER-WEBB (UNC LEADS, 2-0)

Date	W-L	NC	GW	Site	Rank
11-19-05	W	83	80	(home)	_
11-19-06	W	103	50	(home)	2/-

	GEORG	IA T	ECH	(UNC LEADS, 59-19)	
Date	W-L	NC	GT	Site	Rank
2-28-25	W	34	26	(Atlanta, SoCon)	_
2-14-47	W	58	48	(home)	
12-9-55	W	88	76	(Charlotte)	
2-11-67	L	80	82	(away)	2/-
1-27-68	W	82	54	(Charlotte)	3/-
1-14-69	W	101	70	(away)	2/-
2-14-70	L	95	104	(Charlotte, North-South)	10/-
2-12-71	W	87	58	(Charlotte, North-South)	11/-
3-27-71	W	84	66	(New York, MSG, NIT)	13/-
2-12-72	W	118	73	(Charlotte, North-South)	13/-
2-23-72	W	87	66	(home)	5/-
2-9-73	W	107	72	(Charlotte, North-South)	6/-
2-9-74	W	112	70	(Charlotte, North-South)	4/-
2-8-75	W	111	81	(Charlotte, North-South)	12/-
2-6-76	W	79	74	(Charlotte, North-South)	4/-
2-4-77	W	98	74	(Charlotte, North-South)	12/-
1-14-80	W	54	53	(Greensboro)	4/-
2-11-80	W	60	50	(away)	13/-
1-24-81	W	100	60	(home)	17/-
2-25-81	W	76	51	(away)	11/-
1-23-82	W	66	54	(away)	1/-
2-24-82	W	77	54	(home)	2/-
3-5-82	W	55	39	(Greensboro, ACC)	1/-
1-24-83	W	72	65	(Greensboro)	
1-29-83	W	85	73	(away)	3/-
1-28-84	W	73	61	(home)	1/-
2-29-84	W	69	56	(away)	1/-
1-27-85	L	62	66	(home)	8/16
2-27-85	L	62	67	(away)	8/10
3-10-85	L	54	57	(Atlanta, Omni, ACC)	6/9
1-25-86	W	85	77	(home)	1/4
2-4-86	W (ot)	78	77	(away)	1/2
1-24-87	W	92	55	(home)	2/-

3-1-07	VV	32	70	(away)	
1-30-88	W	73	71	(home)	3/-
3-2-88	W	97	80	(away)	6/13
1-28-89	W	92	85	(home)	7/-
3-1-89	L	74	76	(away)	5/-
3-10-89	W	77	62	(Atlanta, Omni, ACC)	9/-
2-1-90	L	75	102	(away)	25/13
2-28-90	W	81	79	(home)	-/11
1-27-91	L	86	88	(home)	7/-
2-28-91	W	91	74	(away)	4/-
2-2-92	W	86	76	(away)	11/20
3-4-92	W	79	75	(home)	16/-
1-13-93	W	80	67	(home)	5/8
2-14-93	W	77	66	(away)	6/-
3-14-93	L	75	77	(Charlotte, ACC)	1/-
1-12-94	L	69	89	(away)	1/17
2-12-94	L	89	96	(home)	1/-
1-11-95	W	86	75		4/22
2-12-95				(home)	1/18
	W	85	81	(away)	
1-10-96	L	77	80	(away)	10/-
2-10-96	L (ot)	83	92	(home)	12/-
1-18-97	W	73	50	(home)	22/-
2-15-97	W	72	68	(away)	16/-
1-8-98	W	96	75	(home)	1/-
2-8-98	W (2 ot)	107	100	(away)	2/-
12-22-98	L	64	66	(away)	7/-
1-31-99	W	75	66	(home)	10/-
3-5-99	W	78	49	(Charlotte, ACC)	15/-
1-29-00	W	70	53	(away)	
3-1-00	W (ot)	74	72	(home)	
1-2-01	W	84	70	(away)	13/-
2-3-01	W	82	69	(home)	4/-
3-10-01	W	70	63	(Atlanta, Georgia Dome, AC	C) 6/-
12-2-01	W	83	77	(home)	
2-2-02	L	74	86	(away)	_
1-29-03	L	68	88	(away)	_
3-1-03	W	67	66	(home)	_
1-11-04	W	103	88	(home)	12/8
2-10-04	L	77	88	(away)	14/15
3-12-04	L	82	83	(Greensboro, ACC)	16/14
1-12-05	W	91	69	(home)	13/8
3-12-05	L	75	78	(Washington DC, MCI, ACC)) 2/-
2-15-06	W	82	75	(home)	23/-
1-20-07	W	77	61	(home)	4/-
3-1-07	L	77	84	(away)	8/-
1-16-08	W	83	82	(away)	1/-
2-28-09	W	104	74	(home)	4/-

92 76 (away)

3-1-87 W

<u>UNC-Georgia Tech Series Notes</u> UNC at Smith Center: 20-3 UNC at Alexander Memorial Coliseum: 12-10

UNC at home: 25-4 UNC on the road: 18-11

UNC at neutral sites: 17-5 Dean Smith vs. Georgia Tech: 40-13 Bill Guthridge vs. Georgia Tech: 6-1 Matt Doherty vs. Georgia Tech: 5-2 Roy Williams vs. Georgia Tech: 6-4

UNC in Overtime: 3-1 UNC Biggest Win: 45 (118-73, 1971-72) UNC Biggest Loss: 27 (75-102, 1989-90) UNC Most Points: 118 (1971-72)

KENTUCKY (UNC LEADS, 21-10)

KENTOOKT (ONO ELADO, 21-10)								
Date	W-L	NC	UK	Site	Rank			
2-29-24	W	41	20	(Atlanta, SoCon)	_			
1-4-29	W	26	15	(away)				
2-27-32	W	43	42	(Raleigh, SoCon)				
1-9-50	L	44	86	(away)				
12-18-59	L	70	76	(away)	-/13			
12-19-60	L	65	70	(Greensboro)	5/20			
12-17-62	W	68	66	(away)				
12-9-63	L	80	100	(away)	-/9			
12-7-64	W	82	67	(Charlotte)	13/11			
12-13-66	W	64	55	(away)	8/4			
12-12-67	W	84	77	(Greensboro)	5/4			
12-7-68	W	87	77	(away)	2/3			
12-8-69	L	87	94	(Charlotte)	7/2			
12-11-72	W	78	70	(Louisville)	13/8			
12-10-73	W	101	84	(Greensboro)	5/10			
12-9-74	L	78	90	(Louisville)	9/15			
12-8-75	W	90	77	(Charlotte)	4/7			
3-19-77	W	79	72	(College Park, NCAAe)	5/13			
12-26-81	W	82	69	(Meadowlands)	1/2			
12-27-89	W	121	110	(Louisville)	24/-			
12-10-90	W	84	81	(home)	10/25			
3-25-95	W	74	61	(Birmingham, NCAAse)	4/2			
12-2-00	L	76	93	(home)	6/-			
12-8-01	L	59	79	(away)	-/11			
12-7-02	L	81	98	(home)	12/18			

1-3-04	L	56	61	(away)	9/8
12-4-04	W	91	78	(home)	9/8
12-3-05	W	83	79	(away)	-/10
12-2-06	W	75	63	(home)	7/-
12-1-07	W	86	77	(away)	1/-
11-18-08	W	77	58	(home)	1/-

MARSHALL (UNC 2-0)

Date	44-L	NO	IVIO	JILE	INAIIIN
12-1-76	W	90	70	(home)	9/-
1-2-94	W	116	62	(home)	2/-

1 2 0 4	**	110	02	(nome)	
				D (UNC 114-56)	
Date	W-L	NC	UM	Site	Rank
2-5-24 1-31-25	W	26 21	20 16	(away) (away)	
2-9-26	L	22	23	(away)	
2-7-27	L	20	28	(away)	_
2-8-27	W	32	23	(away)	_
2-19-27	L	19	23	(home)	
2-8-29	W	28	22	(away)	
2-8-30 2-19-30	L L	33 22	36 29	(away) (home)	
2-10-31	L	31	33	(away)	
2-28-31	L	18	19	(Atlanta, SoCon)	_
2-6-32	L	25	26	(away)	_
2-19-32	W	32	26	(home)	
2-3-33 1-30-34	W	29 28	42 24	(away)	
1-18-35	W	39	31	(away) (away)	
1-25-36	W	44	32	(away)	_
1-29-37	W	41	24	(home)	_
2-6-37	W	44	35	(away)	_
1-28-38	W	43	24	(home)	_
1-20-39	L	32	34	(away)	
2-3-39 1-24-41	W	41 55	66 36	(home)	
2-3-41	W	44	29	(away) (home)	
2-20-42	W	34	30	(away)	
1-1-43	L	40	47	(away)	_
2-16-43	L	31	40	(home)	_
1-5-45	W	53	28	(home)	_
1-7-46	W	64	28	(home)	_
2-8-46	W	33	31	(away)	_
2-28-46	W	54	27	(Raleigh, SoCon)	
1-4-47	W	58	42	(home)	
1-24-47 1-3-48	W	57 70	61 46	(away) (home)	
2-13-48	W	51	47	(away)	
1-3-49	W	55	47	(home)	_
2-11-49	W	66	52	(away)	_
3-3-49	W	79	61	(Durham, SoCon)	_
1-2-50	W	55	53	(home)	_
2-3-50	W	69	56	(away)	
1-2-51	L	59	67	(home)	
1-20-51 1-3-52	W	55 51	56 47	(away) (home)	
1-18-52	L	51	71	(away)	
1-3-53	W	59	49	(home)	_
1-17-53	L	66	68	(away)	_
12-18-54	L	60	70	(home)	_
2-12-55	L	61	63	(away)	-/11
12-17-55	W	68	62	(away)	16/-
1-16-56	W	64	55	(home)	9/-
12-17-56 2-5-57	W (2ct)	70	61	(home)	6/-
1-11-58	W (2ot)	65 61	61 74	(away) (away)	3/11
2-22-58	W	66	59	(home)	16/14
3-8-58	L	74	86	(Durham, SoCon)	13/17
2-4-59	W	64	57	(home)	2/-
2-21-59	L	51	69	(away)	1/-
2-3-60	W	75	66	(away)	17/-
2-23-60	W	81	64	(home)	
12-29-60	W	81	57	(Raleigh, Dixie Classic)	11/-
1-16-61	W	58	52	(away)	7/-
2-2-61 2-6-62	L	63 62	56 79	(home) (away)	5/-
2-19-62	W	70	67	(home)	_
1-14-63	W	78	56	(away)	10/-
2-7-63	W	82	68	(home)	_
1-13-64	W	97	88	(home)	_
2-18-64	L	64	74	(away)	
1-4-65	L	68	76	(away)	
1-30-65	L	81	90	(home)	_
1-3-66 2-5-66	L	67 66	52 77	(home)	
3-3-66	W	77	70	(away) (Raleigh, ACC)	
2-4-67	W	85	77	(home)	2/-
2-22-67	W	79	78	(away)	5/-
2-3-68	W	73	67	(away)	3/-



CAROLINA BASKETBALL 2009-10



2-21-68	W	83	60	(home)	3/-
2-1-69	W	107	87	(home)	2/-
2-19-69	W	88	86	(away)	3/-
1-31-70	W	77	69	(away)	9/-
2-18-70	W	90	83	(home)	13/-
1-30-71	W	105	79	(home)	20/-
2-17-71	W	100	76	(away)	8/-
1-29-72	W	92	72	(home)	3/18
2-16-72	L (ot)	77	79	(away)	3/19
3-11-72	W	73	64	(Greensboro, ACC)	3/13
1-27-73	L	88	94	(away)	3/4
2-14-73	W	95	85	(home)	6/10
1-26-74	W	82	73	(home)	4/5
2-13-74	L	80	91	(away)	4/6
3-8-74	L	85	105	(Greensboro, ACC)	6/4
1-25-75	W	69	66	(away)	14/2
2-15-75	L	74	96	(home)	11/3
1-25-76	W (ot)	95	93	(home)	5/2
2-11-76	W	81	69	(away)	3/4
1-22-77	W	71	68	(away)	4/13
2-9-77	W	97	70	(home)	14/-
1-21-78	W	85	71	(home)	5/-
2-8-78	W	66	64	(away)	7/-
1-20-79	W	54	53	(away)	2/19
2-7-79	W	76	67	(home)	6/-
3-2-79	W	102	79	(Greensboro, ACC)	7/-
1-20-80	L	86	92	(home)	9/16
2-7-80	L	69	70	(away)	11/7
1-7-81	W	75	66	(home)	16/8
2-15-81	W	76	63	(away)	10/19
3-7-81	W	61	60	(Landover, ACC)	12/20
1-6-82	W	66	50	(away)	1/-
2-11-82	W	59	56	(home)	2/-
1-12-83	W	72	71	(home)	11/-
2-16-83	L	94	106	(away)	3/-
1-12-84	W	74	62	(away)	1/5
2-19-84	W	78	63	(home)	1/-
1-9-85	W	75	74	(home)	5/-
2-13-85	W	60	54	(away)	13/20
1-14-86	W	71	67	(away)	1/-
2-20-86	L (ot)	72	77	(home)	1/-
3-7-86	L	75	85	(Greensboro, ACC)	4/-
	W		65		3/-
1-8-87		98		(home)	
2-14-87	W	93	86	(away)	3/-
3-6-87	W	82	63	(Landover, ACC)	2/-
1-14-88	W	71	65	(away)	2/-
2-20-88	W	74	73	(home)	5/-
3-12-88	W	74	64	(Greensboro, ACC)	9/-
1-11-89	W	88	72	(home)	8/-
2-19-89	W	86	75	(away)	8/-
3-11-89	W	88	58	(Atlanta, Omni, ACC)	9/-
1-10-90	L	88	98	(away)	_
2-17-90	L	76	80	(home)	_
1-9-91	W	105	73	(home)	5/-
2-16-91	W	87	75	(away)	8/-
1-13-92	W	96	76	(home)	8/-
3-1-92	L	80	82	(away)	10/-
1-9-93	W	101	73	(home)	6/-
2-9-93	W		63	(away)	6/-
3-12-93	W	102		(Charlotte, ACC)	1/-
1-8-94	W	75	70	(away)	2/-
2-10-94	W	95	89	(home)	1/-
1-7-95	W		90		1/7
	L	73		(home)	1/8
2-7-95		73	86	(Greenshore, ACC)	
3-11-95	W (ot)	97	92	(Greensboro, ACC)	4/10
1-6-96	W (ot)	88	86	(away)	16/-
2-6-96	L	78	84	(home)	12/-
1-8-97	L	75	85	(home)	13/19
2-22-97	W	93	81	(away)	12/14
1-14-98	L (ot)	83	89	(away)	1/-
2-14-98	W	85	67	(home)	1/24
3-7-98	W (ot)	83	73	(Greensboro, ACC)	4/20
1-13-99	L	76	89	(home)	9/5
2-13-99	L	64	81	(away)	12/7
3-6-99	W	86	79	(Charlotte, ACC)	15/5
1-27-00	W	75	63	(home)	-/22
2-26-00	L	73	81	(away)	-/19
1-10-01	W	86	83	(away)	9/6
2-10-01	W	96	82	(home)	1/13
1-9-02	L	79	112	(away)	-/4
2-10-02	L	77	92		-/4
	L		81	(home)	-/3 -/12
1-22-03		66		(home)	
2-22-03	L VA/	56	96	(away)	-/13
3-14-03	W	84	72	(Greensboro, ACC)	-/14
1-14-04	L	84	90	(away)	9/-
2-15-04	W	97	86	(home)	14/-
1-8-05	W	109	75	(home)	3/22
2-27-05	W	85	83	(away)	2/-
2-2-06	W	77	62	(away)	_
2-26-06	W	81	57	(home)	21/-

2-25-07	L	87 8	9 (awa	ıy)	5/-
1-19-08	L	80 8	2 (hor	ne)	1/-
2-3-09	W	108 9	1 (hor	ne)	3/-
2-21-09	L (ot)	85 8	8 (awa	ıy)	3/-

<u>UNC-Maryland Series Notes</u> UNC at Smith Center: 15-8 UNC at Cole Field House: 29-19 UNC at ComCast Center: 2-4 UNC at h Dean Sr Bill Gut Matt Do Roy Will UNC in O UNC Big UNC Big

UNC Mo

home: 54-17	
the road: 45-35	
neutral sites: 15-4	1
mith vs. Maryland: 62-21	2.7
hridge vs. Maryland: 4-4	
herty vs. Maryland: 3-4	
lliams vs. Maryland: 6-4	
Overtime: 5-4	
ggest Win: 36 (64-28, 1945-46; 102-66, 1	992-93)
ggest Loss: 40 (56-96, 2002-03)	
ost Points: 109 (2004-05)	

MIAMI (UNC LEADS, 13-2)											
Date	· · · · · · · · · · · · · · · · · · ·										
1-13-50	W	55	53	(away)	_						
1-14-50	W	65	51	(away)	_						
12-6-86	W	122	77	(home)	1/-						
2-5-90	W	87	74	(home)	25/-						
12-18-99	W	78	68	(Sunrise, Fla., Orange							
				Bowl Classic)	7/-						
12-4-00	W	67	45	(home)	14/-						
1-4-03	L (ot)	61	64	(away)	_						
1-7-04	W	89	64	(home)	12/-						
1-22-05	W	87	67	(home)	6/-						
1-14-06	L	70	81	(home)	20/-						
2-12-06	W	80	70	(away)	23/-						
1-31-07	W	105	64	(home)	3/-						
1-23-08	W	98	82	(away)	5/-						
1-17-09	W	82	65	(home)	5/-						
2/15-09	W	69	65	(away)	3/-						

UNC-Miami Series Notes

UNC at Smith Center: 7-1
UNC at Convocation Center: 3-1
UNC at home: 7-1 UNC on the road: 5-1 UNC at neutral sites: 1-0

UNC Biggest Loss: 11 (70-81, 2005-06)
UNC Most Points: 122 (1986-87)

	MICHIC	BAN	STA	TE (UNC LEADS, 9-2)	
Date	W-L	NC	MSU	JSite	Rank
3-22-57	W (3ot)	74	70	(Kansas City, Final Four)	1/11
12-30-58	L	58	75	(Raleigh, Dixie Classic)	3/7
12-6-76	W	81	58	(away)	9/-
12-16-78	W	70	69	(home)	13/3
11-21-95	W	92	70	(Maui Classic)	20/-
3-19-98	W	73	58	(Greensboro, NCAAe)	1/16
12-1-99	L	76	86	(h, ACC/Big 10)	2/8
11-29-00	L	64	77	(a, ACC/Big 10)	6/3
4-2-05	W	87	71	(St Louis, Final Four)	2/15
3-17-07	W	81	67	(Winston-Salem, NCAAe)	4/-
12-3-08	W	98	63	(Detroit, ACC/Big 10)	1/13
4-6-09	W	89	72	(Detroit, Final Four)	2/7

	NEVADA (UNC LEADS, 4-0)							
Date	W-L	NC	UN	Site	Rank			
12-30-87	W	115	91	(away)	4/-			
2-21-89	W	109	86	(home)	8/-			
12-27-07	W	106	70	(home)	1/-			
12-31-09	W	84	61	(away)	1/-			

NORTH CAROLINA CENTRAL


(first meeting)

	NC	STAT	E (U	NC LEADS, 140-75)	
Date	W-L	NC	NCS	S Site	Rank
2-22-13	L	18	26	(away)	_
3-16-19	L	29	39	(away)	_
2-17-20	W	32	12	(home)	_
3-6-20	L	21	32	(away)	
2-19-21	W	62	10	(home)	
3-2-21	L	31	32	(away)	
1-13-22	W	30	17	(away)	
2-6-22	W	49	19	(home)	
2-19-23	W	39	9	(away)	
2-21-23	W	45	26	(home)	
2-18-24	W	44	9	(home)	

2-23-24	W	41	24	(away)	
2-10-25	W	27	17	(away)	
2-10-25	W	27	10	(home)	
2-2-26	W	31	21	(home)	
2-18-26	L	8	17	(away)	_
1-19-27	W	40	20	(home)	_
2-12-27	W	19	13	(away)	_
2-1-28	W	31	21	(away)	_
2-17-28	W	31	21	(home)	_
1-22-29	W	41	32	(home)	
2-13-29	W	35	34	(away)	
1-28-30	W	27	25	(away)	
2-11-30	L	26	28	(home)	
1-27-31	W	22	18	(home)	
2-3-31	L	20	23	(away)	
1-26-32	L	18	19	(away)	
2-23-32	W	17	36	(home)	
1-18-33 2-20-33	W	32 35	23 28	(home)	
1-24-34	L	30	34	(away)	
2-10-34	W	45	24	(away) (home)	
1-30-35	W	33	27	(home)	
2-19-35	W	37	35	(away)	
3-1-35	W	30	28	(Raleigh, SoCon)	_
1-18-36	W	37	35	(home)	_
2-14-36	W	31	29	(away)	_
3-6-36	W	31	28	(Raleigh, SoCon)	_
1-19-37	W	41	35	(away)	_
2-1-37	W	34	31	(home)	_
1-25-38	W	39	31	(home)	
2-22-38	W	41	32	(away)	_
1-22-39	L	22	35	(away)	
2-17-39	W	40	25	(home)	
1-13-40	W	52	41	(home)	
2-16-40	W	60	36	(away)	
1-21-41	W	47	26	(away)	
2-12-41	W	60	30	(home)	
1-20-42	W	41	28	(home)	
2-12-42	L	30	32	(away)	
1-20-43 2-9-43	W	36 45	47 36	(away)	
1-15-44	W	52	24	(home)	
1-26-44	W	42	27	(home) (away)	
1-26-45	W	61	46	(home)	
2-12-45	W	43	35	(away)	
2-22-45	W	55	28	(Raleigh, SoCon)	
1-23-46	W	71	34	(home)	
2-11-46	W	55	44	(away)	_
2-1-47	L (ot)	46	48	(home)	_
3-8-47	L	48	50	(Durham, SoCon)	_
2-3-48	L	42	81	(away)	_
2-21-48	L	45	69	(home)	_
3-5-48	L	50	55	(Durham, SoCon)	
1-22-49	L	36	67	(away)	
2-19-49	L	39	79	(home)	
3-4-49	L	40	43	(Durham, SoCon)	
1-21-50	L	57	61	(home)	
2-21-50	L	44	70	(away)	
1-27-51	L	58	71	(away)	
2-17-51	L	53	68	(home)	
12-28-51	L	51	58	(Raleigh, Dixie Classic)	
1-26-52 2-23-52	L	53 52	58 71	(home) (away)	
1-24-53	W	70	69	(away)	
2-21-53	L	66	87	(home)	_
3-5-53	L	54	86	(Raleigh, SoCon)	
1-19-54	L	77	84	(home)	_
2-24-54	L	48	57	(away)	_
3-4-54	L	51	52	(Raleigh, ACC)	-/18
12-28-54	L	44	47	(Raleigh, Dixie Classic)	-/2
1-18-55	W	84	80	(away)	-/2
2-22-55	L	75	79	(home)	-/6
12-31-55	L	60	82	(Raleigh, Dixie Classic)	4/3
1-18-56	W	73	69	(home)	9/3
2-21-56	L	73	79	(away)	10/6
1-15-57	W	83	57	(away)	6/-
2-19-57	W	86	57	(home)	1/-
12-28-57	W	39	30	(Raleigh, Dixie Classic)	4/13
1-15-58	W	57 91	58	(home)	6/20
2-18-58 3-7-58	W	81 64	69 58	(away)	11/9 13/14
3-7-56 1-14-59	W	72	68	(Raleigh, ACC) (away)	3/1
2-18-59	W	74	67	(home)	1/6
3-7-59	L	56	80	(Raleigh, ACC)	5/10
1-13-60	W	62	51	(home)	16/-
2-17-60	W	66	62	(away)	19/-
1-18-61	W	97	66	(away)	6/-
2-15-61	W	62	56	(home)	7/-
1-17-62	W	66	56	(home)	_
2-14-62	L	57	85	(away)	_







Deon Thompson dunks during the 2009 win at NC State. Roy Williams is 12-1 as UNC's coach against the Wolfpack.

1-10-05	1-16-63	W (ot)	67	65	(home)	
1-15-64						
2-22-64 L 49 51 (away) — 1-13-65 L 62 65 (home) — 2-17-65 W 69 68 (away) — 1-13-66 W 83 75 (home) — 2-15-66 L 77 87 (away) — 1-11-67 W 79 78 (home) 5/- 2-14-67 W 77 60 (away) 2/- 2-14-67 W 56 53 (Greensboro, ACC) 4/- 1-10-68 W 68 66 (away) 3/- 2-12-68 W 96 84 (home) 3/- 2-10-69 W 85 62 (away) 4/- 2-10-70 W 88 86 (home) 7/5 12-18-70 L 70 82 (Greensboro, Big Four) 2/- 2-9-70 W 88 86 <t< td=""><td></td><td></td><td></td><td></td><td></td><td></td></t<>						
1-13-65						
2-17-65 W 69 68 (away) — 1-13-66 W 83 75 (home) — 2-15-66 L 77 87 (away) — 1-11-67 W 79 78 (home) 51- 2-14-67 W 77 60 (away) 21- 3-9-67 W 56 53 (Greensboro, ACC) 41- 1-10-68 W 68 66 (away) 31- 2-12-68 W 96 84 (home) 31- 1-8-69 W 83 63 (home) 21- 1-8-69 W 85 62 (away) 21- 1-70 W 78 69 (away) 4/10 2-9-70 W 88 66 (home) 7/5 12-18-70 L 70 82 (Greensboro, Big Four) 20- 2-8-71 W 97 81						
1-13-66 W 83 75 (home) — 2-15-66 L 77 87 (away) — 2-11-67 W 79 78 (home) 5/- 2-14-67 W 77 60 (away) 2/- 3-9-67 W 56 53 (Greensboro, ACC) 4/- 1-10-68 W 68 66 (away) 3/- 2-12-68 W 96 84 (home) 3/- 3-9-68 W 87 50 (Charlotte, ACC) 5/- 1-8-69 W 83 63 (home) 2/- 2-10-69 W 85 62 (away) 2/- 1-7-70 W 78 69 (away) 4/10 2-9-70 W 88 86 (home) 7/5 12-18-70 L 70 82 (Greensboro, Big Four) 20/- 2-8-71 W 97 81 (home) 12/- 12-18-71 W 99 68 (Greensboro, Big Four) 4/- 2-7-72 W 101 78 (home) 4/- 2-7-72 L 61 68 (Greensboro, Big Four) 11/6 2-5-73 L 73 76 (away) 8/2 2-22-74 L 80 83 (home) 5/3 2-26-74 L 72 83 (away) 6/1 1-18-75 L (ot) 85 88 (away) 5/3 2-24-76 W 91 79 (away) 3/15 11-23-77 W 90 73 (home) 5/3 2-24-77 W 90 73 (home) 5/3 2-23-77 W 70 66 (Greensboro, Big Four) 4/- 1-2-7-72 W 70 66 (Greensboro, Big Four) 4/- 1-2-7-72 W 101 78 (home) 12/- 1-18-75 L (ot) 85 88 (away) 8/2 2-26-74 L 72 83 (away) 6/1 1-18-75 L (ot) 85 88 (away) 14/4 2-25-75 W 70 66 (Greensboro, Big Four) 4/- 1-2-3-77 W 90 73 (home) 5/3 2-2-3-78 W 70 66 (Greensboro, Big Four) 8/1 1-18-76 L 67 68 (home) 7/13 2-2-3-77 W 90 73 (home) 9/- 3-4-77 W 70 56 (Greensboro, Big Four) 3/15 11-2-3-79 W 97 84 (Greensboro, Big Four) 3/15 11-2-3-79 W 90 73 (home) 9/- 3-4-77 W 70 56 (Greensboro, Big Four) 3/15 11-2-3-79 W 90 73 (home) 9/- 3-4-77 W 70 56 (Greensboro, Big Four) 6/- 1-18-78 W 69 64 (home) 9/- 3-4-77 W 70 56 (Greensboro, Big Four) 1/- 1-18-78 W 69 64 (home) 9/- 3-4-77 W 70 56 (Greensboro, Big Four) 1/- 1-18-78 W 69 64 (home) 9/- 3-4-77 W 70 56 (Greensboro, Big Four) 1/- 1-18-78 W 69 64 (home) 9/- 3-4-77 W 70 56 (Greensboro, Big Four) 1/- 1-18-78 W 69 64 (home) 9/- 3-4-77 W 70 56 (Greensboro, Big Four) 1/- 1-18-78 W 69 64 (home) 9/- 3-4-77 W 70 56 (Greensboro, Big Four) 1/- 1-18-78 W 69 64 (home) 9/- 3-4-77 W 70 56 (Greensboro, Big Four) 1/- 1-18-80 W 67 64 (home) 9/- 3-8-80 W 98 84 (Greensboro, Big Four) 1/- 1-18-80 W 69 64 (home) 9/- 3-8-80 W 99 81 (home) 9/- 3-8-80 W 99 84 (Greensboro, Big Four) 1/- 3-8-80 W						
2-15-66 L 77 87 (away) — 1-11-67 W 79 78 (home) 5/-2-14-67 W 77 60 (away) 2/-2-14-67 W 77 60 (away) 2/-1-16-68 W 68 66 (away) 3/-3-16-2-16-68 W 86 66 (away) 3/-3-16-2-16-69 W 83 63 (home) 2/-2-10-69 W 85 62 (away) 4/10 2/-2-10-69 W 85 62 (away) 4/-10 2/-2-11-70 W 78 69 (away) 4/-10 2/-2-11-70 W 78 86 (home) 12/-2-11-12 <t< td=""><td></td><td></td><td></td><td></td><td></td><td></td></t<>						
1-11-67 W 79 78 (home) 5/- 2-14-67 W 77 60 (away) 2/- 3-9-67 W 56 53 (Greensboro, ACC) 4/- 1-10-68 W 68 66 (away) 3/- 2-12-68 W 96 84 (home) 3/- 3-9-68 W 83 63 (home) 2/- 2-10-69 W 85 62 (away) 2/- 1-7-70 W 78 69 (away) 4/10 2-9-70 W 88 86 (home) 7/- 2-9-71 W 65 63 (away) 16/- 3-3-71 W 97 81 (home) 12/- 2-1-7-72 W 101 78 (home) 12/- 2-2-7-73 U 99 68 (Greensboro, Big Four) 4/- 2-2-7-73 L 61 68 <td></td> <td></td> <td></td> <td></td> <td></td> <td></td>						
2-14-67 W 77 60 (away) 2/- 3-9-67 W 56 53 (Greensboro, ACC) 4/- 1-10-68 W 68 66 (away) 3/- 2-12-68 W 96 84 (home) 3/- 3-9-68 W 87 50 (Charlotte, ACC) 5/- 1-8-69 W 85 62 (away) 2/- 2-10-69 W 85 62 (away) 2/- 1-7-70 W 78 69 (away) 4/10 2-9-70 W 88 86 (home) 7/5 12-18-70 L 70 82 (Greensboro, Big Four) 20/- 12-18-71 W 97 81 (home) 12/- 12-18-71 W 97 81 (home) 12/- 12-18-71 W 97 81 (home) 12/- 12-77 W 101						5/-
9-9-67 W 56 53 (Greensboro, ACC) 4/- 1-10-68 W 68 66 (away) 3/- 2-12-68 W 96 84 (home) 3/- 3-9-68 W 87 50 (Charlotte, ACC) 5/- 1-8-69 W 83 63 (home) 2/- 1-7-70 W 88 62 (away) 4/10 2-9-70 W 88 86 (home) 7/5 12-18-70 L 70 82 (Greensboro, Big Four) 20/- 2-8-71 W 95 63 (away) 16/- 3-3-71 W 99 68 (Greensboro, Big Four) 4/- 2-7-72 W 101 78 (home) 4/- 2-7-73 L 84 85 (away) 8/2 2-2-7-72 L 84 85 (away) 8/2 2-2-7-73 L 78 </td <td></td> <td>W</td> <td></td> <td></td> <td></td> <td></td>		W				
1-10-68 W 68 66 (away) 3/- 2-12-68 W 96 84 (home) 3/- 3-9-68 W 87 50 (Charlotte, ACC) 5/- 1-8-69 W 83 63 (home) 2/- 2-10-69 W 85 62 (away) 4/10 2-9-70 W 88 86 (home) 7/5 12-18-70 L 70 82 (Greensboro, Big Four) 20/- 2-8-71 W 65 63 (away) 16/- 3-3-71 W 97 81 (home) 12/- 12-18-71 W 99 68 (Greensboro, Big Four) 4/- 12-18-71 W 90 68 (Greensboro, Big Four) 4/- 12-16-72 L 61 68 (Greensboro, Big Four) 11/6 2-5-73 L 73 76 (away) 5/- 1-22-74 <	3-9-67	W	56	53		4/-
2-12-68 W 96 84 (home) 3/-3-9-68 W 87 50 (Charlotte, ACC) 5/-1-8-68 W 83 63 (home) 2/-1-1-69 W 83 63 (home) 2/-1-1-70-1 W 78 69 (away) 4/10 2-9-70 W 88 86 (home) 7/5 2/-1-770 W 70 82 (Greensboro, Big Four) 20/-2-8-71 W 65 63 (away) 16/-3-3-71 W 97 81 (home) 12/-12-18-71 W 99 68 (Greensboro, Big Four) 4/-2-29-72 L 84 85 (away) 5/-12-16-72 L 84 85 (away) 5/-12-16-72 L 61 68 (Greensboro, Big Four) 11/6 2-25-73 L 73 76 (away) 5/-12-16-72 L 82 (home) 5/2 2-27-73 L 78 82 (home) 5/3 2-22-73 L 78 82 (forensboro, Big Four)	1-10-68	W	68	66		3/-
3-9-68 W 87 50 (Charlotte, ACC) 5/-1-8-69 W 83 63 (home) 2/-2-1-69 W 85 62 (away) 2/-2-1-69 W 85 62 (away) 4/10 2/-2-1-69 W 85 62 (away) 4/10 29-70 W 88 86 (home) 7/5 12-18-70 L 70 82 (Greensboro, Big Four) 20/-2-18-71 20/-2-18-71 20/-2-18-71 16/-33-71 W 97 81 (home) 12/-12-18-71 16/-33-71 W 97 81 (home) 12/-12-18-71 16/-33-71 W 99 68 (Greensboro, Big Four) 4/-2-12-77-72 W 101 78 (home) 4/-2-12-77-72 W 101 78 (home) 4/-2-12-77-72 W 101 78 (away) 8/2 2-29-72 L 84 85 (away) 8/2 2-22-73 L 78 82 (home) 6/2 2-27-73 L 78	2-12-68	W	96	84		3/-
2-10-69 W 85 62 (away) 2/- 1-7-70 W 78 69 (away) 4/10 2-9-70 W 88 86 (home) 7/5 12-18-70 L 70 82 (Greensboro, Big Four) 20/- 2-8-71 W 65 63 (away) 16/- 3-3-71 W 99 68 (Greensboro, Big Four) 4/- 2-2-7-72 W 101 78 (home) 4/- 2-2-972 L 84 85 (away) 5/- 12-16-72 L 61 68 (Greensboro, Big Four) 11/6 2-5-73 L 73 76 (away) 5/- 12-16-72 L 61 68 (Greensboro, Big Four) 11/6 2-25-73 L 78 82 (home) 6/2 1-4-74 L 77 78 (Greensboro, Big Four) 4/2 1-2-2-74	3-9-68	W	87	50		5/-
1-7-70 W 78 69 (away) 4/10 2-9-70 W 88 86 (home) 7/5 12-18-70 L 70 82 (Greensboro, Big Four) 20/- 2-8-71 W 65 63 (away) 16/- 3-3-71 W 97 81 (home) 12/- 12-18-71 W 99 68 (Greensboro, Big Four) 4/- 2-7-72 W 101 78 (home) 4/- 2-29-72 L 84 85 (away) 5/- 12-16-72 L 61 68 (Greensboro, Big Four) 11/6 2-5-73 L 73 76 (away) 8/2 2-27-73 L 78 82 (home) 6/2 1-4-74 L 77 78 (Greensboro, Big Four) 4/2 1-22-74 L 80 83 (home) 5/3 2-26-74 L	1-8-69	W	83	63	(home)	2/-
2-9-70 W 88 86 (home) 7/5 12-18-70 L 70 82 (Greensboro, Big Four) 20/- 2-8-71 W 65 63 (away) 16/- 3-3-71 W 97 81 (home) 12/- 12-18-71 W 99 68 (Greensboro, Big Four) 4/- 2-29-72 L 84 85 (away) 5/- 12-16-72 L 61 68 (Greensboro, Big Four) 11/6 2-5-73 L 73 76 (away) 8/2 2-27-73 L 78 82 (home) 6/2 1-4-74 L 77 78 (Greensboro, Big Four) 4/2 2-26-74 L 78 82 (Greensboro, Big Four) 8/1 1-18-75 L 67 82 (Greensboro, Big Four) 8/1 1-18-76 L 67 68 (home) 7/13	2-10-69	W	85	62	(away)	2/-
12-18-70	1-7-70	W	78	69	(away)	4/10
2-8-71 W 65 63 (away) 16/-3-3-71 W 97 81 (home) 12/-12/-12/-13 12/-12/-13 12/-12/-13 12/-12/-13 12/-12/-13 12/-12/-13 12/-12/-13 12/-12/-13 12/-12/-13 12/-12/-13 12/-12/-13 12/-12/-13 12/-12/-13 12/-12/-13 12/-12/-13 14/-12/-13 14/-12/-13 14/-12/-13 14/-12/-13 14/-12/-13 14/-13 14/-13 14/-13 14/-13 14/-13 14/-13 14/-13 14/-13 14/-14/-13 14/-14/-14 14/-14 <td>2-9-70</td> <td>W</td> <td>88</td> <td>86</td> <td>(home)</td> <td>7/5</td>	2-9-70	W	88	86	(home)	7/5
3-3-71 W 97 81 (home) 12/-12/-12/-12/-12/-12/-12/-12/-12/-12/-	12-18-70	L	70	82	(Greensboro, Big Four)	20/-
12-18-71 W 99 68 Greensboro, Big Four 4/-	2-8-71	W	65	63	(away)	16/-
2-7-72 W 101 78 (home) 4/- 2-29-72 L 84 85 (away) 5/- 12-16-72 L 61 68 (Greensboro, Big Four) 11/6 2-5-73 L 73 76 (away) 8/2 2-27-73 L 78 82 (home) 6/2 1-4-74 L 77 78 (Greensboro, Big Four) 4/2 1-22-74 L 80 83 (home) 5/3 2-26-74 L 72 83 (away) 6/1 1-4-75 L 67 82 (Greensboro, Big Four) 8/1 1-18-75 L (ot) 85 88 (away) 14/4 2-25-75 W 70 66 (Greensboro, ACC) 12/8 1-18-75 W 70 66 (Greensboro, ACC) 12/8 1-18-76 L 67 68 (home) 7/13 2-24-76 W 91 79 (away) 3/15 1-19-77 L 73 75 (away) 3/15 1-19-77 L 73 75 (away) 4/- 2-3-77 W 90 73 (home) 9/- 3-4-77	3-3-71	W	97	81	(home)	12/-
2-29-72 L 84 85 (away) 5/- 12-16-72 L 61 68 (Greensboro, Big Four) 11/6 2-5-73 L 73 76 (away) 8/2 2-27-73 L 78 82 (home) 6/2 1-4-74 L 77 78 (Greensboro, Big Four) 4/2 1-22-74 L 80 83 (home) 5/3 2-26-74 L 72 83 (away) 6/1 1-4-75 L 67 82 (Greensboro, Big Four) 8/1 1-18-75 L (ot) 85 88 (away) 14/4 2-25-75 W 70 66 (Greensboro, ACC) 12/8 1-18-76 L 67 68 (home) 7/13 2-24-76 W 91 79 (away) 3/15 1-19-77 L 73 75 (away) 4/- 2-3-77					(Greensboro, Big Four)	
12-16-72 L 61 68 (Greensboro, Big Four) 11/6 2-5-73 L 73 76 (away) 8/2 2-27-73 L 78 82 (home) 6/2 1-4-74 L 77 78 (Greensboro, Big Four) 4/2 1-22-74 L 80 83 (home) 5/3 2-26-74 L 72 83 (away) 6/1 1-4-75 L 67 82 (Greensboro, Big Four) 8/1 1-18-75 L (ot) 85 88 (away) 14/4 2-25-75 W 76 74 (home) 13/7 3-8-75 W 70 66 (Greensboro, ACC) 12/8 1-18-76 L 67 68 (home) 7/13 2-24-76 W 91 79 (away) 3/15 1-19-77 L 73 75 (away) 4/- 2-23-78 W		W			(home)	
2-5-73 L 73 76 (away) 8/2 2-27-73 L 78 82 (home) 6/2 1-4-74 L 77 78 (Greensboro, Big Four) 4/2 1-22-74 L 80 83 (home) 5/3 2-26-74 L 72 83 (away) 6/1 1-4-75 L 67 82 (Greensboro, Big Four) 8/1 1-18-75 L (or) 85 88 (away) 14/4 2-25-75 W 70 66 (Greensboro, ACC) 12/8 1-18-76 L 67 68 (home) 7/13 2-24-76 W 71 79 (away) 3/15 1-19-77 L 73 75 (away) 4/- 2-23-77 W 70 56 (Greensboro, Big Four) 3/15 1-14-78 W 69 64 (home) 5/- 2-23-78						
2-27-73 L 78 82 (home) 6/2 1-4-74 L 77 78 (Greensboro, Big Four) 4/2 1-22-74 L 80 83 (home) 5/3 2-26-74 L 72 83 (away) 6/1 1-4-75 L 67 82 (Greensboro, Big Four) 8/1 1-18-75 L (ot) 85 88 (away) 14/4 2-25-75 W 70 66 (Greensboro, ACC) 12/8 1-18-76 L 67 68 (home) 7/13 2-24-76 W 91 79 (away) 3/15 1-19-77 L 73 75 (away) 3/15 1-19-77 L 73 75 (away) 4/- 2-23-77 W 90 73 (home) 9/- 3-4-77 W 70 56 (Greensboro, Big Four) 2/- 1-18-78					(Greensboro, Big Four)	
1-4-74 L 77 78 (Greensboro, Big Four) 4/2 1-22-74 L 80 83 (home) 5/3 2-26-74 L 72 83 (away) 6/1 1-4-75 L 67 82 (Greensboro, Big Four) 8/1 1-18-75 L (ot) 85 88 (away) 14/4 2-25-75 W 70 66 (Greensboro, ACC) 12/8 1-18-76 L 67 68 (home) 7/13 2-24-76 W 91 79 (away) 3/15 1-1-9-77 L 73 75 (away) 3/15 1-19-77 L 73 75 (away) 4/- 2-23-77 W 90 73 (home) 9/- 3-4-77 W 70 56 (Greensboro, Big Four) 2/- 1-18-78 W 69 64 (home) 5/- 2-23-78						
1-22-74 L 80 83 (home) 5/3 2-26-74 L 72 83 (away) 6/1 1-4-75 L 67 82 (Greensboro, Big Four) 8/1 1-18-75 L (ot) 85 88 (away) 14/4 2-25-75 W 76 74 (home) 13/7 3-8-75 W 70 66 (Greensboro, ACC) 12/8 1-18-76 L 67 68 (home) 7/13 1-12-6-76 W 78 66 (Greensboro, Big Four) 3/15 1-19-77 L 73 75 (away) 4/- 2-23-77 W 90 73 (home) 9/- 2-3-77 W 87 82 (Greensboro, Big Four) 2/- 1-18-78 W 69 64 (home) 5/- 2-23-78 L 67 72 (away) 8/- 1-17-79						
2-26-74 L 72 83 (away) 6/1 1-4-75 L 67 82 (Greensboro, Big Four) 8/1 1-18-75 L (ot) 85 88 (away) 14/4 2-25-75 W 70 66 (Greensboro, ACC) 12/8 1-18-76 L 67 68 (home) 7/13 2-24-76 W 91 79 (away) 3/15 1-19-77 L 73 75 (away) 4/- 2-23-77 W 90 73 (home) 9/- 3-4-77 W 70 56 (Greensboro, ACC) 6/- 12-3-77 W 87 82 (Greensboro, Big Four) 2/- 1-18-78 W 69 64 (home) 5/- 2-23-78 L 67 72 (away) 8/- 1-17-79 W 70 69 (away) 2/- 1-13-0.79 W						
1-4-75 L 67 82 (Greensboro, Big Four) 8/1 1-18-75 L (ot) 85 88 (away) 14/4 2-25-75 W 76 74 (home) 13/7 3-8-75 W 70 66 (Greensboro, ACC) 12/8 1-18-76 L 67 68 (home) 7/13 2-24-76 W 91 79 (away) 3/15 1-19-77 L 73 75 (away) 4/- 2-23-77 W 90 73 (home) 9/- 3-4-77 W 70 56 (Greensboro, ACC) 6/- 12-3-77 W 87 82 (Greensboro, Big Four) 2/- 1-18-78 W 69 64 (home) 5/- 2-23-78 L 67 72 (away) 8/- 1-17-79 W 70 69 (away) 2/14 1-3-0-79 W						
1-18-75 L (ot) 85 88 (away) 14/4 2-25-75 W 76 74 (home) 13/7 3-8-75 W 70 66 (Greensboro, ACC) 12/8 1-18-76 L 67 68 (home) 7/13 2-24-76 W 91 79 (away) 3/15 11-26-76 W 78 66 (Greensboro, Big Four) 3/15 1-19-77 L 73 75 (away) 4/- 2-23-77 W 90 73 (home) 9/- 3-4-77 W 70 56 (Greensboro, ACC) 6/- 12-3-77 W 87 82 (Greensboro, Big Four) 2/- 1-18-78 W 69 (4 (home) 5/- 2-23-78 L 67 72 (away) 8/- 1-17-79 W 70 69 (away) 2/14 2-22-79 W 71 56 (home) 4/- 1-30-79 W 70 69 (away) 8/- 1-16-80 <td></td> <td></td> <td></td> <td></td> <td></td> <td></td>						
2-25-75 W 76 74 (home) 13/7 3-8-75 W 70 66 (Greensboro, ACC) 12/8 1-18-76 L 67 68 (home) 7/13 2-24-76 W 91 79 (away) 3/15 11-26-76 W 78 66 (Greensboro, Big Four) 3/15 1-19-77 L 73 75 (away) 4/- 2-23-77 W 90 73 (home) 9/- 3-4-77 W 87 82 (Greensboro, ACC) 6/- 12-3-77 W 87 82 (Greensboro, Big Four) 2/- 1-18-78 W 69 64 (home) 5/- 2-23-78 L 67 72 (away) 2/- 1-17-79 W 70 69 (away) 2/14 2-22-79 W 71 56 (home) 4/- 1-30-79 W						
3-8-75 W 70 66 (Greensboro, ACC) 12/8 1-18-76 L 67 68 (home) 7/13 2-24-76 W 91 79 (away) 3/15 1-19-77 L 73 75 (away) 4/- 2-23-77 W 90 73 (home) 9/- 3-4-77 W 87 82 (Greensboro, ACC) 6/- 12-3-77 W 87 82 (Greensboro, Big Four) 2/- 1-18-78 W 69 64 (home) 5/- 2-3-78 L 67 72 (away) 8/- 1-17-79 W 70 69 (away) 2/14 2-22-79 W 71 56 (home) 4/- 1-16-80 W 67 64 (home) 9/16 1-14-81 W 73 70 (home) 17/- 1-31-81 W 57						
1-18-76 L 67 68 (home) 7/13 2-24-76 W 91 79 (away) 3/15 1-126-76 W 78 66 (Greensboro, Big Four) 3/15 1-19-77 L 73 75 (away) 4/- 2-23-77 W 90 73 (home) 9/- 3-4-77 W 70 56 (Greensboro, Big Four) 2/- 1-18-78 W 69 64 (home) 5/- 2-23-78 L 67 72 (away) 8/- 1-17-79 W 70 69 (away) 2/14 1-13-079 W 97 84 (Greensboro, Big Four) 6/- 1-16-80 W 67 64 (home) 9/16 2-20-80 L 50 63 (away) 8/- 1-14-81 W 73 70 (home) 17/- 1-31-81 W						
2-24-76 W 91 79 (away) 3/15 11-26-76 W 78 66 (Greensboro, Big Four) 3/15 1-19-77 L 73 75 (away) 4/1- 2-23-77 W 90 73 (home) 9/- 3-4-77 W 70 56 (Greensboro, ACC) 6/- 12-3-77 W 87 82 (Greensboro, Big Four) 2/- 1-18-78 W 69 64 (home) 5/- 2-23-78 L 67 72 (away) 8/- 1-17-79 W 70 69 (away) 2/14 2-22-79 W 71 56 (home) 4/- 1-30-79 W 97 84 (Greensboro, Big Four) 6/- 1-16-80 W 67 64 (home) 9/16 2-20-80 L 50 63 (away) 8/- 1-14-81 W						
11-26-76 W 78 66 (Greensboro, Big Four) 3/15 1-19-77 L 73 75 (away) 4/- 2-23-77 W 90 73 (home) 9/- 3-4-77 W 87 82 (Greensboro, ACC) 6/- 12-3-77 W 87 82 (Greensboro, Big Four) 2/- 1-18-78 W 69 64 (home) 5/- 2-23-78 L 67 72 (away) 2/- 1-17-79 W 70 69 (away) 2/- 1-13-79 W 71 56 (home) 4/- 1-13-80 W 67 64 (home) 9/16 2-20-80 L 50 63 (away) 8/- 1-14-81 W 73 70 (home) 17/- 1-31-81 W 57 54 (away) 12/- 3-5-81 W 69						
1-19-77 L 73 75 (away) 4/- 2-23-77 W 90 73 (home) 9/- 3-4-77 W 70 56 (Greensboro, ACC) 6/- 12-3-77 W 87 82 (Greensboro, Big Four) 2/- 1-18-78 W 69 64 (home) 5/- 2-23-78 L 67 72 (away) 8/- 1-17-79 W 70 69 (away) 2/14 2-22-79 W 71 56 (home) 4/- 1-13-0.79 W 97 84 (Greensboro, Big Four) 6/- 1-16-80 W 67 64 (home) 9/16 2-20-80 L 50 63 (away) 8/- 1-14-81 W 73 70 (home) 17/- 1-31-81 W 57 54 (away) 12/- 3-5-81 W 69						
2-23-77 W 90 73 (home) 9/- 3-4-77 W 70 56 (Greensboro, ACC) 6/- 12-3-77 W 87 82 (Greensboro, Big Four) 2/- 1-18-78 W 69 64 (home) 5/- 2-23-78 L 67 72 (away) 8/- 1-17-79 W 70 69 (away) 2/14 2-22-79 W 71 56 (home) 4/- 1-30-79 W 97 84 (Greensboro, Big Four) 6/- 1-16-80 W 67 64 (home) 9/16 2-20-80 L 50 63 (away) 8/- 1-14-81 W 73 70 (home) 17/- 3-5-81 W 57 54 (away) 12/- 1-13-82 W 61 41 (away) 1/12 1-30-82 W 58		• • •				
3-4-77 W 70 56 (Greensboro, ACC) 6/- 12-3-77 W 87 82 (Greensboro, Big Four) 2/- 1-18-78 W 69 64 (home) 5/- 2-23-78 L 67 72 (away) 8/- 1-17-79 W 70 69 (away) 2/14 2-22-79 W 71 56 (home) 4/- 11-30-79 W 97 84 (Greensboro, Big Four) 6/- 1-16-80 W 67 64 (home) 9/16 2-20-80 L 50 63 (away) 8/- 1-14-81 W 73 70 (home) 17/- 1-31-81 W 57 54 (away) 12/- 3-5-81 W 69 54 (Landover, ACC) 12/- 1-30-82 W 58 44 (home) 2/17 3-6-82 W <td< td=""><td></td><td></td><td></td><td></td><td></td><td></td></td<>						
12-3-77 W 87 82 (Greensboro, Big Four) 2/- 1-18-78 W 69 64 (home) 5/- 2-23-78 L 67 72 (away) 2/14 1-17-79 W 70 69 (away) 2/14 2-22-79 W 71 56 (home) 4/- 11-30-79 W 97 84 (Greensboro, Big Four) 6/- 1-16-80 W 67 64 (home) 9/16 2-20-80 L 50 63 (away) 8/- 1-14-81 W 73 70 (home) 17/- 1-31-81 W 57 54 (away) 12/- 3-5-81 W 69 54 (Landover, ACC) 12/- 1-30-82 W 58 44 (home) 2/17 3-6-82 W 58 46 (Greensboro, ACC) 1/- 1-19-83 W <						
1-18-78 W 69 64 (home) 5/- 2-23-78 L 67 72 (away) 8/- 1-17-79 W 70 69 (away) 2/14 2-22-79 W 71 56 (home) 4/- 11-30-79 W 97 84 (Greensboro, Big Four) 6/- 1-16-80 W 67 64 (home) 9/16 2-20-80 L 50 63 (away) 8/- 1-14-81 W 73 70 (home) 17/- 1-31-81 W 57 54 (away) 12/- 3-5-81 W 69 54 (Landover, ACC) 12/- 1-13-82 W 61 41 (away) 1/12 1-30-82 W 58 44 (home) 2/17 3-6-82 W 58 46 (Greensboro, ACC) 1/- 1-19-83 L 63						
2-23-78 L 67 72 (away) 8/- 1-17-79 W 70 69 (away) 2/14 2-22-79 W 71 56 (home) 4/- 1-30-80 W 97 84 (Greensboro, Big Four) 6/- 1-16-80 W 67 64 (home) 9/16 2-20-80 L 50 63 (away) 8/- 1-14-81 W 73 70 (home) 17/- 3-5-81 W 57 54 (away) 12/- 1-13-82 W 61 41 (away) 1/12 1-30-82 W 58 44 (home) 2/17 3-6-82 W 58 46 (Greensboro, ACC) 1/- 1-19-83 W 99 81 (home) 3/- 2-19-83 L 63 70 (away) 3/-						
1-17-79 W 70 69 (away) 2/14 2-22-79 W 71 56 (home) 4/- 11-30-79 W 97 84 (Greensboro, Big Four) 6/- 1-16-80 W 67 64 (home) 9/16 2-20-80 L 50 63 (away) 8/- 1-14-81 W 73 70 (home) 17/- 1-31-81 W 57 54 (away) 12/- 3-5-81 W 69 54 (Landover, ACC) 12/- 1-13-82 W 61 41 (away) 1/12 1-30-82 W 58 44 (home) 2/17 3-6-82 W 58 46 (Greensboro, ACC) 1/- 1-19-83 W 99 81 (home) 3/- 2-19-83 L 63 70 (away) 3/-						
2-22-79 W 71 56 (home) 4/- 11-30-79 W 97 84 (Greensboro, Big Four) 6/- 1-16-80 W 67 64 (home) 9/16 2-20-80 L 50 63 (away) 8/- 1-14-81 W 73 70 (home) 17/- 1-31-81 W 57 54 (away) 12/- 3-5-81 W 69 54 (Landover, ACC) 12/- 1-13-82 W 61 41 (away) 1/12 1-30-82 W 58 44 (home) 2/17 3-6-82 W 58 46 (Greensboro, ACC) 1/- 1-19-83 W 99 81 (home) 3/- 2-19-83 L 63 70 (away) 3/-						
11-30-79 W 97 84 (Greensboro, Big Four) 6/- 1-16-80 W 67 64 (home) 9/16 2-20-80 L 50 63 (away) 8/- 1-14-81 W 73 70 (home) 17/- 1-31-81 W 57 54 (away) 12/- 3-5-81 W 69 54 (Landover, ACC) 12/- 1-13-82 W 61 41 (away) 1/12 1-30-82 W 58 44 (home) 2/17 3-6-82 W 58 46 (Greensboro, ACC) 1/- 1-19-83 W 99 81 (home) 3/- 2-19-83 L 63 70 (away) 3/-						
1-16-80 W 67 64 (home) 9/16 2-20-80 L 50 63 (away) 8/- 1-14-81 W 73 70 (home) 17/- 1-31-81 W 57 54 (away) 12/- 1-35-81 W 69 54 (Landover, ACC) 12/- 1-13-82 W 61 41 (away) 1/12 1-30-82 W 58 44 (home) 2/17 3-6-82 W 58 46 (Greensboro, ACC) 1/- 1-19-83 W 99 81 (home) 3/- 2-19-83 L 63 70 (away) 3/-						
2-20-80 L 50 63 (away) 8/- 1-14-81 W 73 70 (home) 17/- 1-31-81 W 57 54 (away) 12/- 3-5-81 W 69 54 (Landover, ACC) 12/- 1-13-82 W 61 41 (away) 1/12 1-30-82 W 58 44 (home) 2/17 3-6-82 W 58 46 (Greensboro, ACC) 1/- 1-19-83 W 99 81 (home) 3/- 2-19-83 L 63 70 (away) 3/-						
1-14-81 W 73 70 (home) 17/- 1-31-81 W 57 54 (away) 12/- 3-5-81 W 69 54 (Landover, ACC) 12/- 1-13-82 W 61 41 (away) 1/12 1-30-82 W 58 44 (home) 2/17 3-6-82 W 58 46 (Greensboro, ACC) 1/- 1-19-83 W 99 81 (home) 3/- 2-19-83 L 63 70 (away) 3/-						
1-31-81 W 57 54 (away) 12/- 3-5-81 W 69 54 (Landover, ACC) 12/- 1-13-82 W 61 41 (away) 1/12 1-30-82 W 58 44 (home) 2/17 3-6-82 W 58 46 (Greensboro, ACC) 1/- 1-19-83 W 99 81 (home) 3/- 2-19-83 L 63 70 (away) 3/-						
3-5-81 W 69 54 (Landover, ACC) 12/- 1-13-82 W 61 41 (away) 1/12 1-30-82 W 58 44 (home) 2/17 3-6-82 W 58 46 (Greensboro, ACC) 1/- 1-19-83 W 99 81 (home) 3/- 2-19-83 L 63 70 (away) 3/-						
1-13-82 W 61 41 (away) 1/12 1-30-82 W 58 44 (home) 2/17 3-6-82 W 58 46 (Greensboro, ACC) 1/- 1-19-83 W 99 81 (home) 3/- 2-19-83 L 63 70 (away) 3/-						
1-30-82 W 58 44 (home) 2/17 3-6-82 W 58 46 (Greensboro, ACC) 1/- 1-19-83 W 99 81 (home) 3/- 2-19-83 L 63 70 (away) 3/-						
3-6-82 W 58 46 (Greensboro, ACC) 1/- 1-19-83 W 99 81 (home) 3/- 2-19-83 L 63 70 (away) 3/-						
1-19-83 W 99 81 (home) 3/- 2-19-83 L 63 70 (away) 3/-						
2-19-83 L 63 70 (away) 3/-		• • •				
		L				
		L (ot)				

1707	* *	01	00	(uway)	17.12
2-18-84	W	95	71	(home)	1/-
1-16-85	W	86	76	(home)	6/-
2-16-85	L	76	85	(away)	13/-
3-9-85	W	57	51	(Atlanta, Omni, ACC)	6/18
1-4-86	W	90	79	(home)	1/-
2-23-86	L	65	76	(away)	1/20
1-18-87	W	96	78	(home)	3/-
2-5-87	W	96	79	(away)	3/-
3-8-87	L	67	68	(Landover, ACC)	2/-
1-24-88	W	77	73	(away)	2/20
2-11-88	W (ot)	75	73	(home)	6/16
1-21-89	W	84	81	(home)	13/15
2-9-89	L	88	98	(away)	6/17
1-20-90	W	91	81	(away)	-/19
2-7-90	L	77	88	(home)	
2-6-91	L	91	97	(away)	9/-
2-7-91	W	92	70	(home)	9/-
1-22-92	L	88	99	(away)	10/-
2-22-92	L	94	99	(home)	4/-
1-7-93	W	100	67	(away)	6/-
2-6-93	W	104	58	(home)	6/-
1-5-94	W	88	58	(home)	2/-
2-5-94	W	77	64	(away)	2/-
1-4-95	L	70	80	(away)	1/-
2-4-95	W	82	63	(home)	2/-
1-4-96	W	96	72	(home)	16/-
2-3-96	L	75	78	(away)	8/-
1-15-97	W	59	56	(home)	22/-
2-12-97	W	45	44	(away)	16/-
3-9-97	W	64	54	(Greensboro, ACC)	5/-
1-21-98	W	74	60	(away)	2/-
2-21-98	L	72	86	(home)	1/-
3-6-98	W	73	46	(Greensboro, ACC)	4/-
1-16-99	W	59	56	(away)	9/-
2-17-99	W	62	53	(home)	14/-
1-8-00	W	83	75	(home)	14/-
2-9-00	W	70	62		14/-
1-28-01	W	60	52	(away)	5/-
2-28-01	W	76	63	(away)	4/-
1-23-02	L	59	77	(home)	4/-
2-24-02	L	76	98	(home)	
1-26-03	L	78	86	(away)	
2-25-03				(away)	
	L (ot)	67	75	(home)	12/-
1-28-04 2-29-04	W	68 71	66	(home)	12/14
			64	(away)	
2-3-05	W	95	71	(home)	2/-
2-22-05	W	81	71	(away)	2/-
1-7-06	W	82	69	(home)	25/13
2-22-06	W	95	71	(away)	21/15
2-3-07	L	79	83	(away)	3/-
2-21-07	W	83	64	(home)	5/-
3-11-07	W	89	80	(Tampa, ACC)	8/-
1-12-08	W	93	62	(home)	1/-
	111				
2-20-08	W	84	70	(away)	3/-
	W W	93 89	70 76 80	(away) (home)	5/- 3/-

81 60 (away)

1-7-84 W

<u>UNC-NC State Series Notes</u> UNC at Smith Center: 18-5

UNC at Smith Center: 18-5 UNC at Reynolds Coliseum: 29-29 UNC at RBC Center: 7-3

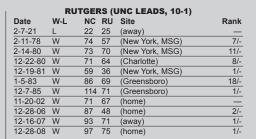
UNC at home: 68-22 UNC on the road: 55-44 UNC at neutral sites: 17-9 Dean Smith vs. NC State: 60-30 Bill Guthridge vs. NC State: 6-1 Matt Doherty vs. NC State: 2-4 Roy Williams vs. NC State: 12-1

UNC in Overtime: 2-4
UNC Biggest Win: 52 (62-10, 1920-21)
UNC Biggest Loss: 40 (39-79, 1948-49)
UNC Most Points: 104 (1992-93)

OHIO	STATE	(UNC	LEADS,	9-2)

Date	W-L	NC	os	U Site	Rank
1-2-29	L	30	43	(away)	_
3-23-46	W	60	57	(New York, MSG, NCAAe)	_
12-6-65	W	82	72	(away)	_
12-30-66	W	105	82	(Charlotte)	3/-
3-22-68	W	80	66	(Los Angeles, Final Four)	4/-
3-25-83	W	64	51	(Syracuse, NCAAe)	8/-
3-27-92	L	73	80	(Lexington, Ky., NCAAse)	18/3
12-22-92	W	84	64	(away)	5/-
12-18-93	W	81	68	(home)	2/-
11-29-06	W	98	89	(home)	7/3
11-28-07	W	66	55	(away)	1/-

(first meeting)



SYRACUSE (UNC LEADS, 4-2)

Date	W-L	NC	SU	Site	Rank
3-16-57	W	67	58	(Philadelphia, Palestra, NCA	Ae)1/-
3-20-75	L	76	78	(Providence, NCAAe)	6/20
1-8-83	W	87	64	(Charlotte)	18/9
12-10-83	W	87	64	(away)	1/-
3-21-87	L	75	79	(Meadowlands, NCAAe)	2/10
11-21-87	W (ot)	96	93	(Springfield Hall of Fame)	3/1

TEXAS (UNC LEADS, 2-2)

Date	W-L	NC	UT	Site	Rank
12-5-92	W	104	68	(Charlotte, Diet Pepsi)	7/-
11-26-94	W	96	92	(home)	2/-
12-30-95	L	72	74	(away)	11/-
3-20-04	L	75	78	(Denver, NCAAs)	18/12

VALPARAISO (UNC LEADS, 2-0)

Date	W-L	NC	VA	Site	Rank
12-30-07	W	90	58	(home)	1/-
12-20-08	W	85	63	(Chicago, United Center)	1/-

VIRGINIA (UNC LEADS, 124-48)


Date	W-L	NC	VA	Site	Rank
2-24-11	L	15	18	(home)	_
3-1-11	L	16	24	(away)	_
2-10-13	L	19	30	(Raleigh)	_
2-9-14	L	27	67	(Raleigh)	_
3-4-14	L	23	56	(away)	_
2-8-15	L	29	30	(Raleigh)	
2-18-15	L	26	43	(away)	
2-7-16	L	25	29	(Richmond)	_
2-24-17	W	35	24	(Lynchburg)	_
2-19-18	L	35	45	(away)	
2-15-19	ī	29	40	(away)	
2-27-19	L	21	31	(Richmond)	
2-8-20	L	26	39	(away)	
2-27-20	L	31	37	(Raleigh)	
2-1-21	W	28	26	(away)	
2-26-21	W	43	12	(home)	
2-20-22	L	29	31	(away)	
2-24-23	W	39	16	(home)	
2-9-24	W	33	20	(away)	
2-3-24	W	26	15	(home)	
2-4-26	W	47	16	(away)	
2-4-20	W	25	23	(Atlanta, SoCon)	
2-4-27	W	42	13		
1-23-28	W	37	21	(home)	
	W			(home)	
2-6-28		26	22	(away)	
1-29-29	W	28	20	(home)	
2-7-29	W	40	25	(away)	
2-7-30		40	37	(away)	
2-7-31	W	28	24	(away)	
2-8-32	W (ot)	26	24	(away)	
1-19-34	W	44	35	(home)	
1-29-34	W	24	23	(away)	
3-1-34	W	27	18	(Raleigh, SoCon))	
1-15-35	W	36	20	(home)	
1-13-36	W	38	25	(home)	
1-24-36	L (ot)	30	33	(away)	
3-5-36	W	39	21	(Raleigh, SoCon)	
1-26-37	W	33	15	(home)	
2-5-37	W	45	22	(away)	
1-12-39	L	29	37	(away)	
2-13-39	W	48	37	(home)	
2-5-40	L	25	44	(Danville)	_
1-2-43	L	45	50	(Lynchburg)	_
1-5-44	L	36	39	(away)	_
1-13-45	W	42	35	(Lynchburg)	_
1-11-46	W	44	32	(away)	
1-21-47	W	63	38	(home)	_
1-16-54	W	78	66	(home)	_
2-8-54	L	69	83	(away)	_
1-11-55	W	96	87	(home)	_
2-11-55	L	73	98	(Greensboro)	=
1-10-56	W	101	65	(home)	5/-
2-11-56	W	83	72	(away)	12/-



PRESBYTERIAN

1_0_82 \/\





Ed Davis slams home two points at Virginia on Jan. 15, 2009. UNC has beaten the Cavaliers six consecutive times.

a3-1-56	W	81	77	(Raleigh, ACC)	8/-
1-12-57	W	102	90	(home)	2/-
2-11-57	W	68	59	(away)	1/-
1-9-58	W	82	66	(home)	3/-
2-11-58	W	73	66	(away)	7/-
12-8-58	W	83	61	(home)	
2-25-59	L	68	69	(away)	3/-
1-16-60	W	78	57	(Greensboro)	16/-
2-25-60	W	97	58	(home)	
3-3-60	W	84	63	(Raleigh, ACC)	16/-
12-6-60	W	81	47	(home)	
1-14-61	W	92	70	(away)	7/-
12-2-61	W	80	46	(home)	
1-13-62	W	100	71	(Greensboro)	
1-19-63	W	86	81	(away)	
2-20-63	W	85	73	(home)	
2-3-64	W	89	76	(home)	
2-24-64	L	64	79	(away)	
1-16-65	W	87	80	(away)	
2-23-65	W (2ot)	105	101	(home)	
1-15-66	L (201)	69	70		
2-22-66	W	81	79	(away)	
				(home)	2/-
1-28-67	W	103	76	(home)	
2-7-67	W	79	75	(away)	2/-
2-6-68	W	108	64	(home)	3/-
2-24-68	W	92	74	(away)	3/-
12-17-68	W	94	67	(home)	2/-
2-4-69	W	99	76	(away)	2/-
12-16-69	W	80	76	(away)	5/-
2-3-70	W	87	72	(home)	9/-
3-5-70	L	93	95	(Charlotte, ACC)	
12-15-70	W	80	75	(home)	
2-27-71	W	75	74	(away)	13/-
3-12-71	W	78	68	(Greensboro, ACC)	13/-
1-15-72	W	85	79	(away)	3/8
2-26-72	W	91	78	(home)	5/13
1-25-73	L	78	84	(home)	3/-
2-24-73	W	76	68	(away)	6/-
1-12-74	W	87	75	(away)	5/-
2-23-74	W	94	61	(home)	6/-
1-22-75	W	85	70	(home)	14/-
2-22-75	L	62	65	(away)	13/-
1-10-76	W	85	82	(away)	6/-
2-21-76	W	73	71	(home)	3/-
3-6-76	L	62	67	(Landover, ACC)	4/-
1-8-77	W	91	67	(home)	5/-
2-20-77	W	66	64	(away)	13/-
3-5-77	W	75	69	(Greensboro, ACC)	6/-
1-7-78	W	76	61	(away)	2/13
2-18-78	W	71	54	(home)	11/-
1-6-79	W (2ot)	86	74	(home)	3/-
2-17-79	W	66	57	(away)	4/-
1-5-80	L	82	88	(away)	6/13
2-16-80	W	68	51	(home)	11/-
1-10-81	L	57	63		16/10
2-3-81		79	80	(away) (home)	12/1
3-28-81	L (ot)	78	65		12/1
3-20-01	VV	10	00	(Philadelphia, Spectrum,	

1-9-82	W	65	60	(home)	1/2
2-3-82	L	58	74	(away)	2/3
3-7-82	W	47	45	(Greensboro, ACC)	1/3
1-15-83	W	101	95	(away)	11/2
2-10-83	W	64	63	(home)	1/3
1-18-84	W	69	66	(home)	1/-
2-9-84	W	85	72	(away)	1/-
1-12-85	W	65	61		5/-
				(away)	
2-7-85	W	82	73	(home)	15/-
1-30-86	L	73	86	(away)	1/-
2-26-86	W	85	79	(home)	3/-
1-14-87	W	95	80	(away)	3/-
2-8-87	W (ot)	74	73	(home)	3/-
3-7-87	W (2ot)	84	82	(Landover, ACC)	2/-
1-16-88	W	87	62	(home)	2/-
2-14-88	W	64	58	(away)	6/-
1-15-89	L	83	106	(away)	8/-
2-12-89	W	85	67	(home)	6/-
1-13-90	W	92	70	(home)	
2-14-90	L	80	81		
				(away)	
3-9-90	L (ot)	85	92	(Charlotte, ACC)	
1-12-91	W (2ot)	89	86	(away)	5/13
2-9-91	W	77	58	(home)	9/11
3-9-91	W	76	71	(Charlotte, ACC)	7/-
1-25-92	W	77	56	(home)	10/-
2-19-92	L	73	86	(away)	4/-
1-20-93	W	80	58	(home)	3/17
2-21-93	W	78	58	(away)	3/23
3-13-93	W	74	56	(Charlotte, ACC)	1/-
1-19-94	L	77	81	(away)	4/-
2-19-94	W	69	56	(home)	2/-
3-13-94	W	73	66		4/-
				(Charlotte, ACC)	
1-18-95	W	79	76	(home)	3/18
2-19-95	L	71	73	(away)	2/16
1-17-96	W	67	53	(away)	10/-
2-17-96	W	71	66	(home)	17/-
1-11-97	L	63	75	(away)	13/-
2-8-97	W	81	57	(home)	20/-
3-7-97	W	78	68	(Greensboro, ACC)	5/-
1-10-98	W	81	73	(home)	1/-
2-11-98	W	60	45	(away)	1/-
1-21-99	W	71	47	(home)	10/-
2-20-99	W	67	66	(away)	14/-
1-18-00	L	85	87	(away)	20/-
2-20-00	L	76	90	(home)	
1-24-01	W		81		5/13
		88		(home)	
2-25-01	L	66	86	(away)	2/9
1-12-02	L	67	71	(home)	
2-12-02	L	63	73	(away)	-/10
1-11-03	L	72	79	(away)	
2-12-03	W	81	67	(home)	
1-26-04	W	96	77	(home)	7/-
2-24-04	L	72	74	(away)	12/-
1-29-05	W	110	76	(away)	3/-
2-16-05	W	85	61	(home)	4/-
1-19-06	L	68	72	(away)	24/-
3-1-06	W	99	54	(home)	13/-
	W				
3-10-06		79	67	(Greensboro, ACC)	10/-
1-10-07	W	79	69	(home)	1/-
2-12-08	W	75	74	(away)	5/-
1-15-09	W	83	61	(away)	5/-
2-7-09	W	76	61	(home)	3/-

Final Four)

65 60

UNC-Virginia Series Notes

UNC at Smith Center: 21-2 UNC at University Hall: 23-18 UNC at John Paul Jones Arena: 2-0 UNC at home: 63-5

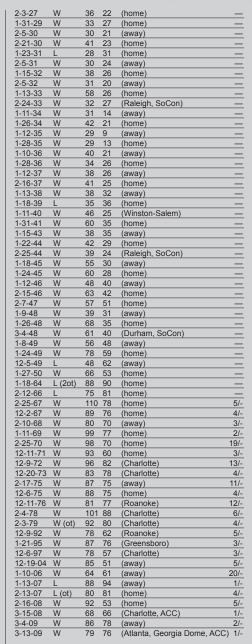
UNC at neutral sites: 19-12 Dean Smith vs. Virginia: 66-18 Bill Guthridge vs. Virginia: 4-2 Matt Doherty vs. Virginia: 2-4 Roy Williams vs. Virginia: 9-2 UNC in Overtime: 6-3

UNC on the road: 42-31

UNC Biggest Win: 45 (99-54, 2005-06) UNC Biggest Loss: 40 (27-67, 1913-14) UNC Most Points: 110 (2004-05)

VIRGINIA TECH	(UNC LEADS,	59-12)
---------------	-------------	--------

Date	W-L	NC	VT	Site	Rank
2-16-12	L	28	37	(home)	_
2-25-13	W	29	9	(home)	_
2-8-16	L	27	44	(away)	_
2-13-17	W	31	23	(home)	_
2-28-17	L	22	30	(away)	_
2-19-19	L	14	37	(away)	_
2-20-19	L	22	28	(away)	_
2-26-25	W	23	13	(Atlanta, SoCon)	_



UNC-Virginia Tech Series Notes

UNC vs. Virginia Tech in ACC: 6-2 UNC at Smith Center: 1-1 UNC at Cassell Coliseum: 3-1 UNC at home: 26-6 UNC on the road: 18-5 UNC at neutral sites: 15-0 Roy Williams vs. Virginia Tech: 6-2

UNC in Overtime: 1-2

UNC Biggest Win: 39 (92-53, 2007-08) **UNC Biggest Loss:** 23 (14-37, 1918-19) **UNC Most Points:** 110 (1966-67)

WAKE FOREST (UNC LEADS, 151-64)

Year	W-L	NC	WF	Site	Rank
2-3-11	W	31	28	(home)	_
2-18-11	L	16	38	(away)	_
2-26-12	W	18	15	(Raleigh)	_
2-15-13	L (ot)	21	22	(away)	_
3-4-13	W	19	15	(home)	_
2-6-14	W	28	24	(home)	_
2-13-14	L	30	39	(away)	_
2-23-14	L	29	32	(Raleigh)	_
1-16-15	W	32	20	(Raleigh)	_
2-2-15	L	23	26	(home)	_
2-11-15	L	25	30	(away)	_






CAROLINA BASKETBALL 2009-10

1-27-83 W



80 78 (a, Greensboro)





Wayne Ellington drains a jumper in a 2008 home win over Wake Forest. Carolina is 17-4 against WFU in the Smith Center.

	•				
1-15-16	L	22	27	(Raleigh)	_
2-26-19	W	36	17	(away)	
1-19-22	W	32	28	(away)	
2-14-22	W	42	27	(home)	
1-19-23	W	38	26	(home)	
2-5-23	W	25	23	(away)	
1-26-24	W	32	16	(away)	
2-21-24	W	33	12	(home)	
1-22-25	W	22	18	(away)	
2-17-25	W	43	24	(home)	
1-20-26	L	28	29	(away)	
2-16-26	W	32	22	(home)	
1-27-27	L	23	30	(home)	
2-15-27	W	32	26	(Raleigh)	
1-21-28	W	38	22	(Raleigh)	
2-20-28	W	29	17	(home)	
1-19-29	W	42	19	(Raleigh)	
2-11-29	W	34	10	(home)	
1-25-30	W	49	18	(home)	
2-18-30	W	37	15		
1-20-31	W	30	13	(Raleigh) (home)	
2-17-31	W	45	25		
1-23-32	W	32	17	(Raleigh)	
2-3-32	W	34	24	(away)	
1-12-33	W	36	33	(home)	
1-12-33	W	38	26	(home)	
1-16-34	W	41	21	(away)	
2-6-34	W	41	24	(Raleigh)	
1-8-35	W	31	11	(home)	
2-2-35	W	32	21	(home)	
	W		19	(away)	
1-7-36 2-4-36	W	26 32	23	(home)	
			24	(away)	
1-7-37 1-21-37	L W	23 31	30	(home)	
3-5-37	W	37	35	(away)	
	W	31		(Raleigh, SoCon)	
1-11-38 1-18-38		34	26	(home)	
	L	37	<u>44</u> 57	(away)	
1-17-39				(home)	
1-31-39	W	56 54	54	(away)	
1-15-40	W		51	(home)	
1-30-40		36	42	(away)	
3-1-40	W	43	35	(Raleigh, SoCon)	
1-14-41		61	45	(home)	
1-28-41	W	43	40	(away)	
1-13-42	W	51	30	(home)	
1-27-42	L	20	36	(away)	
3-6-42	L	26	32	(Raleigh, SoCon)	
1-9-43	W	49	37	(home)	
1-30-43	W	32	31	(Durham)	
1-3-45	W	65	29	(home)	
1-22-45	W	65	40	(away)	
1-28-46	W	70	47	(away)	
2-2-46	W	61	32	(home)	
3-1-46	L	29	31	(Raleigh, SoCon)	
1-30-47	W	70	49	(home)	
2-20-47	W	54	46	(away)	
1-12-48	W	56	35	(home)	_

2-16-48	L	47	53	(away)	
1-12-49	W	55	50	(away)	
2-15-49	W	69	54	(home)	
1-16-50	W	54	50	(away)	
2-7-50	L	54	57	(home)	
1-11-51	W	65	56	(away)	
1-30-51	W	82	70	(home)	
1-10-52	L	53	55	(away)	
1-29-52	L	46	55	(home)	
1-20-53	W	72	68	(home)	
2-17-53	L	63	89	(away)	
1-9-54	W	66	65	(away)	
2-11-54	L	62	76	(home)	
1-8-55	W	95	78	(home)	
2-16-55	W	83	79	(away)	
3-3-55	L	82	95	(Raleigh, ACC)	
1-7-56	L	71	76	(away)	5/-
2-15-56	W	77	73	(home)	10/-
3-2-56	L	56	77	(Raleigh, ACC)	8/20
12-29-56	W	63	55	(Raleigh, Dixie Classic)	4/44
2-13-57	W	72	69	(home)	1/11
2-26-57	W	69	64	(away)	1/13
3-8-57	W	61	59	(Raleigh, ACC)	1/20
1-4-58	W	71	45	(home)	4/-
2-13-58	W	60	57	(away)	11/-
1-8-59	W	44	34	(home)	3/-
2-12-59	W	75	66	(away)	2/-
12-30-59	L	50	53	(Raleigh, Dixie Classic)	-/19
1-9-60	W	62	59	(Greensboro)	19/8
2-11-60	L M	69	80	(home)	13/-
1-10-61	W	83	74	(home)	6/-
2-11-61	W	93	78	(away)	6/-
1-10-62	<u>L</u>	72	91	(away)	
2-10-62	<u>L</u>	80	87	(home)	
1-9-63	L	71	80	(away)	10/-
2-9-63	<u>L</u>	71	72	(home)	
3-1-63	L	55	56	(Raleigh, ACC)	
1-9-64	L	71	80	(away)	
2-8-64	W	81	73	(home)	
1-6-65	L	85	107	(away)	
2-9-65	W	107	91	(home)	
3-4-65	L	76	92	(Raleigh, ACC)	
1-5-66	W	99	83	(away)	
2-3-66	W	115	87	(home)	
1-4-67	W	76	74	(away)	3/-
2-9-67	W	75	73	(home)	2/-
3-10-67	W	89	79	(Greensboro, ACC)	4/-
1-3-68	W	74	62	(home)	3/-
2-8-68	W	80	60	(away)	3/-
3-7-68	W	83	70	(Charlotte, ACC)	5/-
1-18-69	W	94	89	(away)	2/-
2-6-69	W	84	76	(home)	2/-
3-7-69	W	80	72	(Charlotte, ACC)	4/-
1-17-70	L	90	91	(home)	7/- 7/-
2-5-70	L L	85 84	88	(away)	
1-16-71			96	(away)	15/-
2-4-71	W	93	75	(home)	16/-
12-17-71 1-19-72	W	99 92	76	(Greensboro, Big Four)	3/-
2-3-72	W	71	77 59	(home)	4/-
				(a, Greensboro)	
1-17-73	W	99	80	(a, Greensboro)	4/-
1-31-73	W (ot)	69	51	(Greenshore, ACC)	8/-
3-8-73 1-16-74	L (ot)	52 95	54 78	(Greensboro, ACC)	8/- 5/-
1-16-74	W	95 77	67	(home)	4/-
3-7-74	W	76	62	(Greenshoro ACC)	6/-
1-15-75	W	80	78	(Greensboro, ACC) (away)	14/-
1-15-75	W	101	91	(away) (home)	10/-
3-6-75	W (ot)	101	100	(Greensboro, ACC)	12/-
1-2-76	L (Ot)	88	95	(Greensboro, Big Four)	3/-
1-14-76	W	99	75	(home)	7/5
1-14-76	W (ot)	88	85	(away)	4/-
11-27-76	L (ot)	96	97	(Greensboro, Big Four)	3/-
1-13-77	W	77	75	(away)	5/7
1-26-77	L	66	67	(home)	4/10
1-15-78	W	71	69	(home)	2/-
1-26-78	L	62	71	(away)	3/-
3-2-78	L	77	82	(Greensboro, ACC)	10/-
12-1-78	W	73	55	(Greensboro, Big Four)	14/-
1-10-79	L	56	59	(away)	3/-
1-25-79	W	76	69	(home)	2/-
1-9-80	W	72	68	(home)	15/-
1-23-80	W	73	61	(away)	13/-
2-28-80	W	75	62	(Greensboro, ACC)	10/-
12-6-80	L	71	82	(Greensboro, Big Four)	10/-
1-22-81	W	74	60	(away)	17/3
2-11-81	L	68	84	(home)	10/7
3-6-81	W	58	57	(Landover, ACC)	12/11
1-21-82	L	48	55	(home)	1/-
	W	69	51	(a, Greensboro)	2/14
2-17-82	VV	00			

1-27-83	VV	80	78	(a, Greensboro)	3/19
2-24-83	W	100	85	(home)	11/-
1-14-84	W	70	62	(a, Greensboro)	1/12
1-25-84	W	100	63	(home)	1/17
12-15-84	W	79	73	(a, Greensboro)	13/-
2-20-85	W	69	59	(home)	13/-
3-8-85	W (ot)	72	61	(Atlanta, Omni, ACC)	6/-
1-11-86	W	89	65	(a, Greensboro)	1/-
2-8-86	W	91	62	(home)	1/-
1-22-87	W	79	53	(a, Greensboro)	2/-
2-11-87	W	94	85	(home)	3/-
1-28-88	L	80	83	(a, Greensboro)	3/-
2-17-88	W	80	62	(home)	5/-
3-11-88	W	83	62	(Greensboro, ACC)	9/-
1-25-89	W	88	74	(a, Greensboro)	7/-
2-16-89	W	99	76	(home)	8/-
1-22-90	W	73	61	(home)	
2-11-90	W	72	67	(away)	
1-23-91	W	91	81	(away)	7/-
2-13-91	W	85	70	(home)	8/-
1-16-92	W	90	79	(away)	14/-
2-8-92	W	80	78	(home)	9/-
3-13-92	W	80	65	(Charlotte, ACC)	20/-
1-30-93	L	62	88		3/-
	W			(away)	1/14
3-3-93	W	83	65	(home)	
1-30-94		85	61	(home)	4/-
3-2-94	L	61	68	(away)	5/-
3-12-94	W (ot)	86	84	(Charlotte, ACC)	4/-
1-28-95	W	62	61	(away)	3/16
2-28-95	L	70	79	(home)	2/9
3-12-95	L (ot)	80	82	(Greensboro, ACC)	4/7
1-27-96	W	65	59	(home)	11/9
2-27-96	L	60	84	(away)	19/13
1-4-97	L	57	81	(away)	11/2
2-19-97	W	74	60	(home)	12/4
3-8-97	W	86	73	(Greensboro, ACC)	5/8
1-31-98	W	79	73	(away)	2/-
2-24-98	W	72	53	(home)	3/-
1-23-99	W	52	40	(away)	10/-
2-23-99	W (ot)	68	65	(home)	14/-
1-12-00	L	57	66	(away)	13/-
2-12-00	W	87	64	(home)	
3-10-00	L	52	58	(Charlotte, ACC)	_
1-6-01	W	70	69	(home)	13/4
2-6-01	W	80	74	(away)	1/19
1-5-02	L	62	84	(home)	-/23
2-6-02	L	66	90	(away)	-/19
2-2-03	L	75	79	(home)	-/17
3-5-03	L	60	75	(away)	-/9
12-20-03	L (3ot)	114	119	(home)	4/14
2-7-04	W	79	73	(away)	17/16
1-15-05	L	82	95	(away)	3/4
2-19-06	W	83	72	(away)	23/-
1-24-07	W	88	60	(away)	5/-
2-10-07	W	104	67	(home)	5/-
2-24-08	W	89	73	(home)	3/-
1-11-09	L	89	92	(away)	3/4
	-	-	-	(=)	0/4
				10 1 11 1	

UNC at Smith Center: 17-4
UNC at Joel Veterans Memorial Coliseum: 10-9
UNC at home: 70-18
UNC on the road: 54-30 UNC at neutral sites: 27-16 Dean Smith vs. Wake Forest: 66-28

Bill Guthridge vs. Wake Forest: 5-2
Matt Doherty vs. Wake Forest: 2-4
Roy Williams vs. Wake Forest: 5-3
UNC in Overtime: 4-4

UNC Biggest Win: 37 (100-63, 1983-84; 104-67, 2006-07) UNC Biggest Loss: 26 (63-89, 1952-53; 62-88, 1992-93) UNC Most Points: 115 (1965-66)







ASSOCIATED PRESS WEEKLY POLLS

CAROLINA WEEK-BY-WEEK IN THE ASSOCIATED PRESS POLL

Year	Preseason	4	2	3	4	_	6	7	8	9	10	11	12	12	4.4	15	16	17	10	10	Poll Dates
1948-49	-Not Ranked		2	3	4	5	6	7	0	9	10	11	12	13	14	15	16	17	18	19	1/20-3/8
1949-50	-Not Ranked																				1/5-3/7
1950-51	-Not Ranked																				12/19-3/7
1951-52	-Not Ranked																				12/11-3/4
1952-53	-Not Ranked	_	_	_	_	_	_	18	12	_	_	_	_	_							12/16-3/10
1953-54	-Not Ranked	l-						-10	12												12/8-3/23
1954-55	-Not Ranked																				12/7-3/8
1955-56	HOUTKUINCU	_	16	6	4	5	9	9	8	9	12	10	9	8	15						12/6-3/6
1956-57		6	3	2	2	2	2	1	1	1	1	1	1	1	1						12/11-3/12
1957-58		1	1	4	4	3	6	8	7	7	11	16	9	13	13						12/10-3/11
1958-59		13	10	3	4	3	3	2	2	2	2	1	3	5	9						12/9-3/9
1959-60		_	_	19	16	12	12	17	13	19	_	16	_								12/22-3/8
1960-61		5	10	11	6	7	6	4	5	6	7	7	5	5							12/13-3/7
1961-62	-Not Ranked	l-																			12/19-3/13
1962-63	-	-	-	-	-	-	10	-	-	-	-	-	-	-	-	-					12/4-3/12
1963-64	-Not Ranked	l-																			12/10-3/10
1964-65	13	-	-	-	-	-	-	-	-	-	-	-	-	-	-						12/8-3/9
1965-66	-Not Ranked	-																			12/7-3/8
1966-67	9	8	6	3	3	3	5	4	2	2	2	4	5	3	4						12/6-3/7
1967-68	4	5	7	4	5	3	3	3	3	3	3	3	3	3	5	4					12/5-3/12
1968-69	2	2	2	2	2	4	2	2	2	2	2	2	3	2	4						12/3-3/4
1969-70	7	5	7	4	4	4	7	9	9	7	10	13	19	-	-						12/9-3/10
1970-71	-	-	20	17	-	20	15	20	20	16	11	8	13	12	13	13					12/8-3/16
1971-72	2	3	4	4	4	3	3	3	3	4	3	3	5	3	3	2					12/7-3/14
1972-73	-	13	11	13	11	9	7	4	3	8	6	6	6	7	8	11					12/5-3/13
1973-74	5	5	5	4	4	4	5	5	4	4	4	4	6	4	6	8	10	12			12/4-3/27
1974-75	11	9	8	10	8	8	15	14	14	10	12	11	13	14	12	7	6	9	9		12/3-4/2
1975-76	5	4	4	4	3	3	6	7	5	4	4	3	3	4	4	5	8				12/2-3/16
1976-77	3	9	12	11	10	9	6	5	4	4	13	14	13	9	6	4	5				11/30-3/15
1977-78	1	2	2	5	3	2	2	2	5	3	6	7	11	8	10	11	16				11/29-3/13
1978-79	16	14	14	13	6	5	3	3	2	2	4	6	4	4	7	3	9				11/28-3/13
1979-80	6	8	8	8	6	6	15	9	13	11	11	11	8	10	15						12/4-3/4
1980-81	13	10	10	8	6	6	16	17	17	12	11	10	13	11	12						12/2-3/10
1981-82		1	1	1	1	1_	1	1	1	2	2	2	2	2	1	1					12/1-3/9
1982-83	3	15	17	17	-	-	18	11	3	3	1	1	3	11	8	5	8				11/30-3/15
1983-84		2	1	1	1	1	1	1	1	1	1	1	1	1	1	1	1				11/29-3/13
1984-85	-	19	16	13	10	7	9	5	6	8	11	15	13	13	8	6	7				11/27-3/12
1985-86	2	1	1	1	1	1	1	1	1	1	1	1	1	1	3	4	8				11/26-3/11
1986-87	1	1	5	4	4	4	3	3	2	1	3	3	3	2	2	2					12/2-3/10
1987-88	3	1	5	4	4	4	4	2	2	3	8	6	5	9	6	9	7				12/1-3/15
1988-89	6	5	10	8	8	8	7	6	8	13	7	3	6	8	5	5	9	5			11/22-3/14
1989-90	7	12		-	-	24	-			-	25	-	-	-		-	-				11/27-3/13
1990-91	5	4	10	9	8	7	7	5	5	7	9	9	8	6	4	7	4	40			11/27-3/12
1991-92	8	6	5	5	9	8	8	8a	14	10	11	9	6	4		16	20	18			11/25-3/16
1992-93	7	8	7	5	5	5	5	6	51	3	3	6	6	3	3	1	1	4			11/23-3/15
1993-94	1	1	4	2	2	2	2	2	1	4	4	2	1_1	2	4	5	4	1			11/22-3/14
1994-95 1995-96	20	20	2 17	13	10	1 11	1 11	1 16	10	3 10	3 11	2 8	1 12	2 17	3	2 19	20	4 25			11/21-3/13 11/20-3/11
1995-96	8	7	14	14	10 11	12	11	11	13	22	19	<u> </u>	20	16	12		<u></u>	4			11/19-3/10
1990-97	4	4	4	3	2	1	1	1	1	1	2	2	2	1	1	3	4	1			11/16-3/8
1998-99	11	10	9	3	7	7	7	9	11	9	10	10	12	12		14	15	13			11/15-3/8
1990-99	6	5	5	2	7	7	6	13	14	13	21	-	-	-	- 14	-	-	-			11/15-3/13
2000-01	6	7	7	6	14	15	15	14	13	9	6	<u>-</u> 5	4	1	1	2	4	6	6		11/13-3/12
2001-02	19	-	-	-	-	-	-	- 14	-	<u> </u>	-	-	-	-			-	-	-		11/12-3/11
2002-03	<u> </u>	-	12	22	23	22					-							-			11/25-3/17
2002-03	9	9	9	10	7	4	9	9	12	9	7	12	17	14		12	14	16	18		11/17-3/15
2004-05	4	11	9	8	5	4	4	3	3	6	3	2	2	4	2	2	2	2	.0		11/22-3/15
2005-06	-	-			23	19	17	23	25	20	24			23	23		13	10			11/14-3/13
2006-07	2	2	2	7	3	3	2	2	2	1	4	4	3	5	4	5	8	8	4		11/14-3/12
2007-08	1	1	1	1	1	1	1	1	1	1	1	5	4	3	5	3	3	1	1	1	11/12-3/17
2008-09	<u>.</u> 1	1	1	1	1	1	1	1	3	5	5	5	3	3	3	4	2	1	2		11/17-3/16
_000	•										_	_	_	-	_				_		





2009-10 OPPONENT INFORMATION

ALBANY

Basketball Contact: Brian DePasquale E-mail: bdepasquale@uamail.albany.edu

Office: (518) 442-3072 Cell: (518) 331-3714 Internet: UAlbanySports.com



BOSTON COLLEGE

Basketball Contact: Dick Kelley E-mail: kelleyri@bc.edu Office: (617) 552-3004

Cell: (857) 233-3272 Internet: BCEagles.com



CALIFORNIA

Basketball Contact: Tim Miguel E-mail: tmiguel@berkeley.edu Cell: (510) 326-9761

Internet: CalBears.com



CLEMSON

Basketball Contact: Phillip Sikes E-mail: phillips@clemson.edu Office: (864) 656-2114 Cell: (864) 525-4889

Internet: ClemsonTigers.com



COLLEGE OF CHARLESTON

Basketball Contact: Tony Ciuffo E-mail: ciuffo@cofc.edu Office: (843) 953-5465 Cell: (843) 762-3893



DUKE

Basketball Contact: Matt Plizga E-mail: plizga@duke.edu

Office: (919) 668-1712 Cell: (919) 812-0882 Internet: GoDuke.com



FLORIDA INTERNATIONAL

Basketball Contact: Richard Kelch E-mail: Richard.Kelch@fiu.edu

Office: (305) 348-1497 Cell: (786) 256-0464 Internet: FIUSports.com



FLORIDA STATE

Basketball Contact: Chuck Walsh

E-mail: cwalsh@fsu.edu Office: (850) 644-1077 Cell: (850) 694-2540 Internet: Seminoles.com



GARDNER-WEBB

Basketball Contact: Marc Rabb **E-mail:** mrabb@gardner-webb.edu

Office: (704) 406-4355 Cell: (704) 974-3662 Internet: GWUSports.com



GEORGIA TECH

Basketball Contact: Mike Stamus E-mail: mstamus@athletics.gatech.edu

Office: (404) 894-5445 Cell: (404) 218-9723 Internet: RamblinWreck.com



KENTUCKY

Basketball Contact: Dewayne Peevy E-mail: dewayne.peevy@uky.edu

Office: (859) 257-3838 Internet: UKAthletics.com



Basketball Contact: Matt Turk E-mail: sportsinfo@marshall.edu

Office: (304) 696-6525 Cell: (304) 416-4809 Internet: HerdZone.com



Basketball Contact: Doug Dull E-mail: ddull@umd.edu

Office: (301) 314-1482 Cell: (240) 417-5764 Internet: UMTerps.com



Basketball Contact: Margaret Belch

E-mail: mbelch@miami.edu Office: (305) 284-3241 Cell: (305) 915-0588 Internet: HurricaneSports.com



Basketball Contact: Matt Larson E-mail: larsonm9@ath.msu.edu Office: (517) 355-2271

Cell: (517) 927-6421 Internet: MSUSpartans.com

NEVADA

Basketball Contact: Rhonda Lundin

E-mail: rlundin@unr.edu Office: (775) 682-6981 Cell: (775) 742-2548

Internet: NevadaWolfPack.com

NORTH CAROLINA CENTRAL

Basketball Contact: Chris Hooks E-mail: whooks@nccu.edu

Office: (919) 530-7054 Cell: (919) 810-7988 Internet: NCCUEaglePride.com

NC STATE

Basketball Contact: Brian Reinhardt E-mail: brian_reinhardt@ncsu.edu

Office: (919) 515-8953 Cell: (919) 819-8317 Internet: GoPack.com

OHIO STATE

Basketball Contact: Dan Wallenberg

E-mail: Wallenberg.1@osu.edu Office: (614) 292-4095 Cell: (614) 266-4306

Internet: OhioStateBuckeyes.com

PRESBYTERIAN

Basketball Contact: Brent Hager E-mail: bchager@presby.edu Office: (864) 833-8252

Internet: GoBlueHose.com

RUTGERS

Basketball Contact: Kevin Lorincz E-mail: klorincz@scarletknights.com

Office: (732) 445-7812 Cell: (732) 801-4067 Internet: ScarletKnights.com

SYRACUSE

Basketball Contact: Pete Moore E-mail: pimoore@syr.edu Office: (315) 443-2608 Cell: (315) 952-5011 Internet: SUAthletics.com



TEXAS

Basketball Contact: Scott McConnell E-mail: scott.mcconnell@athletics.



Office: (512) 471-1345 Cell: (512) 748-9313 Internet: TexasSports.com

VALPARAISO

Basketball Contact: Aaron Leavitt E-mail: Aaron.Leavitt@valpo.edu

Office: (219) 464-6953 Cell: (219) 617-2466 Internet: ValpoAthletics.com

VIRGINIA

Basketball Contact: Rich Murray E-mail: rmurray@virginia.edu Office: (434) 982-5500

Cell: (434) 981-4942 Internet: VirginiaSports.com

VIRGINIA TECH

Basketball Contact: Bill Dyer E-mail: wdyer@vt.edu Office: (540) 231-8852 Cell: (540) 998-5906

Internet: HokieSports.com

WAKE FOREST

Basketball Contact: Scott Wortman E-mail: wortmasm@wfu.edu

Office: (336) 758-5640 Cell: (419) 203-4229

Internet: WakeForestSports.com



Basketball Contact: Brian Morrison E-mail: bmorrison@theacc.org

Office: (336) 851-6062 Cell: (336) 337-4896 Internet: TheACC.com





UNC ATHLETICS ADMINISTRATION



HOLDEN THORP CHANCELLOR

At Carolina, Holden Thorp has been an undergraduate student, a chemistry professor, a planetarium director, an inventor and entrepreneur, as well as a dean. He graduated with honors, won teaching awards, led a powerhouse academic department, developed technology for electronic DNA chips, founded spin-off companies, and succeeded as an

administrator.

Now, as the 10th chancellor, Thorp is drawing from all of those experiences in leading Carolina among the ranks of the great research universities in the United States and around the world.

A North Carolina native, Thorp grew up in Fayetteville in a family steeped in Carolina traditions dating to the 1800s. His father, Herb, used to sing the alma mater, "Hark the Sound," at bed time. When it was time to graduate from Terry Sanford High School, there was only one school on his college application list – UNC. He earned a bachelor of science degree with honors in 1986.

Attending a world-class research university – where research and teaching are done by the same people – gave Thorp opportunities to work in chemistry labs alongside some of Carolina's very best faculty. Those experiences inspired him to become a college professor. He pursued that dream at the California Institute of Technology, where he earned a doctorate in chemistry in 1989, and at Yale University for postgraduate work. After a year teaching at N.C. State, he came back to UNC's chemistry department in 1993.

Before becoming chancellor on July 1, 2008, Thorp served a year as dean of the College of Arts and Sciences, chaired the chemistry department and was director of the Morehead Planetarium and Science Center.

An accomplished musician who plays jazz bass and keyboard, Thorp is married to Patti Worden Thorp, a Hope Mills native and UNC Greensboro graduate. Their children are John and Emma.



Chancellor Thorp holds the 2009 NCAA Tournament South Regional championship trophy. He is flanked by Roy Williams, Ty Lawson and Tyler Hansbrough after the victory over Oklahoma in Memphis.



DICK BADDOUR ATHLETIC DIRECTOR

Goldsboro native and Tar Heel alumnus Dick Baddour is in his 13th year as Director of Athletics and his 43rd year at the University of North Carolina. He directs one of the most successful and respected athletic programs in the country, known for its commitment to academic integrity and competitive excellence in men's and women's sports.

During Baddour's tenure, the Tar Heels have won 11 national championships, including six in women's soccer, two each in men's basketball and field hockey and one in men's soccer, won two football bowl games and had numerous top 10 national finishes in Olympic sports. Nineteen different UNC men's and women's teams have combined for 61 Atlantic Coast Conference championships, more than any other school in the league over that span. UNC has led the league in the number of team championships in seven of the last 12 seasons.

Under Baddour's leadership, UNC has excelled as an overall athletic program. Carolina finished second in the 2008-09 Learfield Sports Directors' Cup, an award that measures NCAA postseason performance. It was the 10th time in 12 years the Tar Heels have finished first among ACC schools and the seventh top-10 finish for UNC in the last eight years, including top-four showings in 2006, 2007 and 2009.

Baddour graduated from UNC in 1966 and was appointed Assistant Dean of Men in 1967. He served as Assistant Dean of Admissions and Assistant Dean

CAROLINA NACDA	CUP FINISHES
1997-98	Tied 2nd
1998-99	Tied 17th
1999-2000	5th
2000-01	15th
2001-02	4th
2002-03	8th
2003-04	7th
2004-05	9th
2005-06	4th
2006-07	3rd
2007-08	14th
2008-09	2nd

CAROLINA'S NCAA CHAMPIONSHIPS SINCE 1997

Men's Basketball: 2005, 2009 Field Hockey: 1997, 2007 Women's Soccer: 1997, 1999, 2000, 2003, 2006, 2008 Men's Soccer: 2001

of the UNC School of Law and also earned a Master of Arts degree in education prior to joining the athletic department in 1986. In 2001, he received the Distinguished Service Medal from the UNC General Alumni Association.

Baddour and his wife, Lynda, have two sons, Allen and David, and a daughter, Jennifer, as well as six grandchildren: Henry, Jack, Lauren, Johnathan, William and Julia.

C/	A.	30	Ш	N.	A.	ΑТ	ü	L	E	ш	C	S	E	X	Ξ	CI	U	T	V	Æ	E	Ĭ	Ά	F	F

Dick Baddour, Athletic Director
Larry Gallo, Senior Associate Athletic Director
Martina Ballen, Senior Associate A.D./Business & Finance
John Blanchard, Senior Associate A.D./Student-Athlete Services
Beth Miller, Senior Associate A.D./Olympic Sports
John Montgomery, Senior Associate AD/Rams Club President
Willie Scroggs, Senior Associate A.D./Operations & Facilities
Clint Gwaltney, Associate A.D./Smith Center & Ticket Operations
Steve Kirschner, Associate A.D./Communications
Rick Steinbacher, Associate A.D./Marketing & Promotions
Michael Beale, Assistant A.D./Director of Marketing
Mike Bunting, Assistant A.D./Facility Planning & Management
Jeff Connors, Assistant A.D./Strength & Conditioning
Ellen Culler, Assistant A.D./Football & Olympic Sports Operations
Amy Herman, Assistant A.D./Compliance & Financial Services
Cricket Lane, Assistant A.D./Student-Athlete Development
Susan Maloy, Assistant A.D./Eligibility & Certification



UNC PROFILE

THE UNIVERSITY OF NORTH CAROLINA

Campus photos by Dan Sears



Through its teaching, research and engagement, the University of North Carolina serves as an educational and economic beacon for the people of North Carolina and beyond.

HISTORY

The University of North Carolina was the nation's first state university to open its doors and the only public university to award degrees in the 18th century. Authorized by the North Carolina constitution in 1776, the University was chartered by the N.C. General Assembly Dec. 11, 1789, the same year George Washington first was inaugurated as president. The cornerstone was laid for Old East, the nation's first state university building, Oct. 12, 1793. Hinton James, the first student, arrived from Wilmington, N.C., on Feb. 12, 1795.

RECENT RANKINGS & RATINGS

Several national publications regularly publish rankings that listed Carolina prominently in categories ranging from academic quality to affordability to diversity to engagement to inter-

national presence. Recent highlights include:

- First among the 100 best U.S. public colleges and universities that offer the best combination of top-flight academics and affordable costs as ranked by Kiplinger's Personal Finance magazine in December 2008. First for eight consecutive times since Kiplinger's began these periodic surveys in 1998.
- Fifth best public university in U.S. News & World Report's 2009 "Best Colleges" guidebook for the ninth consecutive year. First among public campuses for the fifth consecutive year.

- One of seven public universities ranking in the top 25 for all nine measures used in the 2008 edition of "The Top American Research Universities," produced by The Center for Measuring University Performance at Arizona State University.
- Among 25 "New Ivy" campuses in the 2007 Kaplan/Newsweek "How to Get into College Guide." Includes schools with first-rate academic programs fueling their rise in national stature.
- Second among major U.S. universities in the percentage of African-American students in the 2008 first-year class, according to The Journal of Blacks in Higher Education. Carolina had held the No. 1 spot for 6 of the previous nine years. Black students made up 10.8 percent of the entering class in 2008.
- STACK magazine ranked Tar Heel athletics 3rd based on academics, athletic opportunity and overall performance.

POINTS OF PRIDE

- In fall 2008, Carolina enrolled 3,864 students for the Class of 2012 drawn from a record 21,507 applications. That was the third straight record for applications.
- Carolina ranks among the top U.S. public universities in research support a direct reflection of the quality of the research the faculty are conducting. Carolina researchers attracted more than \$716 million in total contract and grant funding in fiscal 2009.

BUILDING PROGRAM

• Today, the campus benefits from an unprecedented physical transformation made possible in part by North Carolinians' overwhelming approval of the \$3.1 billion bond referendum for higher education. The referendum, approved in November 2000, was the nation's largest higher education bond package. Through 49 projects, the bonds have provided more than \$515 million for renovations and new buildings so Carolina students can learn in a 21st century environ-

ment.

• Also guided by a visionary campus master plan for growth, the University has invested funds from non-state sources, including private gifts raised during the Carolina First Campaign, state appropriations and overhead receipts from faculty research grants, for other buildings essential to excellence. The resulting capital construction program exceeds \$2.1 billion and is among the largest at any major American university.





The Rams Club - A Need for Growth

The cost of competing at the highest level and educating outstanding student-athletes continues to climb. The Rams Club must grow its membership and level of support to keep Carolina as one of the nation's premier athletics programs both athletically and academically.

The Rams Club has witnessed impressive growth over the past several years – 51% of members have joined within the last 10 years. Membership in The Rams Club is available through endowment and annual gifts. Gifts of all sizes are important – 47% of all Annual Fund gifts are between \$100 and \$1,000. This growth must continue to meet the escalating needs of Carolina's 28 varsity sports and its student-athletes.

As a member of The Rams Club, you provide a vital component to the success of Tar Heel student-athletes. Your membership provides Carolina student-athletes the opportunity to proudly say, "I'm a Tar Heel."



Annual Fund

Donations through the Annual Fund offers The Rams Club the opportunity to meet immediate funding needs-primarily the funds needed to bridge the difference between the endowment's yield and the actual scholarship costs and other important projects for Carolina's student-athletes.

Scholarship Endowment

The Rams Club's Scholarship Endowment Trust is the largest athletic scholarship endowment in the nation. The Scholarship Endowment Trust is built upon gifts from Carolina supporters who have endowed Full or Half Scholarships in support of student-athletes which provide in perpetuity the support to a broad-based athletics program.

Carolina Forver - Planned Giving

As the Rams Club's planned giving program, Carolina Forever offers donors an opportunity to make a lasting impact by involving Carolina Athletics in their estate planning. Carolina Forever's mission is to insure that the university continues to provide in perpetuity the unique opportunity to experience what it means to be a Tar Heel student-athlete in a broad-based athletics program.

Sports Endowments

The Sport Endowments program provides additional funding for the operating budgets of each of the 28 sports. Donors can make gifts to an individual sport with the yield from that trust made available to the appropriate coach for use in budget-enhancing activities like recruiting, team travel, assistant coaches' salaries and more. With the gifts designated into an endowment, these gifts will provide a continuous stream of usable income in perpetuity.

Giving Level	Student Ram •	Tar Heel	Ram	Rameses	Big Ram	Super Ram	Coaches Circle	Annual Scholarship	Scholarship+
Minimum Gift Required	\$25	\$100	\$200	\$500	\$1,000	\$2,500	\$5,000	\$15,246	\$500,000
BENEFITS				A	NNUAL				ENDOWMENT
Rams Club Lapel Pin/Car Decal/Membership Card	42\$	6 2‡	420	42	420	6 2;	42	42	42\$
Tar Heel Monthly Magazine	42 \$	₫ ⊈	42\$	₫ \$	42\$	₫ \$	₫ \$	₫ \$	42\$
Tar Heels Today Online Publication	42 \$	42	42\$	₫ \$	42\$	₫ \$	42	₫ \$	42\$
Priority Points for Donations	42 0	42	42\$	42	42\$	42	42	₫ \$	42\$
Rams Room Pre- & Post-Game Football Reception	₫ \$	₫ \$	42	₫ \$	42 \$	₫ \$	₫	₫ \$	4 2\$
Super Saturday & Local Functions with Carolina Coaches	42 \$	420	42\$	42 \$	42\$	42	420	₫ \$	42\$
Discounts at Finley Golf Course (with membership card)	420	42\$	42\$	42 \$	42\$	423	420	₫ \$	42
Rams Club Golf Tournament Invitations	420	42\$	42\$	450	42\$	420	420	42 \$	42\$
Football & Basketball Media Guides			42\$	420	42\$	420	420	62	420
Season Football Tickets Priority*		2~	4~	2^~	4^~	8^~	12^~	12^~	12^~
Away Game & Post-Season Football Ticket & Travel Info	42\$	42 \$	42\$	42 C	42\$	42 \$	42 \$	42 C	42\$
Football Parking Permit					42\$	42 ‡	42 ¢	42 C	42\$
Mini-Season Basketball Ticket Application		42 ‡	42	65 t	42\$	42 ;	42 ¢	45 t	42\$
Individual Game Basketball Tickets #*	6 2\$	42 ;	42	62 ;	42	42 :	42 ‡	(27 :	42 t
Exclusive Coaches Circle Social Functions							42 ;	42 ;	
Season Basketball Tickets*							2#	2#	4+
Basketball Parking Permit									42 ¢
Annual Scholarship Dinner (upon completion)									42\$
Scholarship Recognition									42\$

[#] If available

on member priority.

^{*} Available for purchase

⁺ Members have up to five years to fully fund endowment commitment. Upon completion, donors must maintain Coaches Circle membership to maintain benefits.

[•] Only applicable for current UNC-CH students



IT'S A FEELING YOU GET when you are in Chapel Hill – a feeling that this is indeed a special place. It's not just brilliant students, or a Nobel Prize winner, or Hall of Fame coaches, or championship teams, or some of the most recognizable athletes in sports. This place is the sum of its parts – parts individually committed to the highest level of excellence in all that they do. It is the University of North Carolina.

It is every person working toward a goal of making themselves better – which in turn makes Carolina, as a team, stronger. It is the personal commitment to wake up at 5:00 a.m. for practice. It is the lone shooter in the gym without the lights or the screaming fans. It is practicing hard day in and day out for the betterment of the team, knowing your jersey may never feel sweat on game day. It is busing back from a road game late at night, only to arise for that early morning mid-term exam ... and making Dean's List. It is an understanding that this is the Carolina Way – and it is what it means to be a Tar Heel.


The Rams Club supports this commitment to the highest level of excellence. Please join our efforts to make this experience possible for Carolina student-athletes. And give them the opportunity to say with pride: **I'M A TAR HEEL.**

The opportunity to be a member of the Carolina Family and its great historic tradition is truly an honor. Thank you so much for allowing me to appreciate its history, and live its tradition by representing the University of North Carolina.

> I'm Tyler Zeller, and I'm a Tar Heel.



DEAN E. SMITH CENTER



The 2009-10 season is the 25th in which the Tar Heels will play in the Dean E. Smith Center. The Tar Heels have played 330 games in the Smith Center in front of a combined audience of more than 6.6 million fans. Carolina is 279-51 in the Smith Center, an impressive winning mark of 84.6 percent.

Carolina was again third in the nation last year in home attendance, attracting better than 21,000 fans per game. The Tar Heels have been in the top five in the national attendance leaders in 22 of the last 23 seasons.

The first game in the Smith Center featured No. 1 Carolina defeating No. 3 Duke, 95-92, in a battle of unbeaten teams on Jan. 18, 1986. The first Tar Heel basket was scored by Carolina center Warren Martin off a pass from Kenny Smith.

Last year, the Tar Heels went 14-1 at home and have an 84-10 record (.894) at home in Roy Williams' six years as head coach. Dean Smith led the Tar Heels to a 133-17 record (.887) in the building that bears his name.

RECENT RENOVATIONS

The Smith Center has undergone a number of improvements to keep it on the cutting edge of basket-ball arenas.

The arena's lights and soundsystem were replaced and the training, weight and equipment rooms were expanded and renovated for 2009-10. A hydrotherapy room was added for the 2008-09 season.

In January 2008, the Carolina Basketball Museum opened in the new Williamson Athletics Center, adjacent to the Koury Natatorium. For photos and information about the museum, see CarolinaBasketball-Museum.com.

In 2006-07, the seats in the lower level and upper level ring were replaced. The playing floor was completely refinished and refurbished for the 2007-08 campaign.

Four high-resolution video boards were installed for the 2005-06 season. The boards measure 17.8 feet x 23.6 feet. At the same time, two 50-foot ribbon boards were added to the fascia around the upper level and a 40-foot video board was added to the front of the scorer's table.

In the early 2000s, the UNC lockerroom and weight room were completely renovated. A new media center was built and the Bowles Room and Rams Club offices were retrofitted to include a practice gym.

In 2000-01, a standing-roomonly section reserved for students opened on the baseline closest to the Carolina bench. The Rams Club funded a \$150,000 renovation that allowed approximately 400 students to move courtside.

As a multi-purpose facility, the Smith Center has played host to a wide range of athletic events and concerts. In 1987, U.S. Olympic Festival basketball attracted a Smith Center record crowd of 23,713 for the gold medal game. In 1988, the venue served as the site of the first and second rounds of the NCAA East Regional. In 1994, the Smith Center hosted the NCAA Division I Wrestling Championships.

In 1999, the Smith Center and Koury Natatorium served as the basketball and aquatic venues for the 1999 Special Olympics World Summer Games.

Kenny Rogers staged the first concert in the arena on April 12, 1986

The Smith Center and Koury Natatorium also host such com-

munity activities as the commencement ceremonies for local high schools, University Blood Drive, University Career Fairs and UNC's December and May Commencement Exercises.

Prior to moving into the Smith Center, Carolina played its home games at Carmichael Auditorium. The Tar Heels were 169-20 at Carmichael. UNC debuted there on Dec. 4, 1965, against William and Mary, and finished play on Jan. 4, 1986, in a win over NC State.

In May 1980, the Department of Athletics, in conjunction with the Educational Foundation, embarked on a mission to raise millions of dollars from private donations to construct an arena. The real inspiration for the fund-raising effort came from the campaign chairman, the late Hargrove "Skipper" Bowles.

Six years, 2,362 donors and over \$34 million later, the premiere basketball arena in America became a reality. Dedicated in September 1986 as the Dean Ed-

wards Smith Center, the 300,000-square-foot structure stands on seven and one-half acres of the University's south campus. Over 20,000 cubic yards of rock were removed to make room for the 340-foot-wide, 380-foot-long and 140-foot-high building.

GREAT GAMES

- On Feb. 8, 1992, UNC rallied from 22 points down to beat Wake Forest, the largest comeback in school history.
- On Jan. 27, 1993, UNC trailed Florida State by 21 points with 11:48 to play in the game, but rallied for an 82-77 win. George Lynch's steal and dunk gave UNC the lead.
- On Feb. 3, 1994, No. 2 Carolina beat No. 1 Duke, 89-78, in the first-ever matchup between the rivals in which the teams held the top two spots in the Associated Press poll.
- UNC and Duke repeated their No. 1 vs. No. 2 battle on Feb. 5, 1998, as the second-ranked Tar Heels

routed the top-rated Blue Devils, 97-73. Antawn Jamison scored 35 points that evening, one of three occasions he netted at least 35 points in the Smith Center.

- On March 6, 2005, Marvin Williams' three-point play with 17 seconds to go gave Carolina a 75-73 win over Duke to clinch the ACC regular-season title. Sean May had 26 points and 24 rebounds in the win.
- On Feb. 15, 2006, Georgia Tech led by as many as 20 points, but Tyler Hansbrough scored a Smith Center record 40 points to lead the Tar Heels to an 82-75 win.
- On Feb. 10, 2008, Carolina came back from 11 down to Clemson with three minutes to play and won in double overtime, 103-93.
- On Dec. 18, 2008, Hansbrough became Carolina's alltime leading scorer, breaking the record held by Phil Ford on a twisting jumper against Evans-

2007-08	14-2	6-2
2008-09	14-1	7-1
Totals	279-51	146-39
	(84.5)	(78.9)
√Record ve	rsus non-conf	erence op-
ponents is 1	33-12 (91.7).	
✓ All-time Sn	nith Center at	tendance is

CAROLINA IN THE

SMITH CENTER

Overall

Record

9-2 12-2

11-2

13-2

12-0

12-1

9-3

11-1

12-1

12-2

12-2

6-9

13-5

15-0

13-4

16-1

Year

1985-86

1986–87

1987-88

1988-89

1989–90

1990-91

1991-92

1992-93

1993-94

1994_95

1995-96

1996-97

1998-99

1999-00

2000-01

2001-02

2002-03

2003-04

2004-05

2005-06

2006-07

ACC

7-0

6-1

6-1

5-2

6-2

8-0

7-1

6-2

3-5

8-0

Record

THE SMITH CENTER JERSEYS


One of the most prominent features in the Smith Center is the series of banners rewarding the accomplishments of Carolina players and teams, including national championship banners for 1923-24, 1956-57, 1981-82, 1992-93, 2004-05 and 2008-09. Also hanging high above the playing floor are 47 jerseys honoring Carolina's greatest individual standouts.

ADJACENT FACILITIES

Adjacent to the Smith Center is the Maurice J. Koury Natatorium and the Ernie Williamson Athletics Center. The natatorium features an eight-lane, 50-meter pool. The Williamson Center, which houses the Carolina Basketball Museum and much of the UNC Athletic Department administration, opened in December 2007.



NTER RECORDS



TEAM RECORDS: SINGLE-GAME

Note: The "vs." designation means the record was established by UNC; the "by" designation means the record was established by an opposing team or a team competing in an NCAA Tournament game at the Dean E. Smith Center.

MOST POINTS

129 vs. VMI, Dec. 17, 1994 122 vs. Miami (Fla.), Dec. 6, 1986

MOST POINTS IN A HALF

77 vs. VMI, Dec. 17, 1994 (1st half) 72 vs. Miami (Fla.), Dec. 6, 1986 (1st half)

LARGEST HALFTIME LEAD

47 vs. Florida Atlantic, Dec. 19, 2006 (65-18)

LARGEST MARGIN OF VICTORY BY UNC

68 vs. The Citadel, Feb. 18, 1991 (118-50)

68 vs. UNC Asheville, Nov. 30, 2008 (116-48)

53 vs. East Tennessee State, Feb. 18, 1987 (118-65) 53 vs. Cleveland State, Nov. 22, 2005 (112-55)

53 vs. Gardner-Webb, Nov. 19, 2006 (103-50)

53 vs. Florida Atlantic, Dec. 19, 2006 (105-52)

MOST POINTS IN A LOSS BY UNC

114 vs. Wake Forest, Dec. 20, 2003 (114-119) (3OT) 97 vs. Iowa, Jan. 7, 1989 (97-98)

LARGEST MARGIN OF DEFEAT FOR UNC

29 vs. Duke, Jan. 31, 2002 (58-87)

22 vs. Wake Forest, Jan. 5, 2002 (62-84)

20 vs. Duke, Feb. 27, 1999 (61-81) 18 vs. NC State, Jan. 23, 2002 (59-77)

MOST OPPONENT POINTS

119 by Wake Forest, Dec. 20, 2003 (3OT)

99 by NC State, Feb. 22, 1992

98 by Iowa, Jan. 7, 1989

98 by Kentucky, Dec. 7, 2002

FEWEST POINTS BY UNC

50 vs. Princeton, Dec. 13, 1997 59 vs. NC State, Jan. 15, 1997

FEWEST OPPONENT POINTS

39 by Clemson, Feb. 16, 1995

42 by Central Florida, Dec. 2, 1989

42 by Princeton, Dec. 13, 1997

MOST POINTS, BOTH TEAMS

233 vs. Wake Forest, Dec. 20, 2003 (114-119) (3OT) 218 vs. VMI, Dec. 17, 1994 (129-89)

201 vs. Old Dominion, Dec. 1, 1992 (119-82)

FEWEST POINTS, BOTH TEAMS

92 vs. Princeton, Dec. 13, 1997 (50-42) 105 vs. Clemson, Feb. 16, 1995 (66-39)

MOST FIELD GOALS

53 vs. VMI, Dec. 17, 1994 48 vs. The Citadel, Feb. 18, 1991

MOST FIELD GOAL ATTEMPTS

91 by VMI, Dec. 17, 1995

90 vs. Wake Forest, Dec. 20, 2003 (3OT)

HIGHEST FIELD GOAL PERCENTAGE

75.4 vs. Old Dominion, Dec. 1, 1992

HIGHEST FIELD GOAL PERCENTAGE IN A HALF

85.7 vs. Old Dominion, Dec. 1, 1992 (24 of 28, 2nd half)

MOST FREE THROWS MADE

41 vs. Clemson, Jan. 28, 1998 37 vs. Louisville, Dec. 17, 1998

36 vs. Maryland, Feb. 15, 2004

MOST FREE THROW ATTEMPTS

59 vs. Clemson, Jan. 28, 1998

MOST THREE-POINT FIELD GOAL ATTEMPTS

42 by Clemson, Jan. 15, 1994

40 by VMI, Dec. 17, 1994

40 by Tennessee Tech, Dec. 12, 1999

MOST THREE-POINT FIELD GOALS MADE

17 vs. Florida State, Jan. 25, 1995

16 by Georgia Tech, Feb. 10, 1996

16 vs. NC A&T, Dec. 27, 2001

16 vs. Maryland, Feb. 3, 2009

HIGHEST THREE-POINT FIELD GOAL PERCENTAGE

(min. eight made)

88.9 vs. Stetson, Dec. 3, 1986 (8 for 9)

MOST BLOCKED SHOTS

14 vs. NC State, Jan. 5, 1994

14 vs. Virginia, Feb. 19, 1994

14 vs. VMI, Dec. 17, 1994

MOST REBOUNDS

61 vs. Virginia, Jan. 21, 1999

60 vs. Buffalo, Dec. 8, 1998

60 vs. Middle Tennessee State, Feb. 1, 1997

60 vs. Cleveland State, Nov. 22, 2005

MOST ASSISTS

37 vs. VMI, Dec. 17, 1994

35 vs. Stetson, Dec. 3, 1986

35 vs. The Citadel, Feb. 18, 1991

MOST PERSONAL FOULS

41 by Clemson, Jan. 28, 1998

34 by Louisville, Dec. 17, 1998

34 by Cleveland State, Nov. 22, 2005

TEAM RECORDS: SEASON

HIGHEST SCORING AVERAGE

95.2 in 1986-87 (1,238 in 13 games) 95.0 in 1988-89 (1,330 in 14 games)

HIGHEST AVERAGE VICTORY MARGIN

26.6 in 2006-07

26.5 in 2004-05

HIGHEST SCORING AVERAGE ALLOWED

83.2 in 1989-90 (1,082 in 13 games)

HIGHEST FIELD GOAL PERCENTAGE

57.7 in 1985-86 (237 of 411)

HIGHEST FREE THROW PERCENTAGE

75.4 in 2008-09 (343 of 455)

HIGHEST THREE-POINT FIELD GOAL PERCENTAGE

45.1 in 1986-87 (79 of 175)

INDIVIDUAL RECORDS

MOST POINTS (35 OR MORE)

Tyler Hansbrough vs. Ga. Tech, Feb. 15, 2006

Tyler Hansbrough vs. Clemson, Feb. 10, 2008

Joseph Forte vs. Tulsa, Nov. 11, 2000 38

Lionel Simmons (LaSalle) vs. UNC, Jan. 9, 1988

Joseph Forte vs. Florida State, Feb. 22, 2001

36 Antawn Jamison vs. Pittsburgh, Nov. 29, 1996

Antawn Jamison vs. Maryland, Feb. 14, 1998 36

Derrick Chievous (Missouri) vs. Rhode Island, 35

March 17, 1988 (NCAA Tournament)

Len Bias (Maryland) vs. UNC, Feb. 20, 1986 Antawn Jamison vs. Duke, Feb. 5, 1998

MOST POINTS BY A TAR HEEL (30 OR MORE)

Tyler Hansbrough vs. Ga. Tech, Feb. 15, 2006

Tyler Hansbrough vs. Clemson, Feb. 10, 2008

Joseph Forte vs. Tulsa, Nov. 11, 2000

Joseph Forte vs. Florida State, Feb. 22, 2001 Antawn Jamison vs. Pittsburgh, Nov. 29, 1996

Antawn Jamison vs. Maryland, Feb. 14, 1998 36

Antawn Jamison vs. Duke, Feb. 5, 1998

Wayne Ellington vs. Maryland, Feb. 3, 2009

Joseph Forte vs. Virginia, Jan. 24, 2001 Antawn Jamison vs. Duke, March 2, 1997

33 J.R. Reid vs. NC State, Jan. 18, 1987

Kevin Madden vs. UT-Chattanooga, Nov. 18, 1988 31

Sean May vs. Florida State, Mar. 3, 2005

Scott Williams vs. Virginia, Jan. 13, 1990

Hubert Davis vs. Wake Forest, Feb. 8, 1992

Hubert Davis vs. NC State, Feb. 22, 1992 Rasheed Wallace vs. Pittsburgh, Nov. 29, 1994

Rashad McCants vs. Clemson, March 2, 2004

MOST POINTS (CAREER) 1,321 Tyler Hansbrough (2005-09) (21.3 per game in 62 games)



17







MOST POINTS (SEASON)

385	Tyler Hansbrough (2007-08)
350	Rashad McCants (2002-03)

Tyler Hansbrough (2005-06)

HIGHEST SCORING AVERAGE (SEASON)

24.1	Tyler Hansbrough (2007-08) (385 in	16 games)
22.7	Tyler Hansbrough (2008-09) (272 in	12 games)

22.2 Antawn Jamison (1997-98) (266 in 13 games)

MOST GAMES SCORING IN DOUBLE FIGURES

- Tyler Hansbrough (2005-06)
- Tyler Hansbrough (2006-07)
- Tyler Hansbrough (2007-08)

CONSECUTIVE GAMES SCORING IN DOUBLE FIGURES

- Tyler Hansbrough, 2005-09
- Hubert Davis, 1990-92

MOST FG MADE (GAME)

- Antawn Jamison vs. Maryland, Feb. 14, 1998
- Derrick Chievous (Missouri) vs. Rhode Island, March 17, 1988

MOST FG MADE (SEASON)

- Rashad McCants (2002-03) 128
- Tyler Hansbrough (2007-08)

HIGHEST FG PERCENTAGE (GAME)

100.0 Scott Williams vs. Virginia, Jan. 13, 1990 (12 of 12)

MOST THREE-POINT FG MADE (GAME)

- Dennis Scott (Georgia Tech), Jan. 28, 1989
- Drew Barry (Georgia Tech), Feb. 10, 1996 Chris Whitney (Clemson), Feb. 17, 1993
- Fred Vinson (Georgia Tech), Feb. 12, 1994
- Dante Calabria vs. Florida State, Jan. 25, 1995
- Clint Harrison (NC State), Feb. 21, 1998 Tony Stockman (Clemson), Feb. 27, 2002
- Rashad McCants vs. Clemson, March 2, 2004

MOST THREE-POINT FG MADE (SEASON)

- Rashad McCants (2002-03)
- Hubert Davis (1991-92)

MOST THREE-POINT FG ATTEMPTS (GAME)

Dennis Scott (Georgia Tech) vs. UNC, Jan. 28, 18

HIGHEST THREE-POINT FG PERCENTAGE (Game, min. 5 made)

- 100.0 Geoff Brower (Florida State) vs. UNC, Feb. 24, 1996 (5 of 5)
- Clint Harrison (NC State) vs. UNC, Feb. 21, 1998 (8 of 9)
- Shammond Williams vs. Wake Forest, March 2, 1997 (6 of 7)
- Shammond Williams vs. Middle Tennessee State, Feb. 1, 1997 (5 of 6)

MOST FT MADE (GAME)

- Tyler Hansbrough vs. Clemson, Feb. 10, 2008
- Tyler Hansbrough vs. Virginia Tech, Feb. 13, 14
- 14 Tyler Hansbrough vs. Georgia Tech, Jan. 20, 2007
- Tyler Hansbrough vs. NC State, Jan. 7, 2006
- 14 Tyler Hansbrough vs. Georgia Tech, Feb. 15, 2006

MOST FT ATTEMPTS (GAME)

- 19 Tyler Hansbrough vs. Clemson, Feb. 10, 2008 Tyler Hansbrough vs. Georgia Tech, Feb. 15,
- Tyler Hansbrough vs. Virginia Tech, Feb. 13,

BEST FT PERCENTAGE (GAME, MIN. 10 MADE)

- 100.0 J.R. Reid vs. Marquette, Feb. 15, 1987 (11 of 11) 100.0 Steve Bucknall vs. Clemson, Feb. 25, 1989 (11
- of 11) 100.0 Tyler Hansbrough vs. Kent, Jan. 2, 2008 (11 of
- 11) 100.0 Petey Sessoms (Old Dominion) vs. UNC, Dec. 1, 1992 (10 of 10)
- 100.0 Kenny Inge (NC State) vs. UNC, Feb. 21, 1998 (10 of 10)
- 100.0 Kris Lang vs. NC State, Jan. 8, 2000 (10 of 10)

BEST FT PERCENTAGE (SEASON, MIN. 25 MADE)

- 90.5 Jeff Lebo, 1988-89 (38 of 42)
- 90.3 Hubert Davis, 1991-92 (65 of 72)

MOST REBOUNDS (GAME)

- Sean May vs. Duke, Mar. 6, 2005
- Sean May vs. Akron, Dec. 14, 2003
- Sean May vs. Duke, Feb. 5, 2004

MOST ASSISTS (GAME)

- Raymond Felton vs. George Mason, Dec. 7, 18 2003
- Jeff Lebo vs. UT-Chattanooga, Nov. 18, 1988
- Tyrone Bogues (Wake Forest) vs. UNC, Feb. 12,

MOST STEALS (GAME)

- Derrick Phelps vs. Central Florida, Dec. 7, 1991
- Tyler Hansbrough vs. UNC Asheville, Dec. 28,

MOST BLOCKED SHOTS (GAME)

- Brendan Haywood vs. Miami (Fla.), Dec. 4, 2000
 - Brendan Haywood vs. Tulsa, Nov. 11, 2000



Tyler Hansbrough scored a Smith Centerrecord 40 points against Georgia Tech on







MEDIA INFORMATION

ATHLETIC COMMUNICATIONS



Steve Kirschner
Associate Athletic Director
for Communications
(Basketball Contact Roy Williams/Credentials)

Office: (919) 962-2123 Direct: (919) 962-7258 Home: (919) 968-1531 Mobile: (919) 475-2695 stevekirschner@unc.edu



Matt Bowers
Associate Athletic
Communications Director,
Director of Internet Services
(Basketball Contact Players)

Office: (919) 962-2123 Direct: (919) 962-7259 Home: (919) 929-7814 Mobile: (919) 619-7021 mattbowers@unc.edu

CREDENTIALS

Please send requests to Steve Kirschner. Mailing address is University of North Carolina, P.O. Box 2126, Chapel Hill, NC 27515-2126. Fax requests on letterhead stationery to (919) 962-0612 or e-mail stevekirschner@unc.edu.

Credentials will be mailed or held at media will call located in the athletic communications office, which is at the front of Koury Natatorium, adjacent to the Smith Center.

Media with season credentials must contact Kirschner in advance to guarantee a press row seat at individual games.

INTERVIEWS & PRACTICE

All requests for interviews must be made through the athletic communications office. Contact Kirschner with interview requests for Roy Williams or to attend practice. Throughout the season Williams holds a press conference at the Smith Center (see schedule on this page). These typically begin at 2 p.m. Out-of-town media may watch the press conference live at TarHeelBlue.com and ask questions by contacting Kirschner in advance. Due to contractual obligations, Coach Williams is unavailable to participate in live radio call-in shows.

Media should make player interview requests to Matt Bowers. Player interviews occur before practice. Freshmen are available to the media once they've played in a regular-season game.

Players are not available for interviews on game day or on non-practice days. Players will not participate in radio call-in shows, but are available to tape radio interviews.

POSTGAME PRESS CONFERENCES

Players are available in the lounge adjacent to the locker room for 20 minutes following each home game. Coach Williams holds his postgame press conference in the media room.

Roy Williams 2009-10 Press Conferences (all at 2 p.m. in Smith Center unless noted)

Thursday, Oct. 15 (UNC Preseason Media Day) Sunday, Oct. 25 (ACC Preseason Media Day in Greensboro, N.C.)

Wednesday, Nov. 18 Friday, Dec. 4 Friday, Dec. 18 Friday, Jan. 8 Friday, Jan. 15 Tuesday, Jan. 19 Monday, Jan. 25 Wednesday, Feb. 3 Tuesday, Feb. 9 Friday, Feb. 19 Friday, Feb. 26 Friday, March 5 Tuesday, March 9

Williams will also be available on the ACC weekly teleconference on Mondays at 11:40 a.m. beginning in January.

ACC TELECONFERENCE

During ACC play, Roy Williams is available each Monday at 11:40 a.m. (beginning January 4, 2010) for 10 minutes on the ACC teleconference. Please call Kirschner or Brian Morrison at the ACC at (336) 851-6062 for the number.

PHOTO COMPOUND


Photographers may transmit from the "Orange" locker room, adjacent to the visiting team's locker room. Jeffrey Camarati, director of athletic photography, coordinates this compound. Wireless internet, 24 ethernet lines and an analog phone line are available. Statistics are brought to the photo compound at halftime and after the game.

PHOTO SPOTS

The athletic communications staff assigns shooting locations around the court. Specific requests for special camera placements should be made in advance to Kirschner or Camarati. For safety reasons, cameras are not permitted on the blue padding on the basket supports. Floor remotes must be removable. They may not be fixed to the floor and will only be allowed if a photographer is seated with the camera.

FILING

Several telephones are available in the media room. No courtside phone hookups are permitted at the Smith Center. High-speed, wireless Internet access is available in the arena and media room.



PARKING, SMITH CENTER ENTRANCE

Media park in the Bowles Lot on Skipper Bowles Drive, adjacent to the Kenan-Flagler Business School. Spaces are not reserved.

Directions: NC Hwy 15-101 to Manning Drive, turn onto Bowles Drive and the Bowles Lot will be on your right at the bottom of the hill. The media entrance to the Smith Center is located near the basketball and athletic communications offices.

All briefcases, computer bags and photo equipment are subject to search for security purposes.

TARHEELBLUE.COM

Carolina's official website is TarHeelBlue. com. The media guide, statistics, game notes, roster, schedule, past season archives and other information are available there. Video feeds of the weekly and postgame press conferences are posted.

Follow the Tar Heels on TWITTER at twitter. com/UNC Basketball.

TAR HEEL SPORTS NETWORK

Learfield Communications is the rights-holder for game broadcasts, Coach Williams' weekly live call-in show (each Monday evening at 7 p.m.) and TV show.

Woody Durham, former Tar Heel All-America center Eric Montross and Jones Angell make up the Tar Heel Sports Network broadcast team.

Durham is in his 39th year calling UNC action. Montross earned All-America honors at Carolina in 1993 and 1994 and was the starting center on the 1993 NCAA champions. He is in his fifth season providing analysis. Angell is in his ninth year with the Tar Heel Sports Network and his fifth on the men's basketball broadcasts.

Gary Sobba is the network's general manager. His number is (919) 419-8100.

Check TarHeelBlue.com for more information on the Roy Williams TV show and for a list of radio stations that carry Carolina broadcasts.

VISITING RADIO

Radio network rights-holders for opposing teams are provided four seats on the scorer's table adjacent to the visitors' bench. A stat monitor is available and printed stats are provided at each media timeout. UNC provides two ISDN lines and two analog lines at no charge.

NBA SCOUTS

There are no scouting seats on press row. Seats for scouts in the stands are available by contacting Nadia Lynch in the men's basketball office at (919) 962-1154 or by e-mail at nlynch@uncaa.unc.edu. Due to limited space, scouts are not permitted in the media room. Pregame notes, rosters and statistics will be provided when you pick up your ticket at the entrance to the arena for scouts.





TYLER HANSBROUGH



- ◆ Four-time, first-team All-America, the only player in ACC history to do so
- ◆ Four-time, first-team All-ACC selection, the only player in ACC history to accomplish that
- ♦ First in ACC and 12th in NCAA history with 2,872 points
- ♦ Set the ACC career scoring record with 22 points against Radford in the first round of the 2009 NCAA

Tournament

- ♦ Carolina's alltime leading scorer in NCAA Tournament play with 325 points, fourth-most in NCAA history behind only Christian Laettner, Elvin Hayes and Danny Manning
- ♦ Holds NCAA career record for made free throws (982) and is second all-time in free throw attempts (1,241)



- ◆ The 2008 National Player of the Year, ACC Player of the Year, ACC Male Athlete of the Year, ACC Tournament MVP, NCAA East Regional Player of the Year
- ◆ Consensus first-team All-America in 2007, 2008 and 2009, the 14th three-time consensus All-America since World War II and the first since Oklahoma's Wayman Tisdale and Georgetown's Patrick Ewing in 1985
- ◆ Associated Press (second time), USBWA (third time) and Sporting News (fourth time) first-team All-America in 2009
- ◆ Only player in ACC history to lead his school in scoring and rebounding for four seasons
- ◆ Became the 13th player in

ACC history and the first Tar Heel to earn first-team All-ACC Tournament honors three times

- ♦ Third Tar Heel (with J.R. Reid 1987-1989 and Ed Cota, 1997, 1998 and 2000) to earn a spot on All-NCAA Regional Team in three seasons
- ◆ Set the ACC record for career 20-point games (78, breaking Duke's JJ Redick's mark of 70)
- ◆ Set the ACC record for career double-figure games with 133 (previous mark of 129 held by Duke's Johnny Dawkins)
 - ◆ Broke Sam Perkins' UNC rebounding record (finished with 1,219)
- ♦ Will be the eighth Tar Heel to have his jersey retired and the first since Antawn Jamison, who played his final season in 1997-98 (Jack Cobb, No. 10 Lennie Rosenbluth, No. 12 Phil Ford, No. 20 George Glamack, No. 23 Michael Jordan, No. 33 Jamison and No. 52 James Worthy)
 - ◆ Averaged 20.2 points, the sixth-highest average in UNC history
- \blacklozenge One of four finalists for the 2008 James E. Sullivan Award as the top amateur athlete in the country

Helped Carolina achieve:

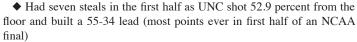
- ♦ a 120-22 record overall ... 50-14 in ACC regular-season play, 8-2 in ACC Tournament action and 14-3 in the NCAA Tournament
- ◆ Three consecutive No. 1 seeds in the NCAA Tournament (and a No. 3 in 2006), two Final Fours (2008, 2009) and the 2009 NCAA title
 - ◆ Three consecutive ACC regular-season championships
- ♦ Final Associated Press rankings of No. 10 in 2006, No. 4 in 2007, No. 1 in 2008 and No. 2 in 2009
- \spadesuit A 25-7 ACC road record, including 14-2 in the last two years, and a 4-0 record at Duke

TY LAWSON



- ♦ Won the 2009 Bob Cousy Award presented by the Basketball Hall of Fame as the best point guard in the country
- ◆ Named to 2009 Final Four All-Tournament Team, was the NCAA South Regional Most Outstanding Player and the Atlantic Coast Conference Player of the Year
- ◆ The 18th Tar Heel, and the first UNC point guard, to win NCAA regional MVP honors
- ♦ First point guard to win ACC Player of the Year honors since Carolina's Phil Ford in 1978
- ♦ First-team All-America by the NABC, the Los Angeles Athletic Club (Wooden), Sports Illustrated, CBS Sportsline.com and Basketball Times, second-team by The Associated Press, Sporting News and Rupp and third-team by Fox
- ◆ USBWA District 3 Player of the Year
- ◆ Career assist-error ratio of 2.78 that is second in ACC history
- ♦ Averaged a team-high 20.8 points, shot 50 percent from the floor (28 for 56), 50 percent from three-point range (9 for 18) and 76.5 percent from the free throw line (39 for 51), and had 34 assists, 7 turnovers and 16 steals in five games in the 2009 NCAA Tournament
- ♦ Had 43 points (21.5), 14 assists (7.0), 5 turnovers (2.5) and 10 steals (5.0) in the Final Four
- ◆ Set Final Four records for most free throws made with 25 and attempts with 35
- ◆ Led all players on both

teams with 21 points and eight steals (set championship game record) and added six assists and one turnover in the NCAA championship game win over Michigan State



- ◆ Led the ACC in 2009 in assists (230, 6.6 per game), assist-error (3.49) and steals (75, 2.14 per game)
- ◆ First point guard to ever lead UNC in field goal percentage
- ◆ Had 230 assists and only 66 turnovers in 2009, an assist-error ratio of 3.49 that is the best in ACC history
 - ◆ MVP at the 2008 Maui Invitational





