

HUBERT DAVIS

DEAN SMITH

WILLIAMS



TABLE OF CONTENTS

Page	
2021-22 Quick Facts	
2021-22 Rosters, Pronunciation Guide 5	
No. 0 Anthony Harris	
No. 1 Rechon "Leaky" Black	
No. 2 Caleb Love	
No. 4 RJ Davis	
No. 5 Armando Bacot	
No. 11 D'Marco Dunn 14 No. 13 Dawson Garcia 15	
No. 14 Donovan "Puff" Johnson	
No. 15 Rob Landry & No. 30 Jackson Watkins 17	
No. 22 Justin McKoy 18 No. 24 Kerwin Walton 19	
No. 25 Creighton Lebo	
No. 34 Duwe Farris	
No. 35 Ryan McAdoo	
Career Highs Entering 2021-22	
HEAD COACH HUBERT DAVIS	
Bio	
Assistant Coaches, Basketball Staff 29-32	
2020-21 REVIEW	
Final Statistics	
Highs and Lows34	
Last Time It Happened	
Last Time, Opponents	
Game-by-Game Team Stats	
2019-20 to 2003-04 Game-by-Game Team Stats	
16am Stats 40-30	
RECORDS, HISTORY	
Historical Timeline	
Yearly Stats – UNC	
Yearly Stats – Opponents	
Single-Season Team	
Career Records (top five)	
Season Records (top five)	
Single-Game Records (top five) 89 Records Progression 90	
Scoring	
Field Goals 98-99	
Three-Point Field Goals	
Rebounds	
Assists	
Blocks and Steals	
Miscellaneous Records	
Freshman Records	
Single-Game Scoring (30+), Rebounds (15+), Assists (10+)	
Annual Leaders	
ATLANTIC COAST CONFERENCE, NCAA	
NCAA, ACC Records, Annual Leaders 125-127	
Top-Five Performances (Points, Rebounds,	
Assists) Against ACC Opponents	
Career Leaders vs. the ACC	
ACC Regular-Season Top 5 Performances 137	
ACC Away Games Top 5 Performances	
Largest Margin of Wins/Losses vs. ACC 140-141	
ACC-Big Ten Challenge 142-143	
OPPONENTS	
Opponents Season Records 144-145	
Opponents Single-Game Records 146-149	

	Page
SMITH CENTER, HOME ARENAS Home Arenas	150
Smith Center Record by Seasons	150
Smith Center Record vs. Opponents	151
All Home Venues Single-Game Records	
Dean E. Smith Center Records	161
Career Stats, All Tar Heels162-	169
Scoring Leaders	170
Scoring Average Leaders	171
Field Goal Percentage Leaders	172
Three-Point Field Goals Leaders	173
Three-Point Percentage Leaders	174
Free Throw Percentage Leaders	
Rebound Leaders	
Assist Leaders	1//
Career Scoring Highs	1/8
Year-by-Year Final Stats	208
KenPom Stats by Year	209
Select Player Highlights	220
Honors and Awards	229
Retired and Honored Numbers	220 221
All-Time Roster240-	233
Starters	244
Jersey Numbers247-	
Birthdays	
All-Time Scores	271
Best/Worst Records After X Games	272
Neutral Site Legend	
Series Record Summary 274-	275
Series Records276-	
Win-Loss Records by Venues 301-	
Games in Charlotte	303
Games in Greensboro	304
Games in Domed Stadiums	305
Games in Metropolitan New York	
Streaks	307
100-Point Games	
Overtime Games	
Comebacks, Buzzer Beaters	214
Coaching Records	217
Dean Smith Bio	
Roy Williams Bio	
Frank McGuire, Bill Guthridge Bios	335
All-Time Assistant Coaches	
NCAA TOURNAMENT	
General Facts and Figures	337
Records vs. Opponents Records by Seed, by Venue, Seed History	337
Records by Seed, by Venue, Seed History	338
Trivia	339
Game-by-Game Results	342
Round-by-Round Results	
UNC Game-by-Game Statistics	348
UNC Highs and Lows	351
Single-Game Highs by Round	
UNC Multi-Game Season Averages 356-	257
UNC Last Time it Happened	357 358
Opponents Game-by-Game Stats 359-	
Opponents Highs and Lows	362
Opponents Last Time it Happened	363
1957 NCAA Champions	364
1982 NCAA Champions	
1993 NCAA Champions	
2005 NCAA Champions	367
2009 NCAA Champions	368
2017 NCAA Champions	369
Final Fours370-	373
Box Scores	417

P. ICC TOURNAMENT	age
Facts and Figures 4 Game-by-Game Results 4 Leading Scorer, Rebounder, Assists 4 Feam Highs and Lows 4 Individual Bests 4 Records Held by UNC 4	21 22 24 26 29
ast Time it Happened	
Regular-Season Tournament Titles, MVPs 4 NIT Results 4	
POLLS Final Rankings 4 Media, Coaches' Poll Notes 4 MP Poll Rankings Charts 4 Associated Press Weekly Polls 4 Coaches' Weekly Polls 4 Carolina as No. 1 in AP Poll 438-4 JNC vs. Ranked Opponents 440-4 Largest Upsets by Poll Rankings 444-4	34 35 36 37 39
AR HEELS IN THE NBA	
All-Time List 446-4 NBA Champions 4 'ar Heels by Teams 448-4 Award Winners 450-4 Oraft History 452-4 Career Stats, NBA Bio Updates 454-4 Career Stat Leaders 4	47 49 51 53 64
Media Guide Covers	170 171
MISCELLANEOUS CHARTS Top 10 in Wins, Winning Percentage	58 59 60 67 68 47

Special thanks to: Matt Bowers, Rick Brewer, Lauren Brownlow, Mike DeGeorge (Duke), Brandon Gray (front cover design), Nolan Hayes, Freddie Kiger, Dave Lohse, Adam Lucas, Ron Smith, Freddy Stanley, Jody Zeugner, Andy Fledderjohann and Brian Morrison (ACC), J.D. Hamilton and Jenn Rodgers (NCAA).

Many of the photos were the work of Jeff Camarati, JD Lyon Jr., Robert Crawford, Bob Donnan, Jim Hawkins, Hugh Morton, Jack Morton, Peyton Williams and Maggie Hobson.

Please submit corrections to Steve Kirschner at stevekirschner@unc.edu



UNIVERSITY OF NORTH CAROLINA 2021-22 QUICK FACTS

GENERAL INFO	
Location	Chapel Hill, NC 27514
Chartered	1789
Enrollment	19,355 (undergraduates)
Nickname	Tar Heels
School Colors	Carolina Blue & White
Affiliation	NCAA I
Conference	Atlantic Coast
Chancellor	Kevin Guskiewicz
Athletic Director	Bubba Cunningham
Men's Basketball Administrators	Clint Gwaltney (cgwaltney@unc.edu)
	ve Kirschner (stevekirschner@unc.edu)
Arena Roy Willia	ms Court at the Dean E. Smith Center
First Game in the Smith Center	Jan. 18, 1986
Record in the Smith Center	436-81 (.843)
ACC Record in the Smith Center	225-63 (.781)
Capacity	21,750
Athletic Department Phone	(919) 962-6000
Ticket Office Phone	(919) 962-2296
CAROLINA BASKETBALL HISTORY	
First Year of Basketball	1910-11
Seasons of Basketball	2021-22 is the 111th season
All-time Record	2294-829 (.735)
Years in NCAA Tournament	51
Last Appearance	2021
NCAA Titles	6
1957, 1982, 1993, 2005, 2009, 20	017
NCAA Final Four Appearances	20
1946, 1957, 1967, 1968, 1969, 19	
1993, 1995, 1997, 1998, 2000, 20	
ACC Regular-Season First-Place Finishe	
Outright – 1957, 1961, 1967, 1968	
1978, 1984, 1987, 1988, 1993, 20	005, 2008, 2009, 2011, 2012,
2016, 2017; Shared - 1956, 1959,	1960, 1979, 1982, 1983, 1985,
1995, 2001, 2007, 2019	
ACC Tournament Championships	18
1957, 1967, 1968, 1969, 1972, 19	
1989, 1991, 1994, 1997, 1998, 20	
1909, 1991, 1994, 1997, 1990, 20	007, 2008, 2010
COACHES, BASKETBALL STAFF	
Head Coach (Alma Mater, Year)	Hubert Davis (North Carolina, '92)
Record at Carolina	First Season
Record Overall	First Season
Basketball Office Phone	(919) 962-1154
Best Time to Contact Davis	Contact Steve Kirschner/
boot mile to contact barre	Athletic Communications
or ACC Conforma	
	e Calls, Weekly UNC Press Conference
Assistant Coaches (Alma Mater, Year)	Brad Frederick (North Carolina '99)
	Jeff Lebo (North Carolina '89)
	Sean May (North Carolina '09)
Director of Basketball Operations	Eric Hoots (North Carolina '04)
Director Player/Team Development	Jackie Manuel (North Carolina '05)
Director of Recruiting	Pat Sullivan (North Carolina '95)
	Jonas Sahratian (Western Michigan '97)
Athletics Trainer	Doug Halverson (North Carolina '02)
Athletics Trainer	
Athletics Trainer TEAM INFORMATION	
Athletics Trainer	Doug Halverson (North Carolina '02)
Athletics Trainer TEAM INFORMATION 2020-21 Record	Doug Halverson (North Carolina '02)
Athletics Trainer TEAM INFORMATION 2020-21 Record 2020-21 ACC Record	Doug Halverson (North Carolina '02) 18-11 10-6
Athletics Trainer TEAM INFORMATION 2020-21 Record 2020-21 ACC Record 2020-21 ACC Finish	Doug Halverson (North Carolina '02) 18-11 10-6 Tied 5th
Athletics Trainer TEAM INFORMATION 2020-21 Record 2020-21 ACC Record 2020-21 ACC Finish 2020-21 Final Rankings	Doug Halverson (North Carolina '02) 18-11 10-6 Tied 5th none
Athletics Trainer TEAM INFORMATION 2020-21 Record 2020-21 ACC Record 2020-21 ACC Finish 2020-21 Final Rankings 2021 ACC Tournament	Doug Halverson (North Carolina '02) 18-11 10-6 Tied 5th none Semifinals (2-1)
Athletics Trainer TEAM INFORMATION 2020-21 Record 2020-21 ACC Record 2020-21 ACC Finish 2020-21 Final Rankings	Doug Halverson (North Carolina '02) 18-11 10-6 Tied 5th none Semifinals (2-1) NCAA Midwest Region No. 8 seed
Athletics Trainer TEAM INFORMATION 2020-21 Record 2020-21 ACC Record 2020-21 ACC Finish 2020-21 Final Rankings 2021 ACC Tournament	Doug Halverson (North Carolina '02) 18-11 10-6 Tied 5th none Semifinals (2-1)

STARTERS RETURNING (4)

Leaky Black (6-8, 200, Sr., Guard/Forward, Concord, N.C.)
Armando Bacot (6-10, 240, Jr., Forward/Center, Richmond, Va.)
Caleb Love (6-4, 195, So., Guard, St. Louis, Mo.)
Kerwin Walton (6-5, 210, So., Guard, Hopkins, Minn.)

STARTER LOST (1)

Garrison Brooks (Sr., Forward, LaFayette, Ala.)

OTHER RETURNING PLAYERS (6)

RJ Davis (6-0, 175, So., Guard, White Plains, N.Y.)

Duwe Farris (6-6, 215, Jr., Forward, Charlotte, N.C.)

Anthony Harris (6-4, 195, R-So., Guard, Woodbridge, Va.)

Donovan "Puff" Johnson (6-8, 205, So., Guard, Moon Township, Pa.)

Creighton Lebo (6-1, 170, So., Guard, Greenville, N.C.)

Ryan McAdoo (6-5, 210, R-Sr., Forward, Boca Raton, Fla.)

OTHERS LOST (6)

Walker Kessler (Fr., Center, Newnan, Ga.)
Sterling Manley (Sr., Center, Pickerington, Ohio)
Walker Miller (Sr., Center, Greensboro, N.C.)
Andrew Platek (Sr., Guard, Guilderland, N.Y.)
Day'Ron Sharpe (Fr., Forward/Center, Greenville, N.C.)
K.J. Smith (Sr., Guard, Calabasas, Calif.)

NEWCOMERS (7)

D'Marco Dunn (6-4, 185, Fr., Guard, Tucson, Ariz.)

Dawson Garcia (6-11, 235, So., Forward, Prior Lake, Minn.)

Rob Landry (6-4, 185, Jr., Guard, Greensboro, N.C.)

Brady Manek (6-9, 230, Graduate Student, Forward, Harrah, Okla.)

Justin McKoy (6-8, 220, Jr., Forward, Raleigh, N.C.)

Dontrez Styles (6-6, 210, Fr., Guard/Forward, Kinston, N.C.)

Jackson Watkins (6-1, 180, Jr., Guard, Richmond, Va.)

RETURNING STAT LEADERS (2020-21 stats)

Minutes	Caleb Love	806 (27.8	per game)	
Points	Armando Bacot 3			
Points Per Game	Points Per Game Armando Bacot			
Field Goals	Armando Bacot			
Field Goal Percentage Armando Bacot				
Three-Pointers	Kerwin Walton		58	
Three-Point Percentage	Kerwin Walton		.420	
Free Throws	Armando Bacot		83	
Free Throw Percentage	RJ Davis		.821	
Offensive Rebounds	Armando Bacot		92	
Total Rebounds	Armando Bacot		227	
Rebounds Per Game	Armando Bacot		7.8	
Assists	Caleb Love		104	
Blocks	Armando Bacot		26	
Steals	Leaky Black			

MEDIA RELATIONS & SPORTS INFORMATION

Senior Associate AD	Steve Kirschner
Office and Cell Phones	(919) 962-7258 office, (919) 475-2695 cell
Email	stevekirschner@unc.edu
Associate Director	Matt Bowers
Cell Phone	(919) 619-7021
Email	mattbowers@unc.edu
To Apply for Credentials	SportsSystems.com/UNCBasketball
Web Site	GoHeels.com
Twitter	@UNC_Basketball
Stats and Notes Twitter	@UNCMBBStats
Instagram	UNC_Basketball
YouTube	UNCTarHeelsAthletics

RADIO BROADCASTS

Rightsholder	Tar Heel Sports Properties (Learfield Communications)
Phone	(919) 419-8100
Play-by-Play	Jones Angell (jangell@unc.edu)
Analyst	Eric Montross (eric@ramsclub.com)



UNIVERSITY OF NORTH CAROLINA 2021-22 MEN'S BASKETBALL SCHEDULE

ov. 20 ov. 21 ov. 23 ov. 23 ov. 23 ov. 23 ov. 23 ov. 24 ov. 24	OPPONENT Elizabeth City State (exh.) Loyola (Md.) Brown at College of Charleston (TD Arena) e Tip-Off Tournament (Mohegan Sun) vs. Purdue vs. Tennessee or Villanova UNC Asheville Michigan at Georgia Tech (McCamish Pavilion) Elon Furman Mobile Arena) vs. UCLA Appalachian State	Chapel Hill Chapel Hill Chapel Hill Chapel Hill Charleston, S.C. Uncasville, Conn. Uncasville, Conn. Chapel Hill Chapel Hill Atlanta, Ga. Chapel Hill Chapel Hill Chapel Hill Chapel Hill	TIME (Eastern) 7:30 p.m. 7 p.m. 9 p.m. 8:30 p.m. 4 p.m. 1 p.m. championship 3:30 p.m. consolation 7 p.m. 9:15 p.m. 3 p.m. 8 p.m. 7 p.m.	TV ACCNX ACCN ACCN CBS Sports Network ESPN News ABC ESPN RSN ESPN ESPN ESPN ESPN ACCN ESPN2
ov. 9 ov. 12 ov. 16 Hall of Fam ov. 20 ov. 21 ov. 23 n Challenge ec 1 ec 5 ec 11 ec 14 Classic (T-1) ec 18 ec 21	Loyola (Md.) Brown at College of Charleston (TD Arena) e Tip-Off Tournament (Mohegan Sun) vs. Purdue vs. Tennessee or Villanova UNC Asheville Michigan at Georgia Tech (McCamish Pavilion) Elon Furman Mobile Arena) vs. UCLA	Chapel Hill Chapel Hill Charleston, S.C. Uncasville, Conn. Uncasville, Conn. Chapel Hill Chapel Hill Atlanta, Ga. Chapel Hill Chapel Hill Chapel Hill Las Vegas, Nev.	7 p.m. 9 p.m. 8:30 p.m. 4 p.m. 1 p.m. championship 3:30 p.m. consolation 7 p.m. 9:15 p.m. 3 p.m. 8 p.m. 7 p.m.	ACCN ACCN CBS Sports Network ESPN News ABC ESPN RSN ESPN ESPN ESPN ESPN ACCN ESPN2
ov. 12 ov. 16 Hall of Fam ov. 20 ov. 21 ov. 23 1 Challenge ec 1 ec 5 ec 11 ec 14 Classic (T-1) ec 18 ec 21	Brown at College of Charleston (TD Arena) e Tip-Off Tournament (Mohegan Sun) vs. Purdue vs. Tennessee or Villanova UNC Asheville Michigan at Georgia Tech (McCamish Pavilion) Elon Furman Mobile Arena) vs. UCLA	Chapel Hill Charleston, S.C. Uncasville, Conn. Uncasville, Conn. Chapel Hill Chapel Hill Atlanta, Ga. Chapel Hill Chapel Hill Chapel Hill Las Vegas, Nev.	9 p.m. 8:30 p.m. 4 p.m. 1 p.m. championship 3:30 p.m. consolation 7 p.m. 9:15 p.m. 3 p.m. 8 p.m. 7 p.m.	ACCN CBS Sports Network ESPN News ABC ESPN RSN ESPN ESPN ESPN ESPN ESPN ACCN ESPN2
Hall of Famov. 20 ov. 21 ov. 23 ov. 23 ov. 24 ov. 25 ov. 24 ov. 24 ov. 25 ov. 26 ov. 27 ov. 28 ov. 29 ov. 29 ov. 20 ov. 29 ov. 20 ov. 2	at College of Charleston (TD Arena) e Tip-Off Tournament (Mohegan Sun) vs. Purdue vs. Tennessee or Villanova UNC Asheville Michigan at Georgia Tech (McCamish Pavilion) Elon Furman Mobile Arena) vs. UCLA	Charleston, S.C. Uncasville, Conn. Uncasville, Conn. Chapel Hill Chapel Hill Atlanta, Ga. Chapel Hill Chapel Hill Chapel Hill Las Vegas, Nev.	8:30 p.m. 4 p.m. 1 p.m. championship 3:30 p.m. consolation 7 p.m. 9:15 p.m. 3 p.m. 8 p.m. 7 p.m.	ESPN News ABC ESPN RSN ESPN ESPN ESPN ESPN ESPN ESPN ESPN ACCN ESPN2
Hall of Famov. 20 ov. 21 ov. 23 ov. 23 ov. 23 ov. 24 ov. 25 ov. 24 ov. 25 ov. 26 ov. 27 ov. 28 ov. 29 ov. 2	e Tip-Off Tournament (Mohegan Sun) vs. Purdue vs. Tennessee or Villanova UNC Asheville Michigan at Georgia Tech (McCamish Pavilion) Elon Furman Mobile Arena) vs. UCLA	Uncasville, Conn. Uncasville, Conn. Chapel Hill Chapel Hill Atlanta, Ga. Chapel Hill Chapel Hill Chapel Hill Las Vegas, Nev.	4 p.m. 1 p.m. championship 3:30 p.m. consolation 7 p.m. 9:15 p.m. 3 p.m. 8 p.m. 7 p.m.	ESPN News ABC ESPN RSN ESPN ESPN ACCN ESPN2
ov. 20 ov. 23 ov. 23 ov. 23 ov. 23 ov. 24 co. 1 co. 1 co. 14 co. 14 co. 18 co. 18	vs. Purdue vs. Tennessee or Villanova UNC Asheville Michigan at Georgia Tech (McCamish Pavilion) Elon Furman Mobile Arena) vs. UCLA	Chapel Hill Chapel Hill Atlanta, Ga. Chapel Hill Chapel Hill Chapel Hill Las Vegas, Nev.	1 p.m. championship 3:30 p.m. consolation 7 p.m. 9:15 p.m. 3 p.m. 8 p.m. 7 p.m.	ABC ESPN RSN ESPN ESPN ACCN ESPN2
ov. 21 ov. 23 n Challenge ec 1 ec 5 ec 11 ec 14 Classic (T-lec 18 ec 21	vs. Tennessee or Villanova UNC Asheville Michigan at Georgia Tech (McCamish Pavilion) Elon Furman Mobile Arena) vs. UCLA	Chapel Hill Chapel Hill Atlanta, Ga. Chapel Hill Chapel Hill Chapel Hill Las Vegas, Nev.	1 p.m. championship 3:30 p.m. consolation 7 p.m. 9:15 p.m. 3 p.m. 8 p.m. 7 p.m.	ABC ESPN RSN ESPN ESPN ACCN ESPN2
ov. 23 n Challenge ec 1 ec 5 ec 11 ec 14 Classic (T-lec 18 ec 21	UNC Asheville Michigan at Georgia Tech (McCamish Pavilion) Elon Furman Mobile Arena) vs. UCLA	Chapel Hill Chapel Hill Atlanta, Ga. Chapel Hill Chapel Hill Las Vegas, Nev.	3:30 p.m. consolation 7 p.m. 9:15 p.m. 3 p.m. 8 p.m. 7 p.m.	ESPN RSN ESPN ESPN ACCN ESPN2
n Challenge ec 1 ec 5 ec 11 ec 14 Classic (T-lec 18	Michigan at Georgia Tech (McCamish Pavilion) Elon Furman Mobile Arena) vs. UCLA	Chapel Hill Atlanta, Ga. Chapel Hill Chapel Hill Las Vegas, Nev.	7 p.m. 9:15 p.m. 3 p.m. 8 p.m. 7 p.m.	ESPN ESPN ACCN ESPN2
n Challenge ec 1 ec 5 ec 11 ec 14 Classic (T-lec 18	Michigan at Georgia Tech (McCamish Pavilion) Elon Furman Mobile Arena) vs. UCLA	Chapel Hill Atlanta, Ga. Chapel Hill Chapel Hill Las Vegas, Nev.	9:15 p.m. 3 p.m. 8 p.m. 7 p.m.	ESPN ESPN ACCN ESPN2
ec 1 ec 5 ec 11 ec 14 Classic (T-lec 18 ec 21	Michigan at Georgia Tech (McCamish Pavilion) Elon Furman Mobile Arena) vs. UCLA	Atlanta, Ga. Chapel Hill Chapel Hill Las Vegas, Nev.	3 p.m. 8 p.m. 7 p.m.	ESPN ACCN ESPN2
ec 5 ec 11 ec 14 Classic (T-1) ec 18 ec 21	at Georgia Tech (McCamish Pavilion) Elon Furman Mobile Arena) vs. UCLA	Atlanta, Ga. Chapel Hill Chapel Hill Las Vegas, Nev.	3 p.m. 8 p.m. 7 p.m.	ESPN ACCN ESPN2
ec 11 ec 14 Classic (T-) ec 18	Elon Furman Mobile Arena) vs. UCLA	Chapel Hill Chapel Hill Las Vegas, Nev.	8 p.m. 7 p.m.	ACCN ESPN2
ec 14 Classic (T-) ec 18 ec 21	Furman Mobile Arena) vs. UCLA	Chapel Hill Las Vegas, Nev.	7 p.m.	ESPN2
Classic (T-lec 18	Mobile Arena) vs. UCLA	Chapel Hill Las Vegas, Nev.	7 p.m.	
ec 18 ec 21	vs. UCLA	3 ,	3 p.m.	
ec 18 ec 21	vs. UCLA	3 ,	3 p.m.	
	Appalachian State			CBS
	* · •	Chapel Hill	7 p.m.	ACCN
JU 6 J	Virginia Tech	Chapel Hill	7 p.m.	ESPN2
n 1	at Boston College (Conte Forum)	Chestnut Hill, Mass.	Noon	ACCN
n 5	at Notre Dame (Purcell Pavilion)	Notre Dame, Ind.	9 p.m.	ESPN2
n 8	Virginia	Chapel Hill	1 p.m.	ESPN
n 15	Georgia Tech	Chapel Hill	8 p.m.	ACCN
n 18	at Miami (Watsco Center)	Coral Gables, Fla.	7 p.m.	ACCN
n 22	at Wake Forest (LJVM Coliseum)	Winston-Salem, N.C.	8 p.m.	ACCN
n 26	Boston College	Chapel Hill		
n 29	NC State	Chapel Hill	2 p.m.	ACCN
n 31	at Louisville (KFC Yum! Center)	Louisville, Ky.	7 p.m.	ESPN
eb 5	Duke	Chapel Hill	6 p.m.	ESPN
eb 8	at Clemson (Littlejohn Coliseum)	Clemson, S.C.	9 p.m.	ESPN or ESPN2
b 12	Florida State	Chapel Hill	2 p.m.	ESPN or ESPN2
b 16	Pittsburgh	Chapel Hill	8 p.m.	ACCN
b 10 b 19	at Virginia Tech (Cassell Coliseum)	Blacksburg, Va.	4 p.m.	ESPN or ESPN2
eb 21	Louisville	Chapel Hill	7 p.m.	ESPN
b 26	at NC State (PNC Arena)	Raleigh, N.C.	2 or 4 p.m.	ESPN or ESPN2
eb 28			•	ESPN
ar 5	at Duke (Cameron Indoor Stadium)	Durham, N.C.	6 p.m.	ESPN
	noo Tournement (Peroleye Center)			
not Conform		Brooklyn, N.Y.		
ar 8	Second Round	<i>y</i> ,		
ar 8 ar 9		Brooklyn N V		
ar 8	Second Round Quarterfinals Semifinals	Brooklyn, N.Y. Brooklyn, N.Y.		
	5 Confere	28 Syracuse 5 at Duke (Cameron Indoor Stadium) Conference Tournament (Barclays Center) 8 First Round 9 Second Round	28 Syracuse Chapel Hill 5 at Duke (Cameron Indoor Stadium) Durham, N.C. Conference Tournament (Barclays Center) 8 First Round Brooklyn, N.Y. 9 Second Round Brooklyn, N.Y.	28 Syracuse Chapel Hill 7 p.m. 5 at Duke (Cameron Indoor Stadium) Durham, N.C. 6 p.m. Conference Tournament (Barclays Center) 8 First Round Brooklyn, N.Y. 9 Second Round Brooklyn, N.Y. 10 Quarterfinals Brooklyn, N.Y.

NCAA Tournament Sites

First Four: March 15-16, Dayton, Ohio

First & Second Rounds: March 17&19- Buffalo, N.Y.; Fort Worth, Texas; Indianapolis, Ind.; Portland, Ore.; March 18&20- Greenville, S.C.; Milwaukee,

Wis.; Pittsburgh, Pa.; San Diego, Calif.

Regionals: March 24&26- South: San Antonio, Texas; West: San Francisco, Calif.; March 25&27- East: Philadelphia, Pa.; Midwest: Chicago, III.

Final Four: April 2&4- New Orleans, La.

Home games at the Dean E. Smith Center

All times are Eastern

RSN (Regional Sports Networks) includes: Bally Sports South, Bally Sports Florida, Bally Sports Sun, Bally Sports Midwest, Bally Sports Indiana, MASN, NESN and YES Network



2021-22 ROSTERS

ALPH	ALPHABETICAL						
No.	Player	Yr.	Pos.	Ht.	Wt.	Hometown	Previous College/High School
5	Armando Bacot (C)	Jr.	F/C	6-10	240	Richmond, Va.	IMG Academy (Bradenton, Fla.)
1	Rechon "Leaky" Black	Sr.	G/F	6-8	200	Concord, N.C.	Cox Mill
4	RJ Davis (C)	So.	G	6-0	175	White Plains, N.Y.	Archbishop Stepinac
11	D'Marco Dunn	Fr.	G	6-4	185	Tucson, Ariz.	Westover (Fayetteville, N.C.)
34	Duwe Farris	Jr.	F	6-6	215	Charlotte, N.C	Myers Park
13	Dawson Garcia	So.	F	6-11	235	Prior Lake, Minn.	Marquette University/Prior Lake HS
0	Anthony Harris	R-So.	G	6-4	195	Woodbridge, Va.	Paul VI (Fairfax, Va.)
14	Donovan "Puff" Johnson	So.	G	6-8	205	Moon Township, Pa.	Hillcrest Prep (Phoenix, Ariz.)
15	Rob Landry	So.	G	6-4	185	Greensboro, N.C.	North Carolina School of Science & Math (Durham, N.C.)
25	Creighton Lebo (C)	So.	G	6-1	170	Greenville, N.C	Greenfield School (Wilson, N.C.)
2	Caleb Love	So.	G	6-4	195	St. Louis, Mo.	Christian Brothers College
45	Brady Manek	Gr.	F	6-9	230	Harrah, Okla.	University of Oklahoma/Harrah HS
35	Ryan McAdoo	R-Sr.	F	6-5	210	Boca Raton, Fla.	Saint Andrew's School
22	Justin McKoy	Jr.	F	6-8	220	Raleigh, N.C.	University of Virginia/Panther Creek HS (Cary, N.C.)
3	Dontrez Styles	Fr.	G/F	6-6	210	Kinston, N.C.	Kinston
24	Kerwin Walton	So.	G	6-5	210	Hopkins, Minn.	Hopkins (Minnetonka, Minn.)
30	Jackson Watkins	Jr.	G	6-1	180	Richmond, Va.	Collegiate School

Head Coach: Hubert Davis (10th year at UNC, 1st year as head coach); Assistant Coaches: Brad Frederick (9th year at UNC, 5th year as assistant coach); Jeff Lebo (1st year at UNC); Sean May (7th year at UNC, 1st year as assistant coach); Director of Operations: Eric Hoots (18th year); Director of Team and Player Development: Jackie Manuel (2nd year with UNC men's basketball); Director of Recruiting: Pat Sullivan (5th season at UNC); Director of Strength and Conditioning: Jonas Sahratian (18th year); Athletics Trainer: Doug Halverson (9th year); Graduate Managers: Brandon Robinson, Kiersten Steinbacher

NUM	NUMERICAL							
No.	Player	Yr.	Pos.	Ht.	Wt.	Hometown	Previous College/High School	
0	Anthony Harris	R-So	G	6-4	195	Woodbridge, Va.	Paul VI (Fairfax, Va.)	
1	Rechon "Leaky" Black	Sr.	G/F	6-8	200	Concord, N.C.	Cox Mill	
2	Caleb Love (C)	So.	G	6-4	195	St. Louis, Mo.	Christian Brothers College	
3	Dontrez Styles	Fr.	G/F	6-6	210	Kinston, N.C.	Kinston	
4	RJ Davis (C)	So.	G	6-0	175	White Plains, N.Y.	Archbishop Stepinac	
5	Armando Bacot (C)	Jr.	F/C	6-10	240	Richmond, Va.	IMG Academy (Bradenton, Fla.)	
11	D'Marco Dunn	Fr.	G	6-4	185	Tucson, Ariz.	Westover (Fayetteville, N.C.)	
13	Dawson Garcia	So.	F	6-11	235	Prior Lake, Minn.	Marquette University/Prior Lake HS	
14	Donovan "Puff" Johnson	So.	G	6-8	205	Moon Township, Pa.	Hillcrest Prep (Phoenix, Ariz.)	
15	Rob Landry	So.	G	6-4	185	Greensboro, N.C.	North Carolina School of Science & Math (Durham, N.C.)	
22	Justin McKoy	Jr.	F	6-8	220	Raleigh, N.C.	University of Virginia/Panther Creek HS (Cary, N.C.)	
24	Kerwin Walton	So.	G	6-5	210	Hopkins, Minn.	Hopkins (Minnetonka, Minn.)	
25	Creighton Lebo	So.	G	6-1	170	Greenville, N.C	Greenfield School (Wilson, N.C.)	
30	Jackson Watkins	Jr.	G	6-1	180	Richmond, Va.	Collegiate School	
34	Duwe Farris	Jr.	F	6-6	215	Charlotte, N.C.	Myers Park	
35	Ryan McAdoo	R-Sr.	F	6-5	210	Boca Raton, Fla.	Saint Andrew's School	
45	Brady Manek	Gr.	F	6-9	230	Harrah, Okla.	University of Oklahoma/Harrah HS	

(C) denotes team captains

PRONUNCIATIONS
Players
Rechon "Leaky" Black (RAY-shon LEE-key)
Leaky is acceptable first reference (his middle name is Malik)
Armando Bacot (are-MAHN-doe BAY-cot)
Duwe Farris (Dewey FAIR-us)
Donovan "Puff" Johnson
Puff is acceptable first reference
Caleb Love (KAY-lib)
Creighton Lebo (KRAY-ton LEE-boe)
Brady Manek (MAN-ick)
Ryan McAdoo (MACK-uh-dew)
Dontrez Styles (DON-trezz)
Staff
Jeff Lebo (LEE-boe)
Jackie Manuel (MAN-you-ull)
Jonas Sahratian (JOE-nus suh-RAY-shun)
Hometowns
Leaky Black- Concord, N.C. (KON-kord)

SOCIAL MEDIA	TWITTER	INSTAGRAM
Armando Bacot	@iget_buckets35	armando
Leaky Black	@rechonblack	leakzaddy
RJ Davis	@ariidavis_	ariidavis_
D'Marco Dunn	@dmarcodunn	dmarcodunn
Duwe Farris		duwefarris
Dawson Garcia	@Dawson23lee	dawson2shifty
Anthony Harris	@manzant3	ant_harris0
Puff Johnson		puffjohnson5
Creighton Lebo	@lebocreighton	creighton_lebo
Caleb Love	@caleb2love	caleb
Brady Manek	@BradyManek	brady_manek
Ryan McAdoo	@mcadooryan	ryan_mcadoo35
Justin McKoy	@justinmckoy	justinmckoy4
Dontrez Styles	@D_styles4	d_styles13
Kerwin Walton	@doctork24_	doctor.k.24



0 – ANTHONY HARRIS 6-4, 195, Red-Shirt Sophomore Guard, Woodbridge, Va.



senior on 12/1/18.

Played in 21 games as a Tar Heel, including 16 as a red-shirt freshman in 2020-21 • Scored in double figures twice (14 vs. UCLA in 2019-20 and 10 vs. NC State in 2020-21).

2020-21: Averaged 3.2 points in 10.9 minutes per game • Had 20 assists and 11 turnovers • Was 9 for 18 from the floor in the four postseason games • Top scoring games were 10 against NC State, eight vs. Notre Dame in Greensboro, six vs. Louisville and six vs. Wisconsin • Had three assists four times • Had the second-highest assists per 40 minutes on the team (4.6) behind only starting point guard Caleb Love • Averaged 5.0 points and

1.7 assists in the ACC Tournament.

Matched his career high with three assists in ACC quarterfinal win over Virginia Tech • Tied his career high with two three-pointers and scored eight points in ACC second round win over Notre Dame • Tied his career best with three assists in the home win over Duke • Scored six points and had three assists vs. Louisville, returning to action after missing the Northeastern game due to a concussion he suffered at Virginia • Two steals in a season-high 15 minutes in the win at Duke • Season-high 10 points in 10 minutes in the win over NC State • Returned to action on 1/16, when he played eight and a half minutes in the second half at Florida State • Made an immediate impact with five points, excellent defense (won the defensive player of the game award) and a team-high-tying three assists • Led UNC with a plus-10 (no other Tar Heel was better than plus-2 for the game) • Missed the first 12 games (and 32 straight overall) after he injured his right ACL on 12/30/19 (one year and 10 days past surgery).

suffered in high school, then played in five straight games from December 8 (at Virginia) through December 30 (Yale) • Suffered a torn right ACL against Yale on 12/30/19 • Had surgery on 1/6/20 • Was plus-41 and averaged 9.3 points against Gonzaga, UCLA and Yale • Had six points in 13 minutes and was a team-high plus 10 against Yale before being injured • Season-high 14 points, all in the second half, in UNC's win over UCLA • Scored eight straight Tar Heel points in a 10-2 run that extended UNC's lead from four to 12 • Was plus 15 against the Bruins • Also won his first defensive player of the game award • Eight points in 14 minutes at Gonzaga • Saw his first action on 12/8/19 at Virginia, scoring four points in six minutes • First game action since injuring his left knee as a high school

2019-20: Did not play in the first eight games due to a left knee injury he

Prep: Played at Paul VI Catholic High School in Fairfax, Va., for Coach Glenn Farello • Missed most of his senior season due to a knee injury • Averaged 12.9 points his junior year • Played for Team Takeover in the EYBL with Armando Bacot • Averaged 8.2 points per game, shooting 43 percent from three-point range • Won of the 2018 EYBL Peach Jam Classic • Won the WCAC regular season championship with Paul VI Catholic his junior year.

Personal: Born Anthony Jy'el Harris on July 6, 2000, in Washington, D.C. • Is the son of Anthony and Meecsha Harris • Majoring in exercise and sports science/sports administration.

2020-21	FG	3FG	FT	REB	PF	PTS	Α	TO	В	S	MP
first 12 games				o - right k					_		
at Florida State	2-2	1-1	0-0	0-0-0	1	5	3	0	0	0	8
Wake Forest	0-1	0-0	0-0	1-0-1	0	0	1	0	0	0	6
NC State	4-5	1-2	1-2	1-1-2	3	10	0	1	1	0	11
at Pittsburgh	1-2	0-1	0-0	0-0-0	0	2	1	0	0	0	7
at Clemson	0-3	0-3	0-0	0-2-2	3	0	1	1	0	0	14
at Duke	0-2	0-0	0-0	2-0-2	2	0	1	1	0	2	15
at Virginia	0-1	0-1	1-2	0-0-0	2	1	0	1	0	1	11
Northeastern			DNF	- concu	ssior	1					
Louisville	2-3	0-0	2-2	0-0-0	1	6	3	0	0	1	11
Marquette	0-1	0-0	2-2	0-1-1	1	2	2	1	0	0	10
Florida State	1-2	0-1	0-0	0-0-0	1	2	0	0	0	1	11
at Syracuse	0-3	0-2	1-2	0-1-1	0	1	0	0	0	0	9
Duke	0-0	0-0	1-2	1-2-3	0	1	3	4	0	0	11
vs. Notre Dame (ACC)	3-4	2-2	0-0	0-1-1	1	8	0	1	0	1	13
vs. Virginia Tech	1-3	0-1	1-2	0-0-0	3	3	3	1	0	2	10
vs. Florida State	2-6	0-1	0-2	1-2-3	1	4	2	0	0	0	14_
vs. Wisconsin (NCAA)	3-5	0-1	0-1	0-0-0	1	6	0	0	0	0	12
2019-20											
Opponent	FG	3FG		REB	-		Α	T0	В	S	MP
first eight games	2.2	0.0		ONP – lef							
at Virginia Wofford	2-2 1-4	0-0 0-1	0-0	0-0-0 1-2-3				0	0	2	<u>6</u> 11
	2-4	1-2		0-0-0				0	0	1	14
at Gonzaga vs. UCLA	5-7	2-3		1-0-1				0	0	0	17
Yale	2-5	0-1	2-2	1-0-1	1			2	0	1	13
next 20 games	2-5	0-1		ONP – rig			1		U	1	13
HEAL 20 gailles				JINI – IIB	III KI	ice					



							HARRIS	S'S STATS											
Year	GP-GS	Min.	Ave.	FGM-A	Pct.	3FGM-A	Pct.	FTM-A	Pct.	Off	Def	Reb	Ave.	Α	T0	В	S	Pts	Ave.
2019-20	5-0	61	12.2	12-22	.545	3-7	.429	7-8	.875	3	2	5	1.0	3	2	0	4	34	6.8
2020-21	16-0	174	10.9	19-43	.442	4-16	.250	9-17	.529	6	10	16	1.0	20	11	0	9	51	3.2
Totals	21-0	235	11.2	31-65	.477	7-23	.304	16-25	.640	9	12	21	1.0	23	13	0	13	85	4.0



1 – RECHON "LEAKY" BLACK 6-8. 200. Senior. Guard/Forward. Concord. N.C.



Career: Made 59 starts in 84 games • Averages 5.1 points, 4.2 rebounds and 2.1 assists • Assist-error ratio of 1.7 to 1 (180 assists/108 turnovers) • Career highs include 16 points at Miami on 1/5/21, 10 rebounds three times and nine assists vs. Duke on 2/8/20 • Scored in double figures eight times • Made 90 steals (27 games with two or more).

2020-21: Averaged 5.6 points, 4.9 rebounds and 2.4 assists • Second on the team in plus/minus at plus 116 • Second in the ACC in assist/turnover ratio in league games (2.8 on 53 assists/19 turnovers) • Led UNC in assist-error ratio in all games at 1.9 • Had 51 assists and 21 turnovers in UNC's

18 wins (19/16 in the 11 losses) • Led UNC and was eighth in the ACC with 53 assists in league play (3.3 per game) • Season-high eight assists vs. Wake Forest and seven in the win over Syracuse • Won two defensive player of the game awards (UNLV and NCCU) • Scored in double figures four times (16 at Miami, 12 at Duke, 10 vs. Stanford and 10 at Georgia Tech) • Grabbed 10 rebounds against UNLV and Texas and nine at lowa and Miami • Led UNC in steals with 36 • Made at least one steal in 24 games and had multiple steals 10 times • UNC went 6-3 when he scored eight points or more, 5-1 when he hit a 3FG and 5-1 when he made at least 50 percent of his shots from the floor.

Scored all eight of his points in the second half in the ACC quarterfinal win over Virginia Tech (the most he scored in a game since he had 12 at Duke on 2/6), made two three-pointers (was 1 for 19 from three since he made 4 for 4 at Miami on 1/5) and tied for the team lead with three assists • Three-pointer with 1:30 to play came after VT cut UNC's lead from 10 to five points • Made the defensive play of the game in the home win over <u>Duke</u> when he blocked Jordan Goldwire's shot from behind to prevent a breakaway layup • Led UNC with a plus 14 and had seven rebounds, four assists and two steals in the win over Florida State • Seven rebounds, four assists and was plus 19 against Louisville • Played one of his best games as a Tar Heel in the win at Duke - 12 points on 4 of 4 FGs, four assists, two steals, timely baskets, exceptional defense and made 3 of 4 free throws in the final 15 seconds to clinch the win • Was plus 16, second-best on the team • Picked up three fouls in the first half, but was plus 9 in just under six minutes as UNC built an early lead • Tied his season high with three steals at Pittsburgh • Fine all-around game against Wake Forest - eight points, six rebounds, eight assists and two steals • His assist-turnover of 8/1 was a career best and the best by a Tar Heel all season • Seven assists, including a key one on a drive-and-dish with 1:22 to play that led to a three-point lead, and played exceptional defense in the win over Syracuse • Played all but 90 seconds in the second half and helped hold Buddy Boeheim scoreless in the period • Career highs in points (16), field goals (six) and three-pointers (four) in the 67-65 win at Miami • Had made three 3FGs in the first 10 games, then went 4 for 4 vs. the Hurricanes • Three-pointer with 1:42 to play gave UNC a 63-61 lead • Banked in the go-ahead and game-winning shot with 9.1 seconds to play in the 66-65 win over Notre Dame • Tied his career high with five field goals at Georgia Tech • Season-best 5 for 7 (.714) from the floor in Atlanta • Nine points, nine rebounds, two assists and two steals at lowa • Tied his previous career high of 10 rebounds against both UNLV and Texas • Had eight points, 10 boards and two assists vs. the Longhorns made two free throws with 25 seconds to play to tie the game at 67 • Driving layup with 1:02 to play gave UNC a 66-63 lead in the win over Stanford • Tied his career high with 10 rebounds (four offensive) and sparked UNC's defensive effort in win over UNLV • Won his first defensive player of the game the season and the third of his career for his efforts, primarily for defending Bryce Hamilton, in the win over UNLV • Held Vegas's leading scorer without a point for nearly 14 minutes mid-game as UNC went from trailing by three to leading by 19.



2019-20: Averaged 6.5 points, 5.0 rebounds and 2.6 assists • Started 31 games – 25 at small forward and six (Clemson through Boston College) at the point • Led the team with 40 steals and was second in assists with 83 • Scored in double figures four times with a career-high 14 points against Syracuse in the ACC Tournament, three 3FGs at Virginia Tech, 10 rebounds at Notre Dame and nine assists at home vs. Duke • Played 30 or more minutes 15 times and 40-plus twice.

2018-19: Averaged 2.5 points, 2.1 rebounds and 1.2 assists in 10.3 minutes per game • Made 23 of 49 shots from the floor (.469), including 5 for 12 from three-point range (.417) • Sprained his left ankle in the Georgia Tech game on 1/29 and did not play in the next 13 games • Played valuable minutes and was on the floor for his defense in the latter stages of the win at NC State • Five rebounds and four assists at Pitt • Five points, two assists, two steals and was Carolina's defensive player of the game vs. Harvard • Had five points, two assists and no turnovers in a season-high 18 minutes against UCLA • Was 4 for 4 from the floor against Stanford • Tied for the team lead with five assists and added eight points, six rebounds and no turnovers in 15 minutes at Elon.

Prep: Played for coach Jody Barbee at Cox Mill High School in Concord as a senior • Played his first two seasons at Concord High School and his junior year at Montverde Academy • Averaged 13.4 points, 5.7 rebounds, 3.2 assists and 3.2 steals and was the team's defensive MVP in leading Cox Mill to the 2018 3-A state championship.

Personal: Born Rechon Malik Black on June 14, 1999, in Concord • Son of Chon and Carla Black • Given the nickname "Leaky" by his grandmother, due to his middle name, Malik • Majoring in exercise and sport science/sports administration.

							BLACK	'S STATS											
Year	GP-GS	Min.	Ave.	FGM-A	Pct.	3FGM-A	Pct.	FTM-A	Pct.	Off	Def	Reb	Ave.	Α	T0	В	S	Pts	Ave.
2018-19	23-0	239	10.4	23-49	.417	5-12	.417	6-7	.857	10	39	49	2.1	27	15	4	14	57	2.5
2019-20	32-31	954	29.8	80-223	.359	16-63	.254	32-46	.696	45	116	161	5.0	83	56	25	40	208	6.5
2020-21	29-28	796	27.4	58-158	.367	10-45	.222	36-52	.692	39	104	143	4.9	70	37	10	36	162	5.6
Totals	84-59	1989	23.7	161-430	.374	31-120	.258	74-105	.705	94	259	353	4.2	180	108	39	90	427	5.1

2020-21	FG	3FG	FT	REB	PF	PTS	Α	TO	В	S	MP
Coll. of Charleston•	2-8	0-2	0-0	1-1-2	1	4	1	1	1	1	29
vs. UNLV•	1-9	1-3		4-6-10	1	5	2	0	1	2	24
vs. Stanford•	3-5	0-0	4-6	1-6-7	1	10	1	4	0	1	34
vs. Texas•	3-7	0-0		2-8-10	2	8	2	1	0	1	35
at Iowa•	4-10	1-1	0-0	1-8-9	2	9	2	1	0	2	28
NC Central•	1-3	0-2	1-2	1-6-7	2	3	1	2	1	1	23
vs. Kentucky•	1-7	0-3	4-6	1-5-6	3	6	0	0	0	1	32
at NC State•	2-5	0-0	2-2	0-3-3	4	6	4	2	0	3	29
at Georgia Tech	5-7	0-2	0-0	1-2-3	2	10	2	3	1	1	29
Notre Dame●	3-7	1-2	1-1	3-1-4	2	8	3	0	0	0	31
at Miami•	6-9	4-4	0-2	2-7-9	3	16	3	2	1	2	34
Syracuse•	1-7	0-4	3-4	2-2-4	1	5	7	1	3	1	33
at Florida State•	0-3	0-1	0-0	2-2-4	4	0	3	2	0	2	20
Wake Forest•	3-5	0-1	2-2	2-4-6	2	8	8	1	0	2	30
NC State•	2-3	0-0	0-0	0-5-5	1	4	2	0	0	1	34
at Pittsburgh•	2-5	0-1	1-2	3-3-6	0	5	2	1	0	3	31
at Clemson•	1-1	0-0	1-2	0-3-3	2	3	1	2	0	0	21
at Duke•	4-4	1-1	3-4	1-2-3	4	12	4	1	0	1	24
at Virginia•	0-4	0-3	0-0	1-2-3	2	0	1	0	0	0	19
Northeastern•	1-2	0-1	0-0	0-2-2	0	2	3	0	0	1	24
Louisville•	0-3	0-2	0-0	0-7-7	1	0	4	1	0	1	22
Marquette•	1-4	0-1	1-1	1-2-3	1	3	0	3	0	2	25
Florida State•	1-5	0-1	4-6	3-4-7	0	6	4	1	0	2	28
at Syracuse•	2-6	0-1	2-3	3-1-4	3	6	3	0	0	2	27
Duke•	0-2	0-1	2-2	0-4-4	1	2	2	2	1	1	27
vs. Notre Dame (ACC)	2-7	0-1	0-0	1-1-2	3	4	1	3	0	0	28
vs. Virginia Tech•	3-7	2-4	0-0	0-3-3	1	8	3	1	0	1	30
vs. Florida State•	3-9	0-2	1-2	3-1-4	2	7	1	1	1	1	24
vs. Wisconsin (NCAA)	1-4	0-1	0-0	0-3-3	3	2	0	1	0	0	22
2019-20	FG	3FG	FT	REB	P	F PTS		T0	В	S	MP
Notre Dame*	2-7	0-0		1-6-7		3 5		1	0	0	33
at UNCW*	2-5	0-0	4-6	1-6-7		1 8		0	0	1	32
Gardner-Webb*	1-6	0-1	0-0			2 2	6	2	0	2	34
Elon*	2-6	2-4	1-2	2-2-4		2 7	1	1	2	0	28
vs. Alabama*	4-9	1-1	0-0			2 9		2	1	2	34
vs. Michigan*	1-2	0-0	0-0			1 2	0	1	0	0	21
vs. Oregon*	0-1 2-9	0-1	0-0			0 0 0 5	2	2	0	0	<u>9</u> 25
Ohio State* at Virginia*	2-9	1-3 0-1	0-0 2-2	1-2-3 1-3-4		0 5 1 6		2	1	2	22
Wofford	2-4	0-1	2-2	DNP - spr							
at Gonzaga*	3-9	0-2	0-0			2 6		2	1	2	21
vs. UCLA*	2-5	0-1	0-0			4 4		4	0	3	22
Yale*	2-9	1-3	0-0			3 5		0	1	0	29
Georgia Tech*	4-7	0-0	0-0			2 8		0	1	1	28
Pittsburgh*	3-9	1-5	2-2	1-4-5	,	4 9		3	2	2	33
Clemson*	2-8	1-4	0-1	1-5-6	;	2 5	5	3	1	0	41
at Pittsburgh*	2-5	1-2	0-2	0-4-4		2 5	2	0	1	4	34
at Virginia Tech*	3-10	3-6	3-4	2-6-8		1 12	2	4	1	0	47
Miami*	1-7	1-3	0-0	0-5-5		2 3	6	2	0	3	26
at NC State*	5-9	1-3	0-0			4 11	2	2	1	0	29
Boston College*	2-5	0-0	0-0			2 4		2	1	2	29
at Florida State*	4-10	0-1	2-2	1-4-5		3 10	3	1_	1	2	34
Duke*	3-7	0-3				5 8		4	0	2	32
at Wake Forest*	1-5	0-2				3 4		1	1	3	29
Virginia*	2-4	0-1	2-4			0 6		1	2	3	33
at Notre Dame*	2-6	1-2				1 9		2	1	2	34
at Louisville* NC State*	2-7 4-9	0-2		1-3-4 2-2-4		1 4 2 8		2	0	1	34
at Syracuse*	4-9	0-1 0-3	0-1 0-0			<u> </u>		3	1	1	31 36
Wake Forest	3-10	0-0				4 0 3 9		1	2	1	32
at Duke*	3-10	1-5				3 7		2	1	0	31
vs. VA Tech* (ACC)	2-4	0-1				3 5		0	0	0	26
vs. Syracuse*	5-10	1-2				3 14		3	0	0	24

2018-19	FG	3FG	FT	REB	PF	PTS	Α	T0	В	S	MP
at Wofford	0-1	0-0	0-0	0-1-1	0	0	0	0	0	0	8
at Elon	2-5	0-1	4-5	1-5-6	3	8	5	0	0	1	15
Stanford	4-4	0-0	0-0	1-1-2	0	8	1	1	0	2	15
Tennessee Tech	2-3	1-1	2-2	0-3-3	2	7	1	1	0	1	16
Saint Francis	0-1	0-1	0-0	1-5-6	3	0	1	4	1	0	14
vs. Texas	1-2	0-0	0-0	2-1-3	3	2	0	1	0	0	14
vs. UCLA	2-3	1-1	0-0	0-1-1	3	5	2	0	1	0	18
at Michigan	1-3	1-1	0-0	2-0-2	1	3	0	1	0	0	8
UNCW	2-3	0-1	0-0	0-2-2	1	4	3	0	0	2	14
Gonzaga	1-1	0-0	0-0	0-1-1	0	2	0	0	0	1	3
vs. Kentucky	0-2	0-1	0-0	0-2-2	0	0	1	0	0	0	10
Davidson	0-0	0-0	0-0	0-2-2	0	0	0	0	0	0	10
Harvard	2-2	1-1	0-0	0-1-1	2	5	2	0	0	2	12
at Pitt	1-5	0-0	0-0	2-3-5	1	2	4	2	1	0	16
at NC State	2-2	0-0	0-0	0-0-0	3	4	0	2	1	1	10
Louisville	1-3	0-0	0-0	0-2-2	1	2	2	0	0	1	14
Notre Dame	0-3	0-0	0-0	0-0-0	0	0	0	0	0	1	7
at Miami	0-1	0-0	0-0	0-2-2	1	0	0	1	0	0	7
Virginia Tech	1-2	1-2	0-0	0-0-0	0	3	2	0	0	1	7
at Georgia Tech	1-2	0-1	0-0	0-0-0	0	2	1	0	0	1	7
next 13 games			DI	NP – spra	ined	left a	nkle	:			
vs. Iona (NCAA)	0-0	0-0	0-0	1-2-3	1	0	0	1	0	0	5
vs. Washington	0-0	0-0	0-0	0-2-2	0	0	1	1	0	0	4
vs. Auburn	0-1	0-1	0-0	0-3-3	2	0	1	0	0	0	9



2 – CALEB LOVE 6-4, 195, Sophomore, Guard, St. Louis, Mo.



Team captain with Armando Bacot and RJ Davis
• Preseason candidate for the Bob Cousy Award
as the nation's top point guard • Second-team
preseason All-ACC selection by the ACC media
• Third-team pre-season All-ACC by Athlon and
Lindy's.

2020-21: ACC All-Freshman team • Led UNC in assists (104) and was second in scoring (10.5 per game), steals (34) and three-pointers (34) • Two-time ACC Freshman of the Week (for his play against Wake Forest/NC State and at Duke) • One of three players to win Freshman of the Week multiple times and the only player to do twice during

conference play • Led UNC in scoring five times (UNC went 4-1 in those games) • Averaged 11.8 ppg in UNC's 18 wins • Scored in double figures 16 times with a high of 25 at Duke • Scored in double figures in six of the last seven games • Season-high four three-pointers at Duke • Made 13 threes in the last six games • Had more assists than turnovers in 14 games • Season-high nine assists vs. Northeastern and an ACC-best seven in both games against Duke • Was ninth in the ACC in assists in league play • Led the team in field goal and three-point attempts • Took 90 more field goal attempts than any other Tar Heel • Made at least 50 percent of his field goal attempts four times (Wake Forest, Duke twice and Louisville) • Second on the team in free throw percentage (.808) • Shot 82.1 percent from the FT line in the 18 wins.

One of four UNC freshmen to score in double figures (15), made three 3FGs and had an A/TO ratio of 6/1 in the ACC Tourney win over Notre Dame • Scored 18 points, had seven assists and led a Tar Heel offense that shot 55.4 percent from the floor and totaled 91 points in the 91-73 win over <u>Duke</u> • Became first Tar Heel to score at least 18 points and have seven assists in two games against Duke in the same season • Hit two threes in the first half as UNC raced out to a 22-point lead, then scored 10 of his 18 in the second half • Had three second-half steals, made 6 of 6 FTs and scored eight of his 12 points in the second half in the win over Florida State • Season-high nine assists vs. Northeastern (most by a Tar Heel all season) • Game and season highs in points (25), field goals (9), assists (7) and three-pointers (4) at Duke - first Tar Heel ever to score 25 and have seven assists at Duke (and the third Tar Heel with Charlie Scott and Phil Ford to do that vs. Duke in any game) • Was 5 for 8 FG, including 3 for 4 from three, and scored 15 points with six assists in the second half at Duke • Scored 10 of UNC's final 22 points (and had two assists), including a driving layup with 3:46 to play that broke a 79-all tie and a threepointer with 1:54 left that extended UNC's lead to seven • Made both free throws with 0:58 remaining to give UNC an 87-83 lead • Won his first defensive player of the game award at Clemson • Five assists in the win at Pittsburgh, leading a UNC offense that shot 60.7 percent in the second half and 52.5 for the game • Three-pointer with 2:59 to play halted a 15-4 Panther run that cut UNC's lead from 16 to five and proved to be the final field goal of the game • Scored eight points and had four assists in the first half as UNC built a 10-point lead in its win over NC State • Scored 20 points against Wake Forest • Made 7 for 12 from the floor (first time better than 50 percent), including 2 for 3 from three • Committed two turnovers in the first five minutes vs. the Deacons, then did not commit another until there were 28 seconds to play • Three-pointer from the left wing with 1:42 to play cut Miami's lead to one in UNC's 67-65 win • Three-pointer with 7:16 to play came just after Notre Dame built a seven-point lead, the Irish's largest of the second half, and started a 9-0 Tar Heel run • Six assists in the win over Kentucky • Scored 12 of his team-high 16 points in the second half vs. <u>Stanford</u> • Blocked three shots against <u>UNLV</u> • Became the eighth freshman to start at the point in Roy Williams' 18 seasons at UNC • Led UNC with 17 points vs. Charleston • Went 8 for 8 from the free throw line, the best performance ever by a Tar Heel in his first game (Danny Green went 6 for 6 as a freshman in the 2005-06 opener vs. Gardner-

0000 01		050	FT	DED	D.F.	DTO		то.	_	_	MD
2020-21	FG	3FG	FT	REB	PF	PTS	Α	TO	В	S	MP
Coll. of Charleston•	4-11	1-4	8-8	0-1-1	3	17	4	1	0	2	26
vs. UNLV•	2-9	0-5	2-4	0-3-3	1	6	4	3	3	1	28
vs. Stanford•	6-18	2-6	2-2	1-2-3	3	16	2	5	1	0	36
vs. Texas•	2-13	0-4	1-2	0-1-1	2	5	0	4	0	0	30
at Iowa•	4-13	1-4	2-3	2-2-4	1	11	6	4	0	1	31_
NC Central•	4-9	0-2	4-5	0-3-3	3	12	4	6	1	3	32
vs. Kentucky•	4-14	0-5	3-3	0-0-0	3	11	6	2	0	0	30
at NC State•	3-14	0-4	5-5	1-3-4	1	11	4	2	0	1	28_
at Georgia Tech	3-10	2-5	0-0	0-2-2	2	8	4	4	0	1	25
Notre Dame●	2-7	1-3	0-0	0-0-0	1	5	0	2	0	0	15
at Miami	1-9	1-3	0-0	0-4-4	3	3	4	4	0	1	28
Syracuse•	2-10	1-5	2-2	0-2-2	2	7	1	2	0	0	20
at Florida State•	4-10	3-6	0-0	1-1-2	1	11	0	4	0	2	21
Wake Forest●	7-12	2-3	4-7	1-3-4	3	20	3	3	2	2	32
NC State●	6-15	0-2	3-4	0-2-2	1	15	5	5	1	1	29
at Pittsburgh•	3-10	1-5	1-4	1-1-2	5	8	5	1	0	1	26
at Clemson●	2-10	1-6	4-4	0-7-7	1	9	1	4	0	1	30
at Duke•	9-16	4-5	3-3	0-2-2	1	25	7	5	0	1	31
at Virginia•	2-9	0-3	0-0	1-4-5	2	4	3	1	0	1	25
Northeastern•	2-8	0-4	2-2	0-0-0	2	6	9	2	0	3	31
Louisville•	4-8	1-4	0-0	0-2-2	1	9	3	4	1	2	27
Marquette•	0-6	0-2	1-2	0-0-0	2	1	7	3	0	1	30
Florida State•	3-13	0-4	6-6	1-1-2	3	12	2	6	1	3	31
at Syracuse•	3-10	2-5	2-4	1-7-8	1	10	3	3	0	2	29
Duke	6-12	2-6	4-4	0-3-3	4	18	7	4	0	0	30
vs. Notre Dame (ACC)	6-14	3-6	0-0	0-4-4	2	15	6	1	0	2	25
vs. Virginia Tech•	2-12	1-7	2-2	0-2-2	0	7	0	2	0	0	26
vs. Florida State•	4-14	3-5	2-2	1-1-2	5	13	1	4	0	2	26
vs. Wisconsin (NCAA)	4-13	2-5	0-0	0-1-1	2	10	3	0	0	0	28

Webb) • Became the seventh UNC freshman point guard to play 25 or more minutes in his first game (with Phil Ford, Kenny Smith, Ed Cota, Raymond Felton, Marcus Paige and Cole Anthony).

Prep: The 2020 Gatorade High School Player of the Year in Missouri • Also the Mr. Show-Me Basketball and Class 5 Player of the Year by the Missouri Basketball Coaches Association • Selected to play in the 2020 McDonald's All-American Game, Jordan Brand Classic, Iverson Classic and Nike Hoop Summit • First-team all-state and two-time conference player of the year • St. Louis Post-Dispatch's Metro Player of the Year • Played for Coach Justin Tatum (the father of Boston Celtic Jayson Tatum) at Christian Brothers College High School in St. Louis • Led the school to the 2020 state semifinals before the season was cut short due to the pandemic • As a senior, averaged 26.3 points, 6.5 rebounds and 3.1 assists • Scored a career-best 42 points as a senior against East St. Louis High School, the defending Illinois 3A state champions • That was one of three 40-point games • As a junior, led Christian Brothers to the state finals while averaging 19.4 points • Second player from Christian Brothers to earn McDonald's All-America honors (first since Larry Hughes, who played at Saint Louis University, in 1997) • Joined Hughes as the only players in school history to surpass 2,000 career points • Helped Christian Brothers win four district and two conference titles • Took part in minicamps for the 2019 USA Basketball Men's Junior National Team.

Personal: Born Caleb Khristopher Love on Sept. 27, 2001, in St. Louis, Mo. • Son of Dennis Love and Alecia Thompson • His dad played college football • Honors student • Also played football, bowls and plays mini-golf.

							LOVE'S	STATS											
Year	GP-GS	Min.	Ave.	FGM-A	Pct.	3FGM-A	Pct.	FTM-A	Pct.	Off	Def	Reb	Ave.	Α	T0	В	S	Pts	Ave.
2020-21	29-26	806	27.8	104-329	.316	34-128	.266	63-78	.808	11	64	75	2.6	104	91	10	34	305	10.5



3 - DONTREZ STYLES 6-6, 210, Freshman, Guard/Forward, Kinston, N.C.



Prep: Played for Coach Perry Tyndall at Kinston High School, where he started for four seasons ● Missed three weeks of action in his senior season after suffering a fall during the first game ● Averaged 30.3 points and 10.3 rebounds in his last three regular-season games (32 points against Ayden-Grifton, 30 against Greene Central and 29 vs. North Lenoir) ● As a junior, he averaged 19.7 points and 11 rebounds in leading Kinston to a 26-4 record ● Kinston went 83-20 in his career ● A four-time honor roll student and ranked top-15 academically in his class ● The 2019-20 and 2020-21 Eastern Conference Player of the Year ● Also a four-time all-conference selection, two-time

all-state (first team in 2021, second team in 2020) and all-district honoree • All-tournament pick at the 2019-20 John Wall Holiday Invitational.

Personal: Born June 26, 2002, in Lenoir, N.C. • Son of Donald Swinson and Sharon Styles.





4 – RJ DAVIS 6-0, 175, Sophomore, Guard, White Plains, N.Y.



Team captain with Armando Bacot and Caleb

2020-21: Academic All-ACC team honoree • Fifth on the team in scoring at 8.4 points per game • Averaged 10.3 ppg over the last eight games • Scored in double figures 14 times with a high of 19 vs. Virginia Tech in the ACC quarterfinals • Led UNC in scoring three times (UNLV, at Florida State, Virginia Tech) • Third on the team in three-pointers with 32 • Made multiple 3FGs 10 times with a high of four vs. Virginia Tech • Seasonhigh eight assists at lowa • Led the team in free throw percentage among those with 50 or more

attempts (.821) • Converted a team-high 84.4 percent from the FT line in the 18 wins • Made 36 of his last 41 from the free throw line (.878) • Was 11th in the ACC in free throw percentage in league play • Won Carolina's defensive player of the game award against Wake Forest, at Pittsburgh, at Syracuse and vs. Virginia Tech,

Made all three free throws to give Carolina a 64-62 lead over Florida State with 3:15 to play in the ACC Tournament semifinal • Led UNC in scoring with a season-high 19 points, 14 of which came in the second half, and was the defensive player of the game in the ACC quarterfinal win over <u>Virginia Tech</u> • Made three of his four 3FGs in the second half • Scored six straight points to give UNC a 56-49 lead with 9:46 to play, then hit threes with 4:12 and 1:08 to play to push the lead into double digits • Seasonhigh three steals and scored 14 vs. Notre Dame in ACC Tourney second round, his highest scoring output since 1/16 at Florida State • Made two threes for the third game in a row and scored 12 points in the win over Florida State • Made two threes, had three assists and was plus 24 against Louisville - the two threes were his first in five games and marked his first game with multiple threes since 1/16 at Florida State • Had three assists and was plus 20 vs. Northeastern • Scored all 10 of his points in the second half in the win over NC State, including eight straight points for the Tar Heels in a span of 2:13 that gave UNC its biggest lead of the game at 59-45 • Scored in double figures for the third game in a row with 13 and won his first defensive player of the game award vs. Wake Forest ● Had a steal and behind-the-back pass that led to a Bacot dunk and 10-point lead late in the game • ACC Freshman of the Week for January 11-17 for his play against Syracuse and Florida State • Tied his then-season high with 16 points at Florida State • Season-best 6 for 9 from the floor (2) of 3 3FGs) and three assists/one turnover vs. the Seminoles • Scored 12 points (totaled 10 in the previous three games) and led UNC with a plus 14 in the win over Syracuse • Made two 3FGs vs. the Orange, including one with 10:47 to play that sparked a 13-0 UNC run after the Orange had taken its largest lead of the game at 56-51 • Had no turnovers in almost 22 minutes and made a pair of free throws with 21 seconds to play to seal the win • Led UNC in plus/minus with a plus 10 in the one-point win over Notre Dame • Made his first start at the point at Georgia Tech • Bruised his right knee when he was fouled driving to the basket in the first half vs. Kentucky and played just 2:34 in the second half • Led UNC in scoring for the first time with 16 points vs. UNLV • The fourth two-guard to start in his first game as a freshman under Roy Williams with Marcus Ginyard, Wayne Ellington and Justin Jackson • Scored 11 points vs. Charleston in his college debut.

Prep: The 2020 Gatorade High School Player of the Year in New York ● Named New York's Mr. Basketball by the Basketball Coaches Association of New York, the first player in his school's history to win the award ● Played for Coach Patrick Massaroni at Archbishop Stepinac High School in White Plains, N.Y. ● Selected to play in the McDonald's All-American Game, Jordan Brand Classic, Iverson Classic and BallisLife All-American Game ● Set the all-time prep scoring record in Westchester County with 2,446 career points, topping the previous record set by Danya Abrams, who went on to

2020-21	FG	3FG	FT	REB	PF	PTS	Α	T0	В	S	MP
Coll. of Charleston•	4-9	1-3	2-4	2-2-4	3	11	1	1	0	1	27
vs. UNLV•	5-9	3-4	3-3	2-4-6	1	16	1	1	0	0	28
vs. Stanford•	3-8	2-4	2-2	1-2-3	3	11	1	3	0	0	27
vs. Texas•	3-11	0-2	5-7	1-3-4	2	11	3	3	0	1	33
at Iowa•	4-8	2-5	2-4	0-2-2	1	12	8	3	0	0	34
NC Central●	2-10	0-5	2-2	0-1-1	2	6	3	3	0	0	33
vs. Kentucky•	1-6	1-4	0-1	0-0-0	2	3	1	0	0	0	16
at NC State•	5-14	1-4	0-0	0-3-3	2	11	3	3	0	0	36
at Georgia Tech•	1-7	1-3	2-2	0-3-3	2	5	3	3	0	0	24
Notre Dame	1-6	1-6	0-0	0-3-3	0	3	2	2	0	0	23
at Miami•	1-5	0-2	0-0	0-0-0	2	2	0	3	0	0	14
Syracuse•	3-8	2-6	4-4	1-1-2	0	12	1	0	0	2	22
at Florida State	6-9	2-3	2-2	0-4-4	1	16	3	1	0	1	20
Wake Forest	4-7	0-0	5-6	1-1-2	2	13	0	1	1	2	17
NC State	3-6	1-1	3-5	1-1-2	1	10	3	2	0	0	16
at Pittsburgh	2-7	1-3	0-0	0-0-0	1	5	3	2	0	0	21
at Clemson	0-3	0-2	0-0	0-2-2	2	0	2	1	0	1	12
at Duke	0-5	0-3	0-0	0-2-2	0	0	2	0	0	0	15
at Virginia	3-8	0-2	0-0	1-0-1	2	6	0	2	0	2	24
Northeastern	0-4	0-1	4-4	1-1-2	2	4	3	0	0	1	16
Louisville	2-5	2-4	0-0	0-0-0	1	6	3	1	0	0	18
Marquette	4-10	2-4	1-2	0-2-2	3	11	1	4	0	1	18
Florida State	3-11	2-7	4-4	0-3-3	1	12	1	5	0	1	23
at Syracuse	3-9	1-3	2-2	0-1-1	2	9	3	4	0	1	23
Duke	1-3	0-0	3-4	0-2-2	2	5	0	2	0	0	17
vs. Notre Dame (ACC)	5-9	2-5	2-2	0-2-2	0	14	0	0	0	3	19
vs. Virginia Tech	6-10	4-7	3-3	0-4-4	1	19	1	2	0	1	25
vs. Florida State	2-10	0-3	3-3	0-1-1	2	7	2	2	0	1	24
vs. Wisconsin (NCAA)	2-9	1-3	0-0	1-3-4	2	5	2	0	1	0	22

play at Boston College • Fifth-most points ever in the Catholic High School Athletic Association, which is comprised of Catholic high schools in New York City, Long Island, Westchester and Buffalo (the largest Catholic high school athletic league in the United States) • Abrams' Westchester County scoring record stood for 27 seasons • Senior season ended early due to the coronavirus, just after Stepinac had won the CHSAA's Archdiocesan title and was preparing to play in the state quarterfinals • Had 18 points, 11 rebounds and eight assists in the Archdiocese championship game win over top-seeded St. Raymond's • Named The (Westchester) Journal News' Player of the Decade for the 2010s • Was named the CHSAA's MVP in 2020 after being named first-team all-league as a sophomore and junior • As a senior, averaged 26.5 points, 8.0 rebounds, 5.3 assists and 2.1 steals while making 34 percent of his three-point attempts • Teamed with Duke signee A.J. Griffin at Archbishop Stepinac • Led Stepinac to Archdiocese, city and state (2017 and 2018) titles and won the Torrey Pines Classic • Averaged 25.4 points as a junior.

Personal: Born RJ Davis on Oct. 21, 2001, in White Plains, N.Y. • Son of Robert and Venessa Davis • His dad scored 2,118 points (without a three-point shot) from 1982-86 at Mercy College and still holds the Manhattan school's career scoring record • Member of the National Honor Society • Wears No. 4 because his birthday (10/21) adds up to 4 (1-0-2-1) • Wore that number as a high school sophomore when Stepinac won city and state titles • Also played football and soccer.

							DAVIS'S	STATS											
Year	GP-GS	Min.	Ave.	FGM-A	Pct.	3FGM-A	Pct.	FTM-A	Pct.	Off	Def	Reb	Ave.	Α	T0	В	S	Pts	Ave.
2020-21	29-10	644	22.2	79-226	.350	32-99	.323	55-67	.821	12	54	66	2.3	56	54	2	19	245	8.4



5 – ARMANDO BACOT 6-10, 240, Junior, Forward/Center, Richmond, Va.



Team captain with RJ Davis and Caleb Love • Preseason candidate for the Kareem Abdul-Jabbar Award as the nation's top post player and the John Wooden Award, Naismith Award and Lute Olson National Player of the Year award • First-team preseason All-ACC selection by the ACC media, Athlon and Lindy's • Named Best Rebounder in the ACC by Lindy's.

Averaged 10.9 points and 8.0 rebounds in 61 games as a Tar Heel (started all but 2021 Senior Night) • Scored in double figures 36 times with a career-high 23 vs. Oregon on 11/29/19 • Has 18 double-doubles and 24 games with 10 or more

rebounds • Career-high 16 rebounds vs. Virginia on 2/15/20 • First Tar Heel to average 8.0 rebounds through his sophomore season since Sean May from 2003-05.

2020-21: Recipient of the Dean Smith Most Valuable Player and Danny Green Most Improved Player team awards • Third-team All-ACC • Firstteam All-ACC Tournament after averaging 16.3 points, 10.7 rebounds, 2.7 blocks and 1.3 steals and shooting 65.5 percent from the floor in the three games • Grabbed 18 of his 32 rebounds in the ACC Tourney on the offensive boards • Led the team in scoring (12.3), field goal percentage (.628), rebounding (7.8) and blocks (26) • First Tar Heel to lead in those four categories since Brice Johnson in 2015-16 • Unofficially led ACC in field goal percentage (was eight made field goals shy of qualifying) • Improved his field goal percentage 15.9 percent, the largest single-season increase in UNC history (broke Sean May's record of 10.4 percent increase from 2004 to 2005) • Was third in the ACC in offensive rebounding and sixth in rebounding • Had the eighth-highest single-season field goal percentage in UNC history • Led UNC in scoring a team-high 10 times • Led the team in scoring (13.8 ppg) and field goal percentage (.655) in the 18 wins • Scored in double figures a team-high 20 times with a high of 21 at Pittsburgh on 1/26 • UNC went 14-6 in those games • Scored 18, 18, 20, 17, 12 and 15 points (16.7 ppg), made 38 of 58 field goals (.655) and grabbed 31 offensive rebounds in the last six games • Made at least 50 percent of his shots from the floor 23 times • Seven double-doubles and double-figure rebounds in 10 games • Averaged 3.2 offensive rebounds • Five or more offensive boards eight times with a high of eight twice • His 5.58 offensive rebounds per 40 minutes were the most in a season on record by any Tar Heel • Led UNC in plus/minus at plus 121 and second in most games with a positive plus/minus (18) • UNC was 11-5 when he made five or more field goals.

2020-21 Game Highlights: Scored all 15 of his points in the second half vs. Wisconsin • Had 17 points, 13 rebounds and a season-high four blocks in ACC quarterfinal win over Virginia Tech • Second consecutive ACC Tournament game with 13 rebounds, the first Tar Heel to do that since Mitch Kupchak had 14 vs. Wake Forest and 15 vs. Clemson in 1975 • Went scoreless against the Hokies until 1:54 left in the first half, when he scored UNC's last four points of the half, then scored 10 straight points for UNC in the second half to give the Tar Heels a 68-58 lead • Game-high 20 points and 13 rebounds in ACC Tourney win over Notre Dame - had 11 and eight in the first half as UNC built a 16-point lead at the break • Grabbed eight offensive rebounds vs. the Irish, which tied his career high (for the second time in three games) and tied the second most ever by a Tar Heel in an ACC Tourney game • Scored 11 of his 18 points (which tied for the team lead) in the first half in the home win over <u>Duke</u>, including nine points in the first 10 minutes as UNC raced to a 26-6 lead • Also UNC's defensive player of the game vs. the Blue Devils • Scored 18 points, his most in eight games, and grabbed a season-high 15 rebounds at Syracuse • Eight offensive rebounds at Syracuse tied his season high . Made 7 of 8 shots from the floor and had 14 points, nine rebounds vs. Louisville • Scored 12 of his 16 points in the second half at Duke, including eight of UNC's first 10 points in the



half that extended Carolina's lead from two to eight points • Season-high 21 points on 8-10 FG, 5-6 FT, grabbed a game-high 10 rebounds and blocked three shots in the win at Pittsburgh • Made 8 of 12 from the floor, scored a team-high 17 points and was UNC's defensive player of the game in the win over NC State • Scored 12 first-half points as UNC built a 43-33 lead over the Pack • Scored 14 of his 18 points in the second half vs. Wake Forest • Scored four of his 15 points in the final 1:22 to give UNC a 75-70 lead in the win over Syracuse • Had seven offensive rebounds that led to nine second-chance points • Led UNC with 14 points against Kentucky, 11 of which came in the second half • First double-double of the season with 10 points and 12 rebounds vs. Texas.

2019-20: Averaged 9.6 points and 8.2 rebounds in 32 games (all starts) • Had the most rebounds by a Tar Heel freshman since Antawn Jamison in 1995-96 • Had 11 double-doubles, second most by a Tar Heel freshman and the most since Jamison's 13 • Led the team in blocks (36), was second in FG percentage (.469) and rebounding and fourth in scoring • Scored in double figures 16 times with a high of 23 vs. Oregon • Scored 20 or more three times (23 vs. Oregon, 22 vs. Elon and 21 vs. Clemson) • Grabbed 10 or more rebounds 14 times with highs of 16 at home vs. Virginia and 15 vs. Alabama • Made at least 50 percent of his FG attempts in 16 games • Became the third freshman in Carolina history to have three straight double-doubles in points and rebounds, joining Mike O'Koren in 1976-77 and Jamison in 1995-96 (Bacot accomplished that two different times) • Averaged 2.7 offensive rebounds (had 14 in the last three games and grabbed four or more 11 times) • Missed his only game of the season vs. Wake Forest on March 3 after spraining his right ankle at Syracuse • Started 32 games, but played less than 10 minutes in three different games due to injuries played three minutes at UNCW (blow to the head), seven minutes vs. Ohio State (left ankle sprain) and nine minutes at Syracuse (right ankle sprain).

							BACOT	'S STATS											
Year	GP-GS	Min.	Ave.	FGM-A	Pct.	3FGM-A	Pct.	FTM-A	Pct.	Off	Def	Reb	Ave.	Α	T0	В	S	Pts	Ave.
2019-20	32-32	780	24.4	114-243	.469	0-0	_	80-124	.645	87	176	263	8.2	39	55	36	16	308	9.6
2020-21	29-28	660	22.8	137-218	.628	0-1	.000	83-125	.664	92	135	227	7.8	23	41	26	19	357	12.3
Totals	61-60	1440	23.6	251-461	.544	0-1	.000	163-249	.655	179	311	490	8.0	62	96	62	35	665	10.9

2019-20 Game Highlights: Second straight double-double with 12 points and 11 rebounds in ACC Tournament win over Virginia Tech • Limited to 23 minutes because of foul trouble but had 12 points and 13 rebounds at Duke – five field goals were as many as he had in his three previous games combined • Season-high 16 rebounds on 2/15 vs. Virginia, most by a UNC freshman since Harrison Barnes had 16 against LIU in 2011 • Scored a dozen points and had seven rebounds, three assists and three blocks and led UNC in plus/minus (+5) for the second game in a row in the home loss to <u>Duke</u> • Helped hold Vernon Carey Jr. scoreless in the second half • Led UNC with 12 rebounds and a season-high seven assists and added 19 points in the win over Miami • Only the fourth Tar Heel ever with at least 19/12/7 in a game and the first to do that since Lee Dedmon vs. Clemson in 1971 • Was a team-high plus 13 in 29 minutes at Virginia Tech but played only 17 of the 30 minutes after halftime due to foul trouble (fouled out in the first OT) • Went 7 for 10 from both the floor and the free throw line en route to 21 points against Clemson • Was his first 20-point game since The Bahamas and the seven field goals were the most since he had seven vs. Oregon • Scored 15 points on 6 of 11 field goals and had nine rebounds and four assists (also a season-high four turnovers) in the home loss to Pitt • Led UNC with 15 points and 12 rebounds vs. UCLA • Picked up two fouls in the first 1:07 and was limited to just 14 minutes at Gonzaga • Was not expected to play at Virginia on 12/8 due to the injury he suffered against Ohio State on 12/4, but started and played 25 minutes against the Cavaliers (was one of only two Tar Heels to score in double figures with 11) • Sprained his left ankle after scoring against Ohio State and left the contest with 12:48 to play in the first half (UNC trailed 16-12 at the time) • Led all players on both teams with 23 points, 12 rebounds and six blocks vs. Oregon, becoming just the second Tar Heel (and only freshman) to post 23/12/6 in a game (Rasheed Wallace had the same numbers as a sophomore vs. Virginia in 1995) • Grabbed a gamehigh six offensive boards and was 9 for 10 from the FT line vs. the Ducks • Scored all 12 of his points in the second half and set a Battle 4 Atlantis record with 15 rebounds against Alabama • Had six offensive rebounds that led to eight second-chance points vs. the Tide • Led both teams in scoring (22), rebounds (14), blocks (3) and steals (2) in Carolina's 75-61 win over Elon • Was 9 for 14 from the floor for the game and scored 18 of his 22 in the second half • Fourth Tar Heel freshman (w/James Worthy, Jamison and Barnes) with at least 22 and 14 • Made 6 of 9 shots from the floor to record his first career double-double with 12/11 vs. Gardner-Webb • Inadvertently struck by an opposing player's follow through and left the game after just 2:41 at UNCW (did not return in that game) • Started his first collegiate game against Notre Dame and had seven points and eight rebounds.

Prep: Played his freshman through junior seasons at Trinity Episcopal School in Richmond, Va., for Coach Richard Hamlin and his senior year at IMG Academy in Bradenton, Fla., for Coach Sean McAloon • Averaged 12.4 points, 7.7 rebounds and 1.8 blocks and shot 62 percent from the floor at IMG • Led IMG to the 2019 prep national championship • 2019 MaxPreps honorable mention All-America • Member of the U-18 USA Basketball National Team in 2018 with Coby White and Cole Anthony • Won the gold medal in the U-18 FIBA Americas Championship • Had 17 points against Panama in a preliminary round game and 13 points, eight rebounds and four blocks in gold medal game win over Canada • Played in the 2019 McDonald's All-American Game and the Jordan Brand Classic • Scored 14 points and had 10 rebounds in the Jordan Classic • Averaged 24.5 points and 12 rebounds his junior season • 2018 Richmond Times-Dispatch Player of the Year and was first-team all-metro and all-state • Was the VISAA League Co-Player of the Year, a USA Today All-Virginia firstteam and Max Prep All-America selection • Career bests 47 points and 22 rebounds at Trinity Episcopal • Played for Team Takeover in the EYBL with Tar Heel freshman Anthony Harris • 2017 VISAA Division-I state champion at Trinity Episcopal School.

Personal: Born Armando Linwood Bacot on March 6, 2000, in Richmond, Va. • Son of Christie Lomax and Armando Bacot Sr. • Has a younger brother, King, two older sisters A'mari and Azhane, and a younger sister, Joi'L • Azhane plays basketball for Virginia State University • Majoring in exercise and sports science with a minor in business administration.

2020-21	FG	3FG	FT	REB	PF	PTS	Α	T0	В	S	MP
Coll. of Charleston•	4-5	0-0	3-4	3-5-8	0	11	0	1	3	0	22
vs. UNLV•	4-4	0-0	4-4	2-3-5	3	12	1	3	0	0	20
vs. Stanford•	4-5	0-0	2-3	2-4-6	2	10	0	4	0	0	20
vs. Texas•	3-5	0-0	4-7	6-6-12	1	10	0	1	1	0	25
at Iowa•	2-4	0-0	0-0	3-8-11	5	4	0	2	1	0	22
NC Central•	6-7		'-10	5-6-11	2	19	0	1	1	1	27
vs. Kentucky•	5-8	0-0	4-6	5-3-8	2	14	1	0	2	0	28_
at NC State•	7-9	0-0	2-4	3-3-6	1	16	0	3	1	0	24
at Georgia Tech•	5-8	0-0	4-6	0-5-5	3	14	0	3	0	2	23_
Notre Dame•	1-7	0-0	2-4	5-5-10	2	4	1	1	0	1	17
at Miami•	1-3	0-0	5-5	0-2-2	3	7	0	1	0	0	21_
Syracuse•	7-13	0-0	1-3	7-5-12	2	15	2	0	0	1	27_
at Florida State•	3-6	0-0	3-5	3-2-5	1	9	1	0	0	0	17_
Wake Forest•	8-10	0-0	2-4	0-6-6	4	18	3	2	0	2	22_
NC State•	8-12	0-0	1-4	2-6-8	1	17	1	0	1	2	28
at Pittsburgh•	8-10	0-1	5-6	4-6-10	1	21	2	2	3	0	31_
at Clemson•	0-1	0-0	1-2	0-3-3	4	1	0	2	0	1	19_
at Duke•	6-12	0-0	4-7	2-4-6	2	16	1	1	1	2	25
at Virginia•	3-7	0-0	1-3	2-8-10	3	7	2	0	1	0	25
Northeastern•	4-9	0-0	1-2	1-7-8	1	9	0	3	0	0	20
Louisville•	7-8	0-0	0-0	2-7-9	3	14	1	0	0	1	18_
Marquette•	1-4	0-0	1-2	2-3-5	3	3	2	0	0	0	13
Florida State•	2-3	0-0	2-2	2-2-4	3	6	0	3	1	0	15_
at Syracuse•	7-10	0-0	4-5	8-7-15	3	18	1	3	1	0	25
Duke	6-10	0-0	6-7	3-3-6	2	18	0	3	1	0	26
vs. Notre Dame (ACC)		0-0	6-7	8-5-13	1	20	1	1	2	1	24
vs. Virginia Tech•	7-9	0-0	3-7	6-7-13	4	17	1	0	4	1	25_
vs. Florida State•	5-10	0-0	2-3	4-2-6	2	12	1	0	2	2	26
vs. Wisconsin (NCAA)	6-9	0-0	3-3	2-2-4	1	15	1	2	0	2	24
2019-20	FG	3FG	FT			F PTS		TO	В	S	MP
Notre Dame*	3-7	0-0	1-6			2 7		2	1	0	22
at UNCW*	0-1	0-0	0-0			2 0		1	0	0	3
Gardner-Webb*	6-9 9-14	0-0	0-0 4-7			1 12 2 22		3	3	2	23 26
Elon* vs. Alabama*	9-14 5-7	0-0	2-4			2 22 3 12		2	1	0	26
vs. Michigan*	3-10	0-0	0-0			1 6		3	1	0	21
vs. Oregon*	7-9	0-0	9-10			4 23		0	6	0	30
Ohio State*	1-2	0-0	0-0			4 23 1 2		0	1	1	7
at Virginia*	5-8	0-0	1-6			3 11		0	2	1	25
Wofford*	2-14	0-0	4-5			0 8		2	3	0	29
at Gonzaga*	1-6	0-0	0-0			4 2		1	0	0	14
vs. UCLA*	5-7	0-0	5-10			2 15		2	1	1	32
Yale*	0-5	0-0	2-2			4 2		0	0	0	17
Georgia Tech*	1-6	0-0	2-3	1-2-3		3 4	- 2	2	0	1	16
Pittsburgh*	6-11	0-0	3-4	2-7-9		1 15	4	4	1	0	31
Clemson*	7-10	0-0	7-10	2-3-5		2 21	. 1	1	2	1	37
at Pittsburgh*	5-12	0-0	2-3			5 12		3	1	3	28
at Virginia Tech*	3-7	0-0	3-3			5 9		1	0	0	29
Miami*	8-11	0-0	3-3			2 19		1	2	0	32
at NC State*	2-10	0-0	7-11	5-6-11		3 11		4	1	2	27
Boston College*	2-5	0-0	7-8			4 11		2	1	1	31
at Florida State*	2-3	0-0	2-2			3 6		3	0	1	26
Duke*	4-10	0-0	4-9			5 12		1	3	0	29
at Wake Forest*	5-10	0-0	0-0			3 10		0	0	0	26
Virginia*	3-6	0-0	2-2			1 8		5	1	1	35
at Notre Dame*	1-6	0-0				$\frac{4}{2}$ $\frac{2}{7}$		3	1	0	24
at Louisville*	3-7	0-0	1-2			2 7		2	2	1	33
NC State* at Syracuse*	1-5 1-2	0-0	1-2 1-2			2 3 0 3		<u>3</u>	0	0	13 9
Wake Forest	1-2	0-0	1-2	DNP - rig			. 0	U	U	U	
at Duke*	5-7	0-0	3-6			4 13	0	2	0	0	23
vs. VA Tech* (ACC)	5-9	0-0	2-2			1 12		1	0	0	29
vs. Syracuse	3-7	0-0				2 8		0	0	0	25
		- 0		,			J	Ŭ			



11 - D'MARCO DUNN 6-4, 185, Freshman, Guard, Tucson, Ariz.



Prep: Moved in 2019 from Arizona to Fayetteville, N.C., where he played at Westover High School for Coach George Stackhouse • Averaged 21.3 points and 7.7 rebounds in leading Westover to a 41-3 record in his two seasons • Averaged 23.4 points, 8.6 rebounds, 2.6 assists and 2.7 steals in 14 games as a senior • Led Westover to an 11-3 record, shooting 53.3 percent from the floor and 35.4 percent from three • Scored 25 or more points in seven games last season, including 37 vs. South View, 32 vs. Southern Lee and 30 vs. Terry Sanford • In the last five games, he averaged 26.6 points • Averaged 20.4 points, 7.2 rebounds, 2.0 assists and 2.7 steals and shot 45

percent from three-point range as a junior • Led Westover to a 30-0 record and 2020 conference title • Westover was named co-state champions by the North Carolina High School Athletic Association after the post-season tournament was canceled due to the pandemic • All-state selection in 2020 and was named PAC 9 Conference, Cumberland County and District Player of the Year • Previously attended Marana High School in Tucson for two years before moving to Fayetteville prior to his junior year.

Personal: Born D'Marco Morcell Dunn on February 28, 2003, in Sierra Vista, Ariz. • Son of Greg Dunn and Veronica Johnson, both members of the U.S. armed services • His dad played football at Angelo State • An uncle, Eric, played football at Michigan State • His sister, Kaylyn, has published three books • Honor roll student • Member of the Black Student Union and a mentor in the student leadership program.





13 – DAWSON GARCIA 6-11, 235, Sophomore, Forward, Prior Lake, Minn.



Preseason candidate for the Karl Malone Award as the nation's top power forward and the John Wooden National Player of the Year award • Second-team pre-season All-ACC selection by Athlon and Lindy's.

Transferred to Carolina after playing one season at Marquette, where he earned Big East Conference All-Freshman team honors and was a three-time Big East Freshman of the Week • UNC sophomore guard Kerwin Walton and Garcia were AAU teammates on D1 Minnesota.

2020-21: Averaged 13.0 points and 6.6 rebounds for the Golden Eagles • Scored in double figures 17 times, including a season-high 28 at Villanova and 24 in Marquette's 83-70 win over the Tar Heels in the Smith Center on February 24 • Those were two of six games in which he scored 20 or more points • Led all Big East freshmen in scoring and rebounding and was second in field goal percentage • Overall, was 13th in the league in scoring and 11th in rebounding and field goal percentage • Three double-doubles (14 points/10 rebounds vs. Creighton, 20/11 vs. Connecticut and 24/11 at UNC) and grabbed 10 or more rebounds five times • Shot 48.0 percent from the floor and 78.3 percent from the free throw line • Also made 26 three-pointers and shot 35.6 percent from beyond the arc • Scored 19 points in his collegiate debut against Arkansas-Pine Bluff • Made 8 of 11 shots from the floor and scored 20 points at Creighton • Season-high 13 rebounds at Georgetown • Made 9 of 15 from the floor and 9 of 10 free throws in his season-high 28 at Villanova • Was 9 for 13 from the floor and 5 for 5 from the line in scoring a game-high 24 points in 37 minutes against the Tar Heels • Team-high 18 points and eight rebounds at UConn • Played for head coach Steve Wojciechowski.

Prep: Scored 2,092 points in four seasons at Prior Lake High School • A 2020 McDonald's All-America • Averaged 31.9 points and 9.7 rebounds, was a finalist for Minnesota's Mr. Basketball Award and earned first-team all-state, all-conference and all-metro honors as a senior • Averaged 27.5 points and 11.0 rebounds as a junior, leading Prior Lake to the Class 4A, Section 2 championship game • Lakers won a program-best 25 games and appeared in their first-ever sectional final as a Class 4A program • Won a gold medal playing for Team USA and won Most Valuable Player honors in the 2019 U-18 3x3 World Cup in Mongolia • Also was the MVP of the 2019 U-18 3x3 U.S. Championship.

Personal: Born September 20, 2001, in Burnsville, Minn. • Son of Stacey and David Garcia • Has one sister, Madi • Majoring in communication studies.

GARCIA'S GAME-BY	-GAME STA	TS AT I	MARQUE	TTE							
2020-21	FG	3FG	FT	REB	PF	PTS	Α	TO	В	S	MP
Arkansas-Pine Blu	ff• 5-8	1-2	8-10	1-3-4	3	19	4	1	1	0	29
Eastern Illinois•	5-10	3-4	3-3	0-8-8	2	16	0	2	1	0	28
Oklahoma State•	2-9	0-1	0-2	0-2-2	2	4	1	1	0	1	26
Wisconsin•	3-10	1-2	0-0	2-6-8	1	7	0	1	0	1	29
Green Bay•	7-13	2-3	2-2	1-6-7	2	18	0	1	1	0	29
at UCLA•	3-12	0-4	6-6	2-2-4	3	12	0	3	0	1	35
at Creighton•	6-10	0-2	2-4	6-4-10	0	14	3	1	2	0	28
Seton Hall●	3-10	0-2	2-2	2-10-12	5	8	0	2	0	0	25
at Xavier•	8-11	1-2	3-3	2-2-4	2	20	0	1	1	0	32
Villanova●	3-7	2-4	1-5	2-6-8	4	9	2	5	0	0	30
at Georgetown•	3-6	0-1	3-4	4-9-13	0	9	0	1	0	1	34
UConn•	7-12	2-3	4-4	6-5-11	3	20	0	2	0	0	36
Providence•	7-11	1-3	5-5	4-2-6	1	20	1	0	0	0	32
at St. John's•	4-9	2-4	1-1	2-3-5	1	11	2	3	1	0	26
DePaul•	1-4	1-2	0-0	0-6-6	2	3	1	3	2	0	31
at Providence●	2-7	0-3	1-3	1-2-3	3	5	1	3	1	0	27
St. John's•	6-13	2-4	6-8	6-3-9	3	20	0	0	0	0	39
Butler•	5-6	1-2	3-4	0-2-2	5	14	0	2	0	2	18
Creighton•	3-6	1-3	1-2	1-5-6	2	8	1	0	0	1	32
at Villanova•	9-15	1-2	9-10	5-1-6	1	28	0	0	0	0	35
at Seton Hall•	0-6	0-3	0-0	2-4-6	0	0	0	0	0	0	27
at Butler•	3-6	1-2	5-6	1-1-2	1	12	1	2	2	0	23
at UNC•	9-13	1-4	5-5	2-9-11	3	24	2	1	0	0	37
at UConn•	5-10	1-2	7-9	3-5-8	1	18	0	2	1	0	31
at DePaul•	4-8	0-1	4-4	1-4-5	3	12	1	3	0	0	29
Xavier•	4-12	1-5	2-4	2-5-7	3	11	1	2	0	0	34
vs. Georgetown•	4-8	1-3	0-0	0-6-6	4	9	0	1	0	0	21



						GARCIA	A'S STATS	S AT MARQU	ETTE										
Year	GP-GS	Min.	Ave.	FGM-A	Pct.	3FGM-A	Pct.	FTM-A	Pct.	Off	Def	Reb	Ave.	Α	T0	В	S	Pts	Ave.
2020-21	27-27	803	29.7	121-252	.480	26-73	.356	83-106	.783	58	121	179	6.6	21	43	13	7	351	13.0



14 – DONOVAN "PUFF" JOHNSON 6-8, 205, Sophomore, Guard, Moon Township, Pa.



2020-21: Played in 14 games • Not in uniform for the last 15 games after spraining a toe on his right foot in practice on 1/22 • Had a block, steal and offensive rebound basket in the one-point win over Notre Dame • Big bucket gave UNC a five-point lead in the second half in the win over Kentucky • Made his first collegiate three-point attempt in the win over Charleston.

Prep: A native of Moon Township, Pa., where he played for Coach Adam Kaufman at Moon Area High School • Graduated in 2020 from Hillcrest Prep in Phoenix, where he was coached by former NBA guard Mike Bibby • Totaled 1,960 points

in his prep career • Teams went 103-19 • Averaged 14.4 points, 8.2 rebounds and 2.6 assists and shot 44.6 percent from three-point range (29 of 65) in 14 games at Hillcrest • Earned MVP honors in Hillcrest's bracket at the John Wall Invitational in Raleigh • Finalist at State Farm's national three-point contest • Played his first three prep seasons at Moon Area High School in Pennsylvania • As a junior at Moon Area, he averaged 22.1 points, 9.4 rebounds, 1.6 steals and 1.2 blocks per game while hitting 46 percent of his three-point attempts • Scored 17 points in the 2019 PIAA Class 5A championship game win over Archbishop Wood • PIAA Class 5A, Pittsburgh Tribune, Beaver County Times and Sectional Player of the Year in 2019 • First-team all-state as a junior, second-team as a sophomore • Three-time all-section honoree • Made 11 consecutive three-point attempts as a freshman starter.

Personal: Born Donovan Christopher Johnson on Oct. 11, 2000, in Pittsburgh, Pa. • Son of Gilbert and Amy Johnson • The younger brother of former Tar Heel Cameron Johnson, who earned 2019 first-team All-ACC honors and plays for the Phoenix Suns • Chose No. 14 because it's one number higher than what Cameron wore at Carolina • Also played baseball and football (wide receiver and running back as a youth) • Enjoys improving his tennis and ping-pong skills while playing against Cameron • Has sung in a concert choir • His mother gave each of her children nicknames and his was Puff because he liked the cereal Cocoa Puffs.

2020-21	FG	3FG	FT	REB	PF	PTS	Α	TO	В	S	MP
Coll. of Charleston	1-1	1-1	0-0	0-0-0	0	3	0	0	0	0	3
vs. UNLV	0-1	0-1	0-0	0-1-1	2	0	0	1	0	0	3
vs. Stanford	1-1	0-0	0-0	0-0-0	0	2	0	0	0	0	2
vs. Texas	0-1	0-1	0-0	0-1-1	0	0	0	0	0	0	5
at Iowa	1-1	0-0	0-0	0-0-0	0	2	0	0	0	0	4
NC Central	0-1	0-1	0-0	0-0-0	0	0	0	0	0	0	6
vs. Kentucky	1-1	0-0	0-0	0-1-1	1	2	0	0	0	0	5
at NC State	1-2	0-1	0-0	0-1-1	0	2	0	0	0	0	5
at Georgia Tech	0-0	0-0	2-2	0-0-0	1	2	1	0	0	0	5
Notre Dame	1-2	0-1	0-0	1-1-2	0	2	0	0	1	1	9
at Miami	0-1	0-1	0-0	0-1-1	0	0	0	0	0	0	4
Syracuse	0-1	0-1	0-0	0-0-0	0	0	0	0	0	0	4
at Florida State	0-1	0-1	0-0	0-0-0	1	0	0	1	0	0	2
Wake Forest	0-0	0-0	0-0	0-0-0	0	0	0	0	0	0	1
next 15 games			D	NP – right	foot						



							JOHNSON	I'S STATS											
Year	GP-GS	Min.	Ave.	FGM-A	Pct.	3FGM-A	Pct.	FTM-A	Pct.	Off	Def	Reb	Ave.	Α	T0	В	S	Pts	Ave.
2020-21	14-0	59	4.2	6-14	.429	1-9	.111	2-2 1	.000	1	6	7	0.5	1	2	1	1	15	1.1



15 – ROB LANDRY 6-4, 185, Sophomore, Guard, Greensboro, N.C.



Robert Morris Landry is the son of Anne and Pearce Landry • Born August 4, 2000, in Charlotte • Played on the UNC junior varsity team as a freshman in 2019-20 • His father played for the Tar Heels from 1993-95 and was captain of the team that won the NCAA South Regional and played in the Final Four in 1995 • Attended Greensboro Day School and the North Carolina School of Science and Math in Durham • Played for Coach Freddy Johnson at GDS and Levon Barnes at NCSSM • Played for club team the NC Spartans • Also competed for four years on the high school golf teams • Led GDS to the North Carolina Independent Schools 3-A state champi-

onship in 2017 • Also helped GDS upset IMG Academy in the Dick's Sporting Good national tournament • Averaged better than 16 points in each of his last three high school seasons • Scholarship recipient in the Kenan-Flagler Business School • Earned a perfect score on the ACT • National Merit Award finalist • Took a gap semester last spring to gain experience in biotechnology.



30 – JACKSON WATKINS 6-1, 180, Junior, Guard, Richmond, Va.



Jackson Wayne Watkins is the son of Tar Heel alumna Jeanette Tyson and Doug Watkins • Born October 28, 2000, in Houston, Texas • Played on the UNC junior varsity as a freshman in 2019-20 • Attended the Collegiate School in his hometown Richmond, Va. • Played for Coach Del Harris • Also played for Team Richmond • Played three seasons at point and shooting guard at the Collegiate School • Team captain and earned all-conference honors as a senior • Led Collegiate to the regular-season Virginia Prep league title and the Richmond Times-Dispatch Tournament championship • Averaged 12 points and four assists as a senior • Honor roll student.



22 – JUSTIN McKOY 6-8, 220, Junior, Forward, Raleigh, N.C.



In his first season as a Tar Heel after playing two seasons at the University of Virginia • Played in 33 games from 2019-21 as a Cavalier.

2020-21: Played in 19 games with four starts at Virginia • Scored 67 points and totaled 62 rebounds, 10 assists and four steals • Scored a career-high 11 points and had six rebounds against San Francisco • Had eight points and six rebounds against Miami and six rebounds in the ACC Tournament against Syracuse • Seven games with five or more points • Played 10 or minutes in 10 games, including each of his last four games • Averaged 17.0 minutes and was 9 for 16 from

the floor with 5.3 rebounds per game over his last four games against NC State, Miami, Louisville and Syracuse • Shot 48.3 percent from the floor and 80 percent from the free throw line • Earned Academic All-ACC honors

2019-20: Played in 14 games at UVa, averaging 1.1 points and 1.0 rebounds • Scored six points at Purdue and four against both JMU and in a home win over North Carolina • Was 4 for 6 from the free throw line and pulled down a season-high five rebounds against the Tar Heels on Dec. 8, 2019 • Played 17 minutes at home against Carolina, his longest outing of the season • Made all three of his field goal attempts in the ACC-Big Ten Challenge game at Purdue • Made the ACC Academic Honor Roll.

Prep: Was graduated from Panther Creek High School in Cary, N.C., in 2019 • Set the all-time scoring record at Panther Creek with 2,054 points • Averaged 24.7 points and 10.6 rebounds, was the North Carolina Basketball Coaches Association's District 5 Player of the Year and earned second-team all-state honors as a senior • Earned all-conference and all-district honors in each of his four seasons.

Personal: Born Justin Timothy McKoy on Jan. 7, 2001 • Son of Elizabeth McKoy and the late Alfonza McKoy • Has a sister, Jasmine, and brother, Jalen • Majoring in organizational leadership and development.



2020-21			VIRGIN								
	FG	3FG	FT	REB	PF	PTS	Α	TO	В	S	MP
vs. Towson•	1-4 4-8	0-0	0-0	0-5-5 0-6-6	0	<u>2</u> 11	3	<u>0</u> 1	0	0	22 18
vs. San Francisco Saint Francis	2-3	1-2 0-0	2-2 3-3	1-1-2	1	7	1	2	0	2	19
Kent State•	0-1	0-0	0-0	0-2-2	2	0	1	1	0	0	11
William & Mary	1-3	0-0	1-2	0-1-1	1	3	1	0	0	0	7
vs. Gonzaga	1-2	1-2	2-2	0-1-1	0	5	0	0	0	0	
at Notre Dame	3-5	0-1	0-0	3-3-6	4	6	1	0	0	0	10
Wake Forest	3-4	0-0	0-0	2-3-5	2	6	0	0	0	0	14
at Boston College	1-5	0-0	0-0	1-3-4	2	0	0	0	0	0	9
Notre Dame				DNP							
at Clemson	0-2	0-0	0-0	1-0-1	0	0	0	0	0	0	5
Georgia Tech				DNP							
Syracuse	0-0	0-0	0-0	0-0-0	0	0	0	0	0	0	2
at Virginia Tech	1-1	0-0	0-0	0-2-2	1	2	0	0	0	0	4
at NC State	0-0	0-0	0-0	0-1-1	0	0	0	0	0	0	2
Pittsburgh				DNP							
at Georgia Tech				DNP							
North Carolina				DNP							
at Florida State	2-4	1-1	0-0	2-0-2	0	5	0	0	0	0	6
at Duke	0-0	0-0	0-0	0-2-2	2	0	0	2	0	0	8
NC State	2-3	0-0	0-0	3-0-3	1	4	1	0	0	0	16
Miami	4-8	0-1	0-1	1-5-6	0	8	0	1	0	2	21
at Louisville	2-4	0-0	0-0	2-4-6	0	4	0	0	0	0	19
vs. Syracuse (ACC)	1-1	0-0	0-0	1-5-6	1	2	1	3	0	0	12
vs. Ohio (NCAA)				DNP							
0010.00		050		250		DTO				•	
2019-20	FG	3FG	FT	REB	PF	PTS	A	TO	В	S	MP
at Syracuse	0-0	0-0	0-0	0-0-0	<u>0</u> 2	0	0	1	0	0	3 12
JMU Columbia	2-4 0-2	0-0	0-0	0-2-2	0	0	0	1	0	0	12
Vermont	0-2	0-0	0-0	0-0-0	0	0	0	0	1	0	4
vs. UMass	0-0	0-0	0-0	0-0-0	0	0	0	0	0	0	4
vs. Arizona State	0-2	0-0	0-0	0-1-1	0	0	0	0	0	0	<u>3</u>
vs. Maine	0-0	0-0	0-0	0-3-3	2	0	0	0	0	0	15
at Purdue	3-3	0-0	0-0	1-0-1	1	6	0	0	0	0	12
North Carolina	0-0	0-0	4-6	3-2-5	3	4	0	0	0	1	17
Stony Brook				DNP							
South Carolina				DNP							
Navy	0-0	0-0	0-0	0-0-0	0	0	0	0	0	0	2
Virginia Tech	0-1	0-0	0-0	0-0-0	0	0	0	0	0	0	2
at Boston College	0-0	0-0	0-0	1-0-1	2	0	1	0	0	0	11
Syracuse	0-0	0-0	0-0	0-1-1	1	0	0	0	0	0	2
at Florida State				DNP							
at Georgia Tech				DNP							
NC State				DNP							
at Wake Forest	0-0	0-0	0-0	0-0-0	0	0	0	0	0	0	4
Florida State				DNP							
Clemson				DNP							
at Louisville				DNP							
Notre Dame				DNP							
at North Carolina				DNP							
Boston College				DNP							
at Pittsburgh				DNP							
at Virginia Tech				DNP DNP							
Duke				DNP							
at Miami											
at Miami				DNP							

						McK	DY'S STAT	S AT VIRGI	NIA										
Year	GP-GS	Min.	Ave.	FGM-A	Pct.	3FGM-A	Pct.	FTM-A	Pct.	Off	Def	Reb	Ave.	Α	T0	В	S	Pts	Ave.
2019-20	14-0	103	7.4	5-13	.385	0-0	_	4-6	.667	5	10	15	1.1	1	3	1	1	14	1.0
2020-21	19-4	213	11.2	28-58	.483	3-9	.333	8-10	.800	17	45	62	3.3	10	10	0	4	67	3.5
Totals	33-4	316	9.6	33-71	.465	3-9	.333	12-16	.750	22	55	77	2.3	11	13	1	5	81	2.5



24 – KERWIN WALTON 6-5, 210, Sophomore, Guard, Hopkins, Minn.



2020-21: Recipient of the Marvin Williams Carolina Way award, which is presented to the Tar Heel who best exemplifies playing hard, being unselfish and thinking of the team first • Academic All-ACC team honoree • Led the team in three-pointers (58) and three-point percentage (.420) • Set UNC freshman record for the highest three-point percentage with at least 50 made threes (previous was .414 by Rashad McCants in 2002-03) • Made 20 starts (every game since 12/30 except Senior Night) • ACC Freshman of the Week for his play against Northeastern and Louisville • Ninth in the ACC in threes made per game • Was second in the ACC in threes made per conference game

(2.56) behind Virginia's Sam Hauser and Syracuse's Buddy Boeheim • Made three or more 3FGs 12 times, including a season-high five against Louisville and four against Notre Dame, Florida State and Duke (twice) • UNC went 8-4 when he made three or more 3FGs • Fifty-eight of his 79 field goals were three-pointers • Scored in double figures 11 times with a high of 19 vs. Louisville • UNC was 9-2 when he scored in double figures • Averaged 8.2 points for the season, including 10.0 ppg in the last 23 games • Second on the team in assist/turnover ratio with 53 assists and 34 turnovers (1.6) • Made 21 of 25 (.840) from the free throw line • Third on the team in plus/minus at plus 114 and led the team in most games with a positive plus/minus (19).

Scored all 11 of his points (including three 3FGs) in the second half in the ACC semifinal loss to Florida State • Added a season-high five rebounds and two steals vs. the Seminoles • Was just the second time in 11 games UNC lost when he scored in double figures (both losses against FSU) • Shared team scoring honors for first time with 18 points in the home win over Duke • Made 6 of 9 shots from the floor (4 of 7 3FGs) vs. the Blue Devils • Tied his season high with three two-point field goals (also vs. Syracuse on 1/12) • Scored 10 of his 13 points, had three assists and no turnovers in the second half and was 4 for 4 from the FT line in the last 58 seconds in the win over Florida State • Hit a key three-pointer with just



2020-21	FG	3FG	FT	REB	PF	PTS	Α	T0	В	S	MP
Coll. of Charleston	0-3	0-1	0-0	0-2-2	0	0	2	0	0	0	11_
vs. UNLV	1-2	1-2	0-0	0-2-2	0	3	1	0	0	0	13
vs. Stanford	0-1	0-1	0-0	1-0-1	2	0	2	2	0	0	8_
vs. Texas	1-2	1-2	0-0	0-0-0	0	3	0	0	0	0	8
at Iowa	0-2	0-2	0-0	0-2-2	0	0	3	1	0	2	12
NC Central	0-1	0-1	0-0	0-1-1	0	0	1	1	0	0	11
vs. Kentucky	3-3	3-3	4-4	0-0-0	1	13	1	2	0	0	14
at NC State	1-1	0-0	1-2	1-0-1	1	3	1	0	0	0	12
at Georgia Tech•	3-4	3-4	0-0	1-1-2	1	9	4	1	0	1	22
Notre Dame •	4-8	4-8	0-0	0-1-1	0	12	3	1	0	0	27
at Miami•	4-8	3-7	2-2	0-1-1	2	13	4	3	1	1	21
Syracuse•	4-9	1-5	0-0	2-1-3	1	9	0	2	1	0	21
at Florida State•	5-13	4-10	0-0	0-2-2	4	14	2	2	0	0	29
Wake Forest●	3-8	1-4	0-0	0-4-4	1	7	2	2	0	1	25
NC State●	3-6	2-5	0-0	0-1-1	1	8	4	1	0	1	23
at Pittsburgh●	4-8	2-5	0-0	0-0-0	1	10	2	1	0	0	26
at Clemson•	3-7	3-6	0-0	0-1-1	0	9	1	1	0	0	23
at Duke•	4-4	4-4	0-0	0-2-2	1	12	1	1	0	1	23
at Virginia•	3-7	2-6	0-0	0-1-1	0	8	0	1	0	1	26
Northeastern•	5-10	3-7	1-1	0-2-2	1	14	2	1	0	1	29
Louisville•	7-10	5-10	0-0	1-1-2	1	19	4	3	1	1	24
Marquette•	2-9	2-7	2-2	0-1-1	2	8	0	2	0	1	25
Florida State•	3-10	3-10	4-4	0-2-2	1	13	3	1	1	2	26
at Syracuse•	1-10	0-7	0-0	0-1-1	2	2	2	1	0	0	22
Duke	6-9	4-7	2-2	0-2-2	0	18	2	1	1	0	26
vs. Notre Dame (ACC)	1-5	1-5	0-0	1-2-3	3	3	3	0	0	0	22
vs. Virginia Tech•	2-4	1-2	3-6	1-3-4	2	8	1	1	0	0	25
vs. Wisconsin (NCAA)•	2-4	2-3	2-2	0-1-1	2	8	1	0	0	0	26

under 5:00 to play after FSU had cut UNC's lead from seven points to two • Season-highs in points (19), field goals (7), three-pointers (5) and assists (tied with 4) against Louisville • Had tied his previous season highs with four threes and 14 points in just the first half vs. the Cardinals • Became the first Tar Heel to make five threes in a game all season • Matched his season high with 14 points vs. Northeastern • Made all four of his threepoint attempts and scored 12 points at Duke • Hit two threes, both in the final 5:41, and had four assists in the win over NC State • Second 3FG came with 4:09 to play after State cut UNC's 14-point lead to six • Season highs in field goals (five) and points (14) and tied his season high with four three-pointers at Florida State • Played a season-high 29 minutes and took a season-high 13 shots (10 3FGA) in Tallahassee • Scored 13 points and had four assists at Miami • His first blocked shot of the season led to a transition three-pointer by Leaky Black that gave UNC the lead with 1:42 to play • Made four three-pointers in a game for the first time vs. Notre Dame • Three with 2:22 to play gave Carolina a 62-61 lead • Made his first start at Georgia Tech, hitting three second-half three-pointers and adding a season-high four assists • The three 3FGs came in a span of 2:49. breaking a tie game and giving Carolina a 64-59 lead • Then-season-high 13 points, 10 in the second half, in the win over Kentucky (had scored six points in the first six games) • Was 3 for 3 from three-point range and 4 for 4 from the line vs. Kentucky • Hit back-to-back threes that tied the game at 49, then gave UNC the lead for good with a pair of free throws coming out of a TV break • Was plus 14 against the Wildcats • Had three assists and two steals and was the only Tar Heel with a positive plus-minus at lowa • Made Carolina's only three-pointer vs. Texas.

Prep: Averaged 26 points and 11 rebounds as a senior at Hopkins High School in Minnetonka, Minn., a suburb of Minneapolis. • Played for Coach Ken Novak • Named to the Star Tribune's All-Metro first team as a senior after leading the Royals to a 24-5 record and the 4-A section title • Hopkins was the state champion in 2019.

Personal: Born Kerwin Kamal Walton on Oct. 20, 2001, in Robbinsdale, Minn. • Son of Kerwin Walton and Dolores Perry • Chose No. 24 to honor Kobe Bryant • Excels at badminton and drawing • AAU teammate of current Tar Heel Dawson Garcia.

							WALTON	'S STATS											
Year	GP-GS	Min.	Ave.	FGM-A	Pct.	3FGM-A	Pct.	FTM-A	Pct.	Off	Def	Reb	Ave.	Α	T0	В	S	Pts	Ave.
2020-21	29-20	607	20.9	79-178	.444	58-138	.420	21-25	.840	8	42	50	1.7	53	34	5	15	237	8.2




25 – CREIGHTON LEBO 6-1, 170, Sophomore, Guard, Greenville, N.C.



Prep: Graduated from the Greenfield School in Wilson, N.C., where he played two seasons for Coach Rob Salter • Same high school as former Tar Heel Coby White • Selected to play in the North Carolina Independent Schools All-Star Game • Averaged 17 points in leading Greenfield to the 2019 1-A NCISAA state championship • Also attended J.H. Rose High School in Greenville, N.C.

Personal: Born Brian C Lebo on Sept. 8, 2001, in Cookeville, Tenn. • Son of Jeff and Melissa Lebo • His dad is in his first season as an assistant coach at UNC • Jeff played for the Tar Heels from 1985-89 (totaling 1,567 points, 580 assists and

42.8 percent from three-point range, second best in UNC history) and was a head coach for 20 seasons at Tennessee Tech, Chattanooga, Auburn and East Carolina • Member of the National Honor Society.



2020-21												
vs. UNLV 0-1 0-1 0-0 0-0-0 0	2020-21		3FG	FT	REB	PF	PTS	Α	T0	В	S	MP
vs. Stanford DNP vs. Texas DNP at lowa DNP NC Central DNP vs. Kentucky 0-0 0-0 0-0 0-0 0 0 0 0 0 0 0 0 0 0 0 0	Coll. of Charleston		0-0	0-0	0-1-1							
vs. Texas DNP at lowa DNP NC Central DNP vs. Kentucky 0-0 0-0 0-0 0-0 0 0 0 0 0 0 0 0 0 0 0 0		0-1	0-1	0-0	0-0-0	0	0	0	0	0	0	2
at lowa												
NC Central												
vs. Kentucky 0-0 0-0 0-0-0 0-0-0 0 <td></td>												
at NC State DNP at Georgia Tech DNP Notre Dame DNP at Miami DNP Syracuse DNP at Florida State DNP Wake Forest DNP NC State DNP at Pittsburgh DNP at Clemson DNP at Uuke DNP at Virginia 1-1 0-0 0-0 0-0-0 0 2 0 0 0 1 Northeastern 1-1 0-0 0-0 0-0-0 0 2 0 0 0 0 2 Louisville 1-1 0-0 0-0 0-0-0 0 2 0 0 0 0 2 Marquette DNP Florida State DNP at Syracuse DNP Duke DNP vs. Notre Dame (ACC) 0-0 0-0 0-0 0 0 0 0 0 0 1 0 0 3 vs. Virginia Tech DNP	NC Central				DNP							
at Georgia Tech DNP Notre Dame DNP at Miami DNP Syracuse DNP at Florida State DNP Wake Forest DNP NC State DNP at Pittsburgh DNP at Clemson DNP at Virginia 1-1 0-0 0-0 0-0 0 2 0 0 0 0 1 Northeastern 1-1 0-0 0-0 0-0 0 2 0 0 0 0 2 Louisville 1-1 0-0 0-0 0-0 0 0 2 0 0 0 0 2 Marquette DNP Florida State DNP at Syracuse DNP Duke DNP vs. Notre Dame (ACC) 0-0 0-0 0-0 0 0 0 0 1 0 0 0 1 0 0 3 vs. Virginia Tech DNP		0-0	0-0	0-0		0	0	0	0	0	0	0+
Notre Dame DNP	at NC State											
at Miami	at Georgia Tech				DNP							
Syracuse	Notre Dame											
at Florida State	at Miami				DNP							
Wake Forest DNP NC State DNP at Pittsburgh DNP at Clemson DNP at Duke DNP at Virginia 1-1 0-0 0-0 0-0 0-0 0 2 0 0 0 0 1 Northeastern 1-1 0-0 0-0 0-0 0-0 0 2 0 0 0 0 2 Louisville 1-1 0-0 0-0 0-0 0-0 0 2 0 0 0 0 2 Marquette DNP Florida State DNP at Syracuse DNP Duke DNP vs. Notre Dame (ACC) 0-0 0-0 0-0 1-0-1 0 0 0 0 1 0 0 3 vs. Virginia Tech DNP	Syracuse				DNP							
NC State	at Florida State				DNP							
at Pittsburgh DNP at Clemson DNP at Duke DNP at Virginia 1-1 0-0 0-0 0-0-0 0 2 0 0 0 0 1 Northeastern 1-1 0-0 0-0 0-0-0 0 2 0 0 0 0 2 Louisville 1-1 0-0 0-0 0-0-0 0 2 0 0 0 0 2 Marquette DNP Florida State DNP at Syracuse DNP Duke DNP vs. Notre Dame (ACC) 0-0 0-0 0-0 1-0-1 0 0 0 1 0 3 vs. Virginia Tech DNP	Wake Forest											
at Clemson at Duke	NC State				DNP							
at Duke	at Pittsburgh				DNP							
at Virginia 1-1 0-0 0-0 0-0-0 0 2 0 0 0 1 Northeastern 1-1 0-0 0-0 0-0-0 0 2 0 0 0 0 2 Louisville 1-1 0-0 0-0 0-0-0 0 2 0 0 0 0 2 Marquette DNP	at Clemson											
Northeastern	at Duke				DNP							
Marquette DNP Florida State DNP at Syracuse DNP Duke DNP vs. Notre Dame (ACC) 0-0 0-0 0-0 1-0-1 0 0 0 0 3 vs. Virginia Tech DNP Virginia Tech DNP Virginia Tech DNP	at Virginia	1-1	0-0	0-0	0-0-0	0		0	0		0	
Marquette DNP Florida State DNP at Syracuse DNP Duke DNP vs. Notre Dame (ACC) 0-0 0-0 0-0 1-0-1 0 0 0 0 3 vs. Virginia Tech DNP Virginia Tech DNP Virginia Tech DNP	Northeastern		0-0	0-0								2
Florida State	Louisville	1-1	0-0	0-0	0-0-0	0	2	0	0	0	0	2
at Syracuse DNP Duke DNP vs. Notre Dame (ACC) 0-0 0-0 0-0 1-0-1 0 0 0 1 0 3 vs. Virginia Tech DNP												
Duke DNP vs. Notre Dame (ACC) 0-0 0-0 1-0-1 0 0 1 0 3 vs. Virginia Tech DNP	Florida State											
vs. Notre Dame (ACC) 0-0 0-0 0-0 1-0-1 0 0 1 0 0 3 vs. Virginia Tech DNP	at Syracuse											
vs. Virginia Tech DNP	Duke											
	vs. Notre Dame (ACC)	0-0	0-0	0-0		0	0	0	1	0	0	3
vs. Florida State DNP	vs. Virginia Tech											
Diti	vs. Florida State				DNP							
vs. Wisconsin (NCAA) DNP	vs. Wisconsin (NCAA)				DNP							

							LEBO'S	STATS											
Year	GP-GS	Min.	Ave.	FGM-A	Pct.	3FGM-A	Pct.	FTM-A	Pct.	Off	Def	Reb	Ave.	Α	T0	В	S	Pts	Ave.
2020-21	7-0	10	1.5	3-4	.750	0-1	.000	0-0	-	1	1	2	0.3	0	1	0	0	6	0.9



34 – DUWE FARRIS 6-6, 215, Junior, Forward, Charlotte, N.C.



Prep: Played for Coach Scott Taylor at Myers Park High School in Charlotte • Averaged 9.9 points and 4.5 rebounds as a senior • Led Myers Park to a 22-9 overall record and 11-3 mark in conference play • Three-year starter.

Personal: Born Duwe Gallagher Farris on Sept. 1, 2000 • Son of Rip and Blair Farris • Majoring in political science • Played on the UNC Junior Varsity team in 2019-20 • Is a fourth-generation Tar Heel student-athlete • His father, Ray III, known as Rip, ran track at UNC in the late 1980s • His grandfather, Ray Jr., was quarterback from 1959-61, and later served on UNC's Board of Governors

• His great-grandfather, Ray, captained the football team in 1929 • His maternal grandfather, Doug Duwe, was an All-America swimmer at Texas in 1959 and 1961 • His sister, Sydeny, was graduated from UNC, and his brother, Oliver, is a high school senior • His mother owns a magazine devoted to interior design.



2020-21	FG	3FG	FT	REB	PF	PTS	Α	T0	В	S	MP
Coll. of Charleston	0-0	0-0	0-0	0-0-0	0	0	0	0	0	0	1
vs. UNLV	0-0	0-0	0-0	0-1-1	0	0	0	0	0	0	2
vs. Stanford				DNP							
vs. Texas				DNP							
at Iowa				DNP							
NC Central				DNP							
vs. Kentucky				DNP							
at NC State				DNP							
at Georgia Tech				DNP							
Notre Dame				DNP							
at Miami				DNP							
Syracuse				DNP							
at Florida State				DNP							
Wake Forest				DNP							
NC State				DNP							
at Pittsburgh				DNP							
at Clemson				DNP							
at Duke				DNP							
at Virginia	0-0	0-0	0-0	0-0-0	0	0	0	0	0	0	1
Northeastern	0-1	0-0	0-0	0-0-0	0	0	0	0	0	0	2
Louisville	0-1	0-0	0-0	1-0-1	0	0	0	0	0	0	2
Marquette				DNP							
Florida State				DNP							
at Syracuse				DNP							
Duke				DNP							
vs. Notre Dame (ACC)				DNP							
vs. Virginia Tech				DNP							
vs. Florida State				DNP							
vs. Wisconsin (NCAA)	0-0	0-0	0-0	0-0-0	0	0	0	0	0	0	1

							FARRIS'S	S STATS											
Year	GP-GS	Min.	Ave.	FGM-A	Pct.	3FGM-A	Pct.	FTM-A	Pct.	Off	Def	Reb	Ave.	Α	T0	В	S	Pts	Ave.
2020-21	6-0	8	1.3	0-2	.000	0-0	-	0-0	-	1	1	2	0.3	0	0	0	0	0	0.0



35 – RYAN McADOO 6-5, 210, Red-Shirt Senior, Forward, Boca Raton, Fla.



at Carolina: Played in 19 games in two seasons with the Tar Heels • Transferred to UNC from Florida Gulf Coast University, where he played in 2017-18 • Red-shirted at UNC in 2018-19 • Played in 14 games and scored five points as a freshman for the Eagles in 2017-18.

Prep: Played for Coach John O'Connell at the Saint Andrew's School in Boca Raton • Earned most improved player honors as a senior • Two-time district champions • Also played tennis for two years and ran cross country for four seasons • Also attended American Heritage School in Delray Beach, Fla.

Personal: Born Ryan Alexander McAdoo on April 30, 1999, in Miami • Son of Bob and Patrizia McAdoo • His father played for Dean Smith at Carolina for one season (1971-72) and is a member of the Naismith Memorial Basketball Hall of Fame • He scored 19.5 points and grabbed 10.1 rebounds, was the ACC Tournament MVP and led UNC to the Final Four • Was the No. 2 pick in the NBA Draft, was the NBA Rookie of the Year in 1973, NBA's MVP in 1975, five-time All-Star and member of the NBA's 75th Anniversary team • Won NBA titles with the Lakers as a player in 1983 and 1985 and with the Miami Heat as an assistant coach in 2006, 2012 and 2013 • Ryan has five siblings • His sister, Rasheeda, played tennis at Georgia Tech and is a professional tennis player • He was a member of the Italian Club in high school and speaks Italian fluently • Double majoring in exercise and sport science/sports administration and communications.



GAME-BY-GAME STATS	AT UN	IC										
2020-21	FG	3FG	FT	REB		PTS		-	TO	В	S	MP
Coll. of Charleston vs. UNLV	0-1	0-1	0-0	0-0-0	0	0	(0	0	0	<u>1</u>
vs. Stanford	0-1	0-0	0-0	DNP	U	0		,		U	U	
vs. Texas				DNP								
at Iowa				DNP								
NC Central				DNP							_	
vs. Kentucky	0-0	0-0	0-0	0-0-0	0	0	()	0	0	0	0+
at NC State at Georgia Tech				DNP DNP								
Notre Dame				DNP								
at Miami				DNP								
Syracuse				DNP								
at Florida State			DNI	P – ankle DNP								
Wake Forest NC State				DNP								
at Pittsburgh				DNP								
at Clemson				DNP								
at Duke				DNP								
at Virginia	0-0	0-0	0-0	0-0-0	0	0	(0	0	0	1
Northeastern Louisville	0-0	0-0	0-0	0-0-0	0	0	(0	0	0	3
Marquette	0-0	0-0	0-0	DNP	U	U)	U	U	U	
Florida State				DNP								
at Syracuse				DNP								
Duke	0-0	0-0	0-0	0-0-0	0	0	(0	0	0	1
vs. Notre Dame (ACC)	0-2	0-1	0-0	0-0-0	0	0		<u> </u>	0	0	0	4_
vs. Virginia Tech vs. Florida State				DNP DNP								
vs. Wisconsin (NCAA)	0-0	0-0	0-0	0-0-0	0	0	()	0	0	0	1
, , , , , , , , , , , , , , , , , , , ,					-	Ī			-	-	_	_
2019-20 Notre Dame	FG	3FG	FT	REB DNF		F P	TS	Α	TO	В	S	MP
at UNCW	0-1	0-0	0-0	0-0-0) :	3	0	0	0	0	0	1
at UNCW Gardner-Webb	0-0	0-0	0-0	0-0-0)	3 0	0	0	0	0	0	1
Gardner-Webb Elon			0-0	0-0-0)			_				
Gardner-Webb Elon vs. Alabama	0-0	0-0	0-0	0-0-0 0-0-0 DNF) (0	0	0	0	0	0	1
Gardner-Webb Elon vs. Alabama vs. Michigan	0-0	0-0	0-0	0-0-0 0-0-0 DNF) (0	0	0	0	0	0	1
Gardner-Webb Elon vs. Alabama vs. Michigan vs. Oregon	0-0	0-0	0-0	0-0-0 0-0-0 DNF DNF		0	0	0	0	0	0	1
Gardner-Webb Elon vs. Alabama vs. Michigan vs. Oregon Ohio State	0-0	0-0	0-0	0-0-0 0-0-0 DNF) (0	0	0	0	0	0	1
Gardner-Webb Elon vs. Alabama vs. Michigan vs. Oregon	0-0 0-0 0-0 0-0	0-0 0-0 0-0 0-0	0-0 0-0 0-0 1-2	0-0-0 0-0-0 DNF DNF DNF 0-0-0 1-0-1		0 0 0 0 0	0 0 0 1	0 0	0 0	0 0	0 0 0	1 1
Gardner-Webb Elon vs. Alabama vs. Michigan vs. Oregon Ohio State at Virginia Wofford at Gonzaga	0-0	0-0	0-0 0-0 0-0 1-2	0-0-0 0-0-0 DNF DNF 0-0-0 1-0-1 DNF 0-0-0		0	0	0 0	0 0	0 0	0 0	1 1
Gardner-Webb Elon vs. Alabama vs. Michigan vs. Oregon Ohio State at Virginia Wofford at Gonzaga vs. UCLA	0-0 0-0 0-0 0-0	0-0 0-0 0-0 0-0	0-0 0-0 0-0 1-2	0-0-0 0-0-0 DNF DNF 0-0-0 1-0-1 DNF 0-0-0 DNF		0 0 0 0 0	0 0 0 1	0 0 0	0 0	0 0 0	0 0 0	1 1 1 1
Gardner-Webb Elon vs. Alabama vs. Michigan vs. Oregon Ohio State at Virginia Wofford at Gonzaga vs. UCLA Yale	0-0 0-0 0-0 0-0	0-0 0-0 0-0 0-0	0-0 0-0 0-0 1-2	0-0-0 0-0-0 DNF DNF 0-0-0 1-0-1 DNF 0-0-0 DNF		0 0 0 0 0	0 0 0 1	0 0 0	0 0	0 0 0	0 0 0	1 1 1 1
Gardner-Webb Elon vs. Alabama vs. Michigan vs. Oregon Ohio State at Virginia Wofford at Gonzaga vs. UCLA Yale Georgia Tech	0-0 0-0 0-0 0-0	0-0 0-0 0-0 0-0	0-0 0-0 0-0 1-2	0-0-0 0-0-0 DNF DNF 0-0-0 1-0-1 DNF 0-0-0 DNF DNF		0 0 0 0 0	0 0 0 1	0 0 0	0 0	0 0 0	0 0 0	1 1 1 1
Gardner-Webb Elon vs. Alabama vs. Michigan vs. Oregon Ohio State at Virginia Wofford at Gonzaga vs. UCLA Yale	0-0 0-0 0-0 0-0	0-0 0-0 0-0 0-0	0-0 0-0 0-0 1-2	0-0-0 0-0-0 DNF DNF 0-0-0 1-0-1 DNF 0-0-0 DNF		0 0 0 0 0	0 0 0 1	0 0 0	0 0	0 0 0	0 0 0	1 1 1 1
Gardner-Webb Elon vs. Alabama vs. Michigan vs. Oregon Ohio State at Virginia Wofford at Gonzaga vs. UCLA Yale Georgia Tech Pittsburgh Clemson at Pittsburgh	0-0 0-0 0-0 0-0	0-0 0-0 0-0 0-0	0-0 0-0 0-0 1-2	0-0-C 0-0-C DNF DNF DNF DNF 0-0-C DNF O-0-C DNF DNF DNF DNF DNF DNF DNF		0 0 0 0 0	0 0 0 1	0 0 0	0 0	0 0 0	0 0 0	1 1 1 1
Gardner-Webb Elon vs. Alabama vs. Michigan vs. Oregon Ohio State at Virginia Wofford at Gonzaga vs. UCLA Yale Georgia Tech Pittsburgh Clemson at Pittsburgh at Virginia Tech	0-0 0-0 0-0 0-0	0-0 0-0 0-0 0-0	0-0 0-0 1-2	0-0-C 0-0-C DNF DNF DNF 0-0-C 1-0-1 DNF 0-0-C DNF DNF DNF DNF DNF DNF DNF DNF		0 0 0 0	0 0 1 0	0 0 0	0 0 0	0 0 0	0 0 0	1 1 1 1 0+
Gardner-Webb Elon vs. Alabama vs. Michigan vs. Oregon Ohio State at Virginia Wofford at Gonzaga vs. UCLA Yale Georgia Tech Pittsburgh Clemson at Pittsburgh at Virginia Tech Miami	0-0 0-0 0-0 0-0	0-0 0-0 0-0 0-0	0-0 0-0 1-2	0-0-C 0-0-C DNF DNF O-0-C 1-0-1 DNF O-0-C DNF		0 0 0 0 0	0 0 0 1	0 0 0	0 0 0	0 0 0	0 0 0	1 1 1 1
Gardner-Webb Elon vs. Alabama vs. Michigan vs. Oregon Ohio State at Virginia Wofford at Gonzaga vs. UCLA Yale Georgia Tech Pittsburgh Clemson at Pittsburgh at Virginia Tech Miami at NC State	0-0 0-0 0-0 0-0	0-0 0-0 0-0 0-0	0-0 0-0 1-2	0-0-C 0-0-C DNF DNF DNF O-0-C 1-0-1 DNF O-0-C DNF		0 0 0 0	0 0 1 0	0 0 0	0 0 0	0 0 0	0 0 0	1 1 1 1 0+
Gardner-Webb Elon vs. Alabama vs. Michigan vs. Oregon Ohio State at Virginia Wofford at Gonzaga vs. UCLA Yale Georgia Tech Pittsburgh Clemson at Pittsburgh at Virginia Tech Miami at NC State Boston College	0-0 0-0 0-0 0-0	0-0 0-0 0-0 0-0	0-0 0-0 1-2	0-0-C 0-0-C DNF DNF DNF O-0-C 1-0-1 DNF		0 0 0 0	0 0 1 0	0 0 0	0 0 0	0 0 0	0 0 0	1 1 1 1 0+
Gardner-Webb Elon vs. Alabama vs. Michigan vs. Oregon Ohio State at Virginia Wofford at Gonzaga vs. UCLA Yale Georgia Tech Pittsburgh Clemson at Pittsburgh at Virginia Tech Miami at NC State	0-0 0-0 0-0 0-0	0-0 0-0 0-0 0-0	0-0 0-0 1-2	0-0-C 0-0-C DNF DNF DNF O-0-C 1-0-1 DNF O-0-C DNF		0 0 0 0	0 0 1 0	0 0 0	0 0 0	0 0 0	0 0 0	1 1 1 1 0+
Gardner-Webb Elon vs. Alabama vs. Michigan vs. Oregon Ohio State at Virginia Wofford at Gonzaga vs. UCLA Yale Georgia Tech Pittsburgh Clemson at Pittsburgh at Virginia Tech Miami at NC State Boston College at Florida State Duke at Wake Forest	0-0 0-0 0-0 0-0	0-0 0-0 0-0 0-0	0-0 0-0 1-2	0-0-C 0-0-C DNF DNF DNF O-0-C 1-0-1 DNF O-0-C DNF		0 0 0 0	0 0 1 0	0 0 0	0 0 0	0 0 0	0 0 0	1 1 1 1 0+
Gardner-Webb Elon vs. Alabama vs. Michigan vs. Oregon Ohio State at Virginia Wofford at Gonzaga vs. UCLA Yale Georgia Tech Pittsburgh Clemson at Pittsburgh at Virginia Tech Miami at NC State Boston College at Florida State Duke at Wake Forest Virginia	0-0 0-0 0-0 0-0	0-0 0-0 0-0 0-0	0-0 0-0 1-2	0-0-C 0-0-C DNF DNF DNF O-0-C 1-0-1 DNF		0 0 0 0	0 0 1 0	0 0 0	0 0 0	0 0 0	0 0 0	1 1 1 1 0+
Gardner-Webb Elon vs. Alabama vs. Michigan vs. Oregon Ohio State at Virginia Wofford at Gonzaga vs. UCLA Yale Georgia Tech Pittsburgh Clemson at Pittsburgh at Virginia Tech Miami at NC State Boston College at Florida State Duke at Wake Forest Virginia at Notre Dame	0-0 0-0 0-0 0-0 0-0	0-0 0-0 0-0 0-0 0-0	0-0 0-0 1-2 0-0	0-0-C 0-0-C DNF DNF 0-0-C 1-0-1 DNF		000000000000000000000000000000000000000	0 0 1 0	0 0 0	0 0 0	0 0 0	0 0 0	1 1 1 0+
Gardner-Webb Elon vs. Alabama vs. Michigan vs. Oregon Ohio State at Virginia Wofford at Gonzaga vs. UCLA Yale Georgia Tech Pittsburgh Clemson at Pittsburgh at Virginia Tech Miami at NC State Boston College at Florida State Duke at Wake Forest Virginia at Notre Dame at Louisville	0-0 0-0 0-0 0-0	0-0 0-0 0-0 0-0	0-0 0-0 1-2 0-0	0-0-C 0-0-C DNF DNF 0-0-C 1-0-1 DNF		0 0 0 0	0 0 1 0	0 0 0	0 0 0	0 0 0	0 0 0	1 1 1 1 0+
Gardner-Webb Elon vs. Alabama vs. Michigan vs. Oregon Ohio State at Virginia Wofford at Gonzaga vs. UCLA Yale Georgia Tech Pittsburgh Clemson at Pittsburgh at Virginia Tech Miami at NC State Boston College at Florida State Duke at Wake Forest Virginia at Notre Dame at Louisville NC State	0-0 0-0 0-0 0-0 0-0	0-0 0-0 0-0 0-0 0-0	0-0 0-0 1-2 0-0	0-0-C 0-0-C 0-0-C 0-0-C 0-0-C 0-0-C 0-0-C 1-0-1 0-0-C		000000000000000000000000000000000000000	0 0 1 0	0 0 0	0 0 0	0 0 0	0 0 0	1 1 1 0+
Gardner-Webb Elon vs. Alabama vs. Michigan vs. Oregon Ohio State at Virginia Wofford at Gonzaga vs. UCLA Yale Georgia Tech Pittsburgh Clemson at Pittsburgh at Virginia Tech Miami at NC State Boston College at Florida State Duke at Wake Forest Virginia at Notre Dame at Louisville	0-0 0-0 0-0 0-0 0-0	0-0 0-0 0-0 0-0 0-0	0-0 0-0 1-2 0-0	0-0-C 0-0-C DNF DNF 0-0-C 1-0-1 DNF		000000000000000000000000000000000000000	0 0 1 0	0 0 0	0 0 0	0 0 0	0 0 0	1 1 1 0+
Gardner-Webb Elon vs. Alabama vs. Michigan vs. Oregon Ohio State at Virginia Wofford at Gonzaga vs. UCLA Yale Georgia Tech Pittsburgh Clemson at Pittsburgh at Virginia Tech Miami at NC State Boston College at Florida State Duke at Wake Forest virginia at Notre Dame at Louisville NC State at Syracuse Wake Forest at Duke	0-0 0-0 0-0 0-0 0-0	0-0 0-0 0-0 0-0 0-0	0-0 0-0 1-2 0-0	0-0-C 0-0-C DNF DNF 0-0-C 1-0-1 DNF		000000000000000000000000000000000000000	0 0 1 0	0 0 0	0 0 0	0 0 0	0 0 0	1 1 1 1 1 1 0+
Gardner-Webb Elon vs. Alabama vs. Michigan vs. Oregon Ohio State at Virginia Wofford at Gonzaga vs. UCLA Yale Georgia Tech Pittsburgh Clemson at Pittsburgh at Virginia Tech Miami at NC State Boston College at Florida State Duke at Wake Forest Virginia at Notre Dame at Louisville NC State BC State BC State BC State Duke AT Wake Forest Virginia AT Notre Dame AT Louisville NC State AT Syracuse Wake Forest	0-0 0-0 0-0 0-0 0-0	0-0 0-0 0-0 0-0 0-0	0-0 0-0 1-2 0-0 0-0	0-0-C DNP DNP DNP O-0-C DNP		000000000000000000000000000000000000000	0 0 1 0	0 0 0	0 0 0	0 0 0	0 0 0	1 1 1 0+

						MC	ADOO'S C	AREER STAT	s										
at FGCU	GP-GS	Min.	Ave.	FGM-A	Pct.	3FGM-A	Pct.	FTM-A	Pct.	Off	Def	Reb	Ave.	Α	T0	В	S	Pts	Ave.
2017-18	14-0	25	1.8	1-7	.143	0-2	.000	3-6	.500	0	3	3	0.2	0	3	0	2	5	0.4
at UNC	GP-GS	Min.	Ave.	FGM-A	Pct.	3FGM-A	Pct.	FTM-A	Pct.	Off	Def	Reb	Ave.	Α	TO	В	S	Pts	Ave.
2019-20	10-0	12	1.2	0-2	.000	0-0	_	1-2	.500	1	0	1	0.1	1	0	0	0	1	0.1
2020-21	9-0	17	1.9	0-4	.000	0-2	.000	0-0	.000	0	1	1	0.1	1	1	0	0	0	0.0
UNC Totals	19-0	29	1.5	0-6	.000	0-2	.000	1-2	.500	1	1	2	0.1	2	1	0	0	1	0.1
Combined	33-0	54	1.6	1-13	.077	0-4	.000	4-8	.500	1	4	5	0.2	2	4	0	2	6	0.2

(2)

45 – BRADY MANEK 6-9, 230, Graduate Student, Forward, Harrah, Okla.



Graduate student • Four-year starter at forward at the University of Oklahoma, where he was the 14th-leading scorer in Sooner history • Graduated from OU with a degree in business administration/management in December 2020 • Graduated in seven semesters • Earned third-team Academic All-America honors in 2021 • Three-time member of the Academic All-Big 12 team, including 2020-21, when he was one of only two players in the league nominated with a 4.0 grade point average • Two-time CoSIDA Academic all-district honoree • Started 111 of 122 games, scoring 1,459 points with 681 rebounds, 101 blocks and 61 steals • Averaged 10.6 points and 5.6 rebounds and shot

45.4 percent from the floor, 37.4 percent from three and 74.6 percent from the free throw line • Made 235 three-pointers, fifth-most in OU history • Became the tallest player in Big 12 history to make 200 threes and the first with 200 threes and 100 blocks • Is the only Sooner to compile 1,000 points, 500 rebounds, 200 three-pointers and 100 blocks • Scored in double figures 75 times, grabbed 10 or more rebounds 11 times and had eight double-doubles • Career highs include 31 points against TCU (1/18/20), eight three-pointers against UT San Antonio (12/3/20) and 15 rebounds against lowa State (2/6/21) • Made multiple three-pointers 63 times with five or more nine times (eight once, seven twice, six twice and five four times).

2020-21: Averaged 10.8 points and 5.0 rebounds and shot 37.5 percent from three (48 of 128) in 25 games • Third-team Academic All-America • Helped lead OU to a 16-11 record and No. 8 seed in the NCAA West Region where the Sooners defeated No. 9 Missouri and lost to top-seed Gonzaga • Second on the Sooners in three-pointers, three-point percentage and blocks (19) and third in scoring and rebounding • Led OU in scoring four times and rebounding five times • Season-high 29 points on 8 of 11 shooting from three-point range in the season opener against UT San Antonio • The eight threes were a career high and matched the season high by any Sooner • Scored in double figures 14 times • Scored 20 at Oklahoma State, 19 against Kansas in the Big 12 Tournament, 19 in the NCAA first round win over Missouri, 17 at Xavier and 17 against Oral Roberts • Made multiple three-pointers 11 times, including eight vs. UTSA, five against Missouri and four vs. Iowa State in the Big 12 Tourney • Did not play against Kansas (1/9/21) and TCU (1/12/21) due to Covid protocols • Played in 106 consecutive games before missing those two • Selected to Academic All-Big 12 team for the third year in a row and CoSIDA Academic all-district team for the second straight year.

2019-20: Third-team All-Big 12 • Started all 31 games and averaged 14.4 points, 6.2 rebounds and 1.2 blocks in 30.5 minutes • Made 71 of 187 (38 percent) from three-point range • Led OU in field goal percentage (.453), threes and three-point percentage, was second in rebounding and third in scoring • Ranked third in the Big 12 in field goal percentage, fourth in threes, eighth in scoring, ninth in blocks and 12th in rebounding • Only Big 12 player with multiple 30-point games (career-high 31 against TCU and 30 four games later against Oklahoma State) • Scored in double figures 25 times and had three double-doubles • Averaged 13.6 points, 6.1 rebounds and 2.3 three-pointers in Big 12 play • His 41 threes were the second most in conference play • Made multiple three-pointers 19 times with seven twice and three or more 12 times • Helped lead the Sooners to back-to-back wins over Top 25 teams with 15 points and seven rebounds against both No. 22 Texas Tech and No. 20 West Virginia • Scored 22 first-half points and finished with a career-high 11 field goals in 18 attempts, seven threes and 30 points in Norman against Oklahoma State • Made seven of nine threes and reached the 1,000-point mark on 1/18/20



in his career-high 31-point performance against TCU • Had 21 points, 10 rebounds and a career-best four steals at Baylor.

2018-19: All-Big 12 honorable mention selection • Started all 34 games and averaged 12.2 points and 5.9 rebounds • Shot 46.9 percent from the field and 35.8 from three • Second on the team in scoring and three-pointers and third in rebounding • Scored in double figures 24 times with highs of 22 against West Virginia in the Big 12 Tournament and 21 in a home win over Kansas • Averaged 17.7 points in three postseason games (22 vs. West Virginia, 18 in NCAA first round win over Ole Miss and 13 in the second round vs. eventual national champion Virginia) • Grabbed 10 or rebounds six times and had five double-doubles • Season-high 12 rebounds against UT Rio Grande Valley • Made multiple three-pointers 17 times with a high of five against Notre Dame • Made his first five threes against the Irish • Combined to make 8 of 13 3FGs in back-to-back games against West Virginia and Iowa State • Opened the season with double-doubles in each of the first three games, becoming the first Sooner to do that since Blake Griffin in 2008-09.

2017-18: Started 26 of 32 games, averaging 10.2 points and 5.2 rebounds • Shot 46.6 percent from the floor and 38.3 from three-point range • Made 59 threes, the fourth-most ever by an OU freshman • Teammate of Trae Young, who also was a freshman that season • Named to the Academic All-Big 12 Rookie team • Scored 312 points, the 12th most by a Sooner freshman • Scored in double figures 15 times, including four games with 20 or more (season-high 28 against Oklahoma State, 22 against North-western State and TCU and 21 in a win at third-ranked Wichita State) • Season-high 13 rebounds at TCU • Multiple three-pointers 16 times with a high of six against Oklahoma State and TCU and five at Wichita State • Made 6 of 8 threes against Oklahoma State and 6 of 9 against TCU • Earned Big 12 Newcomer-of-the-Week honors for his 21-point performance at Wichita State • Started his first collegiate game, scoring 11 points with six rebounds against Omaha.

Prep: Averaged 24.3 points, 11.6 rebounds and 2.2 assists as a senior at Harrah High School • Selected by The Oklahoman as its Little All-City Player of the Year in 2016 and 2017 • Named to the Oklahoma Coaches Association All-State First Team in 2017.

Personal: Brady Reece Manek is the son of Cary and Tina Manek • Born Sept. 4, 1998, in Edmond, Okla. • Earned a 4.0 GPA at Harrah High School • His parents played basketball at Oklahoma Christian • His older brother, Kellen, played basketball at Southeastern Oklahoma State.

	MANEK'S STATS AT OKLAHOMA																		
Year	GP-GS	Min.	Ave.	FGM-A	Pct.	3FGM-A	Pct.	FTM-A	Pct.	Off	Def	Reb	Ave.	Α	T0	В	S	Pts	Ave.
2017-18	32-26	759	23.7	124-266	.466	59-154	.383	18-30	.600	40	125	165	5.2	15	23	22	11	325	10.2
2018-19	34-34	944	27.8	152-324	.469	57-159	.358	55-72	.764	49	151	200	5.9	26	46	23	23	416	12.2
2019-20	31-31	944	30.5	158-349	.453	71-187	.380	60-77	.779	42	149	191	6.2	27	26	37	14	447	14.4
2020-21	25-20	628	25.1	100-237	.422	48-128	.375	23-30	.767	31	94	125	5.0	21	22	19	13	271	10.8
Totals	122-111	3275	26.8	534-1176	.454	235-628	.374	156-209	.746	162	519	681	5.6	89	117	101	61	1459	10.6

MANEK'S GAME-BY-0	GAME STA	ATS AT C	KLAHON	ЛА							
2020-21	FG	3FG	FT	REB	PF	PTS	Α	TO	В	S	MP
UTSA•	9-15	8-11	3-3	1-4-5	1	29	0	1	2	1	24
at TCU•	6-13	1-4	1-2	1-5-6	2	14	0	2	2	0	33
at Xavier•	6-11	3-6	2-2	1-3-4	3	17	1	1	0	1	34
Florida A&M●	4-9	2-5	0-0	0-3-3	1	10	0	0	0	0	21
Oral Roberts•	7-16	3-9	0-0	4-5-9	1	17	1	2	2	1	29
Houston Baptist•	6-12	1-5	0-0	0-2-2	2	13	0	0	0	0	20
Texas Tech•	1-7	0-1	0-0	0-2-2	2	2	1	3	3	0	23
West Virginia•	3-9	1-5	0-0	3-3-6	2	7	3	0	0	0	26
at Baylor•	4-10	2-5	0-0	1-2-3	3	10	1	0	0	1	29
Kansas State	2-6	1-3	1-2	1-0-1	2	6	0	0	1	0	11
Kansas	2-5	1-3	0-0	1-4-5	0	5	0	2	0	1	21
at Texas	0-5	0-2	1-2	0-0-0	1	1	0	0	0	0	8
Alabama	5-13	1-6	1-1	1-5-6	2	12	0	1	0	0	23
at Texas Tech	4-10	2-4	1-2	2-5-7	2	11	0	1	2	0	28
Iowa State●	4-7	1-4	0-0	2-13-15	1	9	4	2	0	1	32
at West Virginia•	4-8	3-7	0-0	2-7-9	4	11	2	0	0	1	39
at Iowa State•	1-7	0-4	2-2	2-2-4	1	4	0	1	0	0	17
at Kansas State•	1-7	0-5	0-0	1-0-1	1	2	1	0	0	0	16
Oklahoma State•	3-6	1-2	1-2	1-4-5	4	8	0	1	1	0	23
at Oklahoma State•	7-14	4-9	2-2	5-4-9	2	20	4	2	1	2	38
Texas•	5-8	3-6	0-0	2-0-2	2	13	1	0	0	2	24
vs. Iowa State (B1	2) 2-6	1-4	4-6	0-7-7	1	9	0	0	1	0	19
vs. Kansas•	7-12	3-6	2-2	0-6-6	4	19	2	3	3	1	32
vs. Missouri • (NCA)	4)6-13	5-9	2-2	0-3-3	2	19	0	0	0	1	33
vs. Gonzaga•	1-8	1-3	0-0	0-5-5	2	3	0	0	1	0	25
2019-20	FG	3FG	FT	REB	PF	PTS	Α	TO	В	S	MP
UTSA•	6-13	0-5	4-5	2-3-5	1	16	1	3	3	1	30
vs. Minnesota•	6-12	3-6	2-3	2-8-10	3	17	2	2	2	1	33
vs. Oregon State•	3-9	2-6	2-2	2-5-7	2	10	2	1	1	0	31
William & Mary•	4-13	2-7	0-0	0-3-3	1	10	0	1	0	1	25
MD-Eastern Shore•	6-11	1-3	3-4	2-5-7	0	16	1	1	0	1	21
vs. Stanford•	4-11	2-6	0-0	0-5-5	1	10	0	1	2	0	24
vs. Missouri•	5-13	4-9	3-4	0-1-1	2	17	1	1	0	0	33
at North Texas•	6-11	1-4	3-4	1-7-8	2	16	2	0	0	0	30
at Wichita State•	5-7	4-4	0-0	1-5-6	2	14	0	1	4	0	32
at Creighton•	6-12	2-5	3-3	2-5-7	1	17	0	0	2	0	36
UCF•	5-11	3-7	0-0	3-7-10	3	13	0	0	2	1	35_
Texas-RGV•	8-13	4-8	9-10	1-6-7	0	29	1	0	1	0	27
Kansas State•	3-10	0-4	3-3	2-7-9	1_	9	1	1	0	0	31
at Texas•	2-8	1-3	3-4	1-1-2	2	8	2	0	0	0	24
at Iowa State•	6-7	5-6	0-0	0-4-4	2	17	0	0	2	0	35
Kansas•	4-16	2-7	0-0	3-4-7	1	10	0	1	2	0	38
TCU•	10-15	7-9	4-5	3-6-9	2	31	1	1	1	1	33
at Baylor•	7-13	4-8	3-4	2-8-10	2	21	0	1	0	4	32
Mississippi State•	6-11	2-7	4-4	0-6-6	1_	18	1	0	2	0	32
at Kansas State•	1-5	0-3	3-4	1-5-6	0	5	1	0	3	1	23
Oklahoma State•	11-18	7-13	1-2	2-4-6	2	30	4	2	1	0	37
at Texas Tech•	8-14	1-6	2-3	0-5-5	3	19	1	1	0	0	35
West Virginia•	4-14	3-8	0-0	1-7-8	2	11	0	4	2	0	32
lowa State●	7-10	4-5	0-0	2-3-5	1	18	3	0	0	1	31
at Kansas•	3-8	1-6	0-0	1-4-5	2	7	0	0	1	0	24
Baylor•	4-11	1-6	1-2	0-4-4	1	10	0	1	0	0	35
at Oklahoma State•		0-4	0-0	1-5-6	3	2	0	0	0	0	30
Texas Tech•	7-15	0-5	1-3	3-4-7	2	15	0	0	1	0	28
at West Virginia•	6-11	3-7	0-0	2-5-7	1	15	2	1	2	1	31
Texas•	2-12	0-5	6-8	1-7-8	0	10	0	1	3	1	31
at TCU•	2-7	2-5	0-0	1-0-1	1	6	1	1	0	0	25

2018-19	FG	3FG	FT	REB	PF	PTS	Α	T0	В	S	MP
at Texas-RGV•	4-8	2-5	2-4	3-9-12	2	12	2	4	2	1	30
at UTSA• Wofford•	4-11 6-13	1-5 3-7	1-2 3-3	2-9-11	2	10 18	1	0	0	0	30
vs. Florida•	2-7	0-4	2-2	1-9-10	2	6	1	1	0	2	30
vs. Wisconsin•	1-5	1-2	0-1	2-3-5	0	3	0	1	0	1	27
vs. Dayton•	1-8	0-5	1-1	2-5-7	0	3	1	0	0	0	21
North Texas•	3-8	1-3	3-4	0-8-8	1	10	3	3	2	3	27
vs. Notre Dame•	6-10	5-8	0-0	1-7-8	1	17	1	1	0	0	36
Wichita State ■ Wichita State	2-11	0-5	4-7	1-2-3	2	8	0	1	0	1	26
USC• Creighton•	5-11 7-10	2-4	3-5 2-2	3-2-5 3-2-5	3	15 18	1	3	0	0	<u>26</u> 17
at Northwestern•	3-7	1-3	2-2	2-3-5	4	9	0	4	1	1	27
at Kansas•	6-13	1-4	3-5	5-6-11	0	16	0	0	1	1	32
Oklahoma State•	4-12	1-5	6-8	1-4-5	1	15	0	1	1	0	30
at Texas Tech	4-10	3-6	2-2	3-4-7	0	13	1	1	0	0	30
TCU•	5-11	2-5	0-0	1-4-5	0	12	0	0	4	0	30
Kansas State•	2-4	1-3	0-0	0-5-5	0	5	0	1	0	0	25
at Texas•	4-10	1-5	0-0	1-4-5	0	9	0	0	2	2	29
at Oklahoma State Vanderbilt	6-11	2-6 2-6	1-1 2-2	1-2-3 1-3-4	<u>1</u> 2	15 16	1	<u>1</u> 2	0	0	27
Baylor•	1-4	1-3	0-0	0-5-5	1	3	0	1	0	0	27
at West Virginia•	7-10	4-6	0-0	2-2-4	1	18	0	4	0	0	27
Iowa State•	6-9	4-7	0-0	0-2-2	1	16	2	1	2	0	25
Texas Tech•	5-10	1-4	0-0	3-8-11	2	11	1	2	1	1	32
at Baylor•	4-9	0-3	3-4	3-2-5	1	11	1	1	0	2	30
at TCU•	5-12	2-4	2-2	2-5-7	1	14	4	1	1	1	29
Texas•	5-7	2-3	0-0	0-5-5	2	12	1	2	0	0	30
at Iowa State•	4-7	1-3	0-0	0-0-0	2	9	0	2	0	0	18
West Virginia•	4-9	1-4	5-5	1-5-6	3	14	2	2	2	2	29
Kansas• at Kansas State•	8-14 1-4	3-7 0-2	2-2	0-5-5 1-4-5	1 1	21	0	2	0	0	32 27
vs. WVU • (B12)	9-16	2-6	2-2	1-3-4	3	22	0	0	0	0	31
vs. Ole Miss• (NCAA		2-3	2-2	0-1-1	2	18	0	0	0	3	26
vs. Virginia•	5-13	3-9	0-0	1-4-5	1	13	0	0	0	0	29
G											
2017-18	FG	3FG	FT	REB	PF	PTS	Α	T0	В	S	MP
Omaha•	5-7	1-3	0-0	1-5-6	0	11	1	2	1	0	23
Omaha• Ball State•	5-7 6-8	1-3 4-5	0-0 0-1	1-5-6 0-4-4	0	11	1	0	1	0	23
Omaha• Ball State• vs. Arkansas•	5-7 6-8 3-8	1-3	0-0 0-1 0-0	1-5-6	0	11 16 6	1 1	2	1 2	0	23 24 27
Omaha• Ball State•	5-7 6-8	1-3 4-5 0-5	0-0 0-1	1-5-6 0-4-4 1-7-8	0 1 1	11	1	0 2	1	0 0	23
Omaha• Ball State• vs. Arkansas• vs. Portland•	5-7 6-8 3-8 2-6	1-3 4-5 0-5 2-4	0-0 0-1 0-0 0-0	1-5-6 0-4-4 1-7-8 2-4-6	0 1 1 0 2 0	11 16 6 6 4 4	1 1 2 1 1	2 0 2 0	1 2 1 1 1	0 0 0 1 0	23 24 27 18 22 31
Omaha Ball State vs. Arkansas vs. Portland vs. North Texas UTSA	5-7 6-8 3-8 2-6 2-8 2-7 3-5	1-3 4-5 0-5 2-4 0-4 0-3 2-4	0-0 0-1 0-0 0-0 0-1 0-0 0-0	1-5-6 0-4-4 1-7-8 2-4-6 2-4-6 2-5-7 1-5-6	0 1 1 0 2 0 2	11 16 6 6 4 4 8	1 1 2 1 1 0	2 0 2 0 2 1 0	1 2 1 1 1	0 0 0 1 0 1	23 24 27 18 22 31 22
Omaha Ball State vs. Arkansas vs. Portland vs. North Texas uTSA vs. USC	5-7 6-8 3-8 2-6 2-8 2-7 3-5 6-14	1-3 4-5 0-5 2-4 0-4 0-3 2-4 3-8	0-0 0-1 0-0 0-0 0-1 0-0 0-0 0-2	1-5-6 0-4-4 1-7-8 2-4-6 2-4-6 2-5-7 1-5-6 2-1-3	0 1 1 0 2 0 2	11 16 6 6 4 4 8 15	1 1 2 1 1 0 0	2 0 2 0 2 1 0	1 2 1 1 1 1 0	0 0 0 1 0 1 0	23 24 27 18 22 31 22 28
Omaha Ball State vs. Arkansas vs. Portland vs. North Texas UTSA vs. USC at Wichita State	5-7 6-8 3-8 2-6 2-8 2-7 3-5 6-14 8-16	1-3 4-5 0-5 2-4 0-4 0-3 2-4 3-8 5-13	0-0 0-1 0-0 0-0 0-1 0-0 0-0 0-2 0-0	1-5-6 0-4-4 1-7-8 2-4-6 2-4-6 2-5-7 1-5-6 2-1-3 0-2-2	0 1 1 0 2 0 2 0 2	11 16 6 6 4 4 8 15 21	1 1 2 1 1 0 0	2 0 2 0 2 1 0 0	1 2 1 1 1 1 0	0 0 0 1 0 1 0 0	23 24 27 18 22 31 22 28 30
Omaha Ball State vs. Arkansas vs. Portland vs. North Texas UTSA vs. USC at Wichita State Northwestern State	5-7 6-8 3-8 2-6 2-8 2-7 3-5 6-14 8-16	1-3 4-5 0-5 2-4 0-4 0-3 2-4 3-8 5-13 4-6	0-0 0-1 0-0 0-0 0-1 0-0 0-0 0-2 0-0	1-5-6 0-4-4 1-7-8 2-4-6 2-4-6 2-5-7 1-5-6 2-1-3 0-2-2 0-2-2	0 1 1 0 2 0 2 0 1	11 16 6 6 4 4 8 15 21 22	1 1 2 1 1 0 0 0	2 0 2 0 2 1 0 0 0	1 2 1 1 1 1 0 1	0 0 0 1 0 1 0 0 0	23 24 27 18 22 31 22 28 30 20
Omaha Ball State vs. Arkansas vs. Portland vs. North Texas UTSA vs. USC at Wichita State Northwestern State Northwestern	5-7 6-8 3-8 2-6 2-8 2-7 3-5 6-14 8-16 9-11 3-5	1-3 4-5 0-5 2-4 0-4 0-3 2-4 3-8 5-13 4-6 2-3	0-0 0-1 0-0 0-0 0-1 0-0 0-0 0-2 0-0 0-0 3-3	1-5-6 0-4-4 1-7-8 2-4-6 2-4-6 2-5-7 1-5-6 2-1-3 0-2-2 0-2-2 1-7-8	0 1 1 0 2 0 2 0 1 1 1	11 16 6 6 4 4 8 15 21 22	1 1 2 1 1 0 0 0 0	2 0 2 0 2 1 0 0 0 2 2 0	1 2 1 1 1 1 0 1 1	0 0 0 1 0 1 0 0 0 2 1	23 24 27 18 22 31 22 28 30 20
Omaha Ball State vs. Arkansas vs. Portland vs. North Texas UTSA vs. USC at Wichita State Northwestern at TCU Ball State Vs. Northwestern at TCU	5-7 6-8 3-8 2-6 2-8 2-7 3-5 6-14 8-16 9-11 3-5 1-4	1-3 4-5 0-5 2-4 0-4 0-3 2-4 3-8 5-13 4-6 2-3 0-1	0-0 0-1 0-0 0-0 0-1 0-0 0-0 0-2 0-0 0-0 3-3 0-0	1-5-6 0-4-4 1-7-8 2-4-6 2-4-6 2-5-7 1-5-6 2-1-3 0-2-2 0-2-2	0 1 1 0 2 0 2 0 1 1 1 2	11 16 6 6 4 4 8 15 21 22 11	1 1 2 1 1 0 0 0	2 0 2 0 2 1 0 0 0	1 2 1 1 1 1 0 1 1 0	0 0 0 1 0 1 0 0 0	23 24 27 18 22 31 22 28 30 20 19 26
Omaha Ball State vs. Arkansas vs. Portland vs. North Texas UTSA vs. USC at Wichita State Northwestern State Northwestern	5-7 6-8 3-8 2-6 2-8 2-7 3-5 6-14 8-16 9-11 3-5	1-3 4-5 0-5 2-4 0-4 0-3 2-4 3-8 5-13 4-6 2-3	0-0 0-1 0-0 0-0 0-1 0-0 0-0 0-2 0-0 0-0 3-3	1-5-6 0-4-4 1-7-8 2-4-6 2-4-6 2-5-7 1-5-6 2-1-3 0-2-2 0-2-2 1-7-8 0-13-13	0 1 1 0 2 0 2 0 1 1 1	11 16 6 6 4 4 8 15 21 22	1 1 2 1 1 0 0 0 0 0	2 0 2 0 2 1 0 0 0 2 0 2	1 2 1 1 1 1 0 1 1	0 0 0 1 0 0 0 0 2 1	23 24 27 18 22 31 22 28 30 20
Omaha Ball State vs. Arkansas vs. Portland vs. North Texas UTSA vs. USC at Wichita State Northwestern at TCU Oklahoma State Oklahoma State	5-7 6-8 3-8 2-6 2-8 2-7 3-5 6-14 8-16 9-11 3-5 1-4 9-11	1-3 4-5 0-5 2-4 0-3 2-4 3-8 5-13 4-6 2-3 0-1 6-8	0-0 0-1 0-0 0-0 0-1 0-0 0-0 0-2 0-0 0-0 3-3 0-0 4-6	1-5-6 0-4-4 1-7-8 2-4-6 2-4-6 2-5-7 1-5-6 2-1-3 0-2-2 0-2-2 1-7-8 0-13-13 0-2-2	0 1 1 0 2 0 2 0 1 1 2 1 3	11 16 6 6 4 4 8 15 21 22 11 2	1 1 2 1 1 0 0 0 0 2 0	2 0 2 0 2 1 0 0 0 2 0 2 0 2	1 1 2 1 1 1 1 0 1 1 0 1	0 0 0 1 0 1 0 0 0 2 1 0	23 24 27 18 22 31 22 28 30 20 19 26 23
Omaha Ball State vs. Arkansas vs. Portland vs. North Texas UTSA vs. USC at Wichita State Northwestern State Northwestern at TCU Oklahoma State at West Virginia Texas Tech TCU	5-7 6-8 3-8 2-6 2-8 2-7 3-5 6-14 8-16 9-11 3-5 1-4 9-11 0-2 2-6 7-13	1-3 4-5 0-5 2-4 0-3 2-4 3-8 5-13 4-6 2-3 0-1 6-8 0-1 0-2 6-9	0-0 0-1 0-0 0-1 0-0 0-0 0-2 0-0 0-0 3-3 0-0 4-6 0-0 0-0 2-4	1-5-6 0-4-4 1-7-8 2-4-6 2-5-7 1-5-6 2-1-3 0-2-2 1-7-8 0-13-13 0-2-2 3-3-6 0-1-1 0-5-5	0 1 1 0 2 0 2 0 1 1 2 1 3 0 1	11 16 6 6 4 4 8 15 21 22 11 2 28 0 4 22	1 1 2 1 1 0 0 0 0 2 0 0 0 0	2 0 2 0 0 0 0 0 0 2 1 0 0 0 2 1 0 0 0 1 1 0 0 1 1 0 1 0	1 1 2 1 1 1 1 0 1 1 1 1 1 0 0	0 0 1 0 0 0 0 2 1 0 0 0 0 0 0	23 24 27 18 22 31 22 28 30 20 19 26 23 23 13 36
Omaha Ball State vs. Arkansas vs. Portland vs. North Texas UTSA vs. USC at Wichita State Northwestern State Northwestern at TCU Oklahoma State at West Virginia Texas Tech TCU at Kansas State	5-7 6-8 3-8 2-6 2-8 2-7 3-5 6-14 8-16 9-11 3-5 1-4 9-11 0-2 2-6 7-13 5-10	1-3 4-5 0-5 2-4 0-4 0-3 2-4 3-8 5-13 4-6 2-3 0-1 6-8 0-1 0-2 6-9 2-7	0-0 0-1 0-0 0-0 0-1 0-0 0-0 0-2 0-0 0-0 3-3 0-0 4-6 0-0 0-0 2-4 0-0	1-5-6 0-4-4 1-7-8 2-4-6 2-4-6 2-5-7 1-5-6 2-1-3 0-2-2 1-7-8 0-13-13 0-2-2 3-3-6 0-1-1 0-5-5 2-2-4	0 1 1 0 2 0 2 0 1 1 1 2 1 3 0 0 1 1 1 2 1 1 1 1 1 1 1 1 1 1 1 1 1 1	11 16 6 6 4 4 8 15 21 22 11 2 28 0 4 22 12	1 1 2 1 0 0 0 0 0 0 0 0 0 0 0	2 0 2 1 0 0 0 2 0 2 1 1 0 0 0 2 1 1 0 0 1 1 1 1	1 1 2 1 1 1 0 1 1 1 1 0 0 1 1 1 1 0 0 0 1	0 0 1 0 0 0 0 0 2 1 0 0 0 0 0 0	23 24 27 18 22 31 22 28 30 20 19 26 23 23 13 36 22
Omaha Ball State vs. Arkansas vs. Portland vs. North Texas UTSA vs. USC at Wichita State Northwestern State Northwestern at TCU Oklahoma State at West Virginia Texas Tech TCU at Kansas State at Oklahoma State at Oklahoma State	5-7 6-8 3-8 2-6 2-8 2-7 3-5 6-14 8-16 9-11 3-5 1-4 9-11 0-2 2-6 7-13 5-10 3-10	1-3 4-5 0-5 2-4 0-3 2-4 3-8 5-13 4-6 2-3 0-1 6-8 0-1 0-2 6-9 2-7 2-7	0-0 0-1 0-0 0-1 0-0 0-0 0-0 0-0	1-5-6 0-4-4 1-7-8 2-4-6 2-5-7 1-5-6 1-5-6 0-2-2 1-7-8 0-13-13 0-2-2 3-3-6 0-1-1 0-5-5 2-2-4 1-2-3	0 1 1 0 2 0 2 0 1 1 1 2 1 3 0 1 1 1 2 1 1 1 1 1 1 1 1 1 1 1 1 1 1 1	11 16 6 6 4 4 8 15 21 22 11 2 28 0 4 22 12 8	1 1 2 1 1 0 0 0 0 0 0 0 0 0 0 0 0 0 0	2 0 2 1 0 0 0 2 0 2 1 1 0 0 1 1 0 0 1 1 1 0 0 1 1 1 0 0 1 1 1 0 1 1 0 1 0 1 0 1 0 1 0 1 0 1 0 1 0 1 0 1 0 1 0 1 0 1 0 1 0 1 0 0 1 0 0 1 0	1 1 2 1 1 1 1 0 1 1 1 1 0 0 1 1 1 0 0 0 1 0 0	0 0 1 0 1 0 0 0 0 2 1 0 0 0 0 0 0 1 0 0 1 0 0 0 0	23 24 27 18 22 31 22 28 30 20 19 26 23 23 13 36 22 23
Omaha Ball State vs. Arkansas vs. Portland vs. North Texas UTSA vs. USC at Wichita State Northwestern State Northwestern at TCU Oklahoma State at West Virginia Texas Tech TCU at Kansas State t Oklahoma State t Kansas	5-7 6-8 3-8 2-6 2-8 2-7 3-5 6-14 8-16 9-11 3-5 1-4 9-11 0-2 2-6 7-13 5-10 5-8	1-3 4-5 0-5 2-4 0-4 0-3 2-4 3-8 5-13 4-6 2-3 0-1 6-8 0-1 0-2 6-9 2-7 4-6	0-0 0-1 0-0 0-1 0-0 0-0 0-0 0-0	1-5-6 0-4-4 1-7-8 2-4-6 2-4-6 2-5-7 1-5-6 2-1-3 0-2-2 1-7-8 0-13-13 0-2-2 3-3-6 0-1-1 0-5-5 2-2-4 1-2-3 0-7-7	0 1 1 0 2 0 2 0 1 1 1 2 1 3 0 0 1 1 1 2 1 1 1 1 1 1 1 1 1 1 1 1 1 1	11 16 6 6 4 4 8 15 21 22 11 2 28 0 4 22 12 8 14	1 1 2 1 1 0 0 0 0 0 0 0 0 0 0 0 0 0 0 0	2 0 2 1 0 0 0 2 0 2 1 1 1 0 0 1 1 1 0 1 1 1 1	1 1 2 1 1 1 1 0 0 1 1 1 1 0 0 1 1 1 0 0 0 0	0 0 1 0 1 0 0 0 2 1 0 0 0 0 0 0 0 1 1 0 0 0 0	23 24 27 18 22 31 22 28 30 20 19 26 23 23 13 36 22 23 31
Omaha Ball State vs. Arkansas vs. Portland vs. North Texas UTSA vs. USC at Wichita State Northwestern State Northwestern at TCU at West Virginia Texas Tech TCU at Kansas State at Oklahoma State at Oklahoma State at Oklahoma State at Alabama	5-7 6-8 3-8 2-8 2-7 3-5 6-14 8-16 9-11 3-5 1-4 9-11 0-2 2-6 7-13 5-10 3-10 5-18	1-3 4-5 0-5 2-4 0-4 0-3 2-4 3-8 5-13 4-6 2-3 0-1 6-9 2-7 2-7 2-7 2-7 4-6 1-7	0-0 0-1 0-0 0-0 0-1 0-0 0-0 0-2 0-0 3-3 0-0 4-6 0-0 0-0 2-4 0-0 0-0 1-1	1-5-6 0-4-4 1-7-8 2-4-6 2-5-7 1-5-6 2-1-3 0-2-2 1-7-8 0-13-13 0-2-2 3-3-6 0-1-1 0-5-5 2-2-4 1-2-3 0-7-7	0 1 1 0 2 0 2 0 1 1 1 2 1 3 0 1 1 1 2 1 1 1 1 1 1 1 1 1 1 1 1 1 1 1	11 16 6 6 4 4 8 15 21 22 11 2 28 0 4 4 22 12 8 14 14 14 15 16 16 16 16 16 16 16 16 16 16	1 1 2 1 0 0 0 0 0 0 0 0 0 0 0 0 0 0 0 0	2 0 2 1 0 0 0 2 0 2 1 1 1 0 0 2 1 1 0 0 1 1 1 1	1 1 2 1 1 1 1 0 1 1 1 1 0 0 1 1 1 0 0 0 0	0 0 0 1 0 0 0 0 2 1 0 0 0 0 0 1 1 0 0 0 1 0 0 0 0	23 24 27 18 22 31 22 28 30 20 19 26 23 23 13 36 22 23 31 28
Omaha Ball State vs. Arkansas vs. Portland vs. North Texas UTSA vs. USC at Wichita State Northwestern State Northwestern State at TCU Oklahoma State at West Virginia Texas Tech at Kansas State at Oklahoma State at Oklahoma State Baylor Baylor	5-7 6-8 3-8 2-6 2-8 2-7 3-5 6-14 8-16 9-11 3-5 1-4 9-11 0-2 2-6 7-13 5-10 3-10 5-13 6-7	1-3 4-5 0-5 2-4 0-3 2-4 3-8 5-13 4-6 2-3 0-1 6-8 0-2 6-9 2-7 2-7 4-6 1-7	0-0 0-1 0-0 0-1 0-0 0-1 0-0 0-2 0-0 0-0 3-3 0-0 0-0 2-4 0-0 0-0 1-1 0-0	1-5-6 0-4-4 1-7-8 2-4-6 2-4-6 2-5-7 1-5-6 2-1-3 0-2-2 1-7-8 0-13-13 0-2-2 3-3-6 0-1-1 0-5-5 2-2-4 1-2-3 0-7-7 4-5-9 2-6-8	0 1 1 0 2 0 2 0 1 1 1 2 1 3 0 1 1 1 2 1 1 1 1 1 1 1 1 1 1 1 1 1 1 1	11 16 6 6 4 4 8 15 21 22 11 2 28 0 4 22 12 11 2 28 11 21 21 21 21 21 21 21 21 21	1 1 2 1 1 0 0 0 0 0 0 0 0 0 0 0 0 0 0 0	2 0 2 1 0 0 0 2 0 2 1 1 0 0 1 1 0 0 2 1 1 0 0 1 1 0 0 1 1 0 0 1 1 1 1	1 1 2 1 1 1 1 0 1 1 1 1 0 0 1 1 1 0 0 0 0	0 0 0 1 0 0 0 0 2 1 0 0 0 0 0 0 0 0 1 0 0 0 0	23 24 27 18 22 31 22 28 30 20 19 26 23 23 36 22 22 23 33 36 22 23 33 36 22 23 33 36 36 37 37 37 38 38 38 38 38 38 38 38 38 38
Omaha Ball State vs. Arkansas vs. Portland vs. North Texas UTSA vs. USC at Wichita State Northwestern State Northwestern at TCU at West Virginia Texas Tech TCU at Kansas State at Oklahoma State at Oklahoma State at Oklahoma State at Alabama	5-7 6-8 3-8 2-8 2-7 3-5 6-14 8-16 9-11 3-5 1-4 9-11 0-2 2-6 7-13 5-10 3-10 5-18	1-3 4-5 0-5 2-4 0-4 0-3 2-4 3-8 5-13 4-6 2-3 0-1 6-9 2-7 2-7 2-7 2-7 4-6 1-7	0-0 0-1 0-0 0-1 0-0 0-0 0-0 0-0	1-5-6 0-4-4 1-7-8 2-4-6 2-5-7 1-5-6 2-1-3 0-2-2 1-7-8 0-13-13 0-2-2 3-3-6 0-1-1 0-5-5 2-2-4 1-2-3 0-7-7	0 1 1 0 2 0 2 0 1 1 1 2 1 3 0 1 1 1 2 1 1 1 1 1 1 1 1 1 1 1 1 1 1 1	11 16 6 6 4 4 8 15 21 22 11 2 28 0 4 4 22 12 8 14 14 14 15 16 16 16 16 16 16 16 16 16 16	1 1 2 1 0 0 0 0 0 0 0 0 0 0 0 0 0 0 0 0	2 0 2 1 0 0 0 2 0 2 1 1 1 0 0 2 1 1 0 0 1 1 1 1	1 1 2 1 1 1 1 0 1 1 1 1 0 0 1 1 1 0 0 0 0	0 0 0 1 0 0 0 0 2 1 0 0 0 0 0 1 1 0 0 0 1 0 0 0 0	23 24 27 18 22 31 22 28 30 20 19 26 23 23 13 36 22 23 31 28
Omaha Ball State vs. Arkansas vs. Portland vs. North Texas UTSA vs. USC at Wichita State Northwestern State Northwestern at TCU Oklahoma State at West Virginia Texas Tech TCU at Kansas State at Oklahoma State at Alabama Baylor at Texas at Texas	5-7 6-8 3-8 2-6 2-8 2-7 3-5 6-14 8-16 9-11 3-5 1-4 9-11 0-2 2-6 7-13 5-10 3-10 5-8 5-17 3-7	1-3 4-5 0-5 2-4 0-4 0-3 2-4 3-8 5-13 4-6 2-3 0-1 0-2 6-8 0-1 0-2 6-7 2-7 4-6 1-7 4-6	0-0 0-1 0-0 0-1 0-0 0-1 0-0 0-2 0-0 0-0 3-3 0-0 0-0 2-4 0-0 0-0 1-1 0-0	1-5-6 0-4-4 1-7-8 2-4-6 2-5-7 1-5-6 1-5-6 0-2-2 1-7-8 0-13-13 0-2-2 3-3-6 0-1-1 0-5-5 2-2-4 1-2-3 0-7-7 4-5-9 2-6-8 1-3-4	0 1 1 0 2 0 2 0 1 1 1 2 1 3 0 1 1 1 2 1 1 1 1 1 1 1 1 1 1 1 1 1 1 1	11 16 6 6 4 4 8 8 15 21 22 11 2 28 0 4 22 12 8 8 14 15 16 16 16 17 18 18 18 18 18 18 18 18 18 18 18 18 18	1 1 2 1 1 0 0 0 0 0 0 0 0 0 0 0 0 0 0 0	2 0 2 1 0 0 0 2 2 1 1 0 0 2 1 1 0 0 2 1 1 0 0 1 1 1 0 0 1 1 1 1	1 1 1 1 1 1 0 1 1 1 1 0 0 0 0 0 0 0 0 0	0 0 0 1 0 0 0 0 2 1 0 0 0 0 0 1 1 0 0 0 0	23 24 27 18 22 28 30 20 19 26 23 23 13 36 22 23 31 22 23 23 23 23 23 23 23 23 23 23 23 23
Omaha Ball State vs. Arkansas vs. Portland vs. North Texas UTSA vs. USC at Wichita State Northwestern State Northwestern State at TCU Oklahoma State at West Virginia Texas Tech at Oklahoma State at Oklahoma State at Oklahoma State at Oklahoma State at Cus tansas at Alabama Baylor at Texas West Virginia at Icwas at Icwas Texas Alabama Baylor at Texas Uest Virginia at Icwas Texas Alabama	5-7 6-8 3-8 2-8 2-7 3-5 6-14 8-16 9-11 3-5 1-4 9-11 0-2 2-6 7-13 5-10 3-10 3-10 5-8 5-13 6-7 4-7 4-7 4-9 3-8	1-3 4-5 0-5 2-4 0-3 2-4 3-8 5-13 4-6 2-3 0-1 6-8 0-1 0-2 6-9 2-7 2-7 2-7 4-6 1-7 4-5 0-4 1-7 4-5 0-4	0-0 0-1 0-0 0-0 0-0 0-0 0-0 0-0 0-0 0-0	1-5-6 0-4-4 1-7-8 2-4-6 2-4-6 2-5-7 1-5-6 2-1-3 0-2-2 1-7-8 0-13-13 0-2-2 3-3-6 0-1-1 0-5-5 2-2-4 1-2-3 0-7-7 4-5-9 2-6-8 1-3-4 2-5-7 2-6-8 1-3-4	0 1 1 0 2 0 2 0 1 1 1 2 1 3 0 1 1 1 2 1 1 1 1 1 1 1 1 1 1 1 1 1 1 1	11 16 6 6 4 4 4 8 15 21 22 28 0 4 22 12 12 12 12 14 16 6 6 6 17 18 18 18 18 18 18 18 18 18 18 18 18 18	1 1 1 2 1 1 0 0 0 0 0 0 0 0 0 0 0 0 0 0	2 0 2 0 0 0 0 0 2 0 1 1 0 0 0 2 1 1 0 0 1 1 1 1	1 1 2 1 1 1 1 0 0 1 1 1 0 0 0 0 0 0 0 0	0 0 0 1 0 0 0 0 0 0 0 0 0 1 1 0 0 0 0 0	23 24 27 18 22 23 31 22 28 30 20 19 26 23 23 31 28 32 22 23 31 22 23 23 23 23 23 23 23 23 23 23 23 23
Omaha Ball State vs. Arkansas vs. Portland vs. North Texas UTSA vs. USC at Wichita State Northwestern State Northwestern at TCU Oklahoma State at West Virginia Texas Tech TCU at Kansas State at Alabama Baylor at Texas West Virginia at Iexas value valu	5-7 6-8 3-8 2-6 2-8 2-7 3-5 6-14 8-16 9-11 3-5 1-4 9-11 0-2 2-6 7-13 5-10 3-10 5-13 6-7 3-7 4-11 4-9 3-8 3-3	1-3 4-5 0-5 2-4 0-4 0-3 2-4 3-8 5-13 4-6 2-3 0-1 0-2 6-8 0-1 0-2 6-7 2-7 4-6 1-7 4-6 1-7 4-7 0-4 1-4 3-7 0-1	0-0 0-1 0-0 0-1 0-0 0-0 0-2 0-0 0-0 0-0 0-0 0-0	1-5-6 0-4-4 1-7-8 2-4-6 2-4-6 2-5-7 1-5-6 2-1-3 0-2-2 1-7-8 0-13-13 0-2-2 3-3-6 0-1-1 0-5-5 2-2-4 1-2-3 0-7-7 4-5-9 2-6-8 1-3-4 2-5-7 2-6-8 1-5-6 1-5-6	0 1 1 0 2 0 2 0 1 1 1 2 1 3 0 1 1 1 2 1 1 1 1 1 1 1 1 1 1 1 1 1 1 1	11 16 6 6 4 4 8 8 15 21 2 2 2 2 8 0 4 2 2 11 2 2 2 12 12 12 16 6 6 6 6 17 18 18 18 18 18 18 18 18 18 18 18 18 18	1 1 2 1 0 0 0 0 0 0 0 0 0 0 0 0 0 0 0 0	2 0 2 1 0 0 0 2 2 1 1 0 0 2 1 1 0 0 2 1 1 0 0 1 1 1 1	1 1 2 1 1 1 1 0 0 1 1 1 0 0 0 0 0 0 0 0	0 0 0 1 0 0 0 0 0 0 0 0 0 1 1 0 0 0 0 0	23 24 27 18 22 31 22 28 30 20 19 26 23 33 36 22 23 31 32 23 31 32 23 32 32 32 32 32 32 32 32 32 32 32
Omaha Ball State vs. Arkansas vs. Portland vs. North Texas UTSA vs. USC at Wichita State Northwestern State Northwestern at TCU Oklahoma State at West Virginia Texas Tech TCU at Kansas State at Oklahoma State at Oklahoma State at Usas vs. USC at Wichita State at Texas Tech TCU at West Virginia at Iowa State at Oklahoma State at Oklahoma State at Oklahoma State at Oklahoma State at Iowa State at Texas West Virginia at Iowa State at Texas Tech Texas at Texas Tech Texas at Kansas	5-7 6-8 3-8 2-6 2-8 2-7 3-5 6-14 8-16 9-11 3-5 1-0 2-6 7-13 5-10 3-10 5-8 5-13 6-7 4-11 4-9 3-8 3-13 1-5	1-3 4-5 0-5 2-4 0-4 0-3 2-4 3-8 5-13 4-6 2-3 0-1 0-2 6-8 0-1 0-2 6-9 2-7 4-6 1-7 4-5 0-4 1-4 3-7 0-4	0-0 0-1 0-0 0-0 0-0 0-0 0-0 0-0	1-5-6 0-4-4 1-7-8 2-4-6 2-5-7 1-5-6 2-1-3 0-2-2 1-7-8 0-13-13 0-2-2 3-3-6 0-1-1 0-5-5 2-2-4 1-2-3 0-7-7 4-5-9 2-6-8 1-3-4 2-5-7 2-6-8 1-5-6 2-0-2	0 1 1 0 2 0 2 0 1 1 1 2 1 3 0 0 1 1 1 1 2 1 1 1 1 1 1 1 1 1 1 1 1 1	11 16 6 6 4 4 8 8 15 21 22 11 2 28 8 4 4 22 12 12 12 14 16 16 16 16 16 16 16 16 16 16 16 16 16	1 1 2 1 0 0 0 0 0 0 0 0 0 0 0 0 0 0 0 0	2 0 2 1 0 0 0 2 1 1 1 0 2 1 1 1 1 1 1 1	1 1 2 1 1 1 1 0 0 1 1 1 0 0 0 0 0 0 0 0	0 0 0 1 0 0 0 0 2 1 0 0 0 0 0 1 1 0 0 0 0	23 24 27 18 22 31 22 28 30 20 19 26 23 23 31 28 22 23 31 28 32 23 32 23 31 28 32 27 31 32 27 31 32 32 31 32 32 32 32 32 32 32 32 32 32 32 32 32
Omaha Ball State vs. Arkansas vs. Portland vs. North Texas UTSA vs. USC at Wichita State Northwestern State Northwestern State total at West Virginia Texas Tech TCU at Kansas State at Oklahoma State at Oklahoma State at Oklahoma State at Habama Baylor at Texas West Virginia at Texas ut Ilauama Baylor at Texas UTSA USC Northwestern at West Virginia at Oklahoma State total tot	5-7 6-8 3-8 2-8 2-7 3-5 6-14 8-16 9-11 3-5 1-4 9-11 0-2 2-6 7-13 5-10 3-10 5-8 5-13 6-7 3-7 4-11 4-9 3-8 3-13 5-13	1-3 4-5 0-5 2-4 0-4 0-3 2-4 3-8 5-13 4-6 2-3 0-1 0-2 6-9 2-7 4-6 1-7 4-5 0-1 1-7 4-5 0-1 1-7 4-5 0-2 1-7 2-7 2-7 2-7 2-7 2-7 2-7 2-7 2-7 2-7 2	0-0 0-1 0-0 0-0 0-0 0-0 0-0 0-0	1-5-6 0-4-4 1-7-8 2-4-6 2-4-6 2-5-7 1-5-6 2-1-3 0-2-2 1-7-8 0-13-13 0-2-2 3-3-6 0-1-1 0-5-5 2-2-4 1-2-3 0-7-7 4-5-9 2-6-8 1-3-4 2-5-7 2-6-8 1-5-6 1-5-6 1-5-6 1-5-6 1-5-6 1-5-6 1-1-2	0 1 1 0 2 0 2 0 1 1 1 2 1 3 0 0 1 1 1 1 1 1 1 1 1 1 1 1 1 1 1 1	11 16 6 6 4 4 8 8 15 22 11 2 28 0 4 4 22 12 12 13 14 16 16 16 16 16 16 16 16 16 16	1 1 2 1 1 0 0 0 0 0 0 0 0 0 0 0 0 0 0 0	2 0 2 1 0 0 0 0 2 1 1 1 0 0 2 1 1 1 1 0 0 1 1 1 1	1 1 2 1 1 1 1 0 1 1 1 0 0 0 0 0 0 0 0 0	0 0 0 1 0 0 0 0 2 1 0 0 0 0 0 0 1 1 0 0 0 0	23 24 27 18 22 31 22 28 30 20 19 26 23 23 31 28 32 22 22 23 31 28 32 31 28 32 31 29 19 31 29 19 31 31 31 32 31 31 32 31 32 31 32 31 31 31 31 31 31 31 31 31 31 31 31 31
Omaha Ball State vs. Arkansas vs. Portland vs. North Texas UTSA vs. USC at Wichita State Northwestern State Northwestern State at TCU Oklahoma State at West Virginia Texas Tech TCU at Kansas State at Alabama Baylor at Texas West Virginia at Texas t Alabama Baylor at Texas at Iowa State at Iowa State at Iowa State at Iowa State at Ransas Tech Texas at Kansas At Ransas	5-7 6-8 3-8 2-8 2-7 3-5 6-14 8-16 9-11 3-5 1-4 9-11 0-2 2-6 7-13 5-10 3-10 3-10 3-10 4-7 4-9 3-8 3-13 1-5 4-7 1-4	1-3 4-5 0-5 2-4 0-3 2-4 3-8 5-13 4-6 2-3 0-1 6-9 2-7 2-7 4-6 1-7 4-5 0-4 1-4 1-7 1-7 0-2 1-7 0-2 1-7 0-2 1-7 0-2 1-7 0-4 1-7 0-4 1-7 1-7 1-7 1-7 1-7 1-7 1-7 1-7	0-0 0-1 0-0 0-0 0-0 0-0 0-0 0-0	1-5-6 0-4-4 1-7-8 2-4-6 2-4-6 2-5-7 1-5-6 2-1-3 0-2-2 1-7-8 0-13-13 0-2-2 3-3-6 0-1-1 0-5-5 2-2-4 1-2-3 0-7-7 4-5-9 2-6-8 1-3-4 2-5-7 2-6-8 1-3-4 2-5-7 2-6-8 1-3-4 2-5-7 2-6-8 1-3-6 1-5-6 2-0-2 1-5-6 2-0-2 1-1-2 0-0-0	0 1 1 0 2 0 0 2 0 1 1 1 2 1 3 0 1 1 1 1 1 1 1 1 1 1 1 1 1 1 1 1 1	11 16 6 6 4 4 8 8 15 21 22 21 12 22 11 2 2 28 8 14 12 16 6 6 7 7 12 12 12 12 12 12 12 12 12 14 14 14 15 16 16 16 16 16 16 16 17 16 17 16 17 16 17 16 17 16 17 16 17 16 17 16 17 16 17 16 17 17 17 17 17 17 17 17 17 17 17 17 17	1 1 2 1 1 0 0 0 0 0 0 0 0 0 0 0 0 0 0 0	2 0 2 1 0 0 0 2 2 1 1 1 0 0 2 1 1 1 1 0 0 1 1 1 1	1 1 2 1 1 1 1 0 1 1 1 0 0 0 0 0 0 0 0 0	0 0 0 1 0 0 0 0 2 1 0 0 0 0 0 0 0 0 0 0	23 24 27 18 22 28 30 20 19 26 23 23 23 23 31 28 28 30 20 23 23 23 23 23 21 23 23 25 20 21 21 21 21 21 21 21 21 21 21 21 21 21
Omaha Ball State vs. Arkansas vs. Portland vs. North Texas UTSA vs. USC at Wichita State Northwestern State Northwestern State t TCU Oklahoma State at West Virginia Texas Tech TCU at Kansas State at Oklahoma State at Oklahoma State at Culand t Kansas t Kansas at Alabama Baylor at Texas West Virginia at Iowa State at Texas t Ioxas West Virginia at Ioxas Kansas Tech Texas at Kansas Kansas State at Kansas Kansas State at Baylor lowa State	5-7 6-8 3-8 2-6 2-8 2-7 3-5 6-14 8-16 9-11 3-5 1-4 9-11 0-2 2-6 7-13 5-10 3-10 3-10 3-7 4-11 4-9 3-8 3-13 1-5 4-7	1-3 4-5 0-5 2-4 0-3 2-4 3-8 5-13 4-6 2-3 0-1 6-8 0-1 0-2 6-9 2-7 2-7 2-7 4-6 1-7 4-5 0-4 1-4 1-7 4-5 0-4 1-7 1-7 0-2 1-7 0-2 1-7 1-7 1-7 1-7 1-7 1-7 1-7 1-7	0-0 0-1 0-0 0-0 0-0 0-0 0-0 0-0 0-0 0-0	1-5-6 0-4-4 1-7-8 2-4-6 2-4-6 2-5-7 1-5-6 2-1-3 0-2-2 1-7-8 0-13-13 0-2-2 3-3-6 0-1-1 0-5-5 2-2-4 1-2-3 0-7-7 4-5-9 2-6-8 1-3-4 2-5-7 2-6-8 1-3-4 2-5-7 2-6-8 1-3-4 2-5-7 2-6-8 1-3-4 2-5-7 2-6-8 1-3-4 2-5-7 2-6-8 1-3-4 2-5-7 2-6-8 1-5-6 1-5-6 2-0-2 1-1-2 0-0-0 2-2-4	0 1 1 0 2 0 2 0 1 1 1 2 1 3 0 1 1 1 1 1 1 1 1 1 1 0 0 0 0 0 0 0	11 16 6 6 4 4 8 8 15 21 22 21 11 2 2 28 8 0 4 22 12 12 12 12 12 12 12 12 12 12 12 12	1 1 2 1 1 0 0 0 0 0 0 0 0 0 0 0 0 0 0 0	2 0 2 1 0 0 0 2 0 2 1 1 1 0 0 2 1 1 1 0 0 1 1 1 1	1 1 2 1 1 1 1 0 0 1 1 1 0 0 0 0 0 0 0 0	0 0 0 1 0 0 0 0 0 0 0 0 0 0 0 0 0 0 0 0	23 24 27 18 22 28 30 20 19 26 23 23 36 22 28 32 28 32 28 32 28 32 28 31 28 32 28 31 28 31 36 29 29 20 31 31 31 31 31 31 31 31 31 31 31 31 31
Omaha Ball State vs. Arkansas vs. Portland vs. North Texas UTSA vs. USC at Wichita State Northwestern State Northwestern at TCU Oklahoma State at West Virginia Texas Tech TCU at Kansas State at Oklahoma State at Oklahoma State at Oklahoma State at Inwa State at Oklahoma State at Texas at Inwa State at Inwa State at Texas Alabama Baylor at Texas at Texas Texas At Texas Tech Texas at Texas Tech Texas at Texas Tech Texas at State at Saylor lowa State at Baylor lowa State vs. Okla. State (B12	5-7 6-8 3-8 2-8 2-7 3-5 6-14 8-16 9-11 3-5 1-4 9-11 0-2 2-6 7-13 5-10 3-10 3-10 3-7 4-11 4-9 3-8 3-7 4-11 4-9 3-8 3-13 1-5 4-7	1-3 4-5 0-5 2-4 0-3 2-4 3-8 5-13 4-6 2-3 0-1 6-9 2-7 2-7 4-6 1-7 4-5 0-4 1-4 1-7 1-7 0-2 1-7 0-2 1-7 0-2 1-7 0-2 1-7 0-4 1-7 0-4 1-7 1-7 1-7 1-7 1-7 1-7 1-7 1-7	0-0 0-1 0-0 0-0 0-0 0-0 0-0 0-0	1-5-6 0-4-4 1-7-8 2-4-6 2-4-6 2-5-7 1-5-6 2-1-3 0-2-2 1-7-8 0-13-13 0-2-2 3-3-6 0-1-1 0-5-5 2-2-4 1-2-3 0-7-7 4-5-9 2-6-8 1-3-4 2-5-7 2-6-8 1-3-4 2-5-7 2-6-8 1-3-4 2-5-7 2-6-8 1-3-6 1-5-6 2-0-2 1-5-6 2-0-2 1-1-2 0-0-0	0 1 1 0 2 0 0 2 0 1 1 1 2 1 3 0 1 1 1 1 1 1 1 1 1 1 1 1 1 1 1 1 1	11 16 6 6 4 4 8 8 15 21 22 21 12 22 11 2 2 28 8 14 12 16 6 6 7 7 12 12 12 12 12 12 12 12 12 14 14 14 15 16 16 16 16 16 16 16 17 16 17 16 17 16 17 16 17 16 17 16 17 16 17 16 17 16 17 16 17 17 17 17 17 17 17 17 17 17 17 17 17	1 1 2 1 1 0 0 0 0 0 0 0 0 0 0 0 0 0 0 0	2 0 2 1 0 0 0 2 2 1 1 1 0 0 2 1 1 1 1 0 0 1 1 1 1	1 1 2 1 1 1 1 0 1 1 1 0 0 0 0 0 0 0 0 0	0 0 0 1 0 0 0 0 2 1 0 0 0 0 0 0 0 0 0 0	23 24 27 18 22 28 30 20 19 26 23 23 23 23 31 28 28 30 20 23 23 23 23 23 21 23 23 25 20 21 21 21 21 21 21 21 21 21 21 21 21 21
Omaha Ball State vs. Arkansas vs. Portland vs. North Texas UTSA vs. USC at Wichita State Northwestern State Northwestern State t TCU Oklahoma State at West Virginia Texas Tech TCU at Kansas State at Oklahoma State at Oklahoma State at Culand t Kansas t Kansas at Alabama Baylor at Texas West Virginia at Iowa State at Texas t Ioxas West Virginia at Ioxas Kansas Tech Texas at Kansas Kansas State at Kansas Kansas State at Baylor lowa State	5-7 6-8 3-8 2-6 2-8 2-7 3-5 6-14 8-16 9-11 3-5 1-0 2-6 7-13 5-10 3-10 5-8 5-13 6-7 4-11 4-9 3-8 3-13 1-5 4-7 1-4 2) 3-6	1-3 4-5 0-5 2-4 0-4 0-3 2-4 3-8 5-13 4-6 2-3 0-1 0-2 6-8 0-1 0-2 6-9 2-7 4-6 1-7 4-5 0-4 1-4 3-7 0-4 1-4 3-7 0-2 2-4 0-4 1-7 0-4 1-7 1-7 0-2 1-7 1-7 1-7 1-7 1-7 1-7 1-7 1-7 1-7 1-7	0-0 0-1 0-0 0-0 0-0 0-0 0-0 0-0	1-5-6 0-4-4 1-7-8 2-4-6 2-4-6 2-5-7 1-5-6 2-1-3 0-2-2 1-7-8 0-13-13 0-2-2 3-3-6 0-1-1 0-5-5 2-2-4 1-2-3 0-7-7 4-5-9 2-6-8 1-3-4 2-5-7 2-6-8 1-5-6 1-5-6 2-0-2 1-1-2 0-0-0 2-2-4 0-3-3	0 1 1 0 2 0 2 0 1 1 1 2 1 3 0 1 1 1 1 1 1 1 1 1 1 0 0 0 0 0 0 0	11 16 6 6 4 4 8 8 15 21 22 11 2 28 0 4 4 22 12 18 18 19 19 19 19 19 19 19 19 19 19	1 1 2 1 0 0 0 0 0 0 0 0 0 0 0 0 0 0 0 0	2 0 2 1 0 0 0 2 2 1 1 1 0 0 2 1 1 1 0 0 1 1 1 0 0 0 0	1 1 2 1 1 1 1 0 0 1 1 1 0 0 0 0 0 0 0 0	0 0 0 1 0 0 0 0 2 1 1 0 0 0 0 0 0 0 0 0	23 24 27 18 22 31 22 28 30 20 19 26 23 23 31 36 22 22 23 30 21 25 31 36 36 37 37 38 38 39 30 30 30 30 30 30 30 30 30 30 30 30 30



CAREER HIGHS (ENTERING 2021-22)



0 - ANTHONY HARRIS

Points: 14 vs. UCLA (12/21/19) Field Goals: 5 vs. UCLA (12/21/19)

Three-Pointers: 2 vs. UCLA (12/21/19), vs. Notre

Dame (3/10/21)

Free Throws: 3 at Gonzaga (12/18/19)
Offensive Rebounds: 2 at Duke (2/6/21)
Rebounds: 3 vs. Wofford (12/15/19)

Assists: 3 several times **Turnovers:** 4 vs. Duke (3/6/21)

Steals: 2 vs. Wofford (12/15/19), at Duke (2/6/21)

1 – LEAKY BLACK

Points: 16 at Miami (1/5/21) Field Goals: 6 at Miami (1/5/21) Three-Pointers: 4 at Miami (1/5/21) Free Throws: 4 several times

Offensive Rebounds: 5 at Notre Dame (2/17/20) Rebounds: 10 at Notre Dame (2/17/20), vs. UNLV

(11/30/20), vs. Texas (12/2/20) Assists: 9 vs. Duke (2/8/20) Turnovers: 4 several times Blocks: 3 vs. Syracuse (1/12/21) Steals: 4 at Pittsburgh (1/18/20)

2 – CALEB LOVE

Points: 25 at Duke (2/6/21)
Field Goals: 9 at Duke (2/6/21)
Three-Pointers: 4 at Duke (2/6/21)
Free Throws: 8 vs. Charleston (11/25/20)
Offensive Rebounds: 2 at Iowa (12/8/20)
Rebounds: 8 at Syracuse (3/1/21)
Assists: 9 vs. Northeastern (2/17/21)

Turnovers: 6 vs. NC Central (12/12/20), Florida State (2/27/21)

Blocks: 3 vs. UNLV (11/30/20)

Steals: 3 vs. NC Central (12/12/20), Northeastern

(2/17/21), Florida State (2/27/21)

4 - RJ DAVIS

Points: 19 vs. Virginia Tech (3/11/21)

Field Goals: 6 at Florida State (1/16/21), vs. Virginia Tech (3/11/21)

Three-Pointers: 4 vs. Virginia Tech (3/11/21)

Free Throws: 5 vs. Texas (12/2/20), vs. Wake Forest (1/20/21)

Offensive Rebounds: 2 vs. Charleston (11/25/20), vs. UNLV (11/30/20)

Rebounds: 6 vs. UNLV (11/30/20) **Assists:** 8 at Iowa (12/8/20)

Turnovers: 5 vs. Florida State (2/27/21)

Blocks: 1 vs. Wake Forest (1/20/21), Wisconsin (3/19/21)

Steals: 3 vs. Notre Dame (3/10/21)

5 - ARMANDO BACOT

Points: 23 vs. Oregon (11/29/19)
Field Goals: 9 vs. Elon (11/20/19)
Free Throws: 9 vs. Oregon (11/29/19)
Offensive Rebounds: 8 vs. Wofford (12/15/19), at
Syracuse (3/1/21), vs. Notre Dame (3/10/21)

Rebounds: 16 vs. Virginia (2/15/20) Assists: 7 vs. Miami (1/25/20) Turnovers: 5 vs. Virginia (2/15/20) Blocks: 6 vs. Oregon (11/29/19) Steals: 3 at Pittsburgh (1/18/20)

13 – DAWSON GARCIA (all set playing for Marquette)

Points: 28 at Villanova (2-10-21) Field Goals: 9 at Villanova (2-10-21), at North

Field Goals: 9 at Villanova (2-10-21), at North Carolina (2-24-21)

Caronna (2-24-21)

Three-Pointers: 3 vs. Eastern Illinois (11-27-20) Free Throws: 9 at Villanova (2-10-21)

Offensive Rebounds: 6 at Creighton (12-14-20), vs.

Notinal Resolution of the Information (12-14-26), UConn (1-5-21), vs. St. John's (1-31-21) Rebounds: 13 at Georgetown (1-2-21) Assists: 4 vs. Arkansas-Pine Bluff (11-25-20) Turnovers: 5 vs. Villanova (12-23-20)

Blocks: 2 at Creighton (12-14-20), vs. DePaul (1-

23-21), at Butler (2-17-21) **Steals:** 2 vs. Butler (2-2-21)

14 - PUFF JOHNSON

Points: 3 vs. Charleston (11/25/20)
Field Goals: 1 several times

Three-Pointers: 1 vs. Charleston (11/25/20) Free Throws: 2 at Georgia Tech (12/30/20)

Offensive Rebounds: 1 vs. UNLV (11/30/20), Notre

Dame (1/2/21)

Rebounds: 2 vs. Notre Dame (1/2/21) **Assists:** 1 at Georgia Tech (12/30/20) **Turnovers:** 1 vs. UNLV (11/30/20)

Blocks:

Steals: 1 vs. Notre Dame (1/2/21)

22 - JUSTIN McKOY (all set playing for Virginia)

Points: 11 vs. San Francisco (11/27/20) Field Goals: 4 vs. San Francisco (11/27/20), Miami

(3/1/21)

Three-Pointers: 1 vs. San Francisco (11/27/20),

Gonzaga (12/26/20)

Free Throws: 3 vs. Saint Francis (12/1/20)
Offensive Rebounds: 3 vs. North Carolina (12/8/19), at Notre Dame (12/30/20), vs. NC State (2/24/21)

Rebounds: 6 five times

Assists: 3 vs. Towson (11/25/20) **Turnovers:** 2 vs. Saint Francis (12/1/20) **Blocks:** 1 vs. Vermont (11/19/19)

Steals: 2 vs. Saint Francis (12/1/20), Miami

(3/1/21)

24 - KERWIN WALTON

Points: 19 vs. Louisville (2/20/21)
Field Goals: 7 vs. Louisville (2/20/21)
Three-Pointers: 5 vs. Louisville (2/20/21)
Free Throws: 4 vs. Kentucky (12/19/20), Florida
State (2/27/21)

Offensive Rebounds: 2 vs. Syracuse (1/12/21)

Rebounds: 5 vs. Florida State (3/12/21)

Assists: 4 several times

Turnovers: 3 at Miami (1/5/21), vs. Louisville

(2/20/21)

Blocks: 1 several times

Steals: 2 at Iowa (12/8/20), vs. Florida State (2/27/21), vs. Florida State (3/12/21)

25 - CREIGHTON LEBO

Points: 2 at Virginia (2/13/21), vs. Northeastern

(2/17/21), vs. Louisville (2/20/21)

Rebounds: 1 twice

34 - DUWE FARRIS

Rebounds: 1 vs. UNLV (11/30/20), Louisville (2/20/21)

35 - RYAN McADOO

Points: FGCU- 2 vs. North Florida and at Stetson

 $\begin{tabular}{ll} \textbf{Rebounds:} 1 & several times \\ \textbf{Assists:} & UNC-1 twice \\ \end{tabular}$

45 - BRADY MANEK (all set playing for Oklahoma)

Points: 31 vs. TCU (1/18/20)

Field Goals: 11 vs. Oklahoma State (2/1/20) Three-Pointers: 8 vs. UTSA (12/3/20) Free Throws: 9 vs. UTRGV (12/30/19)

Offensive Rebounds: 5 at Kansas (1/2/19), at Okla-

homa State (3/1/21)

Rebounds: 15 vs. Iowa State (2/6/21)

Assists: 4 at TCU (2/16/19), vs. Oklahoma State (2/1/20)

Turnovers: 4 four times

Blocks: 4 vs. TCU (1/12/19), at Wichita State

(12/14/19)

Steals: 4 vs. Baylor (1/20/20)





HEAD COACH HUBERT DAVIS 1st Year as Head Coach, 10th Year at Carolina



Hubert Davis was named the 20th head coach of the University of North Carolina men's basketball program on April 5, 2021. Davis became the fourth former Tar Heel player to become UNC's head coach and the first Black head coach in Carolina men's basketball history.

Davis played for Dean Smith at Carolina from 1988-92 and was an assistant coach on Roy Williams' UNC staff from 2012-21. He played a key role coaching, recruiting and scouting and was the head coach of the UNC junior varsity program, a position Williams held before becoming the head coach at Kansas in 1988, for six seasons from 2013-19.

In his nine seasons on the bench with Williams, the Tar Heels played in eight NCAA Tournaments, advanced to the Final Four and national championship games in 2016 and 2017 and won the NCAA title in 2017. The Tar Heels went 228-95, including 107-60 in Atlantic Coast Conference regular-season play, winning the regular-season ACC title in 2016, 2017 and 2019 and an ACC Tournament title in 2016.

Carolina earned three No. 1 seeds and a No. 2 seed in the NCAA Tournament in those nine seasons. The four-year run from 2016-19 was the best four-year NCAA seed average in UNC basketball history.

Davis helped coach 14 players who have played in the NBA, including 10 first-round draft picks – Cole Anthony, Tony Bradley, Reggie Bullock, P.J. Hairston, Justin Jackson, Brice Johnson, Cameron Johnson, Nassir Little, Day'Ron Sharpe and Coby White.

Brice Johnson and Jackson were consensus first-team All-America and first-team All-ACC selections; Jackson was the 2017 ACC Player of the Year and Cameron Johnson earned first-team All-ACC honors.

Jackson and Cameron Johnson rank one-two in UNC single-season history in three-pointers. Johnson transferred to UNC from Pittsburgh and blossomed into the 11th pick in the first round of the 2019 NBA Draft.

Davis also coached Marcus Paige, who earned first-team All-America honors as a sophomore in 2014 and set the UNC career record with 299 three-pointers, and Joel Berry II, the 2017 Final Four Most Outstanding Player.

Anthony set the ACC record for most points in a college debut and had the second-highest single-season scoring average by a Tar Heel freshman.

White set the UNC single-season record for most threes by a freshman and became the seventh pick in the first round of the 2019 NBA Draft.

Prior to beginning his coaching career, Davis worked for seven years with ESPN as an analyst and co-host of the College GameDay program.

Born in Winston-Salem, N.C., Davis grew up in Burke, Va., where he attended Lake Braddock High School, the same high school UNC and US Soccer star Mia Hamm attended. Davis was a high school football teammate of future Olympic 110 hurdles gold medalist Allen Johnson.

Davis played in 137 games as a Tar Heel from 1988-92, during which





time UNC went 102-37, won the 1989 and 1991 ACC Tournaments and played in the 1991 Final Four. He scored 1,615 points, an average of 11.8 per game. He still holds the UNC record for career three-point percentage at .435 (197 of 453). He scored in double figures 80 times with 23 games scoring 20 or more points.

He scored in double figures in each of his last eight NCAA Tournament games, averaging 18.5 points in those games. That included 19 against Temple in the 1991 NCAA East Regional final and 25 against Kansas (coached by Williams) in the 1991 Final Four.

Davis averaged 21.4 points and earned second-team All-ACC honors as a senior. He scored in double figures in 32 of 33 games that season, including 20 games with 20 or more points and 30 or more in four games. He netted a career-high 35 points at Duke on March 8, 1992. That 35-point game was part of a seven-game stretch late in the season in which he averaged 28.7 points.

The New York Knicks selected Davis with the 20th pick in the first round of the 1992 NBA Draft. He played 12 seasons in the NBA, scoring 5,583 points, an average of 8.2 per contest. He made 728 three-point field goals and is currently third in NBA history in three-point percentage at .441.

Davis averaged double-figure scoring in four different seasons – a career-high 11.1 with Dallas in 1997-98 and with the Knicks in 1993-94 (11.0), 1994-95 (10.0) and 1995-96 (10.7).

He scored a career-high 32 points twice – as a second-year pro with the Knicks vs. Minnesota and in 2000 with Dallas against Seattle.

In 1993-94, he was fourth on the Knicks in scoring behind Patrick Ewing, John Starks and Charles Oakley as New York won 57 games and advanced to the NBA Finals, where they took Hakeem Olajuwon, Clyde Drexler and Kenny Smith to seven games (Doc Rivers and Greg Anthony were also Knicks that season).

He shot 40 percent or better from three-point range in eight seasons, including 1999-2000, when he led the NBA with a career-best 49.1 percent as a Maverick.

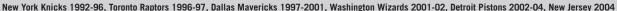
Davis shot 80 percent or better from the free throw line nine times. He connected on 83.7 percent of his career free throw attempts.

Davis played for NBA head coaches Pat Riley, Don Nelson, Jim Cleamons, Leonard Hamilton, Doug Collins, Rick Carlisle and Larry Brown. His NBA teammates included Anthony, Chauncey Billups, Ewing, Michael Finley, Richard Hamilton, Michael Jordan, Jason Kidd, Steve Nash, Dirk Nowitzki and Rivers.

Davis graduated from UNC in 1992 with a degree in criminal justice. He and his wife, Leslie, have three children – Elijah, Gracie and Micah. Elijah will be playing basketball this season at the University of Lynchburg.

Hubert's uncle, Walter, starred at UNC from 1973-77 and was a six-time NBA All-Star. He was the NBA Rookie of the Year in 1978 with the Phoenix Suns, who retired his jersey.

HUBERT DAVIS A	T CAR	DLINA																			
Years	GP		FG	FG%	6	3FG	3FG%		FT	FT%	REB		AVG	PF	Α	T0	BL	ST	P.	rs a	VG
1988-89	35		44-86	.512	2	4-13	.308	24-	-31	.774	27		8.0	10	9	12	1	3	11	.6 3	3.3
1989-90	34	11	1-249	.446	5 4	14-111	.396	59-	-74	.797	60		1.8	42	52	31	6	33	32	25 9	9.6
1990-91	35	16	1-309	.521	1 6	64-131	.489	81-	-97	.835	85		2.4	35	66	37	9	30	46	57 13	3.3
1991-92	33	24	1-474	.508	3 8	35-198	.429	140-1	69	.828	76		2.3	42	52	45	7	42	70)7 21	1.4
Totals	137	557	7-1118	.498	B 19	97-453	.435	304-3	371	.819	248		1.8	129	179	125	23	108	16	l5 1°	1.8
HUBERT DAVIS II	N THE I	NBA																			
Years		GP		FG	FG%	3FG	3F(G%	FT	F	T%	REB	Α	\VG	PF	Α	T0	BL	ST	PTS	AVG
1992-93 NYK		50	110-2	51	.438	6-19	.3	16	43-54		796	56	1	1.1	71	83	45	4	22	269	5.4
1993-94 NYK		56	238-5	05	.471	53-132	.4	02	85-103	3.	325	67	1	1.2	118	165	76	4	40	614	11.0
1994-95 NYK		82	296-6	17	.480	131-288	.4	55	97-120	3.	308	110	1	1.3	146	150	87	11	35	820	10.0
1995-96 NYK		74	275-5	66	.486	127-267	.4	76	112-129	3.	368	123	1	1.7	120	103	63	8	31	789	10.7
1996-97 TOR		36	74-1	84	.402	16-70	.2	29	17-23	.7	739	40]	1.1	40	34	21	2	11	181	5.0
1997-98 DAL		81	350-7	67	.456	101-230	.4	39	97-116	3.	336	169	2	2.1	117	157	88	5	43	898	11.1
1998-99 DAL		50	174-3	97	.438	65-144	.4	51	44-50	3.	380	86	1	1.7	76	89	57	3	21	457	9.1
1999-00 DAL		79	217-4	64	.468	82-167	.4	91	67-77	3.	370	134	1	1.7	109	141	70	3	24	583	7.4
2000-01 DAL/V	VAS	66	196-4	33	.453	78-171	.4	56	54-62	3.	371	139	2	2.1	121	110	81	1	35	524	7.9
2001-02 WAS		51	146-3	26	.448	57-126	.4	52	16-21	.7	762	77	1	1.5	58	107	44	3	28	365	7.2
2002-03 DET		43	31-	79	.392	12-36	.3	33	5-6	3.	333	36	(0.8	23	29	11	0	5	79	1.8
2003-04 DET/N	<u> </u>	17	1-	11	.091	0-1	.0	00	2-2	1.0	000	8	(0.5	12	4	3	0	2	12	0.2
Totals		685	2108-46	00	.458	728-1651	.4	I 41	639-763		837	1045		1.5	1011	1172	646	44	297	5583	8.2
New York Knicks	1002	00 T	aranta Dar	dava 1	000 07	7 Delles Ma	variaka	1007 (2001 Wa	a b i n orbo	n Wines	4- 200	11 02	Datrait	Dietens	2002.04	Now Jorgan	2004			





.454	
.444	
.441	
.438	
.438	
	.444 .441 .438

WHAT THEY SAY ABOUT HUBERT DAVIS:

"In 1987-88. I went with Coach Dean Smith into Hubert Davis's home. Coach Smith said, 'I don't know if you're ever going to be able to play here, Hubert, and I don't want to do this.' I got in the car with Coach and I said, 'Coach, I think he'll play more than you think he will because I think he's so competitive and so driven.' Hubert told Coach Smith, 'You'll never know unless you give me a chance.' Coach Smith a couple days later called him and said, 'I listened to what you said and I'm going to offer you a scholarship to North Carolina.' Hubert committed to Coach Smith right then.


"Hubert Davis was an overachiever as a basketball player. He was a McDonald All-American and he ended up scoring 1,600 points at North Carolina. Hubert was an overachiever who also became a first-round draft choice. Hubert Davis was an overachiever who also played 12 years in the NBA. I've never known a finer person in my entire life, who has a switch he turns on and can be as competitive as anybody around. Hubert Davis will not be an overachiever as a coach to me because I think he's going to be great.

Hubert, you are the finest young man I've ever known in my life. This is hard because I love this program, but you love this program and have the same passion that I do and you'll be better than me."

Hall of Fame UNC Coach Roy Williams

"He really knows the game and has a great perspective of combining the Carolina style with everything he learned as player and coach at UNC with the years he played in the NBA. That combination of knowledge and experience is extremely beneficial in any environment, but especially at Carolina. I watched him coach us and coach the JVs for two seasons and thought he had a really good blend of pushing and encouraging the players, who responded very well to him. They played hard for him. He gave the players an element of freedom, but still held them accountable, which is a huge thing to balanace at any level of basketball. He got them to play Carolina Basketball. The Carolina a brand is intact and in great hands with Coach

Cameron Johnson, Phoenix Suns, 2019 First-Team All-ACC



"I know how much it would have meant to Coach Smith and I also realize how much it would have meant to Coach Guthridge ... to keep the job in the family and also reward somebody that's been a loyal assistant for [nine] years while Roy was coaching. ...

"It's one thing that was very important I think to everybody that ever played at Carolina and was part of the program."

Hall of Fame Coach Larry Brown

"Hubert carved out a remarkable career in both longevity and achievement. He will go down as one of the GREAT shooters of his era and had an under rated pick and roll game. Hubert was what you want in a player... dependable, reliable, trustworthy and his work ethic were second to none.

Hubert's character, basketball acumen and love of UNC will drive him in his quest to continue the long and storied championship tradition that he helped create as a player and as an assistant coach. I have no doubt that Hubert will be the next in line of Hall of Fame coaches from Chapel Hill with an NCAA championship in the near future."

Jeff Van Gundy, ABC/ESPN NBA Analyst Former Head Coach New York Knicks, Houston Rockets

"Hubie not only was one of the most accurate shooters in Mavs history, a 3-point wizard long before they were common, but he has a heart of gold who cares about his teammates, the organization and the community.

"UNC players and the entire global UNC community will benefit greatly from Hubie's wisdom."

Dallas Mavericks Proprietor Mark Cuban

"Hubert is a natural leader and a first-class person. He has an incredible passion for the University of North Carolina and guiding young people. Hubert's ability to teach the game of basketball is illustrated by the success of the teams he has coached early in his career. He is also an incredible communicator. Those two aspects of his personality are a great formula for success. That's what he will be as the Head Coach of the Tar Heels."

Leonard Hamilton, Florida State Head Coach

"I had the honor to work alongside Hubert for many years at ESPN, and I simply don't know a better person. Don't let the smile and laugh fool you, Hubert is a cutthroat competitor with an uncommon understanding of the game. And, he bleeds Carolina Blue. Hubert is the real deal."

ESPN Analyst Jay Bilas



"When you send your child to play for someone, you want to trust that what you see is what you get," Anthony says. "That's Hubert. He always knew that Hubert truly cared about him. Through his struggles, he saw who cared. And Hubert was the head of that, and that's why we could not be more thrilled to be part of the Carolina Family."

Cole might be 50 or 60 years old, and he will always be part of that Carolina Family. That's something you can't put a price on. They take tremendous pride in the Carolina world of being part of that family."

Greg Anthony, NBA veteran, father of Cole Anthony

"Happy for my brother Hubert Davis. So many people don't understand that UNC isn't a basketball program, it's a Fifth Generation family. Hubert is the connector because he played for Coach Smith and coached with Roy. He'll do well."

NC Central Head Coach LeVelle Moton

"Having worked with Hubert Davis at ESPN, he has been so passionate over Carolina Basketball. He has great knowledge of the game plus he knows what it means to wear the Carolina Blue."

"This is a super person. He is really classy in every way and he really bleeds the colors of Tar Heel blue. He has such a passion. ...I talked to Roy Williams yesterday. He raved about Hubert. He raved about him. He didn't have to rave to me, because I know. I've worked with him. He's a super person as well.

"...I tip the hat to North Carolina saying, 'We've got a guy right here. He's given his heart and soul to our university, heart and soul. He has earned the right to represent our school."

ESPN Analyst Dick Vitale

"Hubert Davis is as fine a person as I know. His integrity and character are beyond reproach. I've seen him coach and develop players both on and off the floor. He is truly a gifted coach, teacher of the game and mentor. Any parent would love to send their son to play for Hubert. He makes everyone he meets feel important because they are important to him. Humble. Genuine. Fiercely competitive. Puts others before himself. Loves North Carolina. He has the utmost respect and appreciation for all he learned from Roy Williams, and his NBA experience will be a huge benefit too. I can't imagine a better choice. Hubert will crush it as the Tar Heels head coach."

ESPN College Gameday Host Rece Davis

"It's far more significant than just another hire. Duke has never had a Black head coach. Kansas has never had a Black head coach. Kentucky had one. UCLA hasn't had a Black head coach since the 1980s. All those programs have had a whole lot of Black players. But I can count the Black head coaches on one hand. The Hubert Davis hire matters. It means something that he's the first Black man to lead that North Carolina program... Hubert Davis is a great step forward."

ESPN Commentator Stephen A. Smith



ASSISTANT COACHES. BASKETBALL STAFF



BRAD FREDERICK ASSISTANT COACH

The 2021-22 season will be Brad Frederick's ninth season on the men's basketball staff at Carolina and his fifth on the bench as assistant coach. He was a member of Roy Williams' staff for eight seasons and begins his first under head coach Hubert Davis.

Frederick's duties include scouting, recruiting, bench coaching and directing the junior varsity program, which he began coaching in 2019-20. The JV team did not play in 2020-21 due to the pandemic.

Frederick began his stint at UNC in 2013 as the director of operations for four years under Williams upon joining the Tar Heel staff. That came after 14 seasons on Kevin Stallings' staff at Vanderbilt.

As a player, Frederick began his career on the junior varsity team as a freshman, where he played for Phil Ford. He earned a promotion to the UNC varsity as a sophomore in Dean Smith's final season as head coach and also played two seasons under head coach Bill Guthridge. The Tar Heels went 86-21 in his three seasons on the varsity. He played in 70 games and was part of UNC teams that won the 1997 and 1998 Atlantic Coast Conference Tournament titles and reached two Final Fours.

Frederick played on Tar Heel teams that featured future NBA standouts Vince Carter and Antawn Jamison, as well as point guard Ed Cota. He was one of three seniors in 1999 along with Ademola Okulaja and Scott Williams.

Since joining the UNC staff, Carolina had its highest four-year NCAA seed run ever (three No. 1s and a No. 2 from 2016-19), won the 2017 NCAA title, played in the 2016 national championship game, won three regular-season ACC titles and an ACC Tournament title.

Frederick began his coaching career in 2000 at Vanderbilt. During his final season at Vanderbilt, Frederick held the longest tenure of any assistant coach in the Southeastern Conference. While in Nashville, the Commodores won an SEC Tournament title, were ranked in the final AP poll and played in the NCAA Tournament six times, advancing twice to the NCAA Sweet 16.

Frederick is married to the former Jocelyn Isenburg. They have two sons, Benjamin and Sawyer, and a daughter, Carson. Brad's father, the late Dr. Bob Frederick, was the athletic director at Kansas for 14 years and served as chairman of the NCAA Division I Basketball Committee.



JEFF LEBO ASSISTANT COACH

Jeff Lebo, captain of the 1989 Atlantic Coast Conference champions as a Tar Heel senior guard and a 20-year veteran as a collegiate head coach, returns to Chapel Hill for his first season as assistant coach at his alma mater.

Lebo played at UNC from 1985-89 for head coach Dean Smith and assistant coaches Bill Guthridge, Eddie Fogler, Roy Williams and Phil Ford. He was a teammate for one season at UNC with current head coach Hubert Davis.

In 1989, Lebo won the Patterson Medal, the

most prestigious award given annually to a Tar Heel student-athlete based on exceptional career achievements. Following his senior season, Lebo held at least 10 UNC records. He was Carolina's leader in single-game and career three-pointers made, single-season and career three-point percentage, career three-point attempts, single-season and career free throw percentage, consecutive made free throws, single-game assists and career assist-turnover ratio.

Following his playing career in Chapel Hill, Lebo played part of one season with the San Antonio Spurs, then embarked on a coaching career during which he spent eight seasons at three schools as an assistant coach and 20 seasons as head coach at Tennessee Tech, Chattanooga, Auburn and ECU. He also was an assistant coach with the Greensboro Swarm, the G-League affiliate of the Charlotte Hornets, in 2018-19.

Lebo is 327-278 (.540) as a head coach, winning 20 or more games

five times, including at least one season at all four schools. His 2001-02 Tennessee Tech team went 27-7 in winning the Ohio Valley Conference regular-season title for the second consecutive season. His teams also won 24 games at Auburn in 2008-09, 23 at ECU in 2012-13, 21 at Chattanooga in 2002-03 and 20 at Tennessee Tech in 2000-01.

The Carlisle, Pa., native won 116 games at ECU, establishing him as the Pirates' winningest coach since the program joined Division I in 1965. He was ECU's first coach to win 20 games in D-I and is second all-time at ECU in wins at any level. Lebo's teams set ECU records for points, three-point field goals, assists, blocks, steals and fewest turnovers per game.

Six Pirates earned all-conference honors, in¬cluding Maurice Kemp, who in 2013 became the school's only Conference USA scoring champion and first-team All-Conference USA selection. In 2014, Akeem Richmond led Division I with 155 threes.

Lebo began his coaching career as an assistant at ETSU from 1990-92, then joined Fogler at Vanderbilt for the 1992-93 season. The Commodores won the SEC championship and advanced to the Sweet 16. He coached with Fogler at South Carolina from 1993-98, winning an SEC title in 1997 and playing in two NCAA Tournaments.

In 1998-99 he began his head coaching career at Tennessee Tech, where he inherited a program that was coming off four consecutive losing seasons. In his third season the Golden Eagles won 20 games for the first time since 1946-47. They won a school-record 27 games in 2001-02, earning the school's first post-season appearance since 1963. Tennessee Tech won three times in the 2002 NIT before losing at eventual champion Memphis.

Lebo was named OVC Coach of the Year in 2000, 2001 and 2002 and 2002 NABC District 7 Coach of the Year.

He then accepted the head coaching position at Chattanoo¬ga, where he took over a program without a returning starter or a signee for the upcoming season. However, he led the Mocs to a 21-9 mark in the first season, the program's first 20-win season in six years.

Chattanooga averaged 81-plus points and ranked among the nation's top eight in scoring both seasons.

In 2004, Lebo was named head coach at Auburn, where the Tigers were facing NCAA sanctions. His teams won 96 games in six seasons, including 24, then the second-most in Auburn history, in 2008-09.

As a player at North Carolina, Lebo's teams went 116-25 overall, including 44-12 in regular-season ACC play, won the ACC regular-season title in 1987 and 1988, the ACC Tournament in 1989, and advanced to two NCAA regional finals and two other Sweet 16s.

He scored 1,567 points (11.8 ppg), had 580 assists, 159 steals, made 211 of 493 three-pointers (.428) and was 308 of 367 from the free throw line (.839). He was 15th in UNC career scoring when he concluded his career (currently is 28th) and was third in assists behind only Kenny Smith and Phil Ford.

Lebo was the first Tar Heel to make 200 three-pointers (currently seventh) and has the highest percentage of the seven players who have made 200 and the second-highest (behind only Hubert Davis) of players with 100 or more. He holds the fourth- and sixth-highest single-season three-point percentages by a Tar Heel (.464 in 1987-88 and .450 in 1986-87).

As a senior he broke the school record, which still stands, for consecutive made free throws with 41, breaking Bobby Lewis's record of 39, which had been set in 1966. Lebo's streak of 41 currently equals the eighthlongest in ACC history.

He is fifth at UNC in career free throw percentage and has the third- and 10th-best single-season percentages (.878 in 1987-88 and .864 in 1988-89).

Lebo scored in double figures 80 times with 20 or more points 15 times. That included a career-high 29 against Indiana on Nov. 25, 1988, in Madison Square Garden.

He set a UNC single-game record with 17 assists against Chattanooga on Nov. 19, 1988, which was one of six games in which he had 10 or more assists (he had three points-assists double-doubles). His career assist-error ratio of 2.21 (580 assists, 263 turnovers) also was a UNC record and is currently third all-time.

He earned second-team AII-ACC honors as a junior, was a member of three ACC AII-Tournament teams, including first-team honors in 1987 and 1989, and was a USBWA AII-District selection in 1988. He won a silver medal playing for Team USA in the 1987 Pan Am Games in Indianapolis.

He was a high school All-America at Carlisle High School, where he played for his father, Dave. They won the Class 4A championship in 1985, capping a career in which Carlisle went 108-9.

Lebo and his wife, Melissa, a native of Williamston, N.C., are the parents of daughters, Addison and Mills, and son, Creighton, who is a rising sophomore on the Carolina Basketball team.



SEAN MAY ASSISTANT COACH

Sean May, the Most Outstanding Player of the 2005 NCAA Final Four, enters his first season as assistant coach after spending the last six on Roy Williams' staff at Carolina, including the last four as director of basketball operations. While working for Williams, he helped the Tar Heels advance to consecutive national championship games and the 2017 NCAA title. He is the first Final Four Most Outstanding Player to join the Tar Heel coaching staff.

May played three seasons at Carolina from 2002-05, becoming one of seven Tar Heels to average a double-double for his career and the only player to do so in the last 50 years since Bob McAdoo in 1972. The Bloomington, Ind., native averaged 15.8 points and 10.0 rebounds in 77 games (he missed 24 games as a freshman due to a broken bone in his foot).

May scored 26 points and grabbed 10 rebounds in the 2005 national championship game victory over Illinois, a game played on his 21st birthday. He was sensational throughout Carolina's six-game march to the national title, averaging 22.3 points and 10.7 rebounds. He made 52 of 78 shots from the floor in the NCAA Tournament, an astonishing 66.7 percent.

He scored 19, 24, 14, 29 (in the regional final vs. Wisconsin), 22 (in the national semifinal vs. Michigan State) and 26 points.

May's 48 points in the 2005 Final Four remain the most by any Most Outstanding Player since Carmelo Anthony scored 53 in 2003.

He was Sports Illustrated's National Player of the Year as a junior after averaging 17.5 points and 10.5 rebounds, shooting 56.7 percent from the floor and posting 18 double-doubles, including eight in a row and 13 in UNC's final 16 games. He set UNC's single-season record with 397 rebounds and scored a career-best 32 points against Florida State.

In 2005, he was also named the ACC's Top Male Athlete, a first-team All-America (Rupp, ESPN.com), second-team All-America (USBWA), first-team All-ACC and MVP of the NCAA East Regional.

In his final home game at the Dean E. Smith Center, May had 26 points and 24 rebounds against Duke, a 75-73 win that clinched the ACC regular-season title. The 24 rebounds are still the most by any player in a game in Smith Center history. Over his sophomore and junior seasons, May averaged 19.5 points and 19.5 rebounds in four games against the Blue Devils.

In addition to the 24 rebounds vs. Duke, as a junior May had 19 vs. Kentucky, 18 at Duke and 17 in the NCAA Tournament vs. Iowa State. He also had a pair of 21-rebound games as a sophomore against Akron and Duke.

In 2004, May became the first sophomore to lead the ACC in rebounding since Tim Duncan in 1995 and earned second-team All-ACC and second-team All-America honors (ESPN.com).

May shared USA Basketball's co-Male Athlete of the Year award in 2004 with Chris Paul.

His three-year, 77-game totals at Carolina included 1,213 points, 771 rebounds, 94 blocks and 100 steals. He shot 51.3 percent from the floor.

May entered the NBA Draft after his junior season and earned his degree in 2009. Due to injuries, he was limited to 119 NBA games over four seasons. He scored a career-high 32 points against Dwight Howard and the Orlando Magic and averaged a career-high 11.9 rebounds and 6.7 rebounds for Charlotte in 2006-07. He also played professionally overseas.

May is one of four father-son combinations to win NCAA titles. His dad, Scott, was the 1976 National Player of the Year and led Indiana to a perfect 32-0 season and NCAA title.

May played at Bloomington North High School where he won Mr. Basketball honors in the state of Indiana in 2001 and was a three-time all-state selection.

He and his wife, Grace, have four daughters – Layla, Lilianna, London and Luna.

JACKIE MANUEL DIRECTOR OF TEAM & PLAYER DEVELOPMENT



A tri-captain on Carolina's 2005 NCAA championship team, Jackie Manuel returns to Chapel Hill to work on first-year head coach Hubert Davis's men's basketball staff as director of team and player development.

Manuel coordinates career development, community service, video services, diversity programming and the Hubert Davis Basketball Camp/Carolina Basketball School.

Manuel joined Davis's staff after a season as director of player personnel, development and

recruiting operations with Courtney Banghart's UNC women's basketball team.

Manuel played for the Tar Heels from 2001-05. He went on to play professionally for five seasons before beginning his post-playing career in 2011-12 as an assistant strength and conditioning coach for the Tar Heels. He began his coaching career under former Tar Heel guard Wes Miller at UNCG in 2012-13.

He spent four years in Greensboro, was an assistant coach at Valparaiso in 2016-17, and coached for three seasons at UNCW, where he worked for former Tar Heel assistant coach C.B. McGrath.

Manuel earned All-ACC Defensive team honors as both a junior and senior. He started all 37 games as a senior in 2004-05, when the Tar Heels finished 33-4 and beat Illinois in the NCAA title game in St. Louis. He was Carolina's defensive player of the game 13 times as a senior and was the team's Defensive Player of the Year and Most Inspirational Player in both 2004 and 2005.

ESPN's Dick Vitale said of Manuel, "He's a defensive standout who plays well against opposing big guards or small forwards, making them work hard for everything they get. He understands his role and provides a defensive stopper."

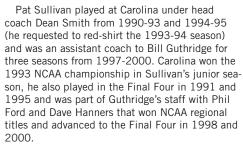
Manuel started 86 of 126 games at Carolina, totaling 785 points, 429 rebounds, 229 assists and 148 steals. He scored a career-high 16 points three times in his career – twice against Clemson and once against Penn State.

Manuel played four seasons in the NBA Development League and one season in Miyazaki, Japan.

Manuel graduated from UNC in 2005 with a degree in African-American studies. A native of West Palm Beach, Fla., he was inducted in 2016 into the Palm Beach County Sports Hall of Fame.

Manuel and his wife Ronda, also a Carolina graduate, have two daughters, Ryann and Kameron, and a son, Jordan. Ronda Manuel serves as Senior Associate Director of Development for UNC's Arts & Sciences Foundation.

PAT SULLIVAN DIRECTOR OF RECRUITING



He played in more NCAA Tournament games (19) and more NCAA Tournament wins (17) than any Tar Heel in history and is one of seven Tar Heels who have played in three Final Fours.

Sullivan was a member of Hall of Famer Larry Brown's staff with the Detroit Pistons when they won the NBA championship in 2003-04. He served as assistant coach with the Pistons in 2004-05, with the New Jersey Nets from 2005-08, the Pistons again from 2008-11, the Washington Wizards from 2012-16, the Los Angeles Clippers from 2016-18 and the New York Knicks from 2018-20. In 2020-21, he was a player development and defensive assistant with the Minnesota Timberwolves.

As an NBA assistant coach, Sullivan worked for numerous head coaches, including Brown, Doc Rivers, Lawrence Frank and Randy Wittman, and helped coach many of the NBA's top stars, including numerous former Tar

Heel standouts: Bradley Beal, Chauncey Billups, Reggie Bullock, Vince Carter, Ed Davis, Wayne Ellington, Raymond Felton, Blake Griffin, Richard Hamilton, Richard Jefferson, Allen Iverson, Jason Kidd, Tracy McGrady, Chris Paul, Paul Pierce, Julius Randle, D'Angelo Russell, Karl-Anthony Towns, John Wall, Ben Wallace and Rasheed Wallace.

The Bogota, N.J., native (buh-GO-tuh) scored 478 points in 118 games as a Tar Heel, netting a career-high 18 points against Old Dominion on 12/1/92, one of 12 games in which he scored in double figures. He famously made the front end of a 1-and-1 with 20 seconds to play in the 1993 NCAA title game against Michigan to give UNC a two-point lead, a game the Tar Heels went on to win, 77-71.

Sullivan averaged a career-best 6.4 points as a junior when the Tar Heels went 34-4 en route to the national title. The Tar Heels advanced to the ACC Tournament championship game in each of his five seasons as a player, winning the title in 1991 and 1994.

He was a college teammate with Hubert Davis from 1990-92 and was on the Pistons' staff in 2003 when Davis played in Detroit for half a season.

He won UNC's Butch Bennett Award as a freshman for dedication, sportsmanship and sacrifice for the good of the team; was the recipient of the 1993-94 Rick Sharp Award, given to the player who contributed the most in practice and behind the scenes; and was a team captain and the Most Inspirational Player in 1994-95.

Prior to joining the Carolina coaching staff in October 1997, Sullivan was the head coach at Hale High School in Raleigh in 1995-96 and spent a season on Coach Smith's staff as an administrative assistant and assistant video coordinator.

He and his wife, Sara, have a son, Collin, and daughter, Olivia.



ERIC HOOTS ASSISTANT TO THE ATHLETIC DIRECTOR DIRECTOR OF BASKETBALL OPERATIONS

The 2021-22 season will be Eric Hoots' 18th on staff with Carolina Men's Basketball. He is the director of basketball operations and an assistant to the athletic director. Hoots is working for his third head coach as he served as a team manager for Matt Doherty and Roy Williams, spent 17 seasons on Williams' staff and begins his first season with head coach Hubert Davis.

Hoots has been part of national championship seasons in 2005, 2009 and 2017, nine ACC

regular-season championships, three ACC Tournament titles and eight No. $1 \ {\rm seeds}$ in the NCAA Tournament.

Hoots is the primary contact for former Tar Heel players and the program's in-office academic coordinator. As the contact with the Student Academic Support office, he is responsible for monitoring the players' academic progress. Hoots is also responsible for team travel and the team's equipment needs, including managing the budget, ordering apparel and serving as a liaison between Nike/Jordan and the basketball staff.

A 2004 UNC graduate with a degree in communications, Hoots was a three-year Tar Heel varsity manager. He served as head manager as a senior in Williams' first season at Carolina in 2003-04. Hoots earned his master's in sport administration from VCU in 2010.

Hoots, a Newton, N.C. native, married Amy Howe in 2009. The couple has two sons, Brady and Jackson, and a daughter, Avery.



JONAS SAHRATIAN STRENGTH & CONDITIONING

One of the top strength & conditioning coordinators in college basketball, Jonas Sahratian enters his 18th season with the Tar Heel men's basketball program. He also served in the same capacity at the University of Kansas for five seasons.

Sahratian (pronounced suh-RAY-shun) plans and coordinates strength and conditioning for the Tar Heels. He has been a part of five Final Fours and three NCAA championships at Carolina, in addition to two other Final Fours at Kansas.

He previously worked with Roy Williams at

Kansas 1999-2003. He also coordinated strength and conditioning for the volleyball, swimming and diving teams at Kansas and assisted with football from 1999-2001.

A native of Detroit, Mich., Sahratian graduated from Western Michigan

University in 1997 with a Bachelor of Science degree in exercise science. In 2000, he received his master's in exercise physiology from Kansas.

In addition to working with Kansas athletics, Sahratian interned for two years at the Chicago Bulls/Vermeil's Sports and Fitness in Deerfield, III. He worked in Chicago during the Bulls' championship seasons in 1996-97 and 1997-98.

He is a certified strength and conditioning specialist through the National Strength and Conditioning Association and a certified club coach through USA Weightlifting.

Sahratian and his wife, Grechen, have a daughter, Natalie.



DOUG HALVERSON HEAD ATHLETIC TRAINER

Doug Halverson joined UNC's Sports Medicine staff in 2005 and is in his ninth season as the head athletic trainer for the men's basketball varsity and JV programs.

He joined the men's basketball staff in 2013 after spending eight years working as a staff athletic trainer for the football (2007-13), women's lacrosse (2005-13), field hockey (2005-07), and men's and women's golf (2006-07) programs.

Halverson returned to UNC after working at Georgia State University, where his primary re-

sponsibility was coverage of the women's basketball team and supervising graduate athletic trainers in coverage of spring sports.

Halverson is a 2002 graduate of UNC, where he earned a B.A. in Exercise and Sport Science with a specialization in Athletic Training. While serving as a student athletic trainer from 1999-2002, he worked with the women's soccer, volleyball and track and field teams.

Following his undergraduate degree, Halverson continued his education at UNC, where he served as a graduate assistant athletic trainer, working mainly with the Tar Heel football and men's and women's tennis programs. He received an M.A. in Exercise and Sports Science - Athletic Training in 2004

He has been an NATABOC Certified Athletic Trainer (ATC) since 2002 and has been an NSCA Certified Strength and Conditioning Specialist (CSCS) since 2005.

Halverson is a native of Winston-Salem who lives in Chapel Hill with his wife, Emily Kiser.



2021-21 TAR HEELS

First row (I-r) Anthony Harris, Caleb Love, RJ Davis, D'Marco Dunn, Creighton Lebo.

Middle row (I-r) Brad Frederick, Hubert Davis, Duwe Farris, Dontrez Styles, Leaky Black, Ryan McAdoo, Kerwin Walton, Sean May, Jeff Lebo, Eric Hoots.

Back row (I-r) Doug Halverson, Kiersten Steinbacher, Pat Sullivan, Brady Manek, Armando Bacot, Dawson Garcia, Justin McKoy, Puff Johnson, Jackie Manuel, Brandon Robinson, Jonas Sahratian.



SHAYLEN ATMA MANAGER



RAGAN COPELAND MANAGER



DREW GOFORTH MANAGER



WILL LAM MANAGER



VIRGINIA LUCAS MANAGER



ROB NEILL Manager



ALEX PARDUE MANAGER



RILEY WHITWORTH MANAGER



2020-21 STATISTICS

Game Records

Record	Overall	Home	Away	Neutral
ALL GAMES	18-11	10-1	3-7	5-3
CONFERENCE	10-6	7-0	3-6	0-0
NON-CONFERENCE	8-5	3-1	0-1	5-3

Score by Periods

Team	1st	2nd	ОТ	тот
North Carolina	978	1203	0	2181
Opponents	1006	1022	0	2028

Team Box Score

					Total		3-Poi	nt	F-Thr	ow		Reb	ounds									
No.	Player	GP-GS	MIN	AVG	FG-FGA	FG%	3FG-FGA	3FG%	FT-FTA	FT%	OFF	DEF	тот	AVG	PF	DQ	Α	то	BLK	STL	PTS	AVG
5	BACOT, Armando	29-28	659:48	22.8	137-218	.628	0-1	.000	83-125	.664	92	135	227	7.8	65	1	23	41	26	19	357	12.3
2	LOVE, Caleb	29-26	805:43	27.8	104-329	.316	34-128	.266	63-78	.808	11	64	75	2.6	62	2	104	91	10	34	305	10.5
15	BROOKS, Garrison	28-25	781:41	27.9	112-239	.469	4-8	.500	57-94	.606	65	129	194	6.9	76	1	39	45	23	20	285	10.2
11	SHARPE, Day'Ron	29-4	558:31	19.3	112-216	.519	0-2	.000	51-101	.505	98	122	220	7.6	59	0	42	57	26	23	275	9.5
4	DAVIS, RJ	29-10	644:20	22.2	79-226	.350	32-99	.323	55-67	.821	12	54	66	2.3	44	0	56	54	2	19	245	8.4
24	WALTON, Kerwin	29-20	607:25	20.9	79-178	.444	58-138	.420	21-25	.840	8	42	50	1.7	30	0	53	34	5	15	237	8.2
1	BLACK, Leaky	29-28	795:45	27.4	58-158	.367	10-45	.222	36-52	.692	39	104	143	4.9	54	0	70	37	10	36	162	5.6
13	KESSLER, Walker	29-0	253:39	8.7	52-90	.578	1-4	.250	22-41	.537	45	49	94	3.2	35	0	9	16	25	15	127	4.4
3	PLATEK, Andrew	29-2	381:31	13.2	37-94	.394	18-55	.327	15-18	.833	21	27	48	1.7	32	0	25	23	5	13	107	3.7
0	HARRIS, Anthony	16-0	174:01	10.9	19-43	.442	4-16	.250	9-17	.529	6	10	16	1.0	20	0	20	11	0	9	51	3.2
14	JOHNSON, Puff	14-0	59:26	4.2	6-14	.429	1-9	.111	2-2	1.000	1	6	7	0.5	5	0	1	2	1	1	15	1.1
25	LEBO, Creighton	7-0	10:27	1.5	3-4	.750	0-1	.000	0-0	.000	1	1	2	0.3	0	0	0	1	0	0	6	0.9
21	MANLEY, Sterling	3-0	04:48	1.6	1-2	.500	0-0	.000	0-0	.000	1	0	1	0.3	0	0	0	0	3	0	2	0.7
22	MILLER, Walker	7-1	16:37	2.4	1-3	.333	0-0	.000	2-2	1.000	1	2	3	0.4	3	0	0	1	1	0	4	0.6
30	SMITH, K.J.	9-1	20:60	2.3	1-6	.167	0-1	.000	1-2	.500	0	5	5	0.6	1	0	0	1	0	0	3	0.3
34	FARRIS, Duwe	6-0	07:58	1.3	0-2	.000	0-0	.000	0-0	.000	1	1	2	0.3	0	0	0	0	0	0	0	0.0
35	MCADOO, Ryan	9-0	17:23	1.9	0-4	.000	0-2	.000	0-0	.000	0	1	1	0.1	0	0	1	1	0	0	0	0.0
Tea	ım										55	34	89					9				
Tot	tal	29	5800		801-1826	.439	162-509	.318	417-624	.668	457	786	1243	42.9	486	4	443	424	137	204	2181	75.2
Op	ponents	29	5800		735-1734	.424	233-665	.350	325-466	.697	282	660	942	32.5	526	12	376	396	133	247	2028	69.9

Team Statistics

	UNC	OPF
Scoring	2181	2028
Points per game	75.2	69.9
Scoring margin	+5.3	-
Field goals-att	801-1826	735-1734
Field goal pct	.439	.424
3 point fg-att	162-509	233-665
3-point FG pct	.318	.350
3-pt FG made per game	5.6	8.0
Free throws-att	417-624	325-466
Free throw pct	.668	.697
F-Throws made per game	14.4	11.2
Rebounds	1243	942
Rebounds per game	42.9	32.5
Rebounding margin	+10.4	-
Assists	443	376
Assists per game	15.3	13.0
Turnovers	424	396
Turnovers per game	14.6	13.7
Turnover margin	-1.0	-
Assist/turnover ratio	1.0	0.9
Steals	204	247
Steals per game	7.0	8.5
Blocks	137	133
Blocks per game	4.7	4.6
Winning streak	0	-
Home win streak	2	-
Attendance	6526	7259
Home games-Avg/Game	11-593	10-726
Neutral site-Avg/Game	-	8-1058

Team Results

ream Results				
Date	Opponent		Score	Att.
11/25/2020	Col. of Charleston	W	79-60	0
11/30/2020	vs UNLV	W	78-51	0
12/01/2020	vs Stanford	W	67-63	0
12/02/2020	vs Texas	L	67-69	0
12/08/2020	at Iowa	L	80-93	583
12/12/2020	N.C. Central	W	73-67	0
12/19/2020	vs Kentucky	W	75-63	0
12/22/2020	at NC State	L	76-79	0
12/30/2020	at Georgia Tech	L	67-72	1200
01/02/2021	Notre Dame	W	66-65	0
01/05/2021	at Miami (FL)	W	67-65	0
01/12/2021	Syracuse	W	81-75	0
01/16/2021	at Florida St.	L	75-82	2850
01/20/2021	Wake Forest	W	80-73	0
01/23/2021	NC State	W	86-76	0
01/26/2021	at Pittsburgh	W	75-65	500
02/02/2021	at Clemson	L	50-63	1876
02/06/2021	at Duke	W	91-87	0
02/13/2021	at Virginia	L	48-60	250
02/17/2021	Northeastern	W	82-62	0
02/20/2021	Louisville	W	99-54	0
02/24/2021	Marquette	L	70-83	0
02/27/2021	Florida St.	W	78-70	3263
03/01/2021	at Syracuse	L	70-72	0
03/06/2021	Duke	W	91-73	3263
03/10/2021	vs Notre Dame	W	101-59	2820
03/11/2021	vs Virginia Tech	W	81-73	2820
03/12/2021	vs Florida St.	L	66-69	2820
03/19/2021	vs Wisconsin	L	62-85	0

5		\sim
(1	7	\nearrow
10	V.	5
2	_	- ∫®

2020-21 HIGHS AND LOWS

CAROLINA	High	Low
Field Goals	42 vs. Louisville	17 at Clemson
Field Goal Attempts	77 vs. Notre Dame (ACC)	44 at Clemson
FG Percentage	.609 vs. Louisville (42x69)	.338 vs. Florida State (23x68) (ACC)
FG Percentage in a Half	.647, 2nd half vs. Louisville (22x34)	.250, 1st half at Virginia (8x32) .250, 1st half vs. Florida State (7x28) (H)
3-Point Field Goals	10 at Florida State, at Duke	1 vs. Texas
3-Point Attempts	24 vs. Syracuse (H), at Florida State, vs. Notre Dame (ACC)	9 vs. Texas, vs. Wake Forest
3-Point Percentage (min. 10 att.)	.667 at Duke (10x15)	.125 at Virginia (2x16)
Free Throws Made	27 vs. Florida State (H)	6 at Virginia
Free Throw Attempts	32 vs. UNLV, Texas	10 vs. Wisconsin
FT Pct. (min. 10 att.)	.900 vs. Florida State (27x30) (H) 26 at Syracuse	.389 vs. Louisville (7x18)
Offensive Rebounds Defensive Rebounds	35 vs. UNLV	7 at Clemson 16 at Florida State
Total Rebounds	54 vs. UNLV , Notre Dame (ACC)	29 at Florida State
Rebound Margin	23 vs. Notre Dame (49-26), vs. Notre Dame (54-31) (ACC)	-4 vs. Kentucky (38-42)
Assists	29 vs. Louisville	6 vs. Texas
Turnovers	24 vs. Stanford	8 at Virginia
Blocked Shots	12 vs. Notre Dame (ACC)	0 at Clemson
Steals	12 vs. Wake Forest	2 vs. Texas, Kentucky, Duke (H), Wisconsin
Points	101 vs. Notre Dame (ACC)	48 at Virginia
Points in a Half	51, 2nd half vs. Louisville; 2nd half vs. Notre Dame (ACC)	18, 1st half at Virginia
Scoring Margin	+45 vs. Louisville (99-54)	-23 vs. Wisconsin (62-85)
OPPONENTS Field Goals	High 36 at Duke	Low 18 by UNLV
Field Goal Attempts	76 at lowa	48 at Virginia
FG Percentage	.537 at Duke (36x67)	.290 by UNLV (18x62)
FG Percentage in a Half	.615, 2nd half at Georgia Tech (16x26)	.167, 2nd half by UNLV (6x36)
3-Point Field Goals	17 at lowa	1 by Louisville
3-Point Attempts	40 at Iowa	13 by Kentucky, Florida State (ACC)
3-Point Percentage (min. 10 attempts)	.500 at Florida State (8x16)	.063 by Louisville (1x16)
Free Throws Made	26 at Florida State	2 by Notre Dame
Free Throw Attempts	30 by Kentucky	6 by Notre Dame
FT Pct. (min. 10 att.)	.963 at Florida State (26x27)	.400 by College of Charleston (4x10)
Offensive Rebounds	18 by Florida State (H)	2 at Georgia Tech
Defensive Rebounds	29 by Florida State (ACC)	16 by Notre Dame (ACC)
Total Rebounds	42 by Kentucky	23 by Stanford
Assists	23 at Duke	7 by UNLV, Northeastern
Turnovers	20 by Wake Forest	6 at Virginia
Blocked Shots	9 by Syracuse (H), NC State (H), at Syracuse	0 by Northeastern
Steals Points	16 by Florida State (H) 93 at Iowa	3 at Pittsburgh 51 by UNLV
Points in a Half	50, 2nd half at lowa	21, 2nd half by UNLV
INDIVIDUAL BESTS	NORTH CAROLINA	OPPONENTS
Points	25 by Day'Ron Sharpe vs. Notre Dame	29 by Brad Davison, Wisconsin
· omto	25 by Caleb Love at Duke	25 by Brad Bavison, Wisconsin
Field Goals	10 by Day'Ron Sharpe vs. Louisville	10 by Justyn Mutts, Virginia Tech (ACC)
		10 by Brad Davison, Wisconsin
Field Goal Attempts	19 by Day'Ron Sharpe vs. Notre Dame	20 by Luke Garza at Iowa
		20 by Buddy Boeheim at Syracuse
Field Goal Percentage (min. 10 att.)	.900 (9x10) by Walker Kessler vs. Florida State (H)	.800 by Jose Alvarado at Georgia Tech (8x10)
3-Point Field Goals	5 by Kerwin Walton vs. Louisville	7 by Jordan Bohannon at Iowa
		7 by Nate Laszewski, Notre Dame (H)
2 Field Cool Attomate	10 by Kamuin Walton at Florida Ctata are Florida Ctata (11)	7 by Isaiah Mucius, Wake Forest
3-Field Goal Attempts 3-Point Field Goal Pct (min. 5 made)	10 by Kerwin Walton at Florida State, vs. Florida State (H) .714 by Kerwin Walton vs. Louisville (5x7)	16 by Jordan Bohannon at Iowa .714 by CJ Fredrick at Iowa (5x7)
5-1 OINT FIGUR GOAL FOT (MIIII. 3 MAUG)	.7 14 by Neiwill Walton VS. Louisville (OX/)	.714 by CJ Fredrick at Iowa (5x7) .714 by Joe Wieskamp at Iowa (5x7)
		.714 by Brad Davison, Wisconsin (5x7)
Free Throws Made	8 by Caleb Love vs. College of Charleston	8 by Daivien Williamson, Wake Forest
Free Throw Attempts	10 by Armando Bacot vs. NC Central	10 by Daivien Williamson, Wake Forest
	10 by Day'Ron Sharpe at Clemson	10 by RaiQuan Gray, Florida State (H)
Free Throw Percentage (min. 5 made)	1.000 (8x8) by Caleb Love vs. College of Charleston	1.000 by Raiquan Gray at Florida State (7x7)
Offensive Rebounds	8 by Day'Ron Sharpe vs. Notre Dame, Louisville	7 by Luke Garza at Iowa
	8 by Armando Bacot at Syracuse, vs. Notre Dame (ACC)	
Defensive Rebounds	9 by Garrison Brooks vs. College of Charleston 9 by Day'Ron Sharpe at Miami	10 by Jay Huff at Virginia
Total Rebounds	16 by Day'Ron Sharpe at Miami	14 by Luke Garza at Iowa
Assists	9 by Caleb Love vs. Northeastern	10 by Kadary Richmond at Syracuse
Turnovers	6 by Caleb Love vs. NC Central, Florida State (H)	6 by Alan Griffin, Syracuse (H)
	,	6 by RaiQuan Gray, Florida State (H)
		6 by M.J. Walker, Florida State (ACC)
Blocked Shots	8 by Walker Kessler vs. Notre Dame (ACC)	7 by Manny Bates, NC State (H)
Steals	4 by Andrew Platek vs. College of Charleston	6 by Scottie Barnes, Florida State (H)
Minutes Played	36:03 by Caleb Love vs. Stanford	39:20 by Buddy Boeheim at Syracuse
• • • • • • • • • • • • • • • • • • • •	• • • • • • • • • • • • • • • • • • •	,

LAST TIME IT HAPPENED — CAROLINA..

Won by one point: 66-65 over Notre Dame, 1/2/21

Won consecutive games by two points or less: 66-65 over Notre Dame, 1/2/21; 67-65 at Miami, 1/5/21

Won by 30 on the road: 38- UNC 95, Wake Forest 57, 2/16/19 Won by 40 on the road: 49- UNC 116, Elon 67, 11/9/18

Won by 30 at a neutral site: ^39-UNC 103, Texas Southern 64, 3/17/17, in Greenville, S.C. Won by 40 at a neutral site: *42- UNC 101, Notre Dame 59, 3/10/16, in Greensboro

Won by 50: 50- UNC 108, Tennessee Tech 58, 11/16/18 Won by more than 50: 51- UNC 107, NC State 56, 1/8/17 Won by 60: 68- UNC 116, UNC Asheville 48, 11/30/08

Lost by 25 or more: *28- Syracuse 81, UNC 53, 3/11/20 in Greensboro

Lost by 25 at home: 25- Ohio State, UNC 49, 12/4/19

Lost by more than 25 at home: 29– Duke 87, UNC 58, 1/31/02 Lost by 30: 33– Florida State 90, UNC 57, 1/14/12

Lost by 30 at home: 35- Duke 104, UNC 69, 2/29/64 Played overtime: lost to Duke, 96-98, 2/8/20 Played 2 0T: lost at Virginia Tech, 77-79, 1/22/20 Played 3 0T: lost to Wake Forest, 114-119, 12/20/03 Played 4 0T: won at Tulane, 113-106, 2/14/76

Played as the No. 1 team in AP poll: lost at Northern Iowa, 67-71, 11/21/15

Beat AP No. 1: at Duke, 88-72, 2/20/19

Lost to AP No. 1: *vs. Virginia, 63-71, 3/10/18 in Brooklyn

Beat AP Top-10 opponent by 20 points: beat No. 10 Virginia Tech, 103-82, 1/21/19 Lost to unranked oppt. as Top-5 AP team: No. 5 UNC lost to Wofford, 75-79, 12/20/17 Lost to unranked oppt. as Top-10 AP team: No. 6 UNC lost to Michigan, 64-73,

11/28/19 in The Bahamas

CAROLINA SCORING

20 in 7 consecutive games: Garrison Brooks, 2019-20

20 in 9 consecutive games: Tyler Hansbrough, 2008-09

30: Garrison Brooks vs. NC State, 2/25/20 35: Garrison Brooks vs. Georgia Tech, 1/4/20

Consecutive games w/30: Antawn Jamison (35 vs. Duke, 2/5/98; 31 at Georgia Tech, 2/8/98)

30/consecutive games by different players: 31 by Luke Maye vs. NC State, 2/5/19; 33 by Coby White vs. Miami, 2/9/19

More than 35: Brice Johnson (39) at Florida State, 1/4/16

40: *Harrison Barnes (40) vs. Clemson, 3/12/11 in Greensboro

20/1st half: 20 by Coby White vs. Texas, 11/22/18 in Las Vegas

20/2nd half: 20 by Cole Anthony vs. Boston College, 2/1/20

25/half: Joel Berry II (25) 2nd half vs. Miami, 2/27/18

More than 25/half: Luke Maye (27 in 2nd half) at NC State, 2/10/18 25 after halftime: Coby White (25-23 in 2nd, 2 in OT) vs. Miami, 2/9/19

30 after halftime: Marcus Paige (31-21 in 2nd, 10 in OT) at NC State, 2/26/14

10 or more in OT: 11 by Marcus Paige at NC State, 2/26/14

Non-starter scored 20: 20 by Walker Kessler vs. Florida State, 2/27/21

25/four straight games: Garrison Brooks (30 vs. NC State, 2/25/20; 26 at Syracuse, 2/29/20; 25 vs. Wake Forest, 3/3/20; 26 at Duke, 3/7/20)

25/five or more straight games: 12 in a row by Charlie Scott, 1970

25/three consecutive road games: Garrison Brooks (28 at Virginia Tech, 1/22/20; 27 at NC State, 1/27/20; 26 at Duke 3/7/20)

Two players scored 25 in consecutive games: Garrison Brooks (26), Cole Anthony (25) at Syracuse, 2/29/20; Anthony (28), Brooks (25) vs. Wake Forest, 3/3/20

Three players scored 20: Joel Berry II (26), Isaiah Hicks (22), Justin Jackson (22) vs. Florida State, 1/14/17

Two players scored 30: Brice Johnson (39), Marcus Paige (30) at Florida State, 1/4/16 Players on both teams scored 30: 30 by Luke Maye, 33 by RJ Barrett at Duke, 2/20/19 Out-scored opponents in a half: Reggie Bullock (21-20 in 1st) vs. Maryland, 1/19/13

Scored UNC's first 14 points: Kenny Williams at Stanford, 11/20/17

Scored 20 in less than 10 minutes: Kenny Williams in first 9:03 at Stanford, 11/20/17

No player in double figures: at Virginia, 2/13/21 Bench outscored the starters (not including Senior Night): 37-33 vs. Marquette, 2/24/21

Zero bench points: vs. Virginia, 2/15/20 Six in double figures: at Duke, 2/6/21

Eight in double figures: vs. Saint Francis, 1/2/11

Nine in double figures: Kevin Madden (17), Ranzino Smith (17), Warren Martin (15), Steve Bucknall (12), Joe Wolf (10), Steve Hale (10), Brad Daugherty (10), Jeff Lebo

(10) & Kenny Smith (10) vs. Manhattan, 12/27/85, in Miami UNC scored 100/road game: 116 at Elon, 11/9/18

UNC scored 100/ACC road game: 106 at Florida State, 1/4/16

UNC scored 100/consecutive ACC games: 114 vs. Wake Forest, 12/20/03 and 103 vs.

UNC scored 100/3 consecutive games: 107 vs. Cleveland State, 12/30/04; 105 vs. William & Mary, 1/2/05; 109 vs. Maryland, 1/8/05

UNC scored 100/loss: 100 vs. Kentucky, 12/17/16 in Las Vegas

UNC scored 100/vs. top 5 AP-ranked team: 103 vs. No. 4 Gonzaga, 12/15/18

UNC scored 100/vs. top 10 AP-ranked team: 103 vs. No. 10 Virginia Tech, 1/21/19 Both teams scored 100: Kentucky 103, UNC 100, 12/17/16 in Las Vegas

UNC scored 50/both halves: *vs. Notre Dame, 3/10/21 in Greensboro (50 and 51)

UNC scored 60/half: 63, 1st half at Elon, 11/9/18

UNC scored 65/half: 65, 2nd half at Florida State, 1/4/16

UNC scored 70/half: 77, 1st half vs. VMI, 12/17/94

UNC scored 50/half in a loss: 56 (2nd half) vs. Georgia Tech, 1/4/20

UNC scored less than 50/game: 48 at Virginia, 2/13/21

UNC scored less than 20/half: 18 (1st) at Virginia, 2/13/21

UNC scored less than 25/each half: 23 & 22 vs. Michigan State, 11/26/17 in Portland, Ore.

UNC scored less than 30/each half: 21 and 29 at Clemson, 2/2/21

UNC scored less than 30/half in a win: 29 (1st) vs. Florida State, 2/27/21

UNC scored less than 20 in one half and 50 in the other: 18 (1st) and 53 (2nd) vs. Butler, 11/20/12, in Maui

UNC scored 25 straight: vs. NC State, 1/12/08

UNC scored more than 20 straight: *22 vs. Notre Dame, 3/10/21 in Greensboro

UNC scored 15 or more to begin game: 18-0 at Wake Forest, 2/16/19 UNC scored 10 or more to end the game: *13-0 vs. Miami in Brooklyn, 3/8/18

UNC did not score a field goal in the last 5:00 in a win: none in last 6:47 in a 79-70 win vs. Duke, 3/9/19

CAROLINA FIELD GOAL SHOOTING

Made every FG att. (min. 10): Jeff McInnis, 10x10 vs. Cincinnati, 12/3/94, in Charlotte Missed every FG att. (min. 10): Harrison Barnes, 0x12 vs. Minnesota, 11/19/10, in San Juan Made 15 or more consecutive field goals: 16 by Brice Johnson vs. UCLA (11),

12/19/15 in Brooklyn, and Appalachian State (5), 12/21/15 (ties UNC record) UNC shot 70 percent/half: 74.1 (20x27) at Wake Forest, 2/16/19

UNC shot 70 percent/both halves: 78.1 (25x32) and 80.0 (24x30) vs. Loyola Marymount, March 19, 1988 in Salt Lake City, Utah

UNC shot 75 percent/half: 78.1 (25x32) at NC State, 2/10/18

UNC shot 80 percent/half: 85.7 (24x28), 2nd vs. Old Dominion, 12/1/92

UNC shot 60 percent/both halves: 67.9 (19x28), 63.3 (19x30) vs. Tulane, 12/3/17

UNC shot 60 percent/game: 60.7 (42x69) vs. Louisville, 2/20/21

UNC shot 60 percent/game and lost: 64.2 at Duke, 3/2/86 (lost 74-82)

UNC shot 60 percent/consecutive games: 60.6 (43x71) vs. Mount St. Mary's, 3/21/08, and 67.7 (44x65) vs. Arkansas, 3/23/08, both in Raleigh

UNC shot 70 percent/game: 70.9 (39x55) vs. ODU, 11/23/07 in Las Vegas

Shot twice as high a percentage in 2nd half: 25.0 (7x28) in 1st, 50.0 (16x32) in 2nd vs. Florida State, 2/27/21

UNC shot under 25 percent/half: 23.3 (7x30), 1st vs. Michigan State, 11/26/17 in Portland Ore

UNC shot under 30 percent/both halves: 28.6 (10x35) & 25.9 (7x27) vs. Ohio State, 12/4/19 UNC shot under 25 percent/game: 24.6 (15x61) vs. Michigan State, 11/26/17 in

UNC shot under 30 percent/game: 27.4 (17x62) vs. Ohio State, 12/4/19

UNC shot under 30 percent/half and won: 25.0 (7x28), 1st vs. Florida State, 2/27/21

UNC shot under 30 percent/game and won: never happened

UNC shot under 35 percent/game and won: 34.4 (21x61) at Miami, 1/5/21

UNC shot under 35 percent/game and won consecutive games: 34.8 (24x69) vs. Notre

Dame, 1/2/21; 34.4 (21x61) at Miami, 1/5/21

UNC shot under 40 percent/both halves and won: 31.0 and 37.5 at Miami, 1/5/21 UNC shot 50 percent/game or better and lost: 50.0 (25x50) vs. Virginia, 2/15/20

UNC shot 50 percent/both halves and lost: 55.2 (16x29) & 53.6 (15x28) vs. Miami, 2/27/18 **UNC** made nine or more attempts to begin a half: 9 vs. Portland, 11/23/17 in Portland, Ore. (2nd half)

UNC missed 10 or more attempts to begin a half: 15 vs. Georgia Tech, 1/4/20 (first field goal by Garrison Brooks with 6:50 to play in 1st half)

UNC missed 15 or more consecutive attempts: 17 at Florida State, 2/3/20

Both teams shot 60 percent in the second half: UNC (78.1, 25x32) and NC State (60.0, 21x35), 2/10/18 in Raleigh

UNC shot under 30 percent in the first half and over 60 in the second: at Clemson, 1/30/18 (29.4 in the 1st and 64.3 in the 2nd)

CAROLINA THREE-POINTERS

Made 6 consecutive attempts: Cameron Johnson at Wake Forest, 2/16/19

Made 5/half: Cole Anthony (2nd half) at Syracuse, 2/29/20

Made 6/half: Coby White (2nd half) vs. Miami, 2/9/19

Two players made 6: Cameron Johnson and Coby White at Clemson, 3/2/19

Made 7: Cole Anthony at Syracuse, 2/29/20

Made 8: Rashad McCants vs. Clemson, 3/2/04

Made 6 or more/consecutive games: Coby White - 6 vs. Syracuse, 2/26/19; 6 at Clem-

Eight players made a 3FG: at Wake Forest, 2/16/19

Shot 100 percent (min. 5 att.): Joel Berry II (5x5) vs. Duke, 3/4/17

UNC made 15: 16 at Wake Forest, 2/16/19

UNC attempted 30: 31 vs. Duke, 3/9/19

UNC did not make a three-pointer: 0 vs. Princeton, 12/13/97 (841 consecutive games with at least one three-pointer through Wisconsin)

No starter made a 3FG: vs. NC Central, 12/12/20 (Andrew Platek made two) UNC shot 70 percent (min. 20 att.): 72.7 (16x22) vs. Western Carolina, 12/6/17

UNC shot 60 percent and lost: ^64.7 (11x17) vs. Villanova, 4/4/16 in Houston UNC shot less than 10 percent: 6.3 (1x16) at Wake Forest, 2/11/20

Made as many 3FG in a half as opponent made FGs: *6 in 2nd half vs. Notre Dame, 3/10/21 in Greensboro

Made more 3FGs than 2FGs: vs. Clemson, 1/16/18 (made 15 3FGs and 11 2FGs) Attempted more 3FGs than 2FGs: at Clemson (attempted 33 3FGs, 0 2FGs), 3/2/19

Made less than five and won: 4 at Pittsburgh, 1/26/21 Made 10 and lost: at Florida State, 1/16/21

Made more than 10 and lost: 11 vs. Texas, 11/22/18 in Las Vegas

CAROLINA FREE THROWS

Made 15 or more: 17 by Garrison Brooks vs. Georgia Tech, 1/4/20 (18 attempts) Made 20 or more: 20 by Tyler Zeller vs. Maryland, 2/29/12 (23 attempts)

Attempted 20 or more: 23 by Tyler Zeller vs. Maryland, 2/29/12 10 for 10 or better: 14x14 by Cole Anthony vs. Boston College, 2/1/20

Made 30 or more in a row: 31 by Marcus Paige, 2013-14

Missed every attempt (min. 5): Garrison Brooks (0x5) vs. Duke, 2/8/20

Missed every attempt (more than 5): Garrison Brooks (0x7) vs. Boston College, 2/1/20

UNC shot 100 percent: (min. 10 att.): vs. Wisconsin, 11/23/16 in Maui (12x12) UNC shot 90 percent (min. 30 att.): 90.0 (27x30) vs. Florida State, 2/27/21

UNC shot under 40 percent: 38.9 (7x18) vs. Louisville, 2/20/21 UNC shot under 30 percent: 27.3 (3x11) at Wake Forest, 2/16/19 UNC made 30 or more: 34 (attempted 37) vs. Syracuse, 2/26/19 **UNC made 40 or more:** 41 (attempted 59) vs. Clemson, 1/28/98

UNC made less than five: 4 vs. Miami, 1/25/20

UNC missed 20 or more: 23 (24x47) vs. Texas, 12/18/13 **UNC missed 25 or more:** 26 (22x48) vs. Belmont, 11/17/13 UNC attempted 50: 50 (made 36) vs. Maryland, 2/15/04

UNC attempted less than five: ^4 vs. George Mason, 3/19/06, in Dayton, Ohio Made more free throws than field goals: vs. Florida State, 2/27/21 (23 FGs, 27 FTs) Did not attempt a free throw in a half: 1st half vs. Virginia Tech, 1/18/15

Did not make a free throw in a half: 1st half vs. NC State, 1/23/21 (0 for 3)

No starter made a free throw: at Wake Forest, 2/16/19

CAROLINA REBOUNDS

10 or more by a guard: 11 by Cole Anthony vs. Duke, 2/8/20

10 or more in consecutive games by a guard: Cole Anthony (11 vs. Notre Dame, 11/6/19; 10 at UNCW, 11/8/19)

15 or more/consecutive games: Luke Maye (20 at BC, 3/5/19; 16 vs. Duke, 3/9/19)

16: Day'Ron Sharpe at Miami, 1/5/21

20: Luke Maye at Boston College, 3/5/19

More than 20: 21 by Brice Johnson at Duke, 3/5/16

30: Rusty Clark vs. Maryland, 2/21/68

10 offensive: Kennedy Meeks at Clemson, 1/3/17

10 in a half: 10 (first half) by Armando Bacot at Syracuse, 3/1/21

More than 10 in a half: 11 (first half) by Garrison Brooks at Syracuse, 2/29/20 10 or more in both halves: 10 in both halves by Luke Maye at Boston College, 3/5/19

Three players in double-figures: *Armando Bacot (13), Walker Kessler (12), Day'Ron

Sharpe (10) vs. Notre Dame, 3/10/21 in Greensboro 10 or more in 15 straight games: John Henson, 2011 UNC had 70 rebounds: 72 vs. Nicholls, 12/19/11

UNC had 30 offensive rebounds: 31 vs. Nicholls, 12/19/11 UNC had less than five offensive rebounds: 1 vs. Pitt, 2/14/16 UNC scored 30 second-chance points: 30 vs. Charleston, 11/25/20

UNC scored 35 or more second-chance points: 36 vs. Nicholls, 12/19/11

UNC scored one second-chance point: 1 at Georgia Tech, 1/29/19

UNC had a rebound margin of 30 or more: +31, 56-25 vs. Elon, 11/20/19

UNC had a rebound margin of 35 or more: +35, 58-23 vs. Boston College, 1/9/18

CAROLINA DOUBLE-DOUBLES

Points & rebounds/consecutive games by a point guard: Cole Anthony (34/11 vs. Notre Dame, 11/6/19; 20/10 at UNCW, 11/8/19)

First game in career: Day'Ron Sharpe (13 pts/10 reb) vs. Charleston, 11/25/20

In a half: Garrison Brooks (11/11) in first half at Syracuse, 2/29/20

Both halves: Brice Johnson at Florida State, 1/4/16 (11/11 in 1st, 28/12 in 2nd) Three in a game: *Armando Bacot (20 pts/13 reb), Walker Kessler (16 pts/12 reb),

Day'Ron Sharpe (14 pts/10 reb) Vs. Notre Dame, 3/10/21 in Greensboro

Four in a game: Larry Miller (29 pts/10 reb), Charlie Scott (18 pts/14 reb), Rusty Clark (13 pts/13 reb), Bill Bunting (10 pts/11 reb) vs. Clemson, 2/16/68 in Charlotte

Points & rebounds/in 6 consecutive games: Garrison Brooks vs. Yale, Georgia Tech,

Pittsburgh, Clemson, Pittsburgh and Virginia Tech, 2020

Points & rebounds/in 9 consecutive games: John Henson vs. Maryland, at Florida State,

Duke, Miami, Clemson, Duke, LIU, Washington and Marquette, 2011 40 points/20 rebounds: Billy Cunningham (48/25) vs. Tulane, 12/10/64

35 points/10 rebounds: Garrison Brooks (35/11) vs. Georgia Tech, 1/4/20 30 points/20 rebounds: Brice Johnson (39/23) at Florida State, 1/4/16

30 points/15 rebounds: Luke Maye (30/15) at Duke, 2/20/19

30 points/10 rebounds: Garrison Brooks (35/11) vs. Georgia Tech, 1/4/20

20 points/20 rebounds: Brice Johnson (39/23) at Florida State, 1/4/16

20 points/10 rebounds/5 blocks: Armando Bacot vs. Oregon, 11/29/19 (23/12/6) 15 points/20 rebounds/5 assists: Luke Maye at Boston College, 3/5/19 (17/20/5)

15 points/10 rebounds/8 blocks: *Walker Kessler vs. Notre Dame, 3/10/21 in Greens-

boro (16 pts/12 reb/8 blocks)

30 points/10 rebounds/5 assists: Cole Anthony (34/11/5) vs. Notre Dame, Nov. 6, 2019 Points & rebounds with 7 or more assists: Armando Bacot vs. Miami, 1/25/20 (19/12/7) Points & assists: Theo Pinson (12/11) vs. Miami, 2/27/18

Points & assists/consecutive games: ^Kendall Marshall (11/10) vs. Vermont, 3/16/12, and (18/11) vs. Creighton, 3/18/12, in Greensboro

Points & assists/3 consecutive games: Kendall Marshall (20/10) at Duke, 3/3/12; (13/12) vs. Maryland, 3/9/12*; and (12/10) vs. NC State, 3/10/12* in Atlanta

CAROLINA TRIPLE-DOUBLES

Pts, rebs, assists: Jason Capel (16/11/10 assists) vs. Buffalo, 12/17/00 Pts, rebs, blocks: Brendan Haywood (18/14/10 blk) vs. Miami, 12/4/00

CAROLINA ASSISTS

More than 10: ^Theo Pinson (11) vs. Texas A&M, 3/18/18 in Charlotte

10 or more/consecutive games: ^Kendall Marshall- 10 vs. Vermont, 3/16/12; 11 vs. Creighton, 3/18/12 in Greensboro, N.C.

10 or more/three consecutive games: Kendall Marshall- 10 at Duke, 3/3/12; 12 vs.

Maryland, 3/9/12* in Atlanta; 10 vs. NC State, 3/10/12* in Atlanta

15 or more: 16 by Kendall Marshall at Maryland, 2/4/12

10 or more assists and no turnovers: Marcus Paige (10/0) vs. Georgia Tech, 2/21/15

UNC had 30 or more: 32 vs. Miami, 1/25/20 UNC had assists on 90 percent of its field goals: vs. East Tennessee State, 12/8/12 (30

assists on 31 field goals, 96.8 percent)

UNC had 5 or fewer: 5 at Maryland, 2/21/09

CAROLINA TURNOVERS

8 or more: 8 by Marcus Paige at Maryland, 3/6/13

UNC committed 15 or more/half: 15 (1st) at Georgia Tech, 2/16/10

UNC committed 20 or more and won: 20 vs. Duke, 3/6/21

UNC committed 20 and won on the road: at Miami, 1/5/21

UNC committed more than 20 and won on the road: 23 at NC State, 1/8/19

UNC committed 25 or more/game: 26 at Clemson, 1/13/10

UNC committed less than 5: 2 vs. Duke, 2/8/18 (tied school record)

UNC had twice as many turnovers than assists: 8 assists/17 turnovers at Clemson, 2/2/21 Opponent scored O points off UNC turnovers: Fairfield, 11/15/15 (10 UNC turnovers)

Opponent scored 1 point off UNC turnovers: Duke, 2/8/18 (two UNC turnovers) Opponent scored less than five points off UNC turnovers: 4 at Florida State, 2/3/20 Opponent scored 25 points off UNC turnovers: 28 at Syracuse, 3/1/21 (20 UNC turn-

Opponent scored 30 points off UNC turnovers: 31 by Texas (17 UNC turnovers), 11/22/18 in Las Vegas

CAROLINA BLOCKED SHOTS

8: *Walker Kessler vs. Notre Dame, 3/10/21 in Greensboro

10: Brendan Haywood vs. Miami (Fla.), 12/4/00

UNC blocked 10 shots: *12 vs. Notre Dame, 3/10/21 in Greensboro

UNC blocked 15 shots: 15 vs. Northern Kentucky, 12/27/13

CAROLINA STEALS

6: Marcus Paige at Georgia Tech, 3/3/15

8: ^Ty Lawson vs. Michigan State, 4/6/09 in Detroit

UNC had 15 or more: 16 vs. Tennessee Tech, 11/16/18

UNC had 20: 20 vs. UNC Asheville, 12/28/05

CAROLINA MISCELLANEOUS (UNC scores listed first)

Led UNC in points, rebounds, assists and blocks: Luke Maye vs. Tulane, 12/3/17 (22 points, 10 rebounds, 4 assists, 4 blocks)

Led UNC in points, rebounds, assists and steals: Garrison Brooks at Gonzaga, 12/18/19 (16 points, 6 rebounds, 3 assists, 2 steals) Led UNC in points, rebounds, blocks and steals: Armando Bacot vs. Elon, 11/20/19 (24

points, 14 rebounds, 3 blocks, 2 steals) Made game-winning shot w/0.00 on the clock: *Tyler Zeller vs. Miami, 3/11/11 in

Greensboro (UNC won 61-59) Made game-winning shot w/less than a second: ^Luke Maye (0.3) vs. Kentucky, 3/24/17

Made game-winning shot w/less than five seconds: Andrew Platek (3.6) at Miami, 1/5/21

Made winning shots w/under 10 seconds in consecutive wins: Leaky Black (9.1) vs. Notre Dame, 1/2/21; Andrew Platek (3.6) at Miami, 1/5/21 Made two free throws w/less than 10 seconds to win: Joel Berry II with 7.1 seconds to

play to win, 69-68, at Notre Dame, 1/13/18 Hit a shot from beyond halfcourt: P.J. Hairston vs. Mississippi St, 11/19/12 in Maui

Played the entire game: Raymond Felton at Virginia, 1/11/03 Four players played at least 45 minutes: Garrison Brooks (48), Andrew Platek (48),

Leaky Black (47) and Justin Pierce (46) at Virginia Tech, 1/22/20 Played 50 minutes: Jawad Williams (50) vs. Wake Forest, 12/20/03

UNC rallied from more than 15-point deficit to win: trailed Florida State by 16 (23-39) in the 1st half and won, 78-70, 2/27/21

UNC rallied from double-figure deficit at halftime to win: trailed Florida State by 12 (29-41) and won, 78-70, 2/27/21

UNC rallied from 10-point deficit in the 2nd half to win: trailed Florida State by 12 (29-41) early in the 2nd half and won, 78-70, 2/27/21

UNC rallied from double-figure deficit w/less 10:00 to play and win: trailed Louisville by 13 (50-63) with 8:25 to play and won, 72-71, 1/10/15

UNC rallied from double-figure deficit in the 2nd half to win consecutive games: trailed Miami 34-53 (-19) w/9:51 to play and won, 61-59, 3/11/11* in Greensboro; trailed Clemson 30-41 (-11) w/17:23 to play and won, 92-87, in overtime, 3/12/11* in Greensboro UNC rallied from 20 points down to win: trailed Georgia Tech, 30-50 w/4:00 left in the 1st half and won, 82-75, 2/15/06

UNC rallied from 20 points down to take the lead: trailed Georgia Tech, 9-29, w/8:04 to play in first half and took the lead four times in second half, but lost 71-73, 1/16/10 Four-point play (team): Kerwin Walton (3FG), Day'Ron Sharpe (FT) at Miami, 1/5/21

Four-point play (individual): Kerwin Walton vs. Northeastern, 2/17/21

UNC did not score a fastbreak point: at Virginia Tech, 1/22/20

UNC scored 25 fastbreak points: 26 vs. Louisville, 2/20/21 UNC led by 20 or more at the half: UNC 51, Miami 27, 1/25/20

UNC led by 30 or more at the half: UNC 56, NC State 23, 1/8/17

UNC led by 50: *vs. Notre Dame, 3/10/21 in Greensboro (led 101-51, won 101-59)

Committed 30 personal fouls: 33 at Louisville, 1/31/15

LAST TIME BY TAR HEEL FRESHMEN

Three starters: *Caleb Love, Day'Ron Sharpe and Kerwin Walton vs. Notre Dame, 3/10/21 in Greensboro

Four starters: *Raymond Felton, Rashad McCants, David Noel and Byron Sanders vs. Duke, 3/15/03 in Greensboro

20 Points/Half: 20 (2nd) by Cole Anthony vs. Boston College, 2/1/20

20 Points/Three Consecutive Games: Cole Anthony– 34 vs. Notre Dame, 11/6/19;

20 at UNCW, 11/8/19; 28 vs. Gardner-Webb, 11/15/19

20 Points/Non-Starter: 20 by Walker Kessler vs. Florida State, 2/27/21

More than 20 Points/Non-Starter: 21 by Day'Ron Sharpe vs. Louisville, 2/20/21 20 Points/Two Freshmen: Coby White (27), Nassir Little (23) vs. Virginia Tech, 1/21/19

25 Points: Caleb Love at Duke, 2/6/21

More Than 25 Points: 28 by Cole Anthony vs. Wake Forest, 3/3/20

25 Points/Consecutive Games: Cole Anthony— 25 at Syracuse, 2/29/20, and 28 vs. Wake Forest, 3/3/20

30 Points in College Debut: 34 by Cole Anthony vs. Notre Dame, 11/6/19 (ACC record)

30 Points: 34 by Cole Anthony vs. Notre Dame, 11/6/19

40 Points: *40 by Harrison Barnes vs. Clemson, 3/12/11 in Greensboro

70 Combined Points/All Freshmen: *70 by Walker Kessler (16), Caleb Love (15), RJ Davis (14), Day'Ron Sharpe (14), Anthony Harris (8) and Kerwin Walton (3) vs. Notre Dame, 3/10/21 in Greensboro

50 Combined Points/Two Freshmen: Coby White (27) and Nassir Little (23) vs. Virginia Tech, 1/21/19

Only Four Tar Heels in Double Figures: Walker Kessler (20), Kerwin Walton (13), RJ Davis (10), Caleb Love (10) vs. Florida State, 2/27/21

Four in Double Figures: *Walker Kessler (16), Caleb Love (15), RJ Davis (14) and

Day'Ron Sharpe (14) vs. Notre Dame, 3/10/21 in Greensboro

Led UNC in Points, Rebounds, Assists: Cole Anthony (16/8/3) at FSU, 2/3/20 Led UNC in Points, Rebounds, Blocks: Walker Kessler (20/8/4) vs. FSU, 2/27/21

Led UNC in Points, Rebounds, Blocks: Walker Kessler (20/8/4) vs. FSU, 2/2//21 Led UNC in Points, Rebounds, Assists, Steals: Cole Anthony (34/11/5/1) vs. Notre Dame, 11/6/19

Led UNC in Points, Rebounds, Blocks, Steals: Armando Bacot vs. Elon (22/14/3/2), 11/20/19

12 Field Goals: Cole Anthony vs. Notre Dame, 11/6/19

13 Field Goals: Tyler Hansbrough vs. Georgia Tech, 2/15/06

14 Field Goals: Antawn Jamison at Maryland, 1/6/96

15 Field Goals: ^J.R. Reid vs. Notre Dame, 3/19/87 in East Rutherford, N.J.

Made 5 or More Three-Pointers in Consecutive Games: Coby White— 6 vs. Syracuse, 2/26/19; 6 at Clemson, 3/2/19

7 Three-Pointers: Cole Anthony at Syracuse, 2/29/20

8 Three-Pointers: Raymond Felton at NC State, 1/26/03

10 or More Free Throws: 14 by Cole Anthony vs. Boston College, 2/1/20

14 Free Throws: Cole Anthony vs. Boston College, 2/1/20

15 Free Throws: *Phil Ford vs. Clemson, 3/7/75 in Greensboro

100% Free Throws (more than 10 attempts): 14x14 by Cole Anthony vs. Boston College, 2/1/20

10 or More Rebounds by a Guard: 11 by Cole Anthony vs. Duke, 2/8/20

10 or More Rebounds by a Guard, Consecutive Games: Cole Anthony– 11 vs. Notre Dame, Nov. 6, 2019; 10 at UNCW, 11/8/19

10 or More Rebounds, Three Consecutive Games: Armando Bacot– 12 vs. Miami, 1/25/20; 11 at NC State, 1/27/20; 10 vs. Boston College, 2/1/20

More than 15 Rebounds: 16 by Day'Ron Sharpe at Miami, 1/5/21

20 Rebounds: by Antawn Jamison at Virginia, 1/17/96

10 Assists: *by Marcus Paige vs. Florida State, 3/15/13 in Greensboro

More Than 10 Assists: ^14 by Kendall Marshall vs. Washington, 3/20/11 in Charlotte

15 or More Assists: 16 by Kendall Marshall vs. Florida State, 2/6/11

Points/Rebounds Double-Double Three Consecutive Games: Armando Bacot – 19/12 vs. Miami, 1/25/20; 11/11 at NC State, 1/27/20; 11/10 vs. Boston College, 2/1/20

Points/Rebounds Double-Double in Consecutive Games by a Guard: Cole Anthony—34/11 vs. Notre Dame, 11/6/19; 20/10 at UNCW, 11/8/19 (first time a UNC freshman had consecutive 20/10 games)

20 Points/10 Rebounds/5 Blocks: by Armando Bacot (23/12/5) vs. Oregon, 11/29/19 in The Bahamas

15 Points/10 Rebounds/8 Blocks: *Walker Kessler vs. Notre Dame, 3/10/21 in Greenshore (16/12/8)

25 Points/7 Assists: 25/7 by Caleb Love at Duke, 2/6/21

25 Points/10 Rebounds: 25/10 by Day'Ron Sharpe vs. Notre Dame, 1/2/21

30 Points/10 Rebounds: 34/11 by Cole Anthony vs. Notre Dame, 11/6/19

40 Points/10 Rebounds: 40/10 by Tyler Hansbrough vs. Georgia Tech, 2/15/06 **Points/Assists Double-Double:** ^13 points/14 assists by Kendall Marshall vs. Washington, 3/20/11 in Charlotte

Double-Double in Points & Rebounds with 7 or More Assists: Armando Bacot (19/12/7) vs. Miami, 1/25/20

8 Blocked Shots: *Walker Kessler vs. Notre Dame, 3/10/21 in Greensboro 5 Steals: ^Marcus Paige vs. Kansas, 3/24/13 in Kansas City, Mo.

More than 5 Steals: 8 by Tyler Hansbrough vs. UNC Asheville, 12/28/05

* ACC Tournament, ^ NCAA Tournament, ~ NIT

LAST TIME IT HAPPENED — OPPONENTS...

OPPONENTS SCORING

40: 47 by Malik Monk, Kentucky, 12/17/16 in Las Vegas **30:** *31 by Zion Williamson, Duke, 3/15/19 in Charlotte

30/consecutive games: Xavier Rathan-Mayes, Florida State (35 at UNC, 1/24/15, and 30 in Tallahassee, 1/4/16)

30/twice in a season: Nolan Smith, Duke (34 at Duke, 2/9/11; 30 at UNC, 3/5/11)

20/three times in one season: Luke Kennard, Duke (20, 28 and 20), 2017

One player with 30, one with 25: 33 by RJ Barrett, 27 by Cam Reddish at Duke, 2/20/19 Two players with 25: 27 by Isaiah Mucius & Daivien Williamson, Wake Forest, 1/20/21 Two players combine for 50: ^29 by Brad Davison, 21 by D'Mitrik Trice, Wisconsin, 3/19/21 in West Lafayette, Ind.

Three players with 20: Allerik Freeman (29), Torin Dorn (20) and Markell Johnson (20), NC State, 1/27/18

Four players with 20: Damion James (25), Dexter Pittman (23), J'Covan Brown (21) and Avery Bradley (20), Texas, 12/19/09 in Arlington, Texas

25/half: 27 in first half by Malik Monk, Kentucky, 12/17/16 in Las Vegas

20/1st half: 21 by Tyson Walker, Northeastern, 2/17/21

20/2nd half: 23 by Tyus Battle, Syracuse, 2/26/19

20 or more after halftime: 22 by Tre Jones, Duke (2/8/20) 13 in 2nd half, 9 in OT 20/both halves: 27 and 20 by Malik Monk, Kentucky, 12/17/16 in Las Vegas

Non-starter scored 30: 33 by Brent Arrington, Miss. Valley St., 11/20/11 Non-starter scored 25: 29 by Allerik Freeman (29), NC State, 1/27/18

Non-starter scored 20: 21 by Braxton Beverly at NC State, 1/8/19

Scored 15 straight points for his team: Tre Jones, Duke, 2/8/20

No players in double figures: at Evansville, 12/8/10

One player in double figures: 13 by Carlik Jones, Louisville, 2/20/21

No starter in double figures: at Wake Forest, 2/16/19 Only four players scored: *Duke in Brooklyn, 3/9/18

Bench scored zero: Pittsburgh, 1/8/20

Six players in double figures: ^Auburn, 3/29/19 in Kansas City, Mo.

Seven players in double figures: Wake Forest, 12/20/03 (3 OT)

Scored 90: 93 at Iowa, 12/8/20

Scored 100: 103 by Kentucky, 12/17/16 in Las Vegas

Scored less than 50: 41 by Virginia, 2/18/17 Scored less than 60 in a win: 56 at Virginia, 12/8/19

Scored 60/half: 61, 2nd by East Carolina, 12/15/12 Scored less than 15/half: 14 by UNCG (1st half), 12/7/13 Scored less than 20/half: 19 (2nd half) by Virginia, 2/18/17 Scored less than 25/both halves: 22 and 19 by Virginia, 2/18/17

Scored 50 in a half in a UNC win: 56, 2nd half by NC State, 2/5/19 Scored less than 25 in a half in a win over UNC: 23 (2nd) at Pittsburgh, 1/18/20

Scored less than 30/both halves in a win over UNC: 27 and 26 at Virginia, 2/27/17

OPPONENTS FIELD GOAL SHOOTING

Player made 10: ^10 by Brad Davison, Wisconsin, 3/19/21 in West Lafayette, Ind.

Player made 13: *13 by Zion Williamson, Duke, 3/15/19 in Charlotte

Two players made 10: 11 by RJ Barrett, 10 by Cam Reddish at Duke, 2/20/19

Player missed every shot (min. 10): Brandon Childress at Wake Forest, 2/16/19 (0x12)

Made 15 or fewer: 15 by Virginia, 2/18/17

Made less than 20 in a win: 19 at Virginia, 2/13/21

Two players attempted 20: 27 by RJ Barrett, 23 by Cam Reddish, Duke, 3/9/19

Player attempted 25: 25 by Tre Jones, Duke, 2/8/20

Player attempted more than 25: 27 by RJ Barrett, Duke, 3/9/19

Made its first seven attempts to begin a game: Louisville, 1/12/19

Made its first eight attempts to begin a game: Michigan, 11/29/17

Made 10 consecutive: Duke, 2/8/18 Made 15 consecutive: Clemson, 1/16/18

Missed 10 or more attempts to begin a game: 11 by Charleston, 11/25/20

Missed 10 attempts to begin a half: 10 by UNLV (2nd half), 11/30/20 in Asheville Missed 13 consecutive attempts: *Notre Dame (2nd half), 3/10/21 in Greensboro

 $\begin{tabular}{ll} \textbf{Missed 15 consecutive attempts:} & at Pittsburgh, 1/5/19 \\ \end{tabular}$

50 percent/both halves: 50.0 (17x34) and 54.5 (12x22) by Marquette, 2/24/21 **50** percent/both halves and lost: 50.0 (17x34) and 50.0 (20x40) by NC State, 2/5/19

Better than 55 percent/game and lost: 55.6 (30x54) by Pitt, 1/31/17

60 percent/half: 60.0 (21x35) at Duke, 2/6/21

60 percent/both halves: 61.3 (19x31) & 69.2 (18x26) at Pitt, 2/14/15

60 percent/game: 64.9 (37x57) at Pitt, 2/14/15

70 percent/half: 72.0 (18x25), 2nd half at Gonzaga, 12/18/19 70 percent/game: *71.7 (33x46) by Duke, 2/29/80, in Greensboro

75 percent/half: 76.5 (13x17), 2nd half at NC State, 2/3/07 **Under 20 percent/half:** *19.4 (6x31), 2nd half in Greensboro, 3/10/21

Under 25 percent/half and won: 22.7 (5x22), 2nd half at Pittsburgh, 1/18/20

Under 30 percent/both halves: *29.0 (9x31) and 29.0 (9x31) by Virginia Tech, 3/10/20 in Greensborn

Under 30 percent/game: 29.0 (18x62) by UNLV, 11/30/20 in Asheville

Under 35 percent/game and won: 34.5 (10x29), 1st half by Clemson, 1/11/20

Under 40 percent/game and won: 39.6 (19x48) at Virginia, 2/13/21

Under 40 percent/both halves and won: 34.5 (10x29) & 34.8 (8x23) at Virginia Tech, 1/22/20 Under 30 percent in first half and better than 60 percent in second half: 25.0 (10x40) and 65.4 (17x26) by NC State, 2/1/14

50 percent in first half and under 20 percent in second half: $57.1 \ (16x28)$ in first half and $16.1 \ (5x31)$ in second half at Elon, 11/9/18

OPPONENTS THREE-POINTERS

7: Isaiah Mucius, Wake Forest, 1/20/21

8: Malik Monk, Kentucky, 12/17/16 in Las Vegas

10: Kyle McAlarney, Notre Dame, 11/26/08 in Maui

Player made 7 of 7: Allerik Freeman, NC State, 1/27/18 (7x7) Player made every att. (min. 5): John Mooney, Notre Dame, 2/12/18 (6x6)

Player missed every att. (min. 5): Alan Griffin at Syracuse, 3/1/21 (0x5)

Two players made at least 5: see below at lowa, 12/8/20

Three players made at least 5: 7 by Jordan Bohannon, 5 by CJ Fredick, 5 by Joe Wieskamp at lowa, 12/8/20

5 in a half: by Buddy Boeheim at Syracuse, 3/1/21

Player attempted 15 3FGs: 16 by Jordan Bohannon at Iowa, 12/8/20

Eight different players made a 3FG: ^Auburn, 3/29/19 in Kansas City, Mo.

Nine different players made a 3FG: Michigan, 11/29/17

Did not make a three-pointer: 0 by Jacksonville (in 5 attempts), 11/27/90 (1,092

consecutive games with at least one three-pointer through Wisconsin)

Made 15 or more: 17 at lowa, 12/8/20

Made 10 or more/half: 11, first half at lowa, 12/8/20 (22 attempts)

Opponents made 15 or more/consecutive games: 15 by NC State, 1/27/18, and 15 at

Clemson, 1/30/18

Attempted 40 or more: 43 at lowa, 12/8/20

Shot 60 percent (min. 10 att.): 62.5 (10x16) at Duke, 2/18/15 **Shot 65 percent (min. 10 att.):** 66.7 (8x12) at Illinois, 11/30/10

Shot less than 10 percent (min. 10 att.): 6.3 (1x16) by Louisville, 2/20/21

Made more than 10 and lost: 11 at Duke, 2/6/21 Made 13 and lost: 13 by Wake Forest, 1/20/21

Made 15 and lost: ^15 by Iona, 3/22/19 in Columbus, Ohio

Made less than five and won: 4 by Duke, 2/8/20

Made more three-pointers than two-pointers: at Virginia, 2/13/21 (made 10 threes and

Attempted more three-pointers than two-pointers: Northeastern, 2/17/21 (attempted 30 threes and 29 twos)

OPPONENTS FREE THROWS

Made 15: *Jerian Grant, Notre Dame, 3/14/15 in Greensboro

Made more than 15: 17 by Zabian Dowdell, Virginia Tech, 2/13/07

Attempted 15: 16 by Trey McGowens at Pitt, 1/5/19

Made 10x10: Tre Jones at Duke, 3/7/20

Made better than 10x10: ^12x12 by Tyler Dorsey, Oregon, 4/1/17 in Phoenix

Shot 100 percent (min. 10): 100.0 (10x10) by Wake Forest, 2/15/11

Shot 100 percent (min. 30): 100.0 (32x32) at Wake Forest, 1/15/05

Shot at least 90 percent, 20 or more attempts: 96.3 (26x27) at Florida State, 1/16/21

Shot at least 85 percent, 30 or more attempts: 87.9 (29x33) at Duke, 3/7/20 Under 30 percent: 27.3 (3x11) by NC State, 1/8/17

Under 40 percent: 27.3 (3A11) by 10 3ato, 12.217 Under 40 percent: 30.8 (4x13) by Louisville, 2/22/17 Under 50 percent and won: ^47.1 (8x17) by Auburn, 3/29/19 in Kansas City, Mo.

Made 30 or more: *33 by Duke, 3/10/17 in Brooklyn

Made fewer than five: 4 at Duke, 2/6/21

Attempted 40 or more: 44 at Louisville, 1/31/15 (made 27)
Attempted fewer than five: *3 by Virginia, 3/12/16 in Washington, D.C.
Missed 20 or more: *20 (21x41) by Pitt, 3/14/14 in Greensboro

Only one player attempted: Jordan Taylor, Wisconsin (3x6), 11/30/11

Made more free throws than field goals: at Florida State, 1/16/21 (24 FG, 26 FT)

Made five or fewer and won: 4 by Wofford, 12/15/19 Did not attempt a FT in a half: first half NC Central, 12/12/20

Did not make a FT in a half: at Duke, 2/6/21 (2nd half, 0x2)

OPPONENTS REBOUNDS

15 or more: 15 by Bourama Sidibe at Syracuse, 2/29/20

17: Kerry Blackshear, Virginia Tech, 1/21/19 19: John Mooney, Notre Dame, 1/15/19

20 or more: *21 by Talib Zanna, Pitt, 3/14/14 in Greensboro 10 offensive: 10 by Kerry Blackshear, Virginia Tech, 1/21/19

Two players with 15 or more: 15 by Damion James and 15 by Dexter Pittman, Texas, 12/19/09 in Arlington, Texas

Three players in double-figures: ^Joey Lynch-Flohr (11), Artsiom Parakhouski (10) and

Eric Hall (10), Radford, 3/19/09 in Greensboro

Team had 50 rebounds: ^50 by Texas A&M, 3/18/18 in Charlotte Team had 60 rebounds: 60 by Texas, 12/19/09 in Arlington, Texas

Team had less than 20 rebounds: ^15 by Notre Dame, 3/27/16 in Philadelphia Team had 25 offensive rebounds: 29 by Butler, 11/26/14 in the Bahamas

Scored 20 second-chance points: 21 at lowa, 12/8/20

Team had two offensive rebounds: 2 at Georgia Tech, 12/30/20

Team had one offensive rebound: 1 by Yale, 12/30/19

One player had an offensive rebound: 4 by Aamir Simms at Clemson, 2/2/21

Scored zero second-chance points: Gonzága, 12/15/18

Outrebounded UNC by 15 or more: 16 by Ohio State, 12/4/19 (32-48)
Had more offensive rebounds than UNC had defensive: Butler in The Bahamas, 11/26/14

(Butler 29 offensive, UNC 26 defensive)

OPPONENTS DOUBLE-DOUBLES

20 points/15 rebounds: 21/15 by Marvin Bagley III at Duke, 3/3/18 30 points/10 rebounds: *31/11 by Zion Williamson Duke, 3/15/19 in Charlotte

Points & rebounds w/5 or more assists: 17/15/4 by Jordan Bruner, Yale, 12/30/19

Points & rebounds w/7 or more assists: 17/10/7 by Dwayne Sutton, Louisville, 1/12/19

Pts/Reb w/5 or more blocks: 23/11/5 by Quincy Guerrier, Syracuse, 1/12/21

Points & assists: 21/11 by Tre Jones at Duke, 3/7/20

Three players: Lorenzo Brown (12 pts/12 assists), Richard Howell (13 pts/17 reb) and

TJ Warren (10 pts, 10 reb), NC State, 2/23/13

Player had three in one season: Marvin Bagley III, Duke, 2018

OPPONENTS TRIPLE DOUBLE

Greivis Vasquez at Maryland, 2/21/09 (35 pts/11 reb/10 assists) (first in ACC game)

OPPONENTS ASSISTS

11: by Tre Jones at Duke, 3/7/20

12: by Melo Trimble, Maryland, 12/1/15
13: *by Luke Loucks, Florida State, 3/11/12 in Atlanta

15 or more: 17 by Kenny Anderson at Georgia Tech, 2/1/90

10 or more assists and no turnovers: Cameron Wright (10 assists) at Pitt, 2/14/15

Team with 30 or more: 30 at Pitt, 2/14/15

Team with 5 or fewer: 5 by Oklahoma State, 11/22/16 in Maui

Assists on 80% of its field goals: 84.2% at Virginia, 2/13/21 (16 assists on 19 FGs)

OPPONENTS TURNOVERS

Player had 7: *Frank Howard, Syracuse, 3/7/18 in Brooklyn Player had 8: Ky Bowman at Boston College, 1/21/17

Player had 10: Evan Turner, Ohio State, 11/19/09 in New York, N.Y.

20 or more and won: 24 by Michigan State, 11/26/17 in Portland, Ore.

Team committed 25: UNCW, 12/5/18

Team committed 30 or more: 32 by South Carolina State, 11/20/07

Team committed less than 5: *4 by Virginia, 3/10/18 in Brooklyn

Team committed less than 10: ^7 by Wisconsin, 3/19/21 in West Lafayette, Ind.

UNC scored 0 points off oppt. turnovers: at Notre Dame, 2/6/16 (2 turnovers)
UNC scored less than five points off oppt. turnovers: ^4 vs. Wisconsin, 3/19/21 in West Lafayette, Ind.

UNC scored 30 points off oppt. turnovers: 30 at Duke, 2/6/21 (15 turnovers)

UNC scored more than 30 points off oppt. turnovers: 32 at Wake Forest, 2/16/19 (20 turnovers)

UNC scored 35 points off oppt. turnovers: 37 vs. NC State, 1/8/17 (26 turnovers)

OPPONENTS BLOCKS

More than 5: 7 by Manny Bates, NC State, 1/23/21 Team blocked 10 or more shots: 10 at Florida State, 2/3/20

OPPONENTS STEALS

5 or more: 5 by Braxton Beverly, NC State, 1/23/21

8: Ashton Hagans, Kentucky, 12/22/18 in Chicago Team had 15 or more: 15 at Syracuse, 3/1/21

Team had 20 or more: 20 at Clemson, 1/17/07

OPPONENTS MISCELLANEOUS (UNC scores listed first)

Led the team in scoring, rebounds, assists: RaiQuan Gray, Florida State (17/8/2), 2/27/21 Led the team in scoring, rebounds, assists, blocks, steals: Aamir Simms, Clemson,

1/11/20 (20 points, 8 rebounds, 6 assists, 4 blocks, 3 steals)

Four-point play: DJ Steward, Duke, 3/6/21

Hit a game-winning shot with no time left: Wendell Moore, Duke, 2/8/20 (in OT) Hit a game-winning shot less than a second left: Matt Coleman III, Texas, 12/2/20 in Asheville (0.1 second to play)

Hit a game-winning shot less than five seconds left: Nate Laszewski at Notre Dame, 2/17/20 (3FG with 2.4 seconds to play)

Hit a game-tying shot with no time left in regulation: Tre Jones, Duke, 2/8/20

Hit a shot from other side of halfcourt: Louis Dabney, Tulane, 12/16/15, to end first half Made winning free throws with less than 30 seconds to play: Boston College's Jared Hamilton made two of three FTs with 17 seconds to play, BC won 70-71, 2/1/20

Trailed at the half and won: Duke, 2/8/20 (Duke trailed 44-35, won 96-98 in OT)

Trailed by 10 or more at half and won: Clemson, 1/11/20 (Clemson trailed 39-29, won 76-79 in OT)

Trailed by 10 or more with less than four minutes to play and won: Duke, 2/8/20 (Duke trailed 77-64 with 3:55 to play, won 96-98 in OT)

Trailed by 10 or more with less than two minutes to play and won: Clemson, 1/11/20(Clemson trailed 68-58 with 1:56 to play, won 76-79 in overtime)

Trailed by 15 and won: at Notre Dame, 2/17/20 (ND trailed 64-49, won 76-77)

Trailed by more than 15 and won: 16 at Northern Iowa (UNI trailed 50-34, won 67-71)

Trailed by 20 or more and won: 24 at Florida State, 1/22/04 (FSU trailed 42-18 in first half, won 81-90 in overtime)

Trailed by 20 and took the lead: at Virginia Tech, 1/24/16 (UNC led 36-16, VT took a 59-61 lead, but UNC won 75-70)

Led Carolina by 20 or more at halftime: *21 by Syracuse (22-43), 3/10/20 in Greensboro Led Carolina by 20 or more at halftime in Chapel Hill: 20 by Georgia Tech (27-47), 1/4/20

Led Carolina by 25 or more at halftime: 27 at Duke (26-53), 3/6/10
Led Carolina by 30: *30 by Syracuse (51-81), 3/10/20 in Greensboro

Led Carolina by 36. 36 by 63,18686 (62 627), 6.72526 in 12121 Led Carolina by more than 30: 32 at Indiana (51-83), 11/27/12 Led Carolina by 35 or more: 36 at Duke (37-73), 3/6/10

Scored more than 15 straight: 17-0 run at Louisville, 2/22/20

Scored 19 straight: 19-0 run by Michigan, 11/28/19 in The Bahamas Scored first 10 points: UNLV led 0-13, 11/30/20 in Asheville (UNC won, 78-51)

Scored first 14 points: *Miami led 0-14 in Brooklyn, 3/8/18 (UNC won, 82-65) Outscored UNC by more than 20 in a half: *Syracuse, 3/10/20 (22-43, first half) Outscored UNC by more than 20 in a half in Chapel Hill: Ohio State, 12/4/19 (22-45,

second half) Committed 30 fouls: Kentucky, 12/19/20 in Cleveland



2020-21 GAME-BY-GAME TEAM STATS

	PTS	FG	FG%	1st	2nd	3FG	3FG%	FT	FT%	O-D-REB	PF	Α	TO	В	ST	
Carolina, W	79	28-71	.394	.484	.325	4-18	.222	19-24	.792	17-32-49	16	12	9	9	10	
College of Charleston	60	24-60	.400	.419	.379	8-23	.348	4-10	.400	8-26-34	20	13	15	3	5	
Carolina, W	78	25-60	.417	.406	.429	7-20	.350	21-32	.656	19-35-54	15	11	16	5	7	
vs. UNLV	51	18-62	.290	.462	.167	8-37	.216	7-15	.467	14-21-35	25	7	17	3	10	
Carolina, W	67	24-52	.462	.433	.500	4-12	.333	15-24	.625	15-28-43	22	11	24	5	6	
vs. Stanford	63	20-51	.392	.476	.333	5-20	.250	18-24	.750	6-17-23	19	9	13	7	14	
Carolina, L	67	24-58	.414	.393	.433	1-9	.111	18-32	.563	20-30-50	14	6	14	4	2	
vs. Texas	69	25-60	.417	.414	.419	9-22	.409	10-14	.714	8-24-32	25	10	11	4	10	
Carolina, L	80	31-65	.477	.406	.545	6-15	.400	12-20	.600	15-32-47	18	22	18	2	7	
at Iowa	93	34-76	.447	.429	.463	17-40	.425	8-14	.571	14-24-38	17	22	11	5	8	
Carolina, W	73	23-50	.460	.391	.519	2-15	.133	25-31	.806	11-26-37	15	13	18	6	7	
NC Central	67	26-58	.448	.429	.467	8-19	.421	7-8	.875	6-19-25	23	14	15	1	10	
Carolina, W	75	26-61	.426	.500	.355	5-20	.250	18-29	.621	15-23-38	25	14	11	3	2	
vs. Kentucky	63	21-53	.396	.438	.333	3-13	.231	18-30	.600	14-28-42	30	8	16	4	5	
Carolina, L	76	31-70	.443	.515	.378	2-12	.167	12-17	.706	18-27-45	19	15	18	7	8	
at NC State	79	30-64	.469	.528	.393	8-17	.471	11-20	.550	12-22-34	19	10	14	6	8	
Carolina, L	67	25-56	.446	.481	.414	8-20	.400	9-14	.643	10-27-37	19	17	18	2	7	
at Georgia Tech	72	27-51	.529	.440	.615	10-22	.455	8-16	.500	2-23-25	17	18	13	2	11	
Carolina, W	66	24-69	.348	.313	.378	8-23	.348	10-14	.714	22-27-49	10	15	9	2	4	
Notre Dame	65	26-55	.473	.393	.556	11-30	.367	2-6	.333	3-23-26	11	17	10	3	6	
Carolina, W	67	21-61	.344	.310	.375	9-20	.450	16-22	.727	14-31-45	23	13	20	6	9	
at Miami	65	22-63	.349	.357	.343	3-16	.188	18-22	.818	12-27-39	17	9	14	7	14	
Carolina, W	81	29-73	.397	.469	.341	5-24	.208	18-23	.783	24-24-48	17	18	11	6	7	
Syracuse	75	28-60	.467	.471	.462	10-29	.345	9-12	.750	10-21-31	16	13	14	9	7	
Carolina, L	75	27-62	.435	.452	.419	10-24	.417	11-14	.786	13-16-29	20	19	14	1	9	
at Florida State	82	24-50	.480	.542	.423	8-16	.500	26-27	.963	9-21-30	16	12	17	6	10	
Carolina, W	80	29-62	.468	.387	.548	3-9	.333	19-27	.704	10-28-38	19	18	12	3	12	
Wake Forest	73	23-59	.390	.393	.387	13-34	.382	14-17	.824	10-26-36	16	14	20	2	5	
Carolina, W	86	37-68	.544	.568	.516	4-11	.364	8-18	.444	14-30-44	15	18	13	4	6	
NC State	76	31-66	.470	.467	.472	6-18	.333	8-13	.615	7-23-30	17	9	11	9	10	
Carolina, W	75	32-61	.525	.455	.607	4-17	.235	7-14	.500	14-23-37	15	22	13	6	6	
at Pittsburgh	65	23-55	.418	.333	.500	6-15	.400	13-17	.765	11-18-29	13	17	11	5	3	
Carolina, L	50	17-44	.386	.444	.346	5-19	.263	11-21	.524	7-31-38	16	8	17	0	2	
at Clemson	63	23-57	.404	.414	.393	8-23	.348	9-12	.750	4-24-28	17	12	7	2	6	
Carolina, W	91	34-64	.531	.516	.545	10-15	.667	13-22	.591	14-24-38	13	20	16	3	10	
at Duke	87	36-67	.537	.469	.600	4-7	.571	4-7	.571	10-21-31	18	23	15	7	10	
Carolina, L	48	20-58	.345	.250	.462	2-16	.125	6-12	.500	12-29-41	18	11	8	2	6	
at Virginia	60	19-48	.396	.375	.417	10-22	.455	12-19	.632	6-28-34	14	16	6	5	4	
Carolina, W	82	32-75	.427	.441	.415	5-17	.294	13-16	.813	17-31-48	11	20	10	2	9	
Northeastern	62	21-59	.356	.367	.345	10-30	.333	10-13	.769	8-25-33	14	7	16	ō	7	
Carolina, W	99	42-69	.609	.571	.647	8-18	.444	7-18	.389	16-29-45	13	29	11	8	11	
Louisville	54	22-67	.328	.400	.270	1-16	.063	9-12	.750	16-18-34	18	8	16	2	9	
Carolina, L	70	25-60	.417	.367	.417	5-18	.278	15-22	.682	13-22-35	20	13	19	2	10	
Marquette	83	29-56	.518	.500	.545	9-24	.375	16-20	.800	8-26-34	17	15	18	3	6	
Carolina, W	78	23-60	.383	.250	.500	5-23	.217	27-30	.900	20-24-44	18	11	21	9	11	
Florida State	70	26-67	.388	.455	.324	5-17	.294	13-20	.700	18-18-36	22	8	17	5	16	
Carolina, L	70	26-68	.382	.351	.419	4-20	.200	14-22	.636	26-27-53	16	16	20	1	6	
at Syracuse	72	27-66	.409	.394	.424	8-26	.308	10-14	.714	13-20-33	18	18	12	9	15	
Carolina, W	91	31-56	.554	.552	.556	8-18	.444	21-26	.808	8-30-38	15	21	20	11	2	
Duke	73	28-69	.406	.379	.425	5-27	.185	12-16	.750	12-19-31	22	16	15	3	13	
Carolina, W (ACC)	101	39-77	.506	.477	.545	9-24	.375	14-18	.778	25-29-44	15	19	11	12	9	
vs. Notre Dame	59	19-61	.311	.433	.194	7-26	.269	14-18	.778	15-16-31	16	8	16	4	5	
Carolina, W	81	28-63	.444	.440	.447	8-21	.381	17-27	.630	15-28-43	17	12	11	7	7	
vs. Virginia Tech	73	28-60	.467	.440	.467	8-18	.444	9-16	.563	7-25-32	19	17	11	2	7	
Carolina, L	66	23-68	.338	.267	.395	6-18	.333	14-24	.560	21-21-42	18	9	12	4	8	
vs. Florida State	69	24-53	.453	.469	.429	5-13	.385	16-22	.727	10-29-39	19	11	18	7	8	
Carolina, L (NCAA)	62	25-65	.385	.310	.444	5-13	.385	7-10	.700	12-22-34	14	10	10	5	2	
vs. Wisconsin	85	31-61	.508	.452	.567	13-27	.363	10-12	.833	9-28-37	11	15	7	8	5	
V3. VVI3CUII3III	05	31-01	.500	.452	.507	13-27	.401	10-12	.055	5-20-37	TI	13	/	O	J	

(2)				201	9-20	GAM	E-BY-	GAME	TEAN	STATS						
	PTS	FG	FG%	1st	2nd	3FG	3FG%	FT	FT%	O-D-REB	PF	A	TO	В	ST	_
Carolina, W	76	28-60	.467	.313	.643	10-20	.500	10-17	.568	14-37-51	15	15	18	4	2	
Notre Dame	65	24-68	.353	.324	.382	9-31	.290	8-14	.571	8-23-31	13	16	6	0	10	
arolina, W	78	27-72	.375	.300	.469	8-25	.320	16-30	.533	16-38-54	15	13	8	3	5	
t UNCW	62	25-72	.347	.353	.342	5-28	.179	7-11	.636	11-37-48	22	12	11	0	5	
Carolina, W	77	26-57	.456	.414	.500	6-18	.333	19-25	.760	12-32-44	17	19	16	5	9	
Gardner-Webb	61	21-57	.368	.370	.367	5-23	.217	14-18	.778	5-18-23	18	10	13	2	9	
arolina, W	75	29-68	.426	.419	.432	3-19	.158	14-23	.609	18-38-56	13	19	10	7	4	_
lon	61	20-63	.317	.370	.278	12-32	.375		1.000	5-20-25	22	11	10	2	5	
Carolina, W	76	29-71	.408	.375	.452	5-14	.357	13-21	.619	23-37-60	19	15	20	3	8	
s. Alabama	67	26-68	.382	.333	.438	11-31	.355	4-9	.444	8-23-31	23	12	14	4	6	
	64					2-13		10-20			15	8	11	2	4	
arolina, L		26-61	.426	.448	.406		.154		.500	11-25-36						
s. Michigan	73	28-56	.500	.517	.481	11-26	.423	6-10	.600	6-28-34	18	15	16	7	7	
Carolina, W	78	26-62	.419	.485	.345	6-23	.261	20-21	.952	19-28-47	18	12	13	12	4	
s. Oregon	74	25-70	.357	.361	.353	12-30	.400	12-20	.600	22-17-39	18	13	7	4	8	
Carolina, L	49	17-62	.274	.286	.259	7-23	.304	8-13	.615	13-19-32	15	10	10	5	6	
hio State	74	26-56	.464	.393	.536	10-26	.385	12-15	.800	13-35-48	18	17	15	4	5	
Carolina, L	47	17-46	.370	.304	.435	1-14	.071	12-22	.545	8-24-32	14	6	12	3	6	
t Virginia	56	16-49	.327	.320	.333	6-17	.353	18-25	.720	11-26-37	18	9	13	3	8	
arolina, L	64	23-63	.365	.414	.324	6-19	.316	12-20	.600	18-33-51	12	17	11	6	2	
Vofford	68	25-66	.379	.343	.419	14-40	.350	4-6	.667	8-26-34	21	19	5	5	8	
Carolina, L	81	31-68	.456	.405	.516	7-19	.368	12-17	.706	9-26-35	16	13	12	4	11	
it Gonzaga	94	35-59	.593	.500	.720	9-18	.500	15-22	.682	1-29-30	15	18	11	4	8	
arolina, W	74	23-55	.418	.424	.409	6-18	.333	22-35	.629	11-26-37	20	12	17	2	<u> </u>	
										12-30-42						
s. UCLA	64	25-59	.424	.407	.438	4-21	.190	10-18	.556		26	11	22	4	6	
Carolina, W	70	26-71	.366	.333	.400	6-19	.316	12-17	.706	15-33-48	19	14	8	4	4	
'ale	67	20-54	.370	.320	.414	8-27	.296	19-22	.864	1-33-34	17	12	10	7	5	
Carolina, L	83	27-63	.429	.304	.500	6-14	.429	23-27	.852	19-15-34	20	17	15	2	9	
eorgia Tech	96	36-61	.590	.559	.630	6-14	.429	18-24	.750	12-18-30	21	19	13	4	11	
Carolina, L	65	25-61	.410	.452	.367	5-21	.238	10-17	.588	14-28-42	19	17	17	3	7	
Pittsburgh	73	23-52	.442	.321	.583	9-22	.409	18-22	.818	5-22-27	18	13	13	4	9	
arolina, L (OT)	76	28-66	.424	.438	.458	6-26	.231	14-20	.700	9-30-39	14	18	10	3	8	
lemson	79	29-67	.433	.345	.469	12-31	.387	9-13	.692	9-30-39	17	16	11	4	7	
Carolina, L	52	19-60	.317	.333	.306	4-18	.222	10-21	.476	21-26-47	16	11	16	2	7	
it Pittsburgh	66	20-53	.377	.484	.227	7-25	.280	19-27	.704	11-27-38	20	12	9	6	11	
Carolina, L (2 OT)	77	28-64	.438	.516	.333	7-23	.318	14-20	.700	6-37-43	15	17	13	2	1	_
·														3		
t Virginia Tech	79	24-65	.369	.345	.348	14-37	.378	17-21	.810	8-31-39	17	16	9		4	
Carolina, W	94	40-69	.580	.550	.621	10-23	.435	4-6	.667	10-31-41	18	32	12	4	6	
/liami	71	24-58	.414	.393	.433	6-24	.250	17-18	.944	2-19-21	10	8	10	4	4	
Garolina, W	75	28-57	.491	.533	.444	2-9	.222	17-25	.680	14-28-42	13	11	13	2	4	
t NC State	65	28-66	.424	.469	.382	4-20	.200	5-7	.714	11-20-31	21	11	10	7	7	
Carolina, L	70	22-61	.361	.300	.419	4-19	.211	22-31	.710	16-26-42	20	9	12	3	8	
Boston College	71	26-56	.464	.480	.452	7-18	.389	12-17	.706	7-28-35	23	12	15	2	8	
arolina, L	59	21-68	.309	.345	.282	6-19	.316	11-17	.647	14-23-37	18	10	9	2	7	
t Florida State	65	23-55	.418	.364	.500	4-15	.267	15-17	.882	9-34-43	19	9	16	10	3	
Carolina, L (OT)	96	36-69	.522	.594	.433	3-12	.250	21-38	.553	13-38-51	27	23	18	5	8	_
Ouke	98	34-80	.425	.419	.457	4-18	.222	26-34	.765	14-28-42	27	15	12	2	12	
Carolina, L	57	21-63	.333	.314	.457	1-16	.063	14-16	.765 .8 75	17-23-40	23	9	14	3	8	
t Wake Forest	74	23-54	.333 .426	.556	.296	9-23	.391	19-22	.864	11-26-37	23 16	14	14	ა 5	6	
Carolina, L	62	25-50	.500	.565	.444	3-10	.300	9-14	.643	8-24-32	11	14	15	4	6	
/irginia	64	24-54	.444	.423	.464	9-21	.429	7-8	.857	7-19-26	15	14	12	4	8	
arolina, L	76	28-66	.424	.351	.517	8-20	.400	12-14	.857	18-28-47	17	18	12	2	4	
t Notre Dame	77	28-63	.444	.400	.500	11-34	.324	10-17	.588	10-21-31	15	15	6	5	4	
Carolina, L	55	21-53	.396	.360	.429	6-22	.273	7-8	.875	9-20-29	11	10	17	3	4	
t Louisville	72	28-60	.467	.517	.419	9-25	.360	7-11	.636	14-24-38	14	12	12	2	6	
arolina, W	85	30-61	.492	.485	.500	3-16	.188	22-31	.710	13-25-38	14	10	15	3	8	
IC State	79	30-62	.484	.484	.484	8-25	.320	11-13	.846	7-23-30	25	18	14	5	7	
Carolina, W	92	33-64	.516	.471	.567	11-26	.423	15-17	.882	13-26-39	19	25	10	6	4	_
it Syracuse			.444						.895	10-19-29	18	14		7	4	
	79	28-63		.414	.471	6-24	.250	17-19					9			
arolina, W	93	31-61	.508	.394	.643	10-17	.588	21-28	.750	8-23-31	16	18	7	2	4	
Vake Forest	83	28-58	.483	.407	.548	9-20	.450	18-22	.818	7-27-34	23	17	13	2	5	
Carolina, L	76	29-71	.408	.400	.417	4-12	.333	14-20	.700	19-19-38	22	7	9	1	4	
t Duke	89	25-53	.472	.419	.545	10-21	.476	29-33	.879	10-27-37	15	19	12	8	6	
Carolina, W	78	26-56	.464	.360	.548	7-13	.538	19-25	.760	13-32-45	11	14	8	3	3	
s. Virginia Tech (ACC)	56	18-62	.290	.290	.290	10-36	.278	10-11	.909	11-19-30	17	11	7	5	6	
Carolina, L	53	20-60	.333	.258	.414	2-16	.125	11-13	.846	13-29-42	18	9	18	1	0	
aivilla, L	79	28-61	.333 .459	.236 .471	.414	7-21	.333	18-28	.643	10-29-42	17	15	8	3	11	

				201	8-19	GAM	E-BY-	GAME	TEAN	STATS						
	PTS	FG	FG%	1st	2nd	3FG	3FG%	FT	FT%	O-D-REB	PF	Α	то	В	ST	
Carolina, W	78	29-59	.492	.424	.577	9-22	.409	11-15	.733 .909	10-25-35	13	21	15	2	5	
t Wofford Carolina, W	67 116	24-63 45-87	.343 . 517	.343 . 543	.429 .488	9-35 7-24	.257 .292	10-11 19-27	.704	9-18-27 24-36-60	15 22	8 18	9 11	2 5	5 12	
t Elon	67	21-59	.356	.571	.161	7-29	.241	18-28	.643	10-21-31	25	12	19	3	2	
arolina, W	90	35-71	.493	.600	.389	6-13	.462	14-21	.667	13-32-45	18	19	12	5	7	
tanford	72	27-67	.403	355_	444	7-22	.318	11-15	.733	11-24-35	18	17	15	5	8	
arolina, W ennessee Tech	108 58	41-74 23-64	.554 .359	.556 .333	.553 .382	5-23 4-25	.217 .160	21-26 8-13	.808 .615	18-36-54 9-15-24	15 18	29 9	13 22	8 3	16 9	
Carolina, W	101	34-65	.523	.514	.536	10-25	.400	23-27	.852	11-35-46	20	24	18		 _8	
aint Francis	76	23-67	.343	.273	.412	10-29	.345	20-27	.741	13-24-37	23	8	17	4	13	
arolina, L	89	31-70	.443	.471	.417	11-29	.379	16-21	.762	15-26-41	23	13	17	2	4	
s. Texas	92	31-59	.525	.457	.625	11-24	.458	19-29	.655	9-23-32	18	15	14	5	6	
arolina, W s. UCLA	94 78	31-64 26-59	.484 .441	.441 .519	.533 .375	11-23 10-22	.478 .455	21-28 16-26	.750 .615	9-28-37 12-25-37	21 23	21 15	6 13	3 5	6 4	
arolina, L	67	26-66	.394	.483	.324	7-21	.333	8-13	.615	13-30-43	21	13	10	1	2	
t Michigan	84	31-54	.574	.556	.593	11-22	.500	11-23	.478	2-29-31	14	15		- 6	4	
arolina, W	97	37-75	.493	.514	.475	6-24	.250	17-28	.607	18-31-49	19	23	15	4	13	
INCW	69	22-62	.355	387	.323	8-27	.296	15-21	714_	12-24-36	19	13	25	_1_	9	
Carolina, W	103 90	35-64 32-63	.547 .508	.571 .452	.517 .562	13-25 8-22	.520 .364	20-25 18-23	.800 .783	14-28-42 5-16-21	18 20	18 17	23 14	2 4	6 13	
i onzaga arolina. L	72	27-63	. 508 .429	. 452 .412	. 362 .448	7-18	.364	11-16	.688	5-16-21 5-28-33	19	18	18	3	<u>13</u> 8	
s. Kentucky	80	28-65	.431	.400	.467	9-26	.682	15-22	.682	12-32-44	18	24	18	8	12	
arolina, W	82	26-59	.441	.467	.414	8-23	.348	22-27	.815	9-40-49	12	20	14	5	4	
avidson	60	20-67	.299	.267	.324	10-38	.263	10-11	.909	8-25-33	18	14	13	3	4	
arolina, W	77 57	26-62	.419	.472	.346	6-21	.286	19-22	.864	8-30-38	13	15	11	3	12	
arvard arolina, W	57 85	21-54 32-74	389 _ .432	455 . 429	.344 . 436	8-24 10-24	333 . 417	7-13 11-17	538_ .647	5-29-34 17-34-51	16 24	15 24	22 11	8 7	4 8	
t Pittsburgh	60	19-62	.306	.207	.394	2-19	.105	20-32	.625	16-30-46	19	7	15	7	7	
arolina, W	90	29-64	.453	.474	.423	10-25	.400	22-26	.846	14-37-51	20	20	23	5	4	
t NC State	82	31-73	.425	.432	.417	8-28	.286	12-17	.706	10-23-33	21	17	13	8	12	
arolina, L	62	20-58	.345	.375	.308	3-22	.136	19-27	.704	13-18-31	21	13	14	3	9	
ouisville arolina, W	83 75	28-54 27-68	.519 .397	.545 .371	.476 .424	11-26 9-21	.423 .429	16-26 12-20	.615 .600	10-30-40 16-31-47	20 15	17 15	14 11	1 2	8	
lotre Dame	69	25-61	.397	.448	.424	10-28	.429	9-14	.643	7-29-36	16	13	11	8	2	
Carolina, W	85	33-60	.550	.500	.600	9-20	.450	10-14	.714	13-25-38	19	26	15	1	7	
t Miami	76	27-55	.491	.414	.577	9-21	.429	13-18	.722	6-17-23	15	13	11	2	7	
Carolina, W	103	36-67	.537	.471	.606	16-34	.471	15-17	.882	10-25-35	13	25	13	2	9	
'irginia Tech Carolina, W	82 77	27-61 29-61	.443 . 475	.458 . 414	.432 . 531	13-28 13-27	464 . 481	15-16 6-11	.938 .545	10-22-32 7-32-39	18 13	21 21	16 15	12	8 10	
t Georgia Tech	54	21-60	.350	.313	.393	2-16	.125	10-13	.769	6-28-34	12	15	16	7	8	
Carolina, W	79	29-69	.420	.486	.353	6-24	.250	15-19	.789	18-31-49	15	16	10	3	7	
t Louisville	69	26-62	.419	.355	.484	10-29	.345	7-9	.778	7-25-32	16	14	11	3	4	
arolina, W	113	37-66	.561	.528	.600	8-21	.381	31-37	.838	14-27-41	23	26	17	7	7	
IC State	96 88	37-74 31-66	.500 .470	500 .364	.500	7-17 13-26	.412 .500	15-24 13-17	.625 .765	14-13-27 6-26-32	28 13	17 15	11 10	<u>6</u> 4	9 9	
arolina, W (OT) Miami	85	32-68	.470	.304	.640 .567	13-26	.452	7-7	1.000	9-30-32	16	15	16	3	6	
arolina, L	61	23-65	.354	.355	.353	9-30	.300	6-7	.857	16-22-38	14	17	8	3	2	
irginia	69	24-45	.533	.565	.500	11-20	.550	10-18	.556	3-24-27	11	16	10	6		
arolina, W	95	38-61	.623	.741	.529	16-25	.640	3-11	.273	9-30-39	19	21	15	6	13	
t Wake Forest	57	22-67	.328	.206	.455	4-23	.174	9-13	.692	18-18-36	9	8	20	4	2	
arolina, W Duke	88 72	38-75 25-72	.507 .347	.450 .325	.571 .375	2-20 8-39	.100 .205	10-14 14-19	.714 .737	10-36-46 13-28-41	15 17	21 9	16 20	2 8	10 11	
arolina, W	<u>77</u>	26-61	.426	.389	.480	7-20	.350	18-25	.720	13-26-41	15	11	10	3	3	
lorida State	59	18-59	.305	.355	.250	10-31	.323	13-16	.812	6-26-32	18	13	10	88	6	
arolina, W	93	25-62	.403	.370	.429	9-29	.310	34-37	.919	18-28-46	18	19	9	2	5	
yracuse	<u>85</u>	29-60	.483	.529	.423	14-31	.452	13-23	.565	8-17-25	26	17	10	3	5	
arolina, W t Clemson	81 79	26-63 27-57	.413 .474	.353 .433	.483 .519	13-33 8-22	.394 .364	16-24 17-22	.667 .773	11-28-39 5-31-36	17 20	19 15	13 11	3 4	5 9	
arolina, W	79 79	32-76	.421	.433	.361	7-22	.318	8-13	.615	20-40-60	12	22	11	2	<u> </u>	
t Boston College	66	24-70	.343	.243	.455	12-36	.333	6-10	.600	7-28-35	14	11	8	7	6	
arolina, W	79	30-74	.405	.432	.378	12-31	.387	7-13	.538	14-34-48	14	16	10	8	5	
uke	70	25-73	.342	.471	.231	8-32	.250	12-17	.706	16-32-48	12	15	12		5	
arolina, W	83	30-65	.462	.486	.429	7-20	.350	16-21	.762	9-35-44	17	16	9	4	5	
s. Louisville (ACC) arolina, L	70 73	27-66 29-73	.409 .397	394 .471	.424 .333	11-36 4-27	.306 .148	5-8 11-15	.625 .733	6-29-35 16-28-44	20 15	18	11 8	2 0	2 5	
s. Duke	73 74	29-73 31-65	.397 477	.471	.333 .464	5-20	.146	7-13	.733 .538	10-20-44	16	15 15	0 12	6	6	
Carolina, W	88	35-75	.467	.325	.629	7-22	.318	11-15	.733	20-32-52	16	16	12	0	3	
s. Iona (NCAA)	73	22-55	.400	.467	.320	15-41	.366	14-15	.933	2-24-26	14	11	12	11	6	
arolina, W	81	32-63	.508	.516	.500	9-21	.429	8-10	.800	15-33-48	13	18	15	1	5	
s. Washington	59	23-60	.383	.483	.290	9-29	.310	4-10	.400	8-16-24	10	8	12	5		
arolina, L	80	28-65	.431	.438	.424	7-28	.250	17-22	.773	14-26-40	16	16	14	2	7	

(12)				201	17-18	GAM	E-BY-	GAME	TEAN	I STATS						
	PTS	FG	FG%	1st	2nd	3FG	3FG%	FT	FT%	O-D-REB	PF	A	то	В	ST	
Carolina, W	86	31-62	.500	.516	.484	6-18	.333	18-21	.857	9-28-37	15	20	7	3	8	
JNI	69	23-55	.418	.481	.464	13-28	.464	10-15	.667	7-22-29		15	14	_1_	2	
Carolina, W	93	31-66	.470	.543	.387	6-17	.353	25-33	.758	16-31-47	19	22	13	7	6	
Bucknell	81 96	29-63 37-73	.460 .507	.469 .486	.452 .528	11-28 11-26	. 393 .423	12-18 11-15	667 .733	7-21-28	26 22	15 15	13	6 1	4 4	
Carolina, W at Stanford	96 72	24-56	.429	.464	.328	7-19	.423	17-28	./33 .607	10-32-42 7-25-32	22 18	15	19	4	4 8	
Carolina, W (PK80)	102	39-78	.500	.450	.553	10-24	.417	14-20	.700	16-35-51	14	22	13	5	<u>°</u> 7	
s. Portland	78	29-73	.397	.371	.421	13-28	.464	7-10	.700	10-23-33	19	17	14	3	6	
Carolina, W (PK80)	87	31-63	.492	.481	.500	8-16	.500	17-21	.810	11-35-46	13	16	14	7	2	
s. Arkansas	68	27-72	.375	.323	.415	9-27	.333	5-8	.625	9-21-30	19	10	9	9	8	
Carolina (PK80), L	45	15-61	.246	.233	.258	1-18	.056	14-24	.583	15-21-36	14	9	16	4	8	
s. Michigan State	63	22-55	.400	.400	.400	10-26	.385	9-13	.692	14-38-52	23	16	24	7	7	
Carolina, W	86	34-62	.548	.645	.452	7-15	.467	11-16	.688	10-27-37	12	24	12	6	2	
Michigan	71	28-66	.424	.517	.351	10-34	.294	5-11	.455	13-18-31	16	16	10	6	8	
Carolina, W	85	32-68	.471	.447	.500	5-20	.250	16-23	.696	19-35-54	14	14	11	2	2	
nt Davidson	75	26-64	.406	.412	.400	14-33	.424	9-10	.900	4-19-23	21	19	7	4	7	
Carolina, W	97	38-58	.655	.679	.633	5-12	.417	16-29	.552	9-36-45	19	18	13	9	3	
[ulane	73	26-69	377	306	.455	10-27	370	11-16	.688	9-17-26	24	17	8_	_1_	2	
Carolina, W	104	37-65	.569	.643	.514	16-22	.727	14-21	.667	13-40-53	9	31	17	9	8	
Nestern Carolina	61	23-68	.338	.294	.382	12-35	.343	3-6	.500	7-18-25	18	19	15	5	10	
Carolina, W	78 72	29-67	.433	.424	.441	6-17	.353	14-19	.737	19-25-44	16	17	16	2	4	
at Tennessee	73 	25-67 20 FF	.373	.452	.306	9-25	.360	14-17	.824	18-21-39	23	11	13	6 5	6 3	
Carolina, L	75 79	20-55	.364	.345	.385	7-25	.280	28-38	.737	9-29-38	17 25	11	14	5 7	3 5	
Nofford Parolina W	79 86	28-64 26-57	.438 .456	367 .452	.500 .462	7-22 13-25	.318 .520	16-18 21-25	.889 .840	7-27-34 9-30-39	25 17	13 17	10 17	2	5 6	
Carolina, W vs. Ohio State	72	26-57 26-59	.456	.452	.462 .485	5-16	.520	21-25 15-19	.840 .789	9-30-39 3-22-25	23	17	17	2	9	
Carolina, W	73	27-68	.397	.368	.433	7-22	.318	12-18		14-35-49	 15	15	12	5	9 4	
Nake Forest	69	25-63	.397	.303	.500	11-29	.379	8-16	.500	4-30-34	17	16	7	7	7	
Carolina, L	80	31-77	.403	.375	.432	11-29	.379	7-9	.778	17-24-41	18	18	7	1	8	
at Florida State	81	28-57	.491	.545	.417	11-29	.379	14-22	.636	8-29-37	9	10	15	5	4	
Carolina, L	49	16-54	.296	.321	.269	8-23	.348	9-11	.818	19-23-42	12	7	19	1	6	
nt Virginia	61	24-53	.453	.467	.435	8-22	.364	5-9	.556	10-20-30	11	16	11	6	7	
Carolina, W	96	39-78	.500	.488	.514	9-27	.333	9-9	1.000	23-35-58	15	20	8	5	2	
Boston College	66	24-62	.387	.387	.387	12-33	.364	6-13	.462	8-15-23	15	17	5	4	4	
Carolina, W	69	26-61	.426	.400	.462	6-21	.286	11-17	.647	13-24-37	16	16	7	4	7	
nt Notre Dame	68	23-66	.348	.355	.343	10-24	.417	12-15	.800	20-25-45	16	13	11	4	1_	
Carolina, W	87	26-51	.510	.419	.650	15-31	.484	20-24	.833	5-24-29	21	23	14	6	7	
Clemson	<u>79</u>	27-56	482	.320	.613	11-31	355	14-21	.667	8-18-26	19	14	15	4_	8	
Carolina, W	80	28-66	.424	.424	.424	5-21	.238	19-24	.792	19-27-46	12	17	14	0	8	
Georgia Tech	66	29-60	.483	.448	.516	5-18	.278	3-6	.500	6-19-25	23	15	15	6	11	
Carolina, L	69 80	27-63	.429	.406	.452	10-31	.323		1.000	10-25-35 10-26-36	13	17	13 9	6	3 6	
at Virginia Tech	80 91	30-63 38-72	.476 . 528	.519 . 487	.444 .630	12-30 4-19	.400 . 211	8-12 11-20	667 . 550	10-26-36 15-33-48	11 18	17	9 14	<u>↓</u>	6 5	
Carolina, L (OT) NC State	91 95	38-72 34-76	.528 .447	.487 .432	.516	4-19 15-30	.500	12-18	.550 .667	13-33-48	18	20 20	9	2	5 6	
Carolina, L	95	28-62	.452	.294	.643	10-24	.417	12-18	.857	13-21-34	20	<u>20</u> 14	11	5	_ 5	
at Clemson	76 82	24-61	.393	.438	.345	15-30	.500	19-27	.704	15-21-36	18	17	10	9	3	
Carolina, W	96	36-70	.514	.500	.529	11-27	.407	13-17	.765	16-31-47	15	29	11	4		
Pittsburgh	65	23-60	.383	.481	.303	10-30	.333	9-15	.600	11-17-28	18	12	16	3	6	
Carolina, W	82	30-77	.390	.441	.349	11-33	.333	11-13	.846	20-24-44	13	15	2	5	7	
Duke	78	30-62	.484	.568	.360	9-25	.360	9-12	.750	11-27-38	17	19	8	5	í	
Carolina, W	96	40-71	.563	.385	.781	6-17	.353	10-13	.769	15-26-41	16	16	19	5	7	
t NC State	89	35-64	.547	.483	.600	7-13	.538	12-19	.632	7-17-24	15	17	11	5	12	
Carolina, W	83	32-60	.533	.500	.567	6-16	.375	13-20	.650	12-30-42	15	19	6	5	2	
Notre Dame	66	22-58	.379	.357	.400	10-27	.370	12-23	.522	10-19-29	16	17	6	_1_	4	
Carolina, W	93	36-74	.486	.462	.514	12-27	.444	9-10	.900	17-27-44	19	20	11	4	7	
nt Louisville	76	28-62	.452	.469	.433	7-17	.412	13-22	.591	11-21-32	13	9	12	6	8	
Carolina, W	78	29-65	.446	.552	.361	8-22	.364	12-15	.800	15-23-38	14	25	8	3	9	
at Syracuse	<u>74</u>	25-58	431	.367	.500	8-23	.348	16-17	941_	11-23-34	16	13	10		<u> 4</u>	
Carolina, L	88	31-57	.544	.552	.536	13-27	.481	13-20	.650	11-20-31	16	18	13	4	7	
Miami	91	34-62	.548	.562	.533	11-22	.500	12-13	.923	9-17-26	19	14	10	2	7	
Carolina, L	64 74	26-70	.371	.382	.361	8-31	.258	4-5	.800	15-27-42	19	15 16	14	3	6	
at Duke	74 78	28-62 25.57	.452	.313	.600	9-25	.360	9-20	.450 786	16-30-46	12	16 20	14	<u>8</u> 4	12 8	
Carolina, W	78 59	25-57	.439	.382	.522	6-19	.316	22-28	.786	15-27-42	16	20 6	11	4 5	8 5	
rs. Syracuse (ACC) Carolina, W	82	20-63 29-71	_ .317 .408	.357 .314	.286 .500	8-23 6-25	348 .240	11-14 18-23	.786 .783	16-21-37 17-35-52	18	6	12 8	5 8	5	_
zaroima, w vs. Miami	65	29-71 26-70	.408	.359	.387	6-25	.240	7-13	.765 538	17-35-52	20	19	8	6	4	
Carolina, W	74	28-71	.394	.368	30/_ . 424	7-24	.292	11-15	ɔɔo_ . 733	18-21-39	15	24	13	1	11	
zarolina, w vs. Duke	69	20-71	.394 .407	.360	.424	6-23	.292	19-23	.826	12-28-40	15	13	18	7	8	
Carolina, L	63	20-49	.408	.435	.385	10-25	.400	13-17	.765	8-23-31	18	15	9	1	2	
s. Virginia	71	21-50	.420	.433	.478	9-17	.529	20-22	.909	6-23-29	16	15	4	2	4	
Carolina, W	84	31-60	.517	.548	.483	9-22	.409	13-18	.722	10-37-47	17	19	18	2	8	
s. Lipscomb (NCAA)	66	23-64	.359	.359	.360	7-28	.250	13-15		6-23-29	18	14	13	2	9	
Carolina, L	65	26-78	.333	.333	.333	6-31	.194		1.000	9-27-36	20	17	6	0	7	
s. Texas A&M	86	31-60	.517	.500	.538	10-24	.417	14-21		7-43-50	13	17	14	8	5	
									0 ,					_	_	



2016-17 GAME-BY-GAME TEAM STATS

	PTS	FG	FG%	1st	2nd	3FG	3FG%	FT	FT%	O-D-REB	PF	Α	то	В	ST	
Carolina, W	95	34-69	.493	.548	.447	9-20	.450	18-25	.720	18-34-52	20	23	13	2	7	
at Tulane	75	25-72	.347	.324	.368	12-30	.400	13-19	.684	17-21-38	21	12	12	4	5	
Carolina, W Chattanooga	97 57	34-70 22-63	.486 .349	.548 .361	.436 .333	7-15 7-27	.467 .259	22-32 6-9	.688 .667	22-29-51 15-17-32	13 25	26 11	15 26	4 4	14 7	
Carolina, W	93	32-60	.533	.594	.464	5-15	.333	24-35	.686	14-31-45	18	20	13	0	5	
Long Beach State	67	24-66	.364	.258	.457	6-26	.231	13-19	.684	12-21-33	28	13	14	11	6	
Carolina, W	83	32-67	.478	.351	.633	8-21	.381	11-15	.733	19-27-46	20	19	16	1	5	
at Hawai'i Carolina, W	68 104	26-60 37-64	.433 .578	.323 .559	. 552 .600	7-22 7-20	.318 .350	9-11 23-34	.818 .676	7-16-23 17-35-52	15 15	12 18	14 13	2 4	7 12	
vs. Chaminade	61	21-58	.362	.407	.323	10-28	.357	9-14	.643	6-17-23	24	7	17	1	6	
Carolina, W	107	37-64	.578	.563	.594	8-17	.471	25-29	.862	16-28-44	22	16	16	3	8	
vs. Oklahoma State	75	26-72	.361	.351	.371	6-22	.273	17-23	.739	19-13-32	26	5	14	4	9	
Carolina, W vs. Wisconsin	71 56	28-57 21-55	.491 .382	.379 .296	.607	3-12 8-22	.250 .364	12-12		7-31-38 4-22-26	13 12	10 12	12 11	3 5	3 8	
Carolina, L	67	24-61	.393	.296	.464 . 424	6-21	.286	6-10 13-22	.600 . 591	13-24-37	21	16	12	 5	5	
at Indiana	76	25-52	.481	.469	.500	8-21	.381	18-27	.667	8-29-37	22	12	16	6		
Carolina, W	95	34-65	.523	.568	.464	9-20	.450	18-29	.621	15-37-52	11	21	13	4	11	
Radford	50	19-62	.306	.370	.257	6-25	.240	6-10	.600	8-21-29	23	9	19	2 3	8	
Carolina, W Davidson	83 74	23-61 24-59	.377 .407	.387 .346	.367 .455	10-24 8-29	.417 .276	27-34 18-21	.794 .857	14-29-43 8-25-33	19 25	18 10	15 17	3	10 4	
Carolina, W	73	29-73	.397	.359	.441	2-17	.118	13-24	.542	22-19-41	16	14	10	4	7	
Tennessee	71	28-54	.519	.654	.393	3-13	.231	12-15	.800	7-25-32	22	11	16	6	5	
Carolina, L	100	35-66	.530	.531	.529	9-17	.529	21-28	.750	10-25-35	22	18	9	5	4	
Kentucky Carolina, W	103 85	40-74 34-65	. 541 .523	.537 .419	.545 .618	10-18 7-19	,556 .368	13-21 10-16	. 619 .625	15-24-39 11-31-42	20 14	19 20	10 5	2	4 12	
Northern Iowa	42	16-48	.333	.419	.018	6-24	.366	4-8	.500	3-21-24	15	20 6	17	2	3	
Carolina, W	102	18-43	.431	.419	.448	7-20	.350	33-46	.717	21-36-57	25	22	17	4	4	
Monmouth	74	23-70	.329	.368	.281	9-28	.321	19-26	.731	12-24-36	30	7	15	8		
Carolina, L	63 75	24-72 22-53	.333 .415	.333 .394	.333 .450	5-26 3-11	.192 .273	10-14 28-33	.714 .848	19-25-44 8-29-37	22 18	13 16	20 16	6 5	10 15	
at Georgia Tech Carolina, W (OT)	/5 89	22-53 35-78	.415 . 449	394 . 417	.450 .441	3-11 10-24		28-33 9-12	.848 . 750	8-29-37 23-28-51	19	15 17	18		15	
at Clemson	86	31-68	.456	.533	.400	11-28	.393	13-19	.684	10-22-32	16	12	12	9	10	
Carolina, W	107	39-79	.494	.526	.463	12-27	.444	17-25	.680	17-33-50	13	21	12	1	17	
NC State	56	23-63	.365	.300	.424	7-23	.304	3-11	.273	10-26-36	18	8	26	3		
Carolina, W at Wake Forest	93 87	33-64 28-65	.516 .431	.531 .364	.500 .500	8-18 11-27	.444 .407	19-24 20-28	.792 .714	13-28-41 13-21-34	23 20	22 13	11 11	7 9	8 5	
Carolina, W	96	31-73	.425	.421	.429	8-18	.444	26-37	.703	21-35-56	22	12	15	0	8	
Florida State	83	31-67	.463	.484	.444	9-28	.321	12-26	.462	9-25-34	27	15	15	5	8	
Carolina, W	85	35-68	.515	.474	.567	7-24	.292	8-15	.533	18-26-44	13	22	9	2	6	
Syracuse Carolina, W	68 90	26-59 30-64	.441 .469	. 423 .387	.455 .545	10-24 6-14	.417 .429	6-7 24-29	.857 .828	6-18-24 16-27-43	13 11	14 17	13 12	4 5	<u> </u>	
at Boston College	82 82	32-68	.409	.382	.559	12-27	.429	6-7	.857	10-27-43	19	15	15	5	4	
Carolina, W	91	36-73	.493	.405	.613	14-30	.467	5-9	.556	19-24-43	16	25	7	5	3	
Virginia Tech	72	26-51	.510	.500	.519	9-25	.360	11-18	.611	4-18-22	13	14	10	3	4	
Carolina, L	62 77	21-60 23-56	.350 .411	.207 .480	.484 .355	7-24 7-20	.292 .350	13-19 24-30	.684 .800	12-24-36 11-30-41	25 20	12 14	14 10	3 6	2 8	
at Miami Carolina, W	80	29-58	.500	.531	.462	9-24	.375	13-19	.684	15-16-31	13	17	8	3	3	
Pitt	72	30-54	.556	.552	.560	13-29	.448		1.000	6-17-23	16	17	10	11	3	
Carolina, W	83	30-61	.492	.515	.464	6-17	.353	17-28	.607	17-27-44	22	23	11	6	7	
Notre Dame	76	25-56	.446	.407	.483	9-26	.346	17-20	.850	7-18-25	21	14	9	6		
Carolina, L at Duke	78 86	32-61 30-57	.525 .526	.563 .533	.483 .519	4-12 13-27	.333 .481	10-18 13-16	.556 .813	7-23-30 7-24-31	15 19	13 15	5 10	2 6	5 3	
Carolina, W	97	42-75	.560	.524	.606	7-23	.304	6-8	.750	18-23-41	18	19	11	1	6	
at NC State	73	23-52	.442	.423	.462	8-24	.333	19-24	.792	9-16-25	13	11	17	4	7	
Carolina, W	65	27-58	.466	.481	.452	7-19	.368	4-7	.571	10-34-44	13	17	9	5	4	
Virginia Carolina, W	41 74	15-54 23-62	278 .371	333 .343	.233 .407	2-20 7-18	.100 .389	9-12 21-29	.750 .724	5-21-26 16-30-46	14 16	8	6	5 5	2 10	
Louisville	63	27-61	.443	.343 455	.407	5-20	.369	4-13	.724	8-25-33	21	10	16		9	
Carolina, W	85	33-73	.452	.452	.452	10-24	.417	9-15	.600	24-24-48	22	23	8	3	5	
at Pitt	67	19-48	.396	.364	.423	7-24	.292	22-30	.733	9-19-28	17	10	12	3	6	
Carolina, L at Virginia	43 53	17-48 19-59	.354 .322	.474 .333	.276 .310	4-16 10-24	.250 .417	5-7 5-8	.714 .625	10-28-38 13-22-35	12 12	12 15	14 4	3 8	1 6	
Carolina, W	90	34-67	.507	.500	.516	6-17	.353	16-21	.762	12-23-35	22	19	9	2	4	
Duke	83	24-54	.444	.542	.367	7-19	.368	28-35	.800	8-23-31	17	8	8	4	8	
Carolina, W	78	28-53	.528	.524	.531	7-17	.412	15-18	.833	9-27-36	12	21	11	1	9	
vs. Miami (ACC)	<u>53</u>	19-53	.358	.435	.300	5-21	.238	10-16	.625	11-18-29 22-21-43	17	723	15 10	4	7 5	
Carolina, L vs. Duke	83 93	32-78 25-50	.410 .500	.556 .429	.286 .591	5-22 10-17	.227 .588	14-18 33-37	.778 .892	5-27-32	28 20	23 11	10	2 8	5 7	
Carolina, W	103	38-75	.507	.462	.556	8-22	.364	19-26	.731	20-34-54	13	18	10	4	6	
vs. Texas Southern (NCA	AA) 64	22-60	.367	.300	.433	7-27	.259	13-16	.813	6-21-27	17	9	13	3	6	
Carolina, W	72 65	24-63	.381	.333	.458	5-17	.294	19-25	.760	18-27-45	10	15	17	4	13	
vs. Arkansas Carolina, W	65 92	26-60 31-57	.433 .544	.419 .529	. 448 .565	8-21 9-24	. 381 .375	5-8 21-33	.625 .636	8-24-32 10-28-38	20 21	9 22	19 10	4 1	10 7	
vs. Butler	92 80	27-62	.435	.433	.438	8-28	.286	18-21	.857	8-18-26	23	13	9	1	5	
Carolina, W	75	27-58	.466	.500	.429	3-15	.200	18-26	.692	13-31-44	18	17	16	9	7	
vs. Kentucky	73	27-65	.415	.375	.455	7-19	.368	12-19	.632	17.26.42	19	16	11	2	7	
Carolina, W vs. Oregon	77 76	25-68 22-58	.368 .379	.400 .458	.333 .324	8-21 7-26	.381 .269	19-27 25-28	.704 .893	17-26-43 12-31-43	22 20	16 7	11 16	3 7	7 5	
Carolina, W	71	26-73	.356	.306	.405	4-27	.148	15-26	.577	15-31-45	22	15	4	8	<u>5</u>	
vs. Gonzaga	65	20-59	.339	.400	.276	8-19	.421	17-26	.654	12-37-49	22	11	14	5	2	



2015-16 GAME-BY-GAME STATS

	PTS	FG	FG%	1st	2nd	3FG	3FG%	FT	FT%	O-D-REB	PF	Α	TO	В	ST	
Carolina, W	91	34-67	.507	.486	.531	7-12	.583	16-23	.696	15-34-49	16	17	9	7	6	
vs. Temple	67	24-62	.387	.444	.343	9-25	.360	10-17	.588	9-23-32	20	13	8	4	5	
Carolina, W	92	33-66	.500	.457	.548	8-23	.348	18-32	.562	14-31-45	20	22	10	3	8	
Fairfield	65	23-65	.354	.382	.323	10-35	.286	9-15	.600	15-24-39	24	14	19	2	7	
Carolina, W	78	32-62	.516	.485	.552	1-9	.111	13-19	.684	11-31-42	13	13	12	6	11	
Wofford	58	23-57	.404	.462	.355	9-24	.375	3-5	.600	5-20-25	17	9	15	0	4	
Carolina, L	67	26-58	.448	.424	.480	5-18	.278	10-13	.769	9-31-40	21	17	12	3	3	
at Northern Iowa	71	24-57	.421	.357	.483	11-28	.393	12-19	.632	6-24-30	16	10	6	1	8	
Carolina, W	80	28-62	.452	.441	.464	7-24	.292	17-19	.895	13-26-39	18	21	9	1	5	
vs. Northwestern	69	22-52	.423	.464	.375	9-20	.450	16-19	.842	6-19-25	13	14	12	3	7	
Carolina, W	80	29-62	.468	.387	.548	6-20	.300	16-20	.800	12-31-43	20	20	12	8	5	
	70	25-62	.403	.367	.438	8-16	.500	12-19	.632	10-20-30	22	11	12	1	10	
vs. Kansas State																
Carolina, W	89	33-62	.532	.548	.516	9-13	.692	14-25	.560	11-21-32	12	22	15	3	13	
Maryland	81	30-59	.508	.560	.471	12-26	.462	9-11	.818	8-22-30	21	16	22	6	8	
Carolina, W	98	38-75	.507	.500	.514	8-23	.348	14-17	.824	15-37-52	18	21	15	3	7	
Davidson	65	23-67	.343	.235	.455	8-31	.258	11-13	.846	7-24-31	16	13	14	4	4	
Carolina, L	82	26-50	.520	.542	.500	6-16	.375	24-28	.857	4-23-27	22	10	6	6	5	
at Texas	84	29-62	.468	.484	.452	12-24	.500	14-23	.609	16-20-36	23	10	8	3	3	
Carolina, W	96	36-72	.500	.514	.486	10-24	.417	14-21	.667	17-26-43	15	30	7	6	8	
Tulane	72	30-63	.476	.379	.559	4-17	.235	8-14	.571	11-22-33	17	9	11	_ 5	1_	
Carolina, W	89	36-69	.522	.424	.611	4-19	.211	13-19	.684	13-23-36	19	19	8	4	7	
vs. UCLA	76	29-63	.460	.517	.412	8-17	.471	10-18	.556	16-23-39	16	11	17	_1_	4	
Carolina, W	94	34-72	.472	.484	.463	3-11	.273	23-27	.852	21-26-47	18	22	11	6	6	
Appalachian State	70	27-61	.443	.516	.367	8-17	.471	8-13	.615	13-18-31	22	13	19	1	8	
														0	6	
Carolina, W	96	36-65	.554	.526	.593	6-19	.316	18-22	.818	16-27-43	14	19	10		0	
UNCG	63	25-57	.439	.367	.519	9-26	.346	4-11	.364	9-13-22	20	12	15	_1_	1	
Carolina, W	80	32-64	.500	.500	.500	5-13	.385	11-14	.786	15-23-38	19	16	12	3	6	
Clemson	69	21-53	.396	.370	.423	7-19	.368	20-26	.769	11-18-29	18	10	13	3	5	
Carolina, W	86	30-59	.508	.455	.577	2-12	.167	24-29	.828	9-30-39	18	13	11	4	2	
Georgia Tech	78	27-64	.422	.419	.424	7-15	.467	15-19	.789	8-21-29	25	16	9	4	8	
Carolina, W	106	38-76	.500	.366	.657	6-17	.353	24-32	.750	18-32-50	28	18	16	7	6	
at Florida State	90	28-68	.412	.324	.500	10-20	.500	24-34	.706	11-22-33	22	13	14	3	8	
Carolina, W	84	32-61	.525	.424	.643	3-16	.188	17-20	.850	10-23-33	16	24	9	3	8	
at Syracuse	73	27-63	.429	.387	.469	9-31	.290	10-12	.833	14-21-35	19	14	13	6	5	
Carolina, W	67	25-66	.379	.344	.412	5-20	.250	12-19	.632	21-17-38	15	17	9	7	8	
NC State	55	22-55	.400	.464	.333	4-12	.333	7-10	.700	17-20-37	16	7	18	3	4	
Carolina, W	83	28-73	.384	.487	.265	3-18	.167	24-34	.706	18-30-48	17	14	10	7	15	
Wake Forest	68	27-67	.403	.333	.459	2-18	.111	12-20	.600	16-31-47	24	14	19	5	7	
Carolina, W	75	28-74	.378	.366	.394	3-23	.130	16-25	.640	20-28-48	24	13	7	6	11	
at Virginia Tech	70	20-50	.400	.320	.480	8-20	.400	22-32	.688	6-27-33	20	11	14	5	4	
Carolina, W	89	36-67	.537	.533	.541	6-17	.353	11-22	.500	12-27-39	14	23	11	1	12	
Boston College	62	23-52	.442	.500	.400	10-27	.370	6-8	.750	4-24-38	17	10	23	3	5	
Carolina, L	65	20-58	.345	.292	.382	3-17	.176	22-29	.759	16-23-39	21	11	16	3	7	
,															7	
at Louisville	71	26-60	.433	.321	.531	5-14	.357	14-21	.667	15-26-41	20	12	15	5		
Carolina, L	76	27-59	.458	.484	.429	6-12	.500	16-21	.762	15-26-41	27	17	13	5	1	
at Notre Dame	80	23-66	.348	.281	.412	3-16	.188	31-38	.816	20-20-40	16	9	2	3	10	
Carolina, W	68	27-52	.519	.467	.591	5-16	.313	9-12	.750	6-25-31	19	14	13	3	6	
at Boston College	65	22-54	.407	.400	.417	9-24	.375	12-15	.800	8-21-29	16	13	14	0	3	
Carolina, W	85	32-54	.593	.556	.630	8-15	.533	13-15	.867	1-28-29	17	26	11	6	10	
Pitt	64_	25-67	.373	.353	.394	9-21	.429	5-13	.385	19-22-41	14	13	19	2_	5	
Carolina, L	73	30-70	.429	.500	.344	1-13	.077	12-15	.800	18-28-46	14	17	10	7	1	
Duke	74	27-65	.415	.444	.379	7-19	.368	13-16		11-23-34	15	7	7	3	6	
Carolina, W	96	39-72	.542	.529	.553	9-20	.450	9-13	.692	19-27-46	20	21	9	5	5	
Miami	71	26-59	.424	.353	.520	6-19	.316	15-26	.577	14-15-29	18	9	11	5	5	
Carolina, W	80	32-68	.471	.436	.517	4-15	.267	12-15	.800	17-26-43	18	16	8	5	6	
at NC State	68	24-65	.369	.344	.394	6-22	.273	14-17	.824	17-20-43	16	7	10	5	5	
Carolina, L	74	29-59	.492	.483	.500	9-19	.474	7-13	.538	13-23-36	21	17	13	3	7	
at Virginia	79	27-61	.443	.452	.433	7-16	.438	18-21	.857	13-20-33	14	14	8	5	6	
Carolina, W	75	28-68	.412	.441	.382	6-25	.240	13-19	.684	19-21-40	18	17	13	3	6	
Syracuse	70	23-56	.411	.480	.355	5-20	.250	19-23	.826	12-22-34	19	9	15	2	8	
Carolina, W	76	26-73	.356	.441	.282	4-23	.174	20-23	.870	27-37-64	14	15	14	2	5	
at Duke	72	25-67	.373	.375	.371	13-34	.382	9-15	.600	8-21-29	17	11	6	2	10	
Carolina, W	88	33-56	.589	.567	.615	6-14	.429	16-18	.889	8-22-30	16	18	10	7	6	
vs. Pitt (ACC)	71	24-54	.444	.481	.407	5-12	.417	18-25	.720	11-14-25	17	11	12	3	6	
Carolina, W	78	30-69	.435	.500	.378	6-15	.400	12-19	.632	19-30-49	17	21	10	4	8	
vs. Notre Dame	47	15-50	.300	.333	.269	5-19	.263	12-17	.706	7-24-31	18	8	17	3	5	
Carolina, W	61	24-47	.511	.545	.480	3-12	.250	10-13	.769	5-23-28	10	11	10	2	8	
vs. Virginia	57	23-63	.365	.400	.333	8-24	.333		1.000	16-20-36	10	10	10	3	4	
														10		
Carolina, W (NCAA)	83	31-73	.425	.412	.436	7-21	.333	14-19	.737	18-23-41	19	13	7		8	
vs. Florida Gulf Coast	67	25-58	.431	.600	.303	2-11	.182	15-24	.625	15-28-43	19	10	14	5	6	
Carolina, W	85	31-59	.525	.452	.607	4-14	.286	19-21	.905	13-29-42	19	12	15	4	5	
vs. Providence	66	23-57	.404	.379	.429	6-23	.261	14-23	.609	9-15-24	20	8	- 11	1	5	
Carolina, W	101	32-62	.516	.621	.424	11-20	.550	26-33	.788	15-22-37	22	20	9	5	7	
vs. Indiana	86	25-61	.410	.406	414	13-31	.419	23-26	.885	15-22-37	27	13	12	1	2	
															4	
Carolina, W	88	32-52	.615	.640	.593	4-13	.308	20-24	.833	13-19-32	17	17	6	1		
vs. Notre Dame	74	27-49	.551	.583	.520	9-18	.500	11-14	.786	5-10-15	18	9	7	_1_	3	
Carolina, W	83	35-65	.538	.486	.600	4-17	.235	9-11	.818	16-27-43	12	18	12	5	6	
vs. Syracuse	66	27-66	.409	.355	.457	8-25	.320	4-13	.308	16-15-31	15	5	10	4	8	
Carolina, L	74	27-63	.429	.536	.343	11-17	.647	9-13	.692	16-20-36	20	16	11	3	5	
vs. Villanova	77	28-48	.583	.583	.583	8-14	.571	13-17	.765	2-21-23	16	6	10	5	5	
Tilialiova	,,	20-40	.505	.505	.505	0-14	.5/1	13-17	., 05	L 1- L 2	10	0	10	5	3	



2014-15 GAME-BY-GAME STATS

	PTS	FG	FG%	1st	2nd	3FG	3FG%	FT	FT%	O-D-REB	PF	Α	TO	В	ST	
Carolina, W	76	27-61	.443	.407	.471	2-11	.182	20-30	.667	16-33-49	24	15	14	10	8	
NC Central	60	18-56	.321	.259	.379	5-17	.294	19-29	.655	11-19-30	24	8	14	3	9	
Carolina, W	103	36-71	.507	.545	.474	4-16	.250	27-36	.750	20-29-49	20	29	8	5	9	
Robert Morris	59	22-61	.361	.448	.281	6-20	.300	9-14	.643	13-18-31	27	9	18	6	4	
Carolina, W	90	33-69	.478	.459	.500	6-17	.353	18-28	.643	18-33-51	16	21	9	9	4	
at Davidson	72	25-74	.338	.343	.333	11-36	.306	11-13	.846	17-25-42	18	18	10	6	2	
Carolina, L	66	22-57	.386	.433	.333	4-16	.250	18-32	.563	14-26-40	24	14	19	10	9	
vs. Butler	74	22-72	.306	.333	.278	9-28	.321	21-29	.724	29-28-57	24	11	19	1	8	
Carolina, W	78	28-67	.418	.405	.433	8-23	.348	14-19	.737	13-22-35	25	15	11	0	13	
vs. UCLA	56	17-44	.386	.391	.381	1-14	.071	21-33	.636	9-29-38	18	7	23	3	7	
Carolina, W	75	23-51	.451	.577	.320	6-12	.500	23-31	.742	15-25-40	22	15	19	7	9	
vs. Florida	64	20-61	.328	.290	.367	6-27	.222	18-23	.783	19-19-38	25	10	16	5	11	
Carolina, L	55	19-68	.279	.268	.296	4-23	.174	13-17	.765	24-22-26	22	8	10	3	5	
lowa	60	18-55	.327	.455	.242	3-20	.150	21-24	.875	17-25-42	20	9	12	6	3	
Carolina, W	108	45-75	.600	.512	.719	1-7	.143	17-22	.773	15-36-51	16	27	8	5	7	
East Carolina	64	23-69	.333	.438	.243	4-25	.160	14-19	.737	13-16-29	19	 5	10	Ō	2	
Carolina, L	70	27-60	.450	.536	.375	6-13	.462	10-13	.769	18-13-31	22	13	18	2	5	
at Kentucky	84	27-48	.563	.556	.571	7-15	.467	23-31	.742	11-13-24	17	19	15	5	12	
Carolina, W	79	30-61	.492	.484	.500	3-14	.214	16-23	.696	20-31-51	22	16	17	2	8	
at UNCG	56	20-56	.357	.276	.444	5-24	.208	11-26	.423	10-16-26	20	7	13	4	7	
Carolina, W	82	29-65	.446	.515	.375	3-13	.231	21-33	.636	18-35-53	16	23	15	6	5	
vs. Ohio State	74	25-72	.347	.375	.325	10-29	.345	14-18	.778	14-26-40	24	17	10	11	6	
Carolina, W	89	30-60	.500	.455	.556	7-19	.368	22-31	.710	15-29-44	21	19	18	5	8	
UAB	58	18-59	.305	.333	.281	3-25	.120	19-28	.679	15-18-33	23	10	18	4	9	
Carolina, W	86	31-61	.508	.656	.345	8-20	.400	16-23	.696	12-32-44	20	22	12	2	11	
William & Mary	64	20-53	.377	.360	.393	7-27	.259	17-24	.708	7-21-28	15	10	13	2	7	
Carolina, W	74	28-63	.444	.500	.400	5-13	.385	13-17	.765	16-33-49	18	20	6	4	4	
at Clemson	50	15-53	.283	.179	.400	6-26	.231	14-21	.667	10-20-30	15	8	8	7	4	
Carolina, L	70	24-65	.369	.438	.303	4-16	.250	18-25	.369	21-22-43	17	10	7	1	4	
Notre Dame	71	23-50	.460	.481	.435	10-23	.435	15-19	.789	6-20-26	19	14	8	7	4	
Carolina, W	72	29-67	.433	.368	.517	5-12	.417	9-11	.818	17-23-40	13	18	12	7	7	
Louisville	71	28-59	.475	.444	.500	6-19	.316	9-11	.818	9-21-30	12	13	11	5	10	
Carolina, W	81	30-54	.556	.583	.533	5-8	.625	16-23	.696	9-24-33	21	20	13	4	8	
at NC State	79	28-66	.424	.333	.515	7-22	.318	16-22	.727	18-19-37	20	14	10	4	6	
Carolina, W	68	26-59	.441	.429	.458	5-16	.312	11-17	.647	16-33-49	13	16	17	3	7	
Virginia Tech	53	19-53	.358	.320	.393	10-29	.345	5-11	.455	4-18-22	19	12	14	3	13	
Carolina, W	87	35-58	.603	.531	.692	3-9	.333	14-22	.636	7-29-36	20	16	12	4	10	
at Wake Forest	71_	24-60	.400	.379	.419	7-24	.292	16-26	.615	13-21-34	17	16	14	1	6	
Carolina, W	78	29-60	.483	.500	.469	2-8	.250	18-28	.643	12-24-36	18	13	5	4	4	
Florida State	_74_	27-61	.443	414_	.469	8-23	.348	12-17	.706	11-24-35		8	10	6	4_	
Carolina, W	93	31-56	.554	.481	.621	9-16	.562	22-30	.733	11-31-42	19	22	20	7	7	
Syracuse	83	29-68	.426	.406	.444	7-24	.292	18-23	783	10-17-27	25	17	11	_1_	10	
Carolina, L (OT)	68	26-60	.433	.429	.400	5-16	.313	11-20	.550	13-31-44	33	11	19	4	4	
at Louisville	78 64	22-65 25-56	.338	.259 .519	.333	7-21 4-9	.333 .444	27-44 10-13	.614 .769	22-24-46	16 16	9 15	11 13	5	10	
Carolina, L	76	29-56 29-56	.446 .518	.538	.379 .500	5-12	.444	10-13	.769	11-23-34 8-19-27	13	18	13	3 7	9	
Virginia Carolina, W	79	29-56 29-51	.569	.458	.667	1-5	.200	20-27	.741	12-25-37	20	16	14	3	3	
at Boston College	68	25-56	.446	.452	.440	5-23	.217	13-19	.684	7-16-23	21	13	11	1	4	
Carolina, L	76	29-59	.492	.538	.455	4-15	.267	14-23	.609	12-19-31	15	25	4	2	3	
at Pitt	89	37-57	.649	.613	.692	8-15	.533	7-13	.538	6-21-27	21	30	5	3	3	
Carolina, L (OT)	90	38-83	.458	.474	.447	2-10	.200	12-20	.600	19-30-49	26	21	11	4	9	
at Duke	92	33-65	.508	.581	.393	10-16	.625	16-31	.516	13-33-46	16	18	16	7	6	
Carolina, W	89	38-61	.623	.613	.633	5-9	.556	8-11	.727	7-30-37	13	26	8	5	11	
Georgia Tech	60	23-60	.383	.303	.481	6-16	.375	8-17	.471	11-18-29	10	13	11	3	6	
Carolina, L	46	19-55	.345	.280	.400	3-12	.250	5-9	.556	11-27-38	16	13	12	6	5	
NC State	58	20-57	.351	.355	.346	7-20	.350	11-16	.688	13-28-41	13	9	9	7	6	
Carolina, W	73	26-57	.456	.400	.519	5-11	.455	16-21	.762	11-31-42	15	16	15	2	7	
at Miami	64	24-57	.421	.417	.424	6-23	.261	10-15	.667	6-22-28	19	11	13	4	5	
Carolina, W	81	34-64	.531	.472	.607	6-18	.333	7-11	.636	11-28-39	18	17	11	8	11	
at Georgia Tech	49	19-58	.328	.385	.281	1-16	.063	10-19		16-22-38	11	8	18	2	6	
Carolina, L	77	28-58	.483	.412	.583	8-16	.500	13-13	100.0	11-21-32	19	16	16	6	5	
Duke	84	27-59	.458	.333	.586	9-25	.360	21-26	.808.	14-18-32	15	11	10	3	7	
Carolina, W	81	32-65	.492	.469	.515	5-12	.417	12-16	.750	13-30-43	17	19	8	5	3	
vs. Boston College (ACC)		20-53	.377	.348	.400	6-21	.286	17-22	.773	4-21-25	16	10	7	2	4	
Carolina, W	70	25-59	.424	.371	.500	5-11	455	15-17	.882	10-28-38	18	16	12	3	5	
vs. Louisville	60	22-63	.349	.519	.222	4-22	.182	12-20	.600	15-23-38	14	11	13	4		
Carolina, W	71	23-42	.548	.524	.571	7-14	.500	18-27	.667	7-25-32	16	17	18	2	7	
vs. Virginia	67	23-52	.442	.375	.500	5-16	.312	16-20	.800	7-18-25	17	8	13	2	8	
Carolina, L	82	35-66	.530	.485	.576	7-24	.292	5-7	.714	13-15-28	23	21	13	1	5	
vs. Notre Dame	90	26-48	542_	500_	.583	10-20	.500	28-32	.875	8-18-26	13	16	13	2	9	
Carolina, W	67	27-49	.551	.560	.542	5-7	.714	8-13	.615	12-23-35	18	14	17	2	2	
vs. Harvard (NCAA)	65	21-55	.382	.286	.481	5-13	.385	18-20	.900	12-14-26	16	9		2	9	
Carolina, W	87	27-60	.450	.400	.550	4-10	.400	29-37	.784	17-25-42	25	14	16	3	13	
vs. Arkansas	78 73	24-65	.369	.308	.462	8-25	.320	22-27	.815	20-19-39	23	17	21	3	9	
Carolina, L	72	26-56	.464	.500	.429	8-13	.615	12-18	.667	9-19-28	20	12	4	1	3	
vs. Wisconsin	79	26-56	.464	.367	.577	7-21	.333	20-23	.870	12-23-35	18	13	5	0	3	



2013-14 GAME-BY-GAME STATS

	PTS	FG	FG%	1st	2nd	3FG	3FG%	FT	FT%	O-D-REB	PF	Α	TO	В	ST	
Carolina, W	84	33-55	.600	.742	.417	5-13	.385	13-20	.650	10-31-41	17	25	18	2	10	
Oakland	61	20-55	.364	.207	.538	8-25	.320	13-18	.722	6-16-22	19	13	14	0	10	
Carolina, W	62	23-60	.383	.273	.519	3-10	.300	13-18	.722	8-31-39	25	15	9	7	6	
Holy Cross	54	15-51	.294	.222	.375	5-22	.227	19-26	.731	8-30-38	21	9	16	2	3	
Carolina, L	80	28-58	.483	.480	.485	2-7	.286	22-48	.458	21-23-44	19	11	13	1	11	
Belmont	83	24-53	.453	.481	.423	15-37	.405	20-22	.909	7-22-29	31	17	16	0	8	
Carolina, W	82	25-53	.472	.407	.538	6-12	.500	26-37	.703	13-23-36	24	13	14	6	9	
vs. Richmond	72	22-49	.449	.417	.480	7-22	.318	21-29	.724	8-23-31	26	9	17	6	5	
												18	14	2	<u>5</u>	
Carolina, W	93	32-59	.542	.517	.567	3-6	.500	26-38	.684	12-28-40	21					
vs. Louisville	84	26-67	.388	.406	.371	11-31	.355	21-25	.840	16-19-35	29	8	14	4	5	
Carolina, L	59	27-63	.429	.379	.471	1-12	.083	4-11	.364	11-26-37	19	10	9	10	8	
at UAB	63	19-62	.306	.400	.219	3-12	.250	22-28	.786	21-31-52	14	7	12	1_	4	
Carolina, W	79	29-65	.446	.389	.517	2-11	.182	19-27	.704	16-33-49	20	14	13	5	7	
at Michigan State	65	23-64	.359	.406	.313	7-24	.292	12-18	.667	13-25-38	19	12	14	7	6	
-					.500	1-6	.167	16-26	.615	23-23-46		21	13	3	6	
Carolina, W	81	32-66	.485	.472							15					
UNCG	50	20-49	.408	.286	.500	3-14	.214	7-13	.538	9-19-28	20	10	21	2	3	
Carolina, W	82	27-56	.482	.385	.567	2-7	.286	26-45	.578	12-20-32	26	10	9	6	10	
Kentucky	77	22-54	.407	.400	.414	4-12	.333	29-43	.674	17-27-44	31	9	17	7	7	
Carolina, L	83	25-65	.385	.414	.361	9-19	.474	24-47	.511	15-27-42	24	13	8	5	7	
Texas	86	29-72	.403	.425	.375	8-21	.381	20-33	.606	20-31-51	31	13	12	7	6	
Carolina, W (OT)	97	30-62	.484	.371	.583	3-6	.500	34-47	.723	12-30-42	24	19	15	11	11	
Davidson	<u>85</u>	31-68	456	.500	.500	9-23	391	14-24	.583	13-22-35	31	14	22	0_	3	
Carolina, W	75	24-51	.471	.444	.500	6-14	.429	21-31	.677	8-34-42	13	15	14	15	6	
Northern Kentucky	60	22-66	.333	.394	.273	5-23	.217	11-16	.688	10-22-32	21	8	8	5	7	
Carolina, W	84	34-65	.523	.400	.629	3-9	.333	13-17	.765	19-27-46	16	20	16	3	12	
UNC Wilmington	51	19-61	.311	.250	.400	3-17	.176	10-13	.769	16-14-30	15	9	17	3	11	
Carolina, L	67	29-75	.387	.325	.457	2-15	.133	7-11	.636	24-29-53	23	12	17	3	9	
at Wake Forest	73	26-54	481	480_	483_	2-12	.167	19-33	.576	8-26-34	14	15	13	6_	11	
Carolina, L	57	20-65	.308	.296	.316	5-21	.238	12-20	.600	20-22-42	19	16	11	3	6	
Miami	63_	21-50	.420	.379	476_	5-17	.294	16-26	.615	9-29-38	19	15	13_	7	7	
Carolina, L	45	20-51	.392	.385	.400	2-12	.167	3-9	.333	10-25-35	14	13	14	3	8	
at Syracuse	57	21-60	.350	.407	.303	4-19	.211	11-15	.733	17-24-41	8	12	10	9	9	
Carolina, W	82	29-55	.527	.519	.536	4-12	.333	20-30	.667	9-20-29	22	19	12	6	9	
Boston College	71	21-48	.438	.500	.385	11-23	.478	18-26	.692	10-22-32	23	15	18	2	7	
9																
Carolina, L	61	26-63	.413	.394	.433	4-15	.267	5-12	.417	17-22-39	21	14	11	3	5	
at Virginia	76	26-54	.481	.519	.444	8-20	.400	16-29	.552	14-24-38	12	16	8	2	6	
Carolina, W	80	31-56	.554	.500	.615	8-18	.444	10-19	.526	14-23-37	19	19	12	6	5	
Clemson	61	18-53	.340	.231	.444	6-15	.400	19-25	.760	16-15-31	19	7	10	4	3	
Carolina, W	78	28-63	.444	.308	.667	5-13	.385	17-23	.739	13-32-45	22	20	6	3	2	
at Georgia Tech	65	23-55	.418	.435	.406	4-17	.235	15-26	.577	6-27-33	21	10	10	5	1	
	84	28-69	.406	.424	.389	3-12	.250	25-33	.758	22-30-52	23	16	13	6	6	
Carolina, W																
NC State	70	27-66	.409	.250	.654	2-10	.200	14-26	.538	12-24-36	21	7	12	6	8	
Carolina, W	75	25-51	.490	.452	.550	6-15	.400	19-37	.514	11-29-40	18	17	14	4	10	
Maryland	63	22-56	.393	.286	.500	6-23	.261	13-20	.650	8-24-32	29	11	16	7	5	
Carolina, W	73	27-61	.443	.364	.536	3-11	.273	16-21	.762	15-22-37	12	12	11	4	13	
at Notre Dame	62	25-55	.455	.391	.500	6-21	.286	6-10	.600	10-22-32	17	14	17	3	6	
Carolina, W	75	27-61	.443	.406	.483	6-14	.429	15-25	.600	16-24-40	20	14	13	9	7	
														4		
Pittsburgh	71	26-64	.406	.444	.378	4-15	.267	15-23	.652	17-23-40	22	10	14		11	
Carolina, W	81	33-64	.516	.389	.679	3-13	.231	12-20	.600	14-28-42	25	16	9	6	6	
at Florida State	75	25-58	.431	.414	.448	5-13	.385	20-28	714	10-22-32	21	5	8	3	4	
Carolina, W	74	26-55	.473	.440	.500	2-9	.222	20-31	.645	15-28-43	17	12	13	3	5	
Duke	66	27-63	.429	.500	.355	5-22	.227	7-12	.583	11-19-30	26	5	12	6	6	
Carolina, W	105	35-61	.574	.533	.613	11-15	.733	24-29	.828	12-23-35	19	24	10	3	5	
Wake Forest	72	27-55	.491	.469	.522	6-12	.500	12-22	.545	7-17-24	22	12	14	1	4	
Carolina, W (OT)					.500	7-15		18-31	.581	19-25-44	23	16	12	2	4	
	85	30-66	.455	.385			.467									
at NC State	84	29-62	.468	444_	.433	7-22	.318	19-31	.613	15-22-37	21	12	10	10	4	
Carolina, W	60	23-55	.418	.387	.458	5-17	.294	9-18	.500	11-22-33	20	13	7	3	7	
at Virginia Tech	56	16-45	.356	.320	.400	7-24	.292	17-21	.810	7-27-34	17	10	12	3_	4	
Carolina, W	63	25-54	.463	.500	.409	3-12	.250	10-22	.455	11-24-35	16	17	10	3	7	
Notre Dame	61	25-52	.481	.423	.538	6-19	.316	5-12	.417	6-24-30	20	8	13	1	2	
Carolina, L	81	31-52			.581	5-12	.417	14-19	.737	6-14-20	22	12	13	5	8	
			.596	.619												
at Duke	93	29-57	.509	.472	571_	8-23	.348	27-31	.871	16-18-34		12	13	2	9	
Carolina, L	75	25-61	.410	.393	.424	4-16	.250	21-32	.656	11-24-35	32	12	12	2	5	
vs. Pitt (ACC)	80	27-52	.519	.542	.500	5-13	.385	21-41	.512	12-31-43	26	12	15	2	7	
Carolina, W	79	33-71	.465	.447	.485	4-15	.267	9-13	.692	21-19-40	19	15	9	4	7	
vs. Providence (NCAA)	77	28-53	.528	.520	.536	4-16	.250	17-21	.810	9-17-26	14	12	10	8	4	
Carolina, L	83	33-70	.471	.400	.543	8-20	.400	9-15	.600	12-26-38	21	10	12	4	8	
vs. Iowa State	85	29-66	.439	.343	.548	12-26	.462	15-21	.714	11-26-37	17	16	14	1	6	



2012-13 GAME-BY-GAME STATS

	DTO		F00/	1.		250	2500/		ETO/	0 D DED	DE.				0.7	
Carolina W	PTS 76	FG	FG% .465	1st	2nd .410	3FG 1-12	3FG% .083	FT	FT% .474	O-D-REB 22-26-48	PF 11	A 14	TO 18	B 2	ST	
Carolina, W Gardner-Webb	59	33-71 22-55	.400	.531 .345	.462	6-22	.063	9-19 9-14	.643	9-23-32	19	11	22	5	12 11	
Carolina, W	80	31-71	.437	.342	.545	6-15	.400	12-27	.444	24-32-56	19	23	17	5	7	
Florida Atlantic	56	17-61	.279	.250	.303	9-29	.310	13-21	.619	13-23-36	20	11	17	4	5	
Carolina, W	78	30-75	.400	.317	.500	10-26	.385	8-11	.727	23-32-55	12	17	13	7	10	
at Long Beach	63	25-69	.362	.364	.361	5-25	.200	8-12	.667	12-27-39	9	10	14	5	5	
Carolina, W	95	37-78	.474	.543	.419	15-32	.469	6-9	.667	17-30-47	16	22	12	9	14	
vs. Mississippi State	49	17-60	.283	.200	.400	2-17	.118	13-19	.684	17-26-43	11	6	21	5	4	
Carolina, L	71	27-63	.429	.320	.500	7-22	.318	10-12	.833	10-19-29	20	13	15	0	9	
vs. Butler	82	25-53	.472	.387	.591	12-25	.480	20-25	.800	12-27-39	20	12	18	1	8	
Carolina, W	112	43-69	.623	.686	.559	13-27	.481	13-21	.619	14-27-41	13	26	9	5	15	
vs. Chaminade	70	25-65	.385	.387	.382	13-34	.382	7-10	.700	15-17-32	20	16	19	0	6_	
Carolina, L	59	26-69	.377	.485	.278	1-8	.125	6-14	.429	14-28-42	12	8	12	4	6	
at Indiana	83	33-74	.446	.463	.424	8-20	.400	9-12	.750	15-34-49	16	21	10	66	6	
Carolina, W	102 84	37-70 32-76	.529 .421	.368 .344	.719 .477	10-23 12-27	.435 .444	18-21 8-11	.857 .727	12-30-42 12-21-33	12 20	28 17	20 18	4 0	5 12	
UAB Carolina, W	78	31-73	.425	.486	.368	11-31	.355	5-7	.714	13-32-45	12	30	14	3	13	
East Tennessee State	55 55	21-62	.339	.192	.444	7-24	.292	6-12	.500	11-30-41	10	8	22	3	9	
Carolina, W	93	34-67	.507	.552	.474	6-14	.429	19-24	.792	10-30-41	19	20	12	2	6	
East Carolina	87	28-67	.418	.303	.529	10-27	.370	21-27	.778	10-26-36	20	15	10	5	8	
Carolina, L	67	21-67	.313	.300	.324	3-19	.158	22-32	.688	20-27-47	22	11	18	4	10	
at Texas	85	30-74	.405	.413	.393	6-17	.353	19-26	.731	18-28-46	21	12	13	2	12	
Carolina, W	97	35-74	.473	.541	.405	13-28	.464	14-22	.636	22-35-57	17	29	14	3	5	
McNeese State	63	26-73	.356	.357	.356	3-17	.176	8-19	.421	16-21-37	20	12	10	5	8	
Carolina, W	79	28-55	.509	.531	.478	3-10	.300	20-33	.606	11-22-33	20	12	12	3	12	
UNLV	73	27-59	.458	.379	.533	8-17	.471	11-21	.524	14-24-38	25	15	17	2	7	
Carolina, L	52	19-51	.373	.320	.423	5-17	.294	9-17	.529	8-27-35	18	9	12	2	4	
at Virginia	61	22-49	.449	.375	.520	8-14	.571	9-18	.500	5-27-32	14	14	11	6	6	
Carolina, L	59	24-60	.400	.481	.333	6-15	.400	5-8	.625	12-21-33	11	15	11	3	9	
Miami	68	25-53	.472	.462	481_	9-26	346	9-13	.692	8-26-34	11	10	12	8		
Carolina, W	77	29-60	.483	.433	.533	8-20	.400	11-16	.688	19-22-41	13	16	14	2	5	
at Florida State	<u>72</u>	24-50	.480	.478	.481	11-22	.500	13-17	.765	6-13-19	15	17	10	4	8	
Carolina, W	62 52	23-65 21-53	.354 .396	.484 .333	.235 .462	5-17 1-12	.294 .083	11-18 9-14	.611 .643	15-24-39 10-31-41	12 17	14 5	12 21	5 4	11 7	
Maryland Carolina, W	79	30-70	.429	.421	.438	6-17	.353	13-22	.591	13-32-45	8	19	14	10	9	
Georgia Tech	63	27-75	.360	.333	.389	4-15	.267	5-6	.833	17-33-50	23	8	19	3	8	
Carolina, L	83	33-71	.465	.303	.605	8-22	.364	9-10	.900	9-23-32	16	21	14	4	6	
at NC State	91	32-65	.492	.457	.533	7-13	.538	20-23	.870	12-30-42	9	22	16	3	9	
Carolina, W	82	30-62	.484	.529	.429	7-13	.538	15-20	.750	13-24-37	18	20	9	1	2	
at Boston College	70	25-56	.446	.480	.419	7-20	.350	13-17	.765	7-19-26	21	12	10	5	4	
Carolina, W (OT)	72	24-64	.375	.310	.345	5-24	.208	19-27	.704	19-28-47	14	16	12	3	6	
Virginia Tech	60	24-62	.387	.467	.320	4-13	.308	8-10	.800	10-24-34	20	10	14	5	8	
Carolina, W	87	32-62	.516	.621	.424	9-15	.600	14-25	.560	9-29-38	18	20	14	0	7	
Wake Forest	62	24-55	.436	.391	.469	2-18	.111	12-17	.706	6-27-33	19	14	21	2	6	
Carolina, L	61	25-65	.385	.367	.400	6-20	.300	5-6	.833	11-18-29	15	10	11	3	3	
at Miami	87	31-57	.544	.567	.519	15-26	.577	10-12	.833	9-29-38		17	13	6	3	
Carolina, L	68	25-66	.379	.419	.343	5-18	.278	13-23	.565	20-18-38	18	8	13	3	8	
at Duke	73 93	25-56 29-59	.446 .492	.387 .433	.520 .552	6-16 13-28	.375 .464	17-20 22-30	.850 .733	12-27-39 11-22-33	22 11	10 18	17 7	2	6	
Carolina, W Virginia	95 81	29-59 31-53	.492 .585	.433 625	.552 .552	13-26	.464	7-11	.733 .636	3-21-24	21	12	14	2	7	
Carolina, W	70	25-66	.379	.378	.379	6-20	.300	14-17	.824	11-27-38	12	19	9	2	14	
at Georgia Tech	58	23-58	.397	.438	.346	8-21	.381	4-11	.364	12-31-43	13	11	19	7	5	
Carolina, W	76	28-64	.438	.429	.448	9-21	.429	11-16	.688	10-24-34	12	19	10	5	9	
NC State	65	27-61	.443	.400	.484	5-16	.312	6-13	.462	14-29-43	17	16	17	6	4	
Carolina, W	68	26-55	.473	.469	.478	8-22	.364	8-15	.533	8-22-30	12	19	9	3	7	
at Clemson	59	23-58	.397	.345	.448	4-17	.235	9-11	.818	14-25-39	14	12	15	0	6	
Carolina, W	79	31-56	.554	.581	.520	9-15	.600	6-10	.600	7-24-31	13	20	11	3	6	
Florida State	58	23-62	.371	.344	.400	4-18	.222		1.000	12-19-31	12	10	15	7	7	
Carolina, W	79	25-55	.455	.448	.462	10-24	.417	19-24	.792	10-23-33	14	13	12	4	11	
at Maryland	68	27-63	.429	.375	484_	3-23	.130	11-15	733_	13-21-34	18	9	14	4		
Carolina, L	53	21-62	.339	.273	.414	1-14	.071	10-13	.769	18-13-31	13	10	11	2	6	
Duke W	66	27-49	.551	.692	.391	5-15	.333	10-12		9-23-32	14_	12	15		5	
Carolina, W	83	31-63	.492	.375	.613	10-22	.455	11-12	.917	12-21-33	15	20	7	3	8 4	
vs. Florida State (ACC) Carolina, W	62 79	23-51 27-61	. 451	.370 .429	.542 .462	3-12 7-21	. 250 .333	13-18 18-26	.722 .692	9-21-30 9-27-36	17 19	8 12	18 7	6 3	6	
vs. Maryland	79 76	27-61	.443 .410	.429	.462 .469	7-21 8-21	.333	18-26	.692 .692	9-27-36 13-27-40	20	14	10	0	4	
Carolina, L	77	27-60	.450	.438	.469	13-29	.448	10-11	.909	10-18-28	18	17	9	0	6	
vs. Miami	87	30-59	.508	.545	.462	12-22	.545	15-20	.750	12-24-36	10	13	8	3	6	
Carolina, W	78	24-49	.490	.500	.480	11-21	.524	19-27	.704	6-22-28	14	18	17	2	10	
vs. Villanova (NCAA)	70 71	27-61	.443	.500	.405	4-21	.190	13-19	.684	15-22-37	22	6	16	2	9	
Carolina, L	58	22-73	.301	.262	.355	6-21	.286	8-10	.800	16-20-36	19	10	11	1	15	
vs. Kansas	70	24-55	.436	.250	.630	5-14	.357	17-21		15-35-50	12	11	22	5	7	



2011-12 GAME-BY-GAME STATS

	PTS	FG	FG%	1st	2nd	3FG	3FG%	FT	FT%	O-D-REB	PF	Α	то	В	ST	
Carolina, W	67	24-51	.471	.500	.440	4-12	.333	15-23	.652	8-26-34	14	14	14	11	6	
vs. Michigan State	55	22-72	.306	.278	.333	2-20	.100	9-13	.692	24-25-49	25	8	15	3	7	
-																
Carolina, W	91	32-54	.593	.576	.619	2-7	.286	25-35	.714	8-33-41	18	16	17	3	5	
at UNC Asheville	75	25-63	.397	.382	.414	8-28	.286	17-24	.708	8-19-27	26	8	10	0	10	
Carolina, W	101	40-87	.460	.421	.490	5-19	.263	16-31	.516	30-32-62	13	27	15	5	10	
Mississippi Valley State	75	29-76	.382	.308	.459	8-27	.296	9-11	.818	15-24-39	26	13	21	5	11	
Carolina, W	102	41-66	.621	.639	.600	11-18	.611	9-16	.562	11-32-43	10	32	11	6	9	
Tennessee State	69	28-71	.394	.447	.333	11-31	.355	2-5	.400	12-17-29	16	19	12	3	6	
Carolina, W	87	31-67	.463	.457	.469	8-16	.500	17-30	.567	15-20-35	15	22	10	3	11	
vs. South Carolina	62	23-55	.418	.480	.367	9-23	.391	7-12	.583	14-29-43	25	12	25	7	5	
Carolina, L	80	28-66	.424	.567	.306	4-9	.444	20-33	.606	11-28-39	22	14	10	2	6	
vs. UNLV	90	31-71	.437	.394	.474	13-32	.406	15-18	.833	14-34-48	26	22	13	3	3	
Carolina, W	60	19-45	.422	.478	.364	3-9	.333	19-24	.792	10-32-42	12	9	14	6	2	
Wisconsin	57	23-64	.359	.323	.394	8-28	.286	3-6	.500	10-19-29	21	6	4	4	9	
Carolina, L	72	25-60	.417	.484	.345	11-18	.611	11-14	.786	15-21-36	16	17	13	6	2	
at Kentucky	73	28-63	.444	.368	.560	4-17	.235	13-18	.722	16-22-38	12	9	9	7	7	
Carolina, W	97	32-66	.485	.600	.389	7-19	.368	26-43	.605	21-41-62	15	19	13	7	9	
Evansville	48	17-66	.258	.233	.278	6-27	.222	8-11	.727	10-20-30	32	10	17	0	3	
Carolina, W	84	35-68	.515	.485	.543	6-16	.375	8-10	.800	8-26-34	13	28	13	6	9	
Long Beach State	78	33-70	.471	.514	.429	7-21	.333	5-8	.625	12-24-36	14	16	15	1	7	
Carolina, W	97	36-66	.545	.526	.571	2-9			.697		15	17	<u></u>	4	5	
							.222	23-33		14-25-39						
Appalachian State	82	29-68	.426	.412	.441	9-20	.450	15-17	.882	13-19-32	26	13	10	4	4	
Carolina, W	99	37-85	.435	.404	.474	4-19	.211	21-41	.512	31-41-72	13	19	13	13	13	
Nicholls	49	22-70	.314	.333	.300	2-22	.091	3-6	.500	9-26-35	26	11	23	2	7	
Carolina, W	82	28-63	.444	.424	.467	3-7	.429	23-31	.742	22-27-49	15	15	13	6	9	
Texas	63	24-69	.348	.250	.455	9-25	.360	6-9	.667	17-17-34	19	10	13	6	9	
Carolina, W	100	39-83	.470	.462	.484	5-14	.357	17-25	.680	24-40-64	8	21	12	6	12	
Elon	62	26-78	.333	.205	.462	7-28	.250	3-5	.600	10-25-35	21	12	14	7	4	
Carolina, W	102	37-68	.544	.618	.471	8-21	.381	20-33	.606	15-40-55	9	26	13	5	4	
,															4	
Monmouth	65	25-67	373_	344	400_	11-27	407	4-8	500_	4-22-26	28	18	12	0_		
Carolina, W	83	31-66	.470	.484	.457	5-14	.357	16-21	.762	12-30-42	13	18	11	6	9	
Boston College	60	24-57	.421	.440	.406	9-27	.333	3-9	.333	7-24-31	16	12	20	2	4_	
Carolina, W	73	31-69	.449	.417	.485	2-16	.125	9-14	.643	16-29-45	11	15	12	2	10	
Miami	56	23-55	.418	.345	.500	3-16	.188	7-10	.700	5-24-29	17	10	17	1	8	
Carolina, L	57	22-59	.373	.414	.333	4-21	.190	9-20	.450	14-21-35	21	8	22	9	6	
at Florida State	90	30-62	.484	.500	.471	12-27	.444	18-24	.750	15-28-43	23	16	17	1	12	
Carolina, W	82	30-66	.455	.405	.517	4-14	.286	18-21	.857	19-32-51	11	12	14	9	4	
at Virginia Tech	68	25-68	.368	.400	.333	13-31	.419	5-6	.833	11-17-28	17	14	8	3	6	
															9	
Carolina, W	74	31-64	.484	.472	.500	5-16	.312	7-13	.538	15-33-48	15	18	15			
NC State	55	21-57	.368	.250	.520	9-20	.450	4-9	.444	6-20-26	14	16	17	0_	10	
Carolina, W	93	33-61	.541	.600	.484	10-16	.625	17-25	.680	10-25-35	11	22	10	8	10	
Georgia Tech	81	31-68	.456	.378	.548	9-20	.450	10-11	.909	12-19-31	17	9	15	5	8	
Carolina, W	68	22-71	.310	.343	.278	4-19	.211	20-26	.769	22-33-55	21	10	6	12	7	
at Wake Forest	53	16-54	.296	.281	.318	2-18	.111	19-26	.731	10-30-40	20	8	11	6	2	
Carolina, W	83	31-70	.443	.424	.459	4-9	.444	17-26	.654	19-27-46	18	20	14	3	5	
at Maryland	74	25-61	.410	.433	.387	4-17	.235	20-27	.741	13-26-39	23	7	13	7	5	
Carolina, L	84	31-63	.492	.417	.593	1-6	.167	21-30	.700	15-27-42	22	14	9	3	3	
Duke	85	27-62	.435	.448	.424	14-36	.389	17-26	.654	12-23-35	25	8	10	2	5	
Carolina, W	70	24-68	.353	.323	.378	1-10	.100	21-27	.778	23-29-52	11	14	8	6		
Virginia	52	20-55	364_	.414	308_	3-16	188_	9-13	.692	8-24-32	19	9	12	4_	3	
Carolina, W	73	26-68	.382	.375	.389	5-18	.278	16-23	.696	24-22-46	12	17	8	6	8	
at Miami	64	25-64	.391	.424	.355	8-23	.348	6-8	.750	18-22-40	21	10	14	2	4	
Carolina, W	74	31-63	.492	.412	.586	6-14	.429	6-8	.750	11-28-39	15	19	12	7	7	
Clemson	52	18-48	.375	.321	.450	6-17	.353	10-16	.625	5-21-26	12	10	15	3	7	
Carolina, W	86	29-57	.509	.486	.545	10-19	.526	18-24	.750	11-29-40	14	19	9	8	3	
at NC State	74	29-70	.414	.471	.361	3-13	.231	13-23	.565	18-22-40	20	11	4	3	6	
Carolina, W	54	17-51	.333	.320	.346	2-14	.143	18-23	.783	12-36-48	11	8	11	4	2	
at Virginia	51	21-60	.350	.387	.310	6-23	.261	3-6		5-24-29	17		4	7	3	
Carolina, W	88	28-71	.394	.382	.405	5-19	.405	27-33	.818	17-25-42	20	18	7	6	<u>s</u>	
·																
Maryland	64	23-63	365_	.323	.406	5-20	.250	13-21	.619	14-27-41	25	8	17	5	1	
Carolina, W	88	36-66	.545	.526	.571	4-13	.308	12-15	.800	14-31-45	21	13	12	1	2	
at Duke	70	26-63	.413	.265	.586	6-21	.286	12-21	.571	10-18-28	19	12	6	2	7	
Carolina, W	85	31-61	.508	.429	.615	7-15	.467	16-26	.615	11-30-41	14	21	10	4	8	
vs. Maryland (ACC)	69	24-62	.387	.308	.444	8-24	.333	13-21	.619	11-23-34	18	10	13	6	5	
Carolina, W	69	24-54	.444	.429	.462	5-20	.250	16-22	.727	6-28-34	19	19	15	0	5	
vs. NC State	67	26-58	.448	.469	.423	3-11	.273	12-18	.667	8-25-33	23	10	16	1	7	
Carolina, L	82	28-71	.394	.441	.351	5-20	.250	21-24	.875	19-20-39	14	12	7	1	7	
vs. Florida State	85	33-56	.589	.625	.542	11-22	.500		.727	6-24-30	19	21	15	6	4	
Carolina, W	77	27-65	.415	.414	.417	5-18	.278	18-24	.750	15-22-37	10	14	11	6	14	
vs. Vermont (NCAA)	58	25-63	397_	379_	412_	3-18	167	5-8	625_	16-26-42	19	8	20	_2_	6_	
Carolina, W	87	33-65	.508	.545	.469	8-16	.500	13-19	.684	11-33-44	8	16	9	9	4	
vs. Creighton	73	28-68	.412	.375	.464	8-20	.400	9-12	.750	9-26-35	18	11	9	3	7	
Carolina, W	73	26-65	.400	.400	.387	7-22	.318	14-24	.583	22-41-63	13	18	24	8	4	
vs. Ohio	65	23-71	.324	.229	.500	12-32	.375	7-8	.875	7-23-30	22	17	13	3	13	
Carolina, L	67	28-64	.438	.636	.226	2-17	.118	9-12	.750	8-27-35	17	18	10	6	5	
vs. Kansas	80	29-63	.460	.563	.355	4-14	.286	18-24	.750	11-30-41	16	14	8	3	9	
Italious	50	_5-05		.505	.000		00	10-2-7	., 50	11 30 41			0	9	,	



2010-11 GAME-BY-GAME STATS

	PTS	FG	FG%	1st	2nd	3FG	3FG%	FT	FT%	O-D-REB	PF	Α	то	В	ST	
Carolina, W	80	30-63	.476	.517	.441	4-13	.308	16-29	.552	15-33-48	20	12	14	10	6	
Lipscomb Carolina W	66 107	22-63 40-71	.349 . 563	.351 . 541	.346 . 588	9-29 12-17	.310 . 706	13-21 15-26	.619 . 577	14-25-39 21-29-50	25 16	15 29	17	2 3	9 6	
Carolina, W vs. Hofstra	63	26-63	.563	.541	.333	5-13	.706	6-14	.429	11-18-29	20	29 11	16	3 4	6	
Carolina, L	67	24-65	.369	.290	.441	4-18	.222	15-25	.600	15-24-39	24	13	16	5	5	
vs. Minnesota Carolina, L	72 65	23-55 22-54	.418 . 407	346 . 429	.483 . 385	7-25 3-11	.280 . 273	19-31 18-27	.613 . 667	13-33-46 15-20-35	21 25	13 8	19 22	13	<u>8</u> 8	
vs. Vanderbilt	72	22-47	.468	.636	.320	7-18	.389	21-27	.778	10-24-34	20	14	21	4	5_	
Carolina, W	80	27-58	.466	.536	.400	3-9	.333	23-31	.742	17-34-51	15	14	19	8	5	
UNC Asheville Carolina, W	69 74	27-73 28-60	370 .393	.400 .393	.342 . 531	6-21 2-8	286 . 250	9-13 16-27	692 . 593	13-19-32 15-28-43	24 14	9 15	10 14	3 4	13 5	
College of Charleston	69	27-71	.380	.367	.390	9-30	.300	6-12	.500	19-23-42	20	10	14	3	4	
Carolina, L	67	27-58	.466	.412	.542	5-15	.333	8-17 7-9	.471	10-24-34	15	15 19	18	1 2	6 10	
at Illinois Carolina, W	79 75	32-63 24-58	508 . 414	.469 . 455	548_ .360	8-12 1-11	667 . 091	26-37	778_ . 703	9-26-35 9-34-43	17	13	14 12	9	4	
Kentucky	73	24-62	.387	.469	.300	9-21	.429	16-21	.762	8-29-37	26	12	_11_	3	8	
Carolina, W at Evansville	76 49	23-54 19-60	.426 317	.500 333	.333 300	4-18 3-20	.222 .150	26-36 8-9	.722 _889	11-31-42 11-24-35	14 24	13 11	12 23	9	8 6	
Carolina,W	96	36-64	.562	529	.600	11-23	.478	13-22	.591	7-28-35	13	22	 11	0	6	
Long Beach State	91	37-73	.507	.441	.564	10-31	.323	7-13	.538	12-25-37	21	21	12	0	5	
Carolina, L vs. Texas	76 78	29-66 30-68	.439 .441	.375 .353	.500 .529	3-11 5-14	.273 .357	15-20 13-19	.750 .684	13-24-37 16-24-40	19 22	13 13	12 11	2	3	
Carolina. W	85	32-73	.438	.444	.432	7-23	.304	14-21	.667	19-28-47	15	20	12	6	14	
William and Mary	60	23-62	.371	.267	.469	6-26	.231	8-12	.667	13-26-39	18	14	21	3	6	
Carolina, W vs. Rutgers	78 55	29-62 20-59	.468 339	.567 300	.375 .379	11-23 5-22	.478 .227	9-18 10-16	.500 .625	11-35-46 7-24-31	14 21	16 10	16 16	7 4	9 11	
Carolina, W	103	39-66	.591	.625	.559	8-17	.471	17-27	.630	13-31-44	12	22	10	10	9	
Saint Francis (Pa.)	54	22-67	.328	.406	.257	1-15	.067	9-11	.818	13-19-32	22	13	16	_0_	5_	
Carolina, W at Virginia	62 56	20-54 21-51	.370 .412	.464 .536	.269 .261	3-11 6-17	.273 .353	19-27 8-12	.704 .667	11-28-39 4-28-32	13 22	7 8	8 11	3 4	7 5	
Carolina, W	64	26-63	.413	.370	.444	5-21	.238	7-17	.412	18-28-46	17	17	17	6	6	
Virginia Tech	61	21-53	.396	.407	.385	11-23	.478	8-15	.533	8-25-33	21	9	18	3	13	
Carolina, L at Georgia Tech	58 78	16-58 32-65	.276 .492	.333 .452	.200 .529	2-12 7-21	.167 .333	24-32 7-12	.750 .583	14-26-40 10-30-40	18 21	9 15	18 13	3 5	5 13	
Carolina, W	75	27-58	.466	.514	.391	4-16	.250	17-25	.680	10-33-43	12	12	14	8	10	
Clemson	65	25-71	.352	.457	.250	10-29	.345	5-10	.500	17-24-41	19	11	15	_1_	7	
Carolina, W at Miami	74 71	28-58 26-57	.483 456	.581 536	.370 _379	6-16 13-28	.375 464	12-14 6-10	.857 600	14-20-34 13-17-30	14 15	15 14	11 12	6 3	4 5	
Carolina, W	84	33-70	.471	.378	.576	4-16	.250	14-24	.583	20-33-53	18	19	15	8	7	
NC State	64	24-66	.364	.233	.472	3-12	.250	13-19	.684	14-25-39	21	12	16	4_	<u>7</u>	
Carolina, W at Boston College	106 74	39-68 24-68	.574 .353	.588 .394	.559 .314	11-21 13-33	.524 .394	17-20 13-21	.850 .619	10-30-40 19-21-40	16 15	27 18	9 16	4 4	6 5	
Carolina, W	89	34-61	.557	.485	.643	8-20	.400	13-21	.619	10-27-37	19	23	11	2	4	
Florida State	69	28-60	.467	.500	.438	4-21	.400	9-18	.500	11-20-31	22	15 10	14	7 4	5_	
Carolina, L at Duke	73 79	29-68 28-68	.426 .412	.472 333	.375 .500	2-14 8-26	.143	13-22 15-23	.591 .652	15-32-47 15-26-41	23 16	10 11	14 12	4	5 5	
Carolina, W	64	20-53	.377	.357	.400	2-14	.143	22-32	.688	8-28-36	17	7	9	5	10	
at Clemson	62	21-61	.344	.273	.429	9-29	.310	11-17	.647	15-32-47	23	10	16	3	7 6	
Carolina, W Wake Forest	78 64	26-71 23-61	.366 .377	.382 .367	.351 .387	5-27 8-20	.185 .400	21-28 10-10	.750 1.000	20-30-50 8-27-35	12 25	20 8	8 13	7 4	5 5	
Carolina, W	48	21-57	.368	.333	.400	2-11	.182	4-8	.500	15-29-44	14	10	13	4	3	
Boston College Carolina, W	<u>46</u>	14-52	. 269 .424	.280	. 259 .485	7-27	.259 .313	11-14 14-18	.786 .778	9-21-30 19-28-47	12 12	<u>9</u>	<u>9</u> 11	2 7	11	
at NC State	75 63	28-66 28-65	.424	.364 .400	.465 .457	5-16 3-14	.313	4-10	.778	19-26-47	17	9 17	10	4	6 7	
Carolina, W	87	32-80	.400	.347	.484	6-21	.286	17-22	.773	20-29-49	15	23	11	9	8	
Maryland Carolina, W	76 72	30-73 26-55	.411 .473	.342 .516	.486 .417	2-12 6-12	167 .500	14-18 14-18	.778 .778	15-28-43 13-26-39	20 16	12 13	13 15	4 6	<u>9</u> 3	
at Florida State	70	29-60	.473 483	.516	.417	5-12	.300	7-13	.538	9-19-28	16	13	10	6	9	
Carolina, W	81	33-63	.524	.579	.440	4-9	.444	11-21	.524	12-30-42	18	18	10	1	3	
Duke Carolina. W	67 61	22-62 22-50	.355 .440	371 .304	. 333 .556	6-27 10-21	.222 .476	17-22 7-10	.773 .700	12-23-35 11-28-39	21 13	<u>9</u> 17	9 20	2 5	4 1	
vs. Miami (ACC)	59	22-60	.367	.414	.323	9-26	.346	6-9	.667	13-18-31	14	9	13	1	12	
Carolina, W (OT)	92	30-62	.484	.391	.567	8-16	.500	24-34	.706	18-21-39	17	17	15	4	8	
vs. Clemson Carolina, L	87 58	33-66 21-62	. 500 .339	. 556 .300	.500 .375	12-24 2-8	. 500 .250	9-16 14-21	. 563 .667	15-20-35 19-25-44	25 16	16 8	16 16	15	12 4	
vs. Duke	75	29-58	500_	.621	.379	9-20	.450	8-15	.533	9-27-36	20	14	12	4		
Carolina, W	102	34-67	.507	.528	.484	3-17	.176	31-42	.738	12-42-54	19	21	18	10	3	
vs. Long Island (NCAA) Carolina, W	87 86	31-85 31-66	365 .470	390 .444	.341 .500	8-31 6-12	258 .500	17-25 18-23	680 .783	16-23-39 12-25-37	28 9	19 18	14 9	1 5	11 7	
vs. Washington	83	33-72	.458	.450	.469	10-12	.526		1.000	14-26-40	20	17	13	2	6	
Carolina, W	81	31-74	.419	.450	.382	5-16	.313	14-21	.667	22-26-48	16	15	7	8	11	
vs. Marquette Carolina, L	63 69	23-63 27-62	.365 .435	.200 .367	. 515 .500	2-16 3-16	.125 .188	15-20 12-15	.750 .800	18-24-42 11-25-36	17 17	8 13	18 13	8 5	4 9	
vs, Kentucky	76	27-56	.482	.467	.500	12-22	.545	10-16	.625	9-25-34	13	16	14	5	10	



2009-10 GAME-BY-GAME STATS

	PTS	FG	FG%	1st	2nd	3FG	3FG%	FT	FT%	O-D-REB	PF	A	то	В	ST	
Carolina. W	88	34-61	.557	.500	.640	4-13	.308	16-19	.842	12-32-44	19	23	26	8	10	
FIU	72	25-68	.368	.303	.429	8-23	.348	14-17	.824	13-16-29	18	15	20	2	14	
Carolina, W	89	35-59	.593	.688	.481	5-13	.385	14-19	.737	13-33-46	11	29	19	9	10	
NC Central	42	14-55	.255	.348	.188	4-9	.444	10-18	.556	12-12-24	18	9	21	3	10	
Carolina, W	88	32-57	.561	.536	.586	6-15	.400	18-29	.621	12-30-42	16	24	14	4	5	
Valparaiso	77	29-67	.433	.343	.531	12-27	.444	7-10	.700	8-15-23	23	14	9	2	10	
Carolina, W	77	26-53	.491	.483	.500	7-15	.467	18-25	.720	10-23-33	21	17	19	6	8	
vs. Ohio State	73	26-61	.426	.290	.567	6-21	.286	15-22	.682	15-22-37	22	10	16	3	8	
Carolina, L	71	24-63	.381	.387	.375	4-16	.250	19-26	.731	19-23-42	11	14	19	4	7	
vs. Syracuse	87	37-68	.544	.455	.629	9-21	.429	4-10	.400	12-25-37	18	20	16	2	14	
Carolina, W	93 72	37-66	.561	.548	.583	1-4	.250	18-33	.545 .714	17-33-50	8	21 19	16 22	3	11	
Gardner-Webb Carolina, W	80	26-69 32-68	377 .471	429 .526	. 324 .400	15-36 4-10	.417 .400	5-7 12-24	.500	11-21-32 18-27-45	23 10	20	8	2 7	8 6	
Nevada	73	31-75	.413	.432	.395	5-21	.238		1.000	16-26-42	17	8	7	4	4	
Carolina, W	89	33-57	.579	.636	.500	5-10	.500	18-30	.600	10-29-39	15	21	17	8	5	
Michigan State	82	34-79	.430	.389	.465	2-20	.100	12-16	.750	19-20-39	24	16	11	2	15	
Carolina, L	66	26-67	.388	.367	.405	7-20	.350	7-13	.538	16-21-37	18	11	16	4	9	
at Kentucky	68	24-54	.444	.571	.308	6-16	.375	14-22	.636	11-28-39	17	13	21	8	8	
Carolina, W	103	40-74	.541	.524	.562	7-23	.304	16-22	.727	17-31-48	8	25	9	10	11	
Presbyterian	64	25-61	.410	.273	.571	9-23	.391	5-7	.714	6-20-26	14	9	17	4	5	
Carolina, L	90	36-75	.480	.390	.588	7-13	.538	11-19	.579	12-29-41	25	17	16	9	6	
vs. Texas	103	36-87	.414	.431	.389	7-22	.318	24-34	.706	29-31-60	21	13	13	6	11	
Carolina, W	98	34-71	.479	.385	.594	7-11	.636	23-29	.793	19-34-53	9	22	17	8	6	
Marshall	61	28-78	.359	.447	.275	4-18	.222	1-4	.250	15-19-34	21	11	18	8	9	
Carolina, W	81	27-59	.458	.536	.387	3-7	.429	24-35	.686	17-28-45	12	13	16	5	7	
Rutgers W	67	30-70	.429	.457	.400	3-23	.130	4-9	.444	13-21-34	24	14	13	4	6 10	
Carolina, W	87 70	33-66 26-64	.500 .406	.417 .333	.600 .484	4-11 9-30	.364 .300	17-27 9-13	.630	14-27-41 13-25-38	14 22	18 19	18 24	7 5	10 8	
Albany Carolina, L (OT)	79 79	27-71	.380	.368	.379	1-6	.167	24-34	.706	21-35-56	14	13	13	10	6	
at Coll. of Charleston	82	33-76	.434	.444	.412	13-32	.406	3-6	.500	10-26-36	22	18	10	10	9	
Carolina, W	78	28-52	.538	.448	.652	5-16	.312	17-22	.773	10-28-38	19	14	18	10	7	
Virginia Tech	64	24-67	.358	.378	.333	4-18	.222	12-18	.667	17-18-35	19	11	12	3	10	
Carolina, L	64	27-61	.443	.464	.424	3-12	.250	7-10	.700	14-24-38	16	12	26	4	10	
at Clemson	83	29-61	.475	.576	.357	7-26	.269	18-20	.900	7-23-30	14	14	14	3	14	
Carolina, L	71	22-58	.379	.417	.353	7-17	.412	20-24	.833	17-24-41	17	14	17	7	4	
Georgia Tech	73	28-65	.431	.429	.435	6-13	.462	11-15	.733	15-21-36	20	11	13	4	11	
Carolina, L	69	26-71	.366	.389	.343	6-26	.231	11-15	.733	19-19-38	18	17	9	4	6	
Wake Forest	82	30-60	.500	.469	.536	9-16	.562	13-18	.722	14-28-42	17	12	12		6	
Carolina, W	77	29-57	.509	.452	.577	6-13	.462	13-22	.591	11-28-39	14	11	10	3	6	
at NC State	63	23-59 20-56	.390 .357	. 500 .345	.290 .370	7-22	.318 .409	10-11	.909 .500	8-22-30 16-19-35	20	13	10	4	4 8	
Carolina, L Virginia	60 75	27-52	.517 .519	.533	.500	9-22 7-17	.409	11-22 14-18	.778	8-22-30	16 16	11	16	5 5	9	
Carolina, L	75 70	23-53	.434	.414	.458	4-15	.267	20-30	.667	13-27-40	19	12	19	3	3	
at Virginia Tech	74	26-67	.388	.353	.424	4-19	.211	18-22	.818	14-22-36	24	16	10	4	8	
Carolina, L	71	26-69	.377	.412	.343	5-16	.313	14-21	.667	16-24-40	13	14	14	4	8	
at Maryland	92	35-68	.515	.444	.594	12-23	.522	10-12	.833	10-29-39	14	26	13	6	9	
Carolina, L	54	20-58	.345	.323	.370	5-19	.263	9-16	.562	14-28-42	16	8	12	12	2	
Duke	64	22-69	.319	.225	.448	9-18	.500	11-18	.611	23-28-51	16	12	8	5	8	
Carolina, W	74	25-60	.417	.464	.375	5-15	.333	19-29	.655	17-27-44	17	12	10	6	10	
NC State	61	23-56	.411	.400	.423	5-18	.278	10-17	.588	10-22-32	24	16	12	5	5	
Carolina, L	51	19-59	.322	.226	.429	3-15	.200	10-24	.417	14-25-39	19	10	19	4	8	
at Georgia Tech	68	25-56	446_	484	400_	6-15	400_	12-24	.500	12-32-44		14		4	9	
Carolina, L	67	25-64	.391	.378	.407	1-8	.125	16-24	.667	21-18-39	14	7	11	5	2 4	
at Boston College Carolina, L	71 67	27-67 21-50	.403	.424	.382	6-17 6-17	.353	11-13 19-28	.846	20-23-43 9-22-31	19	17 13	7 14	3		
Florida State	67 77	27-57	.420 .474	.520 .531	.320 .400	11-24	.353 .458	19-28	.679 .667	11-25-36	14 20	20	15	1 6	10 11	
Carolina, W	77	26-65	.400	.364	.438	6-16	.375	19-33	.576	19-33-52	17	16	12	9	3	
at Wake Forest	68	22-74	.297	.273	.317	9-25	.360	15-24	.625	21-29-50	28	12	11	4	7	
Carolina, W	69	23-57	.404	.455	.333	6-18	.333	17-23	.739	15-36-51	11	16	17	6	5	
Miami	62	23-66	.348	.312	.382	8-34	.235	8-12	.667	8-19-27	20	12	8	7	13	
Carolina, L	50	16-48	.333	.370	.286	1-5	.200	17-26	.654	11-17-28	16	9	15	3	4	
at Duke	82	26-57	.456	.516	.385	8-21	.381	22-23	.957	14-23-37	22	16	9	5	66	
Carolina, L	58	23-69	.333	.361	.303	2-16	.125	10-14	.714	21-25-46	15	16	10	2	5	
vs. Georgia Tech (ACC)	62	24-56	.429	.346	.500	5-19	.263	9-16		11-26-37	14	11	14	8	6	
Carolina, W	80	28-57	.491	.531	.440	6-17	.353	18-26	.692	10-25-35	11	18	11	4	11	
William & Mary (NIT)	72	26-62	.419	.429	.412	16-43	.372		1.000	9-24-33	18	22	17	_1_	6	
Carolina, W	76	32-66	.485	.486	.484	5-14	.357	7-10	.700	13-28-41	19	17	11	5	5	
at Miss. State	74	24-58	.414	.313	.538 500	2 14	.379	15-21	. 714	9-23-32	12	12	1.5	<u>5</u>	7	
Carolina, W at UAB	60 55	22-53 15-52	.415 .288	.345 .269	.500 .308	3-14 6-19	.214	13-20 19-26	.650 .731	13-27-40 14-24-38	18 15	13 8	15	7	3 7	
Carolina, W (OT)	<u>55</u> 68	29-83	288 .349	.311	.308 .3 95	2-17	316 . 118	8-16	/31 . 500	27-33-60	15 17	13	12 17	2 6	/ 8	
vs. Rhode Island	67	29-63 25-68	.368	.311	.424	5-20	.116	12-18	.667	15-30-45	18	13	18	9	11	
Carolina, L	68	26-61	.426	.382	.481	8-20	.400	8-15	.533	11-23-34	18	15	15	1	5	
vs. Dayton	79	29-60	.483	.581	.379	11-31	.355	10-16	.625	11-30-41	19	22	11	3	8	
	-									· -	-	_	_		_	



2008-09 GAME-BY-GAME STATS

	PTS	FG	FG%	1st	2nd	3FG	3FG%	FT	FT%	O-D-REB	PF	Α	TO	В	ST	
Carolina, W	86	28-60	.467	.576	.333	7-22	.318	23-33	.697	14-28-42	18	22	13	6	9	
Penn	71	24-60	.400	.419	.379	11-33	.333	12-17	.706	9-23-32	30	14	16	3	10	
Carolina, W	77	29-70	.414	.444	.382	7-13	.538	12-18	.667	16-19-35	18	16	10	4	16	
Kentucky	58	20-45	.444	.375	.524	3-12	.250	15-19	.789	8-29-37	20	14	28	10	6	
Carolina, W	84	28-59	.475	.448	.500	6-19	.316	22-31	.710	14-26-40	16	15	15	3	11	
at UCSB	67_	25-55	.455	.519	.393	7-19	.368	10-13	.769	6-22-28	23	18	21	3_	10	
Carolina, W	115	48-79	.608	.525	.692	10-22	.455	9-17	.529	12-24-36	17	26	7	7	14	
at Chaminade	<u>70</u>	25-60	.417	.286	.531	8-23	.348	12-16	.750	11-21-32	15	13	24	1	2	
Carolina, W	98	33-65	.508	.516	.500	10-23	.435	22-33	.667	16-42-58	20	21	18	8	6	
vs. Oregon	69	22-73	.301	.211	.400	9-29	.310	16-21	.762	11-22-33	25	14	14_	4	14	
Carolina, W	102 87	39-70 32-78	.557 .410	.529 .359	.583 .462	5-13 15-36	.385 .417	19-21 8-11	.905 .727	14-30-44 17-19-36	14 18	19 20	8 8	4 3	3	
vs. Notre Dame Carolina, W	116	<u>32-78</u> 44-77	.571	.553	.590	14-27	.519	14-21	.667	15-37-52	12	30	 11	<u> </u>	<u>s</u> 17	
UNC Asheville	48	18-68	.265	.242	.286	3-18	.167	9-17	.529	18-21-39	16	8	25	7	7	
Carolina, W	98	34-71	.479	.513	.438	6-19	.316	24-29	.828	11-35-46	18	20	9	7	15	
vs. Michigan State	63	23-66	.348	.516	.200	4-17	.235	13-21	.619	12-28-40	20	15	22	7	4	
Carolina, W	100	37-69	.536	.594	.486	4-11	.364	22-30	.733	11-25-36	14	20	16	8	8	
Oral Roberts	84	33-74	.446	.424	.463	10-25	.400	8-13	.615	18-25-43	25	16	25	1	10	
Carolina W	91	33-66	.500	.485	.515	6-16	.375	19-26	.731	12-32-44	16	17	16	11	7	
Evansville	73	32-69	.464	.414	.514	2-10	.200	7-15	.467	8-25-33	21	19	14	3	5	
Carolina, W	85	26-56	.464	.500	.438	8-27	.296	25-31	.806	16-18-34	23	20	17	2	14	
vs. Valparaiso	63	21-46	.457	.500	.409	4-12	.333	17-27	.630	12-15-27	25	11	25	1	9	
Carolina, W	97	35-68	.515	.525	.500	4-14	.286	23-28	.821	18-22-40	12	23	12	4	10	
Rutgers	75	28-59	.475	.517	.433	7-19	.368	12-13	.923	10-16-26	21	15	19	2	8	
Carolina, W	84	30-59	.508	.517	.500	5-15	.333	19-27	.704	13-25-38	17	19	13	5	8	_
at Nevada	61	22-63	.349	.429	.286	1-10	.100	16-24	.667	20-19-39	19	9	15	4	8	
Carolina, L	78	28-73	.384	.500	.293	7-22	.318	15-27	.556	28-22-50	15	15	15	5	5	
Boston College	85	32-70	.457	.442	.481	9-24	.375	12-16	.750	16-24-40	18	12	11	8	11	
Carolina W	108	41-70	.586	.595	.576	7-15	.467	19-22	.864	10-37-47	13	25	14	5	9	
College of Charleston	70	23-69	.333	.469	.216	10-33	.303	14-16	.875	7-19-26	16	10	12	4	9	
Carolina L	89	26-74	.351	.429	.282	6-23	.261	31-38	.816	21-30-51	28	9	18	8	6	
at Wake Forest	92	29-61	.475	.424	.536	6-14	.429	28-39	.718	8-29-37	27	13	16		8	
Carolina, W	83	27-64	.422	.500	.353	5-14	.357	24-28	.857	14-33-47	9	21	9	10	3	
at Virginia	61	25-82	.305	.389	.239	4-27	.148	7-9	.778	24-26-50	17	9	10	6	4	
Carolina, W	82	28-63	.444	.423	.459	11-23	.478	15-18	.833	11-29-40	14	18	14	7	5	
Miami	65	<u>27-68</u>	.397	351_	.452	6-21	.286	5-11	.455	16-25-41	16	10	14	4	9	
Carolina, W	94	35-66	.530	.533	528	5-16	.312	19-27	.704	13-28-41	15	25	13	6	8	
Clemson W	70 80	24-68	.353	.424	.286	9-22	.409	13-19	.684	17-22-39	21 19	14 11	17	<u>5</u>	6 7	
Carolina, W	77	24-63 28-60	.381 .467	.375 .467	.391 .467	7-19 6-16	.368 .375	25-32 15-21	.781 .714	21-21-42 13-21-34	25	11	19	4	12	
at Florida State Carolina, W	93	35-62	.565	.563	.567	5-15	.333	18-20	.900	11-28-39	<u>25</u> 17	14	11	4	4	
at NC State	76	28-67	.418	.324	.533	11-26	.423	9-13	.692	13-17-30	21	13	9	3	6	
Carolina, W	108	36-70	.514	.500	.536	16-25	.640	20-27	.741	16-23-39	18	24	16	4	10	
Maryland	91	36-75	.480	.556	.410	3-10	.300	16-21	.762	18-21-39	20	22	16	4	8	
Carolina, W	76	28-67	.418	.333	.500	9-25	.360	11-17	.647	16-30-46	9	22	12	6	5	
Virginia	61	23-63	.365	.314	.429	10-20	.500	5-7	.714	8-26-34	16	17	12	3	9	
Carolina W	101	34-62	.548	.500	.594	6-15	.400	27-31	.871	12-24-36	17	13	15	2	8	
at Duke	87	34-70	.486	.618	.361	8-24	.333	11-18	.611	14-17-31	23	18	15	3	12	
Carolina, W	69	26-67	.388	.364	.412	10-25	.400	7-8	.875	16-28-44	8	18	13	4	4	
at Miami	65	26-68	.382	.306	.469	11-29	.379	2-2	1.000	14-25-39	12	14	12	6	5	
Carolina, W	89	36-65	.554	.485	.625	4-12	.333	13-15	.867	12-22-34	15	18	9	5	12	
NC State	80	33-61	.541	.455	.643	11-20	.550	3-7	.429	10-18-28	16	20	15	5	2	
Carolina, L (OT)	85	29-77	.377	.395	.353	5-19	.263	22-28	.786	25-26-51	21	5	15	1	5	
at Maryland	88	31-68	.456	.324	.615	13-30	.433	13-17	.765	13-27-40	23	18	16	10	6	
Carolina, W	104	37-69	.536	.472	.606	4-14	.286	26-29	.897	14-31-45	10	26	15	1	12	
Georgia Tech	74	31-69	.449	.438	.459	9-25	.360	3-10	.300	11-20-31	24	17	18		8	
Carolina, W	86	27-66	.409	.429	.387	6-19	.316	26-34	.765	14-27-41	15	16	8	9	5	
at Virginia Tech	<u>78</u>	28-69	.406	.424	.389	5-19	.263	17-17		13-29-42	25	12	11	3	5	
Carolina, W	79	28-53	.528	.556	.500	6-12	.500	17-25	.680	12-25-37	19	14	11	4	5	
Duke	71	22-50	.440	.560	.320	8-21	.381	19-27	.704	6-16-22	22	12	11	3	9	
Carolina, W	79	29-65	.446	.552	.361	6-19	.316	15-21	.714	19-25-44 12-21-33	14	16 15	9 7	4	5 4	
vs. Virginia Tech (ACC) Carolina. L	76	30-67	.448	.500	.405	8-19	.421	8-11	727 . 759		20		7		11	
vs. Florida State	70 73	22-59 28-57	.373 .491	.343 .364	.471 .667	4-15 8-20	.267 .400	22-29 9-15	.600	16-19-35 14-24-38	17 19	12 14	14	4 6	3	
Carolina, W	101	38-84	.452	.500	.405	5-14	.357	20-24	.833	20-39-59	13	17	12	8	11	
vs. Radford (NCAA)	58	22-80	.432	.395	.167	5-14	.294	9-14	.643	20-39-39	17	9	18	6	9	
Carolina, W	84	32-59	.542	.516	.571	6-13	.462	14-18	.778	11-21-32	9	13	10	5	11	
vs. LSU	70	29-64	.453	.400	.500	9-22	.402	3-6	.500	16-17-33	16	12	15	4	5	
Carolina, W	98	36-68	.529	.594	.472	11-19	.579	15-27	.556	11-31-42	17	23	9	4	8	
vs. Gonzaga		27-58	.466	.485	.440	7-23	.304	16-23	.696	4-27-31	19	10	12	<u>5</u>	5	
Carolina, W	72	26-51	.510	.433	.619	5-14	.357	15-16	.938	6-21-27	19	13	12	2	9	
vs. Oklahoma	60	24-54	.444	.364	.500	2-19	.105	10-16	.625	12-19-31	20	9	16	ō	6	
Carolina, W	83	25-62	.403	.485	.310	11-22	.500	22-37	.595	14-34-48	20	16	12	6	6	
vs. Villanova	69	26-79	.329	.390	.263	5-27	.185	12-16	.650	22-31-53	26	8	12	3	7	
Carolina, W	89	28-61	.459	.529	.370	5-12	.417	28-40	.700	11-24-35	22	13	7	0	9	
Michigan State	72	22-55	.400	.444	.357	7-23	.304	21-29	.724	13-29-42	28	13	21	5	1	



2007-08 GAME-BY-GAME STATS

	PTS	FG	FG%	1st	2nd	3FG	3FG%	FT	FT%	O-D-REB	PF	Α	T0	В	ST	
Carolina, W	72	24-52	.462	.577	.346	4-13	.308	20-28	.714	6-34-40	20	12	19	3	4	
at Davidson	68	26-67	.388	.382	.394	4-22	.182	12-15	.800	8-25-33	24	14	12	4	7	
Carolina, W	107	32-63	.508	.469	.548	10-24	.417	33-46	.717	18-28-47	22	21	21	3	16	
lona	72	25-54	.464	.333	.567	9-23	.391	13-20	.650	4-18-22	33	14	23	2	10	
Carolina, W	110	36-67	.537	.474	.621	9-22	.409	29-39	.744	17-25-42	20	24	18	7	15	
South Carolina State	64	23-57	.404	.419	.385	7-11	.636	11-22	.500	13-18-31	31	13	32	7	11	
Carolina, W	99	39-55	.709	.680	.733	7-11	.636	14-22	.636	9-15-24	14	12	9	1	7	
vs. ODU	82	31-56	.554	.500	.615	10-23	.435	10-15	.667	15-15-30	18	12	18	3	3	
Carolina, W	73	24-59	.407	.433	.379	2-11	.182	23-30	.767	13-26-39	13	6	10	3	9	
,	63	25-62	.403	.423		7-23		6-9		14-29-43	24	6	21	2	4	
vs. BYU					.389		.304		.667					5	2	
Carolina, W	66	27-71	.380	.324	.441	5-18	.278	7-14	.500	18-40-58	13	13	11			
at Ohio State	<u>55</u>	19-70	.271	.314	.229	10-33	.303	7-9	.778	12-30-42	14	9	10	9	7	
Carolina, W	86	26-61	.426	.324	.556	7-14	.500	27-34	.794	16-26-42	19	13	13	5	12	
at Kentucky	77	26-58	.448	.467	.429	7-17	.412	18-22	.818	10-21-31	25	11	19	5	7	
Carolina, W	106	43-75	.573	.500	.667	2-7	.286	18-26	.692	20-29-49	16	16	19	3	13	
at Penn	71	30-63	.476	.567	.394	3-19	.158	8-15	.533	7-17-24	18	14	22	4_	10	
Carolina, W	93	34-80	.425	.432	.419	6-15	.400	19-21	.905	22-30-52	20	15	12	5	14	
at Rutgers	71	25-65	.385	.357	.405	4-17	.235	17-26	.654	15-25-40	18	8	20	7	3	
Carolina, W	88	28-58	.483	.517	.448	3-12	.250	29-39	.744	15-22-37	14	16	13	2	6	
Nicholls State	78	26-55	.473	.414	.538	14-28	.500	12-14	.857	7-23-30	27	20	15	0	7	
Carolina, W	105	44-77	.571	.541	.600	3-16	.188	14-24	.583	21-36-57	10	25	16	5	12	
UCSB	70	28-78	.359	.419	.319	10-26	.385		1.000	13-17-30	17	10	17	6	11	
Carolina, W	106	38-71	.535	.450	.645	9-18	.500	21-25	.840	14-31-45	13	23	16	3	12	
Nevada	70	29-70	.414	.429	.400	3-20	.150	9-11	.818	10-23-33	20	8	20	7	10	
	90				.486				.750		13	23	11	12	11	
Carolina, W Valparaiso	90 58	33-65 23-65	.508	.533 .364		9-21 9-29	.429	15-20 3-10		12-35-47 11-20-31	13	23 10	15	4	6	
	90		.354		.344	9-29 5-13	.310	3-10 1 7-20	.300	17-23-40	7	10 18	16	4 5		
Carolina, W		34-65	.523	.500	.545		.385		.850							
Kent State	61	27-68	.397	.500	.325	3-18	.167	4-5	.800	17-13-30	18	18	19	6	10	
Carolina, W (OT)	90	30-72	.417	.368	.471	6-16	.375	24-30	.800	16-34-50	20	18	19	1	6	
at Clemson	88	34-79	.430	.375	.487	6-24	.250	14-27	.519	17-28-45	23	15	14	11	11	
Carolina, W	93	33-77	.429	.435	.419	7-19	.368	20-26	.769	19-26-45	15	20	9	1	11	
UNC Asheville	81	33-62	.532	.586	.485	7-19	.368	8-15	.533	8-26-34	17	16	18	6	5	
Carolina, W	93	36-74	.486	.429	.538	6-11	.545	15-18	.833	18-32-50	18	27	12	9	8	
NC State	62	24-65	.369	.176	.581	4-15	.267	10-16	.625	13-21-34	13	18	17	3	8	
Carolina W	83	30-63	.476	.559	.379	2-10	.200	21-26	.808	16-24-40	14	12	15	4	10	
at Georgia Tech	82	33-73	.452	.513	.382	8-21	.381	8-10	.800	17-21-38	18	17	12	5	8	
Carolina, L	80	30-79	.380	.351	.405	7-23	.304	13-15	.867	21-25-46	19	16	10	3	3	
Maryland	82	30-64	.469	.486	.444	6-16	.375	16-20	.800	11-27-38	16	20	10	5	5	
Carolina, W	98	36-75	.480	.415	.559	4-10	.400	22-24	.917	20-20-40	19	13	7	3	8	
at Miami	82	30-61	.492	.500	.484	9-22	.409	13-15	.867	13-19-32	21	17	17	4	4	
Carolina, W	91	35-68	.515	.600	.447	4-16	.250	17-25	.680	13-31-44	17	25	13	3	12	
,	69	25-59	.424	.429	.419	7-24	.292	12-19	.632	6-22-28	21	18	17	4	8	
Boston College												9	21	5	<u> </u>	
Carolina, W (OT)	84	26-61	.426	.440	.417	5-13	.385	27-33	.818	18-36-54	19					
at FSU	73	28-70	.400	.344	447_	6-31	.194	11-15	.733	7-19-26	27	10	10	4	14	
Carolina, L	78	28-69	.406	.485	.333	3-17	.176	19-30	.633	20-29-49	26	17	20	4	3	
Duke	89	30-66	.455	.421	.500	13-29	.448	16-27	.593	11-27-38	24	16	15	6	11	
Carolina, W (2 OT)	103	32-73	.438	.379	.477	8-18	.444	31-36	.861	17-31-48	14	18	20	7	8	
Clemson	93	40-89	.449	.500	.371	12-28	.429	1-7	.143	18-27-45	31	22	22	8	13	
Carolina, W	75	31-59	.525	.533	.517	6-16	.375	7-12	.583	11-32-43	16	12	17	5	2	
at Virginia	74	28-74	.378	.367	.386	9-31	.290	9-11	.818	15-21-36	15	12	7	3	8	
Carolina, W	92	32-64	.500	.472	.536	6-14	.429	22-29	.759	18-36-54	17	20	19	7	8	
Virginia Tech	53	14-54	.259	.259	.259	4-18	.222	21-28	.750	8-16-24	27	11	21	7	11	
Carolina, W	84	34-64	.531	.469	.594	3-6	.500	13-18	.722	14-21-35	17	11	11	2	9	
at NC State	70	25-51	.490	.522	.464	6-19	.316	14-20	.700	9-19-28	15	18	18	4	6	
Carolina, W	89	28-50	.560	.593	.522	7-14	.500	26-34	.765	9-29-38	18	17	20	5	11	
Wake Forest	73	29-60	.483	.485	.481	7-20	.350	8-17	.471	8-16-24	24	14	18	5	8	
Carolina, W	90	30-59	.508	.393	.613	7-16	.438	23-26	.885	12-20-32	20	14	9	4	8	
at Boston College	80 80	27-54	.500	.607	.385	9-19	.436	23-20 17-23	.739	10-19-29	21	15	11	6	4	
	90		.544	.400	.704	6-16	.375	22-29	.759 .759	14-27-41	21	22	14	3	3	
Carolina, W		31-57												2	3 7	
Florida State		27-63	.429	.393	.457	6-24	.250	17-25	.680	12-14-26	25	8	8			
Carolina, W	76	31-76	.408	.447	.368	5-11	.455	9-12	.750	20-33-53	13	12	12	15	6	
at Duke	68	25-76	.329	313_	341_	10-29	345	8-9	.889	19-25-44	15	13	13		3	
Carolina, W	82	30-57	.526	.467	.593	6-13	.462	16-24	.667	9-21-30	19	19	10	2	3	
FSU (ACC)	70	27-55	.491	.423	.552	10-21	.476	6-12	.500	10-20-30	20	14	16	3	8	
Carolina, W	68	24-60	.400	.419	.379	5-14	.357	15-19	.789	12-31-43	19	7	17	6	9	
Virginia Tech (ACC)	66	23-58	.397	.400	.391	5-17	.294	15-20	.750	7-26-33	19	11	12	4	12	
Carolina, W	86	34-69	.493	.436	.567	4-10	.400	14-24	.583	19-30-49	22	16	20	4	9	
Clemson	81	29-69	.420	.400	.441	9-26	.346	14-26	.538	15-19-34	20	14	17	10	14	
Carolina, W	113	43-71	.606	.579	.636	7-16	.438	20-25	.800	18-30-48	16	25	9	4	11	_
Mt St Mary's (NCAA)	79	28-65	.431	486	.367	7-22	.318	11-14	.786	9-13-22	18	16	15	1	7	
Carolina, W	108	44-65	.677	.613	.735	8-16	.500	12-17	.706	11-21-32	18	28	7	5	3	
Arkansas	77	28-59	.475	.357	.581	5-18	.278	16-23	.696	14-13-27	13	11	9	3	5	
Carolina, W	68	25-58	.431	.481	.387	5-15	.333	13-19	.684	14-13-27	16	11	13	5	<u>5</u>	
Washington State	47	25-56 18-57	.431 316	.461	.367	2-16	.333 125	9-15	.600	9-23-32	18	9	10	5 5	6	
0																
Carolina, W	83	31-58	.534	.581	.481	3-11	.273	18-21	.857	15-18-33	17	16	14	0	9	
Louisville	73	29-55	.527	.519	.536	6-19	.316	9-16	.563	13-14-27	19	15	19	5		
Carolina, L	66	24-67	.358	.290	.417	5-24	.208	13-15	.867	13-20-33	14	7	18	3	7	
Kansas	84	34-64	.531	.545	.516	5-15	.333	11-14	.786	11-31-42	21	17	19	9	10	



2006-07 GAME-BY-GAME STATS

	PTS	FG	FG%	1st	2nd	3FG	3FG%	FT	FT%	O-D-REB	PF	Α	TO	В	ST	
Carolina, W	103	40-68	.588	.545	.629	6-14	.429	17-28	.607	12-28-40	14	23	12	3	6	
vs. Sacred Heart	81	31-72	.431	.424	.436	12-29	.414	7-12	.583	13-24-37	24	21	15	2	8	
Carolina, W	73	29-56	.518	.500	.533	4-16	.250	11-19	.579	12-27-39	10	15	17	3	8	
vs. Winthrop	66	26-69	.377	.455	.306	14-38	.368	0-1	.000	16-20-36	22	19	18	1	6	
																,
Carolina, W	103	35-66	.530	.583	.467	6-16	.375	27-33	.818	19-39-58	14	19	21	4	12	
vs. Gardner-Webb	50	19-67	.284	.269	.293	7-33	.212	5-7	.714	8-12-20	26	10	21	2	9	
Carolina, L	74	25-68	.368	.424	.314	6-27	.222	18-30	.600	16-26-42	18	11	12	4	6	
vs. Gonzaga	82	32-62	.516	.471	.571	8-15	.533	10-13	.769	7-36-43	26	17	17	4	1	
Carolina, W	101	35-63	.556	.579	.520	6-11	.545	25-33	.758	18-36-54	23	22	24	4	6	
vs. Tennessee	87	28-73	.384	.314	.447	15-31	.484	16-32	.500	16-14-30	26	18	11	4	10	
Carolina, W	98	34-64	.531	.429	.655	8-18	.444	22-34	.647	16-25-41	13	19	11	7	10	
Ohio State	89	34-65	.523	.545	.500	13-26	.500	8-13	.615	9-18-27	23	18	15	3	5	
Carolina, W	75	25-67	.373	.353	.394	9-21	.429	16-22	.727	15-21-36	20	20	9	4	10	
	63	25-54	.463	.393	.538	3-15	.200	10-22	.588	12-30-42	19	13	22	4	5	
Kentucky														4	6	
Carolina, W	94	35-55	.636	.655	.615	4-13	.308	20-31	.645	16-27-43	13	25	14			
High Point	69	30-69	.435	.371	.500	6-24	.250	3-6	.500	14-11-25	25	16	10	1	8	
Carolina, W	93	36-75	.480	.526	.432	6-15	.400	15-22	.682	19-31-50	19	24	12	5	10	
UNC Asheville	62	19-56	.339	.462	.233	5-18	.278	19-26	.731	10-24-34	20	10	18	6	8	
Carolina, W	105	37-56	.661	.741	.586	7-15	.467	24-30	.800	8-30-38	12	23	15	4	12	
Florida Atlantic	52	20-56	.357	.240	.452	6-22	.273	6-11	.545	9-15-24	19	12	24	4	8	
Carolina, W	69	25-59	.424	.294	.600	7-15	.467	12-18	.667	14-27-41	14	18	8	7	7	
at Saint Louis	48	19-52	.365	.333	.400	1-11	.091	9-11	.818	7-24-31	19	6	12	3	4	
Carolina, W	87	33-60	.550	.448	.645	8-15	.533	13-18	.722	13-26-39	12	27	11	6	8	
Rutgers	48	21-58	.362	.286	.433	1-14	.071	5-10	.500	14-16-30	15	6	18	4	5	
Carolina, W	81	31-58	.534	.500	.567	7-17	.412	12-18	.667	11-33-44	17	23	21	8	10	
,	51		.305	.219	.407			9-14	.643	11-33-44		23 14	21	2	13	
Dayton W		18-59				6-17	.353				21		10	<u></u>	11	
Carolina, W	102	37-68	.544	.469	.611	8-17	.471	20-26	.769	13-23-36	17	23				
Penn	64	25-59	.424	.565	.333	5-20	.250	9-15	.600	12-19-31	22	18	21	4	5	
Carolina, W	84	33-70	.471	.412	.528	4-17	.235	14-16	.875	16-31-47	14	22	10	3	7	
Florida State	58	22-64	.344	.400	.294	4-15	.267	10-15	.667	13-22-35	16	14	11	5	6	
Carolina, W	79	25-66	.379	.378	.379	3-13	.379	26-41	.634	21-26-47	15	16	10	6	12	
Virginia	69	26-59	.441	.441	.440	9-25	.360	8-11	.727	8-26-34	27	16	18	1	4	
Carolina, L	88	32-73	.438	.484	.405	8-26	.308	16-29	.552	24-23-47	25	16	17	4	7	
at Virginia Tech	94	30-57	.526	.515	.542	7-13	.538	27-38	.711	9-24-33	27	14	11	5	14	
Carolina, W	77	31-60	.517	.516	.517	3-8	.375	12-17	.706	11-36-47	21	17	22	6	11	
at Clemson	55	23-68	.338	.352	.324	4-19	.211	5-19	.263	18-20-38	14	9	19	12	20	
Carolina, W	77	26-55	.473	.464	.481	6-12	.500	19-27	.704	13-22-35	11	15	19	_ 	10	
Georgia Tech	61	25-60	.417	.345	.484	5-17	.294	6-10	.600	13-21-34	23	9	21	4	12	
Carolina, W	88	33-58	.569	.567	.571	7-19	.368	15-21	.714	7-37-44	18	17	19	8	10	
at Wake Forest	60	23-71	.324	.389	.257	9-29	.310	5-16	.313	18-20-38	21	11	19	1	10	
Carolina, W	92	39-76	.513	.462	.568	5-22	.227	9-13	.692	11-32-43	24	15	12	1	9	
at Arizona	64	20-59	.339	.357	.323	1-23	.043	23-32	.719	14-29-43	14	10	20	5	5	
Carolina, W	105	36-64	.562	.500	.611	12-24	.500	21-27	.778	14-35-49	16	26	16	7	7	
Miami	64	22-62	.355	.357	.353	8-19	.421	12-17	.706	7-17-24	21	10	12	2	9	
Carolina, L	79	30-62	.484	.538	.444	4-15	.267	15-20	.750	11-14-25	25	15	12	1	11	
at NC State	83	26-43	.605	.500	.765	8-15	.533	23-32	.719	7-24-31	21	19	22	7	9	
Carolina, W	79	31-61	.508	.441	.593	3-12	.250	14-18	.778	10-29-39	17	14	13	6	7	
at Duke	73	27-63	.429	.419	.438	7-18	.389	12-19	.632	11-22-33	18	10	16	9	8	
Carolina, W	104	34-64	.531	.607	.472	8-21	.381	28-34	.824	12-31-43	17	24	13	5	8	
	67	24-65	.369	.324	.419	5-17	.294	14-19	.737	12-21-33	26	12	17		7	
Wake Forest	80	26-65	.400	.433	.419	3-17	.176	25-37	.676	14-31-45	21	11	9	2 3	5	
Carolina, L (OT)																
Virginia Tech	81	27-71	.380	.324	.448	5-13	.385	22-30	.733	15-28-43	23	11	10	4	6	
Carolina, W	77	28-54	.519	.531	.500	5-11	.455	16-20	.800	13-20-33	16	18	16	5	5	
at Boston College	72	28-54	.519	.591	.469	5-18	.278	11-21	.524	11-14-25	17	13	13	5	8	
Carolina, W	83	31-62	.500	.517	.485	5-11	.455	16-22	.727	16-25-41	16	19	13	6	9	
NC State	64	21-40	.420	.429	.409	8-17	.471	14-17	.824	5-18-23	18	11	17	5	5	
Carolina, L	87	36-75	.480	.486	.475	7-20	.350	8-17	.471	14-19-33	25	22	10	4	10	_
at Maryland	89	33-66	.500	.395	.643	3-12	.250	20-26	.769	17-29-46	16	19	17	8	4	
Carolina, L	77	24-49	.490	.560	.417	3-14	.214	26-38	.684	9-20-29	18	17	15	3	7	
at Georgia Tech	84	32-62	.516	.618	.393	10-22	.455	10-15	.667	13-22-35	28	19	16	5	9	
Carolina, W	86	31-62	.500	.548	.452	2-9	.222	22-27	.815	11-27-38	20	18	11	5	8	
Duke	72	27-64	.422	.353	.500	7-23	.304	11-16	.688	13-22-35	24	11	15	2	6	
Carolina, W	73	27-51	.529	.464	.609	6-14	.429	13-25	.520	8-29-37	19	14	19	5	7	
vs. Florida State (ACC)	58	17-55	.309	.320	.300	7-21	.333	17-20	.850	10-21-31	23	9	17	4	12	
										16-25-41		18		3	4	
Carolina, W	71	30-62	.484	.500	.469	4-13	.308	7-9	.778		15		9			
vs. Boston College	56	19-55	.345	.241	.462	7-17	.412	11-16	.688	11-16-27	13	8	7	3	4	
Carolina, W	89	30-52	.577	.607	.542	6-10	.600	23-24	.958	6-18-24	19	12	10	1	9	
vs. NC State	80	29-53	.547	.500	.593	6-14	.429	16-19	.842	8-16-24	18	11	15	1	5	
Carolina, W	86	37-57	.649	.667	.630	6-13	.462	6-11	.545	11-27-38	8	24	22	6	7	
vs. E. Kentucky (NCAA)	65	28-59	.475	.483	.467	6-22	.273	3-6	.500	6-10-16	13	14	16	1	12	
Carolina, W	81	25-52	.481	.469	.500	6-16	.375	25-34	.735	14-26-40	17	12	10	3	6	
vs. Michigan St.	67	22-59	.373	.414	.333	8-20	.400	15-17	.882	11-18-29	27	15	10	0	5	
Carolina, W	74	30-77	.390	.375	.405	2-14	.143	12-17	.706	20-26-46	14	11	9	4	6	
vs. USC	64	26-61	.426	.500	.333	5-18	.278	7-9	.778	10-29-39	19	13	18	7	5	
Carolina, L	84	25-71	.352	.484	.333	5-10	.250	29-34	.853	21-22-43	19	15	9	4	5	
vs. Georgetown	96	38-66	.576	.594	.556		.571	12-18	.667	11-27-38		26	10	11	4	
va. Georgerown	90	30-00	.5/6	.334	.550	8-14	.3/1	12-10	.007	11-27-30	18	20	10	11	4	



2005-06 GAME-BY-GAME STATS

	PTS	FG	FG%	1st	2nd	3FG	3FG%	FT	FT%	O-D-REB	PF	Α	TO	В	ST	
Carolina, W	83	31-56	.554	.556	.552	5-15	.333	16-26	.615	11-17-28	12	22	20	0	14	
vs. Gardner-Webb	80	29-58	.500	.586	.414	10-27	.370	12-15	.800	10-17-27	21	16	23	0	14	
Carolina, W	112	38-70	.543	.514	.571	6-18	.333	30-46	.652	24-36-60	14	22	17	9	12	
vs. Cleveland State	55	23-71	.324	.257	.389	4-13	.308	5-9	.556	14-13-27	34	9	23	1	13	
Carolina, W	83	31-61	.508	.536	.485	5-12	.417	16-30	.533	20-24-44	12	20	17	2	13	
vs. UC Santa Barbara	66	24-58	.414	.400	.429	10-24	.417	8-14	.571	11-16-27	26	13	19	3	11	
Carolina, L	64	23-51	.451	.556	.333	2-13	.154	16-23	.696	11-18-29	16	12	16	5	12	
vs. Illinois	68	25-54	.463	.467	.458	8-21	.381	10-17	.588	13-20-33	20	14	18	2	12	
Carolina, W	83	26-60	.433	.400	.467	10-27	.370	21-28	.750	15-22-37	18	10	11	2	2	
at Kentucky	79	28-55	.509	.478	.531	7-21	.333	16-24	.667	8-22-30	21	12	11	1	5	
Carolina, W	75	30-59	.508	.448	.567	7-19	.368	8-13	.615	10-24-34	12	23	10	2	8	
	63	25-58	.431	.481	.387	9-16	.562	4-6	.667	10-24-34	18	16	13	3	4	
vs. Saint Louis									.714			17	15	3	9	
Carolina, W	76	25-50	.500	.462	.542	6-17	.353	20-28		11-26-37	16					
vs. Santa Clara	58	23-68	.338	.345	.333	6-22	.273	6-10	.600	22-18-40	23	15	15	0	5	
Carolina, L	59	20-54	.370	.545	.250	7-23	.304	12-23	.522	15-23-38	17	13	25	2	7	
at USC	74	28-58	.483	.400	.571	12-21	.571	6-13	.462	11-23-34	22	21	19	7	16	
Carolina, W	89	30-67	.448	.528	.355	3-13	.231	26-33	.788	16-35-51	10	21	18	7	20	
vs. UNC Asheville	47	19-64	.297	.375	.250	2-15	.133	7-11	.636	13-25-38	24	12	29	6	13	
Carolina, W	82	30-63	.476	.438	.516	3-10	.300	19-30	.633	17-37-54	20	23	20	9	13	
vs. Davidson	58	21-65	.323	.267	.371	7-22	.318	9-13	.692	10-21-31	25	12	20	3	9	
Carolina, W	82	25-47	.532	.458	.609	6-13	.462	26-28	.929	6-28-34	19	19	18	3	10	
vs. NC State	69	25-61	.410	.438	.379	8-20	.400	11-14	.786	10-16-26	20	13	15	2	12	
Carolina, W	64	22-46	.478	.400	.625	7-15	.467	13-20	.650	12-27-39	19	14	25	3	4	
at Virginia Tech	61	24-59	.407	.370	.438	3-13	.231	10-19	.526	11-15-26	19	9	12	3	13	
Carolina, L	70	22-55	.400	.333	.452	8-25	.320	18-20	.900	11-23-34	24	17	17	5	1	
vs. Miami	81	24-64	.375	.367	.382	7-19	.368	26-34	.765	21-22-43	17	8	10	3	9	
Carolina, L	68	25-69	.362	.367	.359	8-26	.308	10-14	.714	19-26-45	21	16	14	3	6	
at Virginia	72	22-58	.379	.370	.387	5-19	.263	23-29	.793	10-27-37	17	10	10	12	6	
Carolina, W	81	30-54	.556	.593	.519	13-21	.619	8-13	.615	11-19-30	20	19	23	1	6	
at Florida State	80	28-56	.500	.594	.375	7-19	.368	17-22	.773	10-16-26	15	13	14	4	8	
Carolina, L	74	24-50	.480	.435	.519	9-21	.429	17-22	.773	12-19-31	23	18	19	4	5	
vs. Boston College	81	32-59	.542	.581	.500	6-15	.400	11-20	.550	11-16-27	24	23	9	3	9	
Carolina, W	86	34-60	.567	.552	.581	9-17	.529	9-14	.643	10-28-38	11	23	13	4	5	
vs. Arizona	69	29-68	.426	.395	.467	6-19	.316	5-7	.714	13-17-30	15	12	12	3	9	
Carolina, W	77	28-62	.452	.444	.457	9-22	.409	12-17	.706	14-38-52	19	22	24	7	5	
at Maryland	62	25-72	.347	.421	.265	3-16	.188	9-17	.529	15-19-34	15	13	12	6	11	
Carolina, W	76	25-50	.500	.520	.480	3-12	.250	23-29	.793	14-25-39	15	15	21	4	10	
vs. Clemson	61	25-63	.397	.367	.424	4-18	.222	7-9	.778	14-15-29	25	9	19	2	11	
Carolina, L	83	27-67	.403	.333	.484	6-15	.400	23-29	.793	22-23-45	21	14	21	4	8	
vs. Duke	87	29-59	.492	.484	.500	10-20	.500	19-24	.792	7-19-26	24	14	16	5	13	
Carolina, W	80	31-56	.554	.533	.577	8-18	.444	10-17	.588	17-16-33	17	12	13	4	6	
at Miami	70	24-50	.480	.500	.458	4-18	.222	18-20	.900	10-12-22	14	8	11	3	7	
Carolina, W	82	28-56	.500	.419	.600	3-15	.200	23-35	.657	13-22-35	16	20	13	1	8	
vs. Georgia Tech	75	27-53	.509	.613	.364	9-17	.529	12-19	.632	6-22-28	31	13	20	4	8	
Carolina, W	83	26-52	.500	.458	.536	7-19	.368	24-30	.800	10-25-35	18	14	14	2	7	
at Wake Forest	72	29-67	.433	.459	.400	8-21	.381	6-10	.600	15-18-33	22	16	13	6	5	
													6	3	3	
Carolina, W	95	37-69	.536	.472	.606	10-26	.385	11-17	.647	19-24-43	22	24				
at NC State	71	23-52	.442	.522	.379	6-25	.240	19-23	.826	8-18-26	16	13	8	1	3	
Carolina, W	81	30-73	.411	.378	.444	7-16	.438	14-22	.636	20-34-54	19	21	17	4	12	
vs. Maryland	57	19-68	.279	.270	.290	2-10	.200	17-24	.708	18-27-45	21	13	17	10	8	
Carolina, W	99	35-59	.593	.548	.643	11-20	.550	18-25	.720	12-33-45	13	24	10	8	2	
vs. Virginia	54	22-68	.324	.312	.333	4-24	.167	6-8	.750	14-14-28	18	12	12	2	4	
Carolina, W	83	30-68	.441	.424	.457	5-16	.313	18-23	.783	12-33-45	17	16	16	7	7	
at Duke	76	29-70	.414	.412	.417	7-26	.269	11-15	.733	10-28-38	19	17	16	9	10	
Carolina, W	79	25-49	.510	.464	.571	5-14	.357	24-33	.727	9-34-43	25	16	15	3	6	
vs. Virginia (ACC)	67	17-61	.279	.314	.231	7-25	.280	26-29	.897	13-23-36	27	9	9	2	10	
Carolina, L	82	30-64	.469	.500	.438	12-27	.444	10-16	.625	14-14-28	18	14	14	1	8	
vs. Boston College	85	33-54	.611	.667	.567	8-16	.500	11-16	.688	11-25-36	19	22	19	4	8	
Carolina, W	69	22-48	.458	.391	.520	5-18	.278	20-25	.800	12-25-37	12	15	17	3	10	
vs. Murray State (NCAA)		25-65	.385	.324	.464	7-27	.259	8-12	.667	17-16-33	19	5	13	2	9	
Carolina, L					.379				1.000				13	10	3	
	60 65	23-64	.359	.343		10-30	.333			13-27-40	15	16				
vs. George Mason	65	23-58	.397	.281	.538	4-16	.250	15-19	.789	11-27-38	8	14	8	2	7	



2004-05 GAME-BY-GAME STATS

	PTS	FG	FG%	1st	2nd	3FG	3FG%	FT	FT%	O-D-REB	PF	Α	TO	В	ST	
Carolina, L	66	23-63	.365	.290	.438	6-18	.333	14-24	.583	18-16-34	23	19	16	3	5	
vs. Santa Clara	77	25-50	.500	.429	.591	6-17	.353	21-29	.724	14-24-38	24	12	19	3	4	
Carolina, W	86	30-69	.435	.472	.394	8-26	.308	18-23	.783	14-28-42	17	19	12	1	15	
vs. BYU	50	18-57	.316	.185	.433	6-23	.261	8-14	.571	15-28-43	21	8	27	4	7	
Carolina, W	94	30-51	.588	.654	.520	8-16	.500	26-37	.703	8-25-33	19	20	22	3	6	
vs. Tennessee	81	27-62	.435	.367	.500	11-27	.407	16-18	.889	11-17-28	27	11	21	3	13	
Carolina, W	106	39-74	.527	.579	.472	10-17	.588	18-24	.750	11-22-33	23	23	11	4	12	
vs. Iowa	92	29-53	.547	.444	.654	14-24	.583	20-28	.714	7-28-35	23	19	22	12	7	
at Carolina, W	97	35-61	.574	.550	.619	4-15	.267	23-37	.622	12-28-40	15	28	20	2	15	
USC	65	24-68	.353	.355	.351	5-21	.238	12-16	.750	19-20-39	28	16	28	2	16	
Carolina, W	70	22-54	.407	.353	.500	8-18	.444	18-24	.750	13-30-43	19	12	23	7	12	
at Indiana	63	22-65	.338	.313	.364	11-32	.344	8-15	.533	19-21-40	21	13	21	8	9	
at Carolina, W	91	29-59	.492	.484	.500	6-13	.462	27-40	.675	15-36-51	16	18	20	2	9	
Kentucky	78	30-70	.429	.433	.425	10-25	.400	8-16	.500	9-21-30	31	19	15	9	11	
at Carolina, W	109	38-66	.576	.676	.469	10-18	.556	23-27	.852	20-23-43	14	24	16	1	13	
Loyola (III.)	60	23-61	.377	.519	.265	7-24	.292	7-9	.778	14-11-25	26	13	21	5	14	
Carolina, W	85	31-48	.646	.652	.640	7-14	.500	16-21	.762	7-27-34	15	17	22	9	13	
,	51	21-58		.355	.370		.333		.273	11-13-24	17	10	20	4	8	
at Virginia Tech			.362			6-18		3-11	.786			22	14	2	16	
at Carolina, W	93	32-60	.533	.467	.600	7-17	.412	22-28		9-31-40	16					
Vermont	65	23-58	.397	.308	.469	12-33	.364	7-14	.500	9-22-31	22	18	23	3	7	
at Carolina, W	96	30-51	.588	.581	.600	11-19	.579	25-37	.676	6-33-39	20	28	19	3	9	
UNC Wilmington	75	27-65	.415	.370	.447	9-23	.391	12-17	.706	8-23-31	31	16	19	2	10	
at Carolina, W	107	41-72	.569	.568	.571	9-20	.450	16-25	.640	18-25-43	14	26	19	7	19	
Cleveland State	64	24-58	.414	.625	.265	6-23	.261	10-15	.667	12-18-30	22	16	31	3	10	
at Carolina, W	105	35-61	.574	.514	.654	10-26	.385	25-30	.833	14-24-38	12	27	12	8	9	
William & Mary	66	25-59	.424	.462	.394	5-22	.227	11-12	.917	10-14-24	24	18	19	2	5	
at Carolina, W	109	39-69	.565	.581	.553	10-20	.500	21-25	.840	13-36-49	17	27	24	8	8	
Maryland	75	27-71	.380	.433	.341	2-22	.091	19-26	.731	9-19-28	20	11	17	3	14	
at Carolina, W	91	28-68	.412	.370	.500	9-22	.409	26-35	.743	20-32-52	21	24	19	7	10	
Georgia Tech	69	21-57	.368	.269	.452	3-17	.176	24-34	.706	8-25-33	23	8	19	7	14	
Carolina, L	82	27-67	.403	.344	.457	7-25	.280	21-26	.808	17-21-38	28	15	16	3	6	
at Wake Forest	95	27-62	.435	.393	.471	9-21	.429	32-32		14-25-39	23	14	14	6	11	
Carolina, W	77	28-55	.509	.478	.531	6-15	.400	15-23	.652	13-28-41	19	16	23	2	11	
at Clemson	58	20-60	.333	.355	.310	5-19	.263	13-21	.619	13-20-33	20	12	20	6	10	
at Carolina, W	87	29-60	.483	.423	.529	5-20	.250	24-31	.774	12-32-44	15	20	19	5	12	
	67			.294	.424		.273		.765		21	10	17	6	15	
Miami		24-67	.358			6-22		13-17		10-23-33				1	10	
Carolina, W	110	39-65	.600	.656	.545	14-23	.609	18-28	.643	11-34-45	21	26	17			
at Virginia	76	25-64	.391	.250	.500	10-29	.345	16-21	.762	6-20-26	20	13	17	4	4	
at Carolina, W	95	33-55	.600	.655	.538	7-14	.500	22-28	.786	9-24-33	21	22	9	6	11	
NC State	71	25-64	.391	.412	.367	5-22	.227	16-24	.667	18-16-34	20	14	13	4	6	
Carolina, W	81	26-65	.400	.393	.405	8-22	.364	21-28	.750	18-20-38	19	12	9	3	13	
at Florida State	60	20-48	.417	.333	.500	9-21	.429	11-15	.733	8-23-31	22	12	22	1	4	
Carolina, L	70	25-57	.439	.333	.556	3-14	.214	17-23	.739	17-26-43	20	10	23	4	4	
at Duke	71	20-56	.357	.406	.292	10-25	.400	21-22	.955	10-18-28	19	12	15	6	17	
Carolina, W	77	30-74	.405	.343	.462	7-23	.304	10-15	.667	15-22-37	17	19	11	1	13	
at Connecticut	70	27-62	.435	.393	.471	5-14	.357	11-19	.579	16-33-49	15	11	22	16	5	
at Carolina, W	85	31-57	.544	.538	.548	5-15	.333	18-28	.643	14-24-38	19	14	16	2	8	
Virginia	61	20-52	.385	.296	.480	5-21	.238	16-21	.762	9-17-26	23	9	17	2	12	
at Carolina, W	88	33-65	.508	.581	.441	1-9	.111	21-29	.724	12-32-44	19	20	19	4	16	
Clemson	56	21-63	.333	.300	.364	3-15	.200	11-20	.550	16-21-37	11	11	27	9	10	
Carolina, W	81	26-53	.491	.481	.500	10-21	.476	19-23	.826	12-21-33	14	17	11	3	5	
at NC State	71	24-53	.453	.435	.467	12-27	.444	11-12	.917	7-16-23	19	14	13	4	5	
Carolina, W	85	31-62	.500	.515	.483	9-22	.409	14-21	.667	16-28-44	15	18	17	6	8	
at Maryland	83	30-71	.423	.361	.486	11-17	.647	12-13	.923	14-21-35	17	14	11	6	4	
at Carolina, W	91	34-59	.576	.533	.621	6-16	.375	17-23	.739	9-24-33	13	23	13	2	11	
Florida State	76	29-60		.600	.367	10-22	.455	8-10	.800	9-24-33 8-19-27	19	23 20	18	1	10	
	75		.483							21-28-48		14		3	8	
at Carolina, W		27-67	.403	.500	.303	1-11	.091	20-26	.769		17		11			
Duke	73	26-56	.464	.542	.406	11-29	.379	10-19	.526	8-22-30	20	17	12	7	6	
Carolina, W (ACC)	88	21-54	.389	.367	.417	9-19	.474	37-47	.787	16-21-37	23	10	19	2	10	
vs. Clemson	81	28-59	.475	.615	.364	5-17	.294	20-29	.690	12-21-33	29	10	19	6	12	
Carolina, L	75	22-61	.361	.346	.371	8-24	.333	23-28	.821	17-23-40	21	9	15	5	5	
vs. Georgia Tech	78	24-65	.369	.438	.303	7-19	.368	23-29	.793	21-26-47	24	10	11	7	3	
Carolina, W (NCAA)	96	37-58	.638	.733	.536	12-19	.632	10-19	.526	15-24-39	13	27	15	3	9	
vs. Oakland	68	25-58	.431	.448	.414	6-15	.400	12-18	.667	11-11-22	16	12	10	0	9	
Carolina, W	92	31-65	.477	.432	.536	8-25	.320	22-37	.595	15-35-50	18	20	13	4	14	
vs. Iowa State	65	27-76	.355	.429	.293	4-13	.308	7-17	.412	20-27-47	23	20	17	2	8	
Carolina, W	67	20-48	.417	.379	.474	8-19	.421	19-24	.792	12-30-42	24	11	17	3	3	
vs. Villanova	66	23-61	.377	.375	.379	8-28	.286	12-19	.632	14-19-33	21	7	9	5	5	
Carolina, W	88	34-64	.531	.594	.469	5-16	.313	15-18	.833	12-21-33	15	19	9	5	5	
vs. Wisconsin	82	30-61	.492	.500	.481	11-24	.458	11-13	.846	10-19-29	17	17	12	0	5	
Carolina, W	87	35-71	.493	.375	.571	6-20	.300	11-17	.647	13-38-51	17	18	13	6	5	
vs. Michigan State	71	25-74	.338	.375	.294	7-23	.304	14-18	.778	15-27-42	19	15	12	4	10	
Carolina, W	75	27-52	.519	.552	.478	9-16	.563	12-19	.632	8-26-34	13	12	10	2	4	
vs. Illinois	70	27-32	.386	.270	.515	12-40	.300	4-6	.667	17-22-39	18	18	8	1	8	
va. IIIIIIUIS	70	21-10	.500	.270	.515	12-40	.500	4-0	.007	17-22-39	10	10	0	1	0	



2003-04 GAME-BY-GAME STATS

	PTS	FG	FG%	1st	2nd	3FG	3FG%	FT	FT%	O-D-REB	PF	Α	TO	В	ST	
at Carolina, W	90	37-61	.607	.593	.618	1-8	.125	15-22	.682	9-28-37	12	25	15	9	13	
Old Dominion	64	26-69	.377	.303	.444	10-29	.345	2-3	.667	15-17-32	20	18	22	2	7	
	91	30-59	.508		.500	8-22	.364	23-37					14		10	
Carolina, W				.517					.622	10-24-34	21	17		2		
at Davidson	68	22-52	.423	.364	.467	11-29	.379	13-18	.722	9-28-37	32	16	27	1	4	
Carolina, W	82	31-74	.419	.444	.395	2-11	.182	18-28	.643	24-25-49	21	19	16	6	7	
at Cleveland State	76	26-60	.433	.500	.382	9-27	.333	15-22	.682	12-26-38	26	16	20	6	9	
Carolina, W	88	30-63	.476	.457	.500	6-16	.375	22-28	.786	12-29-41	15	19	13	5	8	
vs. Illinois	81	34-75	.453	.483	.435	6-24	.250	7-18	.389	18-24-42	21	17	14	2	8	
at Carolina, W	115	39-64	.609	.556	.649	8-15	.533	29-38	.763	15-25-40	21	28	13	3	10	
George Mason	81	27-60	.450	.484	.414	10-23	.435	17-20	.850	12-15-27	27	17	20	2	8	
	64	21-69	.304	.371	.235	4-21	.190	18-28	.643	25-28-53	10	11	14	9	10	
at Carolina, W																
Akron	53	24-64	.375	.353	.400	2-15	.133	3-5	.600	13-27-40	21	12	17	6	6	
at Carolina, L (3 OT)	114	44-90	.489	.645	.407	9-23	.391	17-31	.548	18-31-49	26	25	15	6	11	
Wake Forest	119	46-90	.511	.545	.491	11-30	.367	16-31	.516	18-35-53	26	21	16	5	8	
Carolina, W	71	24-61	.393	.250	.600	10-25	.400	13-24	.542	21-23-44	19	15	20	3	10	
vs. UNC Wilmington	54	18-50	.360	.316	.387	6-19	.316	12-18	.667	12-24-36	23	10	26	1	11	
at Carolina, W	105	38-66	.576	.625	.529	8-13	.615	21-31	.677	11-23-34	14	29	13	5	19	
Coastal Carolina	72	27-61	.443	.321	.545	9-23	.391	9-13	.692	13-23-36	24	17	28	0	7	
Carolina, L	56	22-54	.407	.407	.407	5-17	.294	7-13	.778	11-25-36	14	10	20	4	6	
,															7	
at Kentucky	61	25-62	.403	.258	.548	5-18	.278	6-13	.462	16-20-36	13	12	13	4		
at Carolina, W	89	35-70	.500	.529	.472	3-17	.176	16-24	.667	21-31-52	21	24	22	2	13	
Miami	64	24-64	.375	.406	.344	6-20	.300	10-17	.588	13-19-32	21	12	22	2	17	
at Carolina, W	103	35-71	.493	.525	.452	3-11	.273	30-44	.682	15-25-40	24	22	14	5	13	
Georgia Tech	88	27-65	.415	.481	.368	7-22	.318	27-34	.794	14-29-43	28	13	24	4	10	
Carolina, L	84	30-73	.411	.487	.324	7-19	.368	17-26	.654	21-18-39	24	20	16	8	12	
at Maryland	90	31-57	.544	.545	.542	3-9	.333	25-35	.714	14-26-40	18	14	22	7	6	
at Carolina. W	86	29-66	.439	.400	.500	8-19	.421	20-27	.741	14-22-36	17	18	15	2	10	
Connecticut	83	34-70	.486	.412	.556	7-20	.350	8-15	.533	18-25-43	20	23	21	11	9	
												18			10	
Carolina, L (OT)	81	29-64	.453	.548	.458	12-29	.414	11-19	.579	13-18-31	16		16	2		
at Florida State	90	33-59	.559	.538	.517	8-19	.421	16-22	.727	13-27-40	17	12	20	3	11	
at Carolina, W	96	34-65	.523	.447	.630	6-14	.429	22-30	.733	15-23-38	19	22	11	4	11	
Virginia	77	25-53	.472	.500	.440	7-20	.350	20-23	.870	8-19-27	24	16	19	6	8	
at Carolina, W	68	23-52	.442	.448	.435	6-15	.400	16-20	.800	12-20-32	17	16	18	1	10	
NC State	66	25-48	.521	.577	.455	8-21	.381	8-11	.727	5-20-25	18	13	20	1	13	
Carolina, L	72	28-58	.483	.538	.438	6-19	.316	10-17	.588	11-16-27	25	12	14	3	11	
at Clemson	81	25-45	.556	.552	.563	11-13	.846	20-33	.606	11-23-34	17	15	20	7	8	
at Carolina. L	81	32-74	.432	.500	.441	5-18	.278	12-17	.706	21-25-46	19	18	21	6	10	
,																
Duke (OT)	83	27-64	.422	.500	.333	7-21	.333	22-26	.846	14-25-39	17	18	18	6	4	
Carolina, W	79	26-61	.426	.419	.433	7-25	.280	20-22	.909	17-21-38	21	14	12	2	4	
at Wake Forest	73	25-56	.446	.407	.483	7-23	.304	16-21	.762	14-20-34	17	14	10	6	4	
Carolina, L	77	29-71	.408	.364	.447	10-25	.400	9-19	.474	16-24-40	20	16	12	3	11	
at Georgia Tech	88	26-54	.481	.375	.636	13-25	.520	23-28	.821	8-32-40	19	18	19	11	7	
at Carolina, W	97	28-51	.549	.581	.500	5-14	.357	36-50	.720	13-37-50	24	17	22	8	5	
Maryland	86	30-78	.385	.300	.474	6-21	.286	20-30	.667	18-14-32	31	20	10	3	16	
at Carolina, W	78	24-55	.436	.500	.360	9-21	.429	21-37	.568	17-31-48	18	16	18	2	7	
Florida State	71	23-56	.411	.333	.483	15-37	.405	10-19	.526	4-24-38	27	17	14	6	11	
	72					5-18	.278	9-12	.750	11-24-35	19	21	15	5		
Carolina, L		29-63	.460	.517	.412										6	
at Virginia	74	25-64	.391	.375	.406	9-24	.375	15-21	.714	18-23-41	13	14	16	3	4	
Carolina, W	71	25-45	.556	.571	.529	8-16	.500	13-18	.722	6-30-36	12	15	17	3	5	
at NC State	64	23-64	.359	.286	.448	8-34	.235	10-13	.769	13-17-30	16	11	7	2	8	
at Carolina, W	69	28-64	.438	.357	.500	11-23	.478	2-4	.500	13-16-29	11	18	11	4	13	
Clemson	53	21-49	.429	.304	.538	7-17	.412	4-8	.500	13-21-34	12	11	23	4	7	
Carolina, L	65	24-65	.369	.343	.400	5-22	.227	12-17	.706	20-23-43	17	15	16	2	6	
at Duke	70	28-58	.483	.483	.483	3-11	.273	11-18	.611	9-22-31	18	12	12	6	8	
Carolina, L	82	26-66	.394	.400	.387	5-18	.278	25-33	.758	18-25-43	22	14	15	4	8	
,	83		.491		.467	5-18		22-26	.846			17	15	5	8	
vs. Georgia Tech (ACC)		28-57		.519			.278			8-27-35	25					
Carolina, W	63	22-53	.415	.323	.545	4-13	.308	15-18	.833	14-21-35	15	12	13	1	10	
vs. Air Force (NCAA)	52	17-39	.436	.500	.381	8-25	.320	10-13	.769	2-19-21	15	15	16	2	7	
Carolina, L	75	25-65	.385	.400	.367	9-28	.321	16-19	.842	16-20-36	21	14	11	1	6	
vs. Texas	78	27-55	.491	.600	.360	5-13	.385	19-23	.826	9-26-35	19	10	11	1	6	



HISTORICAL TIMELINE

Jan. 27, 1911: Carolina defeats Virginia Christian, 42-21, in first game. Marvin "Philly" Ritch, considered the Father of Carolina Basketball, is the team's first captain and leading scorer.

Feb. 22, 1913: Carolina plays the North Carolina College of Agricultural and Mechanic Arts (NC State) for the first time in any sport since 1906. The Tar Heels lost that first encounter, 26-18. The teams would not play again until the 1919 state championship.

Dec. 29, 1913: Meb Long, UNC's first great scorer, scored 23 points in a win over the Charlotte YMCA. Long became the first Tar Heel to score 20 points in a game. Two weeks earlier, Meb and **Cyrus Long** became the first brothers to play basketball for UNC.

Feb. 19, 1914: Ben Edwards plays for Guilford in a 38-13 Tar Heel victory. Earlier in the year, Edwards played in six games for Carolina, thus becoming the first and only player to play for and against UNC in the same season.

Feb. 20, 1915: Lynchburg YMCA beats Carolina, 63-20, the most lopsided loss in UNC history (43 points).

Jan. 24, 1920: Billy Carmichael scored 16 points in a 36-25 win over Trinity in the first-ever basketball game between the two schools located eight miles apart. Carmichael led the team in scoring in 1919-20

(10.8 ppg) and was later the University's controller and acting president. Carmichael Auditorium was named in his honor.

Feb. 26, 1921: Cartwright Carmichael scored 15 points in a win over Virginia and sets UNC's single-season scoring record, surpassing Meb Long. Carmichael would finish the season with 286 points.

Feb. 28, 1922: Cartwright Carmichael and **Monk McDonald** lead UNC to a 40-26 win over Mercer for Southern Conference Tournament title.

Feb. 29, 1924: En route to an undefeated season the Tar Heels play and beat Kentucky for the first time, a 41-20 win in the first round of the Southern Conference Tournament in Atlanta. **Jack Cobb** scored 17 points.

March 4, 1924: Jack Cobb's 15 points almost single-handedly outscores Alabama in a 26-16 win in the Southern Conference title game. UNC finishes 26-0 and the Helms Foundation later selects Carolina as national champions. Cobb leads all scorers with a single-season school record 353 points. Cobb, Cartwright Carmichael and Monk McDonald combine to average 28 of UNC's 36.9 points per game.

Jan. 24, 1925: John Purser scores 10 points to lead UNC to a 25-21 win at Duke's Memorial Gymnasium. It was the first game ever played between North Carolina and Duke as the school formerly known as Trin-

ity changed its name less than four weeks prior to the game.

Feb. 12, 1925: Head cheerleader Vic Huggins introduces **Rameses**, the school's first ram mascot, at halftime of UNC's 28-27 loss to South Carolina.

Feb. 18, 1926: A 17-8 loss to NC State marks the fewest points in UNC history, but two weeks later, Carolina beats Mississippi State to win the Southern Conference Tournament.

Feb. 27, 1932: Virgil Weathers' basket with less than 30 seconds to play gives Carolina a 43-42 win over Adolph Rupp's top-seed Kentucky in the second round of the Southern Conference Tournament. It would prove to be the final time the two schools played one another as members of the same conference.

1933-34: The first season in which Carolina wore numbers on its jerseys. Dave McCachren was captain, marking the first of four brothers from Charlotte (Jim 1936, Bill 1939 and George 1943) to captain the team.

Jan. 15, 1936: NYU beats the Tar Heels, 55-33, in Carolina's first game in Madison Square Garden.

March 7, 1936: Trailing 42-30 with less than 10 minutes to play, the Tar Heels go on a 20-3 run to defeat Washington & Lee, 50-45, to win the Southern Conference Tournament. The game was called the greatest comeback in the history of Southern basketball. Andy Bershak, who won All-America honors in football, scored the go-ahead basket and led UNC with 15 points.

Feb. 10, 1941: Two-time All-America **George Glamack** scores a record 45 points in 76-53 win over Clemson. Later that year, UNC loses to Pittsburgh and Dartmouth in first-ever NCAA Tournament appearance.


March 21, 1946: 57-49 win over NYU in Madison Square Garden is Carolina's first in the NCAA Tournament. Five days later, Oklahoma A&M beats UNC, 43-40, in NCAA championship game. "Hook" Dillon scores 16 for Tar Heels in title game, but Bob Kurland leads A&M with 23.

Dec. 3, 1951: 100-57 win over Furman marks the first of 171 games in which Carolina scores 100 or more points. The Tar Heels are 153-18 in those games.

		NCAA DIVIS				WINS					
(entering the 2021-22 season)											
No.	School	Yrs.	Won	Lost	Tied	Pct.	Wins/Season				
1.	Kentucky	119	2,327	728	1	.762	19.6				
2.	Kansas	123	2,323	871	0	.727	18.9				
3.	North Carolina	111	2,294	829	0	.735	20.7				
4.	Duke	116	2,214	904	0	.710	19.1				
5.	Temple	127	1,945	1,107	0	.637	15.3				
6.	Syracuse	121	1,940	932	0	.675	16.0				
7.	UCLA	102	1,928	874	0	.688	18.9				
8.	Notre Dame	124	1,915	1,057	2	.644	15.4				
9.	St. John's (NY)	114	1,887	1,055	0	.641	16.6				
10.	Indiana	121	1,869	1,076	0	.635	15.4				

(entering the 2021-22 season) No. School Yrs. Tied Pct. Won Lost Kentucky 2 327 728 762 North Carolina 111 2,294 829 0 .735 Kansas 2,323 2,214 871 0 .727 .710 Duke 116 904 0 UCLA 1.928 874 0 688 UNLV 63 1,291 587 0 687 Syracuse 121 1,940 932 0 675 Western Kentucky 944 660 117 1,851 966 .657 Arizona 10. Villanova 101 1.817 948 .657

NCAA DIVISION I LEADERS IN ALL-TIME WINNING PERCENTAGE



The 1957 Tar Heels, shown here celebrating after winning the ACC Tournament, won UNC's first NCAA title with a perfect 32-0 record. With head coach Frank McGuire: (front row, I-r) Bill Hathaway, Bob Cunningham, Tommy Kearns; (middle row, I-r) Pete Brennan, Joe Quigg and Lennie Rosenbluth.

Feb. 29, 1952: Duke's Dick Groat scores 48, Bernie Jernicki grabs 31 rebounds in 94-64 Blue Devil win.

Dec. 1, 1952: Frank McGuire Era begins with 70-50 win over The Citadel. McGuire would post a 164-58 record in nine seasons.

Dec. 12, 1953: 82-56 win over South Carolina is UNC's first ACC game and win.

Feb. 8, 1954: Virginia's Buzz Wilkinson scores 48 in 83-69 Wahoo win, most points ever vs. UNC in an ACC game.

March 4, 1954: UNC loses first-ever ACC Tournament game, 52-51, to eventual champion NC State.

Dec. 14, 1955: Lennie Rosenbluth scores 29 as 16th-ranked Carolina beats fifth-ranked Alabama, 99-77, in UNC's first game as ranked team in AP poll.

Jan. 14, 1956: Lennie Rosenbluth ties UNC record with 45 points in a 103-99 win at Clemson. The Bronx native goes 15 for 23 from the floor and 15 for 24 from the line.

Feb. 24, 1956: Lennie Rosenbluth has 31 points and 14 boards in 73-65 win over Duke that clinches UNC's first-ever ACC regular-season title. Tar Heels, 11-3 in ACC, get first ACC Tournament win (over Virginia in quarterfinal), but are upset by No. 20 Wake Forest in semifinals.

Dec. 4, 1956: Lennie Rosenbluth sets UNC scoring record with 47 in season-opening win over Furman. Rosenbluth makes 20 of 37 shots from the floor and adds 17 rebounds.

Dec. 29, 1956: Carolina beats Wake Forest, 63-55, to win Dixie Classic for first time, one of four UNC wins that year over the Deacons (by a combined 18 points).

Jan. 30, 1957: Tar Heels beat Western Carolina, 77-59, in UNC's first-ever game as No. 1 ranked team in the nation (poll released Jan. 22).

Feb. 5-9, 1957: Lennie Rosenbluth scores eight of UNC's extra-session points in double-overtime win at Maryland followed by a 75-73 win over Duke as **Tommy Kearns** hits two free throws in the final minute to keep their unbeaten streak alive.

March 1, 1957: Lennie Rosenbluth scores 40 at Duke to cap perfect 14-0 ACC record. Rosenbluth, the National Player of the Year, sets UNC record averaging 28.0 points for the season.

March 7-9, 1957: Carolina wins first ACC Tournament title with wins over Clemson, Wake Forest and South Carolina. Lennie Rosenbluth has 45 in first round over Tigers and hits three-point play to beat Deacs in semifinals. The 45 points still stands as the ACC Tournament single-game record.

March 22, 1957: Pete Brennan sends national semifinal vs. Michigan State into second overtime with four seconds left and UNC wins, 74-70 in triple overtime. Lennie Rosenbluth (31) and Bob Cunningham (19) lead the Tar Heels.

March 23, 1957: No. 1 Carolina beats No. 2 Kansas, 54-53, in another triple overtime classic. **Tommy Kearns** jumps center against 7-0 All-America center Wilt Chamberlain.

AVERAGE FINISH ATLANTIC COAST CONFERENCE REGULAR SEASON

School (Years in ACC) Carolina (68)	Ave. Finish 2.3
Duke (68)	2.9
Louisville (7)	4.7
NC State (68)	5.1
Virginia (68)	5.1
Wake Forest (68)	5.7
Florida State (30)	5.8
Clemson (68)	6.3
Georgia Tech (42)	6.7
Syracuse (8)	7.0
Miami (17)	7.4
Virginia Tech (17)	7.4
Notre Dame (8)	7.8
Boston College (16)	9.4
Pittsburgh (8)	11.3

Lennie Rosenbluth scores 20, but fouls out in regulation. UNC center **Joe Quigg** hits the winning free throws with six seconds left in the third OT and Carolina caps perfect 32-0 season as national champions.

Dec. 21, 1957: Jerry West leads eighthranked West Virginia to 75-64 win over No. 1 Carolina in the finals of the Kentucky Invitational, ending UNC's 37-game win streak.

Jan. 14, 1959: Third-ranked UNC beats No. 1 NC State, 72-68, the first of an NCAA record 11 wins over No. 1 ranked teams.

Dec. 29, 1959: York Larese sets ACC record in 75-53 win over Duke by making 21 free throw attempts.


Dec. 2, 1961: Bryan McSweeney and **Jim Hudock** each score 20 and **Larry Brown** has 12 points and eight rebounds as Carolina beats Virginia, 80-46, in **Dean Smith's** first game as head coach.

Dec. 17, 1962: Yogi Poteet scores 17 and **Billy Cunningham** grabs 17 rebounds in Dean Smith's first of 13 wins against Kentucky (against only three losses), a 68-66 victory in Lexington.

Jan. 13, 1964: Billy Cunningham scores 40 and has 28 rebounds in 97-88 win over Maryland, one of the Kangaroo Kid's 40 consecutive double-doubles.

Dec. 7, 1964: Bobby Lewis and **Billy Cunningham** score 23 and 22 points, respectively, and Carolina beats 11th-ranked Kentucky, 82-67, in Charlotte, Dean Smith's first win over a ranked opponent.

Dec. 4, 1965: UNC beats William and Mary, 82-68, in the first game played at Carmichael Auditorium.



DEAN SMITH and BOBBY LEWIS, one of Smith's first great All-Americas, who set UNC's singlegame scoring record in 1965 with 49 points vs. Florida State, a record that still stands.

Dec. 16, 1965: Bobby Lewis scores a UNC-record 49 points in 115-80 win over Florida State, a mark that stands today. Lewis goes 18 of 25 from the floor and 13 of 16 from the line and adds seven boards and five assists. He averages 27.4 points that year, second-best ever by a Tar Heel.

March 4, 1966: Mike Lewis hits a free throw to break a 20-all tie and give secondranked Duke a 21-20 win in the ACC semifinals. John Yokley and Duke's Steve Vacendak share game-scoring honors with six points. Only a combined 36 field goal attempts are taken in a classic delay game. The Blue Devils led 7-5 at halftime.

March 11, 1967: Carolina had won the ACC regular-season title for the first time under Dean Smith, then beat Duke for the third time, 82-73, to win Smith's first ACC Tournament crown. MVP Larry Miller had 32 points and Bobby Lewis added 26.

March 17, 1967: Fourth-ranked Carolina beats No. 5 Princeton for Dean Smith's first NCAA Tournament win. **Bobby Lewis** earns regional MVP honors as UNC beats Boston College the next day to advance to the Final Four, where they lose to Dayton in the national semifinal.

December 2, 1967: Charlie Scott becomes Carolina's first black player, scoring 18 points and grabbing nine rebounds vs. Virginia Tech. Scott is inducted in the Naismith Hall of Fame in 2018.

Feb. 21, 1968: Rusty Clark sets UNC record with 30 rebounds in 83-60 win over Maryland.

March 2, 1968: Third-ranked UNC had already clinched its second straight ACC regular-season title, but lose in triple overtime at 10th-ranked Duke, 87-86. Larry Miller plays all 55 minutes and has 15 points and 15 rebounds.

March 9, 1968: Larry Miller (21 points) earns his second ACC Tournament MVP in a row as Carolina beats NC State, 87-50, still the largest margin in ACC championship game history.

March 15-16, 1968: Fourth-ranked Tar Heels beats No. 3 St. Bonaventure and No. 8 Davidson behind regional MVP Rusty Clark to advance to Final Four. Clark has 22 points and 17 rebounds in regional final. Tar Heels beat Ohio State in Final Four, but fall to Lew Alcindor and UCLA, 78-55, for national title in Los Angeles Sports Arena.

Feb. 26, 1969: Bill Bunting leads balanced effort with 14 points as Tar Heels beat South Carolina in Columbia to wrap up third straight ACC regular-season title.

March 8, 1969: Charlie Scott scores 40 points, 29 in the second half, as Carolina beats Duke, 85-74 in ACC title game. Duke leads by nine at the half, but Scott sets ACC championship game scoring record and wins MVP honors.

March 15, 1969: Charlie Scott hits the game-winning jumper at the buzzer to beat Lefty Driesell's Davidson Wildcats, 87-85, to win NCAA East Regional and advance to third consecutive Final Four. UNC loses to Purdue behind Rick Mount's 36 points.

Jan. 17, 1970: Charlie Scott scores 43 in 91-90 loss to Wake Forest. Later that year, the ACC's leading scorer and co-Male Athlete of the Year scores 41 points in ACC Tournament loss to Virginia. Scott averages 27.1 points, the third-highest mark by a Tar Heel.

March 13, 1971: South Carolina beats UNC, 52-51, on a Tom Owens lay-up at the buzzer in the ACC championship game. Owens' basket followed a jump ball with just three seconds to play. Lee Dedmon shared MVP honors as a member of the second-place team.

March 27, 1971: Bill Chamberlain scores 34 points and has 10 rebounds as UNC beats Georgia Tech, 84-66, to win the NIT. The Tar Heels also beat Julius Erving and Massachusetts in the first round, Providence and Duke (in the semifinal), all in Madison Square Garden.

TAR HEELS IN THE OLYMPIC GAMES

Player/Coach	Year
Larry Brown	1964 gold
Charlie Scott	1968 gold
Bobby Jones	1972 silver
Walter Davis	1976 gold
Phil Ford	1976 gold
Bill Guthridge (Asst. Coach)	1976 gold
Mitch Kupchak	1976 gold
Tommy LaGarde	1976 gold
Dean Smith (Head Coach)	1976 gold
	(dnp-boycott)
Michael Jordan 1984 go	ld, 1992 gold
Sam Perkins	1984 gold
J.R. Reid	1988 bronze
Henrik Rödl (Germany)	1992
Vince Carter	2000 gold
Larry Brown (Asst. Coach)	2000 gold
Larry Brown (Head Coach)	2004 bronze
Roy Williams (Asst. Coach)	2004 bronze
Harrison Barnes	2016 gold
Henrik Rödl (Germany, Head Co	pach) 2020

Note: With the exception of Rödl, all other UNC players and coaches have represented the United States.

Most Olympics: 2 by Michael Jordan, 1984,

Most Games: 16 by Michael Jordan Most Points: 256 by Michael Jordan


Most Points in a Game: 24 by Michael Jordan,

1984 gold medal game vs. Spain


Most Rebounds in a Game: 11 by Sam Perkins, 1984 semifinals vs. Canada and gold medal game vs. Spain

Most Assists in a Game: 12 by Phil Ford, 1976 gold medal game vs. Yugoslavia (Olympic record)

Jan. 29, 1972: A 92-72 win over Maryland is Carolina's 1,000th victory. The Terps won the rematch in overtime, but Carolina won the rubber match, 73-59, to win the ACC Tournament. MVP Robert McAdoo averaged 15 points in the Tournament and Dennis Wuycik scored 24 in the championship game.



CHARLIE SCOTT was Carolina's first Black player, the ACC Athlete of the Year in 1970, an NBA champion and 2018 Naismith Hall of Famer.



PHIL FORD mastered the Four Corners and became one of the greatest and most popular players ever to play for the Tar Heels.

March 18, 1972: Second-ranked Carolina beats No. 3 Penn, 73-59, to advance to the Final Four. Dennis Wuycik (18), Robert McAdoo (17) and George Karl (16) lead Carolina past the Quakers. McAdoo has 24 points and 15 rebounds in Final Four loss to Florida State, but fouled out with 13 minutes to play. McAdoo declares for the NBA after his junior year and was selected No. 1 in the NBA Draft.

Jan. 19, 1974: All-America Bobby Jones steals the ball and drives the length of the floor for a game-winning lay-up as time expires in 73-71 win at Duke.

March 2, 1974: Freshman Walter Davis banks in a 25-footer at the buzzer to send the game to overtime, where the Tar Heels beat Duke, 96-92. Carolina trails the Blue Devils by eight points with 17 seconds to play in regulation, but UNC rallies behind Jones, who had four points and a steal.

March 6-8, 1975: Phil Ford becomes first freshman to win ACC Tournament MVP honors after leading Carolina to the title with 70-66 victory over defending NCAA champion NC State and David Thompson. Tar Heels beat Wake Forest, 101-100, in overtime in the quarterfinal after trailing by eight points with 50 seconds to play. Brad Hoffman sends the game into overtime with a 12-foot jumper with two seconds to play. Ford scores 29 and UNC needs overtime again to knock out Clemson in semifinals, then scores 24 in championship game win over Norm Sloan's Wolfpack.

Feb. 14, 1976: Mitch Kupchak has 35 points and 21 rebounds and **Walter Davis** has 26 points, 11 boards and six steals as Carolina works four overtimes to beat Tulane, 113-106, in the Louisiana Superdome. It is the longest game in Carolina history.

March 8, 1976: Wally Walker scores 21 points to lead sixth-seeded Virginia to 67-62 win over regular-season champion UNC in ACC championship game.

March 5, 1977: Phil Ford scores 26 and freshman Mike O'Koren adds 21 as Carolina returns the favor from a year before, beating Virginia, 75-69, in the ACC final. Tournament MVP John Kuester handles the ball after Ford fouls out with 5:45 to play and goes 6 for 6 from the line. Ford scores 19 of his 26 in the first half. Bruce Buckley gives UNC the lead for good, breaking a 67-all tie.

March 17, 1977: Phil Ford hyper-extends his right elbow, but scores 29 points, including the winning free throw with two seconds left in 79-77 win over Notre Dame (on St. Patrick's Day) in the NCAA East Regional semifinal.

March 19, 1977: Walter Davis, playing with a broken finger on his shooting hand, scores 21 points as fifth-ranked UNC beats No. 13 Kentucky, 79-72, to reach the Final Four.

March 26, 1977: Mike 0'Koren scores 31 as Tar Heels edge No. 4 UNLV, 84-83, in national semifinal. Carolina loses a second-half lead and the championship two days later to Al McGuire's Marquette Warriors, 67-59.

Jan. 7, 1978: The Tar Heels set an NCAA field goal percentage record by making 16 of 17 shots from the floor in the second half. Carolina shoots 94.1 percent in second half of 76-61 victory over Virginia.

Feb. 25, 1978: Phil Ford scores a careerhigh 34 points on 13 of 19 shooting in his final game at Carmichael Auditorium, an 87-83 win over Duke. Ford clinches third straight ACC regular-season title with two free throws with six seconds left.

Dec. 16, 1978: Mike O'Koren's 18 points and six assists out-duels "Magic" Johnson's 18 points, six assists and eight turnovers in UNC's 70-69 win over No. 3 Michigan State. The Spartans went on to win the 1979 NCAA title.

(schools with 10 or m	IIII EIII O710
School	Awards
UCLA	17
Kansas	15
Duke	13_
Indiana	13
Notre Dame	13_
North Carolina	10
Billy Cunningham	1965
Charlie Scott	1970
Steve Previs	1972
Dennis Wuycik	1972
Tom LaGarde	1976
Steve Hale	1986
Eric Montross	1994
Tyler Zeller	2011, 2012
Marcus Paige	2016

FIRST TEAM ACADEMIC ALL AMEDICAS

Jan. 17, 1979: Dudley Bradley steals the ball from Clyde Austin and dunks home the game-winner with seconds to play in a 70-69 win over NC State in a game that stuns the Reynolds Coliseum crowd. Carolina led 40-19, but the Pack came back to take the lead before Bradley's heroics.

Feb. 24, 1979: Carolina holds the ball in the first half and fails to score as Duke leads, 7-0, at intermission. The Tar Heels wait 12:25 into the game before attempting a shot. Both teams score 40 in the second half and Duke wins, 47-40, in one of the most famous delay games ever played.

March 3, 1979: One week after the 47-40 game in Durham, No. 7 Carolina beats No. 5 Duke, 71-63, in ACC Tournament final. Dudley Bradley, the MVP, had 16 points, seven steals and four assists and Mike O'Koren led with 18 points.

March 11, 1979: ACC champion Tar Heels, ranked No. 3 in the nation, are upset by Penn, 72-71, in Raleigh in the NCAA Tournament. Quaker forward Tony Price scores 25. Duke loses to St. John's the same day in what was dubbed "Black Sunday."

Jan. 12, 1980: Al Wood scores 20 and Dave Colescott adds 18 as 15th-ranked Tar Heels knock off No. 1 Duke at Cameron.

Feb. 28, 1981: Duke's Gene Banks hit a turnaround baseline jumper to beat Carolina, 66-65, in overtime. Banks scored 25 points. **Sam Perkins** led UNC with 24.



MICHAEL JORDAN'S game-winning shot to beat Georgetown, 63-62, in the 1982 NCAA championship game in New Orleans gave Dean Smith his first national title.

March 7, 1981: Carolina overcomes a 36-32 halftime deficit by shooting 63 percent in the second half and beats Maryland, 61-60, in the ACC championship game. James Worthy leads with 19. Jimmy Black's steal and lay-up give Carolina the lead for good. Perkins scores 22 in quarterfinal vs. NC State and 18 in semifinal vs. Wake Forest and becomes the second freshman to earn ACC Tournament MVP honors.

March 28, 1981: Senior forward Al Wood, who was the West Regional MVP after a 21-point, 17-rebound effort in Final 8 win over Kansas State, torches Virginia for 39 points in the Final Four. Wood sets a national semifinal scoring record by making 14 of 19 from the floor and 11 of 13 from the line. Sam Perkins holds National Player of the Year Ralph Sampson to three field goals and 11 points.

March 30, 1981: Isiah Thomas has 23 points, five assists and four steals to lead Indiana past UNC, 63-50, in the NCAA championship game in Philadelphia. Al



AL WOOD broke Jerry West's national semifinals scoring record with 39 points against Virginia in 1981, a mark that still stands today.

Wood leads Carolina with 18 points. The game tips off less than eight hours after an assassination attempt on President Ronald Reagan. The game is almost postponed due to the events in Washington, D.C.

Nov. 28, 1981: Michael Jordan scores 12 points in his debut with the top-ranked Tar Heels, a 74-67 win over Kansas.

Dec. 26, 1981: James Worthy (26), Sam Perkins (21) and Michael Jordan (19) combine for 66 points as No. 1 Carolina beats No. 2 Kentucky, 82-69, in the N.J. Meadowlands. It's the first and only time the two schools that rank 1-2 in all-time victories will play as the top two ranked teams in the AP poll. Jan. 9, 1982: In another 1 vs. 2 match-up, top-rated Carolina edges Virginia, 65-60, despite Ralph Sampson's 30 points and 19 rebounds. James Worthy and Michael Jordan combine for 33 points.

March 7, 1982: Leading 44-43 with 7:34 to play, Carolina spreads the floor and beats the Cavaliers, 47-45, for the ACC championship. Matt Doherty makes three of four free throws in the final 28 seconds to secure the win and the ACC title. Virginia shoots 67 percent from the floor, but only gets 33 field goal attempts. James Worthy leads UNC with 16 points.

March 27, 1982: Sam Perkins scores 25 points and grabs 10 rebounds and Michael Jordan adds 18 as UNC beats Houston, 68-63, in the Final Four semifinal in New Orleans. The Tar Heels shoot 59 percent from the floor.

March 29, 1982: Final Four MVP James Worthy scores a game-high 28 points and Michael Jordan hits the game-winning shot from the left wing with 17 seconds to play as Carolina beats Georgetown, 63-62, in one of the Final Four's greatest champion-ship games ever played. Worthy makes 13 of 17 shots from the floor and has three

steals, including one at the end of the game that seals the victory. Jordan scores 16, and Georgetown's freshman center Patrick Ewing has 23 points and 11 rebounds. The win gives **Dean Smith** his first of two NCAA championships. The Tar Heels trail, 32-31, at halftime, but shoot 61 percent in the second half (11 of 18).

Nov. 30, 1982: Defending NCAA champs drop their first two games against St. John's and Missouri but avoid an 0-3 start when **Michael Jordan** comes up with a steal and a spinning, 24-foot jumper at the buzzer to send the Tulane game into overtime. Tar Heels prevail, 70-68 in triple OT.

Jan. 15, 1983: Sam Perkins scores 36 in Charlottesville and Tar Heels knock off second-ranked Virginia, 101-95.

Feb. 10, 1983: Top-ranked Carolina trails No. 3 Virginia by 16 points in the second half and by 10 with 4:12 to play, but pulls out an improbable 64-63 win, one of the most memorable ever in Carmichael Auditorium. **Michael Jordan's** offensive rebound basket pulls the Tar Heels to within a point, then Jordan strips Rick Carlisle of the ball and slams home the go-ahead basket.

Dec. 3, 1983: Second-ranked Carolina wins at Stanford, 88-75, to give Dean Smith his 500th victory.

Feb. 12, 1984: Joe Klein scores 20 as Eddie Sutton's Arkansas Razorbacks upset No. 1 Carolina, 66-65, in Pine Bluff, Ark. **Michael Jordan** scores 21 in defeat.

March 3, 1984: Playing his final home game, Matt Doherty hits a runner in the lane that ties the game at the end of regulation and the Tar Heels beat Duke in two overtimes, 96-83, to preserve a perfect 14-0 mark in the ACC. Michael Jordan and Sam Perkins, also playing in their Carmichael finales, score 25 apiece and Steve Hale has 13 assists.

March 22, 1984: Freshman guard Steve Alford scores 27 points to lead unranked Indiana to a 72-68 win over No. 1 Carolina in the NCAA second round in Atlanta. Sam Perkins scores 26 in his final game as a Tar Heel and finishes his career first at UNC in rebounding and second in scoring. Michael Jordan battles foul trouble and an injured finger, scoring 13 points in just 26 minutes before fouling out. The Hoosiers shoot 69 percent (11 for 16) in the second half and 65 percent for the game.

Dec. 27, 1985: Ranzino Smith and **Kevin Madden** both score 17 points to lead nine players in double figures as Carolina scores a school-record 129 points in 129-45 win over Manahattan in Miami.

Jan. 4, 1986: Brad Daugherty scores 28 points in 90-79 win over NC State in the final regular-season game played in Carmichael Auditorium. The Tar Heels conclude play there with a 169-20 record.

Jan. 18, 1986: Steve Hale scores 28 and Brad Daugherty adds 23 and 11 rebounds as No. 1 Carolina beats No. 3 Duke, 95-92, in first game played in the Smith Center.

Feb. 4, 1986: Brad Daugherty's 22 points and **Joe Wolf's** 14 points and 13 rebounds lead No. 1 UNC past No. 2 Georgia Tech, 78-77, in overtime in Atlanta.

Feb. 20, 1986: Len Bias scores 35 points to lead Maryland to a 77-72 overtime win, UNC's first defeat in the Smith Center.

March 7, 1987: Joe Wolf scores 27 and Jeff Lebo nets 22 in 84-82, double-overtime win over Virginia in the ACC semifinals. The next day, No. 6 NC State makes 14 for 14 free throws and beats top-seeded UNC, 67-66, for the ACC title.

March 21, 1987: No. 2 ranked Carolina is upset by No. 10 Syracuse, 79-75, in the NCAA East Regional final. Rony Seikaly leads the Orange with 26 points. Kenny Smith has 25 points and seven assists in his final game as a Tar Heel.

Nov. 21, 1987: In a rematch of the previous year's regional final, Carolina beats No. 1 ranked Syracuse, 96-93, in overtime in the Hall of Fame Classic. Playing without J.R. Reid, the Tar Heels rally from an 11-point halftime deficit. Ranzino Smith (21), Jeff Lebo (20) and freshmen Rick Fox (15) and Pete Chilcutt (14) lead UNC.

March 19, 1988: Carolina shoots a school-record 79.0 percent from the floor (49 of 62) in 123-97 rout over Loyola Marymount in NCAA Tournament second round. Ranzino Smith makes 11 of 14 shots en route to 27 points. UNC has 36 assists on 49 baskets. Carolina has 26 turnovers, 20 more than Loyola, and wins by 26.

Nov. 18, 1988: Jeff Lebo sets school record with 17 assists in 111-84 win over Chattanooga in Preseason NIT.

Jan. 18, 1989: Playing without Jeff Lebo, who was injured in 106-83 loss at Virginia the previous game, UNC beats No. 1 and unbeaten Duke, 91-71, in Durham. Scott Williams scores 22 to lead the Tar Heels.

March 12, 1989: Steve Bucknall's three-point play with 1:46 left breaks a 66-all tie and Tournament MVP J.R. Reid leads with 14 points as UNC beats Duke, 77-74, in Atlanta to win Carolina's first ACC championship in seven years. The game is one of the most intense in ACC history. Carolina commits 26 turnovers, but holds Duke to 39 percent shooting, including 3 of 23 from three-point range.

Nov. 24, 1989: King Rice's bank shot at the buzzer beats James Madison, 80-79, in the first round of the Maui Invitational. Carolina rallies from a 79-70 deficit with less than a minute to play.

Dec. 27, 1989: King Rice (22) and **Rick Fox** (20) lead seven Tar Heels in double figures as UNC beats Kentucky, 121-110, in Louisville.

March 17, 1990: Rick Fox banks in the game-winner as time expires and eighth-seeded Carolina beats No. 1 ranked and top-seed Oklahoma, 79-77, in the NCAA second round.


Jan. 9, 1991: Hubert Davis scores 25 in a 105-73 win over Maryland, Dean Smith's 700th win. He is the first ACC coach to win 700 games.

Feb. 7, 1991: Carolina beats NC State, 92-70, in Chapel Hill. The night before, the same teams play in Raleigh, a 97-91 Wolfpack win. The Feb. 7 game, which is also Carolina's 1,500th victory, is re-scheduled from Jan. 15, 1991, because of the outbreak of the Gulf War.

March 10, 1991: Tournament MVP Rick Fox scores 25, Hubert Davis adds 17 and King Rice has seven assists and no turnovers as Carolina routs Duke, 96-74, in ACC championship game. Duke had won both regular-season games.

March 24, 1991: NCAA East Regional MVP Rick Fox and Hubert Davis each score 19 points as Carolina holds off Mark Macon and Temple, 75-72, to advance to the Final Four for the first time since 1982. Macon scores 31 and narrowly misses a long three-pointer at the buzzer that would have sent the game to overtime.

March 30, 1991: Hubert Davis leads all scorers with 25 points, but Carolina shoots 38 percent for the game (3 of 18 from three-point range) and falls to Kansas, 79-73, in Indianapolis in the Final Four.



DONALD WILLIAMS scored 25 points in both the national semifinal vs. Kansas and the championship game vs. Michigan to lead UNC to the NCAA title in 1993. No player since has scored 25 points in both the national semifinals and title game in the same Final Four.

The Jayhawks are coached by former UNC assistant **Roy Williams**.


Feb. 2, 1992: Derrick Phelps sets UNC record for steals with nine in 86-76 win at Georgia Tech.

Feb. 5, 1992: In a game most remembered for blood streaming down the back of **Eric Montross'** head, UNC beats defending NCAA champion and No. 1 Duke, 75-73, causing the students to rush the floor for the first time ever at the Smith Center.

Feb. 8, 1992: Carolina trails Wake Forest by 22 points but rallies for an 80-78 win on **Brian Reese's** buzzer-beating jumper. The Deacons led by 11 with 6:17 to play, before a 10-0 run by UNC. Davis led the Tar Heels with 30.

Dec. 29, 1992: Jalen Rose's offensive rebound basket at the buzzer gives No. 6 Michigan a 79-78 win over No. 5 Carolina in the semifinals of the Rainbow Classic in Honolulu. The teams would meet again later that season.

Jan. 27, 1993: Florida State leads by 17 at halftime and 73-54 with less than nine minutes to play. Carolina reels off 15 straight points, however, and takes the lead for good on a **George Lynch** steal and dunk with just under two minutes to play. **Donald Williams** seals the win at the free throw line as UNC outscores the Seminoles, 28-4, over the last nine minutes.



VINCE CARTER led Carolina to ACC titles and Final Fours in 1997 and 1998. Carter retired from the NBA after the 2019-20 season, his 22nd, an all-time NBA record.

March 28, 1993: Cincinnati's Nick Van Exel scores 21 first-half points and the Bearcats lead Carolina by as many as 15 in the first half. Then **Derrick Phelps** clamps down on Van Exel and East Regional MVP **George** Lynch scores 21 and grabs 14 rebounds in 75-68 overtime win to send Carolina to the Final Four. Lynch had 22 against Arkansas in the regional semifinal. **Donald Williams** had 22 and 20 in the two regional games.

April 5, 1993: Final Four MVP Donald Williams score 25 points for the second Final Four game in a row, Montross scores 16 and **George Lynch** posts his fourth straight double-double as Carolina avenges earlier loss to Michigan with 77-71 victory. The win gives **Dean Smith** his second NCAA championship. Williams hits 5 of 7 three-pointers in both Final Four games, including a 78-68 win over Roy Williams-led Kansas in the semifinal.

Feb. 3, 1994: Carolina prevails, 89-78, in the first-ever meeting against Duke in which the schools are ranked 1-2 in the country. Second-ranked Tar Heels get 18 points, six assists and no turnovers from senior guard **Derrick Phelps**.

March 12, 1994: ACC Tournament classic as UNC erases five-point deficit late in regulation and beats Wake Forest, 86-84 in overtime. Dante Calabria send the game to overtime and Jerry Stackhouse wins it. It is Dean Smith's 800th win.

March 20, 1994: No. 1 Carolina is knocked out of the NCAA Tournament in the second round, 75-72, by Boston College.

Feb. 2, 1995: Jerry Stackhouse (25), Rasheed Wallace (25) and Donald Williams (24) combined for 74 points as Carolina beats Duke, 102-100, in double overtime. Blue Devil guard Jeff Capel sends the game into second overtime with a halfcourt three-pointer, but a Jeff McInnis steal and basket provides the winning margin for UNC.

March 11-12, 1995: Rasheed Wallace scores 33 in overtime win over Maryland in ACC semifinals, then sprains an ankle late in the championship game against Wake Forest. The Deacons, led by 37 points from Randolph Childress, beat Carolina, 82-80, in overtime.

March 25, 1995: No. 4 Carolina beats No. 2 Kentucky, 74-61, in Birmingham to advance to Final Four. Regional MVP Jerry Stackhouse has 18 points, 12 rebounds, six assists, two steals and two blocks. UNC falls to Arkansas in the Final Four, in part due to a leg injury Stackhouse suffers 12 seconds into the national semifinal.

Jan. 8, 1997: Carolina leads Maryland in Chapel Hill by 22, but the Terps outscore UNC, 41-9, to win 85-75. UNC would begin ACC play 0-3 and avoids an 0-4 start by outscoring NC State 12-0 in the final two minutes of a 59-56 win on Jan. 15.

Feb. 12, 1997: Ed Cota's baseline floater with 4.5 seconds to play gives Carolina a 45-44 win at NC State. It is the fewest points ever by Carolina in a **Dean Smith** victory.

March 8-9, 1997: ACC Tournament MVP Shammond Williams scores 24 in semifinals vs. Wake Forest and 23 in championship vs. NC State as Carolina wins ACC Tournament for 13th and final time under **Dean Smith**.

March 15, 1997: Carolina beats Colorado, 73-56, in NCAA Tournament second round in Winston-Salem. The news of the day is **Dean Smith's** 877th win, breaking Adolph Rupp's all-time record for coaches.

March 23, 1997: Shammond Williams scores 22 and Vince Carter adds 18 as Carolina beats Louisville, 97-74, to send **Dean Smith** to his 11th Final Four. Smith would coach his final game, a 66-58 loss to Arizona, in Indianapolis on March 29, 1997.

Oct. 9, 1997: Dean Smith retires after 36 years as head coach. Bill Guthridge, Smith's assistant for 30 years, is named head coach. Guthridge leads UNC to a 34-4 record, ACC title and Final Four berth, and is named National Coach of the Year.

Feb. 5, 1998: Antawn Jamison, the 1998 National Player of the Year, scores 35 points as No. 2 Carolina beats No. 1 Duke, 97-73.

Feb. 8, 1998: Shammond Williams scores 42 in 107-100 double overtime win at Georgia Tech.

Feb. 11, 1998: Carolina wins its 1700th game, a 60-45 victory at Virginia.

March 8, 1998: Antawn Jamison shakes off a leg injury and earns ACC Tournament MVP honors with 22 points and 18 rebounds. The Tar Heels score last 15 points in 83-68 win over top-ranked Duke in ACC Tournament championship. Carolina later advances to Final Four as the top-ranked team with a 75-64 win over Connecticut, but is upset by 7th-ranked Utah, 65-59.

March 19, 2000: Joseph Forte scores 17 points and Cota has 10 assists to lead No. 8 seed Carolina to a 60-53 win over top seed Stanford in the NCAA second round.

March 24-26, 2000: Wins over Tennessee and Tulsa send Bill Guthridge to his second Final Four in three years as head coach. Freshman Joseph Forte scores 28 in 59-55 regional final win over Tulsa. Guthridge retires in June 2000 with a three-year record of 80-28.


Nov. 10-11, 2000: Carolina beats Winthrop, 66-61, in **Matt Doherty's** first game as head coach. The next night, **Joseph Forte** drops 38 on Tulsa to set the Smith Center scoring record (since broken).

Dec. 4/17, 2000: Brendan Haywood and **Jason Capel** post triple-doubles in wins over Miami and Buffalo, respectively.

Feb. 1, 2001: Brendan Haywood hits two free throws with one second to play to give UNC an 85-83 win at Duke. **Joseph Forte** is sensational with 24 points, 16 rebounds, six assists and three steals.

Jan. 9, 2002: Juan Dixon scores 29 as Maryland beats UNC, 112-79, the most points ever allowed by Carolina in a regulation game. The Tar Heels would finish the year 8-20, missing the NCAA Tournament for the first time since 1974.

Nov. 18, 2002: Rashad McCants scores 28 points in his freshman debut and starts with Raymond Felton and Sean May – the first time in history the Tar Heels start three freshmen – in 85-55 win over Penn State.



TYLER ZELLER, ERIC MONTROSS and SEAN MAY – each player came to Chapel Hill from Indiana and led the Tar Heels to national championships, in 2009, 1993 and 2005, respectively.

Nov. 27, 2002: Rashad McCants scores 25 as Tar Heels upset Roy Williams and No. 2 Kansas, 67-56, in Preseason NIT semifinals. UNC knocks off Stanford two nights later to win the title.

Feb. 8, 2003: Jawad Williams scores 20 in 61-60 win over Florida State, making UNC the first school with 500 ACC victories.

March 14, 2003: Three weeks after losing by 40 points at Maryland, Carolina upsets the Terps, 84-72, in ACC quarterfinals behind 25 points from Jawad Williams and 20 points, 10 assists from Raymond Felton.

April 14, 2003: Roy Williams is announced as Carolina's 19th head coach and just the fifth since 1952.

Nov. 22, 2003: Carolina beats Old Dominion, 90-64, in **Roy Williams'** first game as head coach. Williams took over the program on April 14, 2003, two weeks after Doherty resigned. Doherty went 53-43 in three seasons.

Dec. 7, 2003: Raymond Felton sets a UNC record with 18 assists against George

Dec. 20, 2003: Chris Paul leads Wake Forest to 119-114 triple overtime win over Carolina.

Jan. 17, 2004: No. 9 Carolina beats No. 1 Connecticut, 86-83, as Rashad McCants scores 27, including UNC's final 10 points. His three-pointer with six seconds to play beats the Huskies, who later that year win the NCAA title.

March 6, 2005: Marvin Williams' three-point play with 17 seconds left gives Carolina a 75-73 win over Duke as the Tar Heels clinch first in the ACC regular-season standings outright for the first time since 1993. Sean May has a game-high 26 points and 24 rebounds, the most ever by a player in the Smith Center.

March 27, 2005: Sean May earns Syracuse Regional MVP honors with 29 points and 12 rebounds in an 88-82 win over Wisconsin that sends Roy Williams to the Final Four for the first time as UNC's head coach. Rashad McCants hits a go-ahead three-pointer late and blocks a Badger three-point attempt to preserve the win.

April 2, 2005: Senior captain Jawad Williams scores 20 points and the Tar Heels hold Michigan State to 29 percent shooting from the floor in the second half in an 87-71 UNC win in the national semifinals.

April 4, 2005: Marvin Williams tips in the game-winner with 1:17 to play, Final Four MVP Sean May has a game-high 26 points and Raymond Felton makes key plays down the stretch as No. 2 Carolina beats No. 1 Illinois, 75-70, to win UNC's fourth NCAA title and the first for Roy Williams. Felton hits a three to break a 65-all tie, then adds a steal and three clutch free throws in the final minute. The Illini went 12 for 40 from three-point range.

June 28, 2005: Carolina becomes the first school to have four lottery selections in one NBA Draft as Marvin Williams (2), Raymond Felton (5), Sean May (13) and Rashad McCants (14) go in the first 14 picks.

Feb. 15, 2006: Tyler Hansbrough sets the Smith Center scoing record and an ACC-freshman-record with 40 points in an 82-75 win over Georgia Tech in the Smith Center.

March 4, 2006: Carolina beats No. 1 Duke 83-76 on Senior Night in Durham. The Tar Heels' four freshmen (Bobby Frasor, Marcus Ginyard, Danny Green and Hansbrough) outscored Duke's four seniors (including first-team All-Americas J.J. Redick and Shelden Williams), 55-51.


Dec. 9, 2006: Tyler Hansbrough scores 24 and Carolina routs High Point, 94-69, to give **Roy Williams** his 500th win as a college head coach. Williams reached the mark in his 19th season, faster than any coach in history.

March 11, 2007: Brandan Wright becomes the fifth freshman to win ACC Tournament MVP honors after leading UNC to its first ACC title since 1998. Wright had 20 points in the semifinal and 16 in the championship against NC State.

March 16, 2008: Wayne Ellington scores 24 points as Carolina wins its 17th ACC Tournament with an 86-81 win over Clemson.



TYLER HANSBROUGH is the ACC's all-time leading scorer, Carolina's all-time leading rebounder, led UNC to the 2009 national title and is the most decorated Tar Heel player in history.



On Veterans Day 2011 (11/11/11) the Tar Heels beat Michigan State on the deck of the active U.S. aircraft carrier USS Carl Vinson, which was docked at the naval base in San Diego.

March 23, 2008: Tyler Hansbrough breaks Christian Laettner's ACC record for career free throws against Arkansas in the NCAA Tournament second round in Raleigh, N.C. Hansbrough set the UNC record on Feb. 3 at Florida State.

March 29, 2008: Tyler Hansbrough has 28 points and 13 rebounds and is named East Regional MVP as UNC beats Louisville to reach its 17th NCAA Final Four.

Dec. 18, 2008: Tyler Hansbrough scores with 7:42 to play in the first half against Evansville for his 2,292nd point, breaking Phil Ford's UNC scoring record.

Feb. 28, 2009: Tyler Hansbrough makes his 906th career free throw in UNC's win over Georgia Tech, breaking Dickie Hemric's (Wake Forest) NCAA record, set in 1955. Hansbrough finishes his career with 982 made free throws.

March 19, 2009: Tyler Hansbrough sinks a free throw in the first half of the NCAA Tournament first round win over Radford, giving him 2,770 points and breaking J.J. Redick's (Duke) ACC scoring mark. He passed Larry Bird in the national semifinal win over Villanova and finished with 2,872 points, 12th in NCAA history.

March 29, 2009: Ty Lawson, the 2009 Bob Cousy Award winner, scores 19 points and earns South Regional MVP honors as No. 1 seed UNC beats No. 2 seed Oklahoma, 72-60, in Memphis, Tenn., to send the Tar Heels to their record 18th Final Four.

April 6, 2009: Final Four MVP Wayne Ellington scores 17 of his 19 points in the first half, Ty Lawson has a game-high 21 points and sets a Final Four record with eight steals, and Tyler Hansbrough scores 18 points to cap his brilliant career as the Tar Heels beat Michigan State, 89-72, in Detroit to win the national champion-ship. Ellington sets a Final Four record by making 8 of 10 three-pointers in the two games. Carolina leads the Spartans, 55-34, at the half, setting championship game records for most points in a first half and largest lead at the break.

March 2, 2010: Marcus Ginyard registers his first career double-double with 12 points and 12 assists as Carolina beats Miami, 69-62, to become the second school in NCAA history to win its 2,000th game.

April 1, 2010: Forward **Deon Thompson** plays in his NCAA record-setting 152nd career game (since broken) as the Tar Heels fall to Dayton, 79-68, in Madison Square Garden in the NIT championship game.

March 12, 2011: Harrison Barnes scores 40 points, an ACC Tournament record for freshmen, to lead the Tar Heels to a 92-87 overtime win in the semifinals over Clemson. Carolina advanced to the title game despite trailing by 19 points in the second half in the quarterfinals against Miami and by 10 at halftime against the Tigers.

March 18, 2011: Tyler Zeller scores 32 points, John Henson has 28 points, 11 rebounds and six blocks and Harrison Barnes adds 24 points as UNC beats Long Island, 102-87, in the NCAA second round. Henson is the first Tar Heel to ever have at least 25 points, 10 rebounds and five blocks in an NCAA Tournament game.

March 20, 2011: Freshman point guard Kendall Marshall hands out 14 assists as Carolina beats Washington, 86-83, to advance to the Sweet 16. The 14 assists are the most ever by a Tar Heel in the NCAA Tournament.

Nov. 11, 2011: Top-ranked Carolina beats Michigan State, 67-55, on the deck of the aircraft carrier USS Carl Vinson in San Diego, Calif. **Harrison Barnes** (17) leads all scorers in the game played in front of President Barack Obama and thousands of U.S. military personnel.

March 3, 2012: Kendall Marshall's 20 points and 10 assists and double-doubles by Tyler Zeller and John Henson lead UNC to an 88-70 win at Duke to clinch Carolina's 29th ACC regular-season title.

Feb. 29 and March 9, 2012: Sophomore Kendall Marshall sets the UNC single-season assist record in the final home game of the season against Maryland, then breaks the ACC mark 10 days later in the ACC Tournament in Atlanta. Marshall finishes the season with 351 assists, fourth-most in NCAA history, and wins the Bob Cousy Award as the best point guard in the nation.



WAYNE ELLINGTON scored 17 first-half points to earn Final Four MOP honors in 2009.

March 22, 2013: P.J. Hairston scores a game-high 23 points and Carolina defeats Villanova, 78-71, in the second round of the NCAA Tournament. It's the 23rd straight NCAA Tournament that a Roy Williams-coached team has won a game in the championship. The win is also the 700th of Williams's career.

Dec. 4, 2013: Kennedy Meeks leads five Tar Heels in double-figure scoring with 15 points as Carolina wins at #1 ranked Michigan State, 79-65. The win was UNC's 13th against teams ranked #1 in the AP poll, an NCAA record, and the fifth time the Tar Heels beat #1 on their home court.

Feb. 20, 2014: Leslie McDonald scores a game-high 21 points, including the goahead basket with 3:54 to play, and Marcus Paige scores all 13 of his points in the second half in UNC's 74-66 win over Duke. The game was originally scheduled for February 12th, but was postponed eight days due to a winter storm. The Tar Heels are the first team to ever post wins over each of the top four teams in the preseason AP poll (Michigan State, Kentucky, Louisville and Duke).

Feb. 26, 2014: Marcus Paige scores 31 of his 35 points in the second half and overtime in an 85-84 win at NC State. Paige scores 10 of UNC's 14 points in overtime, including the game-winning basket after a full-court drive with 0.9 seconds to play.



JUSTIN JACKSON was the 2017 ACC Player of the Year and a consensus first-team All-America, leading the Tar Heels to the national title.



MARCUS PAIGE scored 10 of his 35 points in overtime, including the game-winnng drive with less than a second to play in a 2014 win over NC State in Raleigh.

March 13, 2015: Freshman Justin Jackson scores 22 points to lead No. 5 seed Carolina in a 71-67 win over No. 1 seed Virginia and send the Tar Heels to the ACC Tournament championship game. The victory marked the first time UNC defeated two higher seeded opponents in one ACC Tournament. A day earlier, UNC beat No. 4 Louisville, 70-60, in the quarterfinals.

Jan. 4, 2016: Brice Johnson scores 39 points and grabs 23 rebounds and Marcus Paige has 30 points in a 106-90 win at Florida State. It is the first time two Tar Heels score 30 points since 1998 and ties the fifth-most points in a game by two players in UNC history. It is the first 30-point, 20-rebound game by a Tar Heel in 40 years. Johnson joins Billy Cunningham as the only Tar Heels with at least 39 points and 23 rebounds in the same game.

March 5, 2016: Brice Johnson leads Carolina with 18 points and 21 rebounds and the Tar Heels out-rebound Duke, 64-29, in a 76-72 win in Durham to clinch UNC's 30th ACC regular-season championship.

March 12, 2016: Tournament MVP Joel Berry II has 19 points, Justin Jackson has a key steal and dunk and Carolina beats fourth-ranked Virginia, 61-57, to win the Tar Heels' 18th ACC Tournament championship. Carolina holds the Cavaliers to 36.5 percent shooting, including the ACC Player of the Year to 6 of 22 from the floor.

March 27, 2016: Carolina shoots a season-high 61.5 percent from the floor and out-rebounds Notre Dame, 32-15, in an 88-74 win that sends the Tar Heels to their 19th Final Four. East Regional MVP Brice Johnson has 25 points and 12 rebounds to set the UNC single-season record with his 23rd double-double. It is UNC's highest field goal percentage ever in an NCAA regional final.

April 2, 2016: Marcus Paige hits three three-point field goals in the last 10 minutes and the Tar Heels shoot 60 percent from the floor in the second half to beat Syracuse, 83-66, in the national semifinals in Houston in front of 75,505 at NRG Stadium, the largest crowd ever to see a UNC basketball game. The 17-point margin of victory equals Carolina's largest in a Final Four game. Joel Berry II has 10 assists, tying the most ever by a Tar Heel in the national semifinals.

April 4, 2016: Villanova's Kris Jenkins hits a three-pointer as time expires to lead the Wildcats to a 77-74 win over UNC in the national championship game. Marcus Paige leads all players with 21 points and six assists and hit an off-balance three with 4.7 seconds to play to tie the game at 74. Villanova leads by 10 before UNC goes on a 17-7 rally to tie the game. Carolina sets an NCAA championship game record by making 11 of 17 three-point attempts, a record percentage of .647. Joel Berry II is 4 for 4 from three-point range, the second-best long-range effort in NCAA championship game history.

Dec. 17, 2016: Justin Jackson scores a career-high 34 points, but Kentucky freshman Malik Monk nets 47 as the Wildcats edge the Tar Heels, 103-100, in Las Vegas. It's just the second time UNC loses when scoring 100 points and the first time UNC loses in regulation when scoring 100.

Jan. 8, 2017: Carolina scores a series-best 107 points and beats NC State by 51, its largest win over the Wolfpack since 1921, and its largest win ever in an ACC game. The game is delayed one day by an ice storm.



LUKE MAYE's game-winner with 0.3 seconds to play gave Carolina a 75-73 win over Kentucky in the 2017 NCAA South Region final and sent UNC to its 20th Final Four. Two victories later, the Tar Heels had won their sixth NCAA Tournament championship.

Jan. 16, 2017: Carolina beats Syracuse, the 800th win in Roy Williams' career. He wins his 800th in fewer seasons (29) and the second-fewest games in NCAA history.

March 26, 2017: Luke Maye hits a jump shot with 0.3 seconds to play to beat second-seed and sixth-ranked Kentucky, 75-73, to win the NCAA South Regional and advance to the Final Four for an unprecedented 20th time. Maye is the first non-starter to win NCAA Regional Most Outstanding Player honors since 1996. He scores a career-high 16 points and has 12 rebounds against Butler in the Sweet 16 and sets another career high against Kentucky with 17 points, including the gamewinner. Kennedy Meeks grabs a career-high 17 rebounds against the Wildcats.

April 1, 2017: Kennedy Meeks ties his career high with 25 points and grabs 14 rebounds in UNC's 77-76 win over Oregon in the national semifinals.

April 3, 2017: Joel Berry II scores a gamehigh 22 points, Isaiah Hicks hits a clutch basket with 26 seconds to play and Kennedy Meeks has a key offensive rebound, block and steal in the final 53 seconds to lead Carolina to a 71-65 win over No. 1 seed Gonzaga to win the 2017 NCAA championship. Berry wins Final Four Most Outstanding Player honors, becoming the first player since Bill Walton to score 20 points in back-to-back national championship games. The NCAA Tournament title is Roy Williams' third and UNC's sixth.

Nov. 15, 2017: Carolina beats Bucknell for **Roy Williams'** 400th win as Carolina's head coach. He becomes the first coach in NCAA history to win 400 games at two schools.

Feb. 5, 2019: Luke Maye led the Tar Heels with 31 points in a 113-96 win over NC State. The 113 points were the most by UNC against NC State. Maye became the first Tar Heel to score 30 points three different times against the Wolfpack.



CAMERON JOHNSON made a career-high 11 field goals and scored 26 points as Carolina beat Duke in Durham, 88-72, in 2019. It was Carolina's 14th win over an AP No. 1-ranked team — an NCAA record — and the eighth win over a No. 1 opponent for Roy Williams, also an NCAA record.

REGULAR-SEASON CONFERENCE CHAMPIONSHIPS

School	Titles
Kansas (Missouri Valley, Big 8, Big 12)	62
Kentucky (Southern, SEC)	54
North Carolina (Southern, ACC)	38
Penn (Ivy)	38
Utah (four conferences)	32

MOST 1,000-POINT SCORERS All Schools	
North Carolina	78
Louisville	69
Villanova	68
Duke	67
Notre Dame	65
Syracuse	64
Kansas	62
Kentucky	60
Ohio State	59
LaSalle	57
St. Joseph's	57
Rhode Island	57
UCLA	57

Feb. 20, 2019: Luke Maye had 30 points and 15 rebounds to lead UNC to an 88-72 win at No. 1-ranked Duke. It was Carolina's 14th win and Roy Williams' eighth over an opponent ranked No. 1 in the AP Poll (both NCAA records). Maye joined Elvin Hayes of Houston as the only players in college basketball history to have 30/15 in a win over the No. 1 team in the nation. Maye also became the first Tar Heel to ever score 30 points at both NC State and Duke and the second Tar Heel ever with 30/15 against the Blue Devils (with Billy Cunningham in 1963).

Feb. 26-March 2, 2019: Coby White hit six threes and scored 34 points in a 93-85 win over Syracuse to become the first Tar Heel freshman to score 30 points three times (also had 33 against Texas and Miami). In the next game at Clemson, White and Cameron Johnson became the first Tar Heel pair to both make six three-pointers in a game in an 81-79 Carolina victory. White became the first Tar Heel to ever make six 3FGs in consecutive games.

Nov. 6, 2019: Cole Anthony breaks the ACC record for scoring in a debut when he makes six threes and scores 34 points in a 76-65 win over Notre Dame.

Jan. 25, 2020: Carolina beats Miami, 94-71, the 880th career win for **Roy Williams**, who moves into fourth place in all-time wins by a Division I head coach.

Nov. 25, 2020: Carolina beats College of Charleston, 79-60, in the first game of the season. The game was played at the Smith Center in front of approximately 100 family members, the crowd size limited due to Covid-19 safety protocols. Freshman guard **Caleb Love** led UNC with 17 points.

Feb. 20, 2021: Carolina freshmen scored 73 of the team's 99 points in a 45-point rout of Louisville. The 73 points, led by **Day'Ron Sharpe's** 21, were the most ever in a game by Tar Heel freshmen.

Feb. 27, 2021: Carolina's 78-70 win over Florida State was the 900th career win for head coach **Roy Williams.** Williams won his 900th game in fewer games (1,161) and seasons (33) than any coach with 900 career wins.

It was the first time in the 2020-21 season that fans other than family and close friends were allowed to attend a game in the Smith Center. Just over 3,200 fans were permitted to attend and saw UNC overcome a 16-point deficit to win.

It also marked the first time in UNC history all four players to score in double figures were freshmen.

March 10, 2021: Carolina's 101-59 second round win over Notre Dame was UNC's largest margin of victory (42) in ACC Tournament history (and the second-largest by any team in ACC Tournament history). Armando Bacot led UNC with 20 points.



March 11, 2021: RJ Davis scored 19 points in UNC's 81-73 win over Virginia Tech in the ACC quarterfinals in Greensboro. It was the 903rd and final win in Roy Williams' 33-year head coaching career.

It also marked the first time UNC played an opponent in an ACC Tournament it did not play in the regular season. The one scheduled game between the Tar Heels and Hokies on Feb. 16 was canceled due to Covid-19 safety protocols in the VT program.

April 1, 2021: Roy Williams announced his retirement after 33 seasons as a college head coach. He retired with a 903-264 record, including 485-163 from 2003-21 as head coach of the Tar Heels.

April 5, 2021: Hubert Davis is named the 20th head coach of the Tar Heels. Davis is the first Black head coach in the program's history and the fourth former player to serve as head coach. Davis played for Dean Smith from 1988-92 and was an assistant

coach for nine years on Roy Williams' staff from 2012-21.

October 2021: Carolina is one of two schools (with UCLA) with four honorees on the NBA's 75 Greatest Players list to commemmorate the league's 75th year – Billy Cunningham, Michael Jordan, Bob McAdoo and James Worthy. Twenty-five years ago, UNC, Houston and LSU were the only schools with three players on the NBA's 50 Greatest Players list (Cunningham, Jordan and Worthy).

CAROLINA'S McDONALD'S ALL-AMERICAS

R.J. Davis	2020
Walker Kessler	2020
Caleb Love	2020
Day'Ron Sharpe	2020
Cole Anthony	2019
Armando Bacot	2019
Nassir Little	2018
Coby White	2018
Tony Bradley	2016
Joel Berry II	2014
Justin Jackson	2014
Theo Pinson	2014
Isaiah Hicks	2013
Kennedy Meeks	2013
Marcus Paige	2012
P.J. Hairston	2011
James Michael McAdoo	2011
Harrison Barnes	2010
Reggie Bullock	2010
Kendall Marshall	2010
John Henson	2009
Dexter Strickland	2009

David Wear	2009
Travis Wear	2009
Ed Davis	2008
Larry Drew II	2008
Tyler Zeller	2008
Wayne Ellington	2006
Ty Lawson	2006
Brandan Wright	2006
Bobby Frasor	2005
Danny Green	2005
Tyler Hansbrough	2005
Marvin Williams	2004
Raymond Feton	2002
Sean May	2002
Rashad McCants	2002
Jawad Williams	2001
Neil Fingleton	2000
Joseph Forte	1999
Ronald Curry	1998
Jason Capel	1998
Kris Lang	1998
Brendan Haywood	1997

Ed Cota	1996
Vasco Evtimov	1996
Vince Carter	1995
Antawn Jamison	1995
Jeff McInnis	1993
Jerry Stackhouse	1993
Rasheed Wallace	1993
Serge Zwikker	1992
Donald Williams	1991
Eric Montross	1990
Derrick Phelps	1990
Brian Reese	1990
Clifford Rozier	1990
George Lynch	1989
Matt Wenstrom	1989
King Rice	1987
Pete Chilcutt	1986
J.R. Reid	1986
Scott Williams	1986
Steve Bucknall	1985
Jeff Lebo	1985
Kevin Madden	1985

Dave Popson	1983
Kenny Smith	1983
Joe Wolf	1983
Brad Daugherty	1982
Curtis Hunter	1982
Michael Jordan	1981
Buzz Peterson	1981
Matt Doherty	1980
Sam Perkins	1980
Jim Braddock	1979
James Worthy	1979
Pete Budko	1977
Al Wood	1977

79 high school players who went on to play for the Tar Heels have earned McDonald's All-America honors



YEAR-BY-YEAR SUMMARY

ar	W–L						Head Coach	Captains Markin Bitch
10–11 11–12	7-4						Nat Cartmell	Marvin Ritch
12–13	4-5 4-7						Nat Cartmell	Junius Smith Ben Edwards
12–13 13–14	10-8						Nat Cartmell Nat Cartmell	Meb Long
15 14							Nat Outtillell	MCD Long
14–15	South Atla 6-10	antic Intercollegiate 9th	Athletic Association				Charles Doak	Meb Long
15–16	12-6	5th					Charles Doak	John Johnson
6-17	5-4	7th					Howell Peacock	George Tennent
7–18	9-3	3rd					Howell Peacock	George Tennent
18–19	9-7	7th					Rennie Cuthbertso	
19–20	8-9	8th					Maj. Fred Boye	Billy Carmichael
20–21	12-8	4th					Maj. Fred Boye	Carlyle Shepard
		Southern						
r	Overall W-L	Conference W–L	SC Tournament Finish			Postseason Results	Head Coach	Captains
21–22	15-6	3-3, Tied 7th	Champion			Results	No Coach	Cartwright Carmichael
22–23	15-1	5-0, 1st	Second Round				No Coach	Monk McDonald
23–24	26-0	7-0, 2nd	Champion				Norman Shepard	Winton Green
24–25	20-5	6-2, Tied 2nd	Champion				Monk McDonald	Jack Cobb
25–26	20-5	6-2, 4th	Champion				Harlan Sanborn	Bill Dodderer
26–27	17-7	7-2, 8th	Semifinalist				James Ashmore	Bunn Hackney
27–28	17-2	7-2, 5th 7-1, Tied 3rd	Round of 16				James Ashmore	Billy Morris
28–29	17-8	12-2, 2nd	Quarterfinalist				James Ashmore	Rufus Hacknev
29–30	14-11	4-7, 16th	Round of 16				James Ashmore	Puny Harper
30–31	15-9	6-6, Tied 9th	Quarterfinalist				James Ashmore	Artie Marpet
31–32	16-5	6-4, Tied 5th	Finalist				George Shepard	Tom Alexander
32–33	12-5	6-3, Tied 5th	Semifinalist				George Shepard	Wilmer Hines
33–34	18-4	12-2, Tied 2nd	Semifinalist				George Shepard	Dave McCachren
34–35	23-2	12-2, fied 2fid	Champion				George Shepard	Stewart Aitken
35–36	21-4	13-3, 2nd	Champion				Walter Skidmore	Jim McCachren
36–37	18-5	14-3, 2nd	Finalist				Walter Skidmore	Earl Ruth
87–38	16-5	13-2, 1st	Quarterfinalist				Walter Skidmore	Earl Ruth
38–39	10-11	7-7, 7th	First Round				Walter Skidmore	Bill McCachren
39–40	23-3	11-2, 2nd	Champion				Bill Lange	Ben Dilworth
10–41	19-9	14-1, 1st	Quarterfinalist			NCAA Final 8	Bill Lange	George Glamack
41–42	14-9	9-5, 7th	Quarterfinalist			NOAA I IIIai O	Bill Lange	Bob Rose
12–43	12-10	8-9, 11th	Did Not Compete				Bill Lange	George McCachren, George Pay
43–44	17-10	9-1, 1st	Finalist				Bill Lange	Game Captains
44–45	22-6	11-3, 4th	Champion				Ben Carnevale	Game Captains
45–46	30-5	13-1, 1st	Semifinalist			NCAA Finalist	Ben Carnevale	Jim Hayworth
46–47	19-8	10-2, 2nd	Finalist			INCAA I IIIaiist	Tom Scott	Jim Hamilton, Jim White
47–48	20-7	11-4, 3rd	Semifinalist				Tom Scott	Bob Paxton
48–49	20-7	13-5, 3rd	Semifinalist				Tom Scott	Dan Nyimicz
49–50	17-12	13-6, 5th	Quarterfinalist				Tom Scott	Nemo Nearman
50–51	12-15	9-8, 9th	Did Not Compete				Tom Scott	Hugo Kappler, Charlie Thorne
51–52	12-15	8-11, 11th	Did Not Compete				Tom Scott	Howard Deasy
52–53	17-10	15-6, 8th	Quarterfinalist				Frank McGuire	Vince Grimaldi, Jack Wallace
JZ-JJ	17-10	6 1sts	8 SoCon Tournamen	t Championships			Trank Weduire	villee diffilatel, Jack Wallace
	Overall	ACC	ACC Tournament	Writers'	Coaches'	Postseason		
r	W-L	W-L	Finish	Poll	Poll	Results	Head Coach	Captains
53–54	11-10	5-6, 5th	Quarterfinalist				Frank McGuire	
54-55	10-11	8-6, Tied 4th	Quarterfinalist	1 24	110		Frank McGuire	Al Lifson, Paul Likins
55–56	18-5	11-3, Tied 1st	Semifinalist	13th	11th	NOAA OL	Frank McGuire	Jerry Vayda
56–57	32-0	14-0, 1st	Champion	1st	1 St	NCAA Champion	Frank McGuire	Lennie Rosenbluth
57–58	19-7	10-4, Tied 2nd	Finalist	13th	12th	NOAA 1-+ D I	Frank McGuire	Pete Brennan
58–59	20-5	12-2, Tied 1st	Finalist	9th	6th	NCAA 1st Rd.	Frank McGuire	Danny Lotz
59–60	18-6	12-2, Tied 1st	Semifinalist	T-H-	14th		Frank McGuire	Harvey Salz
60–61	19-4	12-2, 1st	Did Not Compete	5th	6th		Frank McGuire	Doug Moe, York Larese, Dick Kepley
61–62	8-9	7-7, Tied 4th	Quarterfinalist				Dean Smith	Jim Hudock
62–63	15-6	10-4, 3rd	Semifinalist				Dean Smith	Larry Brown, Yogi Poteet
63–64	12-12	6-8, 5th	Semifinalist				Dean Smith	Mike Cooke, Charlie Shaffer
64–65	15-12	10-4, Tied 2nd	Quarterfinalist				Dean Smith	Billy Cunningham
55–66	16-11	8-6, Tied 3rd	Semifinalist				Dean Smith	Bob Bennett, John Yokley
	26-6	12-2, 1st	Champion	4th	3rd	NCAA 4th Place	Dean Smith	Tom Gauntlett, Bobby Lewis
66–67	28-4	12-2, 1st	Champion	4th	4th	NCAA Finalist	Dean Smith	Larry Miller
	27-5	12-2, 1st	Champion	4th	2nd	NCAA 4th Place	Dean Smith	Joe Brown, Bill Bunting,
57-68	2,0	12 2, 130	onampion	701	ZIIG	NOW THE FIGURE	Dean onnen	Rusty Clark, Dick Grubar,
67-68			Quarterfinalist			NIT First Round	Dean Smith	Gerald Tuttle Jim Delany, Eddie Fogler,
66–67 67-68 68-69	18-9	9-5. Tied 2nd						Charlie Scott
67-68 68-69 69-70	18-9	9-5, Tied 2nd		4.6.1	1 2+6	NIT Champion	Dean Smith	Lee Dedmon, Dale Gipple
67-68 68-69 69-70 70-71	26-6	11-3, 1st	Finalist	13th	13th			
57-68 58-69 59-70 70-71 71-72	26-6 26-5	11-3, 1st 9-3, 1st	Champion	2nd	2nd	NCAA 3rd Place	Dean Smith	Steve Previs, Dennis Wuycik
57-68 58-69 59-70 70-71 71-72 72-73	26-6 26-5 25-8	11-3, 1st 9-3, 1st 8-4, 2nd	Champion First Round	2nd 11th	2nd 12th	NIT 3rd Place	Dean Smith	Donn Johnston, George Karl
57-68 58-69 59-70 70-71 71-72 72-73 73-74	26-6 26-5 25-8 22-6	11-3, 1st 9-3, 1st 8-4, 2nd 9-3, Tied 2nd	Champion First Round Semifinalist	2nd 11th 12th	2nd 12th 8th	NIT 3rd Place NIT First Round	Dean Smith Dean Smith	Donn Johnston, George Karl Darrell Elston, Bobby Jones
57-68 58-69 69-70 70-71 71-72	26-6 26-5 25-8	11-3, 1st 9-3, 1st 8-4, 2nd	Champion First Round	2nd 11th	2nd 12th	NIT 3rd Place	Dean Smith	Donn Johnston, George Karl Darrell Elston, Bobby Jones Mickey Bell, Brad Hoffman,
57-68 58-69 59-70 70-71 71-72 72-73 73-74	26-6 26-5 25-8 22-6	11-3, 1st 9-3, 1st 8-4, 2nd 9-3, Tied 2nd	Champion First Round Semifinalist	2nd 11th 12th	2nd 12th 8th	NIT 3rd Place NIT First Round	Dean Smith Dean Smith	Donn Johnston, George Karl Darrell Elston, Bobby Jones

Year 1976-77	Overall W-L 28-5	W–L 9-3, 1st	ACC Tournament Finish Champion	Writers Poll 5th	Coaches Poll 3rd	Postseason Results NCAA Finalist	Head Coach Dean Smith	Captains Bruce Buckley, Woody Coley Walter Davis, John Kuester,	
1077 70	02.0	0.0.1.1	0 .t. 1. 1	1.011	1011	NOAA 1 I D I	D 0 :II	Tommy LaGarde	
1977-78 1978-79	23-8 23-6	9-3, 1st 9-3, Tied 1st	Semifinalist	16th 9th	10th 3rd	NCAA 1st Rd. NCAA 2nd Rd.	Dean Smith Dean Smith	Phil Ford, Tom Zaliagiris	
1978-79	23-6	9-3, fied 1st	Champion	9th	3ra	NCAA ∠na ka.	Dean Smith	Dudley Bradley, Ged Doughton	
1979-80	21-8	9-5, Tied 2nd	Semifinalist	15th	15th	NCAA 2nd Rd.	Dean Smith	Dave Colescott, Mike O'Koren, John Virgil, Jeff Wolf, Rich Yonakor	
1980-81	29-8	10-4, 2nd	Champion	6th	6th	NCAA Finalist	Dean Smith	Pete Budko, Eric Kenny, Mike Pepper, Al Wood	
1981-82	32-2	12-2, Tied 1st	Champion	1st	1st	NCAA Champion	Dean Smith	Jeb Barlow, Jimmy Black, Chris Brust	
1982-83	28-8	12-2, Tied 1st	Semifinalist	8th	8th	NCAA Final 8	Dean Smith	Jim Braddock	
1983-84	28-3	14-0, 1st	Semifinalist	1st	1st	NCAA Sweet 16	Dean Smith	Matt Doherty, Cecil Exum, Sam Perkins	
1984-85	27-9	9-5, Tied 1st	Finalist	7th	7th	NCAA Final 8	Dean Smith	Buzz Peterson	
1985-86	28-6	10-4, 3rd	Quarterfinalist	8th	8th	NCAA Sweet 16	Dean Smith	Brad Daugherty, Steve Hale	
1986-87	32-4	14-0, 1st	Finalist	2nd	3rd	NCAA Final 8	Dean Smith	Kenny Smith, Joe Wolf	
1987-88	27-7	11-3, 1st	Finalist	7th	8th	NCAA Final 8	Dean Smith	Joe Jenkins, Ranzino Smith	
1988-89	29-8	9-5, Tied 2nd	Champion	5th	4th	NCAA Sweet 16	Dean Smith	Steve Bucknall, Jeff Lebo	
1989-90	21-13	8-6, Tied 3rd	Quarterfinalist			NCAA Sweet 16	Dean Smith	Kevin Madden, Scott Williams	
1990-91	29-6	10-4, 2nd	Champion	4th	4th	NCAA Final 4	Dean Smith	Pete Chilcutt, Rick Fox, King Rice	
1991-92	23-10	9-7, 3rd	Finalist	18th	12th	NCAA Sweet 16	Dean Smith	Hubert Davis	
1992-93	34-4	14-2, 1st	Finalist	4th	1st	NCAA Champion	Dean Smith	George Lynch, Henrik Rodl	
1993-94	28-7	11-5, 2nd	Champion	1st	9th	NCAA 2nd Rd.	Dean Smith	Eric Montross, Derrick Phelps	
1994-95	28-6	12-4, Tied 1st	Finalist	4th	3rd	NCAA Final 4	Dean Smith	Pearce Landry, Pat Sullivan, Donald Williams	
1995-96	21-11	10-6, 3rd	Quarterfinalist	25th	24th	NCAA 2nd Rd.	Dean Smith	Dante Calabria	
1996-97	28-7	11-5, Tied 2nd	Champion	4th	4th	NCAA Final 4	Dean Smith	Serge Zwikker, Shammond Williams	
1997-98	34-4	13-3, 2nd	Champion	1st	3rd	NCAA Final 4	Bill Guthridge	Shammond Williams, Makhtar Ndiaye	
1998-99	24-10	10-6, 3rd	Finalist	13th	18th	NCAA 1st Rd.	Bill Guthridge	Ademola Okulaja	
1999-00	22-14	9-7, Tied 3rd	Quarterfinalist		11th	NCAA Final 4	Bill Guthridge	Ed Cota	
2000-01	26-7	13-3, Tied 1st	Finalist	6th	10th	NCAA 2nd Rd.	Matt Doherty	Brendan Haywood	
2001-02	8-20	4-12, Tied 7th	Quarterfinalist				Matt Doherty	Jason Capel, Kris Lang	
2002-03	19-16	6-10, Tied 6th	Semifinalist			NIT Quarterfinalist	Matt Doherty	Jonathan Holmes, Will Johnson	
2003-04	19-11	8-8, 5th	Quarterfinalist	18th	22nd	NCAA 2nd Rd.	Roy Williams	(no captains selected)	
2004-05	33-4	14-2, 1st	Semifinalist	2nd	1st	NCAA Champion	Roy Williams	Jackie Manuel, Melvin Scott, Jawad Williams	
2005-06	23-8	12-4, 2nd	Semifinalist	10th	14th	NCAA 2nd Rd.	Roy Williams	David Noel, Byron Sanders	
2006-07	31-7	11-5, Tied 1st	Champion	4th	Tied 5th	NCAA Final 8	Roy Williams	Wes Miller, Reyshawn Terry	
2007-08	36-3	14-2, 1st	Champion	1st	Tied 3rd	NCAA Final 4	Roy Williams	Quentin Thomas, Marcus Ginyard	
2008-09	34-4	13-3, 1st	Semifinalist	2nd	1st	NCAA Champion	Roy Williams	Bobby Frasor, Danny Green, Tyler Hansbrough	
2009-10	20-17	5-11, Tied 11th	First Round			NIT Finalist	Roy Williams	Marcus Ginyard, Deon Thompson	
2010-11	29-8	14-2, 1st	Finalist	7th	8th	NCAA Final 8	Roy Williams	Justin Knox, Justin Watts, Tyler Zeller	
2011-12	32-6	14-2, 1st	Finalist	4th	6th	NCAA Final 8	Roy Williams	Justin Watts, Tyler Zeller	
2012-13	25-11	12-6, 3rd	Finalist			NCAA 2nd Rd.	Roy Williams	Reggie Bullock, James Michael McAdoo, Dexter Strickland	
2013-14	24-10	13-5, Tied 3rd	Quarterfinalist	19th	21st	NCAA 2nd Rd.	Roy Williams	James Michael McAdoo, Marcus Paige	
2014-15	26-12	11-7, 5th	Finalist	15th	12th	NCAA Sweet 16	Roy Williams	Desmond Hubert, Marcus Paige	
2015-16	33-7	14-4, 1st	Champion	3rd	2nd	NCAA Finalist	Roy Williams	Joel James, Brice Johnson, Marcus Paige	
2016-17	33-7	14-4, 1st	Semifinalist	5th	1st	NCAA Champion	Roy Williams	Joel Berry II	
2017-18	26-11	11-7, Tied 3rd	Finalist	10th	14th	NCAA 2nd Rd.	Roy Williams	Joel Berry II, Theo Pinson	
2017-18	29-7	16-2, Tied 1st	Semifinalist	3rd	9th	NCAA Sweet 16	Roy Williams	Cameron Johnson, Luke Maye, Kenny Williams	
2019-20	14-19	6-14, Tied 13th	Second Round				Roy Williams	Garrison Brooks, Brandon Robinson	
2020-21	18-11	10-6, Tied 5th	Semifinalist			NCAA 1st Rd.	Roy Williams	(no captains selected)	

Seasons: the 2021-22 season is Carolina Basketball's 112th

Overall Record: 2294-829 (.735)

NCAA Appearances: 51 (1941, 1946, 1957, 1959, 1967, 1968, 1969, 1972, 1975, 1976, 1977, 1978, 1979, 1980, 1981, 1982, 1983, 1984, 1985, 1986, 1987, 1988, 1989, 1990, 1991, 1992, 1993, 1994, 1995, 1996, 1997, 1998, 1999, 2000, 2001, 2004, 2005, 2006, 2007, 2008, 2009, 2011, 2012, 2013, 2014, 2015, 2016, 2017, 2018, 2019, 2021)

NCAA Tournament Record: 126-48 (.724)

NCAA Championships: 6 (1957, 1982, 1993, 2005, 2009, 2017)

NCAA Final Fours: 20 (1946, 1957, 1967, 1968, 1969, 1972, 1977, 1981, 1982, 1991, 1993, 1995, 1997, 1998, 2000, 2005, 2008, 2009, 2016, 2017)

ACC Regular-Season Record: 715-296 (.707)

ACC Regular-Season Titles: 32 (1956, 1957, 1959, 1960, 1961, 1967, 1968, 1969, 1971, 1972, 1976, 1977, 1978, 1979, 1982, 1983, 1985, 1987, 1988, 1993, 1995, 2001, 2005, 2007, 2008, 2009, 2011, 2012, 2016, 2017, 2019)

ACC Tournament Championships: 18 (1957, 1967, 1968, 1969, 1972, 1975, 1977, 1979, 1981, 1982, 1989, 1991, 1994, 1997, 1998, 2007, 2008, 2016)

ACC Tournament Record: 104-49 (.680) **Dean E. Smith Center Record:** 436-81 (.843)

Top 25 Media Poll Finishes: 51; Top 25 Coaches Poll Finishes: 53 No. 1 in Final AP Poll: 6 (1957, 1982, 1984, 1994, 1998, 2008)

No. 1 in Final Coaches Poll: 7 (1957, 1982, 1984, 1993, 2005, 2009, 2017)

NIT Appearances: 6 (1970, 1971, 1973, 1974, 2003, 2010)

NIT Championship: 1 (1971)



UNC'S YEAR-BY-YEAR STATS

		Field Goals		3Pt. Field Goals	Free Throws	Rebounds							
Year	GP	Made-Att.	Pct.	Made-Att. Pct.	Made-Att. Pct.	Off-Def	Tot-Avg.	Α	T0	BLK	STL	PF-D	Points-Avg.
1946-47	27	543			347-556 .624								1433-53.1
1947-48	27	537			378-623 .607								1452-53.8
1948-49		615			361-596 .606 423-720 .588							506	1605-57.3
1949-50	29	615	227									526	1653-57.0
1950-51	27	682-2025	.337										1766-65.4
1951-52	27	659-1892	.348		423								1741-64.5
1952-53 1953-54	27	714-1944	.367		588-914 .643 441-701 .629		859-40.9					478	2016-74.7
1953-54	21	499-1322 549-1386	.377		441-701 .629 494-722 .684		794-37.8					396-21	1439-68.5 1592-75.8
1954-55	23	623-1515	.411		593-862 .688		1106-48.1					417	1839-80.0
1955-56	32	860-1996	.431		817- 1165 .701		1495-46.7					586	2537-79.3
1957-58	26	642-1621	.396		583-840 .694		1157-44.5					493	1867-71.8
1958-59	25	648-1509	.429		501-724 .692		1132-45.3					444	1797-71.9
1959-60	24	606-1467	.413		542-715 .758		1101-45.9					563	1754-73.1
1960-61	23	664-1497	.444		437-651 .671		1148- 49.9					429	1765-76.7
1961-62	17	450-959	.469		330-495 .667		708-41.6					374	1230-72.4
1962-63	21	628-1368	.459		352-520 .677		917-43.7					390	1608-76.6
1963-64	24	731-1625	.450		399-607 .657		1166-48.6					477	1861-77.5
1964-65	24	757-1600	.473		400-604 .662		1092-45.5					438	1914-79.8
1965-66	27	838-1620	.517		508-694 .732		1021-37.8					455	2184-80.9
1966-67	32	1016-2155	.471		598-894 .669		1506-47.1					597	2630-82.2
1967-68	32	1029-2261	.455		622-912 .682		1537-48.0					570	2680-83.8
1968-69	32	1094-2228	.491		656-915 .717		1468-45.9	485				584	2844-88.9
1969-70	27	931-1936	.481		537-747 .719		1236-45.8	403				530	2399-88.9
1970-71	32	1010-1935	.522		686-923 .743		1382-43.2	586				653	2706-84.6
1971-72	31	1031-1954	.528		700-942 .743		1378-44.5	683				641	2762-89.1
1972-73	33	1150-2181	.527		496-703 .706		1405-42.6	855				675	2796-84.7
1973-74	28	1015-1952	.520		407-578 .704		1144-40.9	677				574	2437-87.0
1974-75	31	1037-1933	.536		549-755 .727		1200-38.7	658				601	2623-84.6
1975-76	29	966-1838	.526		537-715 .751		1086-37.4	598		74	279	567	2469-85.1
1976-77	33	1054-1961	.537		651-873 .746		1124-34.1	656		93	356	685	2759-83.6
1977-78	31	1008-1895	.532		497-756 .657		1111-35.8	595		93	294	633-18	2513-81.1
1978-79	29	861-1614	.533		496-688 .721		936-32.3	428		112	278	533-8	2218-76.5
1979-80	29	838-1603	.523		448-669 .670		944-32.6	462		110	225	559-18	2124-73.2
1980-81	37	1028-1969	.522		604-826 .731		1264-34.2	545		146	272	636-17	2660-71.9
1981-82	34	895-1668	.537		477-689 .692		999-29.4	583	438	112	239	471-6	2269-66.7
1982-83	36	1072-2083	.515	132-302 .437	629-849 .741		1269-35.3	597	509	173	248	673-19	2905-80.7
1983-84	31	966-1779	.543		551-704 .783		1073-34.6	605	476	157	221	499-10	2483-80.1
1984-85	36	1039-1925	.540		569-748 .761		1215-33.8	702	556	159	220	604-24	2647-73.5
1985-86	34	1197-2140	.559		551-747 .738		1272-37.4	800	522	152	271	642-20	2945-86.6
1986-87	36	1238-2304	.537	213-488 .436	596-826 .722		1329-36.9	782	567	103	319	662-15	3285- 91.3
1987-88	34	1013-1892	.535	169-393 .430	596-820 .727		1175-34.6	618	581	105	252	574-15	2791-82.1
1988-89	37	1228-2328	.527	186-478 .389	689-950 .725		1418-38.3	788	634	123	285	645-17	3331-90.0
1989-90	34	1044-2098	.498	195-519 .376	525-765 .686		1281-37.7	594	584	114	309	607-21	2808-82.6
1990-91	35	1134-2257	.502	192-483 .398	607-866 .701		1455-41.6	699	566	142	315	574-6	3067-87.6
1991-92	33	1039-2080	.500	144-407 .354	534-746 .716		1264-38.3	616	538	142	283	598-15	2756-83.5
1992-93	38	1219-2407	.506	168-452 .372	666-943 .706		1561-41.1	698	581	145	357	602-10	3272-86.1
1993-94	35	1091-2188	.499	144-437 .330	670-1008 .665		1531-43.7	649	532	219	285	579-11	2996-85.6
1994-95	34	1044-2055	.508	266-648 .410	517-763 .678	400.000	1290-37.9	576	437	177	211	476-5	2871-84.4
1995-96	32	919-1869	.492	235-593 .396	411-613 .670		1243-38.8	559	429	110	172	471-6	2484-77.6
1996-97	35		.479	188-506 .372	485-713 .680		1455-41.6	632	495	142	261	547-10	2709-77.4
1997-98	38	1131-2184	.518	185-511 .362	666-937 .711			699	492	188	259	533-13	3113-81.9
1998-99 1999-00	34	868-1841 1014-2066	.471	175-460 .380 169-492 .343	517-720 .718 518-740 .700		1358-39.9 1394-38.7	541 609	530	134	192	505-8	2428-71.4 2715-75.4
2000-01	36		.491						536	178	210	580-11	
2000-01	33 28	945-1972 707-1612	.479 .439	189-519 .364 212-606 .350	532-794 .670 396-574 .690		1363-41.3 971-34.7	576 477	518 461	184 99	244 167	576-8 508-14	2611-79.1 2022-72.2
2001-02		900-2062					1196-34.2	554	522		293	601-8	2524-72.1
2002-03	35 30	877-1913	.436 .458	290-822 .353 195-555 .351	434-655 .663 515-749 .688		1196-34.2	540	462	163 120	285	554-11	2464-82.1
2003-04	37	1128-2260	.499	277-687 .403	724-998 .725	502-997	1499-40.5	706	594	142	362	662-9	3257-88.0
2004-05	31	863-1809	.477	215-573 .375	519-733 .708		1237-39.9	552	512	127	242	531-6	2460-79.4
2005-00	38	1187-2379	.499	215-600 .358	669-940 .712		1551-40.8	696	524	173	309	647-7	3258-85.7
2007-08	39	1250 -2564	.488	216-580 .372	738-975 .757			656	560	174	318	658-9	3454 -88.6
2007-08	38	1205-2504	.480	264-682 .387	739 -983 .752			685	472	196	325	609-6	3413-89.8
2008-09	37	1012-2294	.441	176-535 .329	558-854 .653		1553-42.0	577	562	209	250	564-4	2758-74.5
2010-11	37	1012-2294	.450	190-580 .328	590-878 .672		1578-42.6	573	493	209	232	597-5	2868-77.5
2010-11	38	1134-2473	.459	194-580 .334	629-922 .682			659	454	204	259	551-3	3091-81.3
2011-12	36	1023-2321	.441	272-723 .376	442-655 .675		1387-38.5	616	442	117	303	538-5	2762-76.7
2012-13	34	953-2057	.463	146-434 .336	552-882 .626		1350-39.7	523	406	161	249	690-21	2604-76.6
2013-14	38	1099-2309	.476	184-514 .358	571-814 .701		1541-40.6	661	481	160	251	738-13	2953-77.7
2014-13	40	1235-2561	.482	224-685 .327	617-826 .747		1624-40.6	712	431	177	269	718-5	3311-82.8
2015-10	40	1226- 2633	.466	283-798 .355	642-916 .701		1749 -43.7	722	473	139	283	712-12	3377-84.4
2010-17	37	1105-2417	.457	305-849 .359	503-677 .743		1570-42.4	674	445	151	213	587-2	3018-81.6
2017-18	36	1118-2410	.464	312-862 .362	541-728 .743			678	471	120	252	611-6	3089-85.8
2019-20	33	865-2058	.420	181-595 .304	470-689 .682		1382-41.9	472	426	116	183	550-8	2383-72.2
2020-21	29	801-1826	.439	162-509 .318	417-624 .668		1243-42.9	443	424	137	204	486-4	2181-75.2
	23	551 1020	. 103	102 000 .010	.1, 521 .000	.5, ,00	12.0 12.3			10,	_0-	.00 -	



OPPONENTS' YEAR-BY-YEAR STATISTICS

		Field Goals		3Pt. Field Goals	Free Throws	Rebounds							
Year	GP	Made-Att.	Pct.	Made-Att. Pct.	Made-Att. Pct		Tot-Avg.	Α	TO	BLK	STL	PF-D	Points-Avg.
1953-54	21	422-1320	.320		491-725 .67		797-38.0					452	1335-63.6
1954-55	21	563-1542	.365		471-679 .69		993- 47.3					422-20	1599-76.1
1955-56	23	569-1636	.348		495-747 .66		991-43.1					487	1633-71.0
1956-57 1957-58	32	720-2043	.352		658-956 .68		1151-36.0					761	2098-65.6
1957-58	26 25	605-1563 627-1606	.387		475-699 .68 375-598 .62		106140.8 1113-44.5					565 500	1688-64.9 1629-65.2
1959-60	24	531-1415	.375		432-634 .68		1019-42.5					463	1494-62.3
1960-61	23	549-1381	.398		414-605 .68		922-40.1					450	1512-65.7
1961-62	17	472-1042	.453		291-475 .61		720-42.4					381	1235-72.6
1962-63	21	576-1316	.438		335-483 .69		878-41.8					404	1487-70.8
1963-64	24	723-1657	.436		413-602 .68		1054-43.9					455	1859-77.5
1964-65	24	752-1681	.447		359-531 .67		1057-44.0					463	1863-77.6
1965-66	27	818-1709	.479		368-551 .66		1035-38.3					533	2004-74.2
1966-67 1967-68	32 32	873-2101 912-2052	.416 .444		531-772 .68 492-708 .69		1392-43.5 1370-42.8					701 684	2277-71.2 2316-72.4
1968-69	32	937-2076	.451		547-781 .70		1295-40.5	319				672	2421-75.7
1969-70	27	798-1810	.441		532-742 .71		1201-44.5	255				567	2128-78.8
1970-71	32	835-1993	.419		627-895 .70		1206-37.7	317				681	2297-71.8
1971-72	31	808-1918	.421		597-853 .70		1153-37.2	368				695	2213-71.4
1972-73	33	967-2161	.447		469-679 .69		1237-37.5	419				725	2403-72.8
1973-74	28	870-1895	.459		368-521 .70		1049-37.5	354				594	2108-75.3
1974-75	31	1014-2154	.471		389-556 .70		1090-35.2	391			170	699	2417-78.0
1975-76 1976-77	29	886-1886 978-2050	.470 .477		382-541 .70 440-626 .70		1010-34.8	403			170	699	2154-74.3 2396-72.6
1976-77	33	875-1769	.495		440-626 .70		1078-32.7 935-30.2	417 453			218 216	762 710- 40	2192-70.7
1978-79	29	761-1620	.470		376-508 .74		847-29.2	336			171	619-27	1898-65.4
1979-80	29	798-1610	.496		375-542 .69		861-29.7	401			182	584-29	1971-68.0
1980-81	37	975-2128	.458		394-579 .68		1065-28.8	467	302		302	752-30	2344-63.4
1981-82	34	811-1742	.466		263-407 .64	-6	873-25.7	418	493		188	641-22	1885-55.4
1982-83	36	945-2130	.444	103-260 .396	476-701 .67		1151-32.0	489	569		233	779-33	2469-68.6
1983-84	31	851-1892	.450		308-476 .64		940-30.3	455	524		203	631-28	2010-64.8
1984-85	36	989-2197	.450		398-600 .66		1085-30.1	534	453		285	607-23	2376-66.0
1985-86	34	942-2163	.436	120 242 200	462-672 .68 479-689 .69		1108-32.6	523	561		255	697-25	2346-69.0
1986-87 1987-88	36 34	1043-2210 939-2063	.472 .455	130-342 .380 195-519 .376	479-689 .69 417-605 .68		1125-31.3 1043-30.7	589 490	660 536		236 260	742-31 687-21	2695-74.9 2490-73.2
1988-89	37	1147-2530	.453	216-637 .339	439-648 .67		1338-36.2	603	654		343	808 -21	2949-79.7
1989-90	34	996-2168	.459	206-565 .365	452-652 .69		1193-35.1	555	581		293	697-18	2650-77.9
1990-91	35	974-2329	.418	197-622 .317	362-568 .63		1225-35.0	519	635		270	708-21	2507-71.6
1991-92	33	909-2093	.434	232-599 .387	444-630 .70)5	1119-33.9	526	566	118	252	614-19	2494-75.6
1992-93	38	978-2370	.413	235-716 .328	405-603 .67		1222-32.2	536	686	138	273	750-20	2596-68.3
1993-94	35	923-2336	.395	273-802 .340	414-636 .65		1234-35.3	498	549	134	261	791-34	2533-72.4
1994-95	34	960-2326	.413	299-879 .340	297-423 .70		1230-36.2	503	434	95	226	652-22	2516-74.0
1995-96 1996-97	32 35	826-2004 867-2154	.412	308-857 .359 275-849 .324	313-469 .66 325-523 .62		1043-32.6 1127-32.2	462 453	639 479	80 98	224 256	603-9 644-19	2273-71.0 2334-66.7
1990-97	38	923-2403	.384	282-879 .321	366-542 .67		1228-32.3	472	503	81	230	758-26	2494-65.6
1998-99	34	822-2091	.393	246-752 .327	316-480 .65		1054-31.0	434	378	121	267	615-13	2206-64.9
1999-00	36	953-2338	.408	229-744 .308	393-569 .69		1245-34.6	516	419	117	298	662-12	2528-70.2
2000-01	33	859-2196	.391	243-749 .324	380-578 .65		1227-37.2	461	447	108	298	669-16	2341-70.9
2001-02	28	803-1776	.452	216-596 .362	386-546 .70		1047-37.4	394	357	99	259	534-13	2208-78.9
2002-03	35	920-2103	.437	225-651 .346	427-618 .69		1349-38.5	489	581	153	288	637-15	2492-71.2
2003-04	30	799-1798	.444	229-650 .352		7 364-697	1061-35.4	452	541	125	247	625-22	2243-74.8
2004-05 2005-06	37 31	913-2274 779-1894	.401	284-834 .341 200-605 .331	490-689 .71 370-522 .70		1222-33.0 986-31.8	500 406	658	173 114	328	808 -30 639-10	2600-70.3 2128-68.6
2005-06	38	962-2311	.411 .416	254-751 .338	430-646 .66		1227-32.3	509	465 613	152	282 284	792-29	2608-68.6
2007-08	39	1061-2490	.426	278-852 .326	428-641 .66		1266-32.5	534	628	195	309	807-25	2828-72.5
2008-09	38	1013-2468	.410	274-814 .337	435-627 .69		1357-35.7	518	605	167	266	785-28	2735-72.0
2009-10	37	984-2389	.412	284-829 .343	409-585 .69		1354-36.6	536	508	168	318	713-21	2661-71.9
2010-11	37	948-2339	.405	267-806 .331	382-580 .65	9 454-889	1343-36.3	474	528	114	278	744-23	2545-68.8
2011-12	38	957-2431	.394	275-862 .319	360-529 .68		1313-34.6	445	507	129	238	784-30	2549-67.1
2012-13	36	918-2170	.423	248-717 .346	408-581 .70		1328-36.9	439	558	134	244	599-12	2492-69.2
2013-14	34	810-1949	.416	211-665 .317	541-807 .67		1179-34.7	374	462	136	202	717-20	2372-69.8
2014-15 2015-16	38	889-2232	.398	247-822 .300	591-843 .70		1250-32.9	466	468	147	255	693-14	2616-68.8
2015-16	40	993-2385 982-2377	.416 .413	308-850 .362 319-939 .340	505-725 .69 541-746 .72		1280-32.0 1257-31.4	434 458	511 544	122 177	225 249	734-13 782-15	2801-70.0 2824-70.6
2016-17	37	972-2297	.423	357- 940 .380	410-597 .68		1216-32.9	541	433	176	228	658-14	2711-73.3
2018-19	36	935-2248	.416	330- 985 .335	434-639 .67		1204-33.4	507	501	170	242	630-10	2636-73.2
2019-20	33	843-2000	.422	277-824 .336	440-583 .75		1132-34.3	455	378	138	229	616-14	2403-72.8
2020-21	29	735-1734	.424	233-665 .350	325-466 .69		942-32.5	376	396	133	247	526-12	2028-69.9



SINGLE-SEASON TEAM RECORDS

SINGLE-SEASON RECORDS

MOST GAMES PLAYED

40 in 2016-17 (33-7)

40 in 2015-16 (33-7)

39 in 2007-08 (36-3)

38 in 2014-15 (26-12)

38 in 2011-12 (32-6)

38 in 2008-09 (34-4)

38 in 2006-07 (31-8)

38 in 1997-98 (34-4)

38 in 1992-93 (34-4)

MOST WINS (30 or more)

36 in 2007-08 (36-3)

34 in 2008-09 (34-4)

34 in 1997-98 (34-4)

34 in 1992-93 (34-4)

33 in 2016-17 (33-7) 33 in 2015-16 (33-7)

33 in 2004-05 (33-4)

32 in 2011-12 (32-6)

32 in 1986-87 (32-4) 32 in 1981-82 (32-2)

32 in 1956-57 (32-0)

31 in 2006-07 (31-7)

30 in 1945-46 (30-5)

MOST WINS WITHOUT A LOSS IN A SEASON

32 in 1956-57 (Ties NCAA Record with Indiana, 1975-76)

MOST CONSECUTIVE WINS

37 (32 games in 1956-57 and five games in 1957-58) (ACC Record)

34 (1923-25)

21 (1985-86)

21 (1983-84)

20 (1967-68)

MOST ATLANTIC COAST CONFERENCE REGULAR-SEASON WINS

16 in 2018-19 (16-2)

14 in 2016-17 (14-2)

14 in 2015-16 (14-2)

14 in 2011-12 (14-2)

14 in 2010-11 (14-2)

14 in 2004-05 (14-2)

14 in 1992-93 (14-2)

14 in 1986-87 (14-0)

14 in 1956-57 (14-0)

MOST LOSSES

20 in 2001-02 (8-20)

19 in 2019-20 (14-19)

17 in 2009-10 (20-17)

16 in 2002-03 (19-16) 15 in 1951-52 (12-15)

15 in 1950-51 (12-15)

MOST ATLANTIC COAST CONFERENCE REGULAR-SEASON LOSSES

14 in 2019-20 (6-14)

12 in 2001-02 (4-12)

11 in 2009-10 (5-11)

10 in 2002-03 (6-10)

8 in 2003-04 (8-8)



MARCUS PAIGE led UNC to 33 wins in 2015-16. It was one of seven 30-win seasons the Tar Heels have produced in the Roy Williams era.

MOST POINTS SCORED

3.454 in 2007-08

3,413 in 2008-09

3,377 in 2016-17

3,331 in 1988-89 3,311 in 2015-16

HIGHEST SCORING AVERAGE/GAME

91.3 in 1986-87 (3,285 points in 36 games)

90.0 in 1988-89 (3,331 points in 37 games)

89.8 in 2008-09 (3,413 points in 38 games)

89.1 in 1971-72 (2,762 points in 31 games)

88.9 in 1968-69 (2,844 points in 32 games) 88.9 in 1969-70 (2,399 points in 27 games)

HIGHEST AVERAGE SCORING MARGIN 17.8 points in 2008-09 (89.8-72.0)

17.8 points in 1992-93 (86.1-68.3)

17.7 points in 2004-05 (88.0-70.3)

17.7 points in 1971-72 (89.1-71.4)

17.6 points in 1985-86 (86.6-69.0)

LOWEST SCORING AVERAGE/GAME IN ACC ERA

66.7 in 1981-82 (2,269 points in 34 games)

68.5 in 1953-54 (1,439 points in 21 games)

71.4 in 1998-99 (2,428 points in 34 games)

71.8 in 1957-58 (1,867 points in 26 games)

71.9 in 1958-59 (1,797 points in 25 games)

71.9 in 1980-81 (2,660 points in 37 games)

LOWEST SCORING AVERAGE/GAME IN SHOT CLOCK ERA (beginning with 1985-86 season)

71.4 in 1998-99 (2,428 points in 34 games)

72.1 in 2002-03 (2,524 points in 35 games)

72.2 in 2019-20 (2,381 points in 33 games)

72.2 in 2001-02 (2,022 points in 28 games)

74.5 in 2009-10 (2,758 points in 37 games)



All-America BRAD DAUGHERTY led the nation in field goal percentage in 1985-86 at 64.8 percent. UNC shot a school-record 55.9 percent from the floor that season.

MOST 100-POINT GAMES IN A SEASON

10 in 1992-93

9 in 2008-09

8 in 2007-08

8 in 1988-89

8 in 1968-69

MOST CONSECUTIVE 100-POINT GAMES

4 in 1988-89 (104 vs. UCLA, 102 vs. Towson State, 103 at San Diego State, 102 at Pepperdine)

4 in 1985-86 (104 vs. The Citadel, 129 vs. Manhattan, 115 vs. Brown, 109 vs. Florida State)

3 in 2004-05 (107 vs. Cleveland State, 105 vs. William and Mary, 109 vs. Maryland)

3 in 1992-93 (119 vs. Old Dominion, 108 vs. South Carolina in Charlotte, 104 vs. Texas in Charlotte)

3 in 1970-71 (109 vs. East Tennessee State, 101 at William & Mary, 106 vs. Creighton in Charlotte)

MOST CONSECUTIVE GAMES SCORING 90 OR MORE POINTS

7 in 2008-09

7 in 2007-08

6 in 2004-05

6 in 1985-86

5 in 1968-69, 1970-71, 1971-72, 1972-73, 1986-87

MOST CONSECUTIVE GAMES SCORING 80 OR MORE POINTS

20 in 1988-89

16 in 2007-08

14 in 1967-68

13 in 2015-16

12 in 1993-94

MOST FIELD GOALS MADE

1,250 in 2007-08 (ACC record)

1.238 in 1986-87

1,235 in 2015-16

1,228 in 1988-89

1,226 in 2016-17

MOST FIELD GOALS MADE PER GAME

36.3 in 1973-74 (1,015 in 28 games)

35.2 in 1985-86 (1,1987 in 34 games)

34.8 in 1972-73 (1,150 in 33 games)

34.5 in 1969-70 (931 in 27 games) 34.4 in 1986-87 (1,238 in 36 games)

FEWEST FIELD GOALS MADE PER GAME IN SHOT CLOCK ERA (beginning in 1985-86)

25.3 in 2001-02 (900 in 35 games)

25.5 in 1998-99 (868 in 34 games)

25.7 in 2002-03 (900 in 35 games)

26.2 in 2019-20 (865 in 33 games)

27.4 in 2009-10 (1,012 in 37 games)

MOST FIELD GOALS ATTEMPTED

2,633 in 2016-17

2,564 in 2007-08

2,561 in 2015-16

2,509 in 2008-09

2,473 in 2011-12

HIGHEST FIELD GOAL PERCENTAGE

.559 in 1985-86 (1,197 of 2,140) (ACC record)

.543 in 1983-84 (966 of 1,779)

.540 in 1984-85 (1,039 of 1,925)

.537 in 1976-77 (1,054 of 1,961)

.537 in 1986-87 (1,238 of 2,304)

HIGHEST FIELD GOAL PERCENTAGE IN THE SHOT CLOCK ERA (beginning in 1985-86)

.559 in 1985-86 (1,197 of 2,140) (ACC record)

.537 in 1986-87 (1,238 of 2,304)

.535 in 1987-88 (1,013 of 1,892)

.527 in 1988-89 (1228 of 2,328)

.518 in 1997-98 (1,131 of 2,184)

LOWEST FIELD GOAL PERCENTAGE

.337 in 1950-51 (682 of 2,025)

.348 in 1951-52 (659 of 1,892) .377 in 1953-54 (499 of 1,322)

.396 in 1957-58 (642 of 1,621)

.390 || 1957-36 (642 0) 1,021

.396 in 1954-55 (549 of 1,386)

LOWEST FIELD GOAL PERCENTAGE IN THE SHOT CLOCK ERA (beginning in 1985-86)

.420 in 2019-20 (865 of 2,058)

.436 in 2002-03 (900 of 2,062)

.439 in 2020-21 (801 of 1826)

.439 in 2001-02 (707 of 1,612)

.441 in 2012-13 (1,023 of 2,321)

.441 in 2009-10 (1,012 of 2,294)

MOST THREE-POINT FIELD GOALS MADE

312 in 2018-19

305 in 2017-18

290 in 2002-03

283 in 2016-17

277 in 2004-05

MOST THREE-POINT FIELD GOALS MADE PER GAME

8.7 in 2018-19 (312 in 36 games)

8.3 in 2002-03 (290 in 35 games)

8.3 in 1982-83 (132 in 16 games - ACC games only)

8.2 in 2017-18 (305 in 37 games)

7.8 in 1994-95 (266 in 34 games)



CAMERON JOHNSON made 96 of UNC's season-record 312 3FGs in 2018-19. His 96 threes are the second most by a Tar Heel in a season.

FEWEST THREE-POINT FIELD GOALS MADE PER GAME

4.1 in 1993-94 (144 in 35 games)

4.3 in 2013-14 (146 in 34 games)

4.4 in 1991-92 (144 in 33 games)

4.4 in 1992-93 (168 in 38 games)

4.7 in 1999-2000 (169 in 36 games)

MOST THREE-POINT FIELD GOALS ATTEMPTED

862 in 2018-19

849 in 2017-18

822 in 2002-03

798 in 2016-17

723 in 2012-13

MOST THREE-POINT FIELD GOALS ATTEMPTED PER GAME

23.9 in 2018-19 (862 in 36 games)

23.5 in 2002-03 (822 in 35 games)

22.9 in 2017-18 (849 in 37 games)

21.6 in 2001-02 (606 in 28 games)

20.1 in 2012-13 (723 in 36 games)

HIGHEST THREE-POINT FIELD GOAL PERCENTAGE

.437 in 1982-83 (132 of 302)

.436 in 1986-87 (213 of 488)

.430 in 1987-88 (169 of 393)

.410 in 1994-95 (266 of 648)

.403 in 2004-05 (277 of 687)

LOWEST THREE-POINT FIELD GOAL PERCENTAGE

.304 in 2019-20 (181 of 595)

.318 in 2020-21 (162 of 509)

.327 in 2015-16 (224 of 685)

.328 in 2010-11 (190 of 580)

.329 in 2009-10 (176 of 535)

MOST THREE-POINT FIELD GOALS IN CONSECUTIVE GAMES

29 in 2018-19 (16 vs. Virginia Tech, 13 at Georgia Tech)

27 in 1994-95 (10 vs. Virginia Tech in Greensboro, 17 vs. Florida State)

26 in 2001-02 (10 vs. St. Joseph's in Charlotte, 16 vs. North Carolina A&T)

26 in 1982-83 (12 at Duke, *14 vs. Clemson in Atlanta)

25 in 2018-19 (9 vs. Virginia, 16 at Wake Forest)

25 in 2018-19 (9 at Miami, 16 vs. Virginia Tech)

25 in 2013-14 (10 at Long Beach State, 15 vs. Mississippi State in Maui)

25 in 2008-09 (16 vs. Maryland, 9 vs. Virginia)

25 in 2001-02 (16 vs. NC A&T, 9 vs. Texas A&M)

MOST THREE-POINT FIELD GOALS IN THREE CONSECUTIVE GAMES

38 in 2018-19 (9 at Miami, 16 vs. Virginia Tech, 13 at Georgia Tech)

38 in 2018-19 (13 vs. Miami, 9 vs. Virginia, 16 at Wake Forest)

35 in 2018-19 (16 vs. Virginia Tech, 13 at Georgia Tech, 6 at Louisville)

35 in 2012-13 (15 vs. Mississippi State, 7 vs. Butler, 13 vs. Chaminade, all in Maui)

35 in 2001-02 (10 vs. St. Joseph's in Charlotte, 16 vs. NC A&T, 9 vs. Texas A&M)

35 in 2001-02 (9 vs. College of Charleston, in Charlotte, 10 vs. St. Joseph's in Charlotte, 16 vs. NC A&T)

MOST THREE-POINT FIELD GOALS IN FOUR CONSECUTIVE GAMES

47 in 2018-19 (9 vs. Notre Dame, 9 at Miami, 16 vs. Virginia Tech, 13 at Georgia Tech)

46 in 2018-19 (8 vs. NC State, 13 vs. Miami, 9 vs. Virginia, 16 vs. Wake Forest)

45 in 2012-13 (10 at Long Beach State, 15 vs. Mississippi State in Maui, 7 vs. Butler in Maui, 13 vs. Chaminade in Maui)

44 in 2018-19 (9 at Miami, 16 vs. Virginia Tech, 13 at Georgia Tech, 6 at Louisville)

44 in 2001-02 (9 vs. College of Charleston in Charlotte, 10 vs. St. Joseph's in Charlotte, 16 vs. NC A&T, 9 vs. Texas A&M)

MOST THREE-POINT FIELD GOALS IN FIVE CONSECUTIVE GAMES

53 in 2018-19 (9 vs. Notre Dame, 9 at Miami, 16 vs. Virginia Tech, 13 at Georgia Tech, 6 at Louisville)

52 in 2002-03 (10 at Duke, 9 vs. Florida State, 10 vs. Virginia, 12 at Clemson, 11 vs. North Carolina A&T)

52 in 2001-02 (10 vs. St. Joseph's in Charlotte, 16 vs. North Carolina A&T, 9 vs. Texas A&M, 7 vs. Wake Forest, 10 at Maryland)

MOST FREE THROWS MADE

817 in 1956-57

739 in 2008-09

738 in 2007-08

724 in 2004-05

700 in 1971-72

MOST FREE THROWS MADE PER GAME

25.8 in 1955-56 (593 in 23 games)

25.5 in 1956-57 (817 in 32 games)

23.5 in 1954-55 (494 in 21 games)

22.6 in 1959-60 (542 in 24 games)

22.6 in 1971-72 (700 in 31 games)

FEWEST FREE THROWS MADE PER GAME

12.3 in 2012-13 (442 in 36 games)

12.4 in 2002-03 (434 in 35 games)

12.8 in 1995-96 (411 in 32 games)

12.9 in 1948-49 (361 in 28 games)

12.9 in 1946-47 (347 in 27 games)

MOST FREE THROWS ATTEMPTED

1,165 in 1956-57 (ACC record)

1,008 in 1993-94

998 in 2004-05

983 in 2008-09

975 in 2007-08



Sophomore point guard JOEL BERRY II led UNC to the national championship game in 2015-16. The Tar Heels set single-season UNC records that year for highest assist/turnover ratio and fewest turnovers per game.

HIGHEST FREE THROW PERCENTAGE

.783 in 1983-84 (551 of 704)

.761 in 1984-85 (569 of 748)

.758 in 1959-60 (542 of 715)

.757 in 2007-08 (738 of 975)

.752 in 2008-09 (739 of 983)

LOWEST FREE THROW PERCENTAGE IN ACC ERA

.626 in 2013-14 (552 of 882)

.629 in 1953-54 (441 of 701)

.653 in 2009-10 (558 of 854)

.657 in 1963-64 (399 of 607)

.657 in 1977-78 (497 of 756)

MOST REBOUNDS

1,749 in 2016-17

1,711 in 2011-12

1,695 in 2007-08

1,624 in 2015-16

1,597 in 2008-09

HIGHEST REBOUNDING AVERAGE PER GAME

49.9 in 1960-61 (1,148 rebounds in 23 games)

48.8 in 1963-64 (1,171 rebounds in 24 games)

48.1 in 1955-56 (1,106 rebounds in 23 games)

48.0 in 1967-68 (1,537 rebounds in 32 games)

47.0 in 1966-67 (1,505 rebounds in 32 games)

HIGHEST REBOUNDING MARGIN PER GAME

12.3 in 2016-17 (43.7 to 31.4)

11.0 in 2007-08

10.8 in 1956-57

10.4 in 2020-21

10.4 in 2018-19

10.4 in 2011-12

MOST OFFENSIVE REBOUNDS

(beginning in 1995-96)

630 in 2016-17

605 in 2007-08

589 in 2011-12

568 in 2015-16

558 in 2009-10

MOST OFFENSIVE REBOUNDS PER GAME (beginning in 1995-96)

15.76 in 2020-21 (457 in 29 games

15.75 in 2016-17 (630 in 40 games) 15.51 in 2007-08 (605 in 39 games)

15.50 in 2011-12 (589 in 38 games)

15.33 in 2003-04 (460 in 30 games)

MOST ASSISTS

855 in 1972-73 (ACC record)

800 in 1985-86

788 in 1988-89

782 in 1986-87 722 in 2016-17

MOST ASSISTS PER GAME

25.9 in 1972-73 (855 assists in 33 games) (ACC record)

24.2 in 1973-74 (677 assists in 28 games)

23.5 in 1985-86 (800 assists in 34 games)

22.0 in 1971-72 (683 assists in 31 games) 21.7 in 1986-87 (782 assists in 36 games)

MOST TURNOVERS (since turnovers were officially recorded in 1981-82)

634 in 1988-89

594 in 2004-05

584 in 1989-90

581 in 1992-93

581 in 1987-88

MOST TURNOVERS PER GAME

17.2 in 1989-90 (584 in 34 games)

17.1 in 1988-89 (634 in 37 games)

17.1 in 1987-88 (581 in 34 games)

16.5 in 2005-06 (512 in 31 games)

16.5 in 2001-02 (461 in 28 games)

FEWEST TURNOVERS

406 in 2013-14

426 in 2019-20

429 in 1995-96

431 in 2015-16

437 in 1994-95

FEWEST TURNOVERS PER GAME

10.8 in 2015-16 (431 in 40 games)

11.8 in 2016-17 (473 in 40 games) 11.9 in 2013-14 (406 in 34 games)

11.9 in 2011-12 (454 in 38 games)

12.0 in 2017-18 (445 in 37 games)

HIGHEST ASSIST/TURNOVER RATIO

1.65 in 2015-16 (712 assists/431 turnovers)

1.53 in 1985-86 (800 assists/522 turnovers)

1.53 in 2016-17 (722 assists/473 turnovers)

1.51 in 2017-18 (674 assists/445 turnovers) 1.45 in 2011-12 (659 assists/454 turnovers)

1.45 in 2008-09 (685 assists/472 turnovers)

LOWEST ASSIST/TURNOVER RATIO

1.02 in 1989-90 (594 assists/584 turnovers) 1.02 in 1998-99 (541 assists/530 turnovers)

1.02 in 2009-10 (576 assists/562 turnovers)

1.03 in 2001-02 (477 assists/461 turnovers)

1.04 in 2020-21 (443 assists/424 turnovers)

MOST BLOCKED SHOTS

221 in 2011-12

219 in 1993-94

209 in 2009-10

204 in 2010-11

196 in 2008-09

MOST STEALS

362 in 2004-05

357 in 1992-93

356 in 1976-77

325 in 2008-09

319 in 1986-87

MOST PERSONAL FOULS

738 in 2014-15

718 in 2015-16

712 in 2016-17

690 in 2013-14

685 in 1976-77

MOST OVERTIME GAMES

5 in 1997-98

4 in 1979-80

4 in 1974-75

4 in 1956-57

4 in 1935-36

MOST CONSECUTIVE GAMES DECIDED BY 5 POINTS OR FEWER

- 6 March 27, 1982-Dec. 4, 1982: def. Houston[^], 68-63); def. Georgetown[^], 63-62; lost to St. John's, 74-78 in OT in Springfield, Mass.; lost to Missouri, 60-64, in St. Louis; def. Tulane, 70-68 in 3OT; def. LSU. 47-43. in East Rutherford N.J.
- 6 Feb. 22-March 8 1975: lost at Virginia, 62-65; def. NC State, 76-74, won at Duke, 74-70; def. Wake Forest*, 101-100 in OT in Greensboro; def. Clemson*, 76-71 in OT in Greensboro; def. NC State*, 70-66, in Greensboro
- 5 Dec. 31, 1940-Jan. 10, 1941: def. Hanes Hosiery, 45-40; def. Lehigh, 62-58; lost at Fordham, 41-42; lost at St. Joseph's, 41-42; lost at Washington & Lee, 39-43
- 5 Feb. 7-Feb. 15, 1930: won at Virginia, 40-37; lost at Maryland, 33-36; lost to NC State, 26-28; lost to Loyola-Chicago, 24-25; lost at Duke, 36-37

MOST GAMES DECIDED BY 5 POINTS OR FEWER, SEASON

14 in 1974-75 (won 10, lost 4)

13 in 2010-11 (won 11, lost 2)

13 in 1978-79 (won 8, lost 5)

12 in 2013-14 (won 7, lost 5)

12 in 2002-03 (won 7, lost 5)

MOST GAMES WON BY 10 POINTS OR MORE, SEASON

27 in 2008-09

27 in 1992-93

26 in 2007-08

25 in 2015-16

25 in 2006-07

25 in 2004-05

MOST GAMES WON BY 20 POINTS OR MORE, SEASON

18 in 2004-05

17 in 1945-46

15 in 2006-07

15 in 1992-93

15 in 1968-69

MOST CONSECUTIVE GAMES WON BY 10 POINTS OR MORE

13 in 2008-09. Nov. 15-Dec. 31

11 in 1992-93, Feb. 6-March 13

10 in 2006-07, Dec. 2-Jan. 10

10 in 1983-84, Nov. 28-Jan. 12

9 in 2004-05, Dec. 4-Jan. 12

9 in 1993-94, Nov. 26-Jan. 5

9 in 1923-24, Jan. 8-Feb. 4

MOST CONSECUTIVE GAMES WON BY 20 POINTS OR MORE

8 in 2006-07, Dec 9.-Jan. 7

8 in 2004-05, Dec. 12-Jan. 12

5 in 1985-86, Dec. 20-Dec. 31

5 in 1968-69, Dec. 30-Jan. 14

5 in 1966-67, Dec. 17-Dec. 30

5 in 1945-46, Jan. 15-Jan. 25

MOST GAMES LOST BY 10 POINTS OR MORE, SEASON

15 in 2001-02

11 in 2009-10

8 in 2019-20

7 in 2002-03 7 in 1991-92

7 in 1989-90

7 in 1951-52

7 in 1951-52

7 in 1948-49

MOST GAMES LOST BY 20 POINTS OR MORE, SEASON

8 in 2001-02

5 in 1948-49

4 in 1954-55

4 in 1952-53

3 in 2002-03

3 in 1963-64

3 in 1951-52

3 in 1950-51

3 in 1947-48

MOST CONSECUTIVE GAMES LOST BY 10 POINTS OR MORE

5 in 2001-02, Jan 31.-Feb. 12

4 in 1952-53, Feb. 17-March 5

3 in 2001-02, Jan. 16-Jan. 23

3 in 1996-97, Jan. 4-Jan. 11

3 in 1953-54, Feb. 4-Feb. 11

3 in 1953-54, Dec. 28-Dec. 30



SINGLE-GAME TEAM RECORDS

MOST POINTS SCORED

129 vs. VMI, Dec. 17, 1994 (129-89)

129 vs. Manhattan, Dec. 27, 1985 (129-45) in Miami

128 vs. Dartmouth, Dec. 5, 1972 (128-86) in Greensboro

127 vs. Rice, Dec. 2, 1971 (127-69)

127 vs. Richmond, Dec. 8, 1965 (127-76)

^123 vs. Loyola Marymount, March 19, 1988 in Salt Lake City (123-97)

122 vs. Miami, Dec. 6, 1986 (122-77)

121 vs. Kentucky, Dec. 27, 1989 in Louisville, Ky. (121-110)

121 vs. Niagara, Dec. 30, 1978 in Rochester, N.Y. (121-69)

119 vs. Old Dominion, Dec. 1, 1992 (119-82)

LARGEST MARGIN OF VICTORY

84 vs. Manhattan, Dec. 27, 1985 (129-45) in Miami (ACC record)

69 vs. Davidson, Feb. 7, 1945 (89-20)

68 vs. UNC Asheville, Nov. 30, 2008 (116-48)

68 vs. The Citadel, Feb. 18, 1991 (118-50)

65 vs. Florida Southern, Dec. 1, 1969 (112-47)

LARGEST MARGIN OF VICTORY, ACC GAME (by 40 or more)

51 vs. NC State, Jan. 8, 2017 (107-56)

48 vs. Florida State, Jan. 24, 1998 (103-55)

46 vs. NC State, Feb. 6, 1993 (104-58)

45 vs. Louisville, Feb. 20, 2021 (99-54)

45 vs. Virginia, March 1, 2006 (99-54)

44 vs. Clemson, Jan. 15, 1994 (106-62)

44 vs. Clemson, Feb. 13, 1970 (110-66) in Charlotte

44 vs. Virginia, Feb. 6, 1968 (108-64)

*42 vs. Notre Dame, March 10, 2021 (101-59) in Greensboro

41 vs. Miami, Jan. 31, 2007 (105-64)

40 vs. Georgia Tech, Jan. 24, 1981 (100-60)

LARGEST MARGIN OF VICTORY, ACC ROAD GAME

38 at Wake Forest, Feb. 16, 2019 (95-57)

34 at Virginia, Jan. 29, 2005 (110-76)

34 at Virginia Tech, Dec. 19, 2004 (85-51)

33 at NC State, Jan. 7, 1993 (100-67)

32 at Georgia Tech, Mar. 3, 2015 (81-49)

32 at Boston College, Feb. 1, 2011 (106-74)

32 at Clemson, Jan. 13, 1968 (115-83)

MOST POINTS SCORED IN A LOSS

114 vs. Wake Forest, Dec. 20, 2003 (114-119, 3 OT)

100 vs. Kentucky, Dec. 17, 2016 (100-103) in Las Vegas

97 vs. Iowa, Jan. 7, 1989 (97-98)

97 vs. West Virginia, Dec. 31, 1965 (97-102) in Raleigh

96 vs. Duke, Feb. 8, 2020 (96-98, OT)

96 at Florida State, Feb. 27, 1992 (96-110)

96 vs. Wake Forest, Nov. 27, 1976 (96-97) in Greensboro

96 vs. Duke, Jan. 3, 1975 (96-99) in Greensboro

LARGEST MARGIN OF DEFEAT

43 at Lynchburg Elks, Feb. 20, 1915 (20-63)

40 at Maryland, Feb. 22, 2003 (56-96)

40 vs. NC State, Feb. 19, 1949 (39-79)

40 vs. Virginia, Feb. 9, 1914 (27-67) in Raleigh

39 at Kentucky, Jan. 9, 1950 (44-83)

39 vs. NC State, Feb. 3, 1948 (41-82)

FEWEST POINTS SCORED

8 at NC State, Feb. 18, 1926 (8-17)

13 at Roanoke, Feb. 9, 1916 (13-45)

14 vs. Duke, Feb. 1, 1930 (14-36)

14 at Virginia Tech, Feb. 19, 1919 (14-37)

15 on several occasions



THEO PINSON played for the first time in his junior season on Jan. 8, 2017, after recovering from a foot injury. He had five assists and four steals in UNC's 107-56 win over NC State. The 51-point margin is Carolina's largest in an ACC victory.

FEWEST POINTS SCORED IN ACC ERA (1953-54 to present)

*20 vs. Duke, March 4, 1966 (20-21) in Raleigh

39 at NC State, Dec. 28, 1957 (39-30)

40 at Duke, Feb. 24, 1979 (40-47)

43 at Virginia, Feb. 27, 2017 (43-53)

^44 vs. Villanova, March 24, 1985 (44-56) in Birmingham, Ala.

44 vs. Wake Forest, Jan. 8, 1958 (44-34)

44 at NC State, Dec. 28, 1954 (44-47)

45 vs. Michigan State, Nov. 26, 2017 (45-63) in Portland, Ore.

45 at Syracuse, Jan. 11, 2014 (45-57)

45 at NC State, Feb. 12, 1997 (45-44)

FEWEST POINTS SCORED IN SHOT CLOCK ERA (1985-86 to present)

43 at Virginia, Feb. 27, 2017 (43-53)

45 vs. Michigan State, Nov. 26, 2017 (45-63) in Portland, Ore.

45 at Syracuse, Jan. 11, 2014 (45-57)

45 at NC State, Feb. 12, 1997 (45-44)

46 vs. NC State, Feb. 24, 2015 (46-58)

47 at Virginia, Dec. 8, 2019 (47-56)

48 at Virginia, Feb. 13, 2021 (48-60)

48 vs. Boston College, Feb. 19, 2011 (48-46)

48 vs. Duke, March 8, 2002 (48-60) in Charlotte

49 vs. Ohio State, Dec. 4, 2019 (49-74) 49 at Virginia, Jan. 6, 2018 (49-61)

+5 at viigiiia, 3aii. 0, 2010 (+5-01

MOST POINTS SCORED IN A HALF 77 vs. VMI, Dec. 17, 1994 (1st half: UNC led 77-42)

72 vs. Miami, Dec. 6, 1986 (1st)

70 vs. Clemson, Jan. 28, 1987 (2nd)

70 vs. Rice, Dec. 2, 1971 (1st)

70 vs. South Carolina, Feb. 7, 1966 (2nd)

70 vs. William and Mary, Feb. 7, 1956 (2nd)

FEWEST POINTS SCORED IN A HALF

0 at Duke, Feb. 24, 1979 (1st half: Duke led 7-0)

*5 vs. Duke, March 4, 1966 (1st) in Raleigh

^8 vs. Pittsburgh, March 21, 1941 (2nd) in Madison, Wis.

9 vs. LSU, Dec. 4, 1982 (1st) in East Rutherford, N.J.

12 vs. Pittsburgh, March 21, 1941 (1st) in Madison, Wis.

LARGEST HALFTIME LEAD

47 vs. Florida Atlantic, Dec. 19, 2006 (UNC led 65-18)

43 vs. Manhattan, Dec. 27, 1985 in Miami, Fla. (UNC 67-24)

LARGEST HALFTIME LEAD IN ROY WILLIAMS ERA

47 vs. Florida Atlantic, Dec. 19, 2006 (UNC led 65-18)

38 vs. Gardner-Webb, Nov. 19, 2006 (UNC led 57-19)

37 vs. Oakland, Nov. 8, 2013 (UNC led, 58-21)

36 at Virginia, Jan. 29, 2005 (UNC led 62-26)

35 vs. Presbyterian, Dec. 2, 2009 (UNC led 56-21)

MOST POINTS, BOTH TEAMS

233 vs. Wake Forest, Dec. 20, 2003 (114-119, 30T)

231 vs. Kentucky, Dec. 27, 1989 (121-110) in Louisville, Ky.

^220 vs. Loyola Marymount, March 19, 1988 (123-97) in Salt Lake City

219 at Tulane, Feb. 14, 1976 (113-106)

218 vs. VMI, Dec. 17, 1994 (129-89)

214 vs. Dartmouth, Dec. 5, 1972 (128-96) in Greensboro

211 vs. Iowa State, Dec. 1, 1990 (118-93) in Charlotte

211 at Tulane, Dec. 23, 1977 (108-103) (113-96)

209 vs. NC State, Feb. 5, 2019

FEWEST POINTS, BOTH TEAMS

24 vs. Elon, Jan. 11, 1915 (15-9)

25 at NC State, Feb. 18, 1926 (8-17)

29 vs. Davidson, Feb. 24, 1930 (19-10)

32 at NC State, Feb. 12, 1927 (19-13)

32 vs. Durham YMCA, Dec. 15, 1915 (18-14)

FEWEST POINTS, BOTH TEAMS IN SHOT CLOCK ERA

89 at NC State, Feb. 12, 1997 (45-44)

92 vs. Wake Forest, Jan. 23, 1999 (52-40)

92 vs. Princeton, Dec. 13, 1997 (50-42)

94 vs. Boston College, Feb. 19, 2011 (48-46)

96 at Virginia, Feb. 27, 2017 (43-53)

MOST FIELD GOALS MADE (50 or more)

57 vs. Manhattan, Dec. 27, 1985 (57 of 78) in Miami

56 vs. Dartmouth, Dec. 5, 1972 (56 of 93) in Greensboro

53 vs. VMI, Dec. 17, 1994 (53 of 80)

52 vs. Rice, Dec. 12, 1971 (52 of 76)

52 vs. Richmond, Dec. 8, 1965 (52 of 83)

51 vs. Howard, Nov. 29, 1975 (51 of 82)

51 vs. Virginia, Feb. 6, 1968 (51 of 101)

50 at East Tennessee State, Dec. 20, 1975 (50 of 78)

50 at St. Thomas, Dec. 28, 1973 (50 of 70)

MOST COMBINED FIELD GOALS MADE

90 vs. Wake Forest, Dec. 20, 2003 (UNC 44, Wake Forest 46)

89 vs. VMI, Dec. 17, 1994 (UNC 53, VMI 36)

 $88\ vs.$ Dartmouth, Dec. 05, 1972 (UNC 56, Dartmouth 32) in Greesboro

84 at Tulane, Feb. 14, 1976 (UNC 43, Tulane 41)

84 at Wake Forest, Feb. 03, 1966 (UNC 48, Wake Forest 36)

84 vs. Richmond, Dec. 08, 1965 (UNC 52, Richmond 32)

84 vs. Wake Forest, Jan. 06, 1965 (UNC 36, Wake Forest 48)

FEWEST FIELD GOALS MADE IN ACC ERA (15 or fewer)

*7 vs. Duke, March 4, 1966 (7 of 15) in Raleigh

10 at NC State, Dec. 28, 1957 (10 of 22)

12 at Georgia Tech, Feb. 11, 1980 (12 of 32)

12 at Duke, Feb. 4, 1954

12 vs. Oregon State, Dec. 30, 1953 (12 of 49) in Raleigh

13 at NC State, Feb. 24, 1954 (13 of 28)

*14 vs. NC State, March 4, 1954 (14 of 25) in Raleigh

15 vs. Michigan State, Nov. 26, 2017 (15 of 61) in Portland, Ore.

*15 vs. Duke, March 8, 2002 (15 of 29) in Charlotte

15 at South Carolina, Feb. 20, 1971 (15 of 41)

MOST FIELD GOAL ATTEMPTS

102 vs. Clemson, Dec. 4, 1954 (38 of 102)

101 vs. Virginia, Feb. 6, 1968 (51 of 101)

97 at South Carolina, Feb. 1, 1958 (44 of 97)

95 at Tulane, Feb. 14, 1976 (43 of 95)

95 vs. South Carolina, Dec. 12, 1953 (36 of 95)

94 vs. Georgia Tech, Feb. 9, 1973 (46 of 94) in Charlotte

94 vs. Georgia, Dec. 18, 1963 (41 of 94)

HIGHEST FIELD GOAL PERCENTAGE (.700 or better)

^.790 vs. Loyola Marymount, March 19, 1988 (49 of 62) in Salt Lake City

.767 at Virginia, Jan. 7, 1978 (33 of 43)

.754 vs. Old Dominion, Dec. 1, 1992 (43 of 57)

.750 vs. Dartmouth, Dec. 21, 1983 (45 of 60)

.736 vs. Wake Forest, Feb. 8 1986 (39 of 53)

.735 vs. Wake Forest, Jan. 25, 1989 (36 of 49) in Greensboro

.731 vs. Manhattan, Dec. 27, 1985 (57 of 78) in Miami

.727 vs. East Tennessee State, Dec. 1, 1970 (40 of 55)

.720 vs. Virginia, Jan. 8, 1977 (36 of 50)

.714 at St. Thomas, Dec. 28, 1973 (50 of 70)

.711 vs. NC State, Jan. 8, 2000 (27 of 38)

.709 vs. Old Dominion, Nov. 23, 2007 (39 of 55) in Las Vegas

.700 at Georgia Tech, Jan. 23, 1982 (28 of 40)

.700 vs. NYU, Feb. 6, 1965 (42 of 60)

HIGHEST FIELD GOAL PERCENTAGE IN A HALF

.941 at Virginia, Jan. 7, 1978 (16 of 17, 2nd half) (NCAA record)

HIGHEST FIELD GOAL PERCENTAGE IN A HALF SINCE 1980

.857 vs. Old Dominion, Dec. 1, 1992 (24 of 28, 2nd half)

^.800 vs. Loyola Marymount, March 19, 1988 (24 of 30, 2nd half) in Salt Lake City

.800 at Georgia Tech, Jan. 23, 1982 (12 of 15, 2nd half)

.792 at Wake Forest, Jan. 16, 1992 (19 of 24, 2nd half)

.792 vs. Syracuse, Nov. 21, 1987 (19 of 24, 2nd half) in Springfield, Mass.

HIGHEST FIELD GOAL PERCENTAGE IN A LOSS (at least 60 percent)

^.653 vs. Syracuse, March 20, 1975 (lost 76-78) in Philadelphia

.642 at Duke, March 2, 1986 (lost 74-82)

.634 at Virginia, Jan. 10, 1981 (lost 57-63)

.625 vs. Wake Forest, Nov. 27, 1976 (lost 96-97 in OT) in Greensboro

.620 at NC State, Feb. 16, 1985 (lost 76-85)

.614 at NC State, Feb. 23, 1978 (lost 67-72)

HIGHEST FIELD GOAL PERCENTAGE IN A HOME LOSS

.548 vs. Miami (Ohio), Feb. 21, 1973 (lost 92-102)

LOWEST FIELD GOAL PERCENTAGE (under 30 percent)

.245 vs. Oregon State, Dec. 30, 1953 (12 of 49) in Raleigh

.246 vs. Michigan State, Nov. 26, 2017 (15 of 61) in Portland, Ore.

*.253 vs. Wake Forest, March 2, 1956 (19 of 75) in Raleigh

.257 at NC State, Dec. 31, 1955 (19 of 74)

.260 at Alabama, Jan. 4, 1955 (19 of 73)

.274 vs. Ohio State, Dec. 4, 2019 (17 of 62) .276 at Georgia Tech, Jan. 16, 2011 (16 of 58)

.279 vs. Iowa, Dec. 3, 2014 (19 of 68)

.281 vs. Duke, Feb. 4, 1955 (16 of 57)

^.282 vs. Houston, March 25, 1967 (24 of 85) in Louisville, Ky.

.284 vs. Navy, Dec. 28, 1953 (21 of 74) in Raleigh

.290 vs. Maryland, Dec. 18, 1954 (18 of 62)

*.292 vs. Duke, March 11, 2001 (19 of 65) in Atlanta

.295 at NC State, Feb. 22, 1964 (18 of 61)

.296 at Florida, Dec. 21, 1964 (21 of 71)

.296 at Virginia, Jan. 6, 2018 (16 of 54) .297 at Duke, Feb. 28, 1958 (19 of 64)

LOWEST FIELD GOAL PERCENTAGE IN A HALF SINCE 1980

.200 at Georgia Tech, Jan. 16, 2011 (5 of 25, 2nd half)

.207 at Miami, Jan. 28, 2017 (6 of 29, 1st half)

^.226 vs. Kansas, March 25, 2012 (7 of 31, 2nd half) in St. Louis

.226 at Georgia Tech, Feb. 16, 2010 (7 of 31, 1st half)

.233 vs. Michigan State, Nov. 26, 2017 (7 of 30, 1st half) in Portland, Ore.

LOWEST FIELD GOAL PERCENTAGE IN A WIN

.303 at William & Mary, Jan. 8, 1957 (won 71-61)

THREE-POINT FIELD GOALS (distance)

1982-83 - 17 feet, 9 inches

1986-87 through 2007-08 - 19 feet, 9 inches

2008-09 through 2018-19 – 20 feet, 9 inches

2019-20 to present - 22 feet, 1.75 inches

MOST THREE-POINT FIELD GOALS MADE

17 vs. Florida State, Jan. 25, 1995 (17 of 25)

16 at Wake Forest, Feb. 16, 2019 (16 of 25)

16 vs. Virginia Tech, Jan. 21, 2019 (16 of 34)

16 vs. Western Carolina, Dec. 6, 2017 (16 of 22)

16 vs. Maryland, Feb. 3, 2009 (16 of 25)

16 vs. North Carolina A & T, Dec. 27, 2001 (16 of 33)

15 vs. Clemson, Jan. 16, 2018 (15 of 31)

15 vs. Mississippi State, Nov. 19, 2012 (15 of 32) in Lahaina, Maui

14 vs. Virginia Tech, Jan. 26, 2017 (14 of 30)

14 vs. UNC Asheville, Nov. 30, 2008 (14 of 27)

14 at Virginia, Jan. 29, 2005 (14 of 23)

14 at Georgia Tech, Feb. 2, 2002 (14 of 31)

14 vs. Florida State, Feb. 24, 1996 (14 of 31)

14 vs. VMI, Dec. 17, 1994 (14 of 28)

14 at NC State, Feb. 6, 1991 (14 of 25)

*14 vs. Clemson, March 11, 1983 (14 of 24) in Atlanta

FEWEST THREE-POINT FIELD GOALS MADE

0 vs. Princeton, Dec. 13, 1997 (0 for 4)

^O vs. Alabama, March 21, 1992 (O for 6) in Cincinnati, Ohio

0 at Duke, Jan. 18, 1989 (0 for 2)

0 at NC State, Jan. 24, 1988 (0 for 2)

0 vs. Fordham, Jan. 6, 1988 (0 for 1) in Greensboro

1 many times (most attempts with one made three-pointer is 18 vs. Michigan State, Nov. 26, 2018, in Portland, Ore.)

MOST COMBINED THREE-POINT FIELD GOALS MADE

31 vs. Kentucky, Dec. 27, 1989 (UNC 10, Kentucky 21) in Louisville

29 vs. Virginia Tech. Jan. 21, 2019 (UNC 16, Virginia Tech 13)

28 vs. Western Carolina, Dec. 06, 2017 (UNC 16, WCU 12)

27 vs. Miami, Feb. 09, 2019 (UNC 13, Miami 14)

27 vs. Florida State, Jan. 25, 1995 (UNC 17, Florida State 10)

MOST THREE-POINT FIELD GOAL ATTEMPTS

35 vs. Davidson, Jan. 8, 2003 (13 of 35)

34 vs. Virginia Tech, Jan. 21, 2019 (16 of 34)

34 at Clemson, Feb. 15, 2003 (12 of 34)

34 vs. Wake Forest, Feb. 2, 2003 (10 of 34)

34 vs. Hampton, Nov. 16, 2001 (6 of 34)

33 at Clemson, March 1, 2019 (13 of 33)

33 vs. Duke, Feb. 8, 2018 (11 of 33)

33 vs. N.C. A&T, Dec. 27, 2001 (16 of 33)

32 vs. Mississippi State, Nov. 19, 2012 (15 of 32)

32 at NC State, Jan. 26, 2003 (12 of 32)

32 vs. Ohio, Feb. 20, 2002 (13 of 32)

FEWEST THREE-POINT FIELD GOAL ATTEMPTS

1 vs. Fordham, Jan. 6, 1988 (0 for 1) in Greensboro

2 at Duke, Jan. 18, 1989 (0 for 2)

2 at NC State, Jan. 24, 1988 (0 for 2)

3 vs. Duke, Feb. 5, 1998 (2 for 3)

3 at Duke, March 4, 1990 (1 for 3)

4 vs. Gardner-Webb, Nov. 23, 2010 (1 for 4)

4 vs. NC State, Feb. 28, 2001 (1 for 4)

4 vs. Princeton, Dec. 13, 1997 (0 for 4)

4 vs. Duke, Feb. 3, 1994 (3 for 4)

*4 vs. Wake Forest, March 13,1992 (2 for 4) in Charlotte

4 vs. South Carolina, Nov. 30, 1990 (1 for 4) in Charlotte

4 vs. Nevada, Dec. 30, 1987 (2 for 4)

HIGHEST THREE-POINT FIELD GOAL PERCENTAGE

(min. 5 three-pointers made)

.889 vs. Stetson, Dec. 3, 1986 (8 of 9)

.875 vs. Texas, Dec. 5, 1992 (7 of 8) in Charlotte

.857 at Virginia, Jan. 14, 1987 (6 of 7)

.833 vs. NC State, Jan. 5, 1994 (5 of 6)

.800 at Duke, March 5, 1983 (12 of 15)

HIGHEST THREE-POINT FIELD GOAL PERCENTAGE

(min. 10 three-pointers made)

.800 at Duke, March 5, 1983 (12 of 15)

.733 vs. Wake Forest, Feb. 22, 2014 (11 of 15) (ACC record/distance)

.727 vs. Western Carolina, Dec. 6, 2017 (16 of 22)

.706 vs. Hofstra, Nov. 18, 2010 (12 of 17) in San Juan, P.R.

.688 at Appalachian State, Nov. 17, 2000 (11 of 16)

.680 vs. Florida State, Jan. 25, 1995 (17 of 25)

.667 at Duke, Feb. 6, 2021 (10 of 15)

.667 at Old Dominion, Dec. 29, 1994 (10 of 15)

.667 vs. Clemson, Feb. 21, 1987 (12 of 18)

^.647 vs. Villanova, April 4, 2016 (11 of 17) in Houston

.640 at Wake Forest, Feb. 16, 2019 (16 of 25)

.640 vs. Maryland, Feb. 3, 2009 (16 of 25)

HIGHEST THREE-POINT FIELD GOAL PERCENTAGE

(min. 10 three-point attempts)

.800 at Duke, March 5, 1983 (12 of 15)

.733 vs. Wake Forest, Feb. 22, 2014 (11 of 15)

.727 vs. Western Carolina, Dec. 6, 2017 (16 of 22)

.706 vs. Hofstra, Nov. 18, 2010 (12 of 17) in San Juan, P.R.

.700 vs. Maryland, Feb. 10, 2001 (7 of 10)

^.700 vs. Oklahoma, March 17, 1990 (7 of 10) in Austin, Texas

.692 vs. Maryland, Dec. 1, 2015 (9 of 13)

.692 at Alabama, Nov. 30, 1989 (9 of 13)

.688 at Appalachian State, Nov. 17, 2000 (11 of 16)

.680 vs. Florida State, Jan. 25, 1995 (17 of 25)

HIGHEST THREE-POINT FIELD GOAL PERCENTAGE

(min. 20 three-point attempts)

.727 vs. Western Carolina, Dec. 6, 2017 (16 of 22)

.680 vs. Florida State, Jan. 25, 1995 (17 of 25)

.640 at Wake Forest, Feb. 16, 2019 (16 of 25

.640 vs. Maryland, Feb. 3, 2009 (16 of 25) .619 at Florida State, Jan. 22, 2006 (13 of 21)

.609 at Virginia, Jan. 29, 2005 (14 of 23)

*.583 vs. Clemson, March 11, 1983 (14 of 24) in Atlanta

.560 at NC State, Feb. 6, 1991 (14 of 25)

^.550 vs. Indiana, March 25, 2016 (11 of 20) in Philadelphia

.550 vs. Virginia, March 1, 2006 (11 of 20)

LOWEST THREE-POINT FIELD GOAL PERCENTAGE

(min. 10 three-point attempts)

.056 vs. Michigan State, Nov. 26, 2017 (1 of 18) in Portland, Ore.

.063 at Wake Forest, Feb. 11, 2020 (1 of 16)

.063 vs. LSU, Dec. 18, 1996 (1 of 16) in Greensboro

.071 at Virginia, Dec. 8, 2019 (1 of 14)

.071 vs. Duke, March 9, 2013 (1 of 14)

.077 vs. Duke, Feb. 17, 2016 (1 of 13)

.083 at UAB, Dec. 1, 2013 (1 of 12)

.083 vs. Gardner-Webb, Nov. 9, 2012 (1 of 12) *.083 vs. Wake Forest, March 10, 2000 (1 of 12) in Charlotte

.091 vs. Kentucky, Dec. 4, 2010 (1 of 11)

.091 vs. Duke, March 6, 2005 (1 of 11)

.091 vs. Notre Dame, Feb. 23, 1993 (1 of 11)

HIGHEST PERCENTAGE OF MADE UNC FIELD GOALS FROM THREE

.667 at Georgia Tech, Feb. 02, 2002 (14 of 21 of FGM from three-point range)

.647 at Clemson, Feb. 14, 1996 (11 of 17)

.577 vs. Clemson, Jan. 16, 2018 (15 of 26)

.542 vs. Davidson, Jan. 08, 2003 (13 of 24)

.522 at NC State, Jan. 26, 2003 (12 of 23)

LOWEST PERCENTAGE OF MADE UNC FIELD GOALS FROM THREE

.000 vs. Princeton, Dec. 13, 1997 (0 of 20 FGM from three-point range) ^.000 vs. Alabama, Cincinnati, March 21, 1992 (0 of 25) in Cincinnati

.000 at Duke, Jan. 18, 1989 (0 of 32)

.000 at NC State, Jan. 24, 1988 (0 of 27)

.000 vs. Fordham, Greensboro, Jan. 06, 1988 (0 of 27) in Greensboro

HIGHEST PERCENTAGE OF UNC FIELD GOAL ATTEMPTS FROM THREE

.608 vs. Clemson, Jan. 16, 2018 (31 of 51 FGA from three-point range)

.585 at Clemson, Feb. 14, 1996 (24 of 41)

.574 vs. Davidson, Jan. 08, 2003 (35 of 61)

.561 at NC State, Jan. 26, 2003 (32 of 57)

.554 at Georgia Tech, Feb. 02, 2002 (31 of 56)

LOWEST PERCENTAGE OF UNC FIELD GOAL ATTEMPTS FROM THREE

.018 vs. Fordham, Jan. 06, 1988 (1 of 56 FGA from three-point range) in Greensboro

.033 at Duke, Jan. 18, 1989 (2 of 61)

.048 vs. Duke, Feb. 05, 1998 (3 of 63)

.049 at NC State, Jan. 24, 1988 (2 of 41)

.056 at Duke, Mar. 04, 1990 (3 of 54)

MOST FREE THROWS MADE

43 vs. South Carolina, Dec. 5, 1959 (43 of 53) (ties ACC record)

43 at NC State, Jan. 15, 1957 (43 of 51) (ties ACC record)

41 vs. Clemson, Jan. 28, 1998 (41 of 59)

*37 vs. Clemson, March 11, 2005 (37 of 47) in Washington, D.C.

37 vs. Louisville, Dec. 17, 1998 (37 of 54)

37 at Nevada, Dec. 30, 1987 (37 of 47)

37 vs. Syracuse, Jan. 8, 1983 (37 of 48) in Charlotte

37 at NC State, Feb. 24, 1976 (37 of 46)

37 at NC State, Feb. 18, 1958 (37 of 46)

36 on seven occasions, latest vs. Maryland, Feb. 15, 2004 (36 of 50)

MOST COMBINED FREE THROWS MADE

69 vs. Georgia Tech, Feb. 14, 1970 (UNC 29, Georgia Tech 40) in Charlotte

69 vs. NC State, Jan. 19, 1954 (UNC 31, NC State 38)

*68 vs. Maryland, March 08, 1958 (UNC 28, Maryland 40) in Raleigh

67 vs. South Carolina, Dec. 05, 1959 (UNC 43, South Carolina 24)

66 at South Carolina, Feb. 20, 1971 (UNC 36, South Carolina 30)

66 at Wake Forest, Feb. 17, 1953 (UNC 25, Wake Forest 41)

MOST FREE THROW ATTEMPTS

59 vs. Clemson, Jan. 28, 1998 (41 of 59) (ties ACC record)

59 at Clemson, Jan. 14, 1956 (33 of 59) (ties ACC record)

54 vs. Louisville, Dec. 17, 1998 (37 of 54)

54 at Duke, March 1, 1957 (36 of 54) 53 vs. South Carolina, Dec. 5, 1959 (43 of 53)

55 vs. 50util Carollila, Dec. 5, 1959 (45 0) 55

52 vs. NC State, Jan. 19, 1954 (31 of 52)

51 at Clemson, Jan. 14, 1995 (34 of 51) 51 vs. Maryland, Jan. 13, 1964 (31 of 51)

51 at NC State, Jan. 15, 1957 (43 of 51)

50 vs. Maryland, Feb. 15, 2004 (36 of 50)

50 vs. Maryland, Jan. 7, 1995 (30 of 50)

50 vs. Oregon State, Dec. 30, 1967 (34 of 50) in Portland, Ore.

50 vs. Georgia Tech, Dec. 9, 1955 (26 of 50) in Charlotte

FEWEST FREE THROWS MADE

2 vs. Clemson, March 2, 2004 (2 of 4)

2 at Wake Forest, Jan. 23, 1999 (2 of 6)

^2 vs. Utah, March 28, 1998 (2 of 7) in San Antonio

2 vs. Duke, Jan. 17, 1990 (2 of 12)

*2 vs. NC State, March 8, 1987 (2 of 4) in Landover, Md.

FEWEST FREE THROW ATTEMPTS

 $^{\wedge}4$ vs. George Mason, March 19, 2006 (4 of 4) in Dayton, Ohio

4 vs. Clemson, March 2, 2004 (2 of 4)

*4 vs. NC State, March 8, 1987 (2 of 4) in Landover, Md.

5 at Duke, March 3, 2018 (4 of 5)

5 at Virginia Tech, Jan. 22, 2018 (5 of 5)

5 at Wake Forest, Jan. 30, 1993 (5 of 5)

5 at Maryland, Jan. 14, 1986 (5 of 5)

5 at Virginia, Feb. 3, 1982 (4 of 5)

HIGHEST FREE THROW PERCENTAGE (min. 10 attempts)

1.000 vs. Duke, March 7, 2015 (13 of 13)

1.000 at LSU, Feb. 10, 1985 (13 of 13)

1.000 vs. Wisconsin, Nov. 23, 2016 (12 of 12) in Lahaina, Maui

1.000 at Georgia Tech, Jan. 29, 2000 (12 of 12)

1.000 vs. Wake Forest, Feb. 24, 1998 (12 of 12)

*1.000 at Georgia Tech, March 10, 1985 (12 of 12)

1.000 vs. Maryland, Feb. 19, 1984 (12 of 12)

1.000 vs. Rutgers, Dec. 22, 1980 (11 of 11) in Charlotte .964 vs. Niagara, Dec. 30, 1978 (27 of 28) in Rochester, N.Y. *.958 vs. NC State, March 11, 2007 (23 of 24) in Tampa, Fla.

HIGHEST FREE THROW PERCENTAGE (min. 20 attempts)

.964 vs. Niagara, Dec. 30, 1978 (27 of 28) in Rochester, N.Y.

*.958 vs. NC State, March 11, 2007 (23 of 24) in Tampa, Fla.

*.957 vs. Maryland, March 2, 1979 (22 of 23) in Greensboro

.952 vs. Oregon, Nov. 29, 2019 (20 of 21)

.950 vs. Maryland, Feb. 10, 2001 (19 of 20)

.950 vs. Florida State, Feb. 17, 1973 (19 of 20) in New York City

HIGHEST FREE THROW PERCENTAGE (min. 30 attempts)

.919 vs. Syracuse, Feb. 26, 2019 (34 of 37)

 $^{\wedge}.917$ vs. Kentucky, March 19, 1977 (33 of 36) in College Park, Md.

*.906 vs. Maryland, March 11, 1989 (29 of 32) in Atlanta

.900 vs. Florida State, Feb. 27, 2021 (27 of 30)

.900 vs. VMI, Dec. 15, 1997 (27 of 30)

LOWEST FREE THROW PERCENTAGE (min. 10 attempts)

.167 vs. Duke, Jan. 17, 1990 (2 of 12)

.273 at Wake Forest, Feb. 16, 2019 (3 of 11)

.300 vs. South Florida, Dec. 3, 1979 (3 of 10) in St. Petersburg, Fla.

.316 at Virginia, Feb. 24, 1964 (6 of 19)

.364 at UAB, Dec. 1, 2013 (4 of 11)

.364 at Virginia, Feb. 25, 2001 (4 of 11)

.364 vs. Duke, Dec. 2, 1978 (4 of 11) in Greensboro

.368 vs. NC State, Feb. 25, 2003 (7 of 19)

.389 vs. Louisville, Feb. 20, 2021 (7 of 18)

.400 at Duke, March 2, 1986 (6 of 15)

MOST FREE THROWS MISSED

26 vs. Belmont, Nov. 17, 2013 (made 22 of 48)

26 at Clemson, Jan. 14, 1956 (made 33 of 59)

24 vs. George Washington, Dec. 3, 1993 (made 21 of 45) in Charlotte

24 vs. Georgia Tech, Dec. 9, 1955 (made 26 of 50) in Charlotte

23 vs. Texas, Dec. 18, 2013 (made 24 of 47)

23 at NC State, Jan. 14, 1955 (made 22 of 45)

MOST REBOUNDS

78 vs. Furman, Dec. 4, 1956

74 vs. Clemson, Feb. 16, 1968 in Charlotte

73 at Tulane, Dec. 10, 1964

72 vs. Nicholls, Dec. 19, 2011

72 vs. Clemson, Dec. 4, 1954 70 vs. Maryland, Feb. 21, 1968

69 vs. Tulane, Dec. 9, 1966

69 vs. Maryland, Jan. 13, 1964

69 vs. South Carolina, Feb. 17, 1961 in Charlotte

69 vs. LSU, Dec. 5, 1960

MOST OFFENSIVE REBOUNDS (since 1986-87)

32 at Pittsburgh, Dec. 20, 1993

31 vs. Nicholls, Dec. 19, 2011

30 vs. Mississippi Valley State, Nov. 20, 2011

28 vs. Boston College, Jan. 4, 2009

28 vs. LSU, Dec. 19, 1996 in Greensboro

27 at Duke, March 5, 2016

~27 vs. Rhode Island, March 30, 2010 in New York City

26 at Syracuse

^26 vs. Missouri, March 17, 2000 in Birmingham, Ala.

26 at VMI, Dec. 15, 1996

26 vs. Georgetown, Dec. 7, 1989 in East Rutherford, N.J.

MOST DEFENSIVE REBOUNDS (since 1986-87)

^47 vs. Loyola Marymount, March 19, 1988 in Salt Lake City

^42 vs. Long Island, March 25, 2011 in Newark, N.J.

42 vs. Oregon, Nov. 25, 2008 in Lahaina, Maui

^42 vs. Navy, March 15, 1998 in Hartford, Conn.

42 at VMI, Dec. 15, 1996

^41 vs. Ohio, March 23, 2012 in St. Louis

41 vs. Nicholls, Dec. 19, 2011

41 vs. Evansville, Dec. 6, 2011 41 vs. Virginia, Jan. 21, 1999

41 vs. Texas, Dec. 5, 1992 in Charlotte

FEWEST OFFENSIVE REBOUNDS (since 1986-87)

1 vs. Pittsburgh, Feb. 14, 2016

2 vs. NC State, Jan. 8, 2000

4 at Texas, Dec. 12, 2015

4 vs. Duke, March 8, 2002 in Charlotte

4 at Clemson, Feb. 6, 2000

4 at Georgia Tech, Jan. 29, 2000

4 vs. Southern Cal, Nov. 22, 1999 in Lahaina, Maui

4 at Princeton, Dec. 22, 1996

4 at NC State, Jan. 24, 1988

4 vs. SMU, Dec. 12, 1987

FEWEST REBOUNDS

10 at Duke, Feb. 24, 1979

*11 vs. Duke, March 4, 1966 in Raleigh

17 vs. NC State, Jan. 30, 1982

18 at Virginia, Jan. 12, 1985

*18 vs. Virginia, March 7, 1982 in Greensboro

MOST ASSISTS

41 vs. Manhattan, Dec. 27, 1985 in Miami, Fla. (ties NCAA record)

41 vs. Rice, Dec. 2, 1971

40 at East Tennessee State, Dec. 20, 1975

40 vs. Dartmouth, Dec. 5, 1972 in Greensboro

39 vs. Howard, Nov. 29, 1975

38 at Georgia Tech, Jan. 14, 1969

37 vs. VMI, Dec. 17, 1994

^36 vs. Loyola Marymount, March 19, 1988 in Salt Lake City

36 vs. Florida State, Feb. 16, 1974 in Greenboro

35 vs. Citadel, Feb. 18, 1991

35 vs. Stetson, Dec. 3, 1986

35 vs. Iona, Nov. 26, 1985

35 vs. Furman, Feb. 5, 1982 in Charlotte

35 vs. Houston, Dec. 1, 1973 in Greensboro

MOST TURNOVERS

39 at Indiana, Dec. 12, 1964

^36 vs. Drake, March 22, 1969 in Louisville, Ky.

34 at NC State, Feb. 15, 1966

~33 vs. Purdue, March 16, 1974 in New York City

31 at Tulane, Feb. 14, 1976 (4 OT)

31 at Yale, Dec. 21, 1974

31 vs. Maryland, Jan. 30, 1971

30 vs. NC State, Nov. 26, 1976 in Greensboro

30 vs. Furman, Feb. 8, 1974 in Charlotte

30 at Pittsburgh, Dec. 4, 1971

FEWEST TURNOVERS

2 vs. Duke, Feb. 8, 2018

^2 vs. Fairfield, March 13, 1997 in Winston-Salem

*3 vs. Virginia, March 7, 1982 in Greensboro

3 at Duke, Feb. 24, 1979

3 at Duke, Feb. 26, 1977

^4 vs. Gonzaga, April 3, 2017 in Phoenix (national championship game)

^4 vs. Wisconsin, March 26, 2015 in Los Angeles

4 at Pitt, Feb. 14, 2015

5 at Duke, Feb. 9, 2017

5 vs. Northern Iowa, Dec. 21, 2016

5 vs. Florida State, Jan. 24, 2015

5 vs. Wake Forest, Jan. 30, 1994

5 vs. Duke, Feb. 28, 1976

MOST BLOCKED SHOTS

18 vs. Stanford, Dec. 20, 1985 (ties ACC record)

15 vs. Northern Kentucky, Dec. 27, 2013

15 at Duke, March 8, 2008

14 vs. VMI, Dec. 17, 1994

14 vs. Virginia, Feb. 19, 1994

14 vs. NC State, Jan. 5, 1994

13 vs. Nicholls, Dec. 19, 2011

13 vs. Maryland, Jan. 9, 1991

*12 vs. Notre Dame, March 10, 2021 in Greensboro

12 at Wake Forest, Jan. 31, 2012

12 vs. Duke, Feb. 10, 2010

12 vs. Valparaiso, Dec. 30, 2007

12 vs. Hawaii, Dec. 1, 1993

12 vs. Cincinnati, Nov. 19, 1993

12 vs. Maryland, Jan. 9, 1993

12 vs. Santa Clara, Dec. 11, 1982 in Greensboro

MOST STEALS

23 at Tulane, Feb. 14, 1976

21 vs. The Citadel, Nov. 24, 1991

21 vs. Clemson, Jan. 5, 1977 in Greensboro

20 vs. UNC Asheville, Dec. 28, 2005

20 vs. Marshall, Jan. 2, 1994

20 vs. Manhattan, Dec. 27, 1985 in Miami

20 vs. Dartmouth, Dec. 21, 1983

20 vs. Oregon State, Nov. 28, 1971 in Charlotte

19 vs. Cleveland State, Dec. 30, 2004

19 vs. Coastal Carolina, Dec. 30, 2003

19 vs. NC State, Feb. 6, 1993

MOST PERSONAL FOULS

38 vs. NC State, Jan. 19, 1954

^36 vs. Texas A&M, March 9, 1980 in Denton, Texas

34 at Maryland, Feb. 17, 1971

33 at Louisville, Jan. 31, 2015

*33 vs. Maryland, March 8, 1958 in Raleigh

*32 vs. Pittsburgh, March 14, 2014 in Greensboro

32 at Hawaii, Nov. 28, 1986

FEWEST PERSONAL FOULS

5 vs. Princeton, Dec. 22, 1996

6 vs. UNC Asheville, Dec. 28, 1995

6 vs. UNC Asheville, Dec. 31, 1994

6 vs. Pittsburgh, Nov. 29, 1994

*6 vs. Duke, March 4, 1966 in Raleigh

7 vs. Kent State, Jan. 2, 2008

7 at Virginia, Feb. 11, 1998

7 vs. Stetson, Dec. 3, 1987

7 vs. Manhattan, Dec. 27, 1985 in Miami

7 vs. NC State, Dec. 28, 1957 in Raleigh

MOST OVERTIMES

4 at Tulane, Feb. 14, 1976 (W, 113-106) (ties ACC record)

3 vs. Wake Forest, Dec. 20, 2003 (L, 114-119)

3 vs. Tulane, Nov. 30, 1982 (W, 70-68)

3 at Duke, March 2, 1968 (L, 86-87)

^3 vs. Kansas, March 23, 1957 (W, 54-53) in Kansas City, Mo.

^3 vs. Michigan State, March 22, 1957 (W, 74-70) in Kansas City, Mo.

LARGEST COMEBACK BY UNC

22 vs. Wake Forest, Feb. 8, 1992

UNC trailed 32-10 with 9:24 in the first half and won 80-78

LARGEST SECOND-HALF COMEBACK BY UNC

21 vs. Florida State, Jan. 27, 1993

UNC trailed 65-44 with 11:34 to play and won 82-77

LARGEST COMEBACK BY UNC WITH UNDER A MINUTE TO PLAY

9 against James Madison, Nov. 24, 1989, in Lahaina, Maui UNC trailed 79-70 with 51 seconds to play and won 80-79

LARGEST COMEBACK BY OPPONENTS

24 by Florida State, Jan. 22, 2004

UNC led 42-18 with 5:17 to play in the first half; FSU won 91-80 in overtime in Tallahassee, Fla.

LARGEST SECOND-HALF COMEBACK BY OPPONENTS

22 by Maryand, Jan. 8, 1997

UNC led 66-44 with 14:00 to play; Maryland won 85-75

* ACC Tournament, ^ NCAA Tournament, ~ NIT

45-second clock from 1985-86 through 1992-93

35-second clock from 1993-94 through 2014-15

30-second clock beginning in 2015-16

LARGEST STATISTICAL ADVANTAGES BY CAROLINA IN A GAME

MORE FIELD GOALS

38 vs. Manhattan, Dec. 27, 1985 in Miami (UNC made 57, Manhattan 19)

32 vs. Florida Southern, Dec. 1, 1969 (UNC made 47, Florida Southern 5)

29 vs. Davidson, Feb. 7, 1945 (UNC made 38, Davidson 9)

28 vs. The Citadel, Feb. 18, 1991 (UNC made 48, The Citadel 20)

28 vs. Rice, Dec. 2, 1971 (UNC made 52, Rice 24)

LARGEST MARGIN IN FIELD GOAL PERCENTAGE

^.470 vs. Loyola Marymount, March 19, 1988 in Sal Lake City (UNC shot .790, Loyola Marymount .320)

.429 vs. Old Dominion, Dec. 1, 1992 (UNC shot .754, ODU .325)

.384 at Virginia, Jan. 7, 1978 (UNC .shot 767, Virginia .383)

.379 vs. Texas Tech, Dec. 28, 1982 (UNC shot .686, Texas Tech .308) in

.373 vs. The Citadel, Feb. 18, 1991 (UNC shot .667, The Citadel .294)

MORE THREE-POINTERS

13 vs. Mississippi State, Nov. 19, 2012 in Lahaina, Maui (UNC made 15, Mississippi State 2)

13 vs. Maryland, Feb. 3, 2009 (UNC made 16, Maryland 3)

12 at Wake Forest, Feb. 16, 2019 (UNC made 16, Wake Forest 4)

11 at Georgia Tech, Jan. 29, 2019 (UNC made 13, Georgia Tech 2)

11 vs. UNC Asheville, Nov. 30, 2008 (UNC made 14, UNC Asheville 3)

LARGEST MARGIN IN THREE-POINT PERCENTAGE

.682 at Clemson, Feb. 4, 1988 (UNC shot .800, Clemson .118) .663 vs. Texas, Dec. 5, 1992 (UNC shot .875, Texas. .212) in Charlotte .657 at Virginia, Jan. 14, 1987 (UNC shot .857, Virginia .200) .583 vs. NC State, Jan. 5, 1994 (UNC shot .833, NC State .250) .514 vs. Stetson, Dec. 3, 1986 (UNC shot .889, Stetson .375)

MORE FREE THROWS

31 at Clemson, Jan. 14, 1995 (UNC made 34, Clemson 3)

30 vs. Clemson, Feb. 10, 2008 (UNC made 31, Clemson 1)

30 vs. Louisville, Dec. 17, 1998 (UNC made 37, Louisville 7)

29 vs. Clemson, Jan. 28, 1998 (UNC made 41, Clemson12)

27 vs. Syracuse, Jan. 8, 1983 (UNC made 37, Syracuse 10) in Charlotte

MORE FREE THROW ATTEMPTS

44 at Clemson, Jan. 14, 1995 (UNC attempted 51, Clemson 7)

43 vs. Louisville, Dec. 17, 1998 (UNC attempted 54, Louisville 11)

42 vs. Clemson, Jan. 28, 1998 (UNC attempted 59, Clemson 17)

37 vs. Cleveland State, Nov. 22, 2005 (UNC attempted 46, CSU 9)

35 vs. Nicholls, Dec. 19, 2011 (UNC attempted 41, Nicholls 6)

35 vs. George Washington Dec. 3, 1993 (UNC attempted 45, George Washington 10) in Charlotte

MORE REBOUNDS (in the ACC era)

40 vs. Furman, Dec. 4, 1956 (UNC had 78, Furman 38)

38 vs. Gardner-Webb, Nov. 19, 2006 (UNC had 58, Gardner-Webb 20)

37 vs. Nicholls, Dec. 19, 2011 (UNC had 72, Nicholls 35)

36 vs. Buffalo, Dec. 8, 1998 (UNC had 60, Buffalo 24)

36 at VMI, Dec. 15, 1996 (UNC had 68, VMI 32)

MORE REBOUNDS (in an ACC game)

35 vs. Boston College, Jan. 9, 2018 (UNC had 58, BC 23)

35 at Duke, March 5, 2016 (UNC had 64, Duke 29)

33 vs. Clemson, Feb. 16, 1968 (UNC had 74, Clemson 41) in Charlotte

31 vs. Duke, March 2,1997 (UNC had 49, Duke 18)

30 vs. Virginia Tech, Feb. 16, 2008 (UNC had 54, Virginia Tech 24)

30 vs. Virginia, Dec. 6, 1960 (UNC had 59, Virginia 29)

MORE ASSISTS

35 vs. Manhattan, Dec. 27, 1985 in Miami (UNC had 41, Manhattan 6)

33 vs. Dartmouth, Dec. 5, 1972 (UNC had 40, Dartmouth 7) in Greensboro

29 vs. Rice, Dec. 2, 1971 (UNC had 41, Rice 12)

27 vs. NC A&T, Dec. 27, 2001 (UNC had 31, NC A&T 4)

27 vs. Howard, Nov. 29, 1975 (UNC had 39, Howard 12)

LARGEST TURNOVER DIFFERENCE

20 vs. Iona, Nov. 26, 1985 (UNC committed 12, Iona 32)

18 vs. Kentucky, Nov. 18, 2008 (UNC committed 10, Kentucky 28)

18 vs. Hawai'i, Dec. 1, 1993 (UNC committed 6, Hawai'i 24)

18 vs. The Citadel, Nov. 24, 1991 (UNC committed 15, The Citadel 33)

18 vs. Dartmouth, Dec. 21, 1983 (UNC committed 12, Dartmouth 30)

LARGEST DIFFERENCE IN FOULS

23 at Clemson, Jan. 14, 1995 (UNC called for 9, Clemson 32)

22 vs. Clemson, Jan. 28, 1998 (UNC 19, Clemson 41)

20 vs. Cleveland State, Nov. 22, 2005 (UNC 14, CSU 34)

19 vs. Monmouth, Jan. 1, 2012 (UNC 9, Monmouth 28)

19 vs. Syracuse, Jan. 8, 1983 (UNC 14, Syracuse 33) in Charlotte

LARGEST STATISTICAL ADVANTAGES BY AN OPPONENT IN A GAME

MORE FIELD GOALS

20 vs. Norfolk N.A.S., Jan. 12, 1945 (UNC made 8, Norfolk N.A.S. 28)

19 at Maryland, Feb. 22, 2003 (UNC made 21, Maryland 40)

19 at Kentucky, Jan. 9, 1950 (UNC made 16, Kentucky 35)

18 vs. Xavier, Dec. 22, 1950 (UNC made 19, Xavier 37) in Pikeville, Ky.

17 at Tennessee, Jan. 31, 1949 (UNC made 19, Tennessee 36)

17 at NC State, Feb. 3, 1948 (UNC made 13, NC State 30)

MARGIN IN FIELD GOAL PERCENTAGE

.285 at Duke, Feb. 28, 1970 (UNC shot .337, Duke .622)

*.282 vs. *Duke, Feb. 29, 1980 (UNC shot .435, Duke .717) in Greensboro

.281 at NC State, Feb. 20, 1980 (UNC shot .455, NC State .735)

.267 at Duke, Feb. 24, 1979 (UNC shot .472, Duke .739)

.261 at Duke, Feb. 28, 1958 (UNC shot .297, Duke .558)

LARGEST MARGIN IN FIELD GOAL PERCENTAGE IN A CAROLINA WIN

^.224 vs. Notre Dame, March 17, 1977 (UNC shot .443, Notre Dame .667) in College Park, Md.

MORE THREE-POINTERS

15 at Wake Forest, Jan. 31, 1998 (UNC made 3, Wake Forest 18)

15 vs. Duke, March 2, 1997 (UNC made 2, Duke 17)

14 vs. Gardner-Webb, Nov. 23, 2009 (UNC made 1, Gardner-Webb 15)

13 vs. Belmont, Nov. 17, 2013 (UNC made 2, Belmont 15)

13 vs. Duke, Feb. 8, 2012 (UNC made 1, Duke 14)

MORE THREE-POINTERS IN A CAROLINA WIN

15 at Wake Forest, Jan. 31, 1998 (UNC made 3, Wake Forest 18)

LARGEST MARGIN IN THREE-POINT PERCENTAGE

.603 vs. Missouri, Nov. 26, 1989 (UNC shot .111, Missouri .714) in Lahaina, Maui

.531 at Clemson, Jan. 31, 2004 (UNC shot .316, Clemson .846)

.522 vs. Virginia, Feb. 10, 1983 (UNC shot .278, Virginia .800)

.500 vs. Fordham, Jan. 6, 1988 (UNC shot .000, Fordham .500) in Greensboro

.460 vs. Duke, March 3, 1991 (UNC shot .176, Duke .636)

MORE FREE THROWS

28 vs. Furman, Feb. 3, 1978 (UNC made 11, Furman 39) in Charlotte *23 vs. Notre Dame, March 14, 2015 (UNC made 5, ND 28) in Greensboro

20 at Virginia, Feb. 19, 1992 (UNC made 11, Virginia 31)

20 vs. Duke, Jan. 19, 1985 (UNC made 15, Duke 35)

20 vs. Duke, Dec. 2, 1978 (UNC made 4, Duke 24) in Greensboro

20 at Duke, Jan. 22, 1972 (UNC made 12, Duke 32)

20 at Wake Forest, Jan. 16, 1971 (UNC made 16, Wake Forest 36)

MORE FREE THROW ATTEMPTS

- 30 vs. Duke, Jan. 19, 1985 (UNC attempted 16, Duke 46)
- 28 at Virginia, Feb. 19, 1992 (UNC attempted 17, Virginia 45)
- 27 vs. Furman, Feb. 3, 1978 (UNC attempted 18, Furman 45) in Charlotte
- *25 vs. Notre Dame, March 14, 2015 (UNC attempted 7, Notre Dame 32) in Greensboro
- 24 at Louisville, Jan. 31, 2015 (UNC attempted 20, Louisville 44)
- 24 at Wake Forest, Jan. 30, 1993 (UNC attempted 5, Wake Forest 29)
- 24 at Maryland, Jan. 10, 1990 (UNC attempted 22, Maryland 46)
- ^24 vs. Texas A&M, March 9, 1980 (UNC attempted 24, Texas A&M 48) in Denton, Texas
- 24 vs. Wake Forest, Feb. 17, 1953 (UNC attempted 30, Wake Forest 54)

MORE REBOUNDS (in the ACC era)

- 35 at Duke, Feb. 25, 1955 (UNC had 33, Duke 68)
- 33 vs. Navy, Dec. 28, 1953 (UNC had 30, Navy 63) in Raleigh
- 32 at Duke, Feb. 23, 1963 (UNC had 32, Duke 64)
- 29 at Clemson, Jan. 15, 1955 (UNC had 26, Clemson 55)
- 29 at Alabama, Jan. 4, 1955 (UNC had 33, Alabama 62)

MORE REBOUNDS IN A CAROLINA WIN (in the ACC era)

29 at Clemson, Jan. 15, 1955 (UNC had 26, Clemson 55)

MORE ASSISTS

- 15 at Duke, Jan. 14, 1978 (UNC had 9, Duke 24)
- 14 at Maryland, Feb. 22, 2003 (UNC had 14, Maryland 28)
- 14 at Duke, March. 6, 1971 (UNC had 9, Duke 23)
- 13 at Indiana, Nov. 27, 2012 (UNC had 8, Indiana 21)
- 13 at Maryland, Feb. 21, 2009 (UNC had 5, Maryland 18)

LARGEST MARGIN IN TURNOVERS

- ^20 vs. Loyola Marymount, March 19, 1988 (UNC committed 26, Opp. 6) in Salt Lake City
- 20 vs. Temple, Feb. 21, 1988 (UNC committed 29, Temple 9)
- 19 vs. Duke, Jan. 31, 2002 (UNC committed 25, Duke 6)
- 17 at California, Dec. 29, 1998 (UNC committed 24, California 7)
- 15 at Duke, March 4, 2000 (UNC committed 23, Duke 8)
- 15 at Louisville, Dec. 23, 1999 (UNC committed 21, Louisville 6)
- *15 vs. NC State, March 9, 1997 (UNC committed 18, NC State 3) in Greensboro
- 15 at Duke, March 2, 1985 (UNC committed 20, Duke 5)

LARGEST MARGIN IN TURNOVERS IN A CAROLINA WIN

^20 vs. Loyola Marymount, March 19, 1988 (UNC committed 26, Opp. 6) in Salt Lake City

LARGEST MARGIN IN FOULS

- 18 at Richmond, Feb. 3, 1953 (UNC committed 35, Richmond 17)
- 17 at Louisville, Jan. 31, 2015 (UNC committed 33, Louisville 16)
- 17 vs. Rhode Island, Dec. 30, 1949 (UNC committed 34, URI 17) in Raleigh
- ^16 vs. Texas A&M, March 9, 1980 (UNC committed 36, Texas A&M 20) in Denton, Texas
- 14 at Hawai'i, Nov. 28, 1986 (UNC committed 32, Hawai'i 18)
- 14 vs. Duke, Dec. 2, 1978 (UNC committed 27, Duke 13) in Greensboro
- *14 vs. Maryland, March 8, 1974 (UNC committed 29, Maryland 15) in Greensboro
- 14 at Maryland, Feb. 16, 1972 (UNC committed 29, Maryland 15)

CAREER RECORDS



TYLER HANBSROUGH is Carolina's and the ACC's all-time leading scorer with 2,872 points.

POINTS

- 2,872 Tyler Hansbrough, 2005-09 (ACC record)
- 2,290 Phil Ford, 1974-78
- Sam Perkins, 1980-84
- 2,047 Lennie Rosenbluth, 1954-57
- 2,015 Al Wood, 1977-81

SCORING AVERAGE

- 26.9 Lennie Rosenbluth, 1954-57 (2,047 points in 76 games)
- 24.8 Billy Cunningham, 1962-65 (1,709 points in 69 games)
- Bobby Lewis, 1964-67 (1,836 points in 83 games) 22.1
- Charlie Scott. 1967-70 (2.007 points in 91 games) 22.1
- 21.8 Larry Miller, 1965-68 (1,982 points in 91 games)

GAMES SCORING IN DOUBLE FIGURES (100 or more)

- Tyler Hansbrough, 2005-09 (ACC record) 133
- Sam Perkins, 1980-84 118
- 112 Phil Ford, 1974-78
- Walter Davis, 1973-77 106
- Al Wood, 1977-81 104
- 100 Mike O'Koren, 1976-80

MOST 1,000-POINT SCORERS ON THE SAME TEAM

- 2016-17: Joel Berry II, Isaiah Hicks, Justin Jackson, Kennedy Meeks
- 2008-09: Wayne Ellington, Danny Green, Tyler Hansbrough, Ty Lawson
- 2004-05: Raymond Felton, Sean May, Rashad McCants, Jawad Williams
- 2000-01: Jason Capel, Joseph Forte, Brendan Haywood, Kris Lang

FIELD GOALS MADE

- Tyler Hansbrough, 2005-09
- 865 Phil Ford, 1974-78
- 825 Al Wood, 1977-81
- 805 Charlie Scott, 1967-70
- 787 Antawn Jamison, 1995-98

FIELD GOAL PERCENTAGE

(min. 100 made and two seasons played)

- .637 Brendan Haywood, 1997-01 (541 of 849) (ACC record)
- .635 Rasheed Wallace, 1993-95 (377 of 594)
- Brad Daugherty, 1982-86 (760 of 1,226) .620
- .608 Bobby Jones, 1971-74 (522 of 859)
- .607 Julius Peppers, 1999-2001 (119 of 196)

THREE-POINTERS MADE

- 299
- Marcus Paige, 2012-16 Joel Berry II, 2014-18 266
- Shammond Williams, 1994-98 233
- 229 Wayne Ellington, 2006-09
- Rashad McCants, 2002-05 221
 - Donald Williams, 1991-95

THREE-POINT PERCENTAGE

(min.100 made)

- .435 Hubert Davis, 1988-92 (197 of 453)
- Jeff Lebo, 1985-89 (211 of 493) .428
- Reyshawn Terry, 2003-07 (103 of 246) .419
- Rashad McCants, 2002-05 (221 of 533) .415 Dante Calabria, 1992-96 (193 of 469) .412

FREE THROWS MADE

- 982 Tyler Hansbrough, 2005-09 (NCAA record)
- 603 Lennie Rosenbluth, 1954-57
- 561 Sam Perkins, 1980-84
- 560 Phil Ford, 1974-78
- 512 Bobby Lewis, 1964-67

FREE THROW PERCENTAGE

(min. 100 made)

- .848 Shammond Williams, 1994-98 (291 of 343)
- .847 Marvin Williams, 2004-05 (138 of 163)
- .845 Danny Green, 2005-09 (202 of 239)
- .844 Marcus Paige, 2012-16 (347 of 411)
- .839 Jeff Lebo, 1985-89 (308 of 367)

REBOUNDS

- 1,219 Tyler Hansbrough, 2005-09
- 1,168 Sam Perkins, 1980-84
- 1,097 George Lynch, 1989-93
- 1,062 Billy Cunningham, 1962-65
- 1,052 Kennedy Meeks, 2013-17

REBOUNDING AVERAGE

- 154 Billy Cunningham, 1962-65 (1,062 in 69 games)
- Doug Moe, 1958-61 (635 in 60 games) 10.6
- Pete Brennan, 1955-58 (854 in 81 games) 10.5
- Lennie Rosenbluth, 1954-57 (790 in 76 games) 10.4
- 10.3 Rusty Clark, 1966-69 (933 in 91 games)

DOUBLE-DOUBLES, POINTS & REBOUNDS

- 60 Billy Cunningham, 1962-65
- 51 Antawn Jamison, 1995-98
- 47 Tyler Hansbrough, 2005-09
- 47 Sam Perkins, 1980-84
- 44 Mitch Kupchak, 1972-76

ASSISTS

1,030 Ed Cota, 1996-2000 768 Kenny Smith, 1983-87 753 Phil Ford, 1974-78 697 Raymond Felton, 2002-05 637 Derrick Phelps, 1990-94

ASSIST AVERAGE

- 8.0 Kendall Marshall, 2010-12 (581 in 73 games)
 7.5 Ed Cota, 1996-2000 (1,030 in 138 games)
 6.9 Raymond Felton, 2002-05 (697 in 101 games)
 6.1 Phil Ford, 1974-78 (753 in 123 games)
- 6.1 Kenny Smith, 1983-87 (768 in 127 games)

DOUBLE-DOUBLES, POINTS & ASSISTS

15 Phil Ford, 1974-78
13 Ed Cota, 1996-2000
11 Raymond Felton, 2002-05
8 Kendall Marshall, 2010-12
8 Kenny Smith, 1983-87

GAMES WITH 10 OR MORE ASSISTS

32 Ed Cota, 1996-00 23 Kendall Marshall, 2010-12 18 Raymond Felton, 2002-05 16 Phil Ford, 1974-78 13 Kenny Smith, 1983-87

ASSIST-TURNOVER RATIO

(min. 400 assists)

3.01 Kendall Marshall, 2010-12 (581 assists, 193 turnovers)
2.78 Ty Lawson, 2006-09 (608 assists, 219 turnovers)
2.24 Theo Pinson, 2014-18 (416 assists, 186 turnovers)
2.21 Jeff Lebo, 1985-89 (580 assists, 263 turnovers)
2.20 Marcus Paige, 2012-16 (602 assists, 274 turnovers)

BLOCKED SHOTS

304 Brendan Haywood, 1997-2001
279 John Henson, 2009-12
245 Sam Perkins, 1980-84
190 Warren Martin, 1981-86
174 Kevin Salvadori, 1990-94

BLOCKED SHOTS PER GAME

- 2.56 John Henson, 2009-12 (279 in 109 games)
 2.26 Rasheed Wallace, 1993-95 (156 in 69 games)
 2.13 Brendan Haywood, 1997-2001 (304 in 141 games)
 2.11 Ed Davis, 2009-11 (129 in 61 games)
- 2.11 Ed Davis, 2009-11 (129 in 61 games)1.81 Sam Perkins, 1980-84 (245 in 135 games)

STEALS

247 Derrick Phelps, 1990-94
241 George Lynch, 1989-93
203 Marcus Paige, 2012-16
197 Rick Fox, 1987-91
195 Kenny Smith, 1983-87

GAMES PLAYED

- 152 Deon Thompson, 2006-10 (ACC record)
 151 Nate Britt, 2013-17
 151 Isaiah Hicks, 2013-17
- 148 Brice Johnson, 2012-16145 Danny Green, 2005-09

CAROLINA WINS PLAYED IN

123 Danny Green, 2005-09 121 Deon Thompson, 2006-10 120 Tyler Hansbrough, 2005-09 116 Nate Britt, 2013-17 116 Isaiah Hicks, 2013-17



DEON THOMPSON played in a school-record 152 games, which is also the most games by any player in ACC history.

ACC WINS PLAYED IN

(includes regular-season and ACC Tournament games)

59 Luke Maye, 2015-19
59 Nate Britt, 2013-17
59 Isaiah Hicks, 2013-17
58 Brice Johnson, 2012-16
58 Marcus Paige, 2012-16
58 Danny Green, 2005-09
58 Tyler Hansbrough, 2005-09



SINGLE-SEASON RECORDS

POINTS

897 Lennie Rosenbluth, 1956-57
882 Tyler Hansbrough, 2007-08
822 Antawn Jamison, 1997-98
740 Bobby Lewis, 1965-66

731 Justin Jackson, 2016-17

731 Charlie Scott, 1969-70

SCORING AVERAGE

28.0 Lennie Rosenbluth, 1956-57 (897 points in 32 games)

27.4 Bobby Lewis, 1965-66 (740 points in 27 games)

27.1 Charlie Scott, 1969-70 (731 points in 27 games)

26.7 Lennie Rosenbluth, 1955-56 (614 points in 23 games)

26.0 Billy Cunningham, 1963-64 (623 points in 24 games)

GAMES SCORING IN DOUBLE FIGURES

Tyler Hansbrough, 2007-08Justin Jackson, 2016-17

37 Brice Johnson, 2015-1636 Antawn Jamison, 1997-98

36 Eric Montross, 1992-93

FIELD GOALS MADE

316 Antawn Jamison, 1997-98 306 Lennie Rosenbluth, 1956-57

290 Charlie Scott, 1968-69

289 Tyler Hansbrough, 2007-08284 Brad Daugherty, 1985-86

FIELD GOAL PERCENTAGE

.697 Brendan Haywood, 1999-2000 (191 of 274) (ACC record)

.668 Bobby Jones, 1971-72 (127 of 190)

.654 Rasheed Wallace, 1994-95 (238 of 364)

.648 Brad Daugherty, 1985-86 (284 of 438)

.648 Brendan Haywood, 1998-99 (160 of 247)

THREE-POINTERS MADE

105 Justin Jackson, 2016-17

96 Cameron Johnson, 2018-19

95 Shammond Williams, 1996-97

94 Marcus Paige, 2014-15

93 Joel Berry II, 2017-18

THREE-POINT PERCENTAGE (MIN. 50 MADE)

.496 Dante Calabria, 1994–95 (66 of 133)

.489 Hubert Davis, 1990–91 (64 of 131)

.472 Ty Lawson, 2008-09 (51 of 108)

.464 Jeff Lebo, 1987-88 (78 of 168)

.457 Cameron Johnson, 2018-19 (96 of 210)

FREE THROWS MADE

304 Tyler Hansbrough, 2007-08 (ACC record)

285 Lennie Rosenbluth, 1956-57

249 Tyler Hansbrough, 2008-09

242 Tyler Hansbrough, 2006-07

222 Bobby Lewis, 1965-66

FREE THROW PERCENTAGE

(min. 75 made)

.911 Shammond Williams, 1997-98 (133 of 146)

.893 Joel Berry II, 2014-18 (108 of 121)

.878 Jeff Lebo, 1987-88 (86 of 98)

.877 Marcus Paige, 2013-14 (128 of 146)

.876 Steve Hale, 1984-85 (85 of 97)

.871 Darrell Elston, 1973-74 (81 of 93)



BRICE JOHNSON set the single-season school record with 416 rebounds en route to consensus first-team All-America honors in 2016.

REBOUNDS

416 Brice Johnson, 2015-16

399 Tyler Hansbrough, 2007-08

397 Sean May, 2004-05

389 Antawn Jamison, 1997-98

379 Billy Cunningham, 1963-64

REBOUNDING AVERAGE

16.1 Billy Cunningham, 1962-63 (339 rebounds in 21 games) (ACC record)

15.8 Billy Cunningham, 1963-64 (379 rebounds in 24 games)

14.3 Billy Cunningham, 1964-65 (344 rebounds in 24 games)

14.0 Doug Moe, 1960-61 (321 rebounds in 23 games) 11.7 Pete Brennan, 1957-58 (303 rebounds in 26 games)

11.7 Lennie Rosenbluth, 1954-55 (246 rebounds in 21 games)

GAMES WITH DOUBLE-FIGURE REBOUNDS

23 Brice Johnson, 2015-16

22 Billy Cunningham, 1963-64

21 John Henson, 2011-1221 John Henson, 2010-11

21 Antawn Jamison, 1997-98

21 Billy Cunningham, 1962-63

DOUBLE-DOUBLES, POINTS & REBOUNDS

- 23 Brice Johnson, 2015-16
- 22 Billy Cunningham, 1963-64
- 21 Antawn Jamison, 1997-98
- 20 Mitch Kupchak, 1974-75
- 20 Billy Cunningham, 1962-63
- 20 Doug Moe, 1960-61

ASSISTS

- 351 Kendall Marshall, 2011-12 (ACC record)
- 284 Ed Cota, 1999-2000
- 274 Ed Cota, 1997-98
- 249 Raymond Felton, 2004-05
- 238 Ed Cota, 1998-99

ASSIST AVERAGE

- 9.8 Kendall Marshall, 2011-12 (351 assists in 36 games) (ACC record)
- 8.1 Ed Cota, 1999-2000 (284 assists in 35 games)
- 7.4 Ed Cota, 1998-99 (238 assists in 32 games)
- 7.4 Ed Cota, 1997-98 (274 assists in 37 games)
- 7.1 Raymond Felton, 2003-04 (213 assists in 30 games)

GAMES WITH 10 OR MORE ASSIST

- 17 Kendall Marshall, 2011-12 (ACC record)
- 12 Ed Cota, 1999-2000
- 9 Phil Ford, 1975-76

ASSIST-TURNOVER RATIO

(min. 200 assists)

- 3.49 Ty Lawson, 2008-09 (230 assists, 66 turnovers)
- 3.48 Kendall Marshall, 2011-12 (351 assists, 101 turnovers)
- 2.7 King Rice, 1990-91 (207 assists, 76 turnovers)
- 2.6 Ty Lawson, 2006-07 (213 assists, 83 turnovers)
- 2.5 Kendall Marshall, 2010-11 (230 assists, 92 turnovers)

DOUBLE-DOUBLES, POINTS & ASSISTS

- 9 Phil Ford, 1975-76
- 6 Kendall Marshall, 2011-12
- 5 Raymond Felton, 2004-05
- 4 Raymond Felton, 2002-03
- 4 Ed Cota, 1999-2000
- 4 Jeff McInnis, 1995-96
- 4 Kenny Smith, 1984-85
- 4 Phil Ford, 1976-77

BLOCKED SHOTS

- 120 Brendan Haywood, 2000-01
- 118 John Henson, 2010-11
- 101 John Henson, 2011-12
- 93 Rasheed Wallace, 1994-95
- 91 Brendan Haywood, 1999-00

BLOCKED SHOTS PER GAME

- 3.6 Brendan Haywood, 2000-01 (120 blocks in 33 games)
- 3.2 John Henson, 2010-11 (118 blocks in 37 games)
- 2.9 John Henson, 2011-12 (101 blocks in 35 games)
- 2.79 Warren Martin, 1985-86 (81 blocks in 29 games)
- 2.78 Ed Davis, 2009-10 (64 blocks in 23 games)

STEALS

- 97 Dudley Bradley, 1978-79
- 89 George Lynch, 1992-93
- 82 Derrick Phelps, 1992-93
- 78 Derrick Phelps, 1991-92
- 78 Michael Jordan, 1982-83

Walter Davis, 1976-77



TY LAWSON holds the UNC record for highest assist-turnover ratio in a season. In 2009, Lawson had 230 assists and only 66 turnovers (3.48), was the ACC Player of the Year and Bob Cousy Award winner.

GAMES PLAYED

- 40 Nate Britt, Justin Jackson, Kennedy Meeks, Seventh Woods, 2016-17
- 40 Joel Berry II, Isaiah Hicks, Justin Jackson, Brice Johnson, Theo Pinson, 2015-16
- 39 Isaiah Hicks, 2016-17
- 39 Nate Britt, 2015-16
- 39 Tyler Hansbrough, Wayne Ellington, Danny Green, Deon Thompson, Marcus Ginyard, 2007-08

CAROLINA WINS PLAYED IN

- 36 Tyler Hansbrough, Wayne Ellington, Danny Green, Deon Thompson, Marcus Ginyard, 2007-08
- 34 Quentin Thomas, Alex Stepheson, 2007-08
- 34 Ed Davis, Larry Drew II, Wayne Ellington, Bobby Frasor, Danny Green and Deon Thompson, 2008-09
- 34 Vince Carter, Brendan Haywood, Makhtar Ndiaye, Ademola Okulaja and Shammond Williams, 1997-98
- 34 George Lynch, Eric Montross, Henrik Rodl, Kevin Salvadori and Pat Sullivan, 1992-93



SINGLE-GAME RECORDS

POINTS

- 49 Bobby Lewis vs. Florida State, Dec. 16, 1965
- 48 Billy Cunningham vs. Tulane, Dec. 10, 1964
- 47 Lennie Rosenbluth vs. Furman, Dec. 3, 1956
- *45 Lennie Rosenbluth vs. Clemson, March 7, 1957, in Raleigh
- 45 Lennie Rosenbluth vs. William & Mary, Feb. 7, 1956
- 45 Lennie Rosenbluth at Clemson, Jan. 14, 1956
- 45 George Glamack vs. Clemson, Feb. 10, 1941

FIELD GOALS MADE

- 21 Billy Cunningham vs. Tulane, Dec. 10, 1964
- 20 Lennie Rosenbluth vs. Furman, Dec. 4, 1956
- 19 Charlie Scott vs. Wake Forest, Jan. 17, 1970
- *19 Lennie Rosenbluth vs. Clemson, March 7, 1957 in Raleigh
- Lennie Rosenbluth vs. William and Mary, Feb. 7, 1956
- Bobby Lewis vs. Florida State, Dec. 16, 1965
- *17 Charlie Scott vs. Duke, March 8, 1969 in Charlotte
- Bobby Lewis vs. Wake Forest, Feb. 3, 1966
- 17 Bobby Lewis vs. Richmond, Dec. 8, 1965

FIELD GOAL PERCENTAGE

- 1.000 Brad Daugherty vs. UCLA, Nov. 24, 1985 (13 of 13) (ACC record. ties NCAA record)
- 1.000 Scott Williams vs. Virginia, Jan. 13, 1990 (12 of 12) (record for ACC game)
- 1.000 Jeff McInnis vs. Cincinnati, Dec. 3, 1994 in Charlotte (10 of 10)
- 1.000 Rasheed Wallace vs. Colorado State, Dec. 9, 1993 (9 of 9)
- 1.000 Joe Wolf at NC State, Feb. 5, 1987 (9 of 9)

THREE-POINTERS MADE

- 8 Rashad McCants vs. Clemson, March 2, 2004
- 8 Raymond Felton at NC State, Jan. 26, 2003
- 8 Shammond Williams at Georgia Tech, Feb. 8, 1998
- 8 Jeff McInnis at Clemson, Feb. 14, 1996
- 8 Dante Calabria vs. Florida State, Jan. 25, 1995
- 8 Hubert Davis at Florida State, Feb. 27, 1992

THREE-POINTERS ATTEMPTED

- 14 Rashad McCants at Florida State, Jan. 22, 2004
- 14 Shammond Williams vs. Maryland, Jan. 8, 1997
- 14 Rick Fox vs. NC State, Feb. 6, 1991
- 14 Jeff Lebo vs. Iowa, Jan. 7, 1989
- 14 Jeff Lebo vs. Temple, Feb. 21, 1988
- 14 Kenny Smith vs. SMU, Dec. 30, 1986

HIGHEST THREE-POINT PCT. — GAME (min. 5 made)

- *1.000 Jason Capel vs. Clemson, March 9, 2001 (6 of 6), in Atlanta
- 1.000 Joel Berry II vs. Duke, March 4, 2017 (5 of 5)
- 1.000 Marcus Paige at NC State, Jan. 14, 2015 (5 of 5)
- ^1.000 Hubert Davis vs. Eastern Michigan, March 22, 1991, in East Rutherford, N.J. (5 of 5)
- 1.000 Hubert Davis at Alabama, Nov. 30, 1989 (5 of 5)

FREE THROWS MADE

- 21 York Larese vs. Duke, Dec. 29, 1959, in Raleigh (ties ACC record)
- 20 Tyler Zeller vs. Maryland, Feb. 29, 2012
- 19 Larry Miller vs. Oregon State, Dec. 30, 1967 in Portland, Ore.
- 19 Dennis Wuycik vs. Creighton, Dec. 12, 1970 in Charlotte
- Pete Brennan at NC State, Feb. 18, 1958

FREE THROWS ATTEMPTED

- Billy Cunningham vs. Maryland, Jan. 13, 1964
- Lennie Rosenbluth at Clemson, Jan. 14, 1956
- 23 Tyler Zeller vs. Maryland, Feb. 29, 2012
- 22 Dennis Wuycik vs. Creighton, Dec. 12, 1970 in Charlotte
- 22 Larry Miller vs. Oregon State, Dec. 30, 1967 in Raleigh

FREE THROW PERCENTAGE — (min. 15 made)

- 1.000 York Larese vs. Duke, Dec. 29, 1959 (21 of 21), in Raleigh (ACC record, ties NCAA record)
- 1.000 Phil Ford at NC State, Feb. 24, 1976 (16 of 16)
- .944 Garrison Brooks vs. Georgia Tech, Jan. 4, 2020 (17 of 18)
- .938 Tyler Hansbrough at Miami, Jan. 23, 2008 (15 of 16)
 - Tyler Hansbrough vs. Georgia Tech, Jan. 20, 2007 (14 of 15)

$\label{eq:highest_free_throw} \textbf{HIGHEST FREE THROW PERCENTAGE} \ -- \ (\text{min. 10 attempts})$

- 1.000 York Larese vs. Duke, Dec. 29, 1959 (21 of 21) in Raleigh (ACC record)
- 1.000 Phil Ford at NC State, Feb. 24, 1976 (16 of 16)
- 1.000 Cole Anthony vs. Boston College, Feb. 1, 2020 (14 of 14)
- 1.000 Tyler Hansbrough vs. NC State, Jan. 7, 2006 (14 of 14)
- 1.000 Tyler Hansbrough vs. Michigan State, Dec. 3, 2008 in Detroit (13 of 13)
- 1.000 Bobby Lewis vs. South Carolina, Feb. 19, 1966 in Charlotte (13 of 13)
- 1.000 Dennis Wuycik vs. NC State, March. 3, 1971 (13 of 13)

REBOUNDS

- 30 Rusty Clark vs. Maryland, Feb. 21, 1968
- 28 Billy Cunningham vs. Maryland, Jan. 13, 1964
- 27 Billy Cunningham vs. Clemson, Feb. 16, 1963
- 25 Billy Cunningham vs. Tulane, Dec. 10, 1964
- 25 Billy Cunningham vs. South Carolina, Feb. 15, 1964
- 25 Billy Cunnigham vs. Virginia Tech, Jan. 18, 1964
- 25 Lennie Rosenbluth vs. Virginia, Jan. 11, 1955
- Lennie Rosenbluth vs. South Carolina, Dec. 9, 1954

ASSISTS

- Raymond Felton vs. George Mason, Dec. 7, 2003
- 17 Ed Cota vs. UNLV, Dec. 4, 1999, in Charlotte
- 17 Jeff Lebo vs. UT Chattanooga, Nov. 18, 1988
- 16 Kendall Marshall at Maryland, Feb. 4, 2012
- 16 Kendall Marshall vs. Long Beach State, Dec. 10, 2011
- 16 Kendall Marshall vs. Florida State, Feb. 6, 2011

BLOCKED SHOTS

- 10 Brendan Haywood vs. Miami (Fla.), Dec. 4, 2000
- 9 John Henson vs. Michigan State, Nov. 11, 2011, in San Diego, Calif. (on USS Carl Vinson)
- 9 Warren Martin vs. Stanford, Dec. 20, 1985
- *8 Walker Kessler vs. Notre Dame, March 10, 2021 in Greensboro
- ^8 Brice Johnson vs. Florida Gulf Coast, March 17, 2016 in Raleigh
- 8 Brendan Haywood vs. Tulsa, Nov. 11, 2000

STEALS

- 9 Derrick Phelps at Georgia Tech, Feb. 2, 1992
- ^8 Ty Lawson vs. Michigan State, April 6, 2009, in Detroit
- 8 Tyler Hansbrough vs. UNC Asheville, Dec. 28, 2005
- 8 Derrick Phelps vs. Central Florida, Dec. 7, 1991
- 8 Dudley Bradley vs. Oregon State, Nov. 30, 1977
- * ACC Tournament
- ^ NCAA Tournament
- ~ NIT



UNC RECORDS PROGRESSIONS

22

MOST POINTS SCORED IN A GAME

8 % Bill Tillett vs. Davidson, Feb. 8,	. 1911
--	--------

- Marvin Ritch vs. Charlotte YMCA, Feb. 15, 1911 18
- 23 Meb Long at Charlotte YMCA, Dec. 29,1913
- 29 Meb Long at Guilford, Feb. 24, 1916
- 33 George Glamack vs. Lehigh, Jan. 2, 1941
- 45 George Glamack vs. Clemson, Feb.10, 1941
- 45 Lennie Rosenbluth at Clemson, Jan. 14, 1956
- 45 Lennie Rosenbluth at Clemson, Jan. 14, 1956
- 45 Lennie Rosenbluth vs. William & Mary, Feb. 7, 1956
- Lennie Rosenbluth vs. Clemson, March 7, 1957, in Raleigh *45
- 47 Lennie Rosenbluth vs. Furman, Dec. 3, 1956
- 48 Billy Cunningham vs. Tulane, Dec. 10, 1964
- 49 Bobby Lewis vs. Florida State, Dec. 16, 1965

% - Feb. 8, 1911, vs. Davidson was the fourth game UNC played; no stats were recorded in the first three games

MOST POINTS SCORED IN A SEASON

- 76 ** Marvin Ritch, 1910-11
- 111 Meb Long, 1912-13
- 216 Meb Long, 1913-14
- Meb Long, 1915-16 249
- 286 Cartwright Carmichael, 1920-21
- 353 Jack Cobb, 1923-24
- George Glamack, 1939-40 458
- 578 George Glamack, 1940-41
- Lennie Rosenbluth, 1955-56 614
- 897 Lennie Rosenbuth, 1956-57 (see note below)

MOST POINTS SCORED IN A CAREER

- 76 ** Marvin Ritch, 1910-11
- 128 Junius Smith, 1910-12
- 753 Meb Long, 1912-16
- 1024 Cartwright Carmichael, 1920-23
- 1324 Al Lifson, 1952-55
- Lennie Rosenbluth, 1954-57 (see note below) 2047
- 2290 Phil Ford, 1974-78
- 2872 Tyler Hansbrough, 2005-09

MOST THREE-POINT FIELD GOALS MADE IN A SEASON

- 43 Jim Braddock, 1982-83
- Kenny Smith, 1986-87 87
- 87 Donald Williams, 1994-95
- 95 Shammond Williams, 1996-97
- 105 Justin Jackson, 2016-17

MOST THREE-POINT FIELD GOALS MADE IN A CAREER

- # Jim Braddock, 1979-83 43
- 87 # Kenny Smith. 1983-87
- ### Jeff Lebo, 1985-89 211
- Donald Williams, 1991-95 221
- 233 Shammond Williams, 1994-98
- 299 Marcus Paige, 2012-16
- # Braddock played one season with three-point shot (1982-83)
- # Smith played one season with three-point shot (1987)
- ### Lebo played three seasons with three-point shot (1987-89)

MOST FREE THROWS MADE IN A SEASON

- Marvin Ritch, 1910-11
 - Junius Smith, 1911-12
- 43 Meb Long, 1912-13
- 70 Meb Long, 1913-14
- 78 Billy Carmichael, 1919-20 120 Cart Carmichael, 1920-21
- 139 Cart Carmichael, 1921-22
- Lennie Rosenbluth, 1954-55 158
- 160 Lennie Rosenbluth, 1955-56
- 285 Lennie Rosenbluth, 1956-57
- 304 Tyler Hansbrough, 2007-08

MOST FREE THROWS MADE IN A CAREER

- 22 ** Marvin Ritch, 1910-11
- 22 Junius Smith, 1911-12
- 241 Meb Long, 1912-16
- 444 Cartwright Carmichael, 1920-24
- 603 Lennie Rosenbluth, 1954-57
- 982 Tyler Hansbrough, 2005-09

MOST REBOUNDS IN A SEASON

- Paul Likins, 1953-54
- 246 Lennie Rosenbluth, 1954-55
- Lennie Rosenbluth, 1955-56 264
- Pete Brennan, 1956-57 332
- Billy Cunningham, 1962-63 339
- 379 Billy Cunningham, 1963-64
- 389 Antawn Jamison, 1997-98
- 397 Sean May, 2004-05
- 399 Tyler Hansbrough, 2007-08
- 416 Brice Johnson, 2015-16

MOST REBOUNDS IN A CAREER

- 790 Lennie Rosenbluth, 1954-57
- Pete Brennan, 1955-58 854
- 1062 Billy Cunningham, 1962-65
- 1168 Sam Perkins, 1980-84
- 1219 Tyler Hansbrough, 2005-09

MOST ASSISTS IN A SEASON

- 108 Charlie Scott. 1968-69
- 151 Steve Previs, 1971-72
- 192 George Karl, 1972-73
- 203 Phil Ford, 1975-76
- 217 Phil Ford, 1976-77
- Kenny Smith, 1984-85 235
- 274 Ed Cota, 1997-98 284 Ed Cota, 1999-2000
- 351 Kendall Marshall, 2011-12

MOST ASSISTS IN A CAREER

- 310 Charlie Scott, 1967-70
- 394 George Karl, 1970-73
- 753 Phil Ford, 1974-78 768 Kenny Smith, 1983-87
- 1030 Ed Cota, 1996-2000



Lennie Rosenbluth, Al Lifson and Jerry Vayda. Lifson and Rosenbluth are two of the last four Tar Heels to hold UNC's career scoring record.



Phil Ford (right) congratulates Tyler Hansbrough after Hansbrough broke Ford's **UNC** scoring record. Ford held the mark from 1978-2009.

Recent research indicates Lennie Rosenbluth's single-season scoring total in 1956-57 should correctly be 897 points, two more than he had previously been credited. His career total should also be 2,047 points. The discrepancy is a result of the 1957 national semifinal win over Michigan State. The NCAA's official box score and prominent newspapers such as the Daily Tar Heel, Lansing State Journal, Kansas City Times, Raleigh News and Dallas Morning News reported he scored 31 points. However, a second stat sheet typed after the game gave him 29 points and awarded the other two points to Bob Cunningham. UNC Athletics published an end-of-year review that included the box which showed him with 31 points, but the final stat sheet in that same publication listed him with only 895 points, which was two shy of what he should have been listed with. The NCAA and ACC have approved this statistical change.

^{**} Ritch played in all 11 games in the first season (1910-11) but stats were only recorded in the final eight games



SCORING

MOST POINTS — GAME (40 or more)

- 49 Bobby Lewis vs. Florida State, Dec. 16, 1965
- 48 Billy Cunningham vs. Tulane, Dec. 10, 1964
- 47 Lennie Rosenbluth vs. Furman, Dec. 4, 1956
- *45 Lennie Rosenbluth vs. Clemson, March 7, 1957, in Raleigh
- 45 Lennie Rosenbluth vs. William & Mary, Feb. 7, 1956
- 45 Lennie Rosenbluth at Clemson, Jan. 14, 1956
- 45 George Glamack vs. Clemson, Feb. 10, 1941
- 43 Charlie Scott vs. Wake Forest, Jan. 17, 1970
- 43 Bobby Lewis vs. Richmond, Dec. 8, 1965
- 42 Shammond Williams at Georgia Tech, Feb. 8, 1998
- 41 Kenny Smith at Clemson, Jan. 28, 1987
- *41 Charlie Scott vs. Virginia, March 5, 1970, in Charlotte
- *40 Harrison Barnes vs. Clemson, March 12, 2011 in Greensboro
- 40 Tyler Hansbrough vs. Georgia Tech, Feb. 15, 2006
- *40 Charlie Scott vs. Duke, March 8, 1969, in Charlotte
- 40 Billy Cunningham vs. Maryland, Jan. 13, 1964
- 40 Lennie Rosenbluth at Duke, March 1, 1957

MOST POINTS — REGULAR-SEASON ACC GAME

45 Lennie Rosenbluth at Clemson, Jan. 14, 1956

MOST POINTS - ACC TOURNAMENT GAME

*45 Lennie Rosenbluth vs. Clemson, QF March 7, 1957, in Raleigh (ACC record)

MOST POINTS — ACC CHAMPIONSHIP GAME

*40 Charlie Scott vs. Duke, March 8, 1969, in Charlotte (ACC record)

MOST POINTS — ACC TOURNAMENT CAREER

196 Lennie Rosenbluth, 1954-57 (6 games)

MOST POINTS — NCAA TOURNAMENT GAME

- ^39 Al Wood vs. Virginia, March 28, 1981, NCAA semifinal in Philadelphia
- ^39 Lennie Rosenbluth vs. Canisius, March 15, 1957, East Regional semifinal in Philadelphia

MOST POINTS — NCAA CHAMPIONSHIP GAME

^28 James Worthy vs. Georgetown, March 29, 1982, in New Orleans

MOST POINTS — NCAA TOURNAMENT CAREER

325 Tyler Hansbrough, 2005-09 (17 games)

MOST POINTS — SMITH CENTER GAME

40 Tyler Hansbrough vs. Georgia Tech, Feb. 15, 2006

MOST POINTS — FIRST GAME AS A TAR HEEL

- 34 Cole Anthony vs. Notre Dame, Nov. 6, 2019 (freshman)
- Lennie Rosenbluth vs. Clemson, Dec. 4, 1954 (sophomore)
- 28 Rashad McCants vs. Penn State, Nov. 18, 2002 (freshman)
- Donald Washington vs. St. Thomas, Nov. 25, 1972 (sophomore)
- Joseph Forte vs. USC, Nov. 22, 2000 (freshman)



COBY WHITE became the first UNC freshman to score 30 points three times – 34 vs. Syracuse and 33 vs. Texas and Miami in 2018-19.

MOST POINTS — CONSECUTIVE GAMES

- 85 Lennie Rosenbluth, 1956-57 (40 at Duke, 45* vs. Clemson in Raleigh)
- Bobby Lewis, 1965-66 (33 at Vanderbilt, 49 vs. Florida State)
- 79 Lennie Rosenbluth, 1955-56 (45 vs. William and Mary, 34 at Virginia)
- 78 Charlie Scott, 1969-70 (35 at Clemson, 43 vs. Wake Forest)
- 76 Bobby Lewis, 1965-66 (43 vs. Richmond, 33 at Vanderbilt)
- 76 Lennie Rosenbluth, 1954-55 (37 vs. South Carolina, 33 at William and Mary)

MOST POINTS — THREE CONSECUTIVE GAMES

- 125 Bobby Lewis, 1965-66 (43 vs. Richmond, 33 at Vanderbilt, 49 vs. Florida State)
- 115 Lennie Rosenbluth, 1956-57 (30 at Wake Forest, 40* vs. Duke in Raleigh, 45* vs. Clemson in Raleigh)
- 112 Lennie Rosenbluth, 1955-56 (45 vs. William and Mary, 34 at Virginia, 33 vs. Wake Forest)
- Bobby Lewis, 1965-66 (34 vs. William and Mary, 32 at Ohio State, 43 vs. Richmond)
- 108 Bobby Lewis, 1965-66 (32 at Ohio State, 43 vs. Richmond, 33 at Vanderbilt)
- 108 Lennie Rosenbluth, 1956-57 (40 at Duke, 45* vs. Clemson in Raleigh, 23* vs. Wake Forest in Raleigh)
- Lennie Rosenbluth, 1955-56 and 1956-57 (35* vs. Virginia in Raleigh, 26* vs. Wake Forest in Raleigh, 47 vs. Furman)

MOST 40-POINT GAMES — CAREER

- 5 Lennie Rosenbluth (47, 45, 45, 45, 40)
- 3 Charlie Scott (43, 41, 40)
- 2 Bobby Lewis (49, 43)
- 2 Billy Cunningham (48, 40)
- 1 Harrison Barnes (40), Tyler Hansbough (40), Shammond Williams (42), Kenny Smith (41), George Glamack (45)

MOST CONSECUTIVE 40-POINT GAMES

2 Lennie Rosenbluth (40 at Duke, *45 vs. Clemson in Raleigh)

MOST CONSECUTIVE 35-POINT GAMES

- 2 Charlie Scott, 1969-70 (35 at Clemson, 43 vs. Wake Forest)
- 2 Billy Cunningham, 1964-65 (36 vs. Clemson in Charlotte, 38 vs. Virginia)
- 2 Lennie Rosenbluth, 1956-57 (40 vs. Duke, 45* vs. Clemson, in Raleigh)
- 2 Lennie Rosenbluth, 1954-55 (37 vs. South Carolina, 39 at William & Mary)

MOST 30-POINT GAMES — CAREER

- 28 Lennie Rosenbluth, 1954-57
- 19 Billy Cunningham, 1962-65
- 17 Bobby Lewis, 1964-67
- 16 Charlie Scott, 1967-70
- 11 Larry Miller, 1966-69

MOST CONSECUTIVE 30-POINT GAMES

- 5 Bobby Lewis, 1965-66 (34 vs. William and Mary, 30 at Ohio State, 43 vs. Richmond, 33 at Vanderbilt, 49 vs. Florida State)
- 4 Charlie Scott, 1969-70 (30 vs. Virginia, 31 at Wake Forest, 33 vs. NC State, 32 vs. Clemson in Charlotte)
- 3 Phil Ford, 1977-78 (30 vs. Virginia, 34 vs. Duke, 30 vs. Wake Forest in Greensboro)
- 3 Lennie Rosenbluth, 1956-57 (30 at Wake Forest, 40 at Duke, 45* vs. Clemson in Raleigh)
- 3 Lennie Rosenbluth, 1955-56 (45 vs. William & Mary, 34 at Virginia, 33 vs. Wake Forest)
- 3 Lennie Rosenbluth, 1954-55 (30 vs. Clemson, 37 vs. South Carolina, 39 at William & Mary)
- 2 Antawn Jamison, 1997-98 (35 vs. Duke, 31 at Georgia Tech)
- 2 Hubert Davis, 1991-92 (30 vs. NC State, 34 at Florida State)
- 2 Brad Daugherty, 1985-86 (33 at Fordham, 31 at Wake Forest)
- 2 Dennis Wuycik, 1970-71 (39 vs. Creighton in Charlotte, 30 vs. Virginia)
- 2 Charlie Scott, 1969-70 (35 at Clemson, 43 vs. Wake Forest)
- 2 Charlie Scott, 1969-70 (36 at Tulane, 32 at Rice)
- 2 Larry Miller, 1966-67 (31* vs. Wake Forest in Greensboro, 32* vs. Duke in Greensboro)
- 2 Larry Miller, 1965-66 (33 at Ohio State, 32 vs. Richmond)
- 2 Bobby Lewis, 1965-66 (33 vs. South Carolina in Charlotte, 35 vs. Virginia)
- 2 Bobby Lewis, 1965-66 (32 vs. Princeton in Greensboro, 33 vs. Utah in Raleigh)
- 2 Billy Cunningham, 1964-65 (36 vs. Clemson in Charlotte, 38 vs. Virginia)
- 2 Billy Cunningham, 1964-65 (33 at Virginia, 30 vs. Maryland)
- 2 York Larese in 1960-61 (36 at South Carolina, 30 at Wake Forest)
- 2 Lennie Rosenbluth, 1956-57 (34 vs. Clemson, 30 vs. Virginia)
- 2 Lennie Rosenbluth, 1956-57 (36 vs. Utah in Raleigh, 32 vs. Duke in Raleigh)

TWO TAR HEELS SCORING 30 POINTS IN SAME GAME

Jan. 4, 2016 at Florida State (Brice Johnson 39, Marcus Paige 30)

Feb. 8, 1998 at Georgia Tech (Shammond Williams 42, Antawn Jamison 31)

Dec. 8, 1965 vs. Richmond (Bobby Lewis 43, Larry Miller 32)

Dec. 6, 1965 at Ohio State (Larry Miller 33, Bobby Lewis 30)

Feb. 9, 1965 vs. Wake Forest (Billy Cunningham 35, Bobby Lewis 35)

Jan. 16, 1965 at Virginia (Bobby Lewis 35, Billy Cunningham 33) Dec. 14, 1964 vs. Vanderbilt

(Bobby Lewis 31, Billy Cunningham 30) in Greensboro Jan. 11, 1955 vs. Virginia (Lennie Rosenbluth 32, Tony Radovich 30)

MOST CONSECUTIVE 25-POINT GAMES

- 12 Charlie Scott, 1969-70 (29 vs. Duke, 35 at Clemson, 43 vs. Wake Forest, 28 at Maryland, 30 vs. Virginia, 31 at Wake Forest, 33 vs. NC State, 32 vs. Clemson in Charlotte, 26 vs. Georgia Tech in Charlotte, 26 vs. Maryland, 26 vs. South Carolina, 28 vs. Virginia Tech)
- Lennie Rosenbluth, 1955-56 and 1956-57 (45 vs. William & Mary, 34 at Virginia, 33 vs. Wake Forest, 26 at NC State, 31 vs. Duke, 35* vs. Virginia in Raleigh, 26* vs. Wake Forest in Raleigh; 47 vs. Furman, 26 vs. Clemson in Charlotte, 27 vs. George Washington in Norfolk, Va.)
- 7 Bobby Lewis, 1964-65 and 1965-66 (27* vs. Wake Forest in Raleigh; 28 at Clemson, 34 vs. William & Mary, 30 at Ohio State, 43 vs. Richmond, 33 at Vanderbilt, 49 vs. Florida State)
- 6 Billy Cunningham, 1963-64 (25 vs. South Carolina, 29 at Clem son, 29 vs. Indiana in Charlotte, 32 at Kentucky, 25 at LSU, 26 at Tulane)
- 5 Bobby Lewis, 1964-65 (28 vs. NC State, 35 at Virginia, 25 vs. Maryland, 25 vs. NYU in Greensboro, 35 vs. Wake Forest)
- 5 Billy Cunningham, 1963-64 (40 vs. Wake Forest, 27 vs. NC State, 30 vs. Virginia Tech, 26 vs. Virginia, 33 vs. Wake Forest)

MOST 20-POINT GAMES — SEASON

- 28 Lennie Rosenbluth, 1956-57
- 27 Tyler Hansbrough, 2007-08
- Antawn Jamison, 1997-98
- 23 Bobby Lewis, 1965-66
- 22 Charlie Scott, 1969-70
- 22 Larry Miller, 1967-68

MOST 20-POINT GAMES — CAREER

- 79 Tyler Hansbrough, 2005-09 (ACC record)
- 63 Lennie Rosenbluth, 1954-57
- 60 Larry Miller, 1965-68
- 58 Phil Ford, 1974-78
- 50 Charlie Scott, 1967-70
- 50 Billy Cunningham, 1962-65

MOST CONSECUTIVE 20-POINT GAMES

- 20 Lennie Rosenbluth in 1956-57
- 13 Charlie Scott in 1969-70
- Lennie Rosenbluth in 1955-56
- 12 Bobby Lewis in 1965-66
- 10 Larry Miller in 1966-67

THREE TAR HEELS SCORING 20 POINTS IN SAME GAME

Jan. 14, 2017 vs. Florida State

(Joel Berry II 26, Isaiah Hicks 22, Justin Jackson 22)

^March 18, 2011 vs. LIU

(Tyler Zeller 32, John Henson 28, Harrison Barnes 24) in Charlotte

Feb. 3, 2009 vs. Maryland

(Wayne Ellington 34, Tyler Hansbrough 24, Ty Lawson 21)

*March 12, 2004 vs. Georgia Tech

(Sean May 27, Rashad McCants 25, Raymond Felton 20) in Greensboro

Dec. 7, 2003 vs. George Mason

(Sean May 26, Rashad McCants 21, Jawad Williams 21)

Feb. 17, 2002 vs. Florida State

(Adam Boone 28, Kris Lang 21, Jason Capel 20)

Jan. 8, 1998 vs. Georgia Tech

(Vince Carter 22, Antawn Jamison 20, Shammond Williams 20)

Jan. 25, 1995 vs. Florida State

(Dante Calabria 26, Jeff McInnis 20, Jerry Stackhouse 20)

Feb. 2, 1995 at Duke (2 OT)

(Jerry Stackhouse 25, Rasheed Wallace 25, Donald Williams 24)

Dec. 29, 1994 at Old Dominion

(Jerry Stackhouse 29, Rasheed Wallace 24, Jeff McInnis 22)

Dec. 17, 1991 at Jacksonville

(George Lynch 24, Eric Montross 21, Hubert Davis 20)

Jan. 28, 1987 at Clemson (Kenny Smith 41, J.R. Reid 22, Jeff Lebo 20)


Jan. 18, 1987 vs. NC State (J.R. Reid 31, Kenny Smith 22, Joe Wolf 20) Feb. 27, 1983 vs. Clemson

(Jim Braddock 21, Michael Jordan 21, Sam Perkins 21)

Feb. 16, 1983 at Maryland

(Michael Jordan 25, Matt Doherty 21, Sam Perkins 20)

Jan. 17, 1976 at Duke (Phil Ford 22, Walter Davis 21, Mitch Kupchak 20)



LENNIE ROSENBLUTH led Carolina to a perfect season in 1957. The Bronx native scored more points in three seasons (2,047) than any Tar Heel in history.

Feb. 14, 1976 at Tulane (4 OT)

(Mitch Kupchak 35, Walter Davis 26, Phil Ford 22)

Dec. 4, 1971 at Pittsburgh

(Robert McAdoo 27, Dennis Wuycik 21, George Karl 20)

Jan. 18, 1969 at Wake Forest

(Charlie Scott 26, Lee Dedmon 22, Bill Bunting 20)

Feb. 1, 1969 vs. Maryland

(Bill Bunting 30, Charlie Scott 21, Rusty Clark 20)

Dec. 30, 1968 vs. Princeton

(Rusty Clark 24, Charlie Scott 22, Bill Bunting 21) in New York City

Dec. 16, 1968 vs. Clemson

(Bill Bunting 21, Dick Grubar 20, Charlie Scott 20)

Jan. 3. 1968 vs. Wake Forest

(Rusty Clark 23, Charlie Scott 22, Larry Miller 20)

Dec. 29, 1967 vs. Utah

(Larry Miller 24, Charlie Scott 24, Rusty Clark 21) in Portland, Ore.

Dec. 30, 1966 vs. Ohio State

(Rusty Clark 24, Bobby Lewis 23, Larry Miller 23) in Charlotte

Feb. 6, 1965 vs. NYU

(Bobby Lewis 25, Billy Cunningham 24, Ian Morrison 20) in Charlotte

Dec. 2, 1963 vs. South Carolina

(Billy Cunningham 25, Ray Respess 22, Mike Cooke 20)

Jan. 18, 1961 at NC State

(York Larese 27, Doug Moe 27, Jim Hudock 20)

Feb. 1, 1958 at South Carolina

(Tom Kearns 27, Lee Shaffer 23, Pete Brennan 22)

Jan. 18, 1958 at Clemson

(Pete Brennan 26, Lee Shaffer 22, Tom Kearns 21)

Dec. 10, 1957 at George Washington

(Tom Kearns 22, Pete Brennan 20, Lee Shaffer 20)

Dec. 28, 1956 vs. Duke

(Lennie Rosenbluth 32, Tom Kearns 21, Pete Brennan 20) in Raleigh

FIVE PLAYERS WITH 15 OR MORE POINTS

Dec. 20, 2003 vs. Wake Forest (Rashad McCants 25, Raymond Felton 22, Jawad Williams 17, Melvin Scott 16, Sean May 15)

Dec. 22, 1994 at Hawai'i (Jerry Stackhouse 21, Donald Williams 17, Dante Calabria 15, Jeff McInnis 15, Rasheed Wallace 15)

Feb. 12, 1972 vs. Georgia Tech (Dennis Wuycik 24, George Karl 19, Bobby Jones 17, Bill Chamberlain 16, Robert McAdoo 16) in Charlotte

SCORED 50 PERCENT OR MORE OF CAROLINA'S POINTS

*55.6% Lennie Rosenbluth vs. Clemson, March. 7, 1957 (45 of 81 points) in Raleigh

Michael Jordan vs. Georgia Tech, Jan. 29, 1983 (39 of 72 points) 54.2 in Greensboro

*52.5 Al Wood vs. Duke, Feb. 29, 1980 (32 of 61 points) in Greensboro

51.3 Lennie Rosenbluth at William & Mary, Dec. 11, 1954 (39 of 76 points)

*51.0 Billy Cunningham vs. Duke, March. 6, 1964 (25 of 49 points) in Raleigh

50.8 Lennie Rosenbluth at Maryland, Feb. 12, 1955 (31 of 61 points)

50.0 Lennie Rosenbluth vs. Furman, Dec. 4, 1956 47 of 94 points)

York Larese vs. Maryland, Feb. 4, 1959 (32 of 64 points) 50.0

^50.0 Al Wood vs. Virginia, March 28, 1981 (39 of 78 points) in Philadelphia

MOST POINTS — SEASON (by class)

897 by Lennie Rosenbluth, 1956-57 Senior Junior 882 by Tyler Hansbrough, 2007-08 Sophomore 721 by Michael Jordan, 1982-83 600 by Joseph Forte, 1999-00 Freshman

MOST POINTS - SEASON (600 or more)

897 Lennie Rosenbluth, 1956-57

882 Tyler Hansbrough, 2007-08

822 Antawn Jamison, 1997-98

740 Bobby Lewis, 1965-66

731 Justin Jackson, 2016-17

Charlie Scott, 1969-70 731

721 Michael Jordan, 1982-83

717 Larry Miller, 1967-68

Charles Scott, 1968-69 714 Hubert Davis, 1991-92 707

704 Tyler Hansbrough, 2008-09

700 Larry Miller, 1966-67

699 Tyler Hansbrough, 2006-07

690 Joseph Forte, 2000-01 687 Brad Daugherty, 1985-86

678

Brice Johnson, 2015-16

669 Al Wood, 1980-81

668 Antawn Jamison, 1996-97

652 Jerry Stackhouse, 1994-95

648 Harrison Barnes, 2011-12

647 Wayne Ellington, 2007-08

647 Sean May, 2004-05

Shammond Williams, 1997-98 637

Luke Maye, 2017-18 625

625

Phil Ford, 1977-78 623

Brad Daugherty, 1984-85 Billy Cunningham, 1963-64 623

Tyler Zeller, 2011-12 621

617 Joel Berry, 2017-18

617 Phil Ford, 1976-77

Lennie Rosenbluth, 1955-56 614

609 Billy Cunningham, 1964-65

608 Cameron Johnson, 2018-19

607 Michael Jordan, 1983-84 Robert McAdoo, 1971-72

604

602 Wayne Ellington, 2008-09 600 Joseph Forte, 1999-2000

600 Eric Montross, 1992-93



PHIL FORD held the Carolina scoring record from 1978 to 2009 and is the only Tar Heel with 2,000 points and 700 assists. He was National Player of the Year, ACC Athlete and Player of the Year and NBA Rookie of the Year.

HIGHEST SCORING AVERAGE IN A SEASON (by class)

Senior 28.0 by Lennie Rosenbluth, 1956-57
Junior 27.4 by Bobby Lewis, 1965-66
Sophomore 25.5 by Lennie Rosenbluth, 1954-55
Freshman 18.9 by Tyler Hansbrough, 2005-06

HIGHEST SCORING AVERAGE - SEASON (20.0 points or more)

28.0	Lennie Rosenbluth, 1956-57
27.4	Bobby Lewis, 1965-66
27.1	Charlie Scott, 1969-70
26.7	Lennie Rosenbluth, 1955-56
26.0	Rilly Cunningham 1963-64

25.5 Lennie Rosenbluth, 1954-55

25.4 Billy Cunningham, 1964-65 23.1 York Larese, 1960-61

22.7 Billy Cunningham, 1962-63

22.6 Tyler Hansbrough, 2007-08 22.4 Larry Miller, 1967-68

22.4 Charlie Scott, 1968-69

22.2 Antawn Jamison, 1997-98

21.9 Larry Miller, 1966-6721.4 Hubert Davis, 1991-92

21.3 Pete Brennan, 1957-5821.0 Bobby Lewis, 1964-65

20.9 Joseph Forte, 2000-01 20.9 Larry Miller, 1965-66

20.9 Larry Miller, 1965-6620.8 Phil Ford, 1977-78

20.7 Tyler Hansbrough, 2008-0920.6 George Glamack, 1940-41

20.4 Doug Moe, 1960-61

20.2 Brad Daugherty, 1985-8620.0 Rashad McCants, 2003-04

20.0 Michael Jordan, 1982-83

MOST POINTS BY TWO PLAYERS — SEASON

 $1,\!529\,$ Tyler Hansbrough (882) and Wayne Ellington (647), $2007\text{-}08\,$

1,459 Antawn Jamison (822) and Shammond Williams (637), 1997-98

1,414 Antawn Jamison (822) and Vince Carter (592), 1997-98

1,368 Lennie Rosenbluth (897) and Pete Brennan (471), 1956-57

1,314 Michael Jordan (721) and Sam Perkins (593), 1982-83

HIGHEST AVERAGE BY TWO PLAYERS — SEASON

48.3 Bobby Lewis (27.4) and Larry Miller (20.9), 1965-66

46.4 Billy Cunningham (25.4) and Bobby Lewis (21.0), 1964-65

43.5 York Larese (23.1) and Doug Moe (20.4), 1960-61

42.7 Lennie Rosenbluth (28.0) and Pete Brennan (14.7), 1956-57

41.1 Charlie Scott (27.1) and Dennis Wuycik (14.0), 1969-70

MOST POINTS BY THREE PLAYERS — SEASON

2,051 Antawn Jamison (822), Shammond Williams (637) and Vince Carter (592), 1997-98

1,976 Tyler Hansbrough (882), Wayne Ellington (647) and Danny Green (447), 2007-08

1,887 Tyler Hansbrough (704), Wayne Ellington (602), Ty Lawson (581), 2008-09

1,790 Justin Jackson (731), Joel Berry II (558) and Kennedy Meeks (501), 2016-17

1,779 Lennie Rosenbluth (897), Pete Brennan (471) and Tommy Kearns (411), 1956-57

HIGHEST AVERAGE BY THREE PLAYERS — SEASON

58.1 Bobby Lewis (27.4), Larry Miller (20.9), Tom Gauntlett (9.8), 1965-66

55.8 Larry Miller (22.4), Charlie Scott (17.6), Rusty Clark (15.8), 1967-68

55.5 Lennie Rosenbluth (28.0), Pete Brennan (14.7), Tommy Kearns (12.8), 1956-57

55.1 Billy Cunningham (25.4), Bobby Lewis (21.0), Ray Respess (8.7), 1964-65

55.1 York Larese (23.1), Doug Moe (20.4), Jim Hudock (11.6), 1960-61

SIX PLAYERS IN DOUBLE FIGURES — SEASON

1988-89 J.R. Reid (15.9), Kevin Madden (14.6), Steve Bucknall (13.1), Jeff Lebo (12.2), Rick Fox (11.5) and Scott Williams (11.4)

FIVE PLAYERS IN DOUBLE FIGURES — SEASON

2017-18 Joel Berry II (17.1), Luke Maye (16.9), Cameron Johnson (12.4), Kenny Williams (11.4) and Theo Pinson (10.3)

2008-09 Tyler Hansbrough (20.7), Ty Lawson (16.6), Wayne Ellington (15.8), Danny Green (13.1) and Deon Thompson (10.6)

2004-05 Sean May (17.5), Rashad McCants (16.0), Jawad Williams (13.1), Raymond Felton (12.9) and Marvin Williams (11.3)

1994-95 Jerry Stackhouse (19.2), Rasheed Wallace (16.6), Donald Williams (15.5), Jeff McInnis (12.4) and Dante Calabria (10.5)


1986-87 Kenny Smith (16.9), Joe Wolf (15.2), J.R. Reid (14.7), Jeff Lebo (13.5) and Dave Popson (10.0)

1971-72 Robert McAdoo (19.5), Dennis Wuycik (18.0), George Karl (11.0), Bill Chamberlain (10.9) and Bobby Jones (10.2)

1958-59 York Larese (15.1), Lee Shaffer (13.2), Doug Moe (12.6), Harvey Salz (11.9) and Dick Kepley (10.6)

FOUR PLAYERS WITH 1,000 CAREER POINTS ON SAME TEAM

2016-17 Joel Berry II, Isaiah Hicks, Justin Jackson, Kennedy Meeks 2008-09 Wayne Ellington, Danny Green, Tyler Hansbrough, Ty Lawson 2004-05 Raymond Felton, Sean May, Rashad McCants, Jawad Williams 2000-01 Jason Capel, Joseph Forte, Brendan Haywood, Kris Lang



50.

1,276

MOST POINTS BY YEARS PLAYED
Four years: 2,872 by Tyler Hansbrough, 2005-09
Three years: 2,047 by Lennie Rosenbluth, 1954-57
Two years: 1,290 by Joseph Forte, 1999-2001 One year: 604 by Robert McAdoo, 1971-72

MOST DOINTS CAREER (1 000 points o

MOST POINTS — CAREER (1,000 points or more)			
Rank	Pts	Player	
1.	2,872	Tyler Hansbrough, 2005-2009 (ACC record)	
2.	2,290	Phil Ford, 1974-78	
3.	2,145	Sam Perkins, 1980-84	
4.	2,047	Lennie Rosenbluth, 1954-57	
5.	2,015	Al Wood, 1977-81	
6.	2,007	Charlie Scott, 1967-70	
7.	1,982	Larry Miller, 1965-68	
8.	1,974	Antawn Jamison, 1995-98	
9.	1,912	Brad Daugherty, 1982-86	
10.	1,863	Walter Davis, 1973-77	
11.	1,844	Marcus Paige, 2012-16	
12.	1,836	Bobby Lewis, 1964-67	
13.	1,813	Joel Berry II, 2014-18	
14.	1,788	Michael Jordan, 1981-84	
15.	1,765	Mike O'Koren, 1976-80	
16.	1,747	George Lynch, 1989-93	
17.	1,721	Rashad McCants, 2002-05	
18.	1,716	Brice Johnson, 2012-16	
19.	1,709	Billy Cunningham, 1962-65	
20.	1,703	Rick Fox, 1987-91	
21.	1,694	Wayne Ellington, 2006-09	
22.	1,636	Kenny Smith, 1983-87	
23.	1,627	Eric Montross, 1990-94	
24.	1,626	Justin Jackson, 2014-17	
25.	1,626	Jawad Williams, 2001-05	
26.	1,615	Hubert Davis, 1988-92	
27.	1,611	Mitch Kupchak, 1972-76	
28.	1,567	Jeff Lebo, 1985-89	
29.	1,552	J.R. Reid, 1986-89	
30.	1,508	Scott Williams, 1986-90	
31.	1,501	Tyler Zeller, 2008-12	
32.	1,492	Donald Williams, 1991-95	
33.	1,482	Kennedy Meeks, 2013-17	
34.	1,469	Dennis Wuycik, 1969-72	
35.	1,447	Jason Capel, 1998-2002	
36.	1,444	Shammond Williams, 1994-98	
37.	1,414	Deon Thompson, 2006-10	
38.	1,411	Brendan Haywood, 1998-2001	
39.	1,392	Luke Maye, 2015-19	
	1,392	Kris Lang, 1998-2002	
41.	1,375	Ty Lawson, 2006-09	
42.	1,368	Danny Green, 2005-09	
43.	1,339	Rusty Clark, 1966-69	
44.	1,334	Pete Brennan, 1955-58	
45.	1,322	Al Lifson, 1952-55	
46.	1,296	Kevin Madden, 1985-90	
47.	1,293	George Karl, 1970-73	
48.	1,290	Joseph Forte, 1999-01	
49.	1,287	York Larese, 1958-61	
50	1 276	Carrison Brooks 2017 21	

Garrison Brooks, 2017-21

LARRY MILLER is one of six Tar Heels to average 20 career points and is the

only Tar Heel to earn ACC Tournament MVP honors twice (in 1967 and 1968).				
Rank	Pts	Player		
51.	1,267	Vince Carter, 1995-98		
52.	1,264	Bobby Jones, 1971-74		
53.	1,262	Ed Cota, 1996-2000		
54.	1,260	Raymond Felton, 2002-05		
55.	1,254	Ademola Okulaja, 1995-99		
56.	1,232	James Michael McAdoo, 2011-14		
57.	1,231	Joe Wolf, 1983-87		
58.	1,228	Harrison Barnes, 2010-12		
59.	1,219	James Worthy, 1979-82		
60.	1,213	Sean May, 2002-05		
61.	1,191	George Glamack, 1938-41		
62.	1,187	Jerry Vayda, 1952-56		
63.	1,165	Matt Doherty, 1980-84		
64.	1,150	Pete Chilcutt, 1987-91		
65.	1,128	Jeff McInnis, 1993-96		
66.	1,124	John Henson, 2009-12		
67.	1,113	Brian Reese, 1990-94		
68.	1,112	Isaiah Hicks, 2013-17		
69.	1,098	Dante Calabria, 1992-96		
<u>70.</u>	1,080	Jerry Stackhouse, 1993-95		
71.	1,069	Bill Bunting, 1966-69		
72.	1,063	John "Hook" Dillon, 1944-48		
73.	1,053	Lee Shaffer, 1957-60		
74.	1,024	Cartwright Carmichael, 1920-24		
75. 76.	1,019	Lee Dedmon, 1968-71		
76. 77.	1,018 1,010	Vince Grimaldi, 1950-53		
77. 78.	1,010	Bob Paxton, 1944-48 Tommy LaGarde, 1973-77		
70.	1,007	ionning Ladaide, 1973-77		
HIGHES	ST SCORING	G AVERAGE BY YEARS PLAYED		
Four ye	ears: 20.2	by Tyler Hansbrough, 2005-09		
Three	years: 26.9	9 by Lennie Rosenbluth, 1954-57		
-		by Joseph Forte, 1999-2001		
One ye	ar: 19.5 by	y Robert McAdoo, 1971-72		
HIGHES	ST SCORING	G AVERAGE – CAREER (15.0 or higher)		
26.9		osenbluth, 1954-57		
24.8	•			
22.1	Charlie Scott, 1967-70			
22.1	Bobby Le	ewis, 1964-67		
21.8	Larry Mil	ler, 1965-68		
20.2	Tyler Hansbrough, 2005-09			
19.5	Robert M	IcAdoo, 1971-72		
19.0	Antawn J	amison, 1995-98		
18.7		orte, 1999-2001		
18.6	Phil Ford	, 1974-78		

22.1	Bobby Lewis, 1964-67
21.8	Larry Miller, 1965-68
20.2	Tyler Hansbrough, 2005-09
19.5	Robert McAdoo, 1971-72
19.0	Antawn Jamison, 1995-98
18.7	Joseph Forte, 1999-2001
18.6	Phil Ford, 1974-78
17.9 17.7 17.6 16.9 16.8 16.5 16.5 16.4 16.2	York Larese, 1958-61 Michael Jordan, 1981-84 Rashad McCants, 2002-05 Dennis Wuycik, 1969-72 George Glamack, 1938-41 Doug Moe, 1958-61 Pete Brennan, 1955-58 Harrison Barnes, 2010-12 J.R. Reid, 1986-89 Al Wood, 1977-81
15.9	Sam Perkins, 1980-84
15.8	Sean May, 2002-05
15.7	Walter Davis, 1973-77
15.7	Jerry Stackhouse, 1993-95
15.1	Mike O'Koren, 1976-80
15.0	Cameron Johnson, 2017-19

MOST GAMES SCORING IN DOUBLE FIGURES (season)

- Tyler Hansbrough, 2007-08Justin Jackson, 2016-17
- 37 Brice Johnson, 2015-1636 Antawn Jamison, 1997-98
- 36 Eric Montross, 1992-93

MOST GAMES SCORING IN DOUBLE FIGURES - CAREER (100 or more)

133 Tyler Hansbrough, 2005-09 (ACC record)

118 Sam Perkins, 1980-84

112 Phil Ford, 1974-78106 Walter Davis, 1973-77

104 Al Wood, 1977-81

100 Mike O'Koren, 1976-80

MOST CONSECUTIVE GAMES SCORING IN DOUBLE FIGURES

64 Larry Miller (all 32 games in both 1966-67 and 1967-68)

55 Tyler Hansbrough

52 Charlie Scott

43 Al Wood

40 Bobby Lewis

40 Billy Cunningham

THREE PLAYERS WITH 20 POINTS, TWO OTHER PLAYERS WITH 10 REBOUNDS

Jan. 14, 2017 vs. Florida State (Joel Berry 26, Isaiah Hicks 22, Justin Jackson 22 points; Luke Maye 15, Theo Pinson 10 rebounds)

THREE PLAYERS WITH 20 POINTS, ANOTHER WITH 10 REBOUNDS

Jan. 8, 1998 vs. Georgia Tech (Vince Carter 22, Antawn Jamison 20, Shammond Williams 20 points; Ademola Okulaja 10 rebounds)
Jan. 28, 1987 at Clemson (Kenny Smith 41, J.R. Reid 22, Jeff Lebo 20

points; Joe Wolf 10 rebounds)
Feb. 1, 1969 vs. Maryland (Bill Bunting 30, Charlie Scott 21, Rusty Clark 20 points; Lee Dedmon 10 rebounds)

Dec. 16, 1968 vs. Clemson (Bill Bunting 21, Dick Grubar 20, Charlie Scott 20 points; Rusty Clark 12 rebounds)

Dec. 10, 1957 at George Washington (Tommy Kearns 22, Pete Brennan 20, Lee Shaffer 20 points; Dick Kepley 11 rebounds)

Dec. 28, 1956 vs. Duke (Lennie Rosenbluth 32, Tommy Kearns 21, Pete Brennan 20 points; Joe Quigg 12 rebounds) in Raleigh



DONALD WILLIAMS improved his scoring average by 12.1 points from his freshman to sophomore seasons, the largest increase by a Tar Heel.

ONE PLAYER WITH 25 POINTS, ANOTHER WITH 20 REBOUNDS, ANOTHER WITH 10 ASSISTS

Dec. 6, 1996 vs. Southern California (Antawn Jamison 26 points, Serge Zwikker 20 rebounds, Ed Cota 12 assists) in Charlotte

ONE PLAYER WITH 30 POINTS, ANOTHER WITH 15 REBOUNDS, ANOTHER WITH 10 ASSISTS

^March 18, 2011 vs. Long Island (Tyler Zeller 32 points, Harrison Barnes 16 rebounds, Kendall Marshall 10 assists) in Charlotte

ONE PLAYER WITH 25 POINTS, ANOTHER WITH 10 REBOUNDS, ANOTHER WITH 15 ASSISTS

Nov. 13, 2011 at UNC Asheville (Tyler Zeller 27 points, John Henson 12 rebounds, Kendall Marshall 15 assists)

HIGHEST SCORING INCREASES FROM ONE SEASON TO THE NEXT (10 or more point increases)

- 12.1 Donald Williams (2.2 in 1991-92 to 14.3 in 1992-93)
- 12.0 Larry Brown (4.5 in 1960-61 to 16.5 in 1961-62)
- 12.0 Reyshawn Terry (2.3 in 2004-05 to 14.3 in 2005-06)
- 11.3 Luke Maye (5.5 in 2016-17 to 16.9 in 2017-18)
- 10.9 Coy Carson (4.4 in 1947-48 to 15.3 in 1948-49)
- 10.2 Donnie Walsh (3.2 in 1960-61 to 13.4 in 1961-62)
- 10.1 Bill Bunting (7.9 in 1967-68 to 18.0 in 1968-69

	MOST POINTS BY TWO TAR HEELS IN THE SAME GAME (60 or more combined points)					
TOTAL	LEADING SCORER	PTS	2ND SCORER	PTS	OPPONENT	DATE, SITE (home unless noted)
_75	Bobby Lewis	43	Larry Miller	32	Richmond	Dec. 8, 1965
_73	Shammond Williams	42	Antawn Jamison	31	Georgia Tech	Feb. 8, 1998 in Atlanta
_70	Billy Cunningham	35	Bobby Lewis	35	Wake Forest	Feb. 9, 1965
_70	Lennie Rosenbluth	45	Jerry Vayda	25	William & Mary	Feb. 7, 1956
_69	Brice Johnson	39	Marcus Paige	30	Florida State	Jan. 4, 2016 in Tallahassee, Fla.
_69	Bobby Lewis	49	Larry Miller	20	Florida State	Dec. 16, 1965
_69	Billy Cunningham	48	Bobby Lewis	21	Tulane	Dec. 10, 1964
_68	Bobby Lewis	35	Billy Cunningham	33	Virginia	Jan. 16, 1965 in Charlottesville, Va.
67	Tyler Hansbrough	39	Wayne Ellington	28	Clemson	Feb. 10, 2008
66	Billy Cunningham	33	Bobby Lewis	33	Virginia	Jan. 16, 1965 in Charlottesville, Va.
66	Lennie Rosenbluth	47	Joe Quigg	19	Furman	Dec. 4, 1956
65	York Larese	36	Doug Moe	29	South Carolina	Feb. 8, 1961 in Columbia, S.C.
65	Lennie Rosenbluth	45	Joe Quigg	20	Clemson	Jan. 14, 1956 in Clemson, S.C.
65	George Glamack	45	Bob Rose	20	Clemson	Feb. 10, 1941
64	Dennis Wuycik	39	Bill Chamberlain	25	Creighton	Dec. 12, 1970 in Charlotte
63	Kenny Smith	41	J.R. Reid	22	Clemson	Jan. 28, 1987 in Clemson, S.C.
63	Bobby Lewis	37	Larry Miller	26	Wake Forest	Feb. 3, 1966
63	Larry Miller	33	Bobby Lewis	30	Ohio State	Dec. 6, 1965 in Columbus, Ohio
62	Joseph Forte	38	Brendan Haywood	24	Tulsa	Nov. 11, 2000
62	Bobby Lewis	33	Larry Miller	29	Utah	Dec. 30, 1965 in Raleigh
62	Michael Jordan	39	Sam Perkins	23	Georgia Tech	Jan. 29, 1983 in Greensboro
62	Lennie Rosenbluth	32	Tony Radovich	30	Virginia	Jan. 11, 1955
61	Bobby Lewis	31	Billy Cunningham	30	Vanderbilt	Dec. 14, 1964 in Greensboro
61	Mitch Kupchak	35	Walter Davis	26	Tulane	Feb. 14, 1976 in New Orleans
60	Charlie Scott	43	Bill Chamberlain	17	Wake Forest	Jan. 17, 1970
^60	Tyler Zeller	32	John Henson	28	Long Island	March 18, 2011 in Charlotte
60	Bobby Lewis	33	Larry Miller	27	South Carolina	Feb. 19, 1966 in Charlotte
*60	Lennie Rosenbluth	38	Pete Brennan	22	South Carolina	March 9, 1957 in Raleigh

[^] Zeller and Henson scored 60 points in the first round of the 2011 NCAA Tournament vs. Long Island University

^{*} Rosenbluth and Brennan scored 60 points in the 1957 ACC Tournament championship game

MOST POINTS — GAME BY A FRESHMAN (30 OR MORE)

- *\$40 Harrison Barnes vs. Clemson, March 12, 2011 in Greensboro
- \$40 Tyler Hansbrough vs. Georgia Tech, Feb. 15, 2006
- @34 Cole Anthony vs. Notre Dame, Nov. 6, 2019
- 34 Coby White vs. Syracuse, Feb. 26, 2019
- 33 Coby White vs. Miami, Feb. 9, 2019
- 33 Coby White vs. Texas, Nov. 22, 2018 in Las Vegas
- 31 Antawn Jamison at Maryland, Jan. 6, 1996
- ^31 J.R. Reid vs. Notre Dame, March 19, 1987 in East Rutherford, N.J.
- 31 J.R. Reid vs. NC State, Jan. 18, 1987
- ^31 Mike O'Koren vs. UNLV, March 26, 1977 in Atlanta
- 31 Walter Davis vs. Duke, March 2, 1974
- 30 Sam Perkins vs. Rutgers, Dec. 22, 1980 in Charlotte

\$ ACC freshman record, @ ACC record for first game

MOST POINTS — CONSECUTIVE GAMES BY A FRESHMAN

- Tyler Hansbrough, 2005-06 (25 at Miami, 40 vs. Georgia Tech)
- 62 Coby White, 2018-19 (34 vs. Syracuse, 28 at Clemson)
- 58 Harrison Barnes, 2010-11 (18* vs. Miami in Greensboro, 40* vs. Clemson in Greensboro)
- J.R. Reid, 1986-87 (27[^] vs. Michigan in Charlotte, 31[^] vs. Notre Dame in East Rutherford, N.J.)
- 57 Tyler Hansbrough, 2005-06 (40 vs. Georgia Tech, 17 vs. Wake Forest)
- Antawn Jamison, 1995-96 (26 vs. NC State, 32 at Maryland)

MOST POINTS — GAME BY TWO FRESHMEN

- 50 Coby White (27), Nassir Little (23) vs. Virginia Tech, Jan. 21, 2019
- 48 Harrison Barnes (40), Kendall Marshall vs. Clemson, March 12, 2011 in Greensboro
- 48 Raymond Felton (28), Rashad McCants (20) at NC State, Jan. 26, 2003

MOST 40-POINT GAMES — FRESHMAN

- Harrison Barnes, *40 vs. Clemson, March 12, 2011 in Greensboro
- 1 Tyler Hansbrough, 40 vs. Georgia Tech, Feb. 25, 2006

MOST 30-POINT GAMES — FRESHMAN

- 3 Coby White, 2018-19 (33 vs. Texas, 33 vs. Miami, 34 vs. Syracuse)
- 2 J.R. Reid, 1986-87 (^31 vs. Notre Dame, 31 vs. NC State)
- 1 six other players

MOST 25-POINT GAMES — FRESHMAN

- 6 Rashad McCants, 2002-03
- 5 Cole Anthony, 2019-20
- 5 Coby White, 2018-19
- 5 Tyler Hansbrough, 2005-06
- 3 Harrison Barnes, 2010-11
- 3 Joseph Forte, 1999-00
- 3 Antawn Jamison, 1995-96
- 3 J.R. Reid, 1986-87

MOST 20-POINT GAMES — FRESHMAN

- 14 Tyler Hansbrough, 2005-06
- 12 Rashad McCants, 2002-03
- 10 Phil Ford, 1974-75
- 9 Cole Anthony, 2019-20
- 9 Joseph Forte, 1999-00

MOST POINTS — SEASON BY A FRESHMAN

- 600 Joseph Forte, 1999-2000
- 594 Rashad McCants, 2002-03
- 587 Tyler Hansbrough, 2005-06
- 580 Harrison Barnes, 2010-11
- 562 Coby White, 2018-19
- 550 Sam Perkins, 1980-81
- 545 Brandan Wright, 2006-07
- 528 J.R. Reid, 1986-87
- 508 Phil Ford, 1974-75
- 484 Antawn Jamison, 1995-96
- 460 Michael Jordan, 1981-82

HIGHEST SCORING AVERAGE — FRESHMAN

- 18.9 Tyler Hansbrough, 2005-06
- 18.5 Cole Anthony, 2019-20
- 17.0 Rashad McCants, 2002-03
- 16.7 Joseph Forte, 1999-2000
- 16.4 Phil Ford, 1974-75

MOST DOUBLE-FIGURE SCORING GAMES TO START A FRESHMAN SEASON

- 20 Rashad McCants, 2002-03
- 18 Brandan Wright, 2006-07
- 6 Tony Bradley, 2016-17
- 6 Michael Jordan, 1981-82
- 5 RJ Davis, 2020-21
- 5 J.R. Reid, 1986-87
- 5 Kenny Smith, 1983-84
- Jerry Vayda, 1952-53

MOST GAMES SCORING IN DOUBLE FIGURES - FRESHMAN

- 33 Rashad McCants. 2002-03
- 33 Brandan Wright, 2006-07
- 32 Joseph Forte, 1999-00
- 32 Sam Perkins, 1980-81
- 31 J.R. Reid, 1986-87
- * ACC Tournament
- ^ NCAA Tournament
- ~ NIT



*19

FIELD GOALS

MOST FIELD GOALS MADE - GAME

21	Billy Cunningham vs. Tulane, Dec. 10, 1964
20	Lennie Rosenbluth vs. Furman, Dec. 4, 1956
19	Charlie Scott vs. Wake Forest, Jan. 17, 1970

*19 Lennie Rosenbluth vs. Clemson, March 7, 1957

in Raleigh (ACC Tournament record)

19 Lennie Rosenbluth vs. William and Mary, Feb. 7, 1956

Bobby Lewis vs. Florida State, Dec. 16, 1965 18 *17 Charlie Scott, March 8, 1969 in Charlotte 17 Bobby Lewis vs. Wake Forest, Feb. 3, 1966

17 Bobby Lewis vs. Richmond, Dec. 8, 1965

MOST FIELD GOALS MADE — ACC TOURNAMENT GAME

Lennie Rosenbluth vs. Clemson, quarterfinal, March 7, 1957

in Raleigh (ACC record)

MOST FIELD GOALS MADE — NCAA TOURNAMENT GAME

^16 Charlie Scott vs. Drake, NCAA 3rd place game, March 22, 1969

in Louisville, Ky.

MOST FIELD GOALS MADE — SMITH CENTER GAME

16 Antawn Jamison vs. Maryland, Feb. 14, 1998

MOST FIELD GOALS MADE - SEASON

316 Antawn Jamison, 1997-98 Lennie Rosenbluth, 1956-57 306 290 Charlie Scott, 1968-69 289 Tyler Hansbrough, 2007-08 284 Brad Daugherty, 1985-86 282 Michael Jordan, 1982-83 281 Charlie Scott, 1969-70 278 Larry Miller, 1966-67 274 Al Wood, 1980-81 270 Antawn Jamison, 1996-97

MOST FIELD GOALS MADE — CAREER

Tyler Hansbrough, 2005-2009 939 Phil Ford, 1974-78 865 825 Al Wood, 1977-81 805 Charlie Scott, 1967-70 787 Antawn Jamison, 1995-98 786 Sam Perkins, 1980-84 Larry Miller, 1965-68 765 Brad Daugherty, 1982-86 760 754 Walter Davis, 1973-77 Lennie Rosenbluth, 1954-57 722

MOST CONSECUTIVE FIELD GOALS MADE

Brad Daugherty (13 for 13 vs. UCLA and made first three 16 attempts vs. Iona in 1985-86) (ACC record)


Brice Johnson (made last 11 attempts vs. UCLA and first five 16 attempts vs. Appalachian State in 2015-16)

MOST CONSECUTIVE FIELD GOALS MADE — GAME

13 Brad Daugherty vs. UCLA. Nov. 24, 1985 (ACC record) 12 Scott Williams vs. Virginia, Jan. 13, 1990 (ties record/ACC game)

MOST FIELD COALS ATTEMPTED

MUSI	FIELD GUALS ATTEMPTED — SEAS
632	Lennie Rosenbluth, 1956-5
611	Charlie Scott, 1969-70
596	Justin Jackson, 2016-17
577	Charlie Scott, 1968-69
558	Joseph Forte, 2000-01
553	Larry Miller, 1966-67
546	Antawn Jamison, 1997-98
545	Larry Miller, 1967-68
535	Tyler Hansbrough, 2007-08
527	Michael Jordan, 1982-83



SCOTT WILLIAMS holds the ACC record for highest field goal percentage in a conference game. He made all 12 of his field goal attempts against Virginia on Jan. 13, 1990.

MOST FIELD GOALS ATTEMPTED — CAREER

1,752 Tyler Hansbrough, 2005-09 Charlie Scott. 1967-70 1.678 1,640 Phil Ford, 1974-78 Lennie Rosenbluth, 1954-57 1,572 Larry Miller, 1965-68 1,498 1,474 Al Wood, 1977-81 Marcus Paige, 2012-16 1.471 1,448 Joel Berry II, 2014-18 1,420 Walter Davis, 1973-77 1,387 Billy Cunningham, 1962-65

HIGHEST FIELD GOAL PERCENTAGE — GAME (min. 8 made)

%1.000 Brad Daugherty vs. UCLA, Nov. 24, 1985 (13 of 13) **1.000 Scott Williams vs. Virginia, Jan. 13, 1990 (12 of 12) 1.000 Jeff McInnis vs. Cincinnati, Dec. 3, 1994 in Charlotte (10 of 10) 1.000 Rasheed Wallace vs. Colorado State, Dec. 9, 1993 (9 of 9) 1.000 Joe Wolf at NC State, Feb. 5, 1987 (9 of 9) 1.000 Brice Johnson vs. Maryland, Feb. 4, 2014 (8 of 8) ^ 1.000 Deon Thompson vs. Arkansas, March 23, 2008 in Raleigh 1.000 Ed Cota vs. NC State, Jan. 8, 2000 (8 of 8) 1.000 Rasheed Wallace vs. Marshall, Jan. 2, 1994 (8 of 8)

1.000 Eric Montross at Ohio State, Dec. 22, 1992 (8 of 8) 1.000 Brian Reese vs. Old Dominion, Dec. 1, 1992 (8 of 8) 1.000 Eric Montross vs. Old Dominion, Dec. 1, 1992 (8 of 8)

1.000 Mike O'Koren vs. Georgia Tech, Feb. 4, 1977 in Charlotte (8 of 8) 1.000 Mike O'Koren vs. Oral Roberts, Dec. 27, 1976 in Portland, Ore.

(8 of 8)

1.000 Charlie Scott at Vanderbilt, Dec. 9, 1967 (8 of 8)

% ACC record for most FGs made without a miss

** record for most FGs made in an ACC game

HIGHEST FIELD GOAL PERCENTAGE — SEASON

.697	Brendan Haywood, 1999-2000 (191 of 274) (ACC record)
.668	Bobby Jones, 1971-72 (127 of 190)
.654	Rasheed Wallace, 1994-95 (238 of 364)
.648	Brad Daugherty, 1985-86 (284 of 438)
.648	Brendan Haywood, 1998-99 (160 of 247)
.646	Brandan Wright, 2006-07 (228 of 353)
.643	Mike O'Koren, 1977-78 (173 of 269)
.628	Armando Bacot, 2020-21 (137 of 218)
.626	Sam Perkins, 1980-81 (199 of 318)
.625	Brad Daugherty, 1984-85 (238 of 381)

HIGHEST FIELD GOAL PERCENTAGE — CAREER (min. 100 made and two seasons played)

Name (Years Played)	Made	Att.	Pct.
Brendan Haywood (1997-01) (ACC reco	ord) 541	849	.637
Rasheed Wallace (1993-95)	377	594	.635
Brad Daugherty (1982-86)	760	1,226	.620
Bobby Jones (1971-74)	522	859	.608
Julius Peppers (1999-2001)	119	196	.607
J.R. Reid (1986-89)	584	972	.601
Warren Martin (1981-86)	256	431	.594
Dennis Wuycik (1969-72)	519	880	.590
Mitch Kupchak (1972-76)	651	1,110	.586
Eric Montross (1990-94)	626	1,070	.585
Tommy LaGarde (1973-77)	367	630	.583
Kevin Madden (1985-90)	519	893	.581
Antawn Jamison (1995-98)	787	1,364	.577
Sam Perkins (1980-84)	786	1,365	.576
Brice Johnson (2012-16)	714	1,242	.575
Mike O'Koren (1976-80)	643	1,124	.572
Isaiah Hicks (2013-17)	420	735	.571
Dave Chadwick (1968-71)	179	315	.568
Curtis Hunter (1982-87)	201	357	.563
Al Wood (1977-81)	825	1,474	.560
John Virgil (1976-80)	233	419	.556
Kennedy Meeks (2103-17)	608	1,097	.554
Scott Williams (1986-90)	595	1,080	.551
Joe Wolf (1983-87)	511	928	.551
Ed Davis (2008-2010)	210	383	.548

LARGEST INCREASE IN FIELD GOAL PERCENTAGE FROM ONE SEASON TO THE NEXT (min. 100 field goals made each season)

15.9% Armando Bacot, 2019-20 (46.9) to 2020-21 (62.8)

10.4% Sean May, 2003-04 (46.3) to 2004-05 (56.7)

8.3% Jawad Williams, 2003-04 (45.8) to 2004-05 (54.1)

8.0% Cameron Johnson, 2017-18 (42.6) to 2018-19 (50.6)

7.5% Hubert Davis, 1989-90 (44.6) to 1990-91 (52.1)

7.3% James Worthy, 1980-81 (50.0) to 1981-82 (57.3)

7.0% York Larese, 1959-60 (39.7) to 1960-61 (46.7)


7.0% TORK Latese, 1909-00 (39.7) to 1900-01 (40.7)

6.6% Shammond Williams, 1996-97 (42.2) to 1997-98 (48.8) 6.6% Mike O'Koren, 1976-77 (57.7) to 1977-78 (64.3)

6.6% Vince Carter, 1996-97 (52.5) to 1997-98 (59.1)

MADE 100 OR MORE FIELD GOALS IN FOUR SEASONS

Kennedy Meeks, 2013-17 Tyler Hansbrough, 2005-09 Jawad Williams, 2001-05 Kris Lang, 1998-2002 George Lynch, 1989-93 Jeff Lebo, 1985-89 Brad Daugherty, 1982-86 Sam Perkins, 1980-84 Al Wood, 1977-81 Mike O'Koren, 1976-80 Phil Ford, 1974-78 Walter Davis, 1973-77



JEFF McINNIS holds the UNC record for highest field goal percentage in a game by a guard. He made all 10 shots from the floor against Cincinnati on Dec. 3, 1994.

MOST FIELD GOALS — GAME BY A FRESHMAN

- ^15 J.R. Reid vs. Notre Dame, March 19, 1987 in East Rutherford, N.J.
- 14 Antawn Jamison at Maryland, Jan. 6, 1996
- ^14 Mike O'Koren vs. UNLV, March 26, 1977 in Atlanta
- 14 Walter Davis vs. Duke, March 2, 1974
- Tyler Hansbrough vs. Georgia Tech, Feb. 15, 2006
- 13 Sam Perkins vs. Rutgers, Dec. 22, 1980 in Charlotte
- 13 Mitch Kupchak at Wake Forest, Jan. 17, 1973

MOST FIELD GOALS — SEASON BY A FRESHMAN

- 228 Brandan Wright, 2006-07
- 228 Joseph Forte, 1999-2000
- 215 Rashad McCants, 2002-03
- 210 Harrison Barnes, 2010-11
- 201 Antawn Jamison, 1995-96

HIGHEST FIELD GOAL PERCENTAGE — GAME BY A FRESHMAN

- 1.000 Rasheed Wallace (9x9) vs. Colorado State, Dec. 9, 1993
- 1.000 Rasheed Wallace (8 of 8) vs. Marshall, Jan. 2, 1994
- 1.000 Mike O'Koren (8 of 8) vs. Oral Roberts, Dec. 27, 1976 in Portland
- 1.000 Mike O'Koren (8 of 8) vs. Georgia Tech, Feb. 4, 1977 in Charlotte
- 1.000 Brandan Wright (7 of 7) vs. Wake Forest, Feb. 10, 2007
- 1.000 Kris Lang (7 of 7) at Clemson, Feb. 4, 1999

HIGHEST FIELD GOAL PERCENTAGE — SEASON BY A FRESHMAN (min. 4 FG per game)

- .646 Brandan Wright, 2006-07 (228 of 353)
- .626 Sam Perkins, 1980-81 (199 of 318)
- .624 Antawn Jamison, 1995-96 (201 of 322)
- .604 Al Wood, 1977-78 (125 of 207)
- .584 J.R. Reid, 1986-87 (198 of 339)
- * ACC Tournament
- ^ NCAA Tournament
- ~ NIT



THREE-POINT FIELD GOALS

MOST THREE-POINTERS — GAME

- Rashad McCants vs. Clemson, March 2, 2004
- 8 Raymond Felton at NC State, Jan. 26, 2003
- 8 Shammond Williams at Georgia Tech, Feb. 8, 1998
- 8 Jeff McInnis at Clemson, Feb. 14, 1996
- Dante Calabria vs. Florida State, Jan. 25, 1995
- Hubert Davis at Florida State, Feb. 27, 1992 8 7 7 7
- Cole Anthony at Syracuse, Feb. 29, 2020
- Cameron Johnson at Wake Forest, Feb. 16, 2019
- Coby White vs. Miami, Feb. 9, 2019 Coby White vs. Texas, Nov. 22, 2018 in Las Vegas
- Joel Berry II at Clemson, Jan. 3, 2017 7
- 7 Justin Jackson vs. Davidson, Dec. 7, 2016
- Marcus Paige at NC State, Feb. 26, 2014
- Will Graves vs. Dayton, April 1, 2010 in New York City
- 7 Wayne Ellington vs. Maryland, Feb. 3, 2009
- Wayne Ellington vs. Miami, Jan. 17, 2009
- Rashad McCants at Georgia Tech, Feb. 10, 2004
- Hubert Davis vs. Florida State, Dec. 15, 1991
- Jeff Lebo at Richmond, Nov. 28, 1987

MOST THREE-POINTERS - HALF

- Wayne Ellington vs. Miami, Jan. 17, 2009 (2nd half)
- 6
- Kenny Williams at Stanford, Nov. 20, 2017 (1st half) Danny Green vs. UNC Asheville, Nov. 30, 2008 (2nd half) 6
 - Hubert Davis at Florida State, Feb. 27, 1992 (2nd half)

MOST THREE-POINTERS — ACC REGULAR SEASON GAME

- Rashad McCants vs. Clemson, March 2, 2004 8
- Raymond Felton at NC State, Jan. 26, 2003 8
- 8 Shammond Williams at Georgia Tech, Feb. 8, 1998
- Jeff McInnis at Clemson, Feb. 14, 1996 8
- 8 Dante Calabria vs. Florida State, Jan. 25, 1995
- 8 Hubert Davis at Florida State, Feb. 27, 1992

MOST THREE-POINTERS — ACC TOURNAMENT GAME

- P.J. Hairston vs. Miami, final, March 17, 2013 in Greensboro *6
- *6 Harrison Barnes vs. Clemson, semifinal, March 12, 2011
- in Greensboro
- *6 Jason Capel vs. Clemson, quarterfinal, March 9, 2001 in Atlanta

MOST THREE-POINTERS — NCAA TOURNAMENT GAME

- Marcus Paige vs. Indiana, East Regional Semifinal, ^6
 - March 25, 2016 in Philadelphia
- ^6 Shammond Williams vs. UNC Charlotte, East 2nd round,
 - March 14, 1998 in Hartford, Conn.

MOST THREE-POINTERS — NCAA CHAMPIONSHIP GAME

Donald Williams vs. Michigan, April 5, 1993 in New Orleans

MOST THREE-POINTERS — SMITH CENTER

- Rashad McCants vs. Clemson, March 2, 2004
- 8 Dante Calabria vs. Florida State, Jan. 25, 1995

MOST THREE-POINTERS — GAME BY A FRESHMAN

- Raymond Felton at NC State, Jan. 26, 2003
- Cole Anthony at Syracuse, Feb. 29, 2020
- Coby White vs. Miami, Feb. 9, 2019
- Coby White vs. Texas, Nov. 22, 2018 in Las Vegas

MOST THREE-POINTERS IN CONSECUTIVE GAMES

- Dante Calabria, 1994-95 (5 vs. Virginia Tech in Greensboro 13 and 8 vs. Florida State)
- Hubert Davis, 1991-92 (5 vs. NC State, 8 at Florida State) 13
- 12 Rashad McCants, 2003-04 (4 at NC State, 8 vs. Clemson)
- Coby White, 2018-19 (6 vs. Syracuse and 6 at Clemson) 12
- done nine times: most recent by Cole Anthony, 2019-20 11 (7 at Syracuse, 4 vs. Wake Forest)



JUSTIN JACKSON made 63 three-pointers in his first two seasons, then connected on a school-record 105 in leading UNC to the 2017 national championship.

FIVE OR MORE 3FGS IN CONSECUTIVE GAMES

- $13\ \mbox{by Dante Calabria:}\ 5\ \mbox{vs.}\ \mbox{Virginia Tech,}\ 8\ \mbox{vs.}\ \mbox{FSU,}\ 1995$
- 13 by Hubert Davis: 5 vs. NC State, 8 at Florida State, 1992
- 12 by Coby White: 6 vs. Syracuse, 6 at Clemson, 2019
- 11 by P.J. Hairston: *6 vs. Miami in Greensboro, ^5 vs. Villanova, 2013 in
- 10 by Coby White: 5 vs. Virginia Tech, 5 at Georgia Tech, 2019
- 10 by Donald Williams: ^5 vs. Kansas, ^5 vs. Michigan, 1993 in New Orleans
- 10 by Donald Williams: 5 at NC State, 5 vs. Maryland, 1993

MOST THREE-POINTERS IN THREE CONSECUTIVE GAMES

16 by Hubert Davis, 1991-92 (5 vs. NC State, 8 at Florida State, 3 at Maryland)

TWO PLAYERS WITH FIVE OR MORE 3FGS, SAME GAME

Cameron Johnson 6, Coby White 6 at Clemson, 2019 Kenny Williams 6, Joel Berry II 5 at Stanford, 11/20/17 Joel Berry II 5, Justin Jackson 5 vs. Virginia Tech, 1/26/17 Ademola Okulaja 5, Shammond Williams 5 vs. Bethune-Cookman, 12/2/96

MOST CONSECUTIVE GAMES WITH A THREE-POINTER

- Marcus Paige (last 30 games in 2014-15, his first 11 in 2015-16) 41
- Rashad McCants (last 19 games in 2003-04, first 15 in 2004-05) 34
- Shammond Williams (last 27 in 1996-97, first seven in 1997-98) 34
- Hubert Davis (last 21 games in 1990-91, first 13 in 1991-92) 34
- 33 P.J. Hairston (last 33 games in 2012-13) 28
 - Kenny Smith (first 28 games in 1986-87)

MOST CONSECUTIVE THREE-POINTERS MADE

Raymond Felton, 2004-05 (ACC record)

MOST THREE-POINTERS — SEASON

- Justin Jackson, 2016-17 105 Cameron Johnson, 2018-19 96 95 Shammond Williams, 1996-97
- Marcus Paige, 2014-15 Joel Berry II, 2017-18 94
- 93
- 89 P.J. Hairston, 2012-13
- 88 Joel Berry II, 2016-17
- Reggie Bullock, 2012-13 88
- Donald Williams, 1994-95 87 Kenny Smith, 1986-87
- 87

MOST THREE-POINTERS PER GAME — SEASON

- Shammond Williams, 1996-97 (95 in 35 games) 2.71
- Cameron Johnson, 2018-19 (96 in 36 games) 2.67
- Justin Jackson, 2016-17 (105 in 40 games) P.J. Hairston, 2012-13 (89 in 34 games) 2.63
- 2.62
- 2.60 Rashad McCants, 2003-04 (78 in 30 games)
- Joel Berry II, 2017-18 (93 in 36 games) Hubert Davis, 1991-92 (85 in 33 games) 2.58
- 2.58
- 2.56 Donald Williams, 1994-95 (87 in 34 games)
- 2.56 Kenny Smith, 1986-87 (87 in 34 games)

MOST THREE-POINTERS BY TWO PLAYERS — SEASON

- Justin Jackson (105) and Joel Berry II (88), 2016-17 193
- 178 Cameron Johnson (96) and Coby White (82), 2018-19
- 177 P.J. Hairston (89) and Reggie Bullock (88), 2012-13
- 165 Joel Berry II (93) and Kenny Williams (72), 2017-18 162 Wayne Ellington (85) and Danny Green (77), 2008-09
- MOST THREE-POINTERS CAREER
- 299
- 266
- Marcus Paige, 2012-16
 Joel Berry II, 2014-18
 Shammond Williams, 1994-98
- 233 229 Wayne Ellington, 2006-09
- 221 221 Rashad McCants, 2002-05 Donald Williams, 1991-95
- 211 Jeff Lebo, 1985-89
- Hubert Davis, 1988-92 197
- 193 Dante Calabria, 1992-96
- 188 Reggie Bullock, 2010-13

MOST THREE-POINTERS BY YEARS PLAYED

Four years: 299 by Marcus Paige, 2012-16 Three years: 229 by Wayne Ellington, 2006-09 Two years: 143 by Cameron Johnson, 2017-19

MOST THREE-POINT ATTEMPTS — GAME

- 14 Rashad McCants at Florida State, Jan. 22, 2004
- 14 Shammond Williams vs. Maryland, Jan. 8, 1997
- 14 Rick Fox at NC State, Feb. 6, 1991
- 14 Jeff Lebo vs. Iowa, Jan. 7, 1989
- 14 Jeff Lebo vs. Temple, Feb. 21, 1988
- Kenny Smith at SMU, Dec. 30, 1986

MOST THREE-POINT ATTEMPTS — SEASON

- 284 Justin Jackson, 2016-17
- 270 Joel Berry II, 2017-18
- Marcus Paige, 2014-15 Coby White, 2018-19 Joel Berry II, 2016-17 238
- 232
- 230
- Shammond Williams, 1996-97 227
- 225 P.J. Hairston, 2012-13 Marcus Paige, 2013-14 221
- Donald Williams, 1994-95 218
- Shammond Williams, 1997-98

MOST THREE-POINT ATTEMPTS — CAREER

- 798
- 726
- Marcus Paige, 2012-16 Joel Berry II, 2017-18 Shammond Williams, 1994-98 578
- 577 572 Wayne Ellington, 2006-09
- Donald Williams, 1991-95
- 533 Rashad McCants, 2002-05
- 498 Melvin Scott, 2001-05
- 496 Justin Jackson, 2016-17
- 493 Jeff Lebo, 1985-89
- 491 Danny Green, 2005-09

HIGHEST THREE-POINT PCT. — GAME (min. 5 made)

- *1.000 Jason Capel vs. Clemson, March 9, 2001 (6 for 6), in Atlanta (ties ACC record)
- Joel Berry II vs. Duke, March 4, 2017 (5 for 5)
- 1.000 Marcus Paige at NC State, Jan. 14, 2015 (5 for 5)
- ^1.000 Hubert Davis vs. Eastern Michigan, March 22, 1991 (5 for 5) in East Rutherford, N.J.
- 1.000 Hubert Davis at Alabama, Nov. 30, 1989 (5 for 5)

- HIGHEST THREE-POINT PCT. SEASON (min. 50 made) .496 Dante Calabria, 1994-95 (66 of 133)
- .489 Hubert Davis, 1990-91 (64 of 131)
- Ty Lawson, 2008-09 (51 of 108) Jeff Lebo, 1987-88 (78 of 168) .472
- .464
- Cameron Johnson, 2018-19 (96 of 210) .457
- Jeff Lebo, 1986-87 (67 of 149) .450
- .441 Wes Miller, 2005-06 (64 of 145)
- .440 Raymond Felton, 2004-05 (70 of 159)
- .438 Rick Fox, 1989-90 (70 of 160)
- .436 Reggie Bullock, 2012-13 (88 of 202)

HIGHEST THREE-POINT PCT. — CAREER (min. 100 made)

- Hubert Davis, 1988-92 (197 of 453) .435
- .428 Jeff Lebo, 1985-89 (211 of 493)
- Reyshawn Terry, 2003-07 (103 of 246) .419
- Rashad McCants, 2002-05 (221 of 533) .415
- Dante Calabria, 1992-96 (193 of 469) .412
- .411 Cameron Johnson, 2017-19 (143 of 348)
- .403 Shammond Williams, 1994-98 (233 of 578) .403
- Ty Lawson, 2006-09 (112 of 278) Wayne Ellington, 2006-09 (229 of 577) .397
- Jeff McInnis, 1993-96 (138 of 348) .397

MOST THREE-POINTERS — SEASON BY A FRESHMAN Coby White, 2018-19

- Rashad McCants, 2002-03 72
- 69 67 Raymond Felton, 2002-03
- Harrison Barnes, 2010-11 66
- Wayne Ellington, 2006-07

HIGHEST THREE-POINT PERCENTAGE — SEASON BY A FRESHMAN (min. 25 made)

.420 Kerwin Walton, 2020-21 (58 of 138)

- Jeff McInnis, 1993-94 (27 of 65) .415
- .414 Rashad McCants, 2002-03 (72 of 174)
- Wayne Ellington, 2006-07 (66 of 178) .371
- Joseph Forte, 1999-00 (56 of 156)

HIGHEST THREE-POINT PERCENTAGE — SEASON BY A FRESHMAN (min. 50 made)

..420 Kerwin Walton, 2020-21 (58 of 138)

- .414 Rashad McCants, 2002-03 (72 of 174)
- .371 Wayne Ellington, 2006-07 (66 of 178)
- Joseph Forte, 1999-00 (56 of 156) .359
- .358 Raymond Felton, 2002-03 (69 of 193)
- * ACC Tournament
- ^ NCAA Tournament
- ~ NIT

FREE THROWS



TYLER HANSBROUGH is the NCAA's all-time leader in free throws made with 982

MOST FREE THROWS MADE - GAME

- 21 York Larese vs. Duke, Dec. 29, 1959 in Raleigh (ties ACC record)
- 20 Tyler Zeller vs. Maryland, Feb. 29, 2012
- 19 Dennis Wuycik vs. Creighton, Dec. 12, 1970 in Charlotte
- Larry Miller vs. Oregon State, Dec. 30, 1967 in Portland, Ore. 19
- 18 Pete Brennan at NC State, Feb. 18, 1958
- 17 Garrison Brooks vs. Georgia Tech, Jan. 4, 2020
- 17 Tyler Hansbrough vs. Clemson, Feb. 10, 2008
- Charlie Scott vs. Virginia, March 5, 1970 in Charlotte *17
- Lennie Rosenbluth at NC State, Jan. 15, 1957 17
- 17 Lennie Rosenbluth vs. Duke, Feb. 4, 1955
- 17 Lennie Rosenbluth vs. Duke, Dec. 29, 1954 in Raleigh

MOST FREE THROWS MADE — ACC TOURNAMENT GAME

*17 Charlie Scott vs. Virginia, March 5, 1970 in Charlotte (ACC record)

MOST FREE THROWS MADE — NCAA TOURNAMENT GAME

^15 Ty Lawson vs. Michigan State, April 6, 2009 in Detroit (national championship game)

MOST FREE THROWS MADE — SMITH CENTER

- Tyler Zeller vs. Maryland, Feb. 29, 2012
- Garrison Brooks vs. Georgia Tech, Jan. 4, 2020 17
- Tyler Hansbrough vs. Clemson, Feb. 10, 2008 17
- 14 Garrison Brooks vs. NC State, Feb. 25, 2020
- 14 Cole Anthony vs. Boston College, Feb. 1, 2020
- 14 Tyler Hansbrough vs. Virginia Tech, Feb. 13, 2007 14
- Tyler Hansbrough vs. Georgia Tech, Jan. 20, 2007 14 Tyler Hansbrough vs. Georgia Tech, Feb. 15, 2006
- 14 Tyler Hansbrough vs. NC State, Jan. 7, 2006

MOST CONSECUTIVE FREE THROWS MADE

- Jeff Lebo (from Jan. 3 to March 12, 1989)
- Bobby Lewis (from Feb. 12 to Feb. 22, 1966)

MOST FREE THROWS MADE — SEASON

- 304 Tyler Hansbrough, 2007-08 (ACC record)
- 285 Lennie Rosenbluth, 1956-57
- 249 Tyler Hansbrough, 2008-09
- 242 Tyler Hansbrough, 2006-07
- Bobby Lewis, 1965-66 222
- 214 Pete Brennan, 1957-58
- Sean May, 2004-05 191
- Lennie Rosenbluth, 1954-55 189
- Tyler Hansbrough, 2005-06 187
- 185 Pete Brennan, 1956-57
- 185 Jerry Stackhouse, 1994-95

MOST FREE THROWS MADE — CAREER

- Tyler Hansbrough, 2005-09 (NCAA record)
- 603 Lennie Rosenbluth, 1954-57
- Sam Perkins, 1980-84 561
- Phil Ford, 1974-78 560
- 512 Bobby Lewis, 1964-67
- Pete Brennan, 1955-58 506
- 479 Mike O'Koren, 1976-80
- 452 Larry Miller, 1965-68
- 431 Dennis Wuycik, 1969-72
- 407 Tyler Zeller, 2008-12

MOST FREE THROWS ATTEMPTED - GAME

- 24 Billy Cunningham vs. Maryland, Jan. 13, 1964
- 24 Lennie Rosenbluth at Clemson, Jan. 14, 1956
- 23 Tyler Zeller vs. Maryland, Feb. 29, 2012
- 22 Dennis Wuycik cs. Creighton, Dec. 12, 1970 in Charlotte
- 22 Larry Miller vs. Oregon State, Dec. 30, 1967 in Raleigh

MOST FREE THROWS ATTEMPTED — ACC TOURNAMENT GAME

Charlie Scott vs. Virginia (made 17), quarterfinal, March 5, 1970 in Charlotte

MOST FREE THROWS ATTEMPTED — NCAA TOURNAMENT GAME

- Tyler Zeller vs. Long Island, East Regional 2nd round, March 25, 2011 in Charlotte
- ^19 Tommy Kearns vs. Syracuse, East Regional final, March 16, 1957 in Philadelphia

MOST FREE THROWS ATTEMPTED — SEASON

- 377 Tyler Hansbrough, 2007-08
- 376 Lennie Rosenbluth, 1956-57
- 315 Tyler Hansbrough, 2006-07
- 296 Tyler Hansbrough, 2008-09
- 291 Pete Brennan, 1957-58
- 276 Antawn Jamison, 1997-98
- 274 Bobby Lewis, 1965-66
- 262 Pete Brennan, 1956-57
- 260 Jerry Stackhouse, 1994-95
- 257 James Michael McAdoo, 2013-14

MOST FREE THROWS ATTEMPTED — CAREER

- 1,241 Tyler Hansbrough, 2005-09 (ACC record)
- Lennie Rosenbluth, 1954-57 815
- 715 Pete Brennan, 1955-58
- 705 Sam Perkins, 1980-84
- 693 Phil Ford, 1974-78
- Larry Miller, 1965-68 661
- 660 Mike O'Koren, 1976-80
- 660 Bobby Lewis, 1964-67
- 635 Antawn Jamison, 1995-98
- 631 Billy Cunningham, 1962-65

HIGHEST FT PERCENTAGE — GAME (min. 15 attempts)

- 1.000 York Larese vs. Duke, Dec. 29, 1959 (21 of 21) in Raleigh (ACC record)
- 1.000 Phil Ford at NC State, Feb. 24, 1976 (16 of 16)
- .944 Garrison Brooks vs. Georgia Tech, Jan. 4, 2020 (17 of 18)
- .938 Tyler Hansbrough at Miami, Jan. 23, 2008 (15 of 16)
- .933 Tyler Hansbrough vs. Georgia Tech, Jan. 20, 2007 (14 of 15)

HIGHEST FT PERCENTAGE — GAME (min. 10 attempts)

- 1.000 York Larese vs. Duke, Dec. 29, 1959 (21 of 21) in Raleigh (ACC record)
- 1.000 Phil Ford at NC State, Feb. 24, 1976 (16 of 16)
- 1.000 Cole Anthony vs. Boston College, Feb. 1, 2020 (14 of 14)
- 1.000 Tyler Hansbrough vs. NC State, Jan. 7, 2006 (14 of 14)
- 1.000 Tyler Hansbrough vs. Michigan State, Dec. 3, 2008 in Detroit (13 of 13)
- 1.000 Dennis Wuycik vs. NC State, March 3, 1971 (13 of 13)
- 1.000 Bobby Lewis vs. South Carolina, Feb. 19, 1966 in Charlotte (13 of 13)

HIGHEST FT PERCENTAGE — NCAA TOURNAMENT GAME (min. 10 made)


- ^1.000 Tyler Hansbrough vs. Radford, March 19, 2009 (12 of 12) in Greensboro
- ^1.000 Hubert Davis vs. Miami (Ohio), March 19, 1992 (11 of11) in Cincinnati, Ohio
- ^1.000 Phil Ford vs. Syracuse, March 20, 1975 (10 of 10) in Providence, R.I.

HIGHEST FT PERCENTAGE — SEASON (min. 75 made)

- .911 Shammond Williams, 1997-98 (133 of 146)
- .893 Joel Berry II, 2017-18 (108 of 121)
- .878 Jeff Lebo, 1987-88 (86 of 98)
- .877 Marcus Paige, 2013-14 (128 of 146)
- .876 Steve Hale, 1984-85 (85 of 97)
- .871 Darrell Elston, 1973-74 (81 of 93)
- .868 York Larese, 1959-60 (131 of 151)
- .867 Joel Berry II, 2015-16 (91 of 105)
- .865 Marcus Paige, 2014-15 (96 of 111)
- .864 Jeff Lebo, 1988-89 (89 of 103)

HIGHEST FT PERCENTAGE — CAREER (min. 100 made)

Name (Years Played)	Made	Att.	Pct.	
Shammond Williams (1994-98)	291	343	.848	
Marvin Williams (2004-05)	138	163	.847	
Danny Green (2005-09)	202	239	.845	
Marcus Paige (2012-16)	347	411	.844	
Jeff Lebo (1985-89)	308	367	.839	
Jim Braddock (1979-83)	106	127	.835	
Dennis Wuycik (1969-72)	431	517	.834	
Joel Berry II (2014-18)	333	400	.833	
Darrell Elston (1971-74)	125	150	.833	
Ed Stahl (1972-75)	124	149	.832	
Cameron Johnson (2017-19)	140	169	.828	
Ranzino Smith (1984-88)	136	165	.824	
Jason Capel (1998-02)	377	458	.823	
Kenny Smith (1983-87)	293	356	.823	
Hubert Davis (1989-92)	304	371	.819	
Max Owens (1997-2001)	125	153	.817	
Steve Hale (1982-86)	230	283	.813	
Nate Britt (2013-17)	181	223	.812	
Joseph Forte (1999-01)	221	273	.810	
Wayne Ellington (2006-09)	233	288	.809	
Phil Ford (1974-78)	560	693	.808	
P.J. Hairston (2011-13)	140	175	.800	
Coby White (2018-19)	104	130	.800	
Sam Perkins (1980-84)	561	705	.796	
York Larese (1958-61)	351	441	.796	



ACC Player of the Year TYLER ZELLER made a Smith Center-record 20 free throws in 2012 on Senior Night against Maryland.

MOST FREE THROWS MADE BY A FRESHMAN — GAME

- *15 Phil Ford vs. Clemson, March 7, 1975 in Greensboro
- 14 Cole Anthony vs. Boston College, Feb, 1, 2020
- Tyler Hansbrough vs. NC State, Jan. 7, 2006
- 14 Tyler Hansbrough vs. Georgia Tech, Feb. 15, 2006
- 13 Tyler Hansbrough vs. Miami, Jan. 14, 2006

HIGHEST FREE THROW PERCENTAGE BY A FRESHMAN — GAME (min. 10 attempts)

- 1.000 Cole Anthony vs. Boston College, Feb. 1, 2020 (14 of 14)
- 1.000 Tyler Hansbrough vs. NC State, Jan. 7, 2006 (14 of 14)
- 1.000 Phil Ford vs. Virginia, Jan. 22, 1975 (12 of 12)
- 1.000 J.R. Reid vs. Marquette, Feb. 15, 1987 (11 of 11)
- 1.000 Walter Davis at Clemson, Jan. 9, 1974 (11 of 11)

HIGHEST FREE THROW PERCENTAGE BY A FRESHMAN — SEASON (min. 50 made)

- .854 Jason Capel. 1998-99 (76 of 89)
- .847 Marvin Williams, 2004-05 (138 of 163)
- .839 P.J. Hairston, 2011-12 (52 of 62)
- .836 Marcus Paige, 2012-13 (51 of 61)
- .836 Wayne Ellington, 2006-07 (51 of 61)

HIGHEST FREE THROW PERCENTAGE BY A FRESHMAN — SEASON (min. 100 made)

- .847 Marvin Williams, 2004-05 (138 of 163)
- .800 Coby White, 2018-19 (104 of 130)
- .783 Phil Ford, 1974-75 (126 of 161)
- .741 Sam Perkins, 1980-81 (152 of 205)
- .739 Tyler Hansbrough, 2005-06 (187 of 253)

- ^ NCAA Tournament
- $\sim NIT$

^{*} ACC Tournament



REBOUNDS

MOST REBOUNDS — GAME

- 30 Rusty Clark vs. Maryland, Feb. 21, 1968
- 28 Billy Cunningham vs. Maryland, Jan. 13, 1964
- 27 Billy Cunningham vs. Clemson, Feb. 16, 1963
- 25 Billy Cunningham vs. Tulane, Dec. 10, 1964
- 25 Billy Cunningham vs. South Carolina, Feb. 15, 1964
- 25 Billy Cunningham vs. Virginia Tech, Jan. 18, 1964
- 25 Lennie Rosenbluth vs. Virginia, Jan. 11, 1955
- 25 Lennie Rosenbluth vs. South Carolina, Dec. 9, 1954
- Sean May vs. Duke, March 6, 2005 24
- Billy Cunningham at Georgia, Dec. 3, 1964

MOST REBOUNDS — CONSECUTIVE GAMES

- Billy Cunningham, 1962-63 (27 vs. Clemson in Charlotte, 23 vs. Virginia)
- 48 Billy Cunningham, 1962-63 (21 vs. South Carolina in Charlotte, 27 vs. Clemson in Charlotte)
- Lennie Rosenbluth, 1954-55 (23 vs. Clemson, 25 vs. 48 South Carolina)
- 47 Billy Cunningham, 1963-64 (25 vs. South Carolina in Charlotte, 22 at Maryland)
- Billy Cunningham, 1963-64 (18 vs. Clemson in Charlotte, 25 vs. 43 South Carolina in Charlotte)

MOST REBOUNDS - FIRST GAME AS A TAR HEEL

Lennie Rosenbluth vs. Clemson, Dec. 4, 1954 (sophomore)

MOST REBOUNDS — ACC REGULAR SEASON GAME

Rusty Clark vs. Maryland, Feb. 21, 1968

MOST REBOUNDS — ACC TOURNAMENT GAME

*21 Lee Shaffer vs. Clemson, quarterfinal, March 5, 1959 in Raleigh

MOST REBOUNDS — ACC CHAMPIONSHIP GAME

*19 Pete Brennan vs. South Carolina, March 9, 1957 in Raleigh

MOST REBOUNDS — NCAA TOURNAMENT GAME

^22 Tyler Zeller vs. Ohio, March 23, 2012 in St. Louis

MOST REBOUNDS — GAME BY A FRESHMAN

- 20 Antawn Jamison at Virginia, Jan. 17, 1996
- Day'Ron Sharpe at Miami, Jan. 5, 2021 16
- 16 Armando Bacot vs. Virginia, Feb. 15, 2020
- ^16 Harrison Barnes vs, LIU, March 18, 2011 in Charlotte
- *16 Rasheed Wallace vs. Florida State, March 11, 1994 in Charlotte
- 16 Rasheed Wallace vs. Marshall, Jan. 2, 1994
- 16 James Worthy vs. Detroit, Dec. 15, 1979

MOST REBOUNDS — GAME BY A GUARD

- Joseph Forte at Duke, Feb. 1, 2001 16
- 15 Theo Pinson vs. NC State, Jan. 27, 2018
- 15 Charlie Scott vs. Vanderbilt, Dec. 9, 1968 in Charlotte

MOST REBOUNDS - GAME BY A POINT GUARD

- Cole Anthony vs. Duke, Feb. 8, 2020 11
- Cole Anthony vs. Notre Dame, Nov. 6, 2019 11
- Raymond Felton vs. Villanova, March 25, 2005 in Syracuse, N.Y. Ed Cota vs. Stanford, Nov. 27, 1998 in New York City ^11
- 11
- Harvey Salz vs. Notre Dame, Jan. 3, 1959 in Louisville, Ky.

TWO PLAYERS WITH 20 OR MORE REBOUNDS

Dec. 4, 1954 vs. Clemson (Lennie Rosenbluth 23, Paul Likins 23)

FOUR PLAYERS WITH 10 OR MORE REBOUNDS

- Feb. 16, 1968 vs. Clemson (Charlie Scott 14, Rusty Clark 13, Bill Bunting 11, Larry Miller 10) in Charlotte
- Dec. 4, 1956 vs. Furman (Joe Quigg 19, Lennie Rosenbluth 17, Bill Hathaway 12, Pete Brennan 10)
- Dec. 9, 1955 vs. Georgia Tech (Joe Quigg 12, Lennie Rosenbluth 11, Jerry Vayda 11, Bob Cunningham 10) in Charlotte



TYLER HANSBROUGH grabbed 1,219 rebounds, the most by any Tar Heel. He is eighth in ACC history. Those are the third most by an ACC player in the last 38 seasons.

MOST REBOUNDS — SMITH CENTER

- Sean May vs. Duke, March 6, 2005 24
- 21 Sean May vs. Duke, Feb. 5, 2004
- 21 Sean May vs. Akron, Dec. 14, 2003
- 19 Brice Johnson vs. Duke, Feb. 17, 2016 19 Sean May vs. Kentucky, Dec. 4, 2004

MOST REBOUNDS — SEASON (300 or more)

- Brice Johnson, 2015-16 416
- Tyler Hansbrough, 2007-08 399
- 397 Sean May, 2004-05
- Antawn Jamison, 1997-98 389
- 379 Billy Cunningham, 1963-64
- 378 Kennedy Meeks, 2016-17
- 377 Luke Maye, 2018-19
- John Henson, 2010-11 374
- Luke Maye, 2017-18 373
- Tyler Zeller, 2011-12 365 George Lynch, 1992-93 365
- 349 Brad Daugherty, 1984-85
- 348 John Henson, 2011-12
- Bobby Jones, 1972-73 348
- 345 Rusty Clark, 1967-68
- 344 Billy Cunningham, 1964-65
- 339 Billy Cunningham, 1962-63
- 334 Mitch Kupchak, 1974-75
- Pete Brennan, 1956-57 332
- 331 Sam Perkins, 1982-83
- Rusty Clark, 1966-67 330
- 329 Antawn Jamison, 1996-97
- Doug Moe, 1960-61 321
- Mitch Kupchak, 1975-76 316
- 312 Robert McAdoo, 1971-72
- 309 Antawn Jamison, 1995-96
- Brad Daugherty, 1985-86 306 303 Pete Brennan, 1957-58
- Tyler Hansbrough, 2006-07 301
- 301 James Worthy, 1980-81

HIGHEST REBOUNDING AVERAGE — SEASON

- 16.1 Billy Cunningham, 1962-63 (339 reb. in 21 games)
- 15.8 Billy Cunningham, 1963-64
- 14.3 Billy Cunningham, 1964-65
- 14.0 Doug Moe, 1960-61
- 11.7 Pete Brennan, 1957-58
- 11.7 Lennie Rosenbluth, 1954-55
- 11.6 Bud Maddie, 1952-53
- 11.5 Lennie Rosenbluth, 1955-56
- 11.3 Mitch Kupchak, 1975-76
- 11.3 Doug Moe, 1959-60

MOST REBOUNDS — CAREER (700 or more)

1,219	Tyler Hansbrough,	2005-2009
-------	-------------------	-----------

- 1,168 Sam Perkins, 1980-84
- 1,097 George Lynch, 1989-93
- 1,062 Billy Cunningham, 1962-65
- Kennedy Meeks, 2013-17 1,052
- 1,035 Brice Johnson, 2012-16
- Antawn Jamison, 1995-98 1,027 Mitch Kupchak, 1972-76
- 1,006
- Brad Daugherty, 1982-86 1,003
- 942 Luke Maye, 2015-19
- Eric Montross, 1990-94 941
- Rusty Clark, 1966-69 933
- Ademola Okulaja, 1995-99 890
- 885 John Henson, 2011-12
- 861 Scott Williams, 1986-90
- 854 Pete Brennan, 1955-58
- 839 Brendan Haywood, 1997-01
- Larry Miller, 1965-68 837
- 817 Bobby Jones, 1971-74 815 Mike O'Koren, 1976-80
- 807 Jason Capel, 1998-02
- 798 Garrison Brooks, 2017-21
- 790 Lennie Rosenbluth, 1954-57
- 788 Tyler Zeller, 2011-12
- 771 Sean May, 2002-05
- Pete Chilcutt, 1987-91 766
- 743 Deon Thompson, 2006-10
- 731 J.R. Reid, 1986-89
- 729 Lee Dedmon, 1968-71
- 707 Joe Wolf, 1983-87

MOST REBOUNDS BY YEARS PLAYED

Four years: 1,219 by Tyler Hansbrough, 2005-09 Three years: 1,062 by Billy Cunningham, 1962-65 Two years: 511 by Rasheed Wallace, 1993-95

MOST REBOUNDS IN CONSECUTIVE SEASONS

- Luke Maye (373 in 2017-18 and 377 in 2018-19)
- 723 Billy Cunningham (379 in 1963-64 and 344 in 1964-65)
- 722 John Henson (374 in 2010-11 and 348 in 2011-12)
- 718 Antawn Jamison (329 in 1996-97 and 389 in 1997-98)
- 718 Billy Cunningham (339 in 1962-63 and 379 in 1963-64)

HIGHEST REBOUNDING AVERAGE — CAREER

- 15.4 Billy Cunningham, 1962-65 (1,062 in 69 games)
- 10.6 Doug Moe, 1958-61
- 10.5 Pete Brennan, 1955-58
- 10.4 Lennie Rosenbluth, 1954-57
- 10.3 Rusty Clark, 1966-69 10.0 Sean May, 2002-05
- 10.0 Bud Maddie, 1953-54
- 9.9 Antawn Jamison, 1995-98
- 9.2 Larry Miller, 1965-68
- 8.9 Bobby Jones, 1971-74

MOST GAMES IN DOUBLE-FIGURE REBOUNDS — SEASON

- Brice Johnson, 2015-16
- 22 Billy Cunningham, 1963-64
- John Henson, 2011-12 21 21 John Henson, 2010-11
- 21 Antawn Jamison, 1997-98
- 21 Billy Cunningham, 1962-63

MOST GAMES IN DOUBLE-FIGURE REBOUNDS — CAREER

- Billy Cunningham, 1962–65 Antawn Jamison, 1995-98
- 53
- 52 Sam Perkins, 1981-84
- 49 Tyler Hansbrough, 2005-09
- 48 Mitch Kupchak, 1972-76

note: Pete Brennan had 35 and rebound totals are unknown for 21 of his games

CONSECUTIVE GAMES WITH 10 OR MORE REBOUNDS

- Billy Cunningham
 - (all 21 games in 1962-63, first 20 games in 1963-64)
- 15 John Henson, 2010-11
- 11 Doug Moe, last 2 games of 1959-60 and first 9 games of 1960-61
- Doug Moe, 1960-61 11
- Billy Cunningham, 1964-65

CONSECUTIVE GAMES WITH 20 OR MORE REBOUNDS

- Billy Cunningham, 1962-63
- 2 Billy Cunningham, 1963-64
- 2 Lennie Rosenbluth, 1954-55

MOST GAMES WITH 30 POINTS AND 10 REBOUNDS — CAREER

- Lennie Rosenbluth, 1954-57
- 19 Billy Cunningham, 1962-65
- 5 Luke Maye, 2015-19
- 5 Antawn Jamison, 1995-98
- 5 Mitch Kupchak, 1973-76
- 5 Charlie Scott, 1967-70

MOST REBOUNDS — FIRST GAME AS A TAR HEEL

- Lennie Rosenbluth vs. Clemson, Dec. 4, 1954 (sophomore)
- 15 Billy Cunningham vs. Georgia, Dec. 1, 1962 (sophomore)
- Ed Davis vs. Penn, Nov. 15, 2008 (freshman) 14
- 13 Pete Chilcutt vs. Syracuse, Nov. 21, 1987 in Springfield, Mass. (freshman)
- 12 Bill Hathaway vs. Furman, Dec. 4, 1956 (sophomore)
- 12 Bob Cunningham vs. Clemson, Dec. 3, 1955 (sophomore)
- Cole Anthony vs. Notre Dame, Nov. 6, 2019 (freshman) 11
- Bobby Jones vs. Rice, Dec. 2, 1971 (sophomore) 11 Day'Ron Sharpe vs. Coll. of Charleston, Nov. 25, 2021 (freshman) 10
- Sean May vs. Penn State, Nov. 18, 2002 (freshman) 10
- 10 Jason Capel vs. Appalachian State, Nov. 13, 1998 (freshman) Antawn Jamison vs. Vanderbilt, Nov. 20, 1995 in Lahaina, Maui 10
- 10 Sam Perkins at Alaska-Anchorage, Nov. 28, 1980 (freshman)
- 10 James Worthy vs. NC State, Nov. 30, 1979 in Greensboro (freshman)
- 10 Larry Miller at Clemson, Dec. 1, 1965 (sophomore)
- 10 Rusty Clark vs. Clemson, Dec. 1, 1966 (sophomore)

MOST REBOUNDS — SEASON BY A FRESHMAN

- Antawn Jamison, 1996-97 309
- Sam Perkins, 1980-81 289
- 268 J.R. Reid. 1986-87
- 264 Armando Bacot, 2019-20 250 Ed Davis, 2008-09

HIGHEST REBOUNDING AVERAGE — FRESHMAN

- Antawn Jamison, 1996-97 (309 in 32 games) 9.6
- 8.3 Armando Bacot, 2019-20 (264 in 32 games)
- 7.8 Tyler Hansbrough, 2005-06 (243 in 31 games)
- Sam Perkins, 1980-81 (289 in 37 games) 7.8 7.6 Day'Ron Sharpe, 2020-21 (220 in 29 games)
- * ACC Tournament
- ^ NCAA Tournament
- ~ NIT



ASSISTS

MOST ASSISTS — SINGLE GAME

- 18 Raymond Felton vs. George Mason, Dec. 7, 2003
- 17 Ed Cota vs. UNLV, Dec. 4, 1999 in Charlotte
- 17 Jeff Lebo vs. UT Chattanooga, Nov. 18, 1988
- 16 Kendall Marshall at Maryland, Feb. 4, 2012
- 16 Kendall Marshall vs. Long Beach State, Dec. 10, 2011
- 16 Kendall Marshall vs. Florida State, Feb. 6, 2011
- 15 Kendall Marshall vs. Tennessee State, Nov. 22, 2011
- 15 Kendall Marshall at UNC Asheville, Nov. 13, 2011
- 14 Kendall Marshall vs. South Carolina, Nov. 25, 2011 in Las Vegas
- ^14 Kendall Marshall vs. Washington, March 20, 2011 in Charlotte
- ~14 Raymond Felton vs. Wyoming, March 24, 2003
- 14 Ed Cota vs. Florida State, Jan. 24, 1998
- 14 Ed Cota vs. Appalachian State, Jan. 17, 1998
- Phil Ford at NC State, Feb. 23, 1977
- 14 Phil Ford vs. Brigham Young, Dec. 20, 1976
- 14 Phil Ford vs. Howard, Jan. 11, 1975

MOST ASSISTS - ACC REGULAR-SEASON GAME

- 16 Kendall Marshall at Maryland, Feb. 4, 2012
- 16 Kendall Marshall vs. Florida State, Feb. 6, 2011

MOST ASSISTS — ACC TOURNAMENT GAME

*13 Larry Brown vs. South Carolina, quarterfinal, Feb. 28, 1963 in Raleigh

MOST ASSISTS — NCAA TOURNAMENT GAME

- ^14 Kendall Marshall vs. Washington, East 1st round, March 20, 2011 in Charlotte
- ^12 Kenny Smith vs. Notre Dame, 1987 East Regional semifinal, March 19, 1987 in East Rutherford, N.J.

MOST ASSISTS — SMITH CENTER

- 18 Raymond Felton vs. George Mason, Dec. 7, 2003
- 17 Jeff Lebo vs. UT Chattanooga, Preseason NIT 1st round, Nov. 18, 1988

MOST ASSISTS — GAME BY A FRESHMAN

- 16 Kendall Marshall vs. Florida State, Feb. 6, 2011
- ^14 Kendall Marshall vs. Washington, March 20, 2011 in Charlotte
- ~14 Raymond Felton vs. Wyoming, March 24, 2003
- 13 Jeff Lebo vs. Manhattan, Dec. 27, 1985 in Miami
- Bobby Frasor vs. Saint Louis, Dec. 7, 2005
- 12 Ed Cota vs. USC, Dec. 6, 1996 in Charlotte

MOST ASSISTS — FIRST GAME AS A FRESHMAN

- 10 Raymond Felton vs. Penn State, Nov. 18, 2002 (ties ACC record)
- 7 Bobby Frasor vs. Gardner-Webb, Nov. 19, 2005
- 7 Ed Cota vs. Arizona, Nov. 22, 1996 in Springfield, Mass.
- 5 Cole Anthony vs. Notre Dame, Nov. 6, 2020
- 5 Jason Capel vs. Appalachian State, Nov. 13, 1998
- 5 Kenny Smith vs. Missouri, Nov. 26, 1983 in Greensboro

MOST ASSISTS IN CONSECUTIVE GAMES

- 29 Kendall Marshall, 2011-12 (15 vs. Tennessee State, 14 vs. South Carolina in Las Vegas)
- 29 Kendall Marshall, 2011-12 (16 vs. Long Beach State 13 vs. Appalachian State)
- 27 Ed Cota, 1997-98 (14 vs. Appalachian State, 13 at NC State)
- 27 Ed Cota, 1997-98 (13 at NC State, 14 vs. Florida State)
- 26 Kendall Marshall, 2010-11 (13 vs. Clemson, 13 at NC State)

UNC has never played a game when two players had 10 or more assists.

Three times a player had 10 and another had nine: Feb. 18, 1987 vs. East Tennessee State (Jeff Lebo 10, Kenny Smith 9); Jan. 28, 1976 at Wake Forest (Phil Ford 10, John Kuester 9); Dec. 20, 1975 vs. East Tennessee State (Ford 11, Kuester 9).

MOST ASSISTS IN THREE CONSECUTIVE GAMES

- 41 Ed Cota, 1997-98 (14 vs. Appalachian State, 13 at NC State, 14 vs. Florida State)
- 38 Kendall Marshall, 2011-12 (15 at UNC Asheville, 8 vs. Mississippi Valley State, 15 vs. Tennessee State)
- 37 Kendall Marshall, 2011-12 (8 vs. Mississippi Valley State, 15 vs. Tennessee State, 14 vs. South Carolina in Las Vegas)
- 37 Kendall Marshall, 2011-12 (15 vs. Tennessee State, 14 vs. South Carolina in Las Vegas, 8 at UNLV)
- 36 Kendall Marshall, 2011-12 (16 vs. Long Beach State, 13 vs. Appalachian State, 7 vs. Nicholls)

MOST ASSISTS IN FOUR CONSECUTIVE GAMES

- 52 Kendall Marshall, 2011-12 (15 at UNC Asheville, 8 vs. Mississippi Valley State, 15 vs. Tennessee State, 14 vs. South Carolina in Las Vegas)
- 48 Ed Cota, 1997-98 (7 at Maryland, 14 vs. Appalachian State, 13 at NC State, 14 vs. Florida State)
- 48 Ed Cota, 1997-98 (14 vs. Appalachian State, 13 at NC State, 14 vs. Florida State, 7 vs. Clemson)
- 45 Kendall Marshall, 2011-12 (8 vs. Mississippi Valley State, 15 vs. Tennessee State, 14 vs. South Carolina in Las Vegas, 8 at UNLV)
- 45 Kendall Marshall, 2011-12 (16 vs. Long Beach State, 13 vs. Appalachian State, 7 vs. Nicholls, 9 vs. Texas)
- 45 Kendall Marshall, 2011-12 (11 vs. NC State, 12 vs. Georgia Tech, 6 at Wake Forest, 16 at Maryland)

MOST ASSISTS IN FIVE CONSECUTIVE GAMES

- 60 Kendall Marshall, 2011-12 (15 at UNC Asheville, 8 vs. Mississippi Valley State, 15 vs. Tennessee State, 14 vs. South Carolina in Las Vegas, 8 at UNLV)
- 57 Kendall Marshall, 2011-12 (5 vs. Michigan State in San Diego, 15 at UNC Asheville, 8 vs. Mississippi Valley State, 15 vs. Tennessee State, 14 vs. South Carolina in Las Vegas)
- 55 Ed Cota, 1997-98 (7 at Maryland, 14 vs. Appalachian State, 13 at NC State, 14 vs. Florida State, 7 vs. Clemson)
- 54 Ed Cota, 1997-98 (6 vs. Virginia, 7 at Maryland, 14 vs. Appalachian State, 13 at NC State, 14 vs. Florida State)
- 53 Kendall Marshall, 2011-12 (16 vs. Long Beach State, 13 vs. Appalachian State, 7 vs. Nicholls, 9 vs. Texas, 8 vs. Elon)
- 53 Kendall Marshall, 2011-12 (8 at Virginia Tech, 11 vs. NC State, 12 vs. Georgia Tech, 6 at Wake Forest, 16 at Maryland (16)
- 53 Kendall Marshall, 2011-12 (11 vs. NC State, 12 vs. Georgia Tech, 6 at Wake Forest, 16 at Maryland, 8 vs. Duke)
- 53 Raymond Felton, 2002-03 and 2003-04 (~9 vs. DePaul, ~14 vs. Wyoming, ~11 vs. Georgetown, 7 vs. Old Dominion, 12 vs. Davidson in Charlotte)

MOST ASSISTS — SINGLE SEASON

- 351 Kendall Marshall, 2011-12 (ACC record)
- 284 Ed Cota, 1999-2000
- 274 Ed Cota, 1997-98
- 249 Raymond Felton, 2004-05
- 238 Ed Cota, 1998-99
- 235 Raymond Felton, 2002-03
- 235 Kenny Smith, 1984-85
- 234 Ed Cota, 1996-97
- 230 Kendall Marshall, 2010-11
- 230 Ty Lawson, 2008-09

MOST ASSISTS BY YEARS PLAYED

Four years: 1,030 by Ed Cota, 1996-2000 Three years: 698 by Raymond Felton, 2002-05 Two years: 581 by Kendall Marshall, 2010-12

MOST ASSISTS — CAREER (500 or more)

- 1,030 Ed Cota, 1996-2000
- 768 Kenny Smith, 1983-87
- 753 Phil Ford, 1974-78
- 697 Raymond Felton, 2002-05
- 637 Derrick Phelps, 1990-94
- 629 King Rice, 1987-91
- 608 Ty Lawson, 2006-09
- 602 Marcus Paige, 2012-16
- 581 Kendall Marshall, 2010-12
- 580 Jeff Lebo, 1985-89
- 525 Jimmy Black, 1978-82
- 503 Steve Hale, 1982-86

HIGHEST ASSIST AVERAGE — SINGLE SEASON (6.0 OR MORE)

- 9.8 Kendall Marshall, 2011-12 (351 assists in 36 games) (ACC record)
- 8.1 Ed Cota, 1999-2000
- 7.4 Ed Cota, 1998-99
- 7.4 Ed Cota, 1997-98
- 7.1 Raymond Felton, 2003-04
- 7.0 Phil Ford, 1975-76
- 6.9 Raymond Felton, 2004-05
- 6.9 Ed Cota, 1996-97
- 6.7 Raymond Felton, 2002-03
- 6.6 Ty Lawson, 2008-09
- 6.6 Phil Ford, 1976-77
- 6.5 Kenny Smith, 1984-85
- 6.4 King Rice, 1989-90
- 6.3 Derrick Phelps, 1991-92
- 6.3 Jimmy Black, 1981-82
- 6.2 Kendall Marshall, 2010-11
- 6.2 Kenny Smith, 1985-86
- 6.1 Kenny Smith, 1986-87
- 6.0 Larry Drew II, 2009-10

HIGHEST ASSIST AVERAGE — CAREER

- 8.0 Kendall Marshall, 2010-12 (581 assists in 73 games)
- 7.5 Ed Cota, 1996-2000
- 6.9 Raymond Felton, 2002-05
- 6.1 Phil Ford, 1974-78
- 6.0 Kenny Smith, 1983-87
- 5.8 Ty Lawson, 2006-09
- 5.2 Larry Brown, 1960-63
- 4.8 Derrick Phelps, 1990-94
- 4.5 King Rice, 1987-914.4 Jeff McInnis, 1993-96
- 4.4 Jeff Lebo, 1985-89

MOST GAMES WITH 10 OR MORE ASSISTS — SEASON

- 17 Kendall Marshall, 2011-12 (ACC record)
- 12 Ed Cota, 1999-2000
- 9 Phil Ford, 1975-76
- 8 Ed Cota, 1997-98
- 7 Raymond Felton, 2004-05
- 7 Raymond Felton, 2002-03

MOST GAMES WITH 10 OR MORE ASSISTS — CAREER

- 32 Ed Cota, 1996-00 (#3 ACC)
- 23 Kendall Marshall, 2010-12
- 18 Raymond Felton, 2002-05
- 16 Phil Ford, 1974-78
- 13 Kenny Smith, 1983-87

HIGHEST ASSIST-TURNOVER RATIO — SEASON

- (min. 200 assists)
- 3.49 Ty Lawson, 2008-09 (230 assists, 66 turnovers)
- 3.48 Kendall Marshall, 2011-12 (351 assists, 101 turnovers)
- 2.72 King Rice, 1990-91 (207 assists, 76 turnovers)
- 2.57 Ty Lawson, 2006-07 (213 assists, 83 turnovers)
- 2.50 Kendall Marshall, 2010-11 (230 assists, 92 turnovers)

${\color{blue} \textbf{HIGHEST ASSIST-TURNOVER RATIO -- CAREER} \\$

(min. 500 assists)

- 3.01 Kendall Marshall, 2010-12 (581 assists, 193 turnovers) (ACC record for players with 500 or more assists)
- 2.78 Ty Lawson, 2006-09 (608 assists, 219 turnovers)
- 2.21 Jeff Lebo, 1985-89 (580 assists, 263 turnovers)
- 2.20 Marcus Paige, 2012-16 (602 assists, 274 turnovers)
- 2.19 Ed Cota, 1996-2000 (1030 assists, 470 turnovers)
- 2.19 King Rice, 1987-91 (629 assists, 287 turnovers)

MOST ASSISTS — SEASON BY A FRESHMAN

- 235 Raymond Felton, 2002-03
- 234 Ed Cota, 1996-97
- 230 Kendall Marshall, 2010-11
- 213 Ty Lawson, 2006-07
- 161 Marcus Paige, 2012-13
- 161 Phil Ford, 1974-75

HIGHEST ASSIST AVERAGE BY A FRESHMAN

- 6.88 Ed Cota, 1996-97 (234 in 34 games)
- 6.71 Raymond Felton, 2002-03 (235 in 35 games)
- 6.22 Kendall Marshall, 2010-11 (230 in 37 games)
- 5.61 Ty Lawson, 2006-07 (213 in 38 games)
- 5.19 Phil Ford, 1974-75 (161 in 31 games)
- * ACC Tournament, ^ NCAA Tournament, ~ NIT

MOST ASSISTS BY A PLAYER SCORING 30 POINTS IN A GAME

Charlie Scott, 35 points/9 assists at Clemson, Jan. 15, 1970

Steve Bucknall, 30 points/9 assists vs. Clemson, Feb. 25, 1989

Charlie Scott, 34 points/8 assists vs. Duke, Jan. 4, 1969

Phil Ford, 30 points/8 assists vs. Tulane, Feb. 12, 1977 in Greensboro

Charlie Scott, 32 points/7 assists at Rice, Dec. 22, 1969

MOST POINTS BY A PLAYER WITH 10 ASSISTS IN A GAME

Phil Ford, 27 points/10 assists vs. Seton Hall, Dec. 4, 1975 in New York City ^Jeff McInnis, 25 points/11 assists vs. New Orleans, March 15, 1996 in Richmond, Va.

Phil Ford, 24 points/14 assists vs. NC State, Feb. 23, 1977

Jeff McInnis, 24 points/10 assists vs. Dartmouth, Dec. 16, 1996

Ty Lawson, 23 points/10 assists at Miami, Jan. 23, 2008

LED CAROLINA IN POINTS, REBOUNDS, ASSISTS AND STEALS

Coby White vs. Virginia Tech, Jan. 21, 2019 (27-7-6-4)

Joseph Forte at Duke, Feb. 1, 2001 (24-16-6-3)

Rick Fox vs. NC State, Feb. 7, 1991 (16-10-8-3)

*Mike O'Koren vs. Wake Forest, Feb. 28, 1980 in Greensboro (26-11-4-4)

Mike O'Koren at Northwestern, Nov. 29, 1978 (25-7-4-6)

LED OR SHARED TEAM LEAD IN POINTS, REBOUNDS, ASSISTS AND STEALS

Garrison Brooks at Gonzaga, Dec. 18, 2019 (16-6-3-2)

Tyler Hansbrough vs. Tennessee, Nov. 24, 2006 in New York City (27-9-6-1)

Sean May at Virginia Tech, Dec. 19, 2004 (17-8-3-2)

Joseph Forte at NC State, Jan. 28, 2001 (21-8-5-3)

Ed Cota vs. Stanford, Nov. 27, 1998 in New York City (17-11-5-1)

^Jerry Stackhouse vs. Murray State, March 17, 1995 in Tallahassee, Fla. (25-11-5-2)

^Jerry Stackhouse vs. Kentucky, March 25, 1995 in Birmingham, Ala., (18-12-6-2)

J.R. Reid at Illinois, Dec. 19, 1987 (30-13-4-1)

Dave Popson vs. Furman, Dec. 22, 1986 in Charlotte (16-11-3-3)

James Worthy vs. Detroit, Dec. 15, 1979 (24-16-6-1) Mike O'Koren vs. Duke, Jan. 13, 1979 (17-20-7-4)

MOST GAMES WITH 20 POINTS, 10 REBOUNDS, 5 ASSISTS

- 4 by Walter Davis, 1973-77
- 3 by Dennis Wuycik, 1969-72
- 2 by Joseph Forte, 1999-2001
- 2 by Bobby Jones, 1971-74

^{*} ACC Tournament, ^ NCAA Tournament



BLOCKED SHOTS, STEALS

MOST BLOCKED SHOTS — GAME

- 10 Brendan Haywood vs. Miami (Fla.), Dec. 4, 2000
- 9 John Henson vs. Michigan State, Nov. 11, 2011 in San Diego (on USS Carl Vinson)
- 9 Warren Martin vs. Stanford, Dec. 20, 1985
- *8 Walker Kessler vs. Notre Dame, March 10, 2021 in Greensboro
- ^8 Brice Johnson vs. Florida Gulf Coast, March 17, 2016 in Raleigh
- 8 Brendan Haywood vs. Tulsa, Nov. 11, 2000

MOST BLOCKED SHOTS — ACC REGULAR-SEASON GAME

- 7 John Henson vs. Maryland, Feb. 27, 2011
- 7 John Henson vs. NC State, Jan. 29, 2011
- 7 Danny Green at Duke, March 8, 2008
- 7 Brendan Haywood at Florida State, Jan. 20, 2001

MOST BLOCKED SHOTS — ACC TOURNAMENT GAME

*8 Walker Kessler vs. Notre Dame, March 10, 2021 in Greensboro

MOST BLOCKED SHOTS — NCAA TOURNAMENT GAME

As Brice Johnson vs. Florida Gulf Coast, East 1st round, March 17, 2016 in Raleigh

MOST BLOCKED SHOTS - SMITH CENTER GAME

10 Brendan Haywood vs. Miami (Fla.), Dec. 4, 2000

MOST BLOCKS BY A FRESHMAN

- *8 Walker Kessler vs. Notre Dame, March 10, 2021 in Greensboro
- 6 Armando Bacot vs. Oregon, Nov. 29, 2019 in The Bahamas
- 6 Ed Davis at Virginia Tech, March 4, 2009
- 6 Rasheed Wallace vs. Virginia, Feb. 19, 1994
- Rasheed Wallace vs. NC State, Jan. 5, 1994

MOST BLOCKED SHOTS — SINGLE SEASON

- 120 Brendan Haywood, 2000-01
- 118 John Henson, 2010-11 101 John Henson, 2011-12
- 101 John Heison, 2011-12
- 93 Rasheed Wallace, 1994-95
- 91 Brendan Haywood, 1999-00
- 81 Warren Martin, 1985-86
- 81 Warren Martin, 1984-85
- 67 Sam Perkins, 1980-81
- 65 Ed Davis, 2008-09
- 65 Brandan Wright, 2006-07
- 5 Sam Perkins, 1982-83

MOST BLOCKED SHOTS — CAREER

- 304 Brendan Haywood, 1997-2001
- 279 John Henson, 2009-12
- 245 Sam Perkins, 1980-84
- 190 Warren Martin, 1981-86
- 174 Kevin Salvadori, 1990-94
- 169 Eric Montross, 1990-94
- 163 Brice Johnson, 2012-16
- 161 Scott Williams, 1986-90
- 156 Rasheed Wallace, 1993-95
- 155 Danny Green, 2005-2009

MOST BLOCKED SHOTS BY YEARS PLAYED

Four years: 304 by Brendan Haywood, 1997-2001 **Three years:** 279 by John Henson, 2009-12 **Two years:** 156 by Rasheed Wallace, 1993-95

MOST BLOCKED SHOTS PER GAME — SEASON

- 3.64 Brendan Haywood, 2000-01 (120 blocks in 33 games)
- 3.19 John Henson, 2010-11 (118 blocks in 37 games)
- 2.89 John Henson, 2011-12 (101 blocks in 35 games)
- 2.79 Warren Martin, 1985-86 (81 blocks in 29 games)
- 2.78 Ed Davis, 2009-10 (64 blocks in 23 games)

MOST BLOCKED SHOTS PER GAME — CAREER

- 2.56 John Henson, 2009-12 (279 blocks in 109 games)
- 2.26 Rasheed Wallace, 1993-95 (156 blocks in 69 games)
- 2.13 Brendan Haywood, 1997-2001 (304 blocks in 141 games)
- 2.11 Ed Davis, 2009-11 (129 blocks in 61 games)
- 1.81 Sam Perkins, 1980-84 (245 blocks in 135 games)

MOST STEALS — GAME

- 9 Derrick Phelps at Georgia Tech, Feb. 2, 1992
- ^8 Ty Lawson vs. Michigan State, April 6, 2009 in Detroit
- 8 Tyler Hansbrough vs. UNC Asheville, Dec. 28, 2005
- 8 Derrick Phelps vs. Central Florida, Dec. 7, 1991
- 8 Dudley Bradley vs. Oregon State, Nov. 30, 1977
- 7 Ty Lawson vs. Michigan State, Dec. 3, 2008 in Detroit
- 7 Derrick Phelps vs. Maryland, Feb. 10, 1994
- 7 George Lynch vs. Florida State, Jan. 27, 1993
- 7 Derrick Phelps vs. Cornell, Jan. 4, 1993
- 7 Derrick Phelps vs. Houston, Dec. 13, 1992
- 7 Jimmy Black vs. Tulsa, Dec. 3, 1981
- *7 Dudley Bradley vs. Duke, March 3, 1979 in Greensboro
- 7 Dudley Bradley vs. Wake Forest, Dec. 1, 1978 in Greensboro
- 7 Walter Davis vs. Wake Forest, Jan. 14, 1976

MOST STEALS - ACC REGULAR-SEASON GAME

9 Derrick Phelps at Georgia Tech, Feb. 2, 1992

MOST STEALS — ACC TOURNAMENT GAME

*7 Dudley Bradley vs. Duke, championship, March 3, 1979, in Greenshoro

MOST STEALS — NCAA TOURNAMENT GAME

^8 Ty Lawson vs. Michigan State, April 6, 2009 in Detroit (national championship game)

MOST STEALS — SMITH CENTER GAME

- 8 Tyler Hansbrough vs. UNC Asheville, Dec. 28, 2005
- Derrick Phelps vs. Central Florida, Dec. 7, 1991

MOST STEALS BY A FRESHMAN

8 Tyler Hansbrough vs. UNC Asheville, Dec. 28, 2005 (ACC freshman record)

MOST STEALS — SINGLE SEASON

- 97 Dudley Bradley, 1978-79
- 89 George Lynch, 1992-93
- 82 Derrick Phelps, 1992-93
- 78 Derrick Phelps, 1991-92
- 78 Michael Jordan, 1982-83
- 78 Walter Davis, 1976-77
- 75 Ty Lawson, 2008-09
- 72 Raymond Felton, 2004-05
- 71 Walter Davis, 1975-76
- 70 Rick Fox, 1990-91

MOST STEALS — CAREER

- 247 Derrick Phelps, 1990-94
- 241 George Lynch, 1989-93
- 203 Marcus Paige, 2012-16
- 197 Rick Fox, 1987-91
- 195 Kenny Smith, 1983-87192 Ed Cota, 1997-00
- 192 Ed Cota, 1997-00191 Raymond Felton, 2002-05
- 190 Dudley Bradley, 1975-79
- 184 Ty Lawson, 2006-09 183 Mike O'Koren, 1976-80

MOST STEALS BY YEARS PLAYED

Four years: 247 by Derrick Phelps, 1990-94
Three years: 191 by Raymond Felton, 2002-05



TRIPLE-DOUBLES & DOUBLE-DOUBLES

TRIPLE-DOUBLE (10 or More Points, Rebounds and Blocked Shots)

Brendan Haywood vs. Miami (Fla.), Dec. 4, 2000 (18 points, 14 rebounds, 10 blocks)

TRIPLE-DOUBLE (10 or More Points, Rebounds and Assists)

Jason Capel vs. Buffalo, Dec. 17, 2000 (16 points, 11 rebounds, 10 as-

Note: The Charlotte Observer reported Billy Cunningham had 33 points, 16 rebounds and 11 assists vs. Virginia on Jan. 16, 1965. Assists were not an official statistic at that time.

MOST DOUBLE-DOUBLES. POINTS & REBOUNDS - CAREER

- Billy Cunningham, 1962-65
- Antawn Jamison, 1995-98 51
- 47 Tyler Hansbrough, 2005-09
- 47 Sam Perkins, 1980-84
- Mitch Kupchak, 1972-76 44
- Rusty Clark. 1966-69 43
- 42 Larry Miller, 1965-68
- 39 Lennie Rosenbluth, 1954-57
- John Henson, 2009-12 37
- Bobby Jones, 1971-74 35
- 33 Pete Brennan, 1955-58

note: Rosenbluth scored in double figures in five games and Brennan scored in double figures in 19 games in which their rebounds are unknown.

MOST DOUBLE-DOUBLES, POINTS & REBOUNDS - SEASON

- Brice Johnson, 2015-16 23
- 22 Billy Cunningham, 1963-64
- Antawn Jamison, 1997-98 21
- 20 Mitch Kupchak, 1974-75
- 20 Billy Cunningham, 1962-63
- 20 Doug Moe, 1960-61
- 19 Tyler Hansbrough, 2007-08
- Larry Miller, 1966-67 19
- 18 John Henson, 2011-12
- 18 John Henson, 2010-11
- Sean May, 2004-05 18 Bobby Jones, 1972-73 18
- Rusty Clark, 1967-68 18
- 18
- Billy Cunningham, 1964-65

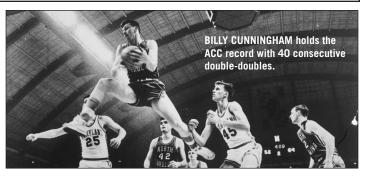
MOST DOUBLE-DOUBLES, POINTS & REBOUNDS - FRESHMEN

- 13 Antawn Jamison, 1995-96
- Armando Bacot, 2019-20 11
- J.R. Reid, 1986-87 9
- 9 Sam Perkins, 1980-81
- Day'Ron Sharpe, 2020-21
- Tyler Hansbrough, 2005-06 6
- Rasheed Wallace, 1993-94 6
- Mike O'Koren, 1976-77

MOST CONSECUTIVE DOUBLE-DOUBLES, POINTS & REBOUNDS

- Billy Cunningham, last 20 games in 1962-63 and first 20 games in 40 1963-64 (second-longest in NCAA history, ACC record)
- 11 Doug Moe, 1960-61
- Doug Moe, last two games in 1959-60, first nine in 1960-61 11
- Billy Cunningham, 1964-65 10
- John Henson, 2010-11
- Mitch Kupchak, 1975-76 8
- Sean May, 2004-05 8
- Garrison Brooks, 2019-2020 6
- Antawn Jamison, 1997-98 6
- 6 Rusty Clark, 1967-68
- 6 Rusty Clark, 1967-68

Note: Brennan and Rosenbluth could have streaks as many as 11 and six games, respectively, but rebound figures for some games are unknown.



MOST CONSECUTIVE DOUBLE-DOUBLES - FRESHMEN

- Armando Bacot, 2019-20 (twice)
- Antawn Jamison, 1995-96 3
- 3 Mike O'Koren, 1976-77

MOST DOUBLE-DOUBLES, POINTS & ASSISTS - CAREER

- Phil Ford, 1974-78
- 13 Ed Cota, 1996-2000
- 11 Raymond Felton, 2002-05
- 8 Kendall Marshall, 2010-12
- 8 Kenny Smith, 1983-87

MOST DOUBLE-DOUBLES, POINTS & ASSISTS - SEASON

- Phil Ford, 1975-76
- Kendall Marshall, 2011-12 6
- 5 Raymond Felton, 2004-05
- 4 Raymond Felton, 2002-03
- 4 Ed Cota, 1999-2000
- Jeff McInnis, 1995-96 4
- 4 Kenny Smith, 1986-87
- 4 Phil Ford, 1976-77

MOST DOUBLE-DOUBLES, POINTS & ASSISTS — SEASON BY A FRESHMAN

- Raymond Felton, 2002-03
- 3 Ed Cota, 1996-97
- 2 Kendall Marshall, 2010-11
- 1 Jeff Lebo, 1985-86
- 1 Phil Ford, 1974-75

MOST CONSECUTIVE DOUBLE-DOUBLES, POINTS & ASSISTS

- Kendall Marshall, 2011-12
- 2 Ty Lawson, 2007-08
- 2 Raymond Felton (twice in 2002-03, once in 2004-05)
- 2 Ed Cota, 1996-97
- 2 Jeff McInnis, 1995-96
- 2 Steve Bucknall, 1988-89
- Phil Ford (three times in 1975-76)

20 POINTS AND 10 REBOUNDS IN FIRST GAME AS A TAR HEEL (POINTS/REBOUNDS)

Cole Anthony (34/11) vs. Notre Dame, Nov. 6, 2019 (freshman) Sam Perkins (20/10) at Alaska-Anchorage, Nov. 28, 1980 (freshman) Lennie Rosenbluth (30/23) vs. Clemson, Dec. 4, 1954 (sophomore)

AVERAGED A DOUBLE-DOUBLE - SEASON

14.9 points & 10.5 rebounds, 2018-19
16.9 points & 10.1 rebounds, 2017-18
17.0 points & 10.4 rebounds, 2015-16
11.7 points & 10.1 rebounds, 2010-11
22.6 points & 10.2 rebounds, 2007-08
17.5 points & 10.7 rebounds, 2004-05
22.2 points & 10.5 rebounds, 1997-98
17.6 points & 11.3 rebounds, 1975-76
18.5 points & 10.8 rebounds, 1974-75
15.0 points & 10.5 rebounds, 1972-73
19.5 points & 10.1 rebounds, 1971-72
15.8 points & 11.0 rebounds, 1967-68
13.9 points & 10.3 rebounds, 1966-67
20.9 points & 10.3 rebounds, 1965-66
25.4 points & 14.3 rebounds, 1964-65
26.0 points & 15.8 rebounds, 1963-64
22.7 points & 16.1 rebounds, 1962-63
14.9 points & 10.1 rebounds, 1961-62
20.4 points & 14.0 rebounds, 1960-61
18.2 points & 11.2 rebounds, 1959-60
16.8 points & 11.3 rebounds, 1959-60
21.3 points & 11.7 rebounds, 1957-58
14.7 points & 10.4 rebounds, 1956-57
26.7 points & 11.5 rebounds, 1955-56
25.5 points & 11.7 rebounds, 1954-55

AVERAGED A DOUBLE-DOUBLE - CAREER

Sean May	15.8 points & 10.0 rebounds, 2002-05
Robert McAdoo	19.5 points & 10.1 rebounds, 1971-72
Rusty Clark	14.7 points & 10.2 rebounds, 1966-69
Billy Cunningham	24.8 points & 15.4 rebounds, 1962-65
Doug Moe	16.5 points & 10.6 rebounds, 1958-61
Pete Brennan	16.4 points & 10.5 rebounds, 1955-58
Lennie Rosenbluth	26.9 points & 10.4 rebounds, 1954-57

AVERAGED A DOUBLE-DOUBLE, SHOT 60 PERCENT FG - SEASON

Brice Johnson (17.0 points, 10.4 rebounds, .614 FG%) 2015-16 Mitch Kupchak (18.5 points, 10.8 rebounds, .602 FG%) 1974-75 Bobby Jones (15.0 points, 10.5 rebounds, .601 FG%) 1927-73

AVERAGED A DOUBLE-DOUBLE — CONSECUTIVE SEASONS

Billy Cunningham – 1962-63, 1963-64, 1964-65 Luke Maye – 2017-18, 2018-19 Mitch Kupchak, 1974-75, 1975-76 Rusty Clark, 1966-67, 1967-68

FOUR TAR HEELS WITH POINTS & REBOUNDS DOUBLE-DOUBLES

Larry Miller (29/10), Charlie Scott (18/14), Rusty Clark (13/13) and Bill Bunting (10/11) vs. Clemson, Feb. 16, 1968 in Charlotte

THREE TAR HEELS WITH POINTS & REBOUNDS DOUBLE-DOUBLES

*Armando Bacot (20 pts/13 reb), Walker Kessler (16 pts/12 reb), Day'Ron Sharpe (14 pts/10 reb) Vs. Notre Dame, 3/10/21 in Greensboro

Cole Anthony (20/10), Garrison Brooks (18/12) and Justin Pierce (18/12) at UNCW, Nov. 8, 2019

Luke Maye (21/11), Cameron Johnson (15/11) and Kenny Williams (15/10) at NC State, Jan. 8, 2019

^Tyler Zeller (20/22), Reggie Bullock (17/10) and John Henson (14/10) vs. Ohio, March 23, 2012 in St. Louis

Jawad Williams (24/11), Sean May (19/13) and Rashad McCants (18/13) at Cleveland State, Nov. 29, 2003

Walter Davis (21/10), Tommy LaGarde (16/11) and Mitch Kupchak (13/11) vs. East Tennessee State, Dec. 4, 1974

Dennis Wuyick (25/14), Bill Chamberlain (20/10) and Lee Dedmon (13/11) vs. NC State, March 3, 1971

Bill Bunting (22/10), Rusty Clark (18/15) and Charlie Scott (14/15) vs. Vanderbilt, Dec. 9, 1968 in Charlotte, N.C.

Larry Miller (23/10), Bobby Lewis (18/10) and Bill Bunting (14/11) vs. Furman, Dec. 27, 1966 in Greensboro, N.C.

Charlie Shaffer (22/11), Bob Bennett (12/10) and Billy Cunningham (12/10) vs. Georgia, Dec. 18, 1963

*Billy Cunningham (28/13), Yogi Poteet (18/10) and Charlie Shaffer (18/10) vs. South Carolina, Feb. 28, 1963 in Raleigh

Doug Moe (24/21), Jim Hudock (15/16) and Dick Kepley (13/10) at Virginia, Jan. 14, 1961

*Lee Shaffer (29/13), York Larese (28/12) and Doug Moe (10/17) vs. Virginia, March 3, 1960 in Raleigh

*Lennie Rosenbluth (38/13), Pete Brennan (22/19) and Joe Quigg (18/15) vs. South Carolina, March 9, 1957 in Raleigh

Lennie Rosenbluth (40/12), Pete Brennan (16/11) and Joe Quigg (10/16) at Duke, March 1, 1957

Pete Brennan (26/11), Lennie Rosenbluth (23/16) and Bob Cunningham (11/12) vs. South Carolina, Feb. 22, 1957

Lennie Rosenbluth (47/17), Joe Quigg (19/19) and Pete Brennan (15/10) vs. Furman, Dec. 4, 1956

*Lennie Rosenbluth (35/10), Joe Quigg (13/14) and Pete Brennan (13/13) vs. Virginia, March 1, 1956 in Raleigh

Lennie Rosenbluth (45/10), Joe Quigg (20/17) and Pete Brennan (15/13) at Clemson, Jan. 14, 1956

Lennie Rosenbluth (22/17), Joe Quigg (12/14) and Pete Brennan (10/12) at Maryland, Dec. 17, 1955

Joe Quigg (15/12), Lennie Rosenbluth (12/11) and Jerry Vayda (11/11) vs. Georgia Tech, Dec. 9, 1955 in Charlotte

THREE TAR HEELS WITH DOUBLE-DOUBLES, TWO IN POINTS & REBOUNDS AND ONE IN POINTS & ASSISTS

Tyler Zeller (19/10 rebs), John Henson (13/10 rebs) and Kendall Marshall (20-10 assists) at Duke, March 3, 2012

Jawad Williams (17/12 rebs), Sean May (15/11 rebs) and Raymond Felton (22/11 assists) vs. Wake Forest, Dec. 20, 2003

Brendan Haywood (20/10 rebs), Jason Capel (12/13 rebs) and Ed Cota (10/13 assists) vs. Wake Forest, Feb. 12, 2000

Antawn Jamison (33/11 rebs), Serge Zwikker (14/10 rebs) and Ed Cota 12/11 assists) vs. Duke, March 2, 1997

Antawn Jamison (13/11 rebs), Serge Zwikker (13/11 rebs) and Jeff McInnis (24/10 assists) vs. Dartmouth, Dec. 16, 1995

Rasheed Wallace (22/14 rebs), Jerry Stackhouse (21/10 rebs) and Jeff McInnis (15/10 assists) vs. UNC Asheville, Dec. 31, 1994

Joe Wolf (15/11 rebs), Scott Williams (11/10 rebs) and Jeff Lebo (10/10 assists) vs. East Tennessee State, Feb. 18, 1987

Brad Daugherty (18/11 rebs), Warren Martin (16/10 rebs) and Kenny Smith (14/10 assists) vs. Duke, Jan. 19, 1985

Brad Daugherty (17/10 rebs), Warren Martin (11/10 rebs) and Kenny Smith (10/13 assists) vs. Oral Roberts, Dec. 8, 1984

Mitch Kupchak (24/11 rebs), Tommy LaGarde (15/10 rebs) and Phil Ford (19/11 assists) vs. East Tennessee State, Dec. 20, 1975

Charlie Scott (20/13 rebs), Rusty Clark (13/12 rebs) and Eddie Fogler (10/10 assists) vs. Clemson, Dec. 16, 1968

40 POINTS & 20 REBOUNDS

Billy Cunningham (48/25) vs. Tulane, Dec. 10, 1964 Billy Cunningham (40/28) vs. Maryland, Jan. 13, 1964 Lennie Rosenbluth (45/22) vs. William and Mary, Feb. 7, 1956

40 POINTS & 10 REBOUNDS

Tyler Hansbrough (40/10) vs. Georgia Tech, Feb. 15, 2006 *Charlie Scott (41/13) vs. Virginia, March 5, 1970 in Charlotte Billy Cunningham (48/25) vs. Tulane, Dec. 10, 1964 Billy Cunningham (40/28) vs. Maryland, Jan. 13, 1964 *Lennie Rosenbluth (45/12) vs. Clemson, March 7, 1957 in Raleigh Lennie Rosenbluth (40/12) at Duke, March 1, 1957 Lennie Rosenbluth (47/17) vs. Furman, Dec. 4, 1956 Lennie Rosenbluth (45/22) vs. Williams & Mary, Feb. 7, 1956 Lennie Rosenbluth (45/10) at Clemson, Jan. 14, 1956

30 POINTS & 15 REBOUNDS — GAME

Luke Maye (30/15) at Duke, Feb. 20, 2019 Luke Maye (33/17) at NC State, Feb. 10, 2018 Luke Maye (32/18) vs. Boston College, Jan. 9, 2018 Brice Johnson (39/23) at Florida State, Jan. 4, 2016 Antawn Jamison (36/16) vs. Maryland, Feb. 14, 1998 Antawn Jamison (36/15) vs. Pittsburgh, Nov. 29, 1996 Mitch Kupchak (35/21) at Tulane, Feb. 14, 1976 Mitch Kupchak (30/17) at Detroit, Feb. 4, 1976 ^Robert McAdoo (30/19) vs. Louisville, March 25, 1972 in Los Angeles Billy Cunningham (38/17) vs. Virginia, Feb. 23, 1965 Billy Cunningham (35/19) vs. Wake Forest, Feb. 9, 1965 Billy Cunningham (33/16) at Virginia, Jan. 16, 1965 Billy Cunningham (35/15) at Wake Forest, Jan. 6, 1965 Billy Cunningham (48/25) vs. Tulane, Dec. 10, 1964 *Billy Cunningham (34/15) vs. South Carolina, March 5, 1964 in Raleigh Billy Cunningham (31/22) at Maryland, Feb. 18, 1964 Billy Cunningham (33/18) vs. Clemson, Feb. 14, 1964 in Charlotte Billy Cunningham (30/25) vs. Virginia Tech, Jan. 18, 1964 Billy Cunningham (40/28) vs. Maryland, Jan. 13, 1964 Billy Cunningham (32/20) at Kentucky, Dec. 9, 1963 Billy Cunningham (31/16) at Duke, Feb. 23, 1963 Billy Cunningham (32/16) vs. Wake Forest, Feb.9, 1963 Pete Brennan (32/22) vs. Wake Forest, Jan. 4, 1958 Lennie Rosenbluth (47/17) vs. Furman, Dec. 4, 1956 Lennie Rosenbluth (45/22) vs. William and Mary, Feb. 7, 1956 Lennie Rosenbluth (35/16) vs. Villanova, Dec. 29, 1955 in Raleigh Lennie Rosenbluth (32/25) vs. Virginia, Jan. 11, 1955 Lennie Rosenbluth (37/25) vs. South Carolina, Dec. 9, 1954

30 POINTS & 10 REBOUNDS — GAME Garrison Brooks (35/11) vs. Georgia Tech, Jan. 4, 2020 Cole Anthony (34/11) vs. Notre Dame, Nov. 6, 2019 Luke Maye (30/15) at Duke, Feb. 20, 2019 Luke Maye (31/12) vs. NC State, Feb. 5, 2019 Luke Maye (33/17) at NC State, Feb. 10, 2018 Luke Maye (31/12) vs. NC State, Jan. 27 2018 Luke Maye (32/18) vs. Boston College, Jan. 9, 2018 Brice Johnson (39/23) at Florida State, Jan. 4, 2016 Tyler Zeller (31/10) vs. Appalachian State, Dec. 17, 2011 Tyler Hansbrough (32/12) at NC State, Feb. 20, 2008 Tyler Hansbrough (39/13) vs. Clemson, Feb. 10, 2008 Tyler Hansbrough (40/10) vs. Georgia Tech, Feb. 15, 2006 Sean May (32/12) vs. Florida State, March 3, 2005 Joseph Forte (38/10) vs. Tulsa, Nov. 11, 2000 Antawn Jamison (36/16) vs. Maryland, Feb. 14, 1998 Antawn Jamison (35/11) vs. Duke, Feb. 5, 1998 Antawn Jamison (36/14) at NC State, Jan. 21, 1998 Antawn Jamison (33/11) vs. Duke, March 2, 1997 Antawn Jamison (36/15) vs. Pittsburgh, Nov. 29, 1996 Rasheed Wallace (30/11) vs. Pittsburgh, Nov. 29, 1994 J.R. Reid (30/13) at Illinois, Dec. 19, 1987 J.R. Reid (31/13) vs. NC State, Jan. 18, 1987 Brad Daugherty (31/14) vs. Wake Forest, Jan. 11, 1986 in Greensboro Brad Daugherty (33/11) at Fordham, Jan. 9, 1986 Sam Perkins (30/10) at Clemson, Feb. 2, 1983 Sam Perkins (36/10) at Virginia, Jan. 15, 1983 ^Al Wood (39/10) vs. Virginia, March 28, 1981 in Philadelphia Sam Perkins (30/13) vs. Rutgers, Dec. 22, 1980 in Charlotte Mitch Kupchak (35/21) at Tulane, Feb. 14, 1976 Mitch Kupchak (30/17) at Detroit, Feb. 4, 1976 ^Mitch Kupchak (36/13) vs. Boston College, March 22, 1975 in Providence, R.I. *Walter Davis (31/12) vs. Wake Forest, March 6, 1975 in Greensboro Mitch Kupchak (30/11) vs. Utah, Dec. 28, 1974 in Greensboro Mitch Kupchak (31/10) at Houston, Dec. 7, 1974 ^Robert McAdoo (30/19) vs. Louisville, March 25, 1972 in Los Angeles ~Bill Chamberlain (34/10) vs. Georgia Tech, March 27, 1971 in New York City Dennis Wuycik (30/11) vs. Virginia, Dec. 15, 1970 Dennis Wuycik (39/12) vs. Creighton, Dec. 12, 1970 in Charlotte *Charlie Scott (41/13) vs. Virginia, March 5, 1970 in Charlotte Charlie Scott (32/12) vs. Clemson, Feb. 13, 1970 in Charlotte Charlie Scott (33/13) vs. NC State, Feb. 9, 1970 Charlie Scott (31/10) at Wake Forest, Feb. 5, 1970

Bill Bunting (30/12) vs. Maryland, Feb. 1, 1969

Charlie Scott (34/11) vs. Oregon, Dec. 2, 1968 in Greensboro

*Larry Miller (32/11) vs. Duke, March 11, 1967 in Greensboro Bobby Lewis (36/11) at NC State, Feb. 14, 1967 Larry Miller (38/11) vs. Virginia, Jan. 28, 1967 Larry Miller (31/14) vs. Princeton, Jan. 2, 1967 Bobby Lewis (32/11) vs. Princeton, Dec. 27, 1965 in Greensboro Larry Miller (32/14) vs. Richmond, Dec. 8, 1965 Billy Cunningham (38/17) vs. Virginia, Feb. 23, 1965 Billy Cunningham (36/10) vs. Clemson, Feb. 20, 1965 in Charlotte Billy Cunningham (35/19) vs. Wake Forest, Feb. 9, 1965 Billy Cunningham (33/16) at Virginia, Jan.16, 1965 Billy Cunningham (35/15) at Wake Forest, Jan. 6, 1965 Billy Cunningham (30/14) vs. Vanderbilt, Dec. 14, 1964 in Greensboro Billy Cunningham (48/25) vs. Tulane, Dec. 10, 1964 *Billy Cunningham (34/15) vs. South Carolina, March 5, 1964 in Raleigh Billy Cunningham (31/22) at Maryland, Feb. 18, 1964 Billy Cunningham (33/18) vs. Clemson, Feb. 14, 1964 in Charlotte Billy Cunningham (33/12) vs. Wake Forest, Feb. 8, 1964 Billy Cunningham (30/25) vs. Virginia Tech, Jan. 18, 1964 Billy Cunningham (40/28) vs. Maryland, Jan. 13, 1964 Billy Cunningham (32/20) at Kentucky, Dec. 9, 1963 Billy Cunningham (31/16) at Duke, Feb. 23, 1963 Billy Cunningham (32/16) vs. Wake Forest, Feb. 9, 1963 Billy Cunningham (33/13) vs. Maryland, Feb. 7, 1963 Billy Cunningham (33/11) at Virginia, Jan. 19, 1963 York Larese (30/12) at Wake Forest, Feb. 11, 1961 Doug Moe (32/13) at Duke, Feb. 6, 1959 Pete Brennan (32/22) vs. Wake Forest, Jan. 4, 1958 ^Lennie Rosenbluth (39/10) vs. Canisius, March 15, 1957 in Philadelphia *Lennie Rosenbluth (38/13) vs. South Carolina, March 9, 1957 in Raleigh *Lennie Rosenbluth (45/12) vs. Clemson, March 7, 1957 in Raleigh Lennie Rosenbluth (40/12) at Duke, March 1, 1957 Lennie Rosenbluth (35/13) vs. Duke, Feb. 9, 1957 Lennie Rosenbluth (30/11) vs. Virginia, Jan. 12, 1957 Lennie Rosenbluth (36/14) vs. Utah, Dec. 27, 1956 in Raleigh Lennie Rosenbluth (47/17) vs. Furman, Dec. 4, 1956 *Lennie Rosenbluth (35/10) vs. Virginia, March 1, 1956 in Raleigh Lennie Rosenbluth (31/14) vs. Duke, Feb. 24, 1956 Lennie Rosenbluth (45/22) vs. Williams & Mary, Feb. 7, 1956 Lennie Rosenbluth (45/10) at Clemson, Jan. 14, 1956 Lennie Rosenbluth (35/16) vs. Villanova, Dec.29, 1955 in Raleigh Lennie Rosenbluth (31/14) vs. South Carolina, Dec. 10, 1955 Lennie Rosenbluth (32/25) vs. Virginia, Jan. 11, 1955 Lennie Rosenbluth (30/13) vs. Southern California, Dec. 27, 1954 in Raleigh Lennie Rosenbluth (39/11) at William & Mary, Dec. 11, 1954 Lennie Rosenbluth (37/25) vs. South Carolina, Dec. 9, 1954

20 POINTS & 10 ASSISTS - GAME

Kendall Marshall (20/10) at Duke, March 3, 2012 Kendall Marshall (22/13) at NC State, Feb. 22, 2012 Ty Lawson (22/11) vs. Notre Dame, Nov. 26, 2008 in Lahaina, Maui Ty Lawson (23/10) at Miami, Jan. 23, 2008 Raymond Felton (22/11) vs. Wake Forest, Dec. 20, 2003 (30T) *Raymond Felton (20/10) vs. Maryland, March 14, 2003 in Greensboro ^Ed Cota (20/10) vs. Weber State, March 11, 1999 in Seattle Shammond Williams (21/13) at Richmond, Nov. 19, 1997 ^Jeff McInnis (25/11) vs. New Orleans, March 15, 1996 in Richmond, Va. Jeff McInnis (24/10) vs. Dartmouth, Dec. 16, 1995 Jeff McInnis (20/13) vs. Florida State, Jan. 25, 1995 Derrick Phelps (22/10) at Florida State, Jan. 26, 1994 King Rice (22/13) vs. Kentucky, Dec. 27, 1989 in Louisville, Ky. Jimmy Black (21/10) vs. Clemson, Jan. 27, 1982 Phil Ford (24/14) vs. NC State, Feb. 23, 1977 Phil Ford (22/10) vs. Maryland, Jan. 25, 1976 Phil Ford (27/10) vs. Seton Hall, Dec. 4, 1975 in New York City Darrell Elston (20/11) vs. Georgia Tech, Feb. 9, 1974

^ NCAA Tournament

* ACC Tournament

 $\sim NIT$



MISCELLANEOUS RECORDS

MOST GAMES PLAYED — SINGLE SEASON

- 40 Nate Britt, Justin Jackson, Kennedy Meeks, Seventh Woods, 2016-17 (ties ACC record)
- 40 Joel Berry II, Isaiah Hicks, Justin Jackson, Brice Johnson, Theo Pinson, 2015-16 (ties ACC record)
- 39 Tyler Hansbrough, Wayne Ellington, Danny Green, Deon Thompson, Marcus Ginyard, 2007-08
- 38 Joel Berry II, Tony Bradley, 2016-17
- 38 Nate Britt, Isaiah Hicks, Justin Jackson, Joel James, Brice Johnson, Marcus Paige, J.P. Tokoto, 2014-15
- 38 Harrison Barnes, Reggie Bullock, James Michael McAdoo, Justin Watts, Tyler Zeller, 2011-12
- 38 Ed Davis, Larry Drew II, Wayne Ellington, Bobby Frasor, Danny Green and Deon Thompson, 2008-09
- 38 Wayne Ellington, Tyler Hansbrough, Ty Lawson, Wes Miller, Alex Stepheson, Reyshawn Terry and Deon Thompson, 2006-07
- 38 Vince Carter, Brendan Haywood, Makhtar Ndiaye, Ademola Okulaja and Shammond Williams, 1997-98
- 38 George Lynch, Eric Montross, Henrik Rodl, Kevin Salvadori, Pat Sullivan, 1992-93

MOST GAMES PLAYED — CAREER

- 152 Deon Thompson, 2006-10 (ACC record)
- 151 Nate Britt, 2013-17
- 151 Isaiah Hicks, 2013-17
- 148 Brice Johnson, 2012-16
- 145 Danny Green, 2005-09
- 144 Joel Berry II, 2014-18
- 144 Kennedy Meeks, 2013-17
- 143 Marcus Ginyard, 2005-10
- 142 Tyler Hansbrough, 2005-09
- 141 Luke Maye, 2015-19
- 141 Marcus Paige, 2012-16
- 141 Brendan Haywood, 1997-2001

MOST CAROLINA WINS PLAYED — SINGLE SEASON

- 36 Tyler Hansbrough, Wayne Ellington, Danny Green, Deon Thompson, Marcus Ginyard in 2007-08
- 34 Ed Davis, Larry Drew II, Wayne Ellington, Bobby Frasor, Danny Green and Deon Thompson in 2008-09
- 34 Alex Stepheson, Quentin Thomas, 2007-08
- 34 Vince Carter, Brendan Haywood, Makhtar Ndiaye, Ademola Okulaja and Shammond Williams in 1997-98
- 34 George Lynch, Eric Montross, Henrik Rodl, Kevin Salvadori and Pat Sullivan in 1992-93

MOST CAROLINA WINS PLAYED — CAREER

- 123 Danny Green, 2005-09 (23 in 2005-06, 30 in 2006-07, 36 in 2007-08, 34 in 2008-09)
- 121 Deon Thompson, 2006-10 (31 in 2006-07, 36 in 2007-08, 34 in 2008-09, 20 in 2009-10)
- 120 Tyler Hansbrough, 2005-09 (23 in 2005-06, 31 in 2006-07, 36 in 2007-08, 30 in 2008-09)
- 116 Nate Britt (24 in 2013-14, 26 in 2014-15, 33 in 2015-16, 33 in 2016-17)
- 116 Isaiah Hicks (24 in 2013-14, 26 in 2014-15, 33 in 2015-16, 33 in 2016-17)

MOST ACC WINS PLAYED — CAREER (includes ACC Tournament games)

- Luke Maye, 2015-19 (51 regular season, 8 ACC Tournament)
- Nate Britt, 2013-17 (52 regular season, 7 ACC Tournament)
- 59 Isaiah Hicks, 2013-17 (52 regular season, 7 ACC Tournament)
- 58 Brice Johnson, 2012-16
- 58 Marcus Paige, 2012-16
- 58 Danny Green, 2005-09
- 58 Tyler Hansbrough, 2005-09
- 57 Quentin Thomas, 2004-08
- 55 Joel Berry, 2014-18
- 55 Kennedy Meeks, 2013-17
- 55 Sam Perkins, 1980-84



DANNY GREEN played in 123 wins, the most by any Tar Heel player. Carolina won 124 games in his career from 2005-09, most by any four-year class.

MOST ACC TOURNAMENT WINS — CAREER

- 10 Joel Berry, 2014-18
- 10 Eric Montross, 1990-94
- 10 Derrick Phelps, 1990-94

MOST MINUTES PLAYED (SINCE 1980)

- 4633 Ed Cota, 1996-2000
- 4570 Marcus Paige, 2012-16 4459 Sam Perkins, 1980-84
- 4396 Ademola Okulaja, 1995-99
- 4394 Tyler Hansbrough, 2005-09

HIGHEST MINUTES PER GAME AVERAGE IN A SEASON (SINCE 2003)

- 35.6 Marcus Paige, 2013-14
- 34.9 Garrison Brooks, 2019-20
- 34.9 Cole Anthony, 2019-20
- 34.6 Raymond Felton, 2003-04
- 33.7 David Noel, 2005-06

ONLY NCAA PLAYER WITH 1,000 POINTS, 1,000 ASSISTS AND 500 REBOUNDS

Ed Cota (1,262 points, 1,030 assists and 517 rebounds)

MOST WINS BY A CLASS (Four-year span)

- 124 2009 (Michael Copeland, Bobby Frasor, Marcus Ginyard, Danny Green, Tyler Hansbrough)
- 123 2008 (Quentin Thomas)
- 121 2019 (Luke Maye, Kenny Williams)
- 121 2010 (Deon Thompson)
- 118 2018 (Joel Berry II, Theo Pinson)
- 117 1984 (Matt Doherty, Cecil Exum, Sam Perkins)
- 116 2017 (Nate Britt, Isaiah Hicks, Kennedy Meeks)
- 116 1989 (Steve Bucknall, Jeff Lebo)

MOST PERSONAL FOULS

443 Scott Williams (1986-1990) (ACC record)

MOST GAMES PLAYED WITHOUT FOULING OUT

138 Ed Cota (1996-2000) (ACC record)



FRESHMAN RECORDS

MOST GAMES PLAYED

- 40 Seventh Woods, 2016-17
- 38 Tony Bradley, 2016-17
- 38 Justin Jackson, 2014-15
- 38 James Michael McAdoo, 2011-12
- 38 Ed Davis, 2009-09
- 38 Larry Drew II, 2008-09
- 38 Wayne Ellington, 2006-07
- 38 Ty Lawson, 2006-07
- 38 Brendan Haywood, 1997-98

MOST WINS PLAYED IN

34 Ed Davis and Larry Drew II, 2008-09

MOST POINTS — GAME

- *40 Harrison Barnes vs. Clemson, March 12, 2011 in Greensboro
- 40 Tyler Hansbrough vs. Georgia Tech, Feb. 15, 2006
- 34 Cole Anthony vs. Notre Dame, Nov. 6, 2019
- Coby White vs. Syracuse, Feb. 26, 2019
- 33 Coby White vs. Miami, Feb. 9, 2019
- 33 Coby White vs. Texas, Nov. 22, 2018 in Las Vegas

MOST POINTS — SEASON

- 600 Joseph Forte, 1999-2000
- 594 Rashad McCants, 2002-03
- 587 Tyler Hansbrough, 2005-06
- 580 Harrison Barnes, 2010-11
- 562 Coby White, 2018-19

HIGHEST SCORING AVERAGE — SEASON

- 18.9 Tyler Hansbrough, 2005-06
- 18.5 Cole Anthony, 2019-20
- 17.0 Rashad McCants, 2002-03
- 16.7 Joseph Forte, 1999-2000
- 16.4 Phil Ford, 1974-75

MOST POINTS IN FIRST GAME (20 or more)

- 34 Cole Anthony vs. Notre Dame, Nov. 6, 2019
- 28 Rashad McCants vs. Penn State, Preseason NIT, Nov. 18, 2002
- Joseph Forte vs. Southern California, Nov. 22, 1999 in Lahaina, Maui
- Tyler Hansbrough vs. Gardner-Webb, Nov. 19, 1995
- 21 Jerry Vayda vs. Citadel, Dec. 1, 1952
- 20 Sam Perkins at Alaska-Anchorage, Nov. 28, 1980

MOST DOUBLE-FIGURE SCORING GAMES TO START A FRESHMAN SEASON

- 20 Rashad McCants, 2002-03
- 18 Brandan Wright, 2006-07
- 6 Tony Bradley, 2016-17
- 6 Michael Jordan, 1981-82
- 5 RJ Davis, 2020-21
- 5 J.R. Reid, 1986-87
- 5 Kenny Smith, 1983-84
- 5 Jerry Vayda, 1952-53

MOST GAMES SCORING IN DOUBLE FIGURES (season)

- 33 Rashad McCants, 2002-03
- 33 Brandan Wright, 2006-07
- 32 Joseph Forte, 1999-00
- 32 Sam Perkins, 1980-81
- 31 J.R. Reid, 1986-87

MOST 20-POINT GAMES

- 14 Tyler Hansbrough, 2005-06
- Rashad McCants, 2002-03
- 10 Phil Ford, 1974-75
- 9 Cole Anthony, 2019-20
- 9 Joseph Forte, 1999-00

MOST POINTS, ALL FRESHMEN IN A GAME

- 73 Day'Ron Sharpe (21), Kerwin Walton (19), Walker Kessler (10), Caleb Love (9), RJ Davis (6), Anthony Harris (6), Creighton Lebo (2) vs. Louisville, Feb. 20, 2021
- 62 Walker Kessler (20), Kerwin Walton (13), RJ Davis (12), Caleb Love (12), Day'Ron Sharpe (3), Anthony Harris (2) vs. Florida State, Feb. 27, 2021
- Day'Ron Sharpe (16), Caleb Love (15), RJ Dvais (10), Anthony Harris (10), Kerwin Walton (8), Walker Kessler (2) vs. NC State, Jan. 23, 2021
- 58 Rashad McCants (28), Sean May (17), Raymond Felton (9), David Noel (4) vs. Penn State, Mov. 18, 2002
- 57 Brandan Wright (21), Wayne Ellington (19), Ty Lawson (9), Deon Thompson (5), Alex Stepheson (3) vs. Gardner-Webb, Nov. 18, 2006
- 57 Antawn Jamison (26), Vince Carter (18), Ademola Okulaja (10), Ryan Sullivan (3) vs. NC State, Jan. 4, 1996

MOST POINTS, TWO FRESHMEN IN A GAME

- 50 Coby White (27), Nassir Little (23) vs. Virginia Tech, Jan. 21, 2019
- *48 Harrison Barnes (40), Kendall Marshall (8) vs. Clemson, March 12, 2011 in Greensboro
- 48 Raymond Felton (28), Rashad McCants (20) at NC State, Jan. 26, 2003
- 46 Tyler Hansbrough (40), Danny Green (6) vs. Georgia Tech, Feb. 15, 2006
- Coby White (34), Nassir Little (11) vs. Syracuse, Feb. 26, 2019
- 45 Rashad McCants (28), Sean May (17) vs. Penn State, Nov. 18, 2002, Preseason NIT

MOST POINTS — SMITH CENTER

- 40 Tyler Hansbrough vs. Georgia Tech, Feb. 15, 2006
- 34 Cole Anthony vs. Notre Dame, Nov. 6, 2019
- 34 Coby White vs. Syracuse, Feb. 26, 2019
- 33 Coby White vs. Miami, Feb. 9, 2019 (OT)
- 31 J.R. Reid vs. NC State, Jan. 18, 1987

MOST POINTS — ACC TOURNAMENT GAME

- *40 Harrison Barnes vs. Clemson, March. 12, 2011 in Greensboro
- *29 Phil Ford vs. Clemson, March. 7, 1974 in Greensboro
- *25 Phil Ford vs. Wake Forest, March. 6, 1974 in Greensboro
- *24 Phil Ford vs. NC State, March. 8, 1974 in Greensboro
- *23 Tyler Hansbrough vs. Boston College, March. 11, 2006 in Greensboro

MOST POINTS — NCAA TOURNAMENT GAME

- ^31 Mike O'Koren vs. UNLV, March 26, 1977 in Atlanta
- ^31 J.R. Reid vs. Notre Dame, March 19, 1987 in East Rutherford, N.J.
- ^28 Joseph Forte vs. Tulsa, March 26, 2000 at Austin, Texas
- ^27 J.R. Reid vs. Michigan, March 14, 1987 in Charlotte
- ^24 Tyler Hansbrough vs. Murray State, March 17, 2006 in Dayton, Ohio
- ^24 Phil Ford vs. Syracuse, March 20, 1974 in Providence, R.I.

${\bf MOST\ POINTS - TWO\ FRESHMEN\ IN\ AN\ NCAA\ TOURNAMENT\ GAME}$

- ^42 Mike O'Koren (31), Rich Yonakor (11) vs. UNLV, March 26, 1977 in Atlanta
- ^39 Tyler Hansbrough (24), Danny Green (15) vs. Murray State, March 17, 2006 in Dayton, Ohio
- ^38 J.R. Reid (27), Scott Williams (11) vs. Michigan, March 14, 1987 in Charlotte
- ^37 Nassir Little (20), Coby White (17) vs. Washington, March 24, 2019 in Columbus, Ohio
- ^35 J.R. Reid (31), Scott Williams (4) vs. Notre Dame, March 19, 1987 in East Rutherford, N.J.
- ^35 Harrison Barnes (22), Kendall Marshall (13) vs. Washington, March 25, 2011 in Charlotte

MOST POINTS — CONSECUTIVE GAMES

- Tyler Hansbrough, 2005-06 (25 at Miami, 40 vs. Georgia Tech) 65
- 62 Coby White, 2018-19 (34 vs. Syracuse, 28 at Clemson)
- Harrison Barnes, 2010-11 (*18 vs. Miami in Greensboro, 58 *40 vs. Clemson in Greensboro)
- 58 J.R. Reid, 1986-87 (^27 vs. Michigan in Charlotte, ^31 vs. Notre Dame in East Rutherford, N.J.)
- 57 Tyler Hansbrough, 2005-06 (40 vs. Georgia Tech, 17 vs. Wake Forest)
- 57 Antawn Jamison, 1995-96 (26 vs. NC State, 32 at Maryland)

MOST POINTS - THREE CONSECUTIVE GAMES BY A FRESHMAN

- Cole Anthony, 2019-20 (34 vs. Notre Dame, 20 at UNCW, 28 vs. Gardner-Webb)
- Tyler Hansbrough, 2005-06 (25 at Miami, 40 vs. Georgia Tech, 82 17 at Wake Forest)
- 80 Harrison Barnes, 2010-11 (*40 vs. Clemson in Greensboro, *16 vs. Duke in Greensboro, ^24 vs. Long Island in Charlotte)
- Tyler Hansbrough, 2005-06 (14 vs. Duke, 25 at Miami. 79 40 vs. Georgia Tech)
- Phil Ford, 1974-75 (*25 vs. Wake Forest, *29 vs. Clemson, 78 *24 vs. NC State, all in Greensboro)

MOST FIELD GOALS — GAME

- ^15 J.R. Reid vs. Notre Dame, March 19, 1987 in East Rutherford, N.J.
- 14 Antawn Jamison at Maryland, Jan. 6, 1996
- ^14 Mike O'Koren vs. UNLV, March 26, 1977 in Atlanta
- Walter Davis vs. Duke, March 2, 1974 14
- Tyler Hansbrough vs. Georgia Tech, Feb. 15, 2006 13
- Sam Perkins vs. Rutgers. Dec. 22, 1980 in Charlotte 13
- Mitch Kupchak at Wake Forest, Jan. 17, 1973 13

MOST FIELD GOALS — SEASON

- 228 Brandan Wright, 2006-07
- Joseph Forte, 1999-2000 228
- 215 Rashad McCants, 2002-03
- Harrison Barnes, 2010-11 210
- 201 Antawn Jamison, 1995-96

HIGHEST FIELD GOAL PERCENTAGE — GAME

- 1.000 Rasheed Wallace (9x9) vs. Colorado State, Dec. 9, 1993
- 1.000 Rasheed Wallace (8 of 8) vs. Marshall, Jan. 2, 1994
- 1.000 Mike O'Koren (8 of 8) vs. Oral Roberts, Dec. 27, 1976 in Portland
- 1.000 Mike O'Koren (8 of 8) vs. Georgia Tech, Feb. 4, 1977 in Charlotte
- 1.000 Brandan Wright (7 of 7) vs. Wake Forest, Feb. 10, 2007
- 1.000 Kris Lang (7 of 7) at Clemson, Feb. 4, 1999

HIGHEST FIELD GOAL PERCENTAGE — SEASON (min. 4 FG per game)

- .646 Brandan Wright, 2006-07 (228 of 353)
- .626 Sam Perkins, 1980-81 (199 of 318)
- Antawn Jamison, 1995-96 (201 of 322) .624
- .604 Al Wood, 1977-78 (125 of 207)
- .584 J.R. Reid, 1986-87 (198 of 339)

MOST THREE-POINTERS MADE — GAME

- Raymond Felton at NC State, Jan. 26, 2003
- 7 7 Cole Anthony at Syracuse, Feb. 29, 2020
- Coby White vs. Miami, Feb. 9, 2019
- 7 Coby White vs. Texas, Nov. 22, 2018 in Las Vegas
- 6 Cole Anthony vs. Notre Dame, Nov. 6, 2019
- 6 Coby White vs. Syracuse, Feb. 26, 2019
- Coby White at Clemson, Mar. 2, 2019 6
- *6 Harrison Barnes vs. Clemson, Mar. 12, 2011 in Greensboro
- 6 Joseph Forte vs. Wake Forest, Feb. 12, 2000

MOST THREE-POINTERS MADE — NCAA TOURNAMENT GAME

- Coby White vs. Washington, March. 24, 2019 in Columbus, Ohio
- ^4 Harrison Barnes vs. Washington, March 20, 2011 in Charlotte
- ^3 Justin Jackson vs. Wisconsin, March 26, 2015 in Los Angeles
- Harrison Barnes vs. Marquette, March 25, 2011 in Newark, N.J.
- ^3 Ty Lawson vs. Michigan State, March 17, 2007 in Winston-Salem
- ^3 Joseph Forte vs. Florida, April 1, 2000 in Indianapolis
- Jeff McInnis vs. Boston College, March 20, 1994 in Landover, Md.

MOST THREE-POINTERS MADE — SEASON

- Coby White, 2018-19 82
- 72 Rashad McCants, 2002-03
- 69 Raymond Felton, 2002-03
- 67 Harrison Barnes, 2010-11
- 66 Wayne Ellington, 2006-07

HIGHEST THREE-POINT PERCENTAGE — SEASON (MIN. 25 MADE)

.420 Kerwin Walton, 2020-21 (58 of 138)

- .415 Jeff McInnis, 1993-94 (27 of 65)
- Rashad McCants, 2002-03 (72 of 174) .414
- Wayne Ellington, 2006-07 (66 of 178) .371
- .359 Joseph Forte, 1999-00 (56 of 156)

HIGHEST THREE-POINT PERCENTAGE — SEASON (MIN. 50 MADE)

.420 Kerwin Walton, 2020-21 (58 of 138)

- .414 Rashad McCants, 2002-03 (72 of 174)
- Wayne Ellington, 2006-07 (66 of 178) .371
- Joseph Forte, 1999-00 (56 of 156) .359
- Raymond Felton, 2002-03 (69 of 193) .358

MOST FREE THROWS MADE — GAME

- *15 Phil Ford vs. Clemson, March 7, 1975 in Greensboro
- 14 Cole Anthony vs. Boston College, Feb, 1, 2020
- 14 Tyler Hansbrough vs. NC State, Jan. 7, 2006
- 14 Tyler Hansbrough vs. Georgia Tech, Feb. 15, 2006
- 13 Tyler Hansbrough vs. Miami, Jan. 14, 2006

HIGHEST FREE THROW PERCENTAGE —GAME (MIN. 10 ATTEMPTS)

- 1.000 Cole Anthony vs. Boston College, Feb. 1, 2020 (14 of 14)
- 1.000 Tyler Hansbrough vs. NC State, Jan. 7, 2006 (14 of 14)
- 1.000 Phil Ford vs. Virginia, Jan. 22, 1975 (12 of 12)
- 1.000 J.R. Reid vs. Marguette, Feb. 15, 1987 (11 of 11)
- 1.000 Walter Davis at Clemson, Jan. 9, 1974 (11 of 11)

HIGHEST FREE THROW PERCENTAGE — SEASON (MIN. 50 MADE)

- .854 Jason Capel, 1998-99 (76 of 89)
- .847 Marvin Williams, 2004-05 (138 of 163)
- .839 P.J. Hairston, 2011-12 (52 of 62)
- Marcus Paige, 2012-13 (51 of 61) .836
- Wayne Ellington, 2006-07 (51 of 61) .836

HIGHEST FREE THROW PERCENTAGE — SEASON (MIN. 100 MADE)

- Marvin Williams, 2004-05 (138 of 163) .847
- .800 Coby White, 2018-19 (104 of 130)
- .783 Phil Ford, 1974-75 (126 of 161) .741 Sam Perkins, 1980-81 (152 of 205)
- .739 Tyler Hansbrough, 2005-06 (187 of 253)

MOST REBOUNDS — SEASON

- Antawn Jamison, 1996-97 309
- 289 Sam Perkins, 1980-81
- 268 J.R. Reid, 1986-87
- Armando Bacot, 2019-20 264
- Ed Davis, 2008-09 250

HIGHEST REBOUNDING AVERAGE

- Antawn Jamison, 1996-97 (309 in 32 games) 9.6
- 8.3 Armando Bacot, 2019-20 (264 in 32 games)
- 7.8 Tyler Hansbrough, 2005-06 (243 in 31 games) 7.8
- Sam Perkins, 1980-81 (289 in 37 games)
- Day'Ron Sharpe, 2020-21 (220 in 29 games) 7.6

MOST REBOUNDS — GAME

- Antawn Jamison at Virginia, Jan. 17, 1996 20
- 16 Day'Ron Sharpe at Miami, Jan. 5, 2021
- Armando Bacot vs. Virginia, Feb. 15, 2020 16
- ^16 Harrison Barnes vs, LIU, March 18, 2011 in Charlotte *16 Rasheed Wallace vs. Florida State, March 11, 1994 in Charlotte
- 16 Rasheed Wallace vs. Marshall, Jan. 2, 1994
- 16 James Worthy vs. Detroit, Dec. 15, 1979



ARMANDO BACOT had one of his 11 double-doubles in 2019-20 in the win over Elon. His 11 double-doubles are the second most by a UNC freshman.

MOST REBOUNDS — NCAA TOURNAMENT GAME

- ^16 Harrison Barnes vs, LIU, March 18, 2011 in Charlotte
- Marvin Williams vs. Iowa State, March 20, 2005 in Charlotte ^15
- ^13 Kennedy Meeks vs. Iowa State, March 23, 2014 in San Antonio
- ^13 Rasheed Wallace vs. Boston College, March 20, 1994 in Landover. Md.
- ^11 Sam Perkins vs. Kansas State, March 21, 1981 in Salt Lake City
- ^11 Sam Perkins vs. Utah, March 19, 1981 in Salt Lake City
- Mike O'Koren vs. Marguette, March 28, 1977 in Atlanta ^11

MOST DOUBLE-DOUBLES — SEASON (ALL POINTS AND REBOUNDS)

- 13 Antawn Jamison, 1995-96
- Armando Bacot, 2019-20 11
- 9 J.R. Reid, 1986-87
- 9 Sam Perkins, 1980-81
- 6 Day'Ron Sharpe, 2020-21
- Tyler Hansbrough, 2005-06 6
- 6 Rasheed Wallace, 1993-94
- Mike O'Koren, 1976-77 6

MOST POINTS AND ASSISTS DOUBLE-DOUBLES — SEASON

- Raymond Felton, 2002-03 4
- 3 Ed Cota, 1996-97
- Kendall Marshall, 2010-11 2
- 1 Jeff Lebo. 1985-86
- Phil Ford, 1974-75

MOST CONSECUTIVE DOUBLE-DOUBLES

- Armando Bacot, 2019-20 (twice) 3
- 3 Antawn Jamison, 1995-96
- 3 Mike O'Koren, 1976-77

MOST ASSISTS — GAME

- Kendall Marshall vs. Florida State, Feb. 6, 2011 16
- ^14 Kendall Marshall vs. Washington, March 20, 2011 in Charlotte
- ~14 Raymond Felton vs. Wyoming, March 24, 2003
- 13 Jeff Lebo vs. Manhattan, Dec. 27, 1985 in Miami
- Bobby Frasor vs. Saint Louis, Dec. 7, 2005 12
- Ed Cota vs. USC, Dec. 6, 1996 in Charlotte

MOST ASSISTS — FIRST GAME AS A FRESHMAN

- Raymond Felton vs. Penn State, Nov. 18, 2002 (ties ACC record) 10
- Bobby Frasor vs. Gardner-Webb, Nov. 19, 2005 7
- 7 Ed Cota vs. Arizona, Nov. 22, 1996 in Springfield, Mass.
- 5 Cole Anthony vs. Notre Dame, Nov. 6, 2020
- 5 Jason Capel vs. Appalachian State, Nov. 13, 1998
- Kenny Smith vs. Missouri, Nov. 26, 1983 in Greensboro

MOST ASSISTS — NCAA TOURNAMENT GAME

- ^14 Kendall Marshall vs. Washington, March 20, 2011 in Charlotte
- ^10 Kendall Marshall vs. LIU, March 18, 2011 in Charlotte
- ^10 Ed Cota vs. Fairfield, March 13, 1997 in Winston-Salem
- ^9 Ed Cota vs. Louisville, March 23, 1997 in Syracuse, N.Y.
- ۸9 Phil Ford vs. Syracuse, March 20, 1975 in Providence, R.I.

MOST ASSISTS — SEASON

- Raymond Felton, 2002-03 235
- 234 Ed Cota, 1996-97
- 230 Kendall Marshall, 2010-11
- 213 Ty Lawson, 2006-07
- Marcus Paige, 2012-13 161
- 161 Phil Ford, 1974-75

HIGHEST ASSIST AVERAGE

- 6.88 Ed Cota, 1996-97 (234 in 34 games)
- 6.71 Raymond Felton, 2002-03 (235 in 35 games)
- Kendall Marshall, 2010-11 (230 in 37 games) 6.22
- 5.61 Ty Lawson, 2006-07 (213 in 38 games)
- 5.19 Phil Ford, 1974-75 (161 in 31 games)

MOST BLOCKS — GAME

- *8 Walker Kessler vs. Notre Dame, March 10, 2021 in Greensboro
- 6 Armando Bacot vs. Oregon, Nov. 29, 2019 in The Bahamas
- 6 Ed Davis at Virginia Tech, March 4, 2009
- 6 Rasheed Wallace vs. Virginia, Feb. 19, 1994
- 6 Rasheed Wallace vs. NC State, Jan. 5, 1994

MOST BLOCKED SHOTS — SEASON

- Sam Perkins, 1980-81 67
- Ed Davis, 2008-09 65
- Brandan Wright, 2006-07 65
- 63 Rasheed Wallace, 1993-94
- 60 John Henson, 2009-10

MOST STEALS — GAME

- 8 Tyler Hansbrough vs. UNC Asheville, Dec. 28, 2005
- 6 Joseph Forte vs. Georgia Tech, March 1, 2000
- 6 Kenny Smith vs. Dartmouth, Dec. 21, 1983
- ^5 Marcus Paige vs. Kansas, March 24, 2013 in Kansas City, Mo.
- 5 Bobby Frasor vs. Saint Louis, Dec. 7, 2005
- 5 Raymond Felton at Florida State, Dec. 22, 2002
- 5 Ed Cota vs. Arizona, Nov. 22, 1996 in Springfield, Mass.
- 5 George Lynch vs. Maryland, Feb. 17, 1990
- 5 Jeff Lebo vs. Missouri, Nov. 29, 1985 in Anchorage, Alaska
- 5 Jeff Lebo vs. Maryland, Feb. 20, 1986
- 5 Mike O'Koren at Michigan State, Dec. 6, 1976
- Mike O'Koren vs. Clemson, Jan. 5, 1977 in Greensboro

MOST STEALS — SEASON

- 58 Ty Lawson, 2006-07
- 57 Ed Cota, 1996-97
- Raymond Felton, 2002-03 56
- Joseph Forte, 1999-00 54
- 49 Rashad McCants, 2002-03
- * ACC Tournament
- ^ NCAA Tournament
- ~ NIT



SINGLE-GAME POINTS, REBOUNDS AND ASSISTS

_							
DOI	NTC /20 or more	`		34	Al Wood	at South Florida	Dec. 3, 1979
	NTS (30 or more		B	34	Phil Ford	Duke	Feb. 25, 1978
No.	Player	Opponent	Date and Site	~34		vs. Georgia Tech	March 27, 1971 in New York City
49	Bobby Lewis	Florida State	Dec. 16, 1965	34	Charlie Scott	vs. Oregon	Dec. 2, 1968 in Greensboro
				34	Charlie Scott	Duke	Jan. 4, 1969
48	Billy Cunningham	Tulane	Dec. 10, 1964	34	Charlie Scott		Feb. 12, 1968
				1		NC State	*
47	Lennie Rosenbluth	Furman	Dec. 4, 1956	34	Bobby Lewis	at NYU	Feb. 9, 1966
				34	Bobby Lewis	at Wake Forest	Jan. 5, 1966
*45	Lennie Rosenbluth	vs. Clemson	March 7, 1957 in Raleigh	34	Bobby Lewis	William & Mary	Dec. 4, 1965
45	Lennie Rosenbluth	William & Mary	Feb. 7, 1956	*34	Billy Cunningham	vs. South Carolina	March 5, 1964 in Raleigh
45	Lennie Rosenbluth	at Clemson	Jan. 14, 1956	34	Lennie Rosenbluth	Clemson	Jan. 11, 1957
45	George Glamack	Clemson	Feb. 10, 1941	34	Lennie Rosenbluth	at Virginia	Feb. 11, 1956
					0 1 1411 ::		F + 0 0010
43	Charlie Scott	Wake Forest	Jan. 17, 1970	33	Coby White	Miami	Feb. 9, 2019
43	Bobby Lewis	Richmond	Dec. 8, 1965	33	Coby White	vs. Texas	Nov. 22, 2018 in Las Vegas
				33	Luke Maye	at NC State	Feb. 10, 2018
42	Shammond Williams	at Georgia Tech	Feb. 8, 1998		Tyler Hansbrough	vs. Michigan State	
				33	Joseph Forte	Virginia	Jan. 24, 2001
41	Kenny Smith	at Clemson	Jan. 28, 1987	33	Antawn Jamison	Duke	March 2, 1997
*41	Charlie Scott	vs. Virginia	March 5, 1970 in Charlotte	*33	Rasheed Wallace	vs. Maryland	March 11, 1995 in Greensboro
		•		33	Brad Daugherty	at Fordham	Jan. 9, 1986
*40	Harrison Barnes	vs. Clemson	March 12, 2011 in Greensboro	33	Al Wood	Virginia	Feb. 3, 1981
40	Tyler Hansbrough	Georgia Tech	Feb. 15, 2006	33	Al Wood	vs. Virginia Tech	Feb. 3, 1979 in Charlotte
*40	Charlie Scott	vs. Duke	March 8, 1969 in Charlotte	33	Charlie Scott	NC State	Feb. 9, 1970
40	Billy Cunningham	Maryland	Jan. 13, 1964	33	Larry Miller	vs. Oregon State	Dec. 30, 1967 in Portland, Ore.
40	Lennie Rosenbluth	at Duke	March 1, 1957	33	Bobby Lewis	vs. South Carolina	Feb. 19, 1966 in Charlotte
. •			· · · -,	33	Bobby Lewis	vs. Utah	Dec. 30, 1965 in Raleigh
39	Brice Johnson	at Florida State	Jan. 4, 2016	33	Bobby Lewis	at Vanderbilt	Dec. 11, 1965
39	Tyler Hansbrough	Clemson	Feb. 10, 2008	33	Larry Miller	at Ohio State	Dec. 6, 1965
39	Michael Jordan	vs. Georgia Tech	Jan. 29, 1983 in Greensboro	33	Billy Cunningham	at Virginia	Jan. 16, 1965
	Al Wood	vs. Virginia	March 28, 1981 in Philadelphia	33	Billy Cunningham	vs. Clemson	Feb. 14, 1964 in Charlotte
39	Dennis Wuycik	0	Dec. 12, 1970 in Charlotte	33	Billy Cunningham	Wake Forest	Feb. 8, 1964
^39		vs. Creighton vs. Canisius		33	Billy Cunningham	Maryland	Feb. 7, 1963
			March 15, 1957 in Philadelphia	33	Billy Cunningham	at Virginia	Jan. 19, 1963
39	Lennie Rosenbluth	at William & Mary	Dec. 11, 1954	33	Lennie Rosenbluth	Wake Forest	Feb. 15, 1956
20	Lancada Frants	Tules	N 11 2000	33	George Glamack	Lehigh	Jan. 2, 1941
38	Joseph Forte	Tulsa	Nov. 11, 2000		acorge alamaek	Lombii	3411. 2, 13 11
38	Larry Miller	Virginia	Jan. 28, 1967	32	Cameron Johnson	at Clemson	Jan. 30, 2018
38	Billy Cunningham	Virginia	Feb. 23, 1965	32	Luke Maye	Boston College	Jan. 9, 2018
*38	Lennie Rosenbluth	vs. South Carolina	March 9, 1957 in Raleigh	32	Marcus Paige	vs. Louisville	Nov. 24, 2013 in Uncasville, Conn.
0.7	B		5 L 0 1000		Tyler Zeller	vs. Long Island	March 18, 2011 in Charlotte
37	Bobby Lewis	Wake Forest	Feb. 3, 1966	32	Tyler Hansbrough	at NC State	Feb. 20, 2008
37	York Larese	vs. Duke	Dec. 29, 1959 in Raleigh	32	Sean May	Florida State	March 3, 2005
37	Lennie Rosenbluth	South Carolina	Dec. 9, 1954		Shammond Williams		
							March 14, 1998 in Hartford, Conn.
36	Wayne Ellington	at Clemson	Jan. 6, 2008	32	Michael Jordan	NC State	Feb. 18, 1984
36	Joseph Forte	Florida State	Feb. 22, 2001	32	Michael Jordan	at Duke	March 5, 1983
36	Antawn Jamison	Maryland	Feb. 14, 1998	32	Michael Jordan	Duke	Jan. 22, 1983
36	Antawn Jamison	at NC State	Jan. 21, 1998	*32		vs. Duke	Feb. 29, 1980 in Greensboro
36	Antawn Jamison	Pittsburgh	Nov. 29, 1996	32	Al Wood	vs. Niagara	Dec. 30, 1978 in Rochester, N.Y.
36	Sam Perkins	at Virginia	Jan. 15, 1983	32	Phil Ford	at NC State	Jan. 19, 1977 in Raleigh
^36	Mitch Kupchak	vs. Boston College	March 22, 1975 in Providence, R.I.	32	Charlie Scott	vs. Clemson	Feb. 13, 1970 in Charlotte
36	Charlie Scott	at Tulane	Dec. 20, 1969	32	Charlie Scott	vs. Rice	Jan. 3, 1970 in Charlotte
36	Bobby Lewis	at NC State	Feb. 14, 1967	^32		vs. Davidson	March 15, 1969 in College Park, Md.
36	Billy Cunningham	vs. Clemson	Feb. 20, 1965 in Charlotte	32	Larry Miller	at Virginia Tech	Feb. 10, 1968
36	York Larese	at South Carolina	Feb. 8, 1961		Larry Miller	vs. Duke	March 11, 1967 in Greensboro
36	Lennie Rosenbluth	vs. Utah	Dec. 27, 1956 in Raleigh	32	Bobby Lewis	vs. Princeton	Dec. 27, 1965 in Greensboro
				32	Larry Miller	Richmond	Dec. 8, 1965
35	Garrison Brooks	Georgia Tech	Jan. 4, 2020	32	Charlie Shaffer	at Tulane	Dec. 16, 1963 in New Orleans
35	Marcus Paige	at NC State	Feb. 26, 2014	32	Billy Cunningham	at Kentucky	Dec. 9, 1963
35	Tyler Hansbrough	at Miami	Jan. 23, 2008	32	Billy Cunningham	Wake Forest	Feb. 9, 1963
35	Antawn Jamison	Duke	Feb. 5, 1998	32	Doug Moe	at Duke	Feb. 6, 1959
35	Hubert Davis	at Duke	March 8, 1992	32	York Larese	Maryland	Feb. 4, 1959
35	Mitch Kupchak	at Tulane	Feb. 14, 1976	32	Tommy Kearns	Clemson	Dec. 7, 1957
35	Charlie Scott	at Clemson	Jan. 15, 1970	32	Pete Brennan	at NC State	Feb. 18, 1958
	Charlie Scott	vs. Drake	March 22, 1969 in Louisville, Ky.	32	Pete Brennan	Wake Forest	Jan. 4, 1958
35	Bobby Lewis	Virginia	Feb. 22, 1966	32	Lennie Rosenbluth	vs. Duke	Dec. 28, 1956 in Raleigh
35	Bobby Lewis	Wake Forest	Feb. 9, 1965	32	Lennie Rosenbluth	Virginia	Jan. 11, 1955
35	Billy Cunningham	Wake Forest	Feb. 9, 1965	32	Jim Jordan	Greensboro O.R.D.	Feb. 5, 1946
35	Bobby Lewis	at Virginia	Jan. 16, 1965	32	George Glamack	Wake Forest	Jan. 14, 1941
35	Billy Cunningham	at Wake Forest	Jan. 6, 1965				
35	Lennie Rosenbluth	Duke	Feb. 9, 1957	31	Luke Maye	NC State	Feb. 5, 2019
*35	Lennie Rosenbluth	vs. Virginia	March 1, 1956 in Raleigh	31	Joel Berry II	Miami	Feb. 27, 2018
35	Lennie Rosenbluth	vs. Villanova	Dec. 29, 1955 in Raleigh	31	Luke Maye	NC State	Jan. 27, 2018
55	Ferring Moseupinful	vo. viiiaiiova	Doo. 25, 1505 III Maleigh	31	Joel Berry II	at Clemson	Jan. 3, 2017
34	Cole Anthony	Notre Dame	Nov. 6, 2019	31	Tyler Zeller	Appalachian State	Dec. 17, 2011
				31	Tyler Hansbrough	at NC State	Jan. 31, 2009
34	Coby White	Syracuse	Feb. 26, 2019	31	Rashad McCants	at Georgia Tech	Feb. 10, 2004
34 34	Justin Jackson	vs. Kentucky	Dec. 17, 2016 in Las Vegas	31	Antawn Jamison	at Georgia Tech	Feb. 8, 1998
34 34	Wayne Ellington	Maryland	Feb. 3, 2009	31	Antawn Jamison	at Maryland	Jan. 6, 1996
34	Tyler Hansbrough	vs. Notre Dame	Nov. 26, 2008 in Lahaina, Maui	31	Scott Williams	Virginia	Jan. 13, 1990
34	Hubert Davis	at Florida State	Feb. 27, 1992	"	_ cocc . minums		10, 100



LUKE MAYE is the only Tar Heel to score 30 points at both NC State and Duke. He had 33 in Raleigh in 2018 and 30 at Duke in 2019.

31 ^31 31 31 31 31 31 31 31 31 31	J.R. Reid Brad Daugherty Brad Daugherty Sam Perkins Mike O'Koren Phil Ford Mike O'Koren Walter Davis Mitch Kupchak Walter Davis George Karl Robert McAdoo Charlie Scott Larry Miller Bobby Lewis Larry Miller Larry M	Chattanooga vs. Notre Dame NC State vs. Wake Forest UCLA at St. John's vs. Virginia Tech vs. BYU vs. UNLV vs. Wake Forest at Houston Duke Virginia NC State at Wake Forest vs. Wake Forest vs. Boston College vs. Wake Forest vs. Boston College vs. Wake Forest vs. Wake Forest vs. Forest vs. Furman vs. Vanderbilt at Maryland at Luke south Carolina at Maryland vs. Dartmouth NC State	Nov. 18, 1988 March 19, 1987 in E. Rutherford, N.J. Jan. 18, 1987 Jan. 11, 1986 in Greensboro Nov. 24, 1985 Dec. 29, 1983 Feb. 4, 1978 in Charlotte Dec. 28, 1977 in Honolulu, Hawai'i March 26, 1977 in Atlanta March 6, 1975 in Greensboro Dec. 7, 1974 March 2, 1974 Jan. 25, 1973 Feb. 5, 1970 March 7, 1968 in Charlotte March 18, 1967 in College Park, Md. March 10, 1967 in Greensboro Jan. 2, 1967 Dec. 14, 1964 in Greensboro Feb. 18, 1964 Feb. 23, 1963 Dec. 16, 1960 Dec. 12, 1957 in Charlotte March 22, 1957 in Charlotte March 22, 1957 in Charlotte March 22, 1956 Dec. 10, 1955 Feb. 12, 1955 March 22, 1941 in Madison, Wis. Feb. 12, 1941
30	Garrison Brooks	NC State	Feb. 25, 2020
30	Luke Maye	at Duke	Feb. 20, 2019
30	Marcus Paige	at Florida State	Jan. 4, 2016
30	Tyler Zeller	Maryland	Feb. 29, 2012
30	Rashad McCants	Clemson	March 2, 2004
30	Rasheed Wallace	Pittsburgh	Nov. 29, 1994
30	Hubert Davis	NC State	Feb. 22, 1992
30	Hubert Davis	Wake Forest	Feb. 8, 1992
30	Steve Bucknall	Clemson	Feb. 1, 1989
30	J.R. Reid	LaSalle	Jan. 9, 1988
30	J.R. Reid	at Illinois	Dec. 19, 1987
30	Brad Daugherty	Wake Forest	Feb. 20, 1985
30	Sam Perkins	at Clemson	Feb. 2, 1983

30 *30 30 30 30 30 30 30 30 30 30 30 30 30 3	Sam Perkins Phil Ford Phil Ford Phil Ford Phil Ford Mitch Kupchak Phil Ford Mitch Kupchak Robert McAdoo Dennis Wuycik Dave Chadwick Dennis Wuycik Charlie Scott Bill Bunting Charlie Scott Bill Bunting Larry Miller Larry Miller Bobby Lewis Billy Cunningham Billy Cunningham Billy Cunningham Billy Cunningham Billy Cunningham Hork Larese York Larese York Larese Lennie Rosenbluth Cerrimaldi George Glamack	vs. Rutgers vs. Wake Forest Virginia vs. NC State vs. Tulane at Detroit Wake Forest vs. Wake Forest vs. Utah vs. Louisville at NC State Clemson Virginia Maryland at Georgia Tech Virginia Tech at Clemson Virginia Tech at Ohio State at Maryland vs. Vanderbilt Virginia Tech vs. South Carolina at Wake Forest vs. Villanova at Wake Forest Virginia vs. Dartmouth vs. South Carolina vs. South Carolina vs. South Carolina vs. Southern Cal Clemson Virginia at The Citadel Washington & Lee	Dec. 22, 1980 in Charlotte March 2, 1978 in Greensboro Feb. 18, 1978 Dec. 3, 1977 in Greensboro Feb. 12, 1977 in Greensboro Feb. 4, 1976 Jan. 14, 1976 Jan. 14, 1976 Jan. 2, 1976 in Greensboro Dec. 28, 1974 in Greensboro March 25, 1972 in Los Angeles Feb. 8, 1971 Jan. 14, 1971 Dec. 15, 1970 Feb. 3, 1970 Feb. 1, 1969 Jan. 11, 1969 Jan. 11, 1969 Jan. 13, 1968 Dec. 2, 1967 Dec. 6, 1965 Jan. 30, 1965 Dec. 14, 1964 in Greensboro Jan. 18, 1964 Feb. 17, 1961 in Charlotte Feb. 11, 1961 Dec. 30, 1960 in Raleigh Feb. 26, 1957 Jan. 12, 1957 Dec. 21, 1956 in Boston Jan. 13, 1956 in Charlotte Dec. 27, 1954 in Raleigh Dec. 4, 1954 Jan. 11, 1955 Dec. 1, 1951 Feb. 17, 1941
--	--	--	--

REBOUNDS (15 or more)

No. 30	Player Rusty Clark	Opponent Maryland	Date and Site Feb. 21, 1968
28	Billy Cunningham	Maryland	Jan. 13, 1964
27	Billy Cunningham	vs. Clemson	Feb. 16, 1963 in Charlotte
25 25 25 25 25	Billy Cunningham Billy Cunningham Billy Cunningham Lennie Rosenbluth Lennie Rosenbluth	Tulane vs. South Carolina Virginia Tech Virginia South Carolina	Dec. 10, 1964 Feb. 15, 1964 in Charlotte Jan. 18, 1964 Jan. 11, 1955 Dec. 9, 1954
24 24	Sean May Billy Cunningham	Duke at Georgia	March 6, 2005 Dec. 3, 1964
23 23 23 23 23 23 23	Brice Johnson Billy Cunningham Pete Brennan Paul Likins Lennie Rosenbluth Paul Likins	at Florida State Virginia at Clemson Clemson Clemson South Carolina	Jan. 4, 2016 Feb. 20, 1963 Jan. 18, 1958 Dec. 4, 1955 Dec. 4, 1955 Dec. 12, 1953
^22 22 22 22	Tyler Zeller Billy Cunningham Pete Brennan Lennie Rosenbluth	vs. Ohio at Maryland Wake Forest William & Mary	March 23, 2012 in St. Louis Feb. 18, 1964 Jan. 4, 1958 Feb. 7, 1956
21 21 21 21 21 21 21 21 21 21 21 21	Brice Johnson Tyler Hansbrough Sean May Sean May Mitch Kupchak Bobby Jones Billy Cunningham Billy Cunningham Doug Moe Lee Shaffer Lennie Rosenbluth	at Duke at Florida State Duke Akron at Tulane Duke vs. South Carolina vs. South Carolina at Virginia vs. Clemson Virginia	*
20 20 20 20 20 20 20 20 20	Luke Maye Serge Zwikker Antawn Jamison Mike O'Koren Mitch Kupchak Billy Cunningham Billy Cunningham Jim Hudock	at Boston College vs. USC at Virginia Duke Clemson at Kentucky at Duke South Carolina	March 5, 2019 Dec. 7, 1996 in Charlotte Jan. 17, 1996 Jan. 13, 1979 Jan. 9, 1975 Dec. 9, 1963 Feb. 2, 1963 Jan. 15, 1962



KENNEDY MEEKS grabbed a career-high 17 rebounds in the 2017 NCAA South Regional championship game against Kentucky. He went on to average 12.0 rebounds in the Final Four where UNC won its sixth NCAA Tourney title.

20 19 19 19 ^19 19 19 19 19 19 19	Rusty Clark Billy Cunningham Doug Moe Doug Moe	vs. Notre Dame Duke Kentucky Wake Forest vs. Louisville Tulane Wake Forest Clemson vs. Clemson vs. South Carolina at William & Mary Furman vs. South Carolina	Jan. 2, 1960 in Charlotte Feb. 17, 2016 Dec. 4, 2004 Jan. 14, 1976 March 25, 1972 in Los Angeles Dec. 9, 1966 Feb. 9, 1965 Jan. 31, 1961 Feb. 19, 1960 in Charlotte March 9, 1957 in Raleigh Jan. 8, 1957 Dec. 4, 1956 Jan. 13, 1956 in Charlotte
*18 ^18 18 18 18	Tyler Hansbrough Sean May Antawn Jamison	Boston College at Wake Forest vs. Duke Duke at Duke vs. Duke vs. Wake Forest vs. Texas A&M Virginia at Princeton vs. Bowling Green vs. Princeton vs. Boston College vs. NYU NC State vs. Clemson vs. Notre Dame at Tulane at Clemson at Maryland Clemson vs. Villanova at Creighton LSU vs. South Carolina	Jan. 9, 2018 Jan. 31, 2012 March 13 2011 in Greensboro Feb. 6, 2008 Feb. 9, 2005 March 8, 1998 in Greensboro March 8, 1998 in Atlanta March 9, 1980 in Denton, Texas Feb. 21, 1976 Dec. 6, 1971 Dec. 30, 1969 in Greensboro Dec. 30, 1968 in New York City March 18, 1967 in College Park, Md. Dec. 17, 1966 in Greensboro Jan. 13, 1965 Feb. 14, 1964 in Charlotte Jan. 4, 1964 in Greensboro Dec. 16, 1963 Dec. 3, 1963 Jan. 14, 1963 Dec. 3, 1963 Jan. 14, 1964 Dec. 30, 1960 in Raleigh Dec. 19, 1960 Feb. 20, 1960 in Charlotte
17 17 ^17 17 17 17 17 17 17	Luke Maye Luke Maye Kennedy Meeks Brice Johnson Brice Johnson John Henson John Henson John Henson John Henson Tyler Hansbrough	at NC State at Davidson vs. Kentucky at Virginia Tech East Carolina Duke NC State Wisconsin Lipscomb Duke	Feb. 10, 2018 Dec. 1, 2017 in Charlotte March 26, 2017 Jan. 24, 2016 Dec. 7, 2014 Feb. 8, 2012 Jan. 26, 2012 Nov. 30, 2011 Nov. 12, 2010 March 4, 2007

	^17	Sean May	vs. Iowa State	March 20, 2005 in Charlotte
	17	Brendan Haywood	at Maryland	Feb. 26, 2000
	17	Ademola Okulaja	FIU	Nov. 16, 1998
П	17 17	Antawn Jamison Eric Montross	at Georgia Tech	Feb. 15, 1997
		Eric Montross	Clemson vs. Georgia Tech	Jan. 15, 1994 March 14, 1993 in Charlotte
	17	Sam Perkins	LSU	Jan. 29, 1984
	17	Sam Perkins	vs. Oklahoma	Dec. 29, 1982 in Honolulu
		Al Wood	vs. Kansas State	March 21, 1981 in Salt Lake City
П	17	Al Wood	at Wake Forest	Jan. 22, 1981
	17 17	Mitch Kupchak Mitch Kupchak	at Detroit at Virginia	Feb. 4, 1976 Feb. 22, 1975
	17	Bobby Jones	vs. Nebraska	Jan. 6, 1973 in Greensboro
	17	Lee Dedmon	Florida State	Feb. 22, 1971
Н	17	Lee Dedmon	vs. Rice	Jan. 3, 1970 in Charlotte
Ш	17	Lee Dedmon Rusty Clark	at Wake Forest vs. Davidson	Jan. 18, 1969 March 16, 1969 in College Bark, Md.
	17	Rusty Clark	Virginia Tech	March 16, 1968 in College Park, Md. Dec. 2, 1967
	17	Rusty Clark	NC State	Jan. 11, 1967
	17	Larry Miller	vs. Clemson	Feb. 18, 1966 in Charlotte
	17	Larry Miller	NC State	Jan. 13, 1966
	17 17	Billy Cunningham Billy Cunningham	Virginia Virginia	Feb. 23, 1965 Feb. 3, 1964
	17	Billy Cunningham	South Carolina	Dec. 2, 1963
	17	Billy Cunningham	Yale	Jan. 2, 1963
	17	Billy Cunningham	at Kentucky	Dec. 17, 1962
	17	Jim Hudock	vs. South Carolina	Feb. 17, 1961 in Charlotte
	17 17	Doug Moe Doug Moe	Duke LSU	Dec. 31, 1960 in Raleigh Dec. 5, 1960
	*17		vs. Virginia	March 3, 1960 in Raleigh
	17	Pete Brennan	vs. Michigan State	March 22, 1957 in Kansas City, Mo.
		Lennie Rosenbluth	vs. Yale	March 12, 1957 in New York City
	17	Lennie Rosenbluth	Furman	Dec. 4, 1956
	17 17	Joe Quigg Lennie Rosenbluth	at Clemson at Maryland	Jan. 14, 1956 Dec. 17, 1955
	17	Bud Maddie	South Carolina	Dec. 12, 1953
	16 16	Day'Ron Sharpe Armando Bacot	at Miami Virginia	Jan. 5, 2021 Feb. 15, 2020
	16	Luke Maye	Duke	March 9, 2019
	16	Luke Maye	Gonzaga	Dec. 15, 2018
	16	Luke Maye	vs. Arkansas	Nov. 24, 2017 in Portland, Ore.
	16	Kennedy Meeks	at Clemson	Jan. 3, 2017
	16 16	Kennedy Meeks Brice Johnson	vs. Wisconsin UNCG	Nov. 23, 2016 in Lahaina, Maui Dec. 28, 2015
	16	John Henson	at Virginia Tech	Jan. 19, 2012
	^16	Harrison Barnes	vs. Long Island	March 18, 2011 in Charlotte
	16	John Henson	NC State	Jan. 29, 2011
				5.1. 7. 0010
- 1	16 16	Ed Davis	at Maryland	Feb. 7, 2010
	16	Ed Davis	at Coll. of Charleston	Feb. 7, 2010 Jan. 4, 2010
			,	Feb. 7, 2010
	16 16 16 16	Ed Davis Sean May Sean May Jason Capel	at Coll. of Charleston Virginia Miami Texas A&M	Feb. 7, 2010 Jan. 4, 2010 Feb. 16, 2005 Jan. 7, 2004 Dec. 30, 2001
	16 16 16 16	Ed Davis Sean May Sean May Jason Capel Jason Capel	at Coll. of Charleston Virginia Miami Texas A&M vs. St. Joseph's	Feb. 7, 2010 Jan. 4, 2010 Feb. 16, 2005 Jan. 7, 2004 Dec. 30, 2001 Dec. 22, 2001 in Charlotte
	16 16 16 16 16	Ed Davis Sean May Sean May Jason Capel Jason Capel Joseph Forte	at Coll. of Charleston Virginia Miami Texas A&M vs. St. Joseph's Duke	Feb. 7, 2010 Jan. 4, 2010 Feb. 16, 2005 Jan. 7, 2004 Dec. 30, 2001 Dec. 22, 2001 in Charlotte Feb. 1, 2001
	16 16 16 16	Ed Davis Sean May Sean May Jason Capel Jason Capel	at Coll. of Charleston Virginia Miami Texas A&M vs. St. Joseph's	Feb. 7, 2010 Jan. 4, 2010 Feb. 16, 2005 Jan. 7, 2004 Dec. 30, 2001 Dec. 22, 2001 in Charlotte
	16 16 16 16 16 16 16 16 ^16	Ed Davis Sean May Sean May Jason Capel Jason Capel Joseph Forte Brendan Haywood Antawn Jamison Antawn Jamison	at Coll. of Charleston Virginia Miami Texas A&M vs. St. Joseph's Duke Virginia Maryland vs. Colorado	Feb. 7, 2010 Jan. 4, 2010 Feb. 16, 2005 Jan. 7, 2004 Dec. 30, 2001 Dec. 22, 2001 in Charlotte Feb. 1, 2001 Jan. 21, 1999 Feb. 14, 1998 March 15, 1997 in Winston-Salem
	16 16 16 16 16 16 16 ^16 *16	Ed Davis Sean May Sean May Jason Capel Jason Capel Joseph Forte Brendan Haywood Antawn Jamison Antawn Jamison Rasheed Wallace	at Coll. of Charleston Virginia Miami Texas A&M vs. St. Joseph's Duke Virginia Maryland vs. Colorado vs. Florida State	Feb. 7, 2010 Jan. 4, 2010 Feb. 16, 2005 Jan. 7, 2004 Dec. 30, 2001 Dec. 22, 2001 in Charlotte Feb. 1, 2001 Jan. 21, 1999 Feb. 14, 1998 March 15, 1997 in Winston-Salem March 11, 1994 in Charlotte
	16 16 16 16 16 16 16 ^16 *16 *16	Ed Davis Sean May Sean May Jason Capel Jason Capel Joseph Forte Brendan Haywood Antawn Jamison Antawn Jamison Rasheed Wallace Rasheed Wallace	at Coll. of Charleston Virginia Miami Texas A&M vs. St. Joseph's Duke Virginia Maryland vs. Colorado vs. Florida State Marshall	Feb. 7, 2010 Jan. 4, 2010 Feb. 16, 2005 Jan. 7, 2004 Dec. 30, 2001 Dec. 22, 2001 in Charlotte Feb. 1, 2001 Jan. 21, 1999 Feb. 14, 1998 March 15, 1997 in Winston-Salem March 11, 1994 in Charlotte Jan. 2, 1994
	16 16 16 16 16 16 16 ^16 *16	Ed Davis Sean May Sean May Jason Capel Jason Capel Joseph Forte Brendan Haywood Antawn Jamison Antawn Jamison Rasheed Wallace Rasheed Wallace George Lynch	at Coll. of Charleston Virginia Miami Texas A&M vs. St. Joseph's Duke Virginia Maryland vs. Colorado vs. Florida State	Feb. 7, 2010 Jan. 4, 2010 Feb. 16, 2005 Jan. 7, 2004 Dec. 30, 2001 Dec. 22, 2001 in Charlotte Feb. 1, 2001 Jan. 21, 1999 Feb. 14, 1998 March 15, 1997 in Winston-Salem March 11, 1994 in Charlotte
	16 16 16 16 16 16 *16 *16 16 16 16 16 16	Ed Davis Sean May Sean May Jason Capel Jason Capel Joseph Forte Brendan Haywood Antawn Jamison Antawn Jamison Rasheed Wallace Rasheed Wallace George Lynch George Lynch	at Coll. of Charleston Virginia Miami Texas A&M vs. St. Joseph's Duke Virginia Maryland vs. Colorado vs. Florida State Marshall vs. Michigan	Feb. 7, 2010 Jan. 4, 2010 Feb. 16, 2005 Jan. 7, 2004 Dec. 30, 2001 Dec. 22, 2001 in Charlotte Feb. 1, 2001 Jan. 21, 1999 Feb. 14, 1998 March 15, 1997 in Winston-Salem March 11, 1994 in Charlotte Jan. 2, 1994 Dec. 29, 1992 in Honolulu Dec. 22, 1992 March 15, 1986 in Ogden, Utah
	16 16 16 16 16 16 *16 *16 *16 16 16 16	Ed Davis Sean May Sean May Jason Capel Jason Capel Joseph Forte Brendan Haywood Antawn Jamison Antawn Jamison Rasheed Wallace Rasheed Wallace George Lynch George Lynch Joe Wolf Brad Daugherty	at Coll. of Charleston Virginia Miami Texas A&M vs. St. Joseph's Duke Virginia Maryland vs. Colorado vs. Florida State Marshall vs. Michigan at Ohio State vs. UAB at Duke	Feb. 7, 2010 Jan. 4, 2010 Feb. 16, 2005 Jan. 7, 2004 Dec. 30, 2001 Dec. 22, 2001 in Charlotte Feb. 1, 2001 Jan. 21, 1999 Feb. 14, 1998 March 15, 1997 in Winston-Salem March 11, 1994 in Charlotte Jan. 2, 1994 Dec. 29, 1992 in Honolulu Dec. 22, 1992 March 15, 1986 in Ogden, Utah March 2, 1986
	16 16 16 16 16 16 *16 *16 16 16 16 16 16	Ed Davis Sean May Sean May Jason Capel Jason Capel Joseph Forte Brendan Haywood Antawn Jamison Antawn Jamison Rasheed Wallace Rasheed Wallace George Lynch George Lynch Joe Wolf Brad Daugherty Brad Daugherty	at Coll. of Charleston Virginia Miami Texas A&M vs. St. Joseph's Duke Virginia Maryland vs. Colorado vs. Florida State Marshall vs. Michigan at Ohio State vs. UAB at Duke Clemson	Feb. 7, 2010 Jan. 4, 2010 Feb. 16, 2005 Jan. 7, 2004 Dec. 30, 2001 Dec. 22, 2001 in Charlotte Feb. 1, 2001 Jan. 21, 1999 Feb. 14, 1998 March 15, 1997 in Winston-Salem March 11, 1994 in Charlotte Jan. 2, 1994 Dec. 29, 1992 in Honolulu Dec. 22, 1992 March 15, 1986 in Ogden, Utah March 2, 1986 Feb. 23, 1985
	16 16 16 16 16 16 *16 *16 16 16 16 16 16 16	Ed Davis Sean May Sean May Jason Capel Jason Capel Joseph Forte Brendan Haywood Antawn Jamison Antawn Jamison Rasheed Wallace Rasheed Wallace George Lynch George Lynch Joe Wolf Brad Daugherty Brad Daugherty James Worthy	at Coll. of Charleston Virginia Miami Texas A&M vs. St. Joseph's Duke Virginia Maryland vs. Colorado vs. Florida State Marshall vs. Michigan at Ohio State vs. UAB at Duke Clemson Detroit	Feb. 7, 2010 Jan. 4, 2010 Feb. 16, 2005 Jan. 7, 2004 Dec. 30, 2001 Dec. 22, 2001 in Charlotte Feb. 1, 2001 Jan. 21, 1999 Feb. 14, 1998 March 15, 1997 in Winston-Salem March 11, 1994 in Charlotte Jan. 2, 1994 Dec. 29, 1992 in Honolulu Dec. 22, 1992 March 15, 1986 in Ogden, Utah March 2, 1986 Feb. 23, 1985 Dec. 15, 1979
	16 16 16 16 16 16 *16 *16 16 16 16 16 16	Ed Davis Sean May Sean May Jason Capel Jason Capel Joseph Forte Brendan Haywood Antawn Jamison Antawn Jamison Rasheed Wallace Rasheed Wallace George Lynch George Lynch Joe Wolf Brad Daugherty Brad Daugherty	at Coll. of Charleston Virginia Miami Texas A&M vs. St. Joseph's Duke Virginia Maryland vs. Colorado vs. Florida State Marshall vs. Michigan at Ohio State vs. UAB at Duke Clemson	Feb. 7, 2010 Jan. 4, 2010 Feb. 16, 2005 Jan. 7, 2004 Dec. 30, 2001 Dec. 22, 2001 in Charlotte Feb. 1, 2001 Jan. 21, 1999 Feb. 14, 1998 March 15, 1997 in Winston-Salem March 11, 1994 in Charlotte Jan. 2, 1994 Dec. 29, 1992 in Honolulu Dec. 22, 1992 March 15, 1986 in Ogden, Utah March 2, 1986 Feb. 23, 1985
-	16 16 16 16 16 16 16 *16 *16 16 16 16 16 16 16	Ed Davis Sean May Sean May Jason Capel Jason Capel Joseph Forte Brendan Haywood Antawn Jamison Antawn Jamison Rasheed Wallace Rasheed Wallace George Lynch Joe Wolf Brad Daugherty James Worthy Bobby Jones Bobby Jones Bobby Jones	at Coll. of Charleston Virginia Miami Texas A&M vs. St. Joseph's Duke Virginia Maryland vs. Colorado vs. Florida State Marshall vs. Michigan at Ohio State vs. UAB at Duke Clemson Detroit East Tenn. State vs. Virginia Tech Biscayne	Feb. 7, 2010 Jan. 4, 2010 Feb. 16, 2005 Jan. 7, 2004 Dec. 30, 2001 Dec. 22, 2001 in Charlotte Feb. 1, 2001 Jan. 21, 1999 Feb. 14, 1998 March 15, 1997 in Winston-Salem March 11, 1994 in Charlotte Jan. 2, 1994 Dec. 29, 1992 in Honolulu Dec. 22, 1992 March 15, 1986 in Ogden, Utah March 2, 1986 Feb. 23, 1985 Dec. 15, 1979 Dec. 5, 1973 Dec. 9, 1972 in Charlotte Nov. 25, 1972
	16 16 16 16 16 16 *16 *16 16 16 16 16 16 16 16 16	Ed Davis Sean May Sean May Jason Capel Jason Capel Joseph Forte Brendan Haywood Antawn Jamison Rasheed Wallace Rasheed Wallace George Lynch George Lynch Joe Wolf Brad Daugherty Brad Daugherty James Worthy Bobby Jones Bobby Jones Robert McAdoo	at Coll. of Charleston Virginia Miami Texas A&M vs. St. Joseph's Duke Virginia Maryland vs. Colorado vs. Florida State Marshall vs. Michigan at Ohio State vs. UAB at Duke Clemson Detroit East Tenn. State vs. Virginia Tech Biscayne at Maryland	Feb. 7, 2010 Jan. 4, 2010 Feb. 16, 2005 Jan. 7, 2004 Dec. 30, 2001 Dec. 22, 2001 in Charlotte Feb. 1, 2001 Jan. 21, 1999 Feb. 14, 1998 March 15, 1997 in Winston-Salem March 11, 1994 in Charlotte Jan. 2, 1994 Dec. 29, 1992 in Honolulu Dec. 22, 1992 March 15, 1986 in Ogden, Utah March 2, 1986 Feb. 23, 1985 Dec. 15, 1979 Dec. 5, 1973 Dec. 9, 1972 in Charlotte Nov. 25, 1972 Feb. 16, 1972
	16 16 16 16 16 16 16 *16 16 16 16 16 16 16 16 16 16	Ed Davis Sean May Sean May Jason Capel Jason Capel Joseph Forte Brendan Haywood Antawn Jamison Antawn Jamison Rasheed Wallace Rasheed Wallace George Lynch George Lynch Joe Wolf Brad Daugherty Brad Daugherty James Worthy Bobby Jones Bobby Jones Bobby Jones Robert McAdoo Lee Dedmon	at Coll. of Charleston Virginia Miami Texas A&M vs. St. Joseph's Duke Virginia Maryland vs. Colorado vs. Florida State Marshall vs. Michigan at Ohio State vs. UAB at Duke Clemson Detroit East Tenn. State vs. Virginia Tech Biscayne at Maryland at Duke	Feb. 7, 2010 Jan. 4, 2010 Feb. 16, 2005 Jan. 7, 2004 Dec. 30, 2001 Dec. 22, 2001 in Charlotte Feb. 1, 2001 Jan. 21, 1999 Feb. 14, 1998 March 15, 1997 in Winston-Salem March 11, 1994 in Charlotte Jan. 2, 1994 Dec. 29, 1992 in Honolulu Dec. 22, 1992 March 15, 1986 in Ogden, Utah March 2, 1986 Feb. 23, 1985 Dec. 15, 1979 Dec. 5, 1973 Dec. 9, 1972 in Charlotte Nov. 25, 1972 Feb. 16, 1972 March 6, 1971
-	16 16 16 16 16 16 *16 *16 16 16 16 16 16 16 16 16	Ed Davis Sean May Sean May Jason Capel Jason Capel Joseph Forte Brendan Haywood Antawn Jamison Rasheed Wallace Rasheed Wallace George Lynch George Lynch Joe Wolf Brad Daugherty Brad Daugherty James Worthy Bobby Jones Bobby Jones Robert McAdoo	at Coll. of Charleston Virginia Miami Texas A&M vs. St. Joseph's Duke Virginia Maryland vs. Colorado vs. Florida State Marshall vs. Michigan at Ohio State vs. UAB at Duke Clemson Detroit East Tenn. State vs. Virginia Tech Biscayne at Maryland	Feb. 7, 2010 Jan. 4, 2010 Feb. 16, 2005 Jan. 7, 2004 Dec. 30, 2001 Dec. 22, 2001 in Charlotte Feb. 1, 2001 Jan. 21, 1999 Feb. 14, 1998 March 15, 1997 in Winston-Salem March 11, 1994 in Charlotte Jan. 2, 1994 Dec. 29, 1992 in Honolulu Dec. 22, 1992 March 15, 1986 in Ogden, Utah March 2, 1986 Feb. 23, 1985 Dec. 15, 1979 Dec. 5, 1973 Dec. 9, 1972 in Charlotte Nov. 25, 1972 Feb. 16, 1972
	16 16 16 16 16 16 16 16 16 16 16 16 16 1	Ed Davis Sean May Sean May Jason Capel Jason Capel Joseph Forte Brendan Haywood Antawn Jamison Rasheed Wallace Rasheed Wallace George Lynch Joe Wolf Brad Daugherty Brad Daugherty James Worthy Bobby Jones Bobby Jones Bobby Jones Robert McAdoo Lee Dedmon Bill Bunting Rusty Clark Larry Miller	at Coll. of Charleston Virginia Miami Texas A&M vs. St. Joseph's Duke Virginia Maryland vs. Colorado vs. Florida State Marshall vs. Michigan at Ohio State vs. UAB at Duke Clemson Detroit East Tenn. State vs. Virginia Tech Biscayne at Maryland at Duke Duke at Kentucky vs. St. Bonaventure	Feb. 7, 2010 Jan. 4, 2010 Feb. 16, 2005 Jan. 7, 2004 Dec. 30, 2001 Dec. 22, 2001 in Charlotte Feb. 1, 2001 Jan. 21, 1999 Feb. 14, 1998 March 15, 1997 in Winston-Salem March 11, 1994 in Charlotte Jan. 2, 1994 Dec. 29, 1992 in Honolulu Dec. 22, 1992 March 15, 1986 in Ogden, Utah March 2, 1986 Feb. 23, 1985 Dec. 15, 1979 Dec. 5, 1973 Dec. 9, 1972 in Charlotte Nov. 25, 1972 Feb. 16, 1972 March 6, 1971 Jan. 4, 1969 Dec. 7, 1968 March 15, 1968 in Raleigh
-	16 16 16 16 16 16 16 16 16 16 16 16 16 1	Ed Davis Sean May Sean May Jason Capel Jason Capel Joseph Forte Brendan Haywood Antawn Jamison Rasheed Wallace Rasheed Wallace George Lynch Joe Wolf Brad Daugherty Brad Daugherty James Worthy Bobby Jones Bobby Jones Robert McAdoo Lee Dedmon Bill Bunting Rusty Clark Larry Miller Rusty Clark	at Coll. of Charleston Virginia Miami Texas A&M vs. St. Joseph's Duke Virginia Maryland vs. Colorado vs. Florida State Marshall vs. Michigan at Ohio State vs. UAB at Duke Clemson Detroit East Tenn. State vs. Virginia Tech Biscayne at Maryland at Duke Duke at Kentucky vs. St. Bonaventure vs. South Carolina	Feb. 7, 2010 Jan. 4, 2010 Feb. 16, 2005 Jan. 7, 2004 Dec. 30, 2001 Dec. 22, 2001 in Charlotte Feb. 1, 2001 Jan. 21, 1999 Feb. 14, 1998 March 15, 1997 in Winston-Salem March 11, 1994 in Charlotte Jan. 2, 1994 Dec. 29, 1992 in Honolulu Dec. 22, 1992 March 15, 1986 in Ogden, Utah March 2, 1986 Feb. 23, 1985 Dec. 15, 1979 Dec. 5, 1973 Dec. 5, 1972 Feb. 16, 1972 March 6, 1971 Jan. 4, 1969 Dec. 7, 1968 March 15, 1968 in Raleigh March 8, 1968 in Charlotte
	16 16 16 16 16 16 16 16 16 16 16 16 16 1	Ed Davis Sean May Sean May Jason Capel Jason Capel Joseph Forte Brendan Haywood Antawn Jamison Antawn Jamison Rasheed Wallace Rasheed Wallace George Lynch Joe Wolf Brad Daugherty Brad Daugherty James Worthy Bobby Jones Bobby Jones Bobby Jones Robert McAdoo Lee Dedmon Bill Bunting Rusty Clark Larry Miller Rusty Clark Rusty Clark	at Coll. of Charleston Virginia Miami Texas A&M vs. St. Joseph's Duke Virginia Maryland vs. Colorado vs. Florida State Marshall vs. Michigan at Ohio State vs. UAB at Duke Clemson Detroit East Tenn. State vs. Virginia Tech Biscayne at Maryland at Duke Duke at Kentucky vs. St. Bonaventure vs. South Carolina Virginia	Feb. 7, 2010 Jan. 4, 2010 Feb. 16, 2005 Jan. 7, 2004 Dec. 30, 2001 Dec. 22, 2001 in Charlotte Feb. 1, 2001 Jan. 21, 1999 Feb. 14, 1998 March 15, 1997 in Winston-Salem March 11, 1994 in Charlotte Jan. 2, 1994 Dec. 29, 1992 in Honolulu Dec. 22, 1992 March 15, 1986 in Ogden, Utah March 2, 1986 Feb. 23, 1985 Dec. 15, 1979 Dec. 5, 1973 Dec. 9, 1972 in Charlotte Nov. 25, 1972 Feb. 16, 1972 March 6, 1971 Jan. 4, 1969 Dec. 7, 1968 March 15, 1968 in Raleigh March 8, 1968 in Charlotte Feb. 6, 1968
	16 16 16 16 16 16 16 16 16 16 16 16 16 1	Ed Davis Sean May Sean May Jason Capel Jason Capel Joseph Forte Brendan Haywood Antawn Jamison Rasheed Wallace Rasheed Wallace George Lynch Joe Wolf Brad Daugherty Brad Daugherty James Worthy Bobby Jones Bobby Jones Robert McAdoo Lee Dedmon Bill Bunting Rusty Clark Larry Miller Rusty Clark	at Coll. of Charleston Virginia Miami Texas A&M vs. St. Joseph's Duke Virginia Maryland vs. Colorado vs. Florida State Marshall vs. Michigan at Ohio State vs. UAB at Duke Clemson Detroit East Tenn. State vs. Virginia Tech Biscayne at Maryland at Duke Duke at Kentucky vs. St. Bonaventure vs. South Carolina	Feb. 7, 2010 Jan. 4, 2010 Feb. 16, 2005 Jan. 7, 2004 Dec. 30, 2001 Dec. 22, 2001 in Charlotte Feb. 1, 2001 Jan. 21, 1999 Feb. 14, 1998 March 15, 1997 in Winston-Salem March 11, 1994 in Charlotte Jan. 2, 1994 Dec. 29, 1992 in Honolulu Dec. 22, 1992 March 15, 1986 in Ogden, Utah March 2, 1986 Feb. 23, 1985 Dec. 15, 1979 Dec. 5, 1973 Dec. 5, 1972 Feb. 16, 1972 March 6, 1971 Jan. 4, 1969 Dec. 7, 1968 March 15, 1968 in Raleigh March 8, 1968 in Charlotte
	16 16 16 16 16 16 16 16 16 16 16 16 16 1	Ed Davis Sean May Sean May Sean May Jason Capel Jason Capel Joseph Forte Brendan Haywood Antawn Jamison Rasheed Wallace Rasheed Wallace George Lynch Joe Wolf Brad Daugherty James Worthy Bobby Jones Bobby Jones Bobby Jones Robert McAdoo Lee Dedmon Bill Bunting Rusty Clark	at Coll. of Charleston Virginia Miami Texas A&M vs. St. Joseph's Duke Virginia Maryland vs. Colorado vs. Florida State Marshall vs. Michigan at Ohio State vs. UAB at Duke Clemson Detroit East Tenn. State vs. Virginia Tech Biscayne at Maryland at Duke Duke at Kentucky vs. St. Bonaventure vs. South Carolina Virginia vs. Penn State William & Mary Duke	Feb. 7, 2010 Jan. 4, 2010 Feb. 16, 2005 Jan. 7, 2004 Dec. 30, 2001 Dec. 22, 2001 in Charlotte Feb. 1, 2001 Jan. 21, 1999 Feb. 14, 1998 March 15, 1997 in Winston-Salem March 11, 1994 in Charlotte Jan. 2, 1994 Dec. 29, 1992 in Honolulu Dec. 22, 1992 March 15, 1986 in Ogden, Utah March 2, 1986 Feb. 23, 1985 Dec. 15, 1979 Dec. 5, 1973 Dec. 9, 1972 in Charlotte Nov. 25, 1972 Feb. 16, 1972 March 6, 1971 Jan. 4, 1969 Dec. 7, 1968 March 15, 1968 in Raleigh March 8, 1968 in Charlotte Feb. 6, 1968 Dec. 3, 1966 in Greensboro Dec. 4, 1965 Feb. 27, 1965
-	16 16 16 16 16 16 16 16 16 16 16 16 16 1	Ed Davis Sean May Sean May Sean May Jason Capel Jason Capel Joseph Forte Brendan Haywood Antawn Jamison Rasheed Wallace Rasheed Wallace George Lynch Joe Wolf Brad Daugherty Brad Daugherty James Worthy Bobby Jones Bobby Jones Bobby Jones Robert McAdoo Lee Dedmon Bill Bunting Rusty Clark Larry Miller Rusty Clark Rusty Clark Rusty Clark Rusty Clark Rusty Clark Larry Miller Billy Cunningham Billy Cunningham	at Coll. of Charleston Virginia Miami Texas A&M vs. St. Joseph's Duke Virginia Maryland vs. Colorado vs. Florida State Marshall vs. Michigan at Ohio State vs. UAB at Duke Clemson Detroit East Tenn. State vs. Virginia Tech Biscayne at Maryland at Duke Duke at Kentucky vs. St. Bonaventure vs. South Carolina Virginia vs. Penn State William & Mary Duke Maryland	Feb. 7, 2010 Jan. 4, 2010 Feb. 16, 2005 Jan. 7, 2004 Dec. 30, 2001 Dec. 22, 2001 in Charlotte Feb. 1, 2001 Jan. 21, 1999 Feb. 14, 1998 March 15, 1997 in Winston-Salem March 11, 1994 in Charlotte Jan. 2, 1994 Dec. 29, 1992 in Honolulu Dec. 22, 1992 March 15, 1986 in Ogden, Utah March 2, 1986 Feb. 23, 1985 Dec. 15, 1979 Dec. 5, 1973 Dec. 9, 1972 in Charlotte Nov. 25, 1972 Feb. 16, 1972 March 6, 1971 Jan. 4, 1969 Dec. 7, 1968 March 15, 1968 in Raleigh March 8, 1968 in Charlotte Feb. 6, 1968 Dec. 3, 1965 Feb. 27, 1965 Jan. 30, 1965
-	16 16 16 16 16 16 16 16 16 16 16 16 16 1	Ed Davis Sean May Sean May Jason Capel Jason Capel Joseph Forte Brendan Haywood Antawn Jamison Antawn Jamison Rasheed Wallace Rasheed Wallace George Lynch Joe Wolf Brad Daugherty Brad Daugherty James Worthy Bobby Jones Bobby Jones Bobby Jones Robert McAdoo Lee Dedmon Bill Bunting Rusty Clark Larry Miller Rusty Clark Rusty Clark Rusty Clark Larry Miller Billy Cunningham Billy Cunningham Billy Cunningham	at Coll. of Charleston Virginia Miami Texas A&M vs. St. Joseph's Duke Virginia Maryland vs. Colorado vs. Florida State Marshall vs. Michigan at Ohio State vs. UAB at Duke Clemson Detroit East Tenn. State vs. Virginia Tech Biscayne at Maryland at Duke Duke at Kentucky vs. St. Bonaventure vs. South Carolina Virginia vs. Penn State William & Mary Duke Maryland at Virginia	Feb. 7, 2010 Jan. 4, 2010 Feb. 16, 2005 Jan. 7, 2004 Dec. 30, 2001 Dec. 22, 2001 in Charlotte Feb. 1, 2001 Jan. 21, 1999 Feb. 14, 1998 March 15, 1997 in Winston-Salem March 11, 1994 in Charlotte Jan. 2, 1994 Dec. 29, 1992 in Honolulu Dec. 22, 1992 March 15, 1986 in Ogden, Utah March 2, 1986 Feb. 23, 1985 Dec. 15, 1979 Dec. 5, 1973 Dec. 5, 1973 Dec. 5, 1972 Feb. 16, 1972 March 6, 1971 Jan. 4, 1969 Dec. 7, 1968 March 15, 1968 in Raleigh March 8, 1968 in Charlotte Feb. 6, 1968 Dec. 3, 1966 in Greensboro Dec. 4, 1965 Feb. 27, 1965 Jan. 30, 1965 Jan. 30, 1965 Jan. 16, 1965
-	16 16 16 16 16 16 16 16 16 16 16 16 16 1	Ed Davis Sean May Sean May Jason Capel Jason Capel Joseph Forte Brendan Haywood Antawn Jamison Antawn Jamison Antawn Jamison Rasheed Wallace Rasheed Wallace George Lynch George Lynch Joe Wolf Brad Daugherty Brad Daugherty Brad Daugherty James Worthy Bobby Jones Bobby Jones Bobby Jones Bobby Jones Robert McAdoo Lee Dedmon Bill Bunting Rusty Clark Larry Miller Rusty Clark Rusty Clark Rusty Clark Larry Miller Billy Cunningham Billy Cunningham Billy Cunningham Billy Cunningham Billy Cunningham	at Coll. of Charleston Virginia Miami Texas A&M vs. St. Joseph's Duke Virginia Maryland vs. Colorado vs. Florida State Marshall vs. Michigan at Ohio State vs. UAB at Duke Clemson Detroit East Tenn. State vs. Virginia Tech Biscayne at Maryland at Duke Duke at Kentucky vs. St. Bonaventure vs. South Carolina Virginia vs. Penn State William & Mary Duke Maryland	Feb. 7, 2010 Jan. 4, 2010 Feb. 16, 2005 Jan. 7, 2004 Dec. 30, 2001 Dec. 22, 2001 in Charlotte Feb. 1, 2001 Jan. 21, 1999 Feb. 14, 1998 March 15, 1997 in Winston-Salem March 11, 1994 in Charlotte Jan. 2, 1994 Dec. 29, 1992 in Honolulu Dec. 22, 1992 March 15, 1986 in Ogden, Utah March 2, 1986 Feb. 23, 1985 Dec. 15, 1979 Dec. 5, 1973 Dec. 9, 1972 in Charlotte Nov. 25, 1972 Feb. 16, 1972 March 6, 1971 Jan. 4, 1969 Dec. 7, 1968 March 15, 1968 in Raleigh March 8, 1968 in Charlotte Feb. 6, 1968 Dec. 3, 1966 in Greensboro Dec. 4, 1965 Feb. 27, 1965 Jan. 30, 1965 Jan. 30, 1965 Feb. 23, 1963
-	16 16 16 16 16 16 16 16 16 16 16 16 16 1	Ed Davis Sean May Sean May Jason Capel Jason Capel Joseph Forte Brendan Haywood Antawn Jamison Antawn Jamison Rasheed Wallace Rasheed Wallace George Lynch Joe Wolf Brad Daugherty Brad Daugherty James Worthy Bobby Jones Bobby Jones Bobby Jones Robert McAdoo Lee Dedmon Bill Bunting Rusty Clark Larry Miller Rusty Clark Rusty Clark Rusty Clark Larry Miller Billy Cunningham Billy Cunningham Billy Cunningham	at Coll. of Charleston Virginia Miami Texas A&M vs. St. Joseph's Duke Virginia Maryland vs. Colorado vs. Florida State Marshall vs. Michigan at Ohio State vs. UAB at Duke Clemson Detroit East Tenn. State vs. Virginia Tech Biscayne at Maryland at Duke Duke at Kentucky vs. St. Bonaventure vs. South Carolina Virginia vs. Penn State William & Mary Duke Maryland at Virginia at Duke Maryland at Virginia at Duke	Feb. 7, 2010 Jan. 4, 2010 Feb. 16, 2005 Jan. 7, 2004 Dec. 30, 2001 Dec. 22, 2001 in Charlotte Feb. 1, 2001 Jan. 21, 1999 Feb. 14, 1998 March 15, 1997 in Winston-Salem March 11, 1994 in Charlotte Jan. 2, 1994 Dec. 29, 1992 in Honolulu Dec. 22, 1992 March 15, 1986 in Ogden, Utah March 2, 1986 Feb. 23, 1985 Dec. 15, 1979 Dec. 5, 1973 Dec. 9, 1972 in Charlotte Nov. 25, 1972 Feb. 16, 1972 March 6, 1971 Jan. 4, 1969 Dec. 7, 1968 March 15, 1968 in Raleigh March 8, 1968 in Charlotte Feb. 6, 1968 Dec. 3, 1965 Feb. 27, 1965 Jan. 30, 1965 Jan. 16, 1965 Feb. 23, 1963 Feb. 9, 1963 Jan. 9, 1963 Jan. 9, 1963
-	16 16 16 16 16 16 16 16 16 16 16 16 16 1	Ed Davis Sean May Sean May Sean May Jason Capel Jason Capel Joseph Forte Brendan Haywood Antawn Jamison Antawn Jamison Antawn Jamison Rasheed Wallace Rasheed Wallace George Lynch George Lynch Joe Wolf Brad Daugherty James Worthy Bobby Jones Bobby Jones Bobby Jones Bobby Jones Robert McAdoo Lee Dedmon Bill Bunting Rusty Clark Larry Miller Rusty Clark Rusty Clark Rusty Clark Larry Miller Billy Cunningham	at Coll. of Charleston Virginia Miami Texas A&M vs. St. Joseph's Duke Virginia Maryland vs. Colorado vs. Florida State Marshall vs. Michigan at Ohio State vs. UAB at Duke Clemson Detroit East Tenn. State vs. Virginia Tech Biscayne at Maryland at Duke Duke at Kentucky vs. St. Bonaventure vs. South Carolina Virginia vs. Penn State William & Mary Duke Maryland at Virginia at Duke Maryland at Virginia at Duke Wake Forest	Feb. 7, 2010 Jan. 4, 2010 Feb. 16, 2005 Jan. 7, 2004 Dec. 30, 2001 Dec. 22, 2001 in Charlotte Feb. 1, 2001 Jan. 21, 1999 Feb. 14, 1998 March 15, 1997 in Winston-Salem March 11, 1994 in Charlotte Jan. 2, 1994 Dec. 29, 1992 in Honolulu Dec. 22, 1992 March 15, 1986 in Ogden, Utah March 2, 1986 Feb. 23, 1985 Dec. 15, 1979 Dec. 5, 1973 Dec. 9, 1972 in Charlotte Nov. 25, 1972 Feb. 16, 1972 March 6, 1971 Jan. 4, 1969 Dec. 7, 1968 March 15, 1968 in Raleigh March 8, 1968 in Charlotte Feb. 6, 1968 Dec. 3, 1966 in Greensboro Dec. 4, 1965 Feb. 27, 1965 Jan. 30, 1965 Jan. 30, 1965 Jan. 16, 1965 Feb. 23, 1963 Feb. 9, 1963

16	Jim Hudock	at Virginia	Jan. 14, 1961
16	Doug Moe	Virginia	Dec. 6, 1960
16	-	Wake Forest	
16	Doug Moe	Virginia	Feb. 11, 1960
16	Dick Kepley Joe Quigg	at Duke	Dec. 8, 1958 March 1, 1957
16	Lennie Rosenbluth	South Carolina	Feb. 22, 1957
16	Lennie Rosenbluth	at Virginia	Feb. 11, 1956
16	Lennie Rosenbluth	vs. Villanova	Dec. 29, 1955 in Raleigh
16	Bob Young	at South Carolina	Jan. 14, 1955
10	DOD TOUTIE	at South Calonna	Jan. 14, 1955
15	Armando Bacot	at Syracuse	March 1, 2021
15	Armando Bacot	vs. Alabama	Nov. 27, 2019 in The Bahamas
15	Luke Maye	at Duke	Feb. 20, 2019
15	Luke Maye	at Michigan	Nov. 28, 2018
15	Theo Pinson	NC State	Jan. 27, 2018
15	Luke Maye	Wake Forest	Dec. 30, 2017
15	Luke Maye	Florida State	Jan.14, 2017
15	Kennedy Meeks	at Tulane	Nov. 11, 2016
	Isaiah Hicks	vs. Notre Dame	March 11, 2016 in Washington, D.C.
15	Brice Johnson	Miami	Feb. 20, 2016
	Tyler Zeller	vs. Vermont	March 16, 2012 in Greensboro
15	John Henson	Maryland	Feb. 27, 2011
15	John Henson	at NC State	Feb. 23, 2011
15	Ed Davis	Rutgers	Dec. 28, 2009
15	Ed Davis	Nevada	Nov. 29, 2009
15	Tyler Hansbrough	at Virginia Tech	March 4, 2009
15	Tyler Hansbrough	at Duke	March 8, 2008
15	Tyler Hansbrough	at Virginia Tech	Jan. 13, 2007
^15	Marvin Williams	vs. Iowa State	March 20, 2005 in Charlotte
15	Sean May	Miami	Jan. 22, 2005
15	Sean May	at Duke	March 6, 2004
^15	Brendan Haywood	vs. Missouri	March 17, 2000 in Birmingham, Ala.
15	Ademola Okulaja	Louisville	Dec. 17, 1998
15	Antawn Jamison	Hampton	Dec. 16, 1997
15	Antawn Jamison	Florida State	Feb. 6, 1997
15	Antawn Jamison	vs. LSU	Dec. 18, 1996 in Greensboro
15	Antawn Jamison	Pittsburgh	Nov. 29, 1996
15	Antawn Jamison	Wake Forest	Jan. 27, 1996
15	Antawn Jamison	at Texas	Dec. 30, 1995
	George Lynch	vs. Maryland	March 12, 1993 in Charlotte
15	Eric Montross	vs. G. Washington	Dec. 3, 1993 in Charlotte
	Rick Fox	vs. Virginia	March 9, 1991 in Charlotte
	J.R. Reid	vs. Loyola-Marymount	March 19, 1988 in Salt Lake City
15	J.R. Reid	at Duke	Jan. 10, 1987
	Brad Daugherty	vs. Louisville	March 20, 1986 in Houston
15	Sam Perkins	vs. Furman	Dec. 2, 1983 in Palo Alto, Calif.
15 *15	Sam Perkins Sam Perkins	NC State vs. Wake Forest	Jan. 19, 1983
15	Jeff Wolf	Yale	March 6, 1981 in Landover, Md. Feb. 4, 1980
15	Mitch Kupchak	Duke	Feb. 4, 1980 Feb. 28, 1976
15	Tommy LaGarde	at South Florida	Dec. 22, 1975
*15		vs. Clemson	March 7, 1975 in Greensboro
15	Mitch Kupchak	at Virginia Tech	Feb. 17, 1975
15	Mitale Vissalant	Vincinia	. 00. 1075

vs. Oral Roberts

vs. Florida State

Virginia

vs. Purdue

The Citadel

at Duke

Maryland

at NC State

vs. Alabama

at NC State

at NC State

vs. Villanova

vs. Minnesota

vs. Syracuse

vs. Wake Forest

vs. Notre Dame

Virginia

Georgia

Virginia

Virginia

Duke

vs. Vanderbilt

vs. Vanderbilt

South Carolina

at Wake Forest

at Notre Dame

vs. South Carolina

at South Carolina

Jan. 22, 1975

Dec. 22, 1969

Feb. 28, 1968

Feb. 22, 1967

Feb. 22, 1966

Feb. 17, 1965 Jan. 6, 1965

Jan. 5, 1963

Dec. 1, 1962

Feb. 14, 1962

Dec. 2, 1961

Feb. 8, 1961

Jan. 18, 1961

Feb. 25, 1960

Feb. 8, 1958

vs. South Carolina March 9, 1957 in Raleigh

Dec. 9, 1968 in Charlotte

Dec. 9, 1968 in Charlotte March 2, 1968

March 5, 1964 in Raleigh

Dec. 30, 1960 in Raleigh

Dec. 28, 1959 in Raleigh

March 2, 1956 in Raleigh

Jan. 3, 1959 in Charlotte

March 16, 1957 in Philadelphia

15

15

15

15

15

15

15

15

15

15

15

*15

15

15

15

15 15

15

15

15

15

15

15

Mitch Kupchak

 ~ 15 Bobby Jones

~15 Bobby Jones ^15 Robert McAdoo

Rusty Clark

Charlie Scott

Rusty Clark Larry Miller

Rusty Clark

Rusty Clark

Larry Miller

Billy Cunningham Billy Cunningham

Billy Cunningham

Billy Cunningham

Billy Cunningham

Billy Cunningham

Jim Hudock

Jim Hudock

Jim Hudock

Doug Moe

Doug Moe Ken McComb

Lee Shaffer

Lee Shaffer

Lee Shaffer


^15 Pete Brennan

*15 Joe Quigg

*15 Jerry Vayda

Pete Brennan

March 16, 1974 in New York City March 17, 1973 in New York City March 23, 1972 in Los Angeles Dec. 19, 1964 in Blacksburg, Va. vs. South Carolina Feb. 17, 1962 in Charlotte



RAYMOND FELTON led the Tar Heels to a national championship in 2005. As a sophomore in December 2003, he set UNC's single-game record for assists with 18 against George Mason.

ASSISTS (10 or more)

No. 18	Player Raymond Felton	Opponent George Mason	Date and Site Dec. 7, 2003
17	Ed Cota	vs. UNLV	Dec. 4, 1999 in Charlotte
17	Jeff Lebo	Chattanooga	Nov. 18, 1988
16	Kendall Marshall	at Maryland	Feb. 4, 2012
16	Kendall Marshall	Long Beach State	Dec. 10, 2011
16	Kendall Marshall	Florida State	Feb. 6, 2011
15	Kendall Marshall	Tennessee State at UNC Asheville	Nov. 22, 2012
15	Kendall Marshall		Nov. 13, 2012
	Kendall Marshall Kendall Marshall Raymond Felton Ed Cota Ed Cota Phil Ford Phil Ford	vs. South Carolina vs. Washington Wyoming Florida State Appalachian State NC State BYU Howard	Nov. 25, 2011 in Las Vegas March 20, 2011 in Charlotte March 24, 2003 Jan. 24, 1998 Jan. 17, 1998 Feb. 23, 1977 Dec. 20, 1976 Nov. 29, 1975
13 13 13 13 13 13 13 13 13 13 13 13 13 1	Kendall Marshall Kendall Marshall Kendall Marshall Ed Cota Ed Cota Ed Cota Ed Cota Ed Cota Shammond Williams Jeff McInnis King Rice Kenny Smith Jeff Lebo Kenny Smith Steve Hale Kenny Smith Kenny Smith Kenny Smith Kenny Smith Kenny Smith	at NC State Clemson Appalachian State at Duke Wake Forest at Hampton at Georgia Tech at NC State at Richmond Florida State vs. Kentucky Miami vs. Manhattan UCLA Clemson vs. The Citadel vs. SMU Oral Roberts Duke vs. South Carolina Maryland	Feb. 22, 2012 Feb. 18, 2012 Dec. 17, 2011 March 4, 2000 Feb. 12, 2000 Nov. 23, 1998 Feb. 8, 1998 Jan. 21, 1998 Nov. 19, 1997 Jan. 25, 1995 Dec. 27, 1989 in Louisville, Ky. Dec. 6, 1986 Dec. 27, 1985 in Miami Nov. 24, 1985 Feb. 23, 1985 Feb. 1, 1985 in Charlotte Jan. 13, 1985 in Greensboro Dec. 8, 1984 March 3, 1984 Feb. 28, 1963 in Raleigh March 3, 2012



KENDALL MARSHALL has seven of the top 10 single-game assist totals by a Tar Heel. He is the only Tar Heel with more than one of those 10 games.

12 Kendall Mars 12 Bobby Frasor 12 Raymond Fel 12 Raymond Fel 12 Ed Cota 12 Perrick Phelp 12 King Rice 12 Kenny Smith 12 Phil Ford	Saint Louis Iton William & N Southern C: Vs. Davidso Howard at Georgia T Duke at Bethune-C at Florida S vs. USC Houston at NC State	Dec. 7, 2005 Mary Jan. 2, 2005 alifornia Nov. 28, 2004 n Nov. 24, 2003 in Charlotte Jan. 2, 2000 Tech Dec. 22, 1998 Feb. 5, 1998 Cookman Dec. 29, 1997 Dec. 20, 1997 Dec. 6, 1996 in Charlotte Dec. 13, 1992 Jan. 20, 1990 ame March 19, 1987 in E. Rutherford, N.J.
^11 Theo Pinson 11 Theo Pinson 11 Joel Berry II ^11 Kendall Mars 11 Ty Lawson 11 Ty Lawson 11 Ty Lawson 11 Raymond Fel 11 Raymond Fel 11 Raymond Fel 11 Ed Cota 11 Set Cota 11 Jeff McInnis	Miami Appalachial Appalachial vs. Creighte Shall NC State Shall Boston Coll Monmouth Duke Georgia Tec vs. Notre Di Iton Wake Fores Iton Georgetown N.C. A&T Iton At Florida S Georgia Tec at NC State vs. Indiana Michigan S vs. Duke Maryland Georgia Duke Maryland Georgia Duke Maryland Georgia Duke Maryland Georgia Duke Maryland New Orlean VMI Clemson vs. South C Marshall Old Domini at Georgia at Wake Fores os at Wake Fores vs. Virginia vs. UCLA all Maryland at UCLA vs. Pennsyli	Feb. 27, 2018 n State Dec. 21, 2015 Dec. 21, 2015 Dec. 21, 2012 Jan. 26, 2012 Jan. 1, 2012 Jan. 1, 2012 March 5, 2011 Dec. 28, 2009 Jane Nov. 26, 2008 in Lahaina, Maui Dec. 20, 2003 March 26, 2003 Feb. 18, 2003 Feb. 18, 2003 Feb. 18, 2000 Dec. 21, 1999 in E. Rutherford, N.J. Dec. 20, 2000 Dec. 21, 1999 in Charlotte Jan. 13, 1999 Nov. 18, 1998 March 7, 1999 in Richmond, Va. Feb. 22, 1996 Feb. 16, 1995 Dec. 2, 1994 Dec. 1, 1992 Tech Feb. 2, 1994 Dec. 1, 1992 Tech Feb. 2, 1992 Tech Feb. 2, 1992 Tech Feb. 2, 1996 Tech Feb. 16, 1995 Tech Feb. 17, 1999 Tech Feb. 1996 Tech Feb. 1999 Tech Feb. 1990 Tech Feb. 1990 Tech Feb. 1992 March 9, 1990 in Charlotte March 19, 1989 Jan. 2, 1988 Waria March 12, 1987 in Charlotte Jan. 3, 1985 in Orlando, Fla.

11	Phil Ford	Yale	Jan. 5, 1976
11	Phil Ford	at East Tenn. State	
11	Phil Ford	at Wake Forest	Jan. 15, 1975
11	Darrell Elston	vs. Georgia Tech	Feb. 9, 1974 in Charlotte
11	Darrell Elston	at Clemson	Jan. 9, 1974
410		•	A '' O OOLG' H
	Joel Berry II	vs. Syracuse	April 2, 2016 in Houston
10	Marcus Paige	Georgia Tech	Feb. 21, 2015
10 *10	J.P. Tokoto Marcus Paige	Robert Morris vs. Florida State	Nov. 16, 2014 March 15, 2013 in Greensboro
10	Dexter Strickland	East Carolina	Dec. 15, 2012
	Kendall Marshall	vs. Vermont	March 16, 2012 in Greensboro
	Kendall Marshall	vs. NC State	March 9, 2012 in Atlanta
10	Kendall Marshall	at Duke	March 3, 2012
^10	Kendall Marshall	vs. Long Island	March 18, 2011 in Charlotte
*10	Kendall Marshall	vs. Miami	March 11, 2011 in Greensboro
10	Kendall Marshall	Maryland	Feb. 27, 2011
10	Larry Drew II	Nevada	Nov. 29, 2009
10	Ty Lawson	Boston College	Jan. 31, 2008
10	Ty Lawson	at Miami	Jan. 23, 2008
10	Ty Lawson	Nevada	Dec. 27, 2007
10	Raymond Felton	Florida State	March 3, 2005
10 10	Raymond Felton	at Maryland	Feb. 27, 2005
10	Raymond Felton Raymond Felton	at Connecticut NC State	Feb. 13, 2005 in Hartford, Conn. Feb. 3, 2005
10	Raymond Felton	UNC Wilmington	Dec. 28, 2004
10	Raymond Felton	Coastal Carolina	Dec. 30, 2003
	Raymond Felton	vs. Maryland	March 14, 2003 in Greensboro
10	Raymond Felton	Duke	March 9, 2003
10	Raymond Felton	Penn State	Nov. 18, 2002
*10	Ronald Curry	vs. Clemson	March 9, 2001 in Atlanta
10	Jason Capel	Buffalo	Dec. 17, 2000
^10	Ed Cota	vs. Stanford	March 19, 2000 in Birmingham, Ala.
^10	Ed Cota	vs. Missouri	March 17, 2000 in Birmingham, Ala.
10	Ed Cota	at Virginia	Jan. 18, 2000
10	Ed Cota	vs. USC	Nov. 22, 1999 in Lahaina, Maui
	Ed Cota	vs. Weber State	March 11, 1999 in Seattle
10	Ed Cota	at Clemson	Jan. 3, 1998
10	Shammond Williams		Nov. 27, 1997 in Anchorage, Alaska
	Ed Cota Ed Cota	vs. Fairfield	March 7, 1997 in Winston-Salem
10	Ed Cota	vs. Virginia Florida State	March 7, 1997 in Greensboro Feb. 6, 1997
10	Jeff McInnis	Florida State	Feb. 24, 1996
10	Jeff McInnis	Dartmouth	Dec. 16, 1995
10	Jeff McInnis	at Duke	Feb. 2, 1995
10	Jeff McInnis	UNC Asheville	Dec. 31, 1994
10	Derrick Phelps	Florida State	Feb. 26, 1994
10	Derrick Phelps	at Florida State	Jan. 26, 1994
10	Derrick Phelps	at Florida State	Feb. 27, 1993
*10	Derrick Phelps	vs. Duke	March 15, 1992 in Charlotte
10	King Rice	at NC State	Feb. 6, 1991
^10		vs. Michigan	March 23, 1989 in Lexington, Ky.
10	Steve Bucknall	Wake Forest	Feb. 17, 1988
10	Jeff Lebo	Duke	Jan. 21, 1988
10 10	Jeff Lebo Jeff Lebo	East Tenn. State Maryland	Feb. 18, 1987 Jan. 8, 1987
10	Kenny Smith	at SMU	Dec. 30, 1986
10	Kenny Smith	Georgia Tech	Jan. 25, 1986
10	Kenny Smith	at Maryland	Jan. 14, 1986
10	Kenny Smith	NC State	Jan. 4, 1986
10	Kenny Smith	Duke	Jan. 19, 1985
10	Matt Doherty	Clemson	Feb. 27, 1983
^10	Jimmy Black	vs. Villanova	March 21, 1982 in Raleigh
10	Jimmy Black	Clemson	Jan. 27, 1982
	Phil Ford	UNLV	March 26, 1977 in Atlanta
10	Phil Ford	vs. Furman	Feb. 5, 1977 in Charlotte
10 *10	Phil Ford Phil Ford	at Maryland vs. Clemson	Jan. 22, 1977 March 5, 1976 in Landover, Md.
10	Phil Ford	at Miami (Ohio)	Feb. 18, 1976
10	Phil Ford	at Wake Forest	Jan. 28, 1976
10	Phil Ford	Maryland	Jan. 25, 1976
10	Phil Ford	at Clemson	Jan. 7, 1976
10	Phil Ford	vs. Seton Hall	Dec. 4, 1975 in New York City
10	Brad Hoffman	vs. Utah	Dec. 28, 1974 in Greensboro
10	George Karl	at Duke	March 3, 1973
10	Steve Previs	vs. NC State	Dec. 18, 1971 in Greensboro
10	Eddie Fogler	Clemson	Dec. 16, 1968
10	Larry Miller	Clemson	Dec. 1, 1966
10	Tom Gauntlett	Wake Forest	Feb. 3, 1966
10 10	Larry Miller	Wake Forest	Feb. 3, 1966
10	John Yokley	Wake Forest	Feb. 9, 1965

^{*} ACC Tournament, \land NCAA Tournament, \sim NIT



ANNUAL STATISTICAL LEADERS

FIELD GOAL PERCENTAGE

(min. 85 field goals made)							
Year	Player	FGM	FGA	Pct.			
1951-52	Al Lifson	163	401	.406			
1952-53	Jerry Vayda	111	266	.417			
1953-54	Jerry Vayda Tony Radovich	123 85	298 194	.413			
1954-55 1955-56	Lennie Rosenbluth	227	496	.438 .456			
1956-57	Lennie Rosenbluth	306	632	.484			
1957-58	Pete Brennan	170	388	.438			
1958-59	Lee Shaffer	128	273	.468			
1959-60	Lee Shaffer	169	388	.436			
1960-61	Jim Hudock	94	188	.500			
1961-62 1962-63	Donnie Walsh*	85 186	152 380	.559 .487			
1962-63	Billy Cunningham Charlie Shaffer	117	221	.525			
1964-65	Billy Cunningham	237	481	.491			
1965-66	Larry Miller	219	400	.548			
1966-67	Rusty Clark*	181	328	.552			
1967-68	Charlie Scott	234	470	.498			
1968-69	Bill Bunting*	217	363	.598			
1969-70 1970-71	Dennis Wuycik Dennis Wuycik*	148 182	270 300	.548 .607			
1971-72	Bobby Jones*	127	190	.668			
1972-73	Mitch Kupchak	99	164	.604			
1973-74	Bobby Jones*	189	326	.580			
1974-75	Mitch Kupchak	239	397	.602			
1975-76	Tommy LaGarde*	156	255	.612			
1976-77	Tommy LaGarde	108	182	.593			
1977-78 1978-79	Mike O'Koren* Al Wood*	173 210	269 367	.643 .572			
1979-80	Al Wood	216	378	.571			
1980-81	Sam Perkins	199	318	.626			
1981-82	Sam Perkins	174	301	.578			
1982-83	Brad Daugherty	110	197	.558			
1983-84	Brad Daugherty	128	210	.610			
1984-85	Brad Daugherty	238 284	381 438	.625			
1985-86 1986-87	Brad Daugherty*^ J.R. Reid	198	339	.648 .584			
1987-88	J.R. Reid	222	366	.607			
1988-89	J.R. Reid	164	267	.614			
1989-90	Kevin Madden	120	211	.569			
1990-91	Pete Chilcutt	175	325	.538			
1991-92 1992-93	Eric Montross Eric Montross	140 222	244 361	.574 .615			
1992-93	Rasheed Wallace	139	230	.604			
1994-95	Rasheed Wallace*	238	364	.654			
1995-96	Antawn Jamison*	201	322	.624			
1996-97	Antawn Jamison	270	496	.544			
1997-98	Vince Carter*	224	379	.591			
1998-99	Brendan Haywood	160	247	.648 .697			
1999-00 2000-01	Brendan Haywood*^ Brendan Haywood	191 155	274 262	.592			
2001-02	Jawad Williams	104	202	.515			
2002-03	Rashad McCants	215	438	.491			
2003-04	Rashad McCants	216	451	.479			
2004-05	Sean May	228	402	.567			
2005-06	Tyler Hansbrough	199	349	.570			
2006-07 2007-08	Brandan Wright* Tyler Hansbrough	228 289	353 535	.646 .540			
2008-09	Ty Lawson	182	342	.532			
2009-10	Ed Davis	111	192	.578			
2010-11	Tyler Zeller*	210	384	.547			
2011-12	Tyler Zeller	220	398	.553			
2012-13	Brice Johnson	90	176	.511			
2013-14 2014-15	Brice Johnson Brice Johnson	150 207	265 366	.566			
2014-15	Brice Johnson*	267	435	.614			
	Isaiah Hicks	132	215	.614			
2016-17	Isaiah Hicks	174	302	.573			
2017-18	Luke Maye	251	516	.486			
2010 10	Kenny Williams	156	321	.486			
2018-19 2019-20	Garrison Brooks Garrison Brooks	116 207	202 387	.574			
2019-20 2020-21	Armando Bacot	137	218	.628			
							



ARMANDO BACOT led UNC in scoring, rebounding, blocks and field goal percentage in 2020-21.

THREE-POINT FIELD GOALS					THREE-POINT FIELD GOAL PERCENTAGE				
Year	Player	Made	Att.	Pct.	(min. 25 field goals made)				
1982-83	Jim Braddock	43	93	.462	Year	Player	Made		Pct.
1986-87	Kenny Smith	87	213	.408	1982-83	Jim Braddock	43	93	.462
1987-88	Jeff Lebo	78	168	.464	1986-87	Jeff Lebo	67	149	.450
1988-89	Jeff Lebo	66	176	.375	1987-88	Jeff Lebo	78	168	.464
1989-90	Rick Fox	70	160	.438	1988-89	Steve Bucknall	62	148	.419
1990-91	Rick Fox	67	196	.342	1989-90	Rick Fox	70	160	.438
1991-92	Hubert Davis	85	198	.429	1990-91	Hubert Davis*	64	131	.489
1992-93	Donald Williams	83	199	.417	1991-92	Hubert Davis	85	198	.429
1993-94	Donald Williams	42	124	.339	1992-93	Donald Williams	83	199	.417
1994-95	Donald Williams	87	218	.399	1993-94	Jeff McInnis	27	65	.415
1995-96	Dante Calabria	77	195	.395	1994-95	Dante Calabria*	66	133	.496
1996-97	Shammond Williams	95	227	.419	1995-96	Shammond Williams	46	116	.397
1997-98	Shammond Williams	86	215	.400	1996-97	Shammond Williams	95	227	.419
1998-99	Ademola Okulaja	59	137	.431	1997-98	Vince Carter	44	107	.411
1999-00	Joseph Forte	56	156	.359	1998-99	Ademola Okulaja	59	137	.431
2000-01	Jason Capel	56	134	.418	1999-00	Jason Capel	46	121	.380
2001-02	Brian Morrison	42	125	.336	2000-01	Jason Capel	56	134	.418
2002-03	Rashad McCants	72	174	.414	2001-02	Adam Boone	34	79	.430
2003-04	Rashad McCants	78	191	.408	2002-03	Rashad McCants	72	174	.414
2004-05	Rashad McCants	71	168	.423	2003-04	Rashad McCants	78	191	.408
2005-06	Wes Miller	64	145	.441	2004-05	Raymond Felton*	70	159	.440
2006-07	Wayne Ellington	66	178	.371	2005-06	Wes Miller	64	145	.441
2007-08	Wayne Ellington	78	195	.400	2006-07	Reyshawn Terry	45	103	.437
2008-09	Wayne Ellington	85	204	.417	2007-08	Wayne Ellington	78	195	.400
2009-10	Will Graves	73	197	.371	2008-09	Ty Lawson	51	108	.472
2010-11	Harrison Barnes	67	195	.344	2009-10	Will Graves	73	197	.371
2011-12	Reggie Bullock	71	186	.382	2010-11	Leslie McDonald	51	134	.381
2012-13	P.J. Hairston	89	225	.396	2011-12	Reggie Bullock	71	186	.382
2013-14	Marcus Paige	86	221	.389	2012-13	Reggie Bullock	88	202	.436
2014-15	Marcus Paige	94	238	.395	2013-14	Marcus Paige	86	221	.389
2015-16	Marcus Paige	74	208	.356	2014-15	Marcus Paige	94	238	.395
2016-17	Justin Jackson	105	284	.370	2015-16	Joel Berry II	68	178	.382
2017-18	Joel Berry II	93	270	.344	2016-17	Joel Berry II	88	230	.383
2018-19	Cameron Johnson	96	210	.457	2017-18	Luke Maye	50	116	.431
2019-20	Brandon Robinson	59	160	.369	2018-19	Cameron Johnson*	96	210	.457
2020-21	Kerwin Walton	58	138	.420	2019-20	Brandon Robinson	59	160	.369
					2020-21	Kerwin Walton	58	138	.420

FREE THROW PERCENTAGE (min. 50 free throws made)

.,	(min. 50 free throws			. .
Year	Player	FTM	FTA	Pct.
1951-52	Al Lifson	99	140	.707
1952-53	Al Lifson	100	142	.704
1953-54	Al Lifson	74	97	.763
1954-55	Tony Radovich	60	80	.750
1955-56	Tony Radovich	63	76	.829
1956-57	Lennie Rosenbluth	285	376	.758
1957-58	Harvey Salz	64	84	.761
1958-59	Lee Shaffer	74	96	.770
1959-60	York Larese*	131	151	.868
1960-61	York Larese	124	158	.785
1961-62	Larry Brown	101	127	.795
1962-63	Larry Brown	95	122	.779
1963-64	Ray Respess	52	66	.788
1964-65	Bobby Lewis	123	175	.703
1965-66	Bobby Lewis	222	274	.810
1966-67	Bobby Lewis	167	211	.791
1967-68	Dick Grubar	64	90	.711
1968-69	Bill Bunting	143	175	.817
1969-70	Charlie Scott	169	215	.786
1970-71	Dennis Wuycik	169	197	.858
1971-72	Kim Huband	53	57	.930
1972-73	Ed Stahl	73	88	.830
1973-74	Darrell Elston	81	93	.871
1974-75	Phil Ford	126	161	.783
1975-76	Tommy LaGarde	106	131	.809
1976-77	Phil Ford*	157	184	.853
1977-78	Phil Ford	149	184	.810
1978-79	Mike O'Koren	144	188	.766
1979-80	Al Wood	118	154	.766
1980-81	Jimmy Black	93	118	.788
1981-82	Matt Doherty	71	92	.772
1982-83	Jim Braddock	67	81	.827
1983-84	Sam Perkins*	155	181	.856
1984-85	Steve Hale*	85	97	.876
1985-86	Steve Hale	85	103	.825
1986-87	Jeff Lebo*	79	93	.849
1987-88	Ranzino Smith	52	58	.897
1988-89	Jeff Lebo	89	103	.864
1989-90	Hubert Davis	59	74	.797
1990-91	Hubert Davis	81	97	.835
1991-92	Hubert Davis*	140	169	.828
1992-93	Donald Williams*	97	117	.829
1993-94	Donald Williams	77	100	.770
1994-95	Jerry Stackhouse	185	260	.712
1995-96	Jeff McInnis	88	110	.800
1996-97	Shammond Williams	87	107	.813
1997-98	Shammond Williams*		146	.911
1998-99		76	89	.854
	Jason Capel		140	
1999-00 2000-01	Jason Capel Joseph Forte	116 133	156	.829 .853
2000-01	Jason Capel	112	136	.824
2001-02	Jawad Williams	97	129	.752
		85	105	
2003-04 2004-05	Raymond Felton Marvin Williams			.810
		138	163	847
2005-06	Reyshawn Terry	108	135 61	.800
2006-07	Wayne Ellington	51		.836
2007-08	Danny Green	69	79	.873
2008-09	Danny Green	52	61	.852
2009-10	Will Graves	50	62	.806
2010-11	Tyler Zeller	161	211	.763
2011-12	P.J. Hairston	52	62	.839
2012-13	Marcus Paige	51	61	.836
2013-14	Marcus Paige	128	146	.877
2014-15	Nate Britt	60	68 105	.882
2015-16	Joel Berry II	91	105	.867
2016-17	Isaiah Hicks	113	145	.779
2017-18	Joel Berry II	108	121	.893
2018-19	Calle Anthony	90	110	.818
2019-20	Cole Anthony RJ Davis	96 55	128	.750
2020-21	אואמן נא	55	67	.821
	SCORING AVERA	GF		
Year	Player			PPG

Year

Player

1910-11 Marvin Ritch 1911-12 Junius Smith

1912-13 Meb Long 1913-14 Meb Long PPG

9.5 12.0

10.1 12.7



TYLER HANSBROUGH is the only player to lead UNC in scoring and rebounding in each of his four seasons. He was consensus National Player of the Year in 2008 and a four-time, first-team All-America.

V	Di	200	V	Diama	DD0
Year 1914-15	Player	PPG 11.1	Year 1968-69	Player Charlie Scott	PPG 22.3
1914-15	Meb Long Meb Long	14.7	1966-69		22.3 27.1
1915-10	<u> </u>	11.1	1970-71		18.4
	Peter Lynch	13.1	1970-71		19.5
1917-18	,	11.8	1972-73		17.0
1919-20	Billy Carmichael	10.8	1973-74		16.1
1920-21	,	15.1	1974-75		18.5
1921-22		12.6	1975-76		18.6
1922-23	Cartwright Carmichael	14.9	1976-77		18.7
1923-24	Jack Cobb	13.6	1977-78		20.8
1924-25	Jack Cobb	9.5	1978-79		17.8
1925-26	Jack Cobb	11.9	1979-80		19.0
1926-27	Bill Vanstory	8.1	1980-81		18.1
1927-28		7.8	1981-82		15.6
1928-29	,	7.3	1982-83	,	20.0
1929-30	,	6.7	1983-84	Michael Jordan*	19.6
1930-31	Sandy Dameron	7.3	1984-85	Brad Daugherty	17.3
1931-32	Wilmer Hines	8.9	1985-86		20.2
1932-33	Wilmer Hines	10.1	1986-87	Kenny Smith	16.9
1933-34	Virgil Weathers	7.8	1987-88	J.R. Reid	18.0
1934-35	Mel Nelson	9.6	1988-89	J.R. Reid	15.9
1935-36	Andy Bershak	6.8	1989-90	Rick Fox	16.2
1936-37	Pete Mullis	8.3	1990-91	Rick Fox	16.9
1937-38	Andy Bershak	7.5	1991-92	Hubert Davis	21.4
1938-39		9.1	1992-93	Eric Montross	15.8
1939-40		17.6	1993-94		14.3
1940-41	George Glamack	20.6	1994-95	Jerry Stackhouse	19.2
	Bob Rose	11.5	1995-96	Jeff McInnis	16.5
1942-43		10.4	1996-97		19.1
1943-44		9.1	1997-98		22.2
1944-45		11.2	1998-99	,	13.9
1945-46	John "Hook" Dillon	13.9	1999-00	Joseph Forte	16.7
	Jim Hamilton	11.4	2000-01	Joseph Forte	20.9
	Bob Paxton	12.2	2001-02		15.6
1948-49	,	15.3 13.2	2002-03		17.0
1949-50		13.2	2003-04		20.0
1950-51	Jack Wallace Al Lifson	15.8	2004-05 2005-06		17.5 18.9
	Al Lifson	14.7	2005-06	,	18.4
1952-53	Jerry Vayda	17.0	2000-07	, ,	22.6
1954-55	Lennie Rosenbluth	25.5	2007-08	Tyler Hansbrough	20.7
1955-56	Lennie Rosenbluth*	26.7	2009-10	Deon Thompson	13.7
1956-57	Lennie Rosenbluth	28.0	2010-11	Tyler Zeller	15.7
1957-58	Pete Brennan*	21.3	2010 11	Harrison Barnes	15.7
1958-59	York Larese	15.1	2011-12		17.1
1959-60	Lee Shaffer*	18.2	2012-13		14.6
1960-61	York Larese	23.1	2013-14		17.5
1961-62	Larry Brown	16.5	2014-15	0	14.1
1962-63	Billy Cunningham	22.7	2015-16		17.0
1963-64	Billy Cunningham*	26.0	2016-17	Justin Jackson	18.3
1964-65	Billy Cunningham*	25.4	2017-18	Joel Berry II	17.1
1965-66	Bobby Lewis*	27.4	2018-19	Cameron Johnson	16.9
1966-67	Larry Miller	21.9	2019-20	Cole Anthony	18.5
1967-68	Larry Miller	22.4	2020-21	Armando Bacot	12.3

	POINTS		Year	Player	Points	Year	Player	RPG
Year	Player	PTS	1988-89	Kevin Madden	542	1994-95	Jerry Stackhouse	8.2
1910-11	Marvin Ritch	76	1989-90		551	1995-96	Antawn Jamison	9.7
1911-12	Junius Smith	60	1990-91		590	1996-97	Antawn Jamison	9.4
1912-13	Meb Long	111	1991-92	Hubert Davis	707		Antawn Jamison*	10.5
1913-14	Meb Long	216	1992-93	Eric Montross	600	1998-99	Ademola Okulaja	8.4
1914-15	Meb Long	177	1993-94		476	1999-00	Brendan Haywood	7.5
1915-16	Meb Long	249	1994-95	Jerry Stackhouse	652	2000-01	•	7.3
1916-17	Mac McDuffie	100	1995-96 1996-97	Jeff McInnis	511	2001 02	Brendan Haywood	7.3
1917-18 1918-19	Peter Lynch	157 188		Antawn Jamison Antawn Jamison	668 822	2001-02	Jason Capel	8.6 5.6
1916-19	Peter Lynch Billy Carmichael	172		Ademola Okulaja	822 474	2002-03	Jawad Williams	9.8
1919-20	Cartwright Carmichael	286	1996-99	Joseph Forte	600	2003-04	Sean May* Sean May	10.7
1921-22	Cartwright Carmichael	265	2000-01	Joseph Forte	690	2004-03	Tyler Hansbrough	7.8
1922-23	Cartwright Carmichael	239		Jason Capel	389		Tyler Hansbrough	7.9
1923-24	Jack Cobb	353	2002-03	Rashad McCants	594		Tyler Hansbrough*	10.2
1924-25	Jack Cobb	200	2003-04		599		Tyler Hansbrough	8.1
1925-26	Jack Cobb	296	2004-05	Sean May	647		Ed Davis	9.2
1926-27	Bill Vanstory	194	2005-06	Tyler Hansbrough	587	2010-11	John Henson	10.1
1927-28	Rufus Hackney	148	2006-07	Tyler Hansbrough	699	2011-12	John Henson*	9.9
1928-29	Henry Satterfield	183	2007-08	Tyler Hansbrough	882	2012-13	James Michael McAdoo	7.3
1929-30	Artie Marpet	150	2008-09	Tyler Hansbrough	704	2013-14	James Michael McAdoo	6.8
1930-31	Sandy Dameron	154	2009-10	Deon Thompson	507	2014-15	Brice Johnson	7.8
1931-32	Wilmer Hines	178		Tyler Zeller	581	2015-16	Brice Johnson	10.4
1932-33	Wilmer Hines	172		Harrison Barnes	648	2016-17	Kennedy Meeks	9.5
1933-34		172	2012-13	James Michael McAdoo	518		Luke Maye	10.1
1934-35	Mel Nelson	240	2013-14	0	596		Luke Maye	10.5
1935-36	Andy Bershak	171	2014-15	Marcus Paige	534	2019-20	Garrison Brooks	8.5
1936-37		191	2015-16	Brice Johnson	678	2020-21	Armando Bacot	7.8
1937-38	Earl Ruth	151		Justin Jackson	731		DEDOLINDO	
1938-39 1939-40	George Glamack	155 458		Luke Maye	625	Voor	REBOUNDS	Dohoundo
1939-40	George Glamack George Glamack	578	2018-19	Cameron Johnson Garrison Brooks	608 539	Year 1953-54	Player Paul Likins	Rebounds 248
1940-41	Bob Rose	264	2019-20	Armando Bacot	357	1954-55	Lennie Rosenbluth	246
1942-43	Dick Hartley	202	2020-21	Aillialluo bacot	337		Lennie Rosenbluth	264
1943-44	Bernie Mock	246		REBOUNDING AVERAGE		1956-57		332
1944-45	Jim Jordan	291	Year	Player	RPG	1957-58	Pete Brennan	303
1945-46	John "Hook" Dillon	472	1951-52	Howard Deasy	10.7	1958-59	Dick Kepley	183
1946-47	Jim Hamilton	309	1952-53	Bud Maddie	11.6	1959-60	Lee Shaffer	269
1947-48	Bob Paxton	329	1953-54	Paul Likins	10.9	1960-61	Doug Moe	321
1948-49	Coy Carson	429	1954-55	Lennie Rosenbluth	11.7	1961-62	Jim Hudock	171
1949-50	Nemo Nearman	383	1955-56	Lennie Rosenbluth	11.5	1962-63	Billy Cunningham	339
1950-51	Jack Wallace	348	1956-57		10.4	1963-64	Billy Cunningham	379
1951-52	Al Lifson	425	1957-58	Pete Brennan*	11.7	1964-65	Billy Cunningham	344
1952-53	Vince Grimaldi	382	1958-59	Dick Kepley	7.3	1965-66	Larry Miller	277
1953-54	Jerry Vayda	357	1959-60	Doug Moe	11.3	1966-67	Rusty Clark	330
1954-55	Lennie Rosenbluth	536	1960-61	Doug Moe	14.0	1967-68	Rusty Clark	341
1955-56	Lennie Rosenbluth	614	1961-62	Jim Hudock	10.1	1968-69	Rusty Clark	258
	Lennie Rosenbluth	897	1962-63		16.1		Lee Dedmon	235
	Pete Brennan	554 378	1963-64	Billy Cunningham* Billy Cunningham*	15.8	1970-71	Lee Dedmon	273
1958-59 1959-60	York Larese Lee Shaffer	437	1964-65	Larry Miller	14.3 10.3	1971-72	Robert McAdoo Bobby Jones	313 348
1960-61	York Larese	532	1966-67		10.3	1973-74	Bobby Jones Bobby Jones	274
1961-62	Larry Brown	281	1967-68	Rusty Clark	11.1	1974-75	Mitch Kupchak	334
1962-63	Billy Cunningham	477	1968-69	Rusty Clark	9.2	1975-76	Mitch Kupchak	316
1963-64	Billy Cunningham	623	1969-70	Lee Dedmon	9.4	1976-77	Mike O'Koren	217
1964-65	Billy Cunningham	609	1970-71	Lee Dedmon	8.5	1977-78	Mike O'Koren	180
1965-66	Bobby Lewis	740	1971-72	Robert McAdoo	10.1	1978-79	Mike O'Koren	202
1966-67	Larry Miller	700	1972-73	Bobby Jones	10.5	1979-80	Mike O'Koren	216
1967-68	Larry Miller	717	1973-74	Bobby Jones	9.8	1980-81	James Worthy	301
1968-69	Charlie Scott	714	1974-75	Mitch Kupchak	10.8	1981-82	Sam Perkins	250
1969-70	Charlie Scott	731	1975-76	Mitch Kupchak*	11.3	1982-83	Sam Perkins	331
1970-71	Dennis Wuycik	533	1976-77	Tommy LaGarde	7.4	1983-84		298
1971-72	Robert McAdoo	604	1977-78	Mike O'Koren	6.7	1984-85	Brad Daugherty	349
1972-73	George Karl	562	1978-79	Mike O'Koren	7.2	1985-86	Brad Daugherty	306
1973-74	Bobby Jones	452	1979-80	Mike O'Koren	7.4	1986-87	J.R. Reid	268
1974-75	Mitch Kupchak	575 540	1980-81	James Worthy	8.4		J.R. Reid	293
1975-76	Phil Ford	540 617	1981-82	Sam Perkins	7.8	1988-89	Scott Williams	254
1976-77 1977-78	Phil Ford Phil Ford	617 625	1982-83 1983-84	Sam Perkins Sam Perkins	9.5 9.6	1989-90 1990-91	Scott Williams George Lynch	240 258
1977-78	Al Wood	625 515	1983-84	Brad Daugherty*	9.7	1990-91	George Lynch	298 291
1979-80	Al Wood	550	1984-85	Brad Daugherty Brad Daugherty	9.0	1991-92	George Lynch	365
1980-81	Al Wood	669		J.R. Reid	7.4	1993-94	Eric Montross	285
1981-82	James Worthy	532	1987-88	J.R. Reid	8.9	1994-95	Jerry Stackhouse	280
1982-83	Michael Jordan	721	1988-89	Scott Williams	7.3	1995-96	Antawn Jamison	309
1983-84	Michael Jordan	607	1989-90	Scott Williams	7.3	1996-97	Antawn Jamison	329
1984-85	Brad Daugherty	623	1990-91	George Lynch	7.4	1997-98	Antawn Jamison	389
1985-86	Brad Daugherty	687	1991-92	George Lynch	8.8	1998-99	Ademola Okulaja	284
1986-87	Kenny Smith	574	1992-93	George Lynch	9.6	1999-00	Brendan Haywood	271
1987-88	J.R. Reid	595	1993-94	Eric Montross	8.1			
			•	123				

Voor	Dlavar	Dohoundo I		ASSISTS		Voor	Diover	Blocks
Year	Player	Rebounds	Voor		Assists	Year	Player	
2000-01	Jason Capel	242	Year	Player		1995-96	Serge Zwikker	49
	Brendan Haywood	242	1968-69		108	1996-97		61
	Jason Capel	214		Eddie Fogler	92	1997-98		54
2002-03	Jawad Williams	191	1970-71	Steve Previs	90	1998-99	Brendan Haywood	60
2003-04	Sean May	285	1971-72	Steve Previs	151	1999-00	Brendan Haywood	91
2004-05	Sean May	397	1972-73	George Karl	192	2000-01	Brendan Haywood*	120
2005-06	Tyler Hansbrough	243	1973-74	Darrell Elston	158	2001-02	Kris Lang	33
2006-07	,	301	1974-75		161	2002-03	Jawad Williams	37
	Tyler Hansbrough	399		Phil Ford*	203	2003-04	Sean May	37
	,	276		Phil Ford*	217	2003-04	,	38
	Tyler Hansbrough							
	Deon Thompson	247		Phil Ford*	172		Danny Green	32
	John Henson	374	1978-79		99	2006-07	•	65
2011-12	Tyler Zeller	365	1979-80		104		Deon Thompson	51
2012-13	James Michael McAdoo	263	1980-81	Jimmy Black	188	2008-09	Ed Davis	65
2013-14	James Michael McAdoo	230	1981-82	Jimmy Black*	213	2009-10	Ed Davis	64
2014-15	Brice Johnson	295	1982-83	Matt Doherty	150	2010-11	John Henson*	118
2015-16	Brice Johnson	416	1983-84	Matt Doherty	124	2011-12	John Henson*	101
	Kennedy Meeks	378	1984-85		235	2012-13	Desmond Hubert	30
	Luke Maye	373	1985-86	,	210	2013-14		43
		373	1986-87	,	209			46
	Luke Maye			,			Kennedy Meeks	
	Garrison Brooks	273	1987-88	Jeff Lebo	159		Brice Johnson	59
2020-21	Armando Bacot	227		Steve Bucknall	196		Kennedy Meeks	47
				King Rice	217	2017-18	Luke Maye	38
	ASSIST AVERAGE		1990-91	King Rice	207	2018-19	Luke Maye	20
Year	Player	Average	1991-92	Derrick Phelps	207	2019-20	Armando Bacot	36
1968-69	Charles Scott	3.4	1992-93	Derrick Phelps	196	2020-21	Armando Bacot	26
1969-70	Eddie Fogler	3.5	1993-94		176		Day'Ron Sharpe	26
1970-71	Steve Previs	2.9		Jeff McInnis	180		Day item emarpe	
	Steve Previs	2.9		Jeff McInnis	170		STEALS	
	George Karl	5.8	1996-97		234	Year	Player	Steals
1973-74		5.6					•	
			1997-98		274	1975-76	Walter Davis	71
	Phil Ford	5.2	1998-99		238	1976-77		78
	Phil Ford*	7.0	1999-00		284		Dudley Bradley	61
1976-77	Phil Ford*	6.6	2000-01	Ronald Curry	119	1978-79	Dudley Bradley*	97
1977-78	Phil Ford*	5.7	2001-02	Adam Boone	89	1979-80	Mike O'Koren	43
1978-79	Mike O'Koren	3.5	2002-03	Raymond Felton	235	1980-81	Jimmy Black	64
1979-80	Mike O'Koren	3.6		Raymond Felton*	213	1981-82	Jimmy Black	58
	Jimmy Black	5.1		Raymond Felton*	248	1982-83	Michael Jordan	78
	Jimmy Black*	6.3		Bobby Frasor	136	1983-84	Michael Jordan	50
	Matt Doherty	4.2		-				
	-			Ty Lawson	213	1984-85	Kenny Smith	64
1983-84	,	5.0		Ty Lawson	165	1985-86	Steve Hale	55
	Kenny Smith	6.5	2008-09	,	230	1986-87	Kenny Smith	51
	Kenny Smith	6.1	2009-10	Larry Drew II	222	1987-88	Scott Williams	45
1986-87	Kenny Smith	6.1	2010-11	Kendall Marshall*	230	1988-89	Rick Fox	47
1987-88	Jeff Lebo	4.8	2011-12	Kendall Marshall*^	351	1989-90	Rick Fox	54
1988-89	Steve Bucknall	5.3	2012-13	Marcus Paige	161		King Rice	54
1989-90	King Rice	6.4	2013-14	Marcus Paige	143	1990-91	Rick Fox	70
	King Rice	5.9		Marcus Paige	170		Derrick Phelps	78
	Derrick Phelps	6.3		Joel Berry II	151		George Lynch	89
	Derrick Phelps	5.4		Joel Berry II	138		Derrick Phelps	60
	Derrick Phelps	5.3						
	Jeff McInnis	5.3		Theo Pinson	187	1994-95	,	50
				Coby White	143		Jeff McInnis	38
	Jeff McInnis	5.5		Cole Anthony	88	1996-97		57
	Ed Cota*	6.9	2020-21	Caleb Love	104	1997-98		58
	Ed Cota*	7.4				1998-99		46
	Ed Cota*	7.4		BLOCKED SHOTS		1999-00	Joseph Forte	54
1999-00	Ed Cota*	8.1	Year	Player	Blocks	2000-01	Joseph Forte	67
2000-01	Ronald Curry	4.3	1975-76	Mitch Kupchak	32	2001-02	Jason Capel	29
2001-02	Adam Boone	3.2	1	Tommy LaGarde	31	2002-03	Raymond Felton	56
	Raymond Felton	6.7	1977-78		23	2003-04		63
	Raymond Felton*	7.1		Pete Budko	27	2004-05	Raymond Felton	72
	Raymond Felton*	6.9	1979-80		28	2005-06	Tyler Hansbrough	38
	Bobby Frasor	4.4		Sam Perkins	67		, -	58
	-					2006-07	Ty Lawson	
	Ty Lawson	5.6		Sam Perkins	53	2007-08	Tyler Hansbrough	59 75
	Ty Lawson	5.2	1982-83	Sam Perkins	65	2008-09		75
	Ty Lawson*	6.6		Sam Perkins	60		Marcus Ginyard	44
	Larry Drew II	6.0		Warren Martin	81		Dexter Strickland	46
	Kendall Marshall*	6.2	1985-86	Warren Martin	81	2011-12	Kendall Marshall	43
2011-12	Kendall Marshall*	9.75	1986-87	Dave Popson	27	2012-13	James Michael McAdoo	54
	Marcus Paige	4.6		J.R. Reid	27		J.P. Tokoto	55
	Marcus Paige	4.2		Scott Williams	27		Marcus Paige	65
	Marcus Paige	4.5	1987-88	Scott Williams	43		Joel Berry II	58
	Joel Berry II	3.8	1988-89		50		-	
2010-10	Marcus Paige	3.8				2016-17	-	53
2016 17				Scott Williams	41		Joel Berry II	42
	Theo Pinson	3.7		Pete Chilcutt	35		Cameron Johnson	43
	Theo Pinson	5.1		Kevin Salvadori	63	2019-20	Leaky Black	40
	Coby White	4.1		Eric Montross	47	2020-21	Leaky Black	36
	Cole Anthony	4.0	1993-94		63			
2020-21	Caleb Love	3.6	1994-95	Rasheed Wallace	93	* ACC lea	der, ^ NCAA leader	
			ı	124		1		



NCAA & ACC RECORDS/STAT LEADERS



DEXTER STRICKLAND led the nation in assistturnover ratio in 2012-13. It was the second consecutive year a Tar Heel led the country in assist-error (Kendall Marshall in 2011-12).

NCAA SINGLE-SEASON LEADERS

Field Goal	Percentage	
1985-86	Brad Daugherty	.648
1999-00	Brendan Haywood	.697
Assists		
2011-12	Kendall Marshall	351
Assist-Turn	over Ratio	
2011-12	Kendall Marshall	3.48
2012-13	Dexter Strickland	3.19

NOAA CINCLE CEACON LEADEDS TEAM

NCAA SINGLE-SEASON	LEADERS, TEAM
Win-Loss Percentage	1 000 (00 0
1956-57	1.000 (32-0
1981-82	.941 (32-2)
2008-09	.895 (34-4)
1992-93	.895 (34-4)
Points Per Game	
2004-05	88.0
Scoring Margin	
2008-09	17.8
2004-05	17.8
1992-93	17.8
Field Goal Percentage	
1997-98	.518
1972-73	.527
1971-72	.528
1965-66	.517
Rebound Margin	
2018-19	10.4
2016-17	12.3
2011-12	10.5
2007-08	11.0
Assists Per Game	
2004-05	19.1

1988-89

1985-86

NCAA RECORDS HELD BY UNC

Field Goal Percentage, Game (min. 12): Brad Daugherty, 13 for 13 vs. UCLA, Nov. 24, 1985 (tie) Free Throw Percentage, Game (min. 18): York Larese, 21 for 21 vs. Duke, Dec. 29, 1959 (tie) Free Throws Made, Career: 982 by Tyler Hansbrough, 2005-09

SINGLE GAME. TEAM

Highest Field Goal Percentage, Half: 94.1 (16x17) vs. Virginia, Jan. 7, 1978 Fewest Points in a Half: 0, 1st half at Duke, Feb. 24,1979 Longest Time Scoreless: 20:48 at Duke, Feb. 24, 1979

Fewest Points Both Teams in a Half: 7 at Duke, Feb. 24, 1979 (Duke led 7-0 at halftime)

SINGLE SEASON, TEAM

Most Victories in Perfect Season: 32 in 1956-57 (tied with Indiana, 1976)

MISCELLANEOUS

Most Final Fours: 20

Most Consecutive Postseason Appearances: 35 (1967-2001)

Most Consecutive 20-Win Seasons: 31 (1971-2001)

Most 25-Win Seasons: 38

Associated Press Poll Appearances: 928

Most Wins Vs. Associated Press No. 1 Ranked Teams: 14

Most 1,000-Point Scorers: 78

Most Consecutive Home Wins vs. an Opponent: 59 vs. Clemson

CC CAREER RECORDS

AUU U Games	AKEEK KEGUKD2	351
152	Deon Thompson, 2006-10	Assists
Points 2 872	Tyler Hansbrough, 2005-09	9.8
,	it Games	10-Assi :

Double-Figure Scoring Games

Tyler Hansbrough, 2005-09

Field Goal Percentage

riciu uu	ai reiceillage
.637	Brendan Haywood, 1997-2001
	(541 of 849)

Tyler Hansbrough, 2005-09

Consecutive Double-Doubles

Billy Cunningham, 1962-64

Games Played Without Fouling Out

Ed Cota, 1996-2000

Player of the Week Awards (co-leader)

Antawn Jamison, 1995-98

ACC SINGLE-SEASON RECORDS

Games

21.3

23.5

78

40	Nate Britt, Justin Jackson, Kennedy
	Meeks, Seventh Woods, 2016-17
40	Joel Berry II, Justin Jackson,
	Brice Johnson, Theo Pinson, 2015-16

Field Goal Percentage

Brendan Havwood, 1999-2000 (191 of 274)

Free Throws Made

304 Tyler Hansbrough, 2007-08

Kendall Marshall, 2011-12

Per Game

Kendall Marshall, 2011-12

ist Games in a Season

Kendall Marshall, 2011-12

Player of the Week Awards

Tyler Hansbrough, 2007-08

ACC SINGLE-SEASON LEADERS

Points Per Game

Year	Player	PPG
1955-56	Lennie Rosenbluth	26.6
1957-58	Pete Brennan	21.3
1959-60	Lee Shaffer	18.2
1963-64	Billy Cunningham	26.0
1964-65	Billy Cunningham	25.4
1965-66	Bobby Lewis	27.4
1969-70	Charlie Scott	27.1
1983-84	Michael Jordan	19.6
1997-98	Antawn Jamison	22.2
2003-04	Rashad McCants	20.0
2007-08	Tyler Hansbrough	22.6
Rebounds Pe	er Game	
1957-58	Pete Brennan	11.7

Kenoniius Fe	i daille	
1957-58	Pete Brennan	11.7
1962-63	Billy Cunningham	16.1
1963-64	Billy Cunningham	15.8
1964-65	Billy Cunningham	14.3
1975-76	Mitch Kupchak	11.3
1984-85	Brad Daugherty	9.7
1997-98	Antawn Jamison	10.5
2003-04	Sean May	9.8
2007-08	Tyler Hansbrough	10.2
2011-12	John Henson	9.9

ACC SINGL	E-SEASON LEADERS (cont.)	Steals Per G				
Field Goal Pe			(beginning i				
1961-62	Donnie Walsh	.559	1978-79	Dudley Bradley	3.3		-
1966-67	Rusty Clark	.552	2008-09	Ty Lawson	2.1		
1968-69	Bill Bunting	.598					
1970-71	Dennis Wuycik	.607	Blocked Sho				
1971-72	Bobby Jones	.668	(beginning i				-
1972-73	Bobby Jones	.601	2000-01	Brendan Haywood	3.6		
1973-74	Bobby Jones	.580	2010-11	John Henson	3.2	No	
1975-76	Tom LaGarde	.612	2011-12	John Henson	2.9	5 JOHNSON	No Park
1977-78	Mike O'Koren	.643					100
1978-79	Al Wood	.572	Double-Doub			(5) (4)	100
1985-86	Brad Daugherty	.648	1962-63	Billy Cunningham	20		125
1994-95	Rasheed Wallace	.654	1963-64	Billy Cunningham	22		A STATE OF THE STA
1995-96	Antawn Jamison	.624	1964-65	Billy Cunningham	18		
1997-98	Vince Carter	.591	1966-67	Larry Miller	19		-
1999-00	Brendan Haywood	.697	1971-72	Robert McAdoo (co-leader)	14		
2006-07	Brendan Wright	.646	1974-75	Mitch Kupchak	20		MAA
2010-11	Tyler Zeller	.547	1983-84	Sam Perkins (co-leader)	17		THE CHILD
2015-16	Brice Johnson	.614	1984-85 1992-93	Brad Daugherty	17 17		WE AND W
			1992-93	George Lynch	22	Carolina led the ACC in scoring eight til	moe in
	ield Goal Percentage		2003-04	Antawn Jamison Sean May	13	Roy Williams' 18 seasons as head coad	
	986-87 to present)	400	2003-04	Tyler Hansbrough	19	ing 2004-05 when MARVIN WILLIAMS a	
1990-91	Hubert Davis	.489	2007-08	John Henson	18	Tar Heels led the nation at 88.0 points	
1994-95	Dante Calabria	.496	2011-12	Brice Johnson	23	tal fleets led the flation at 00.0 points	per game.
2004-05	Raymond Felton Cameron Johnson	.440 .457	2013-10	Dife Johnson	23		
2018-19	Cameron Johnson	.437	ACC SINC	LE-SEASON LEADERS, TEA	R/I	Field Cool Develope	
Free Throw P	ercentage		Points Per G		IVI	Field Goal Percentage 1958-59	.429
1959-60	York Larese	.868	1957-58	aille	71.8	1965-66 (NCAA leader)	.517
1971-72	Dennis Wuycik	.854	1958-59		71.9	1966-67	.471
1976-77	Phil Ford	.853	1967-68		83.7	1968-69	.491
1983-84	Sam Perkins	.856	1968-69		88.9	1970-71	.522
1984-85	Steve Hale	.876	1969-70		88.9	1971-72	.528
1987-88	Jeff Lebo	.878	1970-71		84.6	1972-73 (NCAA leader)	.527
1991-92	Hubert Davis	.828	1971-72		89.1	1973-74 (NCAA leader)	.520
1992-93	Donald Williams	.829	1983-84		80.1	1976-77	.537
1997-98	Shammond Williams	.911	1985-86		86.6	1977-78	.527
2013-14	Marcus Paige	.877	1986-87		91.3	1978-79	.533
2017-18	Joel Berry II	.893	1988-89		90.0	1981-82	.537
	•		1993-94		85.6	1983-84	.543
Assists Per G			2004-05 (N	ICAA leader)	88.0	1984-85	.540
(beginning in			2006-07		85.7	1985-86	.559
1975-76	Phil Ford	7.0	2007-08		88.6	1986-87	.537
1976-77	Phil Ford	6.6	2008-09		89.8	1987-88	.535
1977-78	Phil Ford	5.7	2011-12		81.3	1989-90	.498
1981-82	Jimmy Black	6.3	2015-16		82.8	1993-94	.499
1996-97	Ed Cota	6.9	2016-17		84.4	1994-95	.508
1997-98	Ed Cota	7.4	2018-19		85.8	1995-96	.492
1998-99	Ed Cota	7.4				1996-97	.479
1999-00	Ed Cota	8.1		s Allowed Per Game	65.7	1997-98 (NCAA leader)	.518
2003-04	Raymond Felton	7.1 6.9	1960-61		65.7	1999-00	.491
2004-05	Raymond Felton		1978-79		65.4	2004-05	.499
2008-09 2010-11	Ty Lawson Kendall Marshall	6.6 6.2	1992-93		68.3	2006-07	.499
2011-12	Kendall Marshall	9.8	Cassina Man	i		2007-08	.488
2011-12	Rendan Marshan	9.0	Scoring Mar 1956-57	gin	13.7	2011-12	.459
* Cota is one	of four ACC players to lead a	category four	1950-57		10.8	Lowest Field Goal Percentage Allowed	
	by Virginia's Ralph Sampson		1960-61		11.0	1953-54	.320
	uncan and assist-turnover ra	tio by NC	1966-67		11.1	1956-57	.352
State's Sidney	Lowe)		1968-69		13.2	1985-86	.436
			1970-71		12.8	1990-91	.418
Assist/Turnov			1971-72		17.7	1997-98	.384
(beginning in		2.05	1978-79		11.1	2000-01	.391
1985-86	Jeff Lebo	3.05	1983-84		15.3	2005-06	.411
1990-91 1994-95	King Rice Jeff McInnis	2.72 2.50	1985-86		17.6		
1994-95	Ed Cota	2.30	1986-87		16.4	Three-Point Percentage	
2006-07	Ty Lawson	2.47	1990-91		16.0	1982-83	.468
2007-08	Ty Lawson	2.36	1992-93 (N	ICAA leader)	17.8	1994-95	.410
2008-09	Ty Lawson	3.48	1993-94		13.2	2004-05	.403
2011-12	Kendall Marshall	3.48	1	ICAA leader)	17.8	2008-09	.387
2012-13	Dexter Strickland	3.19		ICAA leader)	17.8		
20			2011-12		14.3		
			2016-17		13.8		
			I				





Brad Daugherty vs. UCLA (tied), 1.000 Nov. 24, 1985 (13 of 13)

Field Goal Percentage (ACC game)

1.000 Scott Williams vs. Virginia, Jan. 13, 1990 (12 of 12)

Free Throws Made

York Larese vs. Duke, Dec. 30, 1959 21 in Raleigh

Free Throw Percentage

1.000 York Larese vs. Duke, Dec. 30, 1959 in Raleigh (21 of 21)

ACC SINGLE-GAME RECORDS, TEAM **Largest Margin of Victory**

UNC 129, Manhattan 45, Dec. 6, 1986 in Miami, Fla.

Fewest Points in a Half

first half at Duke, Feb. 24, 1979

Highest Field Goal Percentage in a Half


second half at Virginia, .941 Jan. 7, 1978 (16 of 17)

Highest Three-Point Percentage (min. 10 made)

vs. Wake Forest, Feb. 22, 2014 .733 (11 of 15)

Free Throws Made (ACC game)

at NC State, Jan. 15, 1957 43



MIKE O'KOREN was part of a Tar Heel squad that made 16 of 17 shots from the floor in the second half at unbeaten Virginia on Jan. 7, 1978. That percentage of .941 is an NCAA record for a half.



WAYNE ELLINGTON made 237 of UNC's ACC record-1,250 field goals in 2008-09. The Tar Heels won the NCAA title that season.

Free Throws Attempted (ACC game) vs. Clemson, Jan. 28, 1998

Fewest Rebounds

Most Assists Per Game

1972-73

vs. Duke, March 4, 1966

Most Assists

vs. Manhattan, Dec. 27, 1985 in Miami, Fla.

ACC SINGLE-SEASON RECORDS, TEAM

Most Wins in a Perfect Season 1956-57 32 **Most Field Goals** 2007-08 1,250 **Highest Field Goal Percentage** 1985-86 .559 Most Free Throws Attempted 1956-57 1,167 **Most Assists** 1972-73 855

25.9



TOP FIVE PERFORMANCES VS. ACC OPPONENTS POINTS, REBOUNDS & ASSISTS

	FUINTS, REDUCTED & ASSISTS							
POIN	ITS VS. BOSTON COLLEGE				REBOUNDS VS. DUKE			
Nam		Points	Date	Location	Name	Rebounds	Date	Location
1.	Mitch Kupchak	36^	3-22-75	Providence, R.I.	1. Sean May	24	3-6-05	Chapel Hill
2.	Luke Maye	32	1-9-18	Chapel Hill	2. Brice Johnson	21	3-5-16	Durham
3.	Bobby Lewis	31^	3-18-67	College Park, Md.	Sean May	21	2-5-04	Chapel Hill
					,	21	1-20-73	
4.	Cole Anthony	26	2-1-20	Chapel Hill	Bobby Jones			Chapel Hill
	Harrison Barnes	26	2-1-11	Chestnut Hill, Mass.	5. Mike O'Koren	20	1-13-79	Chapel Hill
	Tyler Hansbrough	26	1-25-06	Chapel Hill	Billy Cunningham	20	2-3-63	Durham
DED.	011ND0 V0 D00T0N 00111	-0-			ACCIOTO VO BUIVE			
	OUNDS VS. BOSTON COLLI		B.1.	Landin	ASSISTS VS. DUKE		B.1.	Landin
Nam		Rebounds	Date	Location	Name	Assists	Date	Location
1.	Luke Maye	20	3-5-19	Chestnut Hill, Mass.	1. Ed Cota	13	3-4-00	Durham
2.	Luke Maye	18	1-9-18	Chapel Hill	Steve Hale	13	3-3-84	Chapel Hill
	Rusty Clark	18^	3-18-67	College Park, Md.	3. Ed Cota	12	2-5-9	Chapel Hill
4.	Tyler Hansbrough	13*	3-10-07	Tampa, Fla.	4. Kendall Marshall	11	3-5-11	Chapel Hill
	Rasheed Wallace	13^	3-20-94	Landover, Md.	Ed Cota	11*	3-7-99	Charlotte
	Mitch Kupchak	13^	3-22-75	Providence, R.I.	Ed Cota	11	3-2-97	Chapel Hill
	ISTS VS. BOSTON COLLEG				POINTS VS. FLORIDA STATE			
Nam		Assists	Date	Location	Name	Points	Date	Location
1.	Kendall Marshall	11	1-7-12	Chapel Hill	Bobby Lewis	49	12-16-65	Chapel Hill
2.	Ty Lawson	10	1-31-08	Chapel Hill	2. Brice Johnson	39	1-4-16	Tallahassee, Fla.
3.	Marcus Paige	9*	3-11-15	Greensboro, N.C.	3. Joseph Forte	36	2-22-01	Chapel Hill
	Larry Drew II	9	2-1-11	Chestnut Hill, Mass.	4. Hubert Davis	34	2-27-92	Tallahassee, Fla.
5.	Ty Lawson	8*	3-10-07	Tampa, Fla.	5. Sean May	32	3-3-05	Chapel Hill
	Phil Ford	8^	3-22-75	Providence, R.I.				,
				•	REBOUNDS VS. FLORIDA STA	ΓΕ		
POIN	NTS VS. CLEMSON				Name	Rebounds	Date	Location
Nam		Points	Date	Location	Brice Johnson	23	1-4-16	Tallahassee, Fla.
1.	Lennie Rosenbluth	45	3-1-57	Raleigh	2. Tyler Hansbrough	21	2-3-08	Tallahassee, Fla.
	Lennie Rosenbluth	45	1-14-56	Clemson, S.C.	3. Lee Dedmon	17	2-22-71	Chapel Hill
	George Glamack	45	2-10-41	Chapel Hill	4. Rasheed Wallace	16*	3-11-94	Charlotte
4.	Kenny Smith	41	1-18-87	Clemson, S.C.	5. Luke Maye	15	1-14-17	Chapel Hill
5.	Harrison Barnes	40	3-12-11	Greensboro	Antawn Jamison	15	2-6-97	Chapel Hill
٥.	Hairison Daines	40	3-12-11	Greensboro	Robert McAdoo	15^	3-23-72	Los Angeles.
DER	OUNDS VS. CLEMSON				Nobelt Wichdoo	15	3-23-72	LOS Aligeles.
Nam		Rebounds	Date	Location	ASSISTS VS. FLORIDA STATE			
1.	Billy Cunningham	27	2-16-63	Charlotte	Name	Assists	Date	Location
	Paul Likins	23	12-4-55		1. Kendall Marshall	16	2-6-11	Chapel Hill
۷.	Lennie Rosenbluth	23		Chapel Hill	2. Ed Cota	14		
4			12-4-55	Chapel Hill			1-24-98	Chapel Hill
	Lee Shaffer	21*	3-5-59	Raleigh	3. Jeff McInnis	13	1-25-85	Chapel Hill
5.	Mitch Kupchak	20	1-9-75	Chapel Hill	4. Ed Cota	12	12-20-97	Tallahassee, Fla.
400	ICTO VO OLEMOON				5. Raymond Felton	11	12-22-02	Tallahassee, Fla.
Nam	ISTS VS. CLEMSON	Assists	Date	Location	POINTS VS. GEORGIA TECH			
						Dainta	Data	Lanation
1.	Kendall Marshall	13	2-18-12	Chapel Hill	Name	Points	Date	Location
_	Steve Hale	13	2-23-85	Chapel Hill	Shammond Williams	42	2-8-98	Atlanta, Ga.
3.	Jeff McInnis	11	2-16-95	Chapel Hill	2. Tyler Hansbrough	40	2-15-06	Chapel Hill
_	Darrell Elston	11	1-9-74	Clemson, S.C.	3. Michael Jordan	39	1-29-83	Greensboro
5.	Ronald Curry	10*	3-9-01	Atlanta	4. Garrison Brooks	35	1-4-20	Chapel Hill
	Ed Cota	10	1-3-98	Clemson, S.C.	5. Bill Chamberlain	34~	3-27-71	New York City
	Matt Doherty	10	2-27-83	Chapel Hill				
	Jimmy Black	10	1-27-82	Chapel Hill	REBOUNDS VS. GEORGIA TEC			
	Phil Ford	10*	3-5-76	Landover, Md.	Name	Rebounds	Date	Location
	Phil Ford	10	1-7-76	Clemson, S.C.	Antawn Jamison	17	2-15-97	Atlanta
	Eddie Folger	10	12-16-68	Chapel Hill	Eric Montross	17*	3-14-93	Charlotte
	Larry Miller	10	12-1-66	Chapel Hill	Kennedy Meeks	14	12-31-16	Atlanta
					. Sam Perkins	14	3-2-83	Atlanta
	NTS VS. DUKE				Lee Dedmon	14	2-9-74	Charlotte
Nam	ie	Points	Date	Location				
1.	Charlie Scott	40*	3-8-68	Charlotte	ASSISTS VS. GEORGIA TECH			
	Lennie Rosenbluth	40*	3-1-57	Durham	Name	Assists	Date	Location
3.	York Larese	37	12-29-59	Raleigh	1. Ed Cota	13	2-8-98	Atlanta
4.	Antawn Jamison	35	2-5-98	Chapel Hill	2. Kendall Marshall	12	1-29-12	Chapel Hill
	Hubert Davis	35	3-8-92	Durham	Ed Cota	12	12-22-98	Atlanta
	Lennie Rosenbluth	35	2-8-57	Chapel Hill	4. Ty Lawson	11	2-28-09	Chapel Hill
7.	Phil Ford	34	2-25-78	Chapel Hill	Ed Cota	11	3-1-00	Chapel Hill
	Charlie Scott	34	1-4-69	Chapel Hill	Derrick Phelps	11	2-2-92	Atlanta
9	Antawn Jamison	33	3-2-97	Chapel Hill	Darrell Elston	11	2-9-74	Charlotte
	Michael Jordan	32	3-5-83	Durham	Danon Liston		_ 3 , +	
10.	Michael Jordan	32	1-22-83	Chapel Hill				
	Al Wood	32*	2-29-80	Greensboro				
	Larry Miller	32*	3-11-67	Greensboro				
	Doug Moe	32	2-6-59	Durham				
	Lennie Rosenbluth	32	12-28-56	Raleigh				

POINTS VS. LOUISVILLE			
Name	Points	Date	Location
Marcus Paige	32	11-24-13	Uncasville, Conn.
2. Robert McAdoo	30^	3-25-72	Los Angeles
Tyler Hansbrough	28^	3-29-08	Charlotte
4. Dennis Wuycik	27^	3-25-72	Los Angeles
5. Phil Ford	26	2-27-77	Charlotte
Mike O'Koren	26	2-27-77	Charlotte
DEBOUNDS VS. LOUISVILLE			
REBOUNDS VS. LOUISVILLE Name	Rebounds	Date	Location
Robert McAdoo	19^	3-25-72	Los Angeles
2. Ademola Okulaja	15	12-17-98	Chapel Hill
Brad Daugherty	15^	3-20-86	Houston
4. Luke Maye	13	2-17-18	Louisville, Ky.
Tyler Hansbrough	13^	3-29-08	Charlotte
ASSISTS VS. LOUISVILLE			
Name	Assists	Date	Location
1. Ty Lawson	9^	3-29-08	Charlotte
Ed Cota	9	12-23-99	Louisville, Ky.
Ed Cota Phil Ford	9^ 9	3-23-97 2-27-77	Syracuse, N.Y. Charlotte
	8^	3-20-86	Houston
	Ο΄,	J-2U-00	iioustoii
POINTS VS. MIAMI	Deint	D-4	Lacation
Name	Points	Date	Location
Tyler Hansbrough Coby White	35	1-23-08	Coral Gables, Fla.
2. Coby White	33	2-9-19	Chapel Hill
Joel Berry II	31	2-27-18	Chapel Hill
4. Brandon Robinson	29	1-25-20	Chapel Hill
5. P.J. Hairston	28*	3-17-13	Greensboro
REBOUNDS VS. MIAMI			
Name	Rebounds	Date	Location
1. Day'Ron Sharpe	16	1-5-21	Coral Gables, Fla.
Sean May	16	1-7-04	Chapel Hill
3. Brice Johnson	15	2-20-16	Chapel Hill
Sean May	15	1-22-05	Chapel Hill
5. John Henson	14	1-10-12	Chapel Hill
Brendan Haywood	14	12-4-00	Chapel Hill
Jason Capel	14	12-18-99	Sunrise, Fla.
			Chanel Hill
Joe Wolf	14	12-6-86	Chapel Hill
Joe Wolf ASSISTS VS. MIAMI	14	12-6-86	·
Joe Wolf ASSISTS VS. MIAMI Name	14 Assists	12-6-86 Date	Location
Joe Wolf ASSISTS VS. MIAMI Name 1. Kenny Smith	14 Assists 13	12-6-86 Date 12-6-86	Location Chapel Hill
Joe Wolf ASSISTS VS. MIAMI Name 1. Kenny Smith 2. Theo Pinson	14 Assists 13 11	12-6-86 Date 12-6-86 2-27-18	Location Chapel Hill Chapel Hill
ASSISTS VS. MIAMI Name 1. Kenny Smith 2. Theo Pinson 3. Kendall Marshall	14 Assists 13 11 10*	12-6-86 12-6-86 2-27-18 3-11-11	Location Chapel Hill Chapel Hill Greensboro
Joe Wolf ASSISTS VS. MIAMI Name 1. Kenny Smith 2. Theo Pinson 3. Kendall Marshall Ty Lawson	Assists 13 11 10* 10	Date 12-6-86 2-27-18 3-11-11 1-23-08	Location Chapel Hill Chapel Hill Greensboro Coral Gables, Fla.
Joe Wolf ASSISTS VS. MIAMI Name 1. Kenny Smith 2. Theo Pinson 3. Kendall Marshall Ty Lawson 5. Kendall Marshall	Assists 13 11 10* 10 9	Date 12-6-86 2-27-18 3-11-11 1-23-08 2-15-12	Location Chapel Hill Chapel Hill Greensboro Coral Gables, Fla. Coral Gables, Fla.
Joe Wolf ASSISTS VS. MIAMI Name 1. Kenny Smith 2. Theo Pinson 3. Kendall Marshall Ty Lawson	Assists 13 11 10* 10	Date 12-6-86 2-27-18 3-11-11 1-23-08	Location Chapel Hill Chapel Hill Greensboro Coral Gables, Fla.
Joe Wolf ASSISTS VS. MIAMI Name 1. Kenny Smith 2. Theo Pinson 3. Kendall Marshall Ty Lawson 5. Kendall Marshall Ed Cota King Rice	Assists 13 11 10* 10 9	Date 12-6-86 2-27-18 3-11-11 1-23-08 2-15-12 12-18-99	Location Chapel Hill Chapel Hill Greensboro Coral Gables, Fla. Coral Gables, Fla. Sunrise, Fla.
Joe Wolf ASSISTS VS. MIAMI Name 1. Kenny Smith 2. Theo Pinson 3. Kendall Marshall Ty Lawson 5. Kendall Marshall Ed Cota	Assists 13 11 10* 10 9	Date 12-6-86 2-27-18 3-11-11 1-23-08 2-15-12 12-18-99	Location Chapel Hill Chapel Hill Greensboro Coral Gables, Fla. Coral Gables, Fla. Sunrise, Fla.
Joe Wolf ASSISTS VS. MIAMI Name 1. Kenny Smith 2. Theo Pinson 3. Kendall Marshall Ty Lawson 5. Kendall Marshall Ed Cota King Rice POINTS VS. NC STATE	Assists 13 11 10* 10 9 9	Date 12-6-86 2-27-18 3-11-11 1-23-08 2-15-12 12-18-99 2-5-90	Location Chapel Hill Chapel Hill Greensboro Coral Gables, Fla. Coral Gables, Fla. Sunrise, Fla. Chapel Hill
Joe Wolf ASSISTS VS. MIAMI Name 1. Kenny Smith 2. Theo Pinson 3. Kendall Marshall Ty Lawson 5. Kendall Marshall Ed Cota King Rice POINTS VS. NC STATE Name	Assists 13 11 10* 10 9 9 9	Date 12-6-86 2-27-18 3-11-11 1-23-08 2-15-12 12-18-99 2-5-90	Location Chapel Hill Chapel Hill Greensboro Coral Gables, Fla. Coral Gables, Fla. Sunrise, Fla. Chapel Hill
Joe Wolf ASSISTS VS. MIAMI Name 1. Kenny Smith 2. Theo Pinson 3. Kendall Marshall Ty Lawson 5. Kendall Marshall Ed Cota King Rice POINTS VS. NC STATE Name 1. Antawn Jamison Bobby Lewis 3. Marcus Paige	Assists 13 11 10* 10 9 9 9 Points 36 36 36 35	Date 12-6-86 2-27-18 3-11-11 1-23-08 2-15-12 12-18-99 2-5-90 Date 1-21-98 2-14-67 2-26-14	Location Chapel Hill Chapel Hill Greensboro Coral Gables, Fla. Coral Gables, Fla. Sunrise, Fla. Chapel Hill Location Raleigh Raleigh Raleigh
Joe Wolf ASSISTS VS. MIAMI Name 1. Kenny Smith 2. Theo Pinson 3. Kendall Marshall Ty Lawson 5. Kendall Marshall Ed Cota King Rice POINTS VS. NC STATE Name 1. Antawn Jamison Bobby Lewis 3. Marcus Paige 4. Charlie Scott	Assists 13 11 10* 10 9 9 9 Points 36 36 35 34	Date 12-6-86 2-27-18 3-11-11 1-23-08 2-15-12 12-18-99 2-5-90 Date 1-21-98 2-14-67 2-26-14 2-12-68	Location Chapel Hill Chapel Hill Greensboro Coral Gables, Fla. Coral Gables, Fla. Sunrise, Fla. Chapel Hill Location Raleigh Raleigh Raleigh Chapel Hill
Joe Wolf ASSISTS VS. MIAMI Name 1. Kenny Smith 2. Theo Pinson 3. Kendall Marshall Ty Lawson 5. Kendall Marshall Ed Cota King Rice POINTS VS. NC STATE Name 1. Antawn Jamison Bobby Lewis 3. Marcus Paige 4. Charlie Scott 5. Luke Maye	Assists 13 11 10* 10 9 9 9 Points 36 36 36 35 34 33	Date 12-6-86 2-27-18 3-11-11 1-23-08 2-15-12 12-18-99 2-5-90 Date 1-21-98 2-14-67 2-26-14 2-12-68 2-10-18	Location Chapel Hill Chapel Hill Greensboro Coral Gables, Fla. Coral Gables, Fla. Sunrise, Fla. Chapel Hill Location Raleigh Raleigh Raleigh Chapel Hill Raleigh
Joe Wolf ASSISTS VS. MIAMI Name 1. Kenny Smith 2. Theo Pinson 3. Kendall Marshall Ty Lawson 5. Kendall Marshall Ed Cota King Rice POINTS VS. NC STATE Name 1. Antawn Jamison Bobby Lewis 3. Marcus Paige 4. Charlie Scott 5. Luke Maye Charlie Scott	Assists 13 11 10* 10 9 9 Points 36 36 35 34 33 33	Date 12-6-86 2-27-18 3-11-11 1-23-08 2-15-12 12-18-99 2-5-90 Date 1-21-98 2-14-67 2-26-14 2-12-68 2-10-18 2-9-70	Location Chapel Hill Chapel Hill Greensboro Coral Gables, Fla. Coral Gables, Fla. Sunrise, Fla. Chapel Hill Location Raleigh Raleigh Raleigh Chapel Hill Raleigh Chapel Hill Raleigh Chapel Hill
Joe Wolf ASSISTS VS. MIAMI Name 1. Kenny Smith 2. Theo Pinson 3. Kendall Marshall Ty Lawson 5. Kendall Marshall Ed Cota King Rice POINTS VS. NC STATE Name 1. Antawn Jamison Bobby Lewis 3. Marcus Paige 4. Charlie Scott 5. Luke Maye Charlie Scott 7. Tyler Hansbrough	Assists 13 11 10* 10 9 9 9 Points 36 36 35 34 33 33 32	Date 12-6-86 2-27-18 3-11-11 1-23-08 2-15-12 12-18-99 2-5-90 Date 1-21-98 2-14-67 2-26-14 2-12-68 2-10-18 2-9-70 2-20-08	Location Chapel Hill Chapel Hill Greensboro Coral Gables, Fla. Coral Gables, Fla. Sunrise, Fla. Chapel Hill Location Raleigh Raleigh Raleigh Chapel Hill Raleigh Chapel Hill Raleigh Raleigh
Joe Wolf ASSISTS VS. MIAMI Name 1. Kenny Smith 2. Theo Pinson 3. Kendall Marshall Ty Lawson 5. Kendall Marshall Ed Cota King Rice POINTS VS. NC STATE Name 1. Antawn Jamison Bobby Lewis 3. Marcus Paige 4. Charlie Scott 5. Luke Maye Charlie Scott 7. Tyler Hansbrough Michael Jordan	Assists 13 11 10* 10 9 9 9 Points 36 36 35 34 33 33 32 32 32	Date 12-6-86 2-27-18 3-11-11 1-23-08 2-15-12 12-18-99 2-5-90 Date 1-21-98 2-14-67 2-26-14 2-12-68 2-10-18 2-9-70 2-20-08 2-18-84	Location Chapel Hill Chapel Hill Greensboro Coral Gables, Fla. Coral Gables, Fla. Sunrise, Fla. Chapel Hill Location Raleigh Raleigh Raleigh Chapel Hill
Joe Wolf ASSISTS VS. MIAMI Name 1. Kenny Smith 2. Theo Pinson 3. Kendall Marshall Ty Lawson 5. Kendall Marshall Ed Cota King Rice POINTS VS. NC STATE Name 1. Antawn Jamison Bobby Lewis 3. Marcus Paige 4. Charlie Scott 5. Luke Maye Charlie Scott 7. Tyler Hansbrough Michael Jordan Phil Ford	Assists 13 11 10* 10 9 9 9 Points 36 36 36 35 34 33 33 32 32 32 32	Date 12-6-86 2-27-18 3-11-11 1-23-08 2-15-12 12-18-99 2-5-90 Date 1-21-98 2-14-67 2-26-14 2-12-68 2-10-18 2-9-70 2-20-08 2-18-84 1-19-77	Location Chapel Hill Chapel Hill Greensboro Coral Gables, Fla. Coral Gables, Fla. Sunrise, Fla. Chapel Hill Location Raleigh Raleigh Chapel Hill Raleigh
Joe Wolf ASSISTS VS. MIAMI Name 1. Kenny Smith 2. Theo Pinson 3. Kendall Marshall Ty Lawson 5. Kendall Marshall Ed Cota King Rice POINTS VS. NC STATE Name 1. Antawn Jamison Bobby Lewis 3. Marcus Paige 4. Charlie Scott 5. Luke Maye Charlie Scott 7. Tyler Hansbrough Michael Jordan	Assists 13 11 10* 10 9 9 9 Points 36 36 35 34 33 33 32 32 32	Date 12-6-86 2-27-18 3-11-11 1-23-08 2-15-12 12-18-99 2-5-90 Date 1-21-98 2-14-67 2-26-14 2-12-68 2-10-18 2-9-70 2-20-08 2-18-84	Location Chapel Hill Chapel Hill Greensboro Coral Gables, Fla. Coral Gables, Fla. Sunrise, Fla. Chapel Hill Location Raleigh Raleigh Raleigh Chapel Hill
Joe Wolf ASSISTS VS. MIAMI Name 1. Kenny Smith 2. Theo Pinson 3. Kendall Marshall Ty Lawson 5. Kendall Marshall Ed Cota King Rice POINTS VS. NC STATE Name 1. Antawn Jamison Bobby Lewis 3. Marcus Paige 4. Charlie Scott 5. Luke Maye Charlie Scott 7. Tyler Hansbrough Michael Jordan Phil Ford	Assists 13 11 10* 10 9 9 9 Points 36 36 36 35 34 33 33 32 32 32 32	Date 12-6-86 2-27-18 3-11-11 1-23-08 2-15-12 12-18-99 2-5-90 Date 1-21-98 2-14-67 2-26-14 2-12-68 2-10-18 2-9-70 2-20-08 2-18-84 1-19-77	Location Chapel Hill Chapel Hill Greensboro Coral Gables, Fla. Coral Gables, Fla. Sunrise, Fla. Chapel Hill Location Raleigh Raleigh Chapel Hill Raleigh
Joe Wolf ASSISTS VS. MIAMI Name 1. Kenny Smith 2. Theo Pinson 3. Kendall Marshall Ty Lawson 5. Kendall Marshall Ed Cota King Rice POINTS VS. NC STATE Name 1. Antawn Jamison Bobby Lewis 3. Marcus Paige 4. Charlie Scott 5. Luke Maye Charlie Scott 7. Tyler Hansbrough Michael Jordan Phil Ford Pete Brennan REBOUNDS VS. NC STATE Name	Assists 13 11 10* 10 9 9 9 Points 36 36 35 34 33 32 32 32 32 32 Rebounds	Date 12-6-86 2-27-18 3-11-11 1-23-08 2-15-12 12-18-99 2-5-90 Date 1-21-98 2-14-67 2-26-14 2-12-68 2-10-18 2-9-70 2-20-08 2-18-84 1-19-77 2-18-58 Date	Location Chapel Hill Chapel Hill Greensboro Coral Gables, Fla. Coral Gables, Fla. Sunrise, Fla. Chapel Hill Location Raleigh Raleigh Chapel Hill Raleigh
Joe Wolf ASSISTS VS. MIAMI Name 1. Kenny Smith 2. Theo Pinson 3. Kendall Marshall Ty Lawson 5. Kendall Marshall Ed Cota King Rice POINTS VS. NC STATE Name 1. Antawn Jamison Bobby Lewis 3. Marcus Paige 4. Charlie Scott 5. Luke Maye Charlie Scott 7. Tyler Hansbrough Michael Jordan Phil Ford Pete Brennan REBOUNDS VS. NC STATE Name 1. Billy Cunningham	Assists 13 11 10* 10 9 9 9 Points 36 36 35 34 33 32 32 32 32 32 Rebounds 18	Date 12-6-86 2-27-18 3-11-11 1-23-08 2-15-12 12-18-99 2-5-90 Date 1-21-98 2-14-67 2-26-14 2-12-68 2-10-18 2-9-70 2-20-08 2-18-84 1-19-77 2-18-58 Date 1-13-65	Location Chapel Hill Chapel Hill Greensboro Coral Gables, Fla. Coral Gables, Fla. Sunrise, Fla. Chapel Hill Location Raleigh Raleigh Chapel Hill Raleigh Raleigh
Joe Wolf ASSISTS VS. MIAMI Name 1. Kenny Smith 2. Theo Pinson 3. Kendall Marshall Ty Lawson 5. Kendall Marshall Ed Cota King Rice POINTS VS. NC STATE Name 1. Antawn Jamison Bobby Lewis 3. Marcus Paige 4. Charlie Scott 5. Luke Maye Charlie Scott 7. Tyler Hansbrough Michael Jordan Phil Ford Pete Brennan REBOUNDS VS. NC STATE Name 1. Billy Cunningham 2. Luke Maye	Assists 13 11 10* 10 9 9 9 Points 36 36 36 35 34 33 32 32 32 32 32 Rebounds 18 17	Date 12-6-86 2-27-18 3-11-11 1-23-08 2-15-12 12-18-99 2-5-90 Date 1-21-98 2-14-67 2-26-14 2-12-68 2-10-18 2-9-70 2-20-08 2-18-84 1-19-77 2-18-58 Date 1-13-65 2-10-18	Location Chapel Hill Chapel Hill Greensboro Coral Gables, Fla. Coral Gables, Fla. Sunrise, Fla. Chapel Hill Location Raleigh Raleigh Chapel Hill Raleigh Chapel Hill Raleigh Raleigh Chapel Hill Raleigh Chapel Hill Raleigh Raleigh Raleigh Raleigh Raleigh Raleigh Raleigh Raleigh Raleigh
Joe Wolf ASSISTS VS. MIAMI Name 1. Kenny Smith 2. Theo Pinson 3. Kendall Marshall Ty Lawson 5. Kendall Marshall Ed Cota King Rice POINTS VS. NC STATE Name 1. Antawn Jamison Bobby Lewis 3. Marcus Paige 4. Charlie Scott 5. Luke Maye Charlie Scott 7. Tyler Hansbrough Michael Jordan Phil Ford Pete Brennan REBOUNDS VS. NC STATE Name 1. Billy Cunningham 2. Luke Maye Tyler Zeller	Assists 13 11 10* 10 9 9 9 Points 36 36 35 34 33 32 32 32 32 32 Rebounds 18 17 17	Date 12-6-86 2-27-18 3-11-11 1-23-08 2-15-12 12-18-99 2-5-90 Date 1-21-98 2-14-67 2-26-14 2-12-68 2-10-18 2-9-70 2-20-08 2-18-84 1-19-77 2-18-58 Date 1-13-65 2-10-18 1-26-12	Location Chapel Hill Chapel Hill Greensboro Coral Gables, Fla. Coral Gables, Fla. Sunrise, Fla. Chapel Hill Location Raleigh Raleigh Chapel Hill Raleigh Chapel Hill Raleigh Raleigh Chapel Hill Raleigh Raleigh Chapel Hill Raleigh Raleigh Chapel Hill Raleigh
Joe Wolf ASSISTS VS. MIAMI Name 1. Kenny Smith 2. Theo Pinson 3. Kendall Marshall Ty Lawson 5. Kendall Marshall Ed Cota King Rice POINTS VS. NC STATE Name 1. Antawn Jamison Bobby Lewis 3. Marcus Paige 4. Charlie Scott 5. Luke Maye Charlie Scott 7. Tyler Hansbrough Michael Jordan Phil Ford Pete Brennan REBOUNDS VS. NC STATE Name 1. Billy Cunningham 2. Luke Maye Tyler Zeller Rusty Clark	Assists 13 11 10* 10 9 9 9 Points 36 36 35 34 33 32 32 32 32 32 31 Rebounds 18 17 17	Date 12-6-86 2-27-18 3-11-11 1-23-08 2-15-12 12-18-99 2-5-90 Date 1-21-98 2-14-67 2-26-14 2-12-68 2-10-18 2-9-70 2-20-08 2-18-84 1-19-77 2-18-58 Date 1-13-65 2-10-18 1-26-12 1-11-67	Location Chapel Hill Chapel Hill Greensboro Coral Gables, Fla. Coral Gables, Fla. Sunrise, Fla. Chapel Hill Location Raleigh Raleigh Chapel Hill Raleigh
Joe Wolf ASSISTS VS. MIAMI Name 1. Kenny Smith 2. Theo Pinson 3. Kendall Marshall Ty Lawson 5. Kendall Marshall Ed Cota King Rice POINTS VS. NC STATE Name 1. Antawn Jamison Bobby Lewis 3. Marcus Paige 4. Charlie Scott 5. Luke Maye Charlie Scott 7. Tyler Hansbrough Michael Jordan Phil Ford Pete Brennan REBOUNDS VS. NC STATE Name 1. Billy Cunningham 2. Luke Maye Tyler Zeller Rusty Clark Larry Miller	Assists 13 11 10* 10 9 9 9 Points 36 36 35 34 33 32 32 32 32 32 Rebounds 18 17 17	Date 12-6-86 2-27-18 3-11-11 1-23-08 2-15-12 12-18-99 2-5-90 Date 1-21-98 2-14-67 2-26-14 2-12-68 2-10-18 2-9-70 2-20-08 2-18-84 1-19-77 2-18-58 Date 1-13-65 2-10-18 1-26-12	Location Chapel Hill Chapel Hill Greensboro Coral Gables, Fla. Coral Gables, Fla. Sunrise, Fla. Chapel Hill Location Raleigh Raleigh Chapel Hill Raleigh Chapel Hill Raleigh Raleigh Chapel Hill Raleigh Raleigh Chapel Hill Raleigh Raleigh Chapel Hill Raleigh
Joe Wolf ASSISTS VS. MIAMI Name 1. Kenny Smith 2. Theo Pinson 3. Kendall Marshall Ty Lawson 5. Kendall Marshall Ed Cota King Rice POINTS VS. NC STATE Name 1. Antawn Jamison Bobby Lewis 3. Marcus Paige 4. Charlie Scott 5. Luke Maye Charlie Scott 7. Tyler Hansbrough Michael Jordan Phil Ford Pete Brennan REBOUNDS VS. NC STATE Name 1. Billy Cunningham 2. Luke Maye Tyler Zeller Rusty Clark Larry Miller ASSISTS VS. NC STATE	Assists 13 11 10* 10 9 9 9 Points 36 36 35 34 33 32 32 32 32 32 37 Rebounds 18 17 17 17	Date 12-6-86 2-27-18 3-11-11 1-23-08 2-15-12 12-18-99 2-5-90 Date 1-21-98 2-14-67 2-26-14 2-12-68 2-10-18 2-9-70 2-20-08 2-18-84 1-19-77 2-18-58 Date 1-13-65 2-10-18 1-26-12 1-11-67 1-13-66	Location Chapel Hill Chapel Hill Greensboro Coral Gables, Fla. Coral Gables, Fla. Sunrise, Fla. Chapel Hill Location Raleigh Raleigh Chapel Hill Raleigh Chapel Hill Raleigh Raleigh Chapel Hill Raleigh
Joe Wolf ASSISTS VS. MIAMI Name 1. Kenny Smith 2. Theo Pinson 3. Kendall Marshall Ty Lawson 5. Kendall Marshall Ed Cota King Rice POINTS VS. NC STATE Name 1. Antawn Jamison Bobby Lewis 3. Marcus Paige 4. Charlie Scott 5. Luke Maye Charlie Scott 7. Tyler Hansbrough Michael Jordan Phil Ford Pete Brennan REBOUNDS VS. NC STATE Name 1. Billy Cunningham 2. Luke Maye Tyler Zeller Rusty Clark Larry Miller ASSISTS VS. NC STATE Name	Assists 13 11 10* 10 9 9 9 Points 36 36 35 34 33 32 32 32 32 32 Rebounds 18 17 17 17 17 17	Date 12-6-86 2-27-18 3-11-11 1-23-08 2-15-12 12-18-99 2-5-90 Date 1-21-98 2-14-67 2-26-14 2-12-68 2-10-18 2-9-70 2-20-08 2-18-84 1-19-77 2-18-58 Date 1-13-65 2-10-18 1-26-12 1-11-67 1-13-66	Location Chapel Hill Chapel Hill Greensboro Coral Gables, Fla. Coral Gables, Fla. Sunrise, Fla. Chapel Hill Location Raleigh Raleigh Raleigh Chapel Hill Chapel Hill Chapel Hill Chapel Hill Chapel Hill
ASSISTS VS. MIAMI Name 1. Kenny Smith 2. Theo Pinson 3. Kendall Marshall Ty Lawson 5. Kendall Marshall Ed Cota King Rice POINTS VS. NC STATE Name 1. Antawn Jamison Bobby Lewis 3. Marcus Paige 4. Charlie Scott 5. Luke Maye Charlie Scott 7. Tyler Hansbrough Michael Jordan Phil Ford Pete Brennan REBOUNDS VS. NC STATE Name 1. Billy Cunningham 2. Luke Maye Tyler Zeller Rusty Clark Larry Miller ASSISTS VS. NC STATE Name 1. Phil Ford	Assists 13 11 10* 10 9 9 9 Points 36 36 35 34 33 32 32 32 32 32 Rebounds 18 17 17 17 17 17	Date 12-6-86 2-27-18 3-11-11 1-23-08 2-15-12 12-18-99 2-5-90 Date 1-21-98 2-14-67 2-26-14 2-12-68 2-10-18 2-9-70 2-20-08 2-18-84 1-19-77 2-18-58 Date 1-13-65 2-10-18 1-26-12 1-11-67 1-13-66 Date 2-23-77	Location Chapel Hill Chapel Hill Greensboro Coral Gables, Fla. Coral Gables, Fla. Sunrise, Fla. Chapel Hill Location Raleigh Raleigh Chapel Hill
Joe Wolf ASSISTS VS. MIAMI Name 1. Kenny Smith 2. Theo Pinson 3. Kendall Marshall Ty Lawson 5. Kendall Marshall Ed Cota King Rice POINTS VS. NC STATE Name 1. Antawn Jamison Bobby Lewis 3. Marcus Paige 4. Charlie Scott 5. Luke Maye Charlie Scott 7. Tyler Hansbrough Michael Jordan Phil Ford Pete Brennan REBOUNDS VS. NC STATE Name 1. Billy Cunningham 2. Luke Maye Tyler Zeller Rusty Clark Larry Miller ASSISTS VS. NC STATE Name 1. Phil Ford 2. Kendall Marshall	Assists 13 11 10* 10 9 9 9 Points 36 36 35 34 33 32 32 32 32 32 32 32 Rebounds 18 17 17 17 17 17	Date 12-6-86 2-27-18 3-11-11 1-23-08 2-15-12 12-18-99 2-5-90 Date 1-21-98 2-14-67 2-26-14 2-12-68 2-10-18 2-9-70 2-20-08 2-18-84 1-19-77 2-18-58 Date 1-13-65 2-10-18 1-26-12 1-11-67 1-13-66 Date 2-23-77 2-22-12	Location Chapel Hill Chapel Hill Greensboro Coral Gables, Fla. Coral Gables, Fla. Sunrise, Fla. Chapel Hill Location Raleigh Raleigh Raleigh Chapel Hill Raleigh Chapel Hill Raleigh Raleigh Chapel Hill Raleigh Chapel Hill Raleigh Chapel Hill Raleigh Location Chapel Hill Raleigh
Joe Wolf ASSISTS VS. MIAMI Name 1. Kenny Smith 2. Theo Pinson 3. Kendall Marshall Ty Lawson 5. Kendall Marshall Ed Cota King Rice POINTS VS. NC STATE Name 1. Antawn Jamison Bobby Lewis 3. Marcus Paige 4. Charlie Scott 5. Luke Maye Charlie Scott 7. Tyler Hansbrough Michael Jordan Phil Ford Pete Brennan REBOUNDS VS. NC STATE Name 1. Billy Cunningham 2. Luke Maye Tyler Zeller Rusty Clark Larry Miller ASSISTS VS. NC STATE Name 1. Phil Ford 2. Kendall Marshall Ed Cota	Assists 13 11 10* 10 9 9 9 Points 36 36 35 34 33 32 32 32 32 32 32 32 32 34 Rebounds 18 17 17 17 17	Date 12-6-86 2-27-18 3-11-11 1-23-08 2-15-12 12-18-99 2-5-90 Date 1-21-98 2-14-67 2-26-14 2-12-68 2-10-18 2-9-70 2-20-08 2-18-84 1-19-77 2-18-58 Date 1-13-65 2-10-18 1-26-12 1-11-67 1-13-66	Location Chapel Hill Chapel Hill Greensboro Coral Gables, Fla. Coral Gables, Fla. Sunrise, Fla. Chapel Hill Location Raleigh Raleigh Chapel Hill Raleigh Chapel Hill Raleigh Raleigh Chapel Hill Raleigh Raleigh Raleigh Raleigh Raleigh
ASSISTS VS. MIAMI Name 1. Kenny Smith 2. Theo Pinson 3. Kendall Marshall Ty Lawson 5. Kendall Marshall Ed Cota King Rice POINTS VS. NC STATE Name 1. Antawn Jamison Bobby Lewis 3. Marcus Paige 4. Charlie Scott 5. Luke Maye Charlie Scott 7. Tyler Hansbrough Michael Jordan Phil Ford Pete Brennan REBOUNDS VS. NC STATE Name 1. Billy Cunningham 2. Luke Maye Tyler Zeller Rusty Clark Larry Miller ASSISTS VS. NC STATE Name 1. Phil Ford 2. Kendall Marshall Ed Cota 4. King Rice	Assists 13 11 10* 10 9 9 9 Points 36 36 35 34 33 32 32 32 32 32 37 Rebounds 18 17 17 17 17 Assists 14 13 13 13 12	Date 12-6-86 2-27-18 3-11-11 1-23-08 2-15-12 12-18-99 2-5-90 Date 1-21-98 2-14-67 2-26-14 2-12-68 2-10-18 2-9-70 2-20-08 2-18-84 1-19-77 2-18-58 Date 1-13-65 2-10-18 1-26-12 1-11-67 1-13-66 Date 2-23-77 2-22-12 1-21-98 1-20-90	Location Chapel Hill Chapel Hill Greensboro Coral Gables, Fla. Coral Gables, Fla. Sunrise, Fla. Chapel Hill Location Raleigh Raleigh Chapel Hill Raleigh Chapel Hill Raleigh Raleigh Raleigh Chapel Hill Raleigh
Joe Wolf ASSISTS VS. MIAMI Name 1. Kenny Smith 2. Theo Pinson 3. Kendall Marshall Ty Lawson 5. Kendall Marshall Ed Cota King Rice POINTS VS. NC STATE Name 1. Antawn Jamison Bobby Lewis 3. Marcus Paige 4. Charlie Scott 5. Luke Maye Charlie Scott 7. Tyler Hansbrough Michael Jordan Phil Ford Pete Brennan REBOUNDS VS. NC STATE Name 1. Billy Cunningham 2. Luke Maye Tyler Zeller Rusty Clark Larry Miller ASSISTS VS. NC STATE Name 1. Phil Ford 2. Kendall Marshall Ed Cota	Assists 13 11 10* 10 9 9 9 Points 36 36 35 34 33 32 32 32 32 32 32 32 32 34 Rebounds 18 17 17 17 17	Date 12-6-86 2-27-18 3-11-11 1-23-08 2-15-12 12-18-99 2-5-90 Date 1-21-98 2-14-67 2-26-14 2-12-68 2-10-18 2-9-70 2-20-08 2-18-84 1-19-77 2-18-58 Date 1-13-65 2-10-18 1-26-12 1-11-67 1-13-66	Location Chapel Hill Chapel Hill Greensboro Coral Gables, Fla. Coral Gables, Fla. Sunrise, Fla. Chapel Hill Location Raleigh Raleigh Chapel Hill Raleigh Chapel Hill Raleigh Raleigh Chapel Hill Raleigh Raleigh Raleigh Raleigh Raleigh



MARCUS PAIGE scored 32 points against Louisville in Uncasville, Conn., on Nov. 24, 2013, the most any Tar Heel has scored against the Cardinals.

POII Nam 1. 3. 4.	NTS VS. NOTRE DAME ne Cole Anthony Tyler Hansbrough J.R. Reid Phil Ford York Larese	Points 34 34 31^ 29^ 29	Date 11-6-19 11-26-08 3-19-87 3-17-77 1-7-61	Location Chapel Hill Lahaina, Maui East Rutherford, N.J. College Park, Md. Charlotte
REB Nan 1. 2. 3.	OUNDS VS. NOTRE DAME ne Lee Shaffer Billy Cunningham Isaiah Hicks Billy Cunningham Brice Johnson	Rebounds 20 18 15* 15	Date 1-2-60 1-4-64 3-11-16 1-5-63 2-6-16	Location Charlotte Greensboro Washington, D.C. Notre Dame, Ind. Notre Dame, Ind.
ASS Nam 1. 2. 3. 4.	ISTS VS. NOTRE DAME Neter Note N	Assists 12^ 11 9 8^ 8 8	Date 3-19-87 11-26-08 1-5-91 3-27-16 1-26-86 3-17-77	Location East Rutherford, N.J. Lahaina, Maui East Rutherford, N.J. Philadelphia Chapel Hill College Park, Md.
POII Nam 1. 2. 3.	NTS VS. PITTSBURGH ne Antawn Jamison Rasheed Wallace Marcus Paige Robert McAdoo Luke Maye	Points 36 30 27* 27 26	Date 11-29-96 11-29-94 3-14-14 12-4-71 2-3-18	Location Chapel Hill Chapel Hill Greensboro Pittsburgh Chapel Hill
REB Nan 1. 2.	OUNDS VS. PITTSBURGH ne Antawn Jamison Garrison Brooks Theo Pinson James Michael McAdoo Bobby Jones	Rebounds 15 13 13 12 12	Date 11-29-96 1-18-20 2-3-18 2-15-14 12-2-72	Location Chapel Hill Pittsburgh Chapel Hill Chapel Hill Chapel Hill

ASS Nan	SISTS VS. PITTSBURGH	Assists	Date	Location
1.	Dante Calabria	9	12-20-95	Pittsburgh
2.	Theo Pinson	8	2-3-18	Chapel Hill
3.	Theo Pinson	7	2-25-17	Pittsburgh
٥.	Theo Pinson	7 7*	3-10-16	Washington, D.C.
	Derrick Phelps Steve Previs	7 7	12-20-93	Pittsburgh
		/	12-4-71	Pittsburgh
POI Nan	NTS VS. SYRACUSE ne	Points	Date	Location
1.	Coby White	34	2-26-19	Chapel Hill
2.	Garrison Brooks	26	2-29-20	Syracuse, N.Y.
3.	Cole Anthony	25	2-29-20	Syracuse, N.Y.
	Kenny Smith	25^	3-21-87	East Rutherford, N.J.
5.	Phil Ford	24^	3-20-75	Providence, R.I.
REB Nan	OUNDS VS. SYRACUSE	Rebounds	Date	Location
1.	Armando Bacot	15	3-1-21	Syracuse, N.Y.
•	Pete Brennan	15^	3-16-57	Philadelphia
3.	Garrison Brooks	14	2-29-20	Syracuse, N.Y.
4.	Pete Chilcutt	13	11-21-87	Springfield, Mass.
5.	Armando Bacot	12	1-12-21	Chapel Hill
٥.	Luke Maye	12	2-26-19	Chapel Hill
	Kennedy Meeks	12	1-16-17	Chapel Hill
ASS	SISTS VS. SYRACUSE			
Nan		Assists	Date	Location
1.	Joel Berry II	10^	4-2-16	Houston
2.	Kenny Smith	9	12-10-83	Syracuse, N.Y.
	Phil Ford	9^	3-20-75	Providence, R.I.
4.	Marcus Paige	8	2-29-16	Chapel Hill
	Brice Johnson	8	1-9-16	Syracuse, N.Y.
	Marcus Paige	8	1-9-16	Syracuse, N.Y.
	Marcus Paige	8	1-26-15	Chapel Hill
	Matt Doherty	8	12-10-83	Syracuse, N.Y.
	NTS VS. VIRGINIA			
Nan		Points	Date	Location
1.	Charlie Scott	41*	3-5-70	Charlotte
2.	Al Wood	39^	3-28-81	Philadelphia
3.	Larry Miller	38	1-28-67	Chapel Hill
5.	Billy Cunningham Sam Perkins	38 36	2-23-65 1-15-83	Chapel Hill Charlottesville, Va.
RFR	OUNDS VS. VIRGINIA			
Nan		Rebounds	Date	Location
1.	Lennie Rosenbluth	25	1-11-55	Chapel Hill
2.	Billy Cunningham	23	2-20-63	Chapel Hill
3.	Doug Moe	21	1-14-61	Charlottesville, Va.
	Lennie Rosenbluth	21	1-10-56	Chapel Hill
5.	Antawn Jamison	20	1-17-96	Charlottesville, Va.
ASS	SISTS VS. VIRGINIA			
Nan	ne	Assists	Date	Location
1.	King Rice	11	3-9-90*	Charlotte
2.	Ed Cota	10	1-18-00	Charlottesville, Va.
	Ed Cota	10	3-7-97*	Greensboro
4.	Ty Lawson	9	2-7-09	Chapel Hill
	Ty Lawson	9	1-15-09	Charlottesville, Va.
	Ed Cota	9	2-20-99	Charlottesville, Va.
	Derrick Phelps	9	3-13-94*	Charlotte
	King Rice	9	2-14-90	Charlottesville, Va.
	Kenny Smith	9	2-7-85	Chapel Hill
	NTS VS. VIRGINIA TECH			
Nan		Points	Date	Location
1.	Al Wood	33	2-3-79	Charlotte
2.	Larry Miller	32	2-10-68	Blacksburg, Va.
3.	Mike O'Koren	31	2-4-78	Charlotte
4.	Bill Bunting	30	1-11-69	Chapel Hill
	Larry Miller Billy Cunningham	30 30	12-2-67 1-18-64	Chapel Hill Chapel Hill
DES	,		1 10 07	Shapor rim
REB Nar	OUNDS VS. VIRGINIA TEC	H Rebounds	Date	Location
1.	Billy Cunningham	25	1-18-64	Chapel Hill
2.	Brice Johnson	17	1-16-04	Blacksburg, Va.
۷.	Rusty Clark	17	1-24-16	Chapel Hill
4.	John Henson	16	1-19-12	Blacksburg, Va.
→.	Bobby Jones	16	1-19-12	Charlotte
	POUNTA TOLICO	T O	14-2-14	OHAHOLLE



A2:	SIS IS VS. VIKGINIA IECH					
Nar	ne	Assists	Date	Location		
1.	Kendall Marshall	9	1-13-11	Chapel Hill		
	Phil Ford	9	2-17-75	Blacksburg, Va.		
3.	Theo Pinson	8	1-22-18	Blacksburg, Va.		
	Kendall Marshall	8	1-19-12	Blacksburg, Va.		
	Larry Drew II	8	1-10-10	Chapel Hill		
	Walter Davis	8	12-6-75	Chapel Hill		
POI	NTS VS. WAKE FOREST					
Nar	ne	Points	Date	Location		
1.	Charlie Scott	43	1-17-70	Chapel Hill		
2.	Bobby Lewis	37	2-3-66	Chapel Hill		
3.	Bobby Lewis	35	2-9-65	Chapel Hill		
	Billy Cunningham	35	2-9-65	Chapel Hill		
	Billy Cunningham	35	1-6-65	Winston Salem		
REE	OUNDS VS. WAKE FORES	ST .				
Nar	ne	Rebounds	Date	Location		
1.	Pete Brennan	22	1-4-58	Chapel Hill		
2.	Mitch Kupchak	19	1-14-76	Chapel Hill		
	Billy Cunningham	19	2-9-65	Chapel Hill		
4.	Tyler Zeller	18	1-31-12	Winston Salem		
	Brad Daugherty	18	3-8-85*	Atlanta		
ASS	ASSISTS VS. WAKE FOREST					
Nar	ne	Assists	Date	Location		
1.	Ed Cota	13	2-12-00	Chapel Hill		
2.	Phil Ford	12	1-15-78	Chapel Hill		
3.	Raymond Felton	11	12-20-03	Chapel Hill		
	Derrick Phelps	11	1-16-92	Winston Salem		
	Phil Ford	11	1-15-75	Winston Salem		

ASSISTS VS. VIRGINIA TECH

note: this list includes current ACC opponents and includes games before teams joined the ACC

^{*} ACC Tournament ^ NCAA Tournament ~ NIT



UNC BESTS VS. ACC OPPONENTS



COLE ANTHONY made six three-pointers and scored 34 points against Notre Dame on Nov. 6, 2019.

BOSTON COLLEGE

Points: 36 by Mitch Kupchak, March 22, 1975 (32 by Luke Maye, Jan. 9, 2018)

3FGs: 4 by seven players, last by Luke Maye, Jan. 9, 2018

Rebounds: 20 by Luke Maye, March 5, 2019 **Assists:** 11 by Kendall Marshall, Jan. 7, 2012

Blocked Shots: 4 by James Michael McAdoo, Jan. 18, 2014

Steals: 4 by Harrison Barnes, Jan. 7, 2012

Boston College Highs vs. UNC

Points: 46 by Tyrese Rice, March 1, 2008

Rebounds: 15 by Joe Trapani, Feb. 1, 2011; Craig Smith, March 11, 2006*

Assists: 11 by Louis Hinnant, March 11, 2006*

CLEMSON

Points: 45 by Lennie Rosenbluth, March 7, 1957*; Rosenbluth, Jan. 14, 1956; George Glamack, Feb. 10, 1941

Glamack, Feb. 10, 1941

3FGs: 8 by Rashad McCants, March 2, 2004; Jeff McInnis, Feb. 14, 1996

Rebounds: 27 by Billy Cunningham, Feb. 16, 1963

Assists: 13 by Kendall Marshall, Feb. 18, 2012; Steve Hale, Feb. 23, 1985

Blocked Shots: 6 by Brendan Haywood, Jan. 17, 2001

Steals: 6 by Dudley Bradley, Jan. 27, 1979

Clemson Highs vs. UNC

Points: 35 by Butch Zatezalo, Feb. 15, 1969

Rebounds: 21 by Dale Davis, Feb. 1, 1989; Earle Maxwell, Feb. 18, 1961

Assists: 12 by Grayson Marshall, Jan. 28, 1987

DUKE

Points: 40 by Charlie Scott, March 8, 1969*; Lennie Rosenbluth, March 1, 1957

3FGs: 6 by Kenny Williams, Feb. 8, 2018; Hubert Davis, March 8, 1992

Rebounds: 24 by Sean May, March 6, 2005

Assists: 13 by Ed Cota, March 4, 2000; Steve Hale, March 3, 1984

Blocked Shots: 7 by Danny Green, March 8, 2008 **Steals:** 7 by Dudley Bradley, March 3, 1979*

Duke Highs vs. UNC (since ACC formed in 1953-54)

Points: 48 by Dick Groat, Feb. 29, 1952 (40 by Art Heyman, Feb. 23, 1963) **Rebounds:** 31 by Bernie Janicki, Feb. 29, 1952 (24 by Art Heyman, Feb. 23, 1963)

Assists: 14 by Kevin Billerman, March 2, 1974

FLORIDA STATE

Points: 49 by Bobby Lewis, Dec. 16, 1965 (39 by Brice Johnson, Jan. 4, 2016)

3FGs: 8 by Hubert Davis, Feb. 27, 1992; Dante Calabria, Jan. 25, 1995

Rebounds: 23 by Brice Johnson, Jan. 4, 2016 Assists: 16 by Kendall Marshall, Feb. 6, 2011 Blocked Shots: 7 by Brendan Haywood, Jan. 20, 2001 Steals: 7 by George Lynch, Jan. 27, 1993

FSU Highs vs. UNC

Points: 35 by Xavier Rathan-Mayes, Jan. 24, 2015

Rebounds: 17 by Dave Cowens, Dec. 13, 1969 (12 five times, last by Jonathan Isaac,

Jan. 14, 2017)

Assists: 13 by Luke Loucks, March 11, 2012*

GEORGIA TECH

Points: 42 by Shammond Williams, Feb. 8, 1998 **3FGs:** 8 by Shammond Williams, Feb. 8, 1998

Rebounds: 17 by Eric Montross, March 14, 1993*; Antawn Jamison, Feb. 15, 1997

Assists: 13 by Ed Cota, Feb. 8, 1998

Blocked Shots: 5 on four occasions, last by Desmond Hubert, Jan. 23, 2013

Steals: 9 by Derrick Phelps, Feb. 2, 1992

Georgia Tech Highs vs. UNC

Points: 47 by Rich Yunkus, Feb. 14, 1970 (37 by Dennis Scott, Feb. 1, 1990)

Rebounds: 18 by Alvin Jones, Feb. 3, 2001 **Assists:** 17 by Kenny Anderson, Feb. 1, 1990

LUINSIILLI

Points: 32 by Marcus Paige, Nov. 24, 2013 (23 by Joel Berry II, Feb. 17, 2018)

3FGs: 5 by Joel Berry II, Feb. 17, 2018

Rebounds: 19 by Robert McAdoo, March 25, 1972^ (13 by Luke Maye, Feb. 17, 2018) **Assists:** 9 by Ty Lawson, March 29, 2008^; Ed Cota, Dec. 23, 1999; Cota, March 23, 1997; Phil Ford, Feb. 27, 1977 (6 by Coby White, March 14, 2019*)

Blocked Shots: 4 by Walker Kessler, Feb. 20, 2021

Steals: 4 by Luke Maye, Feb. 17, 2018; Marcus Paige, March 12, 2015*; Shammond Williams, Dec. 3, 1997; Jim Braddock, Dec. 29, 1980; Phil Ford, Feb. 27, 1977

Louisville Highs vs. UNC (since Louisville joined the ACC in 2014-15)

Points: 36 by Russ Smith, Nov. 24, 2013 (25 by Terry Rozier, Jan. 10, 2015)

Rebounds: 15 by Montrezl Harrell, Jan. 31, 2015

Assists: 10 by Phil Bond, Feb. 27, 1977 (9 by Christen Cunningham, Feb. 2, 2019)

ΜΙΔΜΙ

Points: 35 by Tyler Hansbrough, Jan. 23, 2008

Three-Point Field Goals: 7 by Coby White, Feb. 9, 2019; Wayne Ellington, Jan. 17, 2009 Rebounds: 16 by Sean May, Jan. 7, 2004 (15 by Brice Johnson, Feb. 20, 2016; Sean

May, Jan. 22, 2005)

Assists: 13 by Kenny Smith, Dec. 6, 1986 (11 by Theo Pinson, Feb. 27, 2018)

Blocked Shots: 10 by Brendan Haywood, Dec. 4, 2000 (5 by John Henson, March 11,

Steals: 4 by J.P. Tokoto, Feb. 28, 2015; Tokoto, Jan. 10, 2013; Jackie Manuel, Jan. 4, 2003

Miami Highs vs. UNC

Points: 35 by Jack McClinton, Feb. 15, 2009 Rebounds: 15 by Jimmy Graham, Feb. 15, 2009

Assists: 10 by Jerome Scott, Feb. 5, 1990 (9 by Shane Larkin, Feb. 9, 2013)

NC STATE

Points: 36 by Antawn Jamison, Jan. 21, 1998; Bobby Lewis, Feb. 14, 1967

3FGs: 8 by Raymond Felton, Jan. 26, 2003 **Rebounds:** 18 by Billy Cunningham, Jan. 13, 1965 **Assists:** 14 by Phil Ford, Feb. 23, 1977

Blocked Shots: 7 by John Henson, Jan. 29, 2011 **Steals:** 6 by George Lynch, Jan. 7, 1993; Michael Jordan, Feb. 18, 1984

NC State Highs vs. UNC

Points: 37 by Rodney Monroe, Feb. 6, 1991 Rebounds: 24 by Ronnie Shavlik, Dec. 31, 1955 Assists: 13 by Nate McMillan, Feb. 16, 1985

NOTRE DAME

Points: 34 by Cole Anthony, Nov. 6, 2019; Tyler Hansbrough, Nov, 26, 2008

3FGs: 6 by Cole Anthony, Nov. 6, 2019

Rebounds: 20 by Lee Shaffer, Jan. 2, 1960 (15 by Isaiah Hicks, March 11, 2016*) **Assists:** 12 by Kenny Smith, March 19, 1987^ (8 by Joel Berry II, March 27, 2016^)

Blocked Shots: 8 by Walker Kessler, March 10, 2021*

Steals: 4 by J.P. Tokoto, March 14, 2015*; Tokoto, Feb. 8, 2014; James Michael McAdoo, Feb. 8, 2014; George Lynch, Jan. 11, 1992

Notre Dame Highs vs. UNC (since Notre Dame joined the ACC in 2013-14)

Points: 39 by Kyle McAlarney, Nov. 26, 2008 (26 by Demetrius Jackson, March 27, 2016^)

Rebounds: 21 by Walt Sahm, Jan. 5, 1963 (19 by John Mooney, Jan. 15, 2019)
Assists: 10 by Jerian Grant, March 14, 2015*; Elmer Bennett, Jan. 11, 1992; Bennett, Jan. 5, 1991

PITTSBURGH

Points: 36 by Antawn Jamison, Nov. 29, 1996 (27 by Marcus Paige, March 14, 2014*) 3FGs: 5 by Marcus Paige, Feb. 15, 2014; Justin Jackson, Feb. 25, 2017; Joel Berry II, Jan. 31, 2017; Donald Williams, Dec. 20, 1993

Rebounds: 15 by Antawn Jamison, Nov. 29, 1996 (13 by Garrison Brooks, Jan. 18, 2020; Theo Pinson, Feb. 3, 2018)

Assists: 9 by Dante Calabria, Dec. 20, 1995 (8 by Theo Pinson, Feb. 3, 2018) Blocked Shots: 5 by Brice Johnson, March 10, 2016*; Johnson, Feb. 15, 2014 Steals: 5 by Jerry Stackhouse, Nov. 29, 1994 (4 by Leaky Black, Jan. 18, 2020; Joel Berry II, March 10, 2016*; Marcus Paige, Feb. 15, 2014)

Pittsburgh Highs vs. UNC (since Pitt joined the ACC in 2013-14)

Points: 25 by Billy Knight, Dec. 2, 1972 (24 by Trey McGowens, Jan. 8, 2020; Cameron Johnson, Jan. 31, 2017)

Rebounds: 21 by Talib Zanna, March 14, 2014*

Assists: 10 by by Cameron Wright, Feb. 14, 2015; Jerry McCullough, Dec. 20, 1993

SYRACUSE

Points: 34 by Coby White, Feb. 26, 2019

3FGs: 6 by Cole Anthony, Feb. 29, 2020; Coby White, Feb. 26, 2019

Rebounds: 15 by Armando Bacot, March 1, 2021; Pete Brennan, March 16, 1957^

Assists: 10 by Joel Berry II, April 2, 2016/

Blocked Shots: 3 by Leaky Black, Jan. 12, 2021; Brice Johnson, Jan. 26, 2015; J.R. Reid, March 21, 1987^; Brad Daugherty, Jan. 8, 1983; Mitch Kupchak, March 20, 1975^

Steals: 4 by Joel Berry II, Jan. 9, 2016; Marcus Paige, Jan. 26, 2015; Jeff Lebo, Nov. 21, 1987; Michael Jordan, Jan. 8, 1983

Syracuse Highs vs. UNC (since Syracuse joined the ACC in 2013-14)

Points: 29 by Tyus Battle, Feb. 26, 2019

Rebounds: 15 by Bourama Sidibe, Feb. 29, 2020; Jon Cincebox, March 20, 1957^{\land} **Assists:** 9 by Sherman Douglas, March 21, 1987^{\land} (8 by Joseph Girard III, March 12, 2020^{*})

VIRGINIA

Points: 41 by Charlie Scott, March 5, 1970*

3FGs: 6 by P.J. Hairston, Feb. 16, 2013

Rebounds: 25 by Lennie Rosenbluth, Jan. 11, 1955

Assists: 11 by King Rice, March 9, 1990*

Blocked Shots: 6 by Rasheed Wallace Feb. 19, 1995; Wallace, Feb. 19, 1994; Sam

Perkins, Jan. 18, 1984

Steals: 6 by Michael Jordan, Jan. 15, 1983; Al Wood, Feb. 3, 1981

Virginia Highs vs. UNC

Points: 45 by Buzzy Wilkinson, Feb. 8, 1954 Rebounds: 22 by Bob Mortell, March 3, 1960* Assists: 12 by John Johnson, March 7, 1987

VIRGINIA TECH

Points: 33 by Al Wood, Feb. 3, 1979 (28 by Garrison Brooks, Jan. 22, 2020; Tyler Hansbrough, March 13, 2009*)

3FGs: 5 by Brandon Robinson, March 11, 2020*; Coby White, Jan. 21, 2019; Joel Berry II and Justin Jackson, Jan. 26, 2017; Dante Calabria, Jan. 21, 1995

Rebounds: 25 by Billy Cunningham, Jan.18, 1964 (17 by Brice Johnson, Jan. 24, 2016)

Assists: 9 by Kendall Marshall, Jan. 13, 2011; Phil Ford, Feb. 17, 1975

Blocked Shots: 7 by Rasheed Wallace, Jan. 21, 1995 (6 by John Henson, Jan. 19, 2012; Ed Davis, March 4, 2009)

Steals: 6 by Dudley Bradley, Feb. 3, 1979 (4 by Coby White, Jan. 21, 2019)

Virginia Tech Highs vs. UNC (since Virginia Tech joined the ACC in 2004-05)

Points: 33 by Zabian Dowdell, Feb. 13, 2007 Rebounds: 17 by Kerry Blackshear, Jan. 21, 2019 Assists: 10 by Malcolm Delaney, March 13, 2009*

WAKE FOREST

Points: 43 by Charlie Scott, Jan. 17, 1970 3FGs: 7 by Cameron Johnson, Feb. 16, 2019 Rebounds: 22 by Pete Brennan, Jan. 4, 1958

Assists: 13 by Ed Cota, Feb. 12, 2000

Blocked Shots: 5 by John Henson, Feb. 27, 2010; John Henson, Feb. 15, 2011; Warren

Martin, Feb. 8, 1986

Steals: 7 by Dudley Bradley, Dec. 1, 1978; Walter Davis, Jan. 14, 1976

Wake Forest Highs vs. UNC

Points: 41 by Charlie Davis, Feb. 5, 1970

Rebounds: 20 by Tim Duncan, March 12, 1995*; Ronny Watts, March 4, 1965

Assists: 17 by Tyrone Bogues, Feb. 8, 1986

(stats included in parentheses are the single-game highs since the opponent joined the ACC if the top mark came in a game before the opponent joined the league)



Naismith Hall of Famer CHARLIE SCOTT is one of six 2,000-point scorers in Carolina history. He holds single-game scoring records by a Tar Heel against Virginia and Wake Forest.

- * ACC Tournament
- ^ NCAA Tournament
- ~ NIT



CAREER LEADERS VS. ACC OPPONENTS

BOSTON COLLE	GE	CLEMSON	DUKE	FLORIDA STATE	
POINTS 139 Tyler Hansbrough 83 Marcus Paige 77 Brice Johnson 70 Wayne Ellington 60 Justin Jackson 63 Tyler Zeller 61 Harrison Barnes 60 Danny Green 54 Luke Maye 54 Isaiah Hicks	Years 2005-09 2012-16 2012-16 2006-09 2014-17 2008-12 2010-12 2005-09 2015-19 2013-17	POINTS Ye 220 Lennie Rosenbluth 1954 195 Phil Ford 1974 166 Walter Davis 1973 162 Sam Perkins 1980 156 Michael Jordan 1981 151 Charlie Scott 1967 141 Billy Cunningham 1962 138 Al Lifson 1951 136 Rashad McCants 2002 136 Pete Brennan 1955	78 251 Lennie Rosenbluth 1954-57 77 222 Al Wood 1977-81 84 192 Mike O'Koren 1976-80 84 187 Walter Davis 1973-77 70 178 York Larese 1958-61 65 176 Charlie Scott 1967-70 55 166 Lee Shaffer 1957-60 05 164 Billy Cunningham 1962-65	POINTS Years 140 Tyler Hansbrough 2005-09 116 Kris Lang 1998-2002 108 Shammond Williams 1994-98 97 Dante Calabria 1992-96 97 Eric Montross 1990-94 96 Wayne Ellington 2006-09 93 Joseph Forte 1999-2001 93 Brian Reese 1990-94 92 Marcus Paige 2012-16 89 Brendan Haywood 1997-2001	
			,,,,,,,,,,,,,,,,,,,,,,,,,,,,,,,,,,,,,,,		
REBOUNDS 63 Tyler Hansbrough 43 Luke Maye 43 Brice Johnson 34 John Henson 30 Tyler Zeller 28 Kennedy Meeks 26 Deon Thompson 24 Isaiah Hicks 24 Marcus Paige 23 Cameron Johnson 23 James M McAdoo	Years 2005-09 2015-19 2012-16 2009-12 2008-12 2013-17 2006-10 2013-17 2012-16 2017-19 2011-14	104 Billy Cunningham 1962 91 Mitch Kupchak 1973 83 Sam Perkins 1980 82 Doug Moe 1958 76 Rusty Clark 1966 75 #Pete Brennan 1955 74 Eric Montross 1990 68 George Lynch 1989 68 Brad Daugherty 1982 67 #Lennie Rosenbluth 1954	76 103 Mitch Kupchak 1973-76 84 99 Pete Brennan 1955-58 61 93 Billy Cunningham 1962-65 69 89 Doug Moe 1958-61 58 89 #Lennie Rosenbluth 1954-57 94 86 Tyler Hansbrough 2005-09 93 86 Bobby Jones 1971-74 86 84 John Henson 2009-12 57 81 Sean May 2002-05	REBOUNDS Years 76 Tyler Hansbrough 2005-09 57 Eric Montross 1990-94 52 Brice Johnson 2012-16 52 Ademola Okulaja 1995-99 51 Antawn Jamison 1995-98 51 George Lynch 1989-93 50 Sean May 2002-05 47 Brendan Haywood 1997-2001 41 Reggie Bullock 2010-13 41 Kris Lang 1998-2001	
ASSISTS	Years	# rebound totals for Brennan and Rosenblu are incomplete	h # rebound totals for Rosenbluth in 1954-55 are incomplete	ASSISTS Years 61 Ed Cota 1996-2000	
34 Ty Lawson 26 Marcus Paige 24 Kendall Marshall 17 Theo Pinson 17 J.P.Tokoto 16 Joel Berry II 15 Nate Britt 14 Wayne Ellington 12 Larry Drew II 11 Justin Jackson 11 Dexter Strickland 11 Bobby Frasor 11 Tyler Hansbrough THREE-POINTERS 12 Marcus Paige 10 Wayne Ellington 10 Danny Green 8 Harrison Barnes 8 Reyshawn Terry 7 Joel Berry II 7 Justin Jackson 6 Reggie Bullock 6 P.J. Hairston 6 Wes Miller	2006-09 2012-16 2010-12 2014-18 2012-15 2014-18 2013-17 2006-09 2008-11 2014-17 2005-09 2005-09 2012-16 2006-09 2005-09 2010-12 2003-07 2014-18 2014-17 2010-13 2011-13 2004-07	57 Ed Cota 1996-20 55 Phil Ford 1974 52 Steve Hale 1982 47 Raymond Felton 2002 42 Jeff McInnis 1993 42 Jeff Lebo 1985 38 Matt Doherty 1980 36 King Rice 1987 36 Eddie Fogler 1967 35 Charlie Scott 1967	78 52 Phil Ford 1974-78 86 50 Derrick Phelps 1990-94 05 47 King Rice 1987-91 96 46 Kenny Smith 1983-87 89 46 George Karl 1970-73 84 41 Jimmy Black 1978-82 91 41 Walter Davis 1973-77 70 39 Kendall Marshall 2010-12 39 Raymond Felton 2002-05 THREE-POINTERS Years 17 Years 18 1994-98 05 16 Kenny Williams 1994-98 05 16 Kenny Williams 2015-19 19 15 Joel Berry II 2014-18 96 14 Cameron Johnson 2017-19 03 14 Hubert Davis 1988-92 96 12 Donald Williams 1991-95 98 12 Jeff Lebo 1985-89 99 11 Marcus Paige 2012-16 95<	58 Derrick Phelps 1990-94 47 Raymond Felton 2002-05 38 Marcus Paige 2012-16 37 Kendall Marshall 2010-12 36 Jeff McInnis 1993-96 27 Ademola Okulaja 1995-99 23 Jackie Manuel 2001-05 22 Ty Lawson 2006-09 22 Dante Calabria 1992-96 THREE-POINTERS Years 22 Shammond Williams 1994-98 22 Dante Calabria 1992-96 16 P.J. Hairston 2011-13 16 Danny Green 2005-09 16 Melvin Scott 2001-05 16 Hubert Davis 1988-92 14 Marcus Paige 2012-16 13 Wayne Ellington 2006-09 12 Rashad McCants 2002-05 12 Jeff McInnis 1993-96	

GEORGIA TECH	LOUISVILLE	MIAMI	NC STATE
POINTS	POINTS	POINTS	NC STATE POINTS

NOTRE DAME

POIN1	rs	Years
112	Marcus Paige	2012-16
99	Brice Johnson	2012-16
90	Joel Berry II	2014-18
76	York Larese	1958-61
68	Kennedy Meeks	2013-17
66	Lee Shaffer	1957-60
61	Harvey Salz	1957-60
61	Eric Montross	1990-94
57	Cole Anthony	2019-20
57	Isaiah Hicks	2013-17
REBO	UNDS	Years
50	Brice Johnson	2012-16
41	Armando Bacot	2019-
36	Garrison Brooks	2017-21
36	Luke Maye	2015-19
36	Kennedy Meeks	2013-17
35	Theo Pinson	2014-18

32 Lee Shaffer

25 York Larese

Isaiah Hicks 33 Billy Cunningham

35

25	Eric Montross	1990-94
ASSIS	STS	Years
33	Joel Berry II	2014-18
31	Marcus Paige	2012-16
25	Kenny Smith	1983-87
20	Theo Pinson	2014-18
14	Garrison Brooks	2017-21
14	J.P. Tokoto	2012-15
13	Kenny Williams	2015-19
13	Justin Jackson	2014-17
12	Leaky Black	2018-
12	Brian Reese	1990-94

THRE	E-POINTERS	Years
21	Marcus Paige	2012-16
11	Joel Berry II	2014-18
9	Cole Anthony	2019-20
7	Kenny Williams	2015-19
7	Hubert Davis	1988-92
6	Brandon Robinson	2016-20
5	Kerwin Walton	2020-
4	Caleb Love	2020-
4	Coby White	2018-19
4	Rick Fox	1987-91

PITTSBURGH

POINT	rs	Years
91	Joel Berry II	2014-18
86	Brice Johnson	2012-16
76	Justin Jackson	2014-17
76	Marcus Paige	2012-16
72	Garrison Brooks	2017-21
56	Isaiah Hicks	2013-17
56	Kennedy Meeks	2013-17
55	Luke Maye	2015-19
53	Antawn Jamison	1995-98
48	Armando Bacot	2019-
REB0	UNDS	Years
39	Garrison Brooks	2017-21
33	Brice Johnson	2012-16
31	Kennedy Meeks	2013-17
30	Armando Bacot	2019-

2015-19

2014-17 2013-17

1993-97

26 Luke Maye

2013-17

1962-65

1957-60

1958-61

24 Justin Jackson

24 Isaiah Hicks

21 Serge Zwikker

~ 1	OCIGC ZWINNCI	1333 37
21	Bobby Jones	1971-74
20	Leaky Black	2018-
ASSIS	STS	Years
28	Theo Pinson	2014-18
22	Joel Berry II	2014-18
19	Dante Calabria	1992-96
18	Justin Jackson	2014-17
18	Nate Britt	2013-17
17	Marcus Paige	2012-16
12	Leaky Black	2018-
11	J.P. Tokoto	2012-15
10	Garrison Brooks	2017-21
10	Isaiah Hicks	2013-17

THRE	E-POINTERS	Years
17	Joel Berry II	2014-18
15	Marcus Paige	2012-16
12	Justin Jackson	2014-17
7	Brandon Robinson	2016-20
7	Donald Williams	1991-95
6	Luke Maye	2015-19
4	Coby White	2018-19
4	Cameron Johnson	2017-19
4	Kenny Williams	2015-19
4	Dante Calabria	1992-96
4	Shammond Williams	1994-98



 ${\it JOEL}$ BERRY II has scored more points than any other Tar Heel against Pittsburgh and the second most vs. Syracuse



ACC REGULAR-SEASON BEST PERFORMANCES

POINTS

45	Lennie	Rosenbluth	at	Clemson,	Jan.	14,	1956
----	--------	------------	----	----------	------	-----	------

- 43 Charlie Scott vs. Wake Forest, Jan. 17, 1970
- Shammond Williams at Georgia Tech, Feb. 8, 1998 42
- 41 Kenny Smith at Clemson, Jan. 28, 1987
- Tyler Hansbrough vs. Georgia Tech, Feb. 15, 2006 40
- 40 Billy Cunningham vs. Maryland, Jan. 13, 1964
- 40 Lennie Rosenbluth at Duke, March 1, 1957

FIELD GOALS

- Charlie Scott vs. Wake Forest, Jan. 17, 1970 19
- 17 Bob Lewis vs. Wake Forest, Feb. 3, 1966
- 16 Antawn Jamison vs. Marvland. Feb. 14, 1998
- 16 Larry Miller vs. Virginia, Jan. 28, 1967
- Billy Cunningham vs. Virginia, Feb. 23, 1965 16
- 16 Billy Cunningham at Wake Forest, Jan. 6, 1965
- Lennie Rosenbluth at Virginia, Feb. 11, 1956 16

THREE POINT FIELD GOALS

- Rashad McCants vs. Clemson, March 2, 2004
- 8 Raymond Felton at NC State, Jan. 26, 2003
- Shammond Williams at Georgia Tech, Feb. 8, 1998
- Jeff McInnis at Clemson, Feb. 14, 1996 8
- 8 Dante Calabria vs. Florida State, Jan. 25, 1995
- 8 Hubert Davis at Florida State, Feb. 27, 1992

FREE THROWS

- Tyler Zeller vs. Maryland, Feb. 29, 2012 20
- Pete Brennan at NC State, Feb. 18, 1958 18
- 17 Garrison Brooks vs. Georgia Tech, Jan. 4, 2020
- 17 Tyler Hansbrough vs. Clemson, Feb. 10, 2008
- 17 Lennie Rosenbluth at NC State, Jan. 15, 1957
- 17 Lennie Rosenbluth vs. Duke, Feb. 4, 1955

REBOUNDS

- 30 Rusty Clark vs. Maryland, Feb. 21, 1968
- Billy Cunningham vs. Maryland, Jan. 13, 1964 28
- Billy Cunningham vs. Clemson, Feb. 16, 1963 27
- 25 Billy Cunningham vs. South Carolina, Feb. 15, 1964
- 25 Lennie Rosenbluth vs. Virginia, Jan. 11, 1955
- 25 Lennie Rosenbluth vs. South Carolina, Dec. 9, 1954

ASSISTS

- Kendall Marshall at Maryland, Feb. 4, 2012 16
- Kendall Marshall vs. Florida State, Feb. 6, 2011 16
- Ed Cota vs. Florida State, Jan. 24, 1998 14
- 14 Phil Ford vs. NC State, Feb. 23, 1977
- 13 Kendall Marshall at NC State, Feb. 22, 2012
- Kendall Marshall vs. Clemson, Feb. 18, 2012 13
- Ed Cota at Duke, March 4, 2000 13
- Ed Cota vs. Wake Forest, Feb. 12, 2000 13
- 13 Ed Cota at Georgia Tech, Feb. 8, 1998
- 13 Ed Cota at NC State, Jan. 21, 1998
- 13 Jeff McInnis vs. Florida State, Jan. 25, 1995
- 13 Steve Hale vs. Clemson, Feb. 23, 1985
- 13 Steve Hale vs. Duke, March 3, 1984

BLOCKED SHOTS

- John Henson vs. Maryland, Feb. 27, 2011
- John Henson vs. NC State, Jan. 29, 2011
- 7 Danny Green at Duke, March 8, 2008
- 7 Brendan Haywood at Florida State, Jan. 20, 2001
- 6 John Henson at Virginia Tech, Jan. 19, 2012
- 6 John Henson at NC State, Feb. 23, 2011
- Ed Davis vs. Duke, Feb. 10, 2010 6
- Ed Davis at Virginia Tech, March 4, 2009 6
- Brendan Haywood at NC State, Jan. 28, 2001 6 Brendan Haywood vs. Clemson, Jan. 17, 2001
- 6 Brendan Haywood at Duke, March 4, 2000
- Rasheed Wallace at Virginia, Feb. 19, 1995
- Rasheed Wallace vs. Virginia, Feb. 19, 1994

SINGLE-SEASON SCORING LEADERS IN **ACC REGULAR-SEASON GAMES ONLY**

PPG	Player, Year	Points	Games
27.9	Lennie Rosenbluth, 1956-57	391	14
27.5	Charlie Scott, 1969-70	385	14
26.7	Lennie Rosenbluth, 1955-56	374	14
26.4	Billy Cunningham, 1964-65	369	14
26.1	Bobby Lewis, 1965-66	366	14
25.9	Billy Cunningham, 1963-64	363	14
24.8	Lennie Rosenbluth, 1954-55	347	14
24.3	Antawn Jamison, 1997-98	388	16
23.9	Billy Cunningham, 1962-63	334	14
23.7	Tyler Hansbrough, 2007-08	379	16
23.7	Joseph Forte, 2000-01	379	16

CAREER SCORING LEADERS IN ACC REGULAR-SEASON GAMES ONLY

PPG	Player, Year	Points	Games
26.5	Lennie Rosenbuth, 1954-57	1112	42
25.4	Billy Cunningham, 1962-65	1066	42
22.8	Bobby Lewis, 1964-67	959	42
22.4	Charlie Scott, 1967-70	941	42
20.9	Tyler Hansbrough, 2005-08	1340	64
20.6	Phil Ford, 1974-78	968	47
20.5	Cole Anthony, 2019-20	266	13
20.3	Joseph Forte, 1999-2000	651	32
20.1	Larry Miller, 1965-68	844	42
19.8	Robert McAdoo, 1971-72	238	12
19.3	Antawn Jamison, 1995-98	928	48
19.1	Michael Jordan, 1981-84	801	42

- Rasheed Wallace vs. NC State, Jan. 5, 1994
- 6 Kevin Salvadori vs. Maryland, Jan. 9, 1993
- Warren Martin vs. NC State, Jan. 16, 1985 6
- 6 Sam Perkins vs. Virginia, Jan. 18, 1984
- 6 Mitch Kupchak at Maryland, Feb. 11, 1976

STEALS

- Derrick Phelps at Georgia Tech, Feb. 2, 1992 9
- 7 Derrick Phelps vs. Maryland, Feb. 10, 1994
- 7 George Lynch vs. Florida State, Jan. 27, 1993
- 7 Walter Davis vs. Wake Forest, Jan. 14, 1976
- 6 Marcus Paige at Georgia Tech, March 3, 2015
- 6 Danny Green at Florida State, Jan. 28, 2009
- Joseph Forte vs. Georgia Tech, March 1, 2000
- 6 George Lynch at NC State, Jan. 7, 1993
- 6 King Rice vs. Georgia Tech, Feb. 28, 1990
- 6 Michael Jordan vs. NC State, Feb. 18, 1984
- 6 Michael Jordan at Virginia, Jan. 15, 1983
- 6 Al Wood vs. Virginia, Feb. 3, 1981
- 6 Dudley Bradley at Clemson, Jan. 27, 1979
- Walter Davis at Duke, Feb. 26, 1977



ACC AWAY GAME BEST PERFORMANCES

POINTS

- 45 Lennie Rosenbluth at Clemson, Jan. 14, 1956
- 42 Shammond Williams at Georgia Tech, Feb. 8, 1998
- 41 Kenny Smith at Clemson, Jan. 28, 1987
- 40 Lennie Rosenbluth at Duke, March 1, 1957
- 39 Brice Johnson at Florida State, Jan. 4, 2016

FIELD GOALS

- 16 Billy Cunningham at Wake Forest, Jan. 6, 1965
- 16 Lennie Rosenbluth at Virginia, Feb. 11, 1956
- Luke Maye at NC State, Feb. 10, 2018
- 15 Charlie Scott at Clemson, Jan. 15, 1970
- Lennie Rosenbluth at Clemson, Jan. 14, 1956

THREE-POINT FIELD GOALS

- 8 Raymond Felton at NC State, Jan. 26, 2003
- 8 Shammond Williams at Georgia Tech, Feb. 8, 1998
- 8 Jeff McInnis at Clemson, Feb. 14, 1996
- 8 Hubert Davis at Florida State, Feb. 27, 1992
- Cole Anthony at Syracuse, Feb. 29, 2020
- 7 Cameron Johnson at Wake Forest, Feb. 16, 2019
- 7 Joel Berry II at Clemson, Jan. 3, 2017
- 7 Marcus Paige at NC State, Feb. 26, 2014
- 7 Rashad McCants at Georgia Tech, Feb. 10, 2004

FREE THROWS

- 18 Pete Brennan at NC State, Feb. 18, 1958
- 17 Lennie Rosenbluth at NC State, Jan. 15, 1957
- 16 Phil Ford at NC State, Feb. 24, 1976
- 16 Bobby Lewis at NC State, Feb. 14, 1967
- Lennie Rosenbluth at Duke, March 1, 1957

REBOUNDS

- 23 Brice Johnson at Florida State, Jan. 4, 2016
- 23 Pete Brennan at Clemson, Jan. 18, 1958
- 22 Billy Cunningham at Maryland, Feb. 18, 1964
- 21 Brice Johnson at Duke, March 5, 2016
- 21 Tyler Hansbrough at Florida State, Feb. 3, 2008
- 21 Doug Moe at Virginia, Jan. 14, 1961

ASSISTS

- 16 Kendall Marshall at Maryland, Feb. 4, 2012
- 13 Kendall Marshall at NC State, Feb. 22, 2012
- 13 Ed Cota at Duke, March 4, 2000
- 13 Ed Cota at NC State, Jan. 21, 1998
- 13 Ed Cota at Georgia Tech, Feb. 8, 1998

BLOCKED SHOTS

- 7 Danny Green at Duke, March 8, 2008
- 7 Brendan Haywood at Florida State, Jan. 20, 2001
- 6 John Henson at Virginia Tech, Jan. 19, 2012
- 6 John Henson at NC State, Feb. 23, 2011
- 6 Ed Davis at Virginia Tech, March 4, 2009
- 6 Brendan Haywood at NC State, Jan. 28, 2001
- 6 Brendan Haywood at Duke, March 4, 2000
- 6 Rasheed Wallace at Virginia, Feb. 19, 1995
- 6 Mitch Kupchak at Maryland, Feb. 11, 1976

STEALS

- 9 Derrick Phelps at Georgia Tech, Feb. 2, 1992
- 6 Marcus Paige at Georgia Tech, March 3, 2015
- 6 Danny Green at Florida State, Jan. 28, 2009
- George Lynch at NC State, Jan. 7, 1993Michael Jordan at Virginia, Jan. 15, 1983
- 6 Dudley Bradley at Clemson, Jan. 27, 1979
- 6 Walter Davis at Duke, Feb. 26, 197



KENDALL MARSHALL, shown here accepting the 2012 Bob Cousy Award from the award's namesake (far right), holds the record for most assists in an ACC road game. He had 16 at Maryland on Feb. 4, 2012. He set the ACC record that season with 351 assists.



ANNUAL ACC REGULAR-SEASON FINISHES

1995-56	Year 1953-54	UNC 5	ВС	CLEM 8	DUKE 1	FSU	GT	LOU	MD 2	MIA	NCSU 4*	ND	PITT	SC 6	SYR	UVA 7	VT	WF 3	
1966-57	1954-55	T4		8	2				3		1*			7		6		T4	
1967-58 T2																			
1985-96																			
1995-960																			
1961-62 T4																		T1	
1962-63																			
1963-64 5																			
1964-66																			
1966-67																			
1966-68																			
1968-69																			
1969-70																			
1970-71																			
1972-73 2																			
1973-74													le	ft league	!				
1974-75																			
1976-76																			
1976-77																			
1978-99																			
1979-80																			
1980-81 2*																			
1981-82																			
1982-83																			
1984-85																			
1985-86 3																			
1986-87																			
1987-88																			
1989-90																			
1990-91 2*		T2*		6	T2														
1991-92 3						FOLI													
1993-94 2* T7 T1 T7 6 T8 T8 T8 T8 T9 T4 3 3 3 7 T1 T7 6 T1 8 T1 T1 T1 7 7 7 7 7 7 7 7 7																			
1993-94 2*																			
1995-96 3																			
1996-97 12*																			
1997-98																			
1998-99 3																			
1999-00																			
2001-02																		5	
The color of the																			
2003-04 5																			
The color of the										MIA							VT		
2006-07 T1* T3 T8 T6 T8 T6 T3 12 T10 T1 T3 T10 2007-08 1* T11 3 2 T7 T7 T5 T5 T11 10 4 T7 2008-09 1 T5 T5 T2* 4 12 T7 T7 10 11 T7 T2 2009-10 T9 8 T5 T1* T3 7 T1 12 T9 T9 T3 T5 2010-11 1 T4 T4 2* 3 T10 T7 9 T10 T7 T4 12 2011-12 1 T9 7 2 3* T9 8 T4 T4 T4 T9 T9 2012-13 3 8 11 2 6 9 7 1* T4 ND PITT SYR T4 12 9 <	2004-05		BC	9	3*		T4			T6						T10	T4	2	
2007-08 1* T11 3 2 T7 T7 T5 T5 T11 10 4 T7 2008-09 1 T5 T5 T2* 4 12 T7 T7 10 11 T7 T2 2009-10 T9 8 T5 T1* T3 7 T1 12 T9 T9 T9 T3 T5 2010-11 1 T4 T4 2* 3 T10 T7 9 T10 T7 T4 12 2011-12 1 T9 7 2 3* T9 8 T4 T4 ND PITT SYR T4 12 9 2012-13 3 8 11 2 6 9 7 1* T4 ND PITT SYR T4 12 9 2012-13 3 8 11 2 6 9 7 1* T4						5													
2008-09 1 T5 T5 T2* 4 12 T7 T7 10 11 T7 T2 2009-10 T9 8 T5 T1* T3 7 T1 12 T9 T9 T3 T5 2010-11 1 T4 T4 2* 3 T10 T7 9 T10 T7 T4 12 2011-12 1 T9 7 2 3* T9 8 T4 T4 T4 T9 T9 T9 T9 T4 T9 T1 T0 T7 T11 5 SYR T4 12 9 2013-14 T3 14 T6 T3 T7 T11 LOU T7 10 T7 T11 5 SYR T4 12 9 2013-14 T3 T4 T6 T																			
2009-10 T9 8 T5 T1* T3 7 T1 12 T9 T0 T7 T4 12 2010-11 1 T4 T4 2* 3 T10 T7 9 T10 T7 T4 12 2011-12 1 T9 7 2 3* T9 8 T4 T4 T4 T9 T9 2012-13 3 8 11 2 6 9 7 1* T4 ND PITT SYR T4 12 9 2013-14 T3 14 T6 T3 T7 T11 LOU T7 T11 5 2 1* 15 T11 2014-15 5 13 T9 2 T9 14 4 left league T6 T6 3* T9 8 1 15 T1 T5 T11 T11 4 15 T7 T5 T11 <																			
2010-11 1 T4 T4 2* 3 T10 T7 9 T10 T7 T4 12 2011-12 1 T9 7 2 3* T9 8 T4 T4 T4 T9 T9 2012-13 3 8 11 2 6 9 7 1* T4 ND PITT SYR T4 12 9 2013-14 T3 14 T6 T3 T7 T11 LOU T7 T0 T7 T11 5 2 1* 15 T11 2014-15 5 13 T9 2 T9 14 4 left league T6 T6 3* T9 8 1 15 T1 15 12 15 12 15 12 T7 14 4 left league T6 T6 3* T9 8 1 15 12 15 72 <td< td=""><td></td><td></td><td></td><td></td><td></td><td></td><td></td><td></td><td></td><td></td><td></td><td></td><td></td><td></td><td></td><td></td><td></td><td></td><td></td></td<>																			
2012-13 3 8 11 2 6 9 7 1* T4 ND PITT SYR T4 12 9 2013-14 T3 14 T6 T3 T7 T11 LOU T7 10 T7 T11 5 2 1* 15 T1 2014-15 5 13 T9 2 T9 14 4 left league T6 T6 3* T9 8 1 15 12 2015-16 1* 15 T7 T5 T11 T11 4 T2 13 T5 T9 8 1 15 12 2015-16 1* 15 12 T5* T2 11 T2 T7 T13 T5 T9 B 1 15 12 T7 T4 2016-17 1 15 12 T5* T2 11 T2 T7 T13 T2 <	2010-11	1	T4	T4	2*	3	T10		T7	9	T10					T7	T4	12	
2013-14 T3 14 T6 T3 T7 T11 LOU T7 10 T7 T11 5 2 1* 15 T11 2014-15 5 13 T9 2 T9 14 4 left league T6 T6 3* T9 8 1 15 12 2015-16 1* 15 T7 T5 T11 T11 4 T2 13 T5 T9 T9 T2 T7 14 2016-17 1 15 12 T5* T2 11 T2 T7 T13 T2 T13 T7 T5 T7 14 2017-18 T3 12 T3 2 T8 13 T8 T3 T3 T10 15 T10 1* 7 14 2018-19 T1 T11 T8 3* 4 10 T6 T11 T8 T14 T14 T6 <td></td> <td>DI==</td> <td></td> <td>01/2</td> <td></td> <td></td> <td></td> <td></td>													DI==		01/2				
2014-15 5 13 T9 2 T9 14 4 left league T6 T6 3* T9 8 1 15 12 2015-16 1* 15 77 75 711 711 4 T2 13 75 79 79 72 77 14 2016-17 1 15 12 75* 72 11 72 77 713 72 713 77 75 77 10 2017-18 73 12 73 2 78 13 78 73 73 70 75 77 14 2018-19 71 711 78 3* 4 10 76 711 78 714 71 74 71 74 74 74 74 74 74 74 74 74 74 74 74 74 74 74 74 74 74 74								1011											
2015-16 1* 15 T7 T5 T11 T11 4 T2 13 T5 T9 T9 T2 T7 14 2016-17 1 15 12 T5* T2 11 T2 T7 T13 T2 T13 T7 T5 T7 10 2017-18 T3 12 T3 2 T8 13 T8 T3 T10 15 T10 1* 7 14 2018-19 T1 T11 T8 3* 4 10 T6 T11 T8 T14 T14 T6 T1 5 13 2019-20 T13 T10 9 T2 1 5 T2 T10 T6 T6 T13 T6 T2 T10 T13 2020-21 T5 15 T5 10 2 4* 7 13 9 11 12 8 1 3 14 <td></td>																			
2016-17 1 15 12 T5* T2 11 T2 T7 T13 T2 T13 T7 T5 T7 10 2017-18 T3 12 T3 2 T8 13 T8 T3 T10 15 T10 1* 7 14 2018-19 T1 T11 T8 3* 4 10 T6 T11 T8 T14 T14 T6 T1 5 13 2019-20 T13 T10 9 T2 1 5 T2 T10 T6 T6 T13 T6 T2 T10 T13 2020-21 T5 15 T5 10 2 4* 7 13 9 11 12 8 1 3 14 Average 2.3 9.8 6.3 2.9 5.8 6.7 4.7 7.4 5.1 7.8 11.3 7.0 5.1 7.4 5.									ore rougue										
2018-19 T1 T11 T8 3* 4 10 T6 T11 T8 T14 T14 T6 T1 5 13 2019-20 T13 T10 9 T2 1 5 T2 T10 T6 T6 T13 T6 T2 T10 T13 2020-21 T5 15 T5 10 2 4* 7 13 9 11 12 8 1 3 14 Average 2.3 9.8 6.3 2.9 5.8 6.7 4.7 7.4 5.1 7.8 11.3 7.0 5.1 7.4 5.7	2016-17																		
2019-20 T13 T10 9 T2 1 5 T2 T10 T6 T6 T13 T6 T2 T10 T13 2020-21 T5 15 T5 10 2 4* 7 13 9 11 12 8 1 3 14 Average 2.3 9.8 6.3 2.9 5.8 6.7 4.7 7.4 5.1 7.8 11.3 7.0 5.1 7.4 5.7																			
2020-21 T5 15 T5 10 2 4* 7 13 9 11 12 8 1 3 14 Average 2.3 9.8 6.3 2.9 5.8 6.7 4.7 7.4 5.1 7.8 11.3 7.0 5.1 7.4 5.7																			
Average 2.3 9.8 6.3 2.9 5.8 6.7 4.7 7.4 5.1 7.8 11.3 7.0 5.1 7.4 5.7																			
Finish																			
	Finish																		

^{*} Denotes ACC Tournament champion (no winner in 2019-20 due to Covid-19)

Years in ACC: Clemson, Duke, North Carolina, NC State, Virginia and Wake Forest (began in 1953-54); South Carolina (1953-54 through 1970-71); Maryland (1953-54 through 2013-14); Georgia Tech (began in 1979-80); Florida State (began in 1991-92); Miami, Virginia Tech (began in 2004-05); Boston College (began in 2005-06); Notre Dame, Pittsburgh, Syracuse (began in 2013-14); Louisville (began in 2014-15)

Boldface indicates played in NCAA Final Four

NCAA championships: North Carolina 1957, 1982, 1993, 2005, 2009, 2017; Duke 1991, 1992, 2001, 2010; NC State 1974, 1983; Maryland 2002; Virginia 2019



LARGEST MARGINS OF VICTORY VS. ACC OPPONENTS

BOSTON COLLEGE

32 (106-74) - Feb. 1, 2011 in Chestnut Hill, Mass.

30 (96-66) - Jan. 9, 2018 in Chapel Hill

27 (89-62) - Jan. 30, 2016 in Chapel Hill

23 (83-60) - Jan. 7, 2012 in Chapel Hill

22 (91-69) - Jan. 31, 2008 in Chapel Hill

CLEMSON

44 (106-62) - Jan. 15, 1994 in Chapel Hill 44 (110-66) - Feb. 13, 1970 in Charlotte 38 (86-48) - Feb. 13, 1971 in Charlotte 37 (85-48) - Dec. 19, 1953 in Chapel Hill 36 (88-52) - Feb. 28, 1988 in Chapel Hill

#37 (55-18) - March 5, 1921 in Raleigh (Raleigh Auditorium)

#30 (64-34) - Feb. 5, 1949 in Chapel Hill

27 (84-57) - Feb. 13, 1960 in Chapel Hill

25 (96-71) - Feb. 23, 1980 in Chapel Hill

25 (75-50) - Feb. 27, 1960 in Durham

FLORIDA STATE

48 (103-55) - Jan. 24, 1998 in Chapel Hill #45 (109-64) - Dec. 31, 1985 in Charlotte #35 (115-80) - Dec. 16, 1965 in Chapel Hill 34 (98-64) - Feb. 7, 1999 in Chapel Hill 30 (100-70) - Jan. 25, 1995 in Chapel Hill

GEORGIA TECH

#45 (118-73) - Feb. 12, 1972 in Charlotte #42 (112-70) - Feb. 9, 1974 in Charlotte 40 (100-60) - Jan. 24, 1981 in Chapel Hill 37 (92-55) - Jan. 24, 1987 in Chapel Hill #35 (107-72) - Feb. 9, 1973 in Charlotte

LOUISVILLE

45 (99-54) - Feb. 20, 2021 in Chapel Hill #^23 (97-74) - March 23, 1997 in Syracuse, N.Y. #22 (86-64) - Dec. 29, 1980 in Los Angeles 17 (93-76) - Feb. 17, 2018 in Louisville, Ky. #^14 (105-91) - March 25, 1972 in Los Angeles

MIAM


#45 (122-77) - Dec. 6, 1986 in Chapel Hill 41 (105-64) - Jan. 31, 2007 in Chapel Hill *25 (78-53) - March 9, 2017 in Brooklyn 25 (96-71) - Feb. 20, 2016 in Chapel Hill #25 (89-64) - Jan. 7, 2004 in Chapel Hill

NC STATE

#64 (81-17) - Feb. 18, 1926 in Raleigh #52 (62-10) - Feb. 19, 1921 in Chapel Hill 51 (107-56) - Jan. 8, 2017 in Chapel Hill 46 (104-58) - Feb. 6, 1993 in Chapel Hill *37 (87-50) - March 9, 1968 in Charlotte #37 (71-34) - Jan. 23, 1946 in Chapel Hill

NOTRE DAME

*42 (101-59) - March 10, 2021 in Greensboro #35 (82-47) - Jan. 5, 1991 in East Rutherford, N.J. *31 (78-47) - March 11, 2016 in Washington, D.C. #29 (85-56) - Feb. 23, 1993 in Chapel Hill #25 (99-74) - Feb. 19, 1972 in New York City



DAVID NOEL sank five three-pointers and scored a career-high 26 points in Carolina's 99-54 win over Virginia on March 1, 2006, UNC's largest win ever vs. the Cavaliers.

PITTSBURGH

31 (96-65) - Feb. 3, 2018 in Chapel Hill #29 (99-70) - Dec. 2, 1972 in Chapel Hill 25 (85-60) - Jan. 5, 2019 in Pittsburgh #23 (90-67) - Nov. 29, 1994 in Chapel Hill 21 (85-64) - Feb. 14, 2016 in Chapel Hill #21 (82-61) - Nov. 29, 1996 in Chapel Hill

SYRACUSE

#23 (87-64) - Dec. 10, 1983 in Syracuse, N.Y. #23 (87-64) - Jan. 8, 1983, Charlotte #19 (78-59) - March 7, 2018 in Brooklyn 17 (85-68) - Jan. 16, 2017 in Chapel Hill ^17 (83-66) - April 2, 2016 in Houston

VIRGINIA

45 (99-54) - March 1, 2006 in Chapel Hill 44 (108-64) - Feb. 6, 1968 in Chapel Hill 39 (97-58) - Feb. 25, 1960 in Chapel Hill 36 (101-65) - Jan. 10, 1956 in Chapel Hill 34 (110-76) - Jan. 29, 2005 in Charlottesville, Va. 34 (80-46) - Dec. 2, 1961 in Chapel Hill 34 (81-47) - Dec. 6, 1960 in Chapel Hill

VIRGINIA TECH

39 (92-53) - Feb. 16, 2008 in Chapel Hill 34 (85-51) - Dec. 19, 2004 in Blacksburg, Va. #33 (93-60) - Dec. 11, 1971 in Chapel Hill #33 (68-35) - Jan. 26, 1948 in Chapel Hill #32 (110-78) - Feb. 25, 1967 in Chapel Hill #32 (60-28) - Jan. 24, 1945 in Chapel Hill #32 (58-26) - Jan. 13, 1933 in Chapel Hill

WAKE FOREST

38 (95-57) - Feb. 16, 2019 in Winston-Salem 37 (104-67) - Feb. 10, 2007 in Chapel Hill 37 (100-63) - Jan. 25, 1984 in Chapel Hill #36 (65-29) - Jan. 3, 1945 in Chapel Hill 33 (105-72) - Feb. 22, 2014 in Chapel Hill

* ACC Tournament, ^ NCAA Tournament

denotes opponent was not an ACC member or the game was played before the ACC existed as a league



LARGEST MARGINS OF DEFEAT VS. ACC OPPONENTS

BOSTON COLLEGE

7 (74-81) - Jan. 25, 2006 in Chapel Hill 7 (78-85) - Jan. 4, 2009 in Chapel Hill 4 (67-71) - Feb. 20, 2010 in Chestnut Hill, Mass. #^3 (72-75) - March 20, 1994 in Landover, Md. *3 (82-85) - March 11, 2006 in Greensboro

CLEMSON

20 (73-93) - Jan. 29, 1977 in Clemson, S.C. 19 (64-83) - Jan. 13, 2010 in Clemson, S.C. 17 (76-93) - Jan. 2, 1980 in Clemson, S.C. 15 (63-78) - Feb. 4, 1999 in Clemson, S.C. 13 (50-63) - Feb. 2, 2021 in Clemson, S.C.

DUKE

35 (69-104) - Feb. 29, 1964 in Chapel Hill 32 (50-82) - March 6, 2010 in Durham #30 (64-94) - Feb. 29, 1952 in Durham 29 (58-87) - Jan. 31, 2002 in Chapel Hill *26 (53-79) - March 11, 2001 in Atlanta

FLORIDA STATE

33 (57-90) - Jan. 14, 2012 in Tallahassee, Fla. 14 (96-110) - Feb. 27, 1992 in Tallahassee, Fla. 13 (71-84) - Jan. 22, 1997 in Tallahassee, Fla. 12 (74-86) - Dec. 15, 1991 in Chapel Hill 10 (71-81) - Jan. 16, 2002 in Tallahassee, Fla. 10 (67-77) - Feb. 24, 2010 in Chapel Hill

GEORGIA TECH

27 (75-102) - Feb. 1, 1990 in Atlanta 20 (69-89) - Jan. 12, 1994 in Atlanta 20 (68-88) - Jan. 29, 2003 in Atlanta 20 (58-78) - Jan. 16, 2011 in Atlanta 17 (51-68) - Feb. 16, 2010 in Atlanta

LOUISVILLE

21 (62-83) - Jan. 12, 2019 in Chapel Hill #17 (80-97) - Dec. 23, 1999 in Louisville, Ky. 17 (55-72) - Feb. 22, 2020 in Louisville, Ky. #^15 (79-94) - March 20, 1986 in Houston 10 (68-78, OT) - Jan. 31, 2015 in Louisville, Ky.

МІЛМІ

26 (61-87) - Feb. 9, 2013 in Coral Gables, Fla. 15 (62-77) - Jan. 28, 2017 in Coral Gables, Fla. 11 (70-81) - Jan. 14, 2006 in Chapel Hill *10 (77-87) - March 17, 2013 in Greensboro 9 (59-68) - Jan. 10, 2013 in Chapel Hill

NC STATE

#40 (39-79) - Feb. 19, 1949 in Chapel Hill #39 (42-81) - Feb. 3, 1948 in Raleigh #32 (54-86) - March 5, 1953 in Raleigh (Southern Conference Tournament) #31 (36-67) - Jan. 22, 1949 in Raleigh 28 (57-85) - Feb. 14, 1962 in Raleigh

NOTRE DAME

#19 (70-89) - Feb. 15, 1958 in Chicago #12 (76-88) - Jan. 11, 1992 in New York City *8 (82-90) - March 14, 2015 in Greensboro #~7 (71-78) - March 24, 1973 in New York City 4 (76-80) - Feb. 6, 2016 in Notre Dame, Ind.

PITTSBURGH

14 (52-66) - Jan. 18, 2020 in Pittsburgh 13 (76-89) - Feb. 14, 2015 in Pittsburgh 8 (65-73) - Jan. 8, 2020 in Chapel Hill #^6 (20-26) - March 21, 1941 in Madison, Wis. *5 (75-80) - March 14, 2014 in Greensboro

SYRACUSE

*28 (53-81) - March 11, 2020 in Greensboro #16 (71-87) - Nov. 20, 2010 in New York City 12 (45-57) - Jan. 11, 2014 in Syracuse, N.Y. #^4 (75-79) - March 21, 1987 in East Rutherford, N.J. 2 (70-72) - March 1, 2021 in Syracuse, N.Y. #^2 (76-78) - March 20, 1975 in Providence, R.I.

VIRGINIA

40 (27-67) - Feb. 9, 1914 in Raleigh 33 (23-56) - March 4, 1914 in Charlottesville, Va. 25 (73-98) - Feb. 11, 1955 in Greensboro 23 (83-106) - Jan. 15, 1989 in Charlottesville, Va. 20 (66-86) - Feb. 25, 2001 in Charlottesville, Va.

VIRGINIA TECH

#23 (14-37) - Feb. 19, 1919 in Blacksburg, Va. #17 (27-44) - Feb. 8, 1916 in Blacksburg, Va. #14 (48-62) - Dec. 5, 1949 in Blacksburg, Va. 11 (69-80) - Jan. 22, 2018 in Blacksburg, Va. #9 (28-37) - Feb. 16, 1912 in Chapel Hill

WAKE FOREST

#26 (63-89) - Feb. 17, 1953 in Wake Forest, N.C. 26 (62-88) - Jan. 30, 1993 in Winston-Salem 24 (60-84) - Feb. 27, 1996 in Winston-Salem 24 (57-81) - Jan. 4, 1997 in Winston-Salem 24 (66-90) - Feb. 6, 2002 in Winston-Salem

* ACC Tournament ^ NCAA Tournament ~ NIT

denotes opponent was not an ACC member or the game was played before the ACC began play in 1953-54



ACC-BIG TEN CHALLENGE (1999-PRESENT)

Dec. 1, 1999 - Chapel Hill
(8) Michigan State 86, (2) UNC 76
Nov. 29, 2000 – East Lansing, Mich.
(3) Michigan State 77, (6) UNC 64
Nov. 28, 2001 – Chapel Hill
(24) Indiana 79, UNC 66
Dec. 3, 2002 – Champaign, III.
(25) Illinois 92, (12) UNC 65
Dec. 2, 2003 – Greensboro, N.C.
(10) UNC 88, (11) Illinois 81
Dec. 1, 2004 – Bloomington, Ind.
(9) UNC 70, Indiana 63
Nov. 29, 2005 – Chapel Hill
(12) Illinois 68, UNC 64
Nov. 29, 2006 – Chapel Hill
(7) UNC 98, (3) Ohio State 89
Nov. 28, 2007 – Columbus, Ohio
(1) UNC 66, Ohio State 55
Dec. 3, 2008 – Detroit, Mich.
(1) UNC 98, (13) Michigan State 63
Dec. 1, 2009 – Chapel Hill
(10) UNC 89, (9) Michigan State 82
Nov. 30, 2010 – Champaign, III.
(20) Illinois 79, UNC 67
Nov. 30, 2011 – Chapel Hill
(5) UNC 60, (9) Wisconsin 57
Nov. 27, 2012 – Bloomington, Ind.
(1) Indiana 83, (14) UNC 59
Dec. 4, 2013 – East Lansing, Mich.
UNC 79, (1) Michigan State 65
Dec. 3, 2014 - Chapel Hill
Iowa 60, (12) UNC 55
Dec. 1, 2015 - Chapel Hill
(9) UNC 89, (2) Maryland 81
Nov. 30, 2016 - Bloomington, Ind.
(13) Indiana 76, (3) UNC 67
Nov. 29, 2017 - Chapel Hill
(13) UNC 86, Michigan 71
Nov. 28, 2018 – Ann Arbor, Mich.
(7) Michigan 84, (11) UNC 67
Dec. 4, 2019 – Chapel Hill
(6) Ohio State 74, (7) UNC 49
Dec. 8, 2020 – Iowa City, Iowa
(3) Iowa 93, (16) UNC 80
(5) 15114 55, (15) 5115 55
(AP rankings)
(Al Talikings)
UNC record: 10-12
UNC at home: 5-5
UNG at HUIRE: 0-0

UNC away: 3-7

UNC at neutral sites: 2-0

vs. Michigan State: 3-2 vs. Ohio State: 2-1 vs. Maryland: 1-0 vs. Wisconsin: 1-0 vs. Michigan: 1-1 vs. Illinois: 1-3 vs. Indiana: 1-3 vs. lowa: 0-2

TAR HEEL INDIVIDUAL HIGHS

Name Luke Maye Kris Lang Tyler Hansbrough Wayne Ellington Sean May	Points 27 27 25 23 23	Opponent Michigan Indiana Michigan State Ohio State Ilinois	Date 11/29/17 11/28/01 12/3/08 11/28/07 12/2/03
Name Kris Lang Kris Lang Luke Maye John Henson Ed Davis Wayne Ellington Wayne Ellington Tyler Hansbrough Sean May Rashad McCants	FG 11 11 11 8 8 8 8 8 8 8 8 8 8 8 8 8	Opponent Michigan State Indiana Michigan Illinois Michigan State Michigan State Ohio State Ohio State Illinois Illinois	Date 11/29/00 11/28/01 11/29/17 11/30/10 12/1/09 12/3/08 11/28/07 11/29/06 12/3/02 12/2/03
Name Rashad McCants Cole Anthony Justin Jackson Marcus Paige Wayne Ellington	3FG 5 4 4 4	Opponent Indiana Ohio State Indiana Maryland Ohio State	Date 12/1/04 12/4/19 11/30/16 12/1/15 11/28/07
Name Tyler Hansbrough Tyler Hansbrough Sean May Jason Capel Nate Britt Raymond Felton	FT 13 9 9 8 7 7	Opponent Michigan State Illinois Illinois Indiana Michigan State Illinois	Date 12/3/08 11/29/05 12/2/03 11/28/01 12/4/13 12/2/03
Name John Henson Luke Maye Tyler Hansbrough Sean May Kennedy Meeks Marvin Williams Jawad Williams	Reb 17 15 14 14 12 12	Opponent Wisconsin Michigan Ohio State Illinois Iowa Indiana Illinois	Date 11/30/11 11/28/18 11/2906 12/2/03 12/3/14 12/1/04 12/2/03
Name Ed Cota RJ Davis Joel Berry II Ty Lawson Kendall Marshall Larry Drew II Marcus Ginyard	Assists 11 8 8 7 7 7	Opponent Michigan State Iowa Indiana Michigan State Wisconsin Illinois Michigan State	Date 12/1/99 12/8/20 11/30/16 12/3/08 11/30/11 11/30/10 12/1/09
Name John Henson John Henson Kris Lang Danny Green Alex Stepheson Danny Green Brendan Haywood	5 4 4 3 3 3 3	Opponent Wisconsin Michigan State Indiana Michigan State Ohio State Illinois Michigan State	11/28/01
Name Ty Lawson Justin Jackson Kris Lang Marcus Ginyard Justin Pierce Kennedy Meeks J.P. Tokoto Marcus Ginyard Bobby Frasor David Noel	Steals 7 5 4 4 3 3 3 3 3 3 3 3	Opponent Michigan State Maryland Michigan State Illinois Ohio State Maryland lowa Ohio State Illinois Indiana	12/1/15
Jawad Williams	3	Illinois Michigan State	12/3/02




LUKE MAYE'S 27 points against Michigan on Nov. 29, 2017, equal the most by any Tar Heel, and are the most in a UNC victory, in the ACC-Big Ten Challenge.

CAROLINA - TEAM HIGHS

Points 98 98 89 89 89	Opponent Ohio State Michigan State Maryland Michigan State Illinois	Date 11/29/06 12/3/08 12/1/15 12/1/09 12/2/03
Field Goals 34 34 34 33 33	Opponent Michigan Michigan State Ohio State Maryland Michigan State	Date 11/29/17 12/3/08 11/29/06 12/1/15 12/1/09
3-Point FG 11 8 9 8 7 7	Opponent Michigan State Ohio State Maryland Indiana Ohio State Michigan Michigan	Date 12/1/99 11/29/06 12/1/15 12/1/04 12/4/19 11/28/18 11/29/17
Free Throws 24 22 22 19 19	Opponent Michigan State Ohio State Illinois Michigan State Wisconsin Michigan State	Date 12/3/08 11/29/06 12/2/03 12/4/13 11/30/11 12/1/99
Rebounds 58 49 47 46 46	Opponent Ohio State Michigan State Iowa Iowa Michigan State	Date 11/28/07 12/4/13 12/8/20 12/3/14 12/3/08

Michigan State 12/1/99

Jason Capel



JOHN HENSON's 17 rebounds against Wisconsin on Nov. 30, 2011, are the most by a Tar Heel in an ACC-Big Ten Challenge game.

Offensive Reb 24 18 16 16	Opponent lowa Ohio State Michigan State Ohio State Indiana	Date 12/3/14 11/28/07 12/4/13 11/29/06 11/28/01
Assists 24 22 22 21 20	Opponent Michigan Iowa Maryland Michigan State Michigan State	Date 11/29/17 12/8/20 12/1/15 12/1/09 12/3/08
Blocks 8 7 7 7 6 6 6	Opponent Michigan State Michigan State Ohio State Indiana Michigan Wisconsin Indiana	Date 12/1/09 12/3/08 11/29/06 12/1/04 11/29/17 11/30/11 11/28/01
Steals 15 13 12 12 10 10	Opponent Michigan State Maryland Illinois Indiana Ohio State Michigan State	Date 12/3/08 12/1/15 11/29/05 12/1/04 11/29/06 11/29/00
Turnovers 23 19 18 18	Opponent Indiana Illinois Iowa Illinois Indiana	Date 12/1/04 12/3/02 12/8/20 11/30/10 11/28/01
FG% .579 .548 .532 .531 .479	Opponent Michigan State Michigan Maryland Ohio State Michigan State	Date 12/1/09 11/29/17 12/1/15 11/29/06 12/3/08

3FG%	Opponent	Date
.692	Maryland	12/1/15
.500	Michigan State	12/1/09
.478	Michigan State	12/1/99
.467	Michigan	11/29/17
.444	Ohio State	11/29/06
.444	Indiana	12/1/04
====/		- .
FT%	Opponent	Date
FT% .822	Opponent Michigan State	Date 12/3/08
	* * *	
.822	Michigan State	12/3/08
.822 .792	Michigan State Wisconsin	12/3/08 11/30/11
.822 .792 .786	Michigan State Wisconsin Illinois	12/3/08 11/30/11 12/2/03

BIG 10 - INDIVIDUAL HIGHS

BIG 10 – INDIVIDUAL HIGHS						
Mame Morris Peterson Ron Lewis Jordan Bohannon Ignas Brazdeikis Melo Trimble	Points 31 30 24 24 23	Opponent Michigan State Ohio State Iowa Michigan Maryland	Date 12/1/99 11/29/06 12/8/20 11/28/18 12/1/15			
Name Morris Peterson Ron Lewis	FG 12 11	Opponent Michigan State Ohio State	Date 12/1/99 11/29/06			
Name Jordan Bohannon Sean Harrington CJ Fredrick Joe Wieskamp Jordan Poole Rasheed Sulaimon Jon Diebler Ivan Harris	3FG 7 6 5 5 5 5 5 5	Opponent Iowa Illinois Iowa Iowa Michigan Maryland Ohio State Ohio State	Date 12/8/20 12/3/02 12/8/20 12/8/20 11/28/18 12/1/15 11/28/07 11/29/06			
Name Aaron White Jeff Newton	FT 10 7	Opponent Iowa Indiana	Date 12/3/14 11/28/01			
Name Luke Garza James Augustine Jarrod Uthoff James Augustine	Reb 14 13 11	Opponent Iowa Illinois Iowa Illinois	Date 12/8/20 11/29/05 12/3/14 12/2/03			
Name Melo Trimble Jordan Hulls Demetri McCamey Mike Conley Jr. Deron Williams	Assists 12 8 8 8 8	Opponent Maryland Indiana Illinois Ohio State Illinois	Date 12/1/15 11/27/12 11/30/10 11/29/06 12/2/03			
Name Othello Hunter Jon Teske Jarrod Uthoff D.J. White	Blocks 6 5 5	Opponent Ohio State Michigan Iowa Indiana	Date 11/28/07 11/28/18 12/3/14 12/1/04			
Name Travis Trice Delvon Roe	Steals 5	Opponent Michigan State	Date 12/4/13			

BIG 10 – OPPONENT HIGHS

D.G	0 0110112111	
Points 93 92 89 86 84	Opponent lowa Illinois Ohio State Michigan State Michigan	Date 12/8/20 12/3/02 11/29/06 12/1/99 11/28/18
FG 35 34 34 34 34	Opponent Illinois Iowa Illinois Ohio State Michigan State	Date 12/3/02 12/8/20 12/2/03 11/29/06 12/1/09
3-Point FG 17 13 12 11	Opponent Iowa Ohio State Maryland Indiana Michigan	Date 12/8/20 11/29/06 12/1/15 12/1/04 11/28/18
FT 21 21 20 18 13	Opponent Michigan State Iowa Indiana Indiana Michigan State	Date 11/29/00 12/3/14 11/28/01 11/30/16 12/3/08
Rebounds 49 48 43 43 42 42	Opponent Indiana Ohio State Michigan State Michigan State Illinois Ohio State Iowa	Date 11/27/12 12/4/19 12/1/99 11/29/00 12/2/03 11/28/07 12/3/14
Assists 23 22 21 19 18	Opponent Illinois Iowa Indiana Illinois Michigan State Ohio State	Date 12/3/02 12/8/20 11/27/12 11/30/10 12/1/99 11/29/06
Turnovers 22 22 21 18 17	Opponent Michigan State Maryland Indiana Illinois Michigan State Michigan State	Date 12/3/08 12/1/15 12/1/04 11/29/05 12/1/99 11/29/00
FG% .574 .523 .515 .508	Opponent Michigan Ohio State Illinois Illinois Maryland	Date 11/28/18 11/29/06 12/3/02 11/30/10 12/1/15
3FG% .667 .529 .500 .500 .462	Opponent Illinois Michigan State Ohio State Michigan Maryland	Date 11/30/10 12/1/99 11/29/06 11/28/18 12/1/15
FT% .875 .833 .818 .800 .778	Opponent lowa Indiana Maryland Ohio State Ohio State Illinois	Date 12/2/14 11/28/01 12/1/15 12/4/19 11/28/07 11/30/10



OPPONENT SINGLE-SEASON RECORDS

MOST POINTS BY OPPONENTS

2,949 in 1988-89 2,828 in 2007-08 2,824 in 2016-17 2,801 in 2015-16 2,735 in 2008-09

HIGHEST SCORING AVERAGE PER GAME BY OPPONENTS

79.7 in 1988-89 (2,949 points in 37 games) 78.9 in 2001-02 (2,208 points in 28 games) 78.8 in 1969-70 (2,128 points in 27 games) 78.0 in 1974-75 (2,417 points in 31 games) 77.9 in 1989-90 (2,650 points in 34 games)

LOWEST SCORING AVERAGE PER GAME BY OPPONENTS

55.4 in 1981-82 (1,885 points in 34 games) 62.3 in 1959-60 (1,494 points in 24 games) 63.4 in 1980-81 (2,344 points in 37 games) 63.6 in 1953-54 (1,335 points in 21 games) 64.8 in 1983-84 (2,010 points in 31 games)

LOWEST SCORING AVERAGE PER GAME BY OPPONENTS IN SHOT CLOCK ERA (beginning in 1985-86)

64.9 in 1998-99 (2,206 points in 34 games) 65.6 in 1997-98 (2,494 points in 38 games) 67.1 in 2011-12 (2,549 points in 38 games) 68.3 in 1992-93 (2,596 points in 38 games) 68.6 in 2005-06 (2,218 points in 31 games) 68.6 in 2006-07 (2,608 points in 38 games)

MOST FIELD GOALS MADE BY OPPONENTS

1,147 in 1988-89 1,061 in 2007-08 1,043 in 1986-87 1,014 in 1974-75 1,013 in 2008-09

FEWEST FIELD GOALS MADE BY OPPONENTS

422 in 1953-54 472 in 1961-62 531 in 1959-60 549 in 1960-61 563 in 1954-55

MOST FIELD GOALS MADE PER GAME BY OPPONENTS

32.7 in 1974-75 (1,014 in 31 games) 31.3 in 1964-65 (752 in 24 games) 31.1 in 1973-74 (870 in 28 games) 31.0 in 1988-89 (1,147 in 37 games) 30.6 in 1975-76 (886 in 29 games)

FEWEST FIELD GOALS MADE PER GAME BY OPPONENTS IN SHOT CLOCK ERA (beginning in 1985-86)

23.4 in 2014-15 (889 in 38 games) 23.8 in 2013-14 (810 in 34 games) 24.2 in 1998-99 (822 in 34 games) 24.3 in 1997-98 (923 in 38 games) 24.6 in 2016-17 (982 in 40 games)

HIGHEST FIELD GOAL PERCENTAGE BY OPPONENTS

.496 in 1979-80 (798 of 1,610) .495 in 1977-78 (875 of 1,769) .479 in 1965-66 (818 of 1,079) .477 in 1976-77 (978 of 2,050) .472 in 1986-87 (1,043 of 2,210)

LOWEST FIELD GOAL PERCENTAGE BY OPPONENTS

.320 in 1953-54 (422 of 1,320) .348 in 1955-56 (569 of 1,636) .352 in 1956-57 (720 of 2,043) .365 in 1954-55 (563 of 1,542) .375 in 1959-60 (531 of 1,415)

MOST FREE THROWS MADE BY OPPONENTS

658 in 1956-57 627 in 1970-71 597 in 1971-72 591 in 2014-15 547 in 1968-69

FEWEST FREE THROWS MADE BY OPPONENTS

263 in 1981-82 291 in 1961-62 297 in 1994-95 308 in 1983-84 313 in 1995-96

HIGHEST FREE THOW PERCENTAGE BY OPPONENTS

.755 in 2019-20 (440 of 583) .740 in 1978-79 (376 of 508) .725 in 2016-17 (541 of 746) .717 in 1969-70 (532 of 742) .715 in 1977-78 (442 of 618)

MOST THREE-POINT FIELD GOALS MADE BY OPPONENTS

357 in 2017-18 330 in 2018-19 319 in 2016-17 308 in 2015-16 308 in 1995-96

MOST THREE-POINT FIELD GOALS MADE PER GAME BY OPPONENTS

9.65 in 2017-18 9.63 in 1995-96 9.2 in 2018-19 8.8 in 1994-95 8.4 in 2019-20

FEWEST THREE-POINT FIELD GOALS MADE PER GAME BY OPPONENTS

2.9 in 1982-83 3.6 in 1986-87 5.6 in 1999-91 5.7 in 1987-88 5.8 in 1988-89

MOST THREE-POINT ATTEMPTS BY OPPONENTS

985 in 2018-19 940 in 2017-18 939 in 2016-17 879 in 1994-95 879 in 1997-98

HIGHEST THREE-POINT FIELD GOAL PERCENTAGE BY OPPONENTS

.396 in 1982-83 (103 of 260) .387 in 1991-92 (232 of 599) .380 in 2017-18 (357 of 940) .380 in 1986-87 (130 of 342) .376 in 1987-88 (195 of 519)

LOWEST THREE-POINT FIELD GOAL PERCENTAGE BY OPPONENTS

.300 in 2014-15 (247 of 822) .308 in 1999-2000 (229 of 744) .317 in 2013-14 (211 of 665) .317 in 1990-91 (197 of 622) .319 in 2011-12 (275 of 862)

MOST REBOUNDS BY OPPONENTS

1,392 in 1966-67

1,370 in 1967-68

1,357 in 2008-09

1,354 in 2009-10

1,349 in 2002-03

MOST REBOUNDS PER GAME BY OPPONENTS

47.3 in 1954-55

44.5 in 1969-70

44.5 in 1958-59

44.0 in 1964-65

44.0 in 1963-64

FEWEST REBOUNDS PER GAME BY OPPONENTS

25.7 in 1981-82

28.8 in 1980-81

29.2 in 1978-79

29.7 in 1979-80

30.2 in 1977-78

MOST ASSISTS PER GAME BY OPPONENTS

16.4 in 1986-87

16.3 in 1989-90

16.3 in 1989-90 16.3 in 1988-89

15.9 in 1991-92

15.4 in 1985-86

FEWEST ASSISTS PER GAME BY OPPONENTS

9.4 in 1969-79

10.0 in 1968-69

10.9 in 2015-16

11.0 in 2013-14

11.5 in 2016-17

MOST TURNOVERS PER GAME BY OPPONENTS

20.0 in 1995-96 (639 in 32 games)

18.3 in 1986-87

18.1 in 1992-93

18.1 in 1990-91

18.0 in 2003-04

FEWEST TURNOVERS PER GAME BY OPPONENTS

8.2 in 1981-82

11.1 in 1998-99

11.5 in 2019-20

11.5 in 1995-96 11.6 in 1999-2000

All opponent stats in ACC era (1953-54 to present)



OPPONENT SINGLE-GAME RECORDS

MOST POINTS

119 by Wake Forest, Dec. 20, 2003 (114-119, 3 OT)

112 at Maryland, Jan. 9, 2002 (79-112)

110 at Florida State, Feb. 27, 1992 (96-110)

110 by Kentucky, Dec. 27, 1989 (121-110) in Louisville, Ky.

107 at Wake Forest, Jan. 6, 1965 (85-107)

107 at Indiana, Dec. 12, 1964 (81-107)

FEWEST POINTS

5 by Durham YMCA, Dec. 1, 1927 (40-5)

5 by Hampden-Sydney, Jan. 15, 1927 (64-5)

5 by Elon, Jan. 9, 1912 (36-5)

6 by Florida, Feb. 13, 1926 (42-6)

7 by Davidson, Feb. 22, 1929 (45-7)

FEWEST POINTS IN ACC ERA (1953-54 to present)

*21 by Duke, March 4, 1966 (20-21) in Raleigh

30 at NC State, Dec. 28, 1957 (39-30)

34 by Wake Forest, Jan. 8, 1959 (44-34)

36 by The Citadel, Feb. 4, 1983 (81-36) in Charlotte

36 by Rutgers, Dec. 19, 1981 (59-36) in New York City

FEWEST POINTS IN SHOT CLOCK ERA (1985-86 to present)

38 by Chattanooga, Dec. 5, 1997 (68-38)

39 by Clemson, Feb. 16, 1995 (66-39)

40 by Wake Forest, Jan. 23, 1999 (52-40)

41 by Virginia, Feb. 18, 2017 (65-41)

42 by Northern Iowa, Dec. 21, 2016 (85-42)

42 by NC Central, Nov. 11, 2009 (89-42)

42 by Central Florida, Dec. 2, 1989 (92-42)

HIGHEST FIELD GOAL PERCENTAGE

.739 at Duke, Feb. 24, 1979 (17 of 23)

.735 at NC State, Feb. 20, 1980 (25 of 34)

.717 by Duke, Feb. 29, 1980 (33 of 46) in Greensboro

.673 by Maryland, Jan. 20, 1980 (35 of 52)

*.667 by Virginia, March 7, 1982 (22 of 33) in Greensboro

^.667 by Notre Dame, March 17, 1977 (30 of 45) in College Park, Md.

LOWEST FIELD GOAL PERCENTAGE

.212 by Duke, Dec. 29, 1954 (18 of 85) in Raleigh

.214 by The Citadel, Jan. 8, 1954 (9 of 42)

.215 by Rutgers, Dec. 19, 1981 (14 of 64)

.217 by Chattanooga, Dec. 5, 1997 (15 of 69)

.234 by Miami (Fla.), Dec. 4, 2000 (18 of 77)

MOST FIELD GOALS MADE

48 by Wake Forest, Jan. 6, 1965

46 by Wake Forest, Dec. 20, 2003

46 by Indiana, Dec. 12, 1964

*45 by Wake Forest, March 6, 1975

^45 by Drake, March 22, 1969

FEWEST FIELD GOALS MADE (SINCE 1954)

*7 by Duke, March 4, 1966

9 by The Citadel, Jan. 8, 1954

12 by Wake Forest, Jan. 8, 1959

12 by NC State, Dec. 28, 1957

*13 by NC State, March 6, 1998

FEWEST FIELD GOALS IN THE SHOT CLOCK ERA (1985-85 to present)

*13 by NC State, March 6, 1998

14 by Boston College, Feb. 19, 2011

14 by NC Central, Nov. 11, 2009

14 by Virginia Tech, Feb. 16, 2008

14 by Clemson, Feb. 14, 1996

MOST THREE-POINT FIELD GOALS MADE

21 by Kentucky, Dec. 27, 1989 in Louisville, Ky.

18 at Wake Forest, Jan. 31, 1998

17 at Iowa, Dec. 8, 2020

^17 by Auburn, March 29, 2019 in Kansas City, Mo.

17 by Duke, March 2, 1997

FEWEST THREE-POINT FIELD GOALS MADE

0 by Jacksonville, Nov. 27, 1990 (0 for 5)

0 by Clemson, Feb. 28, 1988 (0 for 4)

0 by Virginia, Feb. 8, 1987 (0 for 2

0 by Georgia Tech, Jan. 24, 1987 (0 for 1)

0 at SMU, Dec. 30, 1986 (0 for 7)

MOST THREE-POINT FIELD GOALS ATTEMPTS

48 by Kentucky, Dec. 27, 1989 in Louisville, Ky. (21 of 48)

~43 by William and Mary, March 16, 2010 (16 of 43)

43 at Wake Forest, Jan. 31, 1998 (18 of 43)

42 by Clemson, Jan. 15, 1994 (12 of 42)

^41 by Iona, March 22, 2019 (15 of 41) in Columbus, Ohio

41 by NC State, Jan. 4, 1996 (10 of 41)

HIGHEST THREE-POINT FIELD GOAL PERCENTAGE

(min. 10 attempts)

.846 at Clemson, Jan. 31, 2004 (11 of 13)

.667 at Illinois, Nov. 30, 2010 (8 of 12)

.667 at Richmond, Nov. 28, 1987 (8 of 12)

.647 at Maryland, Feb. 27, 2005 (11 of 17)

.647 by Florida State, Feb. 24,1996 (11 of 17)

.643 by Florida State, Feb. 22, 2001 (9 of 14)

.643 at Wake Forest, Jan. 30, 1993 (9 of 14)

.636 by South Carolina State, Nov. 20, 2007 (7 of 11)

.636 by Duke, March 3, 1991 (7 of 11)

.625 at Duke, Feb. 18, 2015 (10 of 16)

.625 by Kentucky, Dec. 7, 2002 (10 of 16)

.625 by NC State, Feb. 21, 1998 (10 of 16)

HIGHEST THREE-POINT FIELD GOAL PERCENTAGE

(min. 20 attempts)

.619 by Hawai'i, Dec. 1, 1993 (13 of 21)

.591 at Florida State, Feb. 27, 1992 (13 of 22)

.583 by Iowa, Nov. 24, 2004 (14 of 24) in Lahaina, Maui

.577 at Miami, Feb. 9, 2013 (15 of 26)

.571 by Virginia, Feb. 16, 2013 (12 of 21)

.571 at Southern California, Dec. 21, 2005 (12 of 21)

LOWEST THREE-POINT FIELD GOAL PERCENTAGE

(min. 10 attempts)

.043 at Arizona, Jan. 27, 2007 (1 for 23)

.050 by Texas A&M, Dec. 20, 2001 (1 for 20)

.063 by Louisville, Feb. 20, 2021 (1 of 16)

.063 at Georgia Tech, March 3, 2015 (1 of 16)

.063 at Florida State, Dec. 22, 2002 (1 for 16) .067 by St. Francis (Pa.), Jan. 2, 2011 (1 for 15)

.067 at Maryland, Jan. 8, 1994 (1 for 15)

.071 by UCLA, Nov. 27, 2014 (1 of 14) in The Bahamas

.071 by Rutgers, Dec. 28, 2006 (1 for 14)

.083 by Maryland, Jan. 19, 2013 (1 for 12)

.091 by Nicholls, Dec. 19, 2011 (2 for 22)

.091 at St. Louis, Dec. 22, 2006 (1 for 11)

.091 by Maryland, Jan. 8, 2005 (2 for 22)

LOWEST THREE-POINT FIELD GOAL PERCENTAGE (min. 20 attempts)

.043 at Arizona, Jan. 27, 2006 (1 of 23)

.050 by Texas A&M, Dec. 30, 2001 (1 of 20)

.091 by Nicholls, Dec. 19, 2011 (2 of 22) .091 by Maryland, Jan. 8, 2005 (2 of 22)

.100 by Virginia, Feb. 18, 2017 (2 of 20)

.100 by Michigan State, Nov. 11, 2011 (2 of 20) on USS Carl Vinson, San Diego

.100 by Michigan State, Dec. 1, 2009 (2 of 20)

HIGHEST PERCENTAGE OF MADE UNC FIELD GOALS FROM THREE

^.682 vs. Iona, March 22, 2019 (15 of 22 FGM from three-point range) in Columbus, Ohio

.667 at Wake Forest, Jan. 31, 1998 (18 of 27)

.652 vs. Florida State, Feb. 21, 2004 (15 of 23)

.625 at Clemson, Jan. 30, 2018 (15 of 24) .625 vs. Belmont, Nov. 17, 2013 (15 of 24)

LOWEST PERCENTAGE OF MADE UNC FIELD GOALS FROM THREE

.000 vs. Jacksonville, Nov. 27, 1990 (0 of 27 FGM from three-point range)

.000 vs. Clemson, Feb. 28, 1988 (0 of 21)

.000 vs. Virginia, Feb. 08, 1987 (0 of 27)

.000 vs. Georgia Tech, Jan. 24, 1987 (0 of 19) .000 at SMU, Dec. 30, 1986 (0 of 36)

HIGHEST PERCENTAGE OF FIELD GOAL ATTEMPTS FROM THREE

^.745 vs. Iona, March 22, 2019 (41 of 55 FGA from three-point range) in Columbus, Ohio

.714 at Princeton, Dec. 22, 1996 (35 of 49) .698 vs. Belmont, Nov. 17, 2013 (37 of 53) ~.694 vs. William & Mary, March 16, 2010 (43 of 62)

.661 vs. Florida State, Feb. 21, 2004 (37 of 56)

LOWEST PERCENTAGE OF FIELD GOAL ATTEMPTS FROM THREE

.023 vs. Georgia Tech, Jan. 24, 1987 (1 of 43 FGA from three-point range)

.031 vs. Virginia, Feb. 08, 1987 (2 of 65)

*.043 vs. Virginia, March 07, 1987 (3 of 70) in Landover, Md.

.056 at Illinois, Dec. 19, 1987 (4 of 71)

^.063 vs. Pennsylvania, March 12, 1987 (4 of 64) in Charlotte

MOST FREE THROWS MADE

40 by Georgia Tech, Feb. 14, 1970 in Charlotte

*40 by Maryland, March 8, 1958 in Raleigh

40 by Virginia, Feb. 11, 1955 in Greensboro

39 by Furman, Feb. 3, 1978 in Charlotte

38 by NC State, Jan. 19, 1954

HIGHEST FREE THROW PERCENTAGE

(min. 10 attempts)

1.000 at Wake Forest, Jan. 15, 2005 (32 of 32)

1.000 by NC State, Feb. 25, 2003 (22 of 22)

1.000 at Virginia Tech, March 4, 2009 (17 of 17)

*1.000 by NC State, March 8, 1987 (14 of 14) in Landover, Md.

1.000 at Virginia Tech, Feb. 17, 1975 (13 of 13)

^1.000 by Villanova, March 17, 1991 (12 of 12) in Syracuse

1.000 by Jacksonville, Dec. 13, 1986 (11 of 11)

1.000 by Wake Forest, Feb. 15, 2011 (10 of 10)

HIGHEST FREE THROW PERCENTAGE

(min. 20 attempts)

1.000 at Wake Forest, Jan. 15, 2005 (32 of 32)

1.000 by NC State, Feb. 25, 2003 (22 of 22)

.963 at Florida State, Jan. 16, 2021 (26 of 27)

.957 at Duke, March 6, 2010 (22 of 23)

.955 at Duke, Feb. 9, 2005 (21 of 22)

.955 at Virginia, Jan.15, 1983 (21 of 22)

.938 by NC State, Feb. 21, 1998 (30 of 32)

HIGHEST FREE THROW PERCENTAGE

(min. 30 attempts)

1.000 at Wake Forest, Jan. 15, 2005 (32 of 32)

.938 by NC State, Feb. 21, 1998 (30 of 32)

.903 at Maryland, Jan. 27, 1973 (28 of 31)

.900 at Wake Forest, Jan. 16, 1971 (36 of 40)

*.892 by Duke, March 10, 2017 (33 of 37) in Brooklyn

LOWEST FREE THROW PERCENTAGE

(min. 10 attempts)

.143 by High Point, Dec.10, 1947 (2 of 14)

.154 by The Citadel, Nov. 24, 1991 (2 of 13)

.167 by Wake Forest, Jan. 12, 1947 (3 of 18)

.200 by Appalachian State, Jan. 17, 1998 (2 of 10)

~.200 by DePaul, March 18, 2003 (2 of 10) .200 by Davidson, Feb. 7, 1945 (2 of 10)

.200 at South Carolina, Dec. 16, 1944 (2 of 10)

.200 at Fort Bragg R.C., Dec. 9, 143 (2 of 10)

LOWEST FREE THROW PERCENTAGE

(min. 20 attempts)

.375 by NC State, February 19, 1957 (9 of 24)

.381 at Duke, March 6, 1959 (8 of 21)

.381 by NC State, January 17, 1962 (8 of 21)

.391 by Connecticut, December 6, 1990 (9 of 23)

.400 by Clemson, December 4, 1954 (10 of 25)

LOWEST FREE THROW PERCENTAGE

(min. 30 attempts)

.341 by Guilford, Dec. 4, 1948 (14 of 41)

.400 at Elon, Dec. 2, 1950 (12 of 30)

.438 by Clemson, Jan. 9, 1975 (14 of 32)

.444 by Davidson, Jan. 13, 1953 (16 of 36)

.467 by Columbia, Dec. 19, 1966 (14 of 30) in Tampa, Fla.

.467 by Furman, Jan. 29, 1949 (14 of 30)

MOST REBOUNDS

+ ^76 by Houston, March 25, 1967 in Houston (72 individual rebounds)

68 at Duke, Feb. 25, 1955

+ 66 by Harvard, Dec. 29, 1969 in Greensboro

+ ^65 by Michigan State, March 22, 1957 in Kansas City, Mo.

+ 64 at Duke, Feb. 23, 1963

+ *63 by Virginia, March 5, 1970 in Charlotte

+ 63 at NC State, Feb. 14, 1962

63 by West Virginia, Dec. 21, 1957 in Lexington, Ky.

63 by Navy, Dec. 28,1953 in Raleigh

+ 62 at NC State, Jan. 14, 1959

+ 62 by Clemson, Dec. 3, 1955

62 at Alabama, Jan. 4, 1955

+ includes an unknown number of deadball rebounds (which no longer count towards the team total) in the team total

MOST ASSISTS (SINCE 1968-69)

32 at Maryland, Jan. 9, 2002

30 at Pitt, Feb. 14, 2015

29 by NC State, Feb. 22, 1992

28 at Maryland, Feb. 22, 2003

26 at Maryland, Feb. 7, 2010

^26 by Georgetown, March 25, 2007 in East Rutherford, N.J.

26 by Notre Dame, Jan. 11, 1992 in New York City

26 at SMU, Dec. 30, 1986

26 at Tulane, Feb. 14, 1976

MOST TURNOVERS

40 at Tulane, Feb. 14, 1976 (4 OT)

37 at Hawai'i Loa, Nov. 29, 1986

33 by The Citadel, Nov. 24, 1991

33 by Rochester, Dec. 10, 1977 33 by Virginia Tech, Dec. 11, 1971

32 by South Carolina State, Nov. 20, 2007

32 by Iona, Nov. 26, 1985

32 by Furman, Feb. 5, 1983 in Charlotte

FEWEST TURNOVERS (SINCE 1978-79)

2 at Notre Dame, Feb. 6, 2016

*3 by Duke, March 8, 2002 in Charlotte

*3 by NC State, March 9, 1997 in Greensboro *3 by Clemson, March 10, 1995 in Greensboro

*4 by Virginia, March 10, 2018 in Brooklyn

4 at Virginia, Feb. 27, 2017

4 at Virginia, Feb. 25, 2012

4 at NC State, Feb. 22, 2012

4 by Wisconsin, Nov. 30, 2011

*4 by Virginia, March 7, 1997 in Greensboro

MOST BLOCKED SHOTS (SINCE 1968-69)

16 at Connecticut, Feb. 13, 2005

15 by Georgetown, Dec. 7, 1989 in East Rutherford, N.J.

14 at Miami, Jan. 4, 2003

14 at Maryland, Feb. 13, 1999

12 at Clemson, Jan. 17, 1007

12 at Virginia, Jan. 19, 2006

12 by Iowa, Nov. 24, 2004 in Maui

12 at Marquette, Jan. 19, 1986

MOST STEALS (SINCE 1975-76) 20 at Clemson, Jan. 17, 2007

19 at Maryland, Jan. 9, 2002

19 at Clemson, Jan. 31, 1991 18 at Duke, March 3, 2002

^18 by Penn State, March 18, 2001 in New Orleans

18 at Duke, Jan. 29, 1997

OPPONENT INDIVIDUAL BESTS

MOST POINTS (35 OR MORE)

- 48 by Dick Groat, at Duke, Feb. 29, 1952
- 47 by Malik Monk, Kentucky, Dec. 17, 2016 in Las Vegas
- 47 by Rich Yunkus, Georgia Tech, Feb. 14, 1970 in Charlotte
- 46 by Tyrese Rice at Boston College, March 1, 2008
- 46 by Anthony Roberts, Oral Roberts, Dec. 27, 1976 in Portland, Ore.
- 45 by Buzzy Wilkinson, at Virginia, Feb. 8, 1954
- 44 by Luther Burden, Utah, Dec. 28, 1974 in Greensboro
- 41 by Charlie Davis at Wake Forest, Feb. 5, 1970
- 41 by Dan Issel, Kentucky, Dec. 8, 1969 in Charlotte
- 41 by Doug Grayson, Kent State, Dec. 6, 1967
- 40 by Art Heyman at Duke, Feb. 23, 1963
- 39 by Kyle McAlarney, Notre Dame, Nov. 26, 2008 in Lahaina, Maui
- 39 by Richard Morgan at Virginia, Jan. 15, 1989
- 38 by Jim O'Brien, at Maryland, Jan. 27, 1973
- 38 by John Roche, South Carolina, Feb. 14, 1969 in Charlotte
- 37 by Jason Williams at Duke, March 3, 2002
- *37 by Randolph Childress, Wake Forest, March 12, 1995 in Greensboro 37 by Rodney Monroe at NC State, Feb. 6, 1991
- 37 by Dennis Scott at Georgia Tech, Feb. 1, 1990
- 37 by Lionel Simmons, LaSalle, Jan. 9, 1988
- ^36 by Bryce Cotton, Providence, March 21, 2014 in San Antonio
- 36 by T.J. Warren at NC State, Feb. 26, 2014
- 36 by Russ Smith, Louisville, Nov. 24, 2013 in Uncasville, Conn.
- ^36 by Harold Arceneaux, Weber State, March 11, 1999 in Seattle 36 by Tom Gugliotta at NC State, Jan. 22, 1992
- 36 by Phil Hicks at Tulane, Feb. 14, 1976
- 36 by James Brown, Dartmouth, Dec. 5, 1972 in Greensboro
- ^36 by Rick Mount, Purdue, March 20, 1969
- 36 by Len Chappell, Wake Forest, Feb. 10, 1962
- 36 by Art Heyman at Duke, Feb. 4, 1961
- 36 by Bob Leonard at Wake Forest, Jan. 5, 1966
- 35 by Xavier Rathan-Mayes, Florida State, Jan. 24, 2015
- 35 by Greivis Vasquez at Maryland, Feb. 21, 2009
- 35 by Jack McClinton at Miami, Feb. 15, 2009 35 by J.J. Redick, Duke, Feb. 7, 2006
- *35 by Will Bynum, Georgia Tech, March 12, 2005 in Washington, D.C.
- 35 by Shaun Vandiver, Colorado, Dec. 30, 1989 in Denver
- 35 by Len Bias, Maryland, Feb. 20, 1986
- 35 by Jimmy Dan Conner, Kentucky, Dec. 9, 1974 in Louisville, Ky.
- 35 by Art Collins, Biscayne, Nov. 30, 1974
- 35 by Charlie Davis at Wake Forest, Jan. 16, 1971
- 35 by Butch Zatezalo, Clemson, Feb. 15, 1969 in Charlotte
- 35 by Ronnie Collins, South Carolina, Feb. 15, 1964 in Charlotte
- 35 by Tom Hawkins, Notre Dame, Feb. 15, 1958 in Chicago
- 35 by Grady Wallace, South Carolina, Dec. 15, 1956
- 35 by Dickie Hemric at Wake Forest, Feb. 16, 1955

MOST POINTS IN AN ACC GAME

46 by Tyrese Rice at Boston College, March 1, 2008

MOST POINTS IN AN ACC GAME IN CHAPEL HILL

36 by Len Chappell, Wake Forest, Feb. 10, 1962

MOST POINTS IN AN ACC GAME IN THE DEAN E. SMITH CENTER

- 35 by Xavier Rathan-Mayes, Florida State, Jan. 24, 2015
- 35 by J.J. Redick, Duke, Feb. 7, 2006
- 35 by Len Bias, Maryland, Feb. 20, 1986

MOST POINTS IN AN ACC TOURNAMENT GAME

37 by Randolph Childress, Wake Forest, March 12, 1995

MOST POINTS IN AN NCAA TOURNAMENT GAME

- 36 by Bryce Cotton, Providence, March 21, 2014 in San Antonio
- 36 by Harold Arceneaux, Weber State, March 11, 1999 in Seattle
- 36 by Rick Mount, Purdue, March 20, 1969

MOST POINTS IN THE DEAN E. SMITH CENTER

37 by Lionel Simmons, LaSalle, Jan. 9, 1988

MOST POINTS IN CHAPEL HILL

41 by Doug Grayson, Kent State, Dec. 6, 1967 (Carmichael Auditorium)

MOST POINTS IN NORTH CAROLINA

47 by Rich Yunkus, Georgia Tech, Feb. 14, 1970 in Charlotte

MOST FIELD GOALS

- 21 by Anthony Roberts, Oral Roberts, Dec. 27, 1976 in Portland, Ore. (21 of 38)
- 20 by Luther Burden, Utah, Dec. 28, 1974 in Greensboro (20 of 29)
- 19 by Dick Groat, at Duke, Feb. 29, 1952
- 18 by Malik Monk, Kentucky, Dec. 17, 2016 in Las Vegas (18 of 28)
- 18 by Doug Grayson, Kent State, Dec. 6, 1967
- 18 by Buzzy Wilkinson, at Virginia, Feb. 8, 1954

CONSECUTIVE FIELD GOALS MADE

16 by Doug Grayson, Kent State, Dec. 6, 1967 NCAA Record

HIGHEST FIELD GOAL PERCENTAGE (min. 15 made)

.947 by Doug Grayson, Kent State, Dec. 6, 1967 (made 18 of 19)

MOST REBOUNDS (20 OR MORE)

- 24 by Art Heyman at Duke, Feb. 23, 1963
- 24 by Ronnie Shavlik at NC State, Dec. 31, 1955
- 23 by Ronnie Shavlik at NC State, Feb. 21, 1956
- 23 by Ronnie Shavlik, NC State, Feb. 21, 1953
- *22 by Robert Martell, Virginia, March 3, 1960 in Raleigh
- 22 by Bob Hoitsma, William and Mary, Jan. 8, 1957
- *21 by Talib Zanna, Pittsburgh, March 14, 2015 in Greensboro
- 21 by Dale Davis at Clemson, Feb. 1, 1989
- 21 by Walt Sahm, at Notre Dame, Jan. 5, 1963
- ^20 by Jared Homan, Iowa State, March 20, 1995 in Charlotte
- *20 by Tim Duncan, Wake Forest, March 12, 1995, in Greensboro
- 20 by Dick Long, Seton Hall, Dec. 29, 1953 in Raleigh

- 17 by Kenny Anderson at Georgia Tech, Feb. 1, 1990
- 17 by Muggsy Bogues, Wake Forest, Feb. 8, 1986
- 15 by Muggsy Bogues, Wake Forest, Jan. 22, 1987 in Greensboro
- 14 by Steve Blake at Maryland, Jan. 9, 2002
- 14 by Kevin Billerman, Duke, March 2, 1974

MOST STEALS

- 9 by Johnny Rhodes, Maryland, Feb. 6, 1996
- 8 by Ashton Hagans, Kentucky, Dec. 22, 2018 in Chicago
- 8 by Juan Dixon at Maryland, Jan. 9, 2002
- 8 by Kurk Lee, Towson State, Dec. 12, 1988 in Hershey, Pa.
- 7 by Andy Rautins, Syracuse, Nov. 20, 2009, in New York City
- 7 by Rakim Sanders, Boston College, Jan. 4, 2009 7 by Ishua Benjamin, NC State, Feb. 21, 1998
- 7 by Kenny Brooks, James Madison, Nov. 24, 1989 in Lahaina, Maui

MOST BLOCKED SHOTS

- 10 by Dikembe Mutumbo, Georgetown, Dec. 7, 1989 in East Rutherford, N.J.
- 8 by Kerry Trotter at Marquette, Jan. 19, 1986
- 8 by Tree Rollins at Clemson, Jan. 29, 1977
- 7 by Manny Bates, NC State, Jan. 23, 2021
- 7 by James Jones at Miami (Fla.), Jan. 4, 2003 7 by Tim Duncan at Wake Forest, Jan. 28, 1995
- 7 by Sharone Wright, Clemson, Feb. 17, 1993

THREE-POINT FIELD GOAL PERCENTAGE

(min. 5 attempts)

- 1.000 by Allerik Freeman, NC State, Jan. 27, 2018 (7 of 7)
- 1.000 by John Mooney, Notre Dame, Feb. 12, 2018 (6 of 6)
- 1.000 by Geoff Brewer, Florida State, Feb. 24, 1996 (5 of 5)
- 1.000 by Jordan Swing, UAB (Dec. 1, 2012) (5 of 5)
- .889 by CC Harrison, NC State, Feb. 21, 1998 (8 of 9)

MOST THREE-POINT GOALS

- 10 by Kyle McAlarney, Notre Dame, Nov. 26, 2008 in Maui (10 of 18)
- 9 by Grayson Flittner, Gardner-Webb, Nov. 23, 2009 (9 of 16)
- 9 by Drew Barry, Georgia Tech, Feb. 10, 1996 (9 of 17)
- *9 by Randolph Childress, Wake Forest, March 12, 1995 in Greensboro (9 of 17)
- 9 by Dennis Scott, Georgia Tech, Jan. 28, 1989 (9 of 18)
- 8 by 15 players (last: Malik Monk, Kentucky, Dec. 17, 2016 in Las Vegas)
- * ACC Tournament
- ^ NCAA Tournament
- ~ NIT

TEAMS WITH W	INNING R	CORD VS. UNC (m	ultiple games)	
Opponent	UNC vs.	UNC Win Pct.	Last played	
West Virginia	0-5	.000	1965-66	
Army 0-3	.000	1934-35		
Iowa 1-4	.200	2020-21		
Texas3-9	.250	2020-21		
Navy 6-14	.300	1997-98		
Dayton	1-2	.333	2009-10	
Indiana	6-9	.400	2016-17	
George Washin	gton	4-6	.400	1993-94
NYU 7-10	.412	1966-67		
Georgetown	4-5	.444	2006-07	

MOST WINS BY UNC VS. OPPONENT

163 vs. Wake Forest

161 vs. NC State

141 vs. Duke

133 vs. Clemson

131 vs. Virginia

123 vs. Maryland 70 vs. Virginia Tech

69 vs. Georgia Tech

67 vs. Davidson 57 vs. South Carolina

MOST WINS BY OPPONENT VS. UNC

114 by Duke

79 by NC State

67 by Wake Forest

60 by Virginia

57 by Maryland

MOST CONSECUTIVE WINS BY UNC VS. AN OPPONENT

33 vs. VMI (1922-1996)

25 vs. Clemson (1952-1963)

23 vs. Guilford (1914-1948)

20 vs. Georgia Tech (1971-1984)

19 vs. The Citadel (1940-1991)

19 vs. Wake Forest (1927-1936)

MOST CONSECUTIVE WINS BY OPPONENT VS. UNC

15 by NC State (1947-1952)

9 by NC State (1972-1975)

8 by Virginia (1911-1915)

8 by Duke (1951-1954)

7 by Duke (1962-1964)

CONSECUTIVE WINS IN CHAPEL HILL BY NON-ACC OPPONENT (since ACC began in 1953-54)

Wofford Dec. 20, 2017 and Dec. 15, 2019

Iowa Jan. 7, 1989 and Dec. 3, 2014

Dec. 2, 2000 and Dec. 7, 2002 Kentucky

Virginia Tech Jan. 18, 1964 (OT) and Feb. 12, 1966

MOST GAMES PLAYED VS. OPPONENT

255 vs. Duke

240 vs. NC State

230 vs. Wake Forest

191 vs. Virginia

180 vs. Maryland



HOME ARENAS

BYNUM GYM (79 games)

Years: 1911-1923

First Game: Jan. 27, 1911 - Carolina 42, Virginia Christian 21

Record: 64-15 (.810)

Named for: William P. Bynum, grandson of North Carolina Supreme Court judge

William P. Bynum, who funded the gymnasium

Today: Bynum Hall, an administrative building that includes the cashier's office, dean

of the graduate school and University counsel

INDOOR ATHLETIC COURT (150 games)

(known as the "Tin Can") Years: 1924-1938

First Game: Jan. 8, 1924 - Carolina 34, Mercer 23

UNC Record: 130-20 (.867)

Today: Fetzer Gymnasium, used by UNC Athletics and the Department of Exercise and

Sports Science

WOOLLEN GYM (265 games)

Years: 1939-1965

First Game: Jan. 2, 1939 - Carolina 57, Atlantic Christian 19

UNC Record: 210-55 (.792)

Named for: Charles T. Woollen, University business manager

Today: home of UNC's Department of Exercise and Sports Science

CARMICHAEL AUDITORIUM (191 games)

Years: 1965-1986, 2010, 2020

First Game: Dec. 4, 1965 - Carolina 82, William and Mary 68

UNC Record: 170-21 (.890)

Named for: William D. (Billy) Carmichael, University comptroller and vice-president of

the consolidated university who played at UNC from 1917-20

Today: home of Carolina women's basketball, gymnastics, volleyball and wrestling

DEAN E. SMITH STUDENT ACTIVITIES CENTER (517 games)

Years: 1986 to present

First Game: Jan. 18, 1986 - Carolina 95, Duke 92

UNC Record: 436-81 (.843)

Named for: Hall of Fame UNC basketball coach Dean Smith

The 2021-22 season is the 37th in which UNC will play in the Smith Center

Wins by Home Arena (1,010-192 record in Chapel Hill)

436 - Dean E. Smith Center

210 - Woollen Gym

170 - Carmichael Auditorium

130 - Indoor Athletic Court

64 - Bynum Gym

Percentage by Home Arenas

.890 - Carmichael Auditorium

.867 - Indoor Athletic Court

.843 - Dean E. Smith Center .810 - Bynum Gym

.792 - Woollen Gym

Games in Home Arenas (1,202 total) 517 – Dean E. Smith Center

265 - Woollen Gym

191 - Carmichael Auditorium

150 - Indoor Athletic Court

79 - Bynum Gym

Seasons Played in Home Arena

36 - Dean E. Smith Center (first game on Jan. 18, 1986)

26 - Woollen Gym (1938-39 through 1964-65)

21 - Carmichael Auditorium (1965-66 through Jan. 4, 1986)

15 - Indoor Athletic Court (1923-24 through 1937-38)

13 - Bynum Gym (1910-11 through 1922-23)

Undefeated Home Records

16-0 - 2016-17 (15-0 at Smith Center, 1-0 at Greensboro Coliseum)

15-0 - 2004-05, 2010-11

13-0 - 1986-87

12-0 - 1992-93

11-0 - 1937-38

10-0 - 1923-24, 1925-26, 1927-28, 1955-56, 1977-78

9-0 - 1934-35, 1968-69, 1970-71, 1971-72, 1978-79, 1983-84

8-0 - 1956-57

7-0 - 1917-18, 1920-21, 1922-23, 1960-61

6-0 - 1958-59

TAR HEELS IN THE SMITH CENTER

Year Record Record Attendance Average 1986-86 6-1 5-1 1-0 150,108 21,444 1987-88 9-2 6-1 3-1 223,146 20,286 1988-89 12-2 6-1 6-1 258,394 18,457 1989-90 11-2 5-2 6-0 257,471 19,805 1990-91 11-2 5-2 6-0 273,178 21,014 1991-92 13-2 6-2 7-0 297,067 19,804 1992-93 12-0 8-0 4-0 251,428 20,952 1993-94 14-1 7-1 7-0 306,557 20,437 1994-95 12-1 7-1 5-0 276,004 21,231 1995-96 9-3 5-3 4-0 250,949 20,912 1996-97 11-1 7-1 4-0 246,926 20,577 1997-98 12-2 6-2 6-0 270,307 19,307		Overall	ACC	Non-ACC		
1985-86 6-1 5-1 1-0 150,108 21,444 1986-87 13-0 7-0 6-0 261,940 20,149 1987-88 9-2 6-1 3-1 223,146 20,286 1988-90 11-2 5-2 6-0 257,471 19,805 1990-91 11-2 5-2 6-0 273,178 21,014 1991-92 13-2 6-2 7-0 297,067 19,804 1992-93 12-0 8-0 4-0 251,428 20,952 1993-94 14-1 7-1 7-0 306,557 20,437 1994-95 12-1 7-1 5-0 276,004 21,231 1995-96 9-3 5-3 4-0 250,949 20,912 1997-98 12-1 7-1 4-0 246,926 20,577 1997-99 12-2 6-2 6-0 270,307 19,307 1999-90 7-5 5-3 2-2 241,953 20,162 <tr< th=""><th>Year</th><th>Record</th><th>Record</th><th>Record</th><th>Attendance</th><th>Average</th></tr<>	Year	Record	Record	Record	Attendance	Average
1987-88 9-2 6-1 3-1 223,146 20,286 1988-89 12-2 6-1 6-1 258,394 18,457 1989-90 11-2 5-2 6-0 257,471 19,804 1990-91 11-2 5-2 6-0 273,178 21,014 1991-92 13-2 6-2 7-0 297,067 19,804 1992-93 12-0 8-0 4-0 251,428 20,952 1993-94 14-1 7-1 7-0 306,557 20,437 1994-95 12-1 7-1 5-0 276,004 21,231 1995-96 9-3 5-3 4-0 250,949 20,912 1996-97 11-1 7-1 4-0 246,926 20,577 1997-98 12-1 7-1 5-0 272,556 20,965 1998-99 12-2 6-2 6-0 270,307 19,307 1999-00 7-5 5-3 2-2 241,953 20,162 <t< td=""><td>1985-86</td><td>6-1</td><td>5-1</td><td>1-0</td><td>150,108</td><td></td></t<>	1985-86	6-1	5-1	1-0	150,108	
1988-89	1986-87	13-0	7-0	6-0	261,940	20,149
1989-90	1987-88	9-2	6-1	3-1	223,146	20,286
1990-91 11-2 5-2 6-0 273,178 21,014 1991-92 13-2 6-2 7-0 297,067 19,804 1992-93 12-0 8-0 4-0 251,428 20,952 1993-94 14-1 7-1 7-0 306,557 20,437 1994-95 12-1 7-1 5-0 276,004 21,231 1995-96 9-3 5-3 4-0 250,949 20,912 1996-97 11-1 7-1 4-0 246,926 20,577 1997-98 12-1 7-1 5-0 272,556 20,965 1998-99 12-2 6-2 6-0 270,307 19,307 1999-00 7-5 5-3 2-2 241,953 20,162 2000-01 12-2 7-1 5-1 291,705 20,836 2001-02 6-9 3-5 3-4 260,887 17,392 2002-03 13-5 5-3 8-2 336,384 18,688 <t< td=""><td>1988-89</td><td>12-2</td><td>6-1</td><td>6-1</td><td>258,394</td><td>18,457</td></t<>	1988-89	12-2	6-1	6-1	258,394	18,457
1991-92 13-2 6-2 7-0 297,067 19,804 1992-93 12-0 8-0 4-0 251,428 20,952 1993-94 14-1 7-1 7-0 306,557 20,437 1994-95 12-1 7-1 5-0 276,004 21,231 1995-96 9-3 5-3 4-0 250,949 20,912 1996-97 11-1 7-1 4-0 246,926 20,577 1997-98 12-1 7-1 5-0 272,556 20,965 1998-99 12-2 6-2 6-0 270,307 19,307 1999-00 7-5 5-3 2-2 241,953 20,162 2000-01 12-2 7-1 5-1 291,705 20,836 2001-02 6-9 3-5 3-4 260,887 17,392 2002-03 13-5 5-3 8-2 336,384 18,688 2003-04 12-2 6-2 6-0 291,223 20,801 <t< td=""><td>1989-90</td><td>11-2</td><td>5-2</td><td>6-0</td><td>257,471</td><td>19,805</td></t<>	1989-90	11-2	5-2	6-0	257,471	19,805
1992-93 12-0 8-0 4-0 251,428 20,952 1993-94 14-1 7-1 7-0 306,557 20,437 1994-95 12-1 7-1 5-0 276,004 21,231 1995-96 9-3 5-3 4-0 250,949 20,912 1996-97 11-1 7-1 4-0 246,926 20,577 1997-98 12-1 7-1 5-0 272,556 20,965 1998-99 12-2 6-2 6-0 270,307 19,307 1999-00 7-5 5-3 2-2 241,953 20,162 2000-01 12-2 7-1 5-1 291,705 20,836 2001-02 6-9 3-5 3-4 260,887 17,392 2002-03 13-5 5-3 8-2 336,384 18,688 2003-04 12-2 6-2 6-0 291,223 20,801 2004-05 15-0 8-0 7-0 307,840 20,523 <t< td=""><td>1990-91</td><td>11-2</td><td>5-2</td><td>6-0</td><td>273,178</td><td>21,014</td></t<>	1990-91	11-2	5-2	6-0	273,178	21,014
1993-94 14-1 7-1 7-0 306,557 20,437 1994-95 12-1 7-1 5-0 276,004 21,231 1995-96 9-3 5-3 4-0 250,949 20,912 1996-97 11-1 7-1 4-0 246,926 20,577 1997-98 12-1 7-1 5-0 272,556 20,965 1998-99 12-2 6-2 6-0 270,307 19,307 1999-00 7-5 5-3 2-2 241,953 20,162 2000-01 12-2 7-1 5-1 291,705 20,836 2001-02 6-9 3-5 3-4 260,887 17,392 2002-03 13-5 5-3 8-2 336,384 18,688 2003-04 12-2 6-2 6-0 291,223 20,801 2004-05 15-0 8-0 7-0 307,840 20,523 2005-06 13-4 5-3 8-1 344,071 20,239 <t< td=""><td>1991-92</td><td>13-2</td><td>6-2</td><td>7-0</td><td>297,067</td><td>19,804</td></t<>	1991-92	13-2	6-2	7-0	297,067	19,804
1994-95 12-1 7-1 5-0 276,004 21,231 1995-96 9-3 5-3 4-0 250,949 20,912 1996-97 11-1 7-1 4-0 246,926 20,577 1997-98 12-1 7-1 5-0 272,556 20,965 1998-99 12-2 6-2 6-0 270,307 19,307 1999-00 7-5 5-3 2-2 241,953 20,162 2000-01 12-2 7-1 5-1 291,705 20,836 2001-02 6-9 3-5 3-4 260,887 17,392 2002-03 13-5 5-3 8-2 336,384 18,688 2003-04 12-2 6-2 6-0 291,223 20,801 2004-05 15-0 8-0 7-0 307,840 20,523 2005-06 13-4 5-3 8-1 344,071 20,239 2007-08 14-2 6-2 8-0 327,953 20,497 <t< td=""><td>1992-93</td><td>12-0</td><td>8-0</td><td>4-0</td><td>251,428</td><td>20,952</td></t<>	1992-93	12-0	8-0	4-0	251,428	20,952
1995-96 9-3 5-3 4-0 250,949 20,912 1996-97 11-1 7-1 4-0 246,926 20,577 1997-98 12-1 7-1 5-0 272,556 20,965 1998-99 12-2 6-2 6-0 270,307 19,307 1999-00 7-5 5-3 2-2 241,953 20,162 2000-01 12-2 7-1 5-1 291,705 20,836 2001-02 6-9 3-5 3-4 260,887 17,392 2002-03 13-5 5-3 8-2 336,384 18,688 2003-04 12-2 6-2 6-0 291,223 20,801 2004-05 15-0 8-0 7-0 307,840 20,523 2005-06 13-4 5-3 8-1 344,071 20,239 2007-08 14-2 6-2 8-0 327,953 20,497 2008-09 14-1 7-1 7-0 315,519 21,035 <t< td=""><td>1993-94</td><td>14-1</td><td>7-1</td><td>7-0</td><td>306,557</td><td>20,437</td></t<>	1993-94	14-1	7-1	7-0	306,557	20,437
1996-97 11-1 7-1 4-0 246,926 20,577 1997-98 12-1 7-1 5-0 272,556 20,965 1998-99 12-2 6-2 6-0 270,307 19,307 1999-00 7-5 5-3 2-2 241,953 20,162 2000-01 12-2 7-1 5-1 291,705 20,836 2001-02 6-9 3-5 3-4 260,887 17,392 2002-03 13-5 5-3 8-2 336,384 18,688 2003-04 12-2 6-2 6-0 291,223 20,801 2004-05 15-0 8-0 7-0 307,840 20,523 2005-06 13-4 5-3 8-1 344,071 20,239 2006-07 16-1 7-1 9-0 351,785 20,693 2007-08 14-2 6-2 8-0 327,953 20,497 2008-09 14-1 7-1 7-0 315,519 21,035 <	1994-95	12-1	7-1	5-0	276,004	21,231
1996-97 11-1 7-1 4-0 246,926 20,577 1997-98 12-1 7-1 5-0 272,556 20,965 1998-99 12-2 6-2 6-0 270,307 19,307 1999-00 7-5 5-3 2-2 241,953 20,162 2000-01 12-2 7-1 5-1 291,705 20,836 2001-02 6-9 3-5 3-4 260,887 17,392 2002-03 13-5 5-3 8-2 336,384 18,688 2003-04 12-2 6-2 6-0 291,223 20,801 2004-05 15-0 8-0 7-0 307,840 20,523 2005-06 13-4 5-3 8-1 344,071 20,239 2006-07 16-1 7-1 9-0 351,785 20,693 2007-08 14-2 6-2 8-0 327,953 20,497 2008-09 14-1 7-1 7-0 315,519 21,035 <						
1997-98 12-1 7-1 5-0 272,556 20,965 1998-99 12-2 6-2 6-0 270,307 19,307 1999-00 7-5 5-3 2-2 241,953 20,162 2000-01 12-2 7-1 5-1 291,705 20,836 2001-02 6-9 3-5 3-4 260,887 17,392 2002-03 13-5 5-3 8-2 336,384 18,688 2003-04 12-2 6-2 6-0 291,223 20,801 2004-05 15-0 8-0 7-0 307,840 20,523 2005-06 13-4 5-3 8-1 344,071 20,239 2006-07 16-1 7-1 9-0 351,785 20,693 2007-08 14-2 6-2 8-0 327,953 20,497 2008-09 14-1 7-1 7-0 315,519 21,035 2010-11 15-0 8-0 7-0 287,155 19,144 <	1995-96		5-3	4-0	250,949	20,912
1998-99 12-2 6-2 6-0 270,307 19,307 1999-00 7-5 5-3 2-2 241,953 20,162 2000-01 12-2 7-1 5-1 291,705 20,836 2001-02 6-9 3-5 3-4 260,887 17,392 2002-03 13-5 5-3 8-2 336,384 18,688 2003-04 12-2 6-2 6-0 291,223 20,801 2004-05 15-0 8-0 7-0 307,840 20,523 2005-06 13-4 5-3 8-1 344,071 20,239 2006-07 16-1 7-1 9-0 351,785 20,693 2007-08 14-2 6-2 8-0 327,953 20,497 2008-09 14-1 7-1 7-0 315,519 21,035 2010-11 15-0 8-0 7-0 287,155 19,144 2011-12 17-1 7-1 10-0 362,867 20,159	1996-97	11-1	7-1	4-0	246,926	20,577
1999-00 7-5 5-3 2-2 241,953 20,162 2000-01 12-2 7-1 5-1 291,705 20,836 2001-02 6-9 3-5 3-4 260,887 17,392 2002-03 13-5 5-3 8-2 336,384 18,688 2003-04 12-2 6-2 6-0 291,223 20,801 2004-05 15-0 8-0 7-0 307,840 20,523 2005-06 13-4 5-3 8-1 344,071 20,239 2006-07 16-1 7-1 9-0 351,785 20,693 2007-08 14-2 6-2 8-0 327,953 20,497 2008-09 14-1 7-1 7-0 315,519 21,035 2010-11 15-0 8-0 7-0 287,155 19,44 2011-12 17-1 7-1 10-0 362,867 20,159 2012-13 14-2 7-2 7-0 309,603 19,350 <	1997-98			5-0		
2000-01 12-2 7-1 5-1 291,705 20,836 2001-02 6-9 3-5 3-4 260,887 17,392 2002-03 13-5 5-3 8-2 336,384 18,688 2003-04 12-2 6-2 6-0 291,223 20,801 2004-05 15-0 8-0 7-0 307,840 20,523 2005-06 13-4 5-3 8-1 344,071 20,239 2006-07 16-1 7-1 9-0 351,785 20,693 2007-08 14-2 6-2 8-0 327,953 20,497 2008-09 14-1 7-1 7-0 315,519 21,035 2009-10 13-5 3-5 10-0 337,934 17,786 2010-11 15-0 8-0 7-0 287,155 19,144 2011-12 17-1 7-1 10-0 362,867 20,159 2012-13 14-2 7-2 7-0 309,603 19,350	E					
2001-02 6-9 3-5 3-4 260,887 17,392 2002-03 13-5 5-3 8-2 336,384 18,688 2003-04 12-2 6-2 6-0 291,223 20,801 2004-05 15-0 8-0 7-0 307,840 20,523 2005-06 13-4 5-3 8-1 344,071 20,239 2006-07 16-1 7-1 9-0 351,785 20,693 2007-08 14-2 6-2 8-0 327,953 20,497 2008-09 14-1 7-1 7-0 315,519 21,035 2009-10 13-5 3-5 10-0 337,934 17,786 2010-11 15-0 8-0 7-0 287,155 19,144 2011-12 17-1 7-1 10-0 362,867 20,159 2012-13 14-2 7-2 7-0 309,603 19,350 2013-14 15-3 8-1 7-2 324,458 18,025						
2002-03 13-5 5-3 8-2 336,384 18,688 2003-04 12-2 6-2 6-0 291,223 20,801 2004-05 15-0 8-0 7-0 307,840 20,523 2005-06 13-4 5-3 8-1 344,071 20,239 2006-07 16-1 7-1 9-0 351,785 20,693 2007-08 14-2 6-2 8-0 327,953 20,497 2008-09 14-1 7-1 7-0 315,519 21,035 2010-11 15-0 8-0 7-0 287,155 19,144 2011-12 17-1 7-1 10-0 362,867 20,159 2012-13 14-2 7-2 7-0 309,603 19,350 2013-14 15-3 8-1 7-2 324,458 18,025 2014-15 10-5 5-4 5-1 293,723 19,582 2015-16 15-1 8-1 7-0 293,219 18,326					291,705	
2003-04 12-2 6-2 6-0 291,223 20,801 2004-05 15-0 8-0 7-0 307,840 20,523 2005-06 13-4 5-3 8-1 344,071 20,239 2006-07 16-1 7-1 9-0 351,785 20,693 2007-08 14-2 6-2 8-0 327,953 20,497 2008-09 14-1 7-1 7-0 315,519 21,035 2010-10 13-5 3-5 10-0 337,934 17,786 2010-11 15-0 8-0 7-0 287,155 19,144 2011-12 17-1 7-1 10-0 362,867 20,159 2012-13 14-2 7-2 7-0 309,603 19,350 2013-14 15-3 8-1 7-2 324,458 18,025 2014-15 10-5 5-4 5-1 293,723 19,582 2015-16 15-1 8-1 7-0 293,219 18,326	E					
2004-05 15-0 8-0 7-0 307,840 20,523 2005-06 13-4 5-3 8-1 344,071 20,239 2006-07 16-1 7-1 9-0 351,785 20,693 2007-08 14-2 6-2 8-0 327,953 20,497 2008-09 14-1 7-1 7-0 315,519 21,035 2009-10 13-5 3-5 10-0 337,934 17,786 2010-11 15-0 8-0 7-0 287,155 19,144 2011-12 17-1 7-1 10-0 362,867 20,159 2012-13 14-2 7-2 7-0 309,603 19,350 2013-14 15-3 8-1 7-2 324,458 18,025 2014-15 10-5 5-4 5-1 293,723 19,582 2015-16 15-1 8-1 7-0 293,219 18,326 2016-17 15-0 8-0 7-0 272,024 18,135		13-5	5-3	8-2	336,384	
2005-06 13-4 5-3 8-1 344,071 20,239 2006-07 16-1 7-1 9-0 351,785 20,693 2007-08 14-2 6-2 8-0 327,953 20,497 2008-09 14-1 7-1 7-0 315,519 21,035 2009-10 13-5 3-5 10-0 337,934 17,786 2010-11 15-0 8-0 7-0 287,155 19,144 2011-12 17-1 7-1 10-0 362,867 20,159 2012-13 14-2 7-2 7-0 309,603 19,350 2013-14 15-3 8-1 7-2 324,458 18,025 2014-15 10-5 5-4 5-1 293,723 19,582 2015-16 15-1 8-1 7-0 293,219 18,326 2016-17 15-0 8-0 7-0 272,024 18,135 2017-18 12-3 7-2 5-1 275,681 18,379			6-2		291,223	20,801
2006-07 16-1 7-1 9-0 351,785 20,693 2007-08 14-2 6-2 8-0 327,953 20,497 2008-09 14-1 7-1 7-0 315,519 21,035 2009-10 13-5 3-5 10-0 337,934 17,786 2010-11 15-0 8-0 7-0 287,155 19,144 2011-12 17-1 7-1 10-0 362,867 20,159 2012-13 14-2 7-2 7-0 309,603 19,350 2013-14 15-3 8-1 7-2 324,458 18,025 2014-15 10-5 5-4 5-1 293,723 19,582 2015-16 15-1 8-1 7-0 293,219 18,326 2016-17 15-0 8-0 7-0 272,024 18,135 2017-18 12-3 7-2 5-1 275,681 18,379 2018-19 14-2 7-2 7-0 336,822 21,051	2004-05	15-0	8-0	7-0	307,840	20,523
2006-07 16-1 7-1 9-0 351,785 20,693 2007-08 14-2 6-2 8-0 327,953 20,497 2008-09 14-1 7-1 7-0 315,519 21,035 2009-10 13-5 3-5 10-0 337,934 17,786 2010-11 15-0 8-0 7-0 287,155 19,144 2011-12 17-1 7-1 10-0 362,867 20,159 2012-13 14-2 7-2 7-0 309,603 19,350 2013-14 15-3 8-1 7-2 324,458 18,025 2014-15 10-5 5-4 5-1 293,723 19,582 2015-16 15-1 8-1 7-0 293,219 18,326 2016-17 15-0 8-0 7-0 272,024 18,135 2017-18 12-3 7-2 5-1 275,681 18,379 2018-19 14-2 7-2 7-0 336,822 21,051						
2007-08 14-2 6-2 8-0 327,953 20,497 2008-09 14-1 7-1 7-0 315,519 21,035 2009-10 13-5 3-5 10-0 337,934 17,786 2010-11 15-0 8-0 7-0 287,155 19,144 2011-12 17-1 7-1 10-0 362,867 20,159 2012-13 14-2 7-2 7-0 309,603 19,350 2013-14 15-3 8-1 7-2 324,458 18,025 2014-15 10-5 5-4 5-1 293,723 19,582 2015-16 15-1 8-1 7-0 293,219 18,326 2016-17 15-0 8-0 7-0 272,024 18,135 2017-18 12-3 7-2 5-1 275,681 18,379 2018-19 14-2 7-2 7-0 336,822 21,051 2019-20 7-7 4-6 3-1 295,272 21,091						
2008-09 14-1 7-1 7-0 315,519 21,035 2009-10 13-5 3-5 10-0 337,934 17,786 2010-11 15-0 8-0 7-0 287,155 19,144 2011-12 17-1 7-1 10-0 362,867 20,159 2012-13 14-2 7-2 7-0 309,603 19,350 2013-14 15-3 8-1 7-2 324,458 18,025 2014-15 10-5 5-4 5-1 293,723 19,582 2015-16 15-1 8-1 7-0 293,219 18,326 2016-17 15-0 8-0 7-0 272,024 18,135 2017-18 12-3 7-2 5-1 275,681 18,379 2018-19 14-2 7-2 7-0 336,822 21,051 2019-20 7-7 4-6 3-1 295,272 21,091 2020-21 10-1 7-0 3-1 -7,426 -675 <td>E</td> <td></td> <td></td> <td></td> <td></td> <td></td>	E					
2009-10 13-5 3-5 10-0 337,934 17,786 2010-11 15-0 8-0 7-0 287,155 19,144 2011-12 17-1 7-1 10-0 362,867 20,159 2012-13 14-2 7-2 7-0 309,603 19,350 2013-14 15-3 8-1 7-2 324,458 18,025 2014-15 10-5 5-4 5-1 293,723 19,582 2015-16 15-1 8-1 7-0 293,219 18,326 2016-17 15-0 8-0 7-0 272,024 18,135 2017-18 12-3 7-2 5-1 275,681 18,379 2018-19 14-2 7-2 7-0 336,822 21,051 2019-20 7-7 4-6 3-1 295,272 21,091 2020-21 10-1 7-0 3-1 ~7,426 ~675						
$\begin{array}{c ccccccccccccccccccccccccccccccccccc$						
2011-12 17-1 7-1 10-0 362,867 20,159 2012-13 14-2 7-2 7-0 309,603 19,350 2013-14 15-3 8-1 7-2 324,458 18,025 2014-15 10-5 5-4 5-1 293,723 19,582 2015-16 15-1 8-1 7-0 293,219 18,326 2016-17 15-0 8-0 7-0 272,024 18,135 2017-18 12-3 7-2 5-1 275,681 18,379 2018-19 14-2 7-2 7-0 336,822 21,051 2019-20 7-7 4-6 3-1 295,272 21,091 2020-21 10-1 7-0 3-1 ~7,426 ~675						
2012-13 14-2 7-2 7-0 309,603 19,350 2013-14 15-3 8-1 7-2 324,458 18,025 2014-15 10-5 5-4 5-1 293,723 19,582 2015-16 15-1 8-1 7-0 293,219 18,326 2016-17 15-0 8-0 7-0 272,024 18,135 2017-18 12-3 7-2 5-1 275,681 18,379 2018-19 14-2 7-2 7-0 336,822 21,051 2019-20 7-7 4-6 3-1 295,272 21,091 2020-21 10-1 7-0 3-1 ~7,426 ~675	E					
2013-14 15-3 8-1 7-2 324,458 18,025 2014-15 10-5 5-4 5-1 293,723 19,582 2015-16 15-1 8-1 7-0 293,219 18,326 2016-17 15-0 8-0 7-0 272,024 18,135 2017-18 12-3 7-2 5-1 275,681 18,379 2018-19 14-2 7-2 7-0 336,822 21,051 2019-20 7-7 4-6 3-1 295,272 21,091 2020-21 10-1 7-0 3-1 ~7,426 ~675						
2014-15 10-5 5-4 5-1 293,723 19,582 2015-16 15-1 8-1 7-0 293,219 18,326 2016-17 15-0 8-0 7-0 272,024 18,135 2017-18 12-3 7-2 5-1 275,681 18,379 2018-19 14-2 7-2 7-0 336,822 21,051 2019-20 7-7 4-6 3-1 295,272 21,091 2020-21 10-1 7-0 3-1 ~7,426 ~675						
2015-16 15-1 8-1 7-0 293,219 18,326 2016-17 15-0 8-0 7-0 272,024 18,135 2017-18 12-3 7-2 5-1 275,681 18,379 2018-19 14-2 7-2 7-0 336,822 21,051 2019-20 7-7 4-6 3-1 295,272 21,091 2020-21 10-1 7-0 3-1 ~7,426 ~675	E					
$\begin{array}{c ccccccccccccccccccccccccccccccccccc$	2014-15	10-5	5-4	5-1	293,723	19,582
$\begin{array}{c ccccccccccccccccccccccccccccccccccc$						
2017-18 12-3 7-2 5-1 275,681 18,379 2018-19 14-2 7-2 7-0 336,822 21,051 2019-20 7-7 4-6 3-1 295,272 21,091 2020-21 10-1 7-0 3-1 ~7,426 ~675						
2018-19 14-2 7-2 7-0 336,822 21,051 2019-20 7-7 4-6 3-1 295,272 21,091 2020-21 10-1 7-0 3-1 ~7,426 ~675						
2019-20 7-7 4-6 3-1 295,272 21,091 2020-21 10-1 7-0 3-1 ~7,426 ~675						
<u>2020-21 10-1 7-0 3-1 ~7,426 ~675</u>						
	E					
Totals 436-81 225-63 211-18 10.061.535 19.461						
	Totals				10,061,535	19,461
(.843) (.781) (.921)		(.843)	(./81)	(.921)		

~ due to Covid-19, crowds were limited to approximately 100 family and close friends for the first nine games and 3,263 for the final two games vs. Florida State and Duke

Most Home Wins in a Season

17 in 2011-12 (17-1), Smith Center

16 in 2016-17 (16-0), 15-1 Smith Center, 1-0 Greensboro Coliseum

16 in 2006-07 (16-1), Smith Center

15 in 2015-16 (15-1), Smith Center

15 in 2013-14 (15-3), Smith Center

15 in 2010-11 (15-0), Smith Center

15 in 2004-05 (15-0), Smith Center

Most Home Losses in a Season

9 in 2001-02 (6-9), Smith Center

8 in 2019-20 (7-8), Smith Center (7-7), Carmichael Arena (0-1)

5 in 2014-15 (10-5), Smith Center

5 in 2009-10 (14-5), Smith Center 5 in 2002-02 (13-5), Smith Center

5 in 1999-2000 (7-5), Smith Center

5 in 1943-44 (7-5), Woollen Gym

5 in 1929-30 (7-5), Indoor Athletic Court

Research in 2020 led to the following corrections to UNC's home venue records

- changed Feb. 8, 1919 win over Wake Forest from a road game to Bynum Gym
- added a Dec. 13, 1919 win over Leaksville YMCA (Bynum Gym)
- changed Feb. 11, 1922 win over Elon from a road game to Bynum Gym
- changed Dec. 15, 1939 win over Lynn's Flash from Raleigh to Woollen Gym
- changed Jan. 2, 1940 win over Appalachian State from a road game to Woollen Gym • changed Dec. 31, 1941 win over McCrary Eagles from a road game to Woollen Gym



RECORD VS. OPPONENTS IN THE SMITH CENTER

SCH00L	UNC RECORD VS.
Akron	1-0
Alabama	1-0
UAB	2-0
Albany	1-0
Appalachian State	4-0
Arizona	1-0
Belmont	0-1
Bethune-Cookman	1-0
Binghamton	1-0 6-3
Boston College Bucknell	1-0
Buffalo	2-0
Butler	1-0
California	1-0
UC Santa Barbara	2-0
Chattanooga	2-0
Central Florida	2-0
Charlotte	1-0
Cincinnati	1-0
The Citadel	2-0
Clemson	28-1
Cleveland State	2-0
Coastal Carolina	1-0
College of Charleston	3-0
Colorado	1-0
Colorado State	1-0
Connecticut	3-0
Cornell	2-0
Dartmouth	2-0
Davidson	6-1
Dayton	1-0
DePaul	2-0 20-16
Duke	
	2.0
East Carolina Fast Tennessee State	2-0
East Tennessee State	2-0
East Tennessee State Elon	2-0 2-0
East Tennessee State Elon Evansville	2-0
East Tennessee State Elon Evansville Fairfield	2-0 2-0 2-0
East Tennessee State Elon Evansville	2-0 2-0 2-0 1-0
East Tennessee State Elon Evansville Fairfield Florida Atlantic	2-0 2-0 2-0 1-0 2-0
East Tennessee State Elon Evansville Fairfield Florida Atlantic FIU	2-0 2-0 2-0 1-0 2-0 2-0
East Tennessee State Elon Evansville Fairfield Florida Atlantic FIU Florida State	2-0 2-0 2-0 1-0 2-0 2-0 19-4
East Tennessee State Elon Evansville Fairfield Florida Atlantic FIU Florida State Gardner-Webb	2-0 2-0 2-0 1-0 2-0 2-0 19-4 5-0
East Tennessee State Elon Evansville Fairfield Florida Atlantic FIU Florida State Gardner-Webb George Mason	2-0 2-0 1-0 2-0 2-0 19-4 5-0 1-0 0-1 3-0
East Tennessee State Elon Evansville Fairfield Florida Atlantic FIU Florida State Gardner-Webb George Mason Georgetown	2-0 2-0 1-0 2-0 2-0 1-0 2-0 19-4 5-0 1-0 0-1 3-0 25-5
East Tennessee State Elon Evansville Fairfield Florida Atlantic FIU Florida State Gardner-Webb George Mason Georgetown Georgia Georgia Tech Gonzaga	2-0 2-0 2-0 1-0 2-0 2-0 19-4 5-0 1-0 0-1 3-0 25-5
East Tennessee State Elon Evansville Fairfield Florida Atlantic FIU Florida State Gardner-Webb George Mason Georgetown Georgia Georgia Tech Gonzaga Hampton	2-0 2-0 2-0 1-0 2-0 2-0 19-4 5-0 1-0 0-1 3-0 25-5 1-0 1-1
East Tennessee State Elon Evansville Fairfield Florida Atlantic FIU Florida State Gardner-Webb George Mason Georgetown Georgia Georgia Tech Gonzaga Hampton Harvard	2-0 2-0 1-0 2-0 2-0 1-0 2-0 19-4 5-0 1-0 0-1 3-0 25-5 1-0 1-1
East Tennessee State Elon Evansville Fairfield Florida Atlantic FIU Florida State Gardner-Webb George Mason Georgetown Georgia Georgia Tech Gonzaga Hampton Harvard Hawai'i	2-0 2-0 1-0 2-0 2-0 1-0 2-0 19-4 5-0 1-0 0-1 3-0 25-5 1-0 1-1 1-0 1-1
East Tennessee State Elon Evansville Fairfield Florida Atlantic FIU Florida State Gardner-Webb George Mason Georgetown Georgia Georgia Tech Gonzaga Hampton Harvard Hawai'i High Point	2-0 2-0 1-0 2-0 1-0 2-0 19-4 5-0 1-0 0-1 3-0 25-5 1-0 1-1 1-0 1-0 1-0
East Tennessee State Elon Evansville Fairfield Florida Atlantic FIU Florida State Gardner-Webb George Mason Georgetown Georgia Georgia Tech Gonzaga Hampton Harvard Hawai'i High Point Holy Cross	2-0 2-0 1-0 2-0 1-0 2-0 19-4 5-0 1-0 0-1 3-0 25-5 1-0 1-1 1-0 1-0 1-0 1-0
East Tennessee State Elon Evansville Fairfield Florida Atlantic FIU Florida State Gardner-Webb George Mason Georgetown Georgia Georgia Tech Gonzaga Hampton Harvard Hawai'i High Point Holy Cross Houston	2-0 2-0 1-0 2-0 1-0 2-0 19-4 5-0 1-0 3-0 25-5 1-0 1-1 1-0 1-0 1-0 1-0 1-0
East Tennessee State Elon Evansville Fairfield Florida Atlantic FIU Florida State Gardner-Webb George Mason Georgetown Georgia Georgia Tech Gonzaga Hampton Harvard Hawai'i High Point Holy Cross Houston Howard	2-0 2-0 2-0 1-0 2-0 1-0 2-0 19-4 5-0 1-0 0-1 3-0 25-5 1-0 1-1 1-0 1-0 1-0 1-0 1-0 1-0
East Tennessee State Elon Evansville Fairfield Florida Atlantic FIU Florida State Gardner-Webb George Mason Georgetown Georgia Georgia Tech Gonzaga Hampton Harvard Hawai'i High Point Holy Cross Houston Howard Illinois	2-0 2-0 1-0 2-0 1-0 2-0 19-4 5-0 1-0 0-1 3-0 25-5 1-0 1-1 1-0 1-0 1-0 1-0 1-0 0-1
East Tennessee State Elon Evansville Fairfield Florida Atlantic FIU Florida State Gardner-Webb George Mason Georgetown Georgia Georgia Tech Gonzaga Hampton Harvard Hawai'i High Point Holy Cross Houston Howard Illinois Indiana	2-0 2-0 2-0 1-0 2-0 1-0 2-0 19-4 5-0 1-0 0-1 3-0 25-5 1-0 1-0 1-0 1-0 1-0 1-0 1-0 1-0 1-0 1-0
East Tennessee State Elon Evansville Fairfield Florida Atlantic FIU Florida State Gardner-Webb George Mason Georgetown Georgia Georgia Tech Gonzaga Hampton Harvard Hawai'i High Point Holy Cross Houston Howard Illinois Indiana Iona	2-0 2-0 1-0 2-0 1-0 2-0 19-4 5-0 1-0 0-1 3-0 25-5 1-0 1-0 1-0 1-0 1-0 1-0 1-0 1-0 1-0 1-0
East Tennessee State Elon Evansville Fairfield Florida Atlantic FIU Florida State Gardner-Webb George Mason Georgetown Georgia Georgia Tech Gonzaga Hampton Harvard Hawai'i High Point Holy Cross Houston Howard Illinois Indiana Iona Iowa	2-0 2-0 1-0 2-0 1-0 2-0 19-4 5-0 1-0 0-1 3-0 25-5 1-0 1-0 1-0 1-0 1-0 1-0 1-0 1-0 1-0 1-0
East Tennessee State Elon Evansville Fairfield Florida Atlantic FIU Florida State Gardner-Webb George Mason Georgetown Georgia Georgia Tech Gonzaga Hampton Harvard Hawai'i High Point Holy Cross Houston Howard Illinois Indiana Iona Iowa Jacksonville	2-0 2-0 2-0 1-0 2-0 1-0 2-0 19-4 5-0 1-0 0-1 3-0 25-5 1-0 1-1 1-0 1-0 1-0 1-0 1-0 1-0 1-0 0-1 1-0 0-1 0-1
East Tennessee State Elon Evansville Fairfield Florida Atlantic FIU Florida State Gardner-Webb George Mason Georgetown Georgia Georgia Tech Gonzaga Hampton Harvard Hawai'i High Point Holy Cross Houston Howard Illinois Indiana Iona Iowa Jacksonville Kent State	2-0 2-0 2-0 1-0 2-0 1-0 2-0 19-4 5-0 1-0 0-1 3-0 25-5 1-0 1-0 1-0 1-0 1-0 1-0 1-0 1-0 1-0 1-0
East Tennessee State Elon Evansville Fairfield Florida Atlantic FIU Florida State Gardner-Webb George Mason Georgetown Georgia Georgia Tech Gonzaga Hampton Harvard Hawai'i High Point Holy Cross Houston Howard Illinois Indiana Iona Iowa Jacksonville Kent State Evansville E	2-0 2-0 2-0 1-0 2-0 1-0 2-0 19-4 5-0 1-0 0-1 3-0 25-5 1-0 1-0 1-0 1-0 1-0 1-0 1-0 1-0 1-0 1-0
East Tennessee State Elon Evansville Fairfield Florida Atlantic FIU Florida State Gardner-Webb George Mason Georgetown Georgia Georgia Tech Gonzaga Hampton Harvard Hawai'i High Point Holy Cross Houston Howard Illinois Indiana Iona Iowa Jacksonville Kent State Kentucky LaSalle	2-0 2-0 1-0 2-0 1-0 2-0 19-4 5-0 1-0 0-1 3-0 25-5 1-0 1-0 1-1 1-0 1-0 1-0 1-0 1-0 1-0 1-0
East Tennessee State Elon Evansville Fairfield Florida Atlantic FIU Florida State Gardner-Webb George Mason Georgetown Georgia Georgia Tech Gonzaga Hampton Harvard Hawai'i High Point Holy Cross Houston Howard Illinois Indiana Iona Iowa Jacksonville Kent State Kentucky LaSalle Lipscomb	2-0 2-0 2-0 1-0 2-0 1-0 2-0 19-4 5-0 1-0 0-1 3-0 25-5 1-0 1-0 1-0 1-0 1-0 1-0 1-0 1-0 1-0 1-0
East Tennessee State Elon Evansville Fairfield Florida Atlantic FIU Florida State Gardner-Webb George Mason Georgetown Georgia Georgia Tech Gonzaga Hampton Harvard Hawai'i High Point Holy Cross Houston Howard Illinois Indiana Iona Iowa Jacksonville Kent State Kentucky LaSalle	2-0 2-0 1-0 2-0 1-0 2-0 19-4 5-0 1-0 0-1 3-0 25-5 1-0 1-1 1-0 1-0 1-0 1-0 1-0 1-0 1-0 1-0
East Tennessee State Elon Evansville Fairfield Florida Atlantic FIU Florida State Gardner-Webb George Mason Georgetown Georgia Tech Gonzaga Hampton Harvard Hawai'i High Point Holy Cross Houston Howard Illinois Indiana Iona Iowa Jacksonville Kent State Kentucky LaSalle Lipscomb Long Beach State	2-0 2-0 1-0 2-0 1-0 2-0 19-4 5-0 1-0 0-1 3-0 25-5 1-0 1-1 1-0 1-0 1-0 1-0 1-0 1-0 1-0 1-0

SCHOOL	UNC RECORD VS.
Marquette	2-1
Marshall	2-0
Maryland	20-8
McNeese State	1-0
Miami (Fla.)	12-4
Michigan	1-0
Michigan State	1-1
Middle Tennessee State	2-0
Mississippi Valley State	1-0
Monmouth	2-0
Nevada	3-0
UNLV Nicholls	1-0 2-0
UNC Asheville	6-0
North Carolina A&T	2-0
North Carolina Central	3-0
UNCG	2-0
NC State	28-7
UNCW	3-0
Northeastern	1-0
Northern Iowa	2-0
Northern Kentucky	1-0
Notre Dame	7-1
Oakland	1-0
Ohio State	2-1
Ohio University	0-1
Old Dominion	3-0
Oral Roberts	1-0
Penn	2-0
Penn State	1-0
Pepperdine	1-0
Pittsburgh	6-1
Presbyterian	1-0
Princeton	1-0
Purdue	1-0
Radford	1-0
Richmond	2-0
Robert Morris	1-0
Rutgers	4-0
Saint Francis (Pa.)	2-0
Saint Louis	1-0
San Diego State Santa Clara	1-0
South Carolina State	1-0
Southern California	1-0
SMU	1-0 1-0
Stanford	2-0
Stetson	2-0
Syracuse	5-0
Temple	0-1
Tennessee	1-0
Tennessee State	1-0
Tennessee Tech	2-0
Texas	2-1
Texas A&M	1-0
Towson State	2-0
Tulane	2-0
Tulsa	1-0
UCLA	1-1
Valparaiso	2-0
Vanderbilt	1-0
Vermont	2-0
Villanova	2-0
Virginia	24-6
VMI	2-0
Virginia Tech	7-1
Wake Forest	24-5

SCH00L	UNC RECORD VS.
Western Carolina	1-0
Western Kentucky	1-0
William & Mary	3-0
Winthrop	1-0
Wisconsin	1-0
Wofford	1-1
Wyoming	1-0
Yale	1-0
Totals	436-81

2021-22 home opponents in bold

Most Wins by UNC

28 vs. Clemson 28 vs. NC State 25 vs. Georgia Tech

24 vs. Virginia 24 vs. Wake Forest

Most Wins by an Opponent

16 by Duke

8 by Maryland 7 by NC State

6 by Virginia

5 by Georgia Tech

5 by Wake Forest

Multiple Wins by Non-Conference Opponent 2 by Iowa (UNC 0-2)

2 by Kentucky (UNC 6-2)



HOME RECORDS – ALL VENUES

MOST POINTS - UNC

129 vs. VMI, Dec. 17, 1994 (129-89) - Smith Center

127 vs. Rice, Dec. 2, 1971 (127-69) - Carmichael Auditorium

127 vs. Richmond, Dec. 8, 1965 (127-76) - Carmichael Auditorium

122 vs. Miami, Dec. 6, 1986 (122-77) - Smith Center

119 vs. Old Dominion, Dec. 1, 1992 (119-82) - Smith Center

LARGEST MARGIN OF VICTORY

69 vs. Davidson, Feb. 7, 1945 (89-20) - Woollen Gym

68 vs. UNC Asheville, Nov. 30, 2008 (116-48) - Smith Center

68 vs. The Citadel, Feb. 18, 1991 (118-50) - Smith Center

65 vs. Florida Southern, Dec. 1, 1969 (112-47) - Carmichael Auditorium

LARGEST MARGIN OF VICTORY, ACC GAME

51 vs. NC State, Jan. 8, 2017 (107-56) - Smith Center

48 vs. Florida State, Jan. 24, 1998 (103-55) - Smith Center

46 vs. NC State, Feb. 6, 1993 (104-58) - Smith Center

45 vs. Louisville, Feb. 20, 2021 (99-54) - Smith Center

45 vs. Virginia, March 1, 2006 (99-54) - Smith Center

LARGEST MARGIN OF DEFEAT

40 vs. NC State, Feb. 19, 1949 (39-79) - Woollen Gym

FEWEST POINTS SCORED

14 vs. Duke, Feb. 1, 1930 (14-36) - Indoor Athletic Court

FEWEST POINTS SCORED IN ACC ERA (1953-54 to present)

44 vs. Wake Forest, Jan. 8, 1958 (44-34) - Woollen Gym

FEWEST POINTS SCORED IN SHOT CLOCK ERA (1985-86 to present)

46 vs. NC State, Feb. 24, 2015 (46-58) - Smith Center

48 vs. Boston College, Feb. 19, 2011 (48-46) - Smith Center

49 vs. Ohio State, Dec. 4, 2019 (49-74) - Smith Center

MOST POINTS SCORED IN A HALF

77 vs. VMI, Dec. 17, 1994 (1st half: UNC led 77-42) - Smith Center

72 vs. Miami, Dec. 6, 1986 (1st) - Smith Center

70 vs. Clemson, Jan. 28, 1987 (2nd) - Smith Center

70 vs. Rice, Dec. 2, 1971 (1st) - Carmichael Auditorium

70 vs. South Carolina, Feb. 7, 1966 (2nd) - Carmichael Auditorium

70 vs. William and Mary, Feb. 7, 1956 (2nd) - Woollen Gym

LARGEST HALFTIME LEAD

47 vs. Florida Atlantic, Dec. 19, 2006 (UNC led 65-18) - Smith Center

MOST FIELD GOALS MADE

53 vs. VMI, Dec. 17, 1994 (53 of 80) - Smith Center

52 vs. Rice, Dec. 12, 1971 (52 of 76) - Carmichael Auditorium

52 vs. Richmond, Dec. 8, 1965 (52 of 83) - Carmichael Auditorium 51 vs. Howard, Nov. 29, 1975 (51 of 82) - Carmichael Auditorium

51 vs. Virginia, Feb. 6, 1968 (51 of 101) - Carmichael Auditorium

HIGHEST FIELD GOAL PERCENTAGE

.754 vs. Old Dominion, Dec. 1, 1992 (43 of 57) - Smith Center

.750 vs. Dartmouth, Dec. 21, 1983 (45 of 60) - Carmichael Auditorium

.736 vs. Wake Forest, Feb. 8 1986 (39 of 53) - Smith Center

.727 vs. East Tennessee State, Dec. 1, 1970 (40 of 55)

.720 vs. Virginia, Jan. 8, 1977 (36 of 50) - Carmichael Auditorium

LOWEST FIELD GOAL PERCENTAGE

.274 vs. Ohio State, Dec. 4, 2019 (17 of 62) - Smith Center

.279 vs. Iowa, Dec. 3, 2014 (19 of 68) - Smith Center

.281 vs. Duke, Feb. 4, 1955 (16 of 57) - Woollen Gym

.290 vs. Maryland, Dec. 18, 1954 (18 of 62) - Woollen Gym

MOST THREE-POINT FIELD GOALS MADE

17 vs. Florida State, Jan. 25, 1995 (17 of 25) - Smith Center

16 vs. Virginia Tech, Jan. 21, 2019 (16 of 34) - Smith Center

16 vs. Western Carolina, Dec. 6, 2017 (16 of 22) - Smith Center

16 vs. Maryland, Feb. 3, 2009 (16 of 25) - Smith Center

16 vs. North Carolina A & T, Dec. 27, 2001 (16 of 33) - Smith Center

MOST POINTS

49 Bobby Lewis vs. Florida State, Dec. 16, 1965 -

Carmichael Auditorium

48 Billy Cunningham vs. Tulane, Dec. 10, 1964 -

Carmichael Auditorium

47 Lennie Rosenbluth vs. Furman, Dec. 3, 1956 – Woollen Gym

Lennie Rosenbluth vs. William & Mary, Feb. 7, 1956 -45 Woollen Gym

45 Lennie Rosenbluth at Clemson, Jan. 14, 1956 - Woollen Gym

45 George Glamack vs. Clemson, Feb. 10, 1941 – Woollen Gym

MOST THREE-POINTERS MADE

Rashad McCants vs. Clemson, March 2, 2004 - Smith Center

8 Dante Calabria vs. Florida State, Jan. 25, 1995 - Smith Center

Coby White vs. Miami, Feb. 9, 2019 - Smith Center

Justin Jackson vs. Davidson, Dec. 7, 2016 - Smith Center 7

7 Wayne Ellington vs. Maryland, Feb. 3, 2009 - Smith Center

7 Wayne Ellington vs. Miami, Jan. 17, 2009 - Smith Center

7 Hubert Davis vs. Florida State, Dec. 15, 1991 - Smith Center

MOST FREE THROWS MADE

Tyler Zeller vs. Maryland, Feb. 29, 2012 20

17 Garrison Brooks vs. Georgia Tech, Jan. 4, 2020

17 Tyler Hansbrough vs. Clemson, Feb. 10, 2008

Lennie Rosenbluth vs. Duke, Feb. 4, 1955 17

MOST REBOUNDS

Rusty Clark vs. Maryland, Feb. 21, 1968

- Carmichael Auditorium

28 Billy Cunningham vs. Maryland, Jan. 13, 1964 - Woollen Gym

27 Billy Cunningham vs. Clemson, Feb. 16, 1963 – Woollen Gym

Billy Cunningham vs. Tulane, Dec. 10, 1964 – Woollen Gym 25

25 Billy Cunningham vs. South Carolina, Feb. 15, 1964 - Woollen Gym

25 Billy Cunningham vs. Virginia Tech, Jan.18, 1964 – Woollen Gym

25 Lennie Rosenbluth vs. Virginia, Jan. 11, 1955 - Woollen Gym

25 Lennie Rosenbluth vs. South Carolina, Dec. 9, 1954 -Woollen Gym

MOST ASSISTS

Raymond Felton vs. George Mason, Dec. 7, 2003 - Smith Center 18

17 Jeff Lebo vs. UT Chattanooga, Nov. 18, 1988 - Smith Center

16 Kendall Marshall vs. Long Beach State, Dec. 10, 2011 - Smith Center Kendall Marshall vs. Florida State, Feb. 6, 2011 - Smith Center

16 15 Kendall Marshall vs. Tennessee State, Nov. 22, 2011 - Smith Center



DEAN E. SMITH CENTER RECORDS

Records set in UNC regular season or NIT games, except where italicized for games played in the 1988 NCAA Tournament that did not involve UNC (which are listed in this section under opponent records)

MOST POINTS BY UNC

129 vs. VMI, Dec. 17, 1994

122 vs. Miami (Fla.), Dec. 6, 1986

119 vs. Old Dominion, Dec. 1, 1992

118 vs. The Citadel, Feb. 18, 1991

118 vs. East Tennessee State, Feb. 18, 1987

MOST OPPONENTS POINTS

119 by Wake Forest, Dec. 20, 2003 (30T)

99 by NC State, Feb. 22, 1992

98 by Duke, Feb. 8, 2020 (OT)

98 by Kentucky, Dec. 7, 2002

98 by Iowa, Jan. 7, 1989

FEWEST POINTS BY UNC

46 vs. NC State, Feb. 24, 2015

48 vs. Boston College, Feb. 19, 2011

49 vs. Ohio State, Dec. 4, 2019

50 vs. Princeton, Dec. 13, 1997

53 vs. Duke, March 9, 2013

FEWEST OPPONENTS POINTS

39 by Clemson, Feb. 16, 1995

41 by Virginia, Feb. 18, 2017

42 by Northern Iowa, Dec. 21, 2016

42 by NC Central, Nov. 11, 2009

42 by Princeton, Dec. 13, 1997

42 by Central Florida, Dec. 2, 1989

MOST COMBINED POINTS

233 vs. Wake Forest, Dec. 20, 2003 (114-119) (30T)

218 vs. VMI, Dec. 17, 1994 (129-89)

201 vs. Old Dominion, Dec. 1, 1992 (119-82)

209 vs. NC State, Feb. 5, 2019 (113-96)

199 vs. Maryland, Feb. 3, 2009 (108-91) 199 vs. Miami, Dec. 6, 1986 (122-77)

FEWEST COMBINED POINTS 92 vs. Princeton, Dec. 13, 1997 (50-42)

94 vs. Boston College, Feb. 19, 2011 (48-46)

104 vs. NC State, Feb. 24, 2015 (46-58)

105 vs. Clemson, Feb. 16, 1995 (66-39)

109 vs. FIU, Nov. 16, 1998 (65-44)

109 vs. Clemson, Jan. 26, 1997 (61-48)

MOST POINTS IN A HALF BY UNC

77 vs. VMI, Dec. 17, 1994 (1st half)

72 vs. Miami (Fla.), Dec. 6, 1986 (1st half)

68 vs. George Mason, Dec. 4, 2003 (2nd half)

67 vs. UAB, Dec. 1, 2012 (2nd half)

66 vs. UT Chattanooga, Nov. 18, 1988 (2nd half)

FEWEST POINTS IN A HALF BY UNC

18 vs. NC State, Feb. 24, 2015 (1st half)

18 vs. Wake Forest, Jan. 27, 1996 (1st half)

20 vs. Maryland, Jan. 19, 2013 (2nd half)

21 vs. Princeton, Dec. 13, 1997 (1st half)

21 vs. Boston College, Feb. 19, 2011 (1st half)

MOST OPPONENTS POINTS IN A HALF

61 by East Carolina, Dec. 15, 2012 (2nd half)

58 by Kentucky, Dec. 7, 2002 (2nd half)

57 by Long Beach State, Dec. 11, 2010 (2nd half) 56 by NC State, Feb. 5, 2019 (2nd half)

56 by Clemson, Jan. 16, 2016 (2nd half)

56 by Rhode Island vs. Syracuse, March 19, 1988 (NCAA 2nd Rd.) (1st half)

FEWEST OPPONENTS POINTS IN A HALF

12 by East Tennessee State, Dec. 8, 2012 (1st half)

13 by NC State, Jan. 12, 2008 (1st half)

14 by UNCG, Dec. 7, 2013 (1st half)

14 by Clemson, Feb. 16, 1995 (1st half)

16 by Northern Iowa, Dec. 21, 2016 (2nd half) 16 by Clemson, Jan. 26, 1997 (1st half)

FEWEST COMBINED POINTS IN A HALF

39 - Jan. 26, 1997 vs. Clemson (UNC 23, Clemson 16, first half)

41 - Feb. 19, 2011 vs. Boston College (UNC 21, BC 20, 1st half)

42 - Dec. 13, 1997 vs. Princeton (UNC 21, Princeton 21, 1st half)

47 - Feb. 24, 2015 vs. NC State (NC State 29, UNC 18, 1st half)

47 - Nov. 14, 2014 vs. NC Central (UNC 28, NCCU 19, 1st half) 47 - Feb.16, 1995 vs. Clemson (UNC 33, Clemson 14, 1st half)

LARGEST HALFTIME LEAD BY UNC

47 vs. Florida Atlantic, Dec. 19, 2006 (65-18)

41 vs. The Citadel, Feb. 18, 1991 (62-21)

38 vs. Gardner-Webb, Nov. 19, 2006 (57-19)

37 vs. Oakland, Nov. 8, 2013 (58-21)

35 vs. Presbyterian, Dec. 12, 2009 (56-21)

35 vs. VMI, Dec. 17, 1994 (77-42) 35 vs. Miami, Dec. 6, 1986 (72-37)

LARGEST HALFTIME LEAD BY UNC IN AN ACC GAME

33 vs. NC State, Jan. 8, 2017 (56-23)

30 vs. NC State, Jan.12, 2008 (43-13)

30 vs. Florida State, Jan. 24, 1998 (58-28)

LARGEST OPPONENTS SCORING MARGIN IN A HALF

23 by Ohio State, Dec. 4, 2019 (outscored UNC 22-45, 2nd half)

22 by Maryland, Jan. 8, 1997 (outscored UNC 25-47, 2nd half)

22 by Temple, Feb. 21, 1988 (outscored UNC 27-49, 2nd half)

20 by Georgia Tech, Jan. 4, 2020 (outscored UNC 27-47, 1st half) 20 by Kentucky, Dec. 7, 2002 (outscored UNC 38-58, 2nd half)

LARGEST OPPONENTS HALFTIME LEAD

20 by Georgia Tech, Jan. 4, 2020 (27-47)

18 by Duke, March 9, 2013 (24-42)

17 by Maryland, Feb. 10, 2002 (30-47)

17 by Duke, Feb. 3, 2000 (24-41)

17 by Florida State, Jan. 27, 1993 (28-45)

17 by Duke vs. SMU, March 19, 1988 (NCAA 2nd Rd.) (52-35)

LARGEST HALFTIME LEAD BY OPPONENTS IN A UNC WIN

17 by Florida State, Jan. 27, 1993 (UNC trailed 28-45, won 82-77)

15 by Wake Forest, Feb. 8, 1992 (UNC trailed 33-48, won 80-78)

14 by Wake Forest, Jan. 27, 1996 (UNC trailed 18-32, won 74-60)

13 by Georgia Tech, Feb. 15, 2006 (UNC trailed 42-55, won 82-75) 12 by Florida State, Feb. 27, 2021 (UNC trailed 29-41, won 78-70)

12 by Duke, Jan. 31, 1996 (UNC trailed 30-42, won 73-72)

LARGEST HALFTIME LEAD BY UNC IN A LOSS

12 vs. Maryland, Jan. 8, 1997 (UNC led 50-38, lost 75-85)

11 vs. Georgia Tech, Jan. 27, 1991 (UNC led 45-34, lost 86-88)

10 vs. Clemson, Jan. 11, 2020 (UNC led 39-29, lost 76-79 in OT)

9 vs. Duke, Feb. 8, 2020 (UNC led 44-35, lost 96-98 in OT) 9 vs. Pittsburgh, Jan. 8, 2020 (UNC led 37-28, lost 65-73)

UNC WHEN LEADING, TRAILING AND TIED AT THE HALF

... 363-18 when leading at the half

... 62-57 when trailing at the half

11-6 when tied at the half

18 UNC losses when leading at halftime:

Duke, Feb. 8, 2020 (UNC led 44-35, lost 96-98 in OT)

Clemson, Jan. 11, 2020 (UNC led 39-29, lost 76-79 in OT)

Pittsburgh, Jan. 8, 2020 (UNC led 37-28, lost 65-73) NC State, Jan. 27, 2018 (UNC led 41-38, lost 91-95 in OT)

Duke, Feb. 17, 2016 (UNC led 46-42, lost 73-74) Duke, March 7, 2015 (UNC led, 33-31, lost 77-84)

Virginia, Feb. 2, 2015 (UNC led 33-32, lost 64-75) Miami, Jan. 10, 2013 (UNC led 32-30, lost 59-68)

Duke, Feb. 8, 2012 (UNC led 43-40, lost 84-85)

Virginia Tech, Feb. 13, 2007 (UNC led 34-30, lost 80-81 in OT)

Miami, Jan. 14, 2006 (UNC led 31-30, lost 70-81)

Kentucky, Dec. 7, 2002 (UNC led 43-40, lost 81-98) Maryland, Jan. 13, 1999 (UNC led 43-42, lost 76-89)

Maryland, Jan. 8, 1997 (UNC led 50-38, lost 75-85) Georgia Tech, Feb. 12, 1994 (UNC led 48-41, lost 89-96)

Georgia Tech, Jan. 27, 1991 (UNC led 45-34, lost 86-88)

Temple, Feb. 21, 1988 (UNC led 39-34, lost 66-83) Maryland, Feb. 20, 1986 (UNC led 37-32, lost 72-77 in OT)

LARGEST MARGIN OF VICTORY BY UNC

68 vs. The Citadel, Feb. 18, 1991 (118-50)

68 vs. UNC Asheville, Nov. 30, 2008 (116-48)

53 vs. East Tennessee State, Feb. 18, 1987 (118-65)

53 vs. Cleveland State, Nov. 22, 2005 (112-55)

53 vs. Gardner-Webb, Nov. 19, 2006 (103-50)

53 vs. Florida Atlantic, Dec. 19, 2006 (105-52)

MOST POINTS IN A LOSS BY UNC

114 vs. Wake Forest, Dec. 20, 2003 (114-119) (30T) 97 vs. lowa, Jan. 7, 1989 (97-98) 96 vs. Duke, Feb. 8, 2020 (96-98) (0T)

94 vs. NC State, Feb. 22, 1992 (94-99)

91 vs. NC State, Jan. 27, 2018 (91-95 (OT)

LARGEST MARGIN OF DEFEAT FOR UNC

29 vs. Duke, Jan. 31, 2002 (58-87)

25 vs. Ohio State, Dec. 4, 2019 (49-74)

22 vs. Wake Forest, Jan. 5, 2002 (62-84)

21 vs. Louisville, Jan. 12, 2019 (62-83) 20 vs. Duke, Feb. 27, 1999 (61-81)

MOST POINTS IN AN OVERTIME PERIOD BY UNC

18 vs. Davidson, Dec. 21, 2013 (UNC won, 97-85)

17 vs. Virginia Tech, Feb. 2, 2013 (UNC won, 72-60)

16 vs. Wake Forest, Dec. 20, 2003 (first OT) (Wake Forest won, 114-119, in 30T)

13 vs. Duke, Feb. 3, 2000 (Duke won, 86-90)

12 vs. Duke, Feb. 8, 2020 (Duke won, 96-98)

FEWEST POINTS IN AN OVERTIME PERIOD BY UNC

2 vs. Wake Forest, Dec. 20, 2003 (second OT) (Wake Forest won, 114-119, in 3 OT)

3 vs. Georgia Tech, Feb. 10, 1996 (Georgia Tech won, 83-92)

3 vs. Maryland, Feb. 20, 1986 (Maryland won, 72-77) 5 vs. NC State, Feb. 25, 2003 (NC State won, 67-75)

5 vs. Virginia, Feb. 8, 1987 (UNC won, 74-73)

MOST OPPONENTS POINTS IN AN OVERTIME PERIOD

17 by Duke, Feb. 3, 2000 (Duke won, 86-90)

16 by Wake Forest, Dec. 20, 2003 (first OT) (Wake Forest won, 114-119, in 30T)

14 by Duke, Feb. 8, 2020 (Duke won, 96-98)

13 by Wake Forest, Dec. 20, 2003 (third OT) (Wake Forest won, 114-119, in 30T)

13 by NC State, Feb. 25, 2003 (NC State won, 67-75)

FEWEST OPPONENTS POINTS IN AN OVERTIME PERIOD

2 by Wake Forest, Dec. 20, 2003 (second OT) (Wake Forest won, 114-119, in 30T) 3 by Clemson, Feb. 10, 2008 (second OT) (UNC won, 103-93)

4 by Virginia, Feb. 8, 1987 (UNC won, 74-73)

5 by Virginia Tech, Feb. 2, 2013 (UNC won, 72-60)

6 by Davidson, Dec. 21, 2013 (UNC won, 97-85)

6 by Wake Forest, Feb. 23, 1999 (UNC won, 68-65)

LARGEST MARGIN OF VICTORY BY UNC IN OVERTIME

12 vs. Davidson, Dec. 21, 2013 (UNC won, 97-85)

12 vs. Virginia Tech, Feb. 2, 2013 (UNC won, 72-60)

LARGEST MARGIN OF VICTORY BY OPPONENTS IN OVERTIME

9 by Georgia Tech, Feb. 10, 1996 (Georgia Tech won, 83-92)

MOST COMBINED POINTS IN AN OVERTIME PERIOD

30 by Duke (17) and UNC (13), Feb. 3, 2000 (Duke won, 86-90)

FEWEST COMBINED POINTS IN AN OVERTIME PERIOD

4 by UNC (2) and Wake Forest (2) in second OT, Dec. 20, 2003 (Wake Forest won, 114-119, in triple OT)

MOST FIELD GOALS BY UNC

53 vs. VMI, Dec. 17, 1994

48 vs. The Citadel, Feb. 18, 1991

47 vs. East Tennessee State, Feb. 18,1987

47 vs. Miami, Dec. 6, 1986

46 vs. Marshall, Jan. 2, 1994

46 vs. Cornell, Dec. 1, 1991

46 vs. Nevada, Feb. 21, 1989

MOST OPPONENTS FIELD GOALS

46 by Wake Forest, Dec. 20, 2003 (30T)

40 by Clemson, Feb. 10, 2008 (20T)

40 by Iowa, Jan. 7, 1989

39 by Syracuse vs. Rhode Island, March 19, 1988 (NCAA 2nd Rd.)

38 by Georgia Tech, Jan. 27, 1991

37 by Long Beach State, Dec. 11, 2010

37 by Duke, Jan. 31, 2002

37 by NC State, Feb. 22, 1992

FEWEST FIELD GOALS BY UNC

17 vs. Ohio State, Dec. 4, 2019

18 vs. Florida State, Feb. 8, 2003

18 vs. Davidson, Nov. 20, 2001 18 vs. Louisville, Dec. 17, 1998

18 vs. Clemson, Jan. 26, 1997

18 vs. Virginia, Feb. 19, 1994

FEWEST OPPONENTS FIELD GOALS

14 by Boston College, Feb. 19, 2011 14 by NC Central, Nov. 11, 2009

14 by Virginia Tech, Feb.16, 2008 15 by Virginia, Feb. 18, 2017

15 by Holy Cross, Nov. 15 2013

15 by Clemson, Feb. 16, 1995

MOST FIELD GOAL ATTEMPTS

90 vs. Wake Forest, Dec. 20, 2003 (30T)

87 vs. Mississippi Valley State, Nov. 20, 2011

85 vs. The Citadel, Nov. 24, 1991

85 vs. Nicholls, Dec. 19, 2011

84 vs. East Tennessee State, Feb. 18, 1987

FEWEST FIELD GOAL ATTEMPTS BY UNC

32 vs. Clemson, Jan. 26, 1997

MOST OPPONENT FIELD GOAL ATTEMPTS

91 by VMI, Dec. 17, 1994

90 by Wake Forest, Dec. 20, 2003 (30T)

89 by Clemson, Feb. 10, 2008 (20T)

88 by Nevada, Feb. 21, 1989

84 by Alabama, Dec. 15, 1990

HIGHEST FIELD GOAL PERCENTAGE BY UNC

.754 vs. Old Dominion, Dec. 1, 1992 (43 of 57)

.736 vs. Wake Forest, Feb. 8, 1986

.711 vs. NC State, Jan. 8, 2000 .673 vs. Wake Forest, Feb. 16, 1989

.667 vs. The Citadel, Feb. 18, 1991

.663 vs. VMI, Dec.17, 1994

.661 vs. Florida Atlantic, Dec. 19, 2006

.660 vs. Notre Dame, Jan. 26, 1986

.655 vs. Tulane, Dec. 3, 2017

.653 vs. Florida State, Feb. 26, 1994

LOWEST FIELD GOAL PERCENTAGE BY UNC

.274 vs. Ohio State, Dec. 4, 2019 (17 of 62)

.279 vs. Iowa, Dec. 3, 2014 (19 of 68)

.300 vs. Davidson, Nov. 20, 2001 .304 vs. Akron, Dec. 14, 2003 (lowest percentage in a UNC win)

.308 vs. Miami, Jan. 8, 2014

.339 vs. Duke, March 9, 2013

.345 vs. Louisville, Jan. 12, 2019

.345 vs. NC State, Feb. 24, 2015

.345 vs. Duke, Feb.10, 2010 .348 vs. Notre Dame, Jan. 2, 2021

.348 vs. Maryland, Jan. 22, 2003

HIGHEST OPPONENTS FIELD GOAL PERCENTAGE

.606 by NC State, Feb. 22, 1992 (37 of 61) .603 by Kentucky, Dec. 7, 2002 (35 of 58)

.591 by Syracuse vs. Rhode Island, March 19, 1988 (NCAA 2nd Rd.) (39 of 66)

.590 by Georgia Tech, Jan. 4, 2020 (36 of 61)

.585 by Virginia, Feb. 16, 2013 (31 of 53)

.585 by Georgia Tech, Jan. 25, 1986 (31 of 53)

.576 by Duke, Jan. 21, 1988 (34 of 59)

.569 by Duke, Jan. 31, 2002 (37 of 65) .569 by Florida State, Feb. 24, 1996 (29 of 51)

.557 by Missouri vs. Rhode Island, March 17, 1988 (NCAA 1st Rd.) (34 of 61)

.556 by Pitt, Jan. 31, 2017 (30 of 54)

.556 by Stanford, Nov. 28, 1988 (30 of 54)

LOWEST OPPONENTS FIELD GOAL PERCENTAGE

.234 by Miami, Dec. 4, 2000 (18 of 77)

.255 by NC Central, Nov. 11, 2009 (14 of 55)

258 by Evansville, Dec. 6, 2011 (17 of 66) .259 by Virginia Tech, Feb. 16, 2008 (14 of 54) .265 by FIU, Nov 98 (18 of 68)

.265 by UNC Asheville, Nov. 30, 2008 (18 of 68)

.266 by Middle Tennessee State, Feb. 1, 1997 (16 of 60)

.269 by Boston College, Feb. 9, 2011 (14 of 52)

HIGHEST FIELD GOAL PERCENTAGE IN A HALF BY UNC

.857 vs. Old Dominion, Dec. 1, 1992 (24 of 28, 2nd half)

.789 vs. NC State, Jan. 8, 2000 (15 of 19, 2nd half)

.783 vs. Florida State, Feb. 26, 1994 (18 of 23, 2nd half) .774 vs. Florida State, Jan. 24, 1998 (24 of 31, 1st half)

.756 vs. VMI, Dec. 17, 1994 (31 of 41, 1st half)

.750 vs. Tennessee Tech, Dec. 12, 1999 (18 of 24, 2nd half)

.742 vs. Oakland, Nov. 8, 2013 (23 of 31, 1st half)

.741 vs. Florida Atlantic, Dec. 19, 2006 (20 of 27, 1st half) .741 vs. Wake Forest, Feb. 8, 1986 (20 of 27, 2nd half)

.731 vs. SMU, Dec. 12, 1987 (19 of 26, 2nd half)

.731 vs. Wake Forest, Feb. 8, 1986 (19 of 26, 1st half)

LOWEST FIELD GOAL PERCENTAGE IN A HALF BY UNC

.235 vs. Maryland, Jan. 19, 2013 (8 of 34, 2nd half)

.235 vs. Akron, Dec. 14, 2003 (8 of 34, 2nd half)

.250 vs. Florida State, Feb. 27 2021 (7 of 28, 1st half)

.256 vs. Davidson, Nov. 20, 2001 (10 of 39, 2nd half)

.259 vs. Ohio State, Dec. 4, 2019 (7 of 27, 2nd half)

.265 vs. Wake Forest, Jan. 20, 2016 (9 of 34, 2nd half)

.268 vs. Iowa, Dec. 3, 2014 (11 of 41, 1st half)

.269 vs. NC State, Jan. 15, 1997 (7 of 26, 2nd half)

.269 vs. Wake Forest, Jan. 27, 1996 (7 of 26, 1st half)

.273 vs. Duke, March 9, 2013 (9 of 33, 1st half)

.273 vs. Holy Cross, Nov. 15, 2013 (9 of 33, 1st half)

HIGHEST OPPONENTS FIELD GOAL PERCENTAGE IN A HALF

.692 by Duke, March 9, 2013 (18 of 26, 1st half)

.681 by Temple, Feb. 21, 1988 (15 of 22, 2nd half)

.677 by Syracuse vs. Rhode Island, March 19, 1988 (NCAA 2nd Rd.) (21 of 31, 1st half)

.667 by Kentucky, Dec. 7, 2002 (22 of 33, 2nd half)

.654 by Tennessee, Dec. 11, 2016 (17 of 26, 1st half)

.654 by NC State, Feb. 1, 2014 (17 of 26, 2nd half)

.654 by Wake Forest, Feb. 2, 2003 (17 of 26, 2nd half)

.654 by Notre Dame vs. SMU, March 17, 1988 (NCAA 1st Rd.) (17 of 26, 1st half)

.643 by NC State, Feb. 18, 2009 (18 of 28, 2nd half)

.640 by Duke, Feb. 3, 1994 (16 of 25, 1st half)

.640 by Stanford, Nov. 28, 1988 (16 of 25, 1st half)

LOWEST OPPONENTS FIELD GOAL PERCENTAGE IN A HALF

.176 by NC State, Jan. 12, 2008 (6 of 34, 1st half)

.179 by Miami, Dec. 4, 2000 (7 of 39, 1st half)

.188 by NC Central, Nov. 11, 2009 (6 of 32, 2nd half)

.192 by East Tennessee State, Dec. 8, 2012 (5 of 26, 1st half)

.200 by Virginia, Feb. 19, 1994 (8 of 40, 2nd half)

.200 by Clemson, Jan. 9, 1992 (8 of 40, 1st half)

.205 by Elon, Dec. 29, 2011 (8 of 39, 1st half)

.207 by Oakland, Nov. 8, 2013 (6 of 29, 1st half) .207 by Middle Tennessee State, Feb. 1, 1997 (6 of 29, 2nd half)

.216 by College of Charleston, Jan. 7, 2009 (8 of 37, 2nd half)

MOST THREE-POINT FIELD GOALS MADE BY UNC

17 vs. Florida State, Jan. 25, 1995

16 vs. Virginia Tech, Jan. 21, 2019

16 vs. Western Carolina, Dec. 6, 2017

16 vs. Maryland, Feb. 3, 2009

16 vs. NC A&T, Dec. 27, 2001

15 vs. Clemson, Jan. 16, 2018 14 vs. Virginia Tech, Jan. 26, 2016

14 vs. UNC Asheville, Nov. 30, 2008 14 vs. Florida State, Feb. 24, 1996

14 vs. VMI, Dec. 17, 1994

MOST OPPONENTS THREE-POINT FIELD GOALS

17 by Duke, March 2, 1997 16 by Georgia Tech, Feb. 10, 1996 (OT)

15 by NC State, Jan. 27, 2018 (OT)

15 by Belmont, Nov. 17, 2013

15 by Gardner-Webb, Nov. 23, 2009

15 by Florida State, Feb. 21, 2004

15 by Georgia Tech, Feb. 12, 1994

14 by Syracuse, Feb. 26, 2019 14 by Miami, Feb. 9, 2019 (OT)

14 by Duke, Feb. 8, 2012

14 by Duke, March 4, 2001

14 by Nicholls, Dec. 19, 2007

14 by Virginia, Feb. 17, 1996



LUKE MAYE made four of UNC's 16 three-pointers vs. Virginia Tech on Jan. 21, 2019. The teams combined to make a Smith Center-record 29 threes.

MOST COMBINED THREE-POINT FIELD GOALS MADE

29 – 16 by UNC, 13 by Virginia Tech, Jan. 21, 2019 28 – 16 by UNC, 12 by Western Carolina, Dec. 6, 2017

27 - 14 by Miami, 13 by UNC, Feb. 9, 2019 (OT)

27 - 17 by UNC, 10 by Florida State, Jan. 25, 1995

26 - 15 by UNC, 11 by Clemson, Jan. 16, 2018

25 - 14 by UNC, 11 by Florida State, Feb. 24, 1996 (OT)

25 - 16 by Georgia Tech, 9 by UNC, Feb. 10, 1996

24 – 13 by UNC, 11 by Miami, Feb. 27, 2018

24 - 15 by Florida State, 9 by UNC, Feb. 21, 2004

24 - 14 by UNC, 10 by VMI, Dec. 17, 1994

24 - 15 by Georgia Tech, 9 by UNC, Feb. 12, 1994

FEWEST THREE-POINT FIELD GOALS MADE BY UNC

0 vs. Princeton, Dec. 13, 1997 (0 for 4)

1 on 17 occasions (last: vs. Duke, Feb. 17, 2016)

FEWEST OPPONENTS THREE-POINT FIELD GOALS MADE

O by Jacksonville, Nov. 27, 1990 (0 for 5)
O by Notre Dame vs. SMU, March 17, 1988 (NCAA 1st Rd.) (0 for 4)

0 by Clemson, Feb. 28, 1988 (0 for 4)

0 by Virginia, Feb. 8, 1987 (0 for 2)

0 by Georgia Tech, Jan. 24, 1987 (0 for 1)

MOST THREE-POINT FIELD GOAL ATTEMPTS BY UNC

35 vs. Davidson, Jan. 8, 2003

34 vs. Virginia Tech, Jan. 21, 2019

34 vs. Wake Forest, Feb. 2, 2003

34 vs. Hampton, Nov. 16, 2001

33 vs. Duke, Feb. 8, 2018

33 vs. NC A&T, Dec. 27, 2001

32 vs. Ohio, Feb. 20, 2002

31 vs. Duke, March 9, 2019 31 vs. Clemson, Jan. 16, 2018

31 vs. East Tennessee State, Dec. 8, 2012

31 vs. Florida State, Feb. 24, 1996

MOST OPPONENTS THREE-POINT FIELD GOAL ATTEMPTS

42 by Clemson, Jan. 15, 1994 41 by NC State, Jan. 4, 1996

40 by VMI, Dec. 17, 1994

40 by Tennessee Tech, Dec. 12, 1999

38 by Davidson, Dec. 29, 2018

38 by Duke, March 4, 2001 38 by Tulsa, Nov. 11, 2000

37 by Belmont, Nov. 17, 2013

37 by Florida State, Feb. 21, 2004 37 by Georgia Tech, Feb. 10, 1996 (OT)

HIGHEST THREE-POINT PERCENTAGE BY UNC (MIN. 10 MADE)

.733 vs. Wake Forest, Feb. 22, 2014 (11 of 15)

.727 vs. Western Carolina, Dec. 6, 2017 (16 of 22)

.680 vs. Florida State, Jan. 25, 1995 (17 of 25)

.667 vs. Clemson, Feb. 21, 1987 (12 of 18)

.640 vs. Maryland, Feb. 3, 2009 (16 of 25)

.625 vs. Georgia Tech, Jan. 29, 2012 (10 of 16)

.625 vs. Middle Tennessee State, Feb. 1, 1997 (10 of 16)

.611 vs. Tennessee State, Nov. 22, 2011 (11 of 18)

.588 vs. Wake Forest, March 3, 2020 (10 of 17)

.588 vs. Clemson, Jan. 27, 1990 (10 of 17)

HIGHEST OPPONENTS THREE-POINT PERCENTAGE (MIN. 10 MADE)

.647 by Florida State, Feb. 24, 1996 (11 of 17)

.625 by Kentucky, Dec. 7, 2002 (10 of 16) .625 by NC State, Feb. 21, 1998 (10 of 16)

.619 by Hawaii, Dec. 1, 1993 (13 of 21)

.571 by Virginia, Feb. 16, 2013 (12 of 21)

.556 by Florida State, Jan. 22, 2000 (10 of 18)

.550 by Virginia, Feb. 11, 2019 (11 of 20)

.550 by NC State, Feb. 18, 2009 (11 of 20) .526 by Buffalo, Dec. 17, 2000 (10 of 19)

.526 by Clemson, Feb. 17, 1993 (10 of 19)

.526 by Kentucky, Dec. 10, 1990 (10 of 19)

MOST FREE THROWS MADE BY UNC

41 vs. Clemson, Jan. 28, 1998

37 vs. Louisville, Dec. 17, 1998

36 vs. Maryland, Feb. 15, 2004

35 vs. Virginia, Jan. 10, 1998

34 vs. Syracuse, Feb. 26, 2019

34 vs. Davidson, Dec. 21, 2013 (OT)

33 vs. Monmouth, Dec. 28, 2016

33 vs. Iona, Nov. 18, 2007

33 vs. Western Kentucky, Nov. 17, 1993

32 vs. Tulsa, Nov. 11, 2000

MOST OPPONENTS FREE THROWS MADE

30 by NC State, Feb. 21, 1998

29 by Kentucky, Dec. 14, 2013

28 by Duke, March 4, 2017 27 by Georgia Tech, Jan. 11, 2004

27 by Rhode Island vs. Missouri, March 17, 1988 (NCAA 1st Rd.)

26 by Duke, Feb. 8, 2020 (OT)

26 by Miami, Jan. 14, 2006

25 by Maryland, Feb. 20, 1986 (OT)

24 by Maryland, Jan. 13, 1999

24 by Maryland, Jan. 8, 1997

24 by Rhode Island vs. Syracuse, March 19, 1988 (NCAA 2nd Rd.)

MOST FREE THROW ATTEMPTS BY UNC

59 vs. Clemson, Jan. 28, 1998

54 vs. Louisville, Dec. 17, 1998

50 vs. Maryland, Feb. 15, 2004

50 vs. Maryland, Jan. 7, 1995 48 vs. Belmont, Nov. 17, 2013

47 vs. Davidson, Dec. 21, 2013 (OT)

47 vs. Texas, Dec. 18, 2013

46 vs. Monmouth, Dec. 28, 2016

46 vs. Iona, Nov. 18, 2007

46 vs. Cleveland State, Nov. 22, 2005

MOST OPPONENTS FREE THROW ATTEMPTS

43 by Kentucky, Dec. 14, 2013

39 by Maryland, Jan. 8, 1997

36 by Rhode Island vs. Syracuse, March 19, 1988 (NCAA 2nd Rd.)

35 by Duke, March 4, 2017

34 by Duke, Feb. 8, 2020 (OT)

34 by Miami, Jan. 14, 2006

34 by Georgia Tech, Jan. 12, 2005

34 by Georgia Tech, Jan. 11, 2004

34 by Rhode Island vs. Missouri, March 17, 1988 (NCAA 1st Rd.)

33 by Old Dominion, Dec. 1, 1992

32 by Virginia, Feb. 20, 2000

32 by NC State, Feb. 21, 1998

MOST COMBINED FREE THROW ATTEMPTS

88 - 45 by UNC, 43 by Kentucky (made 55), Dec. 14, 2013

HIGHEST FREE THROW PERCENTAGE BY UNC (MIN. 10 ATTEMPTS)

1.000 vs. Duke, March 7, 2015 (13 of 13)

1.000 vs. Wake Forest, Feb. 24, 1998 (12 of 12)

.950 vs. Maryland, Feb. 10, 2001 (19 of 20)

.929 vs. NC State, Jan. 7, 2006 (26 of 28)

.923 vs. Jacksonville, Dec. 13, 1986 (24 of 26)

.919 vs. Syracuse, Feb. 26, 2019 (34 of 37)



JOHN HENSON, shown here blocking a shot against Nicholls on Dec. 19, 2011, was one of three Tar Heels with 10 or more rebounds in that game when UNC set the Smith Center record with 72.

.917 vs. NC State, Feb. 22, 1992 (11 of 12)

.900 vs. Florida State, Feb. 27, 2021 (27 of 30) .900 vs. Miami, Jan. 14, 2006 (18 of 20)

.900 vs. Georgia Tech, Jan. 27, 1991 (18 of 20)

HIGHEST OPPONENTS FREE THROW PCT. (MIN. 10 ATTEMPTS)

1.000 by NC State, Feb. 25, 2003 (22 of 22)

1.000 by Jacksonville, Dec. 15, 1986 (11 of 11)

1.000 by Wake Forest, Feb. 15, 2011 (10 of 10) .944 by Miami, Jan. 25, 2020 (17 of 18)

.938 by Virginia Tech, Jan. 21, 2019 (15 of 16)

.938 by NC State, Feb. 21, 1998 (30 of 32) .926 by Maryland, Feb. 20, 1986 (25 of 27) (OT)

.923 by Miami, Feb. 27, 2018 (12 of 13)

.923 by Rutgers, Dec. 28, 2008 (12 of 13)

.923 by Virginia, Jan. 18, 1995 (12 of 13)

MOST REBOUNDS BY UNC

72 vs. Nicholls, Dec. 19, 2011

64 vs. Elon, Dec. 29, 2011

62 vs. Evansville, Dec. 6, 2011

62 vs. Mississippi Valley State, Nov. 20, 2011

61 vs. Virginia, Jan. 21, 1999

60 vs. Cleveland State, Nov. 22, 2005 60 vs. Buffalo, Dec. 8, 1998

60 vs. Middle Tennessee State, Feb. 1, 1997

59 vs. UConn, Dec. 6, 1990

58 vs. Boston College, Jan. 9, 2018

58 vs. Gardner-Webb, Nov. 19, 2006

MOST OPPONENTS REBOUNDS

54 by Iowa, Jan. 7, 1989

53 by Wake Forest, Dec. 20, 2003 (30T)

52 by Duke, Feb. 27, 1999

51 by Texas, Dec. 18, 2013

51 by Duke, Feb. 10, 2010

50 by Georgia Tech, Jan. 23, 2013 48 by Ohio State, Dec. 4, 2019

48 by Duke, March 9, 2019

48 by Virginia, Feb. 19, 1994

47 by Wake Forest, Jan. 20, 2016

47 by Wake Forest, Feb. 2, 2003 47 by Maryland, Feb. 10, 2002

47 by Syracuse vs. NC A&T, March 17, 1988 (NCAA 1st Rd.)



JUSTIN JACKSON was one of four starters without a turnover against Northern Iowa on Dec. 21, 2016. UNC committed only five turnovers, its fewest in any game in the Smith Center.

MOST PERSONAL FOULS BY UNC

27 vs. UNC, Feb. 8, 2020 (OT)

26 vs. Kentucky, Dec. 16, 2013

26 vs. Duke, Feb. 6, 2008

26 vs. Wake Forest, Dec. 20, 2003 (30T)

26 vs. Western Kentucky, Nov. 27, 1993

MOST OPPONENTS PERSONAL FOULS

41 by Clemson, Jan. 28, 1998

34 by Cleveland State, Nov. 22, 2005

34 by Louisville, Dec. 17, 1998

33 by Iona, Nov. 18, 2007

33 by Maryland, Jan. 7, 1995

33 by Clemson, Feb. 25, 1989

MOST ASSISTS BY UNC

37 vs. VMI, Dec. 17, 1994 35 vs. Stetson, Dec. 3, 1986

 $35\ \text{vs.}$ The Citadel, Feb. $18,\ 1991$

34 vs. Chattanooga, Nov. 18, 1988

33 vs. East Tennessee State, Feb. 18, 1987

32 vs. Miami, Jan. 25, 2020

32 vs. Tennessee State, Nov. 22, 2011

32 vs. Florida State, Jan. 24, 1998

32 vs. Appalachian State, Jan.17, 1998

32 vs. Butler Jan. 24, 1994

MOST OPPONENTS ASSISTS (25 OR MORE)

29 by NC State, Feb. 22, 1992 25 by Clemson, Feb. 21, 1987

25 by Tulsa, Nov. 11, 2000

MOST TURNOVERS BY UNC (25 OR MORE)

29 vs. Miami, Dec. 4, 2000

29 vs. Temple, Feb. 21, 1988

28 vs. Kentucky, Dec. 6, 1990

28 vs. UConn, Dec.6, 1990

26 vs. FIU, Nov. 9, 2009

25 vs. Duke, Jan. 31, 2002

25 vs. Houston, Dec. 13, 1992

25 vs. Towson, Nov. 30, 1991

MOST OPPONENTS TURNOVERS (30 OR MORE)

33 by The Citadel, Nov. 24, 1991

32 by South Carolina State, Nov. 20, 2007

31 by Cleveland State, Dec. 30, 2004

31 by The Citadel, Feb. 18, 1991

30 by NC State, Feb. 6, 1993

FEWEST TURNOVERS BY UNC

5 vs. Northern Iowa, Dec. 21, 2016

5 vs. Florida State, Jan. 24 2015

5 vs. Wake Forest, Jan. 30, 1994

6 vs. Hawaii, Dec. 1, 1993

7 vs. Wake Forest, March 3, 2020

7 vs. Virginia Tech, Jan. 26, 2017

7 vs. Tulane, Dec. 16, 2015

7 vs. Notre Dame, Jan. 5, 2015

7 vs. Virginia, Feb. 16, 2013

7 vs. Maryland, Feb. 29, 2012

7 vs. Appalachian State, Dec. 17, 2011

7 vs. Clemson, Jan. 2, 1999

7 vs. Middle Tennessee State, Nov. 14, 1997

FEWEST OPPONENTS TURNOVERS

4 by Wisconsin, Nov. 30, 2011

4 by Rhode Island vs. Syracuse, March 19, 1988 (NCAA 2nd Rd.)

5 by Boston College, Jan. 9, 2018

5 by Maryland, Feb. 14, 1998

6 by Notre Dame, Nov. 6, 2019

6 by Notre Dame, Feb. 12, 2018

6 by Virginia, Feb. 18, 2017 6 by Duke, Jan. 31, 2002

MOST BLOCKED SHOTS BY UNC

15 vs. Northern Kentucky, Dec. 27, 2013

14 vs. VMI, Dec. 17, 1994

14 vs. Virginia, Feb. 19, 1994

14 vs. NC State, Jan. 5, 1994

13 vs. Nicholls, Dec. 19, 2011 13 vs. Maryland, Jan. 9, 1991

MOST OPPONENTS BLOCKED SHOTS

11 by UConn, Jan. 17, 2004

10 by Kentucky, Nov. 18, 2008 10 by Virginia, Jan. 21, 1999

9 by NC State, Jan. 23, 2021

9 by Syracuse, Jan. 12, 2021

9 by Kentucky, Dec. 4, 2005

9 by Clemson, Feb. 19, 2005 9 by Maryland, Jan. 22, 2003

9 by Syracuse vs. NC A&T, March 17, 1988 (NCAA 1st Rd.)

9 by Maryland, Feb. 20, 1986 (OT)

MOST STEALS BY UNC

21 vs. The Citadel, Nov. 24, 1991

20 vs. UNC Asheville, Nov. 28, 2005

20 vs. Marshall, Jan. 2, 1994

19 vs. Cleveland State, Dec. 30, 2004

19 vs. Coastal Carolina, Dec. 30, 2003

19 vs. NC State, Feb. 6, 1993

18 vs. Cornell, Jan. 4, 1993

18 vs. Old Dominion, Dec. 1, 1992 18 vs. Maryland, Feb. 17, 1990

18 vs. East Tennessee State, Feb. 18, 1987

MOST OPPONENTS STEALS

17 by Miami, Jan. 7, 2004

16 by Florida State, Feb. 27, 2021

16 by Southern California, Nov. 29, 2004 16 by Maryland, Feb. 15, 2004

16 by NC State, Feb. 7, 1990

16 by Temple, Feb. 21, 1988

INDIVIDUAL RECORDS, SINGLE GAME

MOST POINTS BY A TAR HEEL (30 OR MORE)

- Tyler Hansbrough vs. Georgia Tech, Feb. 15, 2006 (freshman)
- Tyler Hansbrough vs. Clemson, Feb. 10, 2008 (20T)
- 38 Joseph Forte vs. Tulsa, Nov. 11, 2000
- 36 Joseph Forte vs. Florida State, Feb. 22, 2001
- Antawn Jamison vs. Maryland, Feb. 14, 1998 36
- Antawn Jamison vs. Pittsburgh, Nov. 29, 1996 36
- 35 Garrison Brooks vs. Georgia Tech, Jan. 4, 2020
- 35 Antawn Jamison vs. Duke, Feb. 5, 1998
- 34 Cole Anthony vs. Notre Dame, Nov. 6, 2019 (freshman)
- Coby White vs. Syracuse, Feb. 26, 2019 (freshman) 34
- 34 Wayne Ellington vs. Maryland, Feb. 3, 2009
- 33 Coby White vs. Miami, Feb. 9, 2019 (OT) (freshman)
- Joseph Forte vs. Virginia, Jan. 24, 2001
- 33 Antawn Jamison vs. Duke, March 2, 1997
- 32 Luke Maye vs. Boston College, Jan. 9, 2018
- 32 Sean May vs. Florida State, March 3, 2005
- 31 Luke Maye vs. NC State, Feb. 5, 2019
- 31 Joel Berry II vs. Miami, Feb. 27, 2018
- Luke Maye vs. NC State, Jan. 27, 2018 (OT)
- Tyler Zeller vs. Appalachian State, Dec. 17, 2011 31
- 31 Scott Williams vs. Virginia, Jan. 13, 1990
- Kevin Madden vs. Chattanooga, Nov. 18, 1988 31
- 31 J.R. Reid vs. NC State, Jan. 18, 1987 (freshman)
- Garrison Brooks vs. NC State, Feb. 25, 2020
- Tyler Zeller vs. Maryland, Feb. 29, 2012 30
- 30 Rashad McCants vs. Clemson, March 2, 2004
- Rasheed Wallace vs. Pittsburgh, Nov. 29, 1994 30
- 30 Hubert Davis vs. NC State, Feb. 22, 1992
- 30 Hubert Davis vs. Wake Forest, Feb. 8, 1992
- 30 Steve Bucknall vs. Clemson, Feb. 25, 1989
- J.R. Reid vs. LaSalle, Jan. 9, 1988

MOST OPPONENT POINTS (30 OR MORE)

- 37 Lionel Simmons, LaSalle, Jan. 9, 1988
- Xavier Rathan-Mayes, Florida State, Jan. 24, 2015
- J.J. Redick, Duke, Feb. 7, 2006
- 35 Len Bias, Maryland, vs. UNC, Feb. 20, 1986
- Derrick Chievous, Missouri vs. Rhode Island, March 17, 1988 (NCAA 1st Rd.) 35
- 34 Ronnie Murphy, Jacksonville, Dec. 13, 1986
- 33 Brian Sullivan, Davidson, Dec. 21, 2013 (OT)
- Brant Arrington, Mississippi Valley State, Nov. 20, 2011
- 33 Zabian Dowdell, Virginia Tech, Feb. 13, 2007
- Jason Williams, Duke, March 4, 2001 33
- Dennis Scott, Georgia Tech, Feb. 28, 1990 33 32 Grayson Flittner, Gardner-Webb, Nov. 23, 2009
- Josh Howard, Wake Forest, Feb. 2, 2003
- Walt Williams, Maryland, Jan. 13, 1992
- 31 T.J. Robinson, Long Beach State, Dec. 11, 2010
- 31 Cliff Hammonds, Clemson, Feb. 10, 2008 (20T)
- Morris Peterson, Michigan State, Dec. 1, 1999 31 31 C.C. Harrison, NC State, Feb. 21, 1998
- 31 Katu Davis, Georgia, Dec. 7, 1995
- Kevin Strickland, Duke vs. SMU, March 19, 1988 (NCAA 2nd Rd.) 31
- Jack Gibbs, Davidson, Dec. 7, 2016 30
- 30 Nolan Smith, Duke, March 5, 2011
- 30 Iman Shumpert, Georgia Tech, Jan. 16, 2010
- 30 Brandon Wood, Valparaiso, Nov. 15, 2009
- Ron Lewis, Ohio State, Nov. 29, 2006 30
- 30 Guillermo Diaz, Miami, Jan. 22, 2005
- Tony Stockman, Clemson, Feb. 27, 2002 30
- 30 Drew Barry, Georgia Tech, Feb. 10, 1996 (OT)

MOST FIELD GOALS MADE BY A TAR HEEL

- 16 Antawn Jamison vs. Maryland, Feb. 14, 1998
- Joseph Forte vs. Florida State, Feb. 22, 2001 15
- Antawn Jamison vs. Duke, Feb. 5, 1998 14
- 14 Antawn Jamison vs. Duke, March 2, 1997
- Antawn Jamison vs. Pitt, Nov. 29, 1996 Rasheed Wallace vs. Pitt, Nov. 29, 1994
- Luke Maye vs. Boston College, Jan. 9, 2018 13
- Brice Johnson vs. Duke, Feb. 17, 2016 13
- Tyler Hansbrough vs. Georgia Tech, Feb. 15, 2006 (freshman) 13
- Sean May vs. Florida State, March 3, 2005
- Joseph Forte vs. Virginia, Jan. 24, 2001
- Antawn Jamison vs. Georgia Tech. Jan. 18, 1997 13
- 13
- Kevin Madden vs. Chattanooga, Nov. 18, 1988 J.R. Reid vs. NC State, Jan. 18, 1987 (freshman)

MOST OPPONENT FIELD GOALS MADE

- Derrick Chievous (Missouri) vs. Rhode Island, March 17, 1988 (NCAA 1st Rd.)
- Lionel Simmons, LaSalle, Jan. 9, 1988
- Xavier Rathan-Mayes, Florida State, Jan. 24, 2015
- T.J. Robinson, Long Beach State, Dec. 11, 2010 13
- Cliff Hammonds, Clemson, Feb. 10, 2008 (20T) 13
- 13 Arizona Reid, High Point, Dec. 9, 2006
- 13 Jason Williams, Duke, March 4, 2001
- Corey Louis, Florida State, Jan. 25, 1995 13
- 13 Kato Armstrong, SMU vs. Notre Dame, March 17, 1988 (NCAA 1st Rd.)
- Len Bias, Maryland, Feb. 20, 1986 (OT)

HIGHEST FG PERCENTAGE BY A TAR HEEL (MIN. 10 FIELD GOALS)

- 1.000 Scott Williams vs. Virginia, Jan. 13, 1990 (12 of 12)
- .929 J.R. Reid vs. NC State, Jan. 18, 1987 (13 of 14) (freshman)
- .923 Scott Williams vs. Pepperdine, Jan. 6, 1990 (12 of 13)
- .909 Scott Williams vs. Georgia Tech, Feb. 28, 1990 (10 of 11)
- .909 Joe Wolf vs. Georgia Tech, Jan. 25, 1986 (10 of 11) .867 Sean May vs. Florida State, March 3, 2005 (13 of 15)
- .857 J.R. Reid vs. LaSalle, Jan. 9, 1988 (12 of 14)
- .846 Antawn Jamison vs. VMI, Feb. 22, 1996 (11 of 13) (freshman)
- .846 J.R. Reid vs. Duke, Jan. 21, 1988 (11 of 13) .833 Deon Thompson vs. Oral Roberts, Dec. 13, 2008 (10 of 12)
- .833 Sean May vs. George Mason, Dec. 7, 2004 (10 of 12)
- .833 Jerry Stackhouse vs. VMI, Dec. 17, 1994 (10 of 12)
- .833 Matt Wenstrom vs. Cornell, Dec. 1, 1991 (10 of 12) .833 Steve Hale vs. Duke, Jan. 18, 1986 (10 of 12)

HIGHEST OPPONENT FG PERCENTAGE (MIN. 10 FIELD GOALS)

- .917 Randolph Morris, Kentucky, Dec. 2, 2006 (11 of 12)
- .857 Kevin Thompson, NC State, Feb. 22, 1992 (12 of 14)
- .833 Haminn Quaintance, Kent State, Jan. 2, 2008 (10 of 12)
- .833 Olden Polynice, Virginia, Feb. 26, 1986 (10 of 12)
- .786 Tyler Lydon, Syracuse, Jan. 16, 2017 (11 of 14)
- .786 Kyle Gaillard, William & Mary, Dec. 21, 2010 (11 of 14)
- .769 Joe Harris, Virginia, Feb. 16, 2013 (10 of 13) .769 Shelden Williams, Duke, March 6, 2005 (10 of 13)
- .769 James Collins, Florida State, Feb. 24, 1996 (10 of 13)
- .769 Tim Duncan, Wake Forest, Jan. 27, 1996 (10 of 13) .769 Mark Price, Georgia Tech, Jan. 25, 1986 (10 of 13)

MOST THREE-POINT FG MADE BY A TAR HEEL

- Rashad McCants vs. Clemson, March 2, 2004
- 8 Dante Calabria vs. Florida State, Jan. 25, 1995
- Coby White vs. Miami, Feb. 9, 2019 (OT) (freshman)
- Justin Jackson vs. Davidson, Dec. 7, 2016
- Wayne Ellington vs. Maryland, Feb. 3, 2009
- Wayne Ellington vs. Miami, Jan. 17, 2009
- Hubert Davis vs. Florida State, Dec. 15, 1991 Brandon Robinson vs. Miami, Jan. 25, 2020 6
- Cole Anthony vs. Notre Dame, Nov. 6, 2019 (freshman)
- 6 Coby White vs. Syracuse, Feb. 26, 2019 (freshman)
- Cameron Johnson vs. Gonzaga, Dec. 15, 2018
- Kenny Williams vs. Duke, Feb. 8, 2018
- Cameron Johnson vs. Clemson, Jan. 16, 2018 Justin Jackson vs. NC State, Jan. 8, 2017
- Justin Jackson vs. Monmouth, Dec. 28, 2016 P.J. Hairston vs. Virginia, Feb. 16, 2013
- 6 Brian Morrison vs. Georgia Tech, Dec. 2, 2001
- Adam Boone vs. Florida State, Feb. 17, 2002
- Joseph Forte vs. Tulsa, Nov. 11, 2000
- 6 Joseph Forte vs. Wake Forest, Feb. 12, 2000 (freshman)
- 6 Donald Williams vs. Clemson, Feb. 16, 1995
- Dante Calabria vs. VMI, Dec. 17, 1994
- Jeff Lebo vs. Georgia Tech, Jan. 24, 1987

MOST OPPONENTS THREE-POINT FG MADE

- Grayson Flittner, Gardner-Webb, Nov. 23, 2009
- Drew Barry, Georgia Tech, Feb. 10, 1996 Dennis Scott, Georgia Tech, Jan. 28, 1989
- Tony Stockman, Clemson, Feb. 27, 2002
- Clint Harrison, NC State, Feb. 21, 1998 8
- Fred Vinson, Georgia Tech, Feb. 12, 1994
- Chris Whitney, Clemson, Feb. 17, 1993 Cal Boyd, Wake Forest, Feb. 16, 1989

MOST THREE-POINT FG ATTEMPTS BY A TAR HEEL

- Shammond Williams vs. Maryland, Jan. 8, 1997
- Jeff Lebo vs. Iowa, Jan. 7, 1989
- Jeff Lebo vs. Temple, Feb. 21, 1988
- Brandon Robinson vs. Clemson, Jan. 11, 2020 13
- Justin Jackson vs. Davidson, Dec. 7, 2016 13
- Rashad McCants vs. Clemson, March 2, 2004 13
- 12 Brandon Robinson vs. Yale, Dec. 20, 2019
- Kenny Williams vs. Duke, Feb. 8, 2018 12
- 12 Justin Jackson vs. Virginia Tech, Jan. 26, 2017
- 12
- Marcus Paige vs. Iowa, Dec. 3, 2014 Reggie Bullock vs. NC State, Feb. 23, 2013 12
- 12 P.J. Hairston vs. Virginia, Feb. 16, 2013
- Shammond Williams vs. Middle Tennessee State, Nov. 14, 1997 12
- Hubert Davis vs. Florida State, Dec. 15, 1991

MOST OPPONENT THREE-POINT FG ATTEMPTS

- Dennis Scott, Georgia Tech, Jan. 28, 1989
- 17 Robert Jarvis, Oral Roberts, Dec. 13, 2008
- 17 Drew Barry, Georgia Tech, Feb. 10, 1996 (OT)
- Grayson Flittner, Gardner-Webb, Nov. 23, 2009 16
- Josh Heard, Tennessee Tech, Dec. 12, 1999 16

HIGHEST THREE-POINT FG PERCENTAGE BY A TAR HEEL (MIN. 5 MADE)

- 1.000 Joel Berry II vs. Duke, March 4, 2017 (5 of 5)
- .857 Reggie Bullock vs. Tennessee State, Nov. 22, 2011 (6 of 7)
- .857 Dante Calabria vs. VMI, Dec. 17, 1994 (6 of 7) .833 Kenny Williams vs. Radford, Dec. 4, 2016 (5 of 6)
- .833 Leslie McDonald vs. Wake Forest, Feb. 22, 2014 (5 of 6)
- .833 Marcus Paige vs. Pitt, Feb. 15, 2014 (5 of 6)
- .833 Leslie McDonald vs. Long Beach State, Dec. 11, 2010 (5 of 6)
- .833 Wayne Ellington vs. Rutgers, Dec. 28, 2006 (5 of 6) .833 Shammond Williams vs. Middle Tennessee State, Feb. 1, 1997 (5 of 6)
- .833 Donald Williams vs. Virginia, Jan. 18, 1995 (5 of 6)

HIGHEST OPPONENT THREE-POINT FG PERCENTAGE (MIN. 5 MADE)

- 1.000 Allerik Freeman, NC State, Jan. 27, 2018 (7 of 7)
- 1.000 John Mooney, Notre Dame, Feb. 12, 2018 (6 of 6)
- 1.000 Jordan Swing, UAB, Dec. 1, 2012 (5 of 5)
- 1.000 Geoff Brower, Florida State, Feb. 24, 1996 (5 of 5)
- .889 Clint Harrison, NC State, Feb. 21, 1998 (8 of 9) 857
- Steve Wojciechowski, Duke, March 2, 1997 (6 of 7)
- .833 Garrick Thomas, Pitt, Nov. 29, 1994 (5 of 6)
- .800 Chris Whitney, Clemson, Feb. 17, 1993 (8 of 10) .750 Andrew Nicholas, Monmouth, Jan. 1, 2012 (6 of 8)
- .750 Brent Arrington, Mississippi Valley State, Nov. 20, 2011 (6 of 8)
- .750 Greg Paulus, Duke, Feb. 6, 2008 (6 of 8)
- .750 Jarinn Aakan, Hawaii, Dec. 1, 1993 (6 of 8)

MOST FREE THROWS MADE BY A TAR HEEL

- Tyler Zeller vs. Maryland, Feb. 29, 2012 20
- 17 Garrison Brooks vs. Georgia Tech, Jan. 4, 2020
- Tyler Hansbrough vs. Clemson, Feb. 10, 2008 (20T)
- Garrison Brooks vs. NC State, Feb. 25, 2020 14
- Cole Anthony vs. Boston College, Feb. 2, 2020 14 Tyler Hansbrough vs. Virginia Tech, Feb. 13, 2007 14
- Tyler Hansbrough vs. Georgia Tech, Jan. 20, 2007 14
- Tyler Hansbrough vs. Georgia Tech, Feb. 15, 2006 (OT) 14
- Tyler Hansbrough vs. NC State, Jan. 7, 2006 14
- Tyler Hansbrough vs. Me State, 3an. 7, 2006 Tyler Hansbrough vs. Miami, Jan. 14, 2006 Jawad Williams vs. Maryland, Feb. 15, 2004 13
- 13

MOST OPPONENT FREE THROWS MADE

- Zabian Dowdell, Virginia Tech, Feb. 13, 2007 (OT) 17
- Marcus Georges-Hunt, Georgia Tech, Jan. 2, 2016
- Tyus Jones, Duke, March 7, 2015 12
- Nolan Smith, Duke, March 5, 2011 12
- Malcolm Delaney, Virginia Tech, Jan. 10, 2010 12
- Robert Hite, Miami, Jan. 14, 2006 12
- 12 Bruce Jenkins, NC A&T, Dec. 27, 2001
- 12 Terrance Jacobs, Towson, Nov. 30, 1991

MOST FREE THROW ATTEMPTS BY A TAR HEEL

- Tyler Zeller vs. Maryland, Feb. 29, 2012
- James Michael McAdoo vs. Kentucky, Dec. 14, 2013
- Tyler Hansbrough vs. Clemson, Feb. 10, 2008 (20T) 19
- Tyler Hansbrough vs. Georgia Tech, Feb. 15, 2006 19
- 18 Garrison Brooks vs. Georgia Tech, Jan. 4, 2020
- Tyler Hansbrough vs. Virginia Tech, Feb. 13, 2007 (OT)

MOST OPPONENT FREE THROW ATTEMPTS

- 19 Zabian Dowdell, Virginia Tech, Feb. 13, 2007 (OT)
- Andrew Harrison, Kentucky, Dec. 14, 2013 17
- 16 Robert Hite, Miami, Jan. 14, 2006
- Obinna Ekezie, Maryland, Jan. 8, 1997
- Terrance Jacobs, Towson, Nov. 30, 1991



SEAN MAY had 26 points and a Smith Center-record 24 rebounds against Duke in UNC's 75-73 win in 2005.

BEST FREE THROW PERCENTAGE BY A TAR HEEL (MIN. 10 MADE)

- Cole Anthony vs. Boston College, Feb. 1, 2020 (14 of 14) 1.000
- Tyler Hansbrough vs. NC State, Jan. 7, 2006 (14 of 14) 1.000 1.000
- Tyler Hansbrough vs. Kentucky, Jan. 2, 2008 (11 of 11)
- Steve Bucknall vs. Clemson, Feb. 25, 1989 (11 of 11) 1.000
- 1.000 J.R. Reid vs. Marquette, Feb. 15, 1987 (11 of 11)
- 1.000 Coby White vs. Syracuse, Feb. 26, 2019 (10 of 10)
- Luke Maye vs. NC State, Feb. 5, 2019 (10 of 10) 1.000
- Marcus Paige vs. Kentucky, Dec. 14, 2013 (10 of 10) Kris Lang vs. NC State, Jan. 8, 2000 (10 of 10) 1.000
- 1.000

BEST OPPONENT FREE THROW PERCENTAGE (MIN. 10 MADE)

- Tyus Jones, Duke, March 7, 2015 (12 of 12) 1.000
- Rakeem Christmas, Syracuse, Jan. 26, 2015 (10 of 10) Aaron White, Iowa, Dec. 3, 2014 (10 of 10) 1.000
- 1.000
- 1.000 Jarrett Jack, Georgia Tech, Jan. 12, 2005 (10 of 10)
- 1.000 Kenny Inge, NC State, Feb. 21, 1998 (10 of 10)
- Petey Sessoms, Old Dominion, Dec. 1, 1992 (10 of 10) 1.000

MOST REBOUNDS BY A TAR HEEL

- Sean May vs. Duke, Mar. 6, 2005 24
- 21 Sean May vs. Duke, Feb. 5, 2004
- 21 Sean May vs. Akron, Dec. 14, 2003
- 19 Brice Johnson vs. Duke, Feb. 17, 2016
- 19 Sean May vs. Kentucky, Dec. 4, 2005
- Luke Maye vs. Boston College, Jan. 9, 2018 18
- 18 Tyler Hansbrough vs. Duke, March 6, 2008
- 17 Brice Johnson vs. East Carolina, Dec. 7, 2014 17
- John Henson vs. Duke, Feb. 8, 2012 Tyler Zeller vs. NC State, Jan. 26, 2012 17
- John Henson vs. Wisconsin, Nov. 30, 2011 17
- John Henson vs. Lipscomb, Nov. 12, 2010 17
- 17 Tyler Hansbrough vs. Duke, March 4, 2007
- 17 Ademola Okulaja vs. FIU, Nov. 16, 1998 Eric Montross vs. Clemson, Jan. 15, 1994

MOST OPPONENT REBOUNDS

- John Mooney, Notre Dame, Jan. 15, 2019
- 19 Jordan Williams, Maryland, Feb. 27, 2011
- Ed Horton, Iowa, Jan. 7, 1989
- 18
- Alvin Jones, Georgia Tech, Feb. 3, 2001 Kerry Blackshear, Virginia Tech, Jan. 21, 2019 17
- Richard Howell, NC State, Feb. 23, 2013 17 17 Tim Duncan, Wake Forest, Feb. 19, 1997
- 17 James Forrest, Georgia Tech, Feb. 12, 1994 Malcolm Mackey, Georgia Tech, Jan. 27, 1991 17
- 16 Malcolm Bagley III, Duke, Feb. 8, 2018
- 16 Andre Brown, DePaul, March 17, 2013
- Rony Seikaly, Syracuse vs. NC A&T, March 17, 1988 (NCAA 1st Rd.)

MOST ASSISTS BY A TAR HEEL

- Raymond Felton vs. George Mason, Dec. 7, 2003
- 17 Jeff Lebo vs. Chattanooga, Nov. 18, 1988
- 16 Kendall Marshall vs. Long Beach State, Dec. 10, 2011
- Kendall Marshall vs. Florida State, Feb. 6, 2011 16
- Kendall Marshall vs. Tennessee State, Nov. 22, 2011 15
- 14 Raymond Felton vs. Wyoming, March 24, 2003
- 14 Ed Cota vs. Florida State, Jan. 24, 1998
- Ed Cota vs. Appalachian State, Jan. 17, 1998 14
- Kendall Marshall vs. Clemson, Feb. 18, 2012 13
- Kendall Marshall vs. Appalachian State, Dec. 17, 2011 13
- Ed Cota vs. Wake Forest, Feb. 12, 2000 13
- 13 Jeff McInnis vs. Florida State, Jan. 25, 1995
- Kenny Smith vs. Miami, Dec. 8, 1986 13

MOST OPPONENT ASSISTS

- Muggsy Bogues, Wake Forest, Feb. 12, 1986 17
- Kenny Anderson, Georgia Tech, Jan. 27, 1991 13
- Melo Trimble, Maryland, Dec. 1, 2015
- 12 Lorenzo Brown, NC State, Feb. 23, 2013
- Kenny Anderson, Georgia Tech, Feb. 28, 1990 12
- Brian Oliver, Georgia Tech, Jan. 28, 1989 12
- Quin Snyder, Duke vs. SMU, March 19, 1988 (NCAA 2nd Rd.) 12
- 12 Sherman Douglas, Syracuse vs. Rhode Island, March 19, 1988 (NCAA 2nd Rd.)
- 12 Muggsy Bogues, Wake Forest, Feb. 11, 1987
- 11 Ty Jerome, Virginia, Feb. 11, 2019
- 11 Greivis Vasquez, Maryland, Jan. 19, 2008
- Jeff Capel, Duke, March 4, 1995 11
- 11 Donnie Seale, NC State, Feb. 22, 1992

MOST BLOCKED SHOTS BY A TAR HEEL

- Brendan Haywood vs. Miami, Dec. 4, 2000
- Brendan Haywood vs. Tulsa, Nov. 11, 2000
- John Henson vs. Nicholls, Dec. 19, 2011
- John Henson vs. Maryland, Feb. 27, 2011
- John Henson vs. NC State, Jan. 29, 2011
- 7 John Henson vs. Lipscomb, Nov. 12, 2010

MOST OPPONENT BLOCKED SHOTS

- Manny Bates, NC State, Jan. 23, 2021
- Sharone Wright, Clemson, Feb. 17, 1993
- Rony Seikaly, Syracuse vs. NC A&T, March 17, 1988 (NCAA 1st Rd.)
- Cameron Jackson, Wofford, Dec. 20, 2017 6
- 6 BeeJay Anya, NC State, Feb. 24, 2015
- Shelden Williams, Duke, March 6, 2005 6
- 6 Emeka Okafor, UConn, Jan. 17, 2004
- Emeka Okafor, UConn, Jan. 18, 2003 6
- 6 Rodney Dobard, Florida State, Jan. 27, 1993
- Derrick Lewis, Maryland, Feb. 20, 1986 6

MOST STEALS BY A TAR HEEL

- Derrick Phelps vs. Central Florida, Dec. 7, 1991
- 8 Tyler Hansbrough vs. UNC Asheville, Dec. 28, 2005
- Derrick Phelps vs. Maryland, Feb. 10, 1994
- George Lynch vs. Florida State, Jan. 27, 1993
- Derrick Phelps vs. Cornell, Jan. 4, 1993
- Derrick Phelps vs. Houston, Dec. 13, 1992
- 6 Joseph Forte vs. Georgia Tech, March 1, 2000
- Derrick Phelps vs. The Citadel, Nov. 24, 1991 6
- King Rice vs. Georgia Tech, Feb. 28, 1990 6
- Pete Chilcutt vs. DePaul, Dec. 16, 1989 6

MOST OPPONENT STEALS

- Johnny Rhodes, Maryland, Feb. 6, 1996
- Rakim Saunders, Boston College, Jan. 4, 2009
- Ishua Benjamin, NC State, Feb. 21, 1998
- Howard Evans, Temple, Feb. 21, 1988
- 6 Scottie Barnes, Florida State, Feb. 27, 2021
- Jose Alvarado, Georgia Tech, Jan. 4, 2020
- 6 Duke Mondy, Oakland, Nov. 8, 2013
- Shane Larkin, Miami, Jan. 10, 2012 6
- Scott Burrell, UConn, Jan. 6, 1990 6 Chuck Evans Old Dominion, Jan. 3, 1990 6
- Benny Green, Chattanooga, Nov. 18, 1988



JAMES MICHAEL MCADOO is the only Tar Heel to score in double figures in 18 games in one season in the Smith Center (in 2013-14).

SINGLE-SEASON TEAM RECORDS

HIGHEST SCORING AVERAGE

95.2 in 1986-87 (1,238 in 13 games)

95.0 in 1988-89 (1,330 in 14 games)

HIGHEST AVERAGE VICTORY MARGIN

26.6 in 2006-07 26.5 in 2004-05

HIGHEST SCORING AVERAGE ALLOWED

83.2 in 1989-90 (1,082 in 13 games)

HIGHEST FIELD GOAL PERCENTAGE

.577 in 1985-86 (237 of 411)

HIGHEST THREE-POINT FIELD GOAL PERCENTAGE

.451 in 1986-87 (79 of 175)

HIGHEST FREE THROW PERCENTAGE

.774 in 2018-19 (291 of 376)

SINGLE-SEASON INDIVIDUAL RECORDS

MOST POINTS

- 385 Tyler Hansbrough, 2007-08
- 350 Rashad McCants, 2002-03
- 337 Tyler Hansbrough, 2005-06
- 327 Tyler Hansbrough, 2006-07
- 315 Harrison Barnes, 2011-12
- 315 Hubert Davis, 1991092

HIGHEST SCORING AVERAGE

- 24.1 Tyler Hansbrough, 2007-08 (385 in 16 games)
- 22.7 Tyler Hansbrough, 2008-09 (272 in 12 games)
- 22.2 Antawn Jamison, 1997-98 (266 in 13 games)

MOST GAMES SCORING IN DOUBLE FIGURES

- 18 James Michael McAdoo, 2013-14
- 17 Tyler Hansbrough, 2005-06
- 17 Rashad McCants, 2002-03
- 16 Marcus Paige, 2013-1416 Deon Thompson, 2009-10
- 16 Tyler Hansbrough, 2007-08
- 16 Tyler Hansbrough, 2006-07

MOST FIELD GOALS MADE

- 128 Rashad McCants, 2002-03
- 121 Tyler Hansbrough, 2007-08

MOST THREE-POINTERS MADE

- 49 Rashad McCants, 2002-03
- 44 Justin Jackson, 2016-17
- 44 Hubert Davis, 1991-92

HIGHEST FREE THROW PERCENTAGE (MIN. 25 MADE)

- .906 Marcus Paige, 2013-14 (77 of 85)
- .906 Kenny Williams, 2018-19 (29 of 32)
- .905 Jeff Lebo, 1988-89 (38 of 42)
- .903 Hubert Davis, 1991-92 (65 of 72)

CAREER RECORDS

MOST GAMES

- 67 Marcus Ginyard, 2005-10
- 66 Deon Thompson, 2006-10
- 65 Brice Johnson, 2012-16
- 64 Nate Britt, 2013-1764 Isaiah Hicks, 2013-17
- 64 Danny Green, 2005-09

MOST POINTS

- 1,321Tyler Hansbrough (2005-09) (21.3 per game in 62 games)
- 860 Rashad McCants, 2002-05
- 817 Jawad Williams, 2001-05
- 768 Marcus Paige, 2012-16
- 749 Brice Johnson, 2012-16

CONSECUTIVE GAMES SCORING IN DOUBLE FIGURES

42 Tyler Hansbrough, 2005-09

MOST FIELD GOALS

- 425 Tyler Hansbrough, 2005-09
- 315 Brice Johnson, 2012-16
- 303 Rashad McCants, 2002-05291 Jawad Williams, 2001-05
- 287 Antawn Jamison, 1995-98

HIGHEST FIELD GOAL PERCENTAGE (MIN. 100 ATTEMPTS)

- .674 Brendan Haywood, 1997-2001 (225 of 334)
- .673 Brandan Wright, 2006-07 (101 of 150)
- .664 Rasheed Wallace, 1993-95 (156 of 235)
- .643 Joe Wolf, 1986-87 (126 of 196)
- .615 J.R. Reid, 1986-89 (192 of 312)

MOST THREE-POINTERS

- 117 Marcus Paige, 2012-16
- 113 Rashad McCants, 2002-05
- 102 Wayne Ellington, 2006-09
- 96 Joel Berry II, 2014-18
- 92 Reggie Bullock, 2010-13

HIGHEST THREE-POINT PERCENTAGE (MIN. 50 ATTEMPTS)

- .500 Reyshawn Terry, 2003-07 (52 of 104)
- .465 Rashad McCants, 2002-05 (113 of 243)
- .449 Vince Carter, 1995-98 (35 of 78)
- .446 Shammond Williams, 1994-98 (91 of 204)
- .438 Dante Calabria, 1992-96 (85 of 194)

MOST FREE THROWS

- 465 Tyler Hansbrough, 2005-09
- 185 Tyler Zeller, 2008-12
- 181 Jawad Williams, 2001-05
- 172 James Michael McAdoo, 172
- 157 Marcus Paige, 2012-16

HIGHEST FRED THROW PERCENTAGE (MIN. 50 ATTEMPTS)

- .882 Coby White, 2018-19 (60 of 68)
- .860 Joseph Forte, 1999-2001 (92 of 107)
- .859 Cole Anthony, 2019-20 (55 of 64)
- .848 Marvin Williams, 2004-05 (56 of 66)
- .846 Jeff Lebo, 1986-89 (110 of 130)

MOST REBOUNDS

- 517 Tyler Hansbrough, 2005-09
- 474 Brice Johnson, 2012-16
- 418 John Henson, 2009-12
- 415 Kennedy Meeks, 2013-17
- 413 Luke Maye, 2015-19

MOST ASSISTS

- 378 Ed Cota, 1996-2000
- 373 Raymond Felton, 2002-05
- 279 Kendall Marshall, 2010-12
- 279 Ty Lawson, 2006-09
- 278 Marcus Paige, 2012-16



INDIVIDUAL CAREER STATISTICS

																			_			
Aithen Stuart	YEARS	GP G1	MIN	FG 167	FGA	PCT	3FG	ATT	PCT	FT E1	FTA	PCT	OFF	REB	AVE	PF	Α_	TO	В	ST	PTS	AVE
Aitken, Stuart Akins, Bill	1932-35 1988-89	61 9	20	2	6	.333	0	0		51	4	.500		3	0.3	1	1		0	1	385 6	0.7
Alexander, Tom	1929-30	61	20	105	0	.555	U	- 0		58	4	.500		3	0.5	1	1		U	1	268	2.6
Allen, Bill	1944-45	28		35						38											108	3.9
Altemose, Bob	1942-44	46		45						37											127	2.8
Alvarez, Manny	1944-45	27		60						45											165	6.1
Ambler, John	1921-22	2		1						0											2	1.0
Anderson, Don	1943-46	71		155						68											378	5.3
Andrews, Ezra	1913-16	20		30						4											64	3.2
Anthony, Cole	2019-20	22	768	131	345	.380	49	141	.348	96	128	.750	10	125	5.7	64	88	77	6	29	407	18.5
Antolini, Ed	1940-42	14	, , ,	5	0.0				10.0	0		.,		120	017	, ·					10	0.7
Asch, Roy	1939-40	1		0						0											0	0.0
Austin, John	1970-71	12		0	3	0				1	5	.200		5	0.4	6	4		0	0	1	0.1
,																						
Bacot, Armando	2019-	61	1440	251	461	.544	0	1	.000	163	249	.655	179	490	8.0	146	62	96	62	35	665	10.9
Baggett, Robert	1926-27	11																			11	1.0
Barlow, Jeb	1980-82	58	225	18	46	.391				14	21	.667		39	0.7	29	10		1	8	50	0.9
Barber, Howard "Red	" 1924-26	17																			26	1.5
Barber, Milton	1930-32	4		3						1											7	1.8
Barnes, Harrison	2010-12	75	2198	439	1018	.431	116	332	.349	234	319	.734	149	414	5.5	140	96	146	29	68	1228	16.4
Barnes, Octavus	1994-95	5	5	0	3	0	0	1	0	0	0	_		0	0.0	2	0	0	0	0	0	0.0
Bauer, Fred	1944-45	8		3						1											7	0.9
Beale, William '30-	-31, 32-34	39		21						15											57	1.5
Bell, Mickey	1972-75	71		30	52	.577				42	67	.627		68	0.9	47	41		0	0	102	1.4
Bennett, Bob	1963-66	70		148	326	.454				90	144	.625		303	4.3	190					386	5.5
Berry II, Joel	2014-18	144	3973	607	1448	.419	266	726	.366	333	400	.833	65	405	2.8	275	451	223	27	165	1813	12.6
Bershak, Andy	1935-38	65		172						101											445	6.8
Bersticker, Brian	1997-02	106	826	138	259	.533	3	10	.300	44	65	.677	56	196	1.8	138	31	47	72	16	323	3.0
Black, Jimmy	1978-82	127	2892	258	512	.504				212	289	.734		147	1.2	275	525		18	175	728	5.7
Black, Leaky	2018-	84	1989	161	430	.374	31	120	.258	74	105	.705	94	353	4.2	152	180	108	39	90	427	5.1
Blood, Ernest	1933-35	33		13						4											30	0.9
Bohlander, Justin	2003-04	18	134	7	22	.318	0	0	_	8	13	.615	6	19	1.1	16	5	8	7	6	22	1.2
Bolick, Daniel	2010-11	14	19	1	4	.250	0	1	0	4	4	1.000		5	0.4	1	2	1	0	0	6	0.4
Boone, Adam	2000-02	60	1030	81	194	.418	44	110	.400	45	56	.804	7	91	1.5	66	133	105	4	34	251	4.2
Boone, Pete	1936-38	36		28						26											82	2.3
Bostick, Jim	1966-67	14		8	19	.421				2	5	.400		8	0.6	3					18	1.3
Bowers, Bruce	1962-63	1		0	0	-				0	0	_		0	0.0	0					0	0.0
Bowman, Dave	1937-40	22		15						7											37	1.7
Box, Boyce	1943-44	27		93						15											201	7.4
Braddock, Jimmy	1979-83	136	1833	198	434	.456	43	93	.462	106	127	.835		80	0.6	91	228	133	1	57	545	4.0
Bradley, Dudley	1975-79	120		221	485	.456				80	145	.552		285	2.4	177	129		16	190	522	4.4
Bradley, Tony	2016-17	38	555	102	178	.573	0	0	_	65	105	.619	98	195	5.1	69	23	25	22	10	269	7.1
Brandt, George	1931-34	31		37						16											90	2.9
Branson, Les	1938-40	42		34						21											89	2.1
Brennan, Pete	1955-58	81		414	991	.418				506	715	.708		854	10.5	248					1334	16.5
Britt, Nate	2013-17	151	2653	256	688	.372	81	242	.335	181	223	812	42	233	1.5	270	299	167	6	121	774	5.1
Brooker, Lofton	1929-31	3		0						0											0	0.0
Brooker, Michael	1997-01	71	364	24	90	.267	16	69	.232	11	20	.550	14	36	0.5	39	28	49	1	12	75	1.1
Brooks, Garrison	2017-21	133	3265	500	951	.526	6	15	.400	270	432	.625	311	798	6.0	330	166	174	69	68	1276	9.6
Brown, Billy	1927-30	46		79						22											180	3.9
Brown, Bill	1962-65	44		16	43	.372				28	41	.683		41	0.9	19					60	1.4
Brown, Joe	1966-69	89		167	399	.419				68	121	.562		280	3.1	125	15				402	4.5
Brown, Larry	1960-63	56		220	489	.450				221	283	.781		130	2.3	163					661	11.8
Brown, Lou	1958-61	40	91	25	49	.510				19	31	.613		27	0.7	30	7				69	1.7
Brown, Sanford '18-		14		8			_			0											16	1.1
Brownlee, John	1981-83	46	207	24	34	.706	0	0		4	14	.286		51	1.1	27	3	26	4	5	52	1.1
Brust, Chris	1978-82	89	467	38	71	.535				27	51	.529		108	1.2	50	21		0	6	103	1.2
Brust, Matthew Buckley, Bruce	1984-85	8	18	1	3	.333				0	110	0		150	0.5	2	3		0	0	2	0.3
	1072 77	00		100		.498			400	74	112 314	.661		156	1.6 3.0	68	51	222	6	23	284	2.9
	1973-77	98	0005	105	211		71				I /I			392	≺ ()			222	8	99	974	7.5
Bucknall, Steve	1985-89	130		333	696	.478	71	168	.423	237		.755				208	382			1.0	200	
Bucknall, Steve Budko, Pete	1985-89 1977-81	130 105	691	333 87	696 172	.478 .506				26	51	.510	150	231	2.2	132	61		80	16	200	1.9
Bucknall, Steve Budko, Pete Bullock, Reggie	1985-89 1977-81 2010-13	130 105 100	691	333 87 358	696 172 815	.478 .506 .439			.387	26 85	51 118	.510 .720	156	231 495	2.2 5.0	132 121	61 169	94		16 87	989	9.9
Bucknall, Steve Budko, Pete Bullock, Reggie Bunting, Bill	1985-89 1977-81 2010-13 1966-69	130 105 100 95	691 2457	333 87 358 398	696 172 815 774	.478 .506 .439 .514	188	486	.387	26 85 273	51 118 371	.510 .720 .736		231 495 619	2.2 5.0 6.5	132 121 263	61 169 42	94	80 21	87	989 1069	9.9 11.3
Bucknall, Steve Budko, Pete Bullock, Reggie Bunting, Bill Burgess, Jason	1985-89 1977-81 2010-13 1966-69 1991-92	130 105 100 95 13	691 2457 39	333 87 358 398 0	696 172 815 774 4	.478 .506 .439 .514	188	486	.387	26 85 273 1	51 118 371 4	.510 .720 .736 .250	3	231 495 619 7	2.2 5.0 6.5 0.5	132 121 263 5	61 169 42 3	94	80 21 0	87 4	989 1069 1	9.9 11.3 0.1
Bucknall, Steve Budko, Pete Bullock, Reggie Bunting, Bill Burgess, Jason Burke, Dewey	1985-89 1977-81 2010-13 1966-69 1991-92 2005-07	130 105 100 95 13 32	691 2457 39 49	333 87 358 398 0 6	696 172 815 774 4 20	.478 .506 .439 .514 0	188	486	.387	26 85 273 1 3	51 118 371 4 6	.510 .720 .736 .250		231 495 619 7 8	2.2 5.0 6.5 0.5 0.3	132 121 263 5 4	61 169 42	94	80 21	87	989 1069 1 20	9.9 11.3 0.1 0.6
Bucknall, Steve Budko, Pete Bullock, Reggie Bunting, Bill Burgess, Jason Burke, Dewey Burns, Charlie	1985-89 1977-81 2010-13 1966-69 1991-92 2005-07 1961-63	130 105 100 95 13 32 15	691 2457 39 49	333 87 358 398 0 6	696 172 815 774 4	.478 .506 .439 .514	188	486	.387	26 85 273 1 3	51 118 371 4	.510 .720 .736 .250	3	231 495 619 7	2.2 5.0 6.5 0.5	132 121 263 5	61 169 42 3	94	80 21 0	87 4	989 1069 1 20 14	9.9 11.3 0.1 0.6 0.9
Bucknall, Steve Budko, Pete Bullock, Reggie Bunting, Bill Burgess, Jason Burke, Dewey	1985-89 1977-81 2010-13 1966-69 1991-92 2005-07	130 105 100 95 13 32	691 2457 39 49	333 87 358 398 0 6	696 172 815 774 4 20	.478 .506 .439 .514 0	188	486	.387	26 85 273 1 3	51 118 371 4 6	.510 .720 .736 .250	3	231 495 619 7 8	2.2 5.0 6.5 0.5 0.3	132 121 263 5 4	61 169 42 3	94	80 21 0	87 4	989 1069 1 20	9.9 11.3 0.1 0.6
Bucknall, Steve Budko, Pete Bullock, Reggie Bunting, Bill Burgess, Jason Burke, Dewey Burns, Charlie Byerly, Guy	1985-89 1977-81 2010-13 1966-69 1991-92 2005-07 1961-63 1940-41	130 105 100 95 13 32 15 6	691 2457 39 49	333 87 358 398 0 6 7	696 172 815 774 4 20 11	.478 .506 .439 .514 0 .300	188 0 5	486 0 17	.387	26 85 273 1 3 0	51 118 371 4 6 0	.510 .720 .736 .250 .500	3 2	231 495 619 7 8	2.2 5.0 6.5 0.5 0.3 0.1	132 121 263 5 4 2	61 169 42 3 2	94	80 21 0 0	87 4 1	989 1069 1 20 14 9	9.9 11.3 0.1 0.6 0.9 1.5
Bucknall, Steve Budko, Pete Bullock, Reggie Bunting, Bill Burgess, Jason Burke, Dewey Burns, Charlie Byerly, Guy Calabria, Dante	1985-89 1977-81 2010-13 1966-69 1991-92 2005-07 1961-63 1940-41 1992-96	130 105 100 95 13 32 15 6	691 2457 39 49	333 87 358 398 0 6 7 3	696 172 815 774 4 20	.478 .506 .439 .514 0 .300	188 0 5	486 0 17	.387	26 85 273 1 3 0 3	51 118 371 4 6	.510 .720 .736 .250	3 2	231 495 619 7 8	2.2 5.0 6.5 0.5 0.3	132 121 263 5 4 2	61 169 42 3	94 2 7	80 21 0 0	87 4 1	989 1069 1 20 14 9	9.9 11.3 0.1 0.6 0.9 1.5
Bucknall, Steve Budko, Pete Bullock, Reggie Bunting, Bill Burgess, Jason Burke, Dewey Burns, Charlie Byerly, Guy Calabria, Dante Calhoun, Jesse "Ikie	1985-89 1977-81 2010-13 1966-69 1991-92 2005-07 1961-63 1940-41 1992-96	130 105 100 95 13 32 15 6	691 2457 39 49	333 87 358 398 0 6 7 3 373	696 172 815 774 4 20 11	.478 .506 .439 .514 0 .300 .636	188 0 5	486 0 17	.387	26 85 273 1 3 0 3 159	51 118 371 4 6 0	.510 .720 .736 .250 .500 	3 2	231 495 619 7 8 1	2.2 5.0 6.5 0.5 0.3 0.1	132 121 263 5 4 2	61 169 42 3 2	94 2 7	80 21 0 0	87 4 1	989 1069 1 20 14 9 1098	9.9 11.3 0.1 0.6 0.9 1.5 8.1 0.0
Bucknall, Steve Budko, Pete Bullock, Reggie Bunting, Bill Burgess, Jason Burke, Dewey Burns, Charlie Byerly, Guy Calabria, Dante Calhoun, Jesse "Ikie Callahan, Peppy	1985-89 1977-81 2010-13 1966-69 1991-92 2005-07 1961-63 1940-41 1992-96 '" 1925-27 1960-63	130 105 100 95 13 32 15 6 135 2	691 2457 39 49	333 87 358 398 0 6 7 3 373 0	696 172 815 774 4 20 11 825	.478 .506 .439 .514 0 .300 .636	188 0 5	486 0 17	.387	26 85 273 1 3 0 3 159 0	51 118 371 4 6 0	.510 .720 .736 .250 .500 - .719	3 2	231 495 619 7 8 1 426	2.2 5.0 6.5 0.5 0.3 0.1 3.2	132 121 263 5 4 2 226	61 169 42 3 2	94 2 7	80 21 0 0	87 4 1	989 1069 1 20 14 9 1098 0 6	9.9 11.3 0.1 0.6 0.9 1.5 8.1 0.0 0.3
Bucknall, Steve Budko, Pete Bullock, Reggie Bunting, Bill Burgess, Jason Burke, Dewey Burns, Charlie Byerly, Guy Calabria, Dante Calhoun, Jesse "Ikie Callahan, Peppy Campbell, Greg	1985-89 1977-81 2010-13 1966-69 1991-92 2005-07 1961-63 1940-41 1992-96 "1925-27 1960-63 1965-66	130 105 100 95 13 32 15 6 135 2 22 15	691 2457 39 49 3188	333 87 358 398 0 6 7 3 373 0 1	825 696 172 815 774 4 20 11	.478 .506 .439 .514 0 .300 .636	188 0 5	486 0 17 469	.387	26 85 273 1 3 0 3 159 0 4	51 118 371 4 6 0 221	.510 .720 .736 .250 .500 - .719	3 2 115	231 495 619 7 8 1 426	2.2 5.0 6.5 0.5 0.3 0.1 3.2	132 121 263 5 4 2 226	61 169 42 3 2 336	94 2 7 195	80 21 0 0	87 4 1 116	989 1069 1 20 14 9 1098 0 6	9.9 11.3 0.1 0.6 0.9 1.5 8.1 0.0 0.3 0.8
Bucknall, Steve Budko, Pete Bullock, Reggie Bunting, Bill Burgess, Jason Burke, Dewey Burns, Charlie Byerly, Guy Calabria, Dante Calhoun, Jesse "Ikie Callahan, Peppy Campbell, Greg Campbell, Marc	1985-89 1977-81 2010-13 1966-69 1991-92 2005-07 1961-63 1940-41 1992-96 " 1925-27 1960-63 1965-66 2007-10	130 105 100 95 13 32 15 6 135 2 22 15 51	39 49 3188	333 87 358 398 0 6 7 3 373 0 1 4	825 14 10 119	.478 .506 .439 .514 0 .300 .636 .452	188 0 5 193	486 0 17 469	.387294 .412	26 85 273 1 3 0 3 159 0 4 4	51 118 371 4 6 0 221 9 8	.510 .720 .736 .250 .500 - .719 .444 .500	3 2 115	231 495 619 7 8 1 426	2.2 5.0 6.5 0.5 0.3 0.1 3.2 0.3 0.3	132 121 263 5 4 2 226 7 5 5	61 169 42 3 2 336	94 2 7 195	80 21 0 0	87 4 1 116	989 1069 1 20 14 9 1098 0 6 12	9.9 11.3 0.1 0.6 0.9 1.5 8.1 0.0 0.3 0.8 0.3
Bucknall, Steve Budko, Pete Bullock, Reggie Bunting, Bill Burgess, Jason Burke, Dewey Burns, Charlie Byerly, Guy Calabria, Dante Calhoun, Jesse "Ikie Callahan, Peppy Campbell, Greg Capel, Jason	1985-89 1977-81 2010-13 1966-69 1991-92 2005-07 1961-63 1940-41 1992-96 "1925-27 1960-63 1965-66 2007-10 1998-02	130 105 100 95 13 32 15 6 135 2 22 15 51 120	39 49 3188	333 87 358 398 0 6 7 3 373 0 1 4 5 453	825 696 172 815 774 4 20 11	.478 .506 .439 .514 0 .300 .636	188 0 5 193	486 0 17 469	.387	26 85 273 1 3 0 3 159 0 4 4 3 377	51 118 371 4 6 0 221	.510 .720 .736 .250 .500 - .719	3 2 115	231 495 619 7 8 1 426	2.2 5.0 6.5 0.5 0.3 0.1 3.2	132 121 263 5 4 2 226	61 169 42 3 2 336	94 2 7 195	80 21 0 0	87 4 1 116	989 1069 1 20 14 9 1098 0 6 12 16 1447	9.9 11.3 0.1 0.6 0.9 1.5 8.1 0.0 0.3 0.8 0.3 12.1
Bucknall, Steve Budko, Pete Bullock, Reggie Bunting, Bill Burgess, Jason Burke, Dewey Burns, Charlie Byerly, Guy Calabria, Dante Calhoun, Jesse "Ikie Callahan, Peppy Campbell, Greg Campbell, Marc Capel, Jason Carmichael, Billy	1985-89 1977-81 2010-13 1966-69 1991-92 2005-07 1961-63 1940-41 1992-96 "1925-27 1960-63 1965-66 2007-10 1998-02 17-20, 21-22	130 105 100 95 13 32 15 6 135 2 22 15 51 120 62	39 49 3188	333 87 358 398 0 6 7 3 373 0 1 4 5 453 230	825 14 10 119	.478 .506 .439 .514 0 .300 .636 .452	188 0 5 193	486 0 17 469	.387294 .412	26 85 273 1 3 0 3 159 0 4 4 3 377 111	51 118 371 4 6 0 221 9 8	.510 .720 .736 .250 .500 - .719 .444 .500	3 2 115	231 495 619 7 8 1 426	2.2 5.0 6.5 0.5 0.3 0.1 3.2 0.3 0.3	132 121 263 5 4 2 226 7 5 5	61 169 42 3 2 336	94 2 7 195	80 21 0 0	87 4 1 116	989 1069 1 20 14 9 1098 0 6 12 16 1447 571	9.9 11.3 0.1 0.6 0.9 1.5 8.1 0.0 0.3 0.8 0.3 12.1 9.2
Bucknall, Steve Budko, Pete Bullock, Reggie Bunting, Bill Burgess, Jason Burke, Dewey Burns, Charlie Byerly, Guy Calabria, Dante Calhoun, Jesse "Ikie Callahan, Peppy Campbell, Greg Campbell, Greg Campbell, Jason Carmichael, Billy Carmichael, Cart	1985-89 1977-81 2010-13 1966-69 1991-92 2005-07 1961-63 1940-41 1992-96 ''' 1925-27 1960-63 1965-66 2007-10 1998-02 17-20,2122 1920-24	130 105 100 95 13 32 15 6 135 2 22 15 51 120 62 82	39 49 3188	333 87 358 398 0 6 7 3 373 0 1 4 5 453 230 290	825 14 10 119	.478 .506 .439 .514 0 .300 .636 .452	188 0 5 193	486 0 17 469	.387294 .412	26 85 273 1 3 0 3 159 0 4 4 3 377 111	51 118 371 4 6 0 221 9 8	.510 .720 .736 .250 .500 - .719 .444 .500	3 2 115	231 495 619 7 8 1 426	2.2 5.0 6.5 0.5 0.3 0.1 3.2 0.3 0.3	132 121 263 5 4 2 226 7 5 5	61 169 42 3 2 336	94 2 7 195	80 21 0 0	87 4 1 116	989 1069 1 20 14 9 1098 0 6 12 16 1447 571 1024	9.9 11.3 0.1 0.6 0.9 1.5 8.1 0.0 0.3 0.8 0.3 12.1 9.2 12.5
Bucknall, Steve Budko, Pete Bullock, Reggie Bunting, Bill Burgess, Jason Burke, Dewey Burns, Charlie Byerly, Guy Calabria, Dante Calhoun, Jesse "Ikie Callahan, Peppy Campbell, Greg Campbell, Marc Capel, Jason Carmichael, Billy 'Carmichael, Cart Carr, Albert	1985-89 1977-81 2010-13 1966-69 1991-92 2005-07 1961-63 1940-41 1992-96 '' 1925-27 1960-63 1965-66 2007-10 1998-02 17-20,21-22 1920-24 1937-38	130 105 100 95 13 32 15 6 135 2 22 15 51 120 62 82	39 49 3188 103 3845	333 87 358 398 0 6 7 3 373 0 1 4 5 453 230 290	825 14 10 119	.478 .506 .439 .514 0 .300 .636 .452	188 0 5 193	486 0 17 469	.387294 .412	26 85 273 1 3 0 3 159 0 4 4 3 377 111 444	51 118 371 4 6 0 221 9 8	.510 .720 .736 .250 .500 - .719 .444 .500	3 2 115	231 495 619 7 8 1 426	2.2 5.0 6.5 0.5 0.3 0.1 3.2 0.3 0.3	132 121 263 5 4 2 226 7 5 5	61 169 42 3 2 336	94 2 7 195	80 21 0 0	87 4 1 116	989 1069 1 20 14 9 1098 0 6 12 16 1447 571 1024	9.9 11.3 0.1 0.6 0.9 1.5 8.1 0.0 0.3 0.8 0.3 12.1 9.2 12.5 0.0
Bucknall, Steve Budko, Pete Bullock, Reggie Bunting, Bill Burgess, Jason Burke, Dewey Burns, Charlie Byerly, Guy Calabria, Dante Calhoun, Jesse "Ikie Callahan, Peppy Campbell, Greg Campbell, Marc Capel, Jason Carmichael, Billy Carmichael, Cart Carr, Albert Carr, Watts	1985-89 1977-81 2010-13 1966-69 1991-92 2005-07 1961-63 1940-41 1992-96 " 1925-27 1960-63 1965-66 2007-10 1998-02 17-20,21-22 1920-24 1937-38 1937-39	130 105 100 95 13 32 15 6 135 2 22 15 120 62 82 2	39 49 3188 103 3845	333 87 358 398 0 6 7 3 373 0 1 4 5 453 230 290 0 5	825 14 10 119	.478 .506 .439 .514 0 .300 .636 .452	188 0 5 193	486 0 17 469	.387294 .412	26 85 273 1 3 0 3 159 0 4 4 3 377 111 444 0	51 118 371 4 6 0 221 9 8	.510 .720 .736 .250 .500 - .719 .444 .500	3 2 115	231 495 619 7 8 1 426	2.2 5.0 6.5 0.5 0.3 0.1 3.2 0.3 0.3	132 121 263 5 4 2 226 7 5 5	61 169 42 3 2 336	94 2 7 195	80 21 0 0	87 4 1 116	989 1069 1 20 14 9 1098 0 6 12 16 1447 571 1024 0	9.9 11.3 0.1 0.6 0.9 1.5 8.1 0.0 0.3 0.8 0.3 12.1 9.2 12.5 0.0
Bucknall, Steve Budko, Pete Bullock, Reggie Bunting, Bill Burgess, Jason Burke, Dewey Burns, Charlie Byerly, Guy Calabria, Dante Calhoun, Jesse "Ikie Callahan, Peppy Campbell, Greg Campbell, Marc Capel, Jason Carmichael, Billy 'Carmichael, Cart Carr, Albert Carr, Watts Carrington, Bill	1985-89 1977-81 2010-13 1966-69 1991-92 2005-07 1961-63 1940-41 1992-96 "1925-27 1960-63 1965-66 2007-10 1998-02 17-20, 21-22 1920-24 1937-38 1937-39 1910-13	130 105 100 95 13 32 15 6 135 2 22 15 120 62 82 2 9	39 49 3188 103 3845	333 87 358 398 0 6 7 7 3 373 0 1 4 5 453 230 0 0 5 46	825 14 10 119	.478 .506 .439 .514 0 .300 .636 .452	188 0 5 193	486 0 17 469	.387294 .412	26 85 273 1 3 0 3 159 0 4 4 3 377 111 444 0 0	51 118 371 4 6 0 221 9 8	.510 .720 .736 .250 .500 - .719 .444 .500	3 2 115	231 495 619 7 8 1 426	2.2 5.0 6.5 0.5 0.3 0.1 3.2 0.3 0.3	132 121 263 5 4 2 226 7 5 5	61 169 42 3 2 336	94 2 7 195	80 21 0 0	87 4 1 116	989 1069 1 20 144 9 1098 0 6 12 16 1447 571 1024 0 0 10	9.9 11.3 0.1 0.6 0.9 1.5 8.1 0.0 0.3 0.8 0.3 12.1 9.2 12.5 0.0 1.1
Bucknall, Steve Budko, Pete Bullock, Reggie Bunting, Bill Burgess, Jason Burke, Dewey Burns, Charlie Byerly, Guy Calabria, Dante Calhoun, Jesse "Ikie Callahan, Peppy Campbell, Greg Campbell, Marc Capel, Jason Carmichael, Billy Carmichael, Cart Carr, Albert Carr, Watts	1985-89 1977-81 2010-13 1966-69 1991-92 2005-07 1961-63 1940-41 1992-96 " 1925-27 1960-63 1965-66 2007-10 1998-02 17-20,21-22 1920-24 1937-38 1937-39	1300 105 1000 95 13 32 15 6 1355 22 22 15 51 120 6 62 82 2 9 9	3188 3188 103 3845	333 87 358 398 0 6 7 3 373 0 1 4 5 453 230 290 0 5	825 14 10 119	.478 .506 .439 .514 0 .300 .636 .452	188 0 5 193 3 164	486 0 17 469	.387294 .412	26 85 273 1 3 0 3 159 0 4 4 3 377 111 444 0	51 118 371 4 6 0 221 9 8	.510 .720 .736 .250 .500 - .719 .444 .500	3 2 115 1 214	231 495 619 7 8 1 426	2.2 5.0 6.5 0.5 0.3 0.1 3.2 0.3 0.3	132 121 263 5 4 2 226 7 5 5	61 169 42 3 2 336	94 2 7 195	80 21 0 0 0 8	87 4 1 116	989 1069 1 20 14 9 1098 0 6 12 16 1447 571 1024 0	9.9 11.3 0.1 0.6 0.9 1.5 8.1 0.0 0.3 0.8 0.3 12.1 9.2 12.5 0.0

Charle, Page 1928-31 36	Cathey, George Cernugle, Tony 193 Chadwick, Dave Chamberlain, Bill Chambers, Bill	1926-29 7-38, 39-40 1968-71	46	j				U. U.			• • •			•					T0	В	ST	PTS	AVE
Chadwick, Dave 1968-71 74 179 315 5.58 76 111 6.58 214 2.9 76 35	Chadwick, Dave Chamberlain, Bill Chambers, Bill	1968-71	3																			171	3.7
Chambers Bill 1969-72 77 389 720 540 179 255 702 475 6.2 208 190 1	Chamberlain, Bill Chambers, Bill				1		=															4	1.3
Chambers, Bill 1972-76 97 52 116 448 21 35 600 58 0.6 19 41	Chambers, Bill																					434	5.9
Chambers, Bell 1972-76 97 52 116 448 21 35 600 58 0.6 19 41																						957 123	12.4 2.1
Chambers, Lenoir 1911-14 20	Chambers, bill																			0	7	125	1.3
Cherry, Scott 1989-93 76 306 34 73 466 6 18 333 38 60 633 9 47 0.6 28 51 Choate, Page 1928-31 36 36 36 36 36 36 36																						40	2.0
Chilcutt, Pete 1987-91 140 3180 483 904 534 20 58 345 164 231 .710 766 5.5 155 188 2 Clark, Buddy 1954-55 6 1 3 3.333 44 6 6.667 3 0.5 0 Clark, Ruddy 1954-55 6 1 3 3.333 44 6 6.667 3 0.5 0 Clark, Ruddy 1954-55 6 1 3 3.333 44 6 6.667 3 0.5 0 Clark, Ruddy 1954-55 6 72	Chandler, Stuart																					13	0.7
Choate, Page 1928-31 36														9					35	4	16	112	1.5
Clark, Buddy 1954-55 6 1 3 3.333						904	.534	20	58	.345		231	./10		766	5.5	155	188	226	83	115	1150 40	8.2 1.1
Clark, Rusty 1966-69 91 513 1003 .511 313 448 .699 933 10.3 282 35						3	333					6	667		3	0.5	0					6	1.0
Cleland, Tom 1928-31 29																	_	35				1339	14.7
Cohen, Raymond 1930-31 1																						46	1.6
Coker, Kanler 2015-17 34 44 3 8 375 0 2 0.00 6 5 1.00 3 11 0.3 8 2 Coles, Mervin "King" 1946-48 31 77 11 11 5 20 2 3 4 4 0.2 3 4 Colescott, Dave 1976-80 103 734 198 404 .490 110 150 .733 86 0.8 124 150 Collett, Noah 1931-32 2 0 0 0 0 - 4 0.5 1 Conlon, Marty 1960-61 8 2 6 333 0 0 - 4 0.5 1 Connor, Henry 1930-32 2 0 6 99 .657 180 3.0 175 Cooner, Randy 1934-35 1 0 0 0 2 1 3 333 2	Cobb, Jack		72																			849	11.8
Cole Mervin King 1946-48 31																						0	0.0
Coleman						8	.3/5	0	2	.000		5	1.000	3	11	0.3	8	2	3	0	1	11	0.3
Colescott, Dave 1976-80 103 734 198 404 490 110 150 .733 86 0.8 124 150					1	10	100	0	- 6	000		1	500	1	1	0.2	3	1	2	0	0	165 4	5.3 0.2
Collett, Noah 1974-77 53					198			-	- 0	.000										2	83	506	4.9
Collett, Naah 1931-32 2																				0	1	8	0.2
Connor, Henry					0						0											0	0.0
Cooke, Mike 1961-64 61 200 460 .435 65 99 .657 180 3.0 175 Cooner, Randy 1934-35 1 0 0 1 3 .333 2 5 0.2 6 1 Cooper, Stewart 2010-12 33 49 2 6 .333 0 0 - 1 3 .333 2 5 0.2 6 1 Coper, Stewart 2010-12 33 49 2 6 .333 0 0 - 1 3 .333 2 5 0.2 6 1 Corson, Craig 1969-72 71 31 71 .437 293 399 .734 106 517 3.7 176 1030 Cox, John 1970-71 9 1 5 200 1 3 .333 4 0.4 4 2 Cowan, James 1915-16 5<	Conlon, Marty					6	.333					0	-		4	0.5	1					4	0.5
Cooper, Randy																						0	0.0
Cooper, Stewart 2010-12 33 49 2 6 .333 0 0 - 1 3 .333 2 5 0.2 6 1 Coppeland, Mike 2005-09 78 233 31 62 500 0 2 0 23 32 .719 21 66 0.8 36 9 Corson, Craig 1969-72 71 31 71 .437 29 51 .569 122 1.7 72 27 Cota, Ed 1996-00 138 4631 438 969 .452 93 250 .372 293 399 .734 106 517 3.7 176 1030 4 Cowan, James 1915-16 5 2 2 0 0						460	.435	_				99	.657		180	3.0	1/5					465	7.6
Copeland, Mike 2005-09 78 233 31 62 .500 0 2 0 23 32 .719 21 66 0.8 36 9 Corson, Craig 1969-72 71 31 71 .437 29 51 .569 122 1.7 72 27 Cota, Ed 1996-00 138 4631 438 969 .452 293 399 .734 106 517 .7 176 1030 4 Cow, John 1970-71 9 1 5 .200 1 3 .333 4 0.4 4 2 Cowan, James 1915-16 5 2 0 0 1 3 .333 4 0.4 4 2 Craig, David 1928-34 2 42 13 1 1 1 1 1 1 1 2 1 1 3 6 2 2 2 </td <td></td> <td></td> <td></td> <td></td> <td></td> <td>6</td> <td>333</td> <td>0</td> <td>0</td> <td></td> <td></td> <td>2</td> <td>333</td> <td>2</td> <td>5</td> <td>U 3</td> <td>6</td> <td>1</td> <td>4</td> <td>0</td> <td>1</td> <td><u> </u></td> <td>0.0</td>						6	333	0	0			2	333	2	5	U 3	6	1	4	0	1	<u> </u>	0.0
Corson, Craig 1969-72 71 31 71 .437 29 51 .569 122 1.7 72 27 Cota, Ed 1996-00 138 4631 438 969 .452 93 250 .372 293 399 .734 106 517 3.7 176 103 4 0.4 4 2 2 0 0 1 3 .333 4 0.4 4 2 2 0								_											20	10	2	85	1.1
Cota, Ed 1996-00 138 4631 438 969 .452 93 250 .372 293 399 .734 106 517 3.7 176 1030 4 Cox, John 1970-71 9 1 5 200 1 3 333 4 0.4 4 2 Cowan, James 1915-16 5 2 0 1 <td< td=""><td></td><td></td><td></td><td></td><td></td><td></td><td></td><td>Ŭ</td><td></td><td></td><td></td><td></td><td></td><td></td><td></td><td></td><td></td><td></td><td></td><td>0</td><td>0</td><td>91</td><td>1.3</td></td<>								Ŭ												0	0	91	1.3
Cowan, James 1915-16 5 2 0 Craig, David 1928-29 1 1 1 Cretticos, Soc 1943-44 22 42 13 Crompton, Geff 1973-78 36 53 108 .491 20 44 .455 117 3.3 62 32 Crotty, John 1957-60 55 63 15 36 .417 27 45 .600 30 0.5 48 2 Crouch, Patrick 2010-12 35 581 7 19 .368 2 9 .222 2 4 .500 0 7 0.2 8 6 Crouch, Walter 1929-30 3 0 1							.452	93	250	.372		399	.734	106					470	25	192	1262	9.1
Craig, David 1928-29 1 2 2 42 2 2 2 2 2 2 2 2 2 2 2 2 2 2 2 2 2 4 5 117 3.3 62 32 Crotty, John 1957-60 55 63 15 36 .417 27 45 .600 30 0.5 48 2 Crouch, Patrick 2010-12 35 581 7 19 .368 2 9 .222 2 4 .500 0 7 0.2 8 6 Crouch, Walter 1929-30 3 0 1 1 8 2 9 .222 2 4 .500 0 7 0.2 8 6 <td></td> <td></td> <td></td> <td></td> <td></td> <td>5</td> <td>.200</td> <td></td> <td></td> <td></td> <td></td> <td>3</td> <td>.333</td> <td></td> <td>4</td> <td>0.4</td> <td>4</td> <td>2</td> <td></td> <td></td> <td></td> <td>3</td> <td>0.3</td>						5	.200					3	.333		4	0.4	4	2				3	0.3
Creticos, Soc 1943-44 22 42 13 Crompton, Geff 1973-78 36 53 108 .491 20 44 .455 117 3.3 62 32 Crotty, John 1957-60 55 63 15 36 .417 27 45 .600 30 0.5 48 2 Crouch, Patrick 2010-12 35 581 7 19 .368 2 9 .222 2 4 .500 0 7 0.2 8 6 Crouch, Walter 1929-30 3 0 1 1 0 1 1 0 0 2 4 .500 0 7 0.2 8 6 Cuneo, Frank 1937-40 21 7 8 0 0 1 0 0 1 1 2 2 2 1 262 2 1 2 0 1 0 2																						4	0.8
Crompton, Geff 1973-78 36 53 108 .491 20 44 .455 117 3.3 62 32 Crotty, John 1957-60 55 63 15 36 .417 27 45 .600 30 0.5 48 2 Crouch, Patrick 2010-12 35 581 7 19 .368 2 9 .222 2 4 .500 0 7 0.2 8 6 Crouch, Walter 1929-30 3 0 1 1 1 0 1 1 0 0 1 1 0 <td< td=""><td></td><td></td><td></td><td></td><td></td><td></td><td></td><td></td><td></td><td></td><td></td><td></td><td></td><td></td><td></td><td></td><td></td><td></td><td></td><td></td><td></td><td>3</td><td>3.0</td></td<>																						3	3.0
Crottly, John 1957-60 55 63 15 36 .417 27 45 .600 30 0.5 48 2 Crouch, Patrick 2010-12 35 581 7 19 .368 2 9 .222 2 4 .500 0 7 0.2 8 6 Crouch, Walter 1929-30 3 0 1 1 2 4 .500 0 7 0.2 8 6 Cuneo, Frank 1937-40 21 7 8 2 2 4 .500 0 7 0.2 8 6 Cunningham, Billy 1962-65 69 656 1387 .473 397 631 .629 1062 15.4 262 Cunningham, Bob 1955-58 78 153 433 .353 103 180 .572 410 5.3 220 Curry, Ronald 1998-01 54 1114 76						108	/101					11	455		117	3 3	62	32		33	11	97 126	4.4 3.5
Crouch, Patrick 2010-12 35 581 7 19 .368 2 9 .222 2 4 .500 0 7 0.2 8 6 Crouch, Walter 1929-30 3 0 1 1 2 2 4 .500 0 7 0.2 8 6 Cunningham, Blly 1962-65 69 656 1387 .473 397 631 .629 1062 15.4 262 Cunningham, Blob 1955-58 78 153 433 .353 103 180 .572 410 5.3 220 Curry, Ronald 1998-01 54 1114 76 217 .350 26 99 .263 48 81 .593 17 133 2.5 83 162 1 Cuthbertson, Rennie 1916-19 25 43 11 0 7 .000 0 0 - 1 2 0.1																					11	57	1.0
Crouch, Walter 1929-30 3 0 1 Cuneo, Frank 1937-40 21 7 8 Cunningham, Billy 1962-65 69 656 1387 .473 397 631 .629 1062 15.4 262 Cunningham, Bob 1955-58 78 153 433 .353 103 180 .572 410 5.3 220 Curry, Ronald 1998-01 54 1114 76 217 .350 26 99 .263 48 81 .593 17 133 2.5 83 162 1 Cuthbertson, Rennie 1916-19 25 43 1 1 1 0 0 0 - 1 2 0.1 1 0 Dalton, Spenser 2014-16 20 23 1 9 .111 0 7 .000 0 - 1 2 0.1 1 0 Dameron, Sandy					_			2	9	.222				0					12	0	1	18	0.5
Cunningham, Billy 1962-65 69 656 1387 .473 397 631 .629 1062 15.4 262 Cunningham, Bob 1955-58 78 153 433 .353 103 180 .572 410 5.3 220 Curry, Ronald 1998-01 54 1114 76 217 .350 26 99 .263 48 81 .593 17 133 2.5 83 162 1 Dalton, Spenser 2014-16 20 23 1 9 .111 0 7 .000 0 - 1 2 0.1 1 0 Dameron, Sandy 1928-31 52 95 57		1929-30	3	}	0																	1	0.3
Cunningham, Bob 1955-58 78 153 433 .353 103 180 .572 410 5.3 220 Curry, Ronald 1998-01 54 1114 76 217 .350 26 99 .263 48 81 .593 17 133 2.5 83 162 1 Dalton, Spenser 2014-16 20 23 1 9 .111 0 7 .000 0 0 - 1 2 0.1 1 0 Dameron, Sandy 1928-31 52 95 57 5																						22	1.0
Curry, Ronald 1998-01 54 1114 76 217 .350 26 99 .263 48 81 .593 17 133 2.5 83 162 1 Dalton, Spenser 2014-16 20 23 1 9 .111 0 7 .000 0 0 - 1 2 0.1 1 0 Dameron, Sandy 1928-31 52 95 - 57 - - - 1 2 0.1 1 0 Daugherty, Brad 1982-86 135 3973 760 1226 .620 0 1 0 392 560 .700 1003 7.4 402 214 2 Davis, Ed 2008-10 61 1357 210 383 .548 0 0 - 142 228 .623 149 470 7.7 116 44 Davis, Luke 1988-92 137 2919																						1709	24.8
Cuthbertson, Rennie 1916-19 25 43 1 Dalton, Spenser Dameron, Sandy 2014-16 20 23 1 9 .111 0 7 .000 0 0 - 1 2 0.1 1 0 Dameron, Sandy 1928-31 52 95 57 - - - 1 2 0.1 1 0 Daugherty, Brad 1982-86 135 3973 760 1226 .620 0 1 0 392 560 .700 1003 7.4 402 214 2 Davis, Ed 2008-10 61 1357 210 383 .548 0 0 - 142 228 .623 149 470 7.7 116 44 Davis, Hubert 1988-92 137 2919 557 1118 .498 197 453 .435 304 371 .819 27 248 1.8 129 179 1 Davis, Luke 2012-15 44 216 4 10								26	00	262				17				160	120	0	44	409 226	5.3
Dalton, Spenser 2014-16 20 23 1 9 .111 0 7 .000 0 0 - 1 2 0.1 1 0 Dameron, Sandy 1928-31 52 95 57 116						217	.330	20	99	.203		01	.595	1/	155	2.5	03	102	120	- 0	44	87	4.2 3.5
Dameron, Sandy 1928-31 52 95 57 Daugherty, Brad 1982-86 135 3973 760 1226 .620 0 1 0 392 560 .700 1003 7.4 402 214 2 Davis, Ed 2008-10 61 1357 210 383 .548 0 0 - 142 228 .623 149 470 .7.7 116 44 Davis, Hubert 1988-92 137 2919 557 1118 .498 197 453 .435 304 371 .819 27 248 1.8 129 179 12 179 179 179 12 179 179 179 179 179 179 179 179 179 179 179 179 179 179 179 182 189 .684 10 28 0.7 7 12 182 189 .28 .250 2	outhbortson, Ronne	1510 15	20		10						_											0,	0.0
Daugherty, Brad 1982-86 135 3973 760 1226 .620 0 1 0 392 560 .700 1003 7.4 402 214 2 Davis, Ed 2008-10 61 1357 210 383 .548 0 0 - 142 228 .623 149 470 7.7 116 44 Davis, Hubert 1988-92 137 2919 557 1118 .498 197 453 .435 304 371 .819 27 248 1.8 129 179 17 12 Davis, Lary 1992-94 38 124 28 61 .459 2 11 .182 26 38 .684 10 28 0.7 7 12 Davis, Luke 2012-15 44 216 4 10 .400 2 8 .250 2 6 .333 1 12 0.3 17 36 <td< td=""><td>Dalton, Spenser</td><td>2014-16</td><td></td><td></td><td>1</td><td>9</td><td>.111</td><td>0</td><td>7</td><td>.000</td><td></td><td>0</td><td>_</td><td>1</td><td>2</td><td>0.1</td><td>1</td><td>0</td><td>1</td><td>0</td><td>1</td><td>2</td><td>0.1</td></td<>	Dalton, Spenser	2014-16			1	9	.111	0	7	.000		0	_	1	2	0.1	1	0	1	0	1	2	0.1
Davis, Ed 2008-10 61 1357 210 383 .548 0 0 - 142 228 .623 149 470 7.7 116 44 Davis, Hubert 1988-92 137 2919 557 1118 .498 197 453 .435 304 371 .819 27 248 1.8 129 179 1 Davis, Lury 1992-94 38 124 28 61 .459 2 11 .182 26 38 .684 10 28 0.7 7 12 Davis, Luke 2012-15 44 216 4 10 .400 2 8 .250 2 6 .333 1 12 0.3 17 36 Davis, RJ 2020- 29 644 79 226 .350 32 99 .323 55 677 .821 12 66 2.3 44 56 Davis, Robert 1913-16 30 16 0 0 0 0																						247	4.8
Davis, Hubert 1988-92 137 2919 557 1118 .498 197 453 .435 304 371 .819 27 248 1.8 129 179 179 Davis, Larry 1992-94 38 124 28 61 .459 2 11 .182 26 38 .684 10 28 0.7 7 12 Davis, Luke 2012-15 44 216 4 10 .400 2 8 .250 2 6 .333 1 12 0.3 17 36 Davis, RJ 2020- 29 644 79 226 .350 32 99 .323 55 677 .821 12 66 2.3 44 56 Davis, Robert 1913-16 30 16 0 0 0 0 0								_	1										290	146	92	1912	14.2
Davis, Larry 1992-94 38 124 28 61 .459 2 11 .182 26 38 .684 10 28 0.7 7 12 Davis, Luke 2012-15 44 216 4 10 .400 2 8 .250 2 6 .333 1 12 0.3 17 36 Davis, RJ 2020- 29 644 79 226 .350 32 99 .323 55 677 .821 12 66 2.3 44 56 Davis, Robert 1913-16 30 16 0 0 0								_											86	129	24	562	9.2
Davis, Luke 2012-15 44 216 4 10 .400 2 8 .250 2 6 .333 1 12 0.3 17 36 Davis, RJ 2020- 29 644 79 226 .350 32 99 .323 55 677 .821 12 66 2.3 44 56 Davis, Robert 1913-16 30 16 0 0 0								_											125 9	23	108	1615 84	11.8 2.2
Davis, RJ 2020- 29 644 79 226 .350 32 99 .323 55 677 .821 12 66 2.3 44 56 Davis, Robert 1913-16 30 16 0																			13	0	5	12	0.3
								_											54	2	19	245	8.4
Davis Robert '25-26 27-28 3 0	Davis, Robert		30								0											32	0.8
		26, 27-28		3	0						0											0	0.0
Davis, Walter 1973-77 119 754 1420 .531 355 459 .773 670 5.6 330 409																					149	1863	15.7
Daye, James 1984-86 25 57 4 11 .364 10 18 .556 9 0.4 5 9 Dedmon, Lee 1968-71 89 378 786 .481 263 388 .678 729 8.2 303 180																			8	0	0	18 1019	0.7
Dedmon, Lee 1968-71 89 378 786 .481 263 388 .678 729 8.2 303 180 DeLancey, Bill 1925-26 1 0 0 0						700	.401					300	.076		729	0.2	303	100				1019	0.0
Delany, Jim 1967-70 73 73 180 .406 85 109 .780 41 0.6 80 51					_	180	.406					109	.780		41	0.6	80	51				231	3.2
DeLorenzo, Vincent 1945-46 15 13 4						200							50			3.3						30	2.0
Denny, Jeff 1986-90 103 551 50 122 .410 31 75 .413 38 52 .731 58 0.6 40 76	Denny, Jeff	1986-90	103	551		122	.410	31	75	.413	38	52	.731		58	0.6	40	76	45	0	14	169	1.6
Devin, Billy 1923-26 61											-											218	3.6
Dewell, John 1943-44 27 63 26 Dillon John 1944-48 115 208																						152	5.6
Dillon, John 1944-48 115 398 267 Dilworth, Ben 1937-40 63 136 63																						1063 335	9.2 5.3
Diworth, Bell 1937-40 63 136 63 Dodderer, Bill '23-26, 27-28 90					130						03											295	3.3
					418	876	.477	20	49	.408	309	406	.761		446	3.5	230	448	259	31	113	1165	9.0
Donnan, Dick 1942-44 27 17 8		1942-44				2.0	,					,00	01			2.0		0				42	1.6
Donohue, Jim 1958-62 49 58 60 163 .368 44 68 .647 165 3.4 102 4		1958-62	49	58	60						44					3.4						164	3.3
Doughton, Ged 1975-79 82 62 137 .453 45 59 .763 52 0.6 39 60						137	.453					59	.763		52	0.6	39	60		0	20	169	2.1
Douglass, Jay 1919-20 12 27 0																						54	4.5
Dowd, Carey 1913-14 17 83 0 Dowd, James 1918-19 2 0 0																						166 0	9.8
						409	391	50	163	.307		152	599	22	189	2 0	148	378	203	2	67	461	4.8
	Duls, Ferdinand	1910-11	3		4	+03	.551	50	100	.507	0	102	.333		103	2.0	140	570	200		07	8	2.7
Duis, regulated 1910-11 3 4	Dupont, David	2010-12			3	14	.214	3	9	.333	1	2	.500	3	8	0.2	4	3	1	0	0	10	0.3
	Durham, Archie	1930-31			0						0											0	0.0
Dupont, David 2010-12 33 49 3 14 .214 3 9 .333 1 2 .500 3 8 0.2 4 3	Eaton, George	1920-21	1		0						0											0	0.0
Dupont, David 2010-12 33 49 3 14 .214 3 9 .333 1 2 .500 3 8 0.2 4 3 Durham, Archie 1930-31 1 0					1	4	.250					2	100.0		0	0.0	0					4	1.3
Dupont, David 2010-12 33 49 3 14 .214 3 9 .333 1 2 .500 3 8 0.2 4 3 Durham, Archie 1930-31 1 0	Earev. Mike				9		00				0					5.5	Ť					18	3.0
Dupont, David 2010-12 33 49 3 14 .214 3 9 .333 1 2 .500 3 8 0.2 4 3 Durham, Archie 1930-31 1 0											43											227	3.8
Dupont, David 2010-12 33 49 3 14 .214 3 9 .333 1 2 .500 3 8 0.2 4 3 Durham, Archie 1930-31 1 0	Edwards, Ben		60	<u> </u>					_	000													
Dupont, David 2010-12 33 49 3 14 .214 3 9 .333 1 2 .500 3 8 0.2 4 3 Durham, Archie 1930-31 1 0	Edwards, Ben Edwards, Paul Egbuna, Toby	1929-32 2015-16	16	19	0			0	3	.000			_	0					1	0	1	0	
Dupont, David 2010-12 33 49 3 14 .214 3 9 .333 1 2 .500 3 8 0.2 4 3 Durham, Archie 1930-31 1 0	Edwards, Ben Edwards, Paul Egbuna, Toby Eggleston, Don	1929-32 2015-16 1968-71	16 55	19	0 25	66	.379				32	50			86	1.6	34	14			1	82	0.0
Dupont, David 2010-12 33 49 3 14 .214 3 9 .333 1 2 .500 3 8 0.2 4 3 Durham, Archie 1930-31 1 0	Edwards, Ben Edwards, Paul Egbuna, Toby Eggleston, Don Ellington, Wayne	1929-32 2015-16 1968-71 2006-09	16 55 115	19	0 25 616	66 1331	.379 .463	229	577	.397	32 233	50 288	.809	126	86 469	1.6 4.1	34 168	14 258	175	14	109	82 1694	1.5 14.7
Dupont, David 2010-12 33 49 3 14 .214 3 9 .333 1 2 .500 3 8 0.2 4 3 Durham, Archie 1930-31 1 0	Edwards, Ben Edwards, Paul Egbuna, Toby Eggleston, Don Ellington, Wayne Ellis, Caleb	1929-32 2015-16 1968-71 2006-09 2018-20	16 55 115 30	19 3 3278 42	0 25 616 5	66 1331 9	.379 .463 .556	229	577	.397	32 233 1	50 288 3	.809	126	86 469 4	1.6 4.1 0.1	34 168 2	14 258 1			1 109 3	82	1.5

Train, power 1918-21 27 2 3	PLAYER	YEAR	GP	MIN	FG	FGA	PCT	3FG	ATT	PCT	FT	FTA	PCT	OFF	REB	AVE	PF	Α	TO	В	ST	PTS	AVE
Training May 1911 2 5 5 5 5 6 6 7 1 1000 6 1 1 2 0 1 1 1 1	Elstun, Doug						.250	0	0	_			100.0		0	0.0	1	0	2	0	0		0.3
Company Comp																							
speet Charles 2004-05 22 26 5 8 628 1 100 1 3 333 2 5 02 4 2 5 0 1 2 0 1 2 0 3 6 3 1 2 0 1 4 0 1 4 0 1 4 0 2 4 1 1 4 0 1 4 0 1 4 0 2 0 1 4 0 2 0 0 0 0 0 0 0 0											_												2.0
sevent, in 1999-01 28 52 3 3 10 300 0 0 - 8 9 889 4 18 0.6 11 2 4 1 0 14 0.7 14							COF	1	1 1	100.0	_		222	2		0.0	1				1		
perent just 2001.02 9 15 3 7 A229 0 1 0 2 2 1000 3 10 1 1 0 0 0 1 0 2 8 1000 Territorin Name 1 990 69 130 7 A229 0 1 0 5 0 0 5 17 6707 4 111 7 0 4 13 7 7 1 1 1 1 0 2 8 1 1 1 1 1 1 1 1 1 1 1 1 1 1 1 1 1 1																							
Schriebe, Weech 1966 84 38 764 46 98 421 0 5 0 25 37 676 43 111 7.9 44 13 78 79 18 108 15 15 15 16 16 16 16 16 16 16 16 16 16 16 16 16								_									_						
Friedrick Start P. 1980-84 UID 431 89 191 A988 1 5 700 35 58 603 84 0.8 53 35 44 5 13 154 UID 431 A988 1 5 700 35 58 603 84 0.8 53 35 44 5 13 154 UID 431 A988 1 5 700 35 58 603 84 0.8 53 35 44 5 13 154 UID 431 A988 1 5 700 35 58 603 84 0.8 53 35 44 5 13 154 UID 431 A988 1 5 700 35 58 603 84 0.8 53 35 4 4 5 13 154 UID 431 A988 1 5 10 0 0 0 0 0 0 0 0 0 0 0 0 0 0 0 0																							2.8
sarie, flower 2000 6 81 0 2 000 0 0 - 0 0 - 1 2 0.3 0 0 0 0 0 0 0 0 0 0 0 0 0 0 0 0 0 0	Exum, Cecil																						1.5
	Farleigh, Stuart	1928-30	4		1						0											2	0.5
- remoster, fraink 1940-94 2	Farris, Duwe		6	81			.000	0	0	_	_		-	1	2	0.3	0	0	0	0	0		0.0
Ferrer, Julian 1927-28 4 0 0 0 0 0 0 0 0 0	Fearrington, James										_												0.0
reten, Jased 2017-18					_																		0.0
retent, Reymond 2002-05 101 347							207	11	2.5	214	_		667	2	20	0.0	11	2.5	0.4		0		
rieds, John 945-46 8 2																							
impletin, Neil 2001-02 1 4 0 2 0 0 0 - 0 0 - 1 1, 0 0 0 1 0 0 0 0 0 0 0 0 0 0 0 0 0							.423	1/4	404	.373		333	./31	03	417	4.1	233	037	301	21	191		
Select Nike 1945-46 8							0	0	0			0			1	1.0	0	0	1	0	0		
Time Jack 194344 27											_					1.0							0.1
District	Fitch, Jack										31											151	5.6
February 1985-184 2 0 0 0 0 0 0 0 0 0	Fitzsimmons, Owen	1915-16	5	,	1																		0.4
regier, Feldie 1967-70 91 174 436 399 75 117 641 152 1.7 162 199 423 462 670, Philip 1974-78 123 865 1640 527 185 650 1974. Philip 1974-78 123 865 1640 527 185 650 1974. Philip 1974-78 123 865 1640 527 185 650 1974. Philip 1974-78 123 865 1640 527 185 185 185 185 185 185 185 185 185 185	Fleming, Charles	1913-14	2)																		0	0.0
From the content of t	Fletcher, Ralph																						1.6
Tode, sloseph 1999-01 69 2340 479 1055 454 111 302 366 221 278 810 99 399 58 18 82 10 169 27 121 1290 187 105 105 105 105 105 105 105 105 105 105	Fogler, Eddie																				1.00		4.6
Finester, Browdes 2004-06 5 9 0 1 0 0 0 - 1 3 333 1 0.2 4 1 1 0 2 1 0.2 Finester, Rick 1987-91 10 3180 633 12 181 153 94 388 284 375 757 594 4.2 42 233 334 419 1703 12.2 Finester, Brown 2005-09 10 10 10 15 66 227 4 20 200 18 26 692 1 20 1.3 18 26 19 0 7 52 3.3 Finester, Brown 2005-09 10 1993 143 389 384 71 282 3.37 40 71 648 39 186 17 128 132 14 78 402 37 Finestern, Ellis 3941-43 20 20 44 24 391 6 18 333 1 6 500 16 40 0.6 24 15 22 1 3 10 2 Finestern, Ellis 3941-43 20 20 20 20 20 20 20 2	Ford, Phil							111	200	200									100				
Fig. Fig. 1987-9 140 3 80 6 33 122 5 88 5 3 94 3 88 284 3/5 757 594 4 .2 405 3 23 3 39 44 197 1703 12.7											221			99				210				1290	
France, Jeremelh 2019-20 16 217 18 66 227 4 20 200 18 26 692 1 20 1.3 18 26 19 0 7 52 33 1 1 2 10 7 7 692 33 1 1 2 10 7 7 692 33 1 1 2 10 7 7 692 33 1 1 2 10 7 7 8 402 37 1 1 1 1 1 1 1 1 1 1 1 1 1 1 1 1 1 1								_			204							333				1702	
Framer, Bobby 2005-09 109 1993 443 393 364 70 228 307 46 71 648 39 186 1.7 128 261 132 14 78 402 3.7														1									
Trederick, Brid 1995-99 70 284 16 42 381 6 18 333 8 16 500 16 40 0.6 24 15 22 1 3 46 0.7														30 T									
Freedman, Ellis 1941-43 40 44																							
Fig. 1. 1965-68 23 15 29 5.17 5 8 6.25 13 0.6 12 35 1.5 0.0 0.0 0.0 0.0 0.0 0.0 0.0 0.0 0.0 0							.501	- 0	10	.000		10	.500	10		0.0		10					
Taller, Walter 1914-15 2 0 0 0 0 0 0 0 0 0							.517					8	.625		13	0.6	12						1.5
Salashtal, Billy							.017						.020			0.0	1						0.0
Salagher, James 2009-10 12 19 0 1 0 0 0 - 0 1 0 1 0 1 3 0.3 1 2 0 0 1 0 0 0 0 4 84 81.9 Sauntett, Tom 1964-67 79 238 538 442 68 895 716 202 2.6 148 544 6.9 Sauntett, Tom 1964-67 79 238 538 442 68 895 716 202 2.6 148 544 6.9 Sauntett, Tom 1964-67 79 85 8			_	-	_						_											_	
Sarvin, Dick 1944-45 25 19 10 10 10 10 10 10 10	Galantai, Billy	1962-64	32		32	79	.405				27	39	.692		69	2.2	45					91	2.8
Sauntlett, Tom 1964-67 79 238 538 442 68 95 716 202 2.6 148 544 6.9	Gallagher, James	2009-10	12	19	0	1	0	0	0	_	0	1	0	1	3	0.3	1	2	0	0	1	0	0.0
Sersten, Bobby 1939-42 77 85 96 96 62 72 28 80 525 92 92 46 478 28 72 12 29 7 24 28 36 17 26 17 27 27 28 28 36 17 27 27 28 36 17 28 37 38 31 37 34 426 50 63 307 198 285 695 20 543 3.8 23 275 215 31 56 874 61 31 31 31 426 50 63 307 198 285 695 20 543 3.8 23 275 215 31 56 874 61 31 32 32 32 32 32 32 3	Garvin, Dick	1944-45	25	,	19						10											48	1.9
Seth Ed. 1992-96 62 232 42 80 525 0 2 0 2 2 66 478 28 72 1.2 29 7 24 2 8 106 1.7	Gauntlett, Tom	1964-67					.442					95	.716		202	2.6	148						6.9
Simyard, Marcus 2005-10 143 3361 313 734 ,426 50 163 ,307 198 285 ,695 220 543 3,8 223 275 215 13 156 874 6.1 joingle, Dale 1 968-71 73 60 148 ,405 103 58 ,741 72 1.0 48 67 163 220 3162, Jasce, Jason 1932-35 54 90 103 58 ,741 72 1.0 48 67 263 35 5.2 Jasce, Jason 1932-35 54 90 103 58 ,741 72 1.0 48 67 263 35 5.2 Jasce, Jason 1932-35 54 8 4 19 ,211 8 8 14 ,571 14 1.8 17 16 2.0 3005dn, Robert 1913-14 2 5 5 0 0 162 320 320 320 320 320 320 320 320 320 32	Gersten, Bobby																						2.7
Jiapple, Dale 1968-71 73 60 148 405 43 58 741 72 1.0 48 67 1.63 2.2 Jalanea, George 1938-41 71 479 233 103 103 103 103 105 Jalanea, George 1938-41 71 479 233 10 105 105 Jalanea, George 1938-45 8 4 19 211 8 14 571 14 1.8 17 16 2.0 Jacobson, Robert 1913-14 2 5 0 0 0 0 0 0 0 0 0	Geth, Ed							_															1.7
Sizee, Jason 1932-35 54 90 103 283 5.2 51 103 283 5.2 119 16.8 119 119 16.8 119 119 16.8 119 119 16.8 119 1								50	163	.307				220					215	13	156		
Slamack, George 1938-41 71							.405					58	./41		/2	1.0	48	6/					
Slancy, Gene 1953-54 8																							
Sodowin, Faral 194-14 2 5 5 6 9 30 300 15 17 882 17 1.1 20 33 2.1 2.1 3.3						10	211					1./	571		1/	1.8	17						
Soddwin, Frank 1954-55 16 9 30 300 15 17 882 17 1.1 20 33 2.1							.211						.5/1		14	1.0	17						
Starlam, Tom 1921-23 10							.300				_		882		17	1.1	20						
Standing Elliott 1916-17 9 39 39 21 39 30 30 30 30 30 30 30					_						_						1						0.2
Trant, Damion 2002-05 28 145 11 36 306 0 0 - 8 14 571 20 35 1.2 26 0 16 15 2 30 1.0 arraves, Mill 2007-10 92 1284 173 484 381 102 276 370 65 83 783 96 270 2.9 112 59 67 12 35 513 5.6 arraves, Mill 2007-10 92 1284 50 167	Grandin, Elliott	1916-17	9)	39						21											99	11.0
Sizeen, Danny 2005-09 145 2889 491 1079 455 184 491 375 202 239 845 204 590 4.1 277 256 209 155 160 1368 9.4	Grant, Damion	2002-05	28	145			.306	0	0	_	8	14	.571	20	35	1.2	26	0	16	15	2	30	1.0
Steen Minton 1921-24 50 167 14 348 7.0 348 7.0	Graves, Will															2.9						513	5.6
Sizeene, Hilliard 1954-56 18	Green, Danny					1079	.455	184	491	.375			.845	204	590	4.1	277	256	209	155	160		9.4
Sizene, Johny 1929-30 15 25 9 9 9 9 9 9 9 9 9	Green, Winton																						7.0
Sizemen							.250						.273		15	0.8	7						0.6
Sirible, Dixon 1965-66 5 6 13 .462 1 1 1.000 13 2.6 0 13 2.6 0 36 1.8 2.6 inflifth, Robert 1918-20 20 18 0 36 1.8 36 1.8 36 inflifth, Robert 1918-20 20 18 0 36 1.8 36 1.8 36 inflifth, Robert 1918-20 20 18 0 27 .370 5 9 .556 18 1.5 in 25 2.1 370 25 2.1 370 5 9 .556 18 1.5 in 25 2.1 370 370 5 9 .556 18 1.5 in 25 2.1 370 370 5 9 .556 18 1.5 in 25 2.1 370 370 370 370 370 370 370 370 370 370							050	_					4.4.4		10	0.5	-			- 1			
Sirfith, Robert 1918-20 20								U	U	_								U	3	1	U		
Scrimaldi, Vince 1950-53 81							.462						1.000		13	2.6	0						
Groul, Stain 1956-57 12 10 27 .370 5 9 .556 18 1.5 10 25 2.1 arubar, Dick 1966-69 92 343 722 .475 230 335 .687 289 3.1 225 80 916 10.0 25 2.1 arubar, Dick 1966-69 92 343 722 .475 29 139 3.0 29 139 3.0 20 20 20 20 20 20 20 20 20 20 20 20 20							336																
Strubb, Foy 1935-89 92 343 722 .475 230 335 .687 289 3.1 225 80 916 10.0												9	.556		18	1.5	10						2.1
Sarubb, Foy 1935-38 47 55 29 3.00 0.00 3.0	Grubar, Dick																	80					10.0
Surganus, Ransom 1927-28 1	Grubb, Foy																						3.0
Ackney, Bunn 1924-27 61 319 5.2 Hackney, Rufus 1926-29 68 Hairston, P.J. 2011-13 71 1286 220 567 .388 127 364 .349 140 175 .800 93 228 3.2 118 74 66 20 57 707 10.0 Hale, Steve 1982-86 131 3176 359 690 .520 5 17 .294 230 283 .813 291 2.2 293 503 263 7 164 953 7.3 Hamilton, Jim 1946-47 27 127 55 309 11.1 Hanby, Howard 1920-21 20 40 0 Hanners, Dave 1973-76 65 26 59 .441 10 22 .455 35 0.5 15 38 1 21 62 1.0 Harris, Anthony 2019 21 235 31 65 .477 7 23 .304 16 25 .640 9 21 1.0 26 23 13 0 13 85 4.0 Harris, Bucky '30-31, 32-35 37 25 14 Harrison, Billy 1963-64 2 1 2 .500 0 0 0 0 0 0 0 0 0 0 0 0 0 0 0 0 0	Gurganus, Ransom																						0.0
Hackney, Rufus 1926-29 68	Gwynn, John		4																				1.0
Hackney, Rufus 1926-29 68	Hackney, Bunn	1924-27	61																			319	5.2
Hairston, P.J. 2011-13 71 1286 220 567 388 127 364 349 140 175 800 93 228 3.2 118 74 66 20 57 707 10.0 10.0 10.0 10.0 10.0 10.0 10.0	Hackney, Rufus																						6.7
Hale, Steve 1982-86 131 3176 359 690 .520 5 17 .294 230 283 .813 291 2.2 293 503 263 7 164 953 7.3 Hamilton, Jim 1946-47 27 127 55 309 11.4 Hanby, Howard 1920-21 20 40 0 0 80 4.0 Hanners, Dave 1973-76 65 26 59 .441 0 22 .455 35 0.5 15 38 1 21 62 1.0 Harris, Anthony 1927-30 42 52 17 10 6 12 2 .500 10 0 18 28 .643 33 0.6 26 24 31 0 12 96 1.6 Harris, Kenny 1989-91 59 222 33 89 .371 12 40 .300 18 28 .643 33 0.6 26 24 31 0 12 96 1.6 Harrison, Ray 1972-74 50 153 298 .513 36 5 3.679 81 1.6 96 132 342 6.8 Harris, Clark '42-43, 47-48 23 8.8 Harris, Har	Hairston, P.J.			1286	220	567	.388	127	364				.800	93	228	3.2	118			20	57		10.0
Hamilton, Jim 1946-47 27 127 55 309 11.4 Hanby, Howard 1920-21 20 40 0 0 80 4.0 Hanners, Dave 1973-76 65 26 59 .441 10 22 .455 35 0.5 15 38 1 21 62 1.0 Hansbrough, Tyler 2005-09 142 4394 939 1752 .536 12 38 .316 982 1241 .791 482 1219 8.6 348 154 297 65 180 2872 20.2 Harriden, Chuck 1939-41 17 10 6 8 12 17 10 10 10 10 10 10 10 10 10 10 10 10 10	Hale, Steve				359																		7.3
Hanes, John 1910-11 8 10	Hamilton, Jim	1946-47	27	<u>'</u>	127						55												11.4
Hanners, Dave 1973-76 65 26 59 .441 10 22 .455 35 0.5 15 38 1 21 62 1.0 1.0 1.0 1.0 1.0 1.0 1.0 1.0 1.0 1.0	Hanby, Howard																						4.0
Hansbrough, Tyler 2005-09 142 4394 939 1752 .536 12 38 .316 982 1241 .791 482 1219 8.6 348 154 297 65 180 2872 20.2 Harnden, Chuck 1939-41 17 10 6 25 .640 9 21 1.0 26 23 13 0 13 85 4.0 12 12 12 12 12 12 12 12 12 12 12 12 12	Hanes, John																						2.5
Harnden, Chuck 1939-41 17 10 6 26 1.5 Harnden, Chuck 1939-41 17 10 6 26 1.5 Harris, Anthony 2019- 21 235 31 65 .477 7 23 .304 16 25 .640 9 21 1.0 26 23 13 0 13 85 4.0 Harris, Bucky '30-31, 32-35 37 25 14 Harris, Kenny 1989-91 59 222 33 89 .371 12 40 .300 18 28 .643 33 0.6 26 24 31 0 12 96 1.6 Harrison, Billy 1934-35 4 0 0 0 0 0 0 0 0 0 0 0 0 0 0 0 0 0 0	Hanners, Dave													400					00-				1.0
Harper, Puny 1927-30 42 52 17 3 304 16 25 .640 9 21 1.0 26 23 13 0 13 85 4.0 12 4arris, Bucky '30-31, 32-35 37 25 14 50 4arris, Kenny 1989-91 59 222 33 89 .371 12 40 .300 18 28 .643 33 0.6 26 24 31 0 12 96 1.6 4arrison, Billy 1934-35 4 0 0 0 0 0 0 0 0 0 0 0 0 0 0 0 0 0 0	Hansbrough, Tyler						.536	12	38	.316			.791	482	1219	8.6	348	154	297	65	180		20.2
Harris, Anthony 2019- 21 235 31 65 .477 7 23 .304 16 25 .640 9 21 1.0 26 23 13 0 13 85 4.0 Harris, Bucky '30-31, 32-35 37 25 14 14 5 64 1.7 Harris, Kenny 1989-91 59 222 33 89 .371 12 40 .300 18 28 .643 33 0.6 26 24 31 0 12 96 1.6 Harrison, Billy 1934-35 4 0	Harnden, Chuck																-						1.5
Harris, Bucky '30-31, 32-35 37 25 14 64 1.7 Harris, Kenny 1989-91 59 222 33 89 .371 12 40 .300 18 28 .643 33 0.6 26 24 31 0 12 96 1.6 Harrison, Billy 1934-35 4 0 0 0 0 0 0 0 0 0 0 0 0 0 0 0 0 0 0							4==	_						_	•		-		4.5				2.9
Harris, Kenny 1989-91 59 222 33 89 .371 12 40 .300 18 28 .643 33 0.6 26 24 31 0 12 96 1.6 Harrison, Billy 1934-35 4 0 0 0 0 0 0 0 0 0 0 0 0 0 0 0 0 0 0							.477	7	23	.304			.640	9	21	1.0	26	23	13	0	13		4.0
Harrison, Billy 1934-35 4 0 0 Harrison, Bill 1963-64 2 1 2 .500 0 0 0 0 0 0 2 2 1.0 Harrison, Ray 1972-74 50 153 298 .513 36 53 .679 81 1.6 96 132 342 6.8 Harry, Eric 1974-76 12 2 7 .286 3 4 .750 8 0.7 1 1 7 0.6 Hartley, Dick 42-43, 47-48 23 83 36 36 202 8.8							271	10	40	200			640		22	0.0	00	0.4	21		1.0		
Harrison, Bill 1963-64 2 1 2 .500 <							.3/1	12	40	.300			.643		33	0.6	26	24	31	U	12		
Harrison, Ray 1972-74 50 153 298 .513 36 53 .679 81 1.6 96 132 342 6.8 Harry, Eric 1974-76 12 2 7 .286 3 4 .750 8 0.7 1 1 7 0.6 Hartley, Dick '42-43, 47-48 23 83 36 202 8.8							500								^	0.0	2						
Harry, Eric 1974-76 12 2 7 .286 3 4 .750 8 0.7 1 1 7 0.6 Hartley, Dick '42-43, 47-48 23 83 36 202 8.8													679					132					
Hartley, Dick '42-43, 47-48 23 83 36 202 8.8																							
							.200						., 50			5.7	1						8.8\
	Harvell, Billy	1924-26			- 55						- 55											4	1.0

PLAYER	YEAR	GP	MIN	FG	ECA	PCT	3FG	ATT	PCT	ET	ETA	PCT	OFF	DED	AVE	PF	^	TO	В	ST	рте	AVE
Hassell, Pud	1963-65	23	MIN	10	FGA 27	.370	Sru	ATT	PUI	FT 3	FTA 8	.375	UFF	REB 22	1.0	18	Α	10	D	31	PTS 23	1.0
Hassell, Ray	1963-66	50		37	80	.463				18	30	.600		38	0.8	50					92	1.8
Hatchell, Van	2010-11	11	16	0	5	0	0	4	0	1	2	.500	1	4	0.4	2	1	2	0	0	1	0.1
Hathaway, Bill	1956-57	15		16	48	.333				10	24	.417		75	5.0	10					42	2.8
Hayes, Bill	1930-31	1		0						0											0	0.0
Hayes, Robert	1927-28	1	0015	0	0.40	607	_			0	554	504	000			0.45	110	000	004	47	0	0.0
Haywood, Brendan	1997-01	141	3315	541	849	.637	0	0		329	554	.594	323	839	6.0	345	118	223	304	47	1411	10.0
	-43, 45-47 1941-44	58 60		16 71						32											54 174	0.9 2.9
Hayworth, Lewis Henderson, Will	1941-44	60		0	4	0				2	4	.500		0	0.0	2					2	0.3
Hendlin, Harry	1930-31	2		1	- 4	0				0	- 4	.300		0	0.0						2	1.0
Henry, David	1930-33	31		9						2											20	0.6
Hensley, Marty	1986-89	41	128	16	37	.432	0	1	0	16	27	.593		27	0.7	16	2	13	3	5	48	1.2
Henson, John	2009-12	109		475	955	.497	5	24	.208	169	350	.483	269	885	8.1	159	108	166	279	68	1124	10.3
Hicks, Isaiah	2013-17	151	2441	420	735	.571	1	6	.167	271	374	.725	221	546	3.6	370	100	159	79	50	1112	7.4
Hines, Wilmer	1930-33	58		186						58											430	7.4
Hirsch, Sid	1930-31	2		1						0											2	1.0
Hite, Ray	1971-74	86		42	92	.457				38	53	.717		55	0.6	51	73				122	1.4
Hodges, Luther	1916-19	4		0						0											0	0.0
Hoffman, Brad	1972-75	90		197	402	.490				69	83	.831		76	0.8	123	205				463	5.1
Holden, Bill	1925-26	4		1.0																	2	0.5
Holding, Clem	1914-16	10	1.5	10	11	455				0		CC7			0.2	0	1				20	2.0
Holland, Gehrmann	1956-59	20		5	11	.455				0	3	.667		6	0.3	8	1				12	0.6
Holland, Woody Holley, Jesse	1938-39 2003-05	2 25	54	<u>0</u> 8	20	.400	1	5	.200	7	14	.500	1	13	0.5	13	5	6	2	5	24	0.0
Holmes, Jonathan	1999-03	76	293	16	41	.390	12	28	.429	13	15	.867	3	34	0.5	24	42	23	0	<u>5</u>	57	0.8
Homewood, Rov	1912-16	15	233	11	71	.550	14	20		0	10	.507		J-t	J. *		74	20	U		22	1.5
Hooker, C.J.	2003-05	34	62	10	22	.455	0	0		2	13	.154	9	19	0.6	4	5	4	1	4	22	0.6
Howard, Jimmy	1938-41	72		173			Ť			40			Ť			Ė		· ·		· ·	386	5.4
Howell, Harry	1924-25	_ 1		0						0											0	0.0
Howell, Lee	1930-31	1		0						0											0	0.0
Huband, Kim	1969-72	75		147	292	.503				95	112	.848		144	1.9	94	81				389	5.2
Hubert, Desmond	2011-15	113	731	36	73	.493	0	0	-	12	53	.226	74	153	1.4	80	14	35	50	12	84	0.7
Hudock, Jim	1959-62	61		206	444	.464				148	228	.649		398	6.5	160					560	9.2
Huffman, Brandon	2017-20	70	217	40	69	.580	0	0	_	16	33	.485	35	78	1.1	34	3	15	14	2	96	1.4
Hughes, Lester	1945-46	26		18						8											44	1.7
Hunter, Curtis	1982-87	121	1431	201	357	.563	2	5	.400	104	148	.703		185	1.5	153	155	111	3	67	508	4.2
Hutchins, Jim	1934-35	1		0						0											0	0.0
Hutchinson, Jenks	1929-30	12	71	21	21	.429	2	5	.400	10	14	714		7	0.2	6	17	10	0	1	46 30	3.8
Hyatt, Rodney	1986-88	28	71	9	21	.429		5	.400	10	14	.714		/	0.3	0	17	10	U	1	30	1.1
Iannarella, Mike	1963-64	3		0	1	0				0	0	_		0	0.0	1					0	0.0
iainiaicha, wiike	1303 04	0		O	_	O				U	Ü			O	0.0	1					0	0.0
Jackson, Justin	2014-17	118	3429	615	1341	.459	168	496	.339	228	320	.713	181	481	4.1	179	314	162	45	76	1626	13.8
James, Joel	2012-16	135	1188	124	273	.454	0	0	_	47	75	.627	117	309	2.3	169	18	73	30	14	295	2.2
Jamison, Antawn	1995-98	104	3478	787	1364	.577	8	27	.296	392	635	.617	376	1027	9.9	256	93	183	85	93	1974	19.0
Jamison, Roger	1971-72	5		2	8	.250				0	1	0		0	0.0	0	1				4	0.8
Jenkins, Joe	1987-88	15	48	7	11	.636	0	0	_	0	0	_		12	0.8	3	4	3	0	2	14	0.9
Johnson, Brice	2012-16	148		714	1242	.575	0	0	_	288	407	.708		1035	7.0	369	133	188	163	111	1716	11.6
Johnson, Cameron	2017-19	62	1840	324	682	.475	143	348	.411	140	169	.828	109	329	5.3	98	146	81	15	61	931	15.0
Johnson, Earl	1963-64	1		0	0					0	0			0	0.0	1					0	0.0
Johnson, John	1913-16	42	F0	47	1.4	400	-	_	111	62		1 000	1		0.5	-	1	_	1	1	156	3.7
Johnson, Puff	2020 - 1923-24	14	59	6	14	.429		9	.111	2	2	1.000		7	0.5	5	- 1	2			15	1.1
Johnson, Troy Johnson, Will	1923-24	12 107	960	- <u>8</u> - 58	152	.382	30	85	.353	61	83	.735	59	158	1.5	95	60	45	2	10	18 207	1.5
Johnston, Donn	1970-73	96	900	161	308	.523	30	00	.333	47	<u>65</u> 75	.627	39	219	2.3	102	149	45		10	369	3.8
Johnston, D.J.	2010-11	13	21	2	8	.250	0	1	0	0	0	.027	2	8	0.6	0	149	1	1	0	4	0.3
Jones, Bobby	1971-74	92		522	859	.608	- 0			220	343	.641		817	8.9	239	285				1264	13.7
Jones, Dan	1931-32	8		2	000	.000				0	<u> </u>	.0+1		017	0.5	203	200				4	0.5
Jones, Harry	1960-62	15		3	13	.231				0	6	0		12	0.8	11					6	0.4
Jordan, Jim	1944-46	61								109											693	11.4
Jordan, Michael	1981-84	101		720	1333	.540	34	76	.447	314	420	.748		509	5.0	271	181	200	71	169	1788	17.7
Karl, George	1970-73	94		494	964	.512				305	391	.780		279	3.0	278	394				1293	13.8
Katz, Art	1961-64	21		6	13	.462				6	10	.600		31	1.5	16					18	0.9
Kaveny, Paul	1933-36	54		90	750					20	4.00			000	0.0	000					200	3.7
Kearns, Tommy	1955-58	80		311	752	.414	1.0	FO	200	308	463	.665	0.5	238	3.0	202	0.1	27		1.0	930	11.6
Keeling, Christian	2019-20	33	632	86	200	.430	16	50	.320	24	32	.750	25	93	2.8	53	21	37	6	16	212	6.4
Keesler, Ed	1914-15	1		0						0											<u>4</u> 0	4.0 0.0
Kendall, Bloomfield Kenny, Eric	1930-31 1978-81	3 72		23	48	.479				20	33	.606		48	0.7	25	12		0	9	66	0.0
Kepley, Dick	1957-61	74		224	557	.402				141	203	.695		498	6.7	188	38		U	3	589	8.0
Kessler, Walker	2020-21	29	254	52	90	.578	1	Δ	.250	22	41	.537	45	94	3.2	35	9	16	25	15	127	4.4
King, Clyde	1944-45	2		5	50	.570		-		0	71	.557	73	J+	٥.८	- 55		10	23	10	10	5.0
Kittrell, Tom	1919-20	1		0						0											0	0.0
Knox, Justin	2010-11	37	534	63	120	.525	0	0	_	43	67	.642	40	118	3.2	70	13	42	12	8	169	4.6
Kocornik, Dick	1953-54	15		7	17	.412				8	23	.348		21	1.4	25	-				22	1.5
Kohler, Norm	1946-48	48		137						90											364	7.6
Koonce, Don	1923-24	6		1						0											2	0.3
Kornegay, Bob	1940-41	2		0						0											0	0.0
Krafcisin, Steve	1976-77	29		29	58	.500				25	35	.714		43	1.5	34	10		5	6	83	2.9
Krause, Dieter	1960-63	32		20	41	.488				15	34	.441		48	1.5	31					55	1.7
Kuester, John	1973-77	121		251	521	.482				146	193	.756		169	1.4	236	370			118	648	5.4
Kupchak, Mitch	1972-76	119		651	1110	.586				309	465	.665		1006	8.5	291	160		32	15	1611	13.5
Landing Co. 85, 11	1000.00	_	^	_		_	_	_		_	_	^			0.1	_					_	~ ~
Laczkowski, Matt LaGarde, Tommy	1999-00	102	9	0	620	0	0	0	_	0	2 2 2 5 9	762		1	0.1	2	00		1.0	4.4	1007	0.0
LAVALUE TOURTHY	1973-77	102		367	630	.583				273	358	.763		545	5.3	280	82		46	44	1007	9.9

PLAYER	YEAR	GP	MIN	FG	FGA	PCT	3FG	ATT	PCT	FT	FTA	PCT	OFF	REB	AVE	PF	Α	то	В	ST	PTS	AVE
Landry, Pearce	1992-95	56		54	121	.446	24	67	.358	27	33	.818	24	62	1.1	58	65	39	3	20	159	2.8
Lang, Kris	1998-02	128		576	1078	.534	0	1	0	240	387	.620	219	678	5.3	278	74	206	92	81	1392	10.9
Larese, York	1958-61	72		468	1057	.443	110	070	400	351	441	.796		407	5.7	206	73	010	1.0	104	1287	17.9
Lawson, Ty	2006-09 2020 -	105 7		463 3	896 4	.517 . 750	112	278	.403	337 0	432 0	.780	65 1	303 2	2.9 0.3	205 0	608 0	219 1	10 0	184 0	1375 6	13.1
Lebo, Creighton Lebo, Jeff	1985-89	133		524		.479	211	493	.428	308	367	.839	- 1	327	2.5	284	580	263	 7	159	1567	0.9 11.8
Lee, P.A.	1941-42	1	4040	0	1033	.473	211	433	.420	0	307	.000		327	2.5	204	300	203		133	0	0.0
Leonard, Clyde	1930-31	2		1						0											2	1.0
Lewis, Bobby	1964-67	83		662	1355	.489				512	660	.776		510	6.1	194					1836	22.1
Lewis, Wray	1940-42	16		3						3						ļ					9	0.6
Lifson, Al	1951-55	90		477	1211	.394	_			368	110	500		154	3.9	147					1322	14.7
Likins, Paul Lineberger, Henry	1953-55 1921-24	40 15		64	216	.296	-			69	119	.580		318	8.0	105					197 2	4.9 0.1
Lineberger, Joe	1930-32	3		0						0											0	0.0
Lipfert, Bailey	1917-21	52		142						2											286	5.5
Little, Crowell	1936-37	13		4						3											11	0.8
Little, Greg	2007-08	10		2	11	.182	1	6	.167	0	0	_	2	5	0.5	3	2	1	0	0	5	0.5
Little, Nassir	2018-19	36		131	273	.480	14	52	.269	77	100	.770	58	167	4.6	59	24	48	19	19	353	9.8
Long, Al	1953-54	16		8	36	.222	-			8	18	.444		15	0.9	13					24	1.5
Long, Cyrus Long, Meb	1910-14 1912-16	11 61		11 256			-			241											753	2.0 12.3
Long, Morrie	1932-34	30		34			-			14											82	2.7
Longest, Cecil	1931-32	1		0						0											0	0.0
Longest, Ed	1929-30	4		0						2											2	0.5
Loock, Bill	1940-41	1		1						0											2	2.0
Lotz, Danny	1956-59	67		37	119	.311				41	76	.539		143	2.1	97	10				115	1.7
Lougee, Edgar	1942-43	16		13						7											33	2.1
Loughran, George	1914-15 2020 -	1 29		0 104	329	.316	24	128	.266	63	70	.808	11	75	2.0	60	104	01	10	34	0 305	0.0 10.5
Lutz, Loren	1975-76	29		0	<u>329</u>	.316	34	120	.200	0	78	.000	11	75	2.6 0.0	62	0	91	10	1	303	0.0
Lynch, George	1989-93	140		711	1369	.519	11	32	.344	314	482	.651	249	1097	7.8	386	233	318		241	1747	12.5
Lynch, Peter	1916-19	28		126						93											345	
Lynn, Clyde	1994-96	28	66	4	20	.200	3	13	.231	4	6	.667	3	8	0.3	12	4	5	0	4	15	0.5
	0017.10	1.0	. 10		0	000			000		0				0.1			•		•		0.0
Ma, Kane	2017-18	124		510	902	.333	0	1	.000	0	246	- 662	0	175	0.1	100	217	210	0	100	1206	0.2
Madden, Kevin	1985-90	134		519	893	.581	29	84	.345	229	346	.662		475	3.5	199	217	210	35	100	1296	9.7
Maddie, Bud 1950- Makkonen, Timo	51, 52-54 1981-84	61 41		225	645 16	.349	0	0		212	348 25	.609 .560		25	0.6	21	4	17	5	1	662 20	10.9 0.5
Mahler, Carl	1921-23	26		35	10	.100	- 0			0		.300		23	0.0	21	-	17			70	2.7
Manley, Sterling	2017-21	58		100	176	.568	0	0	_	65	98	.663	64	187	3.2	69	15	44	35	6	265	4.6
Manor, James	2012-14	20		5	17	.294	2	8	.250	0	0	_	2	5	0.3	2	1	0	1	1	12	0.6
Manuel, Jackie	2001-05	126	2808	282	631	.447	48	170	.282	173	301	.577	183	429	3.4	335	229	204	65	149	785	6.2
Markham, Bill	1930-33	25		10						4											24	0.9
Markin, Walter	1944-45	25		26			_			10											62	2.5
Marks, Dan	1941-43 1928-31	31 72		33 153			-			75											77 381	2.5 5.3
Marpet, Artie Marshall, Kendall	2010-12	73		181	407	.445	48	132	.364	113	163	.693	12	171	2.3	106	581	193	9	83	523	7.2
Martin, Warren	1981-86	119		256	431	.594	0	0	504	158	233	.678	12	452	3.8	265	78	160	190	33	670	5.6
Massey, Moulton	1915-16	5		12	101	.031				0	200	.070		102	0.0	200	, 0	100	130	- 00	24	4.8
Mathes, Al	1937-40	35		43						20											106	3.0
May, David	1987-89	35	66	3	7	.429	0	1	0	2	7	.286		14	0.4	9	8	6	0	2	8	0.2
May, Sean	2002-05		2137	442	862	.513	0	11	0	329	459	.717	267	771	10.0	188	113	184			1213	15.8
Maye, Luke	2015-19	141		542	1179	.460		288	.361	204	302		287	942	6.7	274	220	180	68	77	1392	9.9
McAdoo, James M McAdoo, Robert	2011-14 1971-72	108		467 243	1044 471	.447	0	9	.000	298 118	524 167		232	640 312	5.9	229 83	111 72	173	58	132	1232 604	11.4 19.5
McAdoo, Ryan	2019-	19		0		.000	0	2	.000	1 10	2	.707 .500	1	2	0.1	3	2	1	0	0	1	0.1
McCabe, Gerry	1953-56	40		33	100	.330	Ů		.000	15	28	.536		57	1.4	55				81	2.0	0.1
McCants, Rashad	2002-05		2865	614			221	533	.415	272	377	.721	147	398	4.1	237	204	220	61	145	1721	17.6
McCachren, Bill '36	-37, 38-39	44		90						44											224	5.1
McCachren, Dave	1931-34	57		61						47											169	2.9
	1940-43	44		22						8											52	1.2
McCachren, Jim McComb, Ken	1933-36 1960-61	72 15		138 25	49	.510				65 4	20	.200		62	4.1	43					341 54	4.7 3.6
McDonald, Leslie	2009-14		2122	287	786	.365	147	442	.333	120	173	.694	76	238	1.9	209	115	96	12	54	841	6.7
McDonald, Monk	~~~~±+	120		147	700	.505	14/	774	.555	44	173	.034	70	200	1.3	203	110	50	12	J+	338	4.3
	1920-24	78)																		252	6.0
McDonald, Sam	1920-24 1922-25	78 42		117																		
McDonald, Sam McDuffie, Mac	1922-25 1916-17	42 9		40						20											100	11.1
McDonald, Sam McDuffie, Mac McInnis, Jeff	1922-25 1916-17 1993-96	42 9 100	2745	40		.459	138	348	.397	184	256	.719	63	277	2.8	177	435	200	0	108	100 1128	11.1 11.3
McDonald, Sam McDuffie, Mac McInnis, Jeff McKinney, Bones	1922-25 1916-17 1993-96 1945-46	42 9 100 19	2745	40 403 74		.459	138	348	.397	184 38	256	.719	63	277	2.8	177	435	200	0	108	100 1128 186	11.1 11.3 9.8
McDonald, Sam McDuffie, Mac McInnis, Jeff McKinney, Bones McKnight, Roy	1922-25 1916-17 1993-96 1945-46 1910-12	42 9 100 19	2745	40 403 74 2						184 38 0											100 1128 186 4	11.1 11.3 9.8 1.0
McDonald, Sam McDuffie, Mac McInnis, Jeff McKinney, Bones McKnight, Roy McLamb, Philip	1922-25 1916-17 1993-96 1945-46 1910-12 2001-04	42 9 100 19 2 21	2745	40 403 74 2 2	11	.182	1	9	.111	184 38 0 3	6	.500	1	4	0.2	1	2	2	1	0	100 1128 186 4 8	11.1 11.3 9.8 1.0 0.4
McDonald, Sam McDuffie, Mac McInnis, Jeff McKinney, Bones McKnight, Roy McLamb, Philip McNairy, Charlie	1922-25 1916-17 1993-96 1945-46 1910-12 2001-04 1994-97	42 9 100 19 2 21 50	30	40 403 74 2 2 18	11 35	.182				184 38 0 3 18	6 37	.500		4 42	0.2	1 19					100 1128 186 4 8 54	11.1 11.3 9.8 1.0 0.4 1.1
McDonald, Sam McDuffie, Mac McInnis, Jeff McKinney, Bones McKnight, Roy McLamb, Philip McNairy, Charlie McSweeney, Brian	1922-25 1916-17 1993-96 1945-46 1910-12 2001-04 1994-97 1961-64	42 9 100 19 2 21 50 55	30 129	40 403 74 2 2 18 130	11 35 277	.182 .514 .469	1 0	9	.111	184 38 0 3 18 97	6 37 145	.500 .486 .669	1 19	4 42 242	0.2 0.9 4.4	1 19 119	2 10	2 14	1 1	0 6	100 1128 186 4 8 54 357	11.1 11.3 9.8 1.0 0.4 1.1 6.5
McDonald, Sam McDuffie, Mac McInnis, Jeff McKinney, Bones McKnight, Roy McLamb, Philip McNairy, Charlie McSweeney, Brian Meeks, Kennedy	1922-25 1916-17 1993-96 1945-46 1910-12 2001-04 1994-97 1961-64 2013-17	42 9 100 19 2 21 50	30 129	40 403 74 2 2 18	11 35 277	.182	1	9 0	.111	184 38 0 3 18	6 37	.500 .486 .669 .630	1 19	4 42	0.2	1 19 119 324	2 10	2	1	0	100 1128 186 4 8 54	11.1 11.3 9.8 1.0 0.4 1.1 6.5 10.3
McDonald, Sam McDuffie, Mac McInnis, Jeff McKinney, Bones McKnight, Roy McLamb, Philip McNairy, Charlie	1922-25 1916-17 1993-96 1945-46 1910-12 2001-04 1994-97 1961-64	42 9 100 19 2 21 50 55	30 129 3067 290	40 403 74 2 2 18 130 608	11 35 277 1097	.182 .514 .469 .554	1 0	9	.111	184 38 0 3 18 97 266	6 37 145 422	.500 .486 .669	1 19 407	4 42 242 1052	0.2 0.9 4.4 7.3	1 19 119	2 10	2 14 187	1 1	0 6	100 1128 186 4 8 54 357 1482	11.1 11.3 9.8 1.0 0.4 1.1 6.5
McDonald, Sam McDouffie, Mac McInnis, Jeff McKinney, Bones McKnight, Roy McLamb, Philip McNairy, Charlie McSweeney, Brian Meeks, Kennedy Melendez, Orlando	1922-25 1916-17 1993-96 1945-46 1910-12 2001-04 1994-97 1961-64 2013-17 1997-02	42 9 100 19 2 21 50 55 144 69	30 129 3067 290	40 403 74 2 2 18 130 608 43	11 35 277 1097	.182 .514 .469 .554	1 0	9 0	.111	184 38 0 3 18 97 266 17	6 37 145 422	.500 .486 .669 .630	1 19 407	4 42 242 1052	0.2 0.9 4.4 7.3	1 19 119 324	2 10	2 14 187	1 1	0 6	100 1128 186 4 8 54 357 1482 107	11.1 11.3 9.8 1.0 0.4 1.1 6.5 10.3
McDonald, Sam McDuffie, Mac McInnis, Jeff McKinney, Bones McKnight, Roy McLamb, Philip McNairy, Charlie McSweeney, Brian Meeks, Kennedy Melendez, Orlando Mendler, Lew Meroney, Dave Miles, Hall	1922-25 1916-17 1993-96 1945-46 1910-12 2001-04 1994-97 1961-64 2013-17 1997-02 1944-45 1935-37 1945-46	42 9 100 19 21 50 55 144 69 3	30 129 3067 290	40 403 74 2 2 18 130 608 43 1 35	11 35 277 1097 94	.182 .514 .469 .554	1 0	9 0	.111	184 38 0 3 18 97 266 17 1 18	6 37 145 422	.500 .486 .669 .630	1 19 407	4 42 242 1052	0.2 0.9 4.4 7.3	1 19 119 324	2 10	2 14 187	1 1	0 6	100 1128 186 4 8 54 357 1482 107 3 88	11.1 11.3 9.8 1.0 0.4 1.1 6.5 10.3 1.6 1.0 3.8
McDonald, Sam McDuffie, Mac McInnis, Jeff McKinney, Bones McKnight, Roy McLamb, Philip McNairy, Charlie McSweeney, Brian Meeks, Kennedy Melendez, Orlando Mendler, Lew Meroney, Dave Miles, Hall Miller, Bill	1922-25 1916-17 1993-96 1945-46 1910-12 2001-04 1994-97 1961-64 2013-17 1997-02 1944-45 1935-37 1945-46 1947-48	42 9 100 19 21 50 55 144 69 23 8 12	30 129 3067 290	40 403 74 2 2 18 130 608 43 1 35 4	11 35 277 1097 94	.182 .514 .469 .554 .457	1 0 0 4	9 0	.111	184 38 0 3 18 97 266 17 1 18 1 8	6 37 145 422 25	.500 .486 .669 .630	1 19 407 30	4 42 242 1052 68	0.2 0.9 4.4 7.3 1.0	1 19 119 324 29	2 10 142 19	2 14 187 30	1 1 154 15	0 6 99 10	100 1128 186 4 8 54 357 1482 107 3 88 9	11.1 11.3 9.8 1.0 0.4 1.1 6.5 10.3 1.6 1.0 3.8 1.1 5.8
McDonald, Sam McDonffle, Mac McInnis, Jeff McKinney, Bones McKnight, Roy McLamb, Philip McNairy, Charlie McSweeney, Brian Meeks, Kennedy Melendez, Orlando Mendler, Lew Meroney, Dave Miles, Hall Miller, Bill Miller, Jonathan	1922-25 1916-17 1993-96 1945-46 1910-12 2001-04 1994-97 1961-64 2013-17 1997-02 1944-45 1935-37 1945-46 1947-48 2002-04	42 9 100 19 21 50 55 144 69 23 8 12 15	30 129 3067 290	40 403 74 2 2 18 130 608 43 1 35 4 31	11 35 277 1097 94	.182 .514 .469 .554 .457	1 0	9 0	.111	184 38 0 3 18 97 266 17 1 18 1 8	6 37 145 422 25	.500 .486 .669 .630 .680	1 19 407	4 42 242 1052 68	0.2 0.9 4.4 7.3 1.0	1 19 119 324 29	2 10	2 14 187	1 1	0 6	100 1128 186 4 8 54 357 1482 107 3 88 9 70	11.1 11.3 9.8 1.0 0.4 1.1 6.5 10.3 1.6 1.0 3.8 1.1 5.8
McDonald, Sam McDonffle, Mac McInnis, Jeff McKinney, Bones McKnight, Roy McLamb, Philip McNairy, Charlie McSweeney, Brian Meeks, Kennedy Melendez, Orlando Mendler, Lew Meroney, Dave Miles, Hall Miller, Bill Miller, Jonathan Miller, Larry	1922-25 1916-17 1993-96 1945-46 1910-12 2001-04 1994-97 1961-64 2013-17 1997-02 1944-45 1935-37 1945-46 1947-48 2002-04 1965-68	42 9 100 19 21 50 55 144 69 3 23 8 12 15 91	30 129 3067 290	40 403 74 2 18 130 608 43 1 35 4 31 4 765	11 35 277 1097 94 10 1498	.182 .514 .469 .554 .457	1 0 0 4	9 0	.111000 .174	184 38 0 3 18 97 266 17 1 18 1 8 0 452	6 37 145 422 25	.500 .486 .669 .630 .680	1 19 407 30	4 42 242 1052 68 2 837	0.2 0.9 4.4 7.3 1.0	1 19 119 324 29	2 10 142 19	2 14 187 30	1 1 154 15	0 6 99 10	100 1128 186 4 8 54 357 1482 107 3 88 9 70 10	11.1 11.3 9.8 1.0 0.4 1.1 6.5 10.3 1.6 1.0 3.8 1.1 5.8 0.7 21.8
McDonald, Sam McDouffie, Mac McInnis, Jeff McKinney, Bones McKnight, Roy McLamb, Philip McNairy, Charlie McSweeney, Brian Meeks, Kennedy Melendez, Orlando Mendler, Lew Meroney, Dave Miller, Bill Miller, Bill Miller, Jonathan Miller, Larry Miller, Walker	1922-25 1916-17 1993-96 1945-46 1910-12 2001-04 1994-97 1961-64 2013-17 1997-02 1944-45 1935-37 1945-46 1947-48 2002-04 1965-68 2017-21	422 99 1000 199 221 500 555 1444 699 33 233 88 122 911 699	30 129 3067 290 19	40 403 74 2 2 18 130 608 43 1 35 4 31 4 765	11 35 277 1097 94 10 1498 32	.182 .514 .469 .554 .457 .400 .511	1 0 0 4	9 0 1 23 6	.111000174333	184 38 0 3 18 97 266 17 1 18 1 8 0 452	6 37 145 422 25 0 661 12	.500 .486 .669 .630 .680	1 19 407 30	4 42 242 1052 68 2 837 31	0.2 0.9 4.4 7.3 1.0	1 19 119 324 29 2 224 14	2 10 142 19 2	2 14 187 30	1 1 154 15 0	0 6 99 10	100 1128 186 4 8 54 357 1482 107 3 88 9 70 10 1982 36	11.1 11.3 9.8 1.0 0.4 1.1 6.5 10.3 1.6 1.0 3.8 1.1 5.8 0.7 21.8
McDonald, Sam McDouffie, Mac McInnis, Jeff McKinney, Bones McKnight, Roy McLamb, Philip McNairy, Charlie McSweeney, Brian Meeks, Kennedy Melendez, Orlando Mendler, Lew Meroney, Dave Milles, Hall Miller, Bill Miller, Jonathan Miller, Larry Miller, Walker Miller, Wes	1922-25 1916-17 1993-96 1945-46 1910-12 2001-04 1994-97 1961-64 2013-17 1997-02 1944-45 1935-37 1945-46 1947-48 2002-04 1965-68 2017-21 2004-07	422 99 1000 199 22 211 500 555 1444 699 33 88 81 125 91 69 93	30 129 3067 290 19 19	40 403 74 2 18 130 608 43 1 35 4 31 4 765 14 104	11 35 277 1097 94 10 1498 32	.182 .514 .469 .554 .457	1 0 0 4	9 0	.111000 .174	184 38 0 3 18 97 266 17 1 18 0 452 8 38	6 37 145 422 25	.500 .486 .669 .630 .680	1 19 407 30	4 42 242 1052 68 2 837	0.2 0.9 4.4 7.3 1.0	1 19 119 324 29	2 10 142 19	2 14 187 30	1 1 154 15	0 6 99 10	100 1128 186 4 8 54 357 1482 107 3 8 8 9 70 10 1982 36 342	11.1 11.3 9.8 1.0 0.4 1.1 6.5 10.3 1.6 1.0 3.8 1.1 5.8 0.7 21.8 0.5 3.7
McDonald, Sam McDonffle, Mac McInnis, Jeff McKinney, Bones McKnight, Roy McLamb, Philip McNairy, Charlie McSweeney, Brian Meeks, Kennedy Melendez, Orlando Mendler, Lew Meroney, Dave Miller, Hall Miller, Jonathan Miller, Larry Miller, Wes Minor, Ike 1932-3	1922-25 1916-17 1993-96 1945-46 1910-12 2001-04 1994-97 1961-64 2013-17 1997-02 1944-45 1935-37 1945-46 1947-48 2002-04 1965-68 2017-21	422 99 1000 199 221 500 555 1444 699 33 233 88 122 911 699	30 129 3067 290 19 139 1206	40 403 74 2 2 18 130 608 43 1 35 4 31 4 765	11 35 277 1097 94 10 1498 32	.182 .514 .469 .554 .457 .400 .511	1 0 0 4	9 0 1 23 6	.111000174333	184 38 0 3 18 97 266 17 1 18 1 8 0 452	6 37 145 422 25 0 661 12	.500 .486 .669 .630 .680	1 19 407 30	4 42 242 1052 68 2 837 31	0.2 0.9 4.4 7.3 1.0	1 19 119 324 29 2 224 14	2 10 142 19 2	2 14 187 30	1 1 154 15 0	0 6 99 10	100 1128 186 4 8 54 357 1482 107 3 88 9 70 10 1982 36	11.1 11.3 9.8 1.0 0.4 1.1 6.5 10.3 1.6 1.0 3.8 1.1 5.8 0.7 21.8
McDonald, Sam McDouffie, Mac McInnis, Jeff McKinney, Bones McKnight, Roy McLamb, Philip McNairy, Charlie McSweeney, Brian Meeks, Kennedy Melendez, Orlando Mendler, Lew Meroney, Dave Miles, Hall Miller, Bill Miller, Bill Miller, Jonathan Miller, Larry Miller, Walker Miller, Wes Minor, Ike 1932-3 Mirken, Mark Mitchell, Norm	1922-25 1916-17 1993-96 1945-46 1910-12 2001-04 1994-97 1961-64 2013-17 1997-02 1944-45 1935-37 1945-46 1947-48 2002-04 1965-68 2017-21 2004-07 33, 34-35 1944-48	422 99 99 1000 199 22 211 211 21 21 21 21 21 21 21 21 21 2	30 129 3067 290 19 139 1206	403 744 22 22 188 1300 608 608 43 31 44 7655 144 104 22 59 22	11 35 277 1097 94 10 1498 32 267	.182 .514 .469 .554 .457 .400 .511 .438 .390	1 0 0 4	9 0 1 23 6	.111000174333	184 38 0 3 18 97 266 17 1 18 0 452 8 38 4 33 4	6 37 145 422 25 0 661 12 53	.500 .486 .669 .630 .680	1 19 407 30	4 42 242 1052 68 2 837 31 65	0.2 0.9 4.4 7.3 1.0 0.1 9.2 0.4 0.7	1 19 119 324 29 2 224 14 91	2 10 142 19 2	2 14 187 30	1 1 154 15 0	0 6 99 10	100 1128 186 4 8 54 357 1482 107 3 88 9 70 10 1982 36 342 8 151	11.1 11.3 9.8 1.0 0.4 1.1 6.5 10.3 1.6 1.0 3.8 1.1 5.8 0.7 21.8 0.5 3.7 0.6 2.4 2.0
McDonald, Sam McDonffie, Mac McInnis, Jeff McKinney, Bones McKnight, Roy McLamb, Philip McNairy, Charlie McSweeney, Brian Meeks, Kennedy Melendez, Orlando Mendler, Lew Meroney, Dave Miles, Hall Miller, Bill Miller, Jonathan Miller, Larry Miller, Walker Miller, Wes Minor, Ike 1932-3 Mirken, Mark	1922-25 1916-17 1993-96 1945-46 1910-12 2001-04 1994-97 1961-64 2013-17 1997-02 1944-45 1935-37 1945-46 1947-48 2002-04 1965-68 2017-21 2004-07 33, 34-35 1964-67	422 99 1000 199 22 211 21 21 21 21 21 21 21 21 21 21 21	30 129 3067 290 19 139 1206	403 744 22 21 188 130 6088 43 11 355 44 7655 144 104 22 59	11 35 277 1097 94 10 1498 32 267	.182 .514 .469 .554 .457 .400 .511 .438 .390	1 0 0 4	9 0 1 23 6	.111000174333	184 38 0 3 18 97 266 17 1 18 0 452 8 38 4 33	6 37 145 422 25 0 661 12 53	.500 .486 .669 .630 .680	1 19 407 30	4 42 242 1052 68 2 837 31 65	0.2 0.9 4.4 7.3 1.0 0.1 9.2 0.4 0.7	1 19 119 324 29 2 224 14 91	2 10 142 19 2	2 14 187 30	1 1 154 15 0	0 6 99 10	100 1128 186 4 8 54 357 1482 107 3 88 9 70 10 1982 36 342 8 151	11.1 11.3 9.8 1.0 0.4 1.1 6.5 10.3 1.6 1.0 3.8 1.1 5.8 0.7 21.8 0.5 0.7

PLAYER	YEAR	GP	MIN	FG	FGA	PCT	3FG	ATT	PCT	FT	FTA	PCT	OFF	REB	AVE	PF	Α	то	В	ST	PTS	AVE
Moe, Donnie	1965-67	40		11	22	.500	o. u	Α		9	22	.409	011	27	0.7	41					31	0.8
Moe, Doug	1958-61	60		329	810	.406				329	484	.680		635	10.6	168					987	16.5
Montross, Eric	1990-94			626	1070	.585	0	0	_	375	601			941	6.8	408	86	211	169	63	1627	11.7
Moody, Patrick	2007-09 2012-14	38 25		<u>8</u> 5	19 13	.421	4	<u>0</u> 8	.500	11	19 0	.579	10	24 1	0.6	9 5	2 8	7 5	<u>3</u>	<u>5</u> 1	27 14	0.7
Moody, Wade Moore, Bill	1933-34	1	43	0	13	.363	4	0	.500	1	0		1		0.1	5	0		- 0	1	14	1.0
Moore, Jimmy	1929-31	25	32							13											77	3.1
Moore, Jim	1963-66	12		1	2	.500				0	0	-		4	0.3	1					2	0.2
Morris, Cliff	1983-85	25		5	11	.455	0	0	_	5	11	.455		8	0.3	2	1	3	1	4	15	0.6
Morris, John	1917-20	44		18						0											36	0.8
Morris, Worth Morrison, Brian	1925-28 2000-02	58 60		94	280	.336	50	170	.347	50	72	.694	14	75	1.3	115	110	101	5	24	118 297	2.0 5.0
Morrison, Ian	1964-65			70	151	.464	33	170	.547	9	13	.692	14	28	1.3	27	110	101			149	6.8
Mullis, Pete	1935-38	69		178	101	.+0+				96	15	.032		20	1.0	27					452	6.6
Murray, Robert	1920-21	1		0						0											0	0.0
Myers, Bill	1931-32	3		0						0											0	0.0
Nagy, Fritz	1942-43	19		68						61											197	10.4
	33, 34-35	13		3						4											10	0.8
	46, 47-48	13		2						6											10	0.8
Ndiaye, Makhtar	1996-98	71	1161	117	253	.462	4	12	.333	42	71	.592	79	209	2.9	186	35	69	69	28	280	3.9
Neal, David	1994-96	26		3	8	.375	1	4	.250	2	4	.500	3	8	0.3	5	8	3	0	4	9	0.3
Nearman, Nemo	1946-48	47		94						105											293	6.2
Neely, Bill Neiman, Abe '21-	1939-40 23, 25-26	20		2						0											39	2.0
Neiman, Abe 21-	23, 25-26 1928-30	27		58						26											142	5.3
Nelson, Joe	1939-40	13		20						8											48	3.7
Nelson, Melvin	1933-36	61		155						94											404	6.6
Newby, Terrence	1996-00	85		32	94	.340	17	45	.378	10	23	.435	10	41	0.5	31	58	57	6	15	91	1.1
Newcombe, Artie	1925-26	21																			119	5.7
Noel, David	2002-06			349	656	.532	64	181	.354	118	201	.587	209	549	4.3	254	247	219	60	137	880	6.9
Norfolk, Ira Norwood, Michael	1944-46 1985-87	34 35		72 8	26	.308	1	- 6	.167	31 17	26	.654		13	0.4	14	9	16	1	6	175 34	5.1 1.0
Nyimicz, Dan	1947-48	22		12	20	.306	1	0	.107	6	20	.034		13	0.4	14	9	10	1	0	30	1.4
rrynnioz, bun	1317 10			12						J											00	1
O'Donnell, John	1971-74	85		178	332	.536				70	120	.583		140	1.6	139	124				426	5.0
O'Han, Robbie	2019-20	12		0	1	.000	0	0	_	0	0	_	0	1	0.1	1	0	1	0	1	0	0.0
O'Koren, Mike	1976-80			643	1124	.572	1.40	000	074	479	660	.726	010	815	7.0	327	348	056	37	183	1765	15.1
Okulaja, Ademola	1995-99 1997-01	139		424 254	967 574	.438		382 223	.374	263 125	387 153	.680 .817	310 70	890 171	6.4 1.4	274 124	327 86	256 122	33 18	175 55	709	9.0
Owens, Max	1997-01	119	1597	254	5/4	.445	76	223	.341	125	155	.017	70	1/1	1.4	124	00	122	10	23	709	6.0
Paige, Marcus	2012-16	141	4570	599	1471	.407	299	798	.375	347	411	.844	55	399	2.8	242	602	274	35	203	1844	13.1
Paine, George	1940-43	26		55						19											129	5.0
Parker, John	1912-13	1		0						0											0	0.0
Paxton, Bob	1944-48			361						288											1010	7.8
Penton, Dan Pepper, Mike	1922-24 1977-81	2 86		147	285	.516				41	54	.759		75	0.9	105	68		2	50	335	3.9
Peppers, Julius	1999-01	56		119	196	.607	0	0		79	123	.642	78	208	3.7	117	28	63	23	32	317	5.7
Perkins, Aubrey	1925-28	14		113	130	.007	-			7.5	120	.042	70	200	5.7	117		- 00		- 52	16	1.1
Perkins, Sam	1980-84	135	4459	786	1365	.576	12	28	.429	561	705	.796		1168	8.7	350	160	272	245	125	2145	15.9
Perry, Gales	1939-40	2		2						1											5	2.5
	18, 21-22	25		68						0											136	5.4
Pessar, Hank Peterson, Buzz	1938-41 1981-85	110		94	462	.461	15	30	.500	29 72	97	.742		145	1.2	94	164	103	0	42	217 513	3.7 4.3
Petree, Terrence	2009-10			3	402	.750	0	0	.300	0	2	0	1	6	0.5	1	104	2	0	0	6	0.5
Phelps, Derrick	1990-94		3239	339	757	.448		183	.322	232	323	.718	119	432	3.3	234	637	339		247	969	7.3
Phipps, John	1931-32			0						0											0	0.0
Pierce, Justin	2019-20			62	166	.373	16	71	.225	19	35	.543	56	128	4.0	54	29	26	9	13	159	5.0
Pinson, Theo	2014-18			257	602	.427		179	.257	197	264	.746		536	4.4	212	416	186	39	96	757	6.2
Platek, Andrew Poole, Barney	2017-21 1943-44			123	303	.406	46	154	.299	42 3	62	.677	62	160	1.3	92	94	57	12	32	334 21	2.6 1.4
Poole, Grey	1943-44			8	29	.276				8	13	.615		40	1.1	26					24	0.6
Poole, Jimmy	1922-25					,0					10	.510		10	1.1						66	2.0
Popson, Dave	1983-87		1906	329	632	.521	0	1	0	102	135	.756		382	2.9	273	100	123	55	41	760	5.7
Poteet, Yogi	1959-63	57		160	396	.404				53	79	.671		90	1.6	96					373	6.5
Potts, Ramsey	1935-37			52						43											147	3.8
Provett Diek	1913-14			1			_			0			<u> </u>								2	2.0
Prevatt, Dick Previs, Steve	1928-29 1969-72			183	457	.400	_			131	200	.655	-	230	2.6	219	286				0 497	0.0 5.6
Price, Damien	2001-04			2	11	.182	1	4	.250	131	200	.500	1	230	0.2	5	200	2	0	3	497	0.3
Price, Red	1926-29				11	.102	<u> </u>	-	.200	1		.500		-	٥.۷				U		166	3.3
Purser, Carr	1925-28	38																			154	4.1
Purser, John	1921-25	38																			209	5.5
Ouiss lee	1055 57	ΕΛ		202	105	410				100	275	694		175	0.0	164					E04	11.0
Quigg, Joe	1955-57	54		203	485	.419				188	275	.684		475	8.8	164					594	11.0
Race, George '27-	28, 29-30	3		1						0											2	0.7
Radovich, Tony	1953-57			220	519	.424				216	276	.783		254	3.2	161					622	7.9
Rainey, John	1935-36			0						0											0	0.0
Ragan, Bill	1925-26	1		0						0											0	0.0
Ramsey, Frank	1934-35			0						0											0	0.0
Ranson, Lucius	1912-13	5		7						0			_								1.4	0.0
Redmon, Herman Reese, Brian	1912-13 1990-94		2570	435	869	.501	17	148	.318	0 196	305	.643	177	436	3.3	140	266	260	17	70	14 1113	1.4 8.3
Reid, Garrison	1929-30		23/0	433	009	.501	4/	140	.010	196	305	.043	1//	+50	٥.٥	140	200	200	Ι/	/ U	1113	0.0
Reid, J.R.	1986-89		2788	584	972	.601	0	0	_	384	575	.668		731	7.6	304	159	292	87	109	1552	16.2
Respess, Ray	1962-65			273	587	.465				110	141	.780		369		167					656	9.6
										167												

PLAYER	YEAR	GP	MIN	FG	FGA	PCT	3FG	ATT	PCT	FT	FTA	PCT	OFF	REB	AVE	PF	Α	TO	В	ST	PTS	AVE
Rice, King	1987-91	140	3206	267	625	.427	75	215	.349	252	330	.764		204	1.5	158	629	287	1	147	861	6.2
Ritch, Marvin	1910-11	8		26						22											74	9.3
	1939-40	1		0						0											0	0.0
	1937-40	37		12						3											27	0.7
	2016-20	130		178	430	.414		263	.373	78	106	.736	69	223	1.7	191	156	86	23	53	532	4.1
Robinson, Denzel	2012-14	20		2	4	.500	0	0		0	0	_	3	9	0.5	1	1	2	0	0	4_	0.2
	1981-83	18		7	12	.583	0	0	-	1	5	.200	0.0	3	0.2	2	6	8	0	4	15	0.8
	1989-93	140	1945	170	326	.521	55	142	.387	75	126	.595	26	183	1.3	158	303	162	26	92	470	3.4
	1941-43	25		11		750	0			1	1	000	2	- 00	0.5	_				1	23	0.9
	2016-18	41	63	0	<u>4</u> 0	.750	0	0		0	0	.000	3	22	0.5	3	3	3	0	11	<u>6</u> 0	0.1
	1963-64 1984-85	10	18	0	1	0	_			0	0			1 1	0.1	2	0	2	0	0	0	0.0
	1939-40	73		218						102				1	0.1		0		0		538	7.4
	1955-57	30		16	37	.432				7	15	.467		18	0.6	21					39	1.3
	1954-57	76		722	1572	.459				603	815	.740		790	10.4	210					2047	26.9
	1918-21	14		15	1072	. 103				0	010	., 10		750	10.1	210					30	2.1
	1990-91	34		64	136	.471	0	0		39	69	.565		101	3.0	41	18	30	17	12	167	4.9
	2016-20	74		9	42	.214	4	16	.250	10	20	.500	7	20	0.3	15	3	16	5	8	32	0.4
	1935-38	65		164						60											388	6.0
Ryan, Freddy	1946-48	18		5						0											10	0.6
	1990-94	137		259	496	.522	0	0	_	136	195	.697	171	491	3.6	239	40	95	174	30	654	4.8
	1957-60	74	900	307	755	.407				246	324	.759		273	3.7	175	64				860	11.6
Sanders, Byron	2002-06	120	1135	70	170	.412	0	0	_	38	93	.409	86	212	1.8	132	38	64	27	22	178	1.5
	1926-29	55					_														317	5.8
	1945-48	55		61	1.070	400				16	F.4.0	70-		656	7.0	01-	210				138	2.5
	1967-70	91	0050	805	1678	.480	100	100	267	397	546	.727	4 -	653	7.2	217	310	170	1 ¬	110	2007	22.1
	2001-05	129		295	755	.391	183	498	.367	100	150	.667	45	234	1.8	219	210	172	17	119	873	6.8
	1915-16	9		5	20	0.41				12	20	CEO		20	1 1	00					10	1.1
	1955-58	35		7	29	.241				13	20	.650		39	1.1	22					27	0.8
	1029 41	15		115						52											17	1.1
	1938-41	63		115	4	500	0			53	1	750	1	2	0.3	2	0	2	0	0	283 7	4.5
	2014-15 1961-64	6 50		221	<u>4</u> 406	.500 .544	0	0		111	<u>4</u> 172	.750 .645	1	317	0.3 6.3	136	0	3	0	U	553	1.2
	1980-81	10		3	8	.375	-			7	10	.700		4	0.4	3	2	6	0	5	13	1.3
	1957-60	75		400	901	.444				253	330	.767		606	8.1	199	30	О	U	5	1053	14.0
	1926-27	2	021	0	901	.444				203	330	./6/		000	0.1	199	30				1000	0.5
Sharpe, Day'Ron	2020-21	29	559	112	216	.519	0	2	.000	51	101	.505	98	220	7.6	59	42	57	26	23	275	9.5
	1973-74	1	333	0	0	.515	0		.000	0	0	505	30	0	0.0	1	42	37	20	23	0	0.0
	5-17, 19-21	49		170						0					0.0	1					340	6.9
	1929-30	4		5						1											11	2.8
	1941-42	1		0						0											0	0.0
	1953-54	5		3	6	.500				5	8	.625		4	0.8	6					11	2.2
	1940-42	35		22						12				•							56	1.6
	1924-27	29																			27	0.9
	2011-15	115		52	88	.591	0	0	_	23	42	.548	54	118	1.0	63	19	14	6	10	127	1.1
Slater, John	1929-31	9		15						2											32	3.6
Smith, James	1973-74	8		4	11	.364				0	0	_		6	0.8	4	3				8	1.0
Smith, Julian	1939-42	56		79						14											172	3.1
	1910-12	13		53						22											128	9.8
Smith, Kenny	1983-87	127	4217	628	1226	.512	87	213	.408	293	356	.823		283	2.2	185	768	373	8	195	1636	12.9
Smith, K.J.	2018-21	52		13	41	.317	4	18	.222	12	15	.800	3	21	0.4	12	23	13	1	5	42	0.8
Smith, Larry	1991-92	11	25	4	9	.444	0	0	_	2		1.000	6	10	0.9	3	2	8	0	0	10	0.9
	1964-66	8		2	4	.500				2	5	.400		1	0.1	2					6	0.8
	1984-88			304	605	.502	84	200	.420	136	165	.824		150	1.2	113	123	113	3	59	828	6.5
	29, 30-31	29		11	20	F00				2	1.0	F.0.0		2.4	1 1						24	0.8
	1963-66	32		20	38	.526	_			5	10	.500		34	1.1	22					45	1.4
_ , , ,	1940-41	1 1		1						0												
	1953-54										0			0	0.0	2					2	2.0
	19/1/16			0	0		-			0	0	_		0	0.0	2					0	0.0
	1944-46	15		4			30	110	355	1			171				162	102	76	92	0 9	0.0
	1993-95	15 69	1904	4 353	712	.496	39	110	.355	1 335	465	.720	171	456	6.6	129	162 175	198	76	92	0 9 1080	0.0 0.6 15.7
SIGILIEV, KAV	1993-95 1972-75	15 69 89	1904	4 353 330	712 671	.496 .492	39	110	.355	1 335 124	465 149	.720 .832	171	456 445	6.6 5.0	129 246	175	198	76	92	0 9 1080 784	0.0 0.6 15.7 8.8
	1993-95 1972-75 1957-60	15 69	1904	4 353	712	.496	39	110	.355	1 335	465	.720	171	456	6.6	129		198	76	92	0 9 1080	0.0 0.6 15.7 8.8 4.8
Stein, Lewis	1993-95 1972-75 1957-60 1911-12	15 69 89 68 1	1904 254	4 353 330 113 0	712 671 284	.496 .492 .398	39	110	.355	1 335 124 100 0	465 149 139	.720 .832	171	456 445 244	6.6 5.0 3.6	129 246	175 16	198	76	92	0 9 1080 784 326 0	0.0 0.6 15.7 8.8 4.8 0.0
Stein, Lewis Stephenson, Travis	1993-95 1972-75 1957-60	15 69 89	1904 254 69	4 353 330 113	712 671	.496 .492		110		1 335 124 100 0	465 149	.720 .832 .719		456 445	6.6 5.0	129 246 142	175			92	0 9 1080 784 326	0.0 0.6 15.7 8.8 4.8 0.0
Stein, Lewis Stephenson, Travis	1993-95 1972-75 1957-60 1911-12 1991-93 2006-08	15 69 89 68 1 29 75	1904 254 69 778	4 353 330 113 0 8	712 671 284	.496 .492 .398	0	1	0	1 335 124 100 0	465 149 139	.720 .832 .719	4	456 445 244	6.6 5.0 3.6	129 246 142	175 16 3	7	1	1	0 9 1080 784 326 0	0.0 0.6 15.7 8.8 4.8 0.0 0.6 3.2
Stein, Lewis Stephenson, Travis Stepheson, Alex Stevenson, Buster '4'	1993-95 1972-75 1957-60 1911-12 1991-93 2006-08	15 69 89 68 1 29 75	1904 254 69 778	4 353 330 113 0 8 99	712 671 284	.496 .492 .398	0	1	0	1 335 124 100 0 0 39	465 149 139	.720 .832 .719	4	456 445 244	6.6 5.0 3.6	129 246 142	175 16 3	7	1	1	0 9 1080 784 326 0 16 237	0.0 0.6 15.7 8.8 4.8 0.0 0.6 3.2 2.8
Stein, Lewis Stephenson, Travis Stepheson, Alex Stevenson, Buster '4' Stirnweiss, George	1993-95 1972-75 1957-60 1911-12 1991-93 2006-08 3-44, 45-46	15 69 89 68 1 29 75 29	1904 254 69 778	4 353 330 113 0 8 99 33	712 671 284	.496 .492 .398	0	1	0	1 335 124 100 0 0 39 15	465 149 139	.720 .832 .719	4	456 445 244	6.6 5.0 3.6	129 246 142	175 16 3	7	1	1	0 9 1080 784 326 0 16 237 81	
Stein, Lewis Stephenson, Travis Stepheson, Alex Stevenson, Buster '4' Stirnweiss, George Stoopack, Red	1993-95 1972-75 1957-60 1911-12 1991-93 2006-08 3-44,45-46 1937-38	15 69 89 68 1 29 75 29 8	1904 254 69 778	4 353 330 113 0 8 99 33 6	712 671 284	.496 .492 .398	0	1 0	0	1 335 124 100 0 0 39 15 2	465 149 139	.720 .832 .719	4	456 445 244	6.6 5.0 3.6	129 246 142	175 16 3	7	1 45	1	0 9 1080 784 326 0 16 237 81	0.0 0.6 15.7 8.8 4.8 0.0 0.6 3.2 2.8 1.8 0.5
Stein, Lewis Stephenson, Travis Stepheson, Alex Stevenson, Buster '4' Stirnweiss, George Stoopack, Red Strickland, Dexter Suggs, Reid	1993-95 1972-75 1957-60 1911-12 1991-93 2006-08 3-44, 45-46 1937-38 1936-38 2009-13 1940-42	15 69 89 68 1 29 75 29 8 16 128 40	1904 254 69 778 3091	4 353 330 113 0 8 99 33 6 3 323 57	712 671 284 14 188	.496 .492 .398 .571 .527	0 0	1 0	.222	1 335 124 100 0 0 39 15 2 2 233	465 149 139 0 82	.720 .832 .719 .476	4 95 70	456 445 244 7 252	6.6 5.0 3.6 0.2 3.4	129 246 142 1 104	175 16 3 10	7 51 188	1 45	1 7	0 9 1080 784 326 0 16 237 81 14	0.0 0.6 15.7 8.8 4.8 0.0 0.6 3.2 2.8 1.8
Stein, Lewis Stephenson, Travis Stepheson, Alex Stevenson, Buster '4: Stirnweiss, George Stoopack, Red Strickland, Dexter Suggs, Reid Sullivan, Pat	1993-95 1972-75 1957-60 1911-12 1991-93 2006-08 3-44, 45-46 1937-38 1936-38 2009-13 1940-42 1990-95	15 69 89 68 1 29 75 29 8 16 128 40	1904 254 69 778 3091 1501	4 353 330 113 0 8 99 33 6 3 323 57	712 671 284 14 188 702	.496 .492 .398 .571 .527	0 0 0	1 0 90 70	.222	1 335 124 100 0 0 39 15 2 2 233 18	465 149 139 0 82 339	.720 .832 .719 476	4 95 70 97	456 445 244 7 252 297 223	6.6 5.0 3.6 0.2 3.4	129 246 142 1 104 217	175 16 3 10 342 120	7 51 188 107	1 45 9	1 7 146 53	0 9 1080 784 326 0 16 237 81 14 8 899 132 478	0.0 0.6 15.7 8.8 4.8 0.0 0.6 3.2 2.8 1.8 0.5 7.0 3.3 4.1
Stein, Lewis Stephenson, Travis Stephenson, Alex Stevenson, Buster '4: Stirnweiss, George Stoopack, Red Strickland, Dexter Suggs, Reid Sullivan, Pat Sullivan, Ryan	1993-95 1972-75 1957-60 1911-12 1991-93 2006-08 3-44, 45-46 1937-38 1936-38 2009-13 1940-42 1990-95 1995-97	15 69 89 68 1 29 75 29 8 16 128 40 117 27	1904 254 69 778 3091	4 353 330 113 0 8 99 33 6 3 323 57 170	712 671 284 14 188 702 343 18	.496 .492 .398 .571 .527 .460	0 0	1 0	.222	1 335 124 100 0 0 39 15 2 2 233 18 120	465 149 139 0 82 339 155 6	.720 .832 .719 - .476 .687	4 95 70	456 445 244 7 252 297 223 9	6.6 5.0 3.6 0.2 3.4 2.3 1.9 0.3	129 246 142 1 104 217 121 6	175 16 3 10	7 51 188	1 45	1 7	0 9 1080 784 326 0 16 237 81 14 8 899 132 478 24	0.0 0.6 15.7 8.8 4.8 0.0 0.6 3.2 2.8 1.8 0.5 7.0 3.3 4.1
Stein, Lewis Stephenson, Travis Stepheson, Alex Stevenson, Buster '4: Stirnweiss, George Stoopack, Red Strickland, Dexter Suggs, Reid Sullivan, Pat Sullivan, Ryan Sutton, Ed	1993-95 1972-75 1957-60 1911-12 1991-93 2006-08 3-44, 45-46 1937-38 1936-38 2009-13 1940-42 1990-95 1995-97	15 69 89 68 1 29 75 29 8 16 128 40 117 27	1904 254 69 778 3091 1501 62	4 353 330 113 0 8 99 33 6 3 323 57 170 8	712 671 284 14 188 702	.496 .492 .398 .571 .527	0 0 0	1 0 90 70	.222	1 335 124 100 0 0 39 15 2 2 233 18 120 3	465 149 139 0 82 339	.720 .832 .719 476	4 95 70 97	456 445 244 7 252 297 223	6.6 5.0 3.6 0.2 3.4	129 246 142 1 104 217	175 16 3 10 342 120	7 51 188 107	1 45 9	1 7 146 53	0 9 1080 784 326 0 16 237 81 14 8 899 132 478 24	0.0 0.6 15.7 8.8 4.8 0.0 0.6 3.2 2.8 1.8 0.5 7.0 3.3 4.1
Stein, Lewis Stephenson, Travis Stepheson, Alex Stevenson, Buster '4: Stirnweiss, George Stoopack, Red Strickland, Dexter Suggs, Reid Sullivan, Pat Sullivan, Ryan Sutton, Ed	1993-95 1972-75 1957-60 1911-12 1991-93 2006-08 3-44, 45-46 1937-38 1936-38 2009-13 1940-42 1990-95 1995-97	15 69 89 68 1 29 75 29 8 16 128 40 117 27	1904 254 69 778 3091 1501 62	4 353 330 113 0 8 99 33 6 3 323 57 170	712 671 284 14 188 702 343 18	.496 .492 .398 .571 .527 .460	0 0 0	1 0 90 70	.222	1 335 124 100 0 0 39 15 2 2 233 18 120	465 149 139 0 82 339 155 6	.720 .832 .719 - .476 .687	4 95 70 97	456 445 244 7 252 297 223 9	6.6 5.0 3.6 0.2 3.4 2.3 1.9 0.3	129 246 142 1 104 217 121 6	175 16 3 10 342 120	7 51 188 107	1 45 9	1 7 146 53	0 9 1080 784 326 0 16 237 81 14 8 899 132 478 24	0.0 0.6 15.7 8.8 4.8 0.0 0.6 3.2 2.8 1.8 0.5 7.0 3.3 4.1
Stein, Lewis Stephenson, Travis Stepheson, Alex Stevenson, Buster '4: Stirnweiss, George Stoopack, Red Strickland, Dexter Suggs, Reid Sullivan, Pat Sullivan, Ryan Sutton, Ed Swartberg, Fred	1993-95 1972-75 1957-60 1991-93 2006-08 344, 4546 1937-38 1936-38 2009-13 1940-42 1990-95 1995-97 1954-55 1947-48	15 69 89 68 1 29 75 29 8 16 128 40 117 27 7	1904 254 69 778 3091 1501 62	4 353 330 113 0 8 99 33 6 3 323 57 170 8 1	712 671 284 14 188 702 343 18	.496 .492 .398 .571 .527 .460	0 0 0	1 0 90 70	.222	1 335 124 100 0 0 39 15 2 233 18 120 3 2	465 149 139 0 82 339 155 6	.720 .832 .719 - .476 .687	4 95 70 97	456 445 244 7 252 297 223 9	6.6 5.0 3.6 0.2 3.4 2.3 1.9 0.3	129 246 142 1 104 217 121 6	175 16 3 10 342 120	7 51 188 107	1 45 9	1 7 146 53	0 9 1080 784 326 0 16 237 81 14 8 899 132 478 24	0.0 0.6 15.7 8.8 4.8 0.0 0.6 3.2 2.8 1.8 0.5 7.0 3.3 4.1 0.9 0.6
Stein, Lewis Stephenson, Travis Stepheson, Alex Stevenson, Buster '4: Stirnweiss, George Stoopack, Red Strickland, Dexter Suggs, Reid Sullivan, Pat Sullivan, Ryan Sutton, Ed Swartberg, Fred Tandy, George	1993-95 1972-75 1957-60 1911-12 1991-93 2006-08 3-44,45-46 1937-38 1936-38 2009-13 1940-42 1990-95 1995-97 1954-55 1947-48	15 69 89 68 1 29 75 29 8 16 128 40 117 27 7 24	1904 254 69 778 3091 1501 62	4 353 330 113 0 8 99 33 6 3 323 57 170 8 1 16	712 671 284 14 188 702 343 18 5	.496 .492 .398 .571 .527 .460 .496 .444	0 0 20 18 5	1 0 90 70 7	.222	1 335 124 100 0 0 39 15 2 233 18 120 3 2 15	465 149 139 0 82 339 155 6	.720 .832 .719 .476 .687 .774 .500	4 95 70 97 3	456 445 244 7 252 297 223 9 4	6.6 5.0 3.6 0.2 3.4 2.3 1.9 0.3 0.6	129 246 142 1 104 217 121 6 5	3 10 3 42 120 6	7 51 188 107 6	1 45 9 9	1 7 146 53 2	0 9 1080 784 326 0 16 237 81 14 8 899 132 478 24 47	0.0 0.6 15.7 8.8 4.8 0.0 0.6 3.2 2.8 1.8 0.5 7.0 3.3 4.1 0.9 0.6 1.9
Stein, Lewis Stephenson, Travis Stephenson, Alex Stevenson, Buster '4' Stirnweiss, George Stoopack, Red Strickland, Dexter Suggs, Reid Sullivan, Pat Sullivan, Ryan Sutton, Ed Swartberg, Fred Tandy, George Tanner, J.B.	1993-95 1972-75 1957-60 1911-12 1991-93 2006-08 344,4546 1937-38 2009-13 1940-42 1990-95 1995-97 1954-55 1947-48	15 699 889 688 1 299 88 166 128 400 1177 77 244 266 399	1904 254 69 778 3091 1501 62	4 353 330 113 0 8 99 33 6 3 323 57 170 8 1 16	712 671 284 14 188 702 343 18 5	.496 .492 .398 .571 .527 .460 .496 .444 .200	0 0 0 20 18 5	1 0 90 70 7	.222	1 335 124 100 0 39 15 2 233 18 120 3 2 15	465 149 139 0 82 339 155 6 6	.720 .832 .719 - .476 .687	4 95 70 97 3	456 445 244 7 252 297 223 9 4	6.6 5.0 3.6 0.2 3.4 2.3 1.9 0.3 0.6	129 246 142 1 104 217 121 6 5	175 16 3 10 342 120	7 51 188 107 6	1 45 9 9 0	1 7 146 53 2	0 9 1080 784 326 0 16 237 81 14 8 899 132 478 24 47 200 38	0.0 0.6 15.7 8.8 4.8 0.0 0.6 3.2 2.8 0.5 7.0 3.3 4.1 0.9 0.6 1.9 6.3 1.0
Stein, Lewis Stephenson, Travis Stephenson, Alex Stevenson, Buster '4: Stirnweiss, George Stoopack, Red Strickland, Dexter Suggs, Reid Sullivan, Pat Sullivan, Ryan Sutton, Ed Swartberg, Fred Tandy, George Tanner, J.B. Tanner, Frank	1993-95 1972-75 1957-60 1911-12 1991-93 2006-08 3-44,45-46 1937-38 1996-93 1990-95 1995-97 1954-55 1947-48 1913-16 2007-09 2012-13	155 699 899 688 1 299 755 299 8 166 1288 400 277 277 244 266 399 13	1904 254 69 778 3091 1501 62 74 20	4 353 330 113 0 8 99 33 6 3 323 57 170 8 1 16 78 13	712 671 284 14 188 702 343 18 5	.496 .492 .398 .571 .527 .460 .496 .444 .200	0 0 20 18 5	1 0 90 70 7	.222	1 335 124 100 0 39 15 2 233 18 120 3 2 15	465 149 139 0 82 339 155 6 6	.720 .832 .719 476 .687 .774 .500 .333	4 95 70 97 3	456 445 244 7 252 297 223 9 4	6.6 5.0 3.6 0.2 3.4 2.3 1.9 0.3 0.6	129 246 142 1 104 217 121 6 5	3 10 3 42 120 6	7 51 188 107 6	1 45 9 9	1 7 146 53 2	0 9 1080 784 326 0 16 237 81 14 8 899 132 478 24 47 200 38 2	0.C 0.66.3.2.2.2.2.2.2.2.2.2.2.2.2.2.2.2.2.2.
Stein, Lewis Stephenson, Travis Stepheson, Alex Stevenson, Buster '4: Stirnweiss, George Stoopack, Red Strickland, Dexter Suggs, Reid Sullivan, Pat Sullivan, Ryan Sutton, Ed Swartberg, Fred Tandy, George Tanner, J.B. Tanner, Frank Taylor, Bill	1993-95 1972-75 1957-60 1991-93 2006-08 344,4546 1937-38 1990-95 1995-97 1995-97 1995-97 1994-48 1913-16 2007-09 2012-13 1962-63	155 699 899 688 11 299 755 298 8 166 1288 400 277 77 244 266 399 133	1904 254 69 778 3091 1501 62	4 353 330 113 0 8 99 33 6 3 323 57 170 8 16 78 13 1	712 671 284 14 188 702 343 18 5	.496 .492 .398 .571 .527 .460 .496 .444 .200	0 0 0 20 18 5	1 0 90 70 7	.222	1 335 124 100 0 0 39 15 2 2 233 18 120 3 2 15	465 149 139 0 82 339 155 6 6	.720 .832 .719 476 .687 .774 .500 .333	4 95 70 97 3	456 445 244 7 252 297 223 9 4	6.6 5.0 3.6 0.2 3.4 2.3 1.9 0.3 0.6	129 246 142 1 104 217 121 6 5	3 10 3 42 120 6	7 51 188 107 6	1 45 9 9 0	1 7 146 53 2	0 9 1080 784 326 0 16 237 81 14 8 899 132 478 24 47 200 38 2	0.C.C.C.C.C.C.C.C.C.C.C.C.C.C.C.C.C.C.C
Stein, Lewis Stephenson, Travis Stepheson, Alex Stevenson, Buster '4' Stirnweiss, George Stoopack, Red Strickland, Dexter Suggs, Reid Sullivan, Pat Sullivan, Ryan Sutton, Ed Swartberg, Fred Tandy, George Tanner, J.B. Tanner, Frank Taylor, Bill Taylor, Cooper	1993-95 1972-75 1957-60 1991-93 2006-08 344,4546 1937-38 1936-38 2009-13 1940-42 1990-95 1995-97 1954-55 1947-48 1913-16 2007-09 2012-13 1962-63 1962-63	155 699 899 688 1 299 755 299 88 400 1177 7 7 244 26 39 13 11 9	1904 254 69 778 3091 1501 62 74 20	4 353 330 0 8 99 333 6 3 323 57 170 8 1 16	712 671 284 14 188 702 343 18 5	.496 .492 .398 .571 .527 .460 .496 .444 .200	0 0 0 20 18 5	1 0 90 70 7	.222	1 335 124 100 0 0 39 15 2 233 18 120 3 2 15 43 2	465 149 139 0 82 339 155 6 6	.720 .832 .719 476 .687 .774 .500 .333	4 95 70 97 3	456 445 244 7 252 297 223 9 4	6.6 5.0 3.6 0.2 3.4 2.3 1.9 0.3 0.6	129 246 142 1 104 217 121 6 5	3 10 3 42 120 6	7 51 188 107 6	1 45 9 9 0	1 7 146 53 2	0 9 1080 784 326 0 16 237 81 14 8 899 132 478 24 47 200 38 2 2	0.C.C.C.C.C.C.C.C.C.C.C.C.C.C.C.C.C.C.C
Stein, Lewis Stephenson, Travis Stephenson, Alex Stephenson, Buster '4: Stirnweiss, George Stoopack, Red Strickland, Dexter Suggs, Reid Sullivan, Pat Sullivan, Ryan Sutton, Ed Swartberg, Fred Tandy, George Tanner, J.B. Tanner, Frank Taylor, Bill Taylor, Cooper Tennent, Buzz	1993-95 1972-75 1957-60 1951-12 1991-93 2006-08 3-44,45-46 1937-38 1936-38 2009-13 1940-42 1990-95 1995-97 1954-55 1947-48 1913-16 2007-09 2012-13 1962-63 1962-63 1962-64 1916-18	155 699 899 688 1 299 755 299 8 8 8 400 1177 7 7 244 266 399 13 13 19 9 9 9 9 19 19 19 19 19 19 19 19 19 1	1904 254 69 778 3091 1501 62 74 20	4 353 330 0 8 8 99 33 323 57 170 8 1 16 78 13 1 1 1 6 6 3 3 3 3 3 3 3 3 1 3 1 1 6 6 7 1 7 1 7 1 8 1 1 6 1 6 1 6 1 8 1 1 1 1 1 1 1 1 1	712 671 284 14 188 702 343 18 5	.496 .492 .398 .571 .527 .460 .496 .444 .200	0 0 0 20 18 5	1 0 90 70 7	.222	1 335 124 100 0 0 39 15 2 2 233 18 120 3 2 15 43 2 0 0	465 149 139 0 82 339 155 6 6	.720 .832 .719 476 .687 .774 .500 .333	4 95 70 97 3	456 445 244 7 252 297 223 9 4	6.6 5.0 3.6 0.2 3.4 2.3 1.9 0.3 0.6	129 246 142 1 104 217 121 6 5	3 10 3 42 120 6	7 51 188 107 6	1 45 9 9 0	1 7 146 53 2	0 9 1080 784 326 0 16 237 81 14 8 899 132 478 24 47 200 38 2 2 2 15	0.CC 0.66 0.66 0.66 0.66 0.66 0.66 0.66
Stein, Lewis Stephenson, Travis Stephenson, Alex Stepheson, Alex Stevenson, Buster '4'. Stirnweiss, George Stoopack, Red Strickland, Dexter Suggs, Reid Sullivan, Pat Sullivan, Ryan Sutton, Ed Swartberg, Fred Tandy, George Tanner, J.B. Tanner, Frank Taylor, Bill Taylor, Cooper Tennent, Buzz Tennent, Raby	1993-95 1972-75 1957-60 1911-12 1991-93 2006-08 344,4546 1937-38 1936-38 2009-13 1940-42 1990-95 1995-97 1954-55 1947-48 1913-16 2007-09 2012-13 1962-63 1993-54 1913-17	155 699 899 688 129 755 299 88 160 1177 277 77 244 266 399 133 11 99 21 60	1904 254 69 778 3091 1501 62 74 20	4 353 330 0 8 8 99 33 6 6 3 3 3 23 57 170 8 1 1 16 7 8 1 1 1 1 1 1 1 1 1 1 1 1 1 1 1 1 1 1	712 671 284 14 188 702 343 18 5	.496 .492 .398 .571 .527 .460 .496 .444 .200	20 18 5	1 0 90 70 7	.222 .257 .714	1 335 124 100 0 0 39 15 2 2 233 18 120 3 2 15	465 149 139 0 82 339 155 6 6 0 0 6	.720 .832 .719 - .476 .687 .774 .500 .333	70 97 3	456 445 244 7 252 297 223 9 4	6.6 5.0 3.6 0.2 3.4 2.3 1.9 0.3 0.6	129 246 142 1 104 217 121 6 5	342 120 6	7 51 188 107 6	9 9 0	1 7 146 53 2	0 9 1080 784 326 0 16 237 81 14 8 899 132 478 24 47 200 38 2 2 2 57	0.00 0.60 15.77 8.88 8.84 4.84 1.88 0.55 1.80 0.50 1.90 0.60 0.60 0.60 0.60 0.60 0.60 0.60 0
Stein, Lewis Stephenson, Travis Stepheson, Alex Stevenson, Buster '4: Stirnweiss, George Stoopack, Red Strickland, Dexter Suggs, Reid Sullivan, Pat Sullivan, Ryan Sutton, Ed Swartberg, Fred Tandy, George Tanner, J.B. Tanner, Frank Taylor, Bill Taylor, Cooper Tennent, Buzz Tennent, Raby Terry, Reyshawn	1993-95 1972-75 1957-60 1991-93 2006-08 344,4546 1937-38 1996-95 1996-95 1995-97 1954-55 1947-48 1913-16 2007-09 2012-13 1962-63 1953-54 1913-15 1995-97	155 699 899 6889 11 299 8 160 1128 40 1177 77 77 244 266 399 13 11 99 99 99 121 600 1260 1260 1260 1260 1260 1260 1	1904 254 69 778 3091 1501 62 74 20	4 353 330 0 8 999 33 35 57 170 8 1 16 6 36 36 36 17 16 6 36 36 16 37 17 17 17 18 18 18 18 18 18 18 18 18 18 18 18 18	712 671 284 14 188 702 343 18 5 32 8 1 17	.496 .492 .398 .571 .527 .460 .496 .444 .200 .406 .125 1.000 .353	0 0 20 18 5	90 70 7 26 3	.222 .222 .257 .714	1 335 124 100 0 0 39 15 2 2 233 18 120 3 3 2 15	465 149 139 0 82 339 155 6 6	.720 .832 .719 476 .687 .774 .500 .333	4 95 70 97 3 2	456 445 244 7 252 297 223 9 4 9 2 0 7	6.6 5.0 3.6 0.2 3.4 2.3 1.9 0.3 0.6	129 246 142 1 104 217 121 6 5 5	342 120 6	7 51 188 107 6	9 9 0	1 7 146 53 2	0 9 1080 784 326 0 16 237 81 14 8 899 132 478 24 47 200 38 2 2 2 15 72 72 926	0.00 0.66 15.77 8.88 4.88 4.80 0.00 0.66 3.22 2.88 4.11 0.99 0.66 3.33 1.00 1.00 1.00 1.00 1.00 1.00 1.00
Stein, Lewis Stephenson, Travis Stephenson, Alex Stevenson, Buster '4: Stirnweiss, George Stoopack, Red Strickland, Dexter Suggs, Reid Sullivan, Pat Sullivan, Ryan Sutton, Ed Swartberg, Fred Tandy, George Tanner, J.B. Tanner, Frank Taylor, Bill Taylor, Cooper Tennent, Buzz Tennent, Raby Terry, Reyshawn Thomas, Quentin	1993-95 1972-75 1957-60 1991-93 2006-08 344,4546 1937-38 1996-95 1995-97 1996-63 1995-97 1996-63 1995-97 1996-97 2007-09 2003-07 2003-07 2004-07	155 699 899 688 129 755 299 8 166 1288 40 1177 77 77 244 266 399 313 11 99 211 600 1266 1266 1266 1276 1276 1276 1276 1276	1904 254 69 778 3091 1501 62 74 20	4 353 330 0 8 99 33 57 170 8 1 16 6 78 13 1 1 6 6 6 3 13 14 16 16 16 17 16 16 16 16 16 17 16 16 16 16 16 16 16 16 16 16 16 16 16	712 671 284 14 188 702 343 18 5	.496 .492 .398 .571 .527 .460 .496 .444 .200	20 18 5	90 70 7 26 3	.222 .257 .714	1 335 124 100 0 0 39 15 2 2 233 18 120 3 2 15 43 2 0 0 0	465 149 139 0 82 339 155 6 6 0 0 6	.720 .832 .719 - .476 .687 .774 .500 .333	70 97 3	456 445 244 7 252 297 223 9 4	6.6 5.0 3.6 0.2 3.4 2.3 1.9 0.3 0.6	129 246 142 1 104 217 121 6 5	342 120 6	7 51 188 107 6	9 9 0	1 7 146 53 2	0 9 1080 784 326 0 16 237 81 14 8 899 132 478 24 47 200 38 2 2 15 72 926 221	0.00 0.60 15.77 8.88 4.88 0.00 0.66 3.22 2.88 4.11 0.90 0.66 3.33 1.81 0.90 0.90 0.90 0.90 0.90 0.90 0.90 0.9
Stein, Lewis Stephenson, Travis Stepheson, Alex Stevenson, Buster '4: Stirnweiss, George Stoopack, Red Strickland, Dexter Suggs, Reid Sullivan, Pat Sullivan, Ryan Sutton, Ed Swartberg, Fred Tandy, George Tanner, J.B. Tanner, Frank Taylor, Bill Taylor, Cooper Tennent, Buzz Tennent, Raby Terry, Reyshawn Thomas, Quentin	1993-95 1972-75 1957-60 1991-93 2006-08 344,4546 1937-38 1996-95 1996-95 1995-97 1954-55 1947-48 1913-16 2007-09 2012-13 1962-63 1953-54 1913-15 1995-97	155 698989891 299755299886161 128840011777777777777777777777777777777777	1904 254 69 778 3091 1501 62 74 20 1816 1323	4 353 330 0 8 999 33 35 57 170 8 1 16 6 36 36 36 17 16 6 36 36 16 37 17 17 17 18 18 18 18 18 18 18 18 18 18 18 18 18	712 671 284 14 188 702 343 18 5 32 8 1 17	.496 .492 .398 .571 .527 .460 .496 .444 .200 .406 .125 1.000 .353	0 0 20 18 5	90 70 7 26 3	.222 .222 .257 .714	1 335 124 100 0 0 39 15 2 2 233 18 120 3 3 2 15	465 149 139 0 82 339 155 6 6	.720 .832 .719 476 .687 .774 .500 .333	70 97 3 3 2	456 445 244 7 252 297 223 9 4 9 2 0 7	6.6 5.0 3.6 0.2 3.4 2.3 1.9 0.3 0.6	129 246 142 1 104 217 121 6 5 5	342 120 6	7 51 188 107 6	9 9 0	1 7 146 53 2 0	0 9 1080 784 326 0 16 237 81 14 8 899 132 478 24 47 200 38 2 2 2 15 72 72 926	0.00 0.66 15.77 8.88 4.88 4.80 0.00 0.66 3.22 2.88 4.11 0.99 0.66 3.33 1.00 1.00 1.00 1.00 1.00 1.00 1.00

PLAYER	YEAR	GP	MIN	FG	FGA	PCT	3FG	ATT	PCT	FT	FTA	PCT	OFF	REB	AVE	PF	А	то	В	ST	PTS	AVE
Thorne, Taylor	1945-48	82	٥٢	89		222	_		400	38			1		0.2	-	1	2	0	1	216	2.6
Thornton, Thomas Tillett, Bill	2009-10 1910-13	12 24	25	42	6	.333	2	5	.400	<u>0</u> 5	2	0	1	3	0.3	3	1	3	0	1	6 89	0.5 3.7
Tokoto, J.P.	2012-15	107	2383	285	617	.462	21	79	.266	131	241	.544	153	469	4.4	210	292	180	36	128	722	6.7
Turner, Bill	1927-28	1		0						0											0	0.0
Tuttle, Gerald	1966-69	91		64	152	.421				49	78	.628		53	0.6	91	25				177	1.9
Tuttle, Richard	1968-71	33 25		11	21 8	.524	1	5	200	10	17 12	.588	2	11 7	0.3	5	<u>9</u> 7		0	1	32	1.0
Tyndall, Webb	1995-97	25	53	1	8	.125	1	5	.200	9	12	.750	2	/	0.3) 5	/	6	U	1	12	0.5
Underwood, Emmett	1925-26	1		0						0											0	0.0
Valentine, Keith	1975-76	10		4	10	.400				1	2	.500		2	0.2	0	4		0	1	9	0.9
Vanstory, Billy	1925-28	59																			334	5.7
Vayda, Jerry	1953-56	92		398	981	.406				391	584	.670									1187	12.9
Vinroot, Richard	1961-63 1976-80	9 112	427	233	419	.556				76	<u>4</u> 119	.250		2 131	0.2	7 118	50		10	57	542	<u>0.1</u> 4.8
Virgil, John Voris, Bill	1944-45	10	427	6	413	.550				3	119	.039		131	1.2	110	30		10	37	15	1.5
707.0, 2	10																				10	2.0
Waddell, Charles	1972-74	22		13	29	.448				11	15	.733		18	0.8	11	4		0	0	37	1.7
Walker, Cliff	1953-54	4	1700	0	1	0	1		250	1 4 4	0		100	5	1.3	170	F2	101	150	4.1	0	0.0
Wallace, Rasheed Walsh. Don	1993-95 1959-62	69 57	1762	377 124	594 246	.635 .504	1	4	.250	144 74	232 135	.621 .548	188	511 84	7.4 1.5	176 91	53	101	156	41	899 322	13.0 5.6
Walters, John	1930-31	1		0	210	.001				0	100	.0 10		01	1.0	71					0	0.0
Walton, Kerwin	2020-	29	607	79	178	.444	58	138	.420	21	25	.840	8	50	1.7	30	53	34	5	15	237	8.2
Washington, Donald	1972-73	7		38	64	.59.4				10	12	.833		31	4.4	19	13				86	12.3
Watkins, John Watson, Bill	1926-27 1938-40	<u>1</u> 29		12						<u>0</u>											30	1.0
Watt, Lawrence	1924-25	1		12						0											0	0.0
Watts, Justin	2008-12	122	815	63	171	.368	12	42	.286	32	70	.457	58	154	1.3	73	49	50	16	19	170	1.4
Wear, David	2009-10	27	280	31	71	.437	8	16	.500	9	16	.563	17	45	1.7	20	11	20	2	7	79	2.9
Wear, Travis	2009-10	32	324	43	104	.413	2	6	.333	23	31	.742	36	69	2.2	35	7	24	2	8	111	3.5
Weathers, Virgil Webb, Ricky	1931-34 1967-69	59 20		200	11	.182				82	5	.200		10	0.5	5					282 5	0.3
Webster, Latch	1934-36	42		26	11	.102				32	5	.200		10	0.5	3					84	2.0
Weinstein, Harvey	1947-48	- 12		0						1											1	0.1
Wenstrom, Matt	1989-93	119	479	78	147	.531	0	1	0	38	65	.585	38	128	1.1	61	21	36	18	6	194	1.6
White, Coby	2018-19	35	999	188	445	.422	82	232	.353	104	130	.800	12	124	3.5	68	143	93	1`1	38	562	16.1
White, Jim 1942-4 White, Kenny	43, 45-47 1999-00	80 6	7	182	3	0	0	1	0	89	2	0	1	1	0.2	2	2				453 0	5.7 0.0
	-12, 14-17	88	346	17	<u>5</u>	.288	5	26	.192	31	44	.705	11	30	0.2	48	42	10	0	11	70	0.8
Whitehead, Gra	1967-68	12	0.0	2	5	.400			1100	0	0	-		1	0.1	1					4	0.3
Wiel, Randy	1975-79	57		31	65	.477				10	25	.400		43	0.8	18	7		2	5	72	1.3
Wiley, John	1927-28	1	1.0	0		500	_	- 1		0			1			1					0	0.0
Wilkins, Thomas Williams, Donald	2005-06 1991-95	10 126	19 2901	516	<u>4</u> 1192	.500	221	572	.386	239	321	.745	62	252	2.0	130	202	3 132	0 8	93	4 1492	0.4 11.8
Williams, Jawad	2001-05	128	3456	591	1214	.487	124	355	.349	320	442	.724	231	615	4.8	225	192	203	86	90	1626	12.7
Williams, Kenny	2015-19	129	2968	329	750	.439		418	.342	114	154	.740	117	372	2.9	184	276	130	37	98	915	7.1
Williams, Lloyd	1920-22	9		1						0											2	0.2
Williams, Marvin	2004-05	36	800	125	247	.506	19	44	.432	138	163	.847	65	236	6.6	92	26	56	17	39	407	11.3
Williams, Scott Williams, Scott	1986-90 1997-99	138 33	3055 59	595 2	1080	.551	0	17 1	.235	314	496 6	.633 .167	1	861 5	6.2 0.2	443 8	124 9	266 8	161	140	1508 5	0.2
Williams, Shammond		134		460	1012	.455	233	578	.403	291	343	.848	55	332	2.5	164	399	271	2	92	1444	10.8
Wilson, Don	1941-42	23		53						25											131	5.7
Wilson, Glenn	1925-26	1		0	107	160				0	100	601			2.0	65					0	0.0
Winstead, Skippy Wolf, Jeff	1953-54 1976-80	21 109	542	63 148	137 283	.460				65 63	103 149	.631		62 395	3.0	65 187	91		81	33	191 359	9.1
Wolf, Joe	1983-87	128		511	928	.551	23	40	.575	186	243	.765		707	5.5	279	243	207	39	84	1231	9.6
Wood, Al	1977-81	126		825		.560			1070	365	478	.764		624	5.0	328	171		64		2015	16.0
Wood, Surry	2005-08	45	78	10	25	.400	0	2	0	2	8	.250	8	32	0.7	4	3	6	0	2	22	0.5
Woodall, Ches	1919-21	10		0	1.04	240	_	25	040	0	7.4	COF	11	100	1 1	00	1 / 1	105	7		167	0.0
Woods, Seventh Wooten, Jack	2016-19 2007-09	94 37	815 70	57 6	164 18	.348	<u>6</u>	25 10	.240	47	74 4	.635	11	102 11	0.3	88	141 5	105	7	57 0	167 15	0.4
Worley, Dick	1937-39	38		23	10	.555		10	.200	36	4	.230		11	0.0	J	J		1	- 0	82	2.2
Worthy, James	1979-82	84		485	896	.541				249	382	.652		620	7.4	211	208	252	94	117	1219	14.5
Wright, Brandan	2006-07	37	1013	228	353	.646	0	0	_	89	157	.567	77	229	6.2	55	37	59	65	36	545	14.7
Wright, Henry	1935-37	20		17						5											39	1.9
Wright, T.B. Wuycik, Dennis	1921-22 1969-72	<u>1</u> 87		519	880	.590	-			431	517	.834		556	6.4	266	193				4 1469	4.0 16.9
wayork, Delillis	1303-12	07		319	330	.590				451	517	.034		220	0.4	200	193				1403	10.3
Yokley, John	1963-66	57		98	208	.471				69	106	.651		100	1.8	100					265	4.6
Yonakor, Rich	1976-80	110	520	226	449	.503				145	201	.721		405	3.7	201	171		24	51	597	5.4
Young, Bob	1954-57	51		82	257	.319				41	71	.577		133	2.6	107					205	4.0
Zaisar Eugana	1020 22	2		0						2											2	0.7
Zaiser, Eugene Zaliagiris, Tom	1932-33 1974-78	110		193	396	.487				84	143	.587		129	1.2	125	95		7	65	<u>2</u> 470	<u>0.7</u> 4.3
Zeller, Tyler		117	2697	547	1010	.542	0	2	0	407	524	.777	316	788	6.7	271	69	165	130	78	1501	12.8
Zwikker, Serge	1993-97	120		365	728	.501	1	3	.333	103	148	.696		598	5.0	225	46	94	132	25	834	7.0



POINTS

PLAYER (1-70)	VEADO	POINTS	PLAYER (71-140)	VEADO	POINTS	PLAYER (141-210)	VEADO	POINTS	PLAYER (211-259)	VEADS	POINTS
				1966-69			1976-80				
Hansbrough, Tyler	2005-09	2872	Bunting, Bill		1069	Colescott, Dave		506	McDonald, Sam	1922-25	252
Ford, Phil	1974-78	2290	Dillon, John "Hook"		1063	Previs, Steve	1969-72	497	Boone, Adam	2000-02	251
Perkins, Sam	1980-84	2145	Shaffer, Lee	1957-60	1053	Sullivan, Pat	1990-95	478	Dameron, Sandy	1928-31	247
Rosenbluth, Lennie	1954-57	2047	Carmichael, Cart	1920-24	1024	Rödl, Henrik	1989-93	470	Mock, Bernie	1943-44	246
Wood, Al	1977-81	2015	Dedmon, Lee	1968-71	1019	Zaliagiris, Tom	1974-78	470	Davis, RJ	2020-	245
Scott, Charles	1967-70	2007	Grimaldi, Vince	1950-53	1018	Cooke, Mike	1961-64	465	Walton, Kerwin	2020-	237
Miller, Larry	1965-68	1982	Paxton, Bob	1944-48	1010	Hoffman, Brad	1972-75	463	Stepheson, Alex	2006-08	237
Jamison, Antawn	1995-98	1974	LaGarde, Tommy	1973-77	1007	Drew II, Larry	2008-11	461	Delany, Jim	1967-70	231
Daugherty, Brad	1982-86	1912	Bullock, Reggie	2010-13	989	Hackney, Rufus	1926-29	456	Edwards, Paul	1929-32	227
Davis, Walter	1973-77	1863	Moe, Doug	1958-61	987	White, Jim	1942-47	453	Curry, Ronald	1998-01	226
Paige, Marcus	2012-16	1844	Bucknall, Steve	1985-89	974	Mullis, Pete	1935-38	452	McCachren, Bill 1936	37, 38-39	224
Lewis, Bobby	1964-67	1836	Phelps, Derrick	1990-94	969	Bershak, Andy	1935-38	445	Thomas, Quentin	2004-07	221
Berry II, Joel	2014-18		Chamberlain, Bill	1969-72	957	Chadwick, Dave	1968-71	434	Devin, Billy	1923-26	218
Jordan, Michael	1981-84	1788	Hale, Steve	1982-86	953	Hines, Wilmer	1930-33	430	Pessar, Hank	1938-41	217
O'Koren, Mike	1976-80	1765	Johnson, Cameron	2017-19	931	Black, Leaky	2018-	427	Thorne, Taylor	1945-48	216
Lynch, George	1989-93	1747	Kearns, Tommy	1955-58	930	O'Donnell, John	1971-74	426	Keeling, Christian	2019-20	212
McCants, Rashad	2002-05	1721	Terry, Reyshawn	2003-07	926	Fogler, Eddie	1967-70	423	Purser, John	1921-25	209
Johnson, Brice	2012-16	1716	Grubar, Dick	1966-69	916	Cunningham, Bob	1955-58	409	Johnson, Will	1999-03	207
Cunningham, Billy	1962-65	1709	Williams, Kenny	2015-19	915	Anthony, Cole	2019-20	407	Gersten, Bobby	1939-42	206
	1987-91				899		2004-05	407		1954-57	
Fox, Rick	1907-91	1703	Strickland, Dexter	2009-13	099	Williams, Marvin	2004-05	407	Young, Bob	1904-07	205
						l			l .		
Ellington, Wayne	2006-09	1694	Wallace, Rasheed	1993-95	899	Nelson, Melvin	1933-36	404	Hartley, Dick	1942-48	202
Smith, Kenny	1983-87	1636	Noel, David	2002-06	880	Frasor, Bobby	2005-09	402	Box, Boyce	1943-44	201
Montross, Eric	1990-94	1627	Ginyard, Marcus	2005-10	874	Brown, Joe	1966-69	402	Budko, Pete	1977-81	200
Jackson, Justin	2014-17	1626	Scott, Melvin	2001-05	873	Huband, Kim	1969-72	389	Kaveny, Paul	1933-36	200
Williams, Jawad	2001-05	1626	Rice, King	1987-91	861	Ruth, Earl	1935-38	388	Tandy, George	1913-16	200
						1					
Davis, Hubert	1988-92	1615	Salz, Harvey	1957-60	860	Bennett, Bob	1963-66	386	Likins, Paul	1953-55	197
Kupchak, Mitch	1972-76	1611	Cobb, Jack	1923-26	849	Howard, Jimmy	1938-41	386	Nagy, Fritz	1942-43	197
Lebo, Jeff	1985-89	1567	McDonald, Leslie	2009-14	841	Aitken, Stuart	1932-35	385	Wenstrom, Matt	1989-93	194
Reid, J.R.	1986-89	1552	Zwikker, Serge	1993-97	834	Marpet, Artie	1928-31	381	Winstead, Skippy	1953-54	191
Williams, Scott	1986-90	1508	Smith, Ranzino	1984-88	828	Anderson, Don	1943-46	378	McKinney, Bones	1945-46	186
Timumo, Goott	1300 30	1000	omining manifement	150.00	020	7.114010011, 2011	15.0.0	0,0		10.0.0	100
Zeller, Tyler	2008-12	1501	Manuel, Jackie	2001-05	785	Poteet, Yogi	1959-63	373	Brown, Billy	1927-30	180
Williams, Donald	1991-95	1492	Stahl, Ed	1972-75	784	Johnston, Donn	1970-73	369	Sanders, Byron	2002-06	178
Meeks, Kennedy	2013-17		Britt, Nate	2013-17	774	Kohler, Norm	1946-48	364	Tuttle, Gerald	1966-69	177
Wuycik, Dennis	1969-72	1469	Popson, Dave	1983-87	760	Wolf, Jeff	1976-80	359	Norfolk, Ira	1944-46	175
Capel, Jason	1998-02	1447	Pinson, Theo	2014-18	757	McSweeney, Brian	1961-64	357	Hayworth, Lewis	1941-44	174
Williams, Shammond	1994-98	1444	Long, Meb	1912-16	753	Little, Nassir	2018-19	353	Smith, Julian	1939-42	172
Thompson, Deon	2006-10	1414	Elston, Darrell	1971-74	745	Green, Winton	1921-24	348	Cathey, George	1926-29	171
Haywood, Brendan	1997-01	1411	Black, Jimmy	1978-82	728	Lynch, Peter	1916-19	345	Watts, Justin	2008-12	170
* '											
Maye, Luke	2015-19	1392	Tokoto, J.P.	2012-15	722	Miller, Wes	2004-07	342	Knox, Justin	2010-11	169
Lang, Kris	1998-02	1392	Owens, Max	1997-01	709	Harrison, Ray	1972-74	342	Denny, Jeff	1986-90	169
Lawson, Ty	2006-09	1375	Hairston, P.J.	2011-13	707	McCachren, Jim	1933-36	341	Doughton, Ged	1975-79	169
Green, Danny	2005-09	1368	Jordan, Jim	1944-46	693	Shepard, Carlyle	1915-21	340	McCachren, Dave	1931-34	169
Clark, Rusty	1966-69	1339	Martin, Warren	1981-86	670	McDonald, Monk	1920-24	338	Woods, Seventh	2017-19	167
Brennan, Pete	1955-58	1334	Bacot, Armando	2019-	665	Pepper, Mike	1977-81	335	Rozier, Clifford	1990-91	167
Lifson, Al	1951-55	1322	Maddie, Bud 1950-		662	Dilworth, Ben	1937-40	335	Price, Red	1926-29	166
	1985-90	1296	Brown, Larry	1960-63	661	Platek, Andrew	2017-21	334		1913-14	166
Madden, Kevin			, ,			'			Dowd, Carey		
Karl, George	1970-73		Respess, Ray	1962-65	656	Vanstory, Billy	1925-28	334		1946-48	165
Forte, Joseph	1999-01	1290	Salvadori, Kevin	1990-94	654	Stanley, Ray	1957-60	326	Alvarez, Manny	1944-45	165
Larese, York	1958-61	1287	Kuester, John	1973-77	648	Bersticker, Brian	1997-02	323	Donohue, Jim	1958-62	164
Brooks, Garrison	2017-21	1276	Radovich, Tony	1953-57	622	Walsh, Don	1959-62	322			
Carter, Vince	1995-98	1267	McAdoo, Robert	1971-72	604	Hackney, Bunn	1924-27	319			
Jones, Bobby	1971-74	1264	Yonakor, Rich	1976-80	597	Peppers, Julius	1999-01	317			
Cota, Ed	1996-00	1262	Quigg, Joe	1955-57	594	Satterfield, Henry	1926-29	317			
Felton, Raymond	2002-05	1260	Kepley, Dick	1957-61	589	Hamilton, Jim	1946-47	309			
, ,											
Okulaja, Ademola	1995-99	1254	Carmichael, Billy	1917-22	571	Love, Caleb	2020-	305			
McAdoo, James M	2011-14	1232	White, Coby	2018-19	562	Morrison, Brian	2000-02	297			
Wolf, Joe	1983-87	1231	Davis, Ed	2008-10	562	James, Joel	2012-16	295			
Barnes, Harrison	2010-12	1228	Hudock, Jim	1959-62	560	Dodderer, Bill	1923-28	295			
Worthy, James	1979-82	1219	Shaffer, Charlie	1961-64	553	Nearman, Nemo	1946-48	293			
May, Sean	2002-05	1213	Wright, Brandan	2006-07	545	Lipfert, Bailey	1917-21	286			
may, ocum	2002 00	1210	Wilgitt, Diamaan	2000 07	0.10	Lipicit, Balley	131, 21	200			
Glamack, George	1938-41	1191	Braddock, Jimmy	1979-83	545	Buckley, Bruce	1973-77	284			
Vayda, Jerry	1953-56	1187	Gauntlett, Tom	1964-67	544	Severin, Paul	1938-41	283			
Doherty, Matt	1980-84		Virgil, John	1976-80	542	Glace, Jason	1932-35	283			
Chilcutt, Pete	1987-91	1150	Rose, Bob	1939-40	538	Weathers, Virgil	1931-34	282			
McInnis, Jeff	1993-96	1128	Robinson, Brandon	2016-20	532	Ndiaye, Makhtar	1996-98	280			
Henson, John	2009-12	1124	Marshall, Kendall	2010-12	523	Sharpe, Day'Ron	2020-21	275			
Reese, Brian	1990-94	1113	Bradley, Dudley	1975-79	522	Bradley, Tony	2016-17	269			
Hicks, Isaiah	2013-17	1112	Graves, Will	2007-10	513	Alexander, Tom	1929-30	268			
Calabria, Dante	1992-96	1098	Peterson, Buzz	1981-85	513	Manley, Sterling	2017-21	265			
Stackhouse, Jerry	1993-95	1080	Hunter, Curtis	1982-87	508	Yokley, John	1963-66	265			



SCORING AVERAGE

PLAYER (1-70)	YEARS	AVE	PLAYER (71-140)	YEARS	AVE	PLAYER (141-210)	YEARS	AVE	PLAYER (211-273)	YEARS	AVE
Rosenbluth, Lennie	1954-57	26.9	McInnis, Jeff	1993-96	11.3	Green, Winton	1921-24	7.0	Colescott, Dave	1976-80	4.9
Cunningham, Billy	1962-65	24.8	Bunting, Bill	1966-69	11.3	Noel, David	2002-06	6.9	Likins, Paul	1953-55	4.9
Scott, Charles	1967-70	22.1	Williams, Marvin	2004-05	11.3	Gauntlett, Tom	1964-67	6.9	Drew II, Larry	2008-11	4.8
Lewis, Bobby	1964-67	22.1	Shaffer, Charlie	1961-64	11.1	Shepard, Carlyle	1915-21	6.9	Salvadori, Kevin	1990-94	4.8
Miller, Larry	1965-68	21.8	McDuffie, Mac	1916-17	11.1	Scott, Melvin	2001-05	6.8	Virgil, John	1976-80	4.8
Hansbrough, Tyler	2005-09	20.2	Quigg, Joe	1955-57	11.0	Harrison, Ray	1972-74	6.8	Stanley, Ray	1957-60	4.8
1cAdoo, Robert	1971-72	19.5	Grandin, Elliott	1916-17	11.0	Morrison, Ian	1964-65	6.8	Dameron, Sandy	1928-31	4.8
amison, Antawn	1995-98	19.0	Bacot, Armando	2019-	10.9	Bershak, Andy	1935-38	6.8	Weathers, Virgil	1931-34	4.8
orte, Joseph	1999-01	18.7	Lang, Kris	1998-02	10.9	Tokoto, J.P.	2012-15	6.7	Massey, Moulton	1915-16	4.8
Ford, Phil	1974-78	18.6	Williams, Scott	1986-90	10.9	McDonald, Leslie	2009-14	6.7	McCachren, Jim	1933-36	4.7
Anthony, Cole	2019-20	18.5	Maddie, Bud 1950-	-51, 52-54	10.9	Hackney, Rufus	1926-29	6.7	Manley, Sterling	2017-	4.6
arese, York	1958-61	17.9	Williams, Shammond	1994-98	10.8	Mullis, Pete	1935-38	6.6	Knox, Justin	2010-11	4.6
ordan, Michael	1981-84	17.7	Love, Caleb	2020-	10.5	Nelson, Melvin	1933-36	6.6	Fogler, Eddie	1967-70	4.6
IcCants, Rashad	2002-05	17.6	Nagy, Fritz	1942-43	10.4	McSweeney, Brian	1961-64	6.5	Yokley, John	1963-66	4.6
luycik, Dennis	1969-72	16.9	Meeks, Kennedy	2013-17	10.3	Smith, Ranzino	1984-88	6.5	Brown, Joe	1966-69	4.5
lamack, George	1938-41	16.8	Henson, John	2009-12	10.3	Poteet, Yogi	1959-63	6.5	Severin, Paul	1938-41	4.5
loe, Doug	1958-61	16.5	Elston, Darrell	1971-74	10.2	Keeling, Christian	2019-20	6.4	Douglass, Jay	1919-20	4.5
Brennan, Pete	1955-58	16.5	Hairston, P.J.	2011-13	10.0	Aitken, Stuart	1932-35	6.3	Kessler, Walker	2020-21	4.4
Barnes, Harrison	2010-12	16.4	Haywood, Brendan	1997-01	10.0	Pinson, Theo	2014-18	6.2	Bradley, Dudley	1975-79	4.4
eid, J.R.	1986-89	16.2	Grubar, Dick	1966-69	10.0	Manuel, Jackie	2001-05	6.2	Creticos, Soc	1943-44	4.4
Vhite, Coby	2018-19	16.1	Maye, Luke	2015-19	9.9	Rice, King	1987-91	6.2	Peterson, Buzz	1981-85	4.3
lood, Al	1977-81	16.0	Bullock, Reggie	2010-13	9.9	Nearman, Nemo	1946-48	6.2	Zaliagiris, Tom	1974-78	4.3
erkins, Sam	1980-84	15.9	LaGarde, Tommy	1973-77	9.9	Ginyard, Marcus	2005-10	6.1	McDonald, Monk	1920-24	4.3
lay, Sean	2002-05	15.8	Little, Nassir	2018-19	9.8	Alvarez, Manny	1944-45	6.1	Boone, Adam	2000-02	4.2
tackhouse, Jerry	1993-95	15.7	McKinney, Bones	1945-46	9.8	Owens, Max	1997-01	6.0	Curry, Ronald	1998-01	4.2
avis, Walter	1973-77	15.7	Dowd, Carey	1913-14	9.8	Ruth, Earl	1935-38	6.0	Hunter, Curtis	1982-87	4.2
'Koren, Mike	1976-80	15.1	Smith, Junius	1910-12	9.8	McDonald, Sam	1922-25	6.0	Robinson, Brandon	2016-20	4.1
ohnson, Cameron	2017-19	15.0	Madden, Kevin	1985-90	9.7	Chadwick, Dave	1968-71	5.9	Sullivan, Pat	1990-95	4.1
Illington, Wayne	2006-09	14.7	Wolf, Joe	1983-87	9.6	Miller, Bill	1947-48	5.8	Purser, Carr	1925-28	4.1
right, Brandan	2006-07	14.7	Brooks, Garrison	2017-	9.6	Satterfield, Henry	1926-29	5.8	Harris, Anthony	2019-	4.0
lark, Rusty	1966-69	14.7	Respess, Ray	1962-65	9.6	Peppers, Julius	1999-01	5.7	Braddock, Jimmy	1979-83	4.0
ifson, Al	1951-55	14.7	Sharpe, Day'Ron	2020-21	9.5	Popson, Dave	1983-87	5.7	Young, Bob	1954-57	4.0
orthy, James	1979-82	14.5	Green, Danny	2005-09	9.4	Black, Jimmy	1978-82	5.7	Wright, T.B.	1921-22	4.0
augherty, Brad	1982-86	14.2	Thompson, Deon	2006-10	9.3	White, Jim	1942-47	5.7	Hanby, Howard	1920-21	4.0
haffer, Lee	1957-60	14.0	Ritch, Marvin	1910-11	9.3	Wilson, Don	1941-42	5.7	Keesler, Ed	1914-15	4.0
ackson, Justin	2014-17	13.8	Davis, Ed	2008-10	9.2	Vanstory, Billy	1925-28	5.7	Ndiaye, Makhtar	1996-98	3.9
arl, George	1970-73	13.8	Hudock, Jim	1959-62	9.2	Newcombe, Artie	1925-26	5.7	Pepper, Mike	1977-81	3.9
ones, Bobby	1971-74	13.7	Dillon, John "Hook"	1944-48	9.2	Graves, Will	2007-10	5.6	Allen, Bill	1944-45	3.9
upchak, Mitch	1972-76	13.5	Carmichael, Billy	1917-22	9.2	Martin, Warren	1981-86	5.6	Greene, Johnny	1929-30	3.9
aige, Marcus	2012-16	13.1	Cota, Ed	1996-00	9.1	Previs, Steve	1969-72	5.6	Brown, Billy	1927-30	3.9
awson, Ty	2006-09	13.1	Winstead, Skippy	1953-54	9.1	Walsh, Don	1959-62	5.6	Johnston, Donn	1970-73	3.8
lallace, Rasheed	1993-95	13.0	Mock, Bernie	1943-44	9.1	Dewell, John	1943-44	5.6	Carson, Coy	1946-48	3.8
mith, Kenny	1983-87	12.9	Okulaja, Ademola	1995-99	9.0	Fitch, Jack	1943-44	5.6	Meroney, Dave	1935-37	3.8
ayda, Jerry	1953-56	12.9	Doherty, Matt	1980-84	9.0	Bennett, Bob	1963-66	5.5	Potts, Ramsey	1935-37	3.8
eller, Tyler	2008-12	12.8	Stahl, Ed	1972-75	8.8	Purser, John	1921-25	5.5	Edwards, Paul	1929-32	3.8
'illiams, Jawad	2001-05	12.7	Paxton, Bob	1944-48	8.8	Lipfert, Bailey	1917-21	5.5	Hutchinson, Jenks	1929-30	3.8
erry II, Joel	2014-18	12.6	Hartley, Dick	1942-48	8.8	Yonakor, Rich	1976-80	5.4	Frasor, Bobby	2005-09	3.7
rimaldi, Vince	1950-53	12.6	Davis, RJ	2020-	8.4	Kuester, John	1973-77	5.4	Miller, Wes	2004-07	3.7
elton, Raymond	2002-05	12.5	Reese, Brian	1990-94	8.3	Howard, Jimmy	1938-41	5.4	Pessar, Hank	1938-41	3.7
nch, George	1989-93	12.5	Walton, Kerwin	2020-	8.2	Perry, Sis	1916-22	5.4	Nelson, Joe	1939-40	3.7
armichael, Cart	1920-24	12.5	Chilcutt, Pete	1987-91	8.2	Cole, Mervin "King"	1946-48	5.3	Kaveny, Paul	1933-36	3.7
hamberlain, Bill	1969-72	12.4	Calabria, Dante	1992-96	8.1	Anderson, Don	1943-46	5.3	Cathey, George	1926-29	3.7
arter, Vince	1995-98	12.3	Kepley, Dick	1957-61	8.0	Dilworth, Ben	1937-40	5.3	Johnson, John	1913-16	3.7
0 ,	1972-73	12.3	Radovich, Tony	1953-57	7.9	Marpet, Artie	1928-31	5.3	Tillett, Bill	1910-13	3.7
ong, Meb	1912-16	12.3	Tandy, George	1913-16	7.7	Neiman, Dave	1928-30	5.3	McComb, Ken	1960-61	3.6
ox, Rick	1987-91	12.2	Cooke, Mike	1961-64	7.6	Huband, Kim	1969-72	5.2	Slater, John	1929-31	3.6
apel, Jason	1998-02	12.1	Kohler, Norm	1946-48	7.6	Cunningham, Bob	1955-58	5.2	Devin, Billy	1923-26	3.6
illiams, Donald	1991-95	11.8	Bucknall, Steve	1985-89	7.5	Glace, Jason	1932-35	5.2	Wear, Travis	2009-10	3.5
avis, Hubert ebo, Jeff	1988-92 1985-89	11.8 11.8	Hicks, Isaiah Box, Boyce	2013-17 1943-44	7.4 7.4	Hackney, Bunn Black, Leaky	1924-27 2018 -	5.2 5.1	Crompton, Geff Cuthbertson, Rennie	1973-78 1916-19	3.5 3.5
rown, Larry obb, Jack	1960-63 1923-26	11.8 11.8	Rose, Bob Hines, Wilmer	1939-40 1930-33	7.4 7.4	Britt, Nate Hoffman, Brad	2013-17 1972-75	5.1 5.1	Rödl, Henrik Thompson, Clive	1989-93 1944-45	3.4 3.4
lontross, Eric	1990-94	11.7	Terry, Reyshawn	2003-07	7.3	Norfolk, Ira	1944-46	5.1	Tennent, Buzz	1916-18	3.4
hnson, Brice	2012-16	11.6	Phelps, Derrick	1990-94	7.3	McCachren, Bill	1936-39	5.1			
alz, Harvey	1957-60	11.6	Hale, Steve	1982-86	7.3	Morrison, Brian	2000-02	5.0			
earns, Tommy	1955-58	11.6	Marshall, Kendall	2010-12	7.2 7.1	O'Donnell, John	1971-74	5.0			
IcAdoo, James M	2011-14	11.4	Williams, Kenny	2015-	7.1	Paine, George	1940-43	5.0			
ledmon, Lee	1968-71 1946-47	11.4	Bradley, Tony Strickland, Dexter	2016-17	7.1	King, Clyde Carrington, Bill	1944-45	5.0 5.0			
Hamilton, Jim Jordan, Jim	1946-47	11.4 11.4	Zwikker, Serge	2009-13 1993-97	7.0 7.0	Rozier, Clifford	1910-13 1990-91	5.0 4.9			
ordan, Jini	1.544-40	11.4	Zwinnei, Jeige	1333-37	7.0	Noziei, Gilliolu	1330-31	7.3			
			1			1			1		



FIELD GOAL PERCENTAGE



BRENDAN HAYWOOD has the highest career field goal percentage of any Tar Heel who played at least two seasons.

PLAYER (1-40) Wright, Brandan Haywood, Brendan Wallace, Rasheed Daugherty, Brad Jones, Bobby Peppers, Julius Reid, J.R. Martin, Warren Wuycik, Dennis Kupchak, Mitch	YEARS 2006-07 1997-01 1993-95 1982-86 1971-74 1999-01 1986-89 1981-86 1969-72 1972-76	FG 228 541 377 760 522 119 584 256 519 651	PCT646 .637 .635 .620 .608 .607 .601 .594 .590
Montross, Eric LaGarde, Tommy Madden, Kevin Jamison, Antawn Perkins, Sam Johnson, Brice Bradley, Tony O'Koren, Mike Hicks, Isaiah Chadwick, Dave	1990-94 1973-77 1985-90 1995-98 1980-84 2012-16 2016-17 1976-80 2013-17 1968-71	626 367 519 787 786 714 102 643 420 179	.585 .583 .581 .577 .576 .575 .573 .572 .571
Manley, Sterling Hunter, Curtis Wood, Al Virgil, John Meeks, Kennedy Williams, Scott Wolf, Joe Davis, Ed Carter, Vince Bacot, Armando	2017-21 1982-87 1977-81 1976-80 2013-17 1986-90 1983-87 2008-10 1995-98 2019 -	100 201 825 233 608 595 511 210 481 251	.568 .563 .560 .556 .554 .551 .551 .548 .547
Shaffer, Charlie Zeller, Tyler Worthy, James Jordan, Michael Chamberlain, Bill Hansbrough, Tyler O'Donnell, John Lang, Kris Chilcutt, Pete Bersticker, Brian	1961-64 2008-12 1979-82 1981-84 1969-72 2005-09 1971-74 1998-02 1987-91 1997-02	221 547 485 720 389 939 178 576 483 138	.544 .542 .541 .540 .540 .536 .536 .534 .534

PLAYER (41-110)	YEARS	FG	PCT.
Noel, David	2002-06	349	.532
Davis, Walter	1973-77	754	.531
Ford, Phil	1974-78	865	.527
Brooks, Garrison	2017-21	500	.526
Johnston, Donn	1970-73	161	.523
Wolf, Jeff	1976-80	148	.523
Salvadori, Kevin	1990-94	259	.522
Popson, Dave	1983-87	329	.521
Rödl, Henrik	1989-93	170	.521
Hale, Steve	1982-86	359	.520
l	1000.00	711	F10
Lynch, George	1989-93 2020-21	711 112	.519 .519
Sharpe, Day'Ron Fox, Rick	1987-91	633	.519
Lawson, Ty	2006-09	463	.517
McAdoo, Robert	1971-72	243	.517
Pepper, Mike	1977-81	147	.516
Bunting, Bill	1966-69	398	.514
May, Sean	2002-05	442	.513
Harrison, Ray	1972-74	153	.513
Smith, Kenny	1983-87	628	.512
onnen, nonny	1500 07	020	.012
Karl, George	1970-73	494	.512
Miller, Larry	1965-68	765	.511
Clark, Rusty	1966-69	513	.511
Williams, Marvin	2004-05	125	.506
Black, Jimmy	1978-82	258	.504
Walsh, Don	1959-62	124	.504
Yonakor, Rich	1976-80	226	.503
Huband, Kim	1969-72	147	.503
Elston, Darrell	1971-74	310	.502
Smith, Ranzino	1984-88	304	.502
Reese, Brian	1990-94	435	.501
Zwikker, Serge	1993-97	365	.501
Davis, Hubert	1988-92	557	.498
Buckley, Bruce	1973-77	105	.498
Henson, John	2009-12	475	.497
Stackhouse, Jerry	1993-95	353	.496
Sullivan, Pat	1990-95	170	.496
Thompson, Deon	2006-10	579	.494
Stahl, Ed	1972-75	330	.492
Colescott, Dave	1976-80	198	.490
Hoffman, Brad	1972-75	197	.490
Lewis, Bobby	1964-67	662	.489
Williams, Jawad	2001-05	591	.487
Zaliagiris, Tom	1974-78	193	.487
McCants, Rashad	2002-05	614	.486
Terry, Reyshawn	2003-07	314	.485
Kuester, John	1973-77	251	.482
Dedmon, Lee	1968-71	378	.481
Little, Nassir	2018-19	131	.480
Scott, Charlie	1967-70	805	.480
	1005.00	504	470
Lebo, Jeff	1985-89	524	.479
Bucknall, Steve	1985-89	333	.478
Doherty, Matt	1980-84	418	.477
Johnson, Cameron	2017-19	324	.475
Grubar, Dick	1966-69	342	.474
Cunningham, Billy	1962-65	656	.473
McSweeney, Brian Respess, Ray	1961-64 1962-65	130 273	.469 .465
Hudock, Jim	1959-62	206	.464
Ellington, Wayne	2006-09	616	.463
Tokoto, J.P.	2012-15	285	.462
Ndiaye, Makhtar	1996-98	117	.462
Peterson, Buzz	1981-85	213	.461
Maye, Luke	2015-19	542	.460
Strickland, Dexter	2009-13	323	.460
Rosenbluth, Lennie	1954-57	722 615	.459
Jackson, Justin McInnis, Jeff	2014-17 1993-96	615 403	.459 .459
Bradley, Dudley	1995-96	221	.456
Braddock, Jimmy	1979-83	198	.456
, 5111111,	_5.5 00	100	

PLAYER (111-164)	YEARS	FG	PCT.
Green, Danny	2005-09	491	.455
Williams, Shammond	1994-98	460	.455
Forte, Joseph	1999-01	479	.454
Bennett, Bob	1963-66	148	.454
James, Joel	2012-16	124	.454
Cota, Ed	1996-00	438	.452
Calabria, Dante	1992-96	373	.452
Brown, Larry	1960-63	220	.450
Phelps, Derrick	1990-94	339	.448
McAdoo, James M	2011-14	467	.447
Manuel, Jackie	2001-05	282	.447
Marshall, Kendall	2010-12	181	.445
Shaffer, Lee	1957-60	400	.444
Larese, York	1958-61	468	.443
Capel, Jason	1998-02	453	.443
Owens, Max	1997-01	254	.443
Gauntlett, Tom	1964-67	238	.442
Williams, Kenny	2015-19	329	.439
Bullock, Reggie	2010-13	358	.439
Okulaja, Ademola	1995-99	424	.438
Cooko Miko	1061 64	200	125
Cooke, Mike	1961-64	200	.435 .433
Williams, Donald	1991-95	516	
Barnes, Harrison	2010-12	439 267	.431 .427
Rice, King	1987-91 2014-18		.427
Pinson, Theo Ginyard, Marcus		257	.427
Radovich, Tony	2005-10 1953-57	313 220	.424
Felton, Raymond	2002-05	414	.423
White, Coby	2002-03	188	.423
Berry II, Joel	2018-19	266	.419
berry II, Joei	2014-16	200	.419
Quigg, Joe	1955-57	203	.419
Brown, Joe	1966-69	167	.419
Brennan, Pete	1955-58	414	.418
Kearns, Tommy	1955-58	311	.414
Robinson, Brandon	2016-20	178	.414
Paige, Marcus	2012-16	599	.407
Salz, Harvey	1957-60	307	.407
Vayda, Jerry	1953-56	398	.406
Moe, Doug	1958-61	329	.406
Platek, Andrew	2017-21	123	.406
Poteet, Yogi	1959-63	160	.404
Kepley, Dick	1957-61	224	.402
Previs, Steve	1969-72	183	.400
Fogler, Eddie	1967-70	174	.399
Stanley, Ray	1957-60	113	.398
Lifson, Al	1951-55	477	.394
Scott, Melvin	2001-05	295	.391
Drew II, Larry	2008-11	160	.391
Miller, Wes	2004-07	104	.390
Hairston, P.J.	2011-13	220	.388
Graves, Will	2007-10	173	.381
Anthony, Cole	2019-20	131	.380
Black, Leaky	2019-20	161	.374
Britt, Nate	2013-17	256	.372
McDonald, Leslie	2009-14	287	.365
Frasor, Bobby	2005-09	143	.364
Cunningham, Bob	1955-58	153	.353
Love, Caleb	2020-	104	.316
minimum 100 field coa	la mad-		
CON DIGIT HILL MUMBEUM	or made		

minimum 100 field goals made



THREE-POINT FIELD GOALS


PLAYER (1-70)	YEARS	3FGS	PLAYER (71-131)	YEARS	3FGS
Paige, Marcus	2012-16	299	Doherty, Matt	1980-84	20
Berry II, Joel	2014-18	266	Williams, Marvin	2004-05	19
Williams, Shammond		233	Sullivan, Pat	1990-95	18
Ellington, Wayne	2006-09	229	Newby, Terence	1996-00	17
McCants, Rashad	2002-05	221	Keeling, Christian	2019-20	16
Williams, Donald	1991-95	221	Pierce, Justin	2019-20	16
Lebo, Jeff	1985-89	211	Brooker, Michael	1997-01	16
Davis, Hubert	1988-92	197	Peterson, Buzz	1981-85	15
Calabria, Dante	1992-96	193	Little, Nassir	2018-19	14
	2010-13	188	Watts, Justin	2008-12	12
Bullock, Reggie	2010-13	100	Walls, Justiii	2006-12	12
0 0	0005.00	104	<u>.</u> .	0005.00	10
Green, Danny	2005-09	184	Hansbrough, Tyler	2005-09	12
Scott, Melvin	2001-05	183	Holmes, Jonathan	1999-03	12
Felton, Raymond	2002-05	174	Harris, Kenny	1989-91	12
Jackson, Justin	2014-17	168	Perkins, Sam	1980-84	12
Capel, Jason	1998-02	164	Felton, Jalek	2017-18	11
Fox, Rick	1987-91	153	Lynch, George	1989-93	11
McDonald, Leslie	2009-14	147	Tanner, J.B.	2007-09	10
Johnson, Cameron	2017-19	143	Wear, David	2009-10	8
Williams, Kenny	2015-19	143	Jamison, Antawn	1995-98	8
Okulaja, Ademola	1995-99	143	Harris, Anthony	2019-	7
McInnis, Jeff	1993-96	138	Brooks, Garrison	2017-21	6
Hairston, P.J.	2011-13	127	Woods, Seventh	2016-19	6
Williams, Jawad	2001-05	124	Frederick, Brad	1996-99	6
Barnes, Harrison	2010-12	116	Cherry, Scott	1989-93	6
Lawson, Ty	2006-09	112	**	11-12, 14-17	5
Forte, Joseph	1999-01	111	Henson, John	2009-12	5
Maye, Luke	2015-19	104		2005-12	5
* *			Burke, Dewey		
Terry, Reyshawn	2003-07	103	Sullivan, Ryan	1995-97	5
Graves, Will	2007-10	102	Hale, Steve	1982-86	5
Carter, Vince	1995-98	99	Smith, K.J.	2018-21	4
Robinson, Brandon	2016-20	98	Francis, Jeremiah	2019-20	4
Miller, Wes	2004-07	96	Rush, Shea	2016-20	4
Cota, Ed	1996-00	93	Moody, Wade	2012-14	4
Smith, Kenny	1983-87	87	Thomas, Quentin	2004-07	4
Smith, Ranzino	1984-88	84	Melendez, Orlando	1997-02	4
		82			4
White, Coby	2018-19		Ndiaye, Makhtar	1996-98	
Britt, Nate	2013-17	81	Williams, Scott	1986-90	4
Owens, Max	1997-01	76	Dupont, David	2010-12	3
Rice, King	1987-91	75	Campbell, Marc	2007-10	3
Bucknall, Steve	1985-89	71	Bersticker, Brian	1997-02	3
Frasor, Bobby	2005-09	70	Lynn, Clyde	1994-96	3
Noel, David	2002-06	64	Davis, Luke	2012-15	2
Morrison, Brian	2000-02	59	Manor, James	2012-14	2
Phelps, Derrick	1990-94	59	Crouch, Patrick	2010-12	2
Walton, Kerwin	2020-	58		2009-10	2
,			Thornton, Thomas		
Rödl, Henrik	1989-93	55	Wear, Travis	2009-10	2
Drew II, Larry	2008-11	50	Wooten, Jack	2007-09	2
Ginyard, Marcus	2005-10	50	Miller, Jonathan	2002-04	2
Anthony, Cole	2019-20	49	Davis, Larry	1992-94	2
Marshall, Kendall	2010-12	48	Hyatt, Rodney	1986-88	2
Manuel, Jackie	2001-05	48	Hunter, Curtis	1982-87	2
Reese, Brian	1990-94	47	Johnson, Puff	2020-	1
Platek, Andrew	2017-21	46	Kessler, Walker	2020-21	1
Pinson, Theo			Ellis, Caleb	2018-20	1
	2014-18	46			
Boone, Adam	2000-02	44	Hicks, Isaiah	2013-17	1
Braddock, Jimmy	1979-83	43	Little, Greg	2007-08	1
Stackhouse, Jerry	1993-95	39	Everett, Charlie	2004-05	1
Love, Caleb	2020-	34	Holley, Jesse	2003-05	1
Jordan, Michael	1981-84	34	McLamb, Philip	2001-04	1
Davis, RJ	2020-	32	Price, Damien	2001-04	1
•					
Black, Leaky	2018-	31	Tyndall, Webb	1995-97	1
Denny, Jeff	1986-90	31	Zwikker, Serge	1993-97	1
Johnson, Will	1999-03	30	Neal, David	1994-96	1
Madden, Kevin	1985-90	29	Wallace, Rasheed	1993-95	1
Curry, Ronald	1998-01	26	Norwood, Michael	1985-87	1
Landry, Pearce	1992-95	24	Exum, Cecil	1980-84	1
Wolf, Joe	1983-87	23			
Tokoto, J.P.	2012-15	21	Includes every player	with a three-p	ointer
Strickland, Dexter	2009-13	20		_	
Chilcutt, Pete	1987-91	20			
•					



WAYNE ELLINGTON is fourth in UNC history with 229 three-pointers. He was 5 for 7 from three-point range vs. Villanova in the 2009 national semifinals and 3 for 3 vs. Michigan State in the national championship game.



THREE-POINT FG PERCENTAGE



HUBERT DAVIS is third in NBA history in threepoint percentage. As a Tar Heel, he has the highest three-point accuracy in history among players with at least 100 makes.

PLAYER (1-30) Wolf, Joe Peterson, Buzz Braddock, Jimmy Jordan, Michael Davis, Hubert Williams, Marvin Holmes, Jonathan Perkins, Sam Lebo, Jeff Bucknall, Steve	YEARS 1983-87 1981-85 1979-83 1981-84 1988-92 2004-05 1999-03 1980-84 1985-89 1985-89	3FG 23 15 43 34 197 19 12 211 71	PCT575 .500 .462 .447 .435 .432 .429 .429 .428
Smith, Ranzino Walton, Kerwin Terry, Reyshawn McCants, Rashad Denny, Jeff Calabria, Dante Johnson, Cameron Smith, Kenny Doherty, Matt Williams, Shammond	1984-88 2020- 2003-07 2002-05 1986-90 1992-96 2017-19 1983-87 1980-84 1994-98	84 58 103 221 31 193 143 87 20 233	.420 .420 .419 .415 .413 .412 .411 .408 .408
Lawson, Ty Boone, Adam Ellington, Wayne McInnis, Jeff Miller, Wes Fox, Rick Bullock, Reggie Rödl, Henrik Williams, Donald Tanner, J.B.	2006-09 2000-02 2006-09 1993-96 2004-07 1987-91 2010-13 1989-93 1991-95 2007-09	112 44 229 138 96 153 188 55 221	.403 .400 .397 .397 .397 .388 .387 .386 .385

PLAYER (31-74)	YEARS	3FG	PCT.
Newby, Terence	1996-00	17	.378
Paige, Marcus	2012-16	299	.375
Green, Danny	2005-09	184	.375
Felton, Raymond	2002-05	174	.375
Capel, Jason	1998-02	164	.375
Okulaja, Ademola	1995-99	143	.374
Robinson, Brandon	2016-20	98	.373
Cota, Ed	1996-00	93	.372
Graves, Will	2007-10	102	.370
Forte, Joseph	1999-01	111	.368
. 0.10, 0000p	1000 01		.000
Carter, Vince	1995-98	99	.368
Scott, Melvin	2001-05	183	.367
Berry II, Joel	2014-18	266	.366
Marshall, Kendall	2010-12	48	.364
		104	
Maye, Luke	2015-19		.361
Landry, Pearce	1992-95	24	.358
Stackhouse, Jerry	1993-95	39	.355
Noel, David	2002-06	64	.354
White, Coby	2018-19	82	.353
Johnson, Will	1999-03	30	.353
Hairston D.I	2011-13	127	.349
Hairston, P.J.		127	
Williams, Jawad	2001-05	124	.349
Barnes, Harrison	2010-12	116	.349
Rice, King	1987-91	75	.349
Anthony, Cole	2019-20	49	.348
Morrison, Brian	2000-02	59	.347
Madden, Kevin	1985-90	29	.345
Chilcutt, Pete	1987-91	20	.345
,			
Lynch, George	1989-93	11	.344
Williams, Kenny	2015-19	143	.342
Owens, Max	1997-01	76	.341
Jackson, Justin	2014-17	168	.339
Britt, Nate	2013-17	81	.335
McDonald, Leslie	2009-14	147	.333
Davis, RJ	2020-	32	.323
Phelps, Derrick	1990-94	59	.322
Keeling, Christian	2019-20	16	.320
Reese, Brian		47	.318
	1990-94		
Hansbrough, Tyler	2005-09	12	.316
Felton, Jalek	2017-18	11	.314
r citori, saick	2017 10		.011
Frasor, Bobby	2005-09	70	.307
Drew II, Larry	2008-11	50	.307
Ginyard, Marcus	2005-10	50	.307
Harris, Kenny	1989-91	12	.300
Platek, Andrew	2017-21	46	.299
Watts, Justin	2008-12	12	.286
,			
Manuel, Jackie	2001-05	48	.282
Little, Nassir	2018-19	14	.269
Love, Caleb	2020-	34	.266
•			
Tokoto, J.P.	2012-15	21	.266
Curry, Ronald	1998-01	26	.263
Black, Leaky	2018-	31	.258
Pinson, Theo	2014-18	46	.257
Sullivan, Pat	1990-95	18	.257
Brooker, Michael	1997-01	16	.232
Pierce, Justin	2019-20	16	.225
Strickland, Dexter	2009-13	20	.222

Minimum 10 three-point field goals made




JEFF LEBO has the highest percentage among the seven Tar Heels who made at least 200 three-pointers.



FREE THROW PERCENTAGE

PLAYER (1-70) Williams, Shammond Huband, Kim Williams, Marvin Green, Danny Paige, Marcus Lebo, Jeff Braddock, Jimmy Wuycik, Dennis Berry II, Joel Elston, Darrell	YEARS 1994-98 1969-72 2004-05 2005-09 2012-16 1985-89 1979-83 1969-72 2014-18 1971-74	95 138 202 347 308 106 431 333 125	PCT848 .848 .847 .845 .844 .839 .835 .834 .833
Stahl, Ed Hoffman, Brad Johnson, Cameron Smith, Ranzino Capel, Jason Smith, Kenny Davis, RJ Davis, Hubert Owens, Max Hale, Steve	1972-75 1972-75 2017-19 1984-88 1998-02 1983-87 2020 - 1988-92 1997-01 1982-86	124 69 140 136 377 293 55 304 125 230	.832 .831 .828 .824 .823 .823 .821 .819 .817
Britt, Nate Forte, Joseph Ellington, Wayne Love, Caleb Ford, Phil White, Coby Hairston, P.J. Perkins, Sam Larese, York Hansbrough, Tyler	2013-17 1999-01 2006-09 2020 - 1974-78 2018-19 2011-13 1980-84 1958-61 2005-09	181 221 233 63 560 104 140 561 351 982	.812 .810 .809 .808 .808 .800 .796 .796
Radovich, Tony Graves, Will Brown, Larry Lawson, Ty Karl, George Respess, Ray Delany, Jim Zeller, Tyler Lewis, Bobby Sullivan, Pat	1953-57 2007-10 1960-63 2006-09 1970-73 1962-65 1967-70 2008-12 1964-67 1990-95	216 65 221 337 305 110 85 407 512 120	.783 .783 .781 .780 .780 .780 .780 .777 .776
Davis, Walter Little, Nassir Shaffer, Lee Wolf, Joe Wood, Al Rice, King LaGarde, Tommy Doherty, Matt Salz, Harvey Fox, Rick	1973-77 2018-19 1957-60 1983-87 1977-81 1987-91 1973-77 1980-84 1957-60 1987-91	355 77 253 186 365 252 273 309 246 284	.773 .770 .767 .765 .764 .764 .763 .761 .759
Kuester, John Popson, Dave Bucknall, Steve Terry, Reyshawn Anthony, Cole Jordan, Michael Pinson, Theo Williams, Donald Peterson, Buzz Williams, Kenny	1973-77 1983-87 1985-89 2003-07 2019-20 1981-84 2014-18 1991-95 1981-85 2015-19	146 102 237 195 96 314 197 239 72 114	.756 .755 .750 .750 .748 .746 .745 .742
Rosenbluth, Lennie Robinson, Brandon Chambers, Bill Bunting, Bill Johnson, Will Cota, Ed Barnes, Harrison Black, Jimmy Colescott, Dave Felton, Raymond	1954-57 2016-20 1969-72 1966-69 1999-03 1996-00 2010-12 1978-82 1976-80 2002-05	603 78 53 273 61 293 234 212 110 258	.740 .736 .736 .735 .734 .734 .734 .733



SHAMMOND WILLIAMS is Carolina's all-time leader in free throw percentage. He was the 1997 NCAA East Regional MVP.

PLAYER (71-110) Scott, Charlie O'Koren, Mike Hicks, Isaiah Williams, Jawad McCants, Rashad Yonakor, Rich Stackhouse, Jerry Bullock, Reggie McInnis, Jeff Calabria, Dante	YEARS 1967-70 1976-80 2013-17 2001-05 2002-05 1976-80 1993-95 2010-13 1993-96 1992-96	FT 397 479 271 320 272 145 335 85 184 159	PCT727 .726 .725 .724 .721 .721 .720 .720 .719
Stanley, Ray Phelps, Derrick May, Sean Gauntlett, Tom Jackson, Justin Chilcutt, Pete Brennan, Pete Johnson, Brice McAdoo, Robert Black, Leaky	1957-60 1990-94 2002-05 1964-67 2014-17 1987-91 1955-58 2012-16 1971-72 2018 -	100 232 329 68 228 164 506 288 118 74	.719 .718 .717 .716 .713 .710 .708 .708 .707
Carter, Vince Hunter, Curtis Chamberlain, Bill Daugherty, Brad Clark, Rusty Salvadori, Kevin Zwikker, Serge Ginyard, Marcus Kepley, Dick McDonald, Leslie	1995-98 1982-87 1969-72 1982-86 1966-69 1990-94 1993-97 2005-10 1957-61 2009-14	206 104 179 392 313 136 103 198 141 120	.705 .703 .702 .700 .699 .697 .696 .695 .695
Morrison, Brian Marshall, Kendall Strickland, Dexter Grubar, Dick Chadwick, Dave Miller, Larry Quigg, Joe Moe, Doug Okulaja, Ademola Dedmon, Lee	2000-02 2010-12 2009-13 1966-69 1968-71 1965-68 1955-57 1958-61 1995-99 1968-71	50 113 233 230 76 452 188 329 263 263	.694 .693 .687 .687 .685 .684 .684 .680

PLAYER (111-167)	YEARS	FT	PCT.
Martin, Warren Maye, Luke Poteet, Yogi Vayda, Jerry McSweeney, Brian Reid, J.R. Scott, Melvin Kupchak, Mitch Kearns, Tommy Manley, Sterling	1981-86 2015-19 1959-63 1953-56 1961-64 1986-89 2001-05 1972-76 1955-58 2017-	158 204 53 391 97 384 100 309 308 65	.678 .675 .671 .670 .669 .668 .667 .665
Madden, Kevin Buckley, Bruce Cooke, Mike Thompson, Deon Bacot, Armando Previs, Steve Worthy, James Lynch, George Yokley, John Hudock, Jim	1985-90 1973-77 1961-64 2006-10 2019- 1969-72 1979-82 1989-93 1963-66 1959-62	229 74 65 256 163 131 249 314 69 148	.662 .661 .657 .656 .655 .655 .652 .651
Shaffer, Charlie Reese, Brian Peppers, Julius Jones, Bobby Fogler, Eddie Virgil, John Williams, Scott Winstead, Skippy Meeks, Kennedy Cunningham, Billy	1961-64 1990-94 1999-01 1971-74 1967-70 1976-80 1986-90 1953-54 2013-17 1962-65	111 196 79 220 75 76 314 65 266 397	.645 .643 .642 .641 .639 .633 .631 .630
Brooks, Garrison Bennett, Bob Montross, Eric Davis, Ed Wallace, Rasheed Lang, Kris Bradley, Tony Jamison, Antawn Drew II, Larry Rödl, Henrik	2017-21 1963-66 1990-94 2008-10 1993-95 1998-02 2016-17 1995-98 2008-11 1989-93	270 90 375 142 144 240 65 392 91 75	.625 .625 .624 .623 .621 .620 .619 .617 .599
Haywood, Brendan Noel, David Zaliagiris, Tom D'Donnell, John Likins, Paul Manuel, Jackie Cunningham, Bob McAdoo, James M Wright, Brandan Brown, Joe	1997-01 2002-06 1974-78 1971-74 1953-55 2001-05 1955-58 2011-14 2006-07 1966-69	329 118 84 70 69 173 103 298 89 68	.594 .587 .587 .583 .580 .577 .572 .569 .567
Maddie, Bud Bradley, Dudley Walsh, Don Tokoto, J.P. Sharpe, Day'Ron Henson, John Wolf, Jeff	1953-54 1975-79 1959-62 2012-15 2020-21 2009-12 1976-80	54 80 74 131 51 169 63	.557 .552 .548 .544 .505 .483 .423

Minimum 50 made free throws




REBOUNDS

PLAYER (1-70)	YEARS	REBS	PLAYER (71-140)	YEARS	REBS	PLAYER (141-210)	YEARS	REBS	PLAYER (211-275)	YEARS	REBS
Hansbrough, Tyler	2005-09	1219	Reese, Brian	1990-94	436	Frasor, Bobby	2005-09	186	McComb, Ken	1960-61	62
Perkins, Sam	1980-84	1168	Phelps, Derrick	1990-94	432	Hunter, Curtis	1982-87	185	Winstead, Skippy	1953-54	62
Lynch, George Cunningham, Billy	1989-93 1962-65	1097 1062	Manuel, Jackie Calabria, Dante	2001-05 1992-96	429 426	Rödl, Henrik Cooke, Mike	1989-93 1961-64	183 180	Denny, Jeff Chambers, Bill	1986-90 1972-76	58 58
Meeks, Kennedy	2013-17	1052	Felton, Raymond	2002-05	417	Marshall, Kendall	2010-12	171	McCabe, Gerry	1953-56	57
Johnson, Brice	2012-16	1035	Barnes, Harrison	2010-12	414	Owens, Max	1997-01	171	Chambers, Bill	1969-72	56
Jamison, Antawn	1995-98	1027	Cunningham, Bob	1955-58	410	Kuester, John	1973-77	169	Hite, Ray	1971-74	55
Kupchak, Mitch	1972-76	1006	Larese, York	1958-61	407	Little, Nassir	2018-19	167	Tuttle, Gerald	1966-69	53
Daugherty, Brad	1982-86	1003	Berry II, Joel	2014-18	405	Donohue, Jim	1958-62	165	Doughton, Ged	1975-79	52
Maye, Luke	2015-19	942	Yonakor, Rich	1976-80	405	Mirken, Mark	1964-67	164	Brownlee, John	1981-83	51
Montross, Eric	1990-94	941	Paige, Marcus	2012-16	399	Platek, Andrew	2017-21	160	Walton, Kerwin	2020-	50
Clark, Rusty	1966-69	933	Forte, Joseph	1999-01	399	Johnson, Will	1999-03	158	Kenny, Eric	1978-81	48
Okulaja, Ademola Henson, John	1995-99 2009-12	890 885	McCants, Rashad Hudock, Jim	2002-05 1959-62	398 398	Buckley, Bruce Thomas, Quentin	1973-77 2004-07	156 155	Krause, Dieter Cherry, Scott	1960-63 1989-93	48 47
Williams, Scott	1986-90	861	Wolf, Jeff	1976-80	395	Watts, Justin	2004-07	154	Wear, David	2009-10	45
Brennan, Pete	1955-58	854	Bucknall, Steve	1985-89	392	Lifson, Al	1951-55	154	Wiel, Randy	1975-79	43
Haywood, Brendan	1997-01	839	Popson, Dave	1983-87	382	Hubert, Desmond	2011-15	153	Krafcisin, Steve	1976-77	43
Miller, Larry	1965-68	837	Williams, Kenny	2015-19	372	Fogler, Eddie	1967-70	152	McNairy, Charlie	1994-97	42
Jones, Bobby	1971-74	817	Respess, Ray	1962-65	369	Smith, Ranzino	1984-88	150	Delany, Jim	1967-70	41
O'Koren, Mike	1976-80	815	Black, Leaky	2018-	353	Black, Jimmy	1978-82	147	Newby, Terence	1996-00	41
Capel, Jason	1998-02	807	Williams, Shammond		332	Peterson, Buzz	1981-85	145	Brown, Bill	1962-65	41
Brooks, Garrison	2017-21	798	Johnson, Cameron	2017-19	329	Huband, Kim	1969-72	144	Frederick, Brad	1996-99	40
Rosenbluth, Lennie	1954-57 2008-12	790 700	Lebo, Jeff	1985-89	327	Lotz, Danny	1956-59	143	Poole, Grey	1957-60	40
Zeller, Tyler May, Sean	2008-12	788 771	Likins, Paul Shaffer, Charlie	1953-55 1961-64	318 317	O'Donnell, John Maddie, Bud	1971-74 1953-54	140 140	Barlow, Jeb Searcy, Roy	1980-82 1955-58	39 39
Chilcutt, Pete	1987-91	766	McAdoo, Robert	1971-72	312	Curry, Ronald	1998-01	133	Brooker, Michael	1997-01	36
Thompson, Deon	2006-10	743	James, Joel	2012-16	309	Young, Bob	1954-57	133	Hassell, Ray	1963-66	36
Reid, J.R.	1986-89	731	Lawson, Ty	2006-09	303	Virgil, John	1976-80	131	Grant, Damion	2002-05	35
Dedmon, Lee	1968-71	729	Bennett, Bob	1963-66	303	Brown, Larry	1960-63	130	Hanners, Dave	1973-76	35
Wolf, Joe	1983-87	707	Strickland, Dexter	2009-13	297	Zaliagiris, Tom	1974-78	129	Holmes, Jonathan	1999-03	34
Lang, Kris	1998-02	678	Hale, Steve	1982-86	291	Pierce, Justin	2019-20	128	Swithwick, Jim	1963-66	34
Davis, Walter	1973-77	670	Grubar, Dick	1966-69	289	Wenstrom, Matt	1989-93	128	Harris, Kenny	1989-91	33
Scott, Charlie	1967-70	653	Bradley, Dudley	1975-79	285	Anthony, Cole	2019-20	125	Miller, Walker	2017-21	31
McAdoo, James M Moe, Doug	2011-14 1958-61	640 635	Smith, Kenny Brown, Joe	1983-87 1966-69	283 280	White, Coby Corson, Craig	2018-19 1969-72	124 122	Wood, Surry Washington, Donald	2005-08 1972-73	31 31
Wood, Al	1977-81	624	Karl, George	1970-73	279	Simmons, Jackson	2011-15	118	White, Stilman 201		30
Worthy, James	1979-82	620	McInnis, Jeff	1993-96	277	Knox, Justin	2010-11	118	Crotty, John	1957-60	30
Bunting, Bill	1966-69	619	Salz, Harvey	1957-60	273	Crompton, Geff	1973-78	117	Moe, Donnie	1965-67	29
Williams, Jawad	2001-05	615	Graves, Will	2007-10	270	Evtimov, Vasco	1996-99	111	Katz, Art	1961-64	29
Shaffer, Lee	1957-60	606	Ford, Phil	1974-78	261	Brust, Chris	1978-82	108	Davis, Larry	1992-94	28
Zwikker, Serge	1993-97	598	Radovich, Tony	1953-57	254	Woods, Seventh	2016-19	102	Morrison, Ian	1964-65	28
Fox, Rick	1987-91	594	Stepheson, Alex	2006-08	252	Rozier, Clifford	1990-91	101	Hensley, Marty	1986-89	27
Green, Danny Wuycik, Dennis	2005-09 1969-72	590 556	Williams, Donald Davis, Hubert	1991-95 1988-92	252 248	Yokley, John Kessler, Walker	1963-66 2020-21	100 94	Brown, Lou Makkonen, Timo	1958-61 1981-84	27 25
Noel, David	2002-06	549	Stanley, Ray	1957-60	244	Keeling, Christian	2019-20	93	Moody, Patrick	2007-09	24
Hicks, Isaiah	2013-17	546	McSweeney, Brian	1961-64	242	Boone, Adam	2000-02	91	Rohlman, Aaron	2016-18	22
LaGarde, Tommy	1973-77	545	McDonald, Leslie	2009-14	238	Poteet, Yogi	1959-63	90	Hassell, Pud	1963-65	22
Ginyard, Marcus	2005-10	543	Kearns, Tommy	1955-58	238	Colescott, Dave	1976-80	86	Harris, Anthony	2019-	21
Pinson, Theo Cota, Ed	2014-18 1996-00	536 517	Williams, Marvin Scott, Melvin	2004-05 2001-05	236 234	Eggleston, Don Exum, Cecil	1968-71 1980-84	86 84	Smith, K.J. Coley, Woody	2018-21 1974-77	21 21
Cota, Lu	1990-00	317	Scott, Melviii	2001-03	234	Exum, Geom	1900-04	04	Coley, Woody	13/4-//	2.1
Wallace, Rasheed	1993-95	511	Britt, Nate	2013-17	233	Walsh, Don	1959-62	84	Kocornik, Dick	1953-54	21
Lewis, Bobby	1964-67	510	Budko, Pete Previs, Steve	1977-81	231	Harrison, Ray	1972-74	81	Francis, Jeremiah	2019-20 2016-20	20
Jordan, Michael Kepley, Dick	1981-84 1957-61	509 498	Wright, Brandan	1969-72 2006-07	230 229	Braddock, Jimmy Huffman, Brandon	1979-83 2017-20	80 78	Rush, Shea Felton, Jalek	2016-20	20 20
Bullock, Reggie	2010-13	495	Hairston, P.J.	2011-13	228	Hoffman, Brad	1972-75	76	Hooker, C.J.	2003-05	19
Salvadori, Kevin	1990-94	491	Robinson, Brandon	2016-20	223	Love, Caleb	2020-	75	Bohlander, Justin	2003-04	19
Bacot, Armando	2019-	490	Sullivan, Pat	1990-95	223	Morrison, Brian	2000-02	75	Everett, Jim	1999-01	18
Jackson, Justin	2014-17	481	Sharpe, Day'Ron	2020-21	220	Pepper, Mike	1977-81	75	Waddell, Charles	1972-74	18
Madden, Kevin Chamberlain, Bill	1985-90 1969-72	475 475	Johnston, Donn Chadwick, Dave	1970-73 1968-71	219 214	Hathaway, Bill Geth, Ed	1956-57 1992-96	75 72	Groll, Stan Rosemond, Ken	1956-57 1955-57	18 18
Quigg, Joe	1955-57	475 470	Sanders, Byron	2002-06	212	Gipple, Dale	1968-71	72 69	Goodwin, Frank Greene, Hilliard	1954-55 1954-56	17 15
Davis, Ed Tokoto, J.P.	2008-10 2012-15	470 469	Ndiaye, Makhtar Peppers, Julius	1996-98 1999-01	209 208	Wear, Travis Galantai, Billy	2009-10 1962-64	69 69	Long, Al	1954-56	15 15
Ellington, Wayne	2006-09	469	Rice, King	1987-91	204	Melendez, Orlando	1902-04	68	May, David	1933-34	14
Carter, Vince	1995-98	466	Gauntlett, Tom	1964-67	199	Bell, Mickey	1972-75	68	Glancy, Gene	1953-54	14
Stackhouse, Jerry	1993-95	456	Bersticker, Brian	1997-02	196	Davis, RJ	2020-	66			
Martin, Warren	1981-86	452	Bradley, Tony	2016-17	195	Copeland, Mike	2005-09	66			
Doherty, Matt	1980-84	446	Elston, Darrell	1971-74	190	Miller, Wes	2004-07	65 63			
Stahl, Ed Terry, Reyshawn	1972-75 2003-07	445 439	Drew II, Larry Manley, Sterling	2008-11 2017-21	189 187	Fletcher, Ralph Landry, Pearce	1965-68 1992-95	63 62			
iony, incyaniawii	2005-07	+53	manicy, Sterling	2011-21	107	Landy, I calle	1332-33	UZ			



ASSISTS



ED COTA is the only Carolina player with 1,000 career assists. The Brooklyn native has 262 more assists than any other Tar Heel. He is one of only four players in NCAA history with 1,000 assists.

PLAYER (1-30)	YEARS	Α	PLAYER (31-60)	YEARS	Α
Cota, Ed	1996-00	1030	Rödl, Henrik	1989-93	303
Smith, Kenny	1983-87	768	Britt, Nate	2013-17	299
Ford, Phil	1974-78	753	Tokoto, J.P.	2012-15	292
Felton, Raymond	2002-05	697	Previs, Steve	1969-72	286
Phelps, Derrick	1990-94	637	Thomas, Quentin	2004-07	285
Rice, King	1987-91	629	Jones, Bobby	1971-74	285
Lawson, Ty	2006-09	608	Williams, Kenny	2015-19	276
Paige, Marcus	2012-16	602	Ginyard, Marcus	2005-10	275
Marshall, Kendall	2010-12	581	Reese, Brian	1990-94	266
Lebo, Jeff	1985-89	580	Frasor, Bobby	2005-09	261
Black, Jimmy	1978-82	525	Elston, Darrell	1971-74	259
Hale, Steve	1982-86	503	Ellington, Wayne	2006-09	258
Berry II, Joel	2014-18	451	Green, Danny	2005-09	256
Doherty, Matt	1980-84	448	Noel, David	2002-06	247
McInnis, Jeff	1993-96	435	Wolf, Joe	1983-87	243
Pinson, Theo	2014-18	416	Lynch, George	1989-93	233
Davis, Walter	1973-77	409	Manuel, Jackie	2001-05	229
Williams, Shammond	1994-98	399	Braddock, Jimmy	1979-83	228
Karl, George	1970-73	394	Maye, Luke	2015-19	220
Bucknall, Steve	1985-89	382	Madden, Kevin	1985-90	217
Drew II, Larry	2008-11	378	Daugherty, Brad	1982-86	214
Kuester, John	1973-77	370	Scott, Melvin	2001-05	210
O'Koren, Mike	1976-80	348	Forte, Joseph	1999-01	210
Strickland, Dexter	2009-13	342	Worthy, James	1979-82	208
Calabria, Dante	1992-96	336	Hoffman, Brad	1972-75	205
Capel, Jason	1998-02	329	McCants, Rashad	2002-05	204
Okulaja, Ademola	1995-99	327	Williams, Donald	1991-95	202
Fox, Rick	1987-91	323	Fogler, Eddie	1967-70	199
Jackson, Justin	2014-17	314	Carter, Vince	1995-98	197
Scott, Charles	1967-70	310	Wuycik, Dennis	1969-72	193

DI AVED (04 400)	VEADO		DI AVED (101 000)	VEADO	
PLAYER (61-130)	YEARS	Α	PLAYER (131-200)	YEARS	Α
Williams, Jawad	2001-05	192	Bacot, Armando	2019-	62
Chamberlain, Bill	1969-72	190	Budko, Pete	1977-81	61
Chilcutt, Pete	1987-91	188	Johnson, Will	1999-03	60
Jordan, Michael	1981-84	181	Doughton, Ged	1975-79	60
Black, Leaky	2018-	180	Graves, Will	2007-10	59
			1 '		
Dedmon, Lee	1968-71	180	Newby, Terence	1996-00	58
Davis, Hubert	1988-92	179	Davis, RJ	2020-	56
1			· ·		
Stahl, Ed	1972-75	175	Walton, Kerwin	2020-	53
· ·	1977-81	171	Wallace, Rasheed	1993-95	53
Wood, Al	19//-01		Wallace, Rasileeu	1993-93	
Yonakor, Rich	1976-80	171	Cherry, Scott	1989-93	51
Bullock, Reggie	2010-13	169	Buckley, Bruce	1973-77	51
Brooks, Garrison	2017-21	166	Delany, Jim	1967-70	51
Peterson, Buzz	1981-85	164	Virgil, John	1976-80	50
Curry, Ronald	1998-01	162	Watts, Justin	2008-12	49
Stackhouse, Jerry	1993-95	162	Zwikker, Serge	1993-97	46
Perkins, Sam	1980-84	160	Davis, Ed	2008-10	44
Kupchak, Mitch	1972-76	160	Sharpe, Day'Ron	2020-21	42
Reid, J.R.	1986-89	159	White, Stilman 201	1-12, 14-17	42
Robinson, Brandon	2016-20	156	Bunting, Bill	1966-69	42
Hunter, Curtis	1982-87	155	Holmes, Jonathan	1999-03	41
1			ĺ ,		
1			l		
Hansbrough, Tyler	2005-09	154	Chambers, Bill	1972-76	41
Colescott, Dave		150			41
	1976-80		Bell, Mickey	1972-75	
Johnston, Donn	1970-73	149	Salvadori, Kevin	1990-94	40
Johnson, Cameron	2017-19	146	Sanders, Byron	2002-06	38
White, Coby	2018-19	143	Hanners, Dave	1973-76	38
			· ·		
Meeks, Kennedy	2013-17	142	Kepley, Dick	1957-61	38
Woods, Seventh	2016-19	141	Wright, Brandan	2006-07	37
1					
Johnson, Brice	2012-16	133	Davis, Luke	2012-15	36
Boone, Adam	2000-02	133	Felton, Jalek	2017-18	35
Harrison, Ray	1972-74	132	Ndiaye, Makhtar	1996-98	35
	1075 70	100	- 0 "	1000 04	0.5
Bradley, Dudley	1975-79	129	Exum, Cecil	1980-84	35
Williams, Scott	1986-90	124	Chadwick, Dave	1968-71	35
O'Donnell, John	1971-74	124	Clark, Rusty	1966-69	35
Smith, Ranzino	1984-88	123	Crompton, Geff	1973-78	32
1					
Sullivan, Pat	1990-95	120	Bersticker, Brian	1997-02	31
Haywood, Brendan	1997-01	118	Shaffer, Lee	1957-60	30
			i i		
Terry, Reyshawn	2003-07	116	Pierce, Justin	2019-20	29
McDonald, Leslie	2009-14	115	Brooker, Michael	1997-01	29
Miller, Wes	2004-07	115	Peppers, Julius	1999-01	28
Thompson, Deon	2006-10	114	Corson, Craig	1969-72	27
mompson, Deon	2000-10	114	Corson, Craig	1909-72	21
May, Sean	2002-05	113	Francis, Jeremiah	2019-20	26
McAdoo, James M	2011-14	111	Williams, Marvin	2004-05	26
Morrison, Brian	2000-02	110	Tuttle, Gerald	1966-69	25
Henson, John	2009-12	108	Little, Nassir	2018-19	24
Love, Caleb	2020-	104	Harris, Kenny	1989-91	24
Hicks, Isaiah	2013-17	100	Harris, Anthony	2019-	23
Popson, Dave	1983-87	100	Smith, K.J.	2018-	23
			Sillitii, N.J.		
Barnes, Harrison	2010-12	96	Bradley, Tony	2016-17	23
Zaliagiris, Tom	1974-78	95	Keeling, Christian	2019-20	21
Platek, Andrew	2017-21	94	Wenstrom, Matt	1989-93	21
			1		
1	100= 05		1 5 . 6	1076 55	
Jamison, Antawn	1995-98	93	Brust, Chris	1978-82	21
Wolf, Jeff	1976-80	91	Campbell, Marc	2007-10	20
Anthony, Cole	2019-20	88	Simmons, Jackson	2011-15	19
Owens, Max	1997-01	86	Melendez, Orlando		19
				1997-02	
Montross, Eric	1990-94	86	Chambers, Bill	1969-72	19
LaGarde, Tommy	1973-77	82	James, Joel	2012-16	18
Huband, Kim	1969-72	81	Rozier, Clifford	1990-91	18
Grubar, Dick	1966-69	80			17
			Hyatt, Rodney	1986-88	
Martin, Warren	1981-86	78	Stanley, Ray	1957-60	16
'					
Denny, Jeff	1986-90	76	Manley, Sterling	2017-21	15
Hairston, P.J.	2011-13	74	Frederick, Brad	1996-99	15
Lang, Kris	1998-02	74	Brown, Joe	1966-69	15
Hite, Ray	1971-74	73	Hubert, Desmond	2011-15	14
			· ·		
Larese, York	1958-61	73	Eggleston, Don	1968-71	14
McAdoo, Robert	1971-72	72	Knox, Justin	2010-11	13
Zeller, Tyler	2008-12	69	Evtimov, Vasco	1996-99	13
Pepper, Mike	1977-81	68	Washington, Donald	1972-73	13
Gipple, Dale	1968-71	67	Davis, Larry	1992-94	12
Landry, Pearce	1992-95	65	Kenny, Eric	1978-81	12
Salz, Harvey	1957-60	64	Wear, David	2009-10	11
	150, 00	O T	, David	_555 10	
1			I		



CAREER HIGHS - POINTS

Player Bobby Lewis	Points 49	Player John Henson	Points 28	Player King Rice	Points 22	Player Jalek Felton	Points 15
DODDY Lewis	49	Jawad Williams	28	Clifford Rozier	22	Donn Johnston	15
Billy Cunningham	48	Adam Boone	28	John Kuester	22	Albert Long	15
Diny Canningnam	40	Jason Capel	28	Steve Previs	22	Bill White	15
Lennie Rosenbluth	47	Brendan Haywood	28	Bryan McSweeney	22	Benton Bennett	15
		Donald Williams	28	Don Walsh	22	Norman Kohler	15
George Glamack	45	Eric Montross	28	Ray Stanley	22	Norm Kohler	15
		Steve Hale	28			Manny Alvarez	15
Charlie Scott	43	Matt Doherty	28	Brian Morrison	21		
01 1 1 1 1 1 1 1 1 1 1 1 1 1 1 1 1 1 1	40	James Worthy	28	Julius Peppers	21	Anthony Harris	14
Shammond Williams	42	Donald Washington Rusty Clark	28 28	Matt Wenstrom Jim Braddock	21 21	Seventh Woods	14 14
Kenny Smith	41	Tom Gauntlett	28	Jim Braddock Jimmy Black	21	Tony Bradley Will Johnson	14
Kellily Sillitil	41	Tom Gauntiett	20	Dave Colescott	21	Ronald Curry	14
Harrison Barnes	40	James Michael McAdoo	27	Brad Hoffman	21	Henrik Rödl	14
Tyler Hansbrough	40	Kris Lang	27	Yogi Poteet	21	Curtis Hunter	14
,		Ranzino Smith	27	Joe Quigg	21	Mike Pepper	14
Brice Johnson	39	Joe Wolf	27	Dick Patterson	21	Ged Doughton	14
Michael Jordan	39	Lee Dedmon	27	Bob Paxton	21	Bill Chambers	14
Al Wood	39	Larry Brown	27	Bones McKinney	21	Jim Delany	14
Dennis Wuycik	39	Al Lifson	27	Bernie Mock	21	Eddie Fogler	14
Jacob Forto	20	Danny Green	26	Walker Kessler	20	Mark Mirken Jim Donohue	14 14
Joseph Forte Larry Miller	38 38	Ty Lawson	26 26	Kenny Williams	20	Bob Phillips	14
Larry Willie	30	David Noel	26	Melvin Scott	20	Dan Nyimicz	14
York Larese	37	Vince Carter	26	Marvin Williams	20	Roger Scholbe	14
	-	Dante Calabria	26	John O'Donnell	20	Buster Stevenson	14
Wayne Ellington	36	George Lynch	26	Jim Hamilton	20	Clive Thompson	14
Antawn Jamison	36	Rick Fox	26			Soc Creticos	14
Sam Perkins	36	Ed Stahl	26	R.J. Davis	19	Jimmy Howard	14
Mitch Kupchak	36	Darrell Elston	26	Kerwin Walton	19	Paul Severin	14
0 . D .	25	Jim Hudock	26	Dexter Strickland	19	1 1 14 14	10
Garrison Brooks Marcus Paige	35 35	Jerry Vayda John Dillon	26 26	Buzz Peterson Bob Cunningham	19 19	Justin Watts Justin Knox	13 13
Hubert Davis	35	John Dillon	20	Ben Dilworth	19	Travis Wear	13
Tubert Davis	33	Caleb Love	25	Andy Bershak	19	Vasco Evtimov	13
Cole Anthony	34	Day'Ron Sharpe	25	7 may Boroman		Larry Davis	13
Coby White	34	Theo Pinson	25	Christian Keeling	18	Jeff Denny	13
Justin Jackson	34	Kennedy Meeks	25	Justin Pierce	18	Bruce Buckley	13
Phil Ford	34	Will Graves	25	Larry Drew	18	Billy Galantai	13
Bill Chamberlain	34	Reyshawn Terry	25	Wes Miller	18	Bill Miller	13
		Jeff McInnis	25	Pat Sullivan	18	George Paine	13
Luke Maye	33	Brian Reese	25	Warren Martin	18 18	Hank Pessar	13 13
Rasheed Wallace Brad Daugherty	33 33	Pete Chilcutt Dick Grubar	25 25	Rich Yonakor Dudley Bradley	18	Bill McCachren Earl Ruth	13
Drau Daugherty	33	Skippy Winstead	25	Tom Zaliagiris	18	Andrew Platek	12
Cameron Johnson	32	Nemo Nearman	25	Kim Huband	18	/ widiew ridtek	12
Tyler Zeller	32			Bob Bennett	18	Jeremiah Francis	12
Sean May	32	Leslie McDonald	24	Bob Young	18	David Wear	12
Charlie Shaffer	32	Reggie Bullock	24	Charlie Thorne	18	Alex Stepheson	12
Doug Moe	32	Brandan Wright	24	Mervin Cole	18	Jeff Wolf	12
Pete Brennan	32	Serge Zwikker	24	Taylor Thorne	18	Jippy Carter	12
Tom Kearns	32 32	Tommy LaGarde Ian Morrison	24 24	Boyce Box Don Wilson	18 18	Dan Marks	12
Jim Jordan	32	Ray Respess	24	DOIT WIISOIT	10	Joe Nelson Les Branson	12 12
Joel Berry III	31	Mike Cooke	24	Nate Britt	17	Les Dialison	12
Rashad McCants	31	Dick Kepley	24	Marcus Ginyard	17	Joel James	11
Kevin Madden	31	Harvey Salz	24	Bobby Frasor	17	Orlando Melendez	11
Scott Williams	31	Bud Maddie	24	John Yokley	17	Pearce Landry	11
J.R. Reid	31	Jack Wallace	24	Dick Hartley	17	Kenny Harris	11
Mike O'Koren	31	Hugo Kappler	24	Jim White	17	Cecil Exum	11
Walter Davis	31	Fritz Nagy	24	Don Anderson	17	Chris Brust	11
George Karl	31	Bob Rose	24	Ira Norfolk	17	Pete Budko	11
Robert McAdoo	31	Armando Bacot	23	Pete Mullis	17	Geff Crompton Dale Gipple	11 11
Steve Bucknall	30	Nassir Little	23	Leaky Black	16	Ralph Fletcher	11
Dave Chadwick	30	Deon Thompson	23	Sterling Manley	16	Dieter Krause	11
Bill Bunting	30	Max Owens	23	Jackie Manuel	16	Ernie Schwarz	11
Tony Radovich	30	Ed Cota	23	Brian Bersticker	16	Hal Ferraro	11
Vince Grimaldi	30	Ademola Okulaja	23	Makhtar Ndiaye	16	Bill Allen	11
		Dave Popson	23	Kevin Salvadori	16	Bob Altemose	11
Brandon Robinson	29	Howard Deasy	23	John Virgil	16	John Dewell	11
P.J. Hairston	29	John Tsantes	23	Ray Harrison	16	Lew Hayworth	11
Raymond Felton	29	Issiah Hieks	22	Joe Brown	16	Dave Bowman	11
Jerry Stackhouse Jeff Lebo	29 29	Isaiah Hicks J.P. Tokoto	22 22	Paul Likins Rip Ryan	16 16	Foy Grubb	11
Bobby Jones	29 29	Kendall Marshall	22	Julian Smith	16	Quentin Thomas	10
Lee Shaffer	29	Ed Davis	22		10	Byron Sanders	10
Coy Carson	29	Derrick Phelps	22			Michael Brooker	10
-							

Mickey Bell	10
Bill Chambers	10
Don Eggleston	10
Lou Brown	10
Ken Rosemond	10
Gerry McCabe	10
Jack Fitch	10
Ellis Freedman	10
George McCachren	10
Bob Gersten	10
Reid Suggs	10
Dick Worley	10
Dave Meroney	10
Ramsey Potts	10

list includes every Tar Heel who scored in double figures at least once

Career High Notes

Jason Capel and Theo Pinson are the only Tar Heels who had career highs of at least 25 points, 15 rebounds and 10 assists

Walter Davis and Steve Bucknall are the only Tar Heels who had career highs of at least 30 points, 10 rebounds and 10 assists

Al Wood, Scott Williams, Jerry Stackhouse and Danny Green are the only Tar Heels who had career highs of at least 20 points, 10 rebounds, 5 assists, 5 blocks and 5 steals



ANNUAL STATISTICS

1910-11 Overall: 7-4						
Player	G	GS	FG	FT	PTS	AVE
Marvin Ritch	8	8	26	22	76	9.5
Junius Smith	8	8	34	0	68	8.5
Bill Tillett	8	8	12	0	24	6.0
John Hanes	8	8	10	0	20	2.5
George Carrington	3	1	5	0	10	3.3
Ferdinand Duls	3	2	4	0	8	2.7
Cyrus Long	5	5	3	0	6	1.2
Roy McKnight	0	0	0	0	0	0.0
Bill Wakeley	0	0	0	0	0	0.0
UNC	8	8	94	22	210	26.3

Individual scoring for 1010-11 was not reported until the season's fourth game. The statistics include the final eight games of the season.

15	111	- 17	2		
0v	era	II:	4	-5	
PΙ	aye	r			

Player	G	GS	FG	FT	PTS	AVE
Junius Smith	5	4	19	22	60	12.0
George Carrington	5	5	9	11	19	3.8
Bill Tillett	5	5	9	0	18	3.6
Roy Erwin	5	5	5	0	10	2.0
Lenoir Chambers	5	5	4	0	8	1.6
Cyrus Long	4	0	4	0	8	2.0
Roy McKnight	2	1	2	0	4	2.0
Lewis Stein	1	0	0	0	0	0.0
UNC	5	5	52	23	127	25.4

1911-12 statistics available for five of the nine games played.

1912-13 Overall: 4-5

G	GS	FG	FT	PTS	AVE
11	11	34	43	111	10.1
11	11	32	2	66	6.0
11	11	21	5	47	4.3
11	11	13	0	26	2.4
10	9	7	0	14	1.4
7	2	2	0	4	0.6
5	0	0	0	0	0.0
1	0	0	0	0	0.0
11	11	109	50	268	24.4
	11 11 11 11 10 7	11 11 11 11 11 11 11 11 11 11 10 9 7 2	11 11 34 11 11 32 11 11 21 11 11 13 10 9 7 7 2 2 5 0 0 1 0 0	11 11 34 43 11 11 32 2 11 11 21 5 11 11 13 0 10 9 7 0 7 2 2 0 5 0 0 0 1 0 0 0	11 11 34 43 111 11 11 32 2 66 11 11 21 5 47 11 11 13 0 26 10 9 7 0 14 7 2 2 0 4 5 0 0 0 0 1 0 0 0 0

1913-14

1313-14						
Overall: 10-8						
Player	G	GS	FG	FT	PTS	AVE
Meb Long	17	17	73	70	216	12.7
Carey Dowd	17	17	83	0	166	9.8
George Tandy	6	5	16	41	73	6.8
John Johnson	13	13	22	0	44	3.4
Raby Tennent	18	18	9	0	18	1.0
Ben Edwards	6	3	9	0	18	3.0
Roy Homewood	2	1	5	0	10	5.0
Robert Goodson	2	0	5	0	10	5.0
Cy Long	2	2	4	0	8	4.0
Lenoir Chambers	4	4	3	0	6	1.5
Preston Andrews	5	2	2	0	4	0.8
Rusty Davis	8	7	1	0	2	0.3
James Pou	1	0	1	0	2	2.0
Charles Fleming	2	1	0	0	0	0.0
UNC	18	18	233	111	577	32.1

1914-15 Overall: 6-10

Overall: 6-10						
Player	G	GS	FG	FT	PTS	AVE
Meb Long	16	16	57	63	177	11.1
George Tandy	13	13	44	3	91	7.0
John Johnson	11	11	21	0	42	3.8
Preston Andrews	10	10	17	0	34	3.4
Clem Holding	5	3	8	0	16	3.2
Rusty Davis	10	8	6	0	12	1.2
Raby Tennent	15	15	4	0	8	0.5
Ed Keesler	1	1	2	0	4	4.0
Roy Homewood	3	1	1	0	2	0.7
Walter Fuller	2	2	0	0	0	0.0
George Loughran	1	1	0	0	0	0.0
UNC	16	16	160	66	386	24.1



1910-11

1915-16 Overall: 12-6						
Player	G	GS	FG	FT	PTS	AVE
Meb Long	17	16	92	65	249	14.7
John Johnson	18	18	26	40	92	5.1
Yank Tandy	7	7	18	0	36	5.1
Carlyle Shepard	4	4	15	0	30	7.5
Preston Andrews	5	5	11	4	26	5.2
Raby Tennent	18	18	12	1	25	1.4
Moulton Massey	5	5	12	0	24	4.8
Rusty Davis	12	8	9	0	18	1.5
Boyce Scruggs	9	2	5	0	10	1.1
Roy Homewood	3	2	3	0	6	2.0
James Cowan	<u>5</u> 5	1 1	2 2	0	4 4	0.8
Clem Holding Owen Fitzsimmons	5	3	1	0	2	0.8
Fred Patterson	0	0	0	0	0	0.4
UNC	18	18	209	110	526	29.2
1916-17						
Overall: 5-4	•	00	F0		DTC	A\/E
Player	G	GS	FG	FT	PTS	AVE
Mac McDuffie	9	9	40	20	100	11.1
Elliot Grandin	9	8	39	21	99	11.0
Carlyle Shepard	9	9	47	0	94	10.4
Buzz Tennent	9	9	4	0	8	0.9
Raby Tennent	9	8	3	0	6	0.7
Sis Perry	3	1	2	0	4	1.3
Rennie Cuthbertson	3	1	1	0	2	1.7
Luther Hodges	0	0	0	0	0	0.0
Frank Kendrick	0	0	0	0	0	0.0
John Gwynn	0	0	0	0	0	0.0
Bryce Little	0	0	0	0	0	0.0
Peter Lynch	0	0	0	0	0	0.0
Beemer Harrell UNC	0 9	0 9	0 136	0 41	0 313	0.0 34.8
1917-18						
Overall: 9-3	•				DTO	41/5
Player	G	GS	FG	FT	PTS	AVE
Peter Lynch	12	12	64	29	157	13.1
Billy Carmichael	11	10	54	1	109	9.9
Bailey Liipfert	12	12	39	2	80	6.7
Buzz Tennent	12	12	32	0	64	5.3
Sis Perry	2	2	13	0	26	13.0
Rennie Cuthbertson	12	12	11	0	22	1.8
John Gwynn	4	0	2	0	4	1.0
John Morris	3	0	0	0	0	0.0
Luther Hodges	1	0	0	0	0	0.0
James Fearrington	1	0	0	0	0	0.0
Sam Ravenel	0	0	0	0	0	0.0
UNC	12	12	211	32	462	38.5
1918-19						
Overall: 9-7						
Player	G	GS	FG	FT	PTS	AVE
Peter Lynch	16	16	62	64	188	11.8
Billy Carmichael	14	14	81	1	163	11.6
Bailey Liipfert	14	14	35	0	70	5.0
Rennie Cuthbertson	10	10	31	1	63	6.3
Robert Griffith	13	1	15	0	30	2.3
Sanford Brown	11	7	7	0	14	1.3
John Morris	16	16	4	0	8	0.5
Luther Hodges	3	0	0	0	0	0.0
James Dowd	2	2	0	0	0	0.0
Bill Rourke	0	0	0	0	0	0.0
Holmes Sawyer	0	0	0	0	0	0.0
UNC	16	16	235	66	536	33.3
1919-20						
Overall: 8-9						
Player	G	GS	FG	FT	PTS	AVE
Billy Carmichael	16	15	47	78	172	10.8
Carlyle Shepard	16	16	46	0	92	5.8
Bailey Liipfert	15	11	45	0	90	6.0
Jay Douglass	12	12	27	0	54	4.6
Bill Rourke	13	10	15	0	30	2.3
John Morris	16	11	10	0	20	1.3
Jesse Erwin	8	2	6	0	12	1.5
Bob Griffith	7	2	3	0	6	0.9
Sanford Brown	2	1	1	0	2	1.0
Ches Woodall	1	0	0	0	0	0.0
Tom Kittrell	1	0	0	0	0	0.0
UNC	16	16	200	78	478	29.9
Opponents	16	16	189	95	473	29.6
- Palacenters						_5.0

1920-21						
Overall: 12-8						
Player	G	GS	FG	FT	PTS	AVE
Cart Carmichael	19	18	83	120	286	15.1
Carlyle Shepard	20	19	62	0	124	6.2
Monk McDonald	19	18	36	11	83	4.4
Howard Hanby	20	18	40	0	80	4.0
Bailey Liipfert	11	8	23	0	46	4.2
Jesse Erwin John Morris	19 9	12 4	174	0	34	1.8
Lloyd Williams	6	1	1	0	<u>8</u> 2	0.9
Ches Woodall	9	2	0	0	0	0.0
George Eaton	1	0	0	0	0	0.0
Bill Rourke	1	0	0	0	0	0.0
Robert Murray	1	0	0	0	0	0.0
UNC	20	20	266	131	663	33.2
Opponents	20	20	192	102	486	24.3
1921-22	2 2 6	T 746)				
Overall: 15-6, Southern Conf			FG	FT	PTS	AVE
Player	G 21	GS 20	63	139	265	
Cart Carmichael Billy Carmichael	21	20	48	31	127	12.6 6.0
Winton Green	21	19	57	3	117	5.6
Sis Perry	20	19	53	0	106	5.3
Monk McDonald	21	20	39	0	78	3.7
Carl Mahler	11	2	6	0	12	1.1
John Purser	6	1	4	0	8	1.3
T.B. Wright	1	0	2	0	4	4.0
Henry Lineberger	3	2	1	0	2	0.7
John Ambler	2	0	1	0	2	1.0
Abe Neiman	2	0	1	0	2	1.0
Tom Graham	4	1	0	0	0	0.0
Lloyd Williams	3	1	0	0	0	0.0
Sanford Brown	1	0	0	0	0	0.0
UNC	21	21	275	172	723	34.4
Opponents	21	21	224	150	598	28.5
1922-23						
Overall: 15-1, Southern Conf	erence: 5-0 (T-1st)				
Name	G	GS	FG	FT	PTS	AVE
Cart Carmichael	16	16	52	135	239	14.9
Winton Green	16	16	68	0	136	8.5
Sam McDonald	16	16	39	0	78	4.9
Carl Mahler	15	15	29	0	58	3.9
Monk McDonald	15	15	26	0	52	3.5
Jimmy Poole	7	0	3	0	6	0.9
John Purser	7	0	2	0	4	0.6
Tom Graham	6	1	1	0	2	0.3
Henry Lineberger	2	0	0	0	0	0.0
Abe Neiman	1	1	0	0	0	0.0
Dan Penton UNC	1 16	0 16	0 220	0 135	0 575	0.0 35.9
	16 16	16 16	140	135 83	575 363	35.9 22.7
Opponents	10	10	140	03	303	22.1

Overall: 26-0, Southern Conference: 7-0, T-1st), Helms Trophy National Champions

GS

FĞ

PTS

FT

AVE

13.6

5.4

7.3 3.1 2.3 1.5

1.1

0.3

0.0

0.0

0.0

0.0

36.9

20.0

G

1923-24

Jack Cobb Cart Carmichael

Monk McDonald

Winton Green

Bill Dodderer Troy Johnson

Jimmy Poole

Don Koonce

Dan Penton

Opponents

UNC

Henry Lineberger

Johnny Purser Sam McDonald

Billy Devin

Player



1923-24 HELMS NATIONAL CHAMPIONS

1924-25 Overall: 20-5, Southern Con	ference: 8-0 (1st)				
Player	G	GS	PTS	AVE		
Jack Cobb	21	21	200	9.5		
John Purser	25	25	197	7.9		
Sam McDonald	25	25	174	7.0		
Bill Dodderer	25	25	78	3.1		
Billy Devin	25	25	77	3.1		
Jimmy Poole	18 12	<u>4</u> 0	51 10	2.8 0.8		
Bunn Hackney Bob Sides	4	0	4	1.0		
Red Barber	5	0	2	0.4		
Billy Harvell	2	0	2	1.0		
Lawrence Watt	1	0	0	0.0		
Harry Howell	1	0	0	0.0		
UNC	25	25	795	31.8		
Opponents	25	25	505	20.2		
1925-26						
Overall: 20-5, Southern Con			D=0			
Player	G	GS	PTS	AVE		
Jack Cobb	25	22	296	11.8		
Bunn Hackney Artie Newcombe	25 21	18 13	172 119	6.9 5.7		
Bill Dodderer	21	13	82	3.4		
Billy Devin	20	18	75	3.6		
Bob Sides	13	7	56	4.3		
Billy Vanstory	20	5	55	2.8		
Abe Neiman	17	10	37	2.2		
Red Barber	12	7	24	2.0		
Worth Morris	16	6	15	0.9		
Bill Holden	4	0	2	0.5		
Aubrey Perkins	3	0	2	0.7		
Billy Harvell	2	0	2	1.0		
Emmett Underwood	1	0	0	0.0		
Ikie Calhoun	1	0	0	0.0		
Glenn Wilson	11	0	00	0.0		
Robert Davis	1	0	0	0.0		
Carr Purser	1	0	0	0.0		
Bill DeLancy	11	0	0	0.0		
Bill Ragan	1	0	0	0.0		
UNC	25	25	937	37.5		
Opponents	25	25	581	23.2		
1926-27 Overall: 17-7, Southern Con	forence, (7.2	Q+h)				
Name	nerence. (7-5,	G	GS	PTS	AVE	
Bill Vanstory		24	22	194	8.1	
Rufus Hackney		24	23	140	5.8	
Bunn Hackney		24	22	137	5.7	
Red Price		23	13	76	3.3	
		19	9	69	3.6	
		13	8	61	4.7	
George Cathey		7)2	20	47	2.0	
George Cathey Worth Morris		23				
George Cathey Worth Morris Bob Sides		12	0	27	2.3	
George Cathey Worth Morris Bob Sides Henry Satterfield		12 11	0	15	1.4	
George Cathey Worth Morris Bob Sides Henry Satterfield Aubrey Perkins		12 11 6	0	15 12	1.4 2.0	
George Cathey Worth Morris 3ob Sides Henry Satterfield Aubrey Perkins Robert Baggett		12 11 6 11	0 0 3	15 12 11	1.4 2.0 1.0	
George Cathey Worth Morris Bob Sides Henry Satterfield Aubrey Perkins Robert Baggett Bill Sharpe		12 11 6 11 2	0 0 3 0	15 12 11 1	1.4 2.0 1.0 0.5	
George Cathey Worth Morris Bob Sides Henry Satterfield Aubrey Perkins Robert Baggett Bill Sharpe Emanuel Evans		12 11 6 11 2 3	0 0 3 0	15 12 11 1 0	1.4 2.0 1.0 0.5 0.0	
Carr Purser George Cathey Worth Morris Bob Sides Henry Satterfield Aubrey Perkins Robert Baggett Bill Sharpe Emanuel Evans lkie Calhoun		12 11 6 11 2 3	0 0 3 0 0	15 12 11 1 0 0	1.4 2.0 1.0 0.5 0.0	
George Cathey Worth Morris Bob Sides Henry Satterfield Aubrey Perkins Robert Baggett Bill Sharpe Emanuel Evans		12 11 6 11 2 3	0 0 3 0	15 12 11 1 0	1.4 2.0 1.0 0.5 0.0	

1927-28	0.1	T 01)				
Overall: 17-2, Southern Confe			EC	CT.	PTS	AVE
Player	G	GS	FG	FT	148	
Rufus Hackney	19 19	18 10	60 54	28	119	7.8
Henry Satterfield	15	12	38	11 9	85	6.3
Bill Vanstory Carr Purser	18	15	37	11	85 85	5.7
Bill Dodderer	16	13	30	17	77	4.7
Worth Morris	19 9	19	25	6	56	2.9
Red Price	12	5	17	<u>4</u> 7	38	4.2
George Cathey		3	11		29	2.4
Puny Harper	6	0	4	0	8	1.3
Winslow Smith	4	0	1	0	2	0.5
Aubrey Perkins	5	0	1	0	2	0.4
Julian Fenner	4	0	0	0	0	0.0
Billy Brown	3	0	0	0	0	0.0
Robert Davis	2	0	0	0	0	0.0
George Race	2	0	0	0	0	0.0
Robert Hayes	11	0	0	0	0	0.0
John Wiley	1	0	0	0	0	0.0
Ransom Gurganus	1	0	0	0	0	0.0
Bill Turner	1	0	0	0	0	0.0
UNC	19	19	278	93	649	34.2
Opponents	19	19	166	73	405	21.3
1928-29						
Overall: 17-8, Southern Confe						***
Player	G	GS	FG	FT	PTS	AVE
Henry Satterfield	25	20	85	13	183	7.3
Rufus Hackney	25	25	73	22	168	6.7
Billy Brown	20	20	53 37	12 14	118	5.9
Artie Marpet	23 21	19		11	88 81	6.3
George Cathey	18	15	35 23		54	3.9
Puny Harper Red Price	19	17 6	22	<u>8</u> 8	52	3.0 2.7
	7	2	1	3	5	0.7
Page Choate Winslow Smith	9	1	2	0	4	0.7
Sandy Dameron	6	0	1	1	3	0.5
David Craig	1	0	1	1	3	3.0
Dave Neiman	6	0	1	0	2	0.3
Tom Cleland	1	0	0	0	0	0.0
Dick Prevatte	1	0	0	0	0	0.0
Stuart Farleigh	1	0	0	0	0	0.0
UNC	25	25	333	95	761	30.4
Opponents	25	25	256	135	647	25.9
эррэнэнн						
1929-30						
Overall: 14-11, Southern Conf	erence: 4-7	(16th)				
Player	G	GS	FG	FT	PTS	AVE
Artie Marpet	25	25	61	28	150	6.0
Dave Neiman	21	13	57	26	140	6.7
Sandy Dameron	25	19	38	14	90	3.6
Billy Brown	23	15	26	10	62	2.7
Johnny Green	15	10	25	9	59	3.9
Puny Harper	18	17	25	9	59	3.3
Tom Alexander	19	6	19	13	51	2.7
Jenks Hutchinson	12	3	21	4	46	3.8
Paul Edwards	17	2	14	7	35	2.1
Tom Cleland	15	6	14	5	33	2.2
John Slater	7	5	15	2	32	4.6
Bill Choate	12	4	10	4	24	2.0
Phil Sher	4	0	5	1	11	2.8
Ed Longest	4	0	0	2	2	0.5
Stuart Farleigh	3	0	1	0	2	0.7
George Race	1	0	11	0	22	2.0
Walter Crouch	3	0	0	1	11	0.3
Lofton Brooker	1	0	0	0	0	0.0
Garrison Reid	1	0	0	0	0	0.0
Jim Moore	1	0	0	0	0	0.0
UNC	25	25	332	135	799 644	32.0
Opponents	25	25	250	144	644	25.8

Player	G	GS	FG	FT	PTS	AVE
Sandy Dameron	21	21	56 55	42 33	154	7.3
Artie Marpet Tom Alexander	23	24	55 45	33 17	143 107	6.0 4.7
J. Paul Edwards	23	17	35	13	83	3.6
Wilmer Hines	21	16	35	10	80	3.8
Jimmy Moore	24	15	32	13	77	3.2
Winslow Smith Tom Cleland	16 13	1 2	<u>8</u> 6	2 1	18 13	1.1
Page Choate	17	1	5	1	11	0.6
Bill Markham	10	0	3	1	7	0.7
William Beale	10	0	2	2	6	0.6
Sid Hirsch	2	0	1	0	2	1.0
Harry Hendlin Clyde Leonard	2	0	1 1	0	2	1.0
David Henry	8	1	0	0	0	0.0
Bloomfield Kendall	3	0	0	0	0	0.0
John Slater	2	0	0	0	0	0.0
Milton Barber	2	0	0	0	0	0.0
Henry Connor Archie Durham	2	0	0	0	0	0.0
Bill Hayes	1	0	0	0	0	0.0
Bucky Harris	1	0	0	0	0	0.0
Lofton Brooker	1	0	0	0	0	0.0
Lee Howell	1	0	0	0	0	0.0
Joe Lineberger	1	0	0	0	0	0.0
Raymond Cohen John Walters	1 1	0	0	0	0	0.0
UNC Totals	21	21	285	135	705	33.6
Opp. Totals	21	21	186	146	518	24.7
1931-32						
1931-32 Overall: 16-5, Southern Cor	iference: 6-3 (T-5th)				
Player	G	GS	FG	FT	PTS	AVE
Wilmer Hines	20	19	80	18	178	8.9
Virgil Weathers	20	19	73	21	167	8.4
Tom Alexander	19 20	19	41 43	28	110	5.8
J. Paul Edwards Dave McCachren	18	19 18	17	23 7	109 41	5.5 2.3
George Brandt	12	1	6	2	14	1.2
Bill Markham	10	1	3	3	9	0.9
Stuart Chandler	9	1	3	11	7	0.7
Milton Barber	2 10	0	<u>3</u> 2	<u>1</u> 2	7 6	3.5
David Henry Dan Jones	8	2	2	0	4	0.6
Bill Myers	3	0	0	0	0	0.0
Noah Collett	2	0	0	0	0	0.0
John Phipps	2	0	0	0	0	0.0
Joe Lineberger	2	0	0	0	0	0.0
Lofton Brooker Cecil Longest	1	0	0	0	0	0.0
Henry Connor	0	0	0	0	0	0.0
Ike Minor	0	0	0	0	0	0.0
Brodie Nalle	0	0	0	0	0	0.0
Bucky Harris	0	0	0	0	0	0.0
UNC Opponents	20 20	20 20	273 194	106 112	652 500	32.6 25.0
Орронента	20	20	134	112	300	25.0
1932-33						
Overall: 12-5, Southern Cor						
Overall: 12-5, Southern Cor Player	G	GS	FG	FT 20	PTS	AVE
Overall: 12-5, Southern Cor Player Wilmer Hines	G 17	GS 17	71	30	172	10.1
Overall: 12-5, Southern Cor Player Wilmer Hines Virgil Weathers	G 17 17	GS 17 17	71 61	30 21	172 143	10.1 8.4
Overall: 12-5, Southern Cor Player Wilmer Hines Virgil Weathers Stuart Aiken	G 17	GS 17	71	30	172	10.1 8.4 4.9
Overall: 12-5, Southern Cor Player Wilmer Hines Virgil Weathers Stuart Aiken George Brandt Dave McCachren	17 17 17 17 17	17 17 17 17 13 16	71 61 36 31 14	30 21 12 14 19	172 143 84 76 47	10.1 8.4 4.9 4.5 2.8
Overall: 12-5, Southern Cor Player Wilmer Hines Virgil Weathers Stuart Aiken George Brandt Dave McCachren Jason Glace	17 17 17 17 17 17	17 17 17 13 16 4	71 61 36 31 14 13	30 21 12 14 19 18	172 143 84 76 47 44	10.1 8.4 4.9 4.5 2.8 4.4
Overall: 12-5, Southern Cor Player Wilmer Hines Virgil Weathers Stuart Aiken George Brandt Dave McCachren Jason Glace William Beale	17 17 17 17 17 17 10 12	17 17 17 13 16 4	71 61 36 31 14 13 9	30 21 12 14 19 18 7	172 143 84 76 47 44 25	10.1 8.4 4.9 4.5 2.8 4.4 2.1
Overall: 12-5, Southern Cor Player Wilmer Hines Virgil Weathers Stuart Aiken George Brandt Dave McCachren Jason Glace William Beale Morrie Long	17 17 17 17 17 17 10 12	GS 17 17 17 13 16 4 1	71 61 36 31 14 13 9	30 21 12 14 19 18 7 4	172 143 84 76 47 44 25 24	10.1 8.4 4.9 4.5 2.8 4.4 2.1 2.0
Overall: 12-5, Southern Cor Player Wilmer Hines Virgil Weathers Stuart Aiken George Brandt Dave McCachren Jason Glace William Beale Morrie Long David Henry	17 17 17 17 17 17 10 12	17 17 17 13 16 4	71 61 36 31 14 13 9 10 7	30 21 12 14 19 18 7	172 143 84 76 47 44 25	10.1 8.4 4.9 4.5 2.8 4.4 2.1 2.0 1.1 1.6
Overall: 12-5, Southern Cor Player Wilmer Hines Virgil Weathers Stuart Aiken George Brandt Dave McCachren Jason Glace William Beale Morrie Long David Henry Bill Markham Stuart Chandler	17 17 17 17 17 17 10 12 12 13 5	GS 17 17 17 13 16 4 1 0 0 0 0 0 0	71 61 36 31 14 13 9 10 7 4	30 21 12 14 19 18 7 4 0	172 143 84 76 47 44 25 24 14 8	10.1 8.4 4.9 4.5 2.8 4.4 2.1 2.0 1.1 1.6 0.7
Overall: 12-5, Southern Cor Player Wilmer Hines Wirgil Weathers Stuart Aiken George Brandt Dave McCachren Jason Glace William Beale Morrie Long David Henry Bill Markham Stuart Chandler Buck Harris	17 17 17 17 17 17 10 12 12 13 5	GS 17 17 17 13 16 4 1 0 0 0	71 61 36 31 14 13 9 10 7 4 2	30 21 12 14 19 18 7 4 0 0 0	172 143 84 76 47 44 25 24 14 8 6	10.1 8.4 4.9 4.5 2.8 4.4 2.1 2.0 1.1 1.6 0.7 2.0
Overall: 12-5, Southern Cor Player Wilmer Hines Virgil Weathers Stuart Aiken George Brandt Dave McCachren Jason Glace William Beale Morrie Long David Henry Bill Markham Stuart Chandler Buck Harris Brodie Nalle	17 17 17 17 17 17 10 12 12 13 5 9 2	GS 17 17 17 13 16 4 1 0 0 0	71 61 36 31 14 13 9 10 7 4 4 2 2	30 21 12 14 19 18 7 4 0 0 2	172 143 84 76 47 44 25 24 14 8 6 4	10.1 8.4 4.9 4.5 2.8 4.4 2.1 2.0 1.1 1.6 0.7 2.0 0.7
Overall: 12-5, Southern Cor Player Wilmer Hines Virigil Weathers Stuart Aiken George Brandt Dave McCachren Jason Glace William Beale Morrie Long David Henry Bill Markham Stuart Chandler Buck Harris Brodie Nalle Eugene Zaiser	6 17 17 17 17 17 10 12 12 13 5 9	GS 17 17 17 13 16 4 1 0 0 0 0	71 61 36 31 14 13 9 10 7 4 2 2 1	30 21 12 14 19 18 7 4 0 0 0 2	172 143 84 76 47 44 25 24 14 8 6 4 2	10.1 8.4 4.9 4.5 2.8 4.4 2.1 2.0 1.1 1.6 0.7 2.0 0.7
Overall: 12-5, Southern Cor Player	17 17 17 17 17 17 10 12 12 13 5 9 2	GS 17 17 17 13 16 4 1 0 0 0	71 61 36 31 14 13 9 10 7 4 4 2 2	30 21 12 14 19 18 7 4 0 0 2	172 143 84 76 47 44 25 24 14 8 6 4	10.1 8.4 4.9 4.5 2.8 4.4 2.1 2.0 1.1 1.6 0.7 2.0 0.7

Overall: 18-4, Southern Co Player	onterence: 12-2 G	(1-2na) GS	FG	FT	PTS	AVE
Virgil Weathers	22	21	66	40	172	7.8
Stuart Aitken	19	17	62	11	135	7.1
Jason Glace	21	19	37	36	110	5.2
Jim McCachren	22	21	38	24	100	4.5
Dave McCachren	22	21	30	21	81	3.7
Morrie Long	18	5	24	10	58	3.2
Melvin Nelson	14	11	12	3	27	1.9
Earle Beale	17	1	10	6	26	1.5
Ernest Blood	18 10	1 1	5 2	1 1	11	0.6 0.5
Bucky Harris Paul Kaveny	8	0	2	0	5 4	0.5
Bill Moore	1	0	0	1	1	1.0
George Brandt	2	0	0	0	0	0.0
UNC	22	22	288	156	730	33.2
Opponents	22	22	195	138	528	24.0
1934-35						
Overall: 23-2, Southern Co			F0		DTC	A)/F
Player Mol Nolcon	G	GS 25	FG os	FT	PTS	AVE
Mel Nelson Stuart Aitken	25 25	25	<u>85</u> 69		240 166	9.6 6.6
Jason Glace	23	21	40	<u>28</u> 49	129	5.6
Jason Glace Jim McCachren	25 25	25	40	26	108	4.3
Paul Kaveny	21	5	34	5	73	3.5
Bucky Harris	24	20	21	13	55	3.7
Latch Webster	17	4	9	12	30	1.8
Ben Blood	15	0	8	3	19	1.3
Ike Minor	10	0	2	4	8	0.8
Frank Ramsey	6	0	0	0	0	0.0
Billy Harrison	4	0	0	0	0	0.0
Randy Cooner	1	0	0	0	0	0.0
				^	0	0.0
Jim Hutchins	1	0	0	0		
UNC Opponents 1935-36 Overall: 21-4, Southern Co	25 25 onference: 13-3	25 25 (2nd)	309 236	210 134	828 606	33.1 24.2
UNC Opponents 1935-36 Overall: 21-4, Southern Co Player	25 25 onference: 13-3 G	25 25 (2nd) GS	309 236 FG	210 134 FT	828 606 PTS	33.1 24.2 AVE
UNC Opponents 1935-36 Overall: 21-4, Southern Co	25 25 onference: 13-3	25 25 (2nd)	309 236	210 134	828 606	33.1 24.2 AVE
UNC Opponents 1935-36 Overall: 21-4, Southern Co Player Andy Bershak	25 25 onference: 1 3-3 G 25	25 25 (2nd) GS 24	309 236 FG 65	210 134 FT 41	828 606 PTS 171	33.1 24.2 AVE 6.8
UNC Opponents 1935-36 Overall: 21-4, Southern Co Player Andy Bershak Mel Nelson	25 25 conference: 13-3 G 25 22 25 25 25	25 25 (2nd) GS 24 19 25 8	309 236 FG 65 58 59 49	210 134 FT 41 21 15 28	828 606 PTS 171 137 133 126	AVE 6.8 6.2 4.3 5.0
UNC Opponents 1935-36 Overall: 21-4, Southern Co Player Andy Bershak Mel Nelson Jim McCachren Pete Mullis Paul Kaveny	25 25 conference: 13-3 G 25 22 25 25 25 25	25 25 (2nd) GS 24 19 25 8 12	309 236 FG 65 58 59 49 54	210 134 FT 41 21 15 28 15	828 606 PTS 171 137 133 126 123	AVE 6.8 6.2 4.3 5.0 4.9
UNC Opponents 1935-36 Overall: 21-4, Southern Co Player Andy Bershak Mel Nelson Jim McCachren Pete Mullis Paul Kaveny Earl Ruth	25 25 conference: 13-3 G 25 22 25 25 25 25 25 24	25 25 (2nd) GS 24 19 25 8 12	309 236 FG 65 58 59 49 54 43	210 134 FT 41 21 15 28 15 14	828 606 PTS 171 137 133 126 123 100	33.1 24.2 AVE 6.8 6.2 4.3 5.0 4.9 4.2
UNC Opponents 1935-36 Overall: 21-4, Southern Co Player Andy Bershak Mel Nelson Jim McCachren Pete Mullis Paul Kaveny Earl Ruth Latch Webster	25 25 conference: 13-3 G 25 22 25 25 25 25 25 24 25	25 25 (2nd) 6S 24 19 25 8 12 15	309 236 FG 65 58 59 49 54 43 17	210 134 FT 41 21 15 28 15 14 20	828 606 PTS 171 137 133 126 123 100 54	33.1 24.2 AVE 6.8 6.2 4.3 5.0 4.9 4.2 2.2
UNC Opponents 1935-36 Overall: 21-4, Southern Coplayer Andy Bershak Mel Nelson Jim McCachren Pete Mullis Paul Kaveny Earl Ruth Latch Webster Ramsey Potts	25 25 conference: 13-3 G 25 25 25 25 25 25 24 25	25 25 (2nd) 6S 24 19 25 8 12 15 13	309 236 FG 65 58 59 49 54 43 17	210 134 FT 41 21 15 28 15 14 20 13	828 606 PTS 171 137 133 126 123 100 54 37	33.1 24.2 AVE 6.8 6.2 4.3 5.0 4.9 4.2 2.2 2.3
UNC Opponents 1935-36 Overall: 21-4, Southern Copplayer Andy Bershak Mel Nelson Jim McCachren Pete Mullis Paul Kaveny Earl Ruth Latch Webster Ramsey Potts Foy Grubb	25 25 conference: 13-3 G 25 25 25 25 25 24 25 24 25 16	25 25 (2nd) GS 24 19 25 8 12 15 13 9	309 236 FG 65 58 59 49 54 43 17 12 3	210 134 FT 41 21 15 28 15 14 20 13 0	828 606 PTS 171 137 133 126 123 100 54 37 6	33.1 24.2 AVE 6.8 6.2 4.3 5.0 4.9 4.2 2.2 2.3 0.5
UNC Opponents 1935-36 Overall: 21-4, Southern Copplayer Andy Bershak Mel Nelson Jim McCachren Pete Mullis Paul Kaveny Earl Ruth Latch Webster Ramsey Potts Foy Grubb Henry Wright	25 25 conference: 13-3 G 25 25 25 25 25 25 25 25 26 21 26 26 27 27 28 28 28 29 29 29 29 29 29 29 29 29 29 29 29 29	25 25 (2nd) 6S 24 19 25 8 12 15 13 9 0	309 236 FG 65 58 59 49 54 43 17 12 3	210 134 FT 41 21 15 28 15 14 20 13 0	828 606 PTS 171 137 133 126 123 100 54 37 6	33.1 24.2 AVE 6.8 6.2 4.3 5.0 4.9 4.2 2.2 3 0.5 0.0
UNC Opponents 1935-36 Overall: 21-4, Southern Corellic 21-4, Southern Corelli	25 25 conference: 13-3 G 25 25 25 25 25 25 25 24 25 16 12 5	25 25 (2nd) 6s 24 19 25 8 12 15 13 9 0 0	309 236 FG 65 58 59 49 54 43 17 12 3 0	210 134 FT 41 21 15 28 15 14 20 13 0 0	828 606 PTS 171 137 133 126 123 100 54 37 6 0	33.1 24.2 AVE 6.8 6.2 4.3 5.0 4.9 4.2 2.2 2.3 0.0 0.0
UNC Opponents 1935-36 Overall: 21-4, Southern Cor Player Andy Bershak Mel Nelson Jim McCachren Pete Mullis Paul Kaveny Earl Ruth Latch Webster Ramsey Potts Foy Grubb Henry Wright John Rainey Dave Meroney	25 25 conference: 13-3 G 25 25 25 25 25 25 25 25 26 21 24 25 16 12	25 25 (2nd) 6S 24 19 25 8 12 15 13 9 0	309 236 FG 65 58 59 49 54 43 17 12 3	210 134 FT 41 21 15 28 15 14 20 13 0	828 606 PTS 171 137 133 126 123 100 54 37 6	33.1 24.2 AVE 6.8 6.2 4.3 5.0 4.9 4.2 2.2 2.3 0.5 0.0 0.0
UNC Opponents 1935-36 Overall: 21-4, Southern Cor Player Andy Bershak Mel Nelson Jim McCachren Pete Mullis Paul Kaveny Earl Ruth Latch Webster Ramsey Potts Foy Grubb Henry Wright John Rainey Dave Meroney Abe Bloom	25 25 conference: 13-3 G 25 25 25 25 25 25 25 24 25 16 12 5	25 25 (2nd) 6S 24 19 25 8 12 15 13 9 0 0	309 236 FG 65 58 59 49 54 43 17 12 3 0 0	210 134 FT 41 21 15 28 15 14 20 13 0 0 0	828 606 PTS 171 137 133 126 123 100 54 37 6 0 0	33.1 24.2 AVE 6.8 6.2 4.3 5.0 4.9 4.2 2.2 2.2 2.3 0.5 0.0 0.0 0.0
UNC Opponents 1935-36 Overall: 21-4, Southern Cor Player Andy Bershak Mel Nelson Jim McCachren Pete Mullis Paul Kaveny Earl Ruth Latch Webster Ramsey Potts Foy Grubb Henry Wright John Rainey Dave Meroney	25 25 conference: 13-3 G 25 25 25 25 25 25 24 25 16 12 5 4	25 25 (2nd) 6S 24 19 25 8 12 15 13 9 0 0	309 236 FG 65 58 59 49 54 43 17 12 3 0 0	210 134 FT 41 21 15 28 15 14 20 13 0 0	828 606 PTS 171 137 133 126 123 100 54 37 6 0 0	33.1 24.2 AVE 6.8 6.2 4.3 5.0 4.9 4.2 2.2 2.3 0.5 0.0 0.0
UNC Opponents 1935-36 Overall: 21-4, Southern Copplayer Andy Bershak Mel Nelson Jim McCachren Pete Mullis Paul Kaveny Earl Ruth Latch Webster Ramsey Potts Foy Grubb Henry Wright John Rainey Dave Meroney Abe Bloom Bill Frank	25 25 25 25 25 25 25 25 25 25 25 26 27 25 25 25 25 26 27 27 28 29 20 20 20 20 20 20 20 20 20 20 20 20 20	25 25 (2nd) 6S 24 19 25 8 12 15 13 9 0 0 0 0	309 236 FG 65 58 59 49 54 43 17 12 3 0 0 0 0	210 134 FT 41 21 15 28 15 14 20 0 0 0	828 606 PTS 171 137 133 126 123 100 54 37 6 0 0	33.1 24.2 AVE 6.8 6.2 4.3 5.0 4.9 4.2 2.2 2.3 0.5 0.0 0.0 0.0 0.0 0.0 0.0
UNC Opponents 1935-36 Overall: 21-4, Southern Cor Player Andy Bershak Mel Nelson Jim McCachren Pete Mullis Paul Kaveny Earl Ruth Latch Webster Ramsey Potts Foy Grubb Henry Wright John Rainey Dave Meroney Abe Bloom Bill Frank Tom Craver Oscar Petrea UNC	25 25 25 25 25 25 25 25 25 25 26 27 25 26 27 27 28 29 20 20 20 20 20 20 20 20 20 20 20 20 20	25 25 (2nd) 6S 24 19 25 8 12 15 13 9 0 0 0 0 0	309 236 65 58 59 49 54 43 17 12 3 0 0 0 0	210 134 FT 41 21 15 28 15 14 20 13 0 0 0 0 0 0	828 606 PTS 171 137 133 126 123 100 54 37 6 0 0 0 0	33.1 24.2 AVE 6.8 6.2 4.3 5.0 4.9 4.2 2.2 2.2 2.3 0.5 0.0 0.0 0.0 0.0 0.0 0.0 0.0 0.0 0.0
UNC Opponents 1935-36 Overall: 21-4, Southern Copponents Andy Bershak Mel Nelson Jim McCachren Pete Mullis Paul Kaveny Earl Ruth Latch Webster Ramsey Potts Foy Grubb Henry Wright John Rainey Dave Meroney Abe Bloom Bill Frank Tom Craver Oscar Petrea UNC Opponents	25 25 25 25 25 25 25 25 25 25 25 26 27 25 25 25 25 26 27 27 28 29 20 20 20 20 20 20 20 20 20 20 20 20 20	25 25 (2nd) 6S 24 19 25 8 12 15 13 9 0 0 0 0	309 236 FG 65 58 59 49 54 43 17 12 3 0 0 0 0	210 134 FT 41 21 15 28 15 14 20 13 0 0 0 0 0	828 606 PTS 171 137 133 126 123 100 54 37 6 0 0 0	33.1 24.2 AVE 6.8 6.2 4.3 5.0 4.9 4.2 2.2 2.2 2.3 0.5 0.0 0.0 0.0 0.0 0.0 0.0 0.0 0.0 0.0
UNC Opponents 1935-36 Overall: 21-4, Southern Cor Player Andy Bershak Mel Nelson Jim McCachren Pete Mullis Paul Kaveny Earl Ruth Latch Webster Ramsey Potts Foy Grubb Henry Wright John Rainey Dave Meroney Abe Bloom Bill Frank Tom Craver Oscar Petrea UNC Opponents 1936-37 Overall: 18-5, Southern Cor	25 25 25 25 25 25 25 25 25 25 26 27 25 26 27 27 28 29 20 20 20 20 20 20 20 20 20 20 20 20 20	25 25 (2nd) 6S 24 19 25 8 12 15 13 9 0 0 0 0 0 0 0 25 25 25 25 25 25 25 25 25 25 25 25 25	309 236 65 58 59 49 54 43 17 12 3 0 0 0 0 0 309 276	210 134 FT 41 21 15 28 15 14 20 13 0 0 0 0 0 0 0 0	828 606 PTS 171 137 133 126 123 100 54 37 6 0 0 0 0 0 0 887 720	33.1 24.2 AVE 6.8 6.2 4.3 5.0 4.9 4.2 2.2 2.2 2.3 0.5 0.0 0.0 0.0 0.0 0.0 0.0 0.0 0.0 0.0
UNC Opponents 1935-36 Overall: 21-4, Southern Coplayer Andy Bershak Mel Nelson Jim McCachren Pete Mullis Paul Kaveny Earl Ruth Latch Webster Ramsey Potts Foy Grubb Henry Wright John Rainey Dave Meroney Abe Bloom Bill Frank Tom Craver Ooscar Petrea UNC Opponents 1936-37 Overall: 18-5, Southern Consumers Overall: 18-5, Southern Consumers Overall: 18-5, Southern Consumers	25 25 25 25 25 25 25 25 25 25 26 25 26 27 25 26 27 27 27 28 29 29 20 20 20 20 20 20 20 20 20 20 20 20 20	25 25 (2nd) GS 24 19 25 8 12 15 13 9 0 0 0 0 0 0 0 25 25 25	309 236 65 58 59 49 54 43 17 12 3 0 0 0 0 0 0 0 0 0 7 6 5 8 7 7 7 8 8 8 9 9 9 9 9 9 9 9 9 9 9 9 9	210 134 FT 41 21 15 28 15 14 20 13 0 0 0 0 0 0 0 0 0 168	828 606 PTS 171 137 133 126 123 100 54 37 6 0 0 0 0 0 0 0 887 720	33.1 24.2 AVE 6.8 6.2 4.3 5.0 4.9 4.2 2.2 2.2 2.2 2.2 2.3 0.0 0.0 0.0 0.0 0.0 0.0 0.0 0.0 0.0 0
UNC Opponents 1935-36 Overall: 21-4, Southern Copponents Andy Bershak Mel Nelson Jim McCachren Pete Mullis Paul Kaveny Earl Ruth Latch Webster Ramsey Potts Foy Grubb Henry Wright John Rainey Dave Meroney Abe Bloom Bill Frank Tom Craver Ooscar Petrea UNC Opponents 1936-37 Overall: 18-5, Southern Coname Pete Mullis	25 25 25 25 25 25 25 25 25 26 25 26 27 25 26 27 27 28 29 20 20 20 20 20 20 20 20 20 20 20 20 20	25 25 (2nd) GS 24 19 25 8 12 15 13 9 0 0 0 0 0 0 0 25 25	309 236 FG 65 58 59 49 54 43 17 12 3 0 0 0 0 0 0 0 0 0 0 7 9	210 134 FT 41 21 15 28 15 14 20 13 0 0 0 0 0 0 0 0 168	828 606 PTS 171 137 133 126 123 100 54 37 6 0 0 0 0 0 0 0 887 720	33.1 24.2 AVE 6.8 6.2 4.3 5.0 4.9 4.2 2.2 2.3 0.5 0.0 0.0 0.0 0.0 0.0 0.0 34.0 28.8 Avg. 8.3
UNC Opponents 1935-36 Overall: 21-4, Southern Corplayer Andy Bershak Mel Nelson Jim McCachren Pete Mullis Paul Kaveny Earl Ruth Latch Webster Ramsey Potts Foy Grubb Henry Wright John Rainey Dave Meroney Abe Bloom Bill Frank Tom Craver Oscar Petrea UNC Opponents 1936-37 Overall: 18-5, Southern Consume Pete Mullis Earl Ruth	25 25 25 25 25 22 25 25 25 25 24 25 25 26 16 12 5 4 0 0 0 0 2 2 5 2 5	25 25 (2nd) GS 24 19 25 8 12 15 13 9 0 0 0 0 0 0 0 25 25	309 236 FG 65 58 59 49 54 43 17 12 3 0 0 0 0 0 0 0 0 0 0 0 0 0 0 0 0 0 0	210 134 FT 41 21 15 28 15 14 20 0 0 0 0 0 0 0 210 168	828 606 PTS 171 137 133 126 123 100 54 37 6 0 0 0 0 0 0 887 720	33.1 24.2 AVE 6.8 6.2 4.3 5.0 4.9 4.2 2.2 2.3 0.5 0.0 0.0 0.0 0.0 0.0 34.0 28.8
UNC Opponents 1935-36 Overall: 21-4, Southern Corplayer Andy Bershak Mel Nelson Jim McCachren Pete Mullis Paul Kaveny Earl Ruth Latch Webster Ramsey Potts Foy Grubb Henry Wright John Rainey Dave Meroney Abe Bloom Bill Frank Tom Craver Oscar Petrea UNC Opponents 1936-37 Overall: 18-5, Southern Collame Pete Mullis Earl Ruth Andy Bershak	25 25 25 25 25 25 25 25 25 25 26 27 25 26 27 27 28 29 20 20 20 20 20 20 20 20 20 20 20 20 20	25 25 (2nd) 6S 24 19 25 8 12 15 13 9 0 0 0 0 0 0 0 0 0 0 0 0 0 0 0 0 0 0	309 236 65 58 59 49 54 43 17 12 3 0 0 0 0 0 0 0 0 0 7 7 8	210 134 FT 41 21 15 28 15 14 20 13 0 0 0 0 0 0 0 0 0 0 168	828 606 PTS 171 137 133 126 123 100 54 37 6 0 0 0 0 0 0 0 887 720 Pts. 191 137 131	33.1 24.2 AVE 6.8 6.2 4.3 5.0 4.9 4.2 2.2 2.2 2.3 0.5 0.0 0.0 0.0 0.0 0.0 0.0 0.0 0.0 0.0
UNC Opponents 1935-36 Overall: 21-4, Southern Corplayer Andy Bershak Mel Nelson Jim McCachren Pete Mullis Paul Kaveny Earl Ruth Latch Webster Ramsey Potts Foy Grubb Henry Wright John Rainey Dave Meroney Abe Bloom Bill Frank Tom Craver Oscar Petrea UNC Opponents 1936-37 Overall: 18-5, Southern Consume Pete Mullis Earl Ruth	25 25 25 25 25 25 25 25 25 25 25 26 27 25 26 27 27 28 29 20 20 20 20 20 20 20 20 20 20 20 20 20	25 25 (2nd) 6S 24 19 25 8 12 15 13 9 0 0 0 0 0 0 0 0 0 25 25 5 8 21 2 15 13 9 0 0 0 0 0 0 0 0 0 0 0 0 0 0 0 0 0 0	309 236 65 58 59 49 54 43 17 12 3 0 0 0 0 0 0 0 309 276	210 134 FT 41 21 15 28 15 14 20 13 0 0 0 0 0 0 0 0 0 0 168	828 606 PTS 171 137 133 126 123 100 54 37 6 0 0 0 0 0 0 887 720	33.1 24.2 AVE 6.8 6.2 4.3 5.0 4.9 4.2 2.2 2.3 0.5 0.0 0.0 0.0 0.0 0.0 34.0 28.8 Avg. 8.3 6.9 6.2 4.4 8.3
UNC Opponents 1935-36 Overall: 21-4, Southern Coplayer Andy Bershak Mel Nelson Jim McCachren Pete Mullis Paul Kaveny Earl Ruth Latch Webster Ramsey Potts Foy Grubb Henry Wright John Rainey Dave Meroney Abe Bloom Bill Frank Tom Craver Oscar Petrea UNC Opponents 1936-37 Overall: 18-5, Southern Consume Pete Mullis Earl Ruth Andy Bershak Ramsey Potts	25 25 25 25 25 25 25 25 25 25 26 27 25 26 27 27 28 29 20 20 20 20 20 20 20 20 20 20 20 20 20	25 25 (2nd) 6S 24 19 25 8 12 15 13 9 0 0 0 0 0 0 0 0 0 0 0 0 0 0 0 0 0 0	309 236 65 58 59 49 54 43 17 12 3 0 0 0 0 0 0 0 0 0 7 7 8	210 134 FT 41 21 15 28 15 14 20 13 0 0 0 0 0 0 0 0 0 0 168	828 606 PTS 171 137 133 126 123 100 54 37 6 0 0 0 0 0 0 887 720 Pts. 191 137 131	33.1 24.2 AVE 6.8 6.2 4.3 5.0 4.9 4.2 2.2 2.3 0.5 0.0 0.0 0.0 0.0 0.0 0.0 34.0 28.8 Avg. 8.3 6.9 6.9 6.9 4.9 4.9 4.0 8.0 8.0 8.0 8.0 8.0 8.0 8.0 8.0 8.0 8
UNC Opponents 1935-36 Overall: 21-4, Southern Coplayer Andy Bershak Mel Nelson Jim McCachren Pete Mullis Paul Kaveny Earl Ruth Latch Webster Ramsey Potts Foy Grubb Henry Wright John Rainey Dave Meroney Abe Bloom Bill Frank Tom Craver Ooscar Petrea UNC Opponents 1936-37 Overall: 18-5, Southern Comment Pete Mullis Earl Ruth Andy Bershak Ramsey Potts Bill McCachren	25 25 25 25 25 25 25 25 25 25 26 25 26 27 25 26 27 27 28 29 20 20 20 20 20 20 20 20 20 20 20 20 20	25 25 (2nd) GS 24 19 25 8 12 15 13 9 0 0 0 0 0 0 0 0 25 25 25	309 236 65 58 59 49 54 43 17 12 3 0 0 0 0 0 0 0 0 0 79 60 50 40 40 40 40 40 40 40 40 40 40 40 40 40	210 134 FT 41 21 15 28 15 14 20 13 0 0 0 0 0 0 0 0 0 0 168 FT 33 17 33 17 31 30 11	828 606 PTS 171 137 133 126 123 100 54 37 6 0 0 0 0 0 0 0 0 0 887 720 Pts. 191 137 131 110	33.1 24.2 AVE 6.8 6.2 4.3 5.0 4.9 4.2 2.3 0.5 0.0 0.0 0.0 0.0 0.0 34.0 28.8 Avg. 8.3 6.9 6.2 4.5 3.8
UNC Opponents 1935-36 Overall: 21-4, Southern Copponents Mel Nelson Jim McCachren Pete Mullis Paul Kaveny Earl Ruth Latch Webster Ramsey Potts Foy Grubb Henry Wright John Rainey Dave Meroney Abe Bloom Bill Frank Tom Craver Oscar Petrea UNC Opponents 1936-37 Overall: 18-5, Southern Comments Earl Ruth Andy Bershak Ramsey Potts Bill McCachren Dave Meroney	25 25 25 25 25 25 25 25 25 25 25 26 27 25 26 27 27 28 29 20 20 20 21 23 23 23 23 23	25 25 (2nd) 6S 24 19 25 8 12 15 13 9 0 0 0 0 0 0 0 0 0 0 0 0 25 25 8 12 15 13 9 0 0 0 0 0 0 0 0 0 0 0 0 0 0 0 0 0 0	309 236 65 58 59 49 54 43 17 12 3 0 0 0 0 0 0 0 0 0 79 60 50 40 46 35 17 12	210 134 FT 41 21 15 28 15 14 20 13 0 0 0 0 0 0 210 168 FT 33 17 31 30 11 18 5 7	828 606 PTS 171 137 133 126 123 100 54 37 6 0 0 0 0 0 0 887 720 Pts. 191 137 131 110 103 88 39 31	33.1 24.2 AVE 6.8 6.2 4.3 5.0 4.9 4.2 2.2 2.3 0.5 0.0 0.0 0.0 0.0 0.0 34.0 28.8 Avg. 8.3 6.9 6.2 4.8 4.5 3.8 4.9
UNC Opponents 1935-36 Overall: 21-4, Southern Coplayer Andy Bershak Mel Nelson Jim McCachren Pete Mullis Paul Kaveny Earl Ruth Latch Webster Ramsey Potts Foy Grubb Henry Wright John Rainey Dave Meroney Abe Bloom Bill Frank Tom Craver Oscar Petrea UNC Opponents 1936-37 Overall: 18-5, Southern Comme Pete Mullis Earl Ruth Andy Bershak Ramsey Potts Bill McCachren Dave Meroney Hank Wright Pete Boone Foy Grubb	25 25 25 25 25 25 25 25 25 25 25 26 25 26 27 25 26 27 27 28 29 20 20 20 20 20 20 20 20 20 20 20 20 20	25 25 (2nd) 6S 24 19 25 8 12 15 13 9 0 0 0 0 0 0 0 0 0 0 25 25 25	309 236 65 58 59 49 54 43 17 12 3 0 0 0 0 0 0 0 0 0 0 0 0 0 0 0 0 0 0	210 134 FT 41 21 15 28 15 14 20 13 0 0 0 0 0 0 0 0 0 0 0 168 FT 33 17 33 17 31 30 11 18 57 47 47 47 47 47 47 47 47 47 47 47 47 47	828 606 PTS 171 137 133 126 123 100 54 37 6 0 0 0 0 0 0 0 887 720 Pts. 191 137 131 110 103 88 39 31 22	33.1 24.2 AVE 6.8 6.2 4.3 5.0 4.9 4.2 2.2 2.2 2.3 0.5 0.0 0.0 0.0 0.0 0.0 34.0 28.8 8.3 6.2 4.8 4.5 3.8 4.5
UNC Opponents 1935-36 Overall: 21-4, Southern Copponents Andy Bershak Mel Nelson Jim McCachren Pete Mullis Paul Kaveny Earl Ruth Latch Webster Ramsey Potts Foy Grubb Henry Wright John Rainey Dave Meroney Abe Bloom Bill Frank Tom Craver Ooscar Petrea UNC Opponents 1936-37 Overall: 18-5, Southern Comment Pete Mullis Earl Ruth Andy Bershak Ramsey Potts Bill McCachren Dave Meroney Hank Wright Pete Boone Foy Grubb Crowell Little	25 25 25 25 25 25 25 25 25 26 27 25 26 27 27 28 29 20 20 20 20 20 20 20 20 20 20	25 25 (2nd) GS 24 19 25 8 12 15 13 9 0 0 0 0 0 0 0 0 0 25 25 25 (2nd) GS 21 18 20 23 9 22 18 21 21 21 21 21 21 21 21 21 21 21 21 21	309 236 65 58 59 49 54 43 17 12 3 0 0 0 0 0 0 0 0 309 276 FG 79 60 50 40 40 46 35 17 17 12 40 40 40 40 40 40 40 40 40 40 40 40 40	210 134 FT 41 21 15 28 15 14 20 0 0 0 0 0 0 210 168 FT 33 17 31 30 11 18 5 7 4 3	828 606 PTS 171 137 133 126 123 100 54 37 6 0 0 0 0 0 0 0 0 0 887 720 Pts. 191 137 131 110 103 88 39 31 22 111	33.1 24.2 AVE 6.8 6.2 4.3 5.0 0.0 0.0 0.0 0.0 0.0 0.0 0.0 34.0 28.8 Avg. 8.3 6.9 6.2 4.5 3.8 4.5 5.0 6.2 6.2 6.2 6.2 6.2 6.2 6.2 6.2 6.2 6.2
UNC Opponents 1935-36 Overall: 21-4, Southern Corplayer Andy Bershak Mel Nelson Jim McCachren Pete Mullis Paul Kaveny Earl Ruth Latch Webster Ramsey Potts Foy Grubb Henry Wright John Rainey Dave Meroney Abe Bloom Bill Frank Tom Craver Oscar Petrea UNC Opponents 1936-37 Overall: 18-5, Southern Corplay Name Pete Mullis Earl Ruth Andy Bershak Ramsey Potts Bill McCachren Dave Meroney Hank Wright Pete Boone Foy Grubb Crowell Little Chester Stoopack	25 25 25 25 25 25 25 25 25 25	25 25 25 (2nd) 6S 24 19 25 8 12 15 13 9 0 0 0 0 0 0 0 0 25 25 8 12 15 13 9 0 0 0 0 0 0 0 0 0 0 0 0 0 0 0 0 0 0	309 236 65 58 59 49 54 43 17 12 3 0 0 0 0 0 0 0 0 0 0 0 0 0 0 0 0 0 0	210 134 FT 41 21 15 28 15 14 20 0 0 0 0 0 0 0 0 210 168 FT 33 17 31 30 11 18 5 7 4 3 1	828 606 PTS 171 137 133 126 123 100 54 37 6 0 0 0 0 0 0 0 0 0 887 720 Pts. 191 137 131 110 103 88 39 31 22 111	33.1 24.2 AVE 6.8 6.2 4.3 5.0 4.9 4.2 2.2 2.3 0.5 0.0 0.0 0.0 0.0 34.0 28.8 Avg. 8.3 3.6.9 6.2 4.8 4.5 3.8 4.9 6.2 4.3 6.0 6.0 6.0 6.0 6.0 6.0 6.0 6.0 6.0 6.0
UNC Opponents 1935-36 Overall: 21-4, Southern Copponents Andy Bershak Mel Nelson Jim McCachren Pete Mullis Paul Kaveny Earl Ruth Latch Webster Ramsey Potts Foy Grubb Henry Wright John Rainey Dave Meroney Abe Bloom Bill Frank Tom Craver Ooscar Petrea UNC Opponents 1936-37 Overall: 18-5, Southern Comment Pete Mullis Earl Ruth Andy Bershak Ramsey Potts Bill McCachren Dave Meroney Hank Wright Pete Boone Foy Grubb Crowell Little	25 25 25 25 25 25 25 25 25 26 27 25 26 27 27 28 29 20 20 20 20 20 20 20 20 20 20	25 25 (2nd) GS 24 19 25 8 12 15 13 9 0 0 0 0 0 0 0 0 0 25 25 25 (2nd) GS 21 18 20 23 9 22 18 21 21 21 21 21 21 21 21 21 21 21 21 21	309 236 65 58 59 49 54 43 17 12 3 0 0 0 0 0 0 0 0 309 276 FG 79 60 50 40 40 46 35 17 17 12 40 40 40 40 40 40 40 40 40 40 40 40 40	210 134 FT 41 21 15 28 15 14 20 0 0 0 0 0 0 210 168 FT 33 17 31 30 11 18 5 7 4 3	828 606 PTS 171 137 133 126 123 100 54 37 6 0 0 0 0 0 0 0 0 0 887 720 Pts. 191 137 131 110 103 88 39 31 22 111	33.1 24.2 AVE 6.8 6.2 4.3 5.0 0.0 0.0 0.0 0.0 0.0 0.0 0.0 34.0 28.8 Avg. 8.3 6.9 6.2 4.5 3.8 4.5 5.0 6.2 6.2 6.2 6.2 6.2 6.2 6.2 6.2 6.2 6.2




1935-36 SOUTHERN CONFERENCE TOURNAMENT CHAMPIONS

1937-38	onforonce, 12-2	(1ct)					
Overall: 16-5, Southern Co Player	G	GS	FG	FT	PTS	AVE	
Earl Ruth	21	21	61	29	151	7.2	
Andy Bershak	19	17	57	29	143	7.5	
Pete Mullis	21	21	50	35	135	6.4	
Ben Dilworth	21	21	54	25	133	6.3	
Foy Grubb	21	21	43	25	111	5.3	
Pete Boone	20	0	16	19	51	2.6	
Dick Worley	21	0	11	26	48	2.3	
George Stirnweiss	8	4	6	2	14	1.8	
Dave Bowman	5	0	4	0	8	1.6	
Chester Stoopack	13	0	3	1	7	0.5	
Frank Cuneo	6	0	3	1	7	1.2	
Foy Roberson	7	0	2	2	6	0.9	
Al Mathes Watts Carr		0	3	0	6	1.5	
Tony Cernugel	3 2	0	1	2	4	1.3	
Albert Carr	2	0	0	0	0	0.0	
UNC	21	21	309	210	828	39.4	
Opponents	21	21	243	184	670	31.9	
1938-39							
Overall: 10-11, Southern C					_	_	
Player	G	GS	FG	FT	FT%	PTS	AVE
George Glamack	17	12	58	39-62	.629	155	9.1
Ben Dilworth	21	17	56_	26-44	.591	138	6.6
Bill McCachren	21	17	44	33-65	.508	121	5.8
Paul Severin	21	14	48	24-44	.545	120	5.7
Jimmy Howard Les Branson	20 21	20 17	47 28	24-29 18-27	.828 .667	118 74	5.9 3.5
Dick Worley	17	7	12	10-20	.500	34	2.0
Hank Pessar	7	0	7	4-6	.667	18	2.6
Bill Watson	15	1	4	6-6	100.0	14	0.9
Al Mathes	7	0	4	2-3	.667	10	1.4
Watts Carr	6	0	3	0-2	.000	6	1.0
Frank Cuneo	1	0	1	1-1	100.0	3	3.0
Dave Bowman	1	0	1	1-4	.250	3	3.0
Foy Roberson	12	0	0	1-2	.500	1	0.1
Woody Holland	2	0	0	0-0	.000	0	0.0
UNC	21	21	313	189-315	60.0	815	38.8
Opponents	21	21	308	190-345	55.1	806	38.4
1939-40 Overall: 23-3, Southern Co	onforonoo, 11 2	(2nd)					
Player	G	GS	FG	FT	FT%	PTS	AVE
George Glamack	26	26	194	70-115	.609	458	17.6
Jimmy Howard	25	25	59	5-11	.455	123	4.9
Bob Rose	26	9	44	15-32	.469	103	4.0
Paul Severin	21	19	38	17-25	.680	93	4.4
Hank Pessar	25	4	41	10-17	.588	92	3.7
Al Mathes	24	18	36	18-32	.563	90	3.8
Ben Dilworth	21	18	26	12-21	.571	64	3.0
Bob Gersten	26	6	17	3-6	.500	37	1.4
Julian Smith	14	0	13	3-4	.750	29	2.1
Dave Bowman	16	1	10	6-10	.600	26	3.0
Chuck Harnden	14	0	9	5-13	.385	23	1.6
Foy Roberson	18	1	10	0-1	.000	20	1.1
Bill Watson	14	0	8	0-2	.000	16	1.1
Les Branson Frank Cuneo	21 14	0	6	3-3	1.000	15 12	0.7
Gails Perry	2	0	3	6-6 1-1	1.000 1.000	5	0.9 2.5
Bill Neely	2	0	2	0-1	.000	4	2.5
Tony Cernugel	1	0	0	0-1	.000	0	0.0
Roy Asch	1	0	0	0-0	.000	0	0.0
Austin Robbins	1	0	0	0-0	.000	0	0.0
UNC	26	26	518	174-300	58.0	1210	46.5
Opponents	26	26	368	198-398	49.7	934	35.9
			300		.0.,		00.0

1940-41 Overall: 19-1, Southern Co Player	onference: 14-1 G	(1st), NCAA GS	Final 8	FT	FT%	PTS	AVE
George Glamack	28	28	227	124-179	.693	578	20.6
Bob Rose	24	24	71	29-55	.527	171	7.1
Jimmy Howard	27	24	67	11-12	.917	145	5.4
Hank Pessar	27	11	46	15-27	.556	107	4.0
Paul Severin	21	16	29	12-20	.600	70	3.3
Bobby Gersten	28	22	27	7-13	.538	61	2.2
Joe Nelson	13	2	20	8-15	.533	48	3.7
Julian Smith	19	9	18	1-6	.167	37	1.9
George Paine	22	0	14	6-9	.667	34	1.5
Reid Suggs	17	2	15	3-8	.375	33	1.9
Ed Shytle	15	0	6	2-5	.400	14	0.9
Ed Antolini	12	0	5	0-1	.000	10	0.8
Guy Byerly	6	0	3	3-6	.500	9	1.5
George McCachren	8	0	4	0-5	.000	8	1.0
Wray Lewis	7	0	1	2-2	100.0	4	0.6
Chuck Harnden	3	2	1	1-2	.500	3	1.0
Bill Loock	1	0	1	0-0	.000	2	2.0
Roy Snyder	1	0	1	0-0	.000	2	2.0
Hank Feimster	2	0	0	0-0	.000	0	0.0
Bob Kornegay	2	0	0	0-0	.000	0	0.0
UNC	28	28	556	224-365	.614	1336	47.7
Opponents	28	28	427	199-374	.532	1053	37.6
1941-42 Overall: 14-9, Southern Co Player	onference: 9-5 (7 G	7th) GS	FG	FT	FT%	Pts.	Avg.
Bob Rose	23	23	103	58-82	.707	264	11.5
Don Wilson	23	3	53	25-34	.735	131	5.7
Bob Gersten	23	23	41	26-31	.839	108	4.7
Julian Smith	23	22	48	10-17	.588	106	4.6
Reid Suggs	23	23	42	15-22	.682	99	4.3
George Paine	23	21	40	12-16	.750	92	4.0
Ed Shytle	20	0	16	10-12	.833	42	2.1
Lew Hayworth	19	0	16	9-12	.750	41	2.2
Ellis Freedman	18	0	6	3-8	.375	15	0.8
Cam Rodman	11	0	5	1-1	100.0	11	1.0
George McCachren	15	0	4	1-4	.250	9	0.6
Wray Lewis	9	0	2	1-1	100.0	5	0.6
Dan Marks	11	0	2	0-1	.000	4	0.4
Ed Antolini	2	0	0	0-0	.000	0	0.0
P.A. Lee	1	0	0	0-0	.000	0	0.0
Bud Shook	1	Ö	0	0-0	.000	Ö	0.0
UNC	23	23	378	171-241	.710	927	40.3
Opponents	23	23	306	177-315	.562	789	34.3
1942-43							
Overall: 12-10, Southern							
Player	G	GS	FG	FT	FT%	PTS	AVE
Fritz Nagy	19	10	68	61-84	.726	197	10.4
Dick Hartley	22	22	83	36-58	.621	202	9.2
Jim White	18	10	41	16-29	.552	98	5.4
Ellis Freedman	22	22	38	14-25	.560	90	4.1
Lew Hayworth	22	21	35	11-24	.458	81	3.7
Dan Marks	20	3	31	11-19	.579	73	3.7
Bob Altemore	20	10	12	11-19	.579	35	1.8
George McCachren	21	10	14	7-15	.467	35	1.7
Ed Lougee	16	2	13	7-15	.467	33	2.1
Jim Hayworth	16	0	5	7-11	.636	17	1.1
Cam Rodman	14	0	6	0-1	.000	12	0.9
Vic Seixas	11	0	5	1-5	.200	11	1.0
George Paine	1	0	1	1-1	100.0	3	3.0
Dick Donnan	1	0	1	1-2	.500	3	3.0
Jack Hussey	1	0	1	0-0	.000	2	2.0
Larry James	5	0	0	1-1	100.0	1	0.2
Taylor Thorne	1	0	0	1-1	100.0	1	1.0
Frank Wideman	2	0	0	0-0	.000	0	0.0
Billy Wood	1	0	0	0-0	.000	0	0.0
UNC Opponents	22 22	22 22	354 329	186-310 176-319	.600 .552	894 834	40.6 37.9

	-44	

Overall: 17-10, Southern (FG	FT	FT0/	PTS	AVE
Player Bernie Mock	G 27	GS 24	104	FT 38-57	FT% .667	246	9.1
Bovce Box	27	17	93	15-31	.484	201	7.4
John Dewell	27	24	63	26-42	.619	152	5.6
Jack Fitch	27	25	60	31-64	.484	151	5.6
Soc Creticos	22	8	42	13-21	.619	97	4.4
Bob Altemose	26	3	33	26-38	.684	92	3.5
Buster Stevenson	21	12	31	11-19	.579	73	3.5
Lew Hayworth	24	7	20	12-16	.750	52	2.2
Dick Donnan	27	12	17	8-15	.533	42	1.6
Don Anderson	13	0	14	7-10	.700	35	2.7
Barney Poole	15	1	9	3-6	.500	21	1.4
Jim Poole	4	0	3	0-0	.000	6	1.5
Tom Beach	5	0	2	1-2	.500	5	1.0
Larry Feldman	3	2	0	0-0	.000	0	0.0
Eddie Teague	2	0	0	0-0	.000	0	0.0
Frank Wideman	<u>2</u> 1	0	0	0-0	.000	0	0.0
William Dowd Sam Stallard	1	0	0	<u>0-0</u> 0-0	.000	0	0.0 0.0
Tom Byrd	1	0	0	0-0	.000	0	0.0
Ken Black	1	0	0	0-0	.000	0	0.0
Larry James	0	0	0	0-0	.000	0	0.0
Oliver Poole	0	0	0	0-0	.000	0	0.0
UNC	27	27	491	191-321	.595	1173	43.4
Opponents	27	27	419	183-317	.577	1021	37.8
Overall: 22-6, Southern Co Player Jim Jordan	onterence: 11-3 G 26	(4tn) GS 26	FG 117	FT 57-79	FT% .721	PTS 291	AVE 11.2
John Dillon	28	13	84	41-77	.532	209	7.5
Ira Norfolk	26	21	68	31-42	.738	167	6.4
Don Anderson	28	- 6	70	35-55	.636	175	6.3
Manny Alvarez	27	16	60	45-73	.616	165	6.1
Bob Paxton	26	12	42	39-68	.574	123	4.7
Bill Allen	28	15	35	38-62	.613	108	3.9
Clive Thompson	27	22	35	22-33	.667	92	3.4
Walter Markin	25	0	26	10-16	.625	62	2.5
Dick Garvin	25	7	19	10-24	.417	48	1.9
Bill Voris	10	0	6	3-4	.750	15	1.5
Clyde King	2 8	2	5	0-0 1-2	.000	10 7	5.0 0.9
Fred Bauer	0			1-2	.500	/	0.9
	7	Λ.	2	0.0	000	1	0.6
Harold Spurlock	7	0	2	0-0	.000	4	0.6
Harold Spurlock Lew Mendler	3	0	1	1-1	100.0	3	1.0
Harold Spurlock		_					1.0 52.8
Harold Spurlock Lew Mendler UNC Opponents 1945-46	3 28 28	0 28 28	1 491 373	1-1 333-536	100.0 .621	3 1479	1.0 52.8
Harold Spurlock Lew Mendler UNC Opponents	3 28 28	0 28 28	1 491 373	1-1 333-536	100.0 .621	3 1479	1.0 52.8 35.5
Harold Spurlock Lew Mendler UNC Opponents 1945-46 Overall: 30-5, Southern Co	3 28 28 28 onference: 13-1 G 34	0 28 28 28 (1st), NCAA GS 34	1 491 373 Finalist FG 186	1-1 333-536 247-476 FT 100-162	.621 .519 FT%	3 1479 993 PTS 472	1.0 52.8 35.5
Harold Spurlock Lew Mendler UNC Opponents 1945-46 Overall: 30-5, Southern Cc Player John Dillon Jim Jordan	3 28 28 28 onference: 13-1 G 34 35	0 28 28 28 (1st), NCAA GS 34 34	1 491 373 Finalist FG 186 175	1-1 333-536 247-476 FT 100-162 52-82	100.0 .621 .519 FT% .617	3 1479 993 PTS 472 402	1.0 52.8 35.5 AVE 13.9 11.5
Harold Spurlock Lew Mendler UNC Opponents 1945-46 Overall: 30-5, Southern Co Player John Dillon Jim Jordan Bones McKinney	3 28 28 28 onference: 13-1 G 34 35 19	0 28 28 28 (1st), NCAA GS 34 34 18	1 491 373 Finalist FG 186 175 74	1-1 333-536 247-476 FT 100-162 52-82 38-64	100.0 .621 .519 FT% .617 .634 .593	3 1479 993 PTS 472 402 186	1.0 52.8 35.5 AVE 13.9 11.5 9.8
Harold Spurlock Lew Mendler UNC Opponents 1945-46 Overall: 30-5, Southern Co Player John Dillon Jim Jordan Bones McKinney Bob Paxton	3 28 28 28 28 28 28 29 3-19 35 19 35	0 28 28 28 (1st), NCAA GS 34 34 18 35	1 491 373 4 Finalist FG 186 175 74 109	1-1 333-536 247-476 FT 100-162 52-82 38-64 63-103	FT% .617 .634 .593	3 1479 993 PTS 472 402 186 281	1.0 52.8 35.5 AVE 13.9 11.5 9.8
Harold Spurlock Lew Mendler UNC Opponents 1945-46 Overall: 30-5, Southern Co Player John Dillon Jim Jordan Bones McKinney Bob Paxton Don Anderson	3 28 28 28 28 28 28 27 3-1 3-1 3-1 3-1 3-1 3-1 3-1 3-1 3-1 3-1	0 28 28 28 (1st), NCAA GS 34 34 18 35	1 491 373 Finalist FG 186 175 74 109 71	1-1 333-536 247-476 FT 100-162 52-82 38-64 63-103 26-44	FT% .617 .634 .593 .612	3 1479 993 PTS 472 402 186 281 168	1.0 52.8 35.5 AVE 13.9 11.5 9.8 8.0 5.6
Harold Spurlock Lew Mendler UNC Opponents 1945-46 Overall: 30-5, Southern Co Player John Dillon Jim Jordan Bones McKinney Bob Paxton Don Anderson Jim White	3 28 28 28 28 28 28 28 3-13-1 3-1 3-1 3-1 3-1 3-1 3-1 3-1 3-1	0 28 28 28 (1st), NCAA GS 34 34 18 35 17 22	1 491 373 Finalist FG 186 175 74 109 71	1-1 333-536 247-476 FT 100-162 52-82 38-64 63-103 26-44 32-54	FT% .617 .634 .593 .612 .591	3 1479 993 PTS 472 402 186 281 168 142	1.0 52.8 35.5 AVE 13.9 11.5 9.8 8.0 5.6 4.1
Harold Spurlock Lew Mendler UNC Opponents 1945-46 Overall: 30-5, Southern Co Player John Dillon Jim Jordan Bones McKinney Bob Paxton Don Anderson Jim White Taylor Thorne	3 28 28 28 28 28 28 31-19 35 35 30 35 35	0 28 28 28 (1st), NCAA 6S 34 34 18 35 17 17 22	1 491 373 A Finalist FG 186 175 74 109 71 55	1-1 333-536 247-476 FT 100-162 52-82 38-64 63-103 26-44 32-54 22-34	FT% .617 .634 .593 .612 .591 .593	3 1479 993 PTS 472 402 186 281 168 142 130	1.0 52.8 35.5 AVE 13.9 11.5 9.8 8.0 5.6 4.1 3.7
Harold Spurlock Lew Mendler UNC Opponents 1945-46 Overall: 30-5, Southern Co Player John Dillon Jim Jordan Bones McKinney Bob Paxton Don Anderson Jim White Taylor Thorne Lester Hughes	3 28 28 28 28 28 28 26 34 35 19 35 30 35 35 36 35 26	0 28 28 28 (1st), NCAA 6S 34 34 18 35 17 22	1 491 373 Finalist FG 186 175 74 109 71 55 54 18	1-1 333-536 247-476 FT 100-162 52-82 38-64 63-103 26-44 32-54 22-34 8-18	FT% .617 .634 .593 .612 .591 .593 .647 .444	3 1479 993 PTS 472 402 186 281 168 142 130 44	1.0 52.8 35.5 AVE 13.9 11.5 9.8 8.0 5.6 4.1 3.7 1.7
Harold Spurlock Lew Mendler UNC Opponents 1945-46 Overall: 30-5, Southern Co Player John Dillon Jim Jordan Bones McKinney Bob Paxton Don Anderson Jim White Taylor Thorne Lester Hughes Roger Scholbe	3 28 28 28 28 28 26 34 35 19 35 30 35 35 26 19	0 28 28 28 (1st), NCAA GS 34 18 35 17 22 13 2	1 491 373 Finalist FG 186 175 74 109 71 55 54 18	1-1 333-536 247-476 FT 100-162 52-82 38-64 63-103 26-44 32-54 22-34 8-18 2-6	FT% .617 .634 .593 .612 .591 .593 .647 .444	3 1479 993 PTS 472 402 186 281 168 142 130 44 32	1.0 52.8 35.5 AVE 13.9 11.5 9.8 8.0 5.6 4.1 3.7 1.7
Harold Spurlock Lew Mendler UNC Opponents 1945-46 Overall: 30-5, Southern Co Player John Dillon Jim Jordan Bones McKinney Bob Paxton Don Anderson Jim White Taylor Thorne Lester Hughes Roger Scholbe Vinnie DeLorenzo	3 28 28 28 28 28 28 30 34 35 35 30 35 30 35 26 19	0 28 28 28 (1st), NCAA GS 34 34 35 17 22 13 2 0	1 491 373 Finalist FG 186 175 74 109 71 55 54 18 15	1-1 333-536 247-476 FT 100-162 52-82 38-64 63-103 26-44 32-54 22-34 8-18 2-6 4-7	FT% .617 .634 .593 .612 .591 .593 .647 .444 .333 .571	3 1479 993 PTS 472 402 186 281 168 142 130 44 32 30	1.0 52.8 35.5 AVE 13.9 11.5 9.8 8.0 5.6 4.1 3.7 1.7 2.0
Harold Spurlock Lew Mendler UNC Opponents 1945-46 Overall: 30-5, Southern Co Player John Dillon Jim Jordan Bones McKinney Bob Paxton Don Anderson Jim White Taylor Thorne Lester Hughes Roger Scholbe Vinnie DeLorenzo Jim Hayworth	3 28 28 28 28 28 28 31-19 35 35 30 35 35 26 19 15 20	28 28 28 (1st), NCAA GS 34 34 18 35 17 22 13 2 0 0	1 491 373 Finalist FG 186 175 74 109 71 55 54 18 15	1-1 333-536 247-476 FT 100-162 52-82 38-64 63-103 26-44 32-54 22-34 8-18 2-6 4-7 6-12	FT% .617 .634 .593 .612 .591 .593 .647 .444 .333 .571 .500	3 1479 993 PTS 472 402 186 281 168 142 130 44 32 30 14	1.0 52.8 35.5 AVE 13.9 11.5 9.8 8.0 5.6 4.1 3.7 1.7 1.7 2.0 0.7
Harold Spurlock Lew Mendler UNC Opponents 1945-46 Overall: 30-5, Southern Co Player John Dillon Jim Jordan Bones McKinney Bob Paxton Don Anderson Jim White Taylor Thorne Lester Hughes Roger Scholbe Vinne DeLorenzo Jim Hayworth Hall Miles	3 28 28 28 28 28 28 31 32 35 35 30 35 35 36 26 19 15 20 8	0 28 28 28 (1st), NCAA 6S 34 18 35 17 22 13 2 0 0	1 491 373 I Finalist FG 186 175 74 109 71 55 54 18 15 13	1-1 333-536 247-476 FT 100-162 52-82 38-64 63-103 26-44 32-54 22-34 8-18 2-6 4-7 6-12 1-2	FT% .617 .634 .593 .612 .591 .593 .647 .444 .333 .571 .500	3 1479 993 PTS 472 402 186 281 168 142 130 44 32 30 14	1.0 52.8 35.5 AVE 13.9 11.5 9.8 8.0 5.6 4.1 3.7 1.7 2.0 0.7 1.1
Harold Spurlock Lew Mendler UNC Opponents 1945-46 Overall: 30-5, Southern Co Player John Dillon Jim Jordan Bones McKinney Bob Paxton Don Anderson Jim White Taylor Thorne Lester Hughes Roger Scholbe Vinnie DeLorenzo Jim Hayworth Hall Miles Buster Stevenson	3 28 28 28 28 28 28 31-19 35 35 30 35 35 26 19 15 20	28 28 28 (1st), NCAA GS 34 34 18 35 17 22 13 2 0 0	1 491 373 Finalist FG 186 175 74 109 71 55 54 18 15	1-1 333-536 247-476 FT 100-162 52-82 38-64 63-103 26-44 32-54 22-34 8-18 2-6 4-7 6-12	FT% .617 .634 .593 .612 .591 .593 .647 .444 .333 .571 .500	3 1479 993 PTS 472 402 186 281 168 142 130 44 32 30 14	1.0 52.8 35.5 AVE 13.9 11.5 9.8 8.0 5.6 4.1 1.7 2.0 0.7 1.1 1.0
Harold Spurlock Lew Mendler UNC Opponents 1945-46 Overall: 30-5, Southern Co Player John Dillon Jim Jordan Bones McKinney Bob Paxton Don Anderson Jim White Taylor Thorne Lester Hughes Roger Scholbe Vinnie DeLorenzo Jim Hayworth Hall Miles Buster Stevenson Ira Norfolk	3 28 28 28 28 28 28 28 28 28 28 28 28 28	0 28 28 28 (1st), NCAA 6\$ 34 18 35 17 22 13 2 0 0	1 491 373 Finalist FG 186 175 74 109 71 55 54 18 15 13 4	1-1 333-536 247-476 FT 100-162 52-82 38-64 63-103 26-44 32-54 22-34 8-18 2-6 4-7 6-12 1-2	FT% .634 .593 .612 .591 .593 .647 .444 .333 .571 .500 .750	3 1479 993 PTS 472 402 186 281 168 142 130 44 32 30 14 9	1.0 52.8 35.5 AVE 13.9 11.5 9.8 8.0 5.6 4.1 1.7 1.7 2.0 0.7 1.1 1.0 1.0 1.0 1.0 1.0 1.0 1.0
Harold Spurlock Lew Mendler UNC Opponents 1945-46 Overall: 30-5, Southern Co Player John Dillon Jim Jordan Bones McKinney Bob Paxton Don Anderson Jim White Taylor Thorne Lester Hughes Roger Scholbe Vinnie DeLorenzo Jim Hayworth Hall Miles Buster Stevenson Ira Norfolk John Fields	3 28 28 28 28 28 28 28 28 28 28 28 28 28	0 28 28 28 (1st), NCAA GS 34 34 18 35 17 22 13 2 0 0 0	1 491 373 Finalist FG 186 175 74 109 71 55 54 18 15 13 4	1-1 333-536 247-476 FT 100-162 52-82 38-64 63-103 26-44 32-54 22-34 8-18 2-6 4-7 6-12 1-2 4-6 0-0	FT% .617 .634 .593 .612 .591 .593 .647 .444 .333 .571 .500 .500 .750	3 1479 993 PTS 472 402 186 281 168 142 130 44 32 30 14 9 8 8 6	1.0 52.8 35.5 AVE 13.9 9.8 8.0 5.6 4.1 3.7 1.7 2.0 0.7 1.1 1.0 0.8
Harold Spurlock Lew Mendler UNC Opponents 1945-46 Overall: 30-5, Southern Co Player John Dillon Jim Jordan Bones McKinney Bob Paxton Don Anderson Jim White Taylor Thorne Lester Hughes Roger Scholbe Vinnie DeLorenzo Jim Hayworth Hall Miles Buster Stevenson Ira Norfolk John Fields Harold Spurlock Marx Nathan	3 28 28 28 28 28 28 28 28 28 28 28 28 28	0 28 28 28 (1st), NCAA 6S 34 34 18 35 17 22 0 0 0 0 0 0	1 491 373 I Finalist FG 186 175 74 109 71 55 54 18 15 13 4 4 2 4 2	1-1 333-536 247-476 FT 100-162 52-82 38-64 63-103 26-44 32-54 22-34 8-18 2-6 4-7 6-12 1-2 4-6 0-0 2-5 1-3 3-3	FT% .617 .634 .593 .612 .591 .593 .647 .444 .333 .571 .500 .750 .000 .250 .330 100.0	3 1479 993 PTS 472 402 186 281 168 142 130 44 32 30 14 9 8 8 8 6 5 5	1.0 52.8 35.5 AVE 13.9 11.5 9.8 8.0 5.6 4.1 1.7 1.7 2.0 0.7 1.1 1.0 0.8 0.6 0.8
Harold Spurlock Lew Mendler UNC Opponents 1945-46 Overall: 30-5, Southern Co Player John Dillon Jim Jordan Bones McKinney Bob Paxton Don Anderson Jim White Taylor Thorne Lester Hughes Roger Scholbe Vinnie DeLorenzo Jim Hayworth Hall Miles Buster Stevenson Ira Norfolk John Fields Harold Spurlock Marx Nathan Mike Fisher	3 28 28 28 28 28 28 28 28 28 28 28 28 28	0 28 28 28 (1st), NCAA 6\$ 34 18 35 17 22 0 0 0 0 0 0	1 491 373 Finalist FG 186 175 74 109 71 55 54 18 15 13 4 4 2 2 2	1-1 333-536 247-476 FT 100-162 52-82 38-64 63-103 26-44 32-54 22-34 8-18 2-6 4-7 6-12 1-2 4-6 0-0 2-5 1-3 3-3	FT% .617 .634 .593 .612 .591 .593 .647 .444 .333 .571 .500 .750 .000 .250 .330 100.0	3 1479 993 PTS 472 402 186 281 168 142 130 44 32 30 14 9 8 8 6 5 3	1.0 52.8 35.5 AVE 13.9 11.5 9.8 8.0 5.6 4.1 1.7 2.0 0.7 1.1 1.0 0.8 0.8 0.6 0.8
Harold Spurlock Lew Mendler UNC Opponents 1945-46 Overall: 30-5, Southern Co Player John Dillon Jim Jordan Bones McKinney Bob Paxton Don Anderson Jim White Taylor Thorne Lester Hughes Roger Scholbe Vinnie DeLorenzo	3 28 28 28 28 28 28 28 28 28 28 28 28 28	0 28 28 28 (1st), NCAA 6S 34 34 18 35 17 22 0 0 0 0 0 0	1 491 373 I Finalist FG 186 175 74 109 71 55 54 18 15 13 4 4 2 4 2	1-1 333-536 247-476 FT 100-162 52-82 38-64 63-103 26-44 32-54 22-34 8-18 2-6 4-7 6-12 1-2 4-6 0-0 2-5 1-3 3-3	FT% .617 .634 .593 .612 .591 .593 .647 .444 .333 .571 .500 .750 .000 .250 .330 100.0	3 1479 993 PTS 472 402 186 281 168 142 130 44 32 30 14 9 8 8 8 6 5 5	1.0 52.8 35.5 AVE 13.9 11.5 9.8 8.0 5.6 4.1 1.7 1.7 2.0 0.7 1.1 1.0 0.8 0.6 0.8



1945-46 NCAA 2ND PLACE

1946-47							
Overall: 19-8, Southern Co					====/		***
Player	G	GS	FG	FT	FT%	PTS	AVE
Jim Hamilton	27	27	127	55-90	.611	309	11.4
Bob Paxton	27	27	95	87-120	.725	277	10.3
Jim White	27	25	86	41-61	.672	213	7.9
Norm Kohler	27	25	80	48-76	.632	208	7.7
John Dillon	26	15	70	60-101	.594	200	7.7
Nemo Nearman	20	11	40	26-54	.481	106	5.3
Dick Hartley	22	0	14	9-15	.600	37	1.7
Taylor Thorne	22	2	9	6-9	.667	24	1.1
Jim Hayworth	22	2	7	9-15	.600	23	1.0
Roger Scholbe	14	1	6	5-8	.625	17	1.2
Coy Carson	6	0	3	1-7	.143	7	1.2
Freddy Ryan	5	0	3	0-0	.000	6	1.2
Vic Seixas	4	0	3	0-0	.000	6	1.5
Mervin "King" Cole	4	0	0	0-0	.000	0	0.0
Jack Fitch	1	0	0	0-0	.000	0	0.0
Junie Bailey	1	0	0	0-0	.000	0	0.0
Dan Nyimicz	2	0	0	0-1	.000	0	0.0
Fred Swartzberg	2	0	0	0-0	.000	0	0.0
UNC	27	27	543	347-556	.624	1433	53.1
Opponents	27	27	471	308-554	.556	1250	46.3
орронена	2,		771	000 00-1	.000	1200	10.0
1947-48		(2-4)					
Overall: 20-7; Southern Co	onterence: 11-4 G	(Sra) GS	FG	FT	FT%	PTS	AVE
Player Pala Pouton							
Bob Paxton	27	27	115	99-162	.610	329	12.2
Nemo Nearman	27	25	54	79-126	.627	187	6.9
John Dillon	27	2	58	66-98	.673	182	6.7
Mervin "King" Cole	27	27	77	11-22	.500	165	6.1
Norman Kohler	21	20	57	42-65	.646	156	7.4
Coy Carson	26	6	44	28-42	.667	116	4.5
Roger Scholbe	22	7	40	9-18	.500	89	4.0
Bill Miller	12	12	31	8-21	.381	70	5.8
Taylor Thorne	25	6	26	10-28	.357	62	2.5
Fred Swartzberg	24	1	16	15-22	.682	47	1.9
Dan Nyimicz	22	2	12	6-10	.600	30	1.4
Marx Nathan	9	0	2	3-3	100.0	7	0.8
Fred Ryan	13	0	2	0-1	.000	4	0.3
Norm Mitchell	4	0	2	0-1	.000	4	1.0
Edwin Wagner	3	0	1	1-1	100.0	3	1.0
Harvey Weinstein	8	0	0	1-3	.333	1	0.1
Dick Hartley	1	0	0	0-0	.000	0	0.0
UNC	27	27	537	378-623	.607	1452	53.8
Opponents	27	27	451	341-578	.590	1243	46.0
1948-49							
Overall: 20-8; Southern Co	inference: 13-5	(3rd)					
Player	G	GS	FG	FT	FT%	PTS	AVE
Coy Carson	28	28	172	85-125	.680	429	15.3
Nemo Nearman	28	28	76	112-182	.615	264	9.4
Hugo Kappler	28	27	96	48-76	.632	240	8.6
Dan Nyimicz	28	28	94	31-56	.554	219	7.8
John Tsantes	28	2	50	33-56	.589	133	4.8
Charlie Thorne	27	9	51	17-31	.549	119	4.4
Rip Ryan	24	18	39	11-21	.525	89	3.7
Howard Deasy	26	0	25	19-31	.613	69	2.7
Benton Bennett	19	0	5	3-8	.375	13	0.7
Hal Ferraro	15	0	6	0-4	100.0	12	0.8
Norm Mitchell	4	0	5	1-2	.500	11	2.8
			2				
Bill White	18	0		0-2	.000	4	0.2
Simon Terrell	3	0	1	0-0	.000	2	0.7
Darius Wells	7	0	0	1-1	100.0	1	0.1
Terry Holmes	2	0	0	0-0	.000	0	0.0
Hank Lebed	11	0	0	0-1	.000	0	0.0
Irving Turk	1	0	0	0-0	.000	0	0.0
Thorne Gregory	1	0	0	0-0	.000	0	0.0
UNC	28	28	622	361-596	.606	1605	57.3
Opponents	28	28	542	396-661	.599	1480	52.9

Overall: 17-12; Sout Player		G	GS	FG	FT	FT%	PTS	AVE		
emo Nearman ugo Kappler		29 23	29 21	129 82	125-214 69-109	.584 .633	383 233	13.2 10.1		
ohn Tsantes		29	27	105	48-77	.623	258	8.9		
loward Deasy		28	28	89	47-92	.511	225	8.0		
ick Patterson		28	10	69	36-46	.783	174	6.2	GOD TO	
ill White		27	14	40	39-81	.481	119	4.4	MUNITE	
enton Bennett		28	2	42	25-45	.556	109	3.9	43	
harles Thorne		14	10	31	17-26	.654	79	5.6	STORTS ROLLING	L
lal Ferraro		19	4	17	13-19	.684	47	2.5	Agi	
Darius Wells Simon Terrell		19 15	0	5 4	2-6 1-3	.333	12 9	0.6	RIT	A
rving Turk		18	0	1	1-3	.500	3	0.6		m
rank Redding		5	0	1	0-0	.000	2	0.4		
eonard Guyes		2	0	0	0-0	.000	0			
0.0										
Marion Godwin		0	0	0	0-0	.000	0	0.0		
NC .		29	29	615	423-720	.588	1653	57.0	LENNIE ROSENBLUTH, AL LIFSON and JERRY VAYDA	wer
pponents		29	29	604	384-652	.589	1592	54.9	Carolina's most prolific scorers in the 1950s.	
950-51										
verall: 12-15, Sout		rence: 9-8		FC9/			FT FTO/		DTC	,
layer /allace, Jack	GP 25		FG 113-345	FG% .328		122-1	FT FT% 92 .635		PTS 348	
rimaldi, Vince	27		132-404	.327		51-			315	
easy, Howard	23		108-292	.370		67-1			283	
Maddie, Bud	20		86-234	.368		52-			224	
(appler, Hugo	17		60-152	.395		29-	47 .619		148	
chwarz, Ernie	26		42-140	.300		18-			102	
horne, Charles	26		43-118	.364		12-			98	
Patterson, Dick	22		36-122	.295		19-			91	
arter, Jippy Vhite, Bill	12 20		24-53 13-37	.453		14-	25 .560 10 .600		62 32	
erraro, Hal	15		12-36	.333			12 .500		30	
aines, Tom	9		4-10	.400			2-2 1.000		10	
hillips, Bob	13		3-10	.300			3-5 .600		9	
Vells, Red	15		2-27	.074			0-1 .000		4	
larpold, Wayne	6		2-11	.182)-0 –		6	
Ilington, Bill	8		1-10	.100			1-1 1.000		3	
Redding, Frank	2		1-2	.500			0-1 .000		2	
INC Ipponents	27 27		682-2025	.337		402-7	09 .567		1766 1790	
951-52)verall: 12-15, Sout	thern Confe	rence: 8-1	1 (11th)							
Player	GP		FG	FG%		F	TM		PTS	Α
ifson, Al	27		163-401	.406			99		425	
Wallace, Jack	27		115-376	.306			92		322	
Grimaldi, Vince	27		133-429	.310			55		321	
Deasy, Howard	27		86-232	.371			62		234	
ikins, Paul Phillips, Bob	26 26		54-125 34-115	.432			41 33			- 3
Carter, Jippy	18		27-81	.333			22		76	
Schwarz, Ernie	25		23-75	.307			10		56	
Taylor, Cooper	17		11-28	.393			4		26	
Gaines, Tom	10		7-15	.467			1		15	
Dittmar, John	5		2-4	.500			0		4	
Vinstead, Skippy	10		1-5	.200			1		3	
Smith, Bill	5			1.000			2		6	
Redding, Frank	6 1		1-3 0-1	.333			0		3 0	
Propst, Floyd JNC	27		659-1892	.000 .348		1	• 23		1 741	
)pponents	27		000-1002	.570		-			1741	
••	-									
952-53	O-wf-	15	C (04L)							
lverall: 17-10, Sout Player	GP	rence: 15-	6 (8til) FG	FG%			FT FT%		PTS	ı
ifson, Al	23		119-334	.356		100-1			338	
Grimaldi, Vince	27		159-428	.371		64-1			382	
ayda, Jerry	27		111-266	.417		79-1			301	
Maddie, Bud	27		97-271	.358		106-1			300	
ikins, Paul	26		53-129	.411		54-	80 .675		160	(
Radovich, Tony	13		38-82	.463		34-	44 .792		111	8
Vallace, Jack	19		35-107	.327		35-			105	
Phillips, Bob	26		28-82	.341		52-			106	
Schwarz, Ernie	24		25-86 14-49	.291		17-			67 44	
				シメん		16-	31 hlh		AA	- 2
Carter, Jippy Winstead, Skippy	22 19		9-15	.600		12-			30	

30 36

9

2016

1886 69.9

11.7 12.3 11.2 8.8 3.9

3.8 4.1 5.2 1.6 2.0 1.1 0.7 0.3 0.7

0.4 1.0

15.7 11.9 11.9 8.7 5.6 3.8 4.2 2.4 1.5

0.8 0.3 1.2 0.5 0.0

AVG 14.7 14.1 11.1

6.2 8.5 5.5

4.1 2.8 2.0

1.6 2.3 2.6 3.5 1.7

2.0 1.3 0.0

74.7

1-8 1-2

6-13

0-2

0-0

588-914

.631

.500

.461

.000

.643

22 19 16

3 27 27

Winstead, Skippy Glancy, Gene Long, Albert

Stephenson, Glen McCabe, Gerald

Anisko, Paul Powell, Jack Bowden, Hal

UNC

Opponents

4-8

3-14

3-33 2-3 2-6 0-2

714-1944

.414

.500 .214 .091

.667

.333

.367

1953-54										
Overall: 11-10, ACC: 5	i-6 (5th)									
Player	GP	FG	FG%	FT	FT%	REB	AVG	PF	PTS	AVG
Vayda, Jerry	21	123-298	.413	111-176	.631	183	8.7	61	357	17.0
Lifson, Al	19	102-260	.392	74-97	.763	66	3.5	71	278	14.6
Maddie, Bud	14	42-140	.300	54-97	.587	140	10.0	56	138	9.9
Winstead, Skippy	21	63-137	.460	65-103	.631	62	3.0	65	191	9.1
Radovich, Tony	19	62-157	.395	39-50	.780	71	3.7	45	163	8.6
Likins, Paul	21	51-160	.319	53-90	.589	228	10.9	66	155	7.4
McCabe, Gerry	21	28-74	.378	13-24	.542	43	2.1	37	69	3.3
Shores, Tommy	5	3-6	.500	5-8	.625	4	0.8	6	11	2.2
Glancy, Gene	8 9	4-19 6-17	.211	8-14 3-6	.571	14 7	1.9 0.7	17 14		2.0
Taylor, Cooper	16	8-36	.353	8-18	.500	15	0.7	13	24	1.7
Long, Albert Kocornik, Dick	15	7-17	.412	8-23	.348	21	1.4	25	22	1.5
Walker, Cliff	4	0-1	.000	0-0	.346	5	1.2	0	0	0.0
Sprague, Pete	1	0-0	-	0-0	_	0	0.0	2	0	0.0
UNC	21	499-1322	.377	441-701	.629	859	40.9	478	1439	68.5
Opponents	21	422-1320	.320	491-725	.677	797	38.0	452	1335	63.6
1954-55										
Overall: 10-11, ACC: 8										
Player	GP	FG	FG%	FT 150 000	FT%	REB	AVG	PF	PTS	AVG
Rosenbluth, Lennie	21	189-444 97-250	.426	158-222 113-167	.712 .677	246 190	9.0	65 62	536 307	25.5 14.6
Vayda, Jerry Lifson, Al	21	93-216	.388	95-139	.683	88	4.2	76	281	13.4
Radovich, Tony	21	85-194	.431	60-80	.750	76	3.6	47	230	11.0
Young, Bob	21	56-165	.339	26-42	.619	67	3.2	64	138	6.6
Likins, Paul	19	13-56	.232	16-29	.552	90	4.7	39	42	2.2
Goodwin, Frank	16	9-30	.300	15-17	.882	17	1.1	20	33	2.1
Clark, Buddy	6	1-3	.333	4-6	.667	3	0.6	0	6	1.0
McCabe, Gerry	12	5-15	.333	0-1	.000	5	0.4	13	10	0.8
Sutton, Ed	7	1-5	.200	2-6	.333	4	0.6	5	4	0.6
Greene, Hilliard	11	0-4	.000	3-9	.333	8	0.7	3	3	0.3
Henderson, Will	6	0-4	.000	2-4	.500	0	0.0	2	2	0.3
UNC	21	549-1386	.396	494-722	.684	794	37.8	396	1592	75.8
									1500	76 1
Opponents	21	563-1542	.365	471-679	.694	993	47.3	422	1599	76.1
	21	563-1542	.303	4/1-6/9	.694	993	47.3	422	1355	70.1
1955-56					.694	993	47.3	422	1355	70.1
1955-56 Overall: 18-5, ACC: 11	-3 (T-1st), N	No. 13 in media poll, l	No. 11 i	n coaches poll						
1955-56 Overall: 18-5, ACC: 11 Player	-3 (T-1st), N GP	No. 13 in media poll, l FG	No. 11 ii FG%	n coaches poll FT	FT%	REB	AVG	PF	PTS	AVG
1955-56 Overall: 18-5, ACC: 11 Player Rosenbluth, Lennie	-3 (T-1st), N GP 23	No. 13 in media poll, l FG 227-496	No. 11 ii FG% .458	n coaches poll FT 160-217	FT% .737	REB 264	AVG 11.5	PF 67	PTS 614	AVG 26.7
1955-56 Overall: 18-5, ACC: 11 Player Rosenbluth, Lennie Brennan, Pete	-3 (T-1st), N GP 23 23	No. 13 in media poll, FG 227-496 101-240	No. 11 i FG% .458 .421	n coaches poll FT 160-217 107-162	FT% .737 .661	REB 264 219	AVG 11.5 9.5	PF 67 64	PTS 614 309	AVG 26.7 13.4
1955-56 Overall: 18-5, ACC: 11 Player Rosenbluth, Lennie Brennan, Pete Quigg, Joe	-3 (T-1st), N GP 23 23 23	No. 13 in media poll, FG 227-496 101-240 92-229	No. 11 ii FG% .458 .421 .402	n coaches poll FT 160-217 107-162 91-140	FT% .737 .661 .650	REB 264 219 207	AVG 11.5 9.5 9.0	PF 67 64 75	PTS 614 309 275	AVG 26.7 13.4 12.0
1955-56 Overall: 18-5, ACC: 11 Player Rosenbluth, Lennie Brennan, Pete Quigg, Joe Vayda, Jerry	-3 (T-1st), N GP 23 23 23 23	No. 13 in media poll, FG 227-496 101-240	No. 11 ii FG% .458 .421 .402	n coaches poll FT 160-217 107-162	FT% .737 .661 .650	REB 264 219	AVG 11.5 9.5	PF 67 64	PTS 614 309	AVG 26.7 13.4
1955-56 Overall: 18-5, ACC: 11 Player Rosenbluth, Lennie Brennan, Pete Quigg, Joe	-3 (T-1st), N GP 23 23 23	No. 13 in media poll, FG 227-496 101-240 92-229 67-167	No. 11 ii FG% .458 .421 .402	n coaches poll FT 160-217 107-162 91-140 88-121	FT% .737 .661 .650	REB 264 219 207 135	AVG 11.5 9.5 9.0 5.9	PF 67 64 75 62	PTS 614 309 275 222	AVG 26.7 13.4 12.0 9.7
1955-56 Overall: 18-5, ACC: 11 Player Rosenbluth, Lennie Brennan, Pete Quigg, Joe Vayda, Jerry Radovich, Tony	-3 (T-1st), N GP 23 23 23 23 23	No. 13 in media poll, FG 227-496 101-240 92-229 67-167 52-128	No. 11 ii FG% .458 .421 .402 .401	n coaches poll FT 160-217 107-162 91-140 88-121 63-76	FT% .737 .661 .650 .727	REB 264 219 207 135 78	AVG 11.5 9.5 9.0 5.9 3.4	PF 67 64 75 62 42	PTS 614 309 275 222 167	AVG 26.7 13.4 12.0 9.7 7.3
1955-56 Overall: 18-5, ACC: 11 Player Rosenbluth, Lennie Brennan, Pete Quigg, Joe Vayda, Jerry Radovich, Tony Kearns, Tom	3 (T-1st), N GP 23 23 23 23 23 23 23 22 15	No. 13 in media poll, FG 227-496 101-240 92-229 67-167 52-128 38-106	No. 11 ii FG% .458 .421 .402 .401 .406 .358 .306	n coaches poll FT 160-217 107-162 91-140 88-121 63-76 55-85 8-16 17-36	FT% .737 .661 .650 .727 .829 .647 .500 .478	REB 264 219 207 135 78 45	AVG 11.5 9.5 9.0 5.9 3.4 2.0	PF 67 64 75 62 42 49 11 32	PTS 614 309 275 222 167 131 38 49	AVG 26.7 13.4 12.0 9.7 7.3 5.9
1955-56 Overall: 18-5, ACC: 11 Player Rosenbluth, Lennie Brennan, Pete Quigg, Joe Vayda, Jerry Radovich, Tony Kearns, Tom Young, Bob Cunningham, Bob Rosemond, Ken	23 23 23 23 22 15 20 15	No. 13 in media poll, FG 227-496 101-240 92-229 67-167 52-128 38-106 15-49 16-50 10-22	No. 11 in FG% .458 .421 .402 .401 .406 .358 .306 .320 .455	n coaches poll FT 160-217 107-162 91-140 88-121 63-76 55-85 8-16 17-36 2-16	FT% .737 .661 .650 .727 .829 .647 .500 .478	REB 264 219 207 135 78 45 34 70	AVG 11.5 9.5 9.0 5.9 3.4 2.0 2.3 3.5 0.6	PF 67 64 75 62 42 49 11 32 12	PTS 614 309 275 222 167 131 388 49 22	AVG 26.7 13.4 12.0 9.7 7.3 5.9 2.5 2.4 1.6
1955-56 Overall: 18-5, ACC: 11 Player Rosenbluth, Lennie Brennan, Pete Quigg, Joe Vayda, Jerry Radovich, Tony Kearns, Tom Young, Bob Cunningham, Bob Rosemond, Ken Greene, Hilliard	-3 (T-1st), N GP 23 23 23 23 23 23 22 15 20 15	No. 13 in media poll, FG 227-496 101-240 92-229 67-167 52-128 38-106 15-49 16-50 10-22 4-12	No. 11 in FG% .458 .421 .402 .401 .406 .358 .306 .320 .455 .333	r coaches poll FT 160-217 107-162 91-140 88-121 63-76 55-85 8-16 17-36 2-16 0-2	FT% .737 .661 .650 .727 .829 .647 .500 .478 .333	REB 264 219 207 135 78 45 34 70 9	AVG 11.5 9.5 9.0 5.9 3.4 2.0 2.3 3.5 0.6	PF 67 64 75 62 42 49 11 32 12 4	PTS 614 309 275 222 167 131 38 49 22 8	AVG 26.7 13.4 12.0 9.7 7.3 5.9 2.5 2.4 1.6 1.1
1955-56 Overall: 18-5, ACC: 11 Player Rosenbluth, Lennie Brennan, Pete Quigg, Joe Vayda, Jerry Radovich, Tony Kearns, Tom Young, Bob Cunningham, Bob Rosemond, Ken Greene, Hilliard McCabe, Gerry	R-3 (T-1st), N GP 23 23 23 23 23 22 15 20 15 7	No. 13 in media poll, FG 227-496 101-240 92-229 67-167 52-128 38-106 15-49 16-50 10-22 4-12 0-11	No. 11 ii FG% .458 .421 .402 .401 .406 .358 .306 .320 .455 .333	r coaches poll FT 160-217 107-162 91-140 88-121 63-76 55-85 8-16 17-36 2-16 0-2 2-3	FT% .737 .661 .650 .727 .829 .647 .500 .478 .333 .000	REB 264 219 207 135 78 45 34 70 9 7 9	AVG 11.5 9.5 9.0 5.9 3.4 2.0 2.3 3.5 0.6 1.0	PF 67 64 75 62 42 49 11 32 12 4 5	PTS 614 309 275 222 167 131 38 49 22 8 2 2	AVG 26.7 13.4 12.0 9.7 7.3 5.9 2.5 2.4 1.6 1.1
1955-56 Overall: 18-5, ACC: 11 Player Rosenbluth, Lennie Brennan, Pete Quigg, Joe Vayda, Jerry Radovich, Tony Kearns, Tom Young, Bob Cunningham, Bob Rosemond, Ken Greene, Hilliard McCabe, Gerry Searcy, Roy	23 23 23 23 22 15 20 15 7 7 8	No. 13 in media poll, FG 227-496 101-240 92-229 67-167 52-128 38-106 15-49 16-50 10-22 4-12 0-11	No. 11 in FG% .458 .421 .402 .401 .406 .358 .306 .320 .455 .333 .000 .000	n coaches poll FT 160-217 107-162 91-140 88-121 63-76 55-85 8-16 17-36 2-16 0-2 2-3	FT% .737 .661 .650 .727 .829 .647 .500 .478 .333 .000 .667	REB 264 219 207 135 78 45 34 70 9 7 9 11	AVG 11.5 9.5 9.0 5.9 3.4 2.0 2.3 3.5 0.6 1.0 1.3	PF 67 64 75 62 42 49 11 32 12 4 5 4	PTS 614 309 275 222 167 131 38 49 22 8 2 2	AVG 26.7 13.4 12.0 9.7 7.3 5.9 2.5 2.4 1.6 1.1 0.3
1955-56 Overall: 18-5, ACC: 11 Player Rosenbluth, Lennie Brennan, Pete Quigg, Joe Vayda, Jerry Radovich, Tony Kearns, Tom Young, Bob Cunningham, Bob Rosemond, Ken Greene, Hilliard McCabe, Gerry Searcy, Roy UNC	23 23 23 23 23 25 25 20 15 7 7 7 8 23	No. 13 in media poll, FG 227-496 101-240 92-229 67-167 52-128 38-106 15-49 16-50 10-22 4-12 0-11 0-4 623-1515	No. 11 ii FG% .458 .421 .402 .401 .406 .358 .306 .320 .455 .333 .000 .000	n coaches poll FT 160-217 107-162 91-140 88-121 63-76 55-85 8-16 17-36 2-16 0-2 2-3 593-862	FT% .737 .661 .650 .727 .829 .647 .500 .478 .333 .000 .667 .688	REB 264 219 207 135 78 45 34 70 9 7	AVG 11.5 9.5 9.0 5.9 3.4 2.0 2.3 3.5 0.6 1.0 1.3 48.1	PF 67 64 75 62 42 49 11 32 12 4 5 4417	PTS 614 309 275 222 1839	AVG 26.7 13.4 12.0 9.7 7.3 5.9 2.5 2.4 1.6 1.1 0.3 80.0
1955-56 Overall: 18-5, ACC: 11 Player Rosenbluth, Lennie Brennan, Pete Quigg, Joe Vayda, Jerry Radovich, Tony Kearns, Tom Young, Bob Cunningham, Bob Rosemond, Ken Greene, Hilliard McCabe, Gerry Searcy, Roy	23 23 23 23 22 15 20 15 7 7 8	No. 13 in media poll, FG 227-496 101-240 92-229 67-167 52-128 38-106 15-49 16-50 10-22 4-12 0-11	No. 11 in FG% .458 .421 .402 .401 .406 .358 .306 .320 .455 .333 .000 .000	n coaches poll FT 160-217 107-162 91-140 88-121 63-76 55-85 8-16 17-36 2-16 0-2 2-3	FT% .737 .661 .650 .727 .829 .647 .500 .478 .333 .000 .667	REB 264 219 207 135 78 45 34 70 9 7 9 11	AVG 11.5 9.5 9.0 5.9 3.4 2.0 2.3 3.5 0.6 1.0 1.3	PF 67 64 75 62 42 49 11 32 12 4 5 4	PTS 614 309 275 222 167 131 38 49 22 8 2 2	AVG 26.7 13.4 12.0 9.7 7.3 5.9 2.5 2.4 1.6 1.1 0.3
1955-56 Overall: 18-5, ACC: 11 Player Rosenbluth, Lennie Brennan, Pete Quigg, Joe Vayda, Jerry Radovich, Tony Kearns, Tom Young, Bob Cunningham, Bob Rosemond, Ken Greene, Hilliard McCabe, Gerry Searcy, Roy UNC Opponents	23 23 23 23 23 25 25 20 15 7 7 7 8 23	No. 13 in media poll, FG 227-496 101-240 92-229 67-167 52-128 38-106 15-49 16-50 10-22 4-12 0-11 0-4 623-1515	No. 11 ii FG% .458 .421 .402 .401 .406 .358 .306 .320 .455 .333 .000 .000	n coaches poll FT 160-217 107-162 91-140 88-121 63-76 55-85 8-16 17-36 2-16 0-2 2-3 593-862	FT% .737 .661 .650 .727 .829 .647 .500 .478 .333 .000 .667 .688	REB 264 219 207 135 78 45 34 70 9 7	AVG 11.5 9.5 9.0 5.9 3.4 2.0 2.3 3.5 0.6 1.0 1.3 48.1	PF 67 64 75 62 42 49 11 32 12 4 5 4417	PTS 614 309 275 222 1839	AVG 26.7 13.4 12.0 9.7 7.3 5.9 2.5 2.4 1.6 1.1 0.3 80.0
1955-56 Overall: 18-5, ACC: 11 Player Rosenbluth, Lennie Brennan, Pete Quigg, Joe Vayda, Jerry Radovich, Tony Kearns, Tom Young, Bob Cunningham, Bob Rosemond, Ken Greene, Hilliard McCabe, Gerry Searcy, Roy UNC Opponents	1-3 (T-1st), N GP 23 23 23 23 23 22 15 20 15 7 7	No. 13 in media poll, FG 227-496 101-240 92-229 67-167 52-128 38-106 15-49 16-50 10-22 4-12 0-11 0-4 623-1515 569-1636	No. 11 ii FG% .458 .421 .402 .401 .358 .306 .320 .455 .333 .000 .000 .411	r coaches poll FT 160-217 107-162 91-140 88-121 63-76 55-85 8-16 17-36 2-16 0-2 2-3 2-3 593-862 495-747	FT% .737 .661 .650 .727 .829 .647 .500 .478 .333 .000 .667 .688	REB 264 219 207 135 78 45 34 70 9 7	AVG 11.5 9.5 9.0 5.9 3.4 2.0 2.3 3.5 0.6 1.0 1.3 48.1	PF 67 64 75 62 42 49 11 32 12 4 5 4417	PTS 614 309 275 222 1839	AVG 26.7 13.4 12.0 9.7 7.3 5.9 2.5 2.4 1.6 1.1 0.3 80.0
1955-56 Overall: 18-5, ACC: 11 Player Rosenbluth, Lennie Brennan, Pete Quigg, Joe Vayda, Jerry Radovich, Tony Kearns, Tom Young, Bob Cunningham, Bob Rosemond, Ken Greene, Hilliard McCabe, Gerry Searcy, Roy UNC Opponents 1956-57 Overall: 32-0, ACC: 14	-3 (T-1st), N GP 23 23 23 23 23 22 15 20 15 7 7 8 23 23	No. 13 in media poll, FG 227-496 101-240 92-229 67-167 52-128 38-106 15-49 16-50 10-22 4-12 0-11 0-4 623-1515 569-1636	No. 11 in FG% .458 .421 .402 .401 .406 .358 .306 .320 .455 .333 .000 .000 .411 .348	n coaches poll FT 160-217 107-162 91-140 88-121 63-76 55-85 8-16 17-36 2-16 0-2 2-3 2-3 593-862 495-747	FT% .737 .661 .650 .727 .829 .647 .500 .478 .333 .000 .667 .688 .663	REB 264 219 207 135 78 45 34 70 9 7 9 11 1106 991	AVG 11.5 9.5 9.0 5.9 3.4 2.0 2.3 3.5 0.6 1.0 1.3 1.4 48.1	PF 67 64 75 62 49 11 32 12 4 4 417 487	PTS 614 309 275 222 1839 1633	26.7 13.4 12.0 9.7 7.3 5.9 2.5 2.4 1.6 1.1 0.3 0.3 80.0 71.0
1955-56 Overall: 18-5, ACC: 11 Player Rosenbluth, Lennie Brennan, Pete Quigg, Joe Vayda, Jerry Radovich, Tony Kearns, Tom Young, Bob Cunningham, Bob Rosemond, Ken Greene, Hilliard McCabe, Gerry Searcy, Roy UNC Opponents 1956-57 Overall: 32-0, ACC: 14 Player	-3 (T-1st), N GP 23 23 23 23 22 15 20 15 7 7 8 23 23	No. 13 in media poll, FG 227-496 101-240 92-229 67-167 52-128 38-106 15-49 16-50 10-22 4-12 0-11 0-4 623-1515 569-1636	No. 11 in FG% .458 .421 .402 .401 .406 .358 .306 .320 .455 .333 .000 .000 .411 .348	n coaches poll FT 160-217 107-162 91-140 88-121 63-76 55-85 8-16 17-36 2-16 0-2 2-3 2-3 593-862 495-747	FT% .737 .661 .650 .727 .829 .647 .500 .478 .333 .000 .667 .668 .663	REB 264 219 207 135 78 45 34 70 9 11 1106 991	AVG 11.5 9.5 9.0 5.9 3.4 2.0 2.3 3.5 0.6 1.0 1.3 1.4 43.1	PF 67 64 75 62 42 49 11 32 12 4 5 4417 487	PTS 614 309 275 222 167 131 38 49 22 8 2 2 1839 1633	AVG 26.7 13.4 12.0 9.7 7.3 5.9 2.5 2.4 1.6 1.1 0.3 80.0 71.0
1955-56 Overall: 18-5, ACC: 11 Player Rosenbluth, Lennie Brennan, Pete Quigg, Joe Vayda, Jerry Radovich, Tony Kearns, Tom Young, Bob Cunningham, Bob Cunningham, Bob Rosemond, Ken Greene, Hilliard McCabe, Gerry Searcy, Roy UNC Opponents 1956-57 Overall: 32-0, ACC: 14 Player Rosenbluth, Lennie	-3 (T-1st), N GP 23 23 23 23 23 22 15 20 15 7 7 7 8 23 23 23 22 15 20 15 20 15 20 15 20 32 32 32 32 32 32 32 32 32 32 32 32 32	No. 13 in media poll, FG 227-496 101-240 92-229 67-167 52-128 38-106 15-49 16-50 10-22 4-12 0-11 0-4 623-1515 569-1636 CAA Champion, No. 1 i FG 306-632	No. 11 in mer FG%. 4484	n coaches poll FT 160-217 107-162 91-140 88-121 63-76 55-85 8-16 17-36 2-16 0-2 2-3 2-3 593-862 495-747 dia and coaches polls FT 285-376	FT% .737 .661 .650 .727 .829 .647 .500 .478 .333 .000 .667 .688 .663	REB 264 219 207 135 78 45 34 70 9 11 1106 991	AVG 11.5 9.5 9.0 5.9 3.4 2.0 2.3 3.5 0.6 1.0 1.3 1.4 48.1	PF 67 64 75 62 42 49 11 32 12 4 417 487	PTS 614 309 275 222 1839 1633	AVG 26.7 13.4 12.0 9.7 7.3 5.9 2.5 2.4 1.6 1.1 0.3 80.0 71.0
1955-56 Overall: 18-5, ACC: 11 Player Rosenbluth, Lennie Brennan, Pete Quigg, Joe Vayda, Jerry Radovich, Tony Kearns, Tom Young, Bob Cunningham, Bob Rosemond, Ken Greene, Hilliard McCabe, Gerry Searcy, Roy UNC Opponents 1956-57 Overall: 32-0, ACC: 14 Player	-3 (T-1st), N GP 23 23 23 23 22 15 20 15 7 7 8 23 23	No. 13 in media poll, FG 227-496 101-240 92-229 67-167 52-128 38-106 15-49 16-50 10-22 4-12 0-11 0-4 623-1515 569-1636	No. 11 in FG% .458 .421 .402 .401 .406 .358 .306 .320 .455 .333 .000 .000 .411 .348	n coaches poll FT 160-217 107-162 91-140 88-121 63-76 55-85 8-16 17-36 2-16 0-2 2-3 2-3 593-862 495-747	FT% .737 .661 .650 .727 .829 .647 .500 .478 .333 .000 .667 .668 .663	REB 264 219 207 135 78 45 34 70 9 11 1106 991	AVG 11.5 9.5 9.0 5.9 3.4 2.0 2.3 3.5 0.6 1.0 1.3 1.4 48.1 43.1	PF 67 64 75 62 49 11 32 12 4 417 487 PF 78 99	PTS 614 309 275 222 167 131 38 49 22 8 2 1839 1633	26.7 13.4 12.0 9.7 7.3 5.9 2.5 2.4 1.6 0.3 0.3 80.0 71.0
1955-56 Overall: 18-5, ACC: 11 Player Rosenbluth, Lennie Brennan, Pete Quigg, Joe Vayda, Jerry Radovich, Tony Kearns, Tom Young, Bob Cunningham, Bob Rosemond, Ken Greene, Hilliard McCabe, Gerry Searcy, Roy UNC Opponents 1956-57 Overall: 32-0, ACC: 14 Player Rosenbluth, Lennie Brennan, Pete Kearns, Tom Quigg, Joe	-3 (T-1st), N GP 23 23 23 23 22 15 20 15 7 7 8 23 23 22 15 20 0 15 7 7 8 23 23 23 20 20 15 7 7 7 8 8 23 23 20 20 20 20 20 20 20 20 20 20 20 20 20	No. 13 in media poll, FG 227-496 101-240 92-229 67-167 52-128 38-106 15-49 16-50 10-22 4-12 0-11 0-4 623-1515 569-1636 CAA Champion, No. 1 i FG 306-632 143-363 138-318 111-256	No. 11 in FG% .458 .421 .402 .401 .358 .306 .320 .455 .333 .000 .001 .348 .484 .394 .434 .434	n coaches poll FT 160-217 107-162 91-140 88-121 63-76 55-85 8-16 17-36 2-16 0-2 2-3 2-3 593-862 495-747 dia and coaches polls FT 285-376 185-262 135-190 97-135	FT% .737 .661 .650 .727 .661 .500 .478 .333 .000 .667 .688 .663 .FT% .758 .706 .711 .719	REB 264 219 207 135 78 45 34 70 9 7 9 11 1106 991 REB 280 332 100 268	AVG 11.5 9.5 9.0 5.9 3.4 2.0 2.3 3.5 0.6 1.0 1.3 1.4 43.1 43.1 43.1	PF 67 64 75 62 42 49 11 32 12 4 5 7 487 PF 78 99 82 89	PTS 614 309 275 222 167 131 38 49 22 8 2 2 1839 1633	AVG 26.7 13.4 12.0 9.7 7.3 5.9 2.5 2.4 1.6 1.1 0.3 80.0 71.0 AVG 28.0 14.7 12.8 10.3
1955-56 Overall: 18-5, ACC: 11 Player Rosenbluth, Lennie Brennan, Pete Quigg, Joe Vayda, Jerry Radovich, Tony Kearns, Tom Young, Bob Cunningham, Bob Rosemond, Ken Greene, Hilliard McCabe, Gerry Searcy, Roy UNC Opponents 1956-57 Overall: 32-0, ACC: 14 Player Rosenbluth, Lennie Brennan, Pete Kearns, Tom Quigg, Joe Cunningham, Bob	-3 (T-1st), N GP 23 23 23 23 22 15 20 15 7 7 8 23 23 23 22 15 20 15 20 32 32 32 33 23 32 31 32 31 32 32 32 32 32 32 32 32 32 32 32 32 32	No. 13 in media poll, FG 227-496 101-240 92-229 67-167 52-128 38-106 15-49 16-50 10-22 4-12 0-11 0-4 623-1515 569-1636 CAA Champion, No. 1 FG 306-632 143-363 138-318 111-256 87-223	No. 11 in FG% .458 .421 .402 .401 .406 .358 .306 .320 .000 .411 .348 in in mee FG% .484 .394 .434 .434	n coaches poll FT 160-217 107-162 91-140 88-121 63-76 55-85 8-16 17-36 2-16 0-2 2-3 2-3 593-862 495-747 dia and coaches polls FT 285-376 185-262 135-190 97-135 55-92	FT% .737 .661 .650 .727 .829 .647 .500 .478 .333 .000 .667 .688 .663 FT% .758 .706 .711 .719 .598	REB 264 219 207 135 78 45 34 70 9 11 1106 991 REB 280 332 100 268 214	AVG 11.5 9.5 9.0 5.9 3.4 2.0 2.3 3.5 0.6 1.0 1.3 1.4 48.1 43.1	PF 67 64 75 62 42 49 11 32 12 4 55 4 417 487 PF 78 99 82 89 111	PTS 614 309 275 222 167 131 38 49 222 8 22 1839 1633	AVG 26.7 13.4 12.0 9.7 7.3 5.9 2.5 2.4 1.6 1.1 0.3 80.0 71.0 AVG 28.0 14.7 12.8 10.3 7.2
1955-56 Overall: 18-5, ACC: 11 Player Rosenbluth, Lennie Brennan, Pete Quigg, Joe Vayda, Jerry Radovich, Tony Kearns, Tom Young, Bob Cunningham, Bob Rosemond, Ken Greene, Hilliard McCabe, Gerry Searcy, Roy UNC Opponents 1956-57 Overall: 32-0, ACC: 14 Player Rosenbluth, Lennie Brennan, Pete Kearns, Tom Quigg, Joe Cunningham, Bob Radovich, Tony	H-3 (T-1st), N GP 23 23 23 23 23 22 15 20 15 7 7 7 8 23 23 23 23 23 23 23 23 23 23 23 23 23	No. 13 in media poll, FG 227-496 101-240 92-229 67-167 52-128 38-106 15-49 16-50 10-22 4-12 0-11 0-4 623-1515 569-1636 CAA Champion, No. 1 i FG 306-632 143-363 138-318 111-256 87-223 21-40	No. 11 in FG% .458 .421 .402 .401 .358 .306 .320 .455 .333 .000 .000 .411 .348 .434 .394 .434 .434 .390 .525	n coaches poll FT 160-217 107-162 91-140 88-121 63-76 55-85 8-16 17-36 2-16 0-2 2-3 2-3 593-862 495-747 dia and coaches polls FT 285-376 185-262 135-190 97-135 55-92 20-26	FT% .737 .661 .650 .727 .500 .478 .333 .000 .667 .688 .663 FT% .758 .706 .711 .719 .598	REB 264 219 207 135 78 45 34 70 9 11 1106 991 REB 280 332 100 268 214 29	AVG 11.5 9.5 9.0 5.9 3.4 2.0 2.3 3.5 0.6 1.0 1.3 1.4 48.1 43.1 43.1 8.8	PF 67 64 75 62 42 49 11 32 12 4 417 487 PF 78 99 82 89 111 27	PTS 614 309 275 222 167 131 38 49 22 8 2 1839 1633	AVG 26.7 13.4 12.0 9.7 7.3 5.9 2.5 2.4 1.6 1.1 0.3 0.3 80.0 71.0 AVG 28.0 14.7 12.8 10.3 7.2 3.9
1955-56 Overall: 18-5, ACC: 11 Player Rosenbluth, Lennie Brennan, Pete Quigg, Joe Vayda, Jerry Radovich, Tony Kearns, Tom Young, Bob Cunningham, Bob Rosemond, Ken Greene, Hilliard McCabe, Gerry Searcy, Roy UNC Opponents 1956-57 Overall: 32-0, ACC: 14 Player Rosenbluth, Lennie Brennan, Pete Kearns, Tom Quigg, Joe Cunningham, Bob Radovich, Tony Young, Bob	H-3 (T-1st), N GP 23 23 23 23 23 22 15 20 15 7 7 7 8 23 23 23 25 20 15 20 15 20 15 20 15 20 32 32 32 32 32 32 32 32 32 32 32 32 32	No. 13 in media poll, FG 227-496 101-240 92-229 67-167 52-128 38-106 15-49 16-50 10-22 4-12 0-11 0-4 623-1515 569-1636 CAA Champion, No. 1 in FG 306-632 143-363 138-318 111-256 87-223 21-40 11-43	No. 11 in FG% .458 .421 .402 .401 .358 .306 .320 .455 .333 .000 .000 .411 .348 in in med FG% .484 .434 .434 .394 .525 .256	n coaches poll FT 160-217 107-162 91-140 88-121 63-76 55-85 8-16 17-36 2-16 0-2 2-3 2-3 593-862 495-747 dia and coaches polls FT 285-376 185-262 135-190 97-135 55-92 20-26 7-13	FT% .737 .661 .650 .727 .829 .647 .500 .478 .333 .000 .667 .688 .663 FT% .758 .706 .711 .719 .598 .769	REB 264 219 207 135 78 45 34 70 9 7 11 1106 991 REB 280 332 100 268 214 29 32	AVG 11.5 9.5 9.0 5.9 3.4 2.0 2.3 3.5 0.6 1.0 1.3 1.4 48.1 43.1 43.1 8.7 6.6 1.8 2.1	PF 67 64 75 62 49 11 32 12 4 417 487 PF 78 99 82 89 111 27 32	PTS 614 309 275 222 167 131 38 49 22 8 2 1839 1633 PTS 897 471 411 319 229 62 29	AVG 26.7 13.4 12.0 9.7 7.3 5.9 2.5 2.4 1.6 1.1 0.3 0.3 80.0 71.0 AVG 28.0 14.7 12.8 10.3 7.2 3.9 1.9
1955-56 Overall: 18-5, ACC: 11 Player Rosenbluth, Lennie Brennan, Pete Quigg, Joe Vayda, Jerry Radovich, Tony Kearns, Tom Young, Bob Cunningham, Bob Rosemond, Ken Greene, Hilliard McCabe, Gerry Searcy, Roy UNC Opponents 1956-57 Overall: 32-0, ACC: 14 Player Rosenbluth, Lennie Brennan, Pete Kearns, Tom Quigg, Joe Cunningham, Bob Radovich, Tony Young, Bob Rosemond, Ken	H-3 (T-1st), N GP 23 23 23 23 22 15 20 15 7 7 8 23 23 23 29 15 7 7 8 8 32 32 32 32 32 32 32 32 32 32 32 32 32	No. 13 in media poll, FG 227-496 101-240 92-229 67-167 52-128 38-106 15-49 16-50 10-22 4-12 0-11 0-4 623-1515 569-1636 243-363 138-318 111-256 87-223 21-40 11-43 6-15	No. 11 in FG% .458 .421 .402 .401 .406 .358 .306 .320 .455 .333 .000 .000 .411 .348 in in med FG% .484 .394 .434 .434 .390 .525 .256	n coaches poll FT 160-217 107-162 91-140 88-121 63-76 55-85 8-16 17-36 2-16 0-2 2-3 2-3 593-862 495-747 dia and coaches polls FT 285-376 185-262 135-190 97-135 55-92 20-26 7-13 5-9	FT% .737 .661 .650 .727 .829 .647 .500 .478 .333 .000 .667 .668 .663 FT% .758 .706 .711 .719 .598 .769 .538	REB 264 219 207 135 78 45 34 70 9 7 11 1106 991 REB 280 332 100 268 214 29 32	AVG 11.5 9.5 9.0 5.9 3.4 2.0 2.3 3.5 0.6 1.0 1.3 1.4 48.1 43.1 8.7 6.6 1.8 2.1 0.6	PF 67 64 75 62 42 49 11 32 12 4 5 78 99 82 89 111 27 32 9	PTS 614 309 275 222 167 131 38 49 22 8 2 2 1839 1633 PTS 897 471 411 319 229 62 29	AVG 26.7 13.4 12.0 9.7 7.3 5.9 2.5 2.4 1.6 1.1 0.3 0.3 80.0 71.0 AVG 28.0 14.7 12.8 10.3 7.2 3.9 1.9
1955-56 Overall: 18-5, ACC: 11 Player Rosenbluth, Lennie Brennan, Pete Quigg, Joe Vayda, Jerry Radovich, Tony Kearns, Tom Young, Bob Cunningham, Bob Rosemond, Ken Greene, Hilliard McCabe, Gerry Searcy, Roy UNC Opponents 1956-57 Overall: 32-0, ACC: 14 Player Rosenbluth, Lennie Brennan, Pete Kearns, Tom Quigg, Joe Cunningham, Bob Radovich, Tony Young, Bob Rosemond, Ken Lotz, Danny	H-3 (T-1st), N GP 23 23 23 23 22 15 20 15 7 7 8 23 23 23 29 15 7 7 8 8 32 32 32 32 32 32 32 32 32 32 32 32 32	No. 13 in media poll, FG 227-496 101-240 92-229 67-167 52-128 38-106 15-49 16-50 10-22 4-12 0-11 0-4 623-1515 569-1636 CAA Champion, No. 1 i FG 306-632 143-363 138-318 111-256 87-223 21-40 11-43 6-15 7-20	No. 11 in F6% .458 .421 .402 .401 .406 .358 .306 .320 .000 .411 .348 in in med F6% .484 .394 .434 .434 .390 .525 .256 .400 .350	n coaches poll FT 160-217 107-162 91-140 88-121 63-76 55-85 8-16 17-36 2-16 0-2 2-3 2-3 593-862 495-747 dia and coaches polls FT 285-376 185-262 135-190 97-135 55-92 20-26 7-13 5-93	FT% .737 .661 .650 .727 .661 .500 .478 .333 .000 .667 .688 .663 .758 .706 .711 .719 .598 .769 .538 .556 .391	REB 264 219 207 135 78 45 34 70 9 11 1106 991 REB 280 332 100 268 214 29 32 9	AVG 11.5 9.5 9.0 5.9 3.4 2.0 2.3 3.5 0.6 1.0 1.3 1.4 43.1 43.1 43.1 8.8 10.4 3.1 8.7 6.6 1.8 2.1 6.6 1.8 2.1 6.6 1.8	PF 67 64 75 62 42 49 11 32 12 4 5 47 487 PF 78 99 82 89 111 27 32 9 29	PTS 614 309 275 222 167 131 38 49 22 8 2 2 1839 1633 PTS 897 471 411 319 229 62 29 177	AVG 26.7 13.4 12.0 9.7 7.3 5.9 2.5 2.4 1.6 1.1 0.3 80.0 71.0 AVG 28.0 14.7 12.8 10.3 7.2 3.9 1.1 0.9
1955-56 Overall: 18-5, ACC: 11 Player Rosenbluth, Lennie Brennan, Pete Quigg, Joe Vayda, Jerry Radovich, Tony Kearns, Tom Young, Bob Cunningham, Bob Rosemond, Ken Greene, Hilliard McCabe, Gerry Searcy, Roy UNC Opponents 1956-57 Overall: 32-0, ACC: 14 Player Rosenbluth, Lennie Brennan, Pete Kearns, Tom Quigg, Joe Cunningham, Bob Radovich, Tony Young, Bob Rosemond, Ken Lotz, Danny Holland, Gehrmann	H-3 (T-1st), N GP 23 23 23 23 23 22 15 20 15 7 7 7 8 23 23 23 23 23 23 23 23 23 23 23 23 23	No. 13 in media poll, FG 227-496 101-240 92-229 67-167 52-128 38-106 15-49 16-50 10-22 4-12 0-11 0-4 623-1515 569-1636 138-318 111-256 87-223 21-40 11-43 6-15 7-20 4-8	No. 11 in FG% .458 .421 .402 .401 .358 .306 .320 .000 .411 .348 .434 .434 .434 .434 .439 .525 .256 .400 .350 .500	n coaches poll FT 160-217 107-162 91-140 88-121 63-76 55-85 8-16 17-36 2-16 0-2 2-3 2-3 593-862 495-747 dia and coaches polls FT 285-376 185-262 135-190 97-135 55-92 20-26 7-13 5-9 9-23	FT% .737 .661 .650 .727 .829 .647 .500 .478 .333 .000 .667 .688 .663 FT% .758 .706 .711 .719 .598 .769 .538 .556 .391	REB 264 219 207 135 78 45 34 70 9 11 1106 991 REB 280 332 100 268 214 29 32 9 39 39	AVG 11.5 9.5 9.0 5.9 3.4 2.0 2.3 3.5 1.0 1.3 1.4 48.1 43.1 43.1 8.7 6.6 1.8 2.1 0.5	PF 67 64 75 62 42 49 11 32 12 4 417 487 PF 78 99 82 89 111 27 32 9 29 5	PTS 614 309 275 222 167 131 38 49 22 8 2 1839 1633 PTS 897 471 411 319 229 62 29 17 23	AVG 26.7 13.4 12.0 9.7 7.3 5.9 2.5 2.4 1.6 1.1 0.3 0.3 80.0 71.0 AVG 28.0 14.7 12.8 10.3 7.2 3.9 1.9 1.1 0.9 0.7
1955-56 Overall: 18-5, ACC: 11 Player Rosenbluth, Lennie Brennan, Pete Quigg, Joe Vayda, Jerry Radovich, Tony Kearns, Tom Young, Bob Cunningham, Bob Rosemond, Ken Greene, Hilliard McCabe, Gerry Searcy, Roy UNC Opponents 1956-57 Overall: 32-0, ACC: 14 Player Rosenbluth, Lennie Brennan, Pete Kearns, Tom Quigg, Joe Cunningham, Bob Radovich, Tony Young, Bob Rosemond, Ken Lotz, Danny Holland, Gehrmann Searcy, Roy	H-3 (T-1st), N GP 23 23 23 23 23 22 15 20 15 7 7 7 8 23 23 23 23 23 25 15 20 15 20 15 7 7 7 8 23 23 23 23 23 23 23 23 23 23 23 23 23	No. 13 in media poll, FG 227-496 101-240 92-229 67-167 52-128 38-106 15-49 16-50 10-22 4-12 0-11 0-4 623-1515 569-1636 CAA Champion, No. 1 FG 306-632 143-363 138-318 111-256 87-223 21-40 11-43 6-15 7-20 4-8 8 0-3	No. 11 in FG% .458 .421 .402 .401 .358 .306 .320 .455 .333 .000 .000 .411 .348 .394 .434 .394 .434 .394 .525 .256 .400 .500 .500 .000	n coaches poll FT 160-217 107-162 91-140 88-121 63-76 55-85 8-16 17-36 2-16 0-2 2-3 2-3 593-862 495-747 dia and coaches polls FT 285-376 185-262 135-190 97-135 55-92 20-26 7-13 5-9 9-23 0-1 4-5	FT% .737 .661 .650 .727 .829 .647 .500 .478 .333 .000 .667 .688 .663 FT% .758 .706 .711 .719 .598 .769 .538 .556 .391 .000 .800	REB 264 219 207 135 78 45 34 70 9 7 11 1106 991 REB 280 332 100 268 214 29 32 9 39 6 11	AVG 11.5 9.5 9.0 5.9 3.4 2.0 2.3 3.5 0.6 1.0 1.3 1.4 48.1 43.1 8.7 6.6 1.8 2.1 0.6 1.8 2.1	PF 67 64 75 62 49 11 32 12 4 417 487 PF 78 99 82 89 111 27 32 9 29 5 5	PTS 614 309 275 222 167 131 38 49 22 8 2 1839 1633 PTS 897 471 411 319 229 62 29 177 23 8	AVG 26.7 13.4 12.0 9.7 7.3 5.9 2.5 2.4 1.6 1.1 0.3 0.3 80.0 71.0 AVG 28.0 14.7 12.8 10.3 7.2 3.9 1.9 1.1 0.9 0.7 0.4
1955-56 Overall: 18-5, ACC: 11 Player Rosenbluth, Lennie Brennan, Pete Quigg, Joe Vayda, Jerry Radovich, Tony Kearns, Tom Young, Bob Cunningham, Bob Rosemond, Ken Greene, Hilliard McCabe, Gerry Searcy, Roy UNC Opponents 1956-57 Overall: 32-0, ACC: 14 Player Rosenbluth, Lennie Brennan, Pete Kearns, Tom Quigg, Joe Cunningham, Bob Radovich, Tony Young, Bob Rosemond, Ken Lotz, Danny Holland, Gehrmann Searcy, Roy Hathaway, Bill	H-3 (T-1st), N GP 23 23 23 23 23 22 15 20 15 7 7 7 8 23 23 23 23 23 25 15 20 15 20 15 20 15 20 15 20 15 20 15 20 15 20 15 20 15 20 15 20 15 20 20 32 32 32 32 32 32 32 32 32 32 32 32 32	No. 13 in media poll, FG 227-496 101-240 92-229 67-167 52-128 38-106 15-49 16-50 10-22 4-12 0-11 0-4 623-1515 569-1636 2AA Champion, No. 1 i FG 306-632 143-363 138-318 111-256 87-223 21-40 11-43 6-15 7-20 4-8 0-3 16-48	No. 11 in FG% .458 .421 .402 .401 .406 .358 .306 .320 .455 .333 .000 .000 .411 .348 in in med FG% .484 .434 .434 .394 .434 .394 .525 .256 .400 .350 .500 .000 .333	n coaches poll FT 160-217 107-162 91-140 88-121 63-76 55-85 8-16 17-36 2-16 0-2 2-3 2-3 593-862 495-747 dia and coaches polls FT 285-376 185-262 135-190 97-135 55-92 20-26 7-13 5-9 9-23 0-1 4-5 10-24	FT% .737 .661 .650 .727 .829 .647 .500 .478 .333 .000 .667 .688 .663 FT% .758 .706 .711 .719 .598 .769 .538 .556 .391 .000 .416	REB 264 219 207 135 78 45 34 70 9 7 11 1106 991 REB 280 332 100 268 214 29 32 9 39 6 11 17 75	AVG 11.5 9.5 9.0 5.9 3.4 2.0 2.3 3.5 0.6 1.0 1.3 1.4 48.1 43.1 8.7 6.6 1.8 2.1 0.6 1.6 0.5 0.6	PF 67 64 75 62 49 11 32 12 4 5 44 17 487 PF 78 99 82 89 111 27 32 9 29 5 5 10	PTS 614 309 275 222 167 131 38 49 22 8 2 1839 1633 PTS 897 471 411 319 229 62 29 177 23 8 44	AVG 26.7 13.4 12.0 9.7 7.3 5.9 2.5 2.4 1.6 0.3 0.3 80.0 71.0 AVG 28.0 14.7 12.8 10.3 7.2 3.9 1.9 1.1 0.9 0.7 0.4 2.8
1955-56 Overall: 18-5, ACC: 11 Player Rosenbluth, Lennie Brennan, Pete Quigg, Joe Vayda, Jerry Radovich, Tony Kearns, Tom Young, Bob Cunningham, Bob Rosemond, Ken Greene, Hilliard McCabe, Gerry Searcy, Roy UNC Opponents 1956-57 Overall: 32-0, ACC: 14 Player Rosenbluth, Lennie Brennan, Pete Kearns, Tom Quigg, Joe Cunningham, Bob Radovich, Tony Young, Bob Rosemond, Ken Lotz, Danny Holland, Gehrmann Searcy, Roy Hathaway, Bill Groll, Stan	H-3 (T-1st), N GP 23 23 23 23 22 15 20 15 7 7 8 23 23 23 29 15 7 7 8 8 32 32 32 32 32 32 32 32 32 32 32 32 32	No. 13 in media poll, FG 227-496 101-240 92-229 67-167 52-128 38-106 15-49 16-50 10-22 4-12 0-11 0-4 623-1515 569-1636 CAA Champion, No. 1 i FG 306-632 143-363 138-318 111-256 87-223 21-40 11-43 6-15 7-20 4-8 0-3 16-48 10-27	No. 11 in F6% .458 .421 .402 .401 .406 .358 .306 .320 .000 .411 .348 in in met F6% .484 .394 .434 .434 .390 .525 .256 .400 .350 .500 .000 .333 .370	n coaches poll FT 160-217 107-162 91-140 88-121 63-76 55-85 8-16 17-36 2-16 0-2 2-3 2-3 593-862 495-747 dia and coaches polls FT 285-376 185-262 135-190 97-135 55-92 20-26 7-13 5-9 9-23 0-1 4-5 10-24	FT% .737 .661 .650 .727 .500 .478 .333 .000 .667 .668 .663 FT% .758 .706 .711 .719 .598 .769 .538 .556 .391 .000 .800 .800 .416 .556	REB 264 219 207 135 78 45 34 70 9 11 1106 991 REB 280 332 100 268 214 29 32 9 39 6 11 755	AVG 11.5 9.0 5.9 3.4 2.0 2.3 3.5 0.6 1.0 1.3 1.4 43.1 43.1 AVG 8.8 10.4 3.1 8.7 6.6 1.8 2.1 0.6 0.5 1.0 1.8 2.1 1.8 2.1 2.1 2.1 2.1 2.1 2.1 2.1 2.1 2.1 2.1	PF 67 64 42 49 11 32 4 5 447 487 PF 78 99 82 89 111 27 32 9 29 5 5 5 10 10	PTS 614 309 275 222 167 131 38 49 22 8 2 1839 1633 PTS 897 471 411 319 229 62 29 17 23 8 8 44 42	AVG 26.7 13.4 12.0 9.7 7.3 5.9 2.5 2.4 1.6 1.1 0.3 80.0 71.0 4VG 28.0 14.7 12.8 10.3 7.2 3.9 1.9 1.1 0.9 0.7 0.4 2.8 2.1
1955-56 Overall: 18-5, ACC: 11 Player Rosenbluth, Lennie Brennan, Pete Quigg, Joe Vayda, Jerry Radovich, Tony Kearns, Tom Young, Bob Cunningham, Bob Rosemond, Ken Greene, Hilliard McCabe, Gerry Searcy, Roy UNC Opponents 1956-57 Overall: 32-0, ACC: 14 Player Rosenbluth, Lennie Brennan, Pete Kearns, Tom Quigg, Joe Cunningham, Bob Radovich, Tony Young, Bob Rosemond, Ken Lotz, Danny Holland, Gehrmann Searcy, Roy Hathaway, Bill	H-3 (T-1st), N GP 23 23 23 23 23 22 15 20 15 7 7 7 8 23 23 23 23 23 25 15 20 15 20 15 20 15 20 15 20 15 20 15 20 15 20 15 20 15 20 15 20 15 20 20 32 32 32 32 32 32 32 32 32 32 32 32 32	No. 13 in media poll, FG 227-496 101-240 92-229 67-167 52-128 38-106 15-49 16-50 10-22 4-12 0-11 0-4 623-1515 569-1636 2AA Champion, No. 1 i FG 306-632 143-363 138-318 111-256 87-223 21-40 11-43 6-15 7-20 4-8 0-3 16-48	No. 11 in FG% .458 .421 .402 .401 .406 .358 .306 .320 .455 .333 .000 .000 .411 .348 in in med FG% .484 .434 .434 .394 .434 .394 .525 .256 .400 .350 .500 .000 .333	n coaches poll FT 160-217 107-162 91-140 88-121 63-76 55-85 8-16 17-36 2-16 0-2 2-3 2-3 593-862 495-747 dia and coaches polls FT 285-376 185-262 135-190 97-135 55-92 20-26 7-13 5-9 9-23 0-1 4-5 10-24	FT% .737 .661 .650 .727 .829 .647 .500 .478 .333 .000 .667 .688 .663 FT% .758 .706 .711 .719 .598 .769 .538 .556 .391 .000 .416	REB 264 219 207 135 78 45 34 70 9 7 11 1106 991 REB 280 332 100 268 214 29 32 9 39 6 11 17 75	AVG 11.5 9.5 9.0 5.9 3.4 2.0 2.3 3.5 0.6 1.0 1.3 1.4 48.1 43.1 43.1 8.8 10.4 3.1 8.7 6.6 1.8 2.1 0.5 1.0 5.7 6.6 1.0 5.7 6.6 1.0 5.7 6.6 6.6 6.6 6.6 6.6 6.6 6.6 6.6 6.6 6	PF 67 64 75 62 49 11 32 12 4 417 487 PF 78 99 82 89 111 27 32 9 29 5 5 10	PTS 614 309 275 222 167 131 38 49 22 8 2 1839 1633 PTS 897 471 411 319 229 62 29 177 23 8 44	AVG 26.7 13.4 12.0 9.7 7.3 5.9 2.5 2.4 1.6 6 1.1 0.3 0.3 80.0 71.0 AVG 28.0 14.7 12.8 10.3 7.2 2 3.9 1.9 1.1 0.9 0.7 0.4 2.8

	23			664-1497 549-1381	.444 .398	437-651 414-605	.671 .684			1148 922	49.9 40.1	429 450					1765 1512	76. 65.
Team UNC	22			CC4 1407	444	407.054	671			154	40.0	400					1705	70
Callahan, Peppy	1			0-0	-	0-2	.000			0	0.0	0					0	0.0
Jones, Harry	10			2-5	.400	0-5	.000			8	0.8	9					4	0.4
Conlon, Marty	8			2-6	.333	0-0	-			4	0.5	1					4	0.5
Krause, Dieter	11			3-10	.300	3-10	.300			21	1.9	13					9	0.8
Brown, Lou	3			2-7	.286	0-0	-			3	1.0	3					4	1.3
Walsh, Donnie	18			24-62	.387	9-22	.409			26	1.4	27					57	3.2
McComb, Ken	15			25-49	.510	4-20	.200			62	4.1	43					54	3.6
Poteet, Yogi	21			35-81	.432	10-20	.500			23	1.1	37					80	3.8
Repley, Dick Brown, Larry	18			28-54	.519	25-34	.735			28	7.0	37					81	4.5
Hudock, Jim Kepley, Dick	23			95-189 81-196	.503	78-115 41-58	.678 .707			189 162	8.2	69 78					268 203	11.7
Moe, Doug Hudock, Jim	23			163-401	.406	143-207	.691			321	14.0	58					469	20.4
Larese, York	23			204-437	.467	124-158	.785			147	6.4	61					532	23.
Player	GP	ι,, πο. ς	, III IIIC	FG	FG%	FT	FT%			REB	AVG	PF 6.1					PTS	AV
1960-61 Overall: 19-4, ACC: 12	-2 (16	t) No F	in me	oll and No	6 in co	ches nolls												
Opponents	24			531-1415	.375	432-634	.681			1019	42.5	471					1494	62
UNC	24			606-1467	.413	542-715	.758			1101	45.9	463					1754	73.
Team				J 11	,5	10-13	.007			151	0.0	10					10	
Crotty, John	21			3-11	.273	10-15	.667			12	0.6	16					16	0.
Poteet, Yogi	15			5-11	.455	2-5	.400			6	0.4	9					12	0.
Poole, Grey	18			6-23	.261	6-10	.600			35	1.9	20					18	1.
Brown, Lou	19			11-20	.550	5-8	.625			11	0.6	12					27	1.
Walsh, Donnie	22			15-40	.469	8-18	.444			10	0.5	12					38	1.
Donohue, Jim Hudock, Jim	21			13-40	.343	13-32	.542			83 38	1.8	24					39	3. 1.
Stanley, Ray	24			77-174 24-70	.443	64-84 23-32	.762 .719			156 83	6.5 3.5	85 54					218 71	9. 3.
Salz, Harvey	23			77 174	.410	99-129	.767			156	2.7	56 85					299	13
Larese, York	24			123-310	.397	131-151	.868			132	5.5	69					377	15
Moe, Doug	12			60-144	.417	82-113	.726			135	11.3	36					202	16
Shaffer, Lee	24			169-388	.436	99-126	.786			269	11.2	70					437	18.
Overall: 18-6, ACC: 12 Player	GP	lst), No	. 14 in	FG	FG%	FT	FT%			REB	AVG	PF					PTS	A۱
1959-60	_5			32, 1000	.555	370 330	.021			0		-550					.020	55
Opponents	25			627-1606	.390	375-598	.627			1113	44.5	500	012				1629	65.
UNC	2 5	10	۷.۵	648-1509	.429	501- 724	.692			11 32	45.3	4 444	312				1797	71.
Poole, Grey	8	18	2.3		1.000		1.000			3	0.0	4	0				6	0.
Crotty, John Holland, Gehrmann	16 8	63 15	3.9	4-8 1-3	.500	4-10	.400 1.000			0	0.4	14	2				12	0
Donohue, Jim										7	0.8						18	1
Brown, Lou	11	58	5.3	5-19	.263	8-16	.500			9		8	4					
Stanley, Ray	23 18	254 91	11.0 5.1	17-64 12-22	.266	25-35 14-23	.714			57 13	2.5	15	16 7				59 38	2
Lotz, Danny	25		12.3	25-78	.321	24-38	.631			74	3.0	48 28	10				74	3. 2.
Kepley, Dick	25	796		99-224	.442	63-95	.663			183	7.3	58	38				265	10.
Salz, Harvey	25		36.0	106-253	.419	83-111	.747			110	4.4	61	64				297	11.
Moe, Doug	25	846		106-265	.400	104-164	.634			179	7.2	74	67				316	12.
Shaffer, Lee	25		32.8	128-273	.469	74-96	.770			178	7.1	59	30				330	13.
Larese, York	25	854		141-310	.455	96-132	.727			128	5.1	76	73				378	15.
Player	GP	MIN	AVE	FG	FG%	FT	FT%			REB	AVG	PF	A				PTS	AV
	-2 (T-1	st), NC	AA Firs	st Round, No	. 9 in m	dia and No. 6 in coaches polls												
1958-59																		
UNC Opponents	26 26			642-1621 605-1563	.396 .387	583-840 478-699	.694 .684			1157 1061	44.5 40.8	493 565					1867 1688	71. 64.
Poole, Grey	12			0-4	.000	0-1	.000			2	0.1	2					0	0.
Crotty, John	18			8-17	.471	13-20	.650			11	0.6	18					29	1.
Searcy, Roy	16			7-22	.318	7-12	.583			17	1.1	13					21	1.
Lotz, Danny	18			5-21	.238	8-15	.533			30	1.7	20					18	1.
Stanley, Ray	21			19-46	.413	11-20	.550			31	1.5	29					49	2.
Kepley, Dick	26			44-137	.321	37-50	.740			153	5.9	52					125	4.
Cunningham, Bob	26			50-160	.313	31-52	.596			126	4.8	77					131	5.
Salz, Harvey	26			103-258	.399	64-84	.761			100	3.8	58					266	10.
Shaffer, Lee	26			103-240	.429	80-108	.731			159	6.1	70					286	11.
Kearns, Tom	26			135-328	.412	118-188	.627			93	3.6	71					388	14.
	26			170-388	.438	214-291	.735			303	11.7	85					554	21.
Brennan, Pete	20																	
	GP	MIN	AVE	FG	FG%	FT	FT%	OFF	DEF	REB	AVG	PF	Α	T0	BL	ST	PTS	A۷

Smithwick, Jim Team	7	0-2	.000	0-0	-	142	0.7	<u> </u>	0	0.0
				0-0		5	0.7	3		0.0
Hassell, Pud Smith, Mike	15 5	7-17 2-3	.412 .667	2-5 1-3	.333	15 0	0.0	<u>16</u> 2	<u> </u>	1.1
Hassell, Ray	15	13-30	.433	7-8	.875	14	0.9	10	33	2.2
Brown, Bill	16	10-28	.357	18-25	.720	20	1.3	14	38	2.1
Bennett, Bob Mirken, Mark	21	30-65 20-47	.462 .426	16-32 6-16	.500 .375	<u>48</u> 56	2.3	36 39	76 46	3.6 2.1
Yokley, John	20	25-51	.490	29-42	.690	33	1.7	32	79	4.0
Morrison, Ian	22	70-151	.464	9-13	.692	28	1.3	27	149	6.8
Respess, Ray Gauntlett, Tom	23 23	86-185 66-149	.465 .443	27-33 27-40	.818 .657	131 64	6.7 2.8	57 49	199 159	8.7 6.9
Lewis, Bobby	24	191-391	.488	123-175	.703	192	8.0	53	505	21.0
Cunningham, Billy	24	237-481	.493	135-212	.637	344	14.3	100	609	25.4
Player	GP	FG	FG%	FT	FT%	REB	AVG	PF	PTS	AVG
1964-65 Overall: 15-9, ACC: 10)-4 (T-2nd)									
1964-65					-					
UNC Opponents	24 24	731-1625 723-1657	.450 .436	399-607 413-602	.657 .686	1166 1054	48.6 43.9	477 455	1861 1859	77.6 77.5
Team						139				
Moore, Jim	1	0-0	_	0-0	_	0	0.0	0	0	0.0
Johnson, Earl	1	0-1	000	0-0		0	0.0	1	0	0.0
Ronner, Terry Iannarella, Mike	3	0-0 0-1	.000	0-0 0-0		1 0	0.0	0 1	0	0.0
Harrison, Bill	2	1-2	.500	0-0	_	0	0.0	2	2	1.0
Smithwick, Jim	4	2-3	.667	1-2	.500	7	1.8	2	5	1.3
Katz, Art	6	3-6	.500	0-2	.000	12	2.0	4	6	1.0
Yokley, John Hassell, Pud	10 8	6-17 3-10	.353	3-9 1-3	.333 .333	15 7	1.5 0.9	<u>11</u> 2	15_ 7	0.9
Brown, Bill Yokley, John	20	5-10 6-17	.500	8-14	.571	19	1.0	11	18	0.9
Hassell, Ray	22	11-30	.367	9-16	.563	13	0.6	22	31	1.4
Galantai, Billy	21	28-68	.412	25-33	.758	54	2.6	39	81	3.9
Bennett, Bob	22	32-84	.381	23-41	.561	79	3.9	55	87	4.0
Cooke, Mike McSweeney, Bryan	24	115-253 43-104	.455 .413	36-52 35-51	.692 .686		3.0	71 47	266 121	11.1 5.5
Shaffer, Charlie	23	117-221	.529	49-69	.710	138	6.0	75	283	12.3
Respess, Ray	24	132-290	.455	52-66	.788	144	6.0	58	316	13.2
Cunningham, Billy	24	233-526	.443	157-249	.631	379	15.8	83	623	26.0
Overall: 12-12, ACC: 6 Player	6-8 (5th) GP	FG	FG%	FT	FT%	REB	AVG	PF	PTS	AVG
1963-64	0 (511)									
Opponents	21	576-1316	.438	335-483	.694	878	41.8	404	1487	70.8
UNC	21	628-1368	.459	352-520	.677	917	43.7	390	1608	76.6
Callahan, Peppy Team	12	0-4	.000	0-0	_	<u>4</u> 95	0.3	۷	0	0.0
Vinroot, Richard	12	0-1 0-4	.000	0-0 0-0		1	0.3	2	0	0.0
Katz, Art	4	0-0	-	0-0	-	2	0.5	4	0	0.0
Bowers, Bruce	1	0-0	_	0-0	_	0	0.0	0	0	0.0
Burns, Charlie	7	1-3	.333	0-0	-	1	0.0	0	2	0.3
Brown, Bill Krause, Dieter	11	1-5	.333		1.000	<u>2</u> 7	0.3	6	5	0.5
Galantai, Billy	8	4-11 1-5	.364	2-6 2-2	.333 1.000	15	0.3	6 1	10	0.9
Taylor, Bill	1	1-1	.100	0-0	-	0	0.0	0	2	2.0
Cooke, Mike	20	44-101	.436	12-20	.600	44	2.2	43	100	5.0
Respess, Ray	21	55-112	.491	31-42	.738	94	4.5	52	141	6.7
Shaffer, Charlie McSweeney, Bryan	18 16	69-130 44-82	.531 .537	40-67 21-34	.597 .618	130 72	7.2 4.5	37 31	178 109	9.9 6.8
Poteet, Yogi	21	120-304	.395	41-54	.759	61	2.9	57	281	13.4
Brown, Larry	21	102-231	.442	95-122	.779	50	2.4	71	299	14.2
Cunningham, Billy	21	186-380	.489	105-170	.613	339	16.1	79	477	22.7
Player	GP	FG	FG%	FT	FT%	REB	AVG	PF	PTS	AVG
1962-63 Overall: 15-6, ACC: 10	1 4 (2 md)									
Opponents	17	472-1042	.433	291-475	.013	720	42.4	301	1235	12.0
UNC	17 17	450-959 472-1042	.469 .453	330-495	.667 .613	708 720	41.6 42.4	374 381	1230	72.4 72.6
Team	<u> </u>	0-1	.000	1-4	.230	124	0.5	<u> </u>		
Jones, Harry Vinroot, Richard	5 5	1-8 0-1	.000	0-1 1-4	.000 .250	<u>4</u> 1	0.8	2 5	2	0.4
Callahan, Peppy	9	1-10	.100	4-7	.571	2	0.2	5	6	0.7
Katz, Art	11	3-7	.429	6-8	.750	17	1.5	8	12	1.1
Burns, Charlie	8	6-8	.750	0-0		0	0.0	2	12	1.5
Krause, Dieter	10	16-28	.571	9-21	.429	20	2.0	12	41	4.1
Cooke, Mike Donohue, Jim	17 14	41-106 31-74	.387 .419	17-27 13-20	.630 .650	63 73	3.7 5.2	61 40	99 75	5.8 5.4
McSweeney, Bryan	17	43-91	.473	41-60	.683	84	4.9	41	127	7.5
Shaffer, Charlie	9	35-55	.636	24-36	.667	49	5.4	24	94	10.4
Walsh, Don	17	85-152	.559	57-95	.600	48	2.8	52	227	13.4
			.456	57-89	.640	171	10.1	67	253	14.9
Hudock, Jim	17	98-215								
Player Brown, Larry Hudock, Jim	GP 17	90-204	FG% .441	101-127	FT% .795	REB 52	AVG 3.1	PF 55	PTS 281	AVG 16.5

1965-66											
Overall: 16-11, ACC:			=00/				****				
Player	GP	FG 400	FG%	FT	FT%	REB	AVG	PF		PTS	AVG
Lewis, Bobby	27	259-489	.530	222-274	.810	142	5.3	59		740	27.4
Miller, Larry	27	219-400	.548	127-187	.679	277	10.3	64		565	20.9
Gauntlett, Tom	27	119-244	.488	27-32	.844	81	3.0	58		265	9.8
Bennett, Bob	27	86-177	.486	51-71	.718	176	6.5	99		223	8.3
Yokley, John	27	67-140	.479	37-55	.673	52	1.9	57		171	6.4
Mirken, Mark	26	30-66	.455	22-34	.647	77	3.0	35		82	3.3
Smithwick, Jim	21	18-33	.545	4-8	.500	22	1.0	17		40	0.9
Hassell, Ray	13	13-20	.650	2-6	.333	11	0.8	18		28	2.2
Moe, Don	23	7-12	.583	5-10	.500	18	0.8	36		19	0.8
Gribble, Dickson	5	6-13	.462		1.000	13	2.6	0		13	2.6
Frye, Jim	5	6-7	.857	0-0		3	0.6	4		12	2.4
Campbell, Greg	15	4-10	.400	4-8	.500	4	0.3	5		12	0.8
Fletcher, Ralph	10	3-6	.500	5-6	.833	6	0.6	2		11	1.1
Smith, Mike	3	0-1	.000	1-2	.500	11	0.3	0		1	0.3
Moore, Jim	11	1-2	.500	0-0	_	4	0.4	1		2	0.2
Геат						134					
JNC	27	838-1620	.517	508-694	.732	1021	37.8	455		2184	80.9
pponents	27	818-1709	.479	368-551	.668	1035	38.3	533		2004	74.2
966-67											
				and No. 3 in coaches polls							****
Player	GP	FG	FG%	FT	FT%	REB	AVG	PF		PTS	AVG
Miller, Larry	32	278-553	.503	144-218	.661	299	9.3	90		700	21.9
_ewis, Bobby	32	212-475	.446	167-211	.791	176	5.5	82		591	18.5
Clark, Rusty	32	181-328	.552	85-123	.691	330	10.3	107		447	13.9
Grubar, Dick	32	103-209	.493	88-141	.623	94	2.9	90		294	9.2
Bunting, Bill	32	96-212	.453	55-86	.639	179	5.6	84		247	7.7
Gauntlett, Tom	29	53-145	.366	14-23	.608	57	2.0	41		120	4.1
Brown, Joe	26	31-83	.373	10-20	.500	63	2.4	26		72	2.8
Tuttle, Gerald	30	25-53	.472	23-39	.590	14	0.5	35		73	2.6
Fletcher, Ralph	17	14-35	.400	1-9	.111	28	1.6	13		29	1.7
Mirken, Mark	14	9-27	.333	5-6	.833	32	2.3	21		23	1.7
Bostick, Jim	14	8-19	.421	2-5	.400	8	0.6	3		18	1.3
		2-6	.333	0-1	.000	4	0.8	0		4	0.8
										12	0.8
Frye, Jim	5 17					0	0.5	F			
Frye, Jim Moe, Don	17	4-10	.400	4-12	.333	9	0.5	5		12	0.0
Frye, Jim Moe, Don Team	17	4-10	.400	4-12	.333	213					
Frye, Jim Moe, Don Team UNC Opponents							0.5 47.1 43.5	5 597 701		2630 2277	82.2 71.2
Frye, Jim Moe, Don Team UNC Dipponents 1967-68 Diverall: 28-4, ACC: Player	17 32 32 32 12-2 (1st), NC GP	4-10 1016-2155 873-2101 AA Finalist, second p FG	.400 .471 .416	4-12 598-894 531-772 4 in media and No. 4 in coach FT	.333 .669 .688 es polls FT%	213 1506 1392	47.1 43.5 AVG	597 701 PF		2630 2277 PTS	82.2 71.2
Frye, Jim Moe, Don Team UNC Opponents 1967-68 Overall: 28-4, ACC: Player Miller, Larry	17 32 32 32 12-2 (1st), NC GP 32	4-10 1016-2155 873-2101 AA Finalist, second p FG 268-545	.400 .471 .416 blace, No. FG% .492	4-12 598-894 531-772 4 in media and No. 4 in coach FT 181-256	.333 .669 .688 es polls FT% .707	213 1506 1392 REB 261	47.1 43.5 AVG 8.2	597 701 PF 70		2630 2277 PTS 717	82.2 71.2 AVG 22.4
Frye, Jim Moe, Don Team JUNC Dpponents 1967-68 Overall: 28-4, ACC: Player Miller, Larry Scott, Charlie	17 32 32 32 12-2 (1st), NC GP 32 32	4-10 1016-2155 873-2101 AA Finalist, second p FG 268-545 234-490	.400 .471 .416 blace, No. FG% .492 .478	4-12 598-894 531-772 4 in media and No. 4 in coach FT 181-256 94-139	.333 .669 .688 es polls FT% .707 .676	213 1506 1392 REB 261 195	47.1 43.5 AVG 8.2 6.1	597 701 PF 70 89		2630 2277 PTS 717 562	82.2 71.2 AVG 22.4 17.6
Frye, Jim Moe, Don Team UNC Dpponents 1967-68 Dverall: 28-4, ACC: Pleayer Miller, Larry Scott, Charlie Clark, Rusty	17 32 32 12-2 (1st), NC GP 32 32 31	4-10 1016-2155 873-2101 AA Finalist, second p FG 268-545 234-490 187-393	.400 .471 .416 blace, No. FG% .492 .478 .476	4-12 598-894 531-772 4 in media and No. 4 in coach FT 181-256 94-139 115-168	.333 .669 .688 es polls FT% .707 .676 .684	213 1506 1392 REB 261 195 345	AVG 8.2 6.1 11.1	597 701 PF 70 89 100		2630 2277 PTS 717 562 489	82.2 71.2 AVG 22.4 17.6 15.8
Frye, Jim Moe, Don Team UNC Dpponents 1967-68 Dverall: 28-4, ACC: Player Miller, Larry Scott, Charlie Clark, Rusty Grubar, Dick	17 32 32 12-2 (1st), NC GP 32 32 31 32	4-10 1016-2155 873-2101 AA Finalist, second p F6 268-545 234-490 187-393 98-227	.400 .471 .416 blace, No. FG% .492 .478 .476	4-12 598-894 531-772 4 in media and No. 4 in coach FT 181-256 94-139 115-168 62-88	.333 .669 .688 es polls FT% .707 .676 .684 .705	213 1506 1392 REB 261 195 345 101	47.1 43.5 AVG 8.2 6.1 11.1 3.2	597 701 PF 70 89 100 76		2630 2277 PTS 717 562 489 258	82.2 71.2 AVG 22.4 17.6 15.8 8.1
Frye, Jim Moe, Don Team UNC Dipponents 1967-68 Diverall: 28-4, ACC: Player Miller, Larry Scott, Charlie Clark, Rusty Grubar, Dick Bunting, Bill	17 32 32 32 12-2 (1st), NC GP 32 32 31 32 31	4-10 1016-2155 873-2101 AA Finalist, second p FG 268-545 234-490 187-393 98-227 85-199	.400 .471 .416 blace, No. FG% .492 .478 .476 .427	4-12 598-894 531-772 4 in media and No. 4 in coach FT 181-256 94-139 115-168 62-88 75-110	.333 .669 .688 es polls FT% .707 .676 .684 .705	213 1506 1392 REB 261 195 345 101 193	47.1 43.5 AVG 8.2 6.1 11.1 3.2 6.2	597 701 PF 70 89 100 76 80		2630 2277 PTS 717 562 489 258 258 245	AVG 22.4 17.6 15.8 8.1 7.9
Frye, Jim Moe, Don Team UNC Opponents 1967-68 Overall: 28-4, ACC: Player Miller, Larry Scott, Charlie Clark, Rusty Grubar, Dick Bunting, Bill Brown, Joe	17 32 32 32 12-2 (1st), NC GP 32 32 31 32 31 32 31	4-10 1016-2155 873-2101 AA Finalist, second p FG 268-545 234-490 187-393 98-227 85-199 82-196	.400 .471 .416 .416 .492 .478 .476 .427 .427	4-12 598-894 531-772 4 in media and No. 4 in coach FT 181-256 94-139 115-168 62-88 75-110 37-63	.333 .669 .688 es polls FT% .707 .676 .684 .705 .682 .587	213 1506 1392 REB 261 195 345 101 193 132	AVG 8.2 6.1 11.1 3.2 6.2 4.1	597 701 PF 70 89 100 76 80 63		2630 2277 PTS 717 562 489 258 245 201	AVG 22.4 17.6 15.8 8.1 7.9 6.3
Frye, Jim Moe, Don Team UNC Opponents 1967-68 Overall: 28-4, ACC: Player Miller, Larry Scott, Charlie Clark, Rusty Grubar, Dick Bunting, Bill Brown, Joe Fogler, Eddie	17 32 32 32 12-2 (1st), NC GP 32 32 31 32 31 32 31 32 31 32 32	4-10 1016-2155 873-2101 AA Finalist, second p FG 268-545 234-490 187-393 98-227 85-199 82-196 26-81	.400 .471 .416 .416 .492 .478 .476 .427 .427 .418 .321	4-12 598-894 531-772 4 in media and No. 4 in coach FT 181-256 94-139 115-168 62-88 75-110 37-63 17-26	.333 .669 .688 es polls FT% .707 .676 .684 .705 .682 .587	213 1506 1392 REB 261 195 345 101 193 132 34	47.1 43.5 AVG 8.2 6.1 11.1 3.2 6.2 4.1 1.1	597 701 PF 70 89 100 76 80 63 32		2630 2277 PTS 717 562 489 258 245 201 69	82.2 71.2 AVG 22.4 17.6 15.8 8.1 7.9 6.3 2.2
Frye, Jim Moe, Don Team UNC Opponents 1967-68 Overall: 28-4, ACC: Player Miller, Larry Scott, Charlie Clark, Rusty Grubar, Dick Bunting, Bill Brown, Joe Fogler, Eddie Fletcher, Ralph	17 32 32 32 12-2 (1st), NC GP 32 32 31 32 31 32 31 32 32 32	4-10 1016-2155 873-2101 AA Finalist, second p F6 268-545 234-490 187-393 98-227 85-199 82-196 26-81 10-28	.400 .471 .416 .416 .416 .492 .478 .476 .427 .427 .427 .418 .321 .357	4-12 598-894 531-772 4 in media and No. 4 in coach FT 181-256 94-139 115-168 62-88 75-110 37-63 17-26 21-27	.333 .669 .688 es polls FT% .707 .676 .684 .705 .682 .587 .654 .778	213 1506 1392 REB 261 195 345 101 193 132 34 30	47.1 43.5 AVG 8.2 6.1 11.1 3.2 6.2 4.1 1.1	597 701 PF 70 89 100 76 80 63 32 11		2630 2277 PTS 717 562 489 258 245 201 69 41	82.2 71.2 AVG 22.4 17.6 15.8 8.1 7.9 6.3 2.2 1.8
Frye, Jim Moe, Don Team UNC Opponents 1967-68 Overall: 28-4, ACC: Player Miller, Larry Scott, Charlie Clark, Rusty Grubar, Dick Bunting, Bill Brown, Joe Fogler, Eddie Fletcher, Ralph Tuttle, Gerald	17 32 32 32 12-2 (1st), NC GP 32 32 31 32 31 32 32 32 32 32 32 32 32	4-10 1016-2155 873-2101 AA Finalist, second p F6 268-545 234-490 187-393 98-227 85-199 82-196 26-81 10-28 18-47	.400 .471 .416 .416 .416 .427 .478 .427 .427 .418 .321 .357 .383	4-12 598-894 531-772 4 in media and No. 4 in coach FT 181-256 94-139 115-168 62-88 75-110 37-63 17-26 21-27 14-23	.333 .669 .688 es polls FT% .707 .676 .684 .705 .682 .587 .654 .778	213 1506 1392 REB 261 195 345 101 193 132 34 30 20	47.1 43.5 AVG 8.2 6.1 11.1 3.2 6.2 4.1 1.1 1.3 0.7	597 701 PF 70 89 100 76 80 63 32 11 32		2630 2277 PTS 717 562 489 258 245 201 69 41	82.2 71.2 AVG 22.4 17.6 15.8 8.1 7.9 6.3 2.2 1.8 1.7
Frye, Jim Moe, Don Team UNC Opponents 1967-68 Overall: 28-4, ACC: Player Miller, Larry Scott, Charlie Clark, Rusty Grubar, Dick Bunting, Bill Brown, Joe Fogler, Eddie Fletcher, Ralph Tuttle, Gerald Frye, Jim	17 32 32 32 12-2 (1st), NC GP 32 32 31 32 31 32 32 32 32 32 31 32 32 31	4-10 1016-2155 873-2101 AA Finalist, second p FG 268-545 234-490 187-393 98-227 85-199 82-196 26-81 10-28 18-47 7-16	.400 .471 .416 .416 .492 .478 .476 .427 .427 .418 .321 .357 .383 .438	4-12 598-894 531-772 4 in media and No. 4 in coach FT 181-256 94-139 115-168 62-88 75-110 37-63 17-26 21-27 14-23 5-7	.333 .669 .688 es polls FT% .707 .676 .684 .705 .682 .587 .654 .778 .609	213 1506 1392 REB 261 195 345 101 193 132 34 30 20 6	AVG 8.2 6.1 11.1 3.2 6.2 4.1 1.1 1.3 0.7 0.5	597 701 PF 70 89 100 76 80 63 32 11 32 8		2630 2277 PTS 717 562 489 258 245 201 69 41 50	82.2 71.2 AVG 22.4 17.6 15.8 8.1 7.9 6.3 2.2 1.8 1.7
Frye, Jim Moe, Don Team UNC Opponents 1967-68 Overall: 28-4, ACC: Player Miller, Larry Scott, Charlie Clark, Rusty Grubar, Dick Bunting, Bill Brown, Joe Fogler, Eddie Fletcher, Ralph Tuttle, Gerald Frye, Jim Delany, Jim	17 32 32 32 12-2 (1st), NC GP 32 32 31 32 31 32 32 32 23 29 13 17	4-10 1016-2155 873-2101 AA Finalist, second p FG 268-545 234-490 187-393 98-227 85-199 82-196 26-81 10-28 18-47 7-16 11-29	.400 .471 .416 .416 .492 .478 .476 .427 .427 .427 .428 .321 .357 .383 .438 .379	4-12 598-894 531-772 4 in media and No. 4 in coach FT 181-256 94-139 115-168 62-88 75-110 37-63 17-26 21-27 14-23 5-7 1-3	.333 .669 .688 es polls FT% .707 .676 .684 .705 .682 .587 .654 .778 .609 .714	213 1506 1392 REB 261 195 345 101 193 34 30 20 6	47.1 43.5 AVG 8.2 6.1 11.1 3.2 6.2 4.1 1.1 1.3 0.7 0.5 0.3	597 701 PF 70 89 100 76 80 63 32 11 32 8		2630 2277 PTS 717 562 489 258 245 201 69 41 50 199 23	82.2 71.2 AVG 22.4 17.6 15.8 8.1 7.9 6.3 2.2 1.8 1.7
Frye, Jim Moe, Don Team UNC Opponents 1967-68 Overall: 28-4, ACC: Player Miller, Larry Scott, Charlie Clark, Rusty Grubar, Dick Bunting, Bill Brown, Joe Fogler, Eddie Fletcher, Ralph Tuttle, Gerald Frye, Jim Delany, Jim Whitehead, Gra	17 32 32 32 12-2 (1st), NC GP 32 31 32 31 32 31 32 31 32 31 32 31 32 31 32 31 32 31 32 31 32 31 32 31 32 31 32 31 32 32 31 32 31 32 32 31 32 32 31 32 32 32 31 32 32 32 32 32 32 32 32 32 32 32 32 32	4-10 1016-2155 873-2101 AA Finalist, second p F6 268-5445 234-490 187-393 98-227 85-199 82-196 26-81 10-28 18-47 7-16 11-29 2-5	.400 .471 .416 .416 .416 .492 .478 .476 .427 .427 .427 .427 .357 .383 .438 .379 .400	4-12 598-894 531-772 4 in media and No. 4 in coach FT 181-256 94-139 115-168 62-88 75-110 37-63 17-26 21-27 14-23 5-7 1-3 0-0	.333 .669 .688 es polls FT% .707 .676 .684 .705 .682 .587 .654 .778 .609 .714	213 1506 1392 REB 261 195 345 101 193 132 34 30 20 6	AVG 8.2 6.1 11.1 3.2 6.2 4.1 1.1 0.7 0.5 0.3 0.1	597 701 PF 70 89 100 76 80 63 32 11 32 8 7		2630 2277 PTS 717 562 489 258 245 201 69 41 50 19	82.2 71.2 AVG 22.4 17.6 15.8 8.1 7.9 6.3 2.2 1.8 1.7 1.5 1.4
Frye, Jim Moe, Don Team UNC Opponents 1967-68 Overall: 28-4, ACC: Player Miller, Larry Scott, Charlie Clark, Rusty Grubar, Dick Bunting, Bill Brown, Joe Fogler, Eddie Fletcher, Ralph Tuttle, Gerald Frye, Jim Delany, Jim Whitehead, Gra Webb, Ricky	17 32 32 32 12-2 (1st), NC GP 32 32 31 32 31 32 32 32 23 29 13 17	4-10 1016-2155 873-2101 AA Finalist, second p FG 268-545 234-490 187-393 98-227 85-199 82-196 26-81 10-28 18-47 7-16 11-29	.400 .471 .416 .416 .492 .478 .476 .427 .427 .427 .428 .321 .357 .383 .438 .379	4-12 598-894 531-772 4 in media and No. 4 in coach FT 181-256 94-139 115-168 62-88 75-110 37-63 17-26 21-27 14-23 5-7 1-3	.333 .669 .688 es polls FT% .707 .676 .684 .705 .682 .587 .654 .778 .609 .714	213 1506 1392 REB 261 195 345 101 193 132 34 30 20 6 5	47.1 43.5 AVG 8.2 6.1 11.1 3.2 6.2 4.1 1.1 1.3 0.7 0.5 0.3	597 701 PF 70 89 100 76 80 63 32 11 32 8		2630 2277 PTS 717 562 489 258 245 201 69 41 50 199 23	82.2 71.2 AVG 22.4 17.6 15.8 8.1 7.9 6.3 2.2 1.8 1.7 1.5 1.4
Frye, Jim Moe, Don Team UNC Opponents 1967-68 Overall: 28-4, ACC: Player Miller, Larry Scott, Charlie Clark, Rusty Grubar, Dick Bunting, Bill Brown, Joe Fogler, Eddie Fletcher, Ralph Tuttle, Gerald Frye, Jim Delany, Jim Whitehead, Gra Webb, Ricky Team UNC	17 32 32 32 12-2 (1st), NC GP 32 32 31 32 31 32 32 31 17 12 7	4-10 1016-2155 873-2101 AA Finalist, second p FG 268-545 234-490 187-393 98-227 85-199 82-196 26-81 10-28 18-47 7-16 11-29 2-5 1-5	.400 .471 .416 .416 .492 .478 .476 .427 .427 .418 .321 .357 .383 .438 .379 .400 .200	4-12 598-894 531-772 4 in media and No. 4 in coach FT 181-256 94-139 115-168 62-88 75-110 37-63 17-26 21-27 14-23 5-7 1-3 0-0 0-2	.333 .669 .688 es polls FT% .707 .676 .684 .705 .682 .587 .654 .778 .609 .714 .333 -	213 1506 1392 REB 261 195 345 101 193 34 30 20 6 5 1	47.1 43.5 AVG 8.2 6.1 11.1 3.2 6.2 4.1 1.1 1.3 0.7 0.5 0.3 0.1 0.3	597 701 PF 70 89 100 76 80 63 32 11 32 11 32 8 7 1		2630 2277 PTS 717 562 489 258 245 201 69 41 50 19 23 4	82.2 71.2 AVG 22.4 17.6 15.8 8.1 7.9 6.3 2.2 1.8 1.7 1.5 1.4 0.3 0.3
Frye, Jim Moe, Don Team UNC Opponents 1967-68 Overall: 28-4, ACC: Player Miller, Larry Scott, Charlie Clark, Rusty Grubar, Dick Bunting, Bill Brown, Joe Fogler, Eddie Fletcher, Ralph Tuttle, Gerald Frye, Jim Delany, Jim Whitehead, Gra Webb, Ricky Team UNC	17 32 32 32 12-2 (1st), NC GP 32 32 31 32 31 32 32 31 32 7	4-10 1016-2155 873-2101 AA Finalist, second p FG 268-545 234-490 187-393 98-227 85-199 82-196 26-81 10-28 18-47 7-16 11-29 2-5 1-5	.400 .471 .416 llace, No. FG% .492 .478 .476 .427 .418 .321 .357 .383 .438 .379 .400 .200	4-12 598-894 531-772 4 in media and No. 4 in coach FT 181-256 94-139 115-168 62-88 75-110 37-63 17-26 21-27 14-23 5-7 1-3 0-0 0-2	.333 .669 .688 es polls FT% .707 .676 .684 .705 .682 .587 .654 .778 .609 .714 .333	213 1506 1392 REB 261 195 345 101 193 132 34 30 20 6 5	47.1 43.5 AVG 8.2 6.1 11.1 3.2 6.2 4.1 1.1 1.3 0.7 0.5 0.3 0.1	597 701 PF 70 89 100 76 80 63 32 11 32 8 7		2630 2277 PTS 717 562 489 258 245 201 69 41 50 19 23 4	82.2 71.2 AVG 22.4 17.6 15.8 8.1 7.9 6.3 2.2 1.8 1.7 1.5 1.4 0.3 0.3
Frye, Jim Moe, Don Feam JNC Dipponents 1967-68 Diverall: 28-4, ACC: Player Willer, Larry Scott, Charlie Clark, Rusty Grubar, Dick Bunting, Bill Brown, Joe Fogler, Eddie Fletcher, Ralph Futtle, Gerald Frye, Jim Delany, Jim Whitehead, Gra Webb, Ricky Feam JNC Dipponents	17 32 32 32 12-2 (1st), NC GP 32 32 31 32 31 32 32 31 17 12 7	4-10 1016-2155 873-2101 AA Finalist, second p FG 268-545 234-490 187-393 98-227 85-199 82-196 26-81 10-28 18-47 7-16 11-29 2-5 1-5	.400 .471 .416 .416 .492 .478 .476 .427 .427 .418 .321 .357 .383 .438 .379 .400 .200	4-12 598-894 531-772 4 in media and No. 4 in coach FT 181-256 94-139 115-168 62-88 75-110 37-63 17-26 21-27 14-23 5-7 1-3 0-0 0-2	.333 .669 .688 es polls FT% .707 .676 .684 .705 .682 .587 .654 .778 .609 .714 .333 -	213 1506 1392 REB 261 195 345 101 193 34 30 20 6 5 1	47.1 43.5 AVG 8.2 6.1 11.1 3.2 6.2 4.1 1.1 1.3 0.7 0.5 0.3 0.1 0.3	597 701 PF 70 89 100 76 80 63 32 11 32 11 32 8 7 1		2630 2277 PTS 717 562 489 258 245 201 69 41 50 19 23 4	82.2 71.2 AVG 22.4 17.6 15.8 8.1 7.9 6.3 2.2 1.8 1.7 1.5 1.4 0.3 0.3
Frye, Jim Moe, Don Feam JNC Dipponents 1967-68 Diverall: 28-4, ACC: Player Willer, Larry Scott, Charlie Clark, Rusty Grubar, Dick Bunting, Bill Brown, Joe Fogler, Eddie Fletcher, Ralph Futtle, Gerald Frye, Jim Delany, Jim Whitehead, Gra Webb, Ricky Feam JNC Dipponents 1968-69	17 32 32 32 12-2 (1st), NC GP 32 32 31 32 31 32 32 31 32 32 32 23 29 13 17 12 7 32 32 12-2 (1st), NC	4-10 1016-2155 873-2101 AA Finalist, second p FG 268-545 234-490 187-393 98-227 85-199 82-196 26-81 10-28 18-47 7-16 11-29 2-5 1-5	.400 .471 .416 .416 .426 .478 .476 .427 .418 .321 .357 .383 .438 .379 .400 .200 .455 .444 .444 .444 .444 .444 .444	4-12 598-894 531-772 4 in media and No. 4 in coach FT 181-256 94-139 115-168 62-88 75-110 37-63 17-26 21-27 14-23 5-7 1-3 0-0 0-2 622-912 492-708	.333 .669 .688 es polls FT% .707 .676 .684 .705 .682 .587 .654 .778 .609 .714 .333 -	213 1506 1392 REB 261 195 345 101 193 132 34 30 20 6 5 1 2 212 1537 1370	47.1 43.5 AVG 8.2 6.1 11.1 3.2 6.2 4.1 1.1 1.3 0.7 0.5 0.3 0.1 0.3	597 701 PF 70 89 100 76 80 63 32 11 32 11 32 8 7 1		2630 2277 PTS 717 562 489 258 245 201 69 41 500 19 23 4	82.2 71.2 AVG 22.4 17.6 15.8 8.1 7.9 6.3 2.2 1.8 1.7 1.5 1.4 0.3 0.3
Frye, Jim Moe, Don Feam JNC Dipponents 1967-68 Diverall: 28-4, ACC: Player Miller, Larry Scott, Charlie Clark, Rusty Grubar, Dick Bunting, Bill Brown, Joe Fogler, Eddie Fletcher, Ralph Futtle, Gerald Frye, Jim Delany, Jim Whitehead, Gra Webb, Ricky Feam JNC Dipponents 1968-69 Diverall: 27-5, ACC:	17 32 32 32 12-2 (1st), NC GP 32 32 31 32 31 32 32 31 32 7 32 33 29 13 17 12 7	4-10 1016-2155 873-2101 AA Finalist, second p FG 268-545 234-490 187-393 98-227 85-199 82-196 26-81 10-28 18-47 7-16 11-29 2-5 1-5	.400 .471 .416 .416 .492 .478 .476 .427 .418 .321 .357 .438 .379 .400 .200	4-12 598-894 531-772 4 in media and No. 4 in coach FT 181-256 94-139 115-168 62-88 75-110 37-63 17-26 21-27 14-23 5-7 1-3 0-0 0-2 622-912 492-708	.333 .669 .688 es polls FT% .707 .676 .684 .705 .682 .587 .654 .778 .609 .714 .333 -	213 1506 1392 REB 261 195 345 101 193 34 30 20 6 5 1	47.1 43.5 AVG 8.2 6.1 11.1 3.2 6.2 4.1 1.1 1.3 0.7 0.5 0.3 0.1 0.3	597 701 PF 70 89 100 76 80 63 32 11 32 11 32 8 7	A	2630 2277 PTS 717 562 489 258 245 201 69 41 50 19 23 4	82.2 71.2 AVG 22.4 17.6 15.8 8.1 7.9 6.3 2.2 1.8 1.7 1.5 1.4 0.3 0.3
Frye, Jim Moe, Don Feam JNC Jpponents 1967-68 Overall: 28-4, ACC: Player Miller, Larry Scott, Charlie Clark, Rusty Grubar, Dick Bunting, Bill Brown, Joe Fogler, Eddie Fletcher, Ralph Futtle, Gerald Frye, Jim Delany, Jim Whitehead, Gra Webb, Ricky Feam JNC Dipponents 1968-69 Dyerall: 27-5, ACC: Player	17 32 32 32 12-2 (1st), NC GP 32 32 31 32 31 32 32 31 32 32 32 23 29 13 17 12 7 32 32 12-2 (1st), NC	4-10 1016-2155 873-2101 AA Finalist, second p FG 268-545 234-490 187-393 98-227 85-199 82-196 26-81 10-28 18-47 7-16 11-29 2-5 1-5 1029-2261 912-2052	.400 .471 .416 .416 .426 .478 .476 .427 .418 .321 .357 .383 .438 .379 .400 .200 .455 .444 .444 .444 .444 .444 .444	4-12 598-894 531-772 4 in media and No. 4 in coach FT 181-256 94-139 115-168 62-88 75-110 37-63 17-26 21-27 14-23 5-7 1-3 0-0 0-2 622-912 492-708 and No. 2 in coaches polls	.333 .669 .688 es polls FT% .707 .676 .684 .705 .682 .587 .654 .778 .609 .714 .333 .000	213 1506 1392 REB 261 195 345 101 193 132 34 30 20 6 5 1 2 212 1537 1370	47.1 43.5 AVG 8.2 6.1 11.1 3.2 6.2 4.1 1.1 1.3 0.7 0.5 0.3 0.1 0.3	597 701 PF 70 89 100 76 80 63 32 11 32 8 7 1 1 570 684	A 108	2630 2277 PTS 717 562 489 258 245 201 69 41 500 19 23 4	82.2 71.2 AVG 22.4 17.6 15.8 8.1 7.9 6.3 2.2 1.8 1.7 1.5 1.4 0.3 0.3
Frye, Jim Moe, Don Feam JNC Dipponents 1967-68 Diverall: 28-4, ACC: Player Miller, Larry Scott, Charlie Clark, Rusty Brubar, Dick Bunting, Bill Brown, Joe Fogler, Eddie Fletcher, Ralph Futtle, Gerald Frye, Jim Delany, Jim Whitehead, Gra Webb, Ricky Feam JNC Dipponents 1968-69 Diverall: 27-5, ACC: Player Scott, Charlie	17 32 32 32 12-2 (1st), NC GP 32 31 32 31 32 32 23 29 13 17 12 7 32 32 32 12-2 (1st), NC GP	4-10 1016-2155 873-2101 AA Finalist, second p FG 268-545 234-490 187-393 98-227 85-199 82-196 26-81 10-28 18-47 7-16 11-29 2-5 1-5 1029-2261 912-2052 AA Final Four, No. 4	.400 .471 .416 .416 .492 .478 .476 .427 .427 .427 .428 .321 .357 .383 .379 .400 .200 .455 .444 .444 .444 .466 .467 .476 .476 .476	4-12 598-894 531-772 4 in media and No. 4 in coach FT 181-256 94-139 115-168 62-88 75-110 37-63 17-26 21-27 14-23 5-7 1-3 0-0 0-2 622-912 492-708	.333 .669 .688 es polls FT% .707 .676 .684 .705 .682 .587 .654 .778 .609 .714 .333 - .000	213 1506 1392 REB 261 195 345 101 193 34 30 20 6 5 1 2 212 21537 1370	47.1 43.5 AVG 8.2 6.1 11.1 3.2 6.2 4.1 1.1 1.3 0.7 0.5 0.3 0.1 0.3	597 701 PF 70 89 100 76 80 63 32 11 32 8 7 1 1 570 684		2630 2277 PTS 717 562 489 258 245 201 69 41 50 19 23 4 2 2680 2316	82.2 71.2 AVG 22.4 17.6 15.8 8.1 7.9 6.3 2.2 1.8 1.7 1.5 1.4 0.3 0.3
Frye, Jim Moe, Don Feam JNC Dyponents 1967-68 Dyerall: 28-4, ACC: Player Miller, Larry Scott, Charlie Clark, Rusty Grubar, Dick Bunting, Bill Brown, Joe Fogler, Eddie Fletcher, Ralph Futtle, Gerald Frye, Jim Delany, Jim Whitehead, Gra Webb, Ricky Feam JNC Dyponents 1968-69 Dyerall: 27-5, ACC: Player Scott, Charlie Bunting, Bill	17 32 32 12-2 (1st), NC GP 32 31 32 31 32 31 32 23 17 12 7 32 32 31 17 12 7	4-10 1016-2155 873-2101 AA Finalist, second p FG 268-545 234-490 187-393 98-227 85-199 82-196 26-81 10-28 18-47 7-16 11-29 2-5 1-5 1029-2261 912-2052 AA Final Four, No. 4 i	.400 .471 .416 .416 .492 .478 .476 .427 .427 .427 .428 .418 .321 .357 .383 .438 .379 .400 .200 .455 .444 .503	4-12 598-894 531-772 4 in media and No. 4 in coach FT 181-256 94-139 115-168 62-88 75-110 37-63 17-26 21-27 14-23 5-7 1-3 0-0 0-2 622-912 492-708 and No. 2 in coaches polls FT 134-192	.333 .669 .688 es polls FT% .707 .676 .684 .705 .682 .587 .654 .778 .609 .714 .333 - .000	213 1506 1392 REB 261 195 345 101 193 132 34 30 20 6 5 1 2 212 1537 1370	47.1 43.5 AVG 8.2 6.1 11.1 3.2 6.2 4.1 1.1 1.3 0.7 0.3 0.1 0.3 48.0 42.8	597 701 PF 70 89 100 76 80 63 32 11 32 8 7 1 1 570 684	108	2630 2277 PTS 717 562 489 258 245 201 69 41 50 19 233 4 22 2680 2316	82.2 71.2 AVG 22.4 17.6 15.8 8.1 7.9 6.3 2.2 1.8 1.7 1.5 1.4 0.3 0.3 83.8 72.4 AVG 22.3 18.0
Frye, Jim Moe, Don Feam Moller, Larry Moller, Larry Moller, Larry Moller, Larry Moller, Rusty Forubar, Dick Bunting, Bill Brown, Joe Fogler, Eddie Folletcher, Ralph Futtle, Gerald Frye, Jim Mollany, Jim Mollany, Jim Moller, Moller Mo	17 32 32 12-2 (1st), NC GP 32 31 32 31 32 32 29 13 17 12 7 32 32 32 12-2 (1st), NC GP 32 32 32	4-10 1016-2155 873-2101 AA Finalist, second p FG 268-545 234-490 187-393 98-227 85-199 82-196 26-81 10-28 18-47 7-16 11-29 2-5 1-5 1029-2261 912-2052 AA Final Four, No. 4 i FG 290-577 217-363 145-282	.400 .471 .416 .416 .416 .492 .478 .476 .427 .427 .427 .427 .428 .418 .321 .357 .383 .438 .379 .400 .200 .455 .444 .444 .503 .598	4-12 598-894 531-772 4 in media and No. 4 in coach FT 181-256 94-139 115-168 62-88 75-110 37-63 17-26 21-27 14-23 5-7 14-23 5-7 1-3 0-0 0-2 622-912 492-708 and No. 2 in coaches polls FT 134-192 143-175	.333 .669 .688 es polls FT% .707 .676 .684 .705 .682 .587 .654 .778 .609 .714 .333000 .682 .695	213 1506 1392 REB 261 195 345 101 193 34 30 20 6 5 1 2 212 1537 1370 REB 226 247	47.1 43.5 AVG 8.2 6.1 11.1 3.2 6.2 4.1 1.1 1.3 0.7 0.5 0.3 0.1 0.3 48.0 42.8 AVG 7.1 7.7	597 701 PF 70 89 100 76 80 63 32 11 32 8 7 1 1 570 684	108 42	2630 2277 PTS 717 562 489 258 245 201 69 41 50 19 23 4 2 2680 2316	82.2 71.2 22.4 17.6 15.8 8.1 7.9 6.3 2.2 1.8 1.7 1.5 1.4 0.3 0.3 83.8 72.4 AVG 22.3 18.0 14.4
rye, Jim Moe, Don eam Miller, Larry Coott, Charlie Clark, Rusty Grubar, Dick Brown, Joe Togler, Eddie Gletcher, Ralph Gletcher, Ralph Gletcher, Ralph Gletcher, Ralph Grubar, Jim Whitehead, Gra Webb, Ricky Togler Moe, Moe Moe, Moe, Moe Moe, Moe, Moe, Moe, Moe, Moe, Moe Moe, Moe, Moe, Moe, Moe, Moe, Moe, Moe,	17 32 32 32 12-2 (1st), NC GP 32 32 31 32 32 23 29 13 17 12 7 32 32 32 12-2 (1st), NC GP 32 32 32 28	4-10 1016-2155 873-2101 AA Finalist, second p FG 268-545 234-490 187-393 98-227 85-199 82-196 26-81 10-28 18-47 7-16 11-29 2-5 1-5 1029-2261 912-2052 AA Final Four, No. 4 FG 290-577 217-363 145-282	.400 .471 .416 .416 .426 .492 .478 .476 .427 .418 .321 .357 .383 .438 .379 .400 .200 .455 .444 .503 .598	4-12 598-894 531-772 4 in media and No. 4 in coach FT 181-256 94-139 115-168 62-88 75-110 37-63 17-26 21-27 14-23 5-7 1-3 0-0 0-2 622-912 492-708 and No. 2 in coaches polls FT 134-192 143-175 113-157 80-106	.333 .669 .688 es polls FT% .707 .676 .684 .705 .682 .587 .654 .778 .609 .714 .333000 .682 .695	213 1506 1392 REB 261 195 345 101 193 349 30 20 66 5 11 2 21537 1370 REB 226 247 258	47.1 43.5 AVG 8.2 6.1 11.1 3.2 6.2 4.1 1.1 1.3 0.7 0.5 0.3 0.1 0.3 48.0 42.8 AVG 7.1 7.7 9.2 3.4	597 701 PF 70 89 100 76 80 63 32 11 32 8 7 1 1 570 684 PF 70 99 75 59	108 42 35 80	2630 2277 PTS 717 562 489 258 245 201 69 41 50 19 23 4 2 2680 2316 PTS 714 577 403 364	82.2 71.2 AVG 22.4 17.6 15.8 8.1 7.99 6.3 0.3 0.3 83.8 72.4 AVG 22.3 18.0 0.4 14.4 13.0 0.4 13.0 0.4 13.0 0.4 13.0 0.4 13.0 0.4 13.0 0.4 13.0 0.4 14.4 13.0 0.4 13.0 0.4 14.4 13.0 0.4 13.0 0.4 14.4 13.0 0.4 13.0 0.4 14.4 14.4 13.0 0.4 14.4 13.0 0.4 14.4 13.0 0.4 14.4 13.0 0.4 14.4 13.0 0.4 14.4 13.0 0.4 14.4 13.0 0.4 14.4 14.4 13.0 0.4 14.4 14.4 13.0 0.4 14.4 14.4 13.0 0.4 14.4 14.4 13.0 0.4 14.4 14.4 13.0 0.4 14.4 14.4 13.0 0.4 14.4 14.4 14.4 14.4 14.4 14.4 14.
Frye, Jim Moe, Don Feam JINC Jopponents 1967-68 Joverall: 28-4, ACC: Player Miller, Larry Scott, Charlie Clark, Rusty Grubar, Dick Bunting, Bill Brown, Joe Fogler, Eddie Fletcher, Ralph Tuttle, Gerald Frye, Jim Delany, Jim Whitehead, Gra Webb, Ricky Feam JINC Dipponents 1968-69 Diverall: 27-5, ACC: Player Scott, Charlie Bunting, Bill Clark, Rusty Grubar, Dick Dedmon, Lee	17 32 32 32 12-2 (1st), NC GP 32 31 32 31 32 32 31 32 23 29 13 17 12 7 32 32 32 32 29 13 32 32 32 32 32 32 32 32 32 32 32 32 32	4-10 1016-2155 873-2101 AA Finalist, second p FG 268-545 234-490 187-393 98-227 85-199 82-196 26-81 10-28 18-47 7-16 11-29 2-5 1-5 1029-2261 912-2052 AA Final Four, No. 4 i FG 290-577 217-363 145-282 142-286 109-237	.400 .471 .416 .416 .478 .478 .476 .427 .427 .427 .428 .321 .357 .383 .379 .400 .200 .455 .444 .503 .598 .503 .598 .514 .497	4-12 598-894 531-772 4 in media and No. 4 in coach FT 181-256 94-139 115-168 62-88 75-110 37-63 17-26 21-27 14-23 5-7 1-3 0-0 0-2 622-912 492-708 and No. 2 in coaches polls FT 134-192 143-175 113-157 80-106 59-97	.333 .669 .688 es polls FT% .707 .676 .684 .705 .682 .778 .609 .714 .333000 .682 .695 FT% .698 .817 .720 .755 .608	213 1506 1392 REB 261 195 345 101 193 132 34 30 20 6 5 1 2 212 1537 1370 REB 226 247 258 94	47.1 43.5 AVG 8.2 6.1 11.1 3.2 6.2 4.1 1.1 1.3 0.7 0.5 0.3 0.1 0.3 48.0 42.8 AVG 7.1 7.7 9.2 3.4 6.9	597 701 PF 70 89 100 76 80 63 32 11 32 8 7 1 1 570 684 PF 70 99 75 59 106	108 42 35 80 46	2630 2277 PTS 717 562 489 258 245 201 69 41 50 19 23 4 2 2680 2316 PTS 714 577 403 364 277	82.2 71.2 AVG 22.4 17.6 15.8 8.1 7.99 6.3 3.0 3 83.8 72.4 AVG 22.3 18.0 14.4 13.0 8.7
Frye, Jim Moe, Don Feam Jinc Dipponents 1967-68 Dyerall: 28-4, ACC: Player Miller, Larry Scott, Charlie Clark, Rusty Grubar, Dick Bunting, Bill Brown, Joe Fogler, Eddie Fletcher, Ralph Futtle, Gerald Frye, Jim Delany, Jim Whitehead, Gra Webb, Ricky Feam Jinc Dipponents 1968-69 Dyerall: 27-5, ACC: Player Scott, Charlie Bunting, Bill Clark, Rusty Grubar, Dick Dedmon, Lee Fogler, Eddie	17 32 32 12-2 (1st), NC GP 32 31 32 31 32 31 32 23 17 12 7 32 32 32 12-2 (1st), NC GP 32 32 32 28 28 28 28 28 32 32	4-10 1016-2155 873-2101 AA Finalist, second p F6 268-545 234-490 187-393 98-227 85-199 82-196 26-81 10-28 18-47 7-16 11-29 2-5 1-5 1029-2261 912-2052 AA Final Four, No. 4 F6 290-577 217-363 145-282 142-286 109-237 69-180	.400 .471 .416 .416 .416 .427 .478 .476 .427 .427 .427 .428 .418 .321 .357 .383 .438 .379 .400 .200 .455 .444 .503 .598 .514 .497 .460 .383	4-12 598-894 531-772 4 in media and No. 4 in coach FT 181-256 94-139 115-168 62-88 75-110 37-63 17-26 21-27 14-23 5-7 1-3 0-0 0-2 622-912 492-708 and No. 2 in coaches polls FT 134-192 143-175 113-157 80-106 59-97 26-42	.333 .669 .688 es polls FT% .707 .676 .684 .705 .682 .695 .692 .695 .698 .817 .720 .755 .608 .619	213 1506 1392 REB 261 195 345 101 193 132 34 30 20 6 5 1 2 212 1537 1370 REB 226 247 258 94 221 52	47.1 43.5 AVG 8.2 6.1 11.1 3.2 6.2 4.1 1.1 1.3 0.7 0.3 0.1 0.3 48.0 42.8 AVG 7.1 7.7 9.2 3.4 6.9 1.6	597 701 PF 70 89 100 76 80 63 32 11 32 8 7 1 1 570 684 PF 70 99 75 59 106 60	108 42 35 80 46 108	2630 2277 PTS 717 562 489 258 245 201 69 41 50 19 23 4 2 2680 2316 PTS 714 577 403 364 277 164	82.2 71.2 AVG 22.4 17.6 15.8 8.1 7.9 6.3 2.2 1.8 1.7 1.5 1.4 0.3 0.3 83.8 72.4 AVG 22.3 18.0 14.4 13.0 8.7 5.1
Frye, Jim Moe, Don Feam Miller, Larry Miller, Martie Moent, Dick Moent, Joe Moent, Eddie Moent, Jim Moelany, Jim Moelany	17 32 32 12-2 (1st), NC GP 32 31 32 31 32 32 31 32 32 32 29 13 17 12 7 32 32 12-2 (1st), NC GP 32 32 32 32 31 32 32 32 32 32 32 33 32 33 32 33 32 33 32 33 32 33	4-10 1016-2155 873-2101 AA Finalist, second p FG 268-545 234-490 187-393 98-227 85-199 82-196 26-81 10-28 18-47 7-16 11-29 2-5 1-5 1029-2261 912-2052 AA Final Four, No. 4 i FG 290-577 217-363 145-282 142-286 109-237 69-180 54-120	.400 .471 .416 .416 .492 .478 .476 .427 .418 .321 .357 .400 .200 .455 .444 .503 .598 .514 .497 .460 .383 .450	4-12 598-894 531-772 4 in media and No. 4 in coach FT 181-256 94-139 115-168 62-88 75-110 37-63 17-26 21-27 14-23 5-7 1-3 0-0 0-2-2 622-912 492-708 and No. 2 in coaches polls FT 134-192 143-175 113-157 80-106 59-97 26-42 21-38	.333 .669 .688 es polls FT% .707 .676 .684 .705 .682 .587 .654 .778 .609 .714 .333000 .682 .695 FT% .698 .817 .720 .755 .608 .619 .553	213 1506 1392 REB 261 195 345 101 193 132 34 30 20 6 5 1 2 212 1537 1370 REB 226 247 258 94 221 552 85	47.1 43.5 AVG 8.2 6.1 11.1 3.2 6.2 4.1 1.3 0.7 0.5 0.3 0.1 0.3 48.0 42.8 AVG 7.1 7.7 9.2 3.4 6.2 4.1 1.1 1.3 0.7 0.3	597 701 PF 70 89 100 76 80 63 32 11 32 8 7 1 1 570 684 PF 70 99 75 59 106 60 36	108 42 35 80 46 108 14	2630 2277 PTS 717 562 489 258 245 201 69 41 500 19 23 4 2 2680 2316 PTS 714 577 403 364 277 164 129	82.2 71.2 AVG 22.4 17.6 15.8 8.1 7.9 6.3 2.2 2.1 1.8 1.7 1.5 1.4 0.3 0.3 83.8 72.4 AVG 22.3 18.0 14.4 13.0 8.77 4.2
Frye, Jim Moe, Don Feam JNC Jpponents 1967-68 Dverall: 28-4, ACC: Player Miller, Larry Scott, Charlie Clark, Rusty Grubar, Dick Bunting, Bill Brown, Joe Feltcher, Ralph Futtle, Gerald Frye, Jim Delany, Jim Whitehead, Gra Nebb, Ricky Feam JNC Jpponents 1968-69 Dverall: 27-5, ACC: Player Scott, Charlie Bunting, Bill Clark, Rusty Grubar, Dick Dedmon, Lee Fogler, Eddie Brown, Joe Delany, Jim	17 32 32 32 12-2 (1st), NC GP 32 31 32 31 32 32 23 29 13 17 12 7 32 32 32 12-2 (1st), NC GP 32 32 32 32 32 32 32 31 30	4-10 1016-2155 873-2101 AA Finalist, second p FG 268-545 234-490 187-393 98-227 85-199 82-196 26-81 10-28 18-47 7-16 11-29 2-5 1-25 1029-2261 912-2052 AA Final Four, No. 4 i FG 290-577 217-363 145-282 142-286 109-237 69-180 54-120 19-53	.400 .471 .416 .416 .478 .478 .476 .427 .418 .321 .357 .383 .438 .379 .400 .200 .455 .444 .503 .598 .514 .497 .460 .3358	4-12 598-894 531-772 4 in media and No. 4 in coach FT 181-256 94-139 115-168 62-88 75-110 37-63 17-26 21-27 14-23 5-7 1-3 0-0 0-2 622-912 492-708 and No. 2 in coaches polls FT 134-192 143-175 113-157 80-106 59-97 26-42 21-38 40-50	.333 .669 .688 es polls FT% .707 .676 .684 .705 .682 .587 .654 .778 .609 .714 .333000 .682 .695 FT% .698 .817 .720 .755 .608 .619 .553 .800	213 1506 1392 REB 261 195 345 101 193 349 30 20 66 5 11 2 212 21537 1370 REB 226 247 258 94 221 52 855 15	47.1 43.5 AVG 8.2 6.1 11.1 3.2 6.2 4.1 1.1 1.3 0.7 0.5 0.3 0.1 0.3 48.0 42.8 AVG 7.1 7.7 9.2 3.4 6.9 1.6 2.7 0.5	597 701 PF 70 89 100 76 80 63 32 11 32 8 7 1 1 570 684 PF 70 99 75 59 106 60 36 22	108 42 35 80 46 108 14 22	2630 2277 PTS 717 562 489 258 245 201 69 41 50 19 23 4 2 2680 2316 PTS 714 577 403 364 277 164 129 78	82.2 71.2 AVG 22.4 17.6 15.8 8.1 7.99 6.3 3 0.3 83.8 72.4 AVG 22.3 18.0 14.4 13.0 8.7 7.5 5.1 4.2 2.6 6.3 6.3 6.3 6.3 6.3 6.3 6.3 6.3 6.3 6
Frye, Jim Moe, Don Feam JNC Jpponents 1967-68 Joverall: 28-4, ACC: Player Miller, Larry Scott, Charlie Clark, Rusty Grubar, Dick Bunting, Bill Brown, Joe Feltcher, Ralph Futtle, Gerald Frye, Jim Delany, Jim Whitehead, Gra Webb, Ricky Feam JNC Dipponents 1968-69 Diverall: 27-5, ACC: Player Scott, Charlie Bunting, Bill Clark, Rusty Grubar, Dick Dedmon, Lee Fogler, Eddie Brown, Joe Delany, Jim Chadwick, Dave	17 32 32 32 12-2 (1st), NC GP 32 32 31 32 32 23 29 13 17 12 7 32 32 32 28 29 28 32 32 32 32 32 32 32 32 32 32 32 32 32	4-10 1016-2155 873-2101 AA Finalist, second p FG 268-545 234-490 187-393 98-227 85-199 82-196 26-81 10-28 18-47 7-16 11-29 2-5 1-5 1029-2261 912-2052 AA Final Four, No. 4 FG 290-577 217-363 145-282 142-286 109-237 69-180 54-120 19-53 17-35	.400 .471 .416 .416 .426 .492 .478 .476 .427 .427 .427 .428 .321 .357 .383 .379 .400 .200 .455 .444 .503 .598 .514 .497 .460 .383 .450 .358 .486	4-12 598-894 531-772 4 in media and No. 4 in coach FT 181-256 94-139 115-168 62-88 75-110 37-63 17-26 21-27 14-23 5-7 1-3 0-0 0-2 622-912 492-708 and No. 2 in coaches polls FT 134-192 143-175 113-157 80-106 59-97 26-42 21-38 40-50 7-10	.333 .669 .688 es polls FT% .707 .676 .684 .705 .682 .587 .654 .778 .609 .714 .333000 .682 .695 FT% .698 .817 .720 .755 .608 .619 .553 .800 .700	213 1506 1392 REB 261 195 345 101 193 132 34 30 20 6 5 1 2 212 1537 1370 REB 226 247 258 94 221 52 85 15 32	47.1 43.5 AVG 8.2 6.1 11.1 3.2 6.2 4.1 1.1 1.3 0.7 0.5 0.3 0.1 0.3 48.0 42.8 AVG 7.1 7.7 9.2 3.4 6.9 1.6 2.7 1.6 2.7 1.6 2.7 1.6 2.7 1.6 2.7 1.6 2.7 1.6 1.6 1.6 1.6 1.6 1.6 1.6 1.6 1.6 1.6	597 701 PF 70 89 100 76 80 63 32 11 32 8 7 1 1 570 684 PF 70 99 75 59 106 60 36 60 36 22 9	108 42 35 80 46 108 14 22 0	2630 2277 PTS 717 562 489 258 245 201 69 41 50 19 23 4 2 2680 2316 PTS 714 577 403 364 277 164 129 788 41	82.2 71.2 AVG 22.4 17.6 15.8 8.1 7.99 6.3 2.2 1.8 1.7 1.5 1.4 1.0 3.3 18.0 0.3 18.0 14.4 13.0 14.4 13.0 15.1 16.1 16.1 16.1 16.1 16.1 16.1 16.1
Frye, Jim Moe, Don Feam Moe, Don Feam JNC Dyponents 1967-68 Dyerall: 28-4, ACC: Player Willer, Larry Scott, Charlie Clark, Rusty Grubar, Dick Bunting, Bill Brown, Joe Fogler, Eddie Fletcher, Ralph Futtle, Gerald Frye, Jim Delany, Jim Whitehead, Gra Webb, Ricky Feam JNC Dyponents 1968-69 Dyerall: 27-5, ACC: Player Bunting, Bill Clark, Rusty Grubar, Dick Dedmon, Lee Fogler, Eddie Brown, Joe Delany, Jim Chadwick, Dave Futtle, Gerald	17 32 32 32 12-2 (1st), NC GP 32 31 32 31 32 32 31 32 23 29 13 17 12 7 32 32 32 32 28 32 32 32 32 32 32 32 32 32 32 32 32 32	4-10 1016-2155 873-2101 AA Finalist, second p FG 268-545 234-490 187-393 98-227 85-199 82-196 26-81 10-28 18-47 7-16 11-29 2-5 1-5 1029-2261 912-2052 AA Final Four, No. 4 FG 290-577 217-363 145-282 142-286 109-237 69-180 54-120 19-53 17-35 21-52	.400 .471 .416 .416 .478 .478 .476 .427 .427 .427 .428 .418 .321 .357 .383 .438 .379 .400 .200 .455 .444 .503 .598 .514 .497 .460 .383 .450 .383 .456 .486 .404	4-12 598-894 531-772 4 in media and No. 4 in coach FT 181-256 94-139 115-168 62-88 75-110 37-63 17-26 21-27 14-23 5-7 1-3 0-0 0-2 622-912 492-708 and No. 2 in coaches polls FT 134-192 143-175 113-157 80-106 59-97 26-42 21-38 40-50 7-10 12-16	.333 .669 .688 es polls FT% .707 .676 .684 .705 .684 .778 .609 .714 .333000 .682 .695 FT% .698 .817 .720 .755 .608 .619 .553 .800 .700 .750	213 1506 1392 REB 261 195 345 101 193 132 34 30 20 6 5 1 2 212 1537 1370 REB 226 247 258 94 221 52 85 15 32 32	47.1 43.5 AVG 8.2 6.1 11.1 3.2 6.2 4.1 1.1 1.3 0.7 0.3 0.1 0.3 48.0 42.8 AVG 7.1 7.7 9.2 3.4 6.9 1.6 2.7 0.6 6.9	597 701 PF 70 89 100 76 80 63 32 11 32 8 7 1 1 570 684 PF 70 99 75 59 106 60 36 22 9 24	108 42 35 80 46 108 14 22 0 25	2630 2277 PTS 717 562 489 258 245 201 69 41 50 19 23 4 22 2680 2316 PTS 714 577 403 364 277 164 129 78 41 54	82.2 71.2 AVG 22.4 17.6 15.8 8.1 7.9 1.5 1.4 0.3 0.3 83.8 72.4 AVG 22.3 18.0 1.4 13.0 8.7 5.1 4.2 2.6 6.3 2.1 1.7
Frye, Jim Moe, Don Feam JNC Dyponents 1967-68 Dyerall: 28-4, ACC: Player Miller, Larry Scott, Charlie Clark, Rusty Grubar, Dick Bunting, Bill Brown, Joe Fogler, Eddie Fletcher, Ralph Futtle, Gerald Frye, Jim Delany, Jim Whitehead, Gra Webb, Ricky Feam JNC Dyponents 1968-69 Dyerall: 27-5, ACC: Player Scott, Charlie Bunting, Bill Clark, Rusty Grubar, Dick Dedmon, Lee Fogler, Eddie Brown, Joe Delany, Jim Chadwick, Dave Futtle, Gerald Gipple, Dale	17 32 32 12-2 (1st), NC GP 32 31 32 31 32 32 31 32 32 29 13 17 12 7 32 32 12-2 (1st), NC GP 32 32 31 30 20 31 30 20 32 20	4-10 1016-2155 873-2101 AA Finalist, second p FG 268-545 234-490 187-393 98-227 85-199 82-196 26-81 10-28 18-47 7-16 11-29 2-5 1-5 1029-2261 912-2052 AA Final Four, No. 4 i FG 290-577 217-363 145-282 142-286 109-237 69-180 54-120 19-53 17-35 21-52	.400 .471 .416 .416 .492 .478 .476 .427 .418 .321 .357 .438 .379 .400 .200 .455 .444 .503 .598 .514 .497 .460 .383 .450 .358 .486 .404 .250	4-12 598-894 531-772 4 in media and No. 4 in coach FT 181-256 94-139 115-168 62-88 75-110 37-63 17-26 21-27 14-23 5-7 1-3 0-0 0-2 622-912 492-708 and No. 2 in coaches polls FT 134-192 143-175 113-157 80-106 59-97 26-42 21-38 40-50 7-10 12-16 10-13	.333 .669 .688 es polls FT% .707 .676 .684 .705 .682 .587 .654 .778 .609 .714 .333000 .682 .695 FT% .698 .817 .720 .755 .608 .619 .553 .800 .700 .750 .750 .769	213 1506 1392 REB 261 195 345 101 193 345 30 20 6 5 1 2 212 1537 1370 REB 226 247 258 94 221 52 85 15 32 19 19	47.1 43.5 AVG 8.2 6.1 11.1 3.2 6.2 4.1 1.1 1.3 0.7 0.3 0.1 0.3 48.0 42.8 AVG 7.1 7.7 9.2 3.4 6.9 1.6 2.7 0.5 1.6 0.7	597 701 PF 70 89 100 76 80 63 32 11 32 8 7 1 1 570 684 PF 70 99 75 59 106 60 36 22 9 24 8	108 42 35 80 46 108 14 22 0 25 3	2630 2277 PTS 717 562 489 258 245 201 69 41 50 19 23 4 2 2680 2316 PTS 714 577 403 364 277 164 129 78 41 544 22	82.2 71.2 AVG 22.4 17.6 15.8 8.1 17.9 6.3 3.2.2 1.88 1.77 1.55 1.44 13.00 14.44 13.00 8.77 4.2 2.66 2.11 1.77 1.11
Frye, Jim Moe, Don Feam JNC Jopponents J967-68 Joverall: 28-4, ACC: Player Miller, Larry Scott, Charlie Clark, Rusty Grubar, Dick Bunting, Bill Brown, Joe Fogler, Eddie Fietcher, Ralph Tuttle, Gerald Frye, Jim Joelany, Jim Whitehead, Gra Webb, Ricky Feam JNC Joen JOEN JOEN JOEN JOEN JOEN JOEN JOEN JOEN	17 32 32 32 12-2 (1st), NC GP 32 31 32 31 32 32 29 13 17 12 7 32 32 32 12-2 (1st), NC GP 32 32 32 31 30 20 32 20 32 20 31 30 20 31	4-10 1016-2155 873-2101 AA Finalist, second p FG 268-545 234-490 187-393 98-227 85-199 82-196 26-81 10-28 18-47 7-16 11-29 2-5 1-5 1029-2261 912-2052 AA Final Four, No. 4 FG 290-577 217-363 145-282 142-286 109-237 69-180 54-120 19-53 17-35 21-52 6-24 3-5	.400 .471 .416 .416 .426 .492 .478 .476 .427 .418 .321 .357 .383 .438 .379 .400 .200 .455 .444 .503 .598 .514 .497 .460 .383 .497 .460 .383 .486 .404 .407	4-12 598-894 531-772 4 in media and No. 4 in coach FT 181-256 94-139 115-168 62-88 75-110 37-63 17-26 21-27 14-23 5-7 1-3 0-0 0-2 622-912 492-708 and No. 2 in coaches polls FT 134-192 143-175 113-157 80-106 59-97 26-42 21-38 40-50 7-10 12-16 10-13 7-9	.333 .669 .688 es polls FT% .707 .676 .684 .705 .682 .587 .654 .778 .609 .714 .333000 .682 .695 FT% .698 .817 .720 .755 .608 .619 .553 .800 .700 .750 .759 .778	213 1506 1392 REB 261 195 345 101 193 349 30 20 66 5 11 2 212 21537 1370 REB 226 247 258 94 221 52 855 15 32 19 13	47.1 43.5 AVG 8.2 6.1 11.1 3.2 6.2 4.1 1.1 1.3 0.7 0.5 0.3 0.1 0.3 48.0 42.8 AVG 7.1 7.7 9.2 3.4 6.9 1.6 0.5 0.5 0.5 0.5 0.5 0.5 0.5 0.5 0.5 0.5	597 701 PF 70 89 100 76 80 63 32 11 32 8 7 1 1 570 684 PF 70 99 75 59 106 60 22 9 24 8 4	108 42 35 80 46 108 14 22 0 25 3 0	2630 2277 PTS 717 562 489 258 245 201 69 41 50 19 23 4 22 2680 2316 PTS 714 577 403 364 277 164 129 78 41 54 222	82.2 71.2 22.4 17.6 15.8 8.1 7.9 6.3 2.2 1.8 1.7 1.5 1.4 0.3 0.3 83.8 72.4 AVG 22.3 18.0 14.4 13.0 8.7 5.1 14.0 13.0 14.0 13.0 14.0 15.0 16.0 16.0 16.0 16.0 16.0 16.0 16.0 16
Frye, Jim Moe, Don Feam Moe, D	17 32 32 32 12-2 (1st), NC GP 32 32 31 32 32 31 32 32 23 29 13 17 12 7 32 32 32 12-2 (1st), NC GP 32 32 32 32 32 32 32 32 32 32 32 32 32	4-10 1016-2155 873-2101 AA Finalist, second p FG 268-545 234-490 187-393 98-227 85-199 82-196 26-81 10-28 18-47 7-16 11-29 2-5 1-5 1029-2261 912-2052 AA Final Four, No. 4 i FG 290-577 217-363 145-282 142-286 109-237 69-180 54-120 19-53 17-35 21-52 6-24 3-55 1-8	.400 .471 .416 .416 .471 .416 .478 .478 .476 .427 .418 .321 .357 .383 .438 .379 .400 .200 .455 .444 .503 .598 .496 .383 .497 .460 .383 .450 .358 .486 .404 .250 .404	4-12 598-894 531-772 4 in media and No. 4 in coach FT 181-256 94-139 115-168 62-88 75-110 37-63 17-26 21-27 14-23 5-7 1-3 0-0 0-2 622-912 492-708 and No. 2 in coaches polls FT 134-192 143-175 113-157 80-106 59-97 26-42 21-38 40-50 7-10 12-16 10-13 7-9 3-7	.333 .669 .688 es polls FT% .707 .676 .684 .705 .682 .587 .654 .778 .609 .714 .333000 .682 .695 FT% .698 .817 .720 .755 .608 .619 .553 .800 .700 .750 .769 .778	213 1506 1392 REB 261 195 345 101 193 34 30 20 6 6 5 1 2 212 21537 1370 REB 226 247 258 94 221 552 85 15 32 19 13 4 15	47.1 43.5 AVG 8.2 6.1 11.1 3.2 6.2 4.1 1.1 1.3 0.7 0.5 0.3 0.1 0.3 48.0 42.8 AVG 7.1 7.7 9.2 3.4 6.9 1.6 2.7 0.5 0.5 0.5 0.5 0.5 0.5 0.5 0.5 0.5 0.5	597 701 PF 70 89 100 76 80 63 32 11 32 8 7 1 1 570 684 PF 70 99 106 60 60 60 60 22 9 24 8 4 8	108 42 35 80 46 108 14 22 0 25 3 0 2	2630 2277 PTS 717 562 489 258 245 201 69 41 50 19 23 4 2 2680 2316 PTS 714 577 403 364 277 164 129 78 41 54 22 133 5	82.2 71.2 22.4 17.6 15.8 8.1 7.9 6.3 2.2 1.8 1.7 1.5 1.4 0.3 0.3 83.8 72.4 4 22.3 18.0 14.4 13.0 8.7 5.1 4.1 2.6 2.1 1.7
Frye, Jim Moe, Don Team JUNC Dipponents 1967-68 Diverall: 28-4, ACC: Player Miller, Larry Scott, Charlie Clark, Rusty Grubar, Dick Bunting, Bill Brown, Joe Fogler, Eddie Fletcher, Ralph Tuttle, Gerald Frye, Jim Delany, Jim Whitehead, Gra Webb, Ricky Team UNC Dipponents 1968-69 Diverall: 27-5, ACC: Player Scott, Charlie Bunting, Bill Clark, Rusty Grubar, Dick Dedmon, Lee Fogler, Eddie Brown, Joe Delany, Jim Chadwick, Dave Tuttle, Gerald Gipple, Dale Tuttle, Gerald Gipple, Dale Tuttle, Gerald Gipple, Dale Tuttle, Richard Eggleston, Don Webb, Ricky	17 32 32 32 12-2 (1st), NC GP 32 31 32 31 32 32 29 13 17 12 7 32 32 32 12-2 (1st), NC GP 32 32 32 31 30 20 32 20 32 20 31 30 20 31	4-10 1016-2155 873-2101 AA Finalist, second p FG 268-545 234-490 187-393 98-227 85-199 82-196 26-81 10-28 18-47 7-16 11-29 2-5 1-5 1029-2261 912-2052 AA Final Four, No. 4 FG 290-577 217-363 145-282 142-286 109-237 69-180 54-120 19-53 17-35 21-52 6-24 3-5	.400 .471 .416 .416 .426 .492 .478 .476 .427 .418 .321 .357 .383 .438 .379 .400 .200 .455 .444 .503 .598 .514 .497 .460 .383 .497 .460 .383 .486 .404 .407	4-12 598-894 531-772 4 in media and No. 4 in coach FT 181-256 94-139 115-168 62-88 75-110 37-63 17-26 21-27 14-23 5-7 1-3 0-0 0-2 622-912 492-708 and No. 2 in coaches polls FT 134-192 143-175 113-157 80-106 59-97 26-42 21-38 40-50 7-10 12-16 10-13 7-9	.333 .669 .688 es polls FT% .707 .676 .684 .705 .682 .587 .654 .778 .609 .714 .333000 .682 .695 FT% .698 .817 .720 .755 .608 .619 .553 .800 .700 .750 .759 .778	213 1506 1392 REB 261 195 345 101 193 132 34 30 20 6 5 1 2 212 1537 1370 REB 226 247 258 94 221 52 85 15 32 19 13 4 15 8	47.1 43.5 AVG 8.2 6.1 11.1 3.2 6.2 4.1 1.1 1.3 0.7 0.5 0.3 0.1 0.3 48.0 42.8 AVG 7.1 7.7 9.2 3.4 6.9 1.6 0.5 0.5 0.5 0.5 0.5 0.5 0.5 0.5 0.5 0.5	597 701 PF 70 89 100 76 80 63 32 11 32 8 7 1 1 570 684 PF 70 99 75 59 106 60 22 9 24 8 4	108 42 35 80 46 108 14 22 0 25 3 0	2630 2277 PTS 717 562 489 258 245 201 69 41 50 19 23 4 22 2680 2316 PTS 714 577 403 364 277 164 129 78 41 54 222	82.2 71.2 22.4 17.6 15.8 8.1 7.9 6.3 2.2 1.8 1.7 1.5 1.4 0.3 0.3 83.8 72.4 4 22.3 18.0 14.4 13.0 8.7 5.1 4.2 2.6 2.1 1.7
Frye, Jim Moe, Don Team JUNC Dipponents 1967-68 Diverall: 28-4, ACC: Player Miller, Larry Scott, Charlie Clark, Rusty Grubar, Dick Bunting, Bill Brown, Joe Fogler, Eddie Fletcher, Ralph Tuttle, Gerald Frye, Jim Delany, Jim Whitehead, Gra Webb, Ricky Team JUNC Dipponents 1968-69 Diverall: 27-5, ACC: Player Scott, Charlie Bunting, Bill Clark, Rusty Grubar, Dick Dedmon, Lee Fogler, Eddie Brown, Joe Delany, Jim Chadwick, Dave Tuttle, Gerald Gipple, Dale Tuttle, Richard Eggleston, Don Webb, Ricky Team	17 32 32 32 12-2 (1st), NC GP 32 31 32 31 32 32 31 32 29 13 17 12 7 32 32 12-2 (1st), NC GP 32 32 31 30 20 31 30 20 31 30 20 31 31 30 20 31 31 31 31 31 31 31 31 31 31 31 31 31	4-10 1016-2155 873-2101 AA Finalist, second p FG 268-545 234-490 187-393 98-227 85-199 82-196 26-81 10-28 18-47 7-16 11-29 2-5 1-5 1029-2261 912-2052 AA Final Four, No. 4 i FG 290-577 217-363 145-282 142-286 109-237 69-180 54-120 19-53 17-35 21-52 6-24 3-5 1-8 1-6	.400 .471 .416 .416 .492 .478 .476 .427 .418 .321 .357 .438 .379 .400 .200 .455 .444 .503 .598 .514 .497 .460 .383 .450 .358 .450 .358 .460 .358 .460 .250 .600 .125	4-12 598-894 531-772 4 in media and No. 4 in coach FT 181-256 94-139 115-168 62-88 75-110 37-63 17-26 21-27 14-23 5-7 1-3 0-0 0-2 622-912 492-708 and No. 2 in coaches polls FT 134-192 143-175 113-157 80-106 59-97 26-42 21-38 40-50 7-10 12-16 10-13 7-9 3-7	.333 .669 .688 es polls FT% .707 .676 .684 .705 .682 .587 .654 .778 .609 .714 .333000 .682 .695 FT% .698 .817 .720 .755 .608 .619 .553 .800 .700 .750 .769 .778 .429 .333	213 1506 1392 REB 261 195 345 101 193 345 30 20 6 5 1 2 212 1537 1370 REB 226 247 258 94 221 52 85 15 32 19 13 4 15 8 8 179	47.1 43.5 AVG 8.2 6.1 11.1 3.2 6.2 4.1 1.1 1.3 0.7 0.3 0.1 0.3 48.0 42.8 AVG 7.1 7.7 9.2 3.4 6.9 1.6 2.7 0.5 0.6 0.7 0.3 0.6 0.6 0.6 0.6 0.7 0.6 0.6 0.6 0.6 0.6 0.6 0.6 0.6 0.6 0.6	597 701 PF 70 89 100 76 80 63 32 11 32 8 7 1 1 570 684 PF 70 99 75 59 106 60 36 22 9 94 8 4 8 4	108 42 35 80 46 108 14 22 0 25 3 0 2	2630 2277 PTS 717 562 489 258 245 201 69 41 50 19 23 4 22 2680 2316 PTS 714 577 403 364 277 164 129 78 41 54 22 13 5 3	82.2 71.2 22.4 17.6 15.8 8.1 7.9 6.3 2.2 1.8 1.7 1.5 1.4 0.3 0.3 0.3 83.8 72.4 4 22.3 18.0 14.4 13.0 8.7 5.1 4.2 2.6 2.1 1.7 1.7 1.5 1.7 1.7 1.5 1.7 1.7 1.5 1.7 1.7 1.7 1.7 1.7 1.7 1.7 1.7 1.7 1.7
Frye, Jim Moe, Don Team UNC Opponents 1967-68 Overall: 28-4, ACC: Player Miller, Larry Scott, Charlie Clark, Rusty Grubar, Dick Bunting, Bill Brown, Joe Fogler, Eddie Fletcher, Ralph Tuttle, Gerald Frye, Jim Delany, Jim Whitehead, Gra Webb, Ricky Team UNC Opponents 1968-69	17 32 32 32 12-2 (1st), NC GP 32 32 31 32 32 31 32 32 23 29 13 17 12 7 32 32 32 12-2 (1st), NC GP 32 32 32 32 32 32 32 32 32 32 32 32 32	4-10 1016-2155 873-2101 AA Finalist, second p FG 268-545 234-490 187-393 98-227 85-199 82-196 26-81 10-28 18-47 7-16 11-29 2-5 1-5 1029-2261 912-2052 AA Final Four, No. 4 i FG 290-577 217-363 145-282 142-286 109-237 69-180 54-120 19-53 17-35 21-52 6-24 3-55 1-8	.400 .471 .416 .416 .471 .416 .478 .478 .476 .427 .418 .321 .357 .383 .438 .379 .400 .200 .455 .444 .503 .598 .496 .383 .497 .460 .383 .450 .358 .486 .404 .250 .404	4-12 598-894 531-772 4 in media and No. 4 in coach FT 181-256 94-139 115-168 62-88 75-110 37-63 17-26 21-27 14-23 5-7 1-3 0-0 0-2 622-912 492-708 and No. 2 in coaches polls FT 134-192 143-175 113-157 80-106 59-97 26-42 21-38 40-50 7-10 12-16 10-13 7-9 3-7	.333 .669 .688 es polls FT% .707 .676 .684 .705 .682 .587 .654 .778 .609 .714 .333000 .682 .695 FT% .698 .817 .720 .755 .608 .619 .553 .800 .700 .750 .769 .778	213 1506 1392 REB 261 195 345 101 193 132 34 30 20 6 5 1 2 212 1537 1370 REB 226 247 258 94 221 52 85 15 32 19 13 4 15 8	47.1 43.5 AVG 8.2 6.1 11.1 3.2 6.2 4.1 1.1 1.3 0.7 0.5 0.3 0.1 0.3 48.0 42.8 AVG 7.1 7.7 9.2 3.4 6.9 1.6 2.7 0.5 0.5 0.5 0.5 0.5 0.5 0.5 0.5 0.5 0.5	597 701 PF 70 89 100 76 80 63 32 11 32 8 7 1 1 570 684 PF 70 99 106 60 60 60 60 22 9 24 8 4 8	108 42 35 80 46 108 14 22 0 25 3 0 2	2630 2277 PTS 717 562 489 258 245 201 69 41 50 19 23 4 2 2680 2316 PTS 714 577 403 364 277 164 129 78 41 54 22 133 5	82.2 71.2 AVG 22.4 17.6 15.8 8.1 7.9 6.3 2.2 1.8 1.7 1.5 1.4 0.3 0.3 83.8 72.4 AVG 22.3 18.0 14.4 13.0 8.7 5.1 4.2 2.6 2.1 1.7 9.0 9.0 9.0 9.0 9.0 9.0 9.0 9.0 9.0 9.0

Overall: 18-9, ACC: 9											
									_		
Player	GP	FG	FG%	FT 150 015	FT%	REB	AVG	PF	A	PTS	AVG
Scott, Charlie	27	281-611	.460	169-215	.786	232	8.6	58	85	731	27.1
Wuycik, Dennis	27	148-270	.548	81-108	.750	203	7.5	83	39	377	14.0
Dedmon, Lee	25	133-276	.482	80-121	.661	235	9.4	86	46	346	13.8
Chamberlain, Bill	16	76-141	.539	32-49	.653	90	5.6	37	24	184	11.5
Fogler, Eddie	27	79-175	.451	32-49	.653	66	2.4	70	92	190	7.0
Chadwick, Dave	22	50-89	.562	15-27	.556	76	3.5	25	7	115	5.2
Delany, Jim	26	43-98	.439	44-56	.786	21	0.8	51	29	130	5.0
Previs, Steve	27	49-133	.368	32-47	.681	52	1.9	57	45	130	4.8
Gipple, Dale	21	25-44	.568	12-16	.750	18	0.9	17	18	62	3.0
Eggleston, Don	23	18-46	.391	26-33	.788	58	2.5	22	10	62	2.7
Tuttle, Richard	4	4-7	.571	2-4	.500	3	0.8	2	2	10	2.5
Huband, Kim	12	11-20	.550	4-7	.571	13	1.1	3	1	26	2.2
Corson, Craig	15	11-16	.688	4-9	.444	24	1.6	18	4	26	1.7
Earey, Mike	3	1-4	.250	2-2	1.000	0	0.0	0	0	4	1.3
Chambers, Bill	8	2-6	.333	2-4	.500	7	0.9	1	1	6	0.8
Team						138					
UNC	27	931-1936	.481	537-747	.719	1236	45.8	530	403	2399	88.9
Opponents	27	798-1810	.441	532-742	.717	1201	44.5	567	255	2128	78.8
1070 71											
1970-71	1_2 (1c+\ N	IT Champion No. 12 is	n modia	and No. 13 in coaches polls							
Player	GP	FG	FG%	FT	FT%	REB	AVG	PF	Α	PTS	AVG
	29	182-300	.607	169-197	.858	177	6.1	90	80	533	18.4
Wuycik, Dennis	31	179-313	.572	87-123	.707	216	7.0	86	86	445	14.4
Chamberlain, Bill	32	136-273	.498	124-170	.707	273	8.5	111	88	396	
Dedmon, Lee				92-115							12.4
Karl, George	32	150-286	.524		.800	104	3.3	88	78	392	12.3
Chadwick, Dave	32	112-191	.586	54-74	.730	106	3.3	42	28	278	8.7
Previs, Steve	31	78-189	.413	48-73	.658	95	3.1	81	90	204	6.6
Huband, Kim	32	76-150	.507	38-48	.792	74	2.3	48	36	190	5.9
Johnston, Donn	32	37-75	.493	17-28	.607	56	1.8	29	25	91	2.8
Gipple, Dale	32	29-80	.363	21-29	.724	41	1.3	23	46	79	2.5
Chambers, Bill	21	14-26	.538	20-25	.800	26	1.2	9	4	48	2.3
Eggleston, Don	14	6-12	.500	3-10	.300	13	0.9	4	2	15	1.1
Corson, Craig	27	6-23	.261	10-19	.526	39	1.4	29	10	22	0.8
Tuttle, Richard	14	4-9	.444	1-4	.250	4	0.3	3	7	9	0.6
Cox, John	9	1-5	.200	1-3	.333	4	0.4	4	2	3	0.3
Austin, John	12	0-3	.000	1-5	.200	5	0.4	6	4	1	0.1
Team						149					
UNC	32	1010-1935	.522	686-923	.743	1200	43.2	653	586	2706	84.6
						1382					
Opponents 1971-72	32	835-1993	.419	627-895	.701	1382	37.7	681	317	2297	71.8
1971-72 Overall: 29-5, ACC: 1 Player McAdoo, Robert	32 11-3 (1st), No GP 31	835-1993 CAA Final Four, No. 2 i FG 243-471	.419 in media FG% .516	627-895 and coaches' polls FT 118-167	.701 FT% .707	1206 REB 312	AVG 10.1	PF 83	317 A 72	PTS 604	AVG 19.5
1971-72 Overall: 29-5, ACC: 1 Player McAdoo, Robert Wuycik, Dennis	32 11-3 (1st), No GP 31 31	835-1993 CAA Final Four, No. 2 i	.419 in media FG% .516 .610	627-895 and coaches' polls FT 118-167 181-212	.701 FT% .707 .854	1206 REB 312 176	AVG 10.1 5.7	PF 83 93	317 A 72 74	PTS 604 559	AVG 19.5 18.0
1971-72 Overall: 29-5, ACC: 1 Player McAdoo, Robert Wuycik, Dennis Karl, George	32 11-3 (1st), N GP 31 31 29	835-1993 CAA Final Four, No. 2 i	.419 in media FG% .516 .610 .519	e and coaches' polls To 118-167 181-212 89-113	.701 FT% .707 .854 .788	1206 REB 312 176 72	AVG 10.1 5.7 2.5	PF 83 93 85	317 A 72 74 124	PTS 604 559 339	AVG 19.5 18.0 11.7
1971-72 Overall: 29-5, ACC: 1 Player McAdoo, Robert Wuycik, Dennis Karl, George Chamberlain, Bill	32 11-3 (1st), No GP 31 31 29 30	835-1993 CAA Final Four, No. 2 i FG 243-471 189-310 125-241 134-266	.419 in media FG% .516 .610 .519	and coaches' polls 118-167 181-212 89-113 60-83	.701 FT% .707 .854 .788 .723	1206 REB 312 176 72 169	AVG 10.1 5.7 2.5 5.6	PF 83 93 85 84	317 A 72 74 124 80	PTS 604 559 339 328	AVG 19.5 18.0 11.7 10.9
1971-72 Overall: 29-5, ACC: 1 Player McAdoo, Robert Wuycik, Dennis Karl, George Chamberlain, Bill Jones, Bobby	32 11-3 (1st), No GP 31 31 29 30 31	835-1993 CAA Final Four, No. 2 i FG 243-471 189-310 125-241 134-266 127-190	.419 in media FG% .516 .610 .519 .504	627-895 and coaches' polls FT 118-167 181-212 89-113 60-83 60-83 62-95	.701 FT% .707 .854 .788 .723 .653	1206 REB 312 176 72 169 195	AVG 10.1 5.7 2.5 5.6 6.3	PF 83 93 85 84 78	317 A 72 74 124 80 75	PTS 604 559 339 328 316	AVG 19.5 18.0 11.7 10.9 10.2
1971-72 Overall: 29-5, ACC: 1 Player McAdoo, Robert Wuycik, Dennis Karl, George Chamberlain, Bill Jones, Bobby Huband, Kim	32 11-3 (1st), No GP 31 31 29 30 31 31	835-1993 CAA Final Four, No. 2 i FG 243-471 189-310 125-241 134-266 127-190 60-122	.419 in media FG% .516 .610 .519 .504 .668 .492	### 627-895 ### and coaches' polls FT	.701 FT% .707 .854 .788 .723 .653	1206 REB 312 176 72 169 195 57	AVG 10.1 5.7 2.5 5.6 6.3 1.8	PF 83 93 85 84 78 43	317 A 72 74 124 80 75 44	PTS 604 559 339 328 316 173	AVG 19.5 18.0 11.7 10.9 10.2 5.6
1971-72 Overall: 29-5, ACC: 1 Player McAdoo, Robert Wuycik, Dennis Karl, George Chamberlain, Bill Jones, Bobby Huband, Kim Previs, Steve	32 11-3 (1st), No GP 31 31 29 30 31 31 31 31	835-1993 CAA Final Four, No. 2 i	.419 in media FG% .516 .610 .519 .504 .668 .492 .415	### and coaches' polls ### and coaches' polls ### 118-167 ### 181-212 ### 89-113 ### 60-83 ### 62-95 ### 53-57 ### 51-80	.701 FT% .707 .854 .723 .653 .930 .638	1206 REB 312 176 72 169 195 57 83	AVG 10.1 5.7 2.5 5.6 6.3 1.8 2.7	PF 83 93 85 84 78 43 81	317 A 72 74 124 80 75 44 151	PTS 604 559 339 328 316 173 163	AVG 19.5 18.0 11.7 10.9 10.2 5.6 5.3
1971-72 Overall: 29-5, ACC: 1 Player McAdoo, Robert Wuycik, Dennis Karl, George Chamberlain, Bill Jones, Bobby Huband, Kim Previs, Steve Johnston, Donn	32 11-3 (1st), No GP 31 31 29 30 31 31 31 31	835-1993 CAA Final Four, No. 2 i FG 243-471 189-310 125-241 134-266 127-190 60-122 56-135 35-66	.419 in media FG% .516 .610 .519 .504 .668 .492 .415	and coaches' polls FT 118-167 181-212 89-113 60-83 62-95 53-57 51-80 8-17	.701 FT% .707 .854 .788 .723 .653 .930 .638 .471	1206 REB 312 176 72 169 195 57 83 48	AVG 10.1 5.7 2.5 5.6 6.3 1.8 2.7	PF 83 93 85 84 78 43 81 22	317 A 72 74 124 80 75 44 151 12	PTS 604 559 339 328 316 173 163 78	AVG 19.5 18.0 11.7 10.9 10.2 5.6 5.3 2.5
1971-72 Overall: 29-5, ACC: 1 Player McAdoo, Robert Wuycik, Dennis Karl, George Chamberlain, Bill Jones, Bobby Huband, Kim Previs, Steve Johnston, Donn Chambers, Bill	32 11-3 (1st), No GP 31 31 29 30 31 31 31 31 29	835-1993 CAA Final Four, No. 2 i FG 243-471 189-310 125-241 134-266 127-190 60-122 56-135 35-66 19-40	.419 in media FG% .516 .610 .519 .504 .668 .492 .415 .530 .475	### 187-895 and coaches' polls	.701 FT% .707 .854 .723 .653 .930 .638 .471	1206 REB 312 176 72 169 195 57 83 48 23	AVG 10.1 5.7 2.5 5.6 6.3 1.8 2.7 1.5 0.8	PF 83 93 85 84 78 43 81 22 15	317 A 72 74 124 80 75 44 151 12	PTS 604 559 339 328 316 173 163 78 69	AVG 19.5 18.0 11.7 10.9 10.2 5.6 5.3 2.5
1971-72 Overall: 29-5, ACC: 1 Player McAdoo, Robert Wuycik, Dennis Karl, George Chamberlain, Bill Jones, Bobby Huband, Kim Previs, Steve Johnston, Donn Chambers, Bill O'Donnell, John	32 11-3 (1st), No GP 31 31 29 24	835-1993 CAA Final Four, No. 2 i FG 243-471 189-310 125-241 134-266 127-190 60-122 56-135 35-66 19-40 18-40	.419 in media FG% .516 .610 .519 .504 .668 .492 .415 .530 .475	### 1827-895 ### 181-212 ### 181-212 ### 89-113 ### 60-83 ### 62-95 ### 53-57 ### 51-80 ### 8-17 ### 31-43 ### 14-27	.701 FT% .707 .854 .723 .653 .930 .638 .471 .721	1206 REB 312 176 72 169 195 57 83 48 23 26	37.7 AVG 10.1 5.7 2.5 5.6 6.3 1.8 2.7 1.5 0.8 1.1	PF 83 93 85 84 78 43 81 22 15 17	317 A 72 74 124 80 75 44 151 12 14 12	PTS 604 559 339 328 316 173 163 78 69 50	AVG 19.5 18.0 11.7 10.9 10.2 5.6 5.3 2.5 2.4 2.1
1971-72 1971-72 Overall: 29-5, ACC: 1 Player McAdoo, Robert Wuycik, Dennis Karl, George Chamberlain, Bill Jones, Bobby Huband, Kim Previs, Steve Johnston, Donn Chambers, Bill O'Donnell, John Corson, Craig	32 11-3 (1st), No. 6P 31 31 29 30 31 31 31 31 29 24 29	835-1993 CAA Final Four, No. 2 i FG 243-471 189-310 125-241 134-266 127-190 60-122 56-135 35-66 19-40 18-40 14-32	.419 in media FG% .516 .610 .519 .504 .668 .492 .415 .530 .475 .450	And coaches' polls	FT% .707 .854 .788 .723 .653 .930 .638 .471 .721 .519	1206 REB 312 176 72 169 195 57 83 48 23 26 59	37.7 AVG 10.1 5.7 2.5 5.6 6.3 1.8 2.7 1.5 0.8 1.1 2.0	PF 83 93 85 84 78 43 81 22 15	72 74 124 80 75 44 151 12 14 12 13	PTS 604 559 339 328 316 173 163 78 69 50 43	AVG 19.5 18.0 11.7 10.9 10.2 5.6 5.3 2.5 2.4 2.1
1971-72 Overall: 29-5, ACC: 1 Player McAdoo, Robert Wuycik, Dennis Karl, George Chamberlain, Bill Jones, Bobby Huband, Kim Previs, Steve Johnston, Donn Chambers, Bill O'Donnell, John Corson, Craig Hite, Ray	32 11-3 (1st), N GP 31 31 29 30 31 31 31 31 29 24 29 29	835-1993 CAA Final Four, No. 2 i	.419 in media FG% .516 .610 .519 .504 .668 .492 .415 .530 .475 .450 .438	## 1875 ## 187	FT% .707 .854 .788 .723 .653 .930 .638 .471 .721 .519 .652	1206 REB 312 176 72 169 195 57 83 48 23 26 59	AVG 10.1 5.7 2.5 5.6 6.3 1.8 2.7 1.5 0.8 1.1 2.0	PF 83 93 85 84 78 43 81 22 15 17 25 8	72 74 124 80 75 44 151 12 14 12 13	PTS 604 559 339 328 316 173 163 78 69 500 443 32	AVG 19.5 18.0 11.7 10.9 10.2 5.6 5.3 2.5 2.4 2.1 1.5
1971-72 Overall: 29-5, ACC: 1 Player McAdoo, Robert Wuycik, Dennis Karl, George Chamberlain, Bill Jones, Bobby Huband, Kim Previs, Steve Johnston, Donn Chambers, Bill O'Donnell, John Corson, Craig Hite, Ray Jamison, Roger	32 11-3 (1st), No GP 31 31 29 30 31 31 31 31 29 24 29 29 5	835-1993 CAA Final Four, No. 2 i FG 243-471 189-310 125-241 134-266 127-190 60-122 56-135 35-66 19-40 18-40 14-32 7-23 2-8	.419 in media FG% .516 .610 .519 .504 .668 .492 .415 .530 .475 .450 .438 .304	627-895 and coaches' polls FT 118-167 181-212 89-113 60-83 62-95 53-57 51-80 8-17 31-43 14-27 15-23 18-24	FT% .707 .854 .788 .723 .653 .638 .471 .721 .519 .652 .750	1206 REB 312 176 72 169 195 57 83 48 23 26 59 18	AVG 10.1 5.7 2.5 5.6 6.3 1.8 2.7 1.5 0.8 1.1 2.0 0.6	PF 83 93 85 84 78 43 81 22 15 17 25 8	317 A 72 74 124 80 75 44 151 12 14 12 13 10	PTS 604 559 339 328 316 173 163 78 69 50 43 32 4	AVG 19.5 18.0 11.7 10.9 10.2 5.6 5.3 2.5 2.4 2.1 1.5 1.1
1971-72 Overall: 29-5, ACC: 1 Player McAdoo, Robert Wuycik, Dennis Karl, George Chamberlain, Bill Jones, Bobby Huband, Kim Previs, Steve Johnston, Donn Chambers, Bill O'Donnell, John Corson, Craig Hite, Ray Jamison, Roger Elston, Darrell	32 11-3 (1st), N GP 31 31 29 30 31 31 31 31 29 24 29 29	835-1993 CAA Final Four, No. 2 i	.419 in media FG% .516 .610 .519 .504 .668 .492 .415 .530 .475 .450 .438	## 1875 ## 187	FT% .707 .854 .788 .723 .653 .930 .638 .471 .721 .519 .652	1206 REB 312 176 72 169 195 57 83 48 23 26 59 18 0	AVG 10.1 5.7 2.5 5.6 6.3 1.8 2.7 1.5 0.8 1.1 2.0	PF 83 93 85 84 78 43 81 22 15 17 25 8	72 74 124 80 75 44 151 12 14 12 13	PTS 604 559 339 328 316 173 163 78 69 500 443 32	AVG 19.5 18.0 11.7 10.9 10.2 5.6 5.3 2.5 2.4 2.1 1.5 1.1
1971-72 Overall: 29-5, ACC: 1 Player McAdoo, Robert Wuycik, Dennis Karl, George Chamberlain, Bill Jones, Bobby Huband, Kim Previs, Steve Johnston, Donn Chambers, Bill O'Donnell, John Corson, Craig Hite, Ray Jamison, Roger	32 11-3 (1st), No GP 31 31 29 30 31 31 31 31 29 24 29 29 5 13	835-1993 CAA Final Four, No. 2 i FG 243-471 189-310 125-241 134-266 127-190 60-122 56-135 35-66 19-40 18-40 14-32 7-23 2-8 2-10	.419 in media FG% .516 .610 .519 .504 .668 .492 .415 .530 .475 .450 .438 .304 .250	### 1827-895 ### and coaches' polls ### 118-167 118-167 181-212 89-113 60-83 62-95 53-57 51-80 8-17 31-43 14-27 15-23 18-24 0-1 0-00	FT% .707 .854 .788 .723 .653 .638 .471 .721 .519 .652 .750	1206 REB 312 176 72 169 195 57 83 48 23 26 59 18	AVG 10.1 5.7 2.5 5.6 6.3 1.8 2.7 1.5 0.8 1.1 2.0 0.6	PF 83 93 85 84 78 43 81 22 15 17 25 8	317 72 74 124 80 75 44 151 12 14 12 13 10 1	PTS 604 559 339 328 316 173 163 78 69 50 43 32 4	AVG 19.5 18.0 11.7 10.9 10.2 5.3 2.5 2.4 2.1 1.5 1.1 0.3
1971-72 Overall: 29-5, ACC: 1 Player McAdoo, Robert Wuycik, Dennis Karl, George Chamberlain, Bill Jones, Bobby Huband, Kim Previs, Steve Johnston, Donn Chambers, Bill O'Donnell, John Corson, Craig Hite, Ray Jamison, Roger Elston, Darrell Team	32 11-3 (1st), No. 6P 31 31 29 30 31 31 31 29 24 29 29 5 13	835-1993 CAA Final Four, No. 2 i	.419 in media FG% .516 .610 .519 .504 .415 .530 .475 .450 .438 .304 .250 .200	### 1875 ### 1875	.701 FT% .707 .854 .788 .723 .653 .930 .638 .471 .721 .519 .652 .750 .000 .000	1206 REB 312 176 72 169 195 57 83 48 23 26 59 18 0 7 133	AVG 10.1 5.7 2.5 5.6 6.3 1.8 2.7 1.5 0.8 1.1 2.0 0.6 0.0	PF 83 93 85 84 78 43 81 22 15 8 0 7 7 641	317 A 72 74 124 80 75 44 151 12 14 12 13 10 1	PTS 604 559 339 328 316 173 163 78 69 50 43 32 4 4	AVG 19.5 18.0 11.7 10.9 10.2 5.6 5.3 2.5 2.4 2.1 1.5 1.1 0.8 0.3
1971-72 Overall: 29-5, ACC: 1 Player McAdoo, Robert Wuycik, Dennis Karl, George Chamberlain, Bill Jones, Bobby Huband, Kim Previs, Steve Johnston, Donn Chambers, Bill O'Donnell, John Corson, Craig Hite, Ray Jamison, Roger Eliston, Darrell Team	32 11-3 (1st), No GP 31 31 29 30 31 31 31 31 29 24 29 29 5 13	835-1993 CAA Final Four, No. 2 i FG 243-471 189-310 125-241 134-266 127-190 60-122 56-135 35-66 19-40 18-40 14-32 7-23 2-8 2-10	.419 in media FG% .516 .610 .519 .504 .668 .492 .415 .530 .475 .450 .438 .304 .250	### 1827-895 ### and coaches' polls ### 118-167 118-167 181-212 89-113 60-83 62-95 53-57 51-80 8-17 31-43 14-27 15-23 18-24 0-1 0-00	FT% .707 .854 .7854 .723 .653 .930 .638 .471 .519 .652 .750 .000	1206 REB 312 176 72 169 195 57 83 48 23 26 59 18 0 7	AVG 10.1 5.7 2.5 5.6 6.3 1.8 2.7 1.5 0.8 1.1 2.0 0.6	PF 83 93 85 84 78 43 81 22 15 17 25 8 0 7	317 72 74 124 80 75 44 151 12 14 12 13 10 1	PTS 604 559 339 328 316 173 163 78 69 50 43 32 4 4	AVG 19.5 18.0 11.7 10.9 10.2 5.3 2.5 2.4 2.1 1.5 1.1 0.3
1971-72 Overall: 29-5, ACC: 1 Player McAdoo, Robert Wuycik, Dennis Karl, George Chamberlain, Bill Jones, Bobby Huband, Kim Previs, Steve Johnston, Donn Chambers, Bill O'Donnell, John Corson, Craig Hite, Ray Jamison, Roger Elston, Darrell Team UNC Opponents	32 11-3 (1st), No. 6P 31 31 29 30 31 31 31 29 24 29 29 5 13	835-1993 CAA Final Four, No. 2 i	.419 in media FG% .516 .610 .519 .504 .415 .530 .475 .450 .438 .304 .250 .200	### 1875 ### 1875	.701 FT% .707 .854 .788 .723 .653 .930 .638 .471 .721 .519 .652 .750 .000 .000	1206 REB 312 176 72 169 195 57 83 48 23 26 59 18 0 7 133	AVG 10.1 5.7 2.5 5.6 6.3 1.8 2.7 1.5 0.8 1.1 2.0 0.6 0.0	PF 83 93 85 84 78 43 81 22 15 8 0 7 7 641	317 A 72 74 124 80 75 44 151 12 14 12 13 10 1	PTS 604 559 339 328 316 173 163 78 69 50 43 32 4 4	AVG 19.5 18.0 11.7 10.9 10.2 5.6 5.3 2.5 2.4 2.1 1.5 1.1 0.8 0.3
1971-72 Overall: 29-5, ACC: 1 Player McAdoo, Robert Wuycik, Dennis Karl, George Chamberlain, Bill Jones, Bobby Huband, Kim Previs, Steve Johnston, Donn Chambers, Bill O'Donnell, John Corson, Craig Hite, Ray Jamison, Roger Elston, Darrell Team UNC Opponents 1972-73	32 11-3 (1st), Ni GP 31 31 29 30 31 31 31 29 24 29 29 5 13	835-1993 CAA Final Four, No. 2 i FG 243-471 189-310 125-241 134-266 127-190 60-122 56-135 35-66 19-40 18-40 14-32 7-23 2-8 2-10 1031-1954 808-1918	.419 in media FG% .516 .610 .519 .504 .668 .492 .415 .530 .475 .450 .438 .304 .250 .200	627-895 and coaches' polls FT 118-167 181-212 89-113 60-83 62-95 53-57 51-80 8-17 31-43 14-27 15-23 18-24 0-1 0-0 700-942 597-853	.701 FT% .707 .854 .788 .723 .653 .930 .638 .471 .721 .519 .652 .750 .000 .000	1206 REB 312 176 72 169 195 57 83 48 23 26 59 18 0 7 133	AVG 10.1 5.7 2.5 5.6 6.3 1.8 2.7 1.5 0.8 1.1 2.0 0.6 0.0	PF 83 93 85 84 78 43 81 22 15 8 0 7 7 641	317 A 72 74 124 80 75 44 151 12 14 12 13 10 1	PTS 604 559 339 328 316 173 163 78 69 50 43 32 4 4	AVG 19.5 18.0 11.7 10.9 10.2 5.6 5.3 2.5 2.4 2.1 1.5 1.1 0.8 0.3
New York Province State	32 11-3 (1st), Ni GP 31 31 29 30 31 31 31 29 24 29 29 5 13 31 31	835-1993 CAA Final Four, No. 2 i FG 243-471 189-310 125-241 134-266 127-190 60-122 56-135 35-66 19-40 18-40 14-32 7-23 2-8 2-10 1031-1954 808-1918 T third place, No. 11 ii	.419 in media FG% .516 .610 .519 .504 .668 .492 .415 .530 .475 .450 .438 .304 .250 .200 .528 .421	### and coaches' polls ### and coaches' polls ### 118-167 181-212 ### 89-113 60-83 62-95 53-57 51-80 8-17 31-43 14-27 15-23 18-24 0-1 0-0 700-942 597-853 and No. 12 in coaches' polls	FT% .707 .854 .788 .723 .653 .930 .638 .471 .721 .519 .652 .750 .000 .743 .700	1206 REB 312 176 72 169 195 57 83 48 23 26 59 18 0 7 133 1378 1153	AVG 10.1 5.7 2.5 5.6 6.3 1.8 2.7 1.5 0.6 0.0 0.5	PF 83 93 85 84 78 43 81 22 15 17 25 8 0 7	72 74 124 80 75 44 151 12 13 10 1 10 1 1 10	PTS 604 559 339 328 316 173 163 78 69 50 43 32 4 4 2762 2213	AVG 19.5 18.0 11.7 10.9 10.2 5.6 5.3 2.5 2.4 2.1 1.5 1.1 0.8 0.3
1971-72 Overall: 29-5, ACC: 1 Player McAdoo, Robert Wuycik, Dennis Karl, George Chamberlain, Bill Jones, Bobby Huband, Kim Previs, Steve Johnston, Donn Chambers, Bill O'Donnell, John Corson, Craig Hite, Ray Jamison, Roger Elston, Darrell Team UNC Opponents 1972-73 Overall: 25-8, ACC: 8 Player	32 11-3 (1st), No GP 31 31 32 30 31 31 31 32 29 24 29 29 5 13 31 31 31 31 31 31 31 31 31	835-1993 CAA Final Four, No. 2 i FG 243-471 189-310 125-241 134-266 127-190 60-122 56-135 35-66 19-40 18-40 14-32 7-23 2-8 2-10 1031-1954 808-1918 T third place, No. 11 ii	.419 in media FG% .516 .610 .519 .504 .668 .492 .415 .530 .475 .450 .438 .304 .250 .200 .528 .421 n media FG%	and coaches' polls FT 118-167 181-212 89-113 60-83 62-95 53-57 51-80 8-17 31-43 14-27 15-23 18-24 0-1 0-0 700-942 597-853 and No. 12 in coaches' polls FT	.701 FT% .707 .854 .788 .723 .653 .930 .638 .471 .721 .519 .652 .750 .000 .000 .743 .700	1206 REB 312 176 72 169 195 57 83 48 23 26 59 18 0 7 133 1378 1153	AVG 10.1 5.7 2.5 5.6 6.3 1.8 2.7 1.5 0.8 1.1 2.0 0.6 0.0 0.5	PF 83 93 85 84 78 43 81 22 15 17 25 8 0 7 641 695	A 72 74 124 80 75 44 151 12 14 12 13 368 A	PTS 604 559 339 328 316 173 163 78 69 50 43 32 4 2762 2213	AVG 19.5 18.0 11.7 10.9 10.2 5.6 5.3 2.5 2.4 2.1 1.5 1.1 0.8 89.1 71.4
1971-72 Overall: 29-5, ACC: 1 Player McAdoo, Robert Wuycik, Dennis Karl, George Chamberlain, Bill Jones, Bobby Huband, Kim Previs, Steve Johnston, Donn Chambers, Bill O'Donnell, John Corson, Craig Hite, Ray Jamison, Roger Elston, Darrell Team UNC Opponents 1972-73 Overall: 25-8, ACC: 8 Player Karl, George	32 11-3 (1st), No GP 31 31 29 30 31 31 31 31 29 24 29 29 5 13 31 31 31 31 31 31 31 31 31	835-1993 CAA Final Four, No. 2 i FG 243-471 189-310 125-241 134-266 127-190 60-122 56-135 35-66 19-40 18-40 14-32 7-23 2-8 2-10 1031-1954 808-1918 T third place, No. 11 ii FG 219-437	.419 in media FG% .516 .610 .519 .504 .668 .492 .415 .530 .475 .450 .438 .304 .250 .200 .528 .421 n media FG% .501	## 124-163 ## 124-163 ## 124-163 ## 124-163 ## 124-163 ## 124-163	.701 FT% .707 .854 .788 .723 .653 .930 .638 .471 .721 .519 .652 .750 .000 .000 .743 .700	1206 REB 312 176 72 169 195 57 83 48 23 26 59 18 0 7 133 1378 1153	AVG 10.1 5.7 2.5 5.6 6.3 1.8 2.7 1.5 0.8 1.1 2.0 0.6 0.0 0.5 44.5 37.2	PF 83 93 85 84 78 43 81 12 22 15 17 25 8 0 7	317 A 72 74 124 80 75 44 151 12 14 12 13 10 1 1 1 683 368	PTS 604 559 339 328 316 173 163 788 669 50 43 32 4 4 2762 2213	AVG 19.5 18.0 11.7 10.9 5.6 5.3 2.5 2.4 2.1 1.5 1.1 0.8 0.3 89.1 71.4
1971-72 Overall: 29-5, ACC: 1 Player McAdoo, Robert Wuycik, Dennis Karl, George Chamberlain, Bill Jones, Bobby Huband, Kim Previs, Steve Johnston, Donn Chambers, Bill O'Donnell, John Corson, Craig Hite, Ray Jamison, Roger Elston, Darrell Team UNC Opponents 1972-73 Overall: 25-8, ACC: 8 Player Karl, George Jones, Bobby	32 11-3 (1st), Ni GP 31 31 29 30 31 31 31 29 24 29 29 5 13 31 31 31 31 31 31 31 31 31	835-1993 CAA Final Four, No. 2 i FG 243-471 189-310 125-241 134-266 127-190 60-122 56-135 35-66 19-40 18-40 14-32 7-23 2-8 2-10 1031-1954 808-1918 T third place, No. 11 ii FG 219-437 206-343	.419 in media FG% .516 .610 .519 .504 .668 .492 .415 .530 .475 .450 .438 .304 .250 .200 .528 .421 n media FG% .501	## 124-163 ## 128-167 ## 118-167 ## 118-167 ## 118-167 ## 118-1212 ## 89-113 ## 60-83 ## 62-95 ## 53-57 ## 51-80 ## 8-17 ## 124-163 ## 84-128	.701 FT% .707 .854 .788 .723 .653 .930 .638 .471 .519 .652 .750 .000 .000 .743 .700 FT% .761	REB 312 176 72 169 195 57 83 48 23 26 59 18 0 7 7 133 1378 1153	AVG 10.1 5.7 2.5 5.6 6.3 1.8 2.7 1.5 0.8 1.1 2.0 0.6 0.0 0.5 44.5 37.2	PF 83 93 85 84 78 43 81 22 15 17 25 8 0 7 641 695	317 A 72 74 124 80 75 44 151 12 13 10 1 1 683 368	PTS 604 559 339 328 316 173 163 78 69 50 43 322 4 2762 2213	AVG 19.5 18.0 11.7 10.9 10.2 5.6 5.3 2.5 2.4 2.1 1.5 1.1 0.8 89.1 71.4
1971-72 Overall: 29-5, ACC: 1 Player McAdoo, Robert Wuycik, Dennis Karl, George Chamberlain, Bill Jones, Bobby Huband, Kim Previs, Steve Johnston, Donn Chambers, Bill O'Donnell, John Corson, Craig Hite, Ray Jamison, Roger Elston, Darrell Team UNC Opponents 1972-73 Overall: 25-8, ACC: 8 Player Karl, George Jones, Bobby Stahl, Ed	32 11-3 (1st), Ni GP 31 31 29 30 31 31 31 31 31 31 31 31 31 31 31 31 31	835-1993 CAA Final Four, No. 2 i FG 243-471 189-310 125-241 134-266 127-190 60-122 56-135 35-66 19-40 18-40 14-32 7-23 2-8 2-10 1031-1954 808-1918 T third place, No. 11 ii FG 219-437 206-343 162-340	.419 in media FG% .516 .610 .519 .504 .668 .492 .415 .530 .475 .450 .438 .304 .250 .200 .528 .421 n media FG% .501 .601	## 124-163 and coaches' polls ## 118-167 118-167 181-212 89-113 60-83 62-95 53-57 51-80 8-17 31-43 14-27 15-23 18-24 0-1 0-0 700-942 597-853 ## 124-163 84-128 84-128 73-88	.701 FT% .707 .854 .788 .723 .653 .930 .638 .471 .519 .652 .750 .000 .000 .743 .700 FT% .761 .656 .830	1206 REB 312 176 72 169 195 57 83 48 23 26 59 18 0 7 133 1378 1153	AVG 10.1 5.7 2.5 5.6 6.3 1.8 2.7 1.5 0.8 1.1 2.0 0.6 0.0 0.5 44.5 37.2 AVG 3.1 10.5 6.1	PF 83 93 85 84 78 43 81 22 15 17 25 8 0 7 641 695 PF 105 89 104	317 A 72 74 124 80 75 44 151 12 13 10 1 1 683 368	PTS 604 559 339 328 316 173 163 78 69 50 43 32 4 4 2762 2213 PTS 562 496 397	AVG 19.5 18.0 11.7 10.9 10.2 5.6 5.3 2.5 2.4 2.1 1.5 1.1 0.8 0.3 89.1 71.4 AVG 17.0 15.0 12.4
1971-72 Overall: 29-5, ACC: 1 Player McAdoo, Robert Wuycik, Dennis Karl, George Chamberlain, Bill Jones, Bobby Huband, Kim Previs, Steve Johnston, Donn Chambers, Bill O'Donnell, John Corson, Craig Hite, Ray Jamison, Roger Elston, Darrell Team UNC Opponents 1972-73 Overall: 25-8, ACC: 8 Player Karl, George Jones, Bobby Stahl, Ed Washington, Donald	32 (1-3 (1st), No GP 31 31 32 30 31 31 31 31 29 24 29 29 5 13 31 31 31 31 31 31 31 31 31	835-1993 CAA Final Four, No. 2 i FG 243-471 189-310 125-241 134-266 127-190 60-122 56-135 35-66 19-40 18-40 14-32 7-23 2-8 2-10 1031-1954 808-1918 T third place, No. 11 ii FG 219-437 206-343 162-340 38-64	.419 in media FG% .516 .610 .519 .504 .668 .492 .415 .530 .475 .450 .200 .528 .421 n media FG% .501 .601 .476	## 124-163 ## 124-163 ## 124-163 ## 124-163 ## 124-163 ## 128-185 ## 124-163 ## 128-185 ## 128-185 ## 128-185 ## 124-163 ## 128-185 ## 128	FT% .707 .854 .7854 .783 .653 .930 .638 .471 .721 .519 .652 .750 .000 .743 .700 FT% .761 .656 .830 .833	REB 312 176 72 169 195 57 83 48 23 26 59 18 0 7 133 1378 1153	AVG 10.1 5.7 2.5 5.6 6.3 1.8 2.7 1.5 0.8 1.1 2.0 0.6 0.0 0.5 44.5 37.2 AVG 3.1 10.5 6.1 4.4	PF 83 93 85 84 78 43 81 22 15 17 25 8 0 7 F 105 89 104 19	317 A 72 74 124 80 75 44 151 12 14 12 13 10 1 1 1 683 368 A 192 130 81 13	PTS 604 559 339 328 316 173 163 78 69 50 43 32 4 4 2762 2213 PTS 562 496 397 86	AVG 19.5 18.0 11.7 10.9 10.2 5.6 5.3 2.5 2.4 2.1 1.5 1.1 0.8 0.3 89.1 71.4 AVG 17.0 15.0 12.4
1971-72 Overall: 29-5, ACC: 1 Player McAdoo, Robert Wuycik, Dennis Karl, George Chamberlain, Bill Jones, Bobby Huband, Kim Previs, Steve Johnston, Donn Chambers, Bill O'Donnell, John Corson, Craig Hite, Ray Jamison, Roger Elston, Darrell Team UNC Opponents 1972-73 Overall: 25-8, ACC: 8 Player Karl, George Jones, Bobby Stahl, Ed Washington, Donald Elston, Darrell	32 11-3 (1st), No GP 31 31 31 32 30 31 31 31 31 29 24 29 5 13 31 31 31 31 31 31 31 31 31 31 31 31	835-1993 CAA Final Four, No. 2 i FG 243-471 189-310 125-241 134-266 127-190 60-122 56-135 35-66 19-40 18-40 14-32 7-23 2-8 2-10 1031-1954 808-1918 T third place, No. 11 ii FG 219-437 206-343 162-340 38-64 135-261	.419 in media FG% .516 .610 .519 .504 .668 .492 .415 .530 .475 .450 .250 .200 .528 .421 n media FG% .501 .601 .476 .594	## 124-163 ## 124-163 ## 124-163 ## 125-895 ## 124-163 ## 124-163 ## 124-163 ## 124-163 ## 124-163 ## 124-163 ## 124-163 ## 124-163 ## 124-163 ## 124-163 ## 124-163 ## 124-163 ## 124-163 ## 124-163 ## 124-163 ## 124-163	.701 FT% .707 .854 .788 .723 .653 .930 .638 .471 .721 .519 .652 .750 .000 .000 .743 .700 FT% .761 .656 .830 .833 .772	REB 312 176 72 169 195 57 83 48 23 26 59 118 0 77 133 1378 1153 REB 103 348 194 31 93	AVG 10.1 5.7 2.5 5.6 6.3 1.8 2.7 1.5 0.8 1.1 2.0 0.6 0.0 0.5 44.5 37.2 AVG 3.1 10.5 6.1 4.4 4.4 2.9	PF 83 93 85 84 78 43 81 122 15 17 25 8 0 7 7 641 695 PF 105 89 104 19 65	317 A 72 74 124 80 75 44 151 12 14 12 13 10 683 368 A 192 130 81 13	PTS 604 559 339 328 316 173 163 78 69 50 43 32 4 4 2762 2213 PTS 562 496 397 86 314	AVG 19.5 18.0 11.7 10.9 10.2 5.6 5.3 2.5 2.4 2.1 1.5 1.1 0.8 0.3 89.1 71.4 AVG 17.0 15.0 12.4 12.3 9.8
1971-72 Overall: 29-5, ACC: 1 Player McAdoo, Robert Wuycik, Dennis Karl, George Chamberlain, Bill Jones, Bobby Huband, Kim Previs, Steve Johnston, Donn Chambers, Bill O'Donnell, John Corson, Craig Hite, Ray Jamison, Roger Elston, Darrell Team UNC Opponents 1972-73 Overall: 25-8, ACC: 8 Player Karl, George Jones, Bobby Stahl, Ed Washington, Donald Elston, Darrell Kupchak, Mitch	32 11-3 (1st), Ni GP 31 31 29 30 31 31 31 31 29 24 29 29 5 13 31 31 31 31 31 31 31 31 31 31 31 31	835-1993 CAA Final Four, No. 2 i FG 243-471 189-310 125-241 134-266 127-190 60-122 56-135 35-66 19-40 18-40 14-32 7-23 2-8 2-10 1031-1954 808-1918 T third place, No. 11 ii FG 219-437 206-343 162-340 38-64 135-261 99-164	.419 in media FG% .516 .610 .519 .504 .668 .492 .415 .530 .475 .450 .250 .200 .528 .421 n media FG% .501 .601 .476 .591 .604	## 124-163 ## 124-163 ## 124-163 ## 124-163 ## 128-187 ## 124-163 ## 128-187 ## 124-163 ## 128-187 ## 124-163 ## 128-188 ## 10-12 ## 128-188 ## 10-12 ## 128-188 ## 10-12 ## 128-188 ## 10-12 ## 128-188 ## 10-12 ## 128-188 ## 10-12 ## 128-188 ## 10-12 ## 156-95	.701 FT% .707 .854 .788 .723 .653 .930 .638 .471 .721 .519 .652 .750 .000 .000 .743 .700 FT% .761 .656 .830 .833 .772 .589	REB 312 176 72 169 195 57 83 48 23 26 59 18 0 77 133 1378 1153 REB 103 348 194 31 93 165	AVG 10.1 5.7 2.5 5.6 6.3 1.8 2.7 1.5 0.8 1.1 2.0 0.6 5.3 7.2 44.5 37.2 44.5 3.1 10.5 6.1 4.4 2.9	PF 83 93 85 84 78 43 81 122 15 17 25 8 0 7 7 641 695 PF 105 89 104 19 65 57	A 72 74 124 80 75 44 151 12 13 10 683 368 A 192 130 81 13 100 34	PTS 604 559 339 328 316 173 163 78 69 50 43 32 4 4 2762 2213 PTS 562 496 397 86 314 254	AVG 19.5 18.0 11.7 10.9 5.6 5.3 2.5 2.4 2.1 1.5 1.1 0.8 0.3 89.1 71.4 AVG 17.0 15.0 12.4 12.3 9.8 7.7
1971-72 Overall: 29-5, ACC: 1 Player McAdoo, Robert Wuycik, Dennis Karl, George Chamberlain, Bill Jones, Bobby Huband, Kim Previs, Steve Johnston, Donn Chambers, Bill O'Donnell, John Corson, Craig Hite, Ray Jamison, Roger Elston, Darrell Team UNC Opponents 1972-73 Overall: 25-8, ACC: 8 Player Karl, George Jones, Bobby Stahl, Ed Washington, Donald Elston, Darrell Kupchak, Mitch O'Donnell, John	32 11-3 (1st), Ni GP 31 31 31 29 30 31 31 31 31 31 31 31 31 31 31 31 31 31	835-1993 CAA Final Four, No. 2 i FG 243-471 189-310 125-241 134-266 127-190 60-122 56-135 35-66 19-40 18-40 14-32 7-23 2-8 2-10 1031-1954 808-1918 T third place, No. 11 ii FG 219-437 206-343 162-340 38-64 135-261 99-164 98-171	.419 in media FG% .516 .610 .519 .504 .668 .492 .415 .530 .475 .450 .438 .304 .250 .200 .528 .421 n media FG% .501 .601 .476 .594 .517	### 124-163 ### 1	.701 FT% .707 .854 .788 .723 .653 .930 .638 .471 .519 .652 .750 .000 .000 .743 .700 FT% .761 .656 .830 .833 .772 .589	REB 312 176 72 169 195 57 83 48 23 26 59 18 0 7 133 1378 1153 REB 103 348 194 31 93 165	AVG 10.1 5.7 2.5 5.6 6.3 1.8 2.7 1.5 0.8 1.1 2.0 0.6 0.0 0.5 44.5 37.2 AVG 3.1 10.5 6.1 4.4 2.9	PF 83 93 85 84 78 43 81 22 15 17 25 8 0 7 641 695 PF 105 89 104 19 65 57 81	317 A 72 74 124 80 75 44 151 12 13 10 1 1 683 368 A 192 130 81 13 100 34 65	PTS 604 559 339 328 316 173 163 78 69 50 43 32 4 2762 2213 PTS 562 496 397 86 314 254 225	AVG 19.5 18.0 11.7 10.9 10.2 5.6 5.3 2.5 2.4 2.1 1.5 1.1 0.8 0.3 89.1 71.4 AVG 17.0 15.0 12.4 12.3 9.8 7.7 6.8
1971-72 Overall: 29-5, ACC: 1 Player McAdoo, Robert Wuycik, Dennis Karl, George Chamberlain, Bill Jones, Bobby Huband, Kim Previs, Steve Johnston, Donn Chambers, Bill O'Donnell, John Corson, Craig Hite, Ray Jamison, Roger Elston, Darrell Team UNC Opponents 1972-73 Overall: 25-8, ACC: 8 Player Karl, George Jones, Bobby Stahl, Ed Washington, Darrell Kupchak, Mitch O'Donnell, John Johnston, Donn	32 11-3 (1st), No GP 31 31 31 29 30 31 31 31 31 29 24 29 5 13 31 31 31 31 31 31 31 31 31 31 31 31	835-1993 CAA Final Four, No. 2 i FG 243-471 189-310 125-241 134-266 127-190 60-122 56-135 35-66 19-40 18-40 14-32 7-23 2-8 2-10 1031-1954 808-1918 T third place, No. 11 ii FG 219-437 206-343 162-340 38-64 135-261 99-164 98-171 89-167	.419 in media FG% .516 .610 .519 .504 .668 .492 .415 .530 .475 .450 .200 .528 .421 n media FG% .501 .601 .476 .594 .517 .604	### 124-163 ### 1	.701 FT% .707 .854 .783 .653 .930 .638 .471 .519 .652 .750 .000 .000 .743 .700 FT% .761 .656 .830 .833 .772 .589 .759 .759	REB 312 176 72 169 195 57 83 48 23 26 59 18 0 7 133 1378 1153 REB 103 348 194 31 93 165 666 115	AVG 10.1 5.7 2.5 5.6 6.3 1.8 2.7 1.5 0.6 0.0 0.5 44.5 37.2 AVG 3.1 10.5 6.1 4.4 2.9 5.0 3.5	PF 83 93 85 84 78 43 81 22 15 17 25 8 0 7 641 695 PF 105 89 104 19 65 57 81 51	317 A 72 74 124 80 75 44 151 12 13 10 1 1 1 683 368 A 192 130 81 13 100 34 65 112	PTS 604 559 339 328 316 173 163 78 69 50 43 32 4 4 4 2762 2213 PTS 562 496 397 86 314 225 220 200	AVG 19.5 18.0 11.7 10.9 10.2 5.6 5.3 2.5 2.1 1.5 1.1 0.8 0.3 89.1 71.4 AVG 17.0 15.0 12.4 12.3 9.8 7.7 6.8 6.1
1971-72 1971-72 1971-72 1971-72 190verall: 29-5, ACC: 1 Player McAdoo, Robert Wuycik, Dennis Karl, George Chamberlain, Bill Jones, Bobby Huband, Kim Previs, Steve Johnston, Donn Chambers, Bill O'Donnell, John Corson, Craig Hite, Ray Jamison, Roger Elston, Darrell Team UNC Opponents 1972-73 Overall: 25-8, ACC: 8 Player Karl, George Johnes, Bobby Stahl, Ed Washington, Donald Elston, Darrell Kupchak, Mitch O'Donnell, John Johnston, Donn Harrison, Ray	32 31-3 (1st), No GP 31 31 31 29 30 31 31 31 31 31 31 31 31 31 31 31 31 31	835-1993 CAA Final Four, No. 2 i FG 243-471 189-310 125-241 134-266 127-190 60-122 56-135 35-66 19-40 18-40 14-32 7-23 2-8 2-10 1031-1954 808-1918 T third place, No. 11 ii FG 219-437 206-343 162-340 38-64 135-261 99-164 98-171 89-167 44-90	.419 in media FG% .516 .610 .519 .504 .668 .492 .415 .530 .475 .450 .200 .528 .421 n media FG% .501 .601 .476 .594 .517 .604 .573 .533 .489	## 124-163 ## 124-163 ## 125-85 ## 125-85 ## 126-85	.701 FT% .707 .854 .788 .723 .653 .930 .638 .471 .721 .519 .652 .750 .000 .000 FT% .761 .656 .830 .833 .772 .589 .569 .733 .636	REB 312 176 72 169 195 57 83 48 23 26 59 18 0 7 133 1378 1153	AVG 10.1 5.7 2.5 5.6 6.3 1.8 2.7 1.5 0.8 1.1 2.0 0.6 0.0 0.5 44.5 37.2 AVG 3.1 10.5 6.1 4.4 2.9 5.0 3.5 5.6 6.3 1.8 7.0 7.0 7.0 7.0 7.0 7.0 7.0 7.0	PF 83 93 85 84 78 43 81 22 15 17 25 8 0 7 7 641 695 PF 105 89 104 19 65 57 81 27	A 72 74 124 80 75 44 151 12 13 10 1 1 1 1 1 1 1 1 1 1 1 1 1 1 1 1 1	PTS 604 559 339 328 316 173 163 78 69 50 43 32 4 4 2762 2213 PTS 562 496 397 86 314 225 200 95	AVG 19.5 18.0 11.7 10.9 10.2 5.6 5.3 2.5 2.4 2.1 1.5 1.1 0.8 0.3 89.1 71.4 AVG 17.0 15.0 12.4 12.3 9.8 7.7 6.8
1971-72 Overall: 29-5, ACC: 1 Player McAdoo, Robert Wuycik, Dennis Karl, George Chamberlain, Bill Jones, Bobby Huband, Kim Previs, Steve Johnston, Donn Chambers, Bill O'Donnell, John Corson, Craig Hite, Ray Jamison, Roger Elston, Darrell Team UNC Opponents 1972-73 Overall: 25-8, ACC: 8 Player Karl, George Jones, Bobby Stahl, Ed Washington, Donald Elston, Darrell Kupchak, Mitch O'Donnell, John Johnston, Donn Harrison, Ray Hoffman, Brad	32 11-3 (1st), Ni GP 31 31 31 29 30 31 31 31 31 31 31 31 31 31 31 31 31 31	835-1993 CAA Final Four, No. 2 i FG 243-471 189-310 125-241 134-266 127-190 60-122 56-135 35-66 19-40 18-40 14-32 7-23 2-8 2-10 1031-1954 808-1918 T third place, No. 11 ii FG 219-437 206-343 162-340 38-64 135-261 99-164 98-171 89-167 44-90 35-87	.419 in media FG% .516 .610 .519 .504 .668 .492 .415 .530 .475 .450 .250 .200 .528 .421 n media FG% .501 .601 .476 .594 .517 .604 .573 .533	and coaches' polls FT 118-167 181-212 89-113 60-83 62-95 53-57 51-80 8-17 31-43 14-27 15-23 18-24 0-1 0-0 700-942 597-853 and No. 12 in coaches' polls FT 124-163 84-128 73-88 10-12 44-57 56-95 29-51 22-30 7-11 22-28	FT% .707 .854 .788 .723 .653 .930 .638 .471 .721 .519 .652 .750 .000 .000 FT% .761 .656 .830 .833 .772 .589 .569 .733 .636 .786	REB 312 176 72 169 195 57 83 48 23 26 59 18 0 7 133 1378 1153	AVG 10.1 5.7 2.5 5.6 6.3 1.8 2.7 1.5 0.8 1.1 2.0 0.6 0.0 0.5 44.5 37.2 AVG 3.1 10.5 6.1 4.2.9 5.0 2.0 3.1 10.5 6.1 4.0 5.0 6.1 6.1 6.1 6.1 6.1 6.1 6.1 6.1 6.1 6.1	PF 83 93 85 84 78 43 81 122 15 17 25 8 0 7 7 641 695 89 104 19 65 57 81 51 27 42	317 A 72 74 124 80 75 44 151 12 13 10 1 1 683 368 A 192 130 81 13 100 34 65 112 47	PTS 604 559 339 328 316 173 163 78 69 50 43 32 4 4 2762 2213 PTS 562 496 397 86 314 254 225 200 955	AVG 19.5 18.0 11.7 10.9 5.6 5.3 2.5 2.4 2.1 1.5 1.1 0.8 0.3 89.1 71.4 4 12.3 9.8 6.1 4.3 2.9
1971-72 Overall: 29-5, ACC: 1 Player McAdoo, Robert Wuycik, Dennis Karl, George Chamberlain, Bill Jones, Bobby Huband, Kim Previs, Steve Johnston, Donn Chambers, Bill O'Donnell, John Corson, Craig Hite, Ray Jamison, Roger Elston, Darrell Team UNC Opponents 1972-73 Overall: 25-8, ACC: 8 Player Karl, George Jones, Bobby Stahl, Ed Washington, Donald Elston, Darrell Kupchak, Mitch O'Donnell, John Johnston, Donn Harrison, Ray Hoffman, Brad Waddell, Charles	32 11-3 (1st), Ni GP 31 31 31 31 31 31 31 31 31 31 31 31 31	835-1993 CAA Final Four, No. 2 i FG 243-471 189-310 125-241 134-266 127-190 60-122 56-135 35-66 19-40 18-40 14-32 7-23 2-8 2-10 1031-1954 808-1918 T third place, No. 11 ii FG 219-437 206-343 162-340 38-64 135-261 99-164 98-171 89-167 44-90 35-87 6-13	.419 in media FG% .516 .610 .519 .504 .668 .492 .415 .530 .475 .450 .250 .200 .528 .421 n media FG% .501 .601 .476 .594 .517 .604 .573 .533 .489 .402 .462	and coaches' polls FT 118-167 181-212 89-113 60-83 62-95 53-57 51-80 8-17 31-43 14-27 15-23 18-24 0-01 700-942 597-853 and No. 12 in coaches' polls FT 124-163 84-128 73-88 10-12 444-57 56-95 29-51 22-30 7-11 22-28	.701 FT% .707 .854 .788 .723 .653 .930 .638 .471 .519 .652 .750 .000 .000 .743 .700 FT% .761 .656 .830 .833 .772 .589 .569 .733 .636 .786 .889	REB 312 176 72 169 195 57 83 48 23 26 59 18 0 7 133 1378 1153 REB 103 348 194 31 93 165 66 115 37 17	AVG 10.1 5.7 2.5 5.6 6.3 1.8 2.7 1.5 0.8 1.1 2.0 0.6 0.0 0.5 44.5 37.2 AVG 3.1 10.5 6.1 4.4 2.9 5.0 0.0 0.0 0.0 0.0 0.0 0.0 0.0 0.0 0.0	PF 83 93 85 84 78 43 81 22 15 17 25 8 0 7 7 641 695 89 104 19 65 57 81 51 27 42 5	317 A 72 74 124 80 75 44 151 12 13 10 1 1 1 683 368 A 192 130 81 13 100 34 65 112 47 46	PTS 604 559 339 328 316 173 163 78 69 50 43 32 4 4 2762 2213 PTS 562 496 397 86 314 254 225 200 95	AVG 19.5 18.0 11.7 10.9 10.2 5.6 5.3 2.5 2.4 2.1 1.5 1.1 0.8 89.1 71.4 AVG 17.0 15.0 12.4 12.3 9.8 6.1 4.3 2.9 1.8
1971-72 Overall: 29-5, ACC: 1 Player McAdoo, Robert Wuycik, Dennis Karl, George Chamberlain, Bill Jones, Bobby Huband, Kim Previs, Steve Johnston, Donn Chambers, Bill O'Donnell, John Corson, Craig Hite, Ray Jamison, Roger Elston, Darrell Team UNC Opponents 1972-73 Overall: 25-8, ACC: 8 Player Karl, George Jones, Bobby Stahl, Ed Washington, Donald Elston, Darrell Kupchak, Mitch O'Donnell, John Johnston, Donn Harrison, Ray Hoffman, Brad Waddell, Charles Hite, Ray	32 11-3 (1st), Ni GP 31 31 31 31 31 31 31 31 31 31 31 31 31	835-1993 CAA Final Four, No. 2 i FG 243-471 189-310 125-241 134-266 127-190 60-122 56-135 35-66 19-40 18-40 14-32 7-23 2-8 2-10 1031-1954 808-1918 T third place, No. 11 ii FG 219-437 206-343 162-340 38-64 135-261 99-164 98-171 89-167 44-90 35-87 6-13 14-25	.419 in media FG% .516 .610 .519 .504 .668 .492 .415 .530 .475 .450 .200 .200 .528 .421 n media FG% .501 .476 .594 .517 .604 .573 .533 .489 .402 .560	### 124-163 ### 1	.701 FT% .707 .854 .7854 .783 .653 .930 .638 .471 .519 .652 .750 .000 .000 .743 .700 FT% .761 .656 .830 .833 .772 .589 .589 .733 .636 .786 .786 .889 .643	REB 312 176 72 169 195 57 83 48 23 26 59 18 0 7 133 1378 1153 REB 103 348 194 31 93 165 66 115 37 7	AVG 10.1 5.7 2.5 5.6 6.3 1.8 2.7 1.5 0.8 1.1 2.0 0.5 44.5 37.2 AVG 3.1 10.5 6.1 4.4 2.9 5.0 2.0 3.5 1.7 0.6 6.3	PF 83 93 85 84 78 43 81 22 15 17 25 8 0 7 641 695 PF 105 89 104 19 65 57 81 51 27 42 5 20	317 A 72 74 124 80 75 44 151 12 13 10 1 1 683 368 A 192 130 81 13 100 34 65 112 47 46 4	PTS 604 559 339 328 316 173 163 78 69 50 43 32 4 4 2762 2213 PTS 562 496 397 86 314 254 225 200 95 92 200 37	AVG 19.5 18.0 11.7 10.9 10.2 5.6 5.3 2.5 2.4 2.1 1.5 1.1 0.8 0.3 89.1 71.4 AVG 17.0 12.4 12.3 9.8 7.7 6.8 6.1 4.3 2.9 1.8
1971-72 1971-72 1971-72 1971-72 190verall: 29-5, ACC: 1 Player McAdoo, Robert Wuycik, Dennis Karl, George Chamberlain, Bill Jones, Bobby Huband, Kim Previs, Steve Johnston, Donn Chambers, Bill O'Donnell, John Corson, Craig Hite, Ray Jamison, Roger Elston, Darrell Team UNC Opponents 1972-73 Overall: 25-8, ACC: 8 Player Karl, George Jones, Bobby Stahl, Ed Washington, Donald Elston, Darrell Kupchak, Mitch O'Donnell, John Johnston, Donn Harrison, Ray Hoffman, Brad Waddell, Charles Hite, Ray Bell, Mickey	32 31-3 (1st), No GP 31 31 31 32 30 31 31 31 31 29 24 29 5 13 31 31 31 31 31 31 31 31 31 31 31 31	835-1993 CAA Final Four, No. 2 i FG 243-471 189-310 125-241 134-266 127-190 60-122 56-135 35-66 19-40 18-40 14-32 7-23 2-8 2-10 1031-1954 808-1918 T third place, No. 11 ii FG 219-437 206-343 162-340 38-64 135-261 99-164 98-171 89-167 44-90 35-87 6-13 14-25	.419 in media FG% .516 .610 .519 .504 .668 .492 .415 .450 .475 .450 .200 .528 .421 n media FG% .501 .601 .476 .594 .517 .604 .573 .489 .402 .462 .460 .333	and coaches' polls FT 118-167 181-212 89-113 60-83 62-95 53-57 51-80 8-17 31-43 14-27 15-23 18-24 0-1 0-0 700-942 597-853 and No. 12 in coaches' polls FT 124-163 84-128 73-88 10-12 44-57 56-95 29-51 22-28 8-9 9-14 6-12	.701 FT% .707 .854 .788 .723 .653 .930 .638 .471 .721 .519 .652 .750 .000 .000 .743 .700 FT% .761 .656 .830 .833 .772 .589 .569 .786 .889 .569 .786 .889 .569 .786	REB 312 176 72 169 195 57 83 48 23 26 59 18 0 77 133 1378 1153 REB 103 348 194 31 93 165 66 115 37 17 7 244 8	AVG 10.1 5.7 2.5 5.6 6.3 1.8 2.7 1.5 0.8 1.1 2.0 0.6 0.0 0.5 44.5 37.2 AVG 3.1 10.5 6.1 4.4 2.9 5.0 2.0 3.5 1.7 0.5 0.8	PF 83 93 85 84 78 43 81 22 15 17 25 8 0 7 7 641 695 PF 105 89 104 19 65 57 81 51 27 42 5 20 6	317 A 72 74 124 80 75 44 151 12 14 12 13 10 1 1 1 1 1 1 1 4 12 13 368	PTS 604 559 339 328 316 173 163 78 69 50 43 322 4 4 2762 2213 PTS 562 496 397 86 314 254 225 200 95 92 20 37	AVG 19.5 18.0 11.7 10.9 10.2 5.6 5.3 2.5 2.4 2.1 1.5 1.1 0.8 0.3 89.1 71.4 AVG 17.0 15.0 12.4 12.3 9.8 7.7 6.8 6.1 4.3 2.9 1.8 1.0 1.0 1.0 1.0 1.0 1.0 1.0 1.0 1.0 1.0
1971-72 Overall: 29-5, ACC: 1 Player McAdoo, Robert Wuycik, Dennis Karl, George Chamberlain, Bill Jones, Bobby Huband, Kim Previs, Steve Johnston, Donn Chambers, Bill O'Donnell, John Corson, Craig Hite, Ray Jamison, Roger Elston, Darrell Team UNC Opponents 1972-73 Overall: 25-8, ACC: 8 Player Karl, George Jones, Bobby Stahl, Ed Washington, Donald Elston, Darrell Kupchak, Mitch O'Donnell, John Johnston, Donn Harrison, Ray Hoffman, Brad Waddell, Charles Hite, Ray Bell, Mickey Chambers, Bill	32 11-3 (1st), Ni GP 31 31 31 31 31 31 31 31 31 31 31 31 31	835-1993 CAA Final Four, No. 2 i FG 243-471 189-310 125-241 134-266 127-190 60-122 56-135 35-66 19-40 18-40 14-32 7-23 2-8 2-10 1031-1954 808-1918 T third place, No. 11 ii FG 219-437 206-343 162-340 38-64 135-261 99-164 98-171 89-167 44-90 35-87 6-13 14-25	.419 in media FG% .516 .610 .519 .504 .668 .492 .415 .530 .475 .450 .200 .200 .528 .421 n media FG% .501 .476 .594 .517 .604 .573 .533 .489 .402 .560	and coaches' polls FT 118-167 181-212 89-113 60-83 62-95 53-57 51-80 8-17 31-43 14-27 15-23 18-24 0-1 0-0 700-942 597-853 and No. 12 in coaches' polls FT 124-163 84-128 73-88 10-12 44-57 56-95 29-51 22-28 8-9 9-14 6-12	.701 FT% .707 .854 .7854 .783 .653 .930 .638 .471 .519 .652 .750 .000 .000 .743 .700 FT% .761 .656 .830 .833 .772 .589 .589 .733 .636 .786 .786 .889 .643	REB 312 176 72 169 195 57 83 48 23 26 59 18 153 1378 1153 REB 103 348 194 31 93 165 66 115 37 7 7 24 8 8	AVG 10.1 5.7 2.5 5.6 6.3 1.8 2.7 1.5 0.8 1.1 2.0 0.5 44.5 37.2 AVG 3.1 10.5 6.1 4.4 2.9 5.0 2.0 3.5 1.7 0.6 6.3	PF 83 93 85 84 78 43 81 22 15 17 25 8 0 7 641 695 PF 105 89 104 19 65 57 81 51 27 42 5 20	317 A 72 74 124 80 75 44 151 12 13 10 1 1 683 368 A 192 130 81 13 100 34 65 112 47 46 4	PTS 604 559 339 328 316 173 163 78 69 50 43 32 4 4 2762 2213 PTS 562 496 397 86 314 254 225 200 95 92 200 37	AVG 19.5 18.0 11.7 10.9 10.2 5.6 5.3 2.5 2.4 2.1 1.5 1.1 0.8 0.3 89.1 71.4 AVG 17.0 15.0 12.4 12.3 9.8 7.7 6.8 6.1 4.3 2.9 1.8 1.0 1.0 1.0 1.0 1.0 1.0 1.0 1.0 1.0 1.0
1971-72 Overall: 29-5, ACC: 1 Player McAdoo, Robert Wuycik, Dennis Karl, George Chamberlain, Bill Jones, Bobby Huband, Kim Previs, Steve Johnston, Donn Chambers, Bill O'Donnell, John Corson, Craig Hite, Ray Jamison, Roger Elston, Darrell Team UNC Opponents 1972-73 Overall: 25-8, ACC: 8 Player Karl, George Jones, Bobby Stahl, Ed Washington, Donald Elston, Darrell Kupchak, Mitch O'Donnell, John Johnston, Donn Harrison, Ray Hoffman, Brad Waddell, Charles Hite, Ray Bell, Mickey Chambers, Bill Team	32 11-3 (1st), Ni GP 31 31 31 31 31 31 31 31 31 31 31 31 31	835-1993 CAA Final Four, No. 2 i FG 243-471 189-310 125-241 134-266 127-190 60-122 56-135 35-66 19-40 18-40 14-32 7-23 2-8 2-10 1031-1954 808-1918 T third place, No. 11 ii FG 219-437 206-343 162-340 38-64 135-261 99-164 98-171 89-167 44-90 35-87 6-13 14-25 2-6 3-10	.419 sin media FG% .516 .610 .519 .504 .668 .492 .415 .530 .475 .450 .250 .200 .528 .421 n media FG% .501 .601 .476 .593 .489 .492 .560 .533 .489 .402 .462 .560 .333 .300	and coaches' polls FT 118-167 181-212 89-113 60-83 60-83 62-95 53-57 51-80 8-17 31-43 14-27 15-23 18-24 0-1 0-0 700-942 597-853 and No. 12 in coaches' polls FT 124-163 84-128 73-88 10-12 44-57 56-95 29-51 22-30 7-11 22-28 8-9 9-14 6-12 2-2	.701 FT% .707 .854 .788 .723 .653 .930 .638 .471 .721 .519 .652 .750 .000 .000 .743 .700 FT% .761 .656 .830 .833 .772 .589 .569 .733 .636 .786 .889 .643 .500 1.000	REB 312 176 72 169 195 57 83 48 23 26 59 18 0 7 133 1378 1153	AVG 10.1 5.7 2.5 5.6 6.3 1.8 2.7 1.5 0.8 1.1 2.0 0.6 0.0 0.5 44.5 37.2 AVG 3.1 10.5 6.1 4.4 2.9 5.0 2.0 3.5 1.7 0.5 0.6 0.8 0.3	PF 83 93 85 84 78 43 81 122 15 17 25 89 104 19 65 57 81 51 27 42 5 20 6 4	## A 72 74 124 80 75 44 151 12 13 10 1 1 1 1 1 1 1 1	PTS 604 559 339 328 316 173 163 78 69 50 43 32 4 4 2762 2213 PTS 562 496 397 86 314 225 200 95 92 20 37 10 8	AVG 19.5 18.0 11.7 10.9 10.2 5.6 5.3 2.5 2.4 2.1 1.5 1.1 0.8 89.1 71.4 AVG 17.0 15.0 12.4 12.3 9.8 6.1 4.3 7.7 6.8 6.1 4.3 0.7 0.7
1971-72 Overall: 29-5, ACC: 1 Player McAdoo, Robert Wuycik, Dennis Karl, George Chamberlain, Bill Jones, Bobby Huband, Kim Previs, Steve Johnston, Donn Chambers, Bill O'Donnell, John Corson, Craig Hite, Ray Jamison, Roger Elston, Darrell Team UNC Opponents 1972-73 Overall: 25-8, ACC: 8 Player Karl, George Jones, Bobby Stahl, Ed Washington, Donald Elston, Darrell Kupchak, Mitch O'Donnell, John Johnston, Donn Harrison, Ray Hoffman, Brad Waddell, Charles Hite, Ray Bell, Mickey Chambers, Bill	32 31-3 (1st), No GP 31 31 31 32 30 31 31 31 31 29 24 29 5 13 31 31 31 31 31 31 31 31 31 31 31 31	835-1993 CAA Final Four, No. 2 i FG 243-471 189-310 125-241 134-266 127-190 60-122 56-135 35-66 19-40 18-40 14-32 7-23 2-8 2-10 1031-1954 808-1918 T third place, No. 11 ii FG 219-437 206-343 162-340 38-64 135-261 99-164 98-171 89-167 44-90 35-87 6-13 14-25	.419 in media FG% .516 .610 .519 .504 .668 .492 .415 .450 .475 .450 .200 .528 .421 n media FG% .501 .601 .476 .594 .517 .604 .573 .489 .402 .462 .460 .333	and coaches' polls FT 118-167 181-212 89-113 60-83 62-95 53-57 51-80 8-17 31-43 14-27 15-23 18-24 0-1 0-0 700-942 597-853 and No. 12 in coaches' polls FT 124-163 84-128 73-88 10-12 44-57 56-95 29-51 22-28 8-9 9-14 6-12	.701 FT% .707 .854 .788 .723 .653 .930 .638 .471 .721 .519 .652 .750 .000 .000 .743 .700 FT% .761 .656 .830 .833 .772 .589 .569 .786 .889 .569 .786 .889 .569 .786	REB 312 176 72 169 195 57 83 48 23 26 59 18 153 1378 1153 REB 103 348 194 31 93 165 66 115 37 7 7 24 8 8	AVG 10.1 5.7 2.5 5.6 6.3 1.8 2.7 1.5 0.8 1.1 2.0 0.0 0.5 44.5 37.2 AVG 3.1 10.5 6.1 4.4 2.9 5.0 0.0 0.5 1.0 0.0 0.0 0.0 0.0 0.0 0.0 0.0	PF 83 93 85 84 78 43 81 22 15 17 25 8 0 7 7 641 695 PF 105 89 104 19 65 57 81 51 27 42 5 20 6	317 A 72 74 124 80 75 44 151 12 14 12 13 10 1 1 1 1 1 1 1 4 12 13 368	PTS 604 559 339 328 316 173 163 78 69 50 43 322 4 4 2762 2213 PTS 562 496 397 86 314 254 225 200 95 92 20 37	AVG 19.5 18.0 11.7 10.9 10.2 5.6 5.3 2.5 1.1 0.8 89.1 71.4 AVG 17.0 15.0 12.4 12.3 9.8 7.7 6.8 6.1 4.3 2.9 1.8 1.3 0.7 0.7

1015-1952 .520 870-1895 .459 NCAA Sweet 16, No. 9 in media a FG FG% 239-397 .602 191-370 .516 200-396 .505 147-274 .536 83-157 .529 78-147 .531 30-66 .455 21-33 .636 22-31 .710 16-36 .444 4-7 .571 1-3 .333 1-2 .500 4-14 .286 1037-1933 .536 1014-2154 .471 AA first round, No. 8 in media and FG FG% 206-387 .532 190-330 .576 190-351 .541 156-255 .612 86-193 .446 51-96 .531 12-19 .632 17-40 .425 19-65 .292 19-39 .487 14-38 .368 0-1 .000 4-10 .400 1-4 .250 1-7 .143 0-2 .000 0-1 .000	97-150 126-161 98-130 37-43 72-98 30-35 33-49 28-43 11-19 10-18 2-2 2-2 0-0 3-5 549-755 389-556 I No. 6 in coaches' polls FT 128-164 112-150 101-130 106-131 30-42 26-33 1-2 14-20 8-16 7-17 0-3	FT% .647 .783 .754 .860 .735 .857 .673 .651 .579 .556 1.000 1.000 .600 .727 .700 FT% .780 .747 .777 .809 .714 .788 .500 .700 .500 .412 .000 1.000 .500 .500 .500 .500 .000	0 119 1144 1049 REB 334 85 195 55 143 120 30 47 19 25 4 4 0 111 128 1200 1090 REB 51 316 66 221 54 56 19 18 33 18 13 0 2 4 15 0 1	0.0 40.9 37.5 AVG 10.8 2.7 6.3 1.8 4.6 4.1 0.9 1.5 0.7 0.8 0.2 0.6 0.0 0.4 38.7 35.2 AVG 1.8 11.3 5.7 7.6 1.9 1.9 2.7 0.6 0.6 0.5 0.0 0.2 0.8 0.8 0.0 0.5	1 574 594 PF 90 74 87 66 98 57 57 32 10 9 4 1 1 15 601 699 PF 72 77 83 89 74 51 7 19 24 43 12 0 43 12 0 43 12 0 44 17 18 19 19 19 19 19 19 19 19 19 19	677 354 A 39 161 137 125 36 30 61 32 3 18 3 1 0 12 658 391 A 203 37 96 24 154 17 7 7 12 24 10 2 4 0 1	BL ST 1 52 32 15 16 71 15 26 4 52 0 8 4 3 0 9 1 13 1 21 0 7 0 0 0 1 0 0 0 0	2437 2108 PTS 575 508 498 331 238 186 93 70 55 42 10 4 2 11 2623 2417 PTS 540 492 481 418 202 128 25 48 46 45 28 29 3 3 3 4 5 4 6 4 7 8 8 8 8 8 8 8 8 8 8 8 8 8 8 8 8 8 8	0. 0. 0. 0. 87. 75. 87. 75. 87. 16. 10. 0. 0. 0. 0. 17. 16. 18. 17. 16. 17. 18. 17. 18. 19. 19. 19. 19. 19. 19. 19. 19. 19. 19
0-0 .000 1015-1952 .520 870-1895 .459 NCAA Sweet 16, No. 9 in media a FG FG% 239-397 .602 191-370 .516 200-396 .505 147-274 .536 83-157 .529 78-147 .531 30-66 .455 21-33 .636 22-31 .710 16-36 .444 4-7 .571 1-3 .333 1-2 .500 4-14 .286 1037-1933 .536 1014-2154 .471 AA first round, No. 8 in media and FG FG% 206-387 .532 190-330 .576 190-351 .541 156-255 .612 86-193 .446 51-96 .531 12-19 .632 17-40 .425 19-65 .292 19-39 .487 14-38 .368 0-1 .000 4-10 .400 1-4 .250 1-7 .143	407-578 368-521 and No. 10 in coaches' polls	.704 .706 FT% .647 .783 .754 .860 .735 .857 .673 .651 .579 .556 1.000 1.000 .600 .727 .700 FT% .780 .747 .777 .809 .714 .788 .500 .700 .500 .412 .000 1.000 .500 .500 .000	119 1144 1049 REB 334 85 195 55 143 120 30 47 19 25 4 4 0 111 128 1200 1090 REB 51 316 166 221 54 56 19 18 33 18 33 18 13 0 2 4 4 15	40.9 37.5 AVG 10.8 2.7 6.3 1.8 4.6 4.1 0.9 1.5 0.7 0.8 0.2 0.6 0.0 0.4 38.7 35.2 AVG 1.8 11.3 5.7 7.6 1.9 2.7 0.6 0.0 0.0 0.0 0.0 0.0 0.0 0.0 0.0 0.0	574 594 PF 90 74 87 66 98 57 32 10 9 4 1 1 15 601 699 PF 72 77 83 89 74 51 7 7 19 24 43 12 0 0 43 12 12 12 12 12 12 12 13 14 15 15 16 16 17 17 17 17 17 17 17 17 17 17 17 17 17	0 677 354 39 161 137 125 36 30 61 32 3 18 3 10 0 12 658 391 4 154 17 7 7 7 7 122 4 10 2 4 4 10 10 10 10 10 10 10 10 10 10 10 10 10	1 52 32 15 16 71 15 26 4 52 0 8 4 3 0 9 1 13 1 21 0 7 0 0 0 1 0 0	2437 2108 PTS 575 508 498 331 238 186 93 70 55 42 10 4 2 211 2623 2417 PTS 540 492 481 418 202 2 128 48 49 49 49 49 49 40 40 40 40 40 40 40 40 40 40 40 40 40	0. 0. 0. 87, 75. 87, 75. 87, 75. 87, 75. 87, 75. 87, 75. 87, 87, 87, 87, 87, 87, 87, 87, 87, 87,
0-0 .000 1015-1952 .520 870-1895 .459 NCAA Sweet 16, No. 9 in media a FG FG% 239-397 .602 191-370 .516 200-396 .505 147-274 .536 83-157 .529 78-147 .531 30-66 .455 21-33 .636 22-31 .710 16-36 .444 4-7 .571 1-3 .333 1-2 .500 4-14 .286 1037-1933 .536 1014-2154 .471 AA first round, No. 8 in media and FG FG% 206-387 .532 190-330 .576 190-351 .541 156-255 .612 86-193 .446 51-96 .531 12-19 .632 17-40 .425 19-65 .292 19-39 .487 14-38 .368 0-1 .000 4-10 .400	407-578 368-521 and No. 10 in coaches' polls FT 97-150 126-161 98-130 37-43 72-98 30-35 33-49 28-43 11-19 10-18 2-2 2-2 0-0 3-5 549-755 389-556 I No. 6 in coaches' polls FT 128-164 112-150 101-130 106-131 30-42 26-33 1-2 14-20 8-16 7-17 0-3 2-2 2-2 1-2	.704 .706 .647 .783 .754 .860 .735 .857 .673 .651 .579 .556 1.000 .000 .600 .727 .700 .747 .780 .747 .777 .809 .714 .788 .500 .700 .500 .412 .000 .500	119 1144 1049 REB 334 85 195 55 143 120 30 47 19 25 4 0 11 128 1200 1090 REB 51 316 166 221 54 56 19 18 33 18 13 0 0 2	40.9 37.5 10.8 2.7 6.3 1.8 4.6 4.1 0.9 1.5 0.7 0.8 0.2 0.6 0.0 0.4 38.7 35.2 4 4.1 1.3 5.7 7.6 1.9 1.9 2.7 6.3 1.8 1.8 1.8 1.9 1.9 1.9 1.9 1.9 1.9 1.9 1.9 1.9 1.9	574 594 PF 90 74 87 66 98 57 57 32 10 9 4 1 1 1 5 601 699 PF 722 77 83 89 74 51 7 7 9 7 9 1 9 9 1 9 1 9 1 9 1 9 1 9 1	0 677 354 39 161 137 125 36 61 32 3 18 3 1 0 12 658 391 4 203 37 96 24 154 17 7 7 7 12 24 10 24	1 52 32 15 16 71 15 26 4 52 0 8 4 3 0 9 1 13 1 21 0 7 0 0	2437 2108 PTS 575 508 498 331 238 186 93 70 55 42 10 4 2 11 2623 2417 PTS 540 498 498 498 498 498 498 498 498 498 498	0. 0. 0. 87. 75. 87. 75. 18. 16. 10. 77. 6. 0. 0. 0. 0. 11. 11. 11. 11. 11. 11. 11
0-0 .000 1015-1952 .520 870-1895 .459 NCAA Sweet 16, No. 9 in media a FG FG% 239-397 .602 191-370 .516 200-396 .505 147-274 .536 83-157 .529 78-147 .531 30-66 .455 21-33 .636 22-31 .710 16-36 .444 4-7 .571 1-3 .333 1-2 .500 4-14 .286 1037-1933 .536 1014-2154 .471 AA first round, No. 8 in media and FG FG% 206-387 .532 190-330 .576 190-351 .541 156-255 .612 86-193 .446 51-96 .531 12-19 .632 17-40 .425 19-65 .292 19-39 .487 14-38 .368 0-1 .000	407-578 368-521 and No. 10 in coaches' polls	.704 .706 .647 .783 .754 .860 .735 .857 .673 .651 .579 .556 1.000 1.000 .000 .600 .727 .700 .747 .777 .809 .714 .788 .500 .700 .500 .700 .500	119 1144 1049 REB 334 85 195 55 143 120 30 47 19 25 4 4 0 11 128 1200 1090 REB 51 316 166 221 54 56 19 18 33 18 33 18	40.9 37.5 AVG 10.8 2.7 6.3 1.8 4.6 4.1 0.9 1.5 0.7 0.8 0.2 0.6 0.0 0.4 38.7 35.2 AVG 1.8 11.3 5.7 7.6 1.9 1.9 1.9 1.0 1.0 1.0 1.0 1.0 1.0 1.0 1.0 1.0 1.0	574 594 PF 90 74 87 66 98 57 32 10 9 4 1 1 1 5 601 699 PF 72 77 83 89 74 51 77 19 24 43 12 0	0 677 354 39 161 137 125 36 30 61 32 3 18 3 1 0 12 658 391 4 203 37 96 24 154 17 7 7 7 7 7 12 24	1 52 32 15 16 71 15 26 4 52 0 8 4 3 0 9 1 13 1 21 0 7	2437 2108 PTS 575 508 498 331 238 186 93 70 55 42 10 4 2 11 2623 2417 PTS 540 492 481 418 202 128 48 46 46 45 28 28	0. 0. 0. 18. 16. 10. 0. 0. 0. 0. 0. 0. 0. 11. 11. 11. 1
0-0 .000 1015-1952 .520 870-1895 .459 NCAA Sweet 16, No. 9 in media a FG FG% 239-397 .602 191-370 .516 200-396 .505 147-274 .536 83-157 .529 78-147 .531 30-66 .455 21-33 .636 22-31 .710 16-36 .444 4-7 .571 1-3 .333 1-2 .500 4-14 .286 1037-1933 .536 1014-2154 .471 AA first round, No. 8 in media and FG FG% 206-387 .532 190-330 .576 190-351 .541 156-255 .612 86-193 .446 51-96 .531 12-19 .632 17-40 .425 19-65 .292 19-39 .487 14-38 .368	407-578 368-521 and No. 10 in coaches' polls	.704 .706 .706 .647 .783 .754 .860 .735 .857 .673 .651 .579 .556 1.000 1.000 .000 .600 .727 .700 .747 .777 .809 .714 .788 .500 .700 .500 .700 .500	119 1144 1049 REB 334 85 195 55 143 120 30 47 19 25 4 4 4 0 111 128 1200 1090 REB 51 316 166 221 54 56 19 18 33 18 33 18	40.9 37.5 AVG 10.8 2.7 6.3 1.8 4.6 4.1 0.9 1.5 0.7 0.8 0.2 0.6 0.0 0.4 38.7 35.2 AVG 1.8 11.3 5.7 7.6 1.9 1.9 1.9 1.9 1.9 1.9 1.9 1.9 1.9 1.9	574 594 PF 90 74 87 66 98 57 57 32 10 9 4 1 1 15 601 699 PF 72 77 83 89 74 51 77 19 24 43 12	0 677 354 39 161 137 125 36 30 61 32 3 18 3 1 0 0 12 658 391 4 203 37 96 24 154 17 7 7 7 7 7	1 52 32 15 16 71 15 26 4 52 0 8 4 3 0 9 1 13 1 21	2437 2108 PTS 575 508 498 331 238 186 93 70 55 42 10 4 2 11 2623 2417 PTS 540 492 481 418 202 128 481 418 202 481 418 203 248 498 498 498 498 498 498 498 498 498 4	0. 0. 0. 87. 75. 87. 16. 10. 0. 0. 0. 0. 18. 17. 16. 14. 77. 4. 3. 1. 1. 1. 1. 1. 1. 1. 1. 1. 1. 1. 1. 1.
0-0 .000 1015-1952 .520 870-1895 .459 NCAA Sweet 16, No. 9 in media a FG FG% 239-397 .602 191-370 .516 200-396 .505 147-274 .536 83-157 .529 78-147 .531 30-66 .455 21-33 .636 22-31 .710 16-36 .444 4-7 .571 1-3 .333 1-2 .500 4-14 .286 1037-1933 .536 1014-2154 .471 AA first round, No. 8 in media and FG FG% 206-387 .532 190-330 .576 190-351 .541 156-255 .612 86-193 .446 51-96 .531 12-19 .632 17-40 .425 19-39 .487	407-578 368-521 and No. 10 in coaches' polls FT 97-150 126-161 98-130 37-43 72-98 30-35 33-49 28-43 11-19 10-18 2-2 2-2 0-0 3-5 549-755 389-556 I No. 6 in coaches' polls FT 128-164 112-150 101-130 106-131 30-42 26-33 1-2 14-20 8-16 7-17	.704 .706 .647 .783 .754 .860 .735 .857 .673 .651 .579 .556 1.000 1.000 .000 .600 .727 .700 .747 .780 .747 .777 .809 .714 .788 .500 .700 .500 .700	119 1144 1049 REB 334 85 195 55 143 120 30 47 19 25 4 4 0 111 128 1200 1090 REB 51 316 66 221 54 56 19 18 33 38	40.9 37.5 10.8 2.7 6.3 1.8 4.6 4.1 0.9 1.5 0.7 0.8 0.2 0.6 0.0 0.4 38.7 35.2 AVG 1.8 11.3 5.7 7.7 6.3 1.9 1.9 1.9 1.9 1.9 1.9 1.9 1.9 1.9 1.9	574 594 PF 90 74 87 66 98 57 32 10 9 4 1 1 15 601 699 PF 72 77 83 89 74 51 7	0 677 354 39 161 137 125 36 30 61 32 3 18 3 1 0 12 658 391 4 203 37 96 24 17 7 7 7 7	1 52 32 15 16 71 15 26 4 52 0 8 4 3 0 9 1 13 1 21	2437 2108 PTS 575 508 498 331 238 186 93 70 55 42 10 4 2 11 2623 2417 PTS 540 492 481 418 202 128 25 48 46 45	0. 0. 87. 75. 87. 16. 10. 0. 0. 0. 84. 77. 16. 14. 3. 1. 1. 1. 1. 1. 1.
0-0 .000 1015-1952 .520 870-1895 .459 NCAA Sweet 16, No. 9 in media a FG FG% 239-397 .602 191-370 .516 200-396 .505 147-274 .536 83-157 .529 78-147 .531 30-66 .455 21-33 .636 22-31 .710 16-36 .444 4-7 .571 1-3 .333 1-2 .500 4-14 .286 1037-1933 .536 1014-2154 .471 AA first round, No. 8 in media and FG FG% 206-387 .532 190-330 .576 190-351 .541 156-255 .612 86-193 .446 51-96 .531 12-19 .632 17-40 .425 19-65 .292	407-578 368-521 and No. 10 in coaches' polls FT 97-150 126-161 98-130 37-43 72-98 30-35 33-49 28-43 11-19 10-18 2-2 2-2 0-0 3-5 549-755 389-556 I No. 6 in coaches' polls FT 128-164 112-150 101-130 106-131 30-42 26-33 1-2 14-20 8-16	.704 .706 .647 .783 .754 .860 .735 .857 .673 .651 .579 .556 1.000 1.000 .000 .600 .727 .700 .747 .777 .809 .714 .788 .500 .700 .700	119 1144 1049 REB 334 85 195 55 143 120 30 47 19 25 4 0 111 128 1200 1090 REB 51 316 221 54 56 19 18 33	40.9 37.5 10.8 2.7 6.3 1.8 4.6 4.1 0.9 1.5 0.7 0.8 0.2 0.6 0.0 0.4 38.7 35.2 AVG 1.8 11.3 5.7 7.6 1.9 1.9 1.9	574 594 PF 90 74 87 66 98 57 57 32 10 9 4 1 1 1 5 601 699 PF 72 77 83 89 74 51 77 83	0 677 354 39 161 137 125 36 61 32 3 18 3 1 0 12 658 391 4 203 37 96 24 154 17 7	1 52 32 15 16 71 15 26 4 52 0 8 4 3 0 9 1 13	2437 2108 PTS 575 508 498 331 238 186 93 70 55 42 10 4 2 11 2623 2417 PTS 540 492 481 418 202 128 25 48 46	0. 0. 0. 87. 75. 87. 75. 18. 16. 10. 77. 6. 3. 2. 1. 1. 0. 0. 0. 18. 17. 16. 17. 16. 17. 16. 17. 16. 17. 17. 16. 17. 17. 17. 17. 17. 18. 17. 17. 18. 17. 18. 18. 17. 18. 18. 19. 19. 19. 19. 19. 19. 19. 19. 19. 19
0-0 .000 1015-1952 .520 870-1895 .459 NCAA Sweet 16, No. 9 in media a FG FG% 239-397 .602 191-370 .516 200-396 .505 147-274 .536 83-157 .529 78-147 .531 30-66 .455 21-33 .636 22-31 .710 16-36 .444 4-7 .571 1-3 .333 1-2 .500 4-14 .286 1037-1933 .536 1014-2154 .471 AA first round, No. 8 in media and FG FG% 206-387 .532 190-330 .576 190-351 .541 156-255 .612 86-193 .446 51-96 .531 12-19 .632 17-40 .425	407-578 368-521 and No. 10 in coaches' polls 797-150 126-161 98-130 37-43 72-98 30-35 33-49 28-43 11-19 10-18 2-2 2-2 0-0 3-5 549-755 389-556 I No. 6 in coaches' polls FT 128-164 112-150 101-130 106-131 30-42 26-33 1-2	.704 .706 .647 .783 .754 .860 .735 .857 .673 .651 .579 .556 1.000 .000 .600 .727 .700 .747 .777 .809 .714 .788 .500 .700	119 1144 1049 REB 334 85 195 55 143 120 30 47 19 25 4 0 11 128 1200 1090 REB 51 316 166 221 54 56 19 18	40.9 37.5 10.8 2.7 6.3 1.8 4.6 4.1 0.9 1.5 0.7 0.8 0.2 0.6 0.0 0.4 38.7 35.2 AVG 1.8 11.3 5.7 7.6 1.9 1.9	574 594 PF 90 74 87 66 98 57 32 10 9 4 1 1 1 5 601 699 PF 722 77 83 89 74 51	0 677 354 39 161 137 125 36 30 61 32 3 18 3 1 0 12 658 391 4 203 37 96 24 154 17 7	1 52 32 15 16 71 15 26 4 52 0 8 4 3 0 9	2437 2108 PTS 575 508 498 331 238 186 93 70 55 42 10 4 2 11 2623 2417 PTS 540 492 481 418 202 128 481	0. 0. 87, 75. 88, 16. 16. 10. 0. 0. 0. 0. 0. 0. 0. 11. 17. 16. 14. 7. 4. 3. 1. 11. 17. 18. 11. 11. 11. 11. 11. 11. 11. 11. 11
0-0 .000 1015-1952 .520 870-1895 .459 NCAA Sweet 16, No. 9 in media a FG FG% 239-397 .602 191-370 .516 200-396 .505 147-274 .536 83-157 .529 78-147 .531 30-66 .455 21-33 .636 22-31 .710 16-36 .444 4-7 .571 1-3 .333 1-2 .500 4-14 .286 1037-1933 .536 1014-2154 .471 AA first round, No. 8 in media and FG FG% 206-387 .532 190-330 .576 190-351 .541 156-255 .612 86-193 .446 51-96 .531	407-578 368-521 and No. 10 in coaches' polls FT 97-150 126-161 98-130 37-43 72-98 30-35 33-49 28-43 11-19 10-18 2-2 2-2 0-0 3-5 549-755 389-556 I No. 6 in coaches' polls FT 128-164 112-150 101-130 106-131 30-42 26-33	.704 .706 .647 .783 .754 .860 .735 .857 .673 .651 .579 .556 1.000 1.000 .000 .600 .727 .700 .747 .777 .809 .714	119 1144 1049 REB 334 85 195 55 143 120 30 47 19 25 4 0 111 128 1200 1090 REB 51 316 166 221 54 56	40.9 37.5 10.8 2.7 6.3 1.8 4.6 4.1 0.9 1.5 0.7 0.8 0.2 0.6 0.0 0.4 38.7 35.2 AVG 1.8 11.3 5.7 7.6 6.3	574 594 PF 90 74 87 66 98 57 57 32 10 9 4 1 15 601 699 PF 72 77 83 89 74 51	0 677 354 39 161 137 125 36 30 61 32 3 18 3 1 0 12 658 391	1 52 32 15 16 71 15 26 4 52 0 8	2437 2108 PTS 575 508 498 331 238 186 93 70 55 42 10 4 2 11 2623 2417 PTS 540 492 481 418 202 128	0. 0. 0. 87, 75. 18. 16. 10. 7. 6. 3. 2. 1. 1. 0. 0. 0. 0. 844. 78. 16. 17. 16. 14. 7. 4.
0-0 .000 1015-1952 .520 870-1895 .459 NCAA Sweet 16, No. 9 in media a FG FG% 239-397 .602 191-370 .516 200-396 .505 147-274 .536 83-157 .529 78-147 .531 30-66 .455 21-33 .636 22-31 .710 16-36 .444 4-7 .571 1-3 .333 1-2 .500 4-14 .286 1037-1933 .536 1014-2154 .471 AA first round, No. 8 in media and FG FG% 206-387 .532 190-330 .576 190-351 .541 156-255 .612 86-193 .446	407-578 368-521 and No. 10 in coaches' polls FT 97-150 126-161 98-130 37-43 72-98 30-35 33-49 28-43 11-19 10-18 2-2 2-2 0-0 3-5 549-755 389-556 I No. 6 in coaches' polls FT 128-164 112-150 101-130 106-131 30-42	.704 .706 .647 .783 .754 .860 .735 .857 .673 .651 .579 .556 1.000 1.000 .000 .600 .727 .700	119 1144 1049 REB 334 85 195 55 143 120 30 47 19 25 4 4 0 111 128 1200 1090 REB 51 316 166 221 54	40.9 37.5 10.8 2.7 6.3 1.8 4.6 4.1 0.9 1.5 0.7 0.8 0.2 0.6 0.0 0.4 38.7 35.2 AVG 1.8 11.3 5.7	574 594 PF 90 74 87 66 98 57 32 10 9 4 1 1 15 601 699	0 677 354 A 39 161 137 125 36 30 61 32 3 18 3 1 0 12 658 391	1 52 32 15 16 71 15 26 4 52	2437 2108 PTS 575 508 498 331 238 186 93 70 55 42 10 2 11 2623 2417 PTS 540 492 481 418 202	0. 0. 87. 75. 87. 16. 10. 0. 0. 0. 84. 78. 84. 17. 16. 14. 7.
0-0 .000 1015-1952 .520 870-1895 .459 NCAA Sweet 16, No. 9 in media a FG FG% 239-397 .602 191-370 .516 200-396 .505 147-274 .536 83-157 .529 78-147 .531 30-66 .455 21-33 .636 22-31 .710 16-36 .444 4-7 .571 1-3 .333 1-2 .500 4-14 .286 1037-1933 .536 1014-2154 .471 AA first round, No. 8 in media and FG FG% 206-387 .532 190-330 .576 190-351 .541 156-255 .612	407-578 368-521 and No. 10 in coaches' polls 797-150 126-161 98-130 37-43 72-98 30-35 33-49 28-43 11-19 10-18 2-2 2-2 0-0 3-5 549-755 389-556	.704 .706 .647 .783 .754 .860 .735 .857 .673 .651 .579 .556 1.000 1.000 .000 .600 .727 .700	119 1144 1049 REB 334 85 195 55 143 120 30 47 19 25 4 0 11 128 1200 1090 REB 51 316 166 221	40.9 37.5 AVG 10.8 2.7 6.3 1.8 4.6 4.1 0.9 1.5 0.7 0.8 0.2 0.6 0.0 0.4 38.7 35.2 AVG 1.8 1.8	574 594 PF 90 74 87 66 98 57 57 32 10 9 4 1 1 1 5 601 699	0 677 354 39 161 137 125 36 61 32 3 18 3 1 0 12 658 391	1 52 32 15 16 71 15 26	2437 2108 PTS 575 508 498 331 238 186 93 70 55 42 10 4 2 11 2623 2417 PTS 540 498 498 498 498 498 498 498 498 498 498	0. 0. 87, 75. 88, 16. 16. 10. 0. 0. 0. 0. 0. 0. 11. 11. 12. 14. 16. 16. 17. 16. 17. 16. 17. 16. 17. 16. 17. 16. 17. 16. 17. 16. 17. 16. 17. 17. 17. 17. 17. 17. 17. 17. 17. 17
0-0 .000 1015-1952 .520 870-1895 .459 NCAA Sweet 16, No. 9 in media a FG FG% 239-397 .602 191-370 .516 200-396 .505 147-274 .536 83-157 .529 78-147 .531 30-66 .455 21-33 .636 22-31 .710 16-36 .444 4-7 .571 1-3 .333 1-2 .500 4-14 .286 1037-1933 .536 1014-2154 .471 AA first round, No. 8 in media and FG FG% 206-387 .532 190-330 .576 190-351 .541	407-578 368-521 and No. 10 in coaches' polls 97-150 126-161 98-130 37-43 72-98 30-35 33-49 28-43 11-19 10-18 2-2 2-2 0-0 3-5 549-755 389-556	.704 .706 .706 .647 .783 .754 .860 .735 .857 .673 .651 .579 .556 1.000 1.000 .000 .600 .727 .700	119 1144 1049 REB 334 85 195 55 143 120 30 47 19 25 4 4 0 11 128 1200 1090 REB 51 316 166	40.9 37.5 AVG 10.8 2.7 6.3 1.8 4.6 4.1 0.9 1.5 0.7 0.8 0.2 0.6 0.0 0.4 38.7 35.2 AVG 1.8 1.8 1.3 5.7	574 594 PF 90 74 87 66 98 57 57 32 10 9 4 1 1 15 601 699	0 677 354 39 161 137 125 36 30 61 32 3 18 3 1 0 12 658 391	1 52 32 15 16 71	2437 2108 PTS 575 508 498 331 238 186 93 70 55 42 10 4 2 11 2623 2417 PTS 540 492 481	0.0.0.87.75.875.875.875.875.875.875.875.875.8
0-0 .000 1015-1952 .520 870-1895 .459 NCAA Sweet 16, No. 9 in media a FG FG% 239-397 .602 191-370 .516 200-396 .505 147-274 .536 83-157 .529 78-147 .531 30-66 .455 21-33 .636 22-31 .710 16-36 .444 4-7 .571 1-3 .333 1-2 .500 4-14 .286 1037-1933 .536 1014-2154 .471 AA first round, No. 8 in media and FG FG% 206-387 .532 190-330 .576	407-578 368-521 and No. 10 in coaches' polls FT 97-150 126-161 98-130 37-43 72-98 30-35 33-49 28-43 11-19 10-18 2-2 2-2 0-0 3-5 549-755 389-556	.704 .706 .647 .783 .754 .860 .735 .857 .673 .651 .579 .556 1.000 1.000 .000 .600	119 1144 1049 REB 334 85 195 55 143 120 30 47 19 25 4 4 0 111 128 1200 1090	40.9 37.5 10.8 2.7 6.3 1.8 4.6 4.1 0.9 1.5 0.7 0.8 0.2 0.6 0.0 0.4 38.7 35.2	574 594 PF 90 74 87 66 98 57 57 32 10 9 4 1 1 15 601 699	0 677 354 39 161 137 125 36 30 61 32 3 18 3 12 658 391	1 52 32 15	2437 2108 PTS 575 508 498 331 238 186 93 70 55 42 10 2 11 2623 2417	0 0 87 75 AN 18 16 16 10 0 0 0 0 0 84 78
0-0 .000 1015-1952 .520 870-1895 .459 NCAA Sweet 16, No. 9 in media a FG FG% 239-397 .602 191-370 .516 200-396 .505 147-274 .536 83-157 .529 78-147 .531 30-66 .455 21-33 .636 22-31 .710 16-36 .444 4-7 .571 1-3 .333 1-2 .500 4-14 .286 1037-1933 .536 1014-2154 .471 AA first round, No. 8 in media and FG FG% 206-387 .532	407-578 368-521 and No. 10 in coaches' polls FT 97-150 126-161 98-130 37-43 72-98 30-35 33-49 28-43 11-19 10-18 2-2 2-2 0-0 3-5 549-755 389-556	.704 .706 .647 .783 .754 .860 .735 .857 .673 .651 .579 .556 1.000 1.000 .000 .600	119 1144 1049 REB 334 85 195 55 143 120 30 47 19 25 4 4 0 111 128 1200 1090	40.9 37.5 AVG 10.8 2.7 6.3 1.8 4.6 4.1 0.9 1.5 0.7 0.8 0.2 0.6 0.0 0.4 38.7 35.2	574 594 PF 90 74 87 66 98 57 32 10 9 4 1 15 601 699	0 677 354 A 39 161 137 125 36 30 61 32 3 18 3 1 0 12 658 391	1 52	2437 2108 PTS 575 508 498 331 238 186 93 70 55 42 10 4 2 11 2623 2417	8775 AN 18 16 16 10 0 0 0 0 0 844 78
0-0 .000 1015-1952 .520 870-1895 .459 NCAA Sweet 16, No. 9 in media a FG FG% 239-397 .602 191-370 .516 200-396 .505 147-274 .536 83-157 .529 78-147 .531 30-66 .455 21-33 .636 22-31 .710 16-36 .444 4-7 .571 1-3 .333 1-2 .500 4-14 .286 1037-1933 .536 1014-2154 .471 AA first round, No. 8 in media and FG FG%	407-578 368-521 and No. 10 in coaches' polls 97-150 126-161 98-130 37-43 72-98 30-35 33-49 28-43 11-19 10-18 2-2 2-2 0-0 3-5 549-755 389-556	.704 .706 FT% .647 .783 .754 .860 .735 .857 .673 .651 .579 .556 1.000 1.000 .000 .600	119 1144 1049 REB 334 85 195 55 143 120 30 47 19 25 4 0 11 128 1200 1090	40.9 37.5 10.8 2.7 6.3 1.8 4.6 4.1 0.9 1.5 0.7 0.8 0.2 0.6 0.0 0.4 38.7 35.2	574 594 PF 90 74 87 66 98 57 57 32 10 9 4 1 1 15 601 699	0 677 354 A 39 161 137 125 36 61 32 3 18 3 1 0 12 658 391		2437 2108 PTS 575 508 498 331 238 186 93 70 55 42 10 4 2 11 2623 2417	8775 A1816 16610 776 6633 2211 0000 0000 84478
0-0 .000 1015-1952 .520 870-1895 .459 NCAA Sweet 16, No. 9 in media a FG FG% 239-397 .602 191-370 .516 200-396 .505 147-274 .536 83-157 .529 78-147 .531 30-66 .455 21-33 .636 22-31 .710 16-36 .444 4-7 .571 1-3 .333 1-2 .500 4-14 .286 1037-1933 .536 1014-2154 .471	407-578 368-521 and No. 10 in coaches' polls FT 97-150 126-161 98-130 37-43 72-98 30-35 33-49 28-43 11-19 10-18 2-2 2-2 2-2 549-755 389-556	.704 .706 FT% .647 .783 .754 .860 .735 .857 .673 .651 .579 .556 1.000 1.000 .000	119 1144 1049 REB 334 85 195 55 143 120 30 47 19 25 4 0 11 128 1200	40.9 37.5 AVG 10.8 2.7 6.3 1.8 4.6 4.1 0.9 1.5 0.7 0.8 0.2 0.6 0.0 0.4	574 594 PF 90 74 87 66 98 57 57 32 10 9 4 1 1	0 677 354 A 39 161 137 125 36 30 61 32 3 18 3 1 0		2437 2108 PTS 575 508 498 331 238 186 93 70 55 42 10 4 2 11	8775 8775 8816 166 100 776 663 332 1100 000 000 844
0-0 .000 1015-1952 .520 870-1895 .459 NCAA Sweet 16, No. 9 in media a FG FG% 239-397 .602 191-370 .516 200-396 .505 147-274 .536 83-157 .529 78-147 .531 30-66 .455 21-33 .636 22-31 .710 16-36 .444 4-7 .571 1-3 .333 1-2 .500 4-14 .286	407-578 368-521 and No. 10 in coaches' polls 7 97-150 126-161 98-130 37-43 72-98 30-35 33-49 28-43 11-19 10-18 2-2 2-2 0-0 3-5	.704 .706 FT% .647 .783 .754 .860 .735 .857 .673 .651 .579 .556 1.000 1.000 .000	119 1144 1049 REB 334 85 195 55 143 120 30 47 19 25 4 0 11 128 1200	40.9 37.5 AVG 10.8 2.7 6.3 1.8 4.6 4.1 0.9 1.5 0.7 0.8 0.2 0.6 0.0 0.4	574 594 PF 90 74 87 66 98 57 57 32 10 9 4 1 1	0 677 354 A 39 161 137 125 36 30 61 32 3 18 3 1 0		2437 2108 PTS 575 508 498 331 238 186 93 70 55 42 10 4 2 11	87.75 A 188 166 166 166 166 166 166 166 166 166
0-0 .000 1015-1952 .520 870-1895 .459 NCAA Sweet 16, No. 9 in media a FG FG% 239-397 .602 191-370 .516 200-396 .505 147-274 .536 83-157 .529 78-147 .531 30-66 .455 21-33 .636 22-31 .710 16-36 .444 4-7 .571 1-3 .333 1-2 .500 4-14 .286	407-578 368-521 and No. 10 in coaches' polls 97-150 126-161 98-130 37-43 72-98 30-35 33-49 28-43 11-19 10-18 2-2 2-2 0-0	.704 .706 FT% .647 .783 .754 .860 .735 .857 .673 .651 .579 .556 1.000 1.000	119 1144 1049 REB 334 85 195 55 143 120 30 47 19 25 4 4 4 0 11 128	40.9 37.5 AVG 10.8 2.7 6.3 1.8 4.6 4.1 0.9 1.5 0.7 0.8 0.2 0.6 0.0	574 594 PF 90 74 87 66 98 57 57 32 10 9 4 1	0 677 354 39 161 137 125 36 30 61 32 3 18 3 10 0		2437 2108 PTS 575 508 498 331 238 186 93 70 55 42 10 4	8775 8775 887 188 166 100 77 66 33 22 11 10 00 00 00 00 00 00 00 00
0-0 .000 1015-1952 .520 870-1895 .459 NCAA Sweet 16, No. 9 in media a FG FG% 239-397 .602 191-370 .516 200-396 .505 147-274 .536 83-157 .529 78-147 .531 30-66 .455 21-33 .636 22-31 .710 16-36 .444 4-7 .571 1-3 .333 1-2 .500	407-578 368-521 and No. 10 in coaches' polls FT 97-150 126-161 98-130 37-43 72-98 30-35 33-49 28-43 11-19 10-18 2-2 2-2	.704 .706 .647 .783 .754 .860 .735 .857 .673 .651 .579 .556 1.000 1.000	119 1144 1049 REB 334 85 195 55 143 120 30 47 19 25 4	40.9 37.5 AVG 10.8 2.7 6.3 1.8 4.6 4.1 0.9 1.5 0.7 0.8 0.2 0.6	574 594 PF 90 74 87 66 98 57 57 32 10 9	0 677 354 A 39 161 137 125 36 30 61 32 3 18 3		2437 2108 PTS 575 508 498 331 238 186 93 70 55 42 10	8775 AN 188 166 100 77 66 33 22 11 100 00 00 00
0-0 .000 1015-1952 .520 870-1895 .459 NCAA Sweet 16, No. 9 in media a FG FG% 239-397 .602 191-370 .516 200-396 .505 147-274 .536 83-157 .529 78-147 .531 30-66 .455 21-33 .636 22-31 .710 16-36 .444 4-7 .571 1-3 .333	407-578 368-521 and No. 10 in coaches' polls FT 97-150 126-161 98-130 37-43 72-98 30-35 33-49 28-43 11-19 10-18 2-2-2	.704 .706 FT% .647 .783 .754 .860 .735 .857 .673 .651 .579 .556 1.000	119 1144 1049 REB 334 85 195 55 143 120 30 47 19 25 4	40.9 37.5 AVG 10.8 2.7 6.3 1.8 4.6 4.1 0.9 1.5 0.7 0.8 0.2	574 594 PF 90 74 87 66 98 57 57 32 10 9	0 677 354 A 39 161 137 125 36 61 32 3 18 3		2437 2108 PTS 575 508 498 331 238 186 93 70 55 42 10	8775 8775 188 166 100 776 66 33 22 11 10 00 00 00
0-0 .000 1015-1952 .520 870-1895 .459 NCAA Sweet 16, No. 9 in media a FG FG% 239-397 .602 191-370 .516 200-396 .505 147-274 .536 83-157 .529 78-147 .531 30-66 .455 21-33 .636 22-31 .710 16-36 .444 4-7 .571	407-578 368-521 and No. 10 in coaches' polls 97-150 126-161 98-130 37-43 72-98 30-35 33-49 28-43 11-19 10-18	.704 .706 FT% .647 .783 .754 .860 .735 .857 .673 .651 .579 .556	119 1144 1049 REB 334 85 195 55 143 120 30 47 19 25	40.9 37.5 AVG 10.8 2.7 6.3 1.8 4.6 4.1 0.9 1.5 0.7 0.8	574 594 PF 90 74 87 66 98 57 57 32 10 9	0 677 354 A 39 161 137 125 36 30 61 32 3 18		2437 2108 PTS 575 508 498 331 238 186 93 70 55 42	83 75 18 16 16 10 7 6 8 3 2 2 1 1
0-0 .000 1015-1952 .520 870-1895 .459 NCAA Sweet 16, No. 9 in media a FG FG% 239-397 .602 191-370 .516 200-396 .505 147-274 .536 83-157 .529 78-147 .531 30-66 .455 21-33 .636 22-31 .710 16-36 .444	407-578 368-521 and No. 10 in coaches' polls FT 97-150 126-161 98-130 37-43 72-98 30-35 33-49 28-43 11-19	.704 .706 .706 .706 .706 .706 .706 .706 .707 .706 .707 .706 .707 .707	119 1144 1049 REB 334 85 195 55 143 120 30 47 19 25	40.9 37.5 AVG 10.8 2.7 6.3 1.8 4.6 4.1 0.9 1.5 0.7	PF 90 74 87 66 98 57 32 10	0 677 354 A 39 161 137 125 36 30 61 32 3 18		2437 2108 PTS 575 508 498 331 238 186 93 70 55 42	18 16 16 16 16 16 16 16 16 16 16 16 16 16
0-0 .000 1015-1952 .520 870-1895 .459 NCAA Sweet 16, No. 9 in media a FG FG% 239-397 .602 191-370 .516 200-396 .505 147-274 .536 83-157 .529 78-147 .531 30-66 .455 21-33 .636 22-31 .710	407-578 368-521 and No. 10 in coaches' polls FT 97-150 126-161 98-130 37-43 72-98 30-35 33-49 28-43 11-19	.704 .706 FT% .647 .783 .754 .860 .735 .857 .673 .651	119 1144 1049 REB 334 85 195 55 143 120 30 47	40.9 37.5 AVG 10.8 2.7 6.3 1.8 4.6 4.1 0.9 1.5	PF 90 74 87 66 98 57 57 32 10	0 677 354 8 39 161 137 125 36 30 61 32 3		2437 2108 PTS 575 508 498 331 238 186 93 70 55	88 78 18 18 18 18 18 18 18 18 18 18 18 18 18
0-0 .000 1015-1952 .520 870-1895 .459 NCAA Sweet 16, No. 9 in media a FG FG% 239-397 .602 191-370 .516 200-396 .505 147-274 .536 83-157 .529 78-147 .531 30-66 .455 21-33 .636	407-578 368-521 and No. 10 in coaches' polls FT 97-150 126-161 98-130 37-43 72-98 30-35 33-49 28-43	.704 .706 FT% .647 .783 .754 .860 .735 .857 .673	119 1144 1049 REB 334 85 195 55 143 120 30 47	40.9 37.5 AVG 10.8 2.7 6.3 1.8 4.6 4.1 0.9	PF 90 74 87 66 98 57 57 32	0 677 354 8 39 161 137 125 36 30 61 32		2437 2108 PTS 575 508 498 331 238 186 93 70	8° 7'.
0-0 .000 1015-1952 .520 870-1895 .459 NCAA Sweet 16, No. 9 in media a FG FG% 239-397 .602 191-370 .516 200-396 .505 147-274 .536 83-157 .529 78-147 .531 30-66 .455	407-578 368-521 and No. 10 in coaches' polls 797-150 126-161 98-130 37-43 72-98 30-35 33-49	.704 .706 FT% .647 .783 .754 .860 .735 .857	119 1144 1049 REB 334 85 195 55 143 120 30	40.9 37.5 AVG 10.8 2.7 6.3 1.8 4.6 4.1 0.9	PF 90 74 87 66 98 57	0 677 354 A 39 161 137 125 36 30 61		2437 2108 PTS 575 508 498 331 238 186 93	8: 7: 18 18 16 16 16 16 16 16 16 16 16 16 16 16 16
0-0 .000 1015-1952 .520 870-1895 .459 NCAA Sweet 16, No. 9 in media a FG FG% 239-397 .602 191-370 .516 200-396 .505 147-274 .536 83-157 .529 78-147 .531	407-578 368-521 and No. 10 in coaches' polls FT 97-150 126-161 98-130 37-43 72-98 30-35	.704 .706 FT% .647 .783 .754 .860 .735	119 1144 1049 REB 334 85 195 55 143 120	40.9 37.5 AVG 10.8 2.7 6.3 1.8 4.6 4.1	574 594 PF 90 74 87 66 98 57	0 677 354 A 39 161 137 125 36 30		2437 2108 PTS 575 508 498 331 238 186	88 75 18 18 16 16 16 16 16 16 16 16 16 16 16 16 16
0-0 .000 1015-1952 .520 870-1895 .459 NCAA Sweet 16, No. 9 in media a FG FG% 239-397 .602 191-370 .516 200-396 .505 147-274 .536 83-157 .529	407-578 368-521 and No. 10 in coaches' polls FT 97-150 126-161 98-130 37-43 72-98	.704 .706 FT% .647 .783 .754 .860	119 1144 1049 REB 334 85 195 55 143	40.9 37.5 AVG 10.8 2.7 6.3 1.8 4.6	574 594 PF 90 74 87 66 98	0 677 354 A 39 161 137 125 36		2437 2108 PTS 575 508 498 331 238	8 7 18 16 16 16 16 16 16 16 16 16 16 16 16 16
0-0 .000 1015-1952 .520 870-1895 .459 NCAA Sweet 16, No. 9 in media a FG FG% 239-397 .602 191-370 .516 200-396 .505 147-274 .536	407-578 368-521 and No. 10 in coaches' polls FT 97-150 126-161 98-130 37-43	.704 .706 .706 .706 .706 .706 .706 .706 .706	119 1144 1049 REB 334 85 195 55	40.9 37.5 AVG 10.8 2.7 6.3 1.8	574 594 PF 90 74 87 66	0 677 354 A 39 161 137 125		2437 2108 PTS 575 508 498 331	88 77 18 18 16 16 16 16 16 16 16 16 16 16 16 16 16
0-0 .000 1015-1952 .520 870-1895 .459 NCAA Sweet 16, No. 9 in media a FG FG% 239-397 .602 191-370 .516	407-578 368-521 and No. 10 in coaches' polls FT 97-150 126-161	.704 .706	119 1144 1049 REB 334 85	40.9 37.5 AVG 10.8 2.7	574 594 PF 90 74	0 677 354 A 39 161		2437 2108 PTS 575 508	8 7 7 18 11 11 11 11 11 11 11 11 11 11 11 11
0-0 .000 1015-1952 .520 870-1895 .459 NCAA Sweet 16, No. 9 in media a FG FG% 239-397 .602	407-578 368-521 and No. 10 in coaches' polls FT 97-150	.704 .706	119 1144 1049 REB 334	40.9 37.5 AVG 10.8	574 594 PF 90	0 677 354 A 39		2437 2108 PTS 575	8 7 7
0-0 .000 1015-1952 .520 870-1895 .459 NCAA Sweet 16, No. 9 in media a FG FG%	407-578 368-521 nd No. 10 in coaches' polls FT	.704 .706	119 1144 1049 REB	40.9 37.5	574 594 PF	0 677 354		2437 2108 PTS	8 7
0-0 .000 1015-1952 .520 870-1895 .459 NCAA Sweet 16, No. 9 in media a	407-578 368-521 nd No. 10 in coaches' polls	.704 .706	119 1144 1049	40.9 37.5	574 594	677 354		2437 2108	8 7
0-0 .000 1015-1952 .520	407-578	.704	119 1144	40.9	574	677		2437	8
0-0 .000			119			0			(
	0-0	.000		0.0	1			U	С
	()-()	.000	Ω	0.0	1			()	C
		.000	1	0.5	U			0	
3-6 .500 0-1 .000	0-0	.000	6 1	0.9	0	0		6 0	
	8-12 0-0			0.5	0	2			- 1
4-11 .364	0-0		6	0.8	4	3		8	
2-5 .400	4-8	.500	5	0.7	2	2		8	
10-20 .500	12-15	.800	12	0.4	25	22		32	
		.643	48	1.7				151	
90-184 .489	21-26	.808.	131	4.7	85	64		201	
109-208 .524	29-42	.690	44	1.6	69	85		247	8
123-219 .562	44-70	.629	191	7.1	67	50		290	1
									1
									1
									1
	FG FG% 189-326 .580 173-346 .500 161-322 .500 123-219 .562 109-208 .524 90-184 .489 62-121 .512 20-36 .556 21-44 .477 19-32 .594 15-41 .366 7-16 .438 10-20 .500 2-5 .400	FG FG% FT 189-326 .580 74-120 173-346 .500 81-93 161-322 .500 65-82 123-219 .562 44-70 109-208 .524 29-42 90-184 .489 21-26 62-121 .512 27-42 20-36 .556 9-19 21-44 .477 11-15 19-32 .594 9-12 15-41 .366 10-12 7-16 .438 3-6 10-20 .500 12-15 2-5 .400 4-8 4-11 .364 0-0	FG FG% FT FT% 189-326 .580 74-120 .617 173-346 .500 81-93 .871 161-322 .500 65-82 .793 123-219 .562 44-70 .629 109-208 .524 29-42 .690 90-184 .489 21-26 .808 62-121 .512 27-42 .643 20-36 .556 9-19 .474 21-44 .477 11-15 .733 19-32 .594 9-12 .750 15-41 .366 10-12 .833 7-16 .438 3-6 .500 10-20 .500 12-15 .800 2-5 .400 4-8 .500 4-11 .364 0-0 .000	189-326 .580 74-120 .617 274 173-346 .500 81-93 .871 90 161-322 .500 65-82 .793 126 123-219 .562 44-70 .629 191 109-208 .524 29-42 .690 44 90-184 .489 21-26 .808 131 62-121 .512 27-42 .643 48 20-36 .556 9-19 .474 34 21-44 .477 11-15 .733 13 19-32 .594 9-12 .750 16 15-41 .366 10-12 .833 4 7-16 .438 3-6 .500 11 10-20 .500 12-15 .800 12 2-5 .400 4-8 .500 5 4-11 .364 0-0 .000 6	FG FG% FT FT% REB AVG 189-326 .580 74-120 .617 274 9.8 173-346 .500 81-93 .871 90 3.2 161-322 .500 .65-82 .793 126 4.7 123-219 .562 .44-70 .629 191 7.1 109-208 .524 .29-42 .690 .44 1.6 90-184 .489 .21-26 .808 131 4.7 62-121 .512 .27-42 .643 48 1.7 20-36 .556 .9-19 .474 .34 1.5 21-44 .477 .11-15 .733 13 0.5 19-32 .594 .9-12 .750 16 0.6 15-41 .366 10-12 .833 4 0.1 7-16 .438 .3-6 .500 11 1.0 10-20 .500 12-15	FG FG% FT FT% REB AVG PF 189-326 .580 74-120 .617 274 9.8 72 173-346 .500 81-93 .871 90 3.2 71 161-322 .500 65-82 .793 126 4.7 54 123-219 .562 44-70 .629 191 7.1 67 109-208 .524 29-42 .690 44 1.6 69 90-184 .489 21-26 .808 131 4.7 85 62-121 .512 27-42 .643 48 1.7 41 20-36 .556 9-19 .474 34 1.5 24 21-44 .477 11-15 .733 13 0.5 23 19-32 .594 9-12 .750 16 0.6 6 15-41 .366 10-12 .833 4 0.1 15 <td>FG FG% FT FT% REB AVG PF A 189-326 .580 74-120 .617 274 9.8 72 80 173-346 .500 81-93 .871 90 3.2 71 158 161-322 .500 65-82 .793 126 4.7 54 72 123-219 .562 44-70 .629 191 7.1 67 50 109-208 .524 29-42 .690 44 1.6 69 85 90-184 .489 21-26 .808 131 4.7 85 64 62-121 .512 27-42 .643 48 1.7 41 47 20-36 .556 9-19 .474 34 1.5 24 4 21-44 .477 11-15 .733 13 0.5 23 37 19-32 .594 9-12 .750 16 0.6<td>FG FG% FT FT% REB AVG PF A 189-326 .580 74-120 .617 274 9.8 72 80 173-346 .500 81-93 .871 90 3.2 71 158 161-322 .500 65-82 .793 126 4.7 54 72 123-219 .562 44-70 .629 191 7.1 67 50 109-208 .524 29-42 .690 44 1.6 69 85 90-184 .489 21-26 .808 131 4.7 85 64 62-121 .512 27-42 .643 48 1.7 41 47 20-36 .556 9-19 .474 34 1.5 24 4 21-44 .477 11-15 .733 13 0.5 23 37 19-32 .594 9-12 .750 16 0.6<td>FG FG% FT FT% REB AVG PF A PTS 189-326 .580 74-120 .617 274 9.8 72 80 452 173-346 .500 81-93 .871 90 3.2 71 158 427 161-322 .500 65-82 .793 126 4.7 54 72 387 123-219 .562 44-70 .629 191 7.1 67 50 290 109-208 .524 29-42 .690 44 1.6 69 85 247 90-184 .489 21-26 .808 131 4.7 85 64 201 62-121 .512 27-42 .643 48 1.7 41 47 151 20-36 .556 9-19 .474 34 1.5 24 4 49 21-44 .477 11-15 .733 13 0.5</td></td></td>	FG FG% FT FT% REB AVG PF A 189-326 .580 74-120 .617 274 9.8 72 80 173-346 .500 81-93 .871 90 3.2 71 158 161-322 .500 65-82 .793 126 4.7 54 72 123-219 .562 44-70 .629 191 7.1 67 50 109-208 .524 29-42 .690 44 1.6 69 85 90-184 .489 21-26 .808 131 4.7 85 64 62-121 .512 27-42 .643 48 1.7 41 47 20-36 .556 9-19 .474 34 1.5 24 4 21-44 .477 11-15 .733 13 0.5 23 37 19-32 .594 9-12 .750 16 0.6 <td>FG FG% FT FT% REB AVG PF A 189-326 .580 74-120 .617 274 9.8 72 80 173-346 .500 81-93 .871 90 3.2 71 158 161-322 .500 65-82 .793 126 4.7 54 72 123-219 .562 44-70 .629 191 7.1 67 50 109-208 .524 29-42 .690 44 1.6 69 85 90-184 .489 21-26 .808 131 4.7 85 64 62-121 .512 27-42 .643 48 1.7 41 47 20-36 .556 9-19 .474 34 1.5 24 4 21-44 .477 11-15 .733 13 0.5 23 37 19-32 .594 9-12 .750 16 0.6<td>FG FG% FT FT% REB AVG PF A PTS 189-326 .580 74-120 .617 274 9.8 72 80 452 173-346 .500 81-93 .871 90 3.2 71 158 427 161-322 .500 65-82 .793 126 4.7 54 72 387 123-219 .562 44-70 .629 191 7.1 67 50 290 109-208 .524 29-42 .690 44 1.6 69 85 247 90-184 .489 21-26 .808 131 4.7 85 64 201 62-121 .512 27-42 .643 48 1.7 41 47 151 20-36 .556 9-19 .474 34 1.5 24 4 49 21-44 .477 11-15 .733 13 0.5</td></td>	FG FG% FT FT% REB AVG PF A 189-326 .580 74-120 .617 274 9.8 72 80 173-346 .500 81-93 .871 90 3.2 71 158 161-322 .500 65-82 .793 126 4.7 54 72 123-219 .562 44-70 .629 191 7.1 67 50 109-208 .524 29-42 .690 44 1.6 69 85 90-184 .489 21-26 .808 131 4.7 85 64 62-121 .512 27-42 .643 48 1.7 41 47 20-36 .556 9-19 .474 34 1.5 24 4 21-44 .477 11-15 .733 13 0.5 23 37 19-32 .594 9-12 .750 16 0.6 <td>FG FG% FT FT% REB AVG PF A PTS 189-326 .580 74-120 .617 274 9.8 72 80 452 173-346 .500 81-93 .871 90 3.2 71 158 427 161-322 .500 65-82 .793 126 4.7 54 72 387 123-219 .562 44-70 .629 191 7.1 67 50 290 109-208 .524 29-42 .690 44 1.6 69 85 247 90-184 .489 21-26 .808 131 4.7 85 64 201 62-121 .512 27-42 .643 48 1.7 41 47 151 20-36 .556 9-19 .474 34 1.5 24 4 49 21-44 .477 11-15 .733 13 0.5</td>	FG FG% FT FT% REB AVG PF A PTS 189-326 .580 74-120 .617 274 9.8 72 80 452 173-346 .500 81-93 .871 90 3.2 71 158 427 161-322 .500 65-82 .793 126 4.7 54 72 387 123-219 .562 44-70 .629 191 7.1 67 50 290 109-208 .524 29-42 .690 44 1.6 69 85 247 90-184 .489 21-26 .808 131 4.7 85 64 201 62-121 .512 27-42 .643 48 1.7 41 47 151 20-36 .556 9-19 .474 34 1.5 24 4 49 21-44 .477 11-15 .733 13 0.5

Brust, Chris Team	17					67					
	17	3-7	.429	1-2	.500	6	0.4	9	2	0 1	7
Kenny, Eric	26	5-15	.333	3-11	.273	13	0.5	5	4	0 3	13
Budko, Pete Braddock, Jim	29	27-49 19-51	.551 .373	5-18 10-11	.278 .909	65 6	0.2	40 10	17 13	20 3 0 4	59 48
Pepper, Mike	29 29	35-74	.473	10-15	.667	13	0.4	23	13	0 11	80
Wolf, Jeff	28	38-75	.507	14-30	.467	102	3.6	62	33	28 8	90
Virgil, John Black, Jimmy	29 27	73-137 46-102	.533 .451	23-35 42-62	.651 .677	47 15	1.6 0.6	36 68	12 85	4 24 8 42	169 134
Yonakor, Rich	28	59-126	.468	47-64	.734	112	4.0	51	39	8 13	165
Colescott, Dave	28	80-165	.485	49-70	.700	27	0.9	57	63	0 29	209
Worthy, James	14	74-126	.587	27-45	.600	104	7.4	37	26	22 17	175 1
Wood, Al O'Koren, Mike	29 29	216-378 163-298	.571 .547	118-154 99-152	.766 .651	151 216	5.2 7.4	78 83	51 104	12 27 8 43	550 <u>1</u> 425 <u>1</u>
Player	GP	FG	FG%	FT 110.154	FT%	REB	AVG	PF	Α	BL ST	PTS 1
				dia and coaches' polls							
Opponents	29	761-1620	.470	376-508	.740	847	29.2	619	336	171	1898 6
Team JNC	29	861-1614	.533	496-688	.721	79 936	32.3	533	428	112 278	2218 7
Kenny, Eric Brust, Chris	11 4	5-11 1-3	.455	7-9 2-3	.778 .667	115	1.0	10	2	0 2	17 4
Viel, Randy	27	18-34	.529	10-16	.625	14	0.5	11	3	2 0	46 17
Black, Jimmy	29	23-48	.479	18-29	.621	19	0.7	28	39	1 11	64
Pepper, Mike	10	9-15	.600	5-6	.833	3	0.3	4	4	0 5	23
Wolf, Jeff Budko, Pete	28 29	38-80 27-51	.475 .529	12-27 14-21	.667	102 58	3.6 2.0	53 31	12 17	24 8 27 4	88 68
Doughton, Ged	29	47-100	.470	22-27	.815	36	1.2	26	33	0 16	116
/irgil, John	28	76-133	.571	23-36	.639	39	1.4	40	17	2 12	175
onakor, Rich	29	71-123	.577	54-74	.730	117	4.0	61	67	8 17	196
Bradley, Dudley Colescott, Dave	29 26	109-213 92-177	.512	48-79 42-48	.608 .875	105 27	3.6	76 36	57 44	8 97 2 32	266 226
O'Koren, Mike	28	135-259	.521	144-188	.766	202	7.2	77	99	15 46	414 1
Vood, Al	29	210-367	.572	95-125	.760	119	4.1	78	33	23 28	515 1
Player	GP	FG	FG%	FT	FT%	REB	AVG	PF-D	Α	BL ST	PTS
978-79 Overall: 23-6. ACC: 9	-3 (T-1st) NC	AA second round No	. 9 in med	a and No. 3 in coaches' polls	s						
)pponents	31	875-1769	.532 .495	442-618	.715	935	30.2	710	453	216	2192 7
Team J NC	31	1008-1895	.532	497-756	.657	91 1111	35.8	633	595	93 294	2513 8
Pepper, Mike	11	5-7	.714	1-1	1.000	6	0.5	5	2	0 1	11
Budko, Pete	24	10-24	.417	6-9	.667	34	1.4	22	9	9 2	26
Doughton, Ged Viel, Randy	28 12	10-24 7-17	.417 .412	14-20 0-5	.700		0.3	<u>8</u> 5	2	0 3	34 14
Colescott, Dave	31	23-52	.442	17-29	.586	26	0.8	19	37 18	0 18	63
Crompton, Geff	27	41-88	.466	19-42	.452	97	3.6	62	25	20 8	101
Volf, Jeff	30	57-100	.570	29-73	.397	159	5.3	57	42	23 14	143
rirgil, John	31	72-124	.581	23-37	.622	35	1.1	35	19	2 15	167
Yonakor, Rich Bradley, Dudley	31	76-159	.468 .478	17-26 22-41	.654 .537	108	4.6 3.5	53 68	45	5 11 4 61	119 174
Nood, Al	31 21	125-207 51-109	.604	31-43	.721	121 97	3.9	73 53	38 40	16 24 5 11	281 119
Zaliagiris, Tom	31	120-263	.456	47-83	.566	69	2.2	81	61	4 34	287
O'Koren, Mike	27	173-269	.643	122-163	.748	180	6.7	76	85	7 46	468 1
Player Ford, Phil	GP 30	FG 238-452	FG% .527	FT 149-184	FT% .810	REB 62	AVG 2.1	PF 69	A 172	BL ST 3 54	PTS 625 2
·				nd No. 10 in coaches' polls							
Opponents	33	978-2050	.477	440-626	.703	1078	32.7	762	417	218	2396 7
Team U NC	33	1054-1961	.537	651-873	.746	94 1124	34.1	686	656	93 356	2759 8
Coley, Woody	26	2-7	.286	0-0	.000	6	0.2	13	0	0 1	4
Colescott, Dave	18	3-12	.300	2-3	.667	6	0.3	12	6	0 4	8
Viel, Randy Doughton, Ged	23	5-13	.462	7-10	.700	8	0.6	<u> </u>	7	0 2	17
Bradley, Dudley	33 16	17-48 6-13	.354	2-9 0-4	.222	39 10	1.2 0.6	33 3	15 2	3 19 0 2	36 12
/irgil, John	24	12-25	.480	7-11	.636	10	0.4	7	2	2 6	31
Volf, Jeff	23	15-28	.536	8-19	.421	32	1.4	15	4	6 3	38
Krafcisin, Steve Buckley, Bruce	33	29-58 30-79	.380	33-52	.635	43 76	2.3	34 56	29	6 15	83 93
onakor, Rich	32 29	45-91 29-58	.495	27-37 25-35	.730 .714	79 43	2.5	36 34	25 10	3 10 5 6	117 83
Zaliagiris, Tom	33	52-86	.605	21-38	.553	38	1.2	40	24	3 22	125
Kuester, John	33	125-242	.517	71-87	.816	73	2.2	80	133	4 66	321
O'Koren, Mike	33	172-298	.577	114-157	.726	217	6.6	91	60	7 48	458 1
		108-182	.593	86-110	.782	147	7.4	69	18	31 18	302 1
_aGarde, Tommy			.5/8	91-11/	.//8	183	5./	106	104		
	33	230-431 203-351	.534 .578	157-184 91-117	.853 .778	63 183	1.9 5.7	85 106	217 104	1 57 22 78	617 1 497 1

Jordan, Michael Perkins, Sam Doherty, Matt Braddock, Jim Daugherty, Brad Peterson, Buzz Hunter, Curtis Martin, Warren Hale, Steve Exum, Cecil Brownlee, John Makkonen, Timo Robinson, Lynwood Team UNC Opponents 1983-84 Overall: 28-3, ACC: 14 Player Jordan, Michael Perkins, Sam Daugherty, Brad Doherty, Matt Smith, Kenny Hale, Steve Peterson, Buzz Wolf, Joe Exum, Cecil Popson, Dave Morris, Cliff Makkonen, Timo Team UNC	35 36 36 35 24 25 35 36 30 33 14 4	282-527 218-415 124-283 112-226 110-197 69-134 40-76 43-72 32-74 20-41 20-27 2-10 0-1 1072-2083 945-2130 A Sweet 16, No. 1 i FG 247-448 195-331 128-210 115-233 83-160 63-113 45-97 38-79 23-39 25-58 3-5 1-6	.444	5-17 .29 1-5 .20 0-0 0-0 0-0 132-302 .43 103-260 .39	7 123-167 9 145-177 8 111-142 2 67-81 0 67-101 0 19-27 7 25-30 - 24-41 4 24-40 0 12-19 - 3-9 - 9-15 - 0-0	FT% .737 .819 .782 .827 .663 .704 .833 .585 .600 .632 .333 .600 .000 .741 .679 FT% .779 .856 .678 .763 .800 .837 .900 .758 .763 .500	REB 197 331 135 48 181 43 24 106 37 35 37 12 0 83 1269 1151 REB 163 298 167 124 40 36 23 85 25 35 3 9 65	AVG 5.5 9.5 3.8 1.3 5.2 1.8 1.0 3.0 1.0 1.2 1.1 0.9 0.0 35.3 32.0 AVG 5.3 9.6 5.4 4.0 1.7 1.2 0.8 2.8 2.8 3.0 4.0 4.0 4.0 4.0 4.0 4.0 4.0 4	PF 110 91 78 45 106 28 30 79 54 23 21 7 1 673 779 PF 70 70 92 50 60 25 32 17 79 92 54 79 79 79 79 79 79 79 79 79 79 79 79 79	A 56 47 150 149 33 33 19 15 70 18 3 1 3 597 489 A 64 51 43 124 113 58 14 14 13 15 16 17 18 18 18 18 18 18 18 18 18 18	569 70 67 61 56 67 71 65 29 20 13 2 9	BL 28 65 10 0 36 0 1 26 0 0 2 2 3 3 2 0 0 173 BL 35 60 29 17 0 0 1 0 0 3 3 3 7 0 0 2 2 157	\$T 78 41 32 410 77 12 44 10 0 248 233 166 5 5 4 4 0 0 221	PTS 721 593 379 334 287 172 107 110 93 53 43 13 0 2 2905 2469 PTS 607 545 315 304 210 162 108 101 63 56 7 5	AVV 20.0.16.5.3 3 4 4 4 4 4 4
Jordan, Michael Perkins, Sam Doherty, Matt Braddock, Jim Daugherty, Brad Peterson, Buzz Hunter, Curtis Martin, Warren Hale, Steve Exum, Cecil Brownlee, John Makkonen, Timo Robinson, Lynwood Team UNC Opponents 1983-84 Overall: 28-3, ACC: 14 Player Jordan, Michael Perkins, Sam Daugherty, Brad Doherty, Matt Smith, Kenny Hale, Steve Peterson, Buzz Wolf, Joe Exum, Cecil Popson, Dave Morris, Cliff	35 36 36 37 24 25 35 36 30 33 14 4 4 36 36 37 38 39 4 4 4 4 4 4 4 4 4 4 4 4 4	218-415 124-283 112-226 110-197 69-134 40-76 43-72 32-74 20-41 20-27 2-10 0-1 1072-2083 945-2130 A Sweet 16, No. 1 i FG 247-448 195-331 128-210 115-233 83-160 63-113 45-97 38-79 23-39 25-58 3-5	.525 .438 .496 .558 .515 .526 .597 .432 .488 .741 .200 .000 .515 .444 n media FG% .551 .589 .610 .494 .519 .558 .464 .481 .590 .431 .600	12-28 .42 20-49 .40 43-93 .46 0-1 .00 15-30 .50 2-3 .66 0-0 5-17 .29 1-5 .20 0-0 0-0 0-0 132-302 .43 103-260 .39	7 123-167 9 145-177 8 111-142 2 67-81 0 67-101 0 19-27 7 25-30 - 24-41 4 24-40 0 12-19 - 3-9 - 9-15 - 0-0 7 629-849 476-701 Is FT 113-145 155-181 59-87 74-97 44-55 36-43 18-20 25-33 17-23 6-10 1-4	.737 .819 .782 .827 .663 .704 .833 .585 .600 .632 .333 .600 .000 .741 .679 FT% .779 .856 .678 .763 .800 .837 .900 .758 .739 .600 .250	197 331 135 48 181 43 24 106 37 35 37 12 0 83 1269 1151 REB 163 298 167 124 40 36 23 85 25 35	5.5 9.5 3.8 1.3 5.2 1.8 1.0 3.0 1.0 1.2 1.1 0.9 0.0 35.3 32.0 AVG 5.3 9.6 5.6 4.0 1.7 1.2 1.3 9.6 9.6 9.6 9.6 9.6 9.6 9.6 9.6	110 91 78 45 106 28 30 79 54 23 21 7 1 673 779 PF 70 70 92 50 35 60 25 32 17 32 33 30 40 40 40 40 40 40 40 40 40 4	56 47 150 149 33 33 19 15 70 18 3 1 3 597 489 A 64 51 43 124 114 113 58 14 8 13	76 71 66 67 52 27 14 40 47 14 20 6 2 7 509 569 T0 67 61 56 67 71 65 29 20 13 13	28 65 10 0 36 0 2 3 2 0 1 173 8 8 8 60 29 17 0 3 3 3 5 60 2 9 17 0 0 0 0 17 0 0 0 0 0 0 0 0 0 0 0 0 0	78 41 32 34 10 7 12 4 4 19 6 4 1 10 0 248 233 5 5 5 5 5 5 5 4 4 4	721 593 379 334 287 107 110 93 53 43 13 0 2 2905 2469 PTS 607 545 315 304 2108 101 63 66 7	20.0 16.9 9.1 9.1 3.2 1.3 1.1 1.1 1.1 1.1 1.1 1.1 1.1 1.1 1.1
Jordan, Michael Perkins, Sam Doherty, Matt Braddock, Jim Daugherty, Brad Peterson, Buzz Hunter, Curtis Martin, Warren Hale, Steve Exum, Cecil Brownlee, John Makkonen, Timo Robinson, Lynwood Team UNC Opponents 1983-84 Overall: 28-3, ACC: 14 Player Jordan, Michael Perkins, Sam Daugherty, Brad Doherty, Matt Smith, Kenny Hale, Steve Peterson, Buzz Wolf, Joe Exum, Cecil Popson, Dave	35 36 36 37 24 25 35 36 30 33 14 4 36 36 36 31 31 31 32 31 22 30 31 31 32 32 33 34 35 36 37 38 38 39 30 30 30 30 30 30 30 30 30 30	218-415 124-283 112-226 110-197 69-134 40-76 43-72 32-74 20-41 20-27 2-10 0-1 1072-2083 945-2130 A Sweet 16, No. 1 i FG 247-448 195-331 128-210 115-233 83-160 63-113 45-97 38-79 23-39 25-58	.525 .438 .496 .558 .515 .526 .597 .432 .488 .741 .200 .000 .515 .444 n media FG% .551 .589 .610 .494 .519 .558 .464 .481	12-28 .42 20-49 .40 43-93 .46 0-1 .00 15-30 .50 2-3 .66 0-0 5-17 .29 1-5 .20 0-0 0-0 0-0 132-302 .43 103-260 .39	7 123-167 9 145-177 8 111-142 0 67-81 0 67-101 0 19-27 7 25-30 - 24-41 4 24-40 0 12-19 - 3-9 - 9-15 - 0-0 7 629-849 16 476-701 Is FT 113-145 155-181 59-87 74-97 44-55 36-43 18-20 25-33 17-23 6-10	.737 .819 .782 .827 .663 .704 .833 .585 .600 .632 .333 .600 .741 .679 FT% .779 .856 .678 .763 .800 .837 .900 .758	197 331 135 48 181 43 24 106 37 35 37 12 0 83 1269 1151 REB 163 298 167 124 40 36 23 85 25 35	5.5 9.5 3.8 1.3 5.2 1.8 1.0 3.0 1.2 1.1 0.9 0.0 35.3 32.0 AVG 5.3 9.6 5.6 4.0 1.7 1.2 0.8 2.8 4.0 1.0 1.0 1.0 1.0 1.0 1.0 1.0 1	110 91 78 45 106 28 30 79 54 23 21 7 1 673 779 PF 70 70 92 50 35 60 25 32 17 39	56 47 150 149 33 33 19 15 70 18 3 1 3 597 489 A 64 51 43 124 114 113 58 14 8 13	76 71 66 67 52 27 14 40 47 14 20 6 2 7 509 569 T0 67 61 56 67 71 65 29 20 13	28 65 10 0 36 0 1 26 0 0 2 3 3 2 0 1 173 8 8 60 29 17 0 0 0 0 3 5 60 60 60 60 60 60 60 60 60 60 60 60 60	78 41 32 34 10 7 12 4 19 6 4 1 0 248 233 50 28 19 28 33 16 5 5	721 593 379 334 287 107 110 93 43 13 0 2 2905 2469 PTS 607 545 315 304 210 162 108 101 63 56	20.0 16.5 10.1 9 3 2.0 1 1 1 1 1 1 1.
Jordan, Michael Perkins, Sam Doherty, Matt Braddock, Jim Daugherty, Brad Peterson, Buzz Hunter, Curtis Martin, Warren Hale, Steve Exum, Cecil Brownlee, John Makkonen, Timo Robinson, Lynwood Team UNC Opponents 1983-84 Overall: 28-3, ACC: 14 Player Jordan, Michael Perkins, Sam Daugherty, Brad Doherty, Matt Smith, Kenny Hale, Steve Peterson, Buzz Wolf, Joe Exum, Cecil	35 36 36 37 24 25 35 36 30 33 14 4 36 36 36 37 38 39 31 31 30 31 31 32 31 32 33 31 31 32 33 33 34 35 36 37 38 38 38 38 38 38 38 38 38 38	218-415 124-283 112-226 110-197 69-134 40-76 43-72 32-74 20-41 20-27 2-10 0-1 1072-2083 945-2130 A Sweet 16, No. 1 i FG 247-448 195-331 128-210 115-233 83-160 63-113 45-97 38-79 23-39	.525 .438 .496 .558 .515 .526 .597 .432 .488 .741 .200 .000 .515 .444 n media FG% .551 .589 .610 .494 .519 .558 .464 .481	12-28 .42 20-49 .40 43-93 .46 0-1 .00 15-30 .50 2-3 .66 0-0 5-17 .29 1-5 .20 0-0 0-0 0-0 132-302 .43 103-260 .39	7 123-167 9 145-177 8 111-142 2 67-81 0 67-101 0 19-27 7 25-30 - 24-41 4 24-40 0 12-19 - 3-9 - 9-15 - 0-0 7 629-849 476-701 Is FT 113-145 155-181 59-87 74-97 44-55 36-43 18-20 25-33 17-23	.737 .819 .782 .827 .663 .704 .833 .585 .600 .000 .741 .679 FT% .779 .856 .678 .763 .800 .837 .900 .758	197 331 135 48 181 43 24 106 37 35 37 12 0 83 1269 1151 REB 163 298 167 124 40 36 23 85 25	5.5 9.5 3.8 1.3 5.2 1.8 1.0 3.0 1.2 1.1 0.9 0.0 35.3 32.0 AVG 5.3 9.6 5.6 4.0 1.7 1.2 0.9 0.0	110 91 78 45 106 28 30 79 54 23 21 7 1 673 779 PF 70 92 50 35 60 25 25 27 17 17 17 18 18 18 18 18 18 18 18 18 18	56 47 150 149 33 33 19 15 70 18 3 1 3 597 489 A 64 51 43 124 114 113 58 14 8	76 71 66 67 52 27 14 40 47 14 20 6 2 7 509 569	28 65 10 0 36 0 1 26 0 2 3 2 0 173 8 8 8 6 0 1 1 3 5 6 0 1 1 1 1 1 1 1 1 1 1 1 1 1	78 41 32 34 10 7 12 4 1 0 248 233 ST 50 28 33 16 5 5	721 593 379 334 172 107 110 93 53 43 13 0 2 2905 2469 PTS 607 545 315 304 210 162 108 109 109 109 109 109 109 109 109	20.0 16.9 9 2.1 4 3 2.1. 0.9 80. 68. 4 19.0 9 9 9 9 9 9 9
Jordan, Michael Perkins, Sam Doherty, Matt Braddock, Jim Daugherty, Brad Peterson, Buzz Hunter, Curtis Martin, Warren Hale, Steve Exum, Cecil Brownlee, John Makkonen, Timo Robinson, Lynwood Team UNC Opponents 1983-84 Overall: 28-3, ACC: 14 Player Jordan, Michael Perkins, Sam Daugherty, Brad Doherty, Matt Smith, Kenny Hale, Steve Peterson, Buzz Wolf, Joe	35 36 36 37 38 39 30 30 33 14 4 36 36 36 37 38 39 30 31 31 31 31 32 31 32 33 34 36 37 38 38 38 38 38 38 38 38 38 38	218-415 124-283 112-226 110-197 69-134 40-76 43-72 32-74 20-41 20-27 2-10 0-1 1072-2083 945-2130 A Sweet 16, No. 1 i F6 247-448 195-331 128-210 115-233 83-160 63-113 45-97 38-79	.525 .438 .496 .558 .515 .526 .597 .432 .488 .741 .200 .000 .515 .444 .551 .589 .610 .494 .519 .558 .464 .481	12-28 .42 20-49 .40 43-93 .46 0-1 .00 15-30 .50 2-3 .66 0-0 5-17 .29 1-5 .20 0-0 0-0 0-0 132-302 .43 103-260 .39	7 123-167 9 145-177 8 111-142 2 67-81 0 67-101 0 19-27 7 25-30 - 24-41 4 24-40 0 12-19 - 3-9 - 9-15 - 0-0 7 629-849 6 476-701 Is FT 113-145 155-181 59-87 74-97 44-55 36-43 18-20 25-33	.737 .819 .782 .827 .663 .704 .833 .585 .600 .632 .333 .600 .000 .741 .679 FT% .779 .856 .678 .763 .800 .837	197 331 135 48 181 43 24 106 37 35 37 12 0 83 1269 1151 REB 163 298 167 124 40 36 23 85	5.5 9.5 3.8 1.3 5.2 1.8 1.0 3.0 1.2 1.1 0.9 0.0 35.3 32.0 AVG 5.3 9.6 5.6 4.0 1.7 1.2 1.3 9.6 9.6 9.6 9.6 9.6 9.6 9.6 9.6	110 91 78 45 106 28 30 79 54 23 21 7 1 673 779 PF 70 92 50 35 60 25 32	56 47 150 149 33 33 19 15 70 18 3 1 3 597 489 A 64 51 43 124 114 113 58	76 71 66 67 52 27 14 40 47 14 20 6 2 7 509 569	28 65 10 0 36 0 2 3 3 2 0 173 8 8 8 60 29 17 0 17 0 3 3 5 60 2 9 17 0 0 17 0 0 0 0 17 0 0 0 0 0 0 0 0 0	78 41 32 34 10 7 12 4 1 0 0 248 233 ST 50 28 19 29 28 33 16 5	721 593 379 334 287 107 110 93 53 43 13 0 2 2905 2469 PTS 607 545 304 210 162 108	20.0 16.9 9 8 2.0 1 0.9 80.0 68.0 17.0 19.0 9 9 9 9 9 9 9.
Jordan, Michael Perkins, Sam Doherty, Matt Braddock, Jim Daugherty, Brad Peterson, Buzz Hunter, Curtis Martin, Warren Hale, Steve Exum, Cecil Brownlee, John Makkonen, Timo Robinson, Lynwood Team UNC Opponents 1983-84 Overall: 28-3, ACC: 14 Player Jordan, Michael Perkins, Sam Daugherty, Brad Doherty, Matt Smith, Kenny Hale, Steve	35 36 36 35 24 25 35 36 30 33 14 4 4 4 4 4 4 4 4 4 4 4 4 4	218-415 124-283 112-226 110-197 69-134 40-76 43-72 32-74 20-41 20-27 2-10 0-1 1072-2083 945-2130 A Sweet 16, No. 1 i FG 247-448 195-331 128-210 115-233 83-160 63-113	.525 .438 .496 .558 .515 .526 .597 .432 .488 .741 .200 .000 .515 .444 n media FG% .551 .589 .610 .491 .519	12-28 .42 20-49 .40 43-93 .46 0-1 .00 15-30 .50 2-3 .66 0-0 5-17 .29 1-5 .20 0-0 0-0 0-0 132-302 .43 103-260 .39	7 123-167 9 145-177 8 111-142 2 67-81 0 67-101 0 19-27 7 25-30 - 24-41 4 24-40 0 12-19 - 3-9 - 9-15 - 0-0 7 629-849 16 476-701 Is FT 113-145 155-181 59-87 74-97 44-55 36-43	.737 .819 .782 .827 .663 .704 .833 .585 .600 .632 .333 .600 .000 .741 .679 .779 .856 .678 .763 .830	197 331 135 48 181 43 24 106 37 35 37 12 0 83 1269 1151 REB 163 298 167 124 40 336	5.5 9.5 3.8 1.3 5.2 1.8 1.0 1.2 1.1 0.9 0.0 35.3 32.0 AVG 5.3 9.6 5.6 4.0 1.2	110 91 78 45 106 28 30 79 54 23 21 7 1 673 779 PF 70 70 92 50 35 60 25	56 47 150 149 33 33 19 15 70 18 3 1 3 597 489 A 64 51 43 124 114 113	76 71 66 67 52 27 14 40 47 14 20 6 2 7 509 569	28 65 10 0 36 0 1 26 0 2 3 2 0 173 8 8 8 60 29 17 0 17 17 17	78 41 32 34 10 7 12 4 19 6 6 4 1 0 248 233 5 50 28 19 29 29 28 33	721 593 379 334 287 107 110 93 53 43 13 0 2 2905 2469 PTS 607 545 315 304 210 162	20.0 16.9 9 3 2.0 1 0.9 80 68.0 17.0 10.9 9.8 9.8
Jordan, Michael Perkins, Sam Doherty, Matt Braddock, Jim Daugherty, Brad Peterson, Buzz Hunter, Curtis Martin, Warren Hale, Steve Exum, Cecil Brownlee, John Makkonen, Timo Robinson, Lynwood Team UNC Opponents 1983-84 Overall: 28-3, ACC: 14 Player Jordan, Michael Perkins, Sam Daugherty, Brad Doherty, Matt Smith, Kenny	35 36 36 37 24 25 35 36 30 33 14 4 36 36 36 37 38 39 30 31 31 30 31 31 32 33 34 36 37 38 38 38 38 38 38 38 38 38 38	218-415 124-283 112-226 110-197 69-134 40-76 43-72 32-74 20-41 20-27 2-10 0-1 1072-2083 945-2130 A Sweet 16, No. 1 i FG 247-448 195-331 128-210 115-233 83-160	.525 .438 .496 .558 .515 .526 .597 .432 .488 .741 .200 .000 .515 .444 n media FG% .551 .589 .610 .494	12-28 .42 20-49 .40 43-93 .46 0-1 .00 15-30 .50 2-3 .66 0-0 5-17 .29 1-5 .20 0-0 0-0 0-0 132-302 .43 103-260 .39	7 123-167 9 145-177 8 111-142 2 67-81 0 67-101 0 19-27 7 25-30 - 24-41 4 24-40 0 12-19 - 3-9 - 9-15 - 0-0 7 629-849 476-701 Is FT 113-145 155-181 59-87 74-97	.737 .819 .782 .827 .663 .704 .833 .585 .600 .600 .000 .741 .679 FT% .779 .856 .678 .763	197 331 135 48 181 43 24 106 37 35 37 12 0 83 1269 1151 REB 163 298 167 124 40	5.5 9.5 3.8 1.3 5.2 1.8 1.0 3.0 1.0 1.2 1.1 0.9 0.0 35.3 32.0 AVG 5.3 9.6 4.0 1.7	110 91 78 45 106 28 30 79 54 23 21 7 1 673 779 PF 70 70 92 50 35	56 47 150 149 33 33 19 15 70 18 3 1 3 597 489	76 71 66 67 52 27 14 40 47 14 20 6 2 7 509 569	28 65 10 0 36 0 1 26 0 0 2 3 3 2 0 1 173	78 41 32 34 10 7 12 4 19 6 4 1 0 248 233 50 28 19 29 28	721 593 379 334 287 107 110 93 43 13 0 2 2905 2469 PTS 607 545 315 304 210	20.0 16.9 10.1 9.3 4.3 2.0 1.3 1.3 0.9 68.0 4.0 17.0 17.0 17.0 9.3 9.3 9.3
Jordan, Michael Perkins, Sam Doherty, Matt Braddock, Jim Daugherty, Brad Peterson, Buzz Hunter, Curtis Martin, Warren Hale, Steve Exum, Cecil Brownlee, John Makkonen, Timo Robinson, Lynwood Team UNC Dipponents 1983-84 Dverall: 28-3, ACC: 14 Player Jordan, Michael Perkins, Sam Daugherty, Brad Doherty, Matt	35 36 36 37 24 25 35 36 30 33 14 4 36 36 36 37 38 39 30 31 31 31 31 31 31 31 31 31 31	218-415 124-283 112-226 110-197 69-134 40-76 43-72 32-74 20-41 20-27 2-10 0-1 1072-2083 945-2130 A Sweet 16, No. 1 i FG 247-448 195-331 128-210 115-233	.525 .438 .496 .558 .515 .526 .597 .432 .488 .741 .200 .000 .515 .444 n media FG% .551 .581 .581	12-28 .42 20-49 .40 43-93 .46 0-1 .00 15-30 .50 2-3 .66 0-0 5-17 .29 1-5 .20 0-0 0-0 0-0 132-302 .43 103-260 .39	7 123-167 9 145-177 8 111-142 2 67-81 0 67-101 0 19-27 7 25-30 - 24-41 4 24-40 0 12-19 - 3-9 - 9-15 - 0-0 7 629-849 6 476-701 Is FT 113-145 155-181 59-87 74-97	.737 .819 .782 .827 .663 .704 .833 .585 .600 .632 .333 .600 .000 .741 .679 FT% .779 .856 .678	197 331 135 48 181 43 24 106 37 35 37 12 0 83 1269 1151 REB 163 298 167 124	5.5 9.5 3.8 1.3 5.2 1.8 1.0 3.0 1.2 1.1 0.9 0.0 35.3 32.0 AVG 5.3 9.6 4.0	110 91 78 45 106 28 30 79 54 23 21 7 1 673 779 PF 70 92 50	56 47 150 149 33 33 19 15 70 18 3 1 3 597 489	76 71 66 67 52 27 14 40 47 14 20 6 2 7 509 569	28 65 10 0 36 0 1 26 0 2 3 2 0 173 8 8 8 6 6 6 0 2 7 7 7 8 6 6 7 9 1 7 9 1 9 1 9 1 9 1 9 1 9 1 9 1 9 1	78 41 32 34 10 7 12 4 19 6 4 1 0 248 233 ST 50 28 19 29	721 593 379 334 287 107 110 93 53 43 13 0 2 2905 2469 PTS 607 545 315 304	20.0.16.9 10.9.3 2.0.10.9 3.3 2.0.10.9 80.0 68.0 4V19.0 17.0.9 9.8
Jordan, Michael Perkins, Sam Doherty, Matt Braddock, Jim Daugherty, Brad Peterson, Buzz Hunter, Curtis Martin, Warren Hale, Steve Exum, Cecil Brownlee, John Makkonen, Timo Robinson, Lynwood Team UNC Opponents 1983-84 Overall: 28-3, ACC: 14 Player Jordan, Michael Perkins, Sam Daugherty, Brad	35 36 36 37 35 24 25 36 30 33 14 4 36 36 36 36 37 38 39 30 31 31 31 31 31 31 31 31 31 31	218-415 124-283 112-226 110-197 69-134 40-76 43-72 32-74 20-41 20-27 2-10 0-1 1072-2083 945-2130 A Sweet 16, No. 1 i FG 247-448 195-331 128-210	.525 .438 .496 .558 .515 .526 .597 .432 .488 .741 .200 .000 .515 .444 n media FG% .551 .589 .610	12-28 .42 20-49 .40 43-93 .46 0-1 .00 15-30 .50 2-3 .66 0-0 5-17 .29 1-5 .20 0-0 0-0 0-0 132-302 .43 103-260 .39	7 123-167 9 145-177 8 111-142 2 67-81 0 67-101 0 19-27 7 25-30 - 24-41 4 24-40 0 12-19 - 3-9 - 9-15 - 0-0 17 629-849 16 476-701 Is FT 113-145 155-181 59-87	.737 .819 .782 .827 .663 .704 .833 .585 .600 .632 .333 .600 .000 .741 .679 .779 .856	197 331 135 48 181 43 24 106 37 35 37 12 0 83 1269 1151 REB 163 298	5.5 9.5 3.8 1.3 5.2 1.8 1.0 3.0 1.0 1.2 1.1 0.9 0.0 35.3 32.0 AVG 5.3 9.6 5.6	110 91 78 45 106 28 30 79 54 23 21 7 1 673 779 PF 70 70 92	56 47 150 149 33 33 19 15 70 18 3 1 3 597 489	76 71 66 67 52 27 14 40 47 14 20 6 2 7 509 569	28 65 10 0 36 0 1 26 0 2 3 2 0 0 173 8 BL 35 60 29	78 41 32 34 10 7 12 4 19 6 4 1 0 248 233 50 28 19	721 593 379 334 287 107 110 93 53 43 13 0 2 2905 2469 PTS 607 545 315	20.0.16.9.10.19.10
Jordan, Michael Perkins, Sam Doherty, Matt Braddock, Jim Daugherty, Brad Peterson, Buzz Hunter, Curtis Martin, Warren Hale, Steve Exum, Cecil Brownlee, John Makkonen, Timo Robinson, Lynwood Team UNC Dipponents 1983-84 Diverall: 28-3, ACC: 14 Player Jordan, Michael Perkins, Sam	35 36 36 35 24 25 35 36 30 33 14 4 36 36 36 37 38 39 40 40 40 40 40 40 40 40 40 40	218-415 124-283 112-226 110-197 69-134 40-76 43-72 32-74 20-41 20-27 2-10 0-1 1072-2083 945-2130 A Sweet 16, No. 1 i FG 247-448 195-331	.525 .438 .496 .558 .515 .526 .597 .432 .488 .741 .200 .000 .515 .444 n media FG% .551 .589	12-28 .42 20-49 .40 43-93 .46 0-1 .00 15-30 .50 2-3 .66 0-0 5-17 .29 1-5 .20 0-0 0-0 0-0 132-302 .43 103-260 .39	7 123-167 9 145-177 8 111-142 2 67-81 0 67-101 0 19-27 7 25-30 - 24-41 4 24-40 0 12-19 - 3-9 - 9-15 - 0-0 7 629-849 16 476-701 Is FT 113-145 155-181	.737 .819 .782 .827 .663 .704 .833 .585 .600 .632 .333 .600 .000 .741 .679	197 331 135 48 181 43 24 106 37 35 37 12 0 83 1269 1151	5.5 9.5 3.8 1.3 5.2 1.8 1.0 3.0 1.2 1.1 0.9 0.0 35.3 32.0 AVG 5.3 9.6	110 91 78 45 106 28 30 79 54 23 21 7 1 673 779 PF 70 70	56 47 150 149 33 33 19 15 70 18 3 1 3 597 489	76 71 66 67 52 27 14 40 47 14 20 6 2 7 509 569	28 65 10 0 36 0 1 26 0 2 3 2 0 173	78 41 32 34 10 7 7 12 4 19 6 4 1 0 248 233	721 593 379 334 287 107 110 93 53 43 13 0 2 2905 2469 PTS 607 545	20.0 16.1 10.9 9 4.; 3. 2.0 1.8 1 0.9 80. 68. AVI
Jordan, Michael Perkins, Sam Doherty, Matt Braddock, Jim Daugherty, Brad Peterson, Buzz Hunter, Curtis Martin, Warren Hale, Steve Exum, Cecil Brownlee, John Makkonen, Timo Robinson, Lynwood Team UNC Dipponents 1983-84 Diverall: 28-3, ACC: 14 Player Jordan, Michael	35 36 36 35 24 25 35 36 30 33 14 4 4 36 36 36 37 38 38 39 30 31 31 31 31 31 31 31 31 31 31 31 31 31	218-415 124-283 112-226 110-197 69-134 40-76 43-72 32-74 20-41 20-27 2-10 0-1 1072-2083 945-2130 A Sweet 16, No. 1 i FG 247-448	.525 .438 .496 .555 .515 .526 .597 .432 .488 .741 .200 .000 .515 .444 n media FG% .551	12-28 .42 20-49 .40 43-93 .46 0-1 .00 15-30 .50 2-3 .66 0-0 5-17 .29 1-5 .20 0-0 0-0 0-0 132-302 .43 103-260 .39	7 123-167 9 145-177 8 111-142 2 67-81 0 67-101 0 19-27 7 25-30 - 24-41 4 24-40 0 12-19 - 3-9 - 9-15 - 0-0 7 629-849 476-701 Is FT 113-145	.737 .819 .782 .827 .663 .704 .833 .585 .600 .000 .000 .741 .679	197 331 135 48 181 43 24 106 37 35 37 12 0 83 1269 1151	5.5 9.5 3.8 1.3 5.2 1.8 1.0 3.0 1.2 1.1 0.9 0.0 35.3 32.0	110 91 78 45 106 28 30 79 54 23 21 7 1 673 779	56 47 150 149 33 33 19 15 70 18 3 1 3 597 489	76 71 66 67 52 27 14 40 47 14 20 6 2 7 509 569	28 65 10 0 36 0 1 26 0 2 3 2 0	78 41 32 34 10 7 12 4 19 6 4 1 0 248 233	721 593 379 334 287 172 107 110 93 43 13 0 2905 2469 PTS 607	20.0 16.9 9.0 8.2 4.0 3.0 2.0 0.9 80.0 68.0
Jordan, Michael Perkins, Sam Doherty, Matt Braddock, Jim Daugherty, Brad Peterson, Buzz Hunter, Curtis Martin, Warren Hale, Steve Exum, Cecil Brownlee, John Makkonen, Timo Robinson, Lynwood Team UNC Dipponents 1983-84 Overall: 28-3, ACC: 14 Player	35 36 36 35 24 25 35 36 30 33 14 4 4	218-415 124-283 112-226 110-197 69-134 40-76 43-72 32-74 20-41 20-27 2-10 0-1 1072-2083 945-2130	.525 .438 .496 .558 .515 .526 .597 .432 .488 .741 .200 .000	12-28 .42 20-49 .40 43-93 .46 0-1 .00 15-30 .50 2-3 .66 0-0 5-17 .29 1-5 .20 0-0 0-0 0-0 132-302 .43 103-260 .39	7 123-167 9 145-177 8 111-142 2 67-81 0 67-101 0 19-27 7 25-30 - 24-41 4 24-40 0 12-19 - 3-9 - 9-15 - 0-0 7 629-849 16 476-701	.737 .819 .782 .827 .663 .704 .833 .585 .600 .632 .333 .600 .000	197 331 135 48 181 43 24 106 37 35 37 12 0 83 1269 1151	5.5 9.5 3.8 1.3 5.2 1.8 1.0 3.0 1.0 1.2 1.1 0.9 0.0 35.3 32.0	110 91 78 45 106 28 30 79 54 23 21 7 1 673 779	56 47 150 149 33 33 19 15 70 18 3 1 3 597 489	76 71 66 67 52 27 14 40 47 14 20 6 2 7 509 569	28 65 10 0 36 0 1 26 0 2 3 2 0	78 41 32 34 10 7 12 4 19 6 4 1 0 248 233	721 593 379 334 287 107 110 93 53 43 13 0 2 2905 2469	20.0 16.9 9 7 4 3 2.0 1.8 1 0.9 68.0
Jordan, Michael Perkins, Sam Doherty, Matt Braddock, Jim Daugherty, Brad Peterson, Buzz Hunter, Curtis Martin, Warren Hale, Steve Exum, Cecil Brownlee, John Makkonen, Timo Robinson, Lynwood Team UNC Dpponents	35 36 36 35 24 25 35 36 30 33 14 4	218-415 124-283 112-226 110-197 69-134 40-76 43-72 32-74 20-41 20-27 2-10 0-1 1072-2083 945-2130	.525 .438 .496 .558 .515 .526 .597 .432 .488 .741 .200 .000	12-28 .42 20-49 .40 43-93 .46 0-1 .00 15-30 .50 2-3 .66 0-0 5-17 .29 1-5 .20 0-0 0-0 0-0 132-302 .43 103-260 .39	7 123-167 9 145-177 8 111-142 2 67-81 0 67-101 0 19-27 7 25-30 - 24-41 4 24-40 0 12-19 - 3-9 - 9-15 - 0-0	.737 .819 .782 .827 .663 .704 .833 .585 .600 .632 .333 .600 .000	197 331 135 48 181 43 24 106 37 35 37 12 0 83 1269 1151	5.5 9.5 3.8 1.3 5.2 1.8 1.0 3.0 1.0 1.2 1.1 0.9 0.0 35.3 32.0	110 91 78 45 106 28 30 79 54 23 21 7 1	56 47 150 149 33 33 19 15 70 18 3 1	76 71 66 67 52 27 14 40 47 14 20 6 2 7	28 65 10 0 36 0 1 26 0 2 3 2 0	78 41 32 34 10 7 12 4 19 6 4 1 0	721 593 379 334 287 172 107 110 93 53 43 13 0 2 2905 2469	20.0 16.9 9.3 8.3 7.3 4.3 2.0 1.8 0.9 80.
lordan, Michael Perkins, Sam Doherty, Matt Braddock, Jim Daugherty, Brad Peterson, Buzz Hunter, Curtis Martin, Warren Hale, Steve Exum, Cecil Brownlee, John Makkonen, Timo Robinson, Lynwood Feam JNC Dpponents	35 36 36 35 24 25 35 36 30 33 14 4	218-415 124-283 112-226 110-197 69-134 40-76 43-72 32-74 20-41 20-27 2-10 0-1	.525 .438 .496 .558 .515 .526 .597 .432 .488 .741 .200	12-28 .42 20-49 .40 43-93 .46 0-1 .00 15-30 .50 2-3 .66 0-0 5-17 .29 1-5 .20 0-0 0-0 0-0	7 123-167 9 145-177 8 111-142 2 67-81 0 67-101 0 19-27 7 25-30 - 24-41 4 24-40 0 12-19 - 3-9 - 9-15 - 0-0	.737 .819 .782 .827 .663 .704 .833 .585 .600 .632 .333 .600	197 331 135 48 181 43 24 106 37 35 37 12 0 83	5.5 9.5 3.8 1.3 5.2 1.8 1.0 3.0 1.0 1.2 1.1 0.9 0.0	110 91 78 45 106 28 30 79 54 23 21 7 1	56 47 150 149 33 33 19 15 70 18 3 1	76 71 66 67 52 27 14 40 47 14 20 6 2 7	28 65 10 0 36 0 1 26 0 2 3 2	78 41 32 34 10 7 12 4 19 6 4 1 0	721 593 379 334 287 172 107 110 93 43 13 0 2 2905	20.0 16.9 9.3 8.3 7.3 4.3 2.0 1.8 0.9 80.
Jordan, Michael Perkins, Sam Doherty, Matt Braddock, Jim Daugherty, Brad Peterson, Buzz Hunter, Curtis Martin, Warren Hale, Steve Exum, Cecil Brownlee, John Makkonen, Timo Robinson, Lynwood Team UNC	35 36 36 35 24 25 35 36 30 33 14 4	218-415 124-283 112-226 110-197 69-134 40-76 43-72 32-74 20-41 20-27 2-10 0-1	.525 .438 .496 .558 .515 .526 .597 .432 .488 .741 .200	12-28 .42 20-49 .40 43-93 .46 0-1 .00 15-30 .50 2-3 .66 0-0 5-17 .29 1-5 .20 0-0 0-0 0-0	7 123-167 9 145-177 8 111-142 2 67-81 0 67-101 0 19-27 7 25-30 - 24-41 4 24-40 0 12-19 - 3-9 - 9-15 - 0-0	.737 .819 .782 .827 .663 .704 .833 .585 .600 .632 .333 .600	197 331 135 48 181 43 24 106 37 35 37 12 0 83	5.5 9.5 3.8 1.3 5.2 1.8 1.0 3.0 1.0 1.2 1.1 0.9 0.0	110 91 78 45 106 28 30 79 54 23 21 7 1	56 47 150 149 33 33 19 15 70 18 3 1	76 71 66 67 52 27 14 40 47 14 20 6 2 7	28 65 10 0 36 0 1 26 0 2 3 2	78 41 32 34 10 7 12 4 19 6 4 1 0	721 593 379 334 287 172 107 110 93 43 13 0 2 2905	20.0 16.9 9.3 8.3 7.3 4.3 2.0 1.8 0.9 80.
lordan, Michael Perkins, Sam Doherty, Matt Braddock, Jim Daugherty, Brad Peterson, Buzz Hunter, Curtis Martin, Warren Hale, Steve Exum, Cecil Brownlee, John Makkonen, Timo Robinson, Lynwood Team JNC	35 36 36 35 24 25 35 36 30 33 14 4	218-415 124-283 112-226 110-197 69-134 40-76 43-72 32-74 20-41 20-27 2-10 0-1	.525 .438 .496 .558 .515 .526 .597 .432 .488 .741 .200	12-28 .42 20-49 .40 43-93 .46 0-1 .00 15-30 .50 2-3 .66 0-0 5-17 .29 1-5 .20 0-0 0-0 0-0	7 123-167 9 145-177 8 111-142 2 67-81 0 67-101 0 19-27 7 25-30 - 24-41 4 24-40 0 12-19 - 3-9 - 9-15 - 0-0	.737 .819 .782 .827 .663 .704 .833 .585 .600 .632 .333 .600	197 331 135 48 181 43 24 106 37 35 37 12 0 83	5.5 9.5 3.8 1.3 5.2 1.8 1.0 3.0 1.0 1.2 1.1 0.9 0.0	110 91 78 45 106 28 30 79 54 23 21 7 1	56 47 150 149 33 33 19 15 70 18 3 1	76 71 66 67 52 27 14 40 47 14 20 6 2 7	28 65 10 0 36 0 1 26 0 2 3 2	78 41 32 34 10 7 12 4 19 6 4 1 0	721 593 379 334 287 172 107 110 93 43 13 0 2 2905	20.0 16.1 9 8 7 4 3 2 1 0 0 80
Jordan, Michael Perkins, Sam Doherty, Matt Braddock, Jim Daugherty, Brad Peterson, Buzz Hunter, Curtis Martin, Warren Hale, Steve Exum, Cecil Brownlee, John Makkonen, Timo Robinson, Lynwood Team	35 36 36 35 24 25 35 36 30 33 14	218-415 124-283 112-226 110-197 69-134 40-76 43-72 32-74 20-41 20-27 2-10	.525 .438 .496 .558 .515 .526 .597 .432 .488 .741 .200	12-28 .42 20-49 .40 43-93 .46 0-1 .00 15-30 .50 2-3 .66 0-0 5-17 .29 1-5 .20 0-0 0-0	7 123-167 9 145-177 8 111-142 2 67-81 0 67-101 0 19-27 7 25-30 - 24-41 4 24-40 0 12-19 - 3-9 - 9-15 - 0-0	.737 .819 .782 .827 .663 .704 .833 .585 .600 .632 .333 .600	197 331 135 48 181 43 24 106 37 35 37 12 0	5.5 9.5 3.8 1.3 5.2 1.8 1.0 3.0 1.0 1.2 1.1 0.9 0.0	110 91 78 45 106 28 30 79 54 23 21 7	56 47 150 149 33 33 19 15 70 18 3	76 71 66 67 52 27 14 40 47 14 20 6	28 65 10 0 36 0 1 26 0 2 3 2	78 41 32 34 10 7 12 4 19 6 4	721 593 379 334 287 172 107 110 93 53 43 13	20.0 16.1 10 9 4 3 2 1 0 0
Jordan, Michael Perkins, Sam Doherty, Matt Braddock, Jim Daugherty, Brad Peterson, Buzz Hunter, Curtis Martin, Warren Hale, Steve Exum, Cecil Brownlee, John Makkonen, Timo Robinson, Lynwood	35 36 36 35 24 25 35 36 36 30 33	218-415 124-283 112-226 110-197 69-134 40-76 43-72 32-74 20-41 20-27 2-10	.525 .438 .496 .558 .515 .526 .597 .432 .488 .741	12-28 .42 20-49 .40 43-93 .46 0-1 .00 15-30 .50 2-3 .66 0-0 5-17 .29 1-5 .20 0-0	7 123-167 9 145-177 8 111-142 2 67-81 0 67-101 0 19-27 7 25-30 - 24-41 4 24-40 0 12-19 - 3-9 - 9-15	.737 .819 .782 .827 .663 .704 .833 .585 .600 .632 .333	197 331 135 48 181 43 24 106 37 35 37	5.5 9.5 3.8 1.3 5.2 1.8 1.0 3.0 1.0 1.2 1.1 0.9	110 91 78 45 106 28 30 79 54 23 21	56 47 150 149 33 33 19 15 70 18 3	76 71 66 67 52 27 14 40 47 14 20 6	28 65 10 0 36 0 1 26 0 2 3	78 41 32 34 10 7 12 4 19 6 4	721 593 379 334 287 172 107 110 93 53 43 13	20.1 16.1 9.3 8.3 7.4.3 2.1 1.1 0.1
Jordan, Michael Perkins, Sam Doherty, Matt Braddock, Jim Daugherty, Brad Peterson, Buzz Hunter, Curtis Martin, Warren Hale, Steve Exum, Cecil Brownlee, John Makkonen, Timo	35 36 36 35 24 25 35 36 36 30 33	218-415 124-283 112-226 110-197 69-134 40-76 43-72 32-74 20-41 20-27 2-10	.525 .438 .496 .558 .515 .526 .597 .432 .488 .741	12-28 .42 20-49 .40 43-93 .46 0-1 .00 15-30 .50 2-3 .66 0-0 5-17 .29 1-5 .20 0-0	7 123-167 9 145-177 8 111-142 2 67-81 0 67-101 0 19-27 7 25-30 - 24-41 4 24-40 0 12-19 - 3-9 - 9-15	.737 .819 .782 .827 .663 .704 .833 .585 .600 .632 .333	197 331 135 48 181 43 24 106 37 35 37	5.5 9.5 3.8 1.3 5.2 1.8 1.0 3.0 1.0 1.2 1.1 0.9	110 91 78 45 106 28 30 79 54 23 21	56 47 150 149 33 33 19 15 70 18 3	76 71 66 67 52 27 14 40 47 14 20 6	28 65 10 0 36 0 1 26 0 2 3	78 41 32 34 10 7 12 4 19 6 4	721 593 379 334 287 172 107 110 93 53 43	20.1 16.1 9.3 8.3 7.4.3 2.1 1.1 0.1
Jordan, Michael Perkins, Sam Doherty, Matt Braddock, Jim Daugherty, Brad Peterson, Buzz Hunter, Curtis Martin, Warren Hale, Steve Exum, Cecil	35 36 36 35 24 25 35 36 30	218-415 124-283 112-226 110-197 69-134 40-76 43-72 32-74 20-41	.525 .438 .496 .558 .515 .526 .597 .432 .488	12-28 .42 20-49 .40 43-93 .46 0-1 .00 15-30 .50 2-3 .66 0-0 5-17 .29 1-5 .20	7 123-167 9 145-177 8 111-142 2 67-81 0 67-101 0 19-27 7 25-30 - 24-41 4 24-40 0 12-19	.737 .819 .782 .827 .663 .704 .833 .585 .600 .632	197 331 135 48 181 43 24 106 37	5.5 9.5 3.8 1.3 5.2 1.8 1.0 3.0 1.0 1.2	110 91 78 45 106 28 30 79 54 23	56 47 150 149 33 33 19 15 70	76 71 66 67 52 27 14 40 47	28 65 10 0 36 0 1 26 0 2	78 41 32 34 10 7 12 4 19 6	721 593 379 334 287 172 107 110 93 53	20.0 16.9 9.3 7.3 4.3 2.0 1.8
Jordan, Michael Perkins, Sam Doherty, Matt Braddock, Jim Daugherty, Brad Peterson, Buzz Hunter, Curtis Martin, Warren Hale, Steve	35 36 36 35 24 25 35 36	218-415 124-283 112-226 110-197 69-134 40-76 43-72 32-74	.525 .438 .496 .558 .515 .526 .597 .432	12-28 .42 20-49 .40 43-93 .46 0-1 .00 15-30 .50 2-3 .66 0-0 5-17 .29	7 123-167 9 145-177 8 111-142 2 67-81 0 67-101 0 19-27 7 25-30 - 24-41 4 24-40	.737 .819 .782 .827 .663 .704 .833 .585	197 331 135 48 181 43 24 106 37	5.5 9.5 3.8 1.3 5.2 1.8 1.0 3.0 1.0	110 91 78 45 106 28 30 79 54	56 47 150 149 33 33 19 15 70	76 71 66 67 52 27 14 40 47	28 65 10 0 36 0 1 26	78 41 32 34 10 7 12 4	721 593 379 334 287 172 107 110 93	20.0 16.9 9.3 8.3 7.3 4.3 2.0
Jordan, Michael Perkins, Sam Doherty, Matt Braddock, Jim Daugherty, Brad Peterson, Buzz Hunter, Curtis Martin, Warren	35 36 36 35 24 25 35	218-415 124-283 112-226 110-197 69-134 40-76 43-72	.525 .438 .496 .558 .515 .526 .597	12-28 .42 20-49 .40 43-93 .46 0-1 .00 15-30 .50 2-3 .66	7 123-167 9 145-177 8 111-142 2 67-81 0 67-101 0 19-27 7 25-30 - 24-41	.737 .819 .782 .827 .663 .704 .833 .585	197 331 135 48 181 43 24 106	5.5 9.5 3.8 1.3 5.2 1.8 1.0 3.0	110 91 78 45 106 28 30	56 47 150 149 33 33 19	76 71 66 67 52 27 14 40	28 65 10 0 36 0 1 26	78 41 32 34 10 7 12 4	721 593 379 334 287 172 107 110	20.4 16.5 10.9 8.7 4.3
Jordan, Michael Perkins, Sam Doherty, Matt Braddock, Jim Daugherty, Brad Peterson, Buzz Hunter, Curtis	35 36 36 35 24 25	218-415 124-283 112-226 110-197 69-134 40-76	.525 .438 .496 .558 .515	12-28 .42 20-49 .40 43-93 .46 0-1 .00 15-30 .50 2-3 .66	7 123-167 9 145-177 8 111-142 2 67-81 0 67-101 0 19-27 7 25-30	.737 .819 .782 .827 .663 .704	197 331 135 48 181 43 24	5.5 9.5 3.8 1.3 5.2 1.8 1.0	110 91 78 45 106 28 30	56 47 150 149 33 33 19	76 71 66 67 52 27 14	28 65 10 0 36 0	78 41 32 34 10 7 12	721 593 379 334 287 172 107	20. 16. 10. 9. 8. 7. 4.
Jordan, Michael Perkins, Sam Doherty, Matt Braddock, Jim Daugherty, Brad Peterson, Buzz	35 36 36 35 24	218-415 124-283 112-226 110-197 69-134	.525 .438 .496 .558 .515	12-28 .42 20-49 .40 43-93 .46 0-1 .00 15-30 .50	7 123-167 9 145-177 8 111-142 2 67-81 0 67-101 0 19-27	.737 .819 .782 .827 .663 .704	197 331 135 48 181 43	5.5 9.5 3.8 1.3 5.2 1.8	110 91 78 45 106 28	56 47 150 149 33 33	76 71 66 67 52 27	28 65 10 0 36 0	78 41 32 34 10 7	721 593 379 334 287 172	20. 16. 10. 9. 8. 7.
Jordan, Michael Perkins, Sam Doherty, Matt Braddock, Jim Daugherty, Brad	35 36 36 35	218-415 124-283 112-226 110-197	.525 .438 .496 .558	12-28 .42 20-49 .40 43-93 .46 0-1 .00	7 123-167 9 145-177 8 111-142 2 67-81 0 67-101	.737 .819 .782 .827 .663	197 331 135 48 181	5.5 9.5 3.8 1.3 5.2	110 91 78 45 106	56 47 150 149 33	76 71 66 67 52	28 65 10 0 36	78 41 32 34 10	721 593 379 334 287	20. 16. 10. 9.
Jordan, Michael Perkins, Sam Doherty, Matt Braddock, Jim	35 36 36	218-415 124-283 112-226	.525 .438 .496	12-28 .42 20-49 .40 43-93 .46	7 123-167 9 145-177 8 111-142 2 67-81	.737 .819 .782 .827	197 331 135 48	5.5 9.5 3.8 1.3	110 91 78 45	56 47 150 149	76 71 66 67	28 65 10 0	78 41 32 34	721 593 379 334	20. 16. 10. 9.
Jordan, Michael Perkins, Sam Doherty, Matt	35 36	218-415 124-283	.525 .438	12-28 .42 20-49 .40	7 123-167 9 145-177 8 111-142	.737 .819 .782	197 331 135	5.5 9.5 3.8	110 91 78	56 47 150	76 71 66	28 65 10	78 41 32	721 593 379	20. 16. 10.
Jordan, Michael Perkins, Sam	35	218-415	.525	12-28 .42	7 123-167 9 145-177	.737 .819	197 331	5.5 9.5	110 91	56 47	76 71	28 65	78 41	721 593	20. 16.
lordan, Michael					7 123-167	.737	197	5.5	110	56	76	28	78	721	20.
•	36	200 507	F 2 F	2470 44											
Player	GP 26	FG	FG%	3FG 3FG?					D.F.		TO	D.		DZO	
982-83 Overall: 28-8, ACC: 12						FT^/									
two UNC points on 2/2	24/1982 were s	scored by a Georgia Te	ch playe	er											
					203-407	.040	6/3	23.1	0-11	710	499		100	1000	JJ.
UNC Opponents	34 34	895-1668 811-1742	.537 .466		477-689 263-407	.692 .646	999 873	29.4 25.7	471 641	583 418	438 493	112	239 188	2269* 1885	66. 55.
Team	24	00E 1000	E27		477 600	602	59	20.4	471	E02	420	110	220	2	ee .
Makkonen, Timo	12	0-0	.000		2-4	.500	4	0.3	7	1	2	1	0	2	0.2
Brownlee, John	13	4-7	.571		1-5	.200	14	1.1	6	0	6	1	1	9	0.
Martin, Warren	19	7-15	.467		0-5	.000	16	0.8	7	1	5	2	1	14	0.
Barlow, Jeb	28	12-31	.387		4-9	.444	23	0.8	17	6	12	1	4	28	1.
Robinson, Lynwood	14	7-11	.636		1-5	.200	3	0.2	1	3	6	0	4	15	1.
Exum, Cecil	17	8-21	.381		3-11	.273	17	1.0	9	6	7	0	1	19	1.
Peterson, Buzz	30	16-41	.390		3-7	.429	14	0.5	10	16	4	0	4	35	1.
Brust, Chris	33	23-37	.622		10-22	.455	56	1.7	17	12	17	0	5	56	1.
Braddock, Jim	34	28-62	.452		10-12	.833	17	0.5	16	40	23	0	6	66	1.
Black, Jimmy	34	100-195	.513		59-80	.738	59	1.7	81	213	87	8	58	259	7.0
Doherty, Matt	34	122-235	.519		71-92	.772	103	3.0	60	107	65	0	29	315	9.3
Jordan, Michael	34	191-358	.534		78-108	.722	149	4.4	91	61	57	8	41	460	13.
Perkins, Sam	32	174-301	.578		109-142	.768	250	7.8	74	35	53	53	33	457	14.
Worthy, James	34	203-354	.573		126-187	.674	215	6.3	75	82	94	37	52	532	15.0
Player	GP GP	FG	FG%	аа соцонов р	FT	FT%	REB	AVG	PF	Α	TO	BL	ST	PTS	AV
1981-82 Overall: 32-2, ACC: 12	2-2 (T-1st) Nr	CAA Chamnion No. 1	1 in med	dia and coaches' n	olls										
Opponents	31	975-2128	.436		394-579	.000	1065	20.0	132	467		-	302	2344	63.
UNC	37 37	1028-1969	.522 .458		604-826	.731 .680	1264	34.2 28.8	636 752	545 467		146	272	2660	71.
Team	20	0-20	.400		3-3	.000	75	0.5						13	0.
Barlow, Jeb Exum, Cecil	28	8-20	.400		3-5	.600	7	0.3	4	3		0	1	19	0.
Kenny, Eric	35 30	13-22 6-15	.591		10-13 10-12	.769 .833	24 16	0.7	10 12	<u>6</u> 4		0	4	<u>36</u> 22	0.
Brust, Chris	35	11-24	.458		14-24	.583	41	1.2	22	6		0	0	36	1.
	10	3-8	.375		7-10	.700	4	0.4	3	2		0	5	13	1.
Snatter Dean	23	23-48	.479		1-3	.333	74	3.2	39	18		24		47	2.
	37	39-95	.411		19-23	.826	9	0.2	20	26		1	13	97	2.
Budko, Pete	28	57-125	.456		53-75	.707	84	3.0	42	67		3	23	167	6.
Doherty, Matt Braddock, Jim Budko, Pete Shaffer, Dean	36	98-189	.519		25-32	.781	53	1.5	73	49		2	33	221	6.
Braddock, Jim Budko, Pete	37	89-167	.533		93-118	.788	54	1.5	98	188		1	64	271	7.3
Doherty, Matt Braddock, Jim Budko, Pete	36	208-416	.500		96-150	.640	301	8.4	99	100		35	48	512	14.2
Pepper, Mike Doherty, Matt Braddock, Jim Budko, Pete		199-318	.626		152-205	.741	289	7.8	115	27		67	23	550	14.
Perkins, Sam Worthy, James Black, Jimmy Pepper, Mike Doherty, Matt Braddock, Jim Budko, Pete	37		.525		121-156	.776	233	6.3	99	49		BL 13	47	669	18.
Vorthy, James Black, Jimmy Pepper, Mike Doherty, Matt Braddock, Jim Budko, Pete	GP 37 37	FG 274-522	FG%		FT	FT%	REB	AVG	PF	Α			ST	PTS	A۷

1984-85	E/E4:0 ***	NAA Filmal O. P. T.														
Overall: 27-9, ACC: 9 Player	-5 (T-1st), NC GP	CAA Final 8, No. 7 in i FG	media a FG%	ind coaches	polls	FT	FT%	RE	B AV	PF	Α	TO	BL	ST	PTS	AVG
Daugherty, Brad	36	238-381	.625			147-198	.742	34				103	45	28	623	17.3
Smith, Kenny	36	173-334	.518			98-114	.860	9				102	3	64	444	12.3
Hale, Steve	33	132-255	.518			85-97	.876	11			168	88	4	57	349	10.6
Martin, Warren	36	130-218	.596			87-128	.680	19			44	74	81	12	347	9.6
Wolf, Joe	30	112-198	.566			50-64	.781	15			58	59	14	17	274	9.1
Popson, Dave	35 36	90-170 83-190	.529			31-42 32-43	.738 .744	8 6			19 57	35 43	9	6 15	211 198	6.0 5.5
Peterson, Buzz Hunter, Curtis	30	49-87	.563			22-36	.611	3				33	1	16	120	4.0
Smith, Ranzino	32	27-79	.342			11-13	.846	1				10	1	5	65	2.0
Daye, James	7	2-3	.667			2-3	.667		3 0.4		2	2	0	0	6	0.9
Morris, Cliff	12	2-6	.333			4-7	.571		5 0.4			1	1	0	8	0.7
Brust, Matthew	8	1-3	.333			0-3	.000		1 0.5			0	0	0	2	0.3
Roper, Gary	10	0-1	.000			0-0	.000		l 0.1	2		2	0	0	0	0.0
Team								7.	3			4				
UNC	36	1039-1925	.540			569-748	.761	121				556	159	220	2647	73.5
Opponents	36	989-2197	.450			398-600	.663	108	5 30.	607	534	453		285	2376	66.0
1985-86																
Overall: 28-6, ACC: 1	10-4 (3rd), N	CAA Sweet 16, No. 8	in medi	a and coach	es' polls											
Player	GP	FG	FG%		•	FT	FT%	RE	3 AVI	PF	Α	T0	BL	ST	PTS	AVG
Daugherty, Brad	34	284-438	.648			119-174	.684	30				79	36	35	687	20.2
Smith, Kenny	34	164-318	.516			80-99	.808.	7				96	2	52	408	12.0
Hale, Steve	31	132-248	.532			85-103	.825	9			152	63	2	55	349	11.3
Wolf, Joe	34	149-280	.532			42-59	.712	22			72	71	11	17	340	10.0
Lebo, Jeff	34	130-253	.514			54-73	.740	8				46	1	40	314	9.2
Martin, Warren	29	76-126	.603			47-59	.797	13				41	81	16	199	6.9
Madden, Kevin	34 29	68-115 50-84	.591			32-46 32-40	.696 .800	<u>6</u>			38 18	34 20	<u>6</u> 0	11 9	168 132	4.9
Smith, Ranzino						11-13	.846						12	6		
Popson, Dave	34 34	61-121 53-87	.504			27-39	.692	8			20 46	25 26	0	21	133 133	4.0 3.9
Hunter, Curtis Bucknall, Steve	24	26-53	.491			7-17	.412	3				12	1	7	59	2.5
Norwood, Michael	13	2-9	.222			7-17	.700		0.7			3	0	2	11	0.8
Daye, James	18	2-8	.250			8-15	.533		5 0.3			6	0	0	12	0.7
Team						0 10		7								017
	0.4	1197-2140												074	2945*	00.0
UNC	34	113/-2140	.559			551-747	.738	127	2 37.4	642	800	522	152	271	2343	86.6
Opponents *Two UNC points on 2/4 1986-87 Overall: 32-4, ACC: 1- Player	4-0 (1st), NC GP	942-2163 cored by a Georgia Tech AA Final 8, No. 2 in n FG	.436 n player media a FG%	3FG	3FG%	FT	.688 FT%	127 110 RE	3 32.0 3 AV	697 FPF	523 A	522 561	BL	255 ST	2346 PTS	69.0 AVG
Opponents *Two UNC points on 2/4 1986-87 Overall: 32-4, ACC: 1- Player Smith, Kenny Wolf, Joe Reid, J.R. Lebo, Jeff Popson, Dave Smith, Ranzino Williams, Scott Hunter, Curtis	34 4/1986 were s 4-0 (1st), NC GP 34 36 36 36 36 36 36 36	942-2163 cored by a Georgia Tech AA Final 8, No. 2 in m FG 208-414 212-371 198-339 156-293 153-283 99-187 78-157 59-107	.436 n player media a FG% .502 .571 .584 .532 .541 .529 .497 .551	3FG 87-213 23-40 0-0 67-149 0-1 30-67 0-1 0-2	3FG% .408 .575 - .450 .000 .448 .000	polls FT 71-88 69-87 132-202 79-93 54-70 41-54 43-77 30-43	.688 FT% .807 .793 .653 .849 .771 .759 .558	110 RE 77 24 26 7 17 5 155 7	33 32.0 38 AVI 30 7 30 7 31 7 4 4 4 32 2 4	697 PP 47 47 110 73 98 33 94 44	A 209 99 66 144 48 58 31	T0 104 57 94 64 50 38 49 38	BL 3 11 27 3 27 1 27 1	\$T 51 45 47 46 25 30 29 18	PTS 574 516 528 458 360 269 199 148	AVG 16.9 15.2 14.7 13.5 10.0 7.5 5.5
Opponents *Two UNC points on 2/4 1986-87 Overall: 32-4, ACC: 1- Player Smith, Kenny Wolf, Joe Reid, J.R. Lebo, Jeff Popson, Dave Smith, Ranzino Williams, Scott Hunter, Curtis Bucknall, Steve	34 4/1986 were s 4-0 (1st), NC GP 34 36 36 36 36 36 36 36 36 36 36	942-2163 cored by a Georgia Tech AA Final 8, No. 2 in m FG 208-414 212-371 198-339 156-293 153-283 99-187 78-157 59-107 45-91	.436 n player media a FG% .502 .571 .584 .532 .541 .529 .497 .551 .495	3FG 87-213 23-40 0-0 67-149 0-1 30-67 0-1 0-2	3FG% .408 .575 - .450 .000 .448	polls FT 71-88 69-87 132-202 79-93 54-70 41-54 43-77 30-43 42-59	.688 FT% .807 .793 .653 .849 .771 .759 .558 .698 .712	RE 7 24 26 7 17 5 15 7 6	33 32.6 38 AVI 55 2.2 7.3 7.4 1 1.4 1	697 PP 47 85 110 738 988 338 944 448	A 209 99 66 144 48 58 31 58	T0 104 57 94 64 50 38 49 38 40	BL 3 11 27 3 27 1 27 1	\$T 51 45 47 46 25 30 29	PTS 574 516 528 458 360 269 199 148 132	AVG 16.9 15.2 14.7 13.5 10.0 7.5 5.5 4.6 3.7
Opponents *Two UNC points on 2/4 1986-87 Overall: 32-4, ACC: 1- Player Smith, Kenny Wolf, Joe Reid, J.R. Lebo, Jeff Popson, Dave Smith, Ranzino Williams, Scott Hunter, Curtis Bucknall, Steve Hensley, Marty	34 4/1986 were s 4-0 (1st), NC GP 34 36 36 36 36 36 36 36	942-2163 cored by a Georgia Tech AA Final 8, No. 2 in m FG 208-414 212-371 198-339 156-293 153-283 99-187 78-157 59-107 45-91 11-21	.436 n player media a FG% .502 .571 .584 .532 .549 .497 .551 .495	3FG 87-213 23-40 0-0 67-149 0-1 30-67 0-1 0-2 0-1	.408 .575 .450 .000 .448 .000 .000	polls FT 71-88 69-87 132-202 79-93 54-70 41-54 43-77 30-43 42-59 12-20	.688 FT% .807 .793 .653 .849 .771 .759 .558 .698 .712 .600	RE 7 24 26 7 17 5 15 7. 6 1	33 32.0 38 AVI 36 2.2 37 7.3 38 7.4 4.8 4.1 4.2 4.8 4.1 4.2 4.8 4.2 4.8 4.7 6.7 6.7 6.7 6.7 6.7 6.7 6.7 6	697 PF 47 85 110 73 98 33 94 44 48 10	523 A 209 99 66 144 48 58 31 58 43	T0 104 57 94 64 50 38 49 38	BL 3 11 27 3 27 1 27 1 0 2	\$T 51 45 47 46 25 30 29 18 19	PTS 574 516 528 458 360 269 148 132 34	AVG 16.9 15.2 14.7 13.5 10.0 7.5 5.5 4.6 3.7
Opponents *Two UNC points on 2/4 1986-87 Overall: 32-4, ACC: 1- Player Smith, Kenny Wolf, Joe Reid, J.R. Lebo, Jeff Popson, Dave Smith, Ranzino Williams, Scott Hunter, Curtis Bucknall, Steve	34 4/1986 were s 4-0 (1st), NC GP 34 34 36 36 36 36 32 36 20	942-2163 cored by a Georgia Tech AA Final 8, No. 2 in m FG 208-414 212-371 198-339 156-293 153-283 99-187 78-157 59-107 45-91	.436 n player media a FG% .502 .571 .584 .532 .541 .529 .497 .551 .495	3FG 87-213 23-40 0-0 67-149 0-1 30-67 0-1 0-2	3FG% .408 .575 - .450 .000 .448 .000 .000	polls FT 71-88 69-87 132-202 79-93 54-70 41-54 43-77 30-43 42-59	.688 FT% .807 .793 .653 .849 .771 .759 .558 .698 .712	110 RE 7 24 26 7 17 5 15 7 6	32.6 32.6 33.8 34.6 35.6 37.6 37.6 37.6 38.7 39.7 49.7	PF 47 85 110 73 33 98 44 44 48 110 10 66	523 A 209 99 66 144 48 58 31 58 43 11 13	70 104 57 94 64 50 38 49 38 40 8 7	BL 3 11 27 3 27 1 27 1	255 ST 51 45 47 46 25 30 29 18 19	PTS 574 516 528 458 360 269 199 148 132	AVG 16.9 15.2 14.7 13.5 10.0 7.5 5.5 4.6 3.7 1.7
Opponents *Two UNC points on 2/4 1986-87 Overall: 32-4, ACC: 1- Player Smith, Kenny Wolf, Joe Reid, J.R. Lebo, Jeff Popson, Dave Smith, Ranzino Williams, Scott Hunter, Curtis Bucknall, Steve Hensley, Marty Hyatt, Rodney	34 4/1986 were s 4-0 (1st), NC GP 34 36 36 36 36 36 32 36 20 15	942-2163 cored by a Georgia Tech AA Final 8, No. 2 in r F6 208-414 212-371 198-339 156-293 153-283 99-187 78-157 59-107 45-91 11-21 6-10	.436 n player media a FG% .502 .571 .584 .532 .541 .529 .497 .551 .495 .524	87-213 23-40 0-0 67-149 0-1 30-67 0-1 0-2 0-1 0-0	3FG% .408 .575 - .450 .000 .448 .000 .000 .000	polls FT 71-88 69-87 132-202 79-93 54-70 41-54 43-77 30-43 42-59 12-20 7-8	.688 FT% .807 .793 .653 .849 .771 .759 .558 .698 .712 .600 .875	110 RE 77 244 226 77 177 55 155 77 66	3 AVI	PP 47 47 48 5 98 33 94 44 48 48 66 66 6 3	523 A 209 99 66 144 48 58 31 58 43 11 13	70 104 57 94 64 50 38 49 38 40 8 7 4	BL 3 11 27 3 27 1 27 1 0 2	\$T 51 45 47 46 25 30 29 18 19 4	PTS 574 516 528 360 269 199 148 132 34 20	AVG 16.9 15.2 14.7 13.5 10.0 7.5 5.5 4.6 3.7 1.7 1.3
Opponents *Two UNC points on 2/4 1986-87 Overall: 32-4, ACC: 1- Player Smith, Kenny Wolf, Joe Reid, J.R. Lebo, Jeff Popson, Dave Smith, Ranzino Williams, Scott Hunter, Curtis Bucknall, Steve Hensley, Marty Hyatt, Rodney Denny, Jeff Norwood, Michael Team	34 4/1986 were s 4-0 (1st), NC GP 34 36 36 36 36 36 36 20 15 21 22	942-2163 cored by a Georgia Tech AA Final 8, No. 2 in m FG 208-414 212-371 198-339 156-293 153-283 99-187 78-157 59-107 45-91 11-21 6-10 7-14 6-17	.436 n player media a FG% .502 .571 .584 .532 .541 .529 .495 .524 .600 .500 .353	3FG 87-213 23-40 0-0 67-149 0-1 30-67 0-1 0-2 0-1 0-0 1-2 4-6	3FG% .408 .575 - .450 .000 .448 .000 .000 - .500 .667 .167	polls FT 71-88 69-87 132-202 79-93 54-70 41-54 43-77 30-43 42-59 12-20 7-8 6-9 10-16	.688 FT% .807 .793 .653 .849 .771 .559 .558 .712 .600 .875 .667 .625	110 RE 7 24 26 7 17 5 15 7 6 1	3 AVI 3 AVI 2.6 5 2.7 1 1.4 1 1.	697 PF 47 47 73 98 98 44 48 48 10 66 33	523 A 2099 966 144 48 58 31 1 13 5 7	T0 104 57 94 64 50 38 49 38 40 8 7 4	BL 3 11 27 3 27 1 27 1 0 2 0 0	255 ST 51 45 46 25 30 29 18 19 4	PTS 574 516 528 458 360 269 148 132 34 20 24 23	AVG 16.9 15.2 14.7 13.5 10.0 7.5 5.5 4.6 3.7 1.7 1.3 1.1
Opponents *Two UNC points on 2/4 1986-87 Overall: 32-4, ACC: 1- Player Smith, Kenny Wolf, Joe Reid, J.R. Lebo, Jeff Popson, Dave Smith, Ranzino Williams, Scott Hunter, Curtis Bucknall, Steve Hensley, Marty Hyatt, Rodney Denny, Jeff Norwood, Michael Team UNC	34 4/1986 were s 4-0 (1st), NC GP 34 36 36 36 36 36 32 36 20 15 21 22	942-2163 cored by a Georgia Tech AA Final 8, No. 2 in r F6 208-414 212-371 198-339 156-293 153-283 99-187 78-157 59-107 45-91 11-21 6-10 7-14 6-17	.436 r player media a FG% .502 .571 .584 .532 .541 .529 .497 .551 .495 .524 .600 .500	3FG 87-213 23-40 0-0 67-149 0-1 30-67 0-1 0-2 0-1 0-0 1-2 4-6 1-6	3FG% .408 .575 - .450 .000 .448 .000 .000 .000 - .500 .667 .167	polls FT 71-88 69-87 132-202 79-93 54-70 41-54 43-77 30-43 42-59 12-20 7-8 6-9 10-16	.688 FT% .807 .793 .653 .849 .771 .759 .558 .698 .712 .600 .875 .667	RE 7 24 26 7 177 5 15 7 6 11 111	3 AVI 3 AVI 5 2.6 5 2.7 7 0.9 6 0.4 1 0.2 3 3 1.9 3 6.9 3 6.9	97 PF 47 85 110 73 33 33 94 44 48 110 662 662	\$23\$ A 209 99 666 144 488 31 588 43 1 13 5 7	70 104 57 94 64 50 38 49 38 40 8 7 4 1 1 567	BL 3 11 27 3 27 1 27 1 0 2 0 0	\$\begin{array}{c} \text{ST} \\ \text{51} \\ \text{45} \\ \text{47} \\ \text{46} \\ \text{25} \\ \text{30} \\ \text{30} \\ \text{29} \\ \text{18} \\ \text{19} \\ \text{4} \\ \text{4} \\ \text{0} \\ \text{319} \\ \text{319} \end{array}	2346 PTS 574 516 528 458 360 199 148 132 34 20 24 23 3285	AVG 16.99 15.22 14.77 13.55 10.00 7.55 5.55 4.66 3.77 1.73 1.11 1.00
Opponents *Two UNC points on 2/4 1986-87 Overall: 32-4, ACC: 1- Player Smith, Kenny Wolf, Joe Reid, J.R. Lebo, Jeff Popson, Dave Smith, Ranzino Williams, Scott Hunter, Curtis Bucknall, Steve Hensley, Marty Hyatt, Rodney Denny, Jeff Norwood, Michael Team	34 4/1986 were s 4-0 (1st), NC GP 34 36 36 36 36 36 36 20 15 21 22	942-2163 cored by a Georgia Tech AA Final 8, No. 2 in m FG 208-414 212-371 198-339 156-293 153-283 99-187 78-157 59-107 45-91 11-21 6-10 7-14 6-17	.436 r player media a FG% .502 .571 .584 .532 .541 .529 .497 .551 .495 .524 .600 .500	3FG 87-213 23-40 0-0 67-149 0-1 30-67 0-1 0-2 0-1 0-0 1-2 4-6	3FG% .408 .575 - .450 .000 .448 .000 .000 - .500 .667 .167	polls FT 71-88 69-87 132-202 79-93 54-70 41-54 43-77 30-43 42-59 12-20 7-8 6-9 10-16	.688 FT% .807 .793 .653 .849 .771 .559 .558 .712 .600 .875 .667 .625	110 RE 7 24 26 7 17 5 15 7 6 1	3 AVI 3 AVI 5 2.6 5 2.7 7 0.9 6 0.4 1 0.2 3 3 1.9 3 6.9 3 6.9	97 PF 47 85 110 73 33 33 94 44 48 110 662 662	\$23\$ A 209 99 666 144 488 31 588 43 1 13 5 7	T0 104 57 94 64 50 38 49 38 40 8 7 4	BL 3 11 27 3 27 1 27 1 0 2 0 0	255 ST 51 45 46 25 30 29 18 19 4	PTS 574 516 528 458 360 269 148 132 34 20 24 23	AVG 16.9 15.2 14.7 13.5 10.0 7.5 5.5 4.6 3.7 1.7 1.3 1.1 1.0
Opponents *Two UNC points on 2/4 1986-87 Overall: 32-4, ACC: 1- Player Smith, Kenny Wolf, Joe Reid, J.R. Lebo, Jeff Popson, Dave Smith, Ranzino Williams, Scott Hunter, Curtis Bucknall, Steve Hensley, Marty Hyatt, Rodney Denny, Jeff Norwood, Michael Team UNC Opponents 1987-88	34 4/1986 were s 4-0 (1st), NC GP 34 36 36 36 36 36 32 36 20 15 21 22 36 36 36	942-2163 cored by a Georgia Tech AA Final 8, No. 2 in m FG 208-414 212-371 198-339 156-293 153-283 99-187 78-157 59-107 45-91 11-21 6-10 7-14 6-17 1238-2304 1043-2210	.436 n player media a FG% .502 .571 .584 .532 .541 .529 .495 .524 .600 .353	3FG 87-213 23-40 0-0 67-149 0-1 30-67 0-1 0-2 0-1 0-0 1-2 4-6 1-6 213-488 130-342	3FG% .408 .575 .450 .000 .448 .000 .000 .000 .500 .667 .167	polls FT 71-88 69-87 132-202 79-93 54-70 41-54 43-77 30-43 42-59 12-20 7-8 6-9 10-16	.688 FT% .807 .793 .653 .849 .771 .759 .558 .698 .712 .600 .875 .667	RE 7 24 26 7 177 5 15 7 6 11 111	3 AVI 3 AVI 5 2.6 5 2.7 7 0.9 6 0.4 1 0.2 3 3 1.9 3 6.9 3 6.9	97 PF 47 85 110 73 33 33 94 44 48 110 662 662	\$23\$ A 209 99 666 144 488 31 588 43 1 13 5 7	70 104 57 94 64 50 38 49 38 40 8 7 4 1 1 567	BL 3 11 27 3 27 1 27 1 0 2 0 0	\$\begin{array}{c} \text{ST} \\ \text{51} \\ \text{45} \\ \text{47} \\ \text{46} \\ \text{25} \\ \text{30} \\ \text{30} \\ \text{29} \\ \text{18} \\ \text{19} \\ \text{4} \\ \text{4} \\ \text{319} \\ \text{319} \end{array}	2346 PTS 574 516 528 458 360 199 148 132 34 20 24 23 3285	AVG 16.9 15.2 14.7 13.5 10.0 7.5 5.5 4.6 3.7 1.7 1.3 1.1 1.0
Opponents *Two UNC points on 2/4 1986-87 Overall: 32-4, ACC: 1- Player Smith, Kenny Wolf, Joe Reid, J.R. Lebo, Jeff Popson, Dave Smith, Ranzino Williams, Scott Hunter, Curtis Bucknall, Steve Hensley, Marty Hyatt, Rodney Denny, Jeff Norwood, Michael Team UNC Opponents 1987-88 Overall: 27-7, ACC: 1	34 4/1986 were s 4-0 (1st), NC GP 34 34 36 36 36 36 36 36 20 15 21 22 36 36 36	942-2163 cored by a Georgia Tech AA Final 8, No. 2 in r F6 208-414 212-371 198-339 156-293 153-283 99-187 78-157 59-107 45-91 11-21 6-10 7-14 6-17 1238-2304 1043-2210 AA Final 8, No. 7 in r	.436 n player media a FG% .502 .571 .584 .532 .541 .529 .497 .551 .495 .524 .600 .500 .353	3FG 87-213 23-40 0-0 67-149 0-1 30-67 0-1 0-2 0-1 0-0 1-2 4-6 1-6	3FG% .408 .575 .450 .000 .448 .000 .000 .000 .000 .500 .667 .167	polls FT 71-88 69-87 132-202 79-93 54-70 41-54 43-77 30-43 42-59 12-20 7-8 6-9 10-16 596-826 479-689	.688 FT% .807 .793 .653 .849 .771 .759 .558 .698 .712 .600 .875 .667 .625 .722 .695	110 RE 7 24 26 7 17 5 15 7 6 11 111 132	38 32.6 38 AVI 55 2.2 57 7.3 7 0.5 7 0.5 6 0.4 1 0.2 3 36.9 3 36.9 3 36.9	PP 47 85 110 73 85 33 94 44 48 110 662 742	523 A 209 99 666 144 488 31 588 43 1 13 5 7 782 589	561 104 57 94 64 50 38 49 38 49 4 13 1 567 660	BL 3 11 27 3 27 1 27 0 0 1 103	255 ST 51 45 47 46 25 30 29 18 19 4 0 1 4 236	2346 PTS 574 516 528 458 360 269 199 148 132 20 24 23 3285 2965	AVG 16.9 15.2 14.7 13.5 5.5 4.6 3.7 1.7 1.3 1.1 1.0 91.3 74.9
Opponents *Two UNC points on 2/4 1986-87 Overall: 32-4, ACC: 1- Player Smith, Kenny Wolf, Joe Reid, J.R. Lebo, Jeff Popson, Dave Smith, Ranzino Williams, Scott Hunter, Curtis Bucknall, Steve Hensley, Marty Hyatt, Rodney Denny, Jeff Norwood, Michael Team UNC Opponents 1987-88 Overall: 27-7, ACC: 1 Player	34 4/1986 were s 4-0 (1st), NC GP 34 36 36 36 36 36 36 20 15 21 22 36 36 36 31 4 4 4 4 4 4 4 5 4 5 4 5 6 6 6 6 6 7 6 7 7 8 7 8 7 8 8 8 8 8 8 8	942-2163 cored by a Georgia Tech AA Final 8, No. 2 in r FG 208-414 212-371 198-339 156-293 153-283 99-187 78-157 59-107 45-91 11-21 6-10 7-14 6-17 1238-2304 1043-2210 AA Final 8, No. 7 in r FG	.436 n player media a FG% .502 .571 .584 .532 .541 .529 .497 .551 .495 .524 .600 .500 .353 .537 .472 media a FG%	3FG 87-213 23-40 0-0 67-149 0-1 30-67 0-1 0-2 0-1 0-0 1-2 4-6 1-6	3FG% .408 .575 .450 .000 .448 .000 .000 .000 .500 .667 .167 .436 .380	polls FT 71-88 69-87 132-202 79-93 54-70 41-54 43-77 30-43 42-59 10-16 596-826 479-689 polls FT	.688 FT% .807 .793 .653 .849 .771 .759 .558 .698 .712 .600 .875 .667 .625 .722 .695	RE 7 24 26 7 17 5 15 15 11 11 132 112	3 AVI 3 AVI 3 AVI 4 C C C C C C C C C C C C C C C C C C C	PF: 47 85 110 73 83 98 44 48 48 48 48 48 742	523 A 209 99 666 144 48 588 31 58 7 782 589	T0 104 57 94 64 50 38 49 38 40 4 13 1 567 660	BL 3 11 27 3 27 1 27 1 0 0 1 103	255 ST 51 45 47 46 25 29 18 19 4 4 0 1 1 4 5 1 5 1 1 1 1 1 1 1 1 1 1 1 1 1	2346 PTS 574 516 528 458 360 199 148 132 34 20 24 23 3285 2965	AVG 16.99 15.22 14.77 13.55 5.55 4.66 3.77 1.77 1.3 1.11 1.00
Opponents *Two UNC points on 2/4 1986-87 Overall: 32-4, ACC: 1- Player Smith, Kenny Wolf, Joe Reid, J.R. Lebo, Jeff Popson, Dave Smith, Ranzino Williams, Scott Hunter, Curtis Bucknall, Steve Hensley, Marty Hyatt, Rodney Denny, Jeff Norwood, Michael Team UNC Opponents 1987-88 Overall: 27-7, ACC: 1 Player Reid, J.R.	34 4/1986 were s 4-0 (1st), NC GP 34 36 36 36 36 36 32 36 20 15 21 22 36 36 36 31 31 31 32 31 32 33 33 33 34 33 35 36 39 30 30 30 30 30 30 30 30 30 30 30 30 30	942-2163 cored by a Georgia Tech AA Final 8, No. 2 in m F6 208-414 212-371 198-339 156-293 153-283 99-187 78-157 59-107 45-91 11-21 6-10 7-14 6-17 1238-2304 1043-2210 AA Final 8, No. 7 in m F6 222-366	.436 n player media a FG% .502 .571 .584 .532 .541 .529 .497 .551 .495 .524 .600 .500 .353 .537 .472	3FG 87-213 23-40 0-0 67-149 0-1 30-67 0-1 0-2 0-1 0-0 1-2 4-6 1-6	3FG% .408 .575 - .450 .000 .448 .000 .000 .000 .667 .167 .436 .380	polls FT 71-88 69-87 132-202 79-93 54-70 41-54 43-77 30-43 42-59 12-20 7-8 6-9 10-16 596-826 479-689 polls FT 151-222	.688 FT% .807 .793 .653 .849 .771 .759 .558 .698 .712 .600 .875 .667 .625	110 RE 7 24 26 7 17 5 15 7 6 11 132 112 RE 29	38 AVU 38 AVU 38 AVU 38 7.4 2 2 2 4.8 2 4.8 2 1 3 1 3 1 3	697 PF 47 85 110 73 98 94 44 48 10 662 742	\$23\$ A 209 99 666 1444 488 31 588 43 1 7 782 589	T0 104 57 94 64 50 38 49 38 40 8 7 4 13 1 567 660	BL 3 11 27 3 27 1 27 1 0 0 1 103	255 ST 51 45 47 46 25 30 29 18 19 4 0 1 1 4 3 3 3 3 3 3 3 3 4 5 4 5 4 5 4 5 4 5 4 5 4 5 4 5 4 5 4 5 4 5 4 5 5 5 6 6 6 7 8 7 8 8 8 8 8 8 8 8 8 8 8 8 8	2346 PTS 574 516 528 458 360 269 199 148 132 34 20 24 23 3285 2965	AVG 16.9 15.2 14.7 13.5 10.0 7.5 5.5 4.6 3.7 1.7 1.1 1.0 91.3 74.9
Opponents *Two UNC points on 2/4 1986-87 Overall: 32-4, ACC: 1- Player Smith, Kenny Wolf, Joe Reid, J.R. Lebo, Jeff Popson, Dave Smith, Ranzino Williams, Scott Hunter, Curtis Bucknall, Steve Hensley, Marty Hystey, Rodney Denny, Jeff Norwood, Michael Team UNC Opponents 1987-88 Overall: 27-7, ACC: 1 Player Reid, J.R. Williams, Scott	34 4/1986 were s 4-0 (1st), NC GP 34 36 36 36 36 36 32 36 20 15 21 22 36 36 36 31 31 31 31 31	942-2163 cored by a Georgia Tech AA Final 8, No. 2 in m FG 208-414 212-371 198-339 156-293 153-283 99-187 78-157 59-107 45-91 11-21 6-10 7-14 6-17 1238-2304 1043-2210 AA Final 8, No. 7 in m FG 222-366 162-283	.436 n player media a FG% .502 .571 .584 .532 .541 .529 .497 .551 .495 .524 .600 .353 .537 .472 media a FG% .607	3FG 87-213 23-40 0-0 67-149 0-1 30-67 0-1 0-2 0-1 0-0 1-2 4-6 1-6 213-488 130-342 and No. 8 in a 3FG 0-0	3FG% .408 .575 - .450 .000 .448 .000 .000 .000 - .500 .667 .167 .436 .380	polls FT 151-222 107-159	.688 FT% .807 .793 .653 .849 .771 .759 .558 .698 .712 .600 .875 .667 .625 FT% .680 .673	110 RE 77 24 226 77 17 5 15 77 6 11 11 132 112 RE 29 21	38 AVV 39 36.9 30.9 31.0 32.0 38 AVV 39 30.9 30.9 30.9 30.9 30.9 30.9 30.9 30.9	697 PF 47 85 110 73 98 98 44 48 10 66 74 74 74 74 74 74 74 74 74 74 74 74 74	\$23\$ A 209 99 66 144 48 58 31 58 7 782 589	70 104 57 94 64 50 38 40 8 7 7 4 13 1 567 660	BL 3 11 27 3 27 1 27 1 0 0 1 103	255 ST 51 45 47 46 25 30 29 18 19 4 0 1 4 319 236	2346 PTS 574 516 528 458 360 269 148 132 34 20 24 23 3285 2965	AVG 16.9 15.2 14.7 13.5 10.0 7.5 5.5 4.6 3.7 1.7 1.3 1.1 1.0 91.3 74.9
Opponents *Two UNC points on 2/4 1986-87 Overall: 32-4, ACC: 1- Player Smith, Kenny Wolf, Joe Reid, J.R. Lebo, Jeff Popson, Dave Smith, Ranzino Williams, Scott Hunter, Curtis Bucknall, Steve Hensley, Marty Hensley, Marty Denny, Jeff Norwood, Michael Team UNC Opponents 1987-88 Overall: 27-7, ACC: 1 Player Reid, J.R. Williams, Scott Lebo, Jeff	34 4/1986 were s 4-0 (1st), NC GP 34 34 36 36 36 36 36 36 20 15 21 22 36 36 36 36 37 4 38 4 39 4 39 4 30 4 31 4 32 33 4 33 4 33	942-2163 cored by a Georgia Tech AA Final 8, No. 2 in r F6 208-414 212-371 198-339 156-293 153-283 99-187 78-157 59-107 45-91 11-21 6-10 7-14 6-17 1238-2304 1043-2210 AA Final 8, No. 7 in r F6 222-366 162-283 120-275	.436 r player media a FG% .502 .571 .584 .532 .541 .529 .495 .524 .600 .353 .537 .472 media a FG% .607 .572	3FG 87-213 23-40 0-0 67-149 0-1 30-67 0-1 0-2 0-1 0-0 1-2 4-6 1-6 213-488 130-342 nd No. 8 in (3FG 0-0 3-7 78-168	3FG% .408 .575 .450 .000 .448 .000 .000 .000 .500 .667 .167 .436 .380 .000 .380 .000 .448 .000 .000 .000 .000 .448 .000 .000	polls FT 71-88 69-87 132-202 79-93 54-70 41-54 43-77 30-43 42-59 12-20 7-8 6-9 10-16 596-826 479-689 polls FT 151-222 107-159 86-98	.688 FT% .807 .793 .653 .849 .771 .759 .558 .698 .712 .600 .875 .667 .625 .722 .695 FT% .680 .673 .878	RE 29 21 8	38 AVI 38 AVI 4.2.2.3.3.3.3.3.3.3.3.3.3.3.3.3.3.3.3.3.	PF 47 85 33 39 84 44 48 111 113 662 742 666	\$23\$ A 209 99 666 144 488 31 588 433 6 7 782 589 A A 42 159	561 T0 104 57 94 64 50 38 49 38 49 11 567 660 T0 127 80 76	BL 3 3 11 277 3 3 277 1 277 1 0 0 1 103 BL 38 43 43 1	255 ST 51 45 47 46 25 30 29 9 4 0 1 1 4 3 19 2 3 3 4 5 1 4 5 1 4 5 1 4 5 1 4 5 1 4 5 1 4 5 6 6 7 7 8 8 8 8 8 8 8 8 8 8 8 8 8	PTS 574 516 528 458 360 269 199 148 132 34 20 24 23 3285 2965	AVG 16.9 15.2 14.7 13.5 10.0 7.5 5 5 4.6 3.7 1.7 1.3 1.1 1.0 91.3 74.9
Opponents *Two UNC points on 2/4 1986-87 Overall: 32-4, ACC: 1- Player Smith, Kenny Wolf, Joe Reid, J.R. Lebo, Jeff Popson, Dave Smith, Ranzino Williams, Scott Hunter, Curtis Bucknall, Steve Hensley, Marty Hyatt, Rodney Denny, Jeff Norwood, Michael Team UNC Opponents 1987-88 Overall: 27-7, ACC: 1 Player Reid, J.R. Williams, Scott Lebo, Jeff Smith, Ranzino	34 4/1986 were s 4-0 (1st), NC GP 34 36 36 36 36 36 32 36 20 15 21 22 36 36 36 31 31	942-2163 cored by a Georgia Tech AA Final 8, No. 2 in n FG 208-414 212-371 198-339 156-293 153-283 99-187 78-157 59-107 45-91 11-21 6-10 7-14 6-17 1238-2304 1043-2210 AA Final 8, No. 7 in n FG 222-366 162-283 120-275 128-255	.436 n player media a FG% .502 .571 .584 .532 .541 .529 .497 .551 .495 .500 .500 .353 .537 .472 media a FG% .607 .572 .436 .502	3FG 87-213 23-40 0-0 67-149 0-1 30-67 0-1 0-0 1-2 4-6 1-6 213-488 130-342 nd No. 8 in 0 3FG 0-0 3-7 78-168 54-133	3FG% .408 .575 .450 .000 .448 .000 .000 .000 .500 .667 .167 .436 .380 .3FG% -429 .464	polls FT 71-88 69-87 132-202 79-93 54-70 41-54 43-77 30-43 42-59 10-16 596-826 479-689 polls FT 151-222 107-159 86-98 52-58	.688 FT% .807 .793 .653 .849 .771 .759 .558 .698 .712 .600 .875 .667 .625 .722 .695 FT% .680 .673 .8878	RE 7 7 24 26 7 177 5 15 15 17 11 132 112 RE 29 21 8 5 5	3 32.6 3 AVI 5 2.2 7 2.6 8 AVI 8 AVI 9 0.4 1 1.4 1 0.2 3 36.9 3 36.9 3 36.9 4 0.2 5 31.3	PF 47 85 110 73 33 33 34 94 44 48 10 66 47 742 PF 113 122 666 66 66 38	\$23\$ A 209 99 666 1444 488 588 311 133 5 7 782 589 A 57 42 1599 40	561 T0 104 57 94 64 50 38 49 38 7 4 13 1567 660 T0 127 80 76 45	BL 3 11 27 3 27 1 27 1 0 0 0 1 1 103 BL 388 43 1 1	255 ST 51 45 47 46 25 18 19 4 0 1 4 319 236 ST 39 45 45 47 46 47 47 47 47 47 47 47 47 47 47	2346 PTS 574 516 528 458 360 199 148 132 344 20 24 23 3285 2965 PTS 595 434 404 362	AVG 16.9 15.2 14.7 13.5 5.5 5.5 4.6 3.7 7.1 1.0 91.3 74.9 AVG 18.0 12.8 12.2 11.7
Opponents *Two UNC points on 2/4 1986-87 Overall: 32-4, ACC: 1- Player Smith, Kenny Wolf, Joe Reid, J.R. Lebo, Jeff Popson, Dave Smith, Ranzino Williams, Scott Hunter, Curtis Bucknall, Steve Hensley, Marty Hyatt, Rodney Denny, Jeff Norwood, Michael Team UNC Opponents 1987-88 Overall: 27-7, ACC: 1 Player Reid, J.R. Williams, Scott Lebo, Jeff Smith, Ranzino Bucknall, Steve	34 4/1986 were s 4-0 (1st), NC GP 34 36 36 36 36 36 36 32 36 20 15 21 22 36 36 37 4 31 33 31 33	942-2163 cored by a Georgia Tech AA Final 8, No. 2 in m F6 208-414 212-371 198-339 156-293 153-283 99-187 78-157 59-107 45-91 11-21 6-10 7-14 6-17 1238-2304 1043-2210 AA Final 8, No. 7 in m F6 222-366 162-283 120-275 128-255 108-219	.436 n player media a FG% .502 .571 .584 .532 .541 .529 .497 .551 .495 .524 .600 .500 .353 .537 .472 media a FG% .607 .572 .436 .502 .493	3FG 87-213 23-40 0-0 67-149 0-1 30-67 0-1 0-2 0-1 1-2 4-6 1-6 213-488 130-342 and No. 8 in (3FG 0-0 3-7 78-168 54-133 9-19	3FG% .408 .575 - .450 .000 .000 .000 .000 .000 .667 .167 .380 .380 .3FG% - .429 .466 .474	polls FT 71-88 69-87 132-202 79-93 54-70 41-54 43-77 30-43 42-59 10-16 596-826 479-689 polls FT 151-222 107-159 86-98 52-58 75-94	.688 FT% .807 .793 .653 .849 .771 .759 .558 .698 .712 .600 .875 .667 .625 .722 .695 FT% .680 .673 .878 .878	RE 7 24 26 7 15 15 15 11 112 112 RE 29 21 8 5 5 13	33 AVI 34 AVI 35 AVI 36 AVI 37 AVI 38 AVI 39 AVI 30 AVI 30 AVI 30 AVI 30 AVI 31 AVI 31 AVI 32 AVI 33 AVI 34 AVI 35 AVI 36 AVI 37 AVI 38 AVI 39 AVI 40	PF 47 85 110 73 98 44 48 48 111 111 112 742 742 PF 113 122 666 33 38 666 666	\$23\$ A 209 999 666 1444 488 588 311 13 55 7 782 589 A 57 422 159 400 124	T0 104 57 94 64 50 38 49 38 40 13 1 567 660	BL 3 11 27 3 3 27 1 27 1 0 0 0 1 1 103 BL 38 43 1 1 2	255 ST 51 45 47 46 25 18 19 4 0 1 1 4 319 236 ST 39 45 39 45 39 45 39 45 47 47 46 47 47 47 47 47 47 47 47 47 47	2346 PTS 574 516 528 458 360 269 199 148 132 34 20 24 23 3285 2965 PTS 595 434 404 362 300	AVG 16.9 15.2 14.7 13.5 5.5 5.5 4.6 3.7 1.7 1.0 91.3 74.9 AVG 12.8 12.2 12.7 9.1
Opponents *Two UNC points on 2/4 1986-87 Overall: 32-4, ACC: 1- Player Smith, Kenny Wolf, Joe Reid, J.R. Lebo, Jeff Popson, Dave Smith, Ranzino Williams, Scott Hunter, Curtis Bucknall, Steve Hensley, Marty Hyatt, Rodney Denny, Jeff Norwood, Michael Team UNC Opponents 1987-88 Overall: 27-7, ACC: 1 Player Reid, J.R. Williams, Scott Lebo, Jeff Smith, Ranzino Bucknall, Steve Madden, Kevin	34 4/1986 were s 4-0 (1st), NC GP 34 36 36 36 36 36 32 36 20 15 21 22 36 36 36 31 31 33 31 33 32	942-2163 cored by a Georgia Tech AA Final 8, No. 2 in m F6 208-414 212-371 198-339 156-293 153-283 99-187 78-157 59-107 45-91 11-21 6-10 7-14 6-17 1238-2304 1043-2210 AA Final 8, No. 7 in m F6 222-366 162-283 120-275 128-255 108-219 107-186	.436 n player media a FG% .502 .571 .584 .532 .541 .529 .497 .551 .495 .524 .600 .500 .353 .537 .472 media a FG% .607 .572 .436 .502	3FG 87-213 23-40 0-0 67-149 0-1 30-67 0-1 0-2 0-1 0-0 1-2 4-6 1-6 213-488 130-342 and No. 8 in 6 3FG 0-0 3-7 78-168 54-133 9-19 19-41	3FG% .408 .575 - .450 .000 .000 .000 .000 - .500 .667 .167 .436 .380 .20aches' 3FG% - .429 .464 .406 .474 .463	polls FT 151-222 107-159 86-98 52-58 75-94 41-60	.688 FT% .807 .793 .653 .849 .771 .759 .558 .698 .712 .600 .875 .667 .625 FT% .680 .673 .878 .897 .798 .683	RE	38 AV(3) 32.6 AV(3) 38 AV(4) 4.6 AV(4) 38 AV(5) 31.3 AV	PF 113 122 666 666 40	\$23\$ A 209 99 666 1444 488 31 58 433 5 7 782 589 A 57 42 159 40 1244 51	T0 104 57 94 64 50 38 40 8 7 660 T0 127 80 76 45	BL 3 11 27 1 27 1 0 0 0 1 1 103 BL 38 43 1 1 2 2 5	255 ST 51 45 47 46 25 30 29 18 19 4 4 0 1 1 4 319 236 ST 39 45 34 34 35 36 36 36 37 47 47 46 47 47 47 47 47 47 47 47 47 47	2346 PTS 574 516 528 458 360 269 148 132 34 20 24 23 3285 2965 PTS 595 434 404 362 300 274	AVG 16.9 15.2 14.7 13.5 10.0 7.5 5.5 4.6 3.7 1.7 1.0 91.3 74.9 12.8 12.2 12.7 11.7 9.1 18.6 9.1 19.6 19.6 19.6 19.6 19.6 19.6 19.
Opponents *Two UNC points on 2/4 1986-87 Overall: 32-4, ACC: 1- Player Smith, Kenny Wolf, Joe Reid, J.R. Lebo, Jeff Popson, Dave Smith, Ranzino Williams, Scott Hunter, Curtis Bucknall, Steve Hensley, Marty Hyatt, Rodney Denny, Jeff Norwood, Michael Team UNC Opponents 1987-88 Overall: 27-7, ACC: 1 Player Reid, J.R. Williams, Scott Lebo, Jeff Smith, Ranzino Bucknall, Steve Madden, Kevin Chilcutt, Pete	34 4/1986 were s 4-0 (1st), NC GP 34 36 36 36 36 36 32 36 20 15 21 22 36 36 31 31 33 31 33 31 33 31 33	942-2163 cored by a Georgia Tech AA Final 8, No. 2 in m FG 208-414 212-371 198-339 156-293 153-283 99-187 78-157 59-107 45-91 11-21 6-10 7-14 6-17 1238-2304 1043-2210 AA Final 8, No. 7 in m FG 222-366 162-283 120-275 128-255 108-219 107-186 66-117	.436 r player media a FG% .502 .571 .584 .532 .541 .529 .497 .551 .495 .500 .353 .537 .472 media a FG% .6007 .572 .436 .502 .493 .575 .564	3FG 87-213 23-40 0-0 67-149 0-1 30-67 0-1 0-2 0-1 0-0 1-2 4-6 1-6 213-488 130-342 nd No. 8 in (3FG 0-0 3-7 78-168 54-133 9-19 19-41 0-1	3FG% .408 .575 .000 .448 .000 .000 .000 .000 .667 .167 .436 .380 .000 .000 .448 .000 .000 .000 .000 .0	polls FT 132-202 79-93 54-70 41-54 43-77 30-43 42-59 10-16 596-826 479-689 polls FT 151-222 107-159 86-98 52-58 75-94 41-60 36-51	.688 FT% .807 .793 .653 .849 .771 .759 .698 .712 .600 .875 .667 .625 .722 .695 FT% .680 .673 .878 .897 .798 .683 .706	RE	33 AVU 34 AVU 35 AVU 36 AVU 37 AVU 38 AVU 38 AVU 38 AVU 38 AVU 38 AVU 38 AVU 4.2 AVU 4.2 AVU 4.2 AVU 5 AVU 6.4	697 PF	\$23\$ A 209 99 666 144 488 31 588 433 6 7 782 589 A A 209 666 666 67 7 7 82 68 68 68 68 68 68 68 68 68 68 68 68 68	70 104 57 94 64 50 38 40 8 7 7 4 13 1 567 660 76 45 70 45 45 70 45 45 45 45 45 45 45 45 45 45 45 45 45	BL 3 11 27 27 1 0 0 1 103 BL 38 43 1 1 2 2 5 10	255 ST 51 46 25 30 29 18 19 4 0 1 4 319 236 ST 39 45 34 51 39 45 30 10 11 30 10 10 10 10 10 10 10 10 10 1	2346 PTS 574 516 528 458 360 269 148 132 34 20 24 23 3285 2965 PTS 595 434 404 362 300 274 168	AVG 16.9 15.2 14.7 13.5 10.0 7.5 5.5 5.5 4.6 3.7 1.7 1.0 91.3 74.9 4.6 12.8 12.2 11.7 9.1 9.1 9.1 9.1 9.1 9.1 9.1 9.1 9.1 9.1
Opponents *Two UNC points on 2/4 1986-87 Overall: 32-4, ACC: 1- Player Smith, Kenny Wolf, Joe Reid, J.R. Lebo, Jeff Popson, Dave Smith, Ranzino Williams, Scott Hunter, Curtis Bucknall, Steve Hensley, Marty Hyatt, Rodney Denny, Jeff Norwood, Michael Team UNC Opponents 1987-88 Overall: 27-7, ACC: 1 Player Reid, J.R. Williams, Scott Lebo, Jeff Smith, Ranzino Bucknall, Steve Madden, Kevin Chilcutt, Pete Fox, Rick	34 4/1986 were s 4-0 (1st), NC GP 34 36 36 36 36 36 32 36 20 15 21 22 36 36 31 33 31 33 31 33 32 34 34	942-2163 cored by a Georgia Tech AA Final 8, No. 2 in r F6 208-414 212-371 198-339 156-293 153-283 99-187 78-157 59-107 45-91 11-21 6-10 7-14 6-17 1238-2304 1043-2210 AA Final 8, No. 7 in r F6 222-366 162-283 120-275 128-255 108-219 107-186 66-117 59-94	.436 n player media a FG% .502 .571 .584 .532 .541 .529 .497 .551 .495 .524 .600 .500 .353 .577 .472 media a FG% .607 .572 .493 .576 .493 .576 .493	3FG 87-213 23-40 0-0 67-149 0-1 30-67 0-1 0-2 0-1 0-0 1-2 4-6 1-6 213-488 130-342 and No. 8 in (3FG 0-0 3-7 78-168 54-133 9-19 19-41 0-1 3-9	3FG% .408 .575 .450 .000 .448 .000 .000 .000 .500 .667 .167 .436 .380 .000 .429 .449 .449 .406 .474 .463 .474 .436 .436	polls FT 71-88 69-87 132-202 79-93 54-70 41-54 43-77 30-43 42-59 10-16 596-826 479-689 polls FT 151-222 107-159 86-98 52-58 75-94 41-60 36-51 15-30	.688 FT% .807 .793 .653 .849 .771 .759 .558 .698 .712 .6607 .625 .722 .695 FT% .680 .673 .878 .897 .798 .683 .798 .683 .798 .680 .673 .500	RE 7 24 26 7 177 5 15 15 17 11 132 112 RE 29 21 8 5 13 9 111 6	38 32.6 38 AVI 36 2.2 37 7.3 38 7.4 4.2 4.2 4.3 5.3 6.4 7.4 7.4 7.6 7.6 7.6 7.7 8.9 9.0 1.6 7.7 9.0 9.0 1.6 7.7 9.0 9.0 1.6 1.6 1.6 1.6 1.6 1.6 1.6 1	PF 47 85 333 94 44 48 110 66 742 742 PF 113 38 38 38 38 38 38 38 38 38 38 38 38 38	\$23\$ A 209 99 66 144 48 58 31 58 7 782 589 A 57 42 159 40 124 51 43 32	70 104 57 94 64 50 38 49 38 49 13 13 1567 660 76 45 70 45 41	BL 38 43 1 1 2 2 5 5 10 0 5	255 ST 51 45 47 46 25 30 29 18 19 4 0 1 4 319 236 ST 39 45 45 47 46 47 47 46 47 47 47 47 47 47 47 47 47 47	2346 PTS 574 516 528 458 360 199 148 132 344 20 24 23 3285 2965 PTS 595 434 404 362 300 274 168 136	AVG 16.9 15.2 14.7 13.5 10.0 7.5 5.5 4.6 4.6 17.1 17.1 17.1 18.0 18.0 12.8 12.8 12.8 12.8 12.8 12.8 12.8 12.8
Opponents *Two UNC points on 2/4 1986-87 Overall: 32-4, ACC: 1- Player Smith, Kenny Wolf, Joe Reid, J.R. Lebo, Jeff Popson, Dave Smith, Ranzino Williams, Scott Hunter, Curtis Bucknall, Steve Hensley, Marty Hyatt, Rodney Denny, Jeff Norwood, Michael Team UNC Opponents 1987-88 Overall: 27-7, ACC: 1 Player Reid, J.R. Williams, Scott Lebo, Jeff Smith, Ranzino Bucknall, Steve Madden, Kevin Chilcutt, Pete Fox, Rick Rick Rice, King	34 4/1986 were s 4-0 (1st), NC GP 34 36 36 36 36 36 36 32 36 20 15 21 22 36 36 31 33 34 33 34 33 32 34 33 32 34 33 32	942-2163 cored by a Georgia Tech AA Final 8, No. 2 in r FG 208-414 212-371 198-339 156-293 153-283 99-187 78-157 59-107 45-91 11-21 6-10 7-14 6-17 1238-2304 1043-2210 AA Final 8, No. 7 in r FG 222-366 162-283 120-275 128-255 108-219 107-186 66-117 59-94 22-56	.436 n player media a FG% .502 .571 .584 .532 .541 .529 .497 .551 .495 .500 .500 .353 .577 .472 media a FG% .607 .572 .436 .502 .493 .575 .564 .628 .393	3FG 87-213 23-40 0-0 67-149 0-1 30-67 0-1 0-2 0-1 0-0 1-2 4-6 1-6 213-488 130-342 nd No. 8 in (3FG 0-0 3-7 78-168 54-133 9-19 19-41 0-1 3-9 2-12	3FG% .408 .575 .450 .000 .448 .000 .000 .000 .667 .167 .436 .380 .3FG% - .429 .464 .406 .474 .406 .333 .167	polls FT 71-88 69-87 132-202 79-93 54-70 41-54 43-77 30-43 42-59 10-16 596-826 479-689 polls FT 151-222 107-159 86-98 52-58 75-94 41-60 36-51 15-30 24-30	.688 FT% .807 .793 .653 .849 .771 .759 .558 .698 .712 .600 .875 .667 .625 .722 .695 FT% .680 .673 .878 .897 .798 .683 .706 .500 .800	RE 7 24 26 7 17 5 15 15 17 11 13 13 112 RE 29 21 8 5 13 9 11 6 6 2	3 AVI 3 AVI 3 AVI 3 AVI 4 .2 2 4 5 0 6 7 0 8 AVI 8 AVI 9 0 9 0 1 1 1 1	PF 47 85 110 73 33 33 34 94 44 48 10 66 32 742 PF 13 122 666 32 666 66 66 66 66 66 66 66 20	\$23\$ A 209 99 666 1444 48 58 31 13 55 7 782 589 A 57 422 159 40 124 51 43 322 55	T0 104 57 94 64 50 38 49 38 40 13 1 567 660 T0 127 80 76 45 45 41 41 38	BL 3 11 27 3 27 1 0 0 0 1 1 103 BL 388 43 1 1 2 2 5 5 0	255 ST 51 45 47 46 25 30 29 18 19 4 0 1 4 319 236 ST 39 45 34 35 36 36 37 38 39 45 30 30 30 30 30 40 40 40 40 40 40 40 40 40 4	2346 PTS 574 516 528 458 360 269 199 148 132 344 23 3285 2965 PTS 595 434 404 404 168 360 274 168 70	AVG 16.9 15.2.2 14.7 13.5 5.5 4.6 3.7 1.7 1.0 11.0 12.8 12.2 12.2 12.2 12.2 12.2 12.2 12.2
Opponents *Two UNC points on 2/4 1986-87 Overall: 32-4, ACC: 1- Player Smith, Kenny Wolf, Joe Reid, J.R. Lebo, Jeff Popson, Dave Smith, Ranzino Williams, Scott Hunter, Curtis Bucknall, Steve Hensley, Marty Hyatt, Rodney Denny, Jeff Norwood, Michael Team UNC Opponents 1987-88 Overall: 27-7, ACC: 1 Player Reid, J.R. Williams, Scott Lebo, Jeff Smith, Ranzino Bucknall, Steve Madden, Kevin Chilcutt, Pete Fox, Rick Rice, King Denny, Jeff	34 4/1986 were s 4-0 (1st), NC GP 34 36 36 36 36 36 36 32 36 20 15 21 22 36 36 31 31 33 34 33 31 31 31 33 32 34 34 34 34 34	942-2163 cored by a Georgia Tech AA Final 8, No. 2 in m F6 208-414 212-371 198-339 156-293 153-283 99-187 78-157 59-107 45-91 11-21 6-10 7-14 6-17 1238-2304 1043-2210 AA Final 8, No. 7 in m F6 222-366 162-283 120-275 128-255 108-219 107-186 66-117 59-94 225-56 7-13	.436 n player media a FG% .502 .571 .584 .532 .541 .529 .497 .551 .495 .524 .600 .500 .353 .577 .472 media a FG% .607 .572 .436 .502 .493 .575 .564 .628	3FG 87-213 23-40 0-0 67-149 0-1 30-67 0-1 0-2 0-1 0-0 1-2 4-6 1-6 213-488 130-342 and No. 8 in 6 3-6 54-133 9-19 19-41 0-1 3-9 2-12 0-0	3FG% .408 .575 - .450 .000 .000 .000 .000 .667 .167 .436 .380 .380 .3FG% - .429 .464 .406 .474 .463 .000 .333 .167	polls FT 132-202 79-93 54-70 132-202 78-94 42-59 10-16 596-826 479-689 polls FT 151-222 107-159 86-98 52-58 75-94 41-60 36-51 15-30 24-30 2-5	.688 FT% .807 .793 .653 .849 .771 .759 .558 .698 .712 .600 .875 .667 .625 FT% .680 .673 .878 .897 .798 .683 .706 .500 .800 .400	RE 7 24 26 7 17 5 15 7 6 11 132 112 RE 29 21 8 5 13 9 11 6 2 1	38 AV(1) 38 AV(2) 39 AV(2) 30 AV(2) 30 AV(2) 30 AV(2) 30 AV(2) 31 AV(2) 32 AV(2) 33 AV(2) 34 AV(2) 35 AV(2) 36 AV(2) 37 AV(2) 38 AV(2) 39 AV(2) 30	PF 47 85 110 73 98 98 44 44 8 10 66 3 31 11 13 122 66 66 66 66 66 66 66 66 66 66 66 66 6	\$23\$ A 209 99 666 1444 488 588 31 588 433 57 782 589 A 57 422 159 400 124 51 433 325 56	T0 104 57 94 64 50 38 49 38 40 13 1 567 660 T0 127 80 76 45 41 41 38 5	BL 3 11 27 3 27 1 27 1 0 0 0 1 1 103 BL 38 43 1 1 2 2 5 0 0 0	255 ST 51 45 47 46 25 30 29 18 19 4 0 1 1 4 319 236 ST 39 45 34 34 35 36 36 36 37 47 47 46 47 46 47 47 47 47 47 47 47 47 47 47	2346 PTS 574 516 528 458 360 269 199 148 132 34 23 3285 2965 PTS 595 434 404 362 300 274 168 136 70 16	AVG 16.9 15.2 14.7 13.5 10.0 7.5 5.5 4.6 3.7 1.7 1.0 91.3 12.2 12.8 12.2 11.7 9.1 8.6 4.9 4.9
Opponents *Two UNC points on 2/4 1986-87 Overall: 32-4, ACC: 1- Player Smith, Kenny Wolf, Joe Reid, J.R. Lebo, Jeff Popson, Dave Smith, Ranzino Williams, Scott Hunter, Curtis Bucknall, Steve Hensley, Marty Hyatt, Rodney Denny, Jeff Norwood, Michael Team UNC Opponents 1987-88 Overall: 27-7, ACC: 1 Player Reid, J.R. Williams, Scott Lebo, Jeff Smith, Ranzino Bucknall, Steve Madden, Kevin Chilcutt, Pete Fox, Rick Rice, King Denny, Jeff Jenkins, Joe	34 4/1986 were s 4-0 (1st), NC GP 34 36 36 36 36 32 36 20 15 21 22 36 36 31 31 33 31 31	942-2163 cored by a Georgia Tech AA Final 8, No. 2 in m F6 208-414 212-371 198-339 156-293 153-283 99-187 78-157 59-107 45-91 11-21 6-10 7-14 6-17 1238-2304 1043-2210 AA Final 8, No. 7 in m F6 222-366 162-283 120-275 128-255 108-219 107-186 66-117 59-94 22-56 7-13 7-11	.436 r player media a FG% .502 .571 .584 .532 .541 .529 .497 .551 .495 .524 .600 .353 .537 .472 media a FG% .607 .572 .436 .502 .436 .502 .493 .575 .564 .628 .393 .538 .538	3FG 87-213 23-40 0-0 67-149 0-1 30-67 0-1 0-2 0-1 0-0 1-2 4-6 1-6 213-488 130-342 and No. 8 in (3FG 0-0 3-7 78-168 54-133 9-19 19-41 0-1 3-9 2-12 0-0 0-0	3FG% .408 .575 .000 .448 .000 .000 .000 .000 .500 .667 .167 .436 .380 .20aches' 3FG% .429 .464 .406 .474 .463 .000 .333 .167	polls FT 132-202 79-93 54-70 41-54 43-77 30-43 42-59 10-16 596-826 479-689 polls FT 151-222 107-159 86-98 52-58 75-94 41-60 36-51 15-30 24-30 2-5 0-0	.688 FT% .807 .793 .653 .849 .771 .759 .558 .698 .712 .600 .875 .667 .625 FT% .680 .673 .878 .897 .798 .683 .706 .500 .800 .800	RE	3 32.6 3 AV(PF 113 122 666 666 400 32 33 33 34 34 44 45 45 45 45 45 45 45 45 45 45 45 45	\$23\$ A 209 99 666 1444 488 588 433 1 135 7 7822 589 A 67 42 159 40 1244 51 43 32 556 64	T0 104 57 94 64 50 38 49 38 40 13 1567 660 T0 127 80 76 45 41 41 38 5 3	BL 3 11 27 1 27 1 0 0 1 103 BL 38 43 1 1 2 2 5 10 0 0 0 0 0 0 0	255 \$T 51 45 47 46 25 30 29 18 19 4 0 1 4 319 236 \$T 39 45 34 39 45 30 29 10 10 10 10 10 10 10 10 10 10	2346 PTS 574 516 528 458 360 269 148 132 34 20 24 23 3285 2965 PTS 595 434 404 362 300 274 168 136 70 16	AVG 16.9 15.2 14.7 13.5 10.0 7.5 5.5 5.5 4.6 3.7 1.7 1.3 1.1 1.0 12.8 12.2 11.7 9.1 9.1 12.8 4.9 4.0 0.9 9.1 9.1 9.1 9.1 9.1 9.1 9.1 9.1 9.1 9
Opponents *Two UNC points on 2/4 1986-87 Overall: 32-4, ACC: 1- Player Smith, Kenny Wolf, Joe Reid, J.R. Lebo, Jeff Popson, Dave Smith, Ranzino Williams, Scott Hunter, Curtis Bucknall, Steve Hensley, Marty Hyatt, Rodney Denny, Jeff Norwood, Michael Team UNC Opponents 1987-88 Overall: 27-7, ACC: 1 Player Reid, J.R. Williams, Scott Lebo, Jeff Smith, Ranzino Bucknall, Steve Madden, Kevin Chilcutt, Pete Fox, Rick Rice, King Denkins, Joe Hyatt, Rodney	34 4/1986 were s 4-0 (1st), NC GP 34 34 36 36 36 36 36 32 20 15 21 22 36 36 31 33 31 33 31 33 31 33 32 34 34 34 34 35 31 31 33 32 34 34 35 31 31 33 32 31 33 32 34 34 34 34	942-2163 cored by a Georgia Tech AA Final 8, No. 2 in r F6 208-414 212-371 198-339 156-293 153-283 99-187 78-157 59-107 45-91 11-21 6-10 7-14 6-17 1238-2304 1043-2210 AA Final 8, No. 7 in r F6 222-366 162-283 120-275 128-255 108-219 107-186 66-117 59-94 22-56 7-13 7-11 3-11	.436 n player media a FG% .502 .571 .584 .532 .541 .529 .497 .551 .495 .524 .600 .500 .353 .537 .472 media a FG% .607 .572 .436 .502 .493 .575 .564 .628 .393 .538 .636 .273	3FG 87-213 23-40 0-0 67-149 0-1 30-67 0-1 0-2 0-1 0-0 1-2 4-6 1-6 213-488 130-342 nd No. 8 in (3FG 0-0 3-7 78-168 54-133 9-19 19-41 0-1 3-9 2-12 0-0 0-0 1-3	3FG% .408 .575 .000 .448 .000 .000 .000 .000 .667 .167 .436 .380 .006 .380 .006 .449 .449 .464 .406 .474 .463 .000 .333 .167	polls FT 71-88 69-87 132-202 79-93 54-70 41-54 43-77 30-43 42-59 10-16 596-826 479-689 polls FT 151-222 107-159 86-98 52-58 75-94 41-60 36-51 15-30 24-30 2-5 0-0 3-6	.688 FT% .807 .793 .653 .849 .771 .759 .558 .698 .712 .600 .875 .667 .625 .722 .695 FT% .680 .673 .878 .897 .798 .683 .706 .500 .800 .400 .500	RE 7 24 26 7 177 5 15 15 17 11 11 132 112 RE 29 21 8 5 13 9 11 11 6 6 2 2 1 1 1 1 1 1 1 1 1 1 1 1 1	33.8 32.6 33.6 32.6 33.6 32.6 33.6 33.6 33.6	PF 47 85 333 94 44 48 110 66 33 111 122 666 666 666 666 666 666 666 666	\$23\$ A 209 99 666 144 488 31 588 43 1 13 5 7 782 589 A 57 422 159 40 124 51 43 32 55 66 44	T0 104 57 994 64 50 38 49 38 77 660 T0 127 80 76 45 41 38 5 38 3 3 3	BL 38 43 1 1 2 2 5 0 0 0 0 0 0 0 0 0	255 ST 51 45 47 46 25 30 29 18 19 4 0 1 4 319 236 ST 39 45 34 15 33 25 30 29 45 47 46 46 47 46 46 47 47 48 48 49 49 49 40 40 40 40 40 40 40 40 40 40	2346 PTS 574 516 528 458 360 269 199 148 132 24 23 3285 2965 PTS 595 434 404 362 300 274 168 136 70 16 14	AVG 16.9 15.2 14.7 13.5 5.5 4.6 3.7 7.1 1.0 91.3 74.9 AVG 12.8 8.6 4.9 4.0 2.1 1.0 9.0 9.0 9.0 9.0 9.0 9.0 9.0 9.0 9.0 9
Opponents *Two UNC points on 2/4 1986-87 Overall: 32-4, ACC: 1- Player Smith, Kenny Wolf, Joe Reid, J.R. Lebo, Jeff Popson, Dave Smith, Ranzino Williams, Scott Hunter, Curtis Bucknall, Steve Hensley, Marty Hyatt, Rodney Denny, Jeff Norwood, Michael Team UNC Opponents 1987-88 Overall: 27-7, ACC: 1 Player Reid, J.R. Williams, Scott Lebo, Jeff Smith, Ranzino Bucknall, Steve Madden, Kevin Chilcutt, Pete Fox, Rick Rice, King Denny, Jeff Jenkins, Joe Hyatt, Rodney May, David	34 4/1986 were s 4-0 (1st), NC GP 34 36 36 36 36 36 32 36 20 15 21 22 36 36 31 33 34 33 34 33 31 33 32 34 34 35 31 31 33 32 34 36 31 31 31 31 31 31 31 31 31 31 31 31 31	942-2163 cored by a Georgia Tech AA Final 8, No. 2 in n FG 208-414 212-371 198-339 156-293 153-283 99-187 78-157 59-107 45-91 11-21 6-10 7-14 6-17 1238-2304 1043-2210 AA Final 8, No. 7 in n FG 222-366 162-283 120-275 128-255 108-219 107-186 66-117 59-94 22-56 7-13 7-11 3-11	.436 n player media a FG% .502 .571 .584 .532 .541 .529 .497 .551 .495 .500 .500 .353 .577 .472 media a FG% .607 .572 .436 .502 .493 .575 .564 .628 .393 .538 .636 .6273 .530	3FG 87-213 23-40 0-0 67-149 0-1 30-67 0-1 0-2 0-1 0-0 1-2 4-6 1-6 213-488 130-342 nd No. 8 in (3FG 0-0 3-7 78-168 54-133 9-19 19-41 0-1 3-9 2-12 0-0 0-0 1-3 0-0	3FG% .408 .575	polls FT 71-88 69-87 132-202 79-93 54-70 41-54 43-77 30-43 42-59 10-16 596-826 479-689 polls FT 151-222 107-159 86-98 52-58 75-94 41-60 36-51 15-30 24-30 2-5 0-0 3-6 2-5	.688 FT% .807 .793 .653 .849 .771 .759 .558 .698 .712 .600 .875 .667 .625 FT% .680 .673 .878 .897 .798 .683 .706 .500 .800 .400 .000 .400	RE 7 24 26 7 17 5 15 15 17 6 11 112 RE 29 21 8 5 13 9 111 6 2 1	33 AVI 36	PF 47 85 110 73 85 110 662 742 PF 113 122 662 32 666 688 200 33 36 94 94 94 94 94 94 94 94 94 94 94 94 94	\$23\$ A 209 99 666 1444 488 311 588 43 11 13 55 7 7822 589 A 40 124 51 43 32 55 66 44 11	T0 104 57 94 64 50 38 49 38 40 13 1567 660 T0 127 80 76 45 41 41 41 38 55 38 38 38 38 38 38 49 49 49 49 49 49 49 49 49 49 49 49 49	BL 3 3 11 27 3 27 1 27 1 0 0 0 1 1 103 BL 388 43 1 1 2 2 5 0 0 0 0 0 0 0 0 0 0 0 0 0 0 0 0 0	255 ST 51 45 47 46 25 30 29 18 19 236 ST 39 45 34 15 33 25 10 26 21 0 21 1	2346 PTS 574 516 528 458 360 199 148 132 34 20 24 23 3285 2965 PTS 595 434 404 404 168 136 70 16 14 10	AVG 16.9 15.2 14.7 13.5 5.5 4.6 3.7 1.3 1.1 1.0 91.3 74.9 AVG 12.8 12.2 11.7 9.1 8.6 4.9 9.0 9.0 9.0 9.0 9.0 9.0 9.0 9.0 9.0 9
Opponents *Two UNC points on 2/4 1986-87 Overall: 32-4, ACC: 1- Player Smith, Kenny Wolf, Joe Reid, J.R. Lebo, Jeff Popson, Dave Smith, Ranzino Williams, Scott Hunter, Curtis Bucknall, Steve Hensley, Marty Hyatt, Rodney Denny, Jeff Norwood, Michael Team UNC Opponents 1987-88 Overall: 27-7, ACC: 1 Player Reid, J.R. Williams, Scott Lebo, Jeff Smith, Ranzino Bucknall, Steve Madden, Kevin Chilcutt, Pete Fox, Rick Rice, King Denny, Jeff Jenkins, Joe Hyatt, Rodney May, David Elstun, Doug	34 4/1986 were s 4-0 (1st), NC GP 34 34 36 36 36 36 36 32 20 15 21 22 36 36 31 33 31 33 31 33 31 33 32 34 34 34 34 35 31 31 33 32 34 34 35 31 31 33 32 31 33 32 34 34 34 34	942-2163 cored by a Georgia Tech AA Final 8, No. 2 in r F6 208-414 212-371 198-339 156-293 153-283 99-187 78-157 59-107 45-91 11-21 6-10 7-14 6-17 1238-2304 1043-2210 AA Final 8, No. 7 in r F6 222-366 162-283 120-275 128-255 108-219 107-186 66-117 59-94 22-56 7-13 7-11 3-11	.436 n player media a FG% .502 .571 .584 .532 .541 .529 .497 .551 .495 .524 .600 .500 .353 .537 .472 media a FG% .607 .572 .436 .502 .493 .575 .564 .628 .393 .538 .636 .273	3FG 87-213 23-40 0-0 67-149 0-1 30-67 0-1 0-2 0-1 0-0 1-2 4-6 1-6 213-488 130-342 nd No. 8 in (3FG 0-0 3-7 78-168 54-133 9-19 19-41 0-1 3-9 2-12 0-0 0-0 1-3	3FG% .408 .575 .000 .448 .000 .000 .000 .000 .667 .167 .436 .380 .006 .380 .006 .449 .449 .464 .406 .474 .463 .000 .333 .167	polls FT 71-88 69-87 132-202 79-93 54-70 41-54 43-77 30-43 42-59 10-16 596-826 479-689 polls FT 151-222 107-159 86-98 52-58 75-94 41-60 36-51 15-30 24-30 2-5 0-0 3-6	.688 FT% .807 .793 .653 .849 .771 .759 .558 .698 .712 .600 .875 .667 .625 .722 .695 FT% .680 .673 .878 .897 .798 .683 .706 .500 .800 .400 .500	RE 7 24 26 7 17 5 15 7 6 11 112 112 RE 29 21 8 55 13 9 11 6 2 1	33 AVI	PF 47 85 110 73 85 110 662 742 PF 113 122 662 32 666 688 200 33 36 94 94 94 94 94 94 94 94 94 94 94 94 94	\$23\$ A 209 99 666 144 488 31 588 43 1 13 5 7 782 589 A 57 422 159 40 124 51 43 32 55 66 44	T0 104 57 94 64 50 38 49 38 40 13 1 567 660 T0 45 45 41 41 41 38 38 49 76 45 70 45 45 45 45 46 45 46 46 46 46 46 46 46 46 46 46 46 46 46	BL 38 43 1 1 2 2 5 0 0 0 0 0 0 0 0 0	255 ST 51 45 47 46 25 30 29 18 19 4 0 1 4 319 236 ST 39 45 34 15 33 25 30 29 45 47 46 46 47 46 46 47 47 48 48 49 49 49 40 40 40 40 40 40 40 40 40 40	2346 PTS 574 516 528 458 360 269 199 148 132 24 23 3285 2965 PTS 595 434 404 362 300 274 168 136 70 16 14	AVG 16.9 15.2 14.7 13.5 5.5 4.6 3.7 1.3 1.1 1.0 91.3 74.9 AVG 12.8 12.2 11.7 9.1 8.6 4.9 9.0 9.0 9.0 9.0 9.0 9.0 9.0 9.0 9.0 9
Opponents *Two UNC points on 2/4 1986-87 Overall: 32-4, ACC: 1- Player Smith, Kenny Wolf, Joe Reid, J.R. Lebo, Jeff Popson, Dave Smith, Ranzino Williams, Scott Hunter, Curtis Bucknall, Steve Hensley, Marty Hyatt, Rodney Denny, Jeff Norwood, Michael Team UNC Opponents 1987-88 Overall: 27-7, ACC: 1 Player Reid, J.R. Williams, Scott Lebo, Jeff Smith, Ranzino Bucknall, Steve Madden, Kevin Chilcutt, Pete Fox, Rick Rice, King Denny, Jeff Jenkins, Joe	34 4/1986 were s 4-0 (1st), NC GP 34 36 36 36 36 36 32 36 20 15 21 22 36 36 31 33 34 33 34 33 31 33 32 34 34 35 31 31 33 32 34 36 31 31 31 31 31 31 31 31 31 31 31 31 31	942-2163 cored by a Georgia Tech AA Final 8, No. 2 in n FG 208-414 212-371 198-339 156-293 153-283 99-187 78-157 59-107 45-91 11-21 6-10 7-14 6-17 1238-2304 1043-2210 AA Final 8, No. 7 in n FG 222-366 162-283 120-275 128-255 108-219 107-186 66-117 59-94 22-56 7-13 7-11 3-11	.436 r player media a FG% .502 .571 .584 .532 .541 .529 .497 .551 .495 .524 .600 .500 .353 .537 .472 media a FG% .607 .572 .436 .502 .436 .502 .564 .628 .393 .575 .564 .628 .393 .538 .636 .273 .500 .250	3FG 87-213 23-40 0-0 67-149 0-1 30-67 0-1 0-2 0-1 0-0 1-2 4-6 1-6 213-488 130-342 nd No. 8 in (3FG 0-0 3-7 78-168 54-133 9-19 19-41 0-1 3-9 2-12 0-0 0-0 1-3 0-0	3FG% .408 .575	polls FT 71-88 69-87 132-202 79-93 54-70 41-54 43-77 30-43 42-59 10-16 596-826 479-689 polls FT 151-222 107-159 86-98 52-58 75-94 41-60 36-51 15-30 24-30 2-5 0-0 3-6 2-5	.688 FT% .807 .793 .653 .849 .771 .759 .558 .698 .712 .600 .875 .667 .625 FT% .680 .673 .878 .897 .798 .683 .706 .500 .800 .400 .000 .400	RE 7 24 26 7 17 5 15 15 17 6 11 112 RE 29 21 8 5 13 9 111 6 2 1	38 AV(1) 38 AV(2) 39 AV(2) 30 AV(2) 30 AV(2) 30 AV(2) 30 AV(2) 31 AV(2) 32 AV(2) 33 AV(2) 34 AV(2) 36 AV(2) 37 AV(2) 38 AV(2) 39 AV(2) 30	PF PF 113 122 666 400 32 33 34 34 34 35 36 36 36 36 36 36 36	\$23\$ A 209 99 666 1444 488 \$31 588 433 57 7822 589 A 57 422 1599 400 1244 51 433 322 555 66 44 41 0	T0 104 57 94 64 50 38 49 38 40 13 1567 660 T0 127 80 76 45 41 41 41 38 55 38 38 38 38 38 38 49 49 49 49 49 49 49 49 49 49 49 49 49	BL 33 11 27 1 27 1 0 0 0 1 1 103 BL 38 43 1 1 1 2 5 10 0 0 0 0 0 0 0 0 0 0 0 0 0 0 0 0 0	255 ST 51 45 47 46 25 30 29 18 19 236 ST 39 45 34 15 33 25 10 26 21 0 21 1	2346 PTS 574 516 528 458 360 199 148 132 34 20 24 23 3285 2965 PTS 595 434 404 404 168 136 70 16 14 10	AVG 16.9 15.2 14.7 13.5 10.0 7.5 5.5 4.6 3.7 1.7 1.3 1.1

1988-89			in mod		in cnack	ies' polls										
Overall: 29-8, ACC: 9 Player	9-5 (T-2nd), N GP	ICAA Sweet 16, No. 5 FG	FG%	ia allu No. 4 3FG	3FG%	FT	FT%	REB	AVG	PF	Α	T0	BL	ST	PTS	AVG
Reid, J.R.	27	164-267	.614	0-0	_	101-151	.669	170	6.3	81	36	71	22	23	429	15.9
Madden, Kevin	37	224-381	.588	8-31	.258	86-141	.610	177	4.8	67	70	66	17	37	542	14.6
Bucknall, Steve	37	154-333	.462	62-148	.419	113-144	.785	151	4.1	80	196	100	5	40	483	13.1
Lebo, Jeff	32	118-274	.431	66-176	.375	89-103	.864	84	2.6	75	140	77	2	39	391	12.2
Fox, Rick	37	165-283	.583	13-29	.448	83-105	.790	142	3.8	122	76	88	16	47	426	11.5
Williams, Scott	35	165-297	.556	0-2	.000	68-104	.654	254	7.3	113	26	65	50	30	398	11.4
Chilcutt, Pete	37	110-205	.537	3-8	.375	33-53	.623	200	5.4	31	51	56	8	23	256	6.9
Rice, King	37	57-131	.435	18-46	.391	60-73	.822	47	1.3	36	150	72	0	34	192	5.2
Davis, Hubert	35	44-86	.512	4-13	.308	24-31	.774	27	0.8	10	9	12	1	3	116	3.3
Denny, Jeff	35	16-38	.421	12-23	.522	22-27	.815	18	0.5	17	25	18	0	6	66	1.9
Hensley, Marty	21	5-16	.313	0-1	.000	4-7	.571	10	0.5	6	1	5	1	1	14	0.7
Akins, Bill	10	2-6	.333	0-0	_	2-4	.500	3	0.3	1	1	0	0	1	6	0.6
Greene, John	16	2-6	.333	0-0	-	4-5	.800	4	0.3	0	0	1	1	0	8	0.5
May, David	20	2-5	.400	0-1	.000	0-2	.000	6	0.3	6	7	3	0	1	4	0.2
Team								125								
UNC	37	1228-2328	.527	186-478	.389	689-950	.725	1418	38.3	645	788	634	123	285	3331	90.0
Opponents	37	1147-2530	.453	216-637	.339	439-648	.677	1338	36.2	808	603	654		343	2949	79.7
1989-90 Overall: 21-13, ACC:	8-6 (T-3rd).	NCAA Sweet 16														
Player	GP	FG	FG%	3FG	3FG%	FT	FT%	REB	AVG	PF	Α	T0	BL	ST	PTS	AVG
Fox, Rick	34	203-389	.522	70-160	.438	75-102	.735	157	4.6	112	84	108	6	54	551	16.2
Williams, Scott	33	190-343	.554	1-7	.143	96-156	.615	240	7.3	114	25	72	41	36	477	14.5
Madden, Kevin	31	120-211	.569	2-12	.167	70-99	.707	147	4.7	57	58	65	7	27	312	10.1
Davis, Hubert	34	111-249	.446	44-111	.396	59-74	.797	60	1.8	42	52	31	6	33	325	9.6
Rice, King	34	97-239	.406	29-94	.309	89-118	.754	69	2.0	51	217	101	0	54	312	9.2
Chilcutt, Pete	34	132-257	.514	12-30	.400	30-42	.714	225	6.6	54	47	69	30	41	306	9.0
Lynch, George	34	112-215	.521	1-3	.333	67-101	.663	183	5.4	105	34	66	14	37	292	8.6
Rödl, Henrik	34	27-55	.491	13-30	.433	12-24	.500	24	0.7	24	21	28	4	13	79	2.3
Denny, Jeff	31	20-57	.351	15-46	.326	8-11	.727	21	0.7	18	40	18	0	7	63	2.0
Harris, Kenny	32	19-47	.404	8-23	.348	10-17	.588	12	0.4	12	12	13	0	5	56	1.8
Wenstrom, Matt	32	10-19	.526	0-0	_	9-14	.643	20	0.6	17	2	7	5	1	29	0.9
Greene, John	10	2-10	.200	0-0	_	0-4	.000	9	0.9	0	0	2	0	0	4	0.4
Cherry, Scott	8	1-7	.143	0-3	.000	0-3	.000	1	0.1	1	2	1	1	1	2	0.3
Team								113				3				
UNC	34	1044-2098	.498	195-519	.376	525-765	.686	1281	37.7	607	594	584	114	309	2808	82.6
Opponents	34	000 0100	450	OOC ECE	205		000	4400	0= 4	007	EEE			293	2650	77.9
	01	996-2168	.459	206-565	.365	452-625	.693	1193	35.1	697	555	581		293	2030	,,,,
Player	10-4 (2nd), N GP	CAA Final Four, No. 4 FG	in medi FG%	a and coacl 3FG	nes' polls 3FG%	FT	FT%	REB	AVG	PF	A	то	BL	ST	PTS	AVG
Overall: 29-6, ACC: 1	10-4 (2nd), N GP 35	CAA Final Four, No. 4 FG 206-455	in medi FG% .453	a and coacl 3FG 67-196	nes' polls 3FG% .342	FT 111-138	FT% .804	REB 232	AVG 6.6	PF 103	A 131	T0 102	17	ST 70	PTS 590	AVG 16.9
Overall: 29-6, ACC: 1 Player	10-4 (2nd), No GP 35 35	CAA Final Four, No. 4 FG 206-455 161-309	in medi FG% .453	a and coacl 3FG 67-196 64-131	nes' polls 3FG% .342 .489	FT 111-138 81-97	FT% .804 .835	REB 232 85	AVG 6.6 2.4	PF 103	A 131 66	T0 102 37	17 9	ST 70 30	PTS 590 467	AVG 16.9 13.3
Overall: 29-6, ACC: 1 Player Fox, Rick	10-4 (2nd), No GP 35 35 35	CAA Final Four, No. 4 FG 206-455 161-309 172-329	in medi FG% .453 .521 .523	67-196 64-131 7-10	nes' polls 3FG% .342 .489 .700	FT 111-138 81-97 85-135	FT% .804 .835 .630	REB 232 85 258	AVG 6.6 2.4 7.4	PF 103 35 91	A 131 66 41	T0 102 37 86	17 9 15	ST 70 30 49	PTS 590 467 436	AVG 16.9 13.3 12.5
Overall: 29-6, ACC: 1 Player Fox, Rick Davis, Hubert	10-4 (2nd), N GP 35 35 35 35	CAA Final Four, No. 4 FG 206-455 161-309 172-329 175-325	in medi FG% .453 .521 .523	67-196 64-131 7-10 5-19	nes' polls 3FG% .342 .489 .700	FT 111-138 81-97 85-135 65-85	FT% .804 .835 .630 .765	REB 232 85 258 231	AVG 6.6 2.4 7.4 6.6	PF 103 35 91 38	A 131 66 41 47	T0 102 37 86 60	17 9 15 35	ST 70 30 49 41	PTS 590 467 436 420	AVG 16.9 13.3 12.5 12.0
Overall: 29-6, ACC: 1 Player Fox, Rick Davis, Hubert Lynch, George	10-4 (2nd), N GP 35 35 35 35 35	CAA Final Four, No. 4 FG 206-455 161-309 172-329 175-325 91-199	in medi FG% .453 .521 .523 .538 .457	a and coacl 3FG 67-196 64-131 7-10 5-19 26-63	nes' polls 3FG% .342 .489 .700	FT 111-138 81-97 85-135 65-85 79-109	FT% .804 .835 .630 .765 .725	REB 232 85 258 231 62	AVG 6.6 2.4 7.4 6.6 1.8	PF 103 35 91 38 51	A 131 66 41 47 207	T0 102 37 86 60 76	17 9 15 35 1	ST 70 30 49 41 38	PTS 590 467 436 420 287	AVG 16.9 13.3 12.5 12.0 8.2
Overall: 29-6, ACC: 1 Player Fox, Rick Davis, Hubert Lynch, George Chilcutt, Pete	10-4 (2nd), No GP 35 35 35 35 35 35 35 35 35 35	CAA Final Four, No. 4 FG 206-455 161-309 172-329 175-325 91-199 81-138	in medi FG% .453 .521 .523 .538 .457	a and coacl 3FG 67-196 64-131 7-10 5-19 26-63 0-0	nes' polls 3FG% .342 .489 .700	FT 111-138 81-97 85-135 65-85 79-109 41-67	FT% .804 .835 .630 .765 .725 .612	REB 232 85 258 231 62 148	AVG 6.6 2.4 7.4 6.6 1.8 4.2	PF 103 35 91 38 51 79	131 66 41 47 207	T0 102 37 86 60 76 32	17 9 15 35 1 30	\$T 70 30 49 41 38	PTS 590 467 436 420 287 203	AVG 16.9 13.3 12.5 12.0 8.2 5.8
Overall: 29-6, ACC: 1 Player Fox, Rick Davis, Hubert Lynch, George Chilcutt, Pete Rice, King Montross, Eric Rozier, Clifford	10-4 (2nd), Ni GP 35 35 35 35 35 35 35 35	CAA Final Four, No. 4 FG 206-455 161-309 172-329 175-325 91-199	in medi FG% .453 .521 .523 .538 .457 .587	67-196 67-196 64-131 7-10 5-19 26-63 0-0	nes' polls 3FG% .342 .489 .700 .263 .413	FT 1111-138 81-97 85-135 65-85 79-109 41-67 39-69	FT% .804 .835 .630 .765 .725 .612 .565	REB 232 85 258 231 62 148 101	AVG 6.6 2.4 7.4 6.6 1.8	PF 103 35 91 38 51 79 41	A 131 66 41 47 207 11 18	T0 102 37 86 60 76 32	17 9 15 35 1 30 17	\$T 70 30 49 41 38 6 12	PTS 590 467 436 420 287 203 167	AVG 16.9 13.3 12.5 12.0 8.2 5.8 4.9
Overall: 29-6, ACC: 1 Player Fox, Rick Davis, Hubert Lynch, George Chilcutt, Pete Rice, King Montross, Eric	10-4 (2nd), No GP 35 35 35 35 35 35 35 35 35 35	CAA Final Four, No. 4 FG 206-455 161-309 172-329 175-325 91-199 81-138	in medi FG% .453 .521 .523 .538 .457	a and coacl 3FG 67-196 64-131 7-10 5-19 26-63 0-0	nes' polls 3FG% .342 .489 .700 .263 .413	FT 111-138 81-97 85-135 65-85 79-109 41-67	FT% .804 .835 .630 .765 .725 .612	REB 232 85 258 231 62 148 101 54	AVG 6.6 2.4 7.4 6.6 1.8 4.2	PF 103 35 91 38 51 79 41	A 131 66 41 47 207 11 18 17	T0 102 37 86 60 76 32 30 20	17 9 15 35 1 30	\$T 70 30 49 41 38 6 12	PTS 590 467 436 420 287 203 167 133	AVG 16.9 13.3 12.5 12.0 8.2 5.8 4.9 4.0
Overall: 29-6, ACC: 1 Player Fox, Rick Davis, Hubert Lynch, George Chilcutt, Pete Rice, King Montross, Eric Rozier, Clifford	10-4 (2nd), Ni GP 35 35 35 35 35 35 35 35	CAA Final Four, No. 4 FG 206-455 161-309 172-329 175-325 91-199 81-138 64-136	in medi FG% .453 .521 .523 .538 .457 .587	fa and coact 3FG 67-196 64-131 7-10 5-19 26-63 0-0 0-0 3-5 12-27	nes' polls 3FG% .342 .489 .700 .263 .413 - - .600	FT 1111-138 81-97 85-135 65-85 79-109 41-67 39-69	FT% .804 .835 .630 .765 .725 .612 .565	REB 232 85 258 231 62 148 101	AVG 6.6 2.4 7.4 6.6 1.8 4.2 3.0	PF 103 35 91 38 51 79 41	A 131 66 41 47 207 11 18	T0 102 37 86 60 76 32	17 9 15 35 1 30 17 2	\$T 70 30 49 41 38 6 12 9 13	PTS 590 467 436 420 287 203 167	AVG 16.9 13.3 12.5 12.0 8.2 5.8 4.9 4.0 3.6
Overall: 29-6, ACC: 1 Player Fox, Rick Davis, Hubert Lynch, George Chilcutt, Pete Rice, King Montross, Eric Rozier, Clifford Reese, Brian	10-4 (2nd), N GP 35 35 35 35 35 35 35 35 34 33 33 33 35	CAA Final Four, No. 4 FG 206-455 161-309 172-329 175-325 91-199 81-138 64-136 56-105 46-81 25-51	in medi FG% .453 .521 .523 .538 .457 .587 .471 .533 .568 .490	a and coacl 3FG 67-196 64-131 7-10 5-19 26-63 0-0 0-0 3-5 12-27 2-9	nes' polls 3FG% .342 .489 .700 .263 .413	FT 111-138 81-97 85-135 65-85 79-109 41-67 39-69 18-33 23-37 16-21	FT% .804 .835 .630 .765 .725 .612 .565 .545 .622 .762	REB 232 85 258 231 62 148 101 54 53 33	AVG 6.6 2.4 7.4 6.6 1.8 4.2 3.0 1.6 1.5	PF 103 35 91 38 51 79 41 14 39 30	A 131 66 41 47 207 11 18 17 62 58	70 102 37 86 60 76 32 30 20 36 40	17 9 15 35 1 30 17 2 6	\$T 70 30 49 41 38 6 12	PTS 590 467 436 420 287 203 167 133 127 68	AVG 16.9 13.3 12.5 12.0 8.2 5.8 4.9 4.0 3.6 2.3
Overall: 29-6, ACC: 1 Player Fox, Rick Davis, Hubert Lynch, George Chilcutt, Pete Rice, King Montross, Eric Rozier, Clifford Reese, Brian Rödl, Henrik	10-4 (2nd), Ni GP 35 35 35 35 35 35 35 34 33 33	CAA Final Four, No. 4 FG 206-455 161-309 172-329 175-325 91-199 81-138 64-136 56-105 46-81 25-51 18-35	in medi FG% .453 .521 .523 .538 .457 .587 .471 .533 .568	a and coacl 3FG 67-196 64-131 7-10 5-19 26-63 0-0 0-0 3-5 12-27 2-9	nes' polls 3FG% .342 .489 .700 .263 .413 - - .600	FT 111-138 81-97 85-135 65-85 79-109 41-67 39-69 18-33 23-37	FT% .804 .835 .630 .765 .725 .612 .565 .545	REB 232 85 258 231 62 148 101 54	AVG 6.6 2.4 7.4 6.6 1.8 4.2 3.0 1.6	PF 103 35 91 38 51 79 41 14 39	131 66 41 47 207 11 18 17 62	70 102 37 86 60 76 32 30 20 36	17 9 15 35 1 30 17 2	\$T 70 30 49 41 38 6 12 9 13	PTS 590 467 436 420 287 203 167 133 127	AVG 16.9 13.3 12.5 12.0 8.2 5.8 4.9
Overall: 29-6, ACC: 1 Player Fox, Rick Davis, Hubert Lynch, George Chilcutt, Pete Rice, King Montross, Eric Rozier, Clifford Reese, Brian Rödl, Henrik Phelps, Derrick Salvadori, Kevin Harris, Kenny	10-4 (2nd), NI GP 35 35 35 35 35 35 35 35 34 33 35 30 31 27	CAA Final Four, No. 4 FG 206-455 161-309 172-329 175-325 91-199 81-138 64-136 56-105 46-81 25-51 18-35	in medi FG% .453 .521 .523 .538 .457 .587 .471 .533 .568 .490 .514	a and coacl 3FG 67-196 64-131 7-10 5-19 26-63 0-0 0-0 3-5 12-27 2-9 0-0 4-17	nes' polls 3FG% .342 .489 .700 .263 .413 - - .600 .444	FT 111-138 81-97 85-135 65-85 79-109 41-67 39-69 18-33 23-37 16-21 12-19 8-11	FT% .804 .835 .630 .765 .725 .612 .565 .545 .622 .762 .632 .727	REB 232 85 258 231 62 148 101 54 53 33 27 21	AVG 6.6 2.4 7.4 6.6 1.8 4.2 3.0 1.6 1.5 1.1	PF 103 35 91 38 51 79 41 14 39 30 13 14	A 131 66 41 47 207 11 18 17 62 58 0	70 102 37 86 60 76 32 30 20 36 40 5	17 9 15 35 1 30 17 2 6 3 8	\$T 70 30 49 41 38 6 12 9 13 27 1 7	PTS 590 467 436 420 287 203 167 133 127 68 48	AVG 16.9 13.3 12.5 12.0 8.2 5.8 4.9 4.0 3.6 2.3 1.5
Overall: 29-6, ACC: 1 Player Fox, Rick Davis, Hubert Lynch, George Chilcutt, Pete Rice, King Montross, Eric Rozier, Clifford Reese, Brian Rödl, Henrik Phelps, Derrick Salvadori, Kevin Harris, Kenny Cherry, Scott	10-4 (2nd), Ni GP 35 35 35 35 35 35 35 34 33 35 30 31 27 20	CAA Final Four, No. 4 FG 206-455 161-309 172-329 175-325 91-199 81-138 64-136 56-105 46-81 25-51 18-35 14-42 10-14	in medi FG% .453 .521 .523 .538 .457 .587 .471 .533 .568 .490 .514 .333 .714	a and coacl 3FG 67-196 64-131 7-10 5-19 26-63 0-0 0-0 3-5 12-27 2-9 0-0 4-17 1-1	nes' polls 3FG% .342 .489 .700 .263 .413	FT 111-138 81-97 85-135 65-85 79-109 41-67 39-69 18-33 23-37 16-21 12-19 8-11 9-13	FT% .804 .835 .630 .765 .725 .612 .565 .545 .622 .762 .632 .727	REB 232 85 258 231 62 148 101 54 53 33 27 21	AVG 6.6 2.4 7.4 6.6 1.8 4.2 3.0 1.6 1.5 1.1 0.9 0.8	PF 103 35 91 38 51 79 41 14 39 30 13 14	A 131 66 41 47 207 11 18 17 62 58 0	70 102 37 86 60 76 32 30 20 36 40 5	17 9 15 35 1 30 17 2 6 3	\$T 70 30 49 41 38 6 12 9 13 27 1 7 5	PTS 590 467 436 420 287 203 167 133 127 68 48 40 30	AVG 16.9 13.3 12.5 12.0 8.2 5.8 4.9 4.0 3.6 2.3 1.5 1.5
Overall: 29-6, ACC: 1 Player Fox, Rick Davis, Hubert Lynch, George Chilcutt, Pete Rice, King Montross, Eric Rozier, Clifford Reese, Brian Rödl, Henrik Phelps, Derrick Salvadori, Kevin Harris, Kenny	10-4 (2nd), N GP 35 35 35 35 35 35 35 34 33 35 34 33 37 30 31 27 20 34	CAA Final Four, No. 4 FG 206-455 161-309 172-329 175-325 91-199 81-138 64-136 56-105 46-81 25-51 18-35 14-42 10-14	in medi FG% .453 .523 .538 .457 .587 .471 .533 .568 .490 .514 .333 .714	a and coacl 3FG 67-196 64-131 7-10 5-19 26-63 0-0 0-0 3-5 12-27 2-9 0-0 4-17 1-1 1-5	nes' polls 3FG% .342 .489 .700 .263 .413 - - .600 .444 .222 - .235	FT 111-138 81-97 85-135 65-85 79-109 41-67 39-69 18-33 23-37 16-21 12-19 8-11 9-13	FT% .804 .835 .630 .765 .725 .612 .565 .545 .622 .762 .632 .727 .692 .650	REB 232 85 258 231 62 148 101 54 33 27 21 88 22	AVG 6.6 2.4 7.4 6.6 1.8 4.2 3.0 1.6 1.5 1.1 0.9 0.8 0.4	PF 103 35 91 38 51 79 41 14 39 30 13 14	A 131 66 41 47 207 11 18 17 62 58 0	70 102 37 86 60 76 32 30 20 36 40 5 18	17 9 15 35 1 30 17 2 6 3 8 0	\$T 70 30 49 41 38 6 12 9 13 27 1 7	PTS 590 467 436 420 287 203 167 133 127 68 48 40 30 34	AVG 16.9 13.3 12.5 12.0 8.2 5.8 4.9 4.0 3.6 2.3 1.5 1.5
Overall: 29-6, ACC: 1 Player Fox, Rick Davis, Hubert Lynch, George Chilcutt, Pete Rice, King Montross, Eric Rozier, Clifford Reese, Brian Rödl, Henrik Phelps, Derrick Salvadori, Kevin Harris, Kenny Cherry, Scott	10-4 (2nd), Ni GP 35 35 35 35 35 35 35 34 33 35 30 31 27 20	CAA Final Four, No. 4 FG 206-455 161-309 172-329 175-325 91-199 81-138 64-136 56-105 46-81 25-51 18-35 14-42 10-14	in medi FG% .453 .521 .523 .538 .457 .587 .471 .533 .568 .490 .514 .333 .714	a and coacl 3FG 67-196 64-131 7-10 5-19 26-63 0-0 0-0 3-5 12-27 2-9 0-0 4-17 1-1	nes' polls 3FG% .342 .489 .700 .263 .413	FT 111-138 81-97 85-135 65-85 79-109 41-67 39-69 18-33 23-37 16-21 12-19 8-11 9-13	FT% .804 .835 .630 .765 .725 .612 .565 .545 .622 .762 .632 .727	REB 232 85 258 231 62 148 101 54 53 33 27 21 8	AVG 6.6 2.4 7.4 6.6 1.8 4.2 3.0 1.6 1.5 1.1 0.9 0.8	PF 103 35 91 38 51 79 41 14 39 30 13 14	A 131 66 41 47 207 11 18 17 62 58 0	T0 102 37 86 60 76 32 30 20 36 40 5 18 5	17 9 15 35 1 30 17 2 6 3 8 0	\$T 70 30 49 41 38 6 12 9 13 27 1 7 5	PTS 590 467 436 420 287 203 167 133 127 68 48 40 30	AVG 16.9 13.3 12.5 12.0 8.2 5.8 4.9 4.0 3.6 2.3 1.5 1.5
Overall: 29-6, ACC: 1 Player Fox, Rick Davis, Hubert Lynch, George Chilcutt, Pete Rice, King Montross, Eric Rozier, Clifford Reese, Brian Rödl, Henrik Phelps, Derrick Salvadori, Kevin Harris, Kenny Cherry, Scott Sullivan, Pat Wenstrom, Matt Team	10-4 (2nd), N GP 35 35 35 35 35 35 35 34 33 35 30 31 27 20 34	CAA Final Four, No. 4 FG 206-455 161-309 172-329 175-325 91-199 81-138 64-136 56-105 46-81 25-51 18-35 14-42 10-14 10-23 5-15	in medi FG% .453 .521 .523 .538 .457 .587 .471 .533 .568 .490 .514 .333 .714 .435	a and coacl 3FG 67-196 64-131 7-10 5-19 26-63 0-0 0-0 3-5 12-27 2-9 0-0 4-17 1-1 1-5 0-0	nes' polls 3FG% .342 .489 .700 .263 .413 - - .600 .444 .222 - .235 1.00	FT 111-138 81-97 85-135 65-85 79-109 41-67 39-69 18-33 23-37 16-21 12-19 8-11 9-13 13-20 7-12	FT% .804 .835 .630 .765 .725 .612 .565 .545 .622 .762 .632 .727 .692 .650 .583	REB 232 85 258 231 62 148 101 54 53 33 27 21 8 22 21	AVG 6.6 2.4 7.4 6.6 1.8 4.2 3.0 1.6 1.5 1.1 0.9 0.8 0.4	PF 103 35 91 38 51 79 41 14 39 30 13 14 2	A 131 66 41 47 207 11 18 17 62 58 0 12 11 18	T0 102 37 86 60 76 32 30 36 40 5 18 5 10 6	17 9 15 35 1 30 17 2 6 3 8 0 1 1	\$T 70 30 49 41 38 6 12 9 13 27 1 7 5 6	PTS 590 467 436 420 287 203 167 133 127 68 48 40 30 34 17	AVG 16.9 13.3 12.5 12.0 8.2 5.8 4.9 4.0 3.6 2.3 1.5 1.5 1.5 0.7
Overall: 29-6, ACC: 1 Player Fox, Rick Davis, Hubert Lynch, George Chilcutt, Pete Rice, King Montross, Eric Rozier, Clifford Reese, Brian Rödl, Henrik Phelps, Derrick Salvadori, Kevin Harris, Kenny Cherry, Scott Sullivan, Pat Wenstrom, Matt	10-4 (2nd), N GP 35 35 35 35 35 35 35 34 33 35 34 33 37 30 31 27 20 34	CAA Final Four, No. 4 FG 206-455 161-309 172-329 175-325 91-199 81-138 64-136 56-105 46-81 25-51 18-35 14-42 10-14	in medi FG% .453 .521 .523 .538 .457 .471 .533 .568 .490 .514 .333 .714 .435 .333	a and coacl 3FG 67-196 64-131 7-10 5-19 26-63 0-0 0-0 3-5 12-27 2-9 0-0 4-17 1-1 1-5	nes' polls 3FG% .342 .489 .700 .263 .413	FT 111-138 81-97 85-135 65-85 79-109 41-67 39-69 18-33 23-37 16-21 12-19 8-11 9-13	FT% .804 .835 .630 .765 .725 .612 .565 .545 .622 .762 .632 .727 .692 .650	REB 232 85 258 231 62 148 101 54 53 33 27 21 8	AVG 6.6 2.4 7.4 6.6 1.8 4.2 3.0 1.6 1.5 1.1 0.9 0.8 0.4	PF 103 35 91 38 51 79 41 14 39 30 13 14 2	A 131 66 41 47 207 11 18 17 62 58 0 12 11	T0 102 37 86 60 76 32 30 20 36 40 5 18 5	17 9 15 35 1 30 17 2 6 3 8 0	\$T 70 30 49 41 38 6 12 9 13 27 1 7 5 6	PTS 590 467 436 420 287 203 167 133 127 68 48 40 30 34	AVG 16.9 13.3 12.5 12.0 8.2 5.8 4.9 4.0 3.6 2.3
Overall: 29-6, ACC: 1 Player Fox, Rick Davis, Hubert Lynch, George Chilcutt, Pete Rice, King Montross, Eric Rozier, Clifford Reese, Brian Rödl, Henrik Phelps, Derrick Salvadori, Kevin Harris, Kenny Cherry, Scott Sullivan, Pat Wenstrom, Matt Team UNC Opponents 1991-92	10-4 (2nd), N GP 35 35 35 35 35 35 34 33 35 30 31 27 20 34 24	CAA Final Four, No. 4 FG 206-455 161-309 172-329 175-325 91-199 81-138 64-136 56-105 46-81 25-51 18-35 14-42 10-14 10-23 5-15	in medi FG% .453 .521 .523 .538 .457 .471 .533 .568 .490 .514 .333 .714 .435 .333	a and coacl 3FG 67-196 64-131 7-10 5-19 26-63 0-0 0-0 3-5 12-27 2-9 0-0 4-17 1-1 1-5 0-0	nes' polls 3FG% .342 .489 .700 .263 .413 	FT 111-138 81-97 85-135 65-85 79-109 41-67 39-69 18-33 23-37 16-21 12-19 8-11 9-13 13-20 7-12	FT% .804 .835 .630 .765 .725 .612 .565 .545 .622 .762 .632 .727 .692 .650 .583 .701	REB 232 85 258 231 62 148 101 54 53 33 27 21 8 22 21 99 1455	AVG 6.6 2.4 7.4 6.6 1.8 4.2 3.0 1.6 1.5 1.1 0.9 0.8 0.4 0.6 0.9	PF 103 35 91 38 51 79 41 14 39 30 13 14 2	A 131 66 41 47 207 11 18 17 62 58 0 12 11 18 0	70 102 37 86 60 76 32 30 20 36 40 5 18 5 10 6	17 9 15 35 1 30 17 2 6 3 8 0 1 1	\$T 70 30 49 41 38 6 12 9 13 27 1 7 5 6 1	PTS 590 467 436 420 287 203 167 133 127 68 48 40 30 34 17 3067	AVG 16.9 13.3 12.5 12.0 8.2 5.8 4.9 4.0 3.6 2.3 1.5 1.5 1.0 0.7
Overall: 29-6, ACC: 1 Player Fox, Rick Davis, Hubert Lynch, George Chilcutt, Pete Rice, King Montross, Eric Rozier, Clifford Reese, Brian Rödl, Henrik Phelps, Derrick Salvadori, Kevin Harris, Kenny Cherry, Scott Sullivan, Pat Wenstrom, Matt Team UNC Opponents 1991-92 Overall: 23-10, ACC:	10-4 (2nd), N GP 35 35 35 35 35 35 34 33 35 30 31 27 20 34 24	CAA Final Four, No. 4 FG 206-455 161-309 172-329 175-325 91-199 81-138 64-136 56-105 46-81 25-51 18-35 14-42 10-14 10-23 5-15	in medi FG% .453 .521 .523 .538 .457 .471 .533 .568 .490 .514 .333 .714 .435 .333	a and coacl 3FG 67-196 64-131 7-10 5-19 26-63 0-0 0-0 3-5 12-27 2-9 0-0 4-17 1-1 1-5 0-0	nes' polls 3FG% .342 .489 .700 .263 .413 	FT 111-138 81-97 85-135 65-85 79-109 41-67 39-69 18-33 23-37 16-21 12-19 8-11 9-13 13-20 7-12	FT% .804 .835 .630 .765 .725 .612 .565 .545 .622 .762 .632 .727 .692 .650 .583 .701	REB 232 85 258 231 62 148 101 54 53 33 27 21 8 22 21 199 1455 1225	AVG 6.6 2.4 7.4 6.6 1.8 4.2 3.0 1.6 1.5 1.1 0.9 0.8 0.4 0.6 0.9	PF 103 35 91 38 51 79 41 14 39 30 13 14 2	A 131 66 41 47 207 11 18 17 62 58 0 12 11 18 0	70 102 37 86 60 76 32 30 20 36 40 5 18 5 10 6	17 9 15 35 1 30 17 2 6 3 8 0 1 1 1 3 3 1	\$T 70 30 49 41 38 6 12 9 13 27 1 7 5 6 1	PTS 590 467 436 420 287 203 167 133 127 68 48 40 30 34 17 3067	AVG 16.9 13.3 12.5 12.0 8.2 5.8 4.9 4.0 3.6 6 2.3 1.5 1.5 1.0 0.7
Overall: 29-6, ACC: 1 Player Fox, Rick Davis, Hubert Lynch, George Chilcutt, Pete Rice, King Montross, Eric Rozier, Clifford Reese, Brian Rödl, Henrik Phelps, Derrick Salvadori, Kevin Harris, Kenny Cherry, Scott Sullivan, Pat Wenstrom, Matt Team UNC Opponents 1991-92 Overall: 23-10, ACC: Player	10-4 (2nd), Ni GP 35 35 35 35 35 35 35 36 37 30 31 27 20 34 24 35 35	CAA Final Four, No. 4 FG 206-455 161-309 172-329 175-325 91-199 81-138 64-136 56-105 46-81 25-51 18-35 14-42 10-14 10-23 5-15 1134-2257 974-2329 CAA Sweet 16, No. 18	in medi FG% .453 .521 .523 .538 .457 .471 .533 .568 .490 .514 .435 .333 .714 .435 .333	a and coacl 3FG 67-196 64-131 7-10 5-19 26-63 0-0 0-0 3-5 12-27 2-9 0-0 4-17 1-1 1-5 0-0	nes' polls 3FG% .342 .489 .700 .263 .413600 .444 .222235 1.00 .200398 .317	FT 111-138 81-97 85-135 65-85 79-109 41-67 39-69 18-33 23-37 16-21 12-19 8-11 9-13 13-20 7-12	FT% .804 .835 .630 .765 .725 .612 .565 .545 .622 .762 .632 .727 .692 .650 .583 .701 .637	REB 232 85 258 231 62 148 101 54 53 33 27 21 8 22 21 99 1455 1225	AVG 6.6 2.4 7.4 6.6 1.8 4.2 3.0 1.6 1.5 1.1 0.9 0.8 0.4 0.6 0.9	PF 103 35 91 38 51 79 41 14 39 30 13 14 2 18 6	A 131 66 41 47 207 11 18 17 62 58 0 12 11 18 0	70 102 37 86 60 76 32 30 20 36 40 5 18 5 10 6 635	17 9 15 35 1 30 17 2 6 3 8 0 1 1	\$T 70 30 49 41 38 6 12 9 13 27 7 5 6 1 1 315 270 \$T	PTS 590 467 436 420 287 203 167 133 127 68 48 40 30 34 17 2507	AVG 16.99 13.3 12.5 12.0 8.2 5.8 4.9 4.0 3.6 6 2.3 1.5 1.5 1.0 0.7 87.6 71.6
Overall: 29-6, ACC: 1 Player Fox, Rick Davis, Hubert Lynch, George Chilcutt, Pete Rice, King Montross, Eric Rozier, Clifford Reese, Brian Rödl, Henrik Phelps, Derrick Saldyadori, Kevin Harris, Kenny Cherry, Scott Sullivan, Pat Wenstrom, Matt Team UNC Opponents 1991-92 Overall: 23-10, ACC: Player Davis, Hubert	10-4 (2nd), Ni GP 35 35 35 35 35 35 35 35 36 37 30 31 27 20 34 24 35 35 36 37 37 38 38 38 38 38 38 38 38 38 38 38 38 38	CAA Final Four, No. 4 FG 206-455 161-309 172-329 175-325 91-199 81-138 64-136 56-105 46-81 25-51 18-35 14-42 10-14 10-23 5-15 1134-2257 974-2329 CAA Sweet 16, No. 18 FG 241-474	in medi FG% .453 .521 .523 .538 .457 .587 .471 .533 .568 .490 .514 .435 .333 .714 .435 .333	a and coacl 3FG 67-196 64-131 7-10 5-19 26-63 0-0 0-0 3-5 12-27 2-9 0-0 4-17 1-1 1-5 0-0 192-483 197-622 lia and No. 1 3FG 85-198	nes' polls 3FG% .342 .489 .700 .263 .413600 .444 .222235 1.00 .200398 .317	FT 111-138 81-97 85-135 65-85 79-109 41-67 39-69 18-33 23-37 16-21 12-19 8-11 9-13 13-20 7-12 607-866 362-568 ches' polls FT 140-169	FT% .804 .835 .630 .765 .725 .612 .565 .545 .622 .762 .632 .727 .692 .650 .583 .701 .637	REB 232 85 258 231 62 148 101 54 53 33 27 21 8 22 21 99 1455 1225	AVG 6.6 2.4 7.4 6.6 1.8 4.2 3.0 1.6 1.5 1.1 0.9 0.8 0.4 0.6 0.9	PF 103 35 91 38 51 79 41 14 39 30 13 14 2 2 18 6	A 131 66 41 47 207 11 18 17 62 58 0 12 11 18 0 699 519	70 102 37 86 60 76 32 30 20 5 18 5 10 6 3 3 5 66 3 5 7 6 7 6 7 6 7 6 7 6 7 6 7 6 7 6 7 6 7	17 9 15 35 1 30 17 2 6 3 8 0 1 1 3 8 0 1 1 1 3 8 0 1 1 1 1 1 1 1 1 1 1 1 1 1	\$T 70 30 49 41 38 6 12 9 13 27 1 7 5 6 1 1 315 270	PTS 590 467 436 420 287 203 167 133 127 68 48 40 30 34 17 2507	AVG 16.9 13.3 12.5 12.0 8.2 5.8 4.9 4.0 3.6 2.3 1.5 1.5 1.0 0.7
Overall: 29-6, ACC: 1 Player Fox, Rick Davis, Hubert Lynch, George Chilcutt, Pete Rice, King Montross, Eric Rozier, Clifford Reese, Brian Rödl, Henrik Phelps, Derrick Salvadori, Kevin Harris, Kenny Cherry, Scott Sullivan, Pat Wenstrom, Matt Team UNC Opponents 1991-92 Overall: 23-10, ACC: Player	10-4 (2nd), Ni GP 35 35 35 35 35 35 35 36 37 30 31 27 20 34 24 35 35	CAA Final Four, No. 4 FG 206-455 161-309 172-329 175-325 91-199 81-138 64-136 56-105 46-81 25-51 18-35 14-42 10-14 10-23 5-15 1134-2257 974-2329 CAA Sweet 16, No. 18 FG 241-474 192-356	in medi FG% .453 .521 .523 .538 .457 .587 .471 .533 .714 .333 .714 .435 .333 .502 .418 .508 .508 .508	a and coacl 3FG 67-196 64-131 7-10 5-19 26-63 0-0 0-0 3-5 12-27 2-9 0-0 4-17 1-1 1-5 0-0	nes' polls 3FG% .342 .489 .700 .263 .413600 .444 .222235 1.00 .200398 .317	FT 111-138 81-97 85-135 65-85 79-109 41-67 39-69 18-33 23-37 16-21 12-19 8-11 9-13 13-20 7-12 607-866 362-568 ches' polls FT	FT% .804 .835 .630 .765 .725 .612 .565 .545 .622 .762 .632 .727 .692 .650 .583 .701 .637	REB 232 85 258 231 62 148 101 54 53 33 27 21 8 22 21 99 1455 1225	AVG 6.6 2.4 7.4 6.6 1.8 4.2 3.0 1.6 1.5 1.1 0.9 0.8 0.4 0.6 0.9	PF 103 35 91 38 51 79 41 14 39 30 13 14 2 18 6	A 131 66 41 207 11 18 17 62 58 0 12 11 18 0 699 519	70 102 37 86 60 76 32 30 20 36 40 5 18 5 10 6 635	17 9 15 35 1 30 17 2 6 3 8 0 1 1 1 3 3 8 BL	\$T 70 30 49 41 38 6 12 9 13 27 1 7 5 6 1 1 315 270	PTS 590 467 436 420 287 203 167 133 127 68 48 40 30 34 17 2507	AVG 16.9 13.3 12.5 12.0 8.2 5.8 4.9 4.0 3.6 6.5 1.5 1.5 1.0 0.7 87.6 40 40 40 40 40 40 40 40 40 40 40 40 40
Overall: 29-6, ACC: 1 Player Fox, Rick Davis, Hubert Lynch, George Chilcutt, Pete Rice, King Montross, Eric Rozier, Clifford Reese, Brian Rödl, Henrik Phelps, Derrick Salvadori, Kevin Harris, Kenny Cherry, Scott Sullivan, Pat Wenstrom, Matt Team UNC Opponents 1991-92 Overall: 23-10, ACC: Player Davis, Hubert Lynch, George Montross, Eric	10-4 (2nd), Ni GP 35 35 35 35 35 35 34 33 35 30 31 27 20 34 24 24 35 35 30 31	CAA Final Four, No. 4 FG 206-455 161-309 172-329 175-325 91-199 81-138 64-136 56-105 46-81 25-51 18-35 14-42 10-14 10-23 5-15 1134-2257 974-2329 CAA Sweet 16, No. 18 FG 241-474 192-356 140-244	in medi FG% .453 .521 .523 .538 .457 .471 .533 .568 .490 .514 .333 .714 .435 .333 .502 .418 in med FG% .509 .539 .539	a and coacl 3FG 67-196 64-131 7-10 5-19 26-63 0-0 0-0 3-5 12-27 2-9 0-0 4-17 1-1 1-5 0-0 192-483 197-622	nes' polls 3FG% .342 .489 .700 .263 .413600 .444 .222235 1.00 .200398 .317 12 in coa 3FG% .429 .125	FT 111-138 81-97 85-135 65-85 79-109 41-67 39-69 18-33 23-37 16-21 12-19 8-11 9-13 13-20 7-12 607-866 362-568 ches' polls FT 140-169 74-114 68-109	FT% .804 .835 .630 .765 .725 .612 .565 .545 .622 .762 .632 .727 .692 .650 .583 .701 .637	REB 232 85 258 231 622 148 101 54 53 33 27 21 8 22 21 199 1455 1225	AVG 6.6 2.4 7.4 6.6 1.8 4.2 3.0 1.6 1.5 1.1 0.9 0.8 0.4 0.6 35.0 AVG 2.3 8.8 7.0	PF 103 35 91 38 51 79 41 14 39 30 13 14 2 18 6 574 708	A 131 66 41 47 207 11 18 17 62 58 0 12 11 18 0 699 519	70 102 37 86 60 76 32 30 20 36 5 18 5 10 6 635	17 9 15 35 1 30 17 2 6 3 8 0 1 1 3 3 1 1 4 4 5 6 7 1 1 1 1 1 1 1 1 1 1 1 1 1	\$T 70 30 49 41 38 6 12 9 13 27 5 6 1 1 315 270 \$T 42 66 61 7	PTS 590 467 436 420 287 203 167 133 127 68 48 40 30 34 17 2507 PTS 707 459 348	AVG 16.9 13.3 12.5 12.0 8.2 5.8 4.9 4.0 3.6 6.5 1.5 1.0 0.7 87.6 AVG 21.4 13.9 11.2
Overall: 29-6, ACC: 1 Player Fox, Rick Davis, Hubert Lynch, George Chilcutt, Pete Rice, King Montross, Eric Rozier, Clifford Reese, Brian Rödl, Henrik Phelps, Derrick Salvadori, Kevin Harris, Kenny Cherry, Scott Sullivan, Pat Wenstrom, Matt Team UNC Opponents 1991-92 Overall: 23-10, ACC: Player Davis, Hubert Lynch, George Montross, Eric Reese, Brian	10-4 (2nd), Ni GP 35 35 35 35 35 35 34 33 35 30 31 27 20 34 24 35 35 30 31 27 20 34 24	CAA Final Four, No. 4 FG 206-455 161-309 172-329 175-325 91-199 81-138 64-136 56-105 46-81 25-51 18-35 14-42 10-14 10-23 5-15 1134-2257 974-2329 CAA Sweet 16, No. 18 FG 241-474 192-356 140-244	in medi FG% .453 .521 .523 .538 .457 .471 .533 .568 .490 .514 .333 .714 .435 .333 .502 .418 in med FG% .508 .539 .574 .490	a and coacl 3FG 67-196 64-131 7-10 5-19 26-63 0-0 0-0 3-5 12-27 2-9 0-0 4-17 1-1 1-5 0-0 192-483 197-622		FT 111-138 81-97 85-135 65-85 79-109 41-67 39-69 18-33 23-37 16-21 12-19 8-11 9-13 13-20 7-12 607-866 362-568 ches' polls FT 140-169 74-114 68-109 59-76	FT% .804 .835 .630 .765 .725 .612 .565 .545 .622 .762 .632 .727 .692 .650 .583 .701 .637 FT% .828 .649 .624 .776	REB 232 85 258 231 62 148 101 54 53 33 27 21 8 22 21 99 1455 1225 REB 766 291 218 125	AVG 6.6 2.4 7.4 6.6 1.8 4.2 3.0 1.6 1.5 1.1 0.9 0.8 0.4 0.6 0.9 41.6 35.0 AVG 2.3 8.8 7.0 3.9	PF 103 35 91 38 51 79 41 14 39 30 13 14 2 18 6 574 708 PF 422 105 112 45	A 131 66 41 47 207 11 18 17 62 58 0 12 11 18 0 699 519	102 37 86 60 76 32 30 20 36 40 5 18 5 10 6 633 566 635	17 9 15 35 1 30 17 2 6 3 8 0 1 1 3 3 1 1 1 3 8 1 1 1 1 1 1 1 1 1 1 1 1 1	\$T 70 30 49 41 38 6 12 9 13 27 1 7 5 6 1 1 \$\$ 270 \$\$ \$\$ \$\$ 42 66 17 15 \$\$ 15 \$	PTS 590 467 436 420 287 203 167 133 127 68 48 40 30 34 17 3067 2507 PTS 707 459 348 315	AVG 16.9 13.3 12.5 12.0 8.2 5.8 4.9 4.0 3.6 6 2.3 1.5 1.5 1.0 0.7 87.6 4 4.0 4.0 1.5 1.5 1.0 1.0 1.0 1.0 1.0 1.0 1.0 1.0 1.0 1.0
Overall: 29-6, ACC: 1 Player Fox, Rick Davis, Hubert Lynch, George Chilcutt, Pete Rice, King Montross, Eric Rozier, Clifford Reese, Brian Rödl, Henrik Phelps, Derrick Salvadori, Kevin Harris, Kenny Cherry, Scott Sullivan, Pat Wenstrom, Matt Team UNC Opponents 1991-92 Overall: 23-10, ACC: Player Davis, Hubert Lynch, George Montross, Eric	10-4 (2nd), Ni GP 35 35 35 35 35 35 35 36 37 30 31 27 20 34 24 35 35 36 37 38 38 38 39 39 30 31 31 39 30 31 30 31 31 31 31 31 31 31 31 31 31 31 31 31	CAA Final Four, No. 4 FG 206-455 161-309 172-329 175-325 91-199 81-138 64-136 56-105 46-81 25-51 18-35 14-42 10-14 10-23 5-15 1134-2257 974-2329 CAA Sweet 16, No. 18 FG 241-474 192-356 140-244	in medi FG% .453 .521 .523 .538 .457 .587 .471 .533 .568 .490 .514 .435 .333 .714 .435 .333 .502 .418	a and coacl 3FG 67-196 64-131 7-10 5-19 26-63 0-0 0-0 3-5 12-27 2-9 0-0 4-17 1-1 1-5 0-0 192-483 197-622	nes' polls 3FG% .342 .489 .700 .263 .413600 .444 .222235 1.00 .200398 .317 12 in coa 3FG% .429 .125	FT 111-138 81-97 85-135 65-85 79-109 41-67 39-69 18-33 23-37 16-21 12-19 8-11 9-13 13-20 7-12 607-866 362-568 ches' polls FT 140-169 74-114 68-109	FT% .804 .835 .630 .765 .725 .612 .565 .545 .622 .762 .632 .727 .692 .650 .583 .701 .637	REB 232 85 258 231 622 148 101 54 53 33 27 21 8 22 21 199 1455 1225	AVG 6.6 2.4 7.4 6.6 1.8 4.2 3.0 1.6 1.5 1.1 0.9 0.8 0.4 0.6 35.0 AVG 2.3 8.8 7.0	PF 103 35 91 38 51 79 41 14 39 30 13 14 2 18 6 574 708	A 131 66 41 47 207 11 18 17 62 58 0 12 11 18 0 699 519	70 102 37 86 60 76 32 30 20 5 5 18 5 66 3 5 66 3 5 77 77 47 47 47 41 111	17 9 15 35 1 30 17 2 6 3 8 0 1 1 3 3 1 1 3 3 8 0 1 1 1 3 3 4 1 1 1 1 1 1 1 1 1 1 1 1 1	\$T 70 30 49 41 38 6 12 9 13 27 5 6 1 1 315 270 \$T 42 66 61 7	PTS 590 467 436 420 287 203 167 133 127 68 48 40 30 34 17 2507 PTS 707 459 348	AVG 16.9 13.3 12.5 12.0 8.2 5.8 4.9 4.0 3.6 2.3 1.5 1.5 1.0 0.7 87.6 71.6 AVG 21.4 13.9 9.2 9.2
Overall: 29-6, ACC: 1 Player Fox, Rick Davis, Hubert Lynch, George Chilcutt, Pete Rice, King Montross, Eric Rozier, Clifford Reese, Brian Rödl, Henrik Phelps, Derrick Salvadori, Kevin Harris, Kenny Cherry, Scott Sullivan, Pat Wenstrom, Matt Team UNC Opponents 1991-92 Overall: 23-10, ACC: Player Davis, Hubert Lynch, George Montross, Eric Reese, Brian Phelps, Derrick Salvadori, Kevin	10-4 (2nd), Ni GP 35 35 35 35 35 35 35 36 37 35 36 37 37 37 37 37 37 37 37 37 37 37 37 37	CAA Final Four, No. 4 FG 206-455 161-309 172-329 175-325 91-199 81-138 64-136 56-105 46-81 25-51 18-35 14-42 10-14 10-23 5-15 1134-2257 974-2329 CAA Sweet 16, No. 18 FG 241-474 192-356 140-244 120-245 106-265 73-134	in medi FG% .453 .521 .523 .538 .457 .587 .471 .533 .714 .333 .714 .435 .333 .502 .418 .508 .508 .539 .574 .490 .545	a and coacl 3FG 67-196 64-131 7-10 5-19 26-63 0-0 0-0 3-5 12-27 2-9 0-0 4-17 1-1 1-5 0-0 192-483 197-622 lia and No. 1 3FG 85-198 1-8 0-0 16-51 17-60 0-0	nes' polls 3FG% .342 .489 .700 .263 .413600 .444 .222235 1.00 .200 .200 .200 .201 .201 .202 .398 .317	FT 111-138 81-97 85-135 65-85 79-109 41-67 39-69 18-33 23-37 16-21 12-19 8-11 9-13 13-20 7-12 607-866 362-568 ches' polls FT 140-169 74-114 68-109 59-76 74-104 49-66	FT% .804 .835 .630 .765 .725 .612 .565 .545 .622 .762 .632 .727 .692 .650 .583 .701 .637	REB 232 85 258 258 231 62 148 101 54 53 33 27 21 8 22 21 99 1455 1225 REB 76 291 218 125 115	AVG 6.6 2.4 7.4 6.6 1.8 4.2 3.0 1.6 1.5 1.1 0.9 0.8 0.4 0.6 0.9 41.6 35.0 41.6 35.0	PF 103 35 91 38 51 79 41 14 39 30 13 14 2 18 6 574 708 PF 42 105 112 45 75 72	A 131 66 41 47 207 11 18 17 62 58 0 12 11 18 0 699 519 A 52 86 18 70 207 11 11 11 11 12 13 14 14 15 16 17 17 18 18 18 18 18 18 18 18 18 18	70 102 37 86 60 76 32 30 36 40 5 18 5 10 6 6 33 5 66 635	17 9 15 35 1 30 17 2 6 3 8 0 1 1 3 3 1 1 2 6 6 7 1 1 3 8 1 1 1 1 1 1 1 1 1 1 1 1 1	\$T 70 30 49 41 38 6 12 9 13 27 1 7 5 6 1 1 315 270 \$T 42 66 17 15 86	PTS 590 467 436 420 287 203 167 133 127 68 48 40 30 34 17 2507 PTS 707 459 348 315 303 195	AVG 16.9 13.3 12.5 12.0 8.2 5.8 4.9 4.0 0.7 87.6 71.6 AVG 21.4 13.9 11.2 9.8 9.2 5.9
Overall: 29-6, ACC: 1 Player Fox, Rick Davis, Hubert Lynch, George Chilcutt, Pete Rice, King Montross, Eric Rozier, Clifford Reese, Brian Rödl, Henrik Phelps, Derrick Salvadori, Kevin Harris, Kenny Cherry, Scott Sullivan, Pat Wenstrom, Matt Team UNC Opponents 1991-92 Overall: 23-10, ACC: Player Davis, Hubert Lynch, George Montross, Eric Reese, Brian Phelps, Derrick Salvadori, Kevin	10-4 (2nd), Ni GP 35 35 35 35 35 35 36 37 30 31 27 20 34 24 35 35 35 30 31 27 20 34 24	CAA Final Four, No. 4 FG 206-455 161-309 172-329 175-325 91-199 81-138 64-136 56-105 46-81 25-51 18-35 14-42 10-14 10-23 5-15 1134-2257 974-2329 CAA Sweet 16, No. 18 FG 241-474 192-356 140-244 120-245 106-265 73-134	in medi FG% .453 .521 .523 .538 .457 .471 .533 .568 .490 .514 .333 .714 .435 .333 .502 .418 in med FG% .508 .539 .574 .490 .400 .545 .508	a and coacl 3FG 67-196 64-131 7-10 5-19 26-63 0-0 0-0 3-5 12-27 2-9 0-0 4-17 1-1 1-5 0-0 192-483 197-622 lia and No. 3FG 85-198 1-8 0-0 16-51 17-60 0-0 7-30	nes' polls 3FG% .342 .489 .700 .263 .413600 .444 .222 .235 1.00 .200 .398 .317 2 in coa 3FG% .429 .125314 .233	FT 111-138 81-97 85-135 65-85 79-109 41-67 39-69 18-33 23-37 16-21 12-19 8-11 9-13 13-20 7-12 607-866 362-568 ches' polls FT 140-169 74-114 68-109 59-76 74-104 49-66 38-47	FT% .804 .835 .630 .765 .725 .612 .565 .545 .622 .762 .632 .727 .692 .650 .583 .701 .637 FT% .828 .649 .624 .776 .712 .742 .809	REB 232 85 258 231 622 148 101 54 53 33 27 21 8 22 21 99 1455 1225 REB 76 291 218 125 115 121	AVG 6.6 2.4 7.4 6.6 1.8 4.2 3.0 1.6 1.5 1.1 0.9 0.8 0.4 0.6 35.0 AVG 2.3 8.8 7.0 3.9 3.5 3.7 2.8	PF 103 35 91 38 51 79 41 14 39 30 13 14 2 18 6	A 131 66 41 47 207 11 18 17 62 58 0 12 11 18 0 699 519 A 52 86 18 70 207 11 18 17 62 18 17 18 18 18 18 18 18 18 18 18 18	70 102 37 86 60 76 32 30 20 36 40 5 18 5 10 6 63 5 77 47 81 111 32 54	17 9 15 35 1 30 17 2 6 3 8 0 1 1 3 1 1 2 6 1 1 1 1 1 1 1 1 1 1 1 1 1	\$T 70 30 49 41 38 6 12 9 13 27 1 7 5 6 1 1 315 270 \$T 42 66 17 15 78 6 6 19	PTS 590 467 436 420 287 203 167 133 127 68 48 40 30 34 17 2507 PTS 707 459 348 315 303 195 171	AVG 16.9 13.3 12.5 12.0 8.2 5.8 4.9 4.0 3.6 5.1 5.5 1.5 1.5 1.5 71.6 AVG 21.4 13.9 11.2 9.8 9.2 9.2 9.2 9.2 9.2 9.2 9.2 9.2 9.2 9.2
Overall: 29-6, ACC: 1 Player Fox, Rick Davis, Hubert Lynch, George Chilcutt, Pete Rice, King Montross, Eric Rozier, Clifford Reese, Brian Rödl, Henrik Phelps, Derrick Salvadori, Kevin Harris, Kenny Cherry, Scott Sullivan, Pat Wenstrom, Matt Team UNC Opponents 1991-92 Overall: 23-10, ACC: Player Davis, Hubert Lynch, George Montross, Eric Reese, Brian Phelps, Derrick Salvadori, Kevin Sullivan, Pat	10-4 (2nd), Ni GP 35 35 35 35 35 35 34 33 35 30 31 27 20 34 24 35 35 30 31 27 20 34 24 35 35 30 31 31 27 20 34 24 35 35 30 30 31 30 30 30 30 30 30 30 30 30 30 30 30 30	CAA Final Four, No. 4 FG 206-455 161-309 172-329 175-325 91-199 81-138 64-136 56-105 46-81 25-51 18-35 14-42 10-14 10-23 5-15 1134-2257 974-2329 CAA Sweet 16, No. 18 FG 241-474 192-356 140-244 120-245 106-265 73-134 63-133 39-73	in medi FG% .453 .521 .523 .538 .457 .471 .533 .568 .490 .514 .333 .714 .435 .333 .502 .418 in med FG% .508 .509 .574 .490 .490 .545 .490	a and coacl 3FG 67-196 64-131 7-10 5-19 26-63 0-0 0-0 3-5 12-27 2-9 0-0 4-17 1-1 1-5 0-0 192-483 197-622 slia and No. 1 3FG 85-198 0-0 16-51 17-60 0-0 7-30 8-23	nes' polls 3FG% .342 .489 .700 .263 .413 .600 .444 .222 .700 .200 .700 .700 .700 .700 .700	FT 111-138 81-97 85-135 65-85 79-109 41-67 39-69 18-33 23-37 16-21 12-19 8-11 9-13 3-20 7-12 607-866 362-568 ches' polls FT 140-169 74-114 68-109 59-76 74-104 49-66 38-47 15-27	FT% .804 .835 .630 .765 .725 .612 .565 .545 .622 .762 .632 .727 .692 .650 .583 .701 .637 FT% .828 .649 .624 .776 .712 .742 .809 .556	REB 232 85 258 231 622 148 101 54 53 33 27 21 8 22 21 199 1455 1225 REB 76 291 218 125 115	AVG 6.6 2.4 7.4 6.6 1.8 4.2 3.0 1.6 1.5 0.9 0.8 0.4 0.6 0.9 41.6 35.0 AVG 2.3 8.8 7.0 3.9 3.5 3.7 2.8 1.5	PF 103 35 91 38 51 79 41 14 39 30 13 14 2 8 6 574 708 PF 42 105 112 45 75 51 45	A 131 66 41 47 207 11 18 17 62 58 0 12 11 18 0 699 519 A 52 86 18 70 207 11 18 17 60 60 60 60 60 60 60 60 60 60	70 102 37 86 60 20 33 36 5 18 5 10 6 3 5 5 6 3 5 7 7 47 81 111 32 33 45 45 47 47 81 81 81 81 81 81 81 81 81 81 81 81 81	17 9 15 35 1 30 17 2 6 3 8 0 1 1 1 3 1 1 1 3 1 1 1 1 1 1 1 1 1 1 1 1 1	\$T 70 30 49 41 38 6 12 9 13 27 5 6 1 1 270 \$T 42 66 61 7 15 78 6 19 27	PTS 590 467 436 420 287 203 167 133 127 68 48 40 30 34 77 2507 PTS 707 459 348 315 303 195 171 101	AVG 16.9 13.3 12.5 12.0 8.2 5.8 4.9 4.0 3.6 6.2 1.5 1.5 1.0 0.7 87.6 4 13.9 9.2 9.2 5.9 9.2 5.8 9.2 9.3 9.3 9.3 9.3 9.3 9.3 9.3 9.3 9.3 9.3
Overall: 29-6, ACC: 1 Player Fox, Rick Davis, Hubert Lynch, George Chilcutt, Pete Rice, King Montross, Eric Rozier, Clifford Reese, Brian Rödl, Henrik Phelps, Derrick Salvadori, Kevin Harris, Kenny Cherry, Scott Sullivan, Pat Wenstrom, Matt Team UNC Opponents 1991-92 Overall: 23-10, ACC: Player Davis, Hubert Lynch, George Montross, Eric Reese, Brian Phelps, Derrick Salvadori, Kevin Sullivan, Pat Rödl, Henrik Williams, Donald	10-4 (2nd), Ni GP 35 35 35 35 35 35 35 36 37 30 31 27 20 34 24 35 35 30 31 27 20 34 24 24 35 35 30 31 27 20 31 27 20 31 31 31 31 31 31 31 31 31 31 31 31 31	CAA Final Four, No. 4 FG 206-455 161-309 172-329 175-325 91-199 81-138 64-136 56-105 46-81 25-51 18-35 14-42 10-14 10-23 5-15 1134-2257 974-2329 CAA Sweet 16, No. 18 FG 241-474 192-356 140-244 120-245 106-265 73-134 63-133 39-73 26-69	in medi FG% .453 .521 .523 .538 .457 .587 .471 .533 .568 .490 .514 .333 .714 .435 .333 .502 .418 .508 .508 .508 .539 .574 .490 .514 .490 .514 .490 .514 .490 .514 .490 .514 .490 .514 .490 .514 .490 .514 .490 .514 .490 .514 .490 .514 .490 .514 .490 .514 .490 .514 .490 .514 .490 .516 .490 .516 .490 .516 .516 .516 .516 .516 .516 .516 .516	a and coacl 3FG 67-196 64-131 7-10 5-19 26-63 0-0 0-0 3-5 12-27 2-9 0-0 4-17 1-1 1-5 0-0 192-483 197-622 lia and No. 1 3FG 85-198 1-8 0-0 16-51 17-60 0-0 7-30 8-23 9-31	nes' polls 3FG% .342 .489 .700 .263 .413600 .444 .222 .235 1.00 .200 .201 .398 .317 12 in coa 3FG% .429 .125314 .283	FT 111-138 81-97 85-135 65-85 79-109 41-67 39-69 18-33 23-37 16-21 12-19 8-11 9-13 13-20 7-12 607-866 362-568 ches' polls FT 140-169 74-114 68-109 59-76 74-104 49-66 38-47 15-27 4-7	FT%	REB 232 85 258 258 251 62 148 101 54 53 33 27 21 8 22 21 99 1455 1225 REB 76 291 218 125 115 121 91	AVG 6.6 2.4 7.4 6.6 1.8 4.2 3.0 1.6 1.5 1.1 0.9 0.8 0.4 0.6 0.9 41.6 35.0 AVG 2.3 8.8 7.0 3.9 3.5 3.7 2.8 1.5 0.7	PF 103 35 91 38 51 79 41 14 39 30 13 14 2 18 6 574 708 PF 42 105 112 45 75 72 51 24 51 79 41 41 41 41 41 41 41 41 41 41 41 41 41	A 131 666 41 17 62 58 0 12 11 18 0 699 519 A 52 86 18 70 207 11 45 84 18	70 102 37 86 60 76 32 30 20 20 5 18 5 10 6 635 77 47 47 47 47 47 47 47 47 47 47 47 47	17 9 15 35 1 30 17 2 6 3 8 0 1 1 3 1 1 3 1 1 3 1 1 1 1 1 1 1 1 1 1 1 1 1	\$T 70 30 49 41 38 6 12 9 13 27 1 7 5 6 11 270 \$T 42 66 17 78 6 19 27 4 27 4	PTS 590 467 436 420 287 203 167 133 127 68 48 40 30 34 17 2507 PTS 707 459 348 315 303 195 171 101 65	AVG 16.9 13.3 12.5 5.8 4.9 4.0 3.6 2.3 1.5 1.0 0.7 87.6 4.1 13.9 11.2 9.8 9.2 5.3 3.1 1.2 5.3 1.2 1.2 5.3 1.2 5.3 1.2 1.2 5.3 1.2 5.3 1.2 5.3 1.2 5.3 1.2 5.3 1.2 1.2 1.2 1.2 1.2 1.2 1.2 1.2 1.2 1.2
Overall: 29-6, ACC: 1 Player Fox, Rick Davis, Hubert Lynch, George Chilcutt, Pete Rice, King Montross, Eric Rozier, Clifford Reese, Brian Rödl, Henrik Phelps, Derrick Salvadori, Kevin Harris, Kenny Cherry, Scott Sullivan, Pat Wenstrom, Matt Team UNC Opponents 1991-92 Overall: 23-10, ACC: Player Davis, Hubert Lynch, George Montross, Eric Reese, Brian Phelps, Derrick Salvadori, Kevin Sullivan, Pat Reese, Brian Phelps, Derrick Salvadori, Kevin Sullivan, Pat Redd, Henrik Williams, Donald Wenstrom, Matt	10-4 (2nd), Ni GP 35 35 35 35 35 35 35 35 36 31 27 20 34 24 35 35 35 35 35 35 36 31 27 20 34 24 35 35 35 35 36 37 37 37 37 37 37 37 37 37 37 37 37 37	CAA Final Four, No. 4 FG 206-455 161-309 172-329 175-325 91-199 81-138 64-136 56-105 46-81 25-51 18-35 14-42 10-14 10-23 5-15 CAA Sweet 16, No. 18 FG 241-474 192-356 140-244 120-245 106-265 73-134 63-133 39-73 26-69 29-52	in medi FG% .453 .521 .523 .538 .457 .587 .471 .533 .714 .435 .333 .714 .435 .333 .502 .418 .508 .539 .574 .490 .545 .490 .539 .547 .490 .547 .490 .539 .549 .558	a and coacl 3FG 67-196 64-131 7-10 7-10 9-6-63 0-0 0-0 3-5 12-27 2-9 0-0 4-17 1-1 1-5 0-0 192-483 197-622 lia and No. 1 3FG 85-198 1-8 0-0 16-51 17-60 0-0 7-30 8-23 9-31	nes' polls 3F6% .342 .489 .700 .263 .413600 .204 .222 .235 1.00 .200 .205 .235 1.00 .205 .235 .314 .429 .125314 .283 .348 .290	FT 111-138 81-97 85-135 65-85 79-109 41-67 39-69 18-33 23-37 16-21 12-19 8-11 9-13 13-20 7-12 607-866 362-568 ches' polls FT 140-169 74-114 68-109 59-76 74-104 49-66 38-47 15-27 4-7 6-12	FT% .804 .835 .630 .765 .725 .612 .565 .545 .622 .762 .632 .727 .692 .650 .583 .701 .637 FT% .828 .649 .624 .776 .712 .742 .809 .556 .571 .500	REB 232 85 258 231 62 148 101 54 53 33 27 21 88 22 21 99 1455 1225 REB 76 291 218 125 115 121 91 49	AVG 6.6 2.4 7.4 6.6 1.8 4.2 3.0 1.6 1.5 1.1 0.9 0.8 0.4 0.6 0.9 41.6 35.0 8.8 7.0 3.9 3.5 3.7 2.8 1.5 3.7 2.8 1.5 3.7	PF 103 35 91 38 51 79 41 14 39 30 13 14 2 18 6	A 131 666 41 47 207 11 18 17 62 58 0 12 11 18 0 699 519 A 52 86 18 70 207 11 45 84 18 12	70 102 37 86 60 76 32 30 20 5 18 5 5 10 6 3 3 5 66 3 5 77 77 47 77 81 111 32 54 38 38 17 10 11 11 11 11 11 11 11 11 11 11 11 11	17 9 15 35 1 30 17 2 6 3 8 0 1 1 3 1 142 BLL 7 10 30 4 10 63 5 6 6 11 12 13 13 10 10 10 10 10 10 10 10 10 10	\$T 70 30 49 41 38 6 12 9 13 27 1 7 5 6 1 1 315 270 \$T 42 66 6 17 15 78 6 19 27 4 3	PTS 590 467 436 420 287 203 167 133 127 68 48 40 30 34 17 2507 PTS 707 459 348 315 303 195 171 101 65 64	AVG 16.9 13.3 12.5 5.8 4.9 4.0 3.6 2.3 1.5 1.5 1.0 0.7 87.6 21.4 13.9 11.2 9.8 9.2 5.9 5.3 3.1 1.2 5.3
Overall: 29-6, ACC: 1 Player Fox, Rick Davis, Hubert Lynch, George Chilcutt, Pete Rice, King Montross, Eric Rozier, Clifford Reese, Brian Rödl, Henrik Phelps, Derrick Salvadori, Kevin Harris, Kenny Cherry, Scott Sullivan, Pat Wenstrom, Matt Team UNC Opponents 1991-92 Overall: 23-10, ACC: Player Davis, Hubert Lynch, George Montross, Eric Reese, Brian Phelps, Derrick Salvadori, Kevin Sullivan, Pat Williams, Donald Wenstrom, Matt	10-4 (2nd), Ni GP 35 35 35 35 35 35 35 36 31 27 20 34 24 35 35 35 35 35 35 35 35 36 31 27 20 31 31 27 20 31 31 32 31 32 31 32 31 32 31 32 31 32 31 32 31 32 31 32 31 32 31 31 32 31 31 32 31 31 32 31 31 32 31 31 32 31 31 32 31 31 32 31 31 32 31 31 32 31 31 32 31 31 32 31 31 32 31 31 31 32 31 31 32 31 31 31 32 31 31 31 32 31 31 31 32 31 31 31 32 31 31 31 31 31 31 31 31 31 31 31 31 31	CAA Final Four, No. 4 FG 206-455 161-309 172-329 175-325 91-199 81-138 64-136 56-105 46-81 25-51 18-35 14-42 10-14 10-23 5-15 1134-2257 974-2329 CAA Sweet 16, No. 18 FG 241-474 192-356 140-244 120-245 106-265 73-134 63-133 39-73 26-69 29-52 4-9	in medi FG% .453 .521 .523 .538 .457 .587 .471 .533 .714 .435 .333 .714 .435 .508 .508 .508 .508 .508 .508 .509 .514 .539 .574 .490 .508 .508 .508 .508 .508 .508 .508 .50	a and coacl 3FG 67-196 64-131 7-10 5-19 26-63 0-0 0-0 3-5 12-27 2-9 0-0 4-17 1-1 1-5 0-0 192-483 197-622 lia and No. 1 3FG 85-198 1-8 0-0 16-51 17-60 0-0 7-30 8-23 9-31 0-0	.314 .233 .348 .349 .700 .263 .413 .600 .444 .222 .235 1.00 .200 .200 .200 .201 .202 .235 1.201 .203 .317	FT 111-138 81-97 85-135 65-85 79-109 41-67 39-69 18-33 23-37 16-21 12-19 8-11 9-13 13-20 7-12 607-866 362-568 ches' polls FT 140-169 74-114 68-109 59-76 74-104 49-66 38-47 15-27 4-7 6-12 2-2	FT% .804 .835 .630 .765 .725 .612 .565 .545 .622 .762 .632 .727 .692 .650 .583 .701 .637 FT% .828 .649 .624 .776 .712 .742 .809 .556 .571 .500 1.00	REB 232 85 258 231 62 148 101 54 53 33 27 21 8 22 21 99 1455 1225 REB 76 291 218 125 115 121 91 49 19 40 10	AVG 6.6 2.4 7.4 6.6 1.8 4.2 3.0 1.6 1.5 1.1 0.9 0.8 0.4 0.6 0.9 41.6 35.0 AVG 2.3 8.8 7.0 3.9 3.5 3.7 2.8 1.5 0.7 1.3 0.9	PF 103 35 91 38 51 79 41 14 39 30 13 14 2 18 6 574 708 PF 42 105 112 45 75 72 51 45 12 21 3	A 131 66 41 47 207 11 18 17 62 58 0 12 11 18 0 699 519 A 52 86 18 70 207 11 18 17 47 47 47 47 47 47 47 47 47 4	102 37 86 60 76 32 30 36 40 5 18 5 10 6 3 5 6 635 77 47 47 47 81 111 111 32 54 38 17 10 10 10 10 10 10 10 10 10 10 10 10 10	17 9 15 35 1 30 17 2 6 3 8 0 1 1 3 1 1 2 6 6 3 8 1 1 1 1 1 1 1 1 1 1 1 1 1	\$T 70 30 49 41 38 6 12 9 13 27 1 7 5 6 1 1 315 270 \$T 42 66 17 15 78 6 19 27 4 3 3 0	PTS 590 467 436 420 287 203 167 133 127 68 48 40 30 34 17 2507 PTS 707 459 348 315 303 195 171 101 65 64 10	AVG 16.9 13.3 12.5 5.8 4.9 4.0 3.6 2.3 1.5 1.5 1.0 0.7 87.6 4.1 4.9 9.2 2.3 1.2 1.2 9.8 9.2 9.2 1.2 9.2 9.2 9.2 9.2 9.2 9.2 9.2 9.2 9.2 9
Overall: 29-6, ACC: 1 Player Fox, Rick Davis, Hubert Lynch, George Chilcutt, Pete Rice, King Montross, Eric Rozier, Clifford Reese, Brian Rödl, Henrik Phelps, Derrick Salvadori, Kevin Harris, Kenny Cherry, Scott Sullivan, Pat Wenstrom, Matt Team UNC Opponents 1991-92 Overall: 23-10, ACC: Player Davis, Hubert Lynch, George Montross, Eric Reese, Brian Phelps, Derrick Salvadori, Kevin Sullivan, Pat Williams, Hubert Lynch, George Montross, Eric Reese, Brian Phelps, Derrick Salvadori, Kevin Sullivan, Pat Rödl, Henrik Williams, Donald Wenstrom, Matt Smith, Larry Stephenson, Travis	10-4 (2nd), Ni GP 35 35 35 35 35 35 36 37 35 36 37 37 37 37 37 37 37 37 37 37 37 37 37	CAA Final Four, No. 4 FG 206-455 161-309 172-329 175-325 91-199 81-138 64-136 56-105 46-81 25-51 18-35 14-42 10-14 10-23 5-15 1134-2257 974-2329 CAA Sweet 16, No. 18 FG 241-474 192-356 140-244 120-245 106-265 73-134 63-133 39-73 26-69 29-52 4-9 3-3	in medi FG% .453 .521 .523 .538 .457 .471 .533 .568 .490 .514 .333 .714 .435 .333 .502 .418 .508 .539 .574 .490 .400 .545 .490 .400 .545 .490 .400 .545 .490 .400 .545 .490 .400 .546 .490 .490 .400 .546 .490 .490 .490 .490 .490 .490 .490 .490	a and coacl 3FG 67-196 64-131 7-10 5-19 26-63 0-0 0-0 3-5 12-27 2-9 0-0 4-17 1-1 1-5 0-0 192-483 197-622 iia and No. 1 3FG 85-198 1-8 0-0 16-51 17-60 7-30 8-23 9-31 0-0 0-0	nes' polls 3FG% .342 .489 .700 .263 .413600 .444 .222 .235 1.00 .200 .398 .317 12 in coa 3FG% .429 .125314 .283 .348 .290	FT 111-138 81-97 85-135 65-85 79-109 41-67 39-69 18-33 23-37 16-21 12-19 8-11 9-13 13-20 7-12 607-866 362-568 ches' polls FT 140-169 74-114 68-109 59-76 74-104 49-66 38-47 15-27 4-7 6-12 2-2 0.0	FT% .804 .835 .630 .765 .725 .612 .565 .545 .622 .762 .632 .727 .692 .650 .583 .701 .637 FT% .828 .649 .624 .776 .712 .809 .556 .571 .500 .100 .000	REB 232 85 258 231 622 148 101 54 53 33 27 21 8 22 21 99 1455 1225 REB 76 291 218 125 115 121 91 49 19 40 10	AVG 6.6 2.4 7.4 6.6 1.8 4.2 3.0 1.6 1.5 1.1 0.9 0.8 0.4 0.6 35.0 41.6 35.0 41.6 35.0 3.9 3.5 3.7 2.8 1.5 0.7 1.3 0.9 0.9 0.9 0.9 0.9 0.9 0.9 0.9 0.9 0.9	PF 103 35 91 38 51 79 41 14 39 30 13 14 2 18 6	A 131 66 41 47 207 11 18 17 62 58 0 12 11 18 0 699 519 A 52 86 18 70 207 11 18 17 62 58 0 12 11 18 17 18 17 18 18 18 18 18 18 18 18 18 18	70 102 37 86 60 20 33 36 40 5 18 5 10 6 3 3 5 566 635	17 9 15 35 1 30 17 2 6 3 8 0 1 1 3 1 1 3 1 1 1 3 1 1 1 1 1 1 1 1 1 1 1 1 1	\$T 70 30 49 41 38 6 12 9 13 37 7 5 6 1 1 315 270 \$T 42 666 17 15 78 6 6 19 27 4 3 3 0 1 1	PTS 590 467 436 420 287 203 167 133 127 68 48 40 30 34 17 2507 PTS 707 459 348 315 303 195 171 101 65 64 10 6	AVG 16.9 13.3 12.5 12.0 8.2 5.8 4.9 4.0 3.6 6.7 1.5 1.5 1.0 0.7 87.6 4 13.9 11.2 9.8 9.2 2.3 3.1 1.5 1.5 1.0 0.7 1.0 1.0 1.0 1.0 1.0 1.0 1.0 1.0 1.0 1.0
Overall: 29-6, ACC: 1 Player Fox, Rick Davis, Hubert Lynch, George Chilcutt, Pete Rice, King Montross, Eric Rozier, Clifford Reese, Brian Rödl, Henrik Phelps, Derrick Salvadori, Kevin Harris, Kenny Cherry, Scott Sullivan, Pat Wenstrom, Matt Team UNC Opponents 1991-92 Overall: 23-10, ACC: Player Davis, Hubert Lynch, George Montross, Eric Reese, Brian Phelps, Derrick Sullivan, Pat Rödl, Henrik Williams, Donald Wenstrom, Matt Salvadori, Kevin Sullivan, Pat Rödl, Henrik Williams, Donald Wenstrom, Matt Smith, Larry Stephenson, Travis Cherry, Scott	10-4 (2nd), Ni GP 35 35 35 35 35 35 35 35 35 36 37 37 37 37 37 37 37 37 37 37 37 37 37	CAA Final Four, No. 4 FG 206-455 161-309 172-329 175-325 91-199 81-138 64-136 56-105 46-81 25-51 18-35 14-42 10-14 10-23 5-15 1134-2257 974-2329 CAA Sweet 16, No. 18 FG 241-474 192-356 140-244 120-245 106-265 73-134 63-133 39-73 26-69 29-52 4-9 3-33 3-19	in medi FG% .453 .521 .523 .538 .457 .587 .471 .533 .568 .490 .514 .333 .714 .435 .333 .502 .418 .508 .539 .574 .490 .545 .598 .574 .490 .514 .534 .490 .515 .538 .490 .516 .539 .574 .490 .516 .539 .539 .574 .490 .516 .539 .539 .539 .549 .558 .568 .568 .568 .568 .568 .568 .568	a and coacl 3FG 67-196 64-131 7-10 5-19 26-63 0-0 0-0 3-5 12-27 2-9 0-0 4-17 1-1 1-5 0-0 192-483 197-622 lia and No. 1 3FG 85-198 1-8 0-0 16-51 17-60 0-0 7-30 8-23 9-31 0-0 0-0 1-6	nes' polls 3FG% .342 .489 .700 .263 .413600 .444 .222235 1.00 .200398 .317 12 in coa 3FG% .425314 .283314 .283 .348 .290167	FT 111-138 81-97 85-135 65-85 79-109 41-67 39-69 18-33 23-37 16-21 12-19 8-11 9-13 13-20 7-12 607-866 362-568 ches' polls FT 140-169 74-114 68-109 59-76 74-104 49-66 38-47 15-27 4-7 6-12 2-2 0.0 4-9	FT% .804 .835 .630 .765 .725 .612 .565 .545 .622 .762 .632 .727 .692 .650 .583 .701 .637 FT% .828 .649 .624 .776 .712 .742 .809 .556 .571 .500 1.000 .000	REB 232 85 258 231 62 148 101 54 53 33 27 21 8 22 21 99 1455 1225 REB 76 291 218 125 115 121 91 49 40 10 11	AVG 6.6 2.4 7.4 6.6 1.8 4.2 3.0 1.6 1.5 1.1 0.9 0.8 0.4 0.6 0.9 41.6 35.0 AVG 2.3 8.8 7.0 3.9 3.5 3.7 2.8 1.5 0.7 1.3 0.9 0.1 1.0	PF 103 35 91 38 51 79 41 14 39 30 13 14 2 18 6 574 708 PF 42 105 112 45 75 72 51 145 12 21 3 0 10	A 131 666 41 17 62 58 0 12 11 18 0 699 519 A 52 866 18 70 207 11 45 84 18 12 2 0 8	T0 102 37 86 60 76 32 30 20 5 10 6 635 T0 45 77 47 47 111 32 54 10 8 3 8 8	17 9 15 30 17 2 6 3 8 0 1 1 3 1 1 3 1 1 3 1 1 1 1 1 1 1 1 1 1 1 1 1	\$T 70 30 49 41 38 6 12 9 13 277 1 7 5 6 1 1	PTS 590 467 436 420 287 203 167 133 127 68 48 40 30 34 17 2507 PTS 707 459 348 315 303 195 171 101 65 64 10 6 11	AVG 16.9 13.3 12.5 5.8 4.9 4.0 3.6 2.3 1.5 1.5 1.0 0.7 87.6 71.6 AVG 21.4 13.9 9.8 9.2 5.9 9.2 11.2 1.0 9.2 1.0 1.0 1.0 1.0 1.0 1.0 1.0 1.0 1.0 1.0
Overall: 29-6, ACC: 1 Player Fox, Rick Davis, Hubert Lynch, George Chilcutt, Pete Rice, King Montross, Eric Rozier, Clifford Reese, Brian Rödl, Henrik Phelps, Derrick Salvadori, Kevin Harris, Kenny Cherry, Scott Sullivan, Pat Wenstrom, Matt Team UNC Opponents 1991-92 Overall: 23-10, ACC: Player Davis, Hubert Lynch, George Montross, Eric Reese, Brian Phelps, Derrick Salvadori, Kevin Sullivan, Pat Lynch, George Montross, Eric Reese, Brian Phelps, Derrick Salvadori, Kevin Sullivan, Pat Rödl, Henrik Williams, Donald Wenstrom, Matt Smith, Larry Stephenson, Travis Cherry, Scott Burgess, Jason	10-4 (2nd), Ni GP 35 35 35 35 35 35 36 37 35 36 37 37 37 37 37 37 37 37 37 37 37 37 37	CAA Final Four, No. 4 FG 206-455 161-309 172-329 175-325 91-199 81-138 64-136 56-105 46-81 25-51 18-35 14-42 10-14 10-23 5-15 1134-2257 974-2329 CAA Sweet 16, No. 18 FG 241-474 192-356 140-244 120-245 106-265 73-134 63-133 39-73 26-69 29-52 4-9 3-3	in medi FG% .453 .521 .523 .538 .457 .471 .533 .568 .490 .514 .333 .714 .435 .333 .502 .418 .508 .539 .574 .490 .400 .545 .490 .400 .545 .490 .400 .545 .490 .400 .545 .490 .400 .546 .490 .490 .400 .546 .490 .490 .490 .490 .490 .490 .490 .490	a and coacl 3FG 67-196 64-131 7-10 5-19 26-63 0-0 0-0 3-5 12-27 2-9 0-0 4-17 1-1 1-5 0-0 192-483 197-622 iia and No. 1 3FG 85-198 1-8 0-0 16-51 17-60 7-30 8-23 9-31 0-0 0-0	nes' polls 3FG% .342 .489 .700 .263 .413600 .444 .222 .235 1.00 .200 .398 .317 12 in coa 3FG% .429 .125314 .283 .348 .290	FT 111-138 81-97 85-135 65-85 79-109 41-67 39-69 18-33 23-37 16-21 12-19 8-11 9-13 13-20 7-12 607-866 362-568 ches' polls FT 140-169 74-114 68-109 59-76 74-104 49-66 38-47 15-27 4-7 6-12 2-2 0.0	FT% .804 .835 .630 .765 .725 .612 .565 .545 .622 .762 .632 .727 .692 .650 .583 .701 .637 FT% .828 .649 .624 .776 .712 .809 .556 .571 .500 .100 .000	REB 232 85 258 231 62 148 101 54 53 33 27 21 8 8 22 21 99 1455 1225 REB 76 291 218 125 115 121 91 49 19 40 10 11 55 7	AVG 6.6 2.4 7.4 6.6 1.8 4.2 3.0 1.6 1.5 1.1 0.9 0.8 0.4 0.6 35.0 41.6 35.0 41.6 35.0 3.9 3.5 3.7 2.8 1.5 0.7 1.3 0.9 0.9 0.9 0.9 0.9 0.9 0.9 0.9 0.9 0.9	PF 103 35 91 38 51 79 41 14 39 30 13 14 2 18 6	A 131 66 41 47 207 11 18 17 62 58 0 12 11 18 0 699 519 A 52 86 18 70 207 11 18 17 62 58 0 12 11 18 17 18 17 18 18 18 18 18 18 18 18 18 18	T0 102 37 86 60 76 32 30 20 5 18 56 5 10 6 6 35 77 7 47 47 47 111 32 54 38 8 17 10 8 8 8 2	17 9 15 35 1 30 17 2 6 3 8 0 1 1 3 1 1 3 1 1 1 3 1 1 1 1 1 1 1 1 1 1 1 1 1	\$T 70 30 49 41 38 6 12 9 13 37 7 5 6 1 1 315 270 \$T 42 666 17 15 78 6 6 19 27 4 3 3 0 1 1	PTS 590 467 436 420 287 203 167 133 127 68 48 40 30 34 17 2507 PTS 707 459 348 315 303 195 171 101 65 64 10 6	AVG 16.9 13.3 12.5 5.8 4.9 4.0 3.6 2.3 1.5 1.5 1.0 0.7 87.6 71.6 AVG 21.4 13.9 9.8 9.2 5.9 9.2 11.2 1.0 9.2 1.0 1.0 1.0 1.0 1.0 1.0 1.0 1.0 1.0 1.0
Overall: 29-6, ACC: 1 Player Fox, Rick Davis, Hubert Lynch, George Chilcutt, Pete Rice, King Montross, Eric Rozier, Clifford Reese, Brian Rödl, Henrik Phelps, Derrick Salvadori, Kevin Harris, Kenny Cherry, Scott Sullivan, Pat Wenstrom, Matt Team UNC Opponents 1991-92 Overall: 23-10, ACC: Player Davis, Hubert Lynch, George Montross, Eric Reese, Brian Phelps, Derrick Salvadori, Kevin Sullivan, Pat Williams, Donald Wenstrom, Matt Smith, Larry Stephenson, Travis Cherry, Scott Burgess, Jason Team	10-4 (2nd), Ni GP 35 35 35 35 35 35 35 35 35 36 37 37 37 37 37 37 37 37 37 37 37 37 37	CAA Final Four, No. 4 FG 206-455 161-309 172-329 175-325 91-199 81-138 64-136 56-105 46-81 25-51 18-35 14-42 10-14 10-23 5-15 CAA Sweet 16, No. 18 FG 241-474 192-356 140-244 120-245 106-265 73-134 63-133 39-73 26-69 29-52 4-9 3-3 3-19 0-4	in medi FG% .453 .521 .523 .538 .457 .587 .471 .533 .714 .435 .333 .714 .435 .333 .502 .418 .508 .539 .574 .490 .545 .490 .545 .490 .545 .574 .490 .545 .474 .534 .377 .558 .474 .534 .377 .558 .474 .534 .568 .490 .514 .568 .568 .568 .568 .568 .568 .568 .568	a and coacl 3FG 67-196 64-131 7-10 5-19 26-63 0-0 0-0 3-5 12-27 2-9 0-0 4-17 1-1 1-5 0-0 192-483 197-622 lia and No. 1 3FG 85-198 1-8 0-0 16-51 17-60 0-0 7-30 8-23 9-31 0-0 0-0 0-0 0-0	.314 .233 .348 .349 .700 .263 .413 .413 .413 .222 .235 1.000 .200 .200 .200 .201 .202 .235 1.200 .203 .317	FT 111-138 81-97 85-135 65-85 79-109 41-67 39-69 18-33 23-37 16-21 12-19 8-11 9-13 13-20 7-12 607-866 362-568 ches' polls FT 140-169 74-114 68-109 59-76 74-104 49-66 38-47 15-27 6-12 2-2 0.0 4-9 1-4	FT% .804 .835 .630 .765 .725 .612 .565 .545 .622 .762 .632 .727 .692 .650 .583 .701 .637 FT% .828 .649 .624 .776 .712 .742 .809 .556 .571 .500 .1.00 .000 .444	REB 232 85 258 231 62 148 101 54 53 33 27 21 8 22 21 99 1455 1225 REB 76 291 218 125 115 121 91 49 19 40 10 1 15 7	AVG 6.6 2.4 7.4 6.6 1.8 4.2 3.0 1.6 1.5 1.1 0.9 0.8 0.4 0.6 0.9 41.6 35.0 8.8 7.0 3.9 3.5 3.7 2.8 1.3 0.7 1.3 0.9 0.1 0.0 0.5	PF 103 35 91 38 51 79 41 14 2 18 6 6 574 708 FF 42 105 112 45 75 72 51 45 12 21 3 0 10 5	A 131 666 41 47 207 11 18 17 62 58 0 12 11 18 0 699 519 699 519 699 11 45 84 18 70 207 11 45 84 18 12 2 0 8 3	70 102 37 86 60 76 32 30 20 5 18 5 10 6 3 3 5 66 635 77 47 81 111 32 54 38 17 10 111 111 132 54 88 17 10 10 10 10 10 10 10 10 10 10 10 10 10	17 9 15 35 1 30 17 2 6 3 8 0 1 1 3 1 1 2 6 6 3 8 0 1 1 1 1 1 1 1 1 1 1 1 1 1	\$T 70 30 49 41 38 6 12 9 13 27 1 7 5 6 11 270 \$T 42 666 17 15 78 6 19 27 4 3 3 0 1 1 4	PTS 590 467 436 420 287 203 167 133 127 68 48 40 30 34 17 2507 PTS 707 459 348 315 5171 101 65 64 10 66 11 1	AVG 16.9 13.3 12.5 5.8 4.9 4.0 0.7 87.6 71.6 AVG 21.4 13.9 11.2 5.9 8.2 2.1 1.5 5.3 3.6 2.3 3.6 2.3 3.6 7.1 5.5 1.5 5.5 1.5 7.1 5.6 7.1 6.7 6.7 6.7 6.7 6.7 6.7 6.7 6.7 6.7 6.7
Overall: 29-6, ACC: 1 Player Fox, Rick Davis, Hubert Lynch, George Chilcutt, Pete Rice, King Montross, Eric Rozier, Clifford Reese, Brian Rödl, Henrik Phelps, Derrick Salvadori, Kevin Harris, Kenny Cherry, Scott Sullivan, Pat Wenstrom, Matt Team UNC Opponents 1991-92 Overall: 23-10, ACC: Player Davis, Hubert Lynch, George Montross, Eric Reese, Brian Phelps, Derrick Salvadori, Kevin Sullivan, Pat Lynch, George Montross, Eric Reese, Brian Phelps, Derrick Salvadori, Kevin Sullivan, Pat Rödl, Henrik Williams, Donald Wenstrom, Matt Smith, Larry Stephenson, Travis Cherry, Scott Burgess, Jason	10-4 (2nd), Ni GP 35 35 35 35 35 35 35 35 35 36 37 37 37 37 37 37 37 37 37 37 37 37 37	CAA Final Four, No. 4 FG 206-455 161-309 172-329 175-325 91-199 81-138 64-136 56-105 46-81 25-51 18-35 14-42 10-14 10-23 5-15 1134-2257 974-2329 CAA Sweet 16, No. 18 FG 241-474 192-356 140-244 120-245 106-265 73-134 63-133 39-73 26-69 29-52 4-9 3-33 3-19	in medi FG% .453 .521 .523 .538 .457 .587 .471 .533 .568 .490 .514 .333 .714 .435 .333 .502 .418 .508 .539 .574 .490 .545 .598 .574 .490 .514 .534 .490 .515 .538 .490 .516 .539 .574 .490 .516 .539 .539 .574 .490 .516 .539 .539 .539 .549 .558 .568 .568 .568 .568 .568 .568 .568	a and coacl 3FG 67-196 64-131 7-10 5-19 26-63 0-0 0-0 3-5 12-27 2-9 0-0 4-17 1-1 1-5 0-0 192-483 197-622 lia and No. 3FG 85-198 1-8 0-0 16-51 17-60 0-0 7-30 8-23 9-31 0-0 0-0 1-6 0-0	nes' polls 3FG% .342 .489 .700 .263 .413600 .444 .222235 1.00 .200398 .317 12 in coa 3FG% .425314 .283314 .283 .348 .290167	FT 111-138 81-97 85-135 65-85 79-109 41-67 39-69 18-33 23-37 16-21 12-19 8-11 9-13 13-20 7-12 607-866 362-568 ches' polls FT 140-169 74-114 68-109 59-76 74-104 49-66 38-47 15-27 4-7 6-12 2-2 0.0 4-9	FT% .804 .835 .630 .765 .725 .612 .565 .545 .622 .762 .632 .727 .692 .650 .583 .701 .637 FT% .828 .649 .624 .776 .712 .742 .809 .556 .571 .500 1.000 .000	REB 232 85 258 231 62 148 101 54 53 33 27 21 8 8 22 21 99 1455 1225 REB 76 291 218 125 115 121 91 49 19 40 10 11 55 7	AVG 6.6 2.4 7.4 6.6 1.8 4.2 3.0 1.6 1.5 1.1 0.9 0.8 0.4 0.6 0.9 41.6 35.0 AVG 2.3 8.8 7.0 3.9 3.5 3.7 2.8 1.5 0.7 1.3 0.9 0.1 1.0	PF 103 35 91 38 51 79 41 14 39 30 13 14 2 18 6 574 708 PF 42 105 112 45 75 72 51 145 12 21 3 0 10	A 131 666 41 17 62 58 0 12 11 18 0 699 519 A 52 866 18 70 207 11 45 84 18 12 2 0 8	T0 102 37 86 60 76 32 30 20 5 18 56 5 10 6 6 35 77 7 47 47 47 111 32 54 38 8 17 10 8 8 8 2	17 9 15 30 17 2 6 3 8 0 1 1 3 1 1 3 1 1 3 1 1 1 1 1 1 1 1 1 1 1 1 1	\$T 70 30 49 41 38 6 12 9 13 277 1 7 5 6 1 1	PTS 590 467 436 420 287 203 167 133 127 68 48 40 30 34 17 2507 PTS 707 459 348 315 303 195 171 101 65 64 10 6 11	AVG 16.9 13.3 12.5 12.0 8.2 5.8 4.9 4.0 3.6 2.3 1.5 1.5 1.0 0.7

1992-93																	
	1-2 (1st),	, NCAA Champions, No. 4				hes' polls											
Player	GP	FG	FG%	3FG	3FG%	FT	FT%		REB	AVG	PF	Α	TO	BL	ST	PTS	AVG
Montross, Eric	38	222-361	.615	0-0		156-228	.684		290	7.6	113	28	66	47	22	600	15.8
Lynch, George	38	235-469	.501	2-11	.182	88-132	.667		365	9.6	85	72	89 39	21	89	560	14.7
Williams, Donald Reese, Brian	37 35	174-380 152-300	.458	83-199 22-60	.417 .367	97-117 72-104	.829 .692		71 125	1.9 3.6	52 34	46 83	82	7	38 24	528 398	14.3 11.4
Phelps, Derrick	36	111-243	.457	15-48	.313	56-83	.675		157	4.4	68	196	110	3	82	293	8.1
Sullivan, Pat	38	88-170	.518	9-30	.300	60-76	.789		92	2.4	43	51	35	2	26	245	6.4
Salvadori, Kevin	38	66-144	.458	0-0	.500	38-54	.704		138	3.6	79	12	24	45	7	170	4.5
Rödl, Henrik	38	58-117	.496	22-62	.355	25-38	.658		57	1.5	50	136	60	10	39	163	4.3
Wenstrom, Matt	33	34-61	.557	0-1	.000	16-27	.593		47	1.4	17	7	13	6	1	84	2.5
Cherry, Scott	33	20-33	.606	4-8	.500	25-35	.714		23	0.7	15	30	21	1	9	69	2.1
Davis, Larry	21	14-40	.350	2-9	.222	14-23	.609		16	0.8	4	4	5	0	6	44	2.1
Geth, Ed	21	16-25	.640	0-0	_	12-17	.706		28	1.3	14	0	7	0	4	44	2.1
Calabria, Dante	35	24-52	.462	9-23	.391	7-9	.778		27	0.8	26	29	21	1	9	64	1.8
Stephenson, Travis	21	5-11	.455	0-1	.000	0-0	.000		6	0.3	1	3	4	0	0	10	0.5
Landry, Pearce	1	0-1	.000	0-0		0-0	.000		1	1.0	1	1	0	0	1	0	0.0
Team									118				5				
UNC	38 38	1219-2407 978-2370	.506 .413	168-452 235-716	.372 .328	666-943 405-603	.706 .672		1561 1222	41.1 32.2	602 750	698 536	581 686	145 138	357 273	3272 2596	86.1 68.3
Opponents	30	370-2370	.413	233-710	.320	400-003	.072		1222	32.2	750	330	000	130	2/3	2330	00.3
1993-94	I E (2nd)	NCAA 2nd round No. 1	in mod	io and No. (in cooo	hoe' nolle											
· ·	1-5 (2110) P-GS), NCAA 2nd round, No. 1 FG	FG%	ia aliu No. s 3FG	3FG%	iles polis FT	FT%		REB	AVG	PF	Α	TO	BL	ST	PTS	AVG
Player G Williams, Donald	26	127-301	.422	42-124	.339	77-100	.770		62	2.4	29	56	37	2	31 27	373	14.3
Montross, Eric	35	183-327	.560	0-0	.555	110-197	.558		285	8.1	104	29	66	62	18	476	13.6
Stackhouse, Jerry	35	138-296	.466	2-20	.100	150-205	.732		176	5.0	55	69	87	17	42	428	12.2
Wallace, Rasheed	35	139-230	.604	0-1	.000	55-91	.604		232	6.6	81	18	49	63	24	333	9.5
Phelps, Derrick	33	97-198	.490	25-66	.379	86-115	.748		127	3.8	61	176	78	2	60	305	9.2
Calabria, Dante	35	93-216	.431	41-118	.347	55-76	.724		103	2.9	72	84	44	2	37	282	8.1
Reese, Brian	34	107-219	.489	6-32	.188	47-92	.511		132	3.9	47	96	77	4	22	267	7.9
Salvadori, Kevin	35	102-183	.557	0-0	_	37-56	.661		205	5.9	75	17	34	58	16	241	6.9
McInnis, Jeff	35	70-153	.458	27-65	.415	30-47	.638		58	1.7	31	85	50	0	26	197	5.6
Davis, Larry	17	14-21	.667	0-2	.000	12-15	.800		12	0.7	3	8	4	0	5	40	2.4
Zwikker, Serge	19	11-21	.524	0-0	_	6-8	.750		13	0.7	12	1	1	8	4	28	1.5
Landry, Pearce	21	10-23	.435	1-9	.111	5-6	.833		6	0.3	9	10	1	1	4	26	1.2
Team									120				4				
UNC Opponents	35 35	1091-2188 923-2336	.499 .395	144-437 273-802	.330	670-1008	.665		1531	43.7	579	649	532	219	285	2996	85.6
		t), NCAA Final 4, No. 4 in		and No. 3 i	n coache		.651		1234 RFR	35.3	791 PF	498 A	549 TO	134 RI	261 ST	2533 PTS	72.4 AVG
Overall: 28-6, ACC: 12 Player G Stackhouse, Jerry Wallace, Rasheed Williams, Donald McInnis, Jeff Calabria, Dante Landry, Pearce Zwikker, Serge Sullivan, Pat Geth, Ed Williams, Shammond McNairy, Charlie Lynn, Clyde Neal, David Barnes, Octavus	2-4 (T-1s) P-GS 34 34 34 34 33 34 13 17 29 12 12 11 5	tt), NCAA Final 4, No. 4 in FG 215-416 238-364 189-442 155-316 120-237 44-97 39-80 9-17 15-28 12-31 6-12 1-8 1-4 0-3	1 media FG% .517 .654 .428 .491 .506 .454 .488 .529 .536 .387 .500 .125 .250				.651 FT% .712 .631 .629 .667 .719 .815 .677 .750 .273 .857 .000 .500		REB 280 279 100 138 159 55 102 18 24 12 8 2 3 0	8.2 8.2 2.9 4.1 4.8 1.6 3.0 1.4 1.4 0.7 0.2 0.3	PF 74 95 37 74 67 48 40 9 7 1 2	## A 93 35 82 180 88 54 10 6 1 20 3 3 3 1 0 0	70 111 52 39 72 60 38 12 8 11 22 4 2	134 59 93 3 0 4 2 14 1 0 0 0	\$T 50 17 24 44 38 15 5 2 3 7 1 3 2 0	PTS 652 566 420 347 133 99 28 33 48 12 4 0	AVG 19.2 16.6 15.5 12.4 10.5 3.9 2.9 2.2 1.9 1.7 1.0 0.3 0.3
Overall: 28-6, ACC: 12 Player G Stackhouse, Jerry Wallace, Rasheed Williams, Donald McInnis, Jeff Calabria, Dante Landry, Pearce Zwikker, Serge Sullivan, Pat Geth, Ed Williams, Shammond McNairy, Charlie Lynn, Clyde Neal, David Barnes, Octavus Team UNC	P-GS 34 34 34 34 33 34 34 31 17 29 12 12 11 5	FG 215-416 238-364 189-442 155-316 120-237 44-97 39-80 9-17 15-28 12-31 6-12 1-8 1-4 0-3	FG% .517 .654 .428 .491 .506 .454 .488 .529 .536 .387 .500 .125 .250 .000 .508	and No. 3 i 3FG 37-90 1-3 87-218 44-112 66-133 23-58 0-0 1-5 0-0 6-20 0-0 1-6 0-2 0-1	n coache 3FG% .411 .333 .399 .393 .496 .397 .200 .167 .000 .000	s' polls FT 185-260 89-141 61-97 66-99 41-57 22-27 21-31 9-12 3-11 18-21 0-3 1-2 0-0	FT% .712 .631 .629 .667 .719 .815 .677 .750 .273 .857 .000 .500 .000		REB 280 279 100 138 159 55 102 18 24 12 8 2 3 0 0 110 1290	AVG 8.2 2.9 4.1 4.8 1.6 3.0 1.4 1.4 0.7 0.2 0.3 0.0	PF 74 95 37 74 67 48 40 9 7 9 6 7 1 2 2	88 54 10 6 1 20 3 1 0	70 111 52 39 72 60 38 12 8 11 22 4 2 1 0 5 437	BL 59 93 3 0 4 2 14 1 1 0 0 0	\$T 50 17 24 44 38 15 5 2 3 7 1 3 2 0	PTS 652 566 526 420 347 133 99 28 33 48 12 4 3 0	AVG 19.2 16.6 15.5 12.4 10.5 3.9 2.9 2.2 1.9 1.7 1.0 0.3 0.3
Overall: 28-6, ACC: 12 Player G Stackhouse, Jerry Wallace, Rasheed Williams, Donald McInnis, Jeff Calabria, Dante Landry, Pearce Zwikker, Serge Sullivan, Pat Geth, Ed Williams, Shammond McNairy, Charlie Lynn, Clyde Neal, David Barnes, Octavus Team	P-GS 34 34 34 34 34 33 33 34 34 13 17 29 12 12 11 5	FG 215-416 238-364 189-442 155-316 120-237 44-97 39-80 9-17 15-28 12-31 6-12 1-8 1-4 0-3	FG% .517 .654 .428 .491 .506 .454 .488 .529 .536 .387 .500 .125 .250 .000 .508	and No. 3 i 3FG 37-90 1-3 87-218 44-112 66-133 23-58 0-0 1-5 0-0 6-20 0-0 1-6 0-2 0-1	n coache 3FG% .411 .333 .399 .393 .496 .397 — .200 — .300 — .167 .000	s' polls FT 185-260 89-141 61-97 66-99 41-57 22-27 21-31 9-12 3-11 18-21 0-3 1-2 0-0	FT% .712 .631 .629 .667 .719 .815 .677 .750 .273 .857 .000 .500 .000		REB 280 279 100 138 159 55 102 18 24 12 8 2 3 0 110	AVG 8.2 8.2 2.9 4.1 4.8 1.6 3.0 1.4 1.4 0.7 0.2 0.3	PF 74 95 37 74 67 48 40 9 7 9 6 7 1 2	88 54 10 6 1 20 3 3 1 0	70 111 52 39 72 60 38 12 8 11 22 4 2 1	BL 59 93 3 0 4 2 14 1 0 0 0 0 0 0	\$T 50 17 24 44 38 15 5 2 3 7 1 3 2 0	PTS 652 566 526 420 347 133 99 28 33 48 12 4 3 0	AVG 19.2 16.6 15.5 12.4 10.5 3.9 2.9 2.2 1.9 1.7 1.0 0.3 0.0
Overall: 28-6, ACC: 12 Player G Stackhouse, Jerry Wallace, Rasheed Williams, Donald McInnis, Jeff Calabria, Dante Landry, Pearce Zwikker, Serge Sullivan, Pat Geth, Ed Williams, Shammond McNairy, Charlie Lynn, Clyde Neal, David Barnes, Octavus Team UNC Opponents 1995-96	P-GS 34 34 34 33 34 33 37 34 34 35 37 37 37 37 37 37 37 37 37 37 37 37 37	FG 215-416 238-364 189-442 155-316 120-237 44-97 39-80 9-17 15-28 12-31 6-12 1-8 1-4 0-3	FG% .517 .654 .428 .491 .506 .454 .488 .529 .536 .387 .500 .125 .250 .000 .508 .413	and No. 3 i 3FG 37-90 1-3 87-218 44-112 66-133 23-58 0-0 1-5 0-0 6-20 0-0 1-6 0-2 0-1 266-648 299-879	n coache 3FG% .411 .333 .399 .393 .496 .200 .000 .300 .167 .000 .000 .410 .340	s' polls FT 185-260 89-141 61-97 66-99 41-57 22-27 21-31 9-12 3-11 18-21 0-3 1-2 1-2 0-0	FT% .712 .631 .629 .667 .719 .815 .677 .750 .273 .857 .000 .500 .500 .000		REB 280 279 100 138 159 55 102 18 24 12 8 2 3 0 0 110 1290	AVG 8.2 2.9 4.1 4.8 1.6 3.0 1.4 1.4 0.7 0.2 0.3 0.0	PF 74 95 37 74 67 48 40 9 7 9 6 7 1 2 2	88 54 10 6 1 20 3 1 0	70 111 52 39 72 60 38 12 8 11 22 4 2 1 0 5 437	BL 59 93 3 0 4 2 14 1 1 0 0 0	\$T 50 17 24 44 38 15 5 2 3 7 1 3 2 0	PTS 652 566 526 420 347 133 99 28 33 48 12 4 3 0	AVG 19.2 16.6 15.5 12.4 10.5 3.9 2.9 2.2 1.9 1.7 1.0 0.3 0.3
Overall: 28-6, ACC: 12 Player G Stackhouse, Jerry Wallace, Rasheed Williams, Donald McInnis, Jeff Calabria, Dante Landry, Pearce Zwikker, Serge Sullivan, Pat Geth, Ed Williams, Shammond McNairy, Charlie Lynn, Clyde Neal, David Barnes, Octavus Team UNC Opponents 1995-96 Overall: 21-11, ACC:	P-GS 34 34 34 34 33 34 31 37 29 12 12 11 5	FG 215-416 238-364 189-442 155-316 120-237 44-97 39-80 9-17 15-28 12-31 6-12 1-8 1-4 0-3 1044-2055 960-2326 d), NCAA 2nd round, No. 2	FG% .517 .654 .428 .491 .506 .454 .488 .529 .536 .387 .500 .125 .250 .000 .508 .413	and No. 3 i 3FG 37-90 1-3 87-218 44-112 66-133 23-58 0-0 1-5 0-0 0-0 1-6 0-2 0-1 266-648 299-879	n coache 3FG% .411 .333 .399 .393 .496 .397 .200 .167 .000 .000 .410 .340	s' polls FT 185-260 89-141 61-97 66-99 41-57 22-27 21-31 9-12 3-11 18-21 0-3 1-2 1-2 0-0 517-763 297-423	FT% .712 .631 .629 .667 .719 .815 .677 .750 .273 .857 .000 .500 .500 .000		REB 280 279 100 138 159 55 102 18 24 12 8 2 3 0 110 1290 1230	AVG 8.2 8.2 2.9 4.1 4.8 1.6 3.0 1.4 1.4 0.7 0.2 0.3 0.0	PF 74 95 37 74 48 40 9 7 7 1 2 2 476 652	88 54 10 6 1 20 3 3 1 0	70 111 52 39 72 60 38 12 8 11 22 4 2 1 0 5 437 434	BL 59 93 3 0 4 4 2 14 1 1 0 0 0 0 0 1777 95	\$T 50 17 24 44 38 15 5 2 3 7 7 1 3 2 0 0 211 226	PTS 652 566 526 420 347 133 999 28 33 48 12 4 2516	AVG 19.2 16.6 15.5 12.4 10.5 3.9 2.9 2.2 1.7 1.0 0.3 0.3
Overall: 28-6, ACC: 12 Player G Stackhouse, Jerry Wallace, Rasheed Williams, Donald McInnis, Jeff Calabria, Dante Landry, Pearce Zwikker, Serge Sullivan, Pat Geth, Ed Williams, Shammond McNairy, Charlie Lynn, Clyde Neal, David Barnes, Octavus Team UNC Opponents 1995-96 Overall: 21-11, ACC: 19 Player	P-GS 34 34 34 34 33 34 13 17 29 12 12 11 5 34 34 10-6 (3rd GP	FG 215-416 238-364 189-442 155-316 120-237 44-97 39-80 9-17 15-28 12-31 6-12 1-8 1-4 0-3 1044-2055 960-2326	FG% .517 .654 .428 .491 .506 .454 .488 .529 .536 .387 .500 .125 .250 .000 .125 .250 .508 .413	and No. 3 i 3FG 37-90 1-3 87-218 44-112 66-133 23-58 0-0 1-5 0-0 6-20 0-0 1-6 0-2 0-1 266-648 299-879 edia and No 3FG	n coache 3FG% .411 .333 .399 .393 .496 .397 .200167 .000 .000 .410 .340	s' polls FT 185-260 89-141 61-97 66-99 41-57 22-27 21-31 9-12 3-11 18-21 0-3 1-2 0-0 517-763 297-423	FT% .712 .631 .629 .667 .719 .815 .677 .750 .273 .857 .000 .500 .500 .000		REB 280 279 100 138 55 102 18 24 12 3 3 0 110 1290 1230	AVG 8.2 2.9 4.1 4.8 1.6 3.0 1.4 1.4 0.4 0.7 0.2 0.3 0.0	PF 74 95 37 74 67 48 40 9 7 1 2 476 652	A 93 35 82 180 6 10 6 1 20 3 3 1 0 576 503	70 111 52 39 72 60 38 12 8 11 22 4 2 1 0 5 437 434	BL 59 93 3 0 4 4 2 14 1 1 0 0 0 0 0 0 0 0 BL	\$T 50 17 24 44 44 38 15 5 2 3 3 2 0 0 211 226 \$T	PTS 652 566 526 420 347 133 99 28 33 48 42 4 2516 PTS	AVG 19.2 16.6 15.5 12.4 10.5 3.9 2.9 2.2 1.9 1.7 1.0 0.3 0.3 0.0 84.4 74.0
Overall: 28-6, ACC: 12 Player G Stackhouse, Jerry Wallace, Rasheed Williams, Donald McInnis, Jeff Calabria, Dante Landry, Pearce Zwikker, Serge Sullivan, Pat Geth, Ed Williams, Shammond McNairy, Charlie Lynn, Clyde Neal, David Barnes, Octavus Team UNC Opponents 1995-96 Overall: 21-11, ACC: Player McInnis, Jeff	P-GS 34 34 34 34 34 33 34 13 17 29 12 11 5 34 34 34 34 34 34 34 34 34 34 34 34 34	FG 215-416 238-364 189-442 155-316 120-237 44-97 39-80 9-17 15-28 12-31 6-12 1-8 1-4 0-3 1044-2055 960-2326 d), NCAA 2nd round, No. FG 178-409	FG% .517 .654 .428 .491 .506 .454 .488 .529 .536 .387 .500 .125 .250 .000 .508 .413	and No. 3 i 3FG 37-90 1-3 87-218 44-112 66-133 23-58 0-0 1-5 0-0 6-20 0-0 1-6 0-2 0-1 266-648 299-879 edia and No 3FG 67-171	n coache 3FG% .411 .333 .399 .393 .496 .397200167 .000 .000 .410 .340 . 24 in c 3FG% .392	s' polls FT 185-260 89-141 61-97 66-99 41-57 22-27 21-31 9-12 3-11 18-21 0-3 1-2 1-2 0-0 517-763 297-423 oaches' polls	FT% .712 .631 .629 .667 .719 .815 .677 .750 .273 .857 .000 .500 .500 .000	17 6	REB 280 279 100 138 159 55 102 8 24 12 8 2 3 0 110 1290 1230 EFF REB 84 81	AVG 8.2 8.2 2.9 4.1 4.8 1.6 3.0 1.4 0.4 0.7 0.2 0.3 0.0	PF 74 95 37 74 67 48 40 9 6 7 1 2 476 652	A 93 35 82 180 88 54 10 6 1 20 3 3 1 0 576 503	70 111 52 39 72 60 38 12 8 11 22 4 2 1 0 5 434 434	BL 59 93 3 0 4 2 14 1 1 0 0 0 0 0 0 0 0 0 0 0 0 0 0 0 0	\$T 50 17 24 44 38 15 5 2 3 7 1 226 \$T 38	PTS 652 566 526 420 347 133 99 28 48 12 4 3 0 2871 2516	AVG 19.2 16.6 15.5 12.4 10.5 3.9 2.9 2.9 1.7 1.0 0.3 0.3 0.0
Overall: 28-6, ACC: 12 Player G Stackhouse, Jerry Wallace, Rasheed Williams, Donald McInnis, Jeff Calabria, Dante Landry, Pearce Zwikker, Serge Sullivan, Pat Geth, Ed Williams, Shammond McNairy, Charlie Lynn, Clyde Neal, David Barnes, Octavus Team UNC Opponents 1995-96 Overall: 21-11, ACC: Player McInnis, Jeff Jamison, Antawn	P-GS 34 34 34 34 33 34 13 17 29 12 12 12 11 5	FG 215-416 238-364 189-442 155-316 120-237 44-97 39-80 9-17 15-28 12-31 6-12 1-8 1-4 0-3 1044-2055 960-2326 4), NCAA 2nd round, No. FG 178-409 201-322	FG% .517 .654 .428 .491 .506 .454 .488 .529 .536 .387 .500 .125 .250 .000 .508 .413 .413	and No. 3 i 3FG 37-90 1-3 87-218 44-112 66-133 23-58 0-0 1-5 0-0 6-20 0-0 1-6 0-2 0-1 266-648 299-879 edia and No 3FG 67-171 0-1	n coache 3FG% .411 .333 .399 .393 .496 .397200300167 .000 .000 .410 .340 .24 in c 3FG% .392 .000	s' polls FT 185-260 89-141 61-97 66-99 41-57 22-27 21-31 9-12 3-11 18-21 0-3 1-2 1-2 0-0 517-763 297-423 oaches' polls FT 88-110 82-156	FT% .712 .631 .629 .667 .719 .815 .677 .750 .273 .857 .000 .500 .000 .678 .702	17 6 119 19	REB 280 279 100 138 159 55 102 18 24 12 8 2 3 3 0 110 1290 1230 EFF REB 64 81 200 309	AVG 8.2 2.9 4.1 4.8 1.6 3.0 1.4 0.7 0.2 0.3 0.0 37.9 36.2 AVG 2.6 9.7	PF 74 95 37 74 67 48 40 9 7 7 1 2 476 652 PF 72 69	A 93 35 82 180 88 54 10 6 1 20 3 3 1 0 576 503	70 111 52 39 72 60 38 12 8 11 22 4 4 2 2 1 0 5 437 434	BL 59 93 3 0 4 2 14 1 1 0 0 0 0 0 0 1777 95 BL 0 33	\$T 50 17 24 44 44 38 15 5 2 2 3 3 7 1 1 3 2 2 20 \$T 38 25	PTS 652 566 420 347 133 99 28 48 12 4 3 0 PTS 511 484	AVG 19.2 16.6 15.5 12.4 10.5 3.9 2.9 2.2 1.9 1.7 1.0 0.3 0.0 84.4 74.0
Overall: 28-6, ACC: 12 Player G Stackhouse, Jerry Wallace, Rasheed Williams, Donald McInnis, Jeff Calabria, Dante Landry, Pearce Zwikker, Serge Sullivan, Pat Geth, Ed Williams, Shammond McNairy, Charlie Lynn, Clyde Neal, David Barnes, Octavus Team UNC Opponents 1995-96 Overall: 21-11, ACC: Player McInnis, Jeff Jamison, Antawn Calabria, Dante	P-GS 34 34 34 34 33 34 33 34 17 29 12 11 5 34 34 34 34 34 34 32 32	FG 215-416 238-364 189-442 155-316 120-237 44-97 39-80 9-17 15-28 12-31 6-12 1-8 1-4 0-3 1044-2055 960-2326 1), NCAA 2nd round, No. 2 FG 178-409 201-322 136-320	FG% .517 .654 .428 .491 .506 .454 .488 .529 .536 .387 .500 .125 .250 .000 .508 .413 .25 in m FG% .435 .624 .425	and No. 3 i 3FG 37-90 1-3 87-218 44-112 66-133 23-58 0-0 1-5 0-0 6-20 0-0 1-6 0-2 0-1 266-648 299-879 edia and No 3FG 67-171 77-195	n coache 3FG% .411 .333 .399 .393 .496 .397200167 .000 .000 .410 .340 .24 in c 3FG% .392 .000 .395	s' polls FT 185-260 89-141 61-97 66-99 41-57 22-27 21-31 9-12 3-11 18-21 0-3 1-2 1-2 0-0 517-763 297-423 oaches' polls FT 88-110 82-156 56-79	FT% .712 .631 .629 .667 .719 .815 .677 .750 .273 .857 .000 .500 .500 .000 .678 .702	17 6 119 19 37 10	REB 280 279 100 138 159 55 102 18 24 12 8 20 110 1290 1230 EFF REB 64 81 60 309 00 137	AVG 8.2 2.9 4.1 4.8 1.6 3.0 1.4 1.4 0.7 0.2 0.3 0.0 37.9 36.2 AVG 2.6 9.7 4.3	PF 74 95 37 74 48 40 9 7 7 1 2 476 652 PF 72 69 61	A 93 35 82 180 88 54 10 6 1 20 3 3 1 1 0 576 503	70 111 52 39 72 60 38 12 8 11 22 4 2 1 0 5 437 434	BL 59 93 3 0 4 2 144 1 1 0 0 0 0 0 177 95 BL 0 33 3 1	\$T 50 17 24 44 44 38 15 5 2 2 3 3 7 1 3 2 2 0 211 226	PTS 652 566 526 420 347 133 99 28 33 48 12 4 2516 PTS 511 484 405	AVG 19.2 16.6 15.5 12.4 10.5 3.9 2.9 2.2 1.9 1.7 1.0 0.3 0.3 0.0 84.4 74.0
Overall: 28-6, ACC: 12 Player G Stackhouse, Jerry Wallace, Rasheed Williams, Donald McInnis, Jeff Calabria, Dante Landry, Pearce Zwikker, Serge Sullivan, Pat Geth, Ed Williams, Shammond McNairy, Charlie Lynn, Clyde Neal, David Barnes, Octavus Team UNC Opponents 1995-96 Overall: 21-11, ACC: 19 Player McInnis, Jeff Jamison, Antawn Calabria, Dante Zwikker, Serge	P-GS 34 34 34 34 33 34 13 17 29 12 12 11 5 34 34 34 34 34 34 34 34 34 34 34 34 34	FG 215-416 238-364 189-442 155-316 120-237 44-97 39-80 9-17 15-28 12-31 6-12 1-8 1-4 0-3 1044-2055 960-2326 1), NCAA 2nd round, No.: FG 178-409 201-322 136-320 138-267	FG% .517 .654 .428 .491 .506 .454 .488 .529 .536 .387 .500 .125 .250 .000 .125 .435 .624 .425 .517	and No. 3 i 3FG 37-90 1-3 87-218 44-112 66-133 23-58 0-0 1-5 0-0 0-0 1-6 0-2 0-1 266-648 299-879 edia and No 3FG 67-171 0-1 77-195	n coache 3FG% .411 .333 .399 .393 .496 .397200167 .000 .000 .410 .340 .24 in c 3FG% .392 .000 .395	s' polls FT 185-260 89-141 61-97 66-99 41-57 22-27 21-31 9-12 3-11 18-21 0-3 1-2 1-2 0-0 517-763 297-423 oaches' polls FT 88-110 82-156 56-79 29-47	FT% .712 .631 .629 .667 .719 .815 .677 .750 .273 .857 .000 .500 .500 .000 .678 .702	17 6 119 19 37 10 68 13	REB 280 279 100 138 159 55 102 18 24 12 8 2 2 3 0 110 1290 1230 EF REB 64 81 69 309 200 137 80 198	AVG 8.2 2.9 4.1 4.8 1.6 3.0 1.4 1.4 0.7 0.2 0.3 0.0 37.9 36.2 AVG 2.6 9.7 4.3 6.2	PF 74 95 37 74 67 48 40 9 7 1 2 476 652 PF 72 69 61 74	88 88 88 54 10 6 1 20 3 3 1 0 576 503	70 111 52 39 72 60 38 12 8 11 22 1 0 5 4 4 2 4 4 2 7 4 4 7 8 7 7 7 7 7 7 7 7 7 7 7 7 7 7 7	BL 59 93 3 0 4 2 14 1 0 0 0 0 177 95 BL 0 33 1 49	\$T 50 17 24 44 44 5 5 2 3 3 7 7 1 3 2 0 226 \$T 38 25 32 32 3	PTS 652 566 526 420 347 133 999 28 33 48 12 4 2516 PTS 511 484 405 305	AVG 19.2 16.6 15.5 12.4 10.5 3.9 2.9 2.2 1.9 0.3 0.3 0.0 84.4 74.0 AVG 16.5 15.1 12.7 9.5
Overall: 28-6, ACC: 12 Player G Stackhouse, Jerry Wallace, Rasheed Williams, Donald McInnis, Jeff Calabria, Dante Landry, Pearce Zwikker, Serge Sullivan, Pat Geth, Ed Williams, Shammond McNairy, Charlie Lynn, Clyde Neal, David Barnes, Octavus Team UNC Opponents 1995-96 Overall: 21-11, ACC: Player McInnis, Jeff Jamison, Antawn Calabria, Dante Zwikker, Serge Williams, Shammond	P-GS 34 34 34 34 33 34 13 17 29 12 11 5 34 34 34 34 32 32 32 32 32	1044-2055 960-2326 178-409 238-364 189-442 155-316 120-237 44-97 39-80 9-17 15-28 12-31 6-12 1-8 1-4 0-3 1044-2055 960-2326 178-409 201-322 136-320 138-267 84-186	FG% .517 .654 .428 .491 .506 .454 .488 .529 .536 .387 .500 .125 .250 .000 .508 .413 .435 .624 .425 .517 .452	and No. 3 i 3FG 37-90 1-3 87-218 44-112 66-133 23-58 0-0 1-5 0-0 6-20 0-0 1-6 0-2 0-1 266-648 299-879 edia and No 3FG 67-171 0-1 77-195 0-0 46-116	n coache 3FG% .411 .333 .399 .393 .496 .397 .200167 .000 .000 .410 .340 .24 in c 3FG% .392 .000 .395397	s' polls FT 185-260 89-141 61-97 66-99 41-57 22-27 21-31 9-12 3-11 18-21 0-3 1-2 1-2 0-0 517-763 297-423 paches' polls FT 88-110 82-156 56-79 29-47 53-69	FT% .712 .631 .629 .667 .719 .815 .677 .750 .273 .857 .000 .500 .500 .000 .678 .702 FT% .800 .526 .709 .617	17 6 119 19 37 10 68 13 9 7	REB 280 279 100 138 159 55 102 8 24 12 8 2 3 0 110 1230 1230 EFF REB 64 81 80 309 300 137 80 198 82	AVG 8.2 8.2 2.9 4.1 4.8 1.6 3.0 1.4 0.4 0.7 0.2 0.3 0.0 37.9 36.2 AVG 2.6 9.7 4.3 6.2 2.6	PF 74 95 37 74 67 48 40 9 6 7 1 2 476 652 PF 72 69 61 74 44	A 93 35 82 180 88 54 10 6 6 1 20 3 3 1 0 576 503 A 170 33 135 23 65	70 111 52 39 72 60 38 11 22 4 2 1 0 5 437 434	BL 59 93 3 0 4 4 2 14 1 1 0 0 0 0 0 0 0 177 95 BL 0 333 1 49 0 0	\$T 50 17 24 44 38 15 5 2 3 7 7 1 226 \$T 38 25 32 3 3 15	PTS 652 566 526 420 347 133 99 28 48 12 4 3 0 2871 2516 PTS 511 484 405 305 267	AVG 19.2 16.6 15.5 12.4 10.5 3.9 2.9 2.2 1.9 1.7 1.0 0.3 0.0 84.4 74.0 AVG 16.5 15.1 12.7 9.5 8.3
Overall: 28-6, ACC: 12 Player G Stackhouse, Jerry Wallace, Rasheed Williams, Donald McInnis, Jeff Calabria, Dante Landry, Pearce Zwikker, Serge Sullivan, Pat Geth, Ed Williams, Shammond McNairy, Charlie Lynn, Clyde Neal, David Barnes, Octavus Team UNC Opponents 1995-96 Overall: 21-11, ACC: Player McInnis, Jeff Jamison, Antawn Calabria, Dante Zwikker, Serge Williams, Shammond Carter, Vince	P-GS 34 34 34 34 34 34 31 37 39 11 5 34 34 34 34 34 34 34 34 31 32 32 32 32 31	FG 215-416 238-364 189-442 155-316 120-237 44-97 39-80 9-17 15-28 12-31 6-12 1-8 1-4 0-3 1044-2055 960-2326 i), NCAA 2nd round, No.: FG 178-409 201-322 136-320 138-267 84-186	FG% .517 .654 .428 .491 .506 .454 .488 .529 .536 .387 .500 .000 .508 .413 .413 .525 in m FG% .425 .517 .452 .492	and No. 3 i 3FG 37-90 1-3 87-218 44-112 66-133 23-58 0-0 1-5 0-0 6-20 0-0 1-6 0-2 0-1 266-648 299-879 edia and No 3FG 67-171 77-195 0-0 46-116 19-55	n coache 3FG% .411 .333 .399 .393 .496 .397200300167 .000 .000 .410 .340 .24 in c 3FG% .392 .000 .395397 .345	s' polls FT 185-260 89-141 61-97 66-99 41-57 22-27 21-31 9-12 3-11 18-21 0-3 1-2 1-2 0-0 517-763 297-423 oaches' polls FT 88-110 82-156 56-79 29-47 53-69 31-45	FT% .712 .631 .629 .667 .719 .815 .677 .750 .273 .857 .000 .500 .500 .000 .678 .702 FT% .800 .526 .709 .617 .768	17 6 119 19 37 10 68 13 9 7 51 6	REB 280 279 100 138 159 55 102 18 24 12 8 2 2 3 3 0 110 1290 1230 EFF REB 64 81 90 309 00 137 82 58 119	AVG 8.2 2.9 4.1 4.8 1.6 3.0 1.4 0.4 0.7 0.2 0.3 0.0 37.9 36.2 AVG 2.6 9.7 4.3 6.2 2.6 3.8	PF 74 95 37 74 67 48 40 9 9 6 7 1 2 2 476 652 PF 72 69 61 74 44 57	A 93 35 82 180 88 54 10 6 1 20 3 3 1 0 0 576 503 A 170 33 135 23 65 40	70 111 52 39 72 60 38 12 8 11 22 4 2 1 0 5 437 434	BL 59 93 3 0 4 2 14 1 1 0 0 0 0 0 0 1777 95 BL 0 333 1 4 49 0 0 18	\$T 50 17 24 44 44 38 15 5 2 3 7 1 226 \$T 38 25 32 3 15 20	PTS 652 566 526 420 347 133 99 28 33 48 12 4 3 30 PTS 511 484 405 305 267 232	AVG 19.2 16.6 15.5 12.4 10.5 3.9 2.9 2.2 1.9 1.7 1.0 0.3 0.0 84.4 74.0 AVG 16.5 15.1 12.7 9.5 8.3 7.5
Overall: 28-6, ACC: 12 Player G Stackhouse, Jerry Wallace, Rasheed Williams, Donald McInnis, Jeff Calabria, Dante Landry, Pearce Zwikker, Serge Sullivan, Pat Geth, Ed Williams, Shammond McNairy, Charlie Lynn, Clyde Neal, David Barnes, Octavus Team UNC Opponents 1995-96 Overall: 21-11, ACC: 19 Player McInnis, Jeff Jamison, Antawn Calabria, Dante Zwikker, Serge Williams, Shammond Carter, Vince Okulaja, Ademola	P-GS 34 34 34 34 33 34 31 17 29 12 12 11 5 34 34 34 34 34 34 34 34 34 34 34 34 34	FG 215-416 238-364 189-442 155-316 120-237 44-97 39-80 9-17 15-28 12-31 6-12 1-8 1-4 0-3 1044-2055 960-2326 1), NCAA 2nd round, No.: FG 178-409 201-322 136-320 138-267 84-186 91-185 64-122	FG% .517 .654 .428 .491 .506 .454 .488 .529 .536 .387 .500 .125 .000 .508 .413 .413 .525 in mr FG% .435 .624 .425 .517 .452 .492 .525	and No. 3 i 3FG 37-90 1-3 87-218 44-112 66-133 23-58 0-0 1-5 0-0 6-20 0-0 1-6 0-2 0-1 266-648 299-879 edia and No 3FG 67-171 77-195 0-0 46-116 19-55 20-41	n coache 3FG% .411 .333 .399 .393 .496 .397200167 .000 .000 .410 .340 .24 in c 3FG% .392 .000 .395395397	s' polls FT 185-260 89-141 61-97 66-99 41-57 22-27 21-31 9-12 3-11 18-21 0-3 1-2 1-2 0-0 517-763 297-423 oaches' polls FT 88-110 82-156 56-79 29-47 53-69 31-45 49-66	FT% .712 .631 .629 .667 .719 .815 .677 .750 .273 .857 .000 .500 .500 .000 .678 .702 FT% .800 .526 .709 .617 .768 .689 .742	17 6 119 19 37 10 68 13 9 7 51 6 65 10	REB 280 279 100 138 159 55 102 18 24 12 8 2 3 0 110 1290 1230 EFF REB 64 81 60 309 00 137 80 198 73 82 68 119 02 167	AVG 8.2 2.9 4.1 4.8 1.6 3.0 1.4 0.7 0.2 0.3 0.0 37.9 36.2 AVG 2.6 9.7 4.3 6.2 2.6 3.8 5.2	PF 74 95 37 74 67 48 40 9 7 9 6 7 1 2 476 652 PF 72 69 61 74 44 44 57 72	A 93 35 82 180 88 54 10 6 1 20 3 3 1 1 0 0 576 503 A 170 33 135 23 65 40 69	70 111 52 39 72 60 38 12 8 11 22 4 4 2 1 0 5 437 434 7 8 59 70 40 60 60 60 60 60 60 60 60 60 60 60 60 60	BL 59 93 3 0 4 2 144 1 1 0 0 0 0 0 1777 95 BL 0 333 1 49 0 18 8	\$T 50 17 24 44 44 38 15 5 2 3 3 7 1 1 3 2 2 0 211 226 \$T 38 25 32 3 15 5 32 3 32 3 34	PTS 652 566 526 420 347 133 99 28 33 48 12 4 3 0 PTS 511 484 405 305 267 232 197	AVG 19.2 16.6 15.5 12.4 10.5 3.9 2.9 2.2 1.9 1.7 1.0 0.3 0.0 84.4 74.0 AVG 16.5 15.1 12.7 9.5 8.3 7.5 6.2
Overall: 28-6, ACC: 12 Player G Stackhouse, Jerry Wallace, Rasheed Williams, Donald McInnis, Jeff Calabria, Dante Landry, Pearce Zwikker, Serge Sullivan, Pat Geth, Ed Williams, Shammond McNairy, Charlie Lynn, Clyde Neal, David Barnes, Octavus Team UNC Opponents 1995-96 Overall: 21-11, ACC: Player McInnis, Jeff Jamison, Antawn Calabria, Dante Zwikker, Serge Williams, Shammond Carter, Vince Okulaja, Ademola McNairy, Charlie	P-GS 34 34 34 34 34 33 34 13 17 29 12 11 5 34 34 34 31 32 31 32 32 31 32 31	FG 215-416 238-364 189-442 155-316 120-237 44-97 39-80 9-17 15-28 12-31 6-12 1-8 1-4 0-3 1044-2055 960-2326 1), NCAA 2nd round, No.: FG 178-409 201-322 136-320 138-267 84-186 91-185 64-122 7-10	FG% .517 .654 .428 .491 .506 .454 .488 .529 .536 .387 .500 .125 .250 .000 .125 .435 .624 .425 .517 .452 .492 .525 .700	and No. 3 i 3FG 37-90 1-3 87-218 44-112 66-133 23-58 0-0 1-5 0-0 6-20 0-0 1-6 0-2 0-1 266-648 299-879 edia and No 3FG 67-171 77-195 0-0 46-116 19-55 20-41	n coache 3FG% .411 .333 .399 .393 .496 .397 .200167 .000 .000 .410 .340 .24 in c 3FG% .392 .000 .395397 .345 .488	s' polls FT 185-260 89-141 61-97 66-99 41-57 22-27 21-31 9-12 3-11 18-21 0-3 1-2 1-2 0-0 517-763 297-423 oaches' polls FT 88-110 82-156 56-79 29-47 53-69 31-45 49-66 11-15	FT% .712 .631 .629 .667 .719 .815 .677 .750 .273 .857 .000 .500 .500 .500 .678 .702	17 6 119 19 37 10 68 13 9 7 51 6 65 10	REB 280 279 100 138 159 55 102 18 24 12 8 2 2 3 0 110 1290 1230 EF REB 64 81 69 309 900 137 80 198 73 82 68 119 52 167 5 7	AVG 8.2 2.9 4.1 4.8 1.6 3.0 1.4 1.4 0.7 0.2 0.3 0.0 37.9 36.2 2.6 9.7 4.3 6.2 2.6 3.8 5.2 0.5	PF 74 95 37 74 48 40 9 7 1 2 2 476 652 PF 72 69 61 74 44 57 72 5	A 93 35 82 180 66 A 170 33 135 23 65 40 69 4	70 1111 52 39 72 60 38 12 8 11 22 4 2 2 1 0 5 5 437 434	BL 2 14 1 1 0 0 0 0 0 0 177 95 BL 49 0 18 8 8 0 0	\$T 50 17 24 44 44 38 15 5 2 3 7 1 3 2 0 211 226 \$T 38 2 25 32 3 15 20 34 0	PTS 652 566 526 420 347 133 99 28 33 48 12 4 3 0 2871 2516 PTS 511 484 405 305 267 232 197 25	AVG 19.2 16.6 15.5 12.4 10.5 3.9 2.9 2.2 1.7 1.0 0.3 0.3 0.0 84.4 74.0 AVG 16.5 15.1 12.7 9.5 8.3 7.5 6.2 1.7
Overall: 28-6, ACC: 12 Player G Stackhouse, Jerry Wallace, Rasheed Williams, Donald McInnis, Jeff Calabria, Dante Landry, Pearce Zwikker, Serge Sullivan, Pat Geth, Ed Williams, Shammond McNairy, Charlie Lynn, Clyde Neal, David Barnes, Octavus Team UNC Opponents 1995-96 Overall: 21-11, ACC: 19 Player McInnis, Jeff Jamison, Antawn Calabria, Dante Zwikker, Serge Williams, Shammond Carter, Vince Okulaja, Ademola McNairy, Charlie Geth, Ed	P-GS 34 34 34 34 33 34 13 17 29 12 11 5 5 34 34 34 32 32 32 32 31 32 32 32 31 32 24	FG 215-416 238-364 189-442 155-316 120-237 44-97 39-80 9-17 15-28 12-31 6-12 1-8 1-4 0-3 1044-2055 960-2326 178-409 201-322 136-320 138-267 84-186 91-185 64-122 7-10 11-27	FG% .517 .654 .428 .491 .506 .454 .488 .529 .536 .387 .500 .125 .250 .000 .508 .413 25 in m FG% .435 .624 .425 .517 .452 .492 .525 .700 .407	and No. 3 i 3FG 37-90 1-3 87-218 44-112 66-133 23-58 0-0 1-5 0-0 0-1 1-6 0-2 0-1 266-648 299-879 edia and No 3FG 67-171 0-1 77-195 0-0 46-116 19-55 20-41 0-0	n coache 3FG% .411 .333 .399 .393 .496 .397 .200167 .000 .000 .410 .340 .24 in c 3FG% .392 .000 .395397 .345 .488000	s' polls FT 185-260 89-141 61-97 66-99 41-57 22-27 21-31 9-12 3-11 18-21 0-3 1-2 1-2 0-0 517-763 297-423 paches' polls FT 88-110 82-156 56-79 29-47 53-69 31-45 49-66 11-15 7-18	FT% .712 .631 .629 .667 .719 .815 .677 .750 .273 .857 .000 .500 .500 .000 .678 .702 FT% .800 .526 .709 .617 .768 .689 .742	17 6 119 19 37 10 68 13 9 7 51 6 65 10 2	REB 280 279 100 138 159 55 102 18 24 12 2 3 100 1230 1230 1230 1230 1230 123	AVG 8.2 2.9 4.1 4.8 1.6 3.0 1.4 1.4 0.7 0.2 0.3 0.0 37.9 36.2 AVG 2.6 9.7 4.3 6.2 2.6 3.8 5.2 0.5 0.8	PF 74 95 37 74 67 48 40 9 7 1 2 476 652 PF 72 69 61 74 44 57 72 5 8	A 93 35 82 180 6 6 1 20 3 3 1 0 576 503 A 170 33 135 23 65 40 69 4 6	70 111 52 39 72 60 38 11 22 4 4 2 1 0 5 437 434 78 59 70 70 66 66 66 66 66 66 66 66 66 66 66 66 66	BL 0 0 0 0 0 177 95 BL 0 18 8 0 0 1	\$T 50 17 24 44 44 55 5 2 3 7 7 1 3 3 2 0 0 211 226 \$T 38 8 25 3 2 2 3 3 15 20 34 0 0 1	PTS 652 566 526 420 347 133 999 28 33 48 12 4 3 0 PTS 511 484 405 305 267 232 197 25 29	AVG 19.2 16.6 15.5 12.4 10.5 3.9 2.9 2.2 1.9 1.7 1.0 0.3 0.3 0.0 84.4 74.0 AVG 16.5 15.1 12.7 9.5 8.3 7.5 6.2 1.7 1.2
Overall: 28-6, ACC: 12 Player G Stackhouse, Jerry Wallace, Rasheed Williams, Donald McInnis, Jeff Calabria, Dante Landry, Pearce Zwikker, Serge Sullivan, Pat Geth, Ed Williams, Shammond McNairy, Charlie Lynn, Clyde Neal, David Barnes, Octavus Team UNC Opponents 1995-96 Overall: 21-11, ACC: Player McInnis, Jeff Jamison, Antawn Calabria, Dante Zwikker, Serge Williams, Shammond Carter, Vince Okulaja, Ademola McNairy, Charlie Geth, Ed Sullivan, Ryan	P-GS 34 34 34 34 34 33 34 34 37 39 12 12 11 5 34 34 34 31 32 32 32 32 32 31 32 31 32 15 24	## FG 215-416 238-364 189-442 155-316 120-237 44-97 39-80 9-17 15-28 12-31 6-12 1-8 1-4 0-3 1044-2055 960-2326 178-409 201-322 136-320 138-267 84-186 91-185 64-122 7-10 11-27 4-4	FG% .517 .654 .428 .491 .506 .454 .488 .529 .536 .387 .500 .125 .250 .000 .508 .413 .425 .517 .452 .492 .525 .700 .407 1.00	and No. 3 i 3FG 37-90 1-3 87-218 44-112 66-133 23-58 0-0 1-5 0-0 6-20 0-0 1-6 0-2 0-1 266-648 299-879 edia and No 3FG 67-171 0-1 77-195 0-0 46-116 19-55 20-41 0-0 0-2 3-3	n coache 3FG% .411 .333 .399 .393 .496 .397200300167 .000 .000 .340 .24 in c 3FG% .392 .000 .395395397 .345 .4880000 1.000	s' polls FT 185-260 89-141 61-97 66-99 41-57 22-27 21-31 9-12 3-11 18-21 0-3 1-2 1-2 0-0 517-763 297-423 oaches' polls FT 88-110 82-156 56-79 29-47 53-69 31-45 49-66 11-15 7-18	FT% .712 .631 .629 .667 .719 .815 .677 .750 .273 .857 .000 .500 .500 .000 .678 .702 FT% .800 .526 .709 .617 .768 .689 .742 .733 .389	17 6 119 19 37 10 68 13 9 7 51 6 65 10 2	REB 280 279 100 138 159 55 102 8 24 12 8 2 3 3 0 110 1290 1230 EFF REB 54 81 90 309 300 137 82 58 119 32 167 5 7 14 20 2 4	AVG 8.2 2.9 4.1 4.8 1.6 3.0 1.4 0.7 0.2 0.3 0.0 37.9 36.2 AVG 2.6 9.7 4.3 6.2 2.6 3.8 5.2 0.8	PF 74 95 37 74 67 48 40 9 7 9 6 7 1 2 476 652 PF 72 69 61 74 44 57 72 5 8	A 93 35 82 180 66 A 170 33 135 23 65 40 69 4	70 111 52 39 72 60 38 12 8 11 22 4 4 2 1 0 5 7 434 7 8 59 70 40 40 40 40 40 40 40 40 40 40 40 40 40	BL 59 93 3 0 0 4 2 14 1 1 0 0 0 0 0 0 1777 95 BL 0 333 1 4 49 9 0 1 18 8 8 0 0 1 0 0	\$T 50 17 24 44 38 15 5 2 3 7 1 226 \$\$ \$T 38 25 32 3 15 20 34 4 0 1 1	PTS 652 566 526 420 347 133 99 28 33 48 12 4 405 305 511 484 405 305 267 232 197 25 29 11	AVG 19.2 16.6 15.5 12.4 10.5 3.9 2.9 1.7 1.0 0.3 0.0 84.4 74.0 AVG 16.5 15.1 12.7 9.5 8.3 7.5 6.2 1.7 1.0
Overall: 28-6, ACC: 12 Player G Stackhouse, Jerry Wallace, Rasheed Williams, Donald McInnis, Jeff Calabria, Dante Landry, Pearce Zwikker, Serge Sullivan, Pat Geth, Ed Williams, Shammond McNairy, Charlie Lynn, Clyde Neal, David Barnes, Octavus Team UNC Opponents 1995-96 Overall: 21-11, ACC: Player McInnis, Jeff Jamison, Antawn Calabria, Dante Zwikker, Serge Williams, Shammond Carter, Vince Okulaja, Ademola McNairy, Charlie Geth, Ed Sullivan, Ryan Lynn, Clyde	P-GS 34 34 34 34 33 34 13 17 29 12 11 5 5 34 34 34 32 32 32 32 31 32 32 32 31 32 24	FG 215-416 238-364 189-442 155-316 120-237 44-97 39-80 9-17 15-28 12-31 6-12 1-8 1-4 0-3 1044-2055 960-2326 178-409 201-322 136-320 138-267 84-186 91-185 64-122 7-10 11-27	FG% .517 .654 .428 .491 .506 .454 .488 .529 .536 .387 .500 .125 .250 .000 .508 .413 .624 .425 .517 .452 .492 .525 .700 .407 .1.00 .250	and No. 3 i 3FG 37-90 1-3 87-218 44-112 66-133 23-58 0-0 1-5 0-0 6-20 0-0 1-6 0-2 0-1 266-648 299-879 edia and No 3FG 67-171 77-195 0-0 46-116 19-55 20-41 0-0 0-2 3-3 3-3	n coache 3F6% .411 .333 .399 .393 .496 .397200300167 .000 .000 .410 .340 .24 in c 3F6% .392 .000 .395395397	s' polls FT 185-260 89-141 61-97 66-99 41-57 22-27 21-31 9-12 3-11 18-21 0-3 1-2 1-2 0-0 517-763 297-423 oaches' polls FT 88-110 82-156 56-79 29-47 53-69 31-45 49-66 11-15 7-18	FT% .712 .631 .629 .667 .719 .815 .677 .750 .273 .857 .000 .500 .500 .000 .678 .702 FT% .880 .526 .709 .617 .768 .689 .742 .733 .389	17 6 119 19 37 10 68 13 9 7 51 6 65 10 2	REB 280 279 100 138 8 159 55 102 18 24 12 8 8 2 3 3 0 110 1290 1230 EFF REB 64 81 80 309 00 137 80 198 73 82 58 119 02 167 5 7 14 20 4 4 6	AVG 8.2 2.9 4.1 4.8 1.6 3.0 1.4 1.4 0.7 0.2 0.3 0.0 37.9 36.2 AVG 2.6 9.7 4.3 6.2 2.6 3.8 5.2 0.5 0.8	PF 74 95 37 74 67 48 40 9 7 1 2 476 652 PF 72 69 61 74 44 57 72 5 8	A 93 35 82 180 68 54 10 6 1 20 3 1 0 0 576 503 135 23 65 40 69 4 6 6 2	70 1111 52 399 72 60 38 12 8 11 22 4 4 2 2 1 0 5 437 434 70 70 40 57 70 40 60 60 60 60 70 70 70 70 70 70 70 70 70 70 70 70 70	BL 0 0 0 0 0 177 95 BL 0 18 8 0 0 1	\$T 50 17 24 44 44 38 15 5 2 3 3 7 1 1 226 \$T 38 25 32 3 15 32 3 15 3 1	PTS 652 566 526 420 347 133 999 28 33 48 12 4 3 0 PTS 511 484 405 305 267 232 197 25 29	AVG 19.2 16.6 15.5 12.4 10.5 3.9 2.9 2.2 1.9 1.7 1.0 0.3 0.0 84.4 74.0 AVG 16.5 15.1 12.7 9.5 8.3 7.5 6.2 1.7 1.2 0.7
Overall: 28-6, ACC: 12 Player G Stackhouse, Jerry Wallace, Rasheed Williams, Donald McInnis, Jeff Calabria, Dante Landry, Pearce Zwikker, Serge Sullivan, Pat Geth, Ed Williams, Shammond McNairy, Charlie Lynn, Clyde Neal, David Barnes, Octavus Team UNC Opponents 1995-96 Overall: 21-11, ACC: Player McInnis, Jeff Jamison, Antawn Calabria, Dante Zwikker, Serge Williams, Shammond Carter, Vince Okulaja, Ademola McNairy, Charlie Geth, Ed Sullivan, Ryan	P-GS 34 34 34 34 34 34 31 37 39 12 11 5 34 34 34 34 34 31 32 32 32 32 32 32 32 32 32 32 32 31 32 32 31 32 15	FG 215-416 238-364 189-442 155-316 120-237 44-97 39-80 9-17 15-28 12-31 6-12 1-8 1-4 0-3 1044-2055 960-2326 i), NCAA 2nd round, No.: FG 178-409 201-322 136-320 138-267 84-186 91-185 64-122 7-10 11-27 4-4	FG% .517 .654 .428 .491 .506 .454 .488 .529 .536 .387 .500 .125 .250 .000 .508 .413 .425 .517 .452 .492 .525 .700 .407 1.00	and No. 3 i 3FG 37-90 1-3 87-218 44-112 66-133 23-58 0-0 1-5 0-0 6-20 0-0 1-6 0-2 0-1 266-648 299-879 edia and No 3FG 67-171 0-1 77-195 0-0 46-116 19-55 20-41 0-0 0-2 3-3	n coache 3FG% .411 .333 .399 .393 .496 .397200300167 .000 .000 .340 .24 in c 3FG% .392 .000 .395395397 .345 .4880000 1.000	s' polls FT 185-260 89-141 61-97 66-99 41-57 22-27 21-31 9-12 3-11 18-21 0-3 1-2 1-2 0-0 517-763 297-423 oaches' polls FT 88-110 82-156 56-79 29-47 53-69 31-45 49-66 11-15 7-18	FT% .712 .631 .629 .667 .719 .815 .677 .750 .273 .857 .000 .500 .500 .000 .678 .702 FT% .800 .526 .709 .617 .768 .689 .742 .733 .389	17 6 119 19 37 10 68 13 9 7 51 6 65 10 2 6 1	REB 280 279 100 138 8 159 55 102 18 8 24 12 8 8 23 30 0 1100 1230 1230 1230 1230 1230 1	AVG 8.2 2.9 4.1 4.8 1.6 3.0 1.4 0.7 0.2 0.3 0.0 37.9 36.2 AVG 2.6 9.7 4.3 6.2 2.6 9.7 4.3 6.2 2.6 9.7 4.3 6.2 2.6 9.7 4.3 6.2 9.6 9.6 9.6 9.6 9.6 9.6 9.6 9.6 9.6 9.6	PF 74 95 37 74 48 40 9 7 9 6 7 1 2 476 652 PF 72 69 61 74 44 47 57 72 5 8 0 5	A 93 35 82 180 88 54 10 6 1 20 3 3 1 1 0 0 576 503 135 23 65 40 69 4 6 6 2 1	70 111 52 39 72 60 38 12 8 11 22 4 4 2 1 0 5 7 434 7 8 59 70 40 40 40 40 40 40 40 40 40 40 40 40 40	BL 59 93 3 0 4 2 14 1 0 0 0 1777 95 BL 0 333 1 49 0 18 8 0 0 0	\$T 50 17 24 44 38 15 5 2 3 7 1 226 \$\$ \$T 38 25 32 3 15 20 34 4 0 1 1	PTS 652 566 420 347 133 99 28 33 48 12 4 3 30 0 2871 2516 PTS 511 484 405 305 267 232 197 255 29 11 11	AVG 19.2 16.6 15.5 12.4 10.5 3.9 2.9 1.7 1.0 0.3 0.0 84.4 74.0 AVG 16.5 15.1 12.7 9.5 8.3 7.5 6.2 1.7 1.0
Overall: 28-6, ACC: 12 Player G Stackhouse, Jerry Wallace, Rasheed Williams, Donald McInnis, Jeff Calabria, Dante Landry, Pearce Zwikker, Serge Sullivan, Pat Geth, Ed Williams, Shammond McNairy, Charlie Lynn, Clyde Neal, David Barnes, Octavus Team UNC Opponents 1995-96 Overall: 21-11, ACC: Player McInnis, Jeff Jamison, Antawn Calabria, Dante Zwikker, Serge Williams, Shammond Carter, Vince Okulaja, Ademola McNairy, Charlie Geth, Ed Sullivan, Ryan Lynn, Clyde Neal, David	P-GS 34 34 34 34 34 34 34 37 38 39 31 31 31 31 31 31 31 31 31 31 31 31 31	## FG 215-416 238-364 189-442 155-316 120-237 44-97 39-80 9-17 15-28 12-31 6-12 1-8 1-4 0-3 1044-2055 960-2326 178-409 201-322 136-320 138-267 84-186 91-185 64-122 7-10 11-27 4-4 3-12 2-4	FG% .517 .654 .428 .491 .506 .454 .488 .529 .536 .387 .500 .125 .250 .000 .125 .251 .000 .125 .251 .000 .125 .525 .000 .125 .525 .000 .125 .525 .525 .525 .525 .700 .407 .100 .2500 .500	and No. 3 i 3FG 37-90 1-3 87-218 44-112 66-133 23-58 0-0 1-5 0-0 6-20 0-0 1-6 0-2 0-1 266-648 299-879 edia and No 3FG 67-171 77-195 0-0 46-116 19-55 20-41 0-0 0-2 3-3 2-7 1-2	n coache 3FG% .411 .333 .399 .393 .496 .397200167 .000 .000 .410 .340 .24 in c 3FG% .395	s' polls FT 185-260 89-141 61-97 66-99 41-57 22-27 21-31 9-12 3-11 18-21 0-3 1-2 1-2 0-0 517-763 297-423 oaches' polls FT 88-110 82-156 56-79 29-47 53-69 31-45 49-66 11-15 7-18 0-0 3-4 1-2	FT% .712 .631 .629 .667 .719 .815 .677 .750 .273 .857 .000 .500 .500 .500 .678 .702 FT% .800 .526 .709 .617 .768 .689 .742 .733 .389 .750 .500	17 6 119 19 37 10 68 13 9 7 51 6 65 10 2 6 1 2 2 2 1	REB 280 279 100 138 159 55 102 18 24 12 8 2 3 0 110 1290 1230 EFF REB 60 309 00 137 80 198 83 82 81 90 10 12 10 12 8 8 10 10 12 8 8 10 10 10 10 10 10 10 10 10 10 10 10 10	AVG 8.2 2.9 4.1 4.8 1.6 3.0 1.4 1.4 0.7 0.2 0.3 0.0 37.9 36.2 AVG 2.6 9.7 4.3 6.2 2.6 3.8 5.2 0.5 0.8 0.4 0.4	PF 74 95 37 74 48 40 9 7 1 1 2 476 652 PF 72 69 61 74 44 57 72 5 8 0 5 4	## A 93 35 82 180 88 54 10 6 6 1 0 6 6 1 0 6 6 6 6 6 6 6 6 6	70 111 52 39 72 60 38 12 8 11 22 4 4 2 1 0 5 5 437 434 7 8 7 8 7 9 70 10 10 10 10 10 10 10 10 10 10 10 10 10	BL 2 14 1 1 0 0 0 0 0 0 177 95 BL 0 333 1 49 0 18 8 0 0 0 0	\$T 50 17 24 44 44 38 15 5 2 3 3 7 1 1 32 2 20 \$T 38 2 25 32 3 3 15 20 0 1 1 1 226	PTS 652 566 526 420 347 133 99 28 33 48 12 4 3 0 2871 2516 PTS 511 484 405 305 267 232 197 25 29 11 16	AVG 19.2 16.6 15.5 12.4 10.5 3.9 2.9 2.2 1.9 1.7 1.0 0.3 0.3 0.0 84.4 74.0 AVG 16.5 15.1 12.7 9.5 8.3 7.5 6.2 1.7 1.2 1.0 0.7 0.4

1996-97 Overall: 28-7, ACC: 11-	5 (T 2nd) NCAA	Final 4 No. 4:	n modic	and cooch	ne' nelle													
uveran: 28-7, AGG: 11- Player	-5 (1-2110), NCAA GP	A FINAI 4, NO. 4 II FG	n media FG%	and coach	3FG%	FT	FT%	OFF	DEF	REB	AVG	PF	Α	TO	BL	ST	PTS	AVG
Jamison, Antawn	35	270-496	.544	2-11	.182	126-203	.621	131	198	329	9.4	93	30	63	22	40	668	19.1
Williams, Shammond	35	155-367	.422	95-227	.419	87-107	.813	24	91	115	3.3	66	153	94	0	31	492	14.1
Carter, Vince	34	166-316	.525	36-107	.336	75-100	.750	58	94	152	4.5	72	83	47	26	49	443	13.0
Zwikker, Serge	35	177-360	.492	1-3	.333	47-62	.758	103	182	285	8.1	99	12	41	61	13	402	11.5
Okulaja, Ademola	35	101-243	.416	40-111	.360	38-66	.576	80	146	226	6.5	76	96	67	7	51	280	8.0
Cota, Ed	34	95-195	.487	8-25	.320	75-105	.714	22	71	93	2.7	49	234	124	8	57	273	8.0
Ndiaye, Makhtar	33	26-64	.406	1-1	1.00	8-18	.444	18	36	54	1.6	53	6	20	15	5	61	1.8
Evtimov, Vasco	22	12-31	.387	0-4	.000	10-13	.769	17	14	31	1.4	17	6	10	2	6	34	1.5
Newby, Terrence	11	5-13	.385	2-6	.333	1-4	.250	2	3	5	0.5	1	2	8	0	2	13	1.2
Sullivan, Ryan	16	4-14	.286	2-4	.500	3-6	.500	1	4	5	0.3	6	4	4	0	1	13	0.8
McNairy, Charlie	23	5-13	.385	0-0		7-19	.368	12	15	27	1.2	8	3	6	1	5	17	0.7
Tyndall, Webb	17	1-7	.143	1-5	.200	8-10	.800	2	5	7	0.4	5	3	6	0	1	11	0.6
Frederick, Brad	16	1-5	.200	0-2	.000	0-0		2	4	6	0.4	2	0	2	0	0	2	0.1
Team UNC Opponents	35 35	1018-2124 867-2154	.479 .403	188-506 275-849	.372 .324	485-713 325-523	.680 .621	58 530 447	62 925 680	120 1455 1127	41.6 32.2	547 644	632 453	3 495 479	142 98	261 256	2709 2334	77.4 66.7
1997-98																		
Overall: 34-4, ACC: 13-		inal 4, No. 1 in	media a	ınd No. 3 in	coaches	polls												
Player	GP	FG	FG%	3FG	3FG%	FT	FT%	OFF	DEF	REB	AVG	PF	Α	T0	BL	ST	PTS	AVG
Jamison, Antawn	37	316-546	.579	6-15	.400	184-276	.667	126	263	389	10.5	94	30	61	30	28	822	22.2
Williams, Shammond		209-428	.488	86-215	.400	133-146	.911	20	103	123	3.2	45	161	98	2	39	637	16.8
Carter, Vince	38	224-379	.591	44-107	.411	100-147	.680	74	121	195	5.1	61	74	40	36	45	592	15.6
Cota, Ed	37	102-207	.493	10-33	.303	84-102	.824	31	102	133	3.6	41	274	113	7	58	298	8.1
Okulaja, Ademola	38	104-251	.414	24-93	.258	71-114	.623	75	138	213	5.6	72	80	59	8	44	303	8.0
Ndiaye, Makhtar	38	91-189	.481	3-11	.273	34-53	.642	61	94	155	4.1	133	29	49	54	23	219	5.8
Haywood, Brendan	38	35-66	.530	0-0	_	40-63	.635	37	54	91	2.4	44	6	23	33	12	110	2.9
Bersticker, Brian	19	20-36	.556	0-0	_	9-10	.900	5	20	25	1.3	17	5	4	12	2	49	2.6
Owens, Max	22	12-31	.387	3-11	.273	3-6	.500	7	11	18	0.8	9	5	3	2	4	30	1.4
Melendez, Orlando	3	2-2	1.00	0-0	_	0-0	_	0	1	1	0.3	0	1	1	1	0	4	1.3
Newby, Terrence	20	8-18	.444	6-8	.750	1-4	.250	1	3	4	0.2	3	12	9	2	2	23	1.1
Brooker, Michael	22	4-19	.211	3-15	.200	2-4	.500	2	8	10	0.5	3	8	12	1	1	13	0.6
Frederick, Brad	24	3-9	.333	0-3	.000	4-8	.500	4	11	15	0.6	8	8	12	0	1	10	0.4
Williams, Scott	17	1-3	.333	0-0	_	1-4	.250	0	3	3	0.2	3	6	4	0	0	3	0.2
Team										142				4				
UNC	38	1131-2184	.518	185-511	.362	666-937	.711	490	1022	1517	39.9	533	699	492	188	259	3113	81.9
Opponents	38	923-2403	.384	282-879	.321	366-542	.675	525	703	1228	32.3	758	472	EO2	81	230	2494	65.6
 1998-99 Overall: 24-10, ACC: 10			3 in me											503 T0			PTS	AVG
1998-99 Overall: 24-10, ACC: 11 Player Okulaja, Ademola Haywood, Brendan Lang, Kris Cota, Ed Capel, Jason Owens, Max	0-6 (3rd), NCAA GP 34 34 34 32 26 31	1st round, No. 1 FG 155-351 160-247 148-256 110-271 69-161 88-204	3 in me FG% .442 .648 .578 .406 .429	59-137 0-0 0-0 42-102 23-56 25-70	18 in co 3FG% .431 — .412 .411 .357	aches' polls FT 105-141 88-131 63-94 75-111 76-89 40-47	FT% .745 .672 .670 .676 .854	OFF 90 85 52 29 21 30	DEF 194 150 130 108 85 33	REB 284 235 182 137 106 63	AVG 8.4 6.9 5.4 4.3 4.1 2.0	PF 54 96 72 41 57 45	82 33 16 238 51 27	T0 67 66 49 118 51	BL 10 60 16 5 3	\$T 46 10 22 37 23 18	474 408 359 337 237 241	AVG 13.9 12.0 10.6 10.5 9.1 7.8
1998-99 Overall: 24-10, ACC: 10 Player Okulaja, Ademola Haywood, Brendan Lang, Kris Cota, Ed Capel, Jason Owens, Max Evtimov, Vasco	0-6 (3rd), NCAA GP 34 34 34 32 26 31	1st round, No. 1 FG 155-351 160-247 148-256 110-271 69-161 88-204 28-64	3 in me FG% .442 .648 .578 .406 .429 .431 .438	59-137 0-0 0-0 42-102 23-56 25-70 0-1	18 in co 3FG% .431 — .412 .411 .357 .000	aches' polls FT 105-141 88-131 63-94 75-111 76-89 40-47 15-24	FT% .745 .672 .670 .676 .854 .851	90 85 52 29 21 30 26	DEF 194 150 130 108 85 33 54	REB 284 235 182 137 106 63 80	AVG 8.4 6.9 5.4 4.3 4.1 2.0 5.0	PF 54 96 72 41 57 45 27	82 33 16 238 51 27	T0 67 66 49 118 51 51	BL 10 60 16 5 3 7	\$T 46 10 22 37 23 18 12	474 408 359 337 237 241 71	13.9 12.0 10.6 10.5 9.1 7.8 4.4
1998-99 Overall: 24-10, ACC: 11 Player Okulaja, Ademola Haywood, Brendan Lang, Kris Cota, Ed Capel, Jason Owens, Max	0-6 (3rd), NCAA GP 34 34 34 32 26 31 16 34	1st round, No. 1 FG 155-351 160-247 148-256 110-271 69-161 88-204 28-64 46-89	3 in me FG% .442 .648 .578 .406 .429 .431 .438 .517	59-137 0-0 0-0 42-102 23-56 25-70 0-1 1-2	18 in co 3FG% .431 — .412 .411 .357 .000 .500	aches' polls FT 105-141 88-131 63-94 75-111 76-89 40-47 15-24 14-18	FT% .745 .672 .670 .676 .854 .851 .625	90 85 52 29 21 30 26	DEF 194 150 130 108 85 33 54	REB 284 235 182 137 106 63 80 67	AVG 8.4 6.9 5.4 4.3 4.1 2.0 5.0 2.0	PF 54 96 72 41 57 45 27 45	82 33 16 238 51 27 7	T0 67 66 49 118 51 51 18	BL 10 60 16 5 3 7 0 30	\$T 46 10 22 37 23 18 12 6	474 408 359 337 237 241 71 107	13.9 12.0 10.6 10.5 9.1 7.8 4.4 3.1
1998-99 Overall: 24-10, ACC: 10 Player Okulaja, Ademola Haywood, Brendan Lang, Kris Cota, Ed Capel, Jason Owens, Max Evtimov, Vasco Bersticker, Brian Curry, Ronald	0-6 (3rd), NCAA GP 34 34 34 32 26 31 16 34 26	1st round, No. 1 FG 155-351 160-247 148-256 110-271 69-161 88-204 28-64 46-89 23-94	3 in me FG% .442 .648 .578 .406 .429 .431 .438 .517 .245	sdia and No. 3FG 59-137 0-0 0-0 42-102 23-56 25-70 0-1 1-2 6-42	18 in co 3FG% .431 — .412 .411 .357 .000 .500	aches' polls FT 105-141 88-131 63-94 75-111 76-89 40-47 15-24 14-18 21-34	FT% .745 .672 .670 .676 .854 .851 .625 .778	0FF 90 85 52 29 21 30 26 19	DEF 194 150 130 108 85 33 54 48 28	REB 284 235 182 137 106 63 80 67 39	AVG 8.4 6.9 5.4 4.3 4.1 2.0 5.0 2.0	PF 54 96 72 41 57 45 27 45 25	82 33 16 238 51 27 7 5 43	70 67 66 49 118 51 51 18 12 38	BL 10 60 16 5 3 7 0	\$T 46 10 22 37 23 18 12 6	474 408 359 337 237 241 71 107 73	13.9 12.0 10.6 10.5 9.1 7.8 4.4 3.1 2.8
1998-99 Overall: 24-10, ACC: 10 Player Okulaja, Ademola Haywood, Brendan Lang, Kris Cota, Ed Capel, Jason Owens, Max Evtimov, Vasco Bersticker, Brian Curry, Ronald Melendez, Orlando	0-6 (3rd), NCAA GP 34 34 34 32 26 31 16 34 26	1st round, No. 1 FG 155-351 160-247 148-256 110-271 69-161 88-204 28-64 46-89 23-94 9-17	3 in me FG% .442 .648 .578 .406 .429 .431 .438 .517 .245	59-137 0-0 0-0 42-102 23-56 25-70 0-1 1-2 6-42 0-1	18 in co 3FG% .431 — .412 .411 .357 .000 .500 .143	aches' polls FT 105-141 88-131 63-94 75-111 76-89 40-47 15-24 14-18 21-34 9-10	FT% .745 .672 .670 .676 .854 .851 .625 .778 .618	0FF 90 85 52 29 21 30 26 19 11 3	DEF 194 150 130 108 85 33 54 48 28	REB 284 235 182 137 106 63 80 67 39 8	AVG 8.4 6.9 5.4 4.3 4.1 2.0 5.0 2.0 1.5	PF 54 96 72 41 57 45 27 45 25 5	82 33 16 238 51 27 7 5 43	70 67 66 49 118 51 51 18 12 38	BL 10 60 16 5 3 7 0 30	\$T 46 10 22 37 23 18 12 6	474 408 359 337 237 241 71 107 73	13.9 12.0 10.6 10.5 9.1 7.8 4.4 3.1 2.8 1.8
1998-99 Overall: 24-10, ACC: 10 Player Okulaja, Ademola Haywood, Brendan Lang, Kris Cota, Ed Capel, Jason Owens, Max Evtimov, Vasco Bersticker, Brian Curry, Ronald Melendez, Orlando Newby, Terrence	0-6 (3rd), NCAA GP 34 34 34 32 26 31 16 34 26 15 24	1st round, No. 1 FG 155-351 160-247 148-256 110-271 69-161 88-204 28-64 46-89 23-94 9-17 10-32	3 in me FG% .442 .648 .578 .406 .429 .431 .438 .517 .245 .529	59-137 0-0 0-0 42-102 23-56 25-70 0-1 1-2 6-42 0-1 8-19	18 in co 3FG% .431 — .412 .412 .411 .357 .000 .500 .143 .000	aches' polls FT 105-141 88-131 63-94 75-111 76-89 40-47 15-24 14-18 21-34 9-10 5-9	FT% .745 .672 .670 .676 .854 .851 .625 .778 .618 .900	0FF 90 85 52 29 21 30 26 19 11	DEF 194 150 130 108 85 33 54 48 28 5	REB 284 235 182 137 106 63 80 67 39	AVG 8.4 6.9 5.4 4.3 4.1 2.0 5.0 2.0 1.5 0.5	PF 54 96 72 41 57 45 27 45 25 8	82 33 16 238 51 27 7 5 43 2	70 67 66 49 118 51 51 18 12 38 5	BL 10 60 16 5 3 7 0 30 0	\$T 46 10 22 37 23 18 12 6 10	474 408 359 337 237 241 71 107 73 27	13.9 12.0 10.6 10.5 9.1 7.8 4.4 3.1 2.8 1.8
1998-99 Overall: 24-10, ACC: 10 Player Okulaja, Ademola Haywood, Brendan Lang, Kris Cota, Ed Capel, Jason Owens, Max Evtimov, Vasco Bersticker, Brian Curry, Ronald Melendez, Orlando Newby, Terrence Brooker, Michael	0-6 (3rd), NCAA GP 34 34 34 32 26 31 16 34 26 15 24	1st round, No. 1 FG 155-351 160-247 148-256 110-271 69-161 88-204 28-64 46-89 23-94 9-17 10-32 9-25	3 in me FG% .442 .648 .578 .406 .429 .431 .438 .517 .245 .529 .313	sdia and No. 3FG 59-137 0-0 0-0 42-102 23-56 25-70 0-1 1-2 6-42 0-1 8-19 5-16	18 in co 3FG% .431 	aches' polls FT 105-141 88-131 63-94 75-111 76-89 40-47 15-24 14-18 21-34 9-10 5-9 2-2	FT% .745 .670 .676 .854 .851 .625 .778 .618 .900 .556	90 85 52 29 21 30 26 19 11 3	DEF 194 150 130 108 85 33 54 48 28 5	REB 284 235 182 137 106 63 80 67 39 8 16 7	AVG 8.4 6.9 5.4 4.3 4.1 2.0 5.0 2.0 1.5 0.5 0.7	PF 54 96 72 41 57 45 27 45 25 5 8 11	82 33 16 238 51 27 7 5 43 2 19	70 67 66 49 118 51 51 18 12 38 5 19	BL 10 60 16 5 3 7 0 30 0 1 1	\$T 46 10 22 37 23 18 12 6 10 1 1	474 408 359 337 237 241 71 107 73 27 33 25	13.9 12.0 10.6 10.5 9.1 7.8 4.4 3.1 2.8 1.8 1.4
1998-99 Overall: 24-10, ACC: 10 Player Okulaja, Ademola Haywood, Brendan Lang, Kris Cota, Ed Coapel, Jason Owens, Max Evtimov, Vasco Bersticker, Brian Curry, Ronald Melendez, Orlando Newby, Terrence Brooker, Michael Frederick, Brad	0-6 (3rd), NCAA GP 34 34 34 32 26 31 16 34 26 15 24 14 30	1st round, No. 1 FG 155-351 160-247 148-256 110-271 69-161 88-204 28-64 46-89 23-94 9-17 10-32 9-25 12-28	3 in me FG% .442 .648 .578 .406 .429 .431 .438 .517 .245 .529 .313 .360 .429	59-137 0-0 0-0 42-102 23-56 25-70 0-1 1-2 6-42 0-1 8-19 5-16 6-13	18 in co 3FG% .431 — .412 .411 .357 .000 .500 .143 .000 .421 .312	aches' polls FT 105-141 88-131 63-94 75-111 76-89 40-47 15-24 14-18 21-34 9-10 5-9 2-2 4-8	FT% .745 .672 .670 .676 .854 .851 .625 .778 .618 .900 .556 1.00	0FF 90 85 52 29 21 30 26 19 11 3 2	DEF 194 150 130 108 85 33 54 48 28 5 14	REB 284 235 182 137 106 63 80 67 39 8 16 7 19	8.4 6.9 5.4 4.3 4.1 2.0 5.0 2.0 1.5 0.5 0.7 0.5	PF 54 96 72 41 57 45 25 5 8 11 14	82 33 16 238 51 27 7 5 43 2 19 8	70 67 66 49 118 51 51 18 12 38 5 19 15	BL 10 60 16 5 3 7 0 30 0 1 1	\$T 46 10 22 37 23 18 12 6 10	474 408 359 337 241 71 107 73 27 33 25 34	13.9 12.0 10.6 10.5 9.1 7.8 4.4 3.1 2.8 1.8 1.4
1998-99 Overall: 24-10, ACC: 10 Player Okulaja, Ademola Haywood, Brendan Lang, Kris Cota, Ed Capel, Jason Owens, Max Evtimov, Vasco Bersticker, Brian Curry, Ronald Melendez, Orlando Newby, Terrence Brooker, Michael Frederick, Brad Williams, Scott	0-6 (3rd), NCAA GP 34 34 34 32 26 31 16 34 26 15 24	1st round, No. 1 FG 155-351 160-247 148-256 110-271 69-161 88-204 28-64 46-89 23-94 9-17 10-32 9-25	3 in me FG% .442 .648 .578 .406 .429 .431 .438 .517 .245 .529 .313	sdia and No. 3FG 59-137 0-0 0-0 42-102 23-56 25-70 0-1 1-2 6-42 0-1 8-19 5-16	18 in co 3FG% .431 	aches' polls FT 105-141 88-131 63-94 75-111 76-89 40-47 15-24 14-18 21-34 9-10 5-9 2-2	FT% .745 .670 .676 .854 .851 .625 .778 .618 .900 .556	0FF 90 85 52 29 21 30 26 19 11 3 2	DEF 194 150 130 108 85 33 54 48 28 5 14 5	REB 284 235 182 137 106 63 80 67 39 8 16 7 19 2	AVG 8.4 6.9 5.4 4.3 4.1 2.0 5.0 2.0 1.5 0.5 0.7	PF 54 96 72 41 57 45 27 45 25 5 8 11	82 33 16 238 51 27 7 5 43 2 19	70 67 66 49 118 51 51 18 12 38 5 19 15 8	BL 10 60 16 5 3 7 0 30 0 1 1	\$T 46 10 22 37 23 18 12 6 10 1 1	474 408 359 337 237 241 71 107 73 27 33 25	13.9 12.0 10.6 10.5 9.1 7.8 4.4 3.1 2.8 1.8 1.4
1998-99 Overall: 24-10, ACC: 10 Player Okulaja, Ademola Haywood, Brendan Lang, Kris Cota, Ed Capel, Jason Owens, Max Evtimov, Vasco Bersticker, Brian Curry, Ronald Melendez, Orlando Newby, Terrence Brooker, Michael Frederick, Brad Williams, Scott Team	0-6 (3rd), NCAA GP 34 34 34 32 26 31 16 34 26 15 24 14 30 16	1st round, No. 1 FG 155-351 160-247 148-256 110-271 69-161 88-204 28-64 46-89 23-94 9-17 10-32 9-25 12-28	3 in me FG% .442 .648 .578 .406 .429 .431 .438 .517 .245 .529 .313 .360 .429	59-137 0-0 0-0 42-102 23-56 25-70 0-1 1-2 6-42 0-1 8-19 5-16 6-13 0-1	18 in co 3FG% .431 ————————————————————————————————————	aches' polls FT 105-141 88-131 63-94 75-111 76-89 40-47 15-24 14-18 21-34 9-10 5-9 2-2 4-8 0-2	FT% .745 .672 .670 .676 .854 .851 .625 .778 .618 .900 .556 1.00 .500	90 85 52 29 21 30 26 19 11 3 2 2	DEF 194 150 130 108 85 33 54 48 28 5 14 5 9	REB 284 235 182 137 106 63 80 67 39 8 16 7 19 2	8.4 6.9 5.4 4.3 4.1 2.0 5.0 2.0 1.5 0.5 0.7 0.5 0.6	PF 54 96 72 41 57 45 27 45 25 8 11 14 5	82 33 16 238 51 27 7 5 43 2 19 8 7	70 67 66 49 118 51 51 18 12 38 5 19 15 8 4	BL 10 60 16 5 3 7 0 0 1 1 0 0 0 0 0 0 0 0 0 0 0 0 0 0 0	\$T 46 10 22 37 23 18 12 6 10 1 1 3 2	474 408 359 337 241 71 107 73 27 33 25 34 2	13.9 12.0 10.6 10.5 9.1 7.8 4.4 3.1 2.8 1.8 1.4 1.8
1998-99 Overall: 24-10, ACC: 10 Player Okulaja, Ademola Haywood, Brendan Lang, Kris Cota, Ed Capel, Jason Owens, Max Evtimov, Vasco Bersticker, Brian Curry, Ronald Melendez, Orlando Newby, Terrence Brooker, Michael Frederick, Brad Williams, Scott	0-6 (3rd), NCAA GP 34 34 34 32 26 31 16 34 26 15 24 14 30	1st round, No. 1 FG 155-351 160-247 148-256 110-271 69-161 88-204 28-64 46-89 23-94 9-17 10-32 9-25 12-28	3 in me FG% .442 .648 .578 .406 .429 .431 .438 .517 .245 .529 .313 .360 .429 .500	59-137 0-0 0-0 42-102 23-56 25-70 0-1 1-2 6-42 0-1 8-19 5-16 6-13	18 in co 3FG% .431 — .412 .411 .357 .000 .500 .143 .000 .421 .312	aches' polls FT 105-141 88-131 63-94 75-111 76-89 40-47 15-24 14-18 21-34 9-10 5-9 2-2 4-8	FT% .745 .672 .670 .676 .854 .851 .625 .778 .618 .900 .556 1.00	0FF 90 85 52 29 21 30 26 19 11 3 2	DEF 194 150 130 108 85 33 54 48 28 5 14 5	REB 284 235 182 137 106 63 80 67 39 8 16 7 19 2	8.4 6.9 5.4 4.3 4.1 2.0 5.0 2.0 1.5 0.5 0.7 0.5	PF 54 96 72 41 57 45 25 5 8 11 14	82 33 16 238 51 27 7 5 43 2 19 8	T0 67 66 49 118 51 51 18 12 38 5 19 15 8	BL 10 60 16 5 3 7 0 30 0 1 1	\$T 46 10 22 37 23 18 12 6 10 1 1 3 2	474 408 359 337 241 71 107 73 27 33 25 34	13.9 12.0 10.6 10.5 9.1 7.8 4.4 3.1 2.8 1.8 1.4 1.8 1.1
1998-99 Overall: 24-10, ACC: 10 Player Okulaja, Ademola Haywood, Brendan Lang, Kris Cota, Ed Capel, Jason Owens, Max Evtimov, Vasco Bersticker, Brian Curry, Ronald Melendez, Orlando Newby, Terrence Brooker, Michael Frederick, Brad Williams, Scott Team UNC Opponents 1999-2000	0-6 (3rd), NCAA GP 34 34 34 32 26 31 16 34 26 15 24 14 30 16 34 34 34	1st round, No. 1 FG 155-351 160-247 148-256 110-271 69-161 88-204 28-64 46-89 23-94 9-17 10-32 9-25 12-28 1-2	3 in me FG% .442 .648 .578 .406 .429 .431 .438 .517 .245 .529 .313 .360 .429 .500	175-460 246-132 175-460 246-137 24-102 23-56 25-70 0-1 1-2 6-42 0-1 8-19 5-16 6-13	18 in co 3FG% .431 — .412 .411 .357 .000 .500 .143 .000 .421 .312 .462 .000	aches' polls FT 105-141 88-131 63-94 75-111 76-89 40-47 15-24 14-18 21-34 9-10 5-9 2-2 4-8 0-2	FT% .745 .672 .670 .676 .854 .851 .625 .778 .618 .900 .556 1.00 .500 .000	90 85 52 29 21 30 26 19 11 3 2 2 10 14 435	DEF 194 150 130 108 85 33 54 48 28 5 14 5 9 1	REB 284 235 182 137 106 63 80 67 39 8 16 7 19 2 113 1358	AVG 8.4 6.9 5.4 4.3 4.1 2.0 5.0 2.0 1.5 0.5 0.5 0.6 0.1	PF 54 96 72 41 57 45 27 45 25 8 11 14 5	82 33 16 238 51 27 7 5 43 2 19 8 7 3	70 67 66 49 118 51 18 12 38 5 19 15 8 4	BL 10 60 16 5 3 7 0 30 0 1 1 0	\$T 46 10 22 37 23 18 12 6 10 1 1 3 2 1	474 408 359 337 241 71 107 73 27 33 25 34 2	13.9 12.0 10.6 10.5 9.1 7.8 4.4 3.1 2.8 1.8 1.4 1.8 1.1
1998-99 Overall: 24-10, ACC: 10 Player Okulaja, Ademola Haywood, Brendan Lang, Kris Cota, Ed Capel, Jason Owens, Max Evtimov, Vasco Bersticker, Brian Curry, Ronald Melendez, Orlando Newby, Terrence Brooker, Michael Frederick, Brad Williams, Scott Team UNC Opponents	0-6 (3rd), NCAA GP 34 34 34 32 26 31 16 34 26 15 24 14 30 16 34 34 34	1st round, No. 1 FG 155-351 160-247 148-256 110-271 69-161 88-204 28-64 46-89 23-94 9-17 10-32 9-25 12-28 1-2	3 in me FG% .442 .648 .578 .406 .429 .431 .438 .517 .245 .529 .313 .360 .429 .500	175-460 246-132 175-460 246-137 24-102 23-56 25-70 0-1 1-2 6-42 0-1 8-19 5-16 6-13	18 in co 3FG% .431 — .412 .411 .357 .000 .500 .143 .000 .421 .312 .462 .000	aches' polls FT 105-141 88-131 63-94 75-111 76-89 40-47 15-24 14-18 21-34 9-10 5-9 2-2 4-8 0-2	FT% .745 .672 .670 .676 .854 .851 .625 .778 .618 .900 .556 1.00 .500 .000	90 85 52 29 21 30 26 19 11 3 2 2 10 14 435	DEF 194 150 130 108 85 33 54 48 28 5 14 5 9 1	REB 284 235 182 137 106 63 80 67 39 8 16 7 19 2 113 1358	AVG 8.4 6.9 5.4 4.3 4.1 2.0 5.0 2.0 1.5 0.5 0.5 0.6 0.1	PF 54 96 72 41 57 45 27 45 25 8 11 14 5	82 33 16 238 51 27 7 5 43 2 19 8 7 3	70 67 66 49 118 51 18 12 38 5 19 15 8 4	BL 10 60 16 5 3 7 0 30 0 1 1 0	\$T 46 10 22 37 23 18 12 6 10 1 1 3 2 1	474 408 359 337 241 71 107 73 27 33 25 34 2	13.9 12.0 10.6 10.5 9.1 7.8 4.4 3.1 2.8 1.8 1.4 1.8 1.1
1998-99 Overall: 24-10, ACC: 10 Player Okulaja, Ademola Haywood, Brendan Lang, Kris Cota, Ed Capel, Jason Owens, Max Evtimov, Vasco Bersticker, Brian Curry, Ronald Melendez, Orlando Newby, Terrence Brooker, Michael Frederick, Brad Williams, Scott Team UNC Opponents 1999-2000	0-6 (3rd), NCAA GP 34 34 34 32 26 31 16 34 26 15 24 14 30 16 34 34 34	1st round, No. 1 FG 155-351 160-247 148-256 110-271 69-161 88-204 28-64 46-89 23-94 9-17 10-32 9-25 12-28 1-2	3 in me FG% .442 .648 .578 .406 .429 .431 .438 .517 .245 .529 .313 .360 .429 .500	175-460 246-132 175-460 246-137 24-102 23-56 25-70 0-1 1-2 6-42 0-1 8-19 5-16 6-13	18 in co 3FG% .431 — .412 .411 .357 .000 .500 .143 .000 .421 .312 .462 .000	aches' polls FT 105-141 88-131 63-94 75-111 76-89 40-47 15-24 14-18 21-34 9-10 5-9 2-2 4-8 0-2	FT% .745 .672 .670 .676 .854 .851 .625 .778 .618 .900 .556 1.00 .500 .000	90 85 52 29 21 30 26 19 11 3 2 2 10 14 435	DEF 194 150 130 108 85 33 54 48 28 5 14 5 9 1	REB 284 235 182 137 106 63 80 67 39 8 16 7 19 2 113 1358	AVG 8.4 6.9 5.4 4.3 4.1 2.0 5.0 2.0 1.5 0.5 0.5 0.6 0.1	PF 54 96 72 41 57 45 27 45 25 8 11 14 5	82 33 16 238 51 27 7 5 43 2 19 8 7 3	70 67 66 49 118 51 18 12 38 5 19 15 8 4	BL 10 60 16 5 3 7 0 30 0 1 1 0	\$T 46 10 22 37 23 18 12 6 10 1 1 3 2 1	474 408 359 337 241 71 107 73 27 33 25 34 2	13.9 12.0 10.6 10.5 9.1 7.8 4.4 3.1 2.8 1.8 1.4 1.1 0.1 71.4 64.9
1998-99 Doverall: 24-10, ACC: 10 Player Okulaja, Ademola Haywood, Brendan Lang, Kris Cota, Ed Capel, Jason Owens, Max Evtimov, Vasco Bersticker, Brian Curry, Ronald Melendez, Orlando Newby, Terrence Brooker, Michael Frederick, Brad Williams, Scott Team UNC Dipponents 1999-2000 Overall: 22-14, ACC: 9-Player	0-6 (3rd), NCAA GP 34 34 34 32 26 31 16 34 26 15 24 14 30 16 34 34 34	1st round, No. 1 FG 155-351 160-247 148-256 110-271 69-161 88-204 28-64 46-89 23-94 9-17 10-32 9-25 12-28 1-2	3 in me FG% .442 .648 .578 .406 .429 .431 .438 .517 .245 .529 .313 .360 .429 .500 .471 .393	10 dia and No. 3FG 59-137 0-0 0-0 42-102 23-56 25-70 0-1 1-2 6-42 0-1 8-19 5-16 6-13 0-1 175-460 246-752	18 in co 3FG% .431 ————————————————————————————————————	aches' polls FT 105-141 88-131 63-94 75-111 76-89 40-47 15-24 14-18 21-34 9-10 5-9 2-2 4-8 0-2 517-720 316-480	FT% .745 .672 .670 .676 .854 .851 .625 .778 .618 .900 .556 1.00 .500 .000	90 85 52 29 21 30 26 19 11 3 2 2 10 1 54 435 426	DEF 194 150 130 108 85 33 54 48 28 5 14 5 9 9 923 628	REB 284 235 182 137 106 63 80 67 39 8 16 7 19 2 113 1358 1054	AVG 8.4 6.9 5.4 4.1 2.0 5.0 2.0 1.5 0.5 0.7 0.5 0.6 0.1	PF 54 96 72 41 57 45 27 45 25 5 8 11 14 5 505 615	82 33 16 238 51 27 7 5 43 2 19 8 7 3	10 67 66 49 118 51 51 18 12 38 5 19 15 8 4 9 530 378	BL 10 60 16 5 3 0 0 1 1 1 0 0 134 121	\$T 46 10 22 37 23 18 12 6 10 1 1 3 2 2 1	474 408 359 337 241 71 107 73 27 33 25 34 2	13.9 12.0 10.6 10.5 9.1 7.8 4.4 3.1 2.8 1.8 1.4 1.1 0.1 71.4 64.9
1998-99 1998-99 19verall: 24-10, ACC: 10 Player Okulaja, Ademola Haywood, Brendan Lang, Kris Cota, Ed Capel, Jason Owens, Max Evtimov, Vasco Bersticker, Brian Curry, Ronald Melendez, Orlando Newby, Terrence Brooker, Michael Frederick, Brad Williams, Scott Team UNC Opponents 1999-2000 Overall: 22-14, ACC: 9-Player Forte, Joseph	0-6 (3rd), NCAA GP 34 34 34 32 26 31 16 34 26 15 24 14 30 16 34 34 -7 (T-3rd), NCAA GP	1st round, No. 1 FG 155-351 160-247 148-256 110-271 69-161 88-204 28-64 46-89 23-94 9-17 10-32 9-25 12-28 1-2 868-1841 822-2091	3 in me FG% .442 .648 .578 .406 .429 .431 .438 .517 .245 .529 .313 .360 .429 .500 .471 .393 in coac FG%	175-460 246-752 hes' poll	18 in co 3FG% .431 — .412 .411 .357 .000 .500 .143 .000 .421 .312 .462 .000 .327	aches' polls FT 105-141 88-131 63-94 75-111 76-89 40-47 15-24 14-18 21-34 9-10 5-9 2-2 4-8 0-2 517-720 316-480	FT% .745 .672 .670 .676 .854 .851 .625 .778 .618 .900 .556 1.00 .500 .718 .658	0FF 90 85 52 29 21 30 26 19 11 3 2 2 10 1 435 426	DEF 194 150 130 108 85 33 54 48 28 5 14 5 9 19 23 628	REB 284 235 182 137 106 63 80 67 39 8 16 7 19 2 113 1358 1054	AVG 8.4 6.9 5.4 4.3 4.1 2.0 5.0 2.0 1.5 0.5 0.7 0.5 0.6 0.1 39.9 31.0	PF 54 96 72 41 57 45 27 45 25 8 11 14 5 505 615	A 82 33 16 238 51 27 7 5 43 2 2 19 8 7 3	10 67 66 49 118 51 18 12 38 5 5 19 15 8 8 4 4 9 530 378	BL 10 60 16 5 3 7 0 30 0 1 1 0 0 134 121 BL	\$T 46 10 22 37 23 18 12 6 10 1 1 1 3 2 2 17 1 19 2 267	474 408 359 337 241 71 107 73 27 33 25 34 2 2 2428 2206	13.9 12.0 10.6 10.5 9.1 7.8 4.4 3.1 2.8 1.8 1.4 64.9
1998-99 Doverall: 24-10, ACC: 10 Player Okulaja, Ademola Haywood, Brendan Lang, Kris Cota, Ed Capel, Jason Dwens, Max Evtimov, Vasco Bersticker, Brian Curry, Ronald Melendez, Orlando Newby, Terrence Brooker, Michael Frederick, Brad Williams, Scott Team UNC Dipponents 1999-2000 Dverall: 22-14, ACC: 9- Player Forte, Joseph Haywood, Brendan	0-6 (3rd), NCAA GP 34 34 34 32 26 31 16 34 26 15 24 14 30 16 34 34 -7 (T-3rd), NCAA GP 36 36	1st round, No. 1 FG 155-351 160-247 148-256 110-271 69-161 88-204 28-64 46-89 23-94 9-17 10-32 9-25 12-28 1-2 868-1841 822-2091 Final 4, No. 11 FG 228-497	3 in me FG% .442 .648 .578 .406 .429 .431 .438 .517 .245 .529 .313 .360 .429 .500 .471 .393 in coac FG% .459	175-460 26-156 0-0	18 in co 3F6% .431 ————————————————————————————————————	aches' polls FT 105-141 88-131 63-94 75-111 76-89 40-47 15-24 14-18 21-34 9-10 5-9 2-2 4-8 0-2 517-720 316-480 FT 88-117	FT% .745 .672 .676 .854 .851 .625 .778 .618 .900 .556 1.00 .500 .718 .658	90 85 52 29 21 30 26 19 11 3 2 2 2 10 15 44 435 426	DEF 194 150 130 108 85 33 54 48 5 14 59 923 628 DEF 140 175	REB 284 235 182 137 106 63 80 67 39 8 16 7 19 2 113 1358 1054 REB 198 271	AVG 8.4 6.9 5.4 4.3 4.1 2.0 5.0 2.0 1.5 0.5 0.7 0.5 0.6 0.1 39.9 31.0	PF 54 96 72 41 57 45 27 45 25 5 8 11 14 5 5 615 PF 78 108	A 82 33 16 238 51 27 7 5 43 2 19 8 7 3 541 434	70 67 66 49 118 51 18 12 19 15 8 8 4 9 9 530 378	BL 10 600 16 5 3 7 0 0 1 1 1 0 0 1 134 121 BL 15 91	\$T 46 10 22 37 23 18 12 6 10 1 1 1 1 2 267	474 408 359 337 241 71 107 73 27 33 25 34 2 2428 2206	13.9 12.0 10.6 10.5 9.1 7.8 4.4 4.3 1.1 0.1 71.4 64.9
1998-99 Diverall: 24-10, ACC: 10 Player Okulaja, Ademola Haywood, Brendan Lang, Kris Cota, Ed Capel, Jason Dwens, Max Evtimov, Vasco Bersticker, Brian Curry, Ronald Melendez, Orlando Newby, Terrence Brooker, Michael Frederick, Brad Williams, Scott Team UNC Dipponents 1999-2000 Diverall: 22-14, ACC: 9- Player Forte, Joseph Haywood, Brendan Capel, Jason	0-6 (3rd), NCAA GP 34 34 34 32 26 31 16 34 26 15 24 14 30 16 34 34 34 36 36	1st round, No. 1 FG 155-351 160-247 148-256 110-271 69-161 88-204 28-64 46-89 23-94 9-17 10-32 9-25 12-28 868-1841 822-2091 Final 4, No. 11 FG 228-497 191-274 141-318	3 in me FG% .442 .648 .578 .406 .429 .431 .438 .517 .245 .529 .313 .360 .429 .500 .471 .393 in coac FG% .459 .459 .459	175-460 246-121	18 in co 3FG% .431 ————————————————————————————————————	aches' polls FT 105-141 88-131 63-94 75-111 76-89 40-47 15-24 14-18 21-34 9-10 5-9 2-2 4-8 0-2 517-720 316-480 FT 88-117 106-176 116-140	FT% .745 .672 .670 .676 .854 .851 .625 .778 .618 .900 .556 1.00 .500 .000 .718 .658	0FF 90 85 52 29 21 30 26 19 11 3 2 2 2 10 1 54 435 426	DEF 194 150 130 108 85 33 54 48 5 14 5 9 9 23 628 DEF 140 175 179	REB 284 235 182 137 106 63 80 67 39 8 16 7 113 1358 1054 REB 198 271 245	AVG 8.4 6.9 5.4 4.3 4.1 2.0 5.0 2.0 1.5 0.7 0.5 0.7 0.5 0.1 39.9 31.0 AVG 5.5 7.5 6.8	PF 54 96 72 41 57 45 27 45 25 5 8 11 14 5 505 615 PF 78 108 103	A 82 33 16 238 51 27 7 5 43 2 19 8 7 3 541 434 A 94 37 92	10 67 66 49 118 51 51 18 12 38 5 19 15 8 4 9 5 530 378	BL 10 60 16 5 3 7 0 0 1 1 0 1 1 0 1 1 1 1 1 1 1 1 1 1 1	\$T 46 10 22 37 23 18 12 6 10 1 1 3 2 2 267	474 408 359 337 241 71 107 73 27 33 25 34 2 2428 2206 PTS 600 488 444	13.9 12.0 10.6 10.5 9.1 7.8 4.4 3.1 1.8 1.4 1.8 1.4 64.9 AVG 13.6 13.6 16.7 13.6 12.3
1998-99 Doverall: 24-10, ACC: 10 Player Okulaja, Ademola Haywood, Brendan Lang, Kris Cota, Ed Capel, Jason Owens, Max Evtimov, Vasco Bersticker, Brian Curry, Ronald Melendez, Orlando Newby, Terrence Brooker, Michael Frederick, Brad Williams, Scott Team UNC Dipponents 1999-2000 Overall: 22-14, ACC: 9- Player Forte, Joseph Haywood, Brendan Capel, Jason Cota, Ed	0-6 (3rd), NCAA GP 34 34 34 32 26 31 16 34 26 15 24 14 30 16 34 34 34 3-7 (T-3rd), NCAA GP 36 36 36 36 36 35	1st round, No. 1 FG 155-351 160-247 148-256 110-271 69-161 88-204 28-64 46-89 23-94 9-17 10-32 9-25 12-28 1-2 868-1841 822-2091 Final 4, No. 11 FG 228-497 191-274 141-318 131-296	3 in me FG% .442 .648 .578 .406 .429 .431 .438 .517 .245 .529 .313 .360 .429 .500 .471 .393 in coac FG% .459 .697 .443 .443	175-460 246-152 hes' poll 376 59-137 0-0 0-0 42-102 23-56 25-70 0-1 1-2 6-42 0-1 8-19 5-16 6-13 0-1	18 in co 3F6% .431 ————————————————————————————————————	aches' polls FT 105-141 88-131 63-94 75-111 76-89 40-47 15-24 14-18 21-34 9-10 5-9 2-2 4-8 0-2 517-720 316-480 FT 88-117 106-176 116-140 59-81	FT% .745 .672 .670 .676 .854 .851 .625 .778 .618 .900 .556 1.00 .500 .000 .718 .658 .758 .758 .758 .758 .758 .758 .758 .7	0FF 90 85 52 29 21 30 26 19 11 3 2 2 10 1 54 435 426 0FF 58 96 66 24	DEF 194 150 130 108 85 33 54 48 28 5 14 5 9 9 923 628 DEF 140 175 179 130	REB 284 235 182 137 106 63 80 67 39 8 16 7 192 113 1358 1054 REB 198 271 245 154	AVG 8.4 6.9 5.4 4.3 4.1 2.0 5.0 2.0 1.5 0.7 0.5 0.6 0.1 39.9 31.0 AVG 5.5 6.8 4.4	PF 54 96 72 41 57 45 27 45 25 5 8 11 14 5 5 615 615	82 33 16 238 51 27 7 5 43 2 19 8 7 3 541 434	10 67 66 49 118 12 38 5 19 15 8 4 9 530 378	BL 10 60 16 5 3 7 0 30 0 1 1 0 1 1 0 1 1 1 1 1 1 1 1 1 1	\$1 46 10 22 37 23 18 12 6 10 1 1 1 2 267 \$1 54 40	474 408 359 337 241 71 107 73 25 34 2 2 2428 2206 PTS 600 488 444 354	13.9 12.0 10.6 10.5 9.1 7.8 4.4 3.1 1.2 1.8 1.4 1.1 0.1 71.4 64.9 AVG 16.7 7 13.6 12.3 10.1
1998-99 1998-99 19verall: 24-10, ACC: 10 Player Okulaja, Ademola Haywood, Brendan Lang, Kris Cota, Ed Capel, Jason Owens, Max Evtimov, Vasco Bersticker, Brian Curry, Ronald Melendez, Orlando Newby, Terrence Brooker, Michael Frederick, Brad Williams, Scott Team UNC Opponents 1999-2000 Overall: 22-14, ACC: 9- Player Forte, Joseph Haywood, Brendan Capel, Jason Cota, Ed Lang, Kris	0-6 (3rd), NCAA GP 34 34 34 32 26 31 16 34 26 15 24 14 30 16 34 34 34 36 36 36 36 36 36 35	1st round, No. 1 FG 155-351 160-247 148-256 110-271 69-161 88-204 28-64 46-89 23-94 9-17 10-32 9-25 12-28 1-2 868-1841 822-2091 Final 4, No. 11 FG 228-497 191-274 141-318 131-296	3 in me FG% .442 .648 .578 .406 .429 .313 .360 .429 .500 .471 .393 in coac FG% .459 .697 .443 .508	175-460 246-752 hes' poll 336 59-137 0-0 0-0 42-102 23-56 25-70 0-1 1-2 6-42 0-1 8-19 5-16 6-13 0-1 175-460 246-752	18 in co 3FG% .431 — .412 .411 .357 .000 .500 .143 .000 .421 .312 .462 .000 .327 3FG% .359 — .380 .367 —	aches' polls FT 105-141 88-131 63-94 75-111 76-89 40-47 15-24 14-18 21-34 9-10 5-9 2-2 4-8 0-2 517-720 316-480 FT 88-117 106-176 116-140 59-81 51-78	FT% .745 .672 .670 .676 .854 .851 .625 .778 .618 .900 .556 1.00 .500 .000 .718 .658 FT% .752 .602 .829 .728	0FF 90 85 52 29 21 30 26 19 11 3 2 2 10 154 425 426 0FF 58 96 66 624 55	DEF 194 150 108 85 33 54 48 5 14 5 9 1 59 9 23 628 DEF 140 175 179 130 96	REB 284 235 182 137 106 63 80 67 39 8 16 7 19 2 113 1358 1054 REB 198 271 245 154 151	AVG 8.4 6.9 5.4 4.3 4.1 2.0 5.0 2.0 1.5 0.5 0.7 0.5 0.1 39.9 31.0 AVG 5.5 7.5 6.8 4.4 4.3	PF 54 96 72 41 57 45 25 8 11 14 5 5 615 PF 78 108 103 45 68	A 82 33 16 238 51 27 7 5 43 2 19 8 7 3 541 434 434	10 67 66 49 118 51 18 12 38 5 5 19 15 8 8 4 4 9 9 530 378	BL 10 60 16 5 3 7 0 30 0 1 1 0 0 134 121 BL 15 91 9 5 5 21	\$T 46 10 22 37 23 18 12 6 10 1 1 1 3 2 2 6 7 5 5 4 7 3 5 4 0 19 19 19 19 19 19 19 19 19 19 19 19 19	474 408 359 337 241 71 107 73 27 33 25 34 2 2428 2206 PTS 600 488 444 295	13.9 12.0 10.6 10.5 9.1 7.8 4.4 4.3 1.3 1.8 1.8 1.1 0.1 71.4 64.9 AVG 16.7 13.6 12.3 10.1 8.4
1998-99 Doverall: 24-10, ACC: 10 Player Okulaja, Ademola Haywood, Brendan Lang, Kris Cota, Ed Capel, Jason Dwens, Max Evtimov, Vasco Bersticker, Brian Curry, Ronald Melendez, Orlando Newby, Terrence Brooker, Michael Frederick, Brad Williams, Scott Team UNC Dopponents 1999-2000 Dverall: 22-14, ACC: 9- Player Forte, Joseph Haywood, Brendan Capel, Jason Cota, Ed Lang, Kris Dwens, Max	0-6 (3rd), NCAA GP 34 34 34 32 26 31 16 34 26 15 24 14 30 16 34 34 -7 (T-3rd), NCAA GP 36 36 36 36 36 35 35	1st round, No. 1 FG 155-351 160-247 148-256 110-271 69-161 88-204 28-64 46-89 23-94 9-17 10-32 9-25 12-28 1-2 868-1841 822-2091 Final 4, No. 11 FG 228-497 191-274 141-318 131-296 122-240	3 in me FG% .442 .648 .578 .406 .429 .431 .438 .517 .245 .529 .313 .360 .429 .500 .471 .393 in coac FG% .459 .697 .443 .443 .443 .443 .443	dia and No. 3FG 59-137 0-0 0-0 42-102 23-56 25-70 0-1 1-2 6-42 0-1 8-19 5-16 6-13 0-1 175-460 246-752 hes' poll 3FG 56-156 0-0 46-121 33-90 0-0 27-73	18 in co 3F6% .431 — — .412 .411 .357 .000 .500 .143 .000 .421 .312 .462 .000 .380 .327 3F6% .359 — .380 .367 — .370	aches' polls FT 105-141 88-131 63-94 75-111 76-89 40-47 15-24 14-18 21-34 9-10 5-9 2-2 4-8 0-2 517-720 316-480 FT 88-117 106-176 116-140 59-81 51-78 51-63	FT% .745 .672 .676 .676 .854 .851 .625 .778 .618 .900 .556 1.00 .500 .718 .658	0FF 90 85 52 29 21 30 26 19 11 3 2 2 2 1 54 435 426 0FF 58 96 66 24 55 15	DEF 194 150 108 85 33 54 48 5 14 5 9 1 1 59 923 628 DEF 140 175 179 130 96 33	REB 284 235 182 137 106 63 80 67 39 8 16 7 19 2 113 1358 1054 REB 198 271 245 151 48	AVG 8.4 6.9 5.4 4.3 4.1 2.0 5.0 2.0 1.5 0.5 0.7 0.5 0.6 0.1 39.9 31.0 AVG 5.5 7.5 6.8 4.4 4.3 4.1 3.0 5.0 6.0 6.0 6.0 6.0 6.0 6.0 6.0 6	PF 54 96 72 41 57 45 27 45 25 5 8 11 14 5 5 615 PF 78 108 103 45 68 41	A 82 33 16 238 51 27 7 5 43 2 19 8 7 3 541 434	70 67 66 49 118 51 18 12 19 15 38 4 9 9 530 378	BL 10 600 16 5 3 7 0 0 1 1 1 0 0 134 121 BL 15 991 9 5 21 6	\$T 46 10 22 37 23 18 12 6 10 1 1 1 2 267 \$T 7 35 40 7 35 40 19 19 19 19 19 19 19 19 19 19 19 19 19	474 408 359 337 241 71 107 73 27 33 25 34 2 2428 2206 PTS 600 488 444 354 295 268	13.9 12.0 10.6 10.5 9.1 7.8 4.4 4.3 1.1 2.8 1.4 1.4 0.1 71.4 64.9 4 4.6 7.1 13.6 12.3 10.1 13.6 12.3 10.1 10.5 10.5 10.5 10.5 10.5 10.5 10.5
1998-99 Doverall: 24-10, ACC: 10 Player Okulaja, Ademola Haywood, Brendan Lang, Kris Cota, Ed Capel, Jason Dwens, Max Evtimov, Vasco Bersticker, Brian Curry, Ronald Melendez, Orlando Newby, Terrence Brooker, Michael Frederick, Brad Williams, Scott Team UNC Dopponents 1999-2000 Doverall: 22-14, ACC: 9- Player Forte, Joseph Haywood, Brendan Capel, Jason Cota, Ed Lang, Kris Dowens, Max Bersticker, Brian	0-6 (3rd), NCAA GP 34 34 34 32 26 31 16 34 26 15 24 14 30 16 34 34 3-7 (T-3rd), NCAA GP 36 36 36 36 36 35 35 35	1st round, No. 1 FG 155-351 160-247 148-256 110-271 69-161 88-204 28-64 46-89 23-94 9-17 10-32 9-25 12-28 1-2 868-1841 822-2091 Final 4, No. 11 FG 228-497 191-274 141-318 131-296 122-240 95-194 12-17	3 in me FG% .442 .648 .578 .406 .429 .431 .438 .517 .245 .529 .313 .360 .429 .500 .471 .393 in coac FG% .459 .697 .443 .443 .508	hdia and No. 3FG 59-137 0-0 0-0 42-102 23-56 25-70 0-1 1-2 6-42 0-1 8-19 5-16 6-13 0-1 175-460 246-752 hes' poll 3FG 56-156 0-0 46-121 33-90 0-0 27-73 0-0	18 in co 3FG% .431 ————————————————————————————————————	aches' polls FT 105-141 88-131 63-94 75-111 76-89 40-47 15-24 14-18 21-34 9-10 5-9 2-2 4-8 0-2 517-720 316-480 FT 88-117 106-176 116-140 59-81 51-78 51-63 1-3	FT% .745 .672 .676 .676 .854 .851 .625 .778 .618 .900 .556 1.00 .000 .718 .658 FT% .752 .602 .829 .728 .654 .810 .333	0FF 90 85 52 29 21 30 26 19 11 3 2 2 10 1 54 435 426 0FF 58 96 66 24 55 15 4	DEF 194 150 130 108 85 33 54 48 5 14 5 9 9 1 175 179 130 96 33 10	REB 284 235 182 137 106 63 80 67 39 8 16 7 19 2 113 1358 1054 REB 198 271 245 154 151 48 14	AVG 8.4 6.9 5.4 4.3 4.1 2.0 5.0 2.0 1.5 0.7 0.5 0.6 0.1 39.9 31.0 AVG 5.5 7.5 6.8 4.4 4.3 2.0 3.0 3.0 3.0 3.0 3.0 3.0 3.0 3	PF 54 96 72 41 57 45 25 58 11 14 55 615 PF 78 108 103 45 68 41 8	A 82 33 16 238 51 27 7 5 43 2 19 8 7 3 541 434 A 94 37 92 284 10 27 1	10 67 66 49 118 51 51 18 12 38 5 19 15 8 4 9 5 530 378	BL 10 60 16 5 3 7 0 0 1 1 1 0 0 1 1 1 3 4 1 2 1 1 5 9 1 9 5 2 2 1 6 6 4	\$T 46 10 22 37 23 18 12 6 10 1 1 1 3 2 2 1 192 267 \$T 54 7 35 40 19 19 19 19 19 19 19 19 19 19 19 19 19	474 408 359 337 241 71 107 73 27 33 25 34 2 2428 2206 PTS 600 488 444 354 295	13.9 12.0 10.6 10.5 9.1 7.8 4.4 3.1 1.8 1.4 1.8 1.1 0.1 71.4 64.9 AVG 12.3 10.1 13.6 12.3 10.1 13.6 12.3 10.1 13.6 12.3 10.1 13.6 13.6 13.6 13.6 13.6 13.6 13.6 13
1998-99 Diverall: 24-10, ACC: 10 Player Okulaja, Ademola Haywood, Brendan Lang, Kris Cota, Ed Capel, Jason Dwens, Max Evtimov, Vasco Bersticker, Brian Curry, Ronald Melendez, Orlando Newby, Terrence Brooker, Michael Frederick, Brad Williams, Scott Team UNC Dipponents 1999-2000 Diverall: 22-14, ACC: 9- Player Forte, Joseph Haywood, Brendan Capel, Jason Cota, Ed Lang, Kris Dwens, Max Bersticker, Brian Peppers, Julius	0-6 (3rd), NCAA GP 34 34 34 32 26 31 16 34 26 15 24 14 30 16 34 34 34 36 36 36 36 36 35 36 36 35 31	1st round, No. 1 FG 155-351 160-247 148-256 110-271 69-161 88-204 28-64 46-89 23-94 9-17 10-32 9-25 12-28 1-2 868-1841 822-2091 Final 4, No. 11 FG 228-497 191-274 141-318 131-296 122-240 95-194 12-17 56-98	3 in me FG% .442 .648 .578 .406 .429 .431 .438 .517 .245 .529 .313 .360 .429 .500 .471 .393 in coac FG% .459 .697 .443 .443 .508 .490 .500	hdia and No. 3FG 59-137 0-0 0-0 42-102 23-56 25-70 0-1 1-2 6-42 0-1 8-19 5-16 6-13 0-1 175-460 246-752 hes' poll 3FG 56-156 0-0 46-121 33-90 0-0 27-73 0-0	18 in co 3FG% .431	aches' polls FT 105-141 88-131 63-94 75-111 76-89 40-47 15-24 14-18 21-34 9-10 5-9 2-2 4-8 0-2 517-720 316-480 FT 88-117 106-176 116-140 59-81 51-78 51-63 1-3 28-47	FT% .745 .672 .670 .676 .854 .851 .625 .778 .618 .900 .556 1.00 .500 .000 .718 .658 .758 .658 .728 .662 .829 .728 .654 .810 .333 .596	0FF 90 85 52 29 21 30 26 19 11 3 2 2 10 1 54 435 426 0FF 58 96 66 24 55 15 4 38	DEF 194 150 130 108 85 33 54 48 28 5 14 5 9 9 1 59 923 628 DEF 140 175 179 130 96 33 10	REB 284 235 182 137 106 63 80 67 39 8 16 7 113 1358 1054 REB 198 271 245 154 151 48 109	AVG 8.4 6.9 5.4 4.1 2.0 5.0 2.0 1.5 0.7 0.5 0.6 0.1 39.9 31.0 AVG 5.5 7.5 6.8 4.4 4.3 1.3 2.8 3.5	PF 54 96 72 41 57 45 27 45 25 5 8 11 14 5 5 615 615 PF 78 103 45 68 41 8 59	A 82 33 16 238 51 27 7 5 43 2 19 8 7 3 3 541 434 A 94 10 27 1 9	10 67 66 49 118 51 12 38 5 19 15 8 4 9 5 530 378 7 6 8 8 7 115 6 8 8 7 115 7 8 9 9 9 115 8 9 9 9 115 8 9 9 9 115 8 9 9 115 8 9 9 9 115 8 9 115 8 9 115 8 1 1 1 1	BL 10 60 16 5 3 7 0 0 1 1 0 1 1 0 1 1 1 1 1 1 1 1 1 1 1	\$T 46 10 22 37 23 18 12 6 10 1 1 3 2 2 1 192 267 \$T 54 40 19 17 2	474 408 359 337 241 71 107 73 27 33 25 34 2 2428 2206 PTS 600 488 444 354 295 268 25 140	13.9 12.0 10.6 10.5 9.1 7.8 4.4 3.1 1.8 1.4 1.0 1 71.4 64.9 AVG 7 13.6 12.3 10.1 8.4 7.4 7.4 7.4 7.4 7.4 7.4 7.4 7.4 7.4 7
1998-99 Doverall: 24-10, ACC: 10 Player Okulaja, Ademola Haywood, Brendan Lang, Kris Cota, Ed Capel, Jason Owens, Max Evtimov, Vasco Bersticker, Brian Curry, Ronald Melendez, Orlando Newby, Terrence Brooker, Michael Frederick, Brad Williams, Scott Team UNC Dipponents 1999-2000 Overall: 22-14, ACC: 9- Player Forte, Joseph Haywood, Brendan Capel, Jason Cota, Ed Lang, Kris Owens, Max Bersticker, Brian Peppers, Julius Melendez, Orlando	0-6 (3rd), NCAA GP 34 34 34 34 32 26 31 16 34 26 15 24 14 30 16 34 34 34 35 36 36 36 35 35 36 5 31 24	1st round, No. 1 FG 155-351 160-247 148-256 110-271 69-161 88-204 28-64 46-89 23-94 9-17 10-32 9-25 12-28 1-2 868-1841 822-2091 Final 4, No. 11 FG 228-497 191-274 141-318 131-296 122-240 95-194 12-17 56-98 16-40	3 in me FG% .442 .648 .578 .406 .429 .431 .360 .429 .500 .471 .393 in coac FG% .459 .697 .443 .443 .508 .490 .706 .571 .400	hdia and No. 3FG 59-137 0-0 0-0 42-102 23-56 25-70 0-1 1-2 6-42 0-1 8-19 5-16 6-13 0-1 175-460 246-752 hes' poll 3FG 56-156 0-0 46-121 33-90 0-0 27-73 0-0 0-0 1-8	18 in co 3FG% .431 —— .412 .411 .357 .000 .500 .143 .000 .421 .312 .462 .000 .327 3FG% .359 —— .380 .367 —— .370 —— .125	aches' polls FT 105-141 88-131 63-94 75-111 76-89 40-47 15-24 14-18 21-34 9-10 5-9 2-2 4-8 0-2 517-720 316-480 FT 88-117 106-176 116-140 59-81 51-78 51-63 1-3 28-47 4-8	FT% .745 .672 .670 .676 .854 .851 .625 .778 .618 .900 .556 1.00 .500 .000 .718 .658 .752 .602 .829 .728 .654 .810 .333 .596 .500	0FF 90 85 52 29 21 30 26 19 11 3 2 2 10 1 54 435 426 0FF 58 96 66 24 55 15 48 38 17	DEF 194 150 130 108 85 33 54 48 28 5 14 5 9 1 59 923 628 DEF 140 175 179 130 96 33 100 71 12	REB 284 235 182 137 106 63 80 67 39 8 16 7 193 1358 1054 REB 198 271 245 151 48 149 29	AVG 8.4 4.3 4.1 2.0 5.0 0.5 0.7 0.5 0.6 0.1 39.9 31.0 AVG 5.5 6.8 4.4 4.3 1.3 2.8 3.5 1.2	PF 54 96 72 41 57 45 25 8 11 14 5 5 615 PF 78 103 45 68 41 8 59 12	82 33 16 238 51 27 7 5 43 2 19 8 7 3 541 434 A 94 37 92 284 10 27 19	10 67 66 49 118 51 12 38 12 15 15 19 15 8 4 9 9 530 378	BL 10 60 16 5 3 7 0 0 11 1 0 0 134 121 BL 15 91 6 4 17 7	\$1 46 10 22 37 8 12 6 10 1 1 1 1 1 1 1 1 1 1 1 1 1 1 1 1 1	474 408 359 337 241 71 107 73 25 34 2 2 2428 2206 PTS 600 488 444 354 295 268 25 140 37	13.9 12.0 10.6 10.5 9.1 7.8 4.4 4.3 1.3 1.3 1.8 1.1 0.1 71.4 64.9 4.5 10.1 8.4 7.4 5.0 1.5 1.5 1.5 1.5 1.5 1.5 1.5 1.5 1.5 1.5
1998-99 Dverall: 24-10, ACC: 10 Player Okulaja, Ademola Haywood, Brendan Lang, Kris Cota, Ed Capel, Jason Owens, Max Evtimov, Vasco Bersticker, Brian Curry, Ronald Melendez, Orlando Newby, Terrence Brooker, Michael Frederick, Brad Williams, Scott Team UNC Dpponents 1999-2000 Overall: 22-14, ACC: 9- Player Forte, Joseph Haywood, Brendan Capel, Jason Cota, Ed Lang, Kris Owens, Max Bersticker, Brian Peppers, Julius Melendez, Orlando Brooker, Michael	0-6 (3rd), NCAA GP 34 34 34 34 32 26 31 16 34 26 15 24 14 30 16 34 34 3-7 (T-3rd), NCAA GP 36 36 36 36 36 35 35 31 24 18	1st round, No. 1 FG 155-351 160-247 148-256 110-271 69-161 88-204 28-64 46-89 23-94 9-17 10-32 9-25 12-28 1-2 868-1841 822-2091 Final 4, No. 11 FG 228-497 191-274 141-318 131-296 122-240 95-194 12-17 56-98 16-40 5-26	3 in me FG% .442 .648 .578 .406 .429 .431 .438 .517 .245 .529 .313 .360 .429 .500 .471 .393 in coac FG% .443 .443 .443 .508 .490 .706 .571 .400 .192	hes' poll 3F6 50-136 0-0 42-102 23-56 25-70 0-1 1-2 6-42 0-1 8-19 5-16 6-13 0-1 175-460 246-752 hes' poll 3F6 56-156 0-0 46-121 33-90 0-0 27-73 0-0 0-0 1-8 4-21	18 in co 3F6% .431 — — .412 .411 .357 .000 .500 .143 .000 .421 .312 .462 .000 380 .327 3F6% .359 — .380 .367 — .370 — — .125 .190	aches' polls FT 105-141 88-131 63-94 75-111 76-89 40-47 15-24 14-18 21-34 9-10 5-9 2-2 4-8 0-2 517-720 316-480 FT 88-117 106-176 116-140 59-81 51-78 51-63 1-3 28-47 4-8 2-6	FT% .745 .672 .676 .854 .851 .625 .778 .618 .900 .556 1.00 .500 .000 .718 .658 FT% .752 .602 .829 .728 .602 .829 .738 .654 .810 .333 .596 .500 .333	0FF 90 85 52 29 21 30 26 19 11 3 2 2 2 1 54 435 426 0FF 58 96 66 24 4 55 15 4 8 38 17 3	DEF 194 150 108 85 33 54 48 5 14 5 9 1 59 923 628 DEF 140 175 179 130 100 71 112 6	REB 284 235 182 137 106 63 80 67 39 8 16 79 2 113 1358 1054 REB 198 271 245 151 48 14 109 29 9	AVG 8.4 6.9 5.4 4.3 4.1 2.0 5.0 0.5 0.7 0.5 0.6 0.1 39.9 31.0 AVG 5.5 7.5 6.8 4.4 4.3 1.3 2.8 3.5 1.2 0.5	PF 54 96 72 41 57 45 27 45 25 5 8 11 14 5 5 615 PF 78 108 103 45 68 41 8 5 9 12 11	A 82 33 16 238 51 27 7 5 43 2 19 8 7 3 541 434 434 94 37 92 284 10 27 1	70 67 66 49 118 51 18 12 19 15 38 8 4 9 9 530 378 7	BL 10 600 16 5 3 7 0 0 1 1 1 0 0 134 121 BL 15 91 9 5 21 6 4 4 17 7 0 0	\$T 46 10 22 37 23 18 12 6 10 1 1 1 1 2 267 \$T 7 35 40 7 35 40 19 19 17 2 2 19 19 19 19 19 19 19 19 19 19 19 19 19	474 408 359 337 241 71 107 73 27 33 25 34 2 2428 2206 PTS 600 488 444 354 295 268 25 140 37 16	13.9 12.0 10.6 10.5 9.1 7.8 4.4 4.3 1.1 0.1 71.4 64.9 AVG 16.7 13.6 12.3 10.1 1.5 5.0 9.1 1.6 1.6 1.6 1.6 1.6 1.6 1.6 1.6 1.6 1
1998-99 Doverall: 24-10, ACC: 10 Player Okulaja, Ademola Haywood, Brendan Lang, Kris Cota, Ed Capel, Jason Owens, Max Evtimov, Vasco Bersticker, Brian Curry, Ronald Melendez, Orlando Newby, Terrence Brooker, Michael Frederick, Brad Williams, Scott Team UNC Dipponents 1999-2000 Dverall: 22-14, ACC: 9- Player Forte, Joseph Haywood, Brendan Capel, Jason Cota, Ed Lang, Kris Dwens, Max Bersticker, Brian Peppers, Julius Melendez, Orlando Brooker, Michael Newby, Terrence	0-6 (3rd), NCAA GP 34 34 34 32 26 31 16 34 26 15 24 14 30 16 34 34 35 36 36 36 36 35 31 24 18 30	1st round, No. 1 FG 155-351 160-247 148-256 110-271 69-161 88-204 28-64 46-89 23-94 9-17 10-32 9-25 12-28 1-2-28 868-1841 822-2091 Final 4, No. 11 FG 228-497 191-274 141-318 131-296 122-240 95-194 12-17 56-98 16-40 5-26	3 in me FG% .442 .648 .578 .406 .429 .431 .438 .517 .245 .529 .313 .360 .429 .500 .471 .393 in coac FG% .459 .697 .443 .508 .449 .706 .571 .400 .192 .290	heia and No. 3FG 59-137 0-0 0-0 42-102 23-56 25-70 0-1 1-2 6-42 0-1 8-19 5-16 6-13 0-1 175-460 246-752 hes' poll 3FG 56-156 0-0 46-121 33-90 0-0 27-73 0-0 0-0 1-8 4-21 1-12	18 in co 3FG% .431 ————————————————————————————————————	aches' polls FT 105-141 88-131 63-94 75-111 76-89 40-47 15-24 14-18 21-34 9-10 5-9 2-2 4-8 0-2 517-720 316-480 FT 88-117 106-176 116-140 59-81 51-78 51-63 1-3 28-47 4-8 2-6 3-6	FT% .745 .672 .676 .676 .854 .851 .625 .778 .618 .900 .556 1.00 .500 .718 .658 FT% .752 .602 .829 .728 .654 .810 .333 .596 .500	0FF 90 85 52 29 21 30 26 19 11 3 2 2 2 10 0 1 54 435 426 0 66 24 55 15 4 38 17 3 3 5	DEF 194 150 130 108 85 33 54 48 28 5 14 5 9 9 1 59 923 628 DEF 140 175 179 130 96 33 10 71 12 6	REB 284 235 182 137 106 63 80 67 39 8 16 7 19 2 113 1358 1054 REB 198 271 245 154 151 48 14 109 29 16	AVG 8.4 6.9 5.4 4.3 4.1 2.0 5.0 2.0 1.5 0.5 0.7 0.5 0.6 0.1 39.9 31.0 AVG 5.5 7.5 6.8 4.4 4.3 2.8 3.5 1.3 2.0 5.0 5.0 6.0 6.0 6.0 6.0 6.0 6.0 6.0 6	PF 54 96 72 41 57 45 25 5 8 11 14 5 5 615 PF 78 108 103 45 68 41 8 59 12 11 19	A 82 33 16 238 51 27 7 5 43 2 19 8 7 3 541 434 A 94 37 92 284 10 27 1 9 9 7 2 2 25	70 67 666 49 118 51 18 12 19 15 8 4 9 9 530 378 7 10 68 87 7 115 54 35 54 35 54 35 54 54 54 54 54 54 54 54 54 54 54 54 54	BL 10 60 16 5 3 7 0 0 1 1 1 1 0 1 1 1 1 1 1 1 1 1 1 1 1	\$T 46 10 22 37 23 18 12 6 10 1 1 1 2 2 6 7 3 2 2 1 9 1 9 1 9 1 9 1 9 1 9 1 9 1 9 1 9	474 408 359 337 241 71 107 73 27 33 25 34 2 2428 2206 PTS 600 488 444 354 295 140 37 16 22	13.9 12.0 10.6 10.5 9.1 7.8 4.4 3.1 1.8 1.4 1.8 1.1 0.1 71.4 64.9 4.5 10.1 8.4 4.5 10.5 10.5 10.5 10.5 10.5 10.5 10.5 10
1998-99 Diverall: 24-10, ACC: 10 Player Dkulaja, Ademola Haywood, Brendan Lang, Kris Cota, Ed Capel, Jason Dwens, Max Evtimov, Vasco Bersticker, Brian Curry, Ronald Melendez, Orlando Newby, Terrence Brooker, Michael Frederick, Brad Williams, Scott Feam JNC Dipponents 1999-2000 Diverall: 22-14, ACC: 9- Player Forte, Joseph Haywood, Brendan Capel, Jason Cota, Ed Lang, Kris Dowens, Max Bersticker, Brian Peppers, Julius Melendez, Orlando Brooker, Michael Newby, Terrence Everett, Jim	0-6 (3rd), NCAA GP 34 34 34 32 26 31 16 34 26 15 24 14 30 16 34 34 36 36 36 36 36 36 35 35 35 31 24 18 30 15	1st round, No. 1 FG 155-351 160-247 148-256 110-271 69-161 88-204 28-64 46-89 23-94 9-17 10-32 9-25 12-28 868-1841 822-2091 Final 4, No. 11 FG 228-497 191-274 141-318 131-296 122-240 95-194 12-17 56-98 16-40 5-26 9-31 2-5	3 in me FG% .442 .648 .578 .406 .429 .431 .438 .517 .245 .529 .313 .360 .429 .500 .471 .393 in coac FG% .459 .459 .697 .443 .443 .508 .490 .706 .571 .400 .192 .290 .400	hdia and No. 3FG 59-137 0-0 0-0 42-102 23-56 25-70 0-1 1-2 6-42 0-1 8-19 5-16 6-13 0-1 175-460 246-752 hes' poll 3FG 56-156 0-0 46-121 33-90 0-0 27-73 0-0 0-0 1-8 4-21 1-12 0-0	18 in co 3FG% .431	aches' polls FT 105-141 88-131 63-94 75-111 76-89 40-47 15-24 14-18 21-34 9-10 5-9 2-2 4-8 0-2 517-720 316-480 FT 88-117 106-176 116-140 59-81 51-78 51-63 1-3 28-47 4-8 2-6 3-6 6-7	FT% .745 .672 .670 .676 .854 .851 .625 .778 .618 .900 .556 1.00 .500 .718 .658 FT% .752 .602 .829 .728 .654 .810 .333 .596 .500 .857	0FF 90 85 52 29 21 30 26 19 11 3 2 2 10 1 54 435 426 0FF 58 96 66 24 55 15 4 38 17 3 5 5 2	DEF 194 150 130 108 85 33 54 48 5 14 5 9 9 1 175 179 130 96 33 10 71 12 6 6 11	REB 284 235 182 137 106 63 80 67 39 8 16 7 193 1358 1054 REB 198 271 245 154 151 48 14 109 29 9 9 16 11	AVG 8.4 6.9 5.4 4.3 4.1 2.0 5.0 2.0 1.5 0.7 0.5 0.1 39.9 31.0 AVG 5.5 7.5 6.8 4.4 4.3 2.8 3.5 1.2 0.5 0.7	PF 54 96 72 41 57 45 25 5 8 11 14 5 505 615 PF 78 108 103 45 68 41 8 59 12 11 19 6	A 82 33 16 238 51 27 7 5 43 2 19 8 7 3 541 434 A 94 10 27 1 9 9 7 7 2 25 1	70 67 66 49 118 12 38 5 19 15 8 4 9 5 530 378 7 7 15 68 87 115 54 9 9 15 53 10 10 10 10 10 10 10 10 10 10 10 10 10	BL 10 60 16 5 3 7 0 0 1 1 1 0 0 1 1 3 4 1 2 1 1 5 9 1 9 5 2 1 1 6 4 1 7 7 0 0 3 0 0 0 0 1 1 1 7 7 0 0 3 0 0 0 0 1 1 1 1 1 1 1 1 1 1 1 1 1	\$T 46 10 22 37 23 18 12 6 10 1 1 1 3 2 2 1 192 267 \$T 54 40 19 19 19 19 19 19 19 19 19 19 19 19 19	474 408 359 337 241 71 107 73 27 33 25 34 2 2428 2206 PTS 600 488 444 354 295 268 25 140 37 160 160 160 160 160 160 160 160	13.9 12.0 10.6 10.5 9.1 7.8 4.4 1.8 1.8 1.4 1.1 64.9 AVG 12.3 10.1 8.4 7.4 7.4 9.1 9.1 9.1 9.1 9.1 9.1 9.1 9.1 9.1 9.1
1998-99 Diverall: 24-10, ACC: 10 Player Okulaja, Ademola Haywood, Brendan Lang, Kris Cota, Ed Lapel, Jason Dwens, Max Evtimov, Vasco Bersticker, Brian Curry, Ronald Melendez, Orlando Newby, Terrence Brooker, Michael Frederick, Brad Milliams, Scott Feam JNC Dipponents 1999-2000 Diverall: 22-14, ACC: 9- Player Forte, Joseph Haywood, Brendan Lapel, Jason Cota, Ed Lang, Kris Dwens, Max Bersticker, Brian Peppers, Julius Melendez, Orlando Brooker, Michael Newby, Terrence Everett, Jim Johnson, Will	0-6 (3rd), NCAA GP 34 34 34 32 26 31 16 34 26 15 24 14 30 16 34 34 34 35 36 36 36 36 36 36 37 38 38 38 38 38 38 38 38 38 38 38 38 38	1st round, No. 1 FG 155-351 160-247 148-256 110-271 69-161 88-204 28-64 46-89 23-94 9-17 10-32 9-25 12-28 868-1841 822-2091 Final 4, No. 11 FG 228-497 191-274 141-318 131-296 122-240 95-194 12-17 56-98 16-40 5-26 9-31 2-5 3-15	3 in me FG% .442 .648 .578 .406 .429 .431 .438 .517 .245 .529 .313 .360 .429 .500 .471 .393 in coac FG% .459 .697 .443 .508 .490 .706 .571 .400 .192 .290	heia and No. 3FG 59-137 0-0 0-0 42-102 23-56 25-70 0-1 1-2 6-42 0-1 8-19 5-16 6-13 0-1 175-460 246-752 hes' poll 3FG 56-156 0-0 46-121 33-90 0-0 27-73 0-0 0-0 1-8 4-21 1-12 0-0 0-4	18 in co 3FG% .431	aches' polls FT 105-141 88-131 63-94 75-111 76-89 40-47 15-24 14-18 21-34 9-10 5-9 2-2 4-8 0-2 517-720 316-480 FT 88-117 106-176 116-140 59-81 51-78 51-63 1-3 28-47 4-8 2-6 3-6 6-7 3-4	FT% .745 .672 .670 .676 .854 .851 .625 .778 .618 .900 .556 1.00 .500 .000 .718 .658 FT% .758 .618 .829 .728 .654 .810 .333 .596 .500 .333 .596 .500 .857 .750	0FF 90 85 52 29 21 30 26 19 11 3 2 2 10 1 54 435 426 0FF 58 96 66 24 55 15 4 38 17 3 5 5 2 6 6	DEF 194 150 130 108 85 33 54 48 28 5 14 5 9 9 1 175 179 130 96 33 10 71 12 6	REB 284 235 182 137 106 63 80 67 39 8 16 7 113 1358 1054 REB 198 271 245 154 151 48 14 109 29 9 16 11 18	AVG 8.4 6.9 5.4 4.1 2.0 5.0 2.0 1.5 0.7 0.5 0.6 0.1 39.9 31.0 AVG 5.5,7.5 6.8 4.4 4.3 1.3 2.8 3.5 1.2 0.5 0.7 0.5	PF 54 96 72 41 57 45 25 5 8 11 14 5 5 615 615 PF 78 103 45 68 41 8 59 12 11 19 6 12	A 82 33 16 238 51 27 7 5 43 2 19 8 7 3 541 434 434 10 27 19 284 10 27 19 284 10 27 10 21 21 21 21 21 21 21 21 21 21 21 21 21	10 67 66 49 118 12 38 5 19 15 8 4 9 5 30 378 15 68 87 115 54 35 5 19 10 10 10 10 10 10 10 10 10 10 10 10 10	BL 10 60 16 5 3 7 0 0 30 0 1 1 1 0 0 1 134 121 BL 15 91 9 5 21 1 6 4 17 7 0 0 3 3 0 0 0 0	\$T 46 10 22 37 23 18 12 6 10 1 1 3 2 2 1 1 92 267 \$T 40 19 17 2 3 3 5 40 19 19 19 19 19 19 19 19 19 19 19 19 19	474 408 359 337 241 71 107 73 25 34 2 2428 2206 PTS 600 488 444 354 295 268 27 37 48 48 49 49 49 49 49 49 49 49 49 49	13.9 12.0 10.6 9.1 7.8 4.4 1.8 1.8 1.1 0.1 71.4 64.9 AVG 7.3 6.0 7.0 9.1 10.1 10.5 10.5 10.5 10.5 10.5 10.5 10
1998-99 19verall: 24-10, ACC: 10 Player Okulaja, Ademola Haywood, Brendan Lang, Kris Cota, Ed Capel, Jason Owens, Max Evtimov, Vasco Bersticker, Brian Curry, Ronald Melendez, Orlando Newby, Terrence Brooker, Michael Frederick, Brad Williams, Scott Team UNC Opponents 1999-2000 Overall: 22-14, ACC: 9- Player Forte, Joseph Haywood, Brendan Capel, Jason Cota, Ed Lang, Kris Owens, Max Bersticker, Brian Peppers, Julius Melendez, Orlando Brooker, Michael Newby, Terrence Everett, Jim Johnson, Will Holmes, Jonathan	0-6 (3rd), NCAA GP 34 34 34 32 26 31 16 34 34 34 34 34 34 34 35 36 36 36 36 36 36 35 36 35 36 36 36 36 36 35 31 24 18 30 15 24 25	1st round, No. 1 FG 155-351 160-247 148-256 110-271 69-161 88-204 28-64 46-89 23-94 9-17 10-32 9-25 12-28 1-2 868-1841 822-2091 Final 4, No. 11 FG 228-497 191-274 141-318 131-296 122-240 95-194 12-17 56-98 16-40 5-26 9-31 2-5 3-15 3-11	3 in me FG% .442 .648 .578 .406 .429 .431 .438 .517 .245 .529 .313 .360 .429 .500 .471 .393 in coac FG% .443 .443 .443 .508 .490 .706 .571 .400 .192 .290 .400 .273	hes' poll 3FG 56-156 0-0 46-121 33-90 0-0 46-121 1-12 0-0 46-121 1-12 0-0 1-8 4-21 1-12	18 in co 3F6% .431 — .412 .411 .357 .000 .500 .143 .000 .421 .312 .462 .000 .380 .327 3F6% .359 — .380 .367 — .370 — .125 .190 .083 — .000 .167	aches' polls FT 105-141 88-131 63-94 75-111 76-89 40-47 15-24 14-18 21-34 9-10 5-9 2-2 4-8 0-2 517-720 316-480 FT 88-117 106-176 116-140 59-81 51-78 51-63 1-3 28-47 4-8 2-6 3-6 6-7 3-4	FT% .745 .672 .670 .676 .854 .851 .625 .778 .618 .900 .556 1.00 .000 .718 .658 FT% .752 .602 .829 .728 .602 .829 .728 .654 .810 .333 .596 .500 .333 .500 .857 .750	0FF 90 85 52 29 21 30 26 19 11 3 2 2 10 154 435 426 0FF 58 96 66 24 55 15 4 38 17 3 5 5 2 6 0 0	DEF 194 150 108 85 33 54 48 5 14 5 9 1 59 923 628 DEF 140 175 179 130 96 33 10 71 11 96 11	REB 284 235 182 137 106 63 80 67 39 8 16 79 2 113 1358 1054 REB 198 271 245 154 151 48 14 109 9 16 11 18 4	AVG 8.4 6.9 5.4 4.3 4.1 2.0 5.0 2.0 1.5 0.5 0.6 0.1 39.9 31.0 AVG 5.5 7.5 6.8 4.4 4.3 1.3 2.8 3.5 0.5 0.5 0.5 0.5 0.6 0.1	PF 54 96 72 41 57 45 27 45 25 5 8 11 14 5 5 615 PF 78 108 103 45 68 41 8 5 9 12 11 19 6 12 6	A 82 33 16 238 51 27 7 5 43 2 19 8 7 3 5 41 434 434 10 27 1 1 9 2 2 2 5 1 1 7 7 7 7 7 7 7 7 7 7 7 7 7 7 7 7 7	70 67 66 49 118 51 51 18 51 19 15 38 4 4 9 5 378 7 10 85 68 87 7 115 5 5 117 7 21 3 21 3 21 3 3 4 4 3 5 5 5 6 6 7 1 7 1 7 1 8 7 8 7 8 7 8 7 8 7 8 7 8 8 8 8	BL 10 60 16 5 3 7 0 0 1 1 1 0 0 134 121 BL 15 91 6 4 4 17 7 7 0 0 0 0 0 0	\$T 46 10 22 37 23 18 12 6 10 1 1 1 1 2 267 \$T 7 35 40 19 17 2 19 19 10 0 0 0 0 0 0 0 0 0 0 0 0 0 0 0	474 408 359 337 241 71 107 73 27 33 25 34 2 2428 2206 PTS 600 488 444 354 295 268 25 140 160 160 160 160 160 160 160 16	13.9 12.0 10.6 10.5 9.1 7.8 4.4 4.3 1.1 0.1 71.4 64.9 4.5 10.1 7.1 7.4 7.4 7.4 7.4 7.4 7.4 7.4 7.4 7.4 7.6 7.6 7.6 7.6 7.6 7.6 7.6 7.6 7.6 7.6
1998-99 Doverall: 24-10, ACC: 10 Player Okulaja, Ademola Haywood, Brendan Lang, Kris Cota, Ed Capel, Jason Owens, Max Evtimov, Vasco Bersticker, Brian Curry, Ronald Melendez, Orlando Newby, Terrence Brooker, Michael Frederick, Brad Williams, Scott Team UNC Dopponents 1999-2000 Doverall: 22-14, ACC: 9- Player Forte, Joseph Haywood, Brendan Capel, Jason Cota, Ed Lang, Kris Dwens, Max Bersticker, Brian Peppers, Julius Melendez, Orlando Brooker, Michael Newby, Terrence Everett, Jim Johnson, Will Holmes, Jonathan Laczkowski, Matt	0-6 (3rd), NCAA GP 34 34 34 34 32 26 31 16 34 26 15 24 14 30 16 34 34 35 36 36 36 36 36 36 37 31 24 18 30 15 24 18 30 15 24 18 30 15 24 18 30 15 24 18	1st round, No. 1 FG 155-351 160-247 148-256 110-271 69-161 88-204 28-64 46-89 23-94 9-17 10-32 9-25 12-28 1-2 868-1841 822-2091 Final 4, No. 11 FG 228-497 191-274 141-318 131-296 122-240 95-194 12-17 56-98 16-40 5-26 9-31 2-5 3-15 3-11	3 in me FG% .442 .648 .578 .406 .429 .431 .438 .517 .245 .529 .313 .360 .429 .500 .471 .393 in coac FG% .443 .443 .508 .490 .706 .571 .400 .192 .290 .400 .200 .273 .000	heia and No. 3FG 59-137 0-0 0-0 42-102 23-56 25-70 0-1 1-2 6-42 0-1 8-19 5-16 6-13 0-1 175-460 246-752 hes' poll 3FG 56-156 0-0 46-121 33-90 0-0 27-73 0-0 0-0 1-8 4-21 1-12 0-0 0-4 1-6 0-0	18 in co 3FG% .431	aches' polls FT 105-141 88-131 63-94 75-111 76-89 40-47 15-24 14-18 21-34 9-10 5-9 2-2 4-8 0-2 517-720 316-480 FT 88-117 106-176 116-140 59-81 51-78 51-63 1-3 28-47 4-8 2-6 3-6 6-7 3-4 0-0 0-2	FT% .745 .672 .676 .676 .854 .851 .625 .778 .618 .900 .556 1.00 .500 .000 -718 .658 FT% .752 .602 .829 .728 .654 .810 .333 .596 .500 .857 .750	0FF 90 85 52 29 30 26 19 11 3 2 2 2 1 30 435 426 0FF 58 96 66 24 4 55 5 15 4 38 17 3 5 2 6 6 0 0 0	DEF 194 150 130 108 85 33 54 48 28 5 14 59 9 23 628 DEF 140 175 179 130 96 33 10 71 12 6	REB 284 235 182 137 106 63 80 67 39 8 16 79 2 113 1358 1054 REB 198 271 245 151 48 14 109 29 16 11 18 4 1	AVG 8.4 6.9 5.4 4.3 4.1 2.0 5.0 2.0 1.5 0.5 0.6 0.1 39.9 31.0 AVG 5.5 7.5 6.8 4.4 4.3 2.8 3.5 1.2 0.5 0.7 0.5 0.7 0.0 0.0 0.0 0.0 0.0 0.0 0.0	PF 54 96 72 41 57 45 25 5 8 11 14 5 5 505 615 PF 78 108 103 45 68 8 59 12 11 19 6 6 12 6 2	A 82 333 16 238 51 27 7 5 43 2 19 8 7 7 3 5 41 434 434 434 10 27 11 9 9 7 2 2 2 11 11 11 11 11 11 11 11 11 11 11	70 67 666 49 118 51 18 12 19 15 8 8 5 9 9 530 378 7 10 8 5 68 87 7 115 5 12 29 11 3 4 4 9 11 11 11 11 11 11 11 11 11 11 11 11 1	BL 10 60 16 5 3 7 0 0 1 1 1 1 0 1 1 1 1 1 1 1 1 1 1 1 1	\$T 46 10 22 37 23 18 12 6 10 1 1 1 1 2 267 \$T 7 35 40 19 2 19 2 35 40 19 10 10 10 10 10 10 10 10 10 10 10 10 10	474 408 359 337 241 71 107 73 27 33 25 34 2 2428 2206 PTS 600 488 444 354 295 268 25 140 37 16 22 10 10 10 10 10 10 10 10 10 10	13.9 12.0 10.6 10.5 9.1 7.8 4.4 4.3 1.1 0.1 71.4 64.9 4.6 7.4 5.0 9.0 7.7 9.1 9.1 9.1 9.1 9.1 9.1 9.1 9.1 9.1 9.1
1998-99 Diverall: 24-10, ACC: 10 Player Okulaja, Ademola Haywood, Brendan Lang, Kris Cota, Ed Capel, Jason Owens, Max Evtimov, Vasco Bersticker, Brian Curry, Ronald Melendez, Orlando Newby, Terrence Brooker, Michael Frederick, Brad Williams, Scott Team UNC Dipponents 1999-2000 Diverall: 22-14, ACC: 9- Player Forte, Joseph Haywood, Brendan Capel, Jason Cota, Ed Lang, Kris Owens, Max Bersticker, Brian Peppers, Julius Melendez, Orlando Brooker, Michael Newby, Terrence Everett, Jim Johnson, Will Holmes, Jonathan Laczkowski, Matt White, Kenny	0-6 (3rd), NCAA GP 34 34 34 32 26 31 16 34 34 34 34 34 34 34 35 36 36 36 36 36 36 35 36 35 36 36 36 36 36 35 31 24 18 30 15 24 25	1st round, No. 1 FG 155-351 160-247 148-256 110-271 69-161 88-204 28-64 46-89 23-94 9-17 10-32 9-25 12-28 1-2 868-1841 822-2091 Final 4, No. 11 FG 228-497 191-274 141-318 131-296 122-240 95-194 12-17 56-98 16-40 5-26 9-31 2-5 3-15 3-11	3 in me FG% .442 .648 .578 .406 .429 .431 .438 .517 .245 .529 .313 .360 .429 .500 .471 .393 in coac FG% .443 .443 .443 .508 .490 .706 .571 .400 .192 .290 .400 .273	hes' poll 3FG 56-156 0-0 46-121 33-90 0-0 46-121 1-12 0-0 46-121 1-12 0-0 1-8 4-21 1-12	18 in co 3F6% .431 — .412 .411 .357 .000 .500 .143 .000 .421 .312 .462 .000 .380 .327 3F6% .359 — .380 .367 — .370 — .125 .190 .083 — .000 .167	aches' polls FT 105-141 88-131 63-94 75-111 76-89 40-47 15-24 14-18 21-34 9-10 5-9 2-2 4-8 0-2 517-720 316-480 FT 88-117 106-176 116-140 59-81 51-78 51-63 1-3 28-47 4-8 2-6 3-6 6-7 3-4	FT% .745 .672 .670 .676 .854 .851 .625 .778 .618 .900 .556 1.00 .000 .718 .658 FT% .752 .602 .829 .728 .602 .829 .728 .654 .810 .333 .596 .500 .333 .500 .857 .750	OFF 90 85 52 29 21 30 26 19 11 3 2 2 2 10 0 0 1	DEF 194 150 130 108 85 33 54 48 5 14 5 9 1 59 923 628 DEF 140 175 179 130 96 33 10 71 12 6 6 11 9	REB 284 235 182 137 106 63 80 67 39 8 16 7 19 2 113 1358 1054 REB 198 271 245 154 151 48 14 109 29 9 16 11 18 4 1	AVG 8.4 6.9 5.4 4.3 4.1 2.0 5.0 2.0 1.5 0.5 0.6 0.1 39.9 31.0 AVG 5.5 7.5 6.8 4.4 4.3 1.3 2.8 3.5 0.5 0.5 0.5 0.5 0.6 0.1	PF 54 96 72 41 57 45 27 45 25 5 8 11 14 5 5 615 PF 78 108 103 45 68 41 8 5 9 12 11 19 6 12 6	A 82 33 16 238 51 27 7 5 43 2 19 8 7 3 5 41 434 434 10 27 1 1 9 2 2 2 5 1 1 7 7 7 7 7 7 7 7 7 7 7 7 7 7 7 7 7	T0 67 666 499 1188 122 388 5 199 155 88 4 4 99 115 568 87 115 54 35 55 299 11 3 3 4 4 8 8 0 0 0	BL 10 60 16 5 3 7 0 0 1 1 1 0 0 134 121 BL 15 91 6 4 4 17 7 7 0 0 0 0 0 0	\$T 46 10 22 37 23 18 12 6 10 1 1 1 1 2 267 \$T 7 35 40 19 17 2 19 19 10 0 0 0 0 0 0 0 0 0 0 0 0 0 0 0	474 408 359 337 241 71 107 73 27 33 25 34 2 2428 2206 PTS 600 488 444 354 295 268 25 140 160 160 160 160 160 160 160 16	13.9 12.0 10.6 10.5 9.1 7.8 4.4 4.3 1.1 0.1 71.4 64.9 4.6 7.4 5.0 9.0 7.7 9.1 9.1 9.1 9.1 9.1 9.1 9.1 9.1 9.1 9.1
1998-99 Overall: 24-10, ACC: 10 Player Okulaja, Ademola Haywood, Brendan Lang, Kris Cota, Ed Capel, Jason Owens, Max Evtimov, Vasco Bersticker, Brian Curry, Ronald Melendez, Orlando Newby, Terrence Brooker, Michael Frederick, Brad Williams, Scott Team UNC Opponents 1999-2000 Overall: 22-14, ACC: 9- Player Forte, Joseph Haywood, Brendan Capel, Jason Cota, Ed Lang, Kris Owens, Max Bersticker, Brian Peppers, Julius Melendez, Orlando Brooker, Michael Newby, Terrence Everett, Jim Johnson, Will Holmes, Jonathan Laczkowski, Matt White, Kenny Team	0-6 (3rd), NCAA GP 34 34 34 32 26 31 16 34 26 15 24 14 30 16 34 34 36 36 36 36 36 36 36 37 36 37 38 38 38 38 38 38 38 38 38 38 38 38 38	1st round, No. 1 FG 155-351 160-247 148-256 110-271 69-161 88-204 28-64 46-89 23-94 9-17 10-32 9-25 12-28 868-1841 822-2091 Final 4, No. 11 FG 228-497 191-274 141-318 131-296 122-240 95-194 12-17 56-98 16-40 5-26 9-31 2-5 3-15 3-11 0-1	3 in me FG% .442 .648 .578 .406 .429 .431 .438 .517 .245 .529 .313 .360 .429 .500 .471 .393 in coac FG% .459 .697 .443 .406 .571 .400 .192 .290 .400 .200 .273 .000 .000	hdia and No. 3FG 59-137 0-0 0-0 42-102 23-56 25-70 0-1 1-2 6-42 0-1 8-19 5-16 6-13 0-1 175-460 246-752 hes' poll 3FG 56-156 0-0 46-121 33-90 0-0 27-73 0-0 0-0 1-8 4-21 1-12 0-0 0-4 1-6 0-0	18 in co 3FG% .431	aches' polls FT 105-141 88-131 63-94 75-111 76-89 40-47 15-24 14-18 21-34 9-10 5-9 2-2 4-8 0-2 517-720 316-480 FT 88-117 106-176 116-140 59-81 51-78 51-63 1-3 28-47 4-8 2-6 6-7 3-4 0-0 0-2 0-2	FT% .745 .672 .670 .676 .854 .851 .625 .778 .618 .900 .556 1.00 .500 .000 .718 .658 FT% .752 .602 .829 .728 .654 .810 .333 .596 .500 .333 .500 .857 .750	OFF 90 85 52 29 21 30 26 19 11 3 2 2 10 1 54 435 426 OFF 58 96 66 24 4 55 15 15 4 6 0 0 0 0 1 48	DEF 194 150 130 108 85 33 54 48 5 14 5 9 9 1 175 179 130 96 33 10 71 12 6 11 9 12 4 10 6 7	REB 284 235 182 137 106 63 80 67 39 8 16 7 193 1358 1054 REB 198 271 245 154 151 48 14 109 29 9 16 11 18 4 115	AVG 8.4 6.9 5.4 4.1 2.0 5.0 2.0 1.5 0.7 0.5 0.1 39.9 31.0 AVG 5.5 6.8 4.4 4.3 1.3 2.8 3.5 1.2 0.5 0.7 0.8 0.9 0.1 0.1 0.1 0.1 0.1 0.1 0.1 0.1	PF 54 96 72 41 57 45 25 5 8 11 14 5 5 615 FF 78 108 103 45 68 41 8 59 12 11 19 6 12 6 2 2	A 82 33 16 238 51 27 7 5 43 2 19 8 7 3 541 434 434 10 27 1 19 9 7 7 2 2 19 10 2 10 10 10 10 10 10 10 10 10 10 10 10 10	T0 67 66 49 118 12 38 5 51 15 15 15 15 15 15 15 15 15 15 15 1	BL 10 60 16 5 3 7 0 0 1 1 1 0 0 1 1 3 4 1 2 1 1 1 1 1 1 1 1 1 1 1 1 1 1 1 1 1	\$T 46 10 22 37 23 18 12 6 10 1 1 1 3 2 2 1 192 267 \$T 54 40 19 17 2 19 3 0 0 0 0 0	474 408 359 337 241 71 107 73 25 34 22 2428 2206 PTS 600 488 444 354 295 265 140 37 16 22 10 9 7	13.9 12.0 10.6 10.5 9.1 7.8 4.4 3.1 1.8 1.4 1.8 1.1 64.9 AVG 16.7 13.6 12.3 10.1 8.4 7.4 7.4 7.4 0.3 0.7 0.7 0.7 0.7 0.7 0.7 0.7 0.7 0.7 0.7
1998-99 Overall: 24-10, ACC: 10 Player Okulaja, Ademola Haywood, Brendan Lang, Kris Cota, Ed Capel, Jason Owens, Max Evtimov, Vasco Bersticker, Brian Curry, Ronald Melendez, Orlando Newby, Terrence Brooker, Michael Frederick, Brad Williams, Scott Team UNC Opponents 1999-2000 Overall: 22-14, ACC: 9- Player Forte, Joseph Haywood, Brendan Capel, Jason Cota, Ed Lang, Kris Owens, Max Bersticker, Brian Peppers, Julius Melendez, Orlando Brooker, Michael Newby, Terrence Everett, Jim Johnson, Will Holmes, Jonathan Laczkowski, Matt White, Kenny	0-6 (3rd), NCAA GP 34 34 34 34 32 26 31 16 34 26 15 24 14 30 16 34 34 35 36 36 36 36 36 36 37 31 24 18 30 15 24 18 30 15 24 18 30 15 24 18 30 15 24 18	1st round, No. 1 FG 155-351 160-247 148-256 110-271 69-161 88-204 28-64 46-89 23-94 9-17 10-32 9-25 12-28 1-2 868-1841 822-2091 Final 4, No. 11 FG 228-497 191-274 141-318 131-296 122-240 95-194 12-17 56-98 16-40 5-26 9-31 2-5 3-15 3-11	3 in me FG% .442 .648 .578 .406 .429 .431 .438 .517 .245 .529 .313 .360 .429 .500 .471 .393 in coac FG% .443 .443 .508 .490 .706 .571 .400 .192 .290 .400 .200 .273 .000	heia and No. 3FG 59-137 0-0 0-0 42-102 23-56 25-70 0-1 1-2 6-42 0-1 8-19 5-16 6-13 0-1 175-460 246-752 hes' poll 3FG 56-156 0-0 46-121 33-90 0-0 27-73 0-0 0-0 1-8 4-21 1-12 0-0 0-4 1-6 0-0	18 in co 3FG% .431	aches' polls FT 105-141 88-131 63-94 75-111 76-89 40-47 15-24 14-18 21-34 9-10 5-9 2-2 4-8 0-2 517-720 316-480 FT 88-117 106-176 116-140 59-81 51-78 51-63 1-3 28-47 4-8 2-6 3-6 6-7 3-4 0-0 0-2	FT% .745 .672 .676 .676 .854 .851 .625 .778 .618 .900 .556 1.00 .500 .000 -718 .658 FT% .752 .602 .829 .728 .654 .810 .333 .596 .500 .857 .750	OFF 90 85 52 29 21 30 26 19 11 3 2 2 2 10 0 0 1	DEF 194 150 130 108 85 33 54 48 5 14 5 9 1 59 923 628 DEF 140 175 179 130 96 33 10 71 12 6 6 11 9	REB 284 235 182 137 106 63 80 67 39 8 16 7 19 2 113 1358 1054 REB 198 271 245 154 151 48 14 109 29 9 16 11 18 4 1	AVG 8.4 6.9 5.4 4.3 4.1 2.0 5.0 2.0 1.5 0.5 0.6 0.1 39.9 31.0 AVG 5.5 7.5 6.8 4.4 4.3 2.8 3.5 1.2 0.5 0.7 0.5 0.7 0.0 0.0 0.0 0.0 0.0 0.0 0.0	PF 54 96 72 41 57 45 25 5 8 11 14 5 5 505 615 PF 78 108 103 45 68 8 59 12 11 19 6 6 12 6 2	A 82 333 16 238 51 27 7 5 43 2 19 8 7 7 3 5 41 434 434 434 10 27 11 9 9 7 7 2 2 2 1 1 1 1 1 1 1 1 1 1 1 1 1 1 1	70 67 666 49 118 51 51 12 38 5 5 19 9 5 378 7 15 68 87 115 54 35 68 87 115 54 35 68 87 115 54 115 54 115 115 115 115 115 115 1	BL 10 60 16 5 3 7 0 0 1 1 1 1 0 1 1 1 1 1 1 1 1 1 1 1 1	\$T 46 10 22 37 23 18 12 6 10 1 1 1 1 2 267 \$T 7 35 40 19 2 19 2 35 40 19 10 10 10 10 10 10 10 10 10 10 10 10 10	474 408 359 337 241 71 107 73 27 33 25 34 2 2428 2206 PTS 600 488 444 354 295 268 25 140 37 16 22 10 10 10 10 10 10 10 10 10 10	13.9 12.0 10.6 10.5 9.1 7.8 4.4

2000-01																		
		ICAA 2nd round, No.																
Player	GP-GS	751 559	FG%	3FG	3FG%	122 156	FT%	0FF	DEF	REB	AVG	PF 60	116	T0 84	BL	ST 67	PTS	AVG
Forte, Joseph Haywood, Brenda	33 n 33	251-558 155-262	.450	55-146 0-0	.3//	133-156 95-184	.853 .516	41 105	160 137	201	6.1 7.3	60 97	116 42	66	12 120	67 18	690 405	20.9
Capel, Jason	33	124-264	.470	56-134	.418	73-184	.785	62	180	242	7.3	74	111	54	9	36	377	11.4
Lang, Kris	33	160-291	.550	0-0		53-102	.520	69	119	188	5.7	76	23	52	22	18	373	11.3
Peppers, Julius	25	63-98	.643	0-0	_	51-76	.671	40	59	99	4.0	58	19	34	6	13	177	7.1
Owens, Max	30	59-145	.407	21-69	.304	31-37	.838	18	24	42	1.4	29	27	33	3	16	170	5.7
Curry, Ronald	28	53-123	.431	20-57	.351	27-47	.574	6	88	94	3.4	58	119	82	0	34	153	5.5
Morrison, Brian	32	29-88	.330	17-45	.378	22-35	.629	5	30	35	1.1	43	38	38	2	13	97	3.0
Holmes, Jonathan	ո 14	4-8	.500	3-6	.500	12-13	.923	2	9	11	0.8	9	11	6	0	1	23	1.6
Boone, Adam	32	15-50	.300	10-31	.323	9-12	.750	1	28	29	0.9	27	44	33	1	15	49	1.5
Johnson, Will	22	9-20	.450	2-7	.286	13-18	.722	6	21	27	1.2	11	9	5	0	2	33	1.5
Bersticker, Brian	20	13-34	.382	0-5	.000	5-10	.500	8	13	21	1.0	13	4	6	7	1	31	1.5
Brooker, Michael	17	6-20	.300	4-17	.235	5-8	.625	7	3	10	0.6	14	10	15	0	8	21	1.2
Melendez, Orland		3-6	.500	1-2	.500		1.000	1	7_	8	0.8	2	2	4	1	2	8	0.8
Everett, Jim	13	1-5	.200	0-0		2-2	1.000	2	5	7	0.5	5	1	1	1	0	4	0.3
Team	22	045 1070	470	100 510	204	E20 704	670	38	69	107	41.0	F70	E70	5	104	044	0011	70.1
UNC	33 33	945-1972 859-2196	.479 .391		.364 .324	532-794 380-578	.670 .657	411 469	952 758	1363 1227	41.3 37.2	576 669	576 461	518 447	184 108	244 298	2611 2341	79.1 70.9
Opponents	33	039-2190	.551	243-743	.324	300-370	.037	403	750	1221	37.2	003	401	447	100	230	2341	70.5
2001-02																		
Overall: 8-20, ACC	: 4-12 (T-7th)																	
Player	GP-GS	FG	FG%	3FG	3FG%	FT	FT%	OFF	DEF	REB	AVG	PF	Α	T0	BL	ST	PTS	AVG
Capel, Jason	25	119-279	.427	39-126	.310	112-136	.824	65	149	214	8.6	68	75	65	2	29	389	15.6
Lang, Kris	26	146-291	.502	0-1	.000	73-113	.646	43	114	157	6.0	62	25	51	33	22	365	14.0
Williams, Jawad	28	104-202	.515	21-55	.382	44-79	.557	47	71	118	4.2	39	34	44	16	17	273	9.8
Boone, Adam	28	66-144	.458	34-79	.430	36-44	.818	6	56	62	2.2	39	89	72	3	19	202	7.2
Morrison, Brian	28	65-192	.339	42-125	.336	28-37	.757	9	31	40	1.4	72	72	63	3	11	200	7.1
Scott, Melvin	28	62-155	.400	28-80	.350	23-36	.639	6	23	29	1.0	48	55	58	1	27	175	6.2
Manuel, Jackie	26	46-140	.329	22-70	.314	30-53	.566	27	65	92	3.5	62	55	45	16	26	144	5.5
Bersticker, Brian	28	47-83	.566	2-3	.667	15-24	.625	20	49	69	2.5	55	16	20	19	5	111	4.0
Johnson, Will	28	31-71	.437	18-42	.429	28-40	.700	30	39	69	2.5	48	38	21	1	3	108	3.9
Melendez, Orland		13-29	.448	2-12	.167	3-6	.500	9	13	22	1.3	10	7	9	5	4	31	1.8
Holmes, Jonathan		5-10	.500	4-7	.571	1-2	.500	1	6	7	0.5	3	10	6	0	1	15	1.1
Everett, Joe	9	3-7 0-4	.429	0-1 0-3	.000	2-2	1.000	3	7	10	0.2	0	0	1 1	0	0	<u>8</u> 1	0.9
McLamb, Phillip	6 6	0-4	.000	0-3	.000	1-2 0-0	.500	0	1 0	1 0	0.2	1	0	0	0	1	0	0.2
Price, Damien Fingleton, Neil	1	0-3	.000	0-2	.000	0-0		0	1	1	1.0	0	0	1	0	0	0	0.0
Team	1	0-2	.000	0-0		0-0		39	41	80	1.0	- 0	0	4	- 0	- 0	0	0.0
UNC	28	707-1612	.439	212-606	.350	396-574	.690	305	666	971	34.7	508	477	461	99	167	2022	72.2
Opponents	28	803-1776	.452		.362	386-546	.707	362	685	1047	37.4	534	394	357	99	259	2208	78.9
• •																		
2002-03																		
2002-03 Overall: 19-16, AC																		
Overall: 19-16, AC Player	GP-GS	FG	FG%	3FG	3FG%	FT	FT%	OFF	DEF	REB	AVG	PF	A	TO	BL	ST	PTS	AVG
Overall: 19-16, AC Player McCants, Rashad	GP-GS 35	FG 215-438	.491	72-174	.414	92-132	.697	58	104	162	4.6	95	51	81	19	49	594	17.0
Overall: 19-16, AC Player McCants, Rashad Williams, Jawad	GP-GS 35 34	FG 215-438 182-406	.491 .448	72-174 45-136	.414	92-132 97-129	.697 .752	58 54	104 137	162 191	4.6 5.6	95 72	51 67	81 60	19 37	49 35	594 506	17.0 14.9
Overall: 19-16, AC Player McCants, Rashad Williams, Jawad Felton, Raymond	GP-GS 35 34 35	FG 215-438 182-406 151-379	.491 .448 .398	72-174 45-136 69-193	.414 .331 .358	92-132 97-129 79-114	.697 .752 .693	58 54 29	104 137 114	162 191 143	4.6 5.6 4.1	95 72 92	51 67 235	81 60 130	19 37 9	49 35 56	594 506 450	17.0 14.9 12.9
Overall: 19-16, AC Player McCants, Rashad Williams, Jawad Felton, Raymond May, Sean	35 34 35 11	FG 215-438 182-406 151-379 51-108	.491 .448 .398 .472	72-174 45-136 69-193 0-4	.414 .331 .358 .000	92-132 97-129 79-114 23-40	.697 .752 .693 .575	58 54 29 25	104 137 114 64	162 191 143 89	4.6 5.6 4.1 8.1	95 72 92 24	51 67 235 11	81 60 130 21	19 37 9 20	49 35 56 17	594 506 450 125	17.0 14.9 12.9 11.4
Overall: 19-16, AC Player McCants, Rashad Williams, Jawad Felton, Raymond May, Sean Manuel, Jackie	35 34 35 11 35	FG 215-438 182-406 151-379 51-108 85-202	.491 .448 .398 .472 .421	72-174 45-136 69-193 0-4 19-72	.414 .331 .358 .000 .264	92-132 97-129 79-114 23-40 65-106	.697 .752 .693 .575 .613	58 54 29 25 52	104 137 114 64 87	162 191 143 89 139	4.6 5.6 4.1 8.1 4.0	95 72 92 24 90	51 67 235 11 71	81 60 130 21 87	19 37 9 20 28	49 35 56 17 46	594 506 450 125 254	17.0 14.9 12.9 11.4 7.3
Overall: 19-16, AC Player McCants, Rashad Williams, Jawad Felton, Raymond May, Sean Manuel, Jackie Scott, Melvin	35 34 35 11 35 34	215-438 182-406 151-379 51-108 85-202 73-193	.491 .448 .398 .472 .421 .378	72-174 45-136 69-193 0-4 19-72 54-142	.414 .331 .358 .000 .264 .380	92-132 97-129 79-114 23-40 65-106 13-24	.697 .752 .693 .575 .613	58 54 29 25 52 11	104 137 114 64 87 55	162 191 143 89 139 66	4.6 5.6 4.1 8.1 4.0 1.9	95 72 92 24 90 48	51 67 235 11 71 36	81 60 130 21 87 27	19 37 9 20 28 4	49 35 56 17 46 25	594 506 450 125 254 213	17.0 14.9 12.9 11.4 7.3 6.3
Overall: 19-16, AC Player McCants, Rashad Williams, Jawad Felton, Raymond May, Sean Manuel, Jackie Scott, Melvin Noel, David	35 34 35 11 35 34 35	FG 215-438 182-406 151-379 51-108 85-202 73-193 84-166	.491 .448 .398 .472 .421 .378 .506	72-174 45-136 69-193 0-4 19-72 54-142 16-57	.414 .331 .358 .000 .264 .380	92-132 97-129 79-114 23-40 65-106 13-24 23-43	.697 .752 .693 .575 .613 .542 .535	58 54 29 25 52 11 42	104 137 114 64 87 55 81	162 191 143 89 139 66 123	4.6 5.6 4.1 8.1 4.0 1.9 3.5	95 72 92 24 90 48 61	51 67 235 11 71 36 49	81 60 130 21 87 27 50	19 37 9 20 28 4 18	49 35 56 17 46 25 45	594 506 450 125 254 213 207	17.0 14.9 12.9 11.4 7.3 6.3 5.9
Overall: 19-16, AC Player McCants, Rashad Williams, Jawad Felton, Raymond May, Sean Manuel, Jackie Scott, Melvin Noel, David Sanders, Byron	GP-GS 35 34 35 11 35 34 35 34 35	FG 215-438 182-406 151-379 51-108 85-202 73-193 84-166 26-78	.491 .448 .398 .472 .421 .378 .506	72-174 45-136 69-193 0-4 19-72 54-142 16-57 0-0	.414 .331 .358 .000 .264 .380 .281	92-132 97-129 79-114 23-40 65-106 13-24 23-43 15-28	.697 .752 .693 .575 .613 .542 .535	58 54 29 25 52 11 42 38	104 137 114 64 87 55 81 47	162 191 143 89 139 66 123 85	4.6 5.6 4.1 8.1 4.0 1.9 3.5 2.4	95 72 92 24 90 48 61 63	51 67 235 11 71 36 49 15	81 60 130 21 87 27 50 28	19 37 9 20 28 4	49 35 56 17 46 25	594 506 450 125 254 213 207 67	17.0 14.9 12.9 11.4 7.3 6.3 5.9
Overall: 19-16, AC Player McCants, Rashad Williams, Jawad Felton, Raymond May, Sean Manuel, Jackie Scott, Melvin Noel, David Sanders, Byron Johnson, Will	GP-GS 35 34 35 11 35 34 35 35 34 35 33	FG 215-438 182-406 151-379 51-108 85-202 73-193 84-166 26-78 15-46	.491 .448 .398 .472 .421 .378 .506 .333 .326	72-174 45-136 69-193 0-4 19-72 54-142 16-57 0-0 10-32	.414 .331 .358 .000 .264 .380 .281 	92-132 97-129 79-114 23-40 65-106 13-24 23-43 15-28 17-21	.697 .752 .693 .575 .613 .542 .535 .536	58 54 29 25 52 11 42 38 17	104 137 114 64 87 55 81 47	162 191 143 89 139 66 123 85	4.6 5.6 4.1 8.1 4.0 1.9 3.5 2.4 1.3	95 72 92 24 90 48 61 63 24	51 67 235 11 71 36 49 15	81 60 130 21 87 27 50 28 15	19 37 9 20 28 4 18 11	49 35 56 17 46 25 45 14	594 506 450 125 254 213 207 67 57	17.0 14.9 12.9 11.4 7.3 6.3 5.9 1.9
Overall: 19-16, AC Player McCants, Rashad Williams, Jawad Felton, Raymond May, Sean Manuel, Jackie Scott, Melvin Noel, David Sanders, Byron Johnson, Will Grant, Damion	GP-GS 35 34 35 11 35 34 35 34 35 34 35	FG 215-438 182-406 151-379 51-108 85-202 73-193 84-166 26-78 15-46 11-28	.491 .448 .398 .472 .421 .378 .506 .333 .326	72-174 45-136 69-193 0-4 19-72 54-142 16-57 0-0	.414 .331 .358 .000 .264 .380 .281 	92-132 97-129 79-114 23-40 65-106 13-24 23-43 15-28 17-21 8-14	.697 .752 .693 .575 .613 .542 .535 .536 .810	58 54 29 25 52 11 42 38	104 137 114 64 87 55 81 47 27	162 191 143 89 139 66 123 85 44 28	4.6 5.6 4.1 8.1 4.0 1.9 3.5 2.4 1.3 1.5	95 72 92 24 90 48 61 63	51 67 235 11 71 36 49 15 12	81 60 130 21 87 27 50 28	19 37 9 20 28 4 18	49 35 56 17 46 25 45 14 2	594 506 450 125 254 213 207 67 57 30	17.0 14.9 12.9 11.4 7.3 6.3 5.9 1.9 1.7
Overall: 19-16, AC Player McCants, Rashad Williams, Jawad Felton, Raymond May, Sean Manuel, Jackie Scott, Melvin Noel, David Sanders, Byron Johnson, Will Grant, Damion McLamb, Phillip	GP-GS 35 34 35 11 35 34 35 34 35 34 35 39 6	FG 215-438 182-406 151-379 51-108 85-202 73-193 84-166 26-78 15-46 11-28 2-2	.491 .448 .398 .472 .421 .378 .506 .333 .326 .393 1.000	72-174 45-136 69-193 0-4 19-72 54-142 16-57 0-0 10-32 0-0 1-1	.414 .331 .358 .000 .264 .380 .281 — .312 —	92-132 97-129 79-114 23-40 65-106 13-24 23-43 15-28 17-21 8-14 1-2	.697 .752 .693 .575 .613 .542 .535 .536	58 54 29 25 52 11 42 38 17	104 137 114 64 87 55 81 47 27 12	162 191 143 89 139 66 123 85 44 28	4.6 5.6 4.1 8.1 4.0 1.9 3.5 2.4 1.3 1.5 0.3	95 72 92 24 90 48 61 63 24 21	51 67 235 11 71 36 49 15	81 60 130 21 87 27 50 28 15 11	19 37 9 20 28 4 18 11 1 5	49 35 56 17 46 25 45 14 2 2	594 506 450 125 254 213 207 67 57 30	17.0 14.9 12.9 11.4 7.3 6.3 5.9 1.9 1.7 1.6
Overall: 19-16, AC Player McCants, Rashad Williams, Jawad Felton, Raymond May, Sean Manuel, Jackie Scott, Melvin Noel, David Sanders, Byron Johnson, Will Grant, Damion	GP-GS 35 34 35 11 35 34 35 34 35 34 35 39 6	FG 215-438 182-406 151-379 51-108 85-202 73-193 84-166 26-78 15-46 11-28	.491 .448 .398 .472 .421 .378 .506 .333 .326	72-174 45-136 69-193 0-4 19-72 54-142 16-57 0-0 10-32 0-0	.414 .331 .358 .000 .264 .380 .281 	92-132 97-129 79-114 23-40 65-106 13-24 23-43 15-28 17-21 8-14	.697 .752 .693 .575 .613 .542 .535 .536 .810 .571	58 54 29 25 52 11 42 38 17 16	104 137 114 64 87 55 81 47 27	162 191 143 89 139 66 123 85 44 28	4.6 5.6 4.1 8.1 4.0 1.9 3.5 2.4 1.3 1.5	95 72 92 24 90 48 61 63 24 21	51 67 235 11 71 36 49 15 12 0	81 60 130 21 87 27 50 28 15	19 37 9 20 28 4 18 11 1	49 35 56 17 46 25 45 14 2	594 506 450 125 254 213 207 67 57 30	17.0 14.9 12.9 11.4 7.3 6.3 5.9 1.9 1.7
Overall: 19-16, AC Player McCants, Rashad Williams, Jawad Felton, Raymond May, Sean Manuel, Jackie Scott, Melvin Noel, David Sanders, Byron Johnson, Will Grant, Damion McLamb, Phillip Holmes, Jonathan	GP-GS 35 34 35 11 35 34 35 34 35 34 35 39 6 10 10 10 10 10 10 10 10 10 10 10 10 10	FG 215-438 182-406 151-379 51-108 85-202 73-193 84-166 26-78 15-46 11-28 2-2 4-12	.491 .448 .398 .472 .421 .378 .506 .333 .326 .393 1.000	72-174 45-136 69-193 0-4 19-72 54-142 16-57 0-0 10-32 0-0 1-1 4-9	.414 .331 .358 .000 .264 .380 .281 	92-132 97-129 79-114 23-40 65-106 13-24 23-43 15-28 17-21 8-14 1-2 0-0	.697 .752 .693 .575 .613 .542 .535 .536 .810 .571	58 54 29 25 52 11 42 38 17 16 0	104 137 114 64 87 55 81 47 27 12 2	162 191 143 89 139 66 123 85 44 28 2	4.6 5.6 4.1 8.1 4.0 1.9 3.5 2.4 1.3 1.5 0.3	95 72 92 24 90 48 61 63 24 21 0	51 67 235 11 71 36 49 15 12 0	81 60 130 21 87 27 50 28 15 11 0	19 37 9 20 28 4 18 11 15 1	49 35 56 17 46 25 45 14 2 2 0	594 506 450 125 254 213 207 67 57 30 6	17.0 14.9 12.9 11.4 7.3 6.3 5.9 1.9 1.7 1.6 0.5
Overall: 19-16, AC Player McCants, Rashad Williams, Jawad Felton, Raymond May, Sean Manuel, Jackie Scott, Melvin Noel, David Sanders, Byron Johnson, Will Grant, Damion McLamb, Phillip Holmes, Jonathar Price, Damien	GP-GS 35 34 35 11 35 34 35 34 35 34 35 36 37 38 38 38 39 49 6 10 23 6	FG 215-438 182-406 151-379 51-108 85-202 73-193 84-166 26-78 15-46 11-28 2-2 4-12 1-2	.491 .448 .398 .472 .421 .378 .506 .333 .326 .393 1.000 .333	72-174 45-136 69-193 0-4 19-72 54-142 16-57 0-0 10-32 0-0 1-1 4-9	.414 .331 .358 .000 .264 .380 .281 .— .312 .— 1.000 .444	92-132 97-129 79-114 23-40 65-106 13-24 23-43 15-28 17-21 8-14 1-2 0-0	.697 .752 .693 .575 .613 .542 .535 .536 .810 .571 .500	58 54 29 25 52 11 42 38 17 16 0 0	104 137 114 64 87 55 81 47 27 12 2	162 191 143 89 139 66 123 85 44 28 2	4.6 5.6 4.1 8.1 4.0 1.9 3.5 2.4 1.3 1.5 0.3 0.5	95 72 92 24 90 48 61 63 24 21 0 6	51 67 235 11 71 36 49 15 12 0 1	81 60 130 21 87 27 50 28 15 11 0	19 37 9 20 28 4 18 11 1 5 1 0	49 35 56 17 46 25 45 14 2 0 2	594 506 450 125 254 213 207 67 57 30 6 12	17.0 14.9 12.9 11.4 7.3 6.3 5.9 1.9 1.7 1.6 1.0 0.5
Overall: 19-16, AC Player McCants, Rashad Williams, Jawad Felton, Raymond May, Sean Manuel, Jackie Scott, Melvin Noel, David Sanders, Byron Johnson, Will Grant, Damion McLamb, Phillip Holmes, Jonathan Price, Damien Miller, Jonathan Team UNC	GP-GS 35 34 35 11 35 34 35 34 35 34 35 36 36 6 6	FG 215-438 182-406 151-379 51-108 85-202 73-193 84-166 26-78 11-28 2-2 4-12 1-2 0-2 990-2062	.491 .448 .398 .472 .421 .378 .506 .333 .326 .393 1.000 .333 .500 .000	72-174 45-136 69-193 0-4 19-72 54-142 16-57 0-0 10-32 0-0 1-1 4-9 0-0 290-822	.414 .331 .358 .000 .264 .380 .281 .— .312 .— 1.000 .444 .000	92-132 97-129 79-114 23-40 65-106 13-24 23-43 15-28 17-21 8-14 1-2 0-0 1-2 0-0	.697 .752 .693 .575 .613 .542 .535 .536 .810 .571 .500	58 54 29 25 52 11 42 38 17 16 0 0 0 58 400	104 137 114 64 87 55 81 47 27 12 2 12 10 0 53 796	162 191 143 89 139 66 123 85 44 28 2 12 1 0	4.6 5.6 4.1 8.1 4.0 1.9 3.5 2.4 1.3 0.5 0.2 0.0	95 72 92 24 90 48 61 63 24 21 0 6	51 67 235 11 71 36 49 15 12 0 1 4 0 2	81 60 130 21 87 27 50 28 15 11 0 3 2 1 6 522	19 37 9 20 28 4 18 11 1 5 1 0 0	49 35 56 17 46 25 45 14 2 2 0 2 0	594 506 450 125 254 213 207 67 57 30 6 12 3 0	17.0 14.9 12.9 11.4 7.3 6.3 5.9 1.9 1.7 1.6 1.0 0.5 0.5
Overall: 19-16, AC Player McCants, Rashad Williams, Jawad Felton, Raymond May, Sean Manuel, Jackie Scott, Melvin Noel, David Sanders, Byron Johnson, Will Grant, Damion McLamb, Phillip Holmes, Jonathan Price, Damien Miller, Jonathan Team	GP-GS 35 34 35 11 35 34 35 34 35 34 35 36 37 38 38 38 38 38 38 38 38 38 38 38 38 38	FG 215-438 182-406 151-379 51-108 85-202 73-193 84-166 26-78 15-46 11-28 2-2 4-12 1-2 0-2	.491 .448 .398 .472 .421 .378 .506 .333 .326 .393 .1000 .333 .500	72-174 45-136 69-193 0-4 19-72 54-142 16-57 0-0 10-32 0-0 1-1 4-9 0-0 0-2	.414 .331 .358 .000 .264 .380 .281 — .312 — 1.000 .444 .000	92-132 97-129 79-114 23-40 65-106 13-24 23-43 15-28 17-21 8-14 1-2 0-0 1-2 0-0	.697 .752 .693 .575 .613 .542 .535 .536 .810 .571 .500	58 54 29 25 52 11 42 38 17 16 0 0 0 58	104 137 114 64 87 55 81 47 27 12 2 12 1 0 53	162 191 143 89 139 66 123 85 44 28 2 12 1 0	4.6 5.6 4.1 8.1 4.0 1.9 3.5 2.4 1.3 1.5 0.3 0.5 0.2	95 72 92 24 90 48 61 63 24 21 0 6	51 67 235 11 71 36 49 15 12 0 1 4	81 60 130 21 87 27 50 28 15 11 0	19 37 9 20 28 4 18 11 1 5 1 0	49 35 56 17 46 25 45 14 2 2 0 2	594 506 450 125 254 213 207 67 57 30 6 12 3	17.0 14.9 12.9 11.4 7.3 6.3 5.9 1.9 1.7 1.6 1.0 0.5 0.5
Overall: 19-16, AC Player McCants, Rashad Williams, Jawad Felton, Raymond May, Sean Manuel, Jackie Scott, Melvin Noel, David Sanders, Byron Johnson, Will Grant, Damion McLamb, Phillip Holmes, Jonathan Price, Damien Miller, Jonathan Team UNC Opponents	GP-GS 35 34 35 11 35 34 35 34 35 34 35 36 36 6 6	FG 215-438 182-406 151-379 51-108 85-202 73-193 84-166 26-78 11-28 2-2 4-12 1-2 0-2 990-2062	.491 .448 .398 .472 .421 .378 .506 .333 .326 .393 1.000 .333 .500 .000	72-174 45-136 69-193 0-4 19-72 54-142 16-57 0-0 10-32 0-0 1-1 4-9 0-0 290-822	.414 .331 .358 .000 .264 .380 .281 .— .312 .— 1.000 .444 .000	92-132 97-129 79-114 23-40 65-106 13-24 23-43 15-28 17-21 8-14 1-2 0-0 1-2 0-0	.697 .752 .693 .575 .613 .542 .535 .536 .810 .571 .500	58 54 29 25 52 11 42 38 17 16 0 0 0 58 400	104 137 114 64 87 55 81 47 27 12 2 12 10 0 53 796	162 191 143 89 139 66 123 85 44 28 2 12 1 0	4.6 5.6 4.1 8.1 4.0 1.9 3.5 2.4 1.3 0.5 0.2 0.0	95 72 92 24 90 48 61 63 24 21 0 6	51 67 235 11 71 36 49 15 12 0 1 4 0 2	81 60 130 21 87 27 50 28 15 11 0 3 2 1 6 522	19 37 9 20 28 4 18 11 1 5 1 0 0	49 35 56 17 46 25 45 14 2 2 0 2 0	594 506 450 125 254 213 207 67 57 30 6 12 3 0	17.0 14.9 12.9 11.4 7.3 6.3 5.9 1.7 1.6 0.5 0.5 0.0
Overall: 19-16, AC Player McCants, Rashad Williams, Jawad Felton, Raymond May, Sean Manuel, Jackie Scott, Melvin Noel, David Sanders, Byron Johnson, Will Grant, Damion McLamb, Phillip Holmes, Jonathan Price, Damien Miller, Jonathan Team UNC Opponents	GP-GS 35 34 35 11 35 34 35 34 35 34 35 35 36 66 35 35 35 33 33 35 36 37 37 38 38 38 38 38 38 38 38 38 38 38 38 38	FG 215-438 182-406 151-379 51-108 85-202 73-193 84-166 26-78 15-46 11-28 2-2 4-12 1-2 0-2 900-2062 920-2103	.491 .448 .398 .472 .421 .378 .506 .333 .326 .393 1.000 .333 .500 .000	72-174 45-136 69-193 0-4 19-72 54-142 16-57 0-0 10-32 0-0 1-1 4-9 0-0 0-2 290-822 225-651	.414 .331 .358 .000 .264 .380 .281 1.000 .444 .300 .312 .000	92-132 97-129 79-114 23-40 65-106 13-24 23-43 15-28 17-21 8-14 1-2 0-0 1-2 0-0	.697 .752 .693 .575 .613 .542 .535 .536 .810 .571 .500	58 54 29 25 52 11 42 38 17 16 0 0 0 58 400	104 137 114 64 87 55 81 47 27 12 2 12 10 0 53 796	162 191 143 89 139 66 123 85 44 28 2 12 1 0	4.6 5.6 4.1 8.1 4.0 1.9 3.5 2.4 1.3 0.5 0.2 0.0	95 72 92 24 90 48 61 63 24 21 0 6	51 67 235 11 71 36 49 15 12 0 1 4 0 2	81 60 130 21 87 27 50 28 15 11 0 3 2 1 6 522	19 37 9 20 28 4 18 11 1 5 1 0 0	49 35 56 17 46 25 45 14 2 2 0 2 0	594 506 450 125 254 213 207 67 57 30 6 12 3 0	17.0 14.9 12.9 11.4 7.3 6.3 5.9 1.9 1.7 1.6 1.0 0.5 0.5
Overall: 19-16, AC Player McCants, Rashad Williams, Jawad Felton, Raymond May, Sean Manuel, Jackie Scott, Melvin Noel, David Sanders, Byron Johnson, Will Grant, Damion McLamb, Phillip Holmes, Jonathan Price, Damien Miller, Jonathan Team UNC Opponents 2003-04 Overall: 19-11, AC	GP-GS 35 34 35 11 35 34 35 34 35 37 39 6 10 23 6 6 35 35 35 35 35 35 35 35 35 35	FG 215-438 182-406 151-379 51-108 85-202 73-193 84-166 26-78 15-46 11-28 2-2 4-12 1-2 0-2 900-2062 920-2103	.491 .448 .398 .472 .421 .378 .506 .333 .326 .393 1.000 .333 .500 .000	72-174 45-136 69-193 0-4 19-72 54-142 16-57 0-0 10-32 0-0 1-1 4-9 0-0 0-2 290-822 225-651 dia and No.	.414 .331 .358 .000 .264 .380 .281 	92-132 97-129 79-114 23-40 65-106 13-24 23-43 15-28 17-21 8-14 1-2 0-0 1-2 0-0	.697 .752 .693 .575 .613 .542 .535 .536 .810 .571 .500 	58 54 29 25 52 11 42 38 17 16 0 0 0 58 400 472	104 137 114 64 87 55 81 47 27 12 2 12 1 0 53 796 877	162 191 143 89 139 66 123 85 44 28 2 12 1 111 1196 1349	4.6 5.6 4.1 8.1 4.0 1.9 3.5 2.4 1.3 1.5 0.3 0.5 0.2 0.0	95 72 92 24 90 48 61 63 24 21 0 6 3 2	51 67 235 11 71 36 49 15 12 0 1 4 0 2	81 60 130 21 87 27 50 28 15 11 0 3 2 1 6 522 581	19 37 9 20 28 4 11 1 15 1 0 0	49 35 56 17 46 25 45 14 2 2 0 0 2 0	594 506 450 125 254 213 207 67 57 30 6 12 3 0	17.0 14.9 12.9 11.4 7.3 6.3 5.9 1.9 1.7 1.6 1.0 0.5 0.5 0.0
Overall: 19-16, AC Player McCants, Rashad Williams, Jawad Felton, Raymond May, Sean Manuel, Jackie Scott, Melvin Noel, David Sanders, Byron Johnson, Will Grant, Damion McLamb, Phillip Holmes, Jonathan Price, Damien Miller, Jonathan Team UNC Opponents 2003-04 Overall: 19-11, AC Player	GP-GS 35 34 35 31 35 35 35 35 35 35 35 35 35 35 35 35 35	## FG 215-438 182-406 151-379 51-108 85-202 73-193 84-166 26-78 15-46 11-28 2-2 4-12 1-2 0-2 900-2062 920-2103 AA 2nd round, No. 18 AVE FG	.491 .448 .398 .472 .421 .378 .506 .333 .326 .393 1.000 .333 .500 .000	72-174 45-136 69-193 0-4 19-72 54-142 16-57 0-0 10-32 0-0 1-1 4-9 0-0 0-2 290-822 225-651 dia and No. 3FG	.414 .331 .358 .000 .264 .380 .281 	92-132 97-129 79-114 23-40 65-106 13-24 23-43 15-28 17-21 8-14 1-2 0-0 1-2 0-0 434-655 427-618	.697 .752 .693 .575 .613 .542 .535 .536 .810 .571 .500 — .500	58 54 29 25 52 11 42 38 17 16 0 0 0 58 400 472	104 137 114 64 87 55 81 47 27 12 2 12 1 0 53 796 877	162 191 143 89 139 66 123 85 44 28 2 12 11 1196 1349	4.6 5.6 4.1 8.1 4.0 1.9 3.5 2.4 1.3 0.3 0.5 0.2 0.0	95 72 92 24 90 48 61 63 24 0 6 3 2 2 6 6 3 7	51 67 235 11 71 36 49 15 12 0 1 4 0 2	81 60 130 21 87 50 28 15 11 0 3 2 522 581	19 37 9 20 28 4 18 11 1 5 0 0 0	49 35 56 17 46 25 45 14 2 0 0 0 0 293 288	594 506 450 125 254 213 207 67 57 30 6 12 3 0	17.0 14.9 12.9 11.4 7.3 5.9 1.7 1.6 1.0 0.5 0.0
Overall: 19-16, AC Player McCants, Rashad Williams, Jawad Felton, Raymond May, Sean Manuel, Jackie Scott, Melvin Noel, David Sanders, Byron Johnson, Will Grant, Damion McLamb, Phillip Holmes, Jonathan Price, Damien Miller, Jonathan Team UNC Opponents 2003-04 Overall: 19-11, AC Player McCants, Rashad	GP-GS 35 34 35 11 35 34 35 35 35 36 37 37 38 38 38 39 39 6 6 6 7 35 35 35 35 35 35 36 6 7 6 7 8 8 8 8 8 8 8 8 8 8 8 8 8 8 8	## FG 215-438 182-406 151-379 51-108 85-202 73-193 84-166 26-78 15-46 11-28 2-2 4-12 1-2 0-2 900-2062 920-2103 AA 2 and round, No. 18 AVE	.491 .448 .398 .472 .421 .378 .506 .333 .326 .393 1.000 .333 .500 .000	72-174 45-136 69-193 0-4 19-72 54-142 16-57 0-0 10-32 0-0 1-1 4-9 0-0 0-2 290-822 225-651 dia and No. 3FG 78-191	.414 .331 .358 .000 .264 .380 .281 — .312 — 1.000 .444 — .000 .353 .346	92-132 97-129 79-114 23-40 65-106 13-24 23-43 15-28 17-21 8-14 1-2 0-0 1-2 0-0 434-655 427-618 aches' polls FT 89-119	.697 .752 .693 .575 .613 .542 .535 .536 .810 .571 .500 — .500	58 54 29 25 52 11 42 38 17 16 0 0 0 58 400 472	104 137 114 64 87 55 81 47 27 12 2 12 1 0 53 796 877	162 191 143 89 139 66 123 85 44 28 2 12 1 0 111 1196 1349	4.6 5.6 4.1 8.1 4.0 1.9 3.5 2.4 1.3 1.5 0.3 0.5 0.2 0.0 34.2 38.5	95 72 92 24 90 48 61 63 24 21 0 6 3 2 601 637	51 67 235 11 71 36 49 15 12 0 1 4 0 2 554 489	81 60 130 21 87 27 50 28 15 11 0 3 2 522 581	19 37 9 20 28 4 18 11 15 1 0 0 0 163 153	49 35 56 17 46 25 45 14 2 2 0 0 0 0 288 ST 53	594 506 450 125 254 213 207 67 30 6 12 3 0 2524 2492 PTS 599	17.0 14.9 12.9 11.4 7.3 6.3 5.9 1.9 1.7 1.6 0.5 0.5 0.0 72.1 71.2
Overall: 19-16, AC Player McCants, Rashad Williams, Jawad Felton, Raymond May, Sean Manuel, Jackie Scott, Melvin Noel, David Sanders, Byron Johnson, Will Grant, Damion McLamb, Phillip Holmes, Jonathan Price, Damien Miller, Jonathan Team UNC Opponents 2003-04 Overall: 19-11, AC Player McCants, Rashad May, Sean	GP-GS 35 34 35 11 35 34 35 34 35 35 35 36 37 39 6 6 35 35 35 35 6 6 6 6 6 6 6 6 6 7 6 7 6 7 6 7 7 8 7 8	## FG 215-438 182-406 151-379 51-108 85-202 73-193 84-166 26-78 15-46 11-28 2-2 4-12 1-2 0-2 900-2062 920-2103 ## AVE FG 32.0 216-451 28.9 163-352	.491 .448 .398 .472 .421 .378 .506 .333 .326 .393 1.000 .000 .436 .437 8 in mee FG% .479 .463	72-174 45-136 69-193 0-4 19-72 54-142 16-57 0-0 10-32 0-0 1-1 4-9 0-0 0-2 290-822 225-651 dia and No. 3FG 78-191 0-4	.414 .331 .358 .000 .264 .380 .281 	92-132 97-129 79-114 23-40 65-106 13-24 23-43 15-28 17-21 8-14 1-2 0-0 1-2 0-0 434-655 427-618 rt 89-119 115-167	.697 .752 .693 .575 .613 .542 .535 .536 .810 .571 .500 — .500 — .663 .691	58 54 29 25 52 11 42 38 17 16 0 0 0 0 58 400 472	104 137 114 64 87 55 81 47 12 2 12 1 0 53 796 877	162 191 143 89 139 66 123 85 44 28 2 12 1 0 111 1196 1349	4.6 5.6 4.1 8.1 4.0 1.9 3.5 2.4 1.3 1.5 0.2 0.0 34.2 38.5 AVG 4.6 9.8	95 72 92 24 90 48 61 63 24 21 0 6 3 2 601 637	51 67 235 11 71 36 49 15 12 0 1 4 0 2 554 489	81 60 130 21 27 50 28 15 10 0 3 2 2 1 6 5 5 2 8 7 6 6 7 6	19 37 9 20 28 4 18 11 1 5 1 0 0 0 0 163 153	49 35 56 17 46 25 45 14 2 2 0 0 0 288	594 506 450 125 254 213 207 67 30 6 12 252 424 2492 PTS 599 441	17.0 14.9 12.9 11.4 7.3 6.3 5.9 1.7 1.6 1.0 0.5 0.5 0.0 72.1 71.2
Overall: 19-16, AC Player McCants, Rashad Williams, Jawad Felton, Raymond May, Sean Manuel, Jackie Scott, Melvin Noel, David Sanders, Byron Johnson, Will Grant, Damion McLamb, Phillip Holmes, Jonathan Price, Damien Miller, Jonathan Team UNC Opponents 2003-04 Overall: 19-11, AC Player McCants, Rashad May, Sean Williams, Jawad	GP-GS 35 34 35 11 35 34 35 34 35 35 33 19 6 123 6 6 35 35 35 35 4C: 8-8 (5th), NC GP-GS MIN 30-29 961 29-29 839 29-26 780	## FG 215-438 182-406 151-379 51-108 85-202 73-193 84-166 26-78 15-46 11-28 2-2 4-12 1-2 0-2 900-2062 920-2103 AA 2nd round, No. 18 AVE ## FG 32.0 216-451 28.9 163-352 26.9 127-277	.491 .448 .398 .472 .421 .378 .506 .333 .326 .393 1.000 .000 .436 .437 8 in met FG% .479 .463 .458	72-174 45-136 69-193 0-4 19-72 54-142 16-57 0-0 10-32 0-0 1-1 4-9 0-0 0-2 290-822 225-651 dia and No. 3FG 78-191 0-4 18-59	.414 .331 .358 .000 .264 .380 .281312 1.000 .444000 .353 .346	92-132 97-129 79-114 23-40 65-106 13-24 23-43 15-28 17-21 8-14 1-2 0-0 1-2 0-0 434-655 427-618 **Ches' polls FT 89-119 115-167 92-127	.697 .752 .693 .575 .613 .542 .535 .536 .810 .571 .500 — .500 — .503 .663 .691	58 54 29 25 52 11 42 38 17 16 0 0 0 0 0 0 o o o o o o o o	104 137 114 64 87 55 81 47 12 2 12 10 53 796 877	162 191 143 89 139 66 123 85 44 28 2 12 1 111 1196 1349	4.6 5.6 4.1 8.1 4.0 1.9 3.5 2.4 1.3 0.5 0.2 0.0 34.2 38.5 AVG 4.6 9.8 5.4	95 72 92 24 90 48 61 63 24 21 0 6 3 2 601 637	51 67 235 11 71 36 49 15 12 0 1 4 0 2 554 489	81 60 130 21 87 50 28 8 15 11 0 3 3 2 5 522 581	19 37 9 20 28 4 18 11 1 5 1 0 0 0 163 153	49 35 56 17 46 25 45 45 2 2 0 0 2 2 3 2 8 8 5 6 45 14 14 12 2 5 6 6 7 7 7 8 8 8 8 8 8 8 8 8 8 8 8 8 8 8	594 506 450 125 254 213 207 67 30 6 12 30 0 2524 2492 PTS 599 441 364	17.0 14.9 12.9 11.4 7.3 6.3 5.9 1.9 1.7 1.6 1.0 0.5 0.5 0.0 72.1 71.2 AVG 20.0 15.2 12.6
Overall: 19-16, AC Player McCants, Rashad Williams, Jawad Felton, Raymond May, Sean Manuel, Jackie Scott, Melvin Noel, David Sanders, Byron Johnson, Will Grant, Damion McLamb, Phillip Holmes, Jonathan Price, Damien Miller, Jonathan Team UNC Opponents 2003-04 Overall: 19-11, AC Player McCants, Rashad May, Sean McSandon, Sawad Felton, Raymond	GP-GS 35 34 35 11 35 34 35 34 35 35 36 37 38 19 6 6 7 6 7 6 7 6 7 6 7 7 8 7 8 8 8 8 8 8	## FG 215-438 182-406 151-379 51-108 85-202 73-193 84-166 26-78 15-46 11-28 2-2 4-12 1-2 0-2 900-2062 920-2103 AA 2nd round, No. 18 AVE	.491 .448 .398 .472 .421 .378 .506 .333 .326 .393 1.000 .000 .436 .437 8 in mee FG% .479 .463	72-174 45-136 69-193 0-4 19-72 54-142 16-57 0-0 10-32 0-0 1-1 4-9 0-0 0-2 290-822 225-651 dia and No. 3FG 78-191 0-4 18-59 35-112	.414 .331 .358 .000 .264 .380 .281 1.000 .444000 .353 .346 22 in coa 3FG% .408 .000 .305 .312	92-132 97-129 79-114 23-40 65-106 13-24 23-43 15-28 17-21 8-14 1-2 0-0 1-2 0-0 434-655 427-618 rt 89-119 115-167	.697 .752 .693 .575 .613 .542 .535 .536 .810 .571 .500 — .500 — .663 .691	58 54 29 25 52 11 42 38 17 16 0 0 0 0 58 400 472	104 137 114 64 87 55 81 47 12 2 12 10 0 53 796 877 DEF 75 185	162 191 143 89 139 66 123 85 44 28 2 12 1 0 111 1196 1349	4.6 5.6 4.1 8.1 4.0 1.9 3.5 2.4 1.3 1.5 0.3 0.5 0.2 0.0 34.2 38.5 4.6 9.8 5.4	95 72 92 24 90 48 61 63 24 21 0 6 3 2 601 637	51 67 235 11 71 36 49 15 12 0 1 4 0 2 554 489	81 60 130 21 27 50 28 15 10 0 3 2 2 1 6 5 5 2 8 7 6 6 7 6	19 37 9 20 28 4 18 11 1 5 1 0 0 0 0 163 153	49 35 56 17 46 25 45 14 2 2 0 0 0 288	594 506 450 125 254 213 207 67 30 6 12 252 424 2492 PTS 599 441	17.0 14.9 12.9 11.4 7.3 6.3 5.9 1.7 1.6 1.0 0.5 0.0 72.1 71.2 AVG 20.0 15.2 12.6 11.5
Overall: 19-16, AC Player McCants, Rashad Williams, Jawad Felton, Raymond May, Sean Manuel, Jackie Scott, Melvin Noel, David Sanders, Byron Johnson, Will Grant, Damion McLamb, Phillip Holmes, Jonathan Price, Damien Miller, Jonathan Team UNC Opponents 2003-04 Overall: 19-11, AC Player McCants, Rashad May, Sean Williams, Jawad Felton, Raymond Scott, Melvin	GP-GS 35 34 35 11 35 34 35 34 35 35 36 37 38 39 39 30 30 30 30 30 30 30 30 30 30 30 30 30	## FG 215-438 182-406 151-379 51-108 85-202 73-193 84-166 26-78 15-46 11-28 2-2 4-12 0-2 900-2062 920-2103 AA 2nd round, No. 18 AVE ## FG 32.0 216-451 28.9 163-352 26.9 127-277 34.6 113-269 31.4 97-240	.491 .448 .398 .472 .421 .378 .506 .333 .326 .393 1.000 .333 .500 .000 .436 .437	72-174 45-136 69-193 0-4 19-72 54-142 16-57 0-0 10-32 0-0 1-1 4-9 0-0 0-2 290-822 225-651 dia and No. 3FG 78-191 0-4 18-59	.414 .331 .358 .000 .264 .380 .281312 1.000 .444000 .353 .346 22 in coa 3FG% .408 .000 .305 .312 .373	92-132 97-129 79-114 23-40 65-106 13-24 23-43 15-28 17-21 8-14 1-2 0-0 1-2 0-0 434-655 427-618 sches' polls FT 89-119 115-167 92-127 95-105 47-67	.697 .752 .693 .575 .613 .542 .535 .536 .810 .571 .500 	58 54 29 25 52 11 42 38 17 16 0 0 0 58 400 472 OFF 62 100 76 17	104 137 114 64 87 55 81 47 12 2 12 2 1 0 53 796 877 DEF 75 185 82 102 73	162 191 143 89 139 66 123 85 44 28 2 12 1 0 111 1196 1349	4.6 5.6 4.1 8.1 4.0 1.9 3.5 2.4 1.3 0.5 0.2 0.0 34.2 38.5 AVG 4.6 9.8 5.4 4.0 3.0 3.0 3.0 4.0 4.0 4.0 4.0 4.0 4.0 4.0 4	95 72 92 24 90 48 61 63 24 21 0 6 3 2 6 7 9 9 9 9 9 9 9 9	51 67 235 11 71 36 49 15 12 0 1 4 0 2 554 489	81 600 1300 21 87 27 500 28 15 11 0 3 3 2 5 5 16 6 5 22 5 8 7 6 6 9 7 6 6 9 9 1 1 1 1 1 1 1 1 1 1 1 1 1 1 1 1	19 37 9 20 28 4 18 11 0 0 0 163 153 8 8 8 20 37 13 7	49 35 56 17 46 25 45 14 2 2 0 0 2 2 8 8 8 8 13 63	594 506 450 125 254 213 207 67 57 30 6 12 3 0 2524 2492 PTS 599 441 364 346	17.0 14.9 12.9 12.9 13.4 7.3 6.3 5.9 1.7 1.6 1.0 0.5 5.0 0.0 72.1 71.2 AVG 20.0 15.2 12.6 11.5 9.9
Overall: 19-16, AC Player McCants, Rashad Williams, Jawad Felton, Raymond May, Sean Manuel, Jackie Scott, Melvin Noel, David Sanders, Byron Johnson, Will Grant, Damion McLamb, Phillip Holmes, Jonathan Price, Damien Miller, Jonathan Team UNC Opponents 2003-04 Overall: 19-11, AC Player McCants, Rashad May, Sean Williams, Jawad Felton, Raymond	GP-GS 35 34 35 11 35 34 35 34 35 35 36 37 38 39 6 6 6 35 35 35 35 35 6 6 6 6 6 6 6 7 8 9 9 9 9 9 9 9 9 9 9 9 9 9 9 9 9 9 9	## FG 215-438 182-406 151-379 51-108 85-202 73-193 84-166 26-78 15-46 11-28 2-2 4-12 0-2 900-2062 920-2103 AA 2nd round, No. 18 AVE ## FG 32.0 216-451 28.9 163-352 26.9 127-277 34.6 113-269 31.4 97-240	.491 .448 .398 .472 .421 .378 .506 .333 .326 .393 1.000 .333 .500 .000 .436 .437 8 in med FG% .479 .463 .458 .420 .404	72-174 45-136 69-193 0-4 19-72 54-142 16-57 0-0 10-32 0-0 1-1 4-9 0-0 0-2 290-822 225-651 dia and No. 3FG 78-191 0-4 18-59 35-112 56-150	.414 .331 .358 .000 .264 .380 .281 1.000 .444000 .353 .346 22 in coa 3FG% .408 .000 .305 .312	92-132 97-129 79-114 23-40 65-106 13-24 23-43 15-28 17-21 8-14 1-2 0-0 1-2 0-0 434-655 427-618 aches' polls FT 89-119 115-167 92-127 85-105	.697 .752 .693 .575 .613 .542 .535 .810 .571 .500 — .500 — .663 .691 .748 .689 .724 .810	58 54 29 25 52 11 42 38 17 16 0 0 0 0 58 400 472 OFF 62 100 76 17 16	104 137 114 64 87 55 81 47 12 2 12 10 0 53 796 877 DEF 75 185	162 191 143 89 139 66 123 85 44 28 2 12 11 1196 1349 REB 137 285 158	4.6 5.6 4.1 8.1 4.0 1.9 3.5 2.4 1.3 1.5 0.3 0.5 0.2 0.0 34.2 38.5 4.6 9.8 5.4	95 72 92 24 90 48 61 63 24 21 0 6 3 2 601 637	51 67 235 11 71 36 49 15 12 0 1 4 0 2 554 489 489	81 60 130 21 87 50 28 15 11 0 3 3 2 5 522 581 76 6 6 9 9 45	19 37 9 20 28 4 18 11 1 5 1 0 0 0 163 153	49 35 56 17 46 25 45 22 0 0 0 2 293 288 53 40 13 63 41	594 506 450 125 254 213 207 67 30 6 12 3 0 2524 2492 PTS 599 441 364 297	17.0 14.9 12.9 11.4 7.3 6.3 5.9 1.7 1.6 1.0 0.5 0.5 0.0 72.1 71.2 AVG 20.0 15.2 12.6 11.5
Overall: 19-16, AC Player McCants, Rashad Williams, Jawad Felton, Raymond May, Sean Manuel, Jackie Scott, Melvin Noel, David Sanders, Byron Johnson, Will Grant, Damion McLamb, Phillip Holmes, Jonathan Price, Damien Miller, Jonathan Team UNC Opponents 2003-04 Overall: 19-11, AC Player McCants, Rashad May, Sean Williams, Jawad Felton, Raymond Scott, Melvin Manuel, Jackie	GP-GS 35 34 35 11 35 34 35 34 35 35 36 37 38 39 6 6 6 35 35 35 35 35 6 6 6 6 6 6 6 7 8 9 9 9 9 9 9 9 9 9 9 9 9 9 9 9 9 9 9	## FG 215-438	.491 .448 .398 .472 .421 .378 .506 .393 1.000 .333 .500 .000 .436 .437 8 in mee FG% .479 .463 .458 .420 .404 .559	72-174 45-136 69-193 0-4 19-72 54-142 16-57 0-0 10-32 0-0 1-1 4-9 0-0 0-2 290-822 225-651 dia and No. 3FG 78-191 0-4 18-59 35-112 56-150 2-10	.414 .331 .358 .000 .264 .380 .281 	92-132 97-129 79-114 23-40 65-106 13-24 23-43 15-28 17-21 8-14 1-2 0-0 1-2 0-0 434-655 427-618 89-119 115-167 92-127 85-105 47-67 29-60	.697 .752 .693 .575 .613 .542 .535 .536 .810 .571 .500 — .500 — .500 .663 .691 .748 .689 .724 .810 .701	58 54 29 25 52 11 42 38 17 16 0 0 0 58 400 472 OFF 62 100 76 17 16 40 47 47 47 47 47 47 47 47 47 47	104 137 114 64 87 55 81 47 12 2 12 1 0 53 796 877 DEF 75 185 82 102 73 45	162 191 143 89 139 66 123 85 44 28 2 12 1 0 111 1196 1349 REB 137 285 158 119 93	4.6 5.6 4.1 8.1 4.0 1.9 3.5 2.4 1.3 0.5 0.2 0.0 34.2 38.5 AVG 4.6 9.8 5.4 4.0 3.0 3.5 0.3 0.3 0.3 0.3 0.3 0.3 0.3 0.3	95 72 92 24 90 48 61 63 24 21 0 6 3 2 601 637 PF 62 76 51 70 91	51 67 235 11 71 36 49 15 12 0 1 4 0 2 554 489 40 40 213 80 49	81 600 1300 211 87 500 28 15 11 0 3 3 2 522 581 10 6 69 45 102 25	19 37 9 20 28 4 18 11 15 1 0 0 0 163 153	49 35 56 25 45 42 2 0 0 0 293 288 53 40 13 63 41 29	594 506 450 125 254 213 207 67 30 6 12 3 0 2524 2492 PTS 599 441 364 346 297 183	17.0 14.9 12.9 12.9 12.9 13.4 7.3 6.3 5.9 1.7 1.6 1.0 0.5 0.0 72.1 71.2 AVG 20.0 15.2 12.6 11.5 9.9 6.5
Overall: 19-16, AC Player McCants, Rashad Williams, Jawad Felton, Raymond May, Sean Manuel, Jackie Scott, Melvin Noel, David Sanders, Byron Johnson, Will Grant, Damion McLamb, Phillip Holmes, Jonathan Price, Damien Miller, Jonathan Team UNC Opponents 2003-04 Overall: 19-11, AC Player McCants, Rashad May, Sean Williams, Jawad Felton, Raymond Scott, Melvin Manuel, Jackie Noel, David	GP-GS 35 34 35 31 11 35 34 35 34 35 35 33 19 6 123 6 6 35 35 35 35 35 35 35 35 35 35 37 30 30 30 30 30 30 30 30 30 30 30 30 30	## FG 215-438 182-406 151-379 51-108 85-202 73-193 84-166 26-78 15-46 11-28 2-2 4-12 1-2 0-2 900-2062 920-2103 AA 2nd round, No. 18 ## FG 32.0 216-451 28.9 163-352 26.9 127-277 34.6 113-269 31.4 97-240 20.7 76-136 21.2 50-89 4.2 13-30	.491 .448 .398 .472 .421 .378 .506 .333 .326 .393 1.000 .000 .436 .437 .458 .420 .404 .559 .562	72-174 45-136 69-193 0-4 19-72 54-142 16-57 0-0 10-32 0-0 1-1 4-9 0-0 0-2 290-822 225-651 dia and No. 3FG 78-191 0-4 18-59 35-112 56-150 2-10	.414 .331 .358 .000 .264 .380 .281 1.000 .444000 .353 .346 22 in coa 3FG% .408 .000 .305 .312 .373 .200 .167	92-132 97-129 79-114 23-40 65-106 13-24 23-43 15-28 17-21 8-14 1-2 0-0 1-2 0-0 434-655 427-618 sches' polls FT 89-119 115-167 92-127 85-105 47-67 29-60 28-45	.697 .752 .693 .575 .613 .542 .535 .536 .810 .571 .500 — .500 — .663 .691 FT% .748 .689 .724 .810 .701 .483	58 54 29 25 52 11 42 38 17 16 0 0 0 0 58 400 472 OFF 62 100 76 17 16 48 55	104 137 114 64 87 55 81 47 12 2 12 1 0 53 796 877 DEF 75 185 82 102 73 45 62	162 191 143 89 139 66 123 85 44 28 2 12 1 0 111 1196 1349 REB 137 285 158 119 89	4.6 5.6 4.1 8.1 4.0 1.9 3.5 2.4 1.3 1.5 0.2 0.0 34.2 38.5 AVG 4.6 9.8 5.4 4.0 3.3 4.0 4.0 4.0 4.0 4.0 4.0 4.0 4.0	95 72 92 24 90 48 61 63 24 21 0 63 3 2 601 637 PF 62 76 51 70 77 91 55	51 67 235 11 71 36 49 15 12 0 1 4 0 2 554 489 40 213 80 49 35	81 600 21 87 500 28 15 11 0 3 3 2 1 6 522 581 7 6 6 9 45 102 6 25 45	19 37 9 20 28 4 18 11 15 1 0 0 0 163 153 8 BL 20 37 13 7 9	49 35 56 46 25 45 14 2 2 0 0 0 293 288 53 40 13 63 41 29 24	594 506 450 125 254 213 207 67 30 6 12 2524 2492 PTS 599 441 364 346 297 183 130	17.0 14.9 12.9 11.4 7.3 6.3 5.9 1.9 1.7 1.6 1.0 0.5 0.0 72.1 71.2 AVG 20.0 15.2 12.6 11.5 9.9 9.9
Overall: 19-16, AC Player McCants, Rashad Williams, Jawad Felton, Raymond May, Sean Manuel, Jackie Scott, Melvin Noel, David Sanders, Byron Johnson, Will Grant, Damion McLamb, Phillip Holmes, Jonathan Price, Damien Miller, Jonathan Team UNC Opponents 2003-04 Overall: 19-11, AC Player McCants, Rashad May, Sean Williams, Jawad Felton, Raymond Scott, Melvin Manuel, Jackie Noel, David Terry, Reyshawn	GP-GS 35 34 35 31 11 35 34 35 35 36 37 38 39 30 30 30 30 30 30 30 30 30 30 30 30 30	## FG 215-438 182-406 151-379 51-108 85-202 73-193 84-166 26-78 15-46 11-28 2-2 4-12 1-2 0-2 ## 900-2062 920-2103 ## AVE FG 32.0 216-451 28.9 163-352 26.9 127-277 34.6 113-269 31.4 97-240 20.7 76-136 21.2 50-89 4.2 13-30 7.4 7-22	.491 .448 .398 .472 .378 .506 .333 .326 .393 1.000 .333 .500 .000 .436 .437 8 in med FG% .479 .463 .420 .404 .559 .562 .433	72-174 45-136 69-193 0-4 19-72 54-142 16-57 0-0 10-32 0-0 1-1 4-9 0-0 0-2 290-822 225-651 dia and No. 3FG 78-191 0-4 18-59 35-112 56-150 2-10 2-12 1-5	.414 .331 .358 .000 .264 .380 .281312000 .444000 .353 .346 22 in coa 3FG% .408 .408 .305 .312 .373 .200 .167	92-132 97-129 79-114 23-40 65-106 13-24 23-43 15-28 17-21 8-14 1-2 0-0 1-2 0-0 434-655 427-618 **Ches' polls FT 89-119 115-167 92-127 85-105 47-67 29-60 28-45 13-24	.697 .752 .693 .575 .613 .542 .535 .536 .810 .571 .500 	58 54 29 25 52 11 42 38 17 16 0 0 0 0 58 400 472 OFF 62 100 76 17 16 48 55 10	104 137 114 64 87 55 81 47 27 12 2 12 1 0 53 796 877 DEF 75 185 82 102 73 45 102 112	162 191 143 89 139 66 123 85 44 28 2 12 1 1 1196 1349 REB 137 285 158 119 89 93 117 21	4.6 5.6 4.1 8.1 4.0 1.9 3.5 2.4 1.3 1.5 0.3 0.5 0.2 38.5 AVG 4.6 9.8 5.4 4.0 3.0 3.0 3.0 3.0 3.0 3.0 3.0 3	95 72 92 24 90 48 61 63 3 2 601 637 PF 62 76 51 70 77 91 55 19	51 67 235 11 71 36 49 15 12 0 1 4 0 2 554 489 489 40 213 80 49 49 213 80	81 600 21 87 27 500 28 81 51 10 6 6 522 581 76 6 6 9 45 102 62 25 41 16	19 37 9 20 28 4 18 11 1 5 1 0 0 0 163 153 8 8 20 0 0 0 163 153	49 35 56 17 46 25 45 14 2 2 0 0 2 2 3 288 8 53 40 13 63 41 29 9 19 19 19 19 19 19 19 19 19 19 19 19	594 506 450 125 254 213 207 67 30 6 12 3 0 2524 2492 PTS 599 441 364 346 297 183 130 40	17.0 14.9 12.9 11.4 7.3 6.3 5.9 1.9 1.7 1.6 1.0 0.5 0.5 0.5 0.0 72.1 71.2 AVG 20.0 15.2 12.6 11.5 9.9 6.5 5.4 1.6
Overall: 19-16, AC Player McCants, Rashad Williams, Jawad Felton, Raymond May, Sean Manuel, Jackie Scott, Melvin Noel, David Sanders, Byron Johnson, Will Grant, Damion McLamb, Phillip Holmes, Jonathan Price, Damien Miller, Jonathan Team UNC Opponents 2003-04 Overall: 19-11, AC Player McCants, Rashad May, Sean Milliams, Jawad Felton, Raymond Scott, Melvin Manuel, Jackie Noel, David Terry, Reyshawn Bohlander, Justin	GP-GS 35 34 35 31 11 35 34 35 34 35 35 36 37 38 19 6 6 6 7 23 6 6 6 7 35 35 35 35 35 35 35 35 37 40 23 40 29 29 20 20 20 20 20 20 20 20 20 20 20 20 20	## FG 215-438 182-406 151-379 51-108 85-202 73-193 84-166 26-78 15-46 11-28 2-2 4-12 0-2 900-2062 920-2103 AA 2nd round, No. 18	.491 .448 .398 .472 .506 .333 .326 .393 1.000 .333 .500 .000 .436 .437 8 in met FG% .479 .463 .458 .420 .404 .559 .569 .569 .393	72-174 45-136 69-193 0-4 19-72 54-142 16-57 0-0 10-32 0-0 1-1 4-9 0-0 0-2 290-822 225-651 dia and No. 3FG 78-191 0-4 18-59 35-112 56-150 2-10 2-12 1-5 0-0	.414 .331 .358 .000 .264 .380 .281 1.000 .444000 .353 .346 22 in coa 3FG% .408 .000 .305 .312 .373 .200 .167 .200	92-132 97-129 79-114 23-40 65-106 13-24 23-43 15-28 17-21 8-14 1-2 0-0 1-2 0-0 434-655 427-618 15-167 92-127 85-105 47-67 29-60 28-45 13-24 8-13	.697 .752 .693 .575 .613 .542 .535 .536 .810 .571 .500 	58 54 29 25 52 11 42 38 17 16 0 0 0 58 400 472 0 0 76 17 16 48 55 10 6	104 137 114 64 87 55 81 47 12 2 12 10 53 796 877 DEF 75 185 82 102 73 45 62 11	162 191 143 89 139 66 123 85 44 28 2 12 1 0 111 1196 1349 REB 137 285 158 119 89 93 117 21	4.6 5.6 4.1 8.1 4.0 1.9 3.5 2.4 1.3 0.5 0.2 0.0 34.2 38.5 4.6 9.8 5.4 4.0 3.0 3.5 2.4 4.0 9.2 0.0 0.0	95 72 92 24 90 48 61 63 3 2 66 3 2 7 67 67 77 91 55 19 16	51 67 235 11 71 36 49 15 12 0 1 4 4 4 6 5 4 4 9 2 2 4 8 9 49 49 49 49 49 49 49 49 49 49 49 49 4	81 60 130 21 87 50 28 15 11 0 3 3 2 2 581 16 6 6 9 9 45 102 62 25 41 16 8	19 37 9 20 28 4 18 11 1 5 0 0 0 163 153 8 8 20 37 7 9 10 8	49 35 56 17 46 25 45 22 2 0 0 0 2 288 8 ST 53 40 13 29 24 41 29 24 63 63 63 63 63 64 64 64 64 64 64 64 64 64 64 64 64 64	594 506 450 125 254 213 207 67 57 30 6 12 3 0 2524 2492 PTS 599 441 364 346 297 183 130 40 22	17.0 14.9 12.9 11.4 7.3 6.3 5.9 1.7 1.6 1.0 0.5 5.0 0.0 72.1 71.2 4VG 20.0 15.2 12.6 6.5 9.9 6.5 5.9 9.9 6.5 5.9 6.5 6.5 9.9 6.5 9.9 6.5 9.9 6.5 9.9 6.5 9.9 6.5 9.9 6.5 9.9 6.5 9.9 6.5 9.9 6.5 9.9 6.5 9.9 6.5 9.9 6.5 9.9 6.5 9.9 6.5 9.9 6.5 9.9 6.5 9.0 9.0 9.0 9.0 9.0 9.0 9.0 9.0 9.0 9.0
Overall: 19-16, AC Player McCants, Rashad Williams, Jawad Felton, Raymond May, Sean Manuel, Jackie Scott, Melvin Noel, David Sanders, Byron Johnson, Will Grant, Damion McLamb, Phillip Holmes, Jonathan Price, Damien Miller, Jonathan Team UNC Opponents 2003-04 Overall: 19-11, AC Player McCants, Rashad May, Sean Williams, Jawad Felton, Raymond Scott, Melvin Manuel, Jackie Noel, David Terry, Reyshawn Bohlander, Justin Miller, Jonathan	GP-GS 35 34 35 31 11 35 34 35 34 35 35 36 37 38 39 30 30 30 30 30 30 30 30 30 30 30 30 30	## FG 215-438 182-406 151-379 51-108 85-202 73-193 84-166 26-78 15-46 11-28 2-2 4-12 0-2 900-2062 920-2103 AA 2nd round, No. 18	.491 .448 .398 .472 .421 .378 .506 .393 1.000 .333 .500 .000 .436 .437 8 in met FG% .479 .463 .458 .420 .404 .559 .562 .433 .318 .500	72-174 45-136 69-193 0-4 19-72 54-142 16-57 0-0 10-32 0-0 1-1 4-9 0-0 0-2 290-822 225-651 dia and No. 3FG 78-191 0-4 18-59 35-112 56-150 2-10 2-12 1-5 0-0 2-4	.414 .331 .358 .000 .264 .380 .281312 - 1.000 .444000 .353 .346 22 in coa 3FG% .408 .000 .305 .312 .373 .200 .167 .200 .500	92-132 97-129 79-114 23-40 65-106 13-24 23-43 15-28 17-21 8-14 1-2 0-0 1-2 0-0 434-655 427-618 89-119 115-167 92-127 85-105 47-67 29-60 28-45 13-24	.697 .752 .693 .575 .613 .542 .536 .810 .571 .500 	58 54 29 25 52 11 42 38 17 16 0 0 0 58 400 472 OFF 62 100 76 17 16 48 55 10 10 10 10 10 10 10 10 10 10	104 137 114 64 87 55 81 47 12 2 12 1 0 53 796 877 DEF 75 185 82 102 73 45 62 11 13	162 191 143 89 139 66 123 85 44 28 2 12 1 0 111 1196 1349 REB 137 285 158 119 93 117 21 19	4.6 5.6 4.1 8.1 4.0 1.9 3.5 2.4 1.3 1.5 0.2 0.0 34.2 38.5 AVG 4.6 9.8 5.4 4.0 3.0 3.3 4.9 0.3 0.3 0.3 0.3 0.3 0.3 0.3 0.3	95 72 92 24 90 48 61 63 24 21 0 6 3 2 601 637 PF 62 76 51 70 77 91 55 19 16 0	51 67 235 11 71 36 49 15 12 0 1 4 0 2 554 489 49 35 49 35 0	81 600 1300 21 87 500 28 15 11 0 3 3 2 522 581 10 66 69 45 102 62 62 41 16 68 69 45 10 66 69 45 10 66 69 40 66 66 66 66 66 66 66 66 66 66 66 66 66	19 37 9 20 28 4 18 11 1 15 1 0 0 0 163 153	49 35 56 25 45 42 2 0 0 0 293 288 ST 53 40 13 63 41 29 24 10 66 0	594 506 450 125 213 207 67 30 6 12 3 0 2524 2492 PTS 599 441 364 346 297 183 130 40 20 20 20 20 20 20 20 20 20 2	17.0 14.9 12.9 12.9 12.9 13.4 7.3 6.3 5.9 1.9 1.7 1.6 1.0 0.5 0.5 0.0 72.1 71.2 AVG 20.0 15.2 12.6 11.5 5.4 1.6 1.6 1.1 1.1 1.1 1.1 1.1 1.1 1.1 1.1
Overall: 19-16, AC Player McCants, Rashad Williams, Jawad Felton, Raymond May, Sean Manuel, Jackie Scott, Melvin Noel, David Sanders, Byron Johnson, Will Grant, Damion McLamb, Phillip Holmes, Jonathan Price, Damien Miller, Jonathan Team UNC Opponents 2003-04 Overall: 19-11, AC Player McCants, Rashad May, Sean Williams, Jawad Felton, Raymond Scott, Melvin Manuel, Jackie Noel, David Terry, Reyshawn Bohlander, Justin Miller, Jonathan Holley, Jesse Sanders, Byron Hooker, C.J.	GP-GS 35 34 35 31 11 35 34 35 34 35 35 36 37 38 39 39 30 30 30 30 30 30 30 30 30 30 30 30 30	## FG 215-438 182-406 151-379 51-108 85-202 73-193 84-166 26-78 15-46 11-28 2-2 4-12 1-2 0-2 ## 900-2062 920-2103 ## AVE FG 32.0 216-451 28.9 163-352 26.9 127-277 34.6 113-269 31.4 97-240 20.7 76-136 21.2 50-89 4.2 13-30 7.4 7-22 1.4 4-8 2.5 4-10 4.7 4-11 1.4 2-5	.491 .448 .398 .472 .421 .378 .506 .393 1.000 .333 .500 .000 .436 .437 8 in mee FG% .479 .463 .458 .420 .404 .4559 .562 .433 .318 .5500 .562 .433 .436 .437	72-174 45-136 69-193 0-4 19-72 54-142 16-57 0-0 10-32 0-0 1-1 4-9 0-0 0-2 290-822 225-651 dia and No. 3FG 78-191 8-59 35-112 56-150 2-10 2-12 1-5 0-0 2-4 0-1 0-0 0-0	.414 .331 .358 .000 .264 .380 .281312312000 .444000 .353 .346 22 in coa .346312373 .305 .312 .373 .200 .167 .200500000	92-132 97-129 79-114 23-40 65-106 13-24 23-43 15-28 17-21 8-14 1-2 0-0 1-2 0-0 434-655 427-618 15-167 92-127 85-105 47-67 29-60 28-45 13-24 8-13 0-0 3-6 5-11 0-3	.697 .752 .693 .575 .613 .542 .535 .536 .810 .571 .500 — .500 .663 .691 .748 .689 .724 .810 .701 .483 .622 .542 .542	58 54 29 25 52 11 42 38 17 16 0 0 0 0 58 400 472 OFF 62 100 76 17 16 48 55 10 60 10 10 10 10 10 10 10 10 10 1	104 137 114 64 87 55 81 47 12 2 12 1 0 53 796 877 DEF 75 185 82 102 73 45 62 11 13 1	162 191 143 89 139 66 123 85 44 28 2 12 10 111 1196 1349 89 93 117 21 19 2 99 6	4.6 5.6 4.1 8.1 4.0 1.9 3.5 2.4 1.3 0.5 0.2 0.0 38.5 AVG 4.6 9.8 5.4 4.0 3.0 3.3 4.9 0.8 1.1 0.2 0.6 0.7	95 72 92 24 90 48 61 63 24 21 0 6 3 2 601 637 PF 62 76 51 70 77 77 91 55 19 19 19 19 19 19 19 19 19 19	51 67 235 11 71 36 49 15 12 0 1 4 0 2 554 489 49 213 80 49 213 80 49 213 80 49 213 80 49 213 80 49 213 80 49 213 80 80 80 80 80 80 80 80 80 80 80 80 80	81 60 130 21 87 50 28 8 15 11 0 3 3 2 1 6 6 6 9 9 45 102 6 2 2 5 8 102 6 6 2 102 6 6 9 102 6 102 102 102 102 102 102 102 102 102 102	19 37 9 20 28 4 18 11 15 1 0 0 0 37 153 8 8 8 20 37 15 37 10 8 8 7 9 9	49 35 56 17 46 25 45 14 2 0 0 2 2 3 40 13 63 41 29 10 6 0 10 10 10 10 10 10 10 10 10	594 506 450 125 254 213 207 67 57 30 6 12 3 0 2524 2492 PTS 599 441 364 346 297 183 130 40 22 10 11 11 11 11 11 11 11 11 11	17.0 14.9 12.9 11.4 7.3 6.3 5.9 1.9 1.7 1.6 1.0 0.5 0.5 0.0 72.1 71.2 AVG 20.0 15.2 11.6 11.5 9.9 6.5 5.4 1.6 1.2 1.1 0.7 0.5 0.4
Overall: 19-16, AC Player McCants, Rashad Williams, Jawad Felton, Raymond May, Sean Manuel, Jackie Scott, Melvin Noel, David Sanders, Byron Johnson, Will Grant, Damion McLamb, Phillip Holmes, Jonathan Price, Damien Miller, Jonathan Team UNC Opponents 2003-04 Overall: 19-11, AC Player McCants, Rashad May, Sean Williams, Jawad Felton, Raymond Scott, Melvin Manuel, Jackie Noel, David Terry, Reyshawn Bohlander, Justin Miller, Jonathan Holley, Jesse Sanders, Byron Hooker, C.J. Price, Damien	GP-GS 35 34 35 31 11 35 34 35 34 35 35 36 37 38 39 39 30 30 30 30 30 30 30 30 30 30 30 30 30	## FG 215-438 182-406 151-379 51-108 85-202 73-193 84-166 26-78 15-46 11-28 2-2 4-12 0-2 900-2062 920-2103 AA 2nd round, No. 18 AVE ## FG 32.0 216-451 28.9 163-352 26.9 127-277 34.6 113-269 31.4 97-240 20.7 76-136 21.2 50-89 4.2 13-30 7.4 7-22 1.4 4-8 2.5 4-10 4.7 4-11 1.4 2-5 2.0 1-6	.491 .448 .398 .472 .421 .378 .506 .333 .326 .393 1.000 .000 .436 .437 .458 .420 .404 .559 .562 .433 .318 .500	72-174 45-136 69-193 0-4 19-72 54-142 16-57 0-0 10-32 0-0 1-1 4-9 0-0 0-2 290-822 225-651 dia and No. 3FG 78-191 0-4 18-59 35-112 56-150 2-10 2-12 1-5 0-0 2-4 0-1 0-0 0-0	.414 .331 .358 .000 .264 .380 .281312000 .444 .353 .346 22 in coa 3FG% .408 .408 .000 .305 .312 .373 .200 .167 .200 .900	92-132 97-129 79-114 23-40 65-106 13-24 23-43 15-28 17-21 8-14 1-2 0-0 1-2 0-0 434-655 427-618 89-119 115-167 92-127 85-105 47-67 29-60 28-45 13-24 8-13 0-0 3-6 5-11 0-3 0-0	.697 .752 .693 .575 .613 .542 .535 .536 .810 .571 .500 — .500 — .663 .691 .748 .689 .724 .810 .701 .483 .622 .545 .500 .500 .701 .701 .701 .701 .701 .701 .701 .7	58 54 29 25 52 11 42 38 17 16 0 0 0 58 400 472 100 76 11 48 55 10 6 1 1 1 1 1 1 1 1 1 1 1 1 1	104 137 114 64 87 55 81 27 12 2 12 1 0 53 796 877 185 82 102 73 45 62 11 13 1 9	162 191 143 89 139 66 123 85 44 28 2 12 1 0 111 1196 1349 89 93 117 21 21 9 9 29 66	4.6 5.6 4.1 8.1 4.0 1.9 3.5 2.4 1.3 0.5 0.2 0.0 34.2 38.5 AVG 4.6 9.8 5.4 4.0 3.0 3.3 4.9 0.8 1.9 0.9 0.9 0.9 0.9 0.9 0.9 0.9 0	95 72 92 24 90 48 61 63 24 21 0 6 3 2 601 637 637 91 55 19 91 55 19 90 90 90 90 90 90 90 90 90 9	51 67 235 11 71 36 49 15 12 0 1 4 0 2 554 489 49 213 80 49 35 4 5 0 3 2	81 600 21 87 27 50 28 15 11 0 3 3 2 5 5 11 6 6 5 22 5 8 1 1 1 6 6 9 4 5 1 6 2 5 1 6 6 9 1 9 1 9 1 9 1 9 1 9 1 9 1 9 1 9	19 37 9 20 28 4 11 1 15 1 0 0 0 163 153 8 8 20 37 13 7 9 10 8 8 3 7	49 35 56 25 45 2 2 0 0 0 2 2 3 8 8 8 8 8 8 1 4 1 2 2 0 0 0 0 1 3 4 5 3 4 5 3 4 5 4 5 4 5 4 6 6 6 6 7 8 7 8 8 8 8 8 8 8 8 8 8 8 8 8	594 506 450 125 254 213 207 67 30 6 12 33 0 2524 2492 PTS 599 441 364 346 297 183 130 40 22 10 11 13	17.0 14.9 12.9 12.9 13.4 7.3 6.3 5.9 1.9 1.7 1.6 1.0 0.5 0.5 0.0 72.1 71.2 AVG 20.0 15.2 12.6 11.5 5.4 1.6 1.0 7 0.5 0.4 0.2
Overall: 19-16, AC Player McCants, Rashad Williams, Jawad Felton, Raymond May, Sean Manuel, Jackie Scott, Melvin Noel, David Sanders, Byron Johnson, Will Grant, Damion McLamb, Phillip Holmes, Jonathan Price, Damien Miller, Jonathan Team UNC Opponents 2003-04 Overall: 19-11, AC Player McCants, Rashad May, Sean Williams, Jawad Felton, Raymond Scott, Melvin Manuel, Jackie Noel, David Terry, Reyshawn Bohlander, Justin Miller, Jonathan Holley, Jesse Sanders, Byron Hooker, C.J. Price, Damien McLamb, Phillip	GP-GS 35 34 35 31 11 35 34 35 35 36 37 38 39 39 30 30 30 30 30 30 30 30 30 30 30 30 30	## FG 215-438 182-406 151-379 51-108 85-202 73-193 84-166 26-78 15-46 11-28 2-2 4-12 0-2 900-2062 920-2103 4A2 2nd round, No. 18 AVE FG 32.0 216-451 28.9 163-352 26.9 127-277 34.6 113-269 31.4 97-240 20.7 76-136 21.2 50-89 4.2 13-30 7.4 7-22 1.4 4-8 2.5 4-10 4.7 4-11 1.4 2-5 2.0 1-6 1.4 0-5	.491 .448 .398 .472 .421 .378 .506 .393 1.000 .333 .500 .000 .436 .437 8 in mee FG% .479 .463 .458 .420 .404 .559 .562 .433 .318 .500 .400 .364 .400 .400 .364 .400	72-174 45-136 69-193 0-4 19-72 54-142 16-57 0-0 10-32 0-0 1-1 4-9 0-0 0-2 290-822 225-651 dia and No. 3FG 78-191 0-4 18-59 35-112 56-150 2-10 2-12 1-5 0-0 0-0 0-0 0-0 0-0	.414 .331 .358 .000 .264 .380 .281 1.000 .444000 .353 .346 22 in coz 3F6% .408 .000 .305 .312 .373 .200 .167 .200500	92-132 97-129 79-114 23-40 65-106 13-24 23-43 15-28 17-21 8-14 1-2 0-0 1-2 0-0 434-655 427-618 89-119 115-167 92-127 85-105 47-67 29-60 28-45 13-24 8-13 0-0 3-6 5-11 0-3 0-0	.697 .752 .693 .575 .613 .542 .535 .536 .810 .571 .500 .500 .500 .483 .689 .724 .810 .701 .483 .622 .542 .615 .500	58 54 29 25 52 11 42 38 17 16 0 0 0 58 400 472 OFF 62 100 76 17 16 0 0 17 18 19 19 10 10 10 10 10 10 10 10 10 10	104 137 114 64 87 55 81 47 12 2 12 1 0 53 796 877 DEF 75 185 82 102 73 45 62 11 13 14 15 16 17 18 18 18 18 18 18 18 18 18 18	162 191 143 89 139 66 123 85 44 28 2 12 1 0 111 1196 1349 8 9 158 117 21 19 9 29 6 6 6 6 123 8 7 111 1196 1349 111 1196 1349 1196 1197 1197 1197 1197 1197 1197 119	4.6 5.6 4.1 8.1 4.0 1.9 3.5 0.3 0.5 0.2 0.0 34.2 38.5 AVG 4.6 9.8 5.4 4.0 3.3 4.9 0.8 0.9 0.9 0.9 0.9 0.9 0.9 0.9 0.9	95 72 92 24 90 48 61 63 24 21 0 6 3 2 601 637 PF 62 76 51 70 77 91 55 19 19 24 10 10 10 10 10 10 10 10 10 10	51 67 235 11 71 36 49 15 12 0 1 4 0 2 554 489 49 35 4 5 0 40 213 80 49 35 49 49 35 0 0 0 0 0 0 0 0 0 0 0 0 0 0 0 0 0 0	81 600 21 87 500 28 15 11 0 3 3 2 5 5 2 5 8 1 6 6 6 9 4 5 1 1 6 6 9 4 5 1 6 6 9 4 5 1 6 6 9 1 9 1 1 6 6 9 1 1 6 1 8 1 8 1 8 1 1 1 1 1 1 1 1 1 1 1	19 37 9 20 28 4 18 11 15 1 0 0 0 163 153 153 8 8 3 7 9 10 8 8 3 7 7 0 0 0 0 0 0 0 0 0 0 0 0 0 0 0 0 0	49 35 56 25 45 42 2 0 0 0 293 288 ST 53 40 13 63 41 29 24 10 6 0 0	594 506 450 125 254 213 207 67 30 6 12 30 2524 2492 PTS 599 441 364 346 297 183 130 40 22 10 11 13 4 3 11 13 13 13 13 13 14 15 16 17 18 18 18 18 18 18 18 18 18 18	17.0 14.9 12.9 12.9 12.9 15.9 1.7 1.6 1.0 0.5 0.5 0.0 72.1 71.2 AVG 20.0 15.2 12.6 11.5 5.4 1.6 1.2 0.7 0.5 0.4 0.7 0.5 0.7 0.5 0.7 0.7 0.5 0.7 0.7 0.7 0.7 0.7 0.7 0.7 0.7 0.7 0.7
Overall: 19-16, AC Player McCants, Rashad Williams, Jawad Felton, Raymond May, Sean Manuel, Jackie Scott, Melvin Noel, David Sanders, Byron Johnson, Will Grant, Damion McLamb, Phillip Holmes, Jonathan Price, Damien Miller, Jonathan Team UNC Opponents 2003-04 Overall: 19-11, AC Player McCants, Rashad May, Sean Williams, Jawad Felton, Raymond Scott, Melvin Manuel, Jackie Noel, David Terry, Reyshawn Bohlander, Justin Miller, Jonathan Holley, Jesse Sanders, Byron Hooker, C.J. Price, Damien McLamb, Phillip Grant, Damion	GP-GS 35 34 35 31 11 35 34 35 34 35 35 36 37 38 39 39 30 30 30 30 30 30 30 30 30 30 30 30 30	## FG 215-438 182-406 151-379 51-108 85-202 73-193 84-166 26-78 15-46 11-28 2-2 4-12 0-2 900-2062 920-2103 4A2 2nd round, No. 18 AVE FG 32.0 216-451 28.9 163-352 26.9 127-277 34.6 113-269 31.4 97-240 20.7 76-136 21.2 50-89 4.2 13-30 7.4 7-22 1.4 4-8 2.5 4-10 4.7 4-11 1.4 2-5 2.0 1-6 1.4 0-5	.491 .448 .398 .472 .421 .378 .506 .333 .326 .393 1.000 .333 .500 .000 .436 .437 8 in met FG% .479 .463 .458 .420 .404 .559 .562 .433 .318 .500 .400 .400 .400 .364 .400 .364	72-174 45-136 69-193 0-4 19-72 54-142 16-57 0-0 10-32 0-0 1-1 4-9 0-0 0-2 290-822 225-651 dia and No. 3FG 78-191 0-4 18-59 35-112 56-150 2-10 2-12 1-5 0-0 2-4 0-1 0-0 0-0	.414 .331 .358 .000 .264 .380 .2811.000 .444000 .315 .346 22 in coa 3F6% .408 .000 .305 .312 .200 .167 .200 .000500	92-132 97-129 79-114 23-40 65-106 13-24 23-43 15-28 17-21 8-14 1-2 0-0 1-2 0-0 434-655 427-618 89-119 115-167 92-127 85-105 47-67 29-60 28-45 13-24 8-13 0-0 3-6 5-11 0-3 0-0	.697 .752 .693 .575 .613 .542 .535 .536 .810 .571 .500 — .500 — .663 .691 .748 .689 .724 .810 .701 .483 .622 .545 .500 .500 .701 .701 .701 .701 .701 .701 .701 .7	58 54 29 25 52 11 42 38 17 16 0 0 0 0 58 400 472 OFF 62 100 76 17 16 48 55 10 6 17 10 10 10 10 10 10 10 10 10 10	104 137 114 64 87 55 81 47 12 2 12 1 0 53 796 877 DEF 185 82 102 73 45 62 11 13 19 19 10 10 10 10 10 10 10 10 10 10	162 191 143 89 139 66 123 85 44 28 2 12 1 0 1111 1196 1349 8 158 119 89 93 117 21 29 6 6 3 3	4.6 5.6 4.1 8.1 4.0 1.9 3.5 2.4 1.3 0.5 0.2 0.0 34.2 38.5 AVG 4.6 9.8 5.4 4.0 3.0 3.3 4.9 0.8 1.9 0.9 0.9 0.9 0.9 0.9 0.9 0.9 0	95 72 92 24 90 48 61 63 24 21 0 6 3 2 601 637 637 91 55 19 91 55 19 90 90 90 90 90 90 90 90 90 9	51 67 235 11 71 36 49 15 12 0 1 4 0 2 554 489 49 35 49 35 49 35 49 22 2	81 600 21 87 500 28 81 552 581 10 6 6 69 45 102 6 6 8 0 4 4 8 0 4 4 8 0 2 1 6 6 9 4 5 1 6 6 9 4 9 1 9 1 9 1 9 1 9 1 9 1 9 1 9 1 9 1	19 37 9 20 28 4 11 1 15 1 0 0 0 163 153 8 8 20 37 13 7 9 10 8 8 3 7	49 35 56 25 45 2 2 0 0 0 2 2 3 8 8 8 8 8 8 1 4 1 2 2 0 0 0 0 1 3 4 5 3 4 5 3 4 5 4 5 4 5 4 6 6 6 6 7 8 7 8 8 8 8 8 8 8 8 8 8 8 8 8	594 506 450 125 254 213 207 67 30 6 12 3 0 2524 2492 PTS 599 441 364 346 297 183 130 40 22 10 11 11 13 43 43 43	17.0 14.9 12.9 11.4 7.3 6.3 5.9 1.9 1.7 1.6 1.0 0.5 0.0 72.1 71.2 20.0 15.2 12.6 11.5 5.4 1.6 11.5 0.5 0.0
Overall: 19-16, AC Player McCants, Rashad Williams, Jawad Felton, Raymond May, Sean Manuel, Jackie Scott, Melvin Noel, David Sanders, Byron Johnson, Will Grant, Damion McLamb, Phillip Holmes, Jonathan Price, Damien Miller, Jonathan Team UNC Opponents 2003-04 Overall: 19-11, AC Player McCants, Rashad May, Sean Williams, Jawad Felton, Raymond Scott, Melvin Manuel, Jackie Noel, David Terry, Reyshawn Bohlander, Justin Miller, Jonathan Holley, Jesse Sanders, Byron Hooker, C.J. Price, Damien McLamb, Phillip Grant, Damion Team	GP-GS 35 34 35 31 11 35 34 35 34 35 35 36 37 38 39 30 30 30 30 30 30 30 30 30 30 30 30 30	## FG 215-438 182-406 151-379 51-108 85-202 73-193 84-166 26-78 15-46 11-28 2-2 4-12 1-2 0-2 ## 900-2062 920-2103 ## FG 32.0 216-451 28.9 163-352 26.9 127-277 34.6 113-269 31.4 97-240 20.7 76-136 21.2 50-89 4.2 13-30 7.4 7-22 1.4 4-8 2.5 4-10 4.7 4-11 1.4 2-5 2.0 1-6 1.4 0-5 1.7 0-2	.491 .448 .398 .472 .421 .378 .506 .333 .326 .393 1.000 .000 .436 .437 .479 .463 .458 .420 .404 .559 .562 .433 .318 .500 .364 .400 .364 .400	72-174 45-136 69-193 0-4 19-72 54-142 16-57 0-0 10-32 0-0 1-1 4-9 0-0 0-2 290-822 225-651 dia and No. 3FG 78-191 0-4 18-59 35-112 56-150 2-10 2-12 1-5 0-0 2-4 0-1 0-0 0-0 1-2 0-0 0-0	.414 .331 .358 .000 .264 .380 .281312000 .3444000 .353 .346 22 in coa 3F6% .408 .305 .312 .373 .200500 .000500 .000	92-132 97-129 79-114 23-40 65-106 13-24 23-43 15-28 17-21 8-14 1-2 0-0 1-2 0-0 434-655 427-618 10-65 47-67 29-127 85-105 47-67 29-60 28-45 13-24 8-13 0-0 3-6 5-11 0-3 0-0	.697 .752 .693 .575 .613 .542 .535 .536 .810 .571 .500 — .500 .663 .691 .724 .810 .701 .483 .622 .542 .615 .500 .500	58 54 29 25 52 11 42 38 17 16 0 0 0 0 58 400 472 OFF 62 100 76 17 16 48 55 10 6 11 2 1 1 1 1 1 1 1 1 1 1 1 1 1	104 137 114 64 87 55 81 47 27 12 2 12 1 0 53 796 877 DEF 75 185 82 102 73 45 62 11 13 19 9 18 44 2	162 191 143 89 139 66 123 85 44 28 2 12 1 11 1196 1349 89 9 93 117 21 19 2 2 9 6 6 3 10 10	4.6 5.6 4.1 8.1 4.0 1.9 3.5 2.4 1.3 0.5 0.0 34.2 38.5 AVG 4.6 9.8 5.4 4.0 3.0 3.3 4.9 0.8 1.1 0.2 0.0 1.9 1.9 1.9 1.9 1.9 1.9 1.9 1.9	95 72 92 24 90 48 61 63 3 24 21 0 6 3 2 601 637 PF 62 76 51 70 77 91 16 0 9 24 1 1 0 2	51 67 235 11 71 36 49 15 12 0 1 4 0 2 554 489 49 213 80 49 35 4 5 0 2 2 2 2 2 2 0 0 0 0 0 0 0 0 0 0 0 0	81 600 21 87 500 22 28 87 500 3 3 2 5 5 11 6 6 6 9 45 102 6 2 2 5 8 102 6 6 9 4 5 102 102 102 102 102 102 102 102 102 102	19 37 9 20 28 4 18 11 15 10 0 0 163 153 8 8 20 37 13 7 9 10 8 8 3 7	49 35 56 17 46 25 45 14 2 2 0 0 2 2 3 3 3 40 13 63 41 29 24 10 6 0 0 10 10 10 10 10 10 10 10	594 506 450 125 254 213 207 67 30 6 12 3 3 0 2524 2492 PTS 599 441 364 346 297 183 130 40 22 10 11 11 11 11 11 11 11 11 11	17.0 14.9 12.9 11.4 7.3 6.3 5.9 1.7 1.6 1.0 0.5 0.5 0.0 72.1 71.2 AVG 20.0 15.2 12.6 11.5 9.9 6.5 5.4 1.6 1.2 1.1 0.7 0.5 0.4 0.2 0.1 0.0
Overall: 19-16, AC Player McCants, Rashad Williams, Jawad Felton, Raymond May, Sean Manuel, Jackie Scott, Melvin Noel, David Sanders, Byron Johnson, Will Grant, Damion McLamb, Phillip Holmes, Jonathan Price, Damien Miller, Jonathan Team UNC Opponents 2003-04 Overall: 19-11, AC Player McCants, Rashad May, Sean Williams, Jawad Felton, Raymond Scott, Melvin Manuel, Jackie Noel, David Terry, Reyshawn Bohlander, Justin Miller, Jonathan Holley, Jesse Sanders, Byron Hooker, C.J. Price, Damien McLamb, Phillip Grant, Damion Team UNC	GP-GS 35 34 35 31 11 35 34 35 34 35 35 36 37 37 38 39 39 30 30 30 30 30 30 30 30 30 30 30 30 30	## FG 215-438 182-406 151-379 51-108 85-202 73-193 84-166 26-78 15-46 11-28 2-2 4-12 1-2 0-2 ## 900-2062 920-2103 ## PG 32.0 216-451 28.9 163-352 26.9 127-277 34.6 113-269 31.4 97-240 20.7 76-136 21.2 50-89 4.2 13-30 7.4 7-22 1.4 4-8 2.5 4-10 4.7 4-11 1.4 2-5 2.0 1-6 1.4 0-5 1.7 0-2	.491 .448 .398 .472 .421 .378 .506 .333 .326 .393 1.000 .333 .500 .000 .436 .437 8 in met FG% .479 .463 .458 .420 .404 .559 .562 .433 .318 .500 .400 .362 .400 .364 .400 .364 .400 .364 .400 .364 .400 .366 .400 .366 .400 .366 .400 .400 .400 .400 .400 .400 .400 .4	72-174 45-136 69-193 0-4 19-72 54-142 16-57 0-0 10-32 0-0 1-1 4-9 0-0 0-2 290-822 225-651 dia and No. 3FG 78-191 0-4 18-59 35-112 56-150 2-10 2-12 1-5 0-0 2-4 0-1 0-0 0-0 1-2 0-5 0-0	.414 .331 .358 .000 .264 .380 .2811.000 .444000 .346 .396 .408 .000 .305 .312 .373 .200 .167 .200 .000500 .000500 .000500 .000	92-132 97-129 79-114 23-40 65-106 13-24 23-43 15-28 17-21 8-14 1-2 0-0 1-2 0-0 434-655 427-618 89-119 115-167 92-127 29-60 28-45 13-24 8-13 0-0 3-6 5-11 0-3 0-0 1-2 0-0	.697 .752 .693 .575 .613 .542 .535 .536 .810 .571 .500 — .500 — .663 .691 .689 .748 .689 .724 .810 .701 .483 .622 .542 .542 .555 .556 .691	58 54 29 25 52 11 42 38 17 16 0 0 0 0 58 400 472 100 76 48 55 10 6 1 1 1 1 1 1 1 1 1 1 1 1 1	104 137 114 64 87 55 81 47 12 2 12 2 1 0 53 796 877 DEF 75 185 82 102 73 45 62 11 9 18 18 18 18 18 18 18 18 18 18	162 191 143 89 139 66 123 85 44 28 2 12 1 0 111 1196 1349 89 93 117 21 29 99 29 29 10 119 119 119 119 119 119 119 119 119	4.6 5.6 4.1 8.1 4.0 1.9 3.5 0.2 0.0 34.2 38.5 AVG 4.6 9.8 5.4 4.0 3.0 3.3 4.9 0.8 5.4 4.0 3.0 3.0 3.0 3.0 3.0 3.0 3.0 3	95 72 92 24 90 48 61 63 24 21 0 6 3 2 601 637 637 PF 62 76 51 70 77 91 55 19 9 24 10 10 10 10 10 10 10 10 10 10	51 67 235 11 71 36 49 15 12 0 1 4 0 2 554 489 49 35 49 35 49 213 80 49 213 80 49 20 0 0 0 0 0 0 0 0 0 0 0 0 0 0 0 0 0 0	81 600 1300 21 87 27 500 28 15 11 0 3 3 2 5 5 11 6 6 5 22 5 8 1 1 1 6 6 9 4 5 1 6 2 5 1 6 6 9 9 1 9 1 9 1 9 1 9 1 9 1 9 1 9 1	19 37 9 20 28 4 18 11 1 15 1 0 0 0 37 13 37 13 8 8 3 7 0 0 0 1 0 0 1 0 0 0 1 0 0 0 0 0 0 0 0	49 35 56 17 46 25 45 2 2 0 0 2 2 3 40 13 40 2 2 40 40 40 40 40 40 40 40 40 40	594 506 450 125 254 213 207 67 30 6 12 3 0 2524 2492 PTS 599 441 364 346 297 183 130 40 22 10 11 11 13 14 24 24 24 24 24 24 24 24 24 2	17.0 14.9 12.9 11.4 7.3 6.3 5.9 1.9 1.7 1.6 1.0 0.5 0.0 72.1 71.2 20.0 15.2 12.6 11.5 9.9 6.5 5.4 1.6 11.5 9.9 6.5 5.4 1.0 0.7 0.7 0.7 0.7 0.7 0.7 0.7 0.7 0.7 0
Overall: 19-16, AC Player McCants, Rashad Williams, Jawad Felton, Raymond May, Sean Manuel, Jackie Scott, Melvin Noel, David Sanders, Byron Johnson, Will Grant, Damion McLamb, Phillip Holmes, Jonathan Price, Damien Miller, Jonathan Team UNC Opponents 2003-04 Overall: 19-11, AC Player McCants, Rashad May, Sean Williams, Jawad Felton, Raymond Scott, Melvin Manuel, Jackie Noel, David Terry, Reyshawn Bohlander, Justin Miller, Jonathan Holley, Jesse Sanders, Byron Hooker, C.J. Price, Damien McLamb, Phillip Grant, Damion Team	GP-GS 35 34 35 31 11 35 34 35 34 35 35 36 37 38 39 30 30 30 30 30 30 30 30 30 30 30 30 30	## FG 215-438 182-406 151-379 51-108 85-202 73-193 84-166 26-78 15-46 11-28 2-2 4-12 1-2 0-2 ## 900-2062 920-2103 ## PG 32.0 216-451 28.9 163-352 26.9 127-277 34.6 113-269 31.4 97-240 20.7 76-136 21.2 50-89 4.2 13-30 7.4 7-22 1.4 4-8 2.5 4-10 4.7 4-11 1.4 2-5 2.0 1-6 1.4 0-5 1.7 0-2	.491 .448 .398 .472 .421 .378 .506 .333 .326 .393 1.000 .333 .500 .000 .436 .437 8 in met FG% .479 .463 .458 .420 .404 .559 .562 .433 .318 .500 .400 .362 .400 .364 .400 .364 .400 .364 .400 .364 .400 .366 .400 .366 .400 .366 .400 .400 .400 .400 .400 .400 .400 .4	72-174 45-136 69-193 0-4 19-72 54-142 16-57 0-0 10-32 0-0 1-1 4-9 0-0 0-2 290-822 225-651 dia and No. 3FG 78-191 0-4 18-59 35-112 56-150 2-10 2-12 1-5 0-0 2-4 0-1 0-0 0-0 1-2 0-0 0-0	.414 .331 .358 .000 .264 .380 .281312000 .3444000 .353 .346 22 in coa 3F6% .408 .305 .312 .373 .200500 .000500 .000	92-132 97-129 79-114 23-40 65-106 13-24 23-43 15-28 17-21 8-14 1-2 0-0 1-2 0-0 434-655 427-618 10-65 47-67 29-127 85-105 47-67 29-60 28-45 13-24 8-13 0-0 3-6 5-11 0-3 0-0	.697 .752 .693 .575 .613 .542 .535 .536 .810 .571 .500 — .500 .663 .691 .724 .810 .701 .483 .622 .542 .615 .500 .500	58 54 29 25 52 11 42 38 17 16 0 0 0 0 58 400 472 OFF 62 100 76 17 16 48 55 10 6 11 2 1 1 1 1 1 1 1 1 1 1 1 1 1	104 137 114 64 87 55 81 47 27 12 2 12 1 0 53 796 877 DEF 75 185 82 102 73 45 62 11 13 19 9 18 44 2	162 191 143 89 139 66 123 85 44 28 2 12 1 11 1196 1349 89 9 93 117 21 19 2 2 9 6 6 3 10 10	4.6 5.6 4.1 8.1 4.0 1.9 3.5 2.4 1.3 0.5 0.0 34.2 38.5 AVG 4.6 9.8 5.4 4.0 3.0 3.3 4.9 0.8 1.1 0.2 0.0 1.9 1.9 1.9 1.9 1.9 1.9 1.9 1.9	95 72 92 24 90 48 61 63 3 24 21 0 6 3 2 601 637 PF 62 76 51 70 77 91 16 0 9 24 1 1 0 2	51 67 235 11 71 36 49 15 12 0 1 4 0 2 554 489 49 213 80 49 35 4 5 0 2 2 2 2 2 2 0 0 0 0 0 0 0 0 0 0 0 0	81 600 21 87 500 22 28 87 500 3 3 2 5 5 11 6 6 6 9 45 102 6 2 2 5 8 102 6 6 9 4 5 102 102 102 102 102 102 102 102 102 102	19 37 9 20 28 4 18 11 1 15 1 0 0 0 37 13 37 13 8 8 3 7 0 0 0 1 0 0 1 0 0 0 1 0 0 0 0 0 0 0 0	49 35 56 17 46 25 45 14 2 2 0 0 2 2 3 3 3 40 13 63 41 29 24 10 6 0 0 10 10 10 10 10 10 10 10	594 506 450 125 254 213 207 67 30 6 12 3 3 0 2524 2492 PTS 599 441 364 346 297 183 130 40 22 10 11 11 11 11 11 11 11 11 11	17.0 14.9 12.9 11.4 7.3 6.3 5.9 1.7 1.6 1.0 0.5 0.5 0.0 72.1 71.2 AVG 20.0 15.2 12.6 11.5 9.9 6.5 5.4 1.6 1.2 1.1 0.7 0.5 0.4 0.2 0.1 0.0

2004-05																				
Overall: 33-4, ACC									FT0/	055	DEE	DED	41/0	DE		то.	D.	C.T.	DTC	41/0
Player May, Sean	GP-GS 37-36	MIN 992	AVE 26.8	FG 228-402	FG% .567	3FG 0-3	3FG% .000	FT 191-252	FT% .758	0FF 142	DEF 255	REB 397	AVG 10.7	PF 88	A 62	T0 94	BL 38	ST 43	PTS 647	AVG 17.5
McCants, Rashad		856		183-374	.489	71-168	.423	91-126	.722	27	72	99	3.0	80	88	63	22	43	528	16.0
Williams, Jawad	37-37	888		178-329	.541	40-105	.381	87-107	.813	54	94	148	4.0	63	51	54	20	25	483	13.1
Felton, Raymond	36-35	1142		150-330	.455	70-159	.440	94-134	.701	23	132	155	4.3	71	249	129	11	72	464	12.9
Williams, Marvin Manuel, Jackie	36-0 37-37	808 808		125-247 75-153	.506 .490	19-44 5-18	.432	138-163 49-82	.847 .598	65 56	171 49	236 105	6.6 2.8	92 92	26 54	56 47	17 11	39 48	407 204	11.3 5.5
Scott, Melvin	37-37	604		63-167	.377	45-126	.357	17-23	.739	12	38	50	1.4	46	39	25	3	26	188	5.1
Noel, David	37-0	627	16.9	57-104	.548	7-20	.350	22-41	.537	36	62	98	2.6	54	56	33	11	34	143	3.9
Terry, Reyshawn	32-0	143	4.5	26-48	.542	12-20	.600	9-13	.692	8	14	22	0.7	17	7	15	7	9	73	2.3
Holley, Jesse	10-0	16		4-10	.400	1-4	.250	4-8	.500	1	3	4	0.4	4	2 12	2	1	4	13	1.3
Miller, Wes Sanders, Byron	24-0 26-0	92 77	3.8	6-20 10-22	.300	5-16 0-0	.313	9-13 2-10	.692	0 11	12	23	0.2	<u>8</u> 5	7	6 4	0	0	26 22	0.8
Thomas, Quentin	37-1	234	6.3	10-22	.455	1-3	.333	7-10	.700	1	27	28	0.8	28	47	48	0	12	28	0.8
Hooker, C.J.	25-1	49	2.0	8-17	.471	0-0	_	2-10	.200	7	6	13	0.5	3	3	2	0	3	18	0.7
Everett, Charlie	22-1	46	2.1	5-8	.625	1-1	1.000	1-3	.333	2	3	5	0.2	4	2	5	0	1	12	0.5
Foster, Brooks	5-0	9 17	1.8 2.8	0-1 0-6	.000	0-0		1-3 0-0	.333	3	1 1	1 4	0.2	<u>4</u> 3	0	<u>1</u> 5	0	0	0	0.2
Grant, Damion Team	6-0	17	2.0	U-6	.000	0-0		0-0		<u>5</u>	53	107	2.9	<u> </u>	U	<u>5</u>	U	- 0	0	0.0
UNC	37	7400		1128-2260	.499	277-687	.403	724-998	.725	502	997	1499	40.5	662	706	594	142	362	3257	88.0
Opponents	37	7400		913-2274	.401	284-834	.341	490-689	.711	452	770	1222	33.0	808	500	658	173	328	2600	70.3
2005-06 Overall: 23-8, ACC	: 12-4 (2	end). NC	AA 2nd	l round. No. 1	O in me	dia and No.	14 in co	aches' polls												
Player	GP-GS	MIN	AVE	FG	FG%	3FG	3FG%	FT	FT%	OFF	DEF	REB	AVG	PF	Α	T0	BL	ST	PTS	AVG
Hansbrough, Tyle		943		199-349	.570	2-4	.500	187-253	.739	111	132	243	7.8	88	40	77	23	38	587	18.9
Terry, Reyshawn	31-30	750	24.2	145-306 158-297	.474	45-118	.381	108-135	.800	60	132	192	6.2	93	42	82	27	30	443	14.3
Noel, David Green, Danny	31-31 31-0	1045 475		81-187	.532	39-92 27-76	.424	45-72 42-53	.625 .792	76 36	135 80	211 116	6.8 3.7	84 50	107 33	95 41	23 32	34 21	400 231	12.9 7.5
Miller, Wes	31-16	711	22.9	70-160	.438	64-145	.441	18-25	.720	11	32	43	1.4	57	60	22	0	33	222	7.2
Frasor, Bobby	31-31	853	27.5	68-182	.374	27-87	.310	34-44	.773	12	57	69	2.2	45	136	75	7	29	197	6.4
Ginyard, Marcus	31-14	591	19.1	70-172	.407	10-41	.244	44-61	.721	30	52	82	2.6	30	38	43	1	29	194	6.3
Sanders, Byron Thomas, Quentin	31-1 28-0	378 337	12.2 12.0	30-59 26-61	.508 .426	0-0 0-5	.000	16-44 13-24	.364 .542	<u>26</u> 3	49 47	75 50	2.4 1.8	40 31	14 78	24 37	<u>11</u> 2	5 19	76 65	2.5
Copeland, Mike	16-0	46	2.9	8-14	.571	0-0	.000	8-12	.667	3	14	17	1.1	8	0	37	1	0	24	1.5
Robinson, Will	10-1	19	1.9	2-5	.400	0-0	_	3-4	.750	2	3	5	0.5	2	0	2	0	0	7	0.7
Burke, Dewey	11-0	17	1.5	2-6	.333	1-3	.333	1-2	.500	2	2	4	0.4	1	2	3	0	1	6	0.5
Wilkins, Thomas	10-1	19	1.9	2-4	.500	0-1	.000	0-2	.000	1	2	3	0.3	1	1 1	2	0	2	4	0.4
Wood, Surry Team	10-0	16	1.6	2-7	.286	0-1	.000	0-2	.000	<u>2</u> 57	11 57	13 114	1.3 3.8	0	1	3	0	1	4	0.4
UNC	31	6200		863-1809	.477	215-573	.375	519-733	.708	432	805	1237	39.9	531	552	512	127	242	2460	79.4
Opponents	31	6200		779-1894	.411	200-605	.331	370-522	.709	377	609	986	31.8	639	406	465	114	282	2128	68.6
2006-07																				
Overall: 31-7, ACC									FT0/		DEE							CT.	DTC	AVC
Overall: 31-7, ACC Player	GP-GS	MIN	AVE	FG	FG%	3FG	3FG%	FT	FT% 768	OFF	DEF 184	REB	AVG	PF	A 45	то	BL	ST 41	PTS 699	AVG 184
Overall: 31-7, ACC	GP-GS	MIN	AVE						FT% .768		DEF 184 152				A 45 37			ST 41 36	PTS 699 545	AVG 18.4 14.7
Overall: 31-7, ACC Player Hansbrough, Tyle Wright, Brandan Ellington, Wayne	GP-GS 38-38 37-37 38-37	MIN 1136 1013 909	29.9 27.4 23.9	228-434 228-353 164-379	.525 .646 .433	3FG 1-4 0-0 66-178	3FG% .250 — .371	242-315 89-157 51-61	.768 .567 .836	0FF 117 77 28	184 152 81	REB 301 229 109	AVG 7.9 6.2 2.9	PF 90 55 49	45 37 79	T0 74 59 47	BL 17 65	41 36 29	699 545 445	18.4 14.7 11.7
Overall: 31-7, ACC Player Hansbrough, Tyle Wright, Brandan Ellington, Wayne Lawson, Ty	GP-GS r 38-38 37-37 38-37 38-31	MIN 1136 1013 909 977	29.9 27.4 23.9 25.7	FG 228-434 228-353 164-379 141-282	.525 .646 .433 .500	3FG 1-4 0-0 66-178 31-87	3FG% .250 — .371 .356	242-315 89-157 51-61 75-109	.768 .567 .836 .688	0FF 117 77 28 27	184 152 81 85	REB 301 229 109 112	AVG 7.9 6.2 2.9 2.9	PF 90 55 49 90	45 37 79 213	T0 74 59 47 83	BL 17 65 1	41 36 29 58	699 545 445 388	18.4 14.7 11.7 10.2
Overall: 31-7, ACC Player Hansbrough, Tyle Wright, Brandan Ellington, Wayne Lawson, Ty Terry, Reyshawn	GP-GS 38-38 37-37 38-37 38-31 38-36	MIN 1136 1013 909 977 817	29.9 27.4 23.9 25.7 21.5	228-434 228-353 164-379 141-282 130-263	FG% .525 .646 .433 .500 .494	3FG 1-4 0-0 66-178 31-87 45-103	3FG% .250 — .371 .356 .437	242-315 89-157 51-61 75-109 65-88	.768 .567 .836 .688 .739	0FF 117 77 28 27 47	184 152 81 85 157	REB 301 229 109 112 204	AVG 7.9 6.2 2.9 2.9 5.4	PF 90 55 49 90 85	45 37 79 213 63	T0 74 59 47 83 69	BL 17 65 1 4	41 36 29 58 27	699 545 445 388 370	18.4 14.7 11.7 10.2 9.7
Overall: 31-7, ACC Player Hansbrough, Tyle Wright, Brandan Ellington, Wayne Lawson, Ty Terry, Reyshawn Green, Danny	GP-GS 38-38 37-37 38-37 38-31 38-36 37-0	MIN 1136 1013 909 977 817 505	29.9 27.4 23.9 25.7 21.5 13.6	FG 228-434 228-353 164-379 141-282	.525 .646 .433 .500 .494 .411	3FG 1-4 0-0 66-178 31-87	3FG% .250 — .371 .356	FT 242-315 89-157 51-61 75-109 65-88 39-46	.768 .567 .836 .688	0FF 117 77 28 27	184 152 81 85 157 72	REB 301 229 109 112 204 103	AVG 7.9 6.2 2.9 2.9 5.4 2.8	PF 90 55 49 90	45 37 79 213	T0 74 59 47 83 69 31	BL 17 65 1	41 36 29 58	699 545 445 388 370 193	18.4 14.7 11.7 10.2
Overall: 31-7, ACC Player Hansbrough, Tyle Wright, Brandan Ellington, Wayne Lawson, Ty Terry, Reyshawn Green, Danny Thompson, Deon Ginyard, Marcus	GP-GS 38-38 37-37 38-37 38-31 38-36 37-0 38-1 37-2	MIN 1136 1013 909 977 817 505 473 625	29.9 27.4 23.9 25.7 21.5 13.6 12.4 16.9	FG 228-434 228-353 164-379 141-282 130-263 65-158 77-138 53-112	.525 .646 .433 .500 .494 .411 .558	3FG 1-4 0-0 66-178 31-87 45-103 24-81 0-0 3-11	3FG% .250 .371 .356 .437 .296 .000	75-109 65-88 39-46 24-37 42-53	.768 .567 .836 .688 .739 .848 .649	0FF 117 77 28 27 47 31 40 54	184 152 81 85 157 72 53 64	REB 301 229 109 112 204 103 93 118	AVG 7.9 6.2 2.9 2.9 5.4 2.8 2.4 3.2	PF 90 55 49 90 85 52 67 53	45 37 79 213 63 42 16 56	T0 74 59 47 83 69 31 36 42	BL 17 65 1 4 24 25 17 5	41 36 29 58 27 24 18 39	699 545 445 388 370 193 178 151	18.4 14.7 11.7 10.2 9.7 5.2 4.7 4.1
Overall: 31-7, ACC Player Hansbrough, Tyle Wright, Brandan Ellington, Wayne Lawson, Ty Terry, Reyshawn Green, Danny Thompson, Deon Ginyard, Marcus Miller, Wes	GP-GS 38-38 37-37 38-37 38-31 38-36 37-0 38-1 37-2 38-1	MIN 1136 1013 909 977 817 505 473 625 403	29.9 27.4 23.9 25.7 21.5 13.6 12.4 16.9 10.6	228-434 228-353 164-379 141-282 130-263 65-158 77-138 53-112 28-87	FG% .525 .646 .433 .500 .494 .411 .558 .473	3FG 1-4 0-0 66-178 31-87 45-103 24-81 0-0 3-11 27-81	3FG% .250 .371 .356 .437 .296 .000 .273 .333	## PT 242-315 89-157 51-61 75-109 65-88 39-46 24-37 42-53 11-15	.768 .567 .836 .688 .739 .848 .649 .792	0FF 117 77 28 27 47 31 40 54	184 152 81 85 157 72 53 64 14	REB 301 229 109 112 204 103 93 118	AVG 7.9 6.2 2.9 2.9 5.4 2.8 2.4 3.2 0.5	PF 90 55 49 90 85 52 67 53 26	45 37 79 213 63 42 16 56 43	70 74 59 47 83 69 31 36 42	BL 17 65 1 4 24 25 17 5 0	41 36 29 58 27 24 18 39	699 545 445 388 370 193 178 151	18.4 14.7 11.7 10.2 9.7 5.2 4.7 4.1 2.5
Overall: 31-7, ACC Player Hansbrough, Tyle Wright, Brandan Ellington, Wayne Lawson, Ty Terry, Reyshawn Green, Danny Thompson, Deon Ginyard, Marcus Miller, Wes Stepheson, Alex	GP-GS 38-38 37-37 38-37 38-31 38-36 37-0 38-1 37-2 38-1 38-0	MIN 1136 1013 909 977 817 505 473 625 403 242	29.9 27.4 23.9 25.7 21.5 13.6 12.4 16.9 10.6 6.4	FG 228-434 228-353 164-379 141-282 130-263 65-158 77-138 53-112 28-87 30-60	.525 .646 .433 .500 .494 .411 .558 .473 .322 .500	3FG 1-4 0-0 66-178 31-87 45-103 24-81 0-0 3-11 27-81 0-0	3FG% .250 .371 .356 .437 .296 .000 .273 .333	FT 242-315 89-157 51-61 75-109 65-88 39-46 24-37 42-53 11-15 18-35	.768 .567 .836 .688 .739 .848 .649 .792 .733	0FF 117 77 28 27 47 31 40 54 4	184 152 81 85 157 72 53 64 14 54	REB 301 229 109 112 204 103 93 118 18	AVG 7.9 6.2 2.9 2.9 5.4 2.8 2.4 3.2 0.5 2.2	PF 90 55 49 90 85 52 67 53 26 29	45 37 79 213 63 42 16 56 43	70 74 59 47 83 69 31 36 42 15	BL 17 65 1 4 24 25 17 5 0	41 36 29 58 27 24 18 39 12	699 545 445 388 370 193 178 151 94 78	18.4 14.7 11.7 10.2 9.7 5.2 4.7 4.1 2.5 2.1
Overall: 31-7, ACC Player Hansbrough, Tyle Wright, Brandan Ellington, Wayne Lawson, Ty Terry, Reyshawn Green, Danny Thompson, Deon Ginyard, Marcus Miller, Wes Stepheson, Alex Frasor, Bobby	GP-GS 7 38-38 37-37 38-37 38-31 38-36 37-0 38-1 37-2 38-1 38-0 28-6	MIN 1136 1013 909 977 817 505 473 625 403 242 283	29.9 27.4 23.9 25.7 21.5 13.6 12.4 16.9 10.6 6.4 10.1	FG 228-434 228-353 164-379 141-282 130-263 65-158 77-138 53-112 28-87 30-60 25-62	.525 .646 .433 .500 .494 .411 .558 .473 .322 .500 .403	3FG 1-4 0-0 66-178 31-87 45-103 24-81 0-0 3-11 27-81 0-0 14-38	.250 .250 .371 .356 .437 .296 .000 .273 .333	## 242-315 ## 89-157 ## 51-61 ## 75-109 ## 65-88 ## 39-46 ## 24-37 ## 42-53 ## 11-15 ## 18-35 ## 3-8	.768 .567 .836 .688 .739 .848 .649 .792 .733 .514	0FF 117 77 28 27 47 31 40 54 4 30 2	184 152 81 85 157 72 53 64 14 54	REB 301 229 109 112 204 103 93 118 18 84 20	AVG 7.9 6.2 2.9 2.9 5.4 2.8 2.4 3.2 0.5 2.2	PF 90 55 49 90 85 52 67 53 26 29 22	45 37 79 213 63 42 16 56 43 3	70 74 59 47 83 69 31 36 42 15 16 21	BL 17 65 1 4 24 25 17 5 0	41 36 29 58 27 24 18 39 12 1	699 545 445 388 370 193 178 151 94 78	18.4 14.7 11.7 10.2 9.7 5.2 4.7 4.1 2.5 2.1
Overall: 31-7, ACC Player Hansbrough, Tyle Wright, Brandan Ellington, Wayne Lawson, Ty Terry, Reyshawn Green, Danny Thompson, Deon Ginyard, Marcus Miller, Wes Stepheson, Alex	GP-GS 38-38 37-37 38-37 38-31 38-36 37-0 38-1 37-2 38-1 38-0	MIN 1136 1013 909 977 817 505 473 625 403 242	29.9 27.4 23.9 25.7 21.5 13.6 12.4 16.9 10.6 6.4	FG 228-434 228-353 164-379 141-282 130-263 65-158 77-138 53-112 28-87 30-60	.525 .646 .433 .500 .494 .411 .558 .473 .322 .500	3FG 1-4 0-0 66-178 31-87 45-103 24-81 0-0 3-11 27-81 0-0	3FG% .250 .371 .356 .437 .296 .000 .273 .333	FT 242-315 89-157 51-61 75-109 65-88 39-46 24-37 42-53 11-15 18-35	.768 .567 .836 .688 .739 .848 .649 .792 .733	0FF 117 77 28 27 47 31 40 54 4	184 152 81 85 157 72 53 64 14 54	REB 301 229 109 112 204 103 93 118 18	AVG 7.9 6.2 2.9 2.9 5.4 2.8 2.4 3.2 0.5 2.2	PF 90 55 49 90 85 52 67 53 26 29	45 37 79 213 63 42 16 56 43	70 74 59 47 83 69 31 36 42 15	BL 17 65 1 4 24 25 17 5 0	41 36 29 58 27 24 18 39 12	699 545 445 388 370 193 178 151 94 78	18.4 14.7 11.7 10.2 9.7 5.2 4.7 4.1 2.5 2.1
Overall: 31-7, ACC Player Hansbrough, Tyle: Wright, Brandan Ellington, Wayne Lawson, Ty Terry, Reyshawn Green, Danny Thompson, Deon Ginyard, Marcus Miller, Wes Stepheson, Alex Frasor, Bobby Copeland, Mike Thomas, Quentin Burke, Dewey	87-98 38-38 37-37 38-37 38-31 38-36 37-0 38-1 37-2 38-1 38-0 28-6 20-0 27-0 21-1	MIN 1136 1013 909 977 817 505 473 625 403 242 283 43 164	29.9 27.4 23.9 25.7 21.5 13.6 12.4 16.9 10.6 6.4 10.1 2.2 6.1	FG 228-434 228-353 164-379 141-282 130-263 65-158 77-138 53-112 28-87 30-60 25-62 7-14 5-16 4-14	FG% .525 .646 .433 .500 .494 .411 .558 .473 .322 .500 .403 .500 .313 .286	3FG 1-4 0-0 66-178 31-87 45-103 24-81 0-0 3-11 27-81 0-0 14-38 0-0 0-2 4-14	3FG% .250 	FT 242-315 89-157 51-61 75-109 65-88 39-46 24-37 42-53 11-15 18-35 3-8 4-6 4-6 2-4	.768 .567 .836 .688 .739 .848 .649 .792 .733 .514 .375 .667 .667	0FF 117 77 28 27 47 31 40 54 4 30 2 6	184 152 81 85 157 72 53 64 14 54 18 9 24	REB 301 229 109 112 204 103 93 118 18 84 20 15 25	AVG 7.9 6.2 2.9 2.9 5.4 2.8 3.2 0.5 2.2 0.7 0.8 0.9	PF 90 55 49 90 85 52 67 53 26 29 22 4 21 3	45 37 79 213 63 42 16 56 43 3 46 5 47	70 74 59 47 83 69 31 36 42 15 16 21 4	BL 17 65 1 4 24 25 17 5 0 12 0	41 36 29 58 27 24 18 39 12 1 15 2 6	699 545 445 388 370 193 178 151 94 78 67 18 14	18.4 14.7 11.7 10.2 9.7 5.2 4.7 4.1 2.5 2.1 2.4 0.9 0.5 0.7
Overall: 31-7, ACC Player Hansbrough, Tyle Wright, Brandan Ellington, Wayne Lawson, Ty Terry, Reyshawn Green, Danny Thompson, Deon Ginyard, Marcus Miller, Wes Stepheson, Alex Frasor, Bobby Copeland, Mike Thomas, Quentin Burke, Dewey Wood, Surry	87-98 38-38 37-37 38-37 38-31 38-36 37-0 38-1 37-2 38-1 38-0 28-6 20-0 27-0	MIN 1136 1013 909 977 817 505 473 625 403 242 283 43 164	29.9 27.4 23.9 25.7 21.5 13.6 12.4 16.9 10.6 6.4 10.1 2.2 6.1	FG 228-434 228-343 164-379 141-282 130-263 65-158 53-112 28-87 30-60 25-62 7-14 5-16	.525 .646 .433 .500 .494 .411 .558 .473 .322 .500 .403 .500	3FG 1-4 0-0 66-178 31-87 45-103 24-81 0-0 3-11 27-81 0-0 14-38 0-0 0-2	3FG% .250 	FT 242-315 89-157 51-61 75-109 65-88 39-46 24-37 42-53 11-15 18-35 3-8 4-6	.768 .567 .836 .688 .739 .848 .649 .792 .733 .514 .375 .667	0FF 117 77 28 27 47 31 40 54 4 30 2 6 1 0	184 152 81 85 157 72 53 64 14 54 18 9 24 4	REB 301 229 109 112 204 103 93 118 18 84 20 15 25 4 10	AVG 7.9 6.2 2.9 2.9 5.4 2.8 2.4 3.2 0.5 2.2 0.7 0.8 0.9 0.2 0.5	PF 90 55 49 90 85 52 67 53 26 29 22 4 21 3 0	45 37 79 213 63 42 16 56 43 3 46 5	70 74 59 47 83 69 31 36 42 15 16 21 1 21 4	BL 17 65 1 4 24 25 17 5 0 12	41 36 29 58 27 24 18 39 12 1 15 2	699 545 445 388 370 193 178 151 94 78 67 18	18.4 14.7 11.7 10.2 9.7 5.2 4.7 4.1 2.5 2.1 2.4 0.9
Overall: 31-7, ACC Player Hansbrough, Tyle Wright, Brandan Ellington, Wayne Lawson, Ty Terry, Reyshawn Green, Danny Thompson, Deon Ginyard, Marcus Miller, Wes Stepheson, Alex Frasor, Bobby Copeland, Mike Thomas, Quentin Burke, Dewey Wood, Surry Team UNC	88-1 38-38 37-0 38-37 38-36 37-0 38-1 37-2 38-1 38-0 28-6 20-0 27-0 21-1 19-0	MIN 1136 1013 909 977 817 505 473 625 403 242 283 43 164 32 28	29.9 27.4 23.9 25.7 21.5 13.6 12.4 16.9 10.6 6.4 10.1 2.2 6.1	FG 228-434 228-353 164-379 141-282 130-263 65-158 53-112 28-87 30-60 25-62 7-14 5-16 4-14 2-7 1187-2379	FG% .525 .646 .433 .500 .494 .411 .558 .473 .322 .500 .403 .500 .313 .286	3FG 1-4 0-0 66-178 31-87 45-103 24-81 0-0 3-11 27-81 0-0 14-38 0-0 0-2 4-14 0-1	3FG% .250 	FT 242-315 89-157 51-61 75-109 65-88 39-46 24-37 42-53 11-15 18-35 3-8 4-6 4-6 2-4 0-0	.768 .567 .836 .688 .739 .848 .649 .792 .733 .514 .375 .667 .500	0FF 117 77 28 27 47 31 40 54 4 30 2 6 1 0 3 55 55	184 152 81 85 157 72 53 64 14 54 18 9 24 4 7	REB 301 229 109 112 204 103 93 118 18 84 20 15 25 4 106 1551	AVG 7.9 6.2 2.9 2.9 5.4 3.2 0.5 2.2 0.7 0.8 0.9 0.2 0.5 2.8	PF 90 55 49 90 85 52 67 53 26 29 22 4 21 3 0 0 1 647	45 37 79 213 63 42 16 56 43 3 46 5 47 0 1	70 74 59 47 83 69 31 36 42 15 16 21 1 21 4	BL 17 65 1 4 24 25 17 5 0 12 0 1 2	41 36 29 58 27 24 18 39 12 1 15 2 6 0 1	699 545 445 388 370 193 178 151 94 78 67 18 14 14 4	18.4 14.7 11.7 10.2 9.7 5.2 4.7 4.1 2.5 2.1 2.4 0.9 0.5 0.7 0.2
Overall: 31-7, ACC Player Hansbrough, Tyle Wright, Brandan Ellington, Wayne Lawson, Ty Terry, Reyshawn Green, Danny Thompson, Deon Ginyard, Marcus Miller, Wes Stepheson, Alex Frasor, Bobby Copeland, Mike Thomas, Quentin Burke, Dewey Wood, Surry	87-98 38-38 37-37 38-37 38-36 37-0 38-1 37-2 38-1 38-0 28-6 20-0 27-0 21-1 19-0	MIN 1136 1013 909 977 817 505 473 625 403 242 283 43 164 32 28	29.9 27.4 23.9 25.7 21.5 13.6 12.4 16.9 10.6 6.4 10.1 2.2 6.1	FG 228-434 228-353 164-379 141-282 130-263 65-158 77-138 53-112 28-87 30-60 25-62 7-14 5-16 4-14 2-7	FG% .525 .646 .433 .500 .494 .411 .558 .473 .322 .500 .403 .500 .313 .286	3FG 1-4 0-0 66-178 31-87 45-103 24-81 0-0 3-11 27-81 0-0 14-38 0-0 0-2 4-14	3FG% .250 	FT 242-315 89-157 51-61 75-109 65-88 39-46 24-37 42-53 11-15 18-35 3-8 4-6 4-6 2-4	.768 .567 .836 .688 .739 .848 .649 .792 .733 .514 .375 .667 .500	0FF 117 77 28 27 47 31 40 54 4 30 2 6 1 0 3	184 152 81 85 157 72 53 64 14 54 18 9 24 4	REB 301 229 109 112 204 103 93 118 84 20 15 25 4 10 106	AVG 7.9 6.2 2.9 2.9 5.4 2.8 2.4 3.2 0.5 2.2 0.7 0.8 0.9 0.5 2.8	PF 90 55 49 90 85 52 67 53 26 29 22 4 21 3 0 1	45 37 79 213 63 42 16 56 43 3 46 5 47 0 1	70 74 59 47 83 69 31 36 42 15 16 21 1 21 4	BL 17 65 1 4 24 25 17 5 0 12 0	41 36 29 58 27 24 18 39 12 1 15 2 6 0	699 545 445 388 370 193 178 151 94 67 18 14 14	18.4 14.7 11.7 10.2 9.7 5.2 4.7 4.1 2.5 2.1 2.4 0.9 0.5 0.7 0.2
Overall: 31-7, ACC Player Hansbrough, Tyle Wright, Brandan Ellington, Wayne Lawson, Ty Terry, Reyshawn Green, Danny Thompson, Deon Ginyard, Marcus Miller, Wes Stepheson, Alex Frasor, Bobby Copeland, Mike Thomas, Quentin Burke, Dewey Wood, Surry Team UNC Opponents 2007-08	GP-GS 38-38 37-37 38-37 38-31 38-36 37-0 38-1 37-2 38-1 38-0 28-6 20-0 21-1 19-0	MIN 1136 1013 909 977 817 505 473 625 403 242 283 43 164 32 28 7650 7650	29.9 27.4 23.9 25.7 21.5 13.6 12.4 16.9 10.6 6.4 10.1 2.2 6.1 1.5	FG 228-434 228-353 164-379 141-282 130-263 65-158 77-138 53-112 28-87 30-60 25-62 7-14 5-16 4-14 2-7 1187-2379 962-2311	FG% .525 .646 .433 .500 .494 .411 .558 .473 .322 .500 .403 .500 .313 .286 .286	3FG 1-4 0-0 66-178 31-87 45-103 24-81 0-0 3-11 27-81 0-0 14-38 0-0 0-2 4-14 0-1 215-600 254-751	3FG% .250 — .371 .356 .437 .296 .000 .273 .333 .368 — .000 .286 .000	FT 242-315 89-157 51-61 75-109 65-88 39-46 24-37 42-53 11-15 18-35 3-8 4-6 4-6 2-4 0-0	.768 .567 .836 .688 .739 .848 .649 .792 .733 .514 .375 .667 .500	0FF 117 77 28 27 47 31 40 54 4 30 2 6 1 0 3 55 55	184 152 81 85 157 72 53 64 14 54 18 9 24 4 7	REB 301 229 109 112 204 103 93 118 18 84 20 15 25 4 106 1551	AVG 7.9 6.2 2.9 2.9 5.4 3.2 0.5 2.2 0.7 0.8 0.9 0.2 0.5 2.8	PF 90 55 49 90 85 52 67 53 26 29 22 4 21 3 0 0 1 647	45 37 79 213 63 42 16 56 43 3 46 5 47 0 1	70 74 59 47 83 69 31 36 42 15 16 21 1 21 4 4	BL 17 65 1 4 24 25 17 5 0 12 0 1 2	41 36 29 58 27 24 18 39 12 1 15 2 6 0 1	699 545 445 388 370 193 178 151 94 78 67 18 14 14 4	18.4 14.7 11.7 10.2 9.7 5.2 4.7 4.1 2.5 2.1 2.4 0.9 0.5 0.7 0.2
Overall: 31-7, ACC Player Hansbrough, Tyle Wright, Brandan Ellington, Wayne Lawson, Ty Terry, Reyshawn Green, Danny Thompson, Deon Ginyard, Marcus Miller, Wes Stepheson, Alex Frasor, Bobby Copeland, Mike Thomas, Quentin Burke, Dewey Wood, Surry Team UNC Opponents 2007-08 Overall: 36-3, ACC	GP-GS 38-38 37-37 38-37 38-31 38-36 37-0 38-1 37-2 38-1 38-0 28-6 20-0 21-1 19-0	MIN 1136 1013 909 977 817 505 473 625 403 242 283 43 164 32 28 7650 7650	29.9 27.4 23.9 25.7 21.5 13.6 12.4 16.9 10.6 6.4 10.1 2.2 6.1 1.5	FG 228-434 228-353 164-379 141-282 130-263 65-158 77-138 53-112 28-87 30-60 25-62 7-14 5-16 4-14 2-7 1187-2379 962-2311	FG% .525 .646 .433 .500 .494 .411 .558 .473 .322 .500 .403 .500 .313 .286 .286	3FG 1-4 0-0 66-178 31-87 45-103 24-81 0-0 3-11 27-81 0-0 14-38 0-0 0-2 4-14 0-1 215-600 254-751	3FG% .250 — .371 .356 .437 .296 .000 .273 .333 .368 — .000 .286 .000	FT 242-315 89-157 51-61 75-109 65-88 39-46 24-37 42-53 11-15 18-35 3-8 4-6 4-6 2-4 0-0	.768 .567 .836 .688 .739 .848 .649 .792 .733 .514 .375 .667 .500	0FF 117 77 28 27 47 31 40 54 4 30 2 6 1 0 3 55 55	184 152 81 85 157 72 53 64 14 54 18 9 24 4 7	REB 301 229 109 112 204 103 93 118 18 84 20 15 25 4 106 1551	AVG 7.9 6.2 2.9 2.9 5.4 3.2 0.5 2.2 0.7 0.8 0.9 0.2 0.5 2.8	PF 90 55 49 90 85 52 67 53 26 29 22 4 21 3 0 0 1 647	45 37 79 213 63 42 16 56 43 3 46 5 47 0 1	70 74 59 47 83 69 31 36 42 15 16 21 1 21 4 4	BL 17 65 1 4 24 25 17 5 0 12 0 1 2	41 36 29 58 27 24 18 39 12 1 15 2 6 0 1	699 545 445 388 370 193 178 151 94 78 67 18 14 14 4	18.4 14.7 11.7 10.2 9.7 5.2 4.7 4.1 2.5 2.1 2.4 0.9 0.5 0.7
Overall: 31-7, ACC Player Hansbrough, Tyle: Wright, Brandan Ellington, Wayne Lawson, Ty Terry, Reyshawn Green, Danny Thompson, Deon Ginyard, Marcus Miller, Wes Stepheson, Alex Frasor, Bobby Copeland, Mike Thomas, Quentin Burke, Dewey Wood, Surry Team UNC Opponents 2007-08 Overall: 36-3, ACC Player Hansbrough, Tyle	\$\frac{\text{GP-GS}}{38-38}\$ \$\frac{38-37}{38-37}\$ \$\frac{38-31}{38-36}\$ \$\frac{37-0}{38-1}\$ \$\frac{38-1}{38-0}\$ \$\frac{28-6}{20-0}\$ \$\frac{21-1}{19-0}\$ \$\frac{38}{38}\$ \$\frac{38-1}{38-1}\$ \$\frac{38-1}{38-1	MIN 1136 1013 909 977 817 505 473 242 283 43 164 32 28 7650 st), NC MIN 1286	29.9 27.4 23.9 25.7 21.5 13.6 12.4 16.9 10.6 6.4 10.1 2.2 6.1 1.5 1.5	FG 228-434 228-353 164-379 141-282 130-263 65-158 77-138 53-112 28-87 30-60 25-62 7-14 5-16 4-14 2-7 1187-2379 962-2311 14, No. 1 in	FG% .525 .646 .433 .500 .494 .411 .558 .473 .322 .500 .403 .500 .313 .286 .286 .499 .416	3FG 1-4 0-0 66-178 31-87 45-103 24-81 0-0 3-11 27-81 0-0 14-38 0-0 0-2 4-14 0-1 215-600 254-751 nd No. 3 in 3FG 0-7	3FG% .250 — .371 .356 .437 .296 .000 .273 .333 — .000 .286 .000 .286 .000	## 242-315 ## 89-157 ## 51-61 ## 75-109 ## 65-88 ## 39-46 ## 24-37 ## 42-53 ## 11-15 ## 18-35 ## 3-8 ## 4-6 ## 2-4 ## 0-0 ## 669-940 ## 430-646 ## 1304-377	.768 .567 .836 .688 .739 .848 .649 .792 .733 .514 .375 .667 .500 .712 .666	0FF 117 77 28 27 47 31 40 54 4 30 2 6 1 0 3 55 55 52 425	184 152 81 85 157 72 53 64 14 54 18 9 24 4 7 51 1029 802	REB 301 229 109 112 204 103 93 118 84 20 15 25 4 10 106 1551 1227	AVG 7.9 6.2 2.9 2.9 5.4 2.8 2.4 3.2 0.5 2.2 0.7 0.8 0.9 0.2 0.5 2.8 40.8 32.3	PF 90 55 49 90 85 52 67 53 26 29 22 4 21 3 0 1 647 792	45 37 79 213 63 42 16 56 43 3 46 5 5 47 0 1	70 74 59 47 83 36 69 31 36 42 15 16 21 21 4 1 4 524 613	BL 17 65 1 4 24 25 17 5 0 12 0 0 173 152 BL 13	41 36 29 58 27 24 18 39 12 1 15 2 6 0 1 309 284	699 545 445 388 370 193 178 151 94 78 67 18 14 14 4 3258 2608	18.4 14.7 11.7 10.2 9.7 5.2 4.7 4.1 2.5 2.1 2.4 0.9 0.5 0.7 0.2
Overall: 31-7, ACC Player Hansbrough, Tyle Wright, Brandan Ellington, Wayne Lawson, Ty Terry, Reyshawn Green, Danny Thompson, Deon Ginyard, Marcus Miller, Wes Stepheson, Alex Frasor, Bobby Copeland, Mike Thomas, Quentin Burke, Dewey Wood, Surry Team UNC Opponents 2007-08 Overall: 36-3, ACC Player Hansbrough, Tyle Ellington, Wayne	38-38 37-37 38-37 38-37 38-36 37-0 38-1 38-0 28-6 20-0 21-1 19-0 38 38 38 38 38 38 38 38 38 38 38 38 38	MIN 1136 1013 909 977 817 505 473 625 403 242 283 43 164 32 28 7650 st), NC. MIN 1286 1214	AVE 29.9 27.4 23.9 25.7 21.5 13.6 12.4 16.9 10.6 6.4 10.1 1.5 1.5 AAA Fina AVE 33.0 31.1	FG 228-434 228-353 164-379 141-282 130-263 65-158 77-138 53-112 28-87 30-60 25-62 7-14 5-16 4-14 2-7 1187-2379 962-2311 I 4, No. 1 in IFG 289-535 237-507	FG% .525 .646 .433 .500 .494 .411 .558 .473 .322 .500 .403 .500 .313 .286 .286 .499 .416	3FG 1-4 0-0 66-178 31-87 45-103 24-81 0-0 3-11 27-81 0-0 14-38 0-0 0-2 4-14 0-1 215-600 254-751 nd No. 3 in 3FG 0-7 78-195	3FG% .250 — .371 .356 .437 .296 .000 .273 .333 — .368 — .000 .286 .000 .358 .338 coaches' 3FG% .000 .400	## 242-315 ## 89-157 ## 51-61 ## 75-109 ## 65-88 ## 39-46 ## 24-37 ## 42-53 ## 11-15 ## 18-35 ## 3-8 ## 4-6 ## 2-4 ## 0-0 ## 669-940 ## 430-646 ## 304-377 ## 95-115	.768 .567 .836 .688 .739 .848 .649 .792 .733 .514 .375 .667 .500 	0FF 117 77 28 27 47 31 40 54 4 30 2 6 1 0 3 555 522 425	184 152 81 85 157 72 53 64 14 54 18 9 24 7 51 1029 802	REB 301 229 109 112 204 103 93 118 84 20 15 25 4 10 106 1551 1227 REB 399 174	AVG 7.9 6.2 2.9 2.9 5.4 2.8 2.4 3.2 0.5 2.2 0.7 0.8 0.9 0.2 0.5 2.8 40.8 32.3	PF 90 55 49 90 85 52 67 53 26 29 22 4 21 3 0 1 647 792 PF 93 62	45 37 79 213 63 42 16 56 43 3 46 5 47 0 1 696 509	70 74 59 47 83 31 36 42 15 16 21 1 4 4 524 613	BL 17 65 1 4 225 177 5 0 0 1 12 2 0 0 0 173 152 BL 13 7	41 36 29 58 27 24 18 39 12 1 15 2 6 0 1 1 309 284 ST 59 44	699 545 445 388 370 193 178 151 94 78 67 18 14 4 3258 2608	18.4 14.7 11.7 10.2 9.7 5.2 4.7 4.1 2.5 2.1 2.4 0.9 0.5 0.7 0.2 85.7 68.6
Overall: 31-7, ACC Player Hansbrough, Tyle Wright, Brandan Ellington, Wayne Lawson, Ty Terry, Reyshawn Green, Danny Thompson, Deon Ginyard, Marcus Miller, Wes Stepheson, Alex Frasor, Bobby Copeland, Mike Thomas, Quentin Burke, Dewey Wood, Surry Team UNC Opponents 2007-08 Overall: 36-3, ACC Player Hansbrough, Tyle Ellington, Wayne Lawson, Ty	\$\frac{\mathbb{GP-GS}}{38-38}\$ \$\frac{37-37}{38-37}\$ \$\frac{38-31}{38-36}\$ \$\frac{37-0}{38-11}\$ \$\frac{38-1}{38-0}\$ \$\frac{28-6}{20-0}\$ \$\frac{27-0}{21-1}\$ \$\frac{19-0}{9}\$ \$\frac{38}{38}\$ \$\frac{38-39}{39-38}\$ \$\frac{39-38}{32-29}\$	MIN 1136 1013 909 977 817 505 473 625 403 242 283 164 32 28 7650 7650 st), NC	29.9 27.4 23.9 25.7 21.5 13.6 6.1 12.4 16.9 10.6 6.4 10.1 1.5 1.5 AAA Fina AVE AVE 33.30.0 31.1 25.3	FG 228-434 228-353 164-379 141-282 130-263 65-158 77-138 53-112 28-87 30-60 25-62 7-14 5-16 4-14 2-7 1187-2379 962-2311 1 4, No. 1 in r FG 289-535 237-507 140-272	FG% .525 .646 .433 .500 .494 .411 .558 .473 .322 .500 .313 .286 .286 .499 .416	3FG 1-4 0-0 66-178 31-87 45-103 24-81 0-0 3-11 27-81 0-0 14-38 0-0 0-2 4-14 0-1 215-600 254-751 nd No. 3 in 3FG 0-7 78-195 30-83	3FG% .250 .250 .371 .356 .437 .296 .000 .273 .333 .— .000 .286 .000 .358 .338 coaches' .000 .400 .400 .361	## 242-315 ## 89-157 ## 51-61 ## 75-109 ## 65-88 ## 39-46 ## 24-37 ## 42-53 ## 11-15 ## 18-35 ## 3-8 ## 4-6 ## 4-6 ## 2-4 ## 0-0 ## 669-940 ## 430-646 ## polls ## 77 ## 95-115 ## 96-115	.768 .567 .836 .688 .739 .848 .649 .793 .514 .375 .667 .500 .712 .666 FT% .806 .826	0FF 117 77 28 27 47 31 40 54 4 30 2 6 1 0 3 55 55 522 425	184 152 81 85 157 72 53 64 14 154 18 9 24 4 7 51 1029 802	REB 301 229 109 112 204 103 93 118 84 20 15 25 4 10 106 1551 1227 REB 399 174 87	AVG 7.9 6.2 2.9 2.9 5.4 2.8 2.4 3.2 0.5 2.2 0.7 0.8 0.9 0.2 2.8 40.8 32.3 AVG 10.2 4.5 2.7	PF 90 55 49 90 85 52 67 53 26 29 22 4 21 3 0 1 647 792 PF 93 62 56	45 37 79 213 63 42 16 56 43 3 46 5 47 0 1 696 509	70 74 59 47 83 36 69 31 36 42 15 16 21 1 21 4 4 524 613	BL 17 65 1 4 25 17 5 0 12 0 0 173 152 BL 13 7 1	41 36 29 58 27 24 18 39 12 1 15 2 6 0 1 309 284 ST 59 44 51	699 545 445 388 370 193 178 151 94 67 18 14 14 4 3258 2608 PTS 882 647 406	18.4 14.7 11.7 10.2 9.7 5.2 4.7 4.1 2.5 0.9 0.5 0.7 0.2 85.7 68.6 AVG 22.6 16.6 12.7
Overall: 31-7, ACC Player Hansbrough, Tyle Wright, Brandan Ellington, Wayne Lawson, Ty Terry, Reyshawn Green, Danny Thompson, Deon Ginyard, Marcus Miller, Wes Stepheson, Alex Frasor, Bobby Copeland, Mike Thomas, Quentin Burke, Dewey Wood, Surry Team UNC Opponents 2007-08 Overall: 36-3, ACC Player Hansbrough, Tyle Ellington, Wayne Lawson, Ty Green, Danny	\$\frac{\mathbf{GP-GS}}{38-38}\$ \$\frac{37-37}{38-37}\$ \$\frac{38-37}{38-31}\$ \$\frac{38-31}{38-36}\$ \$\frac{38-1}{38-36}\$ \$\frac{20-0}{27-0}\$ \$\frac{21-1}{19-0}\$ \$\frac{38}{38}\$ \$\frac{39-39}{39-38}\$ \$\frac{32-29}{39-31}\$	MIN 1136 1013 909 977 817 505 473 625 403 242 283 164 32 28 7650 7650 st), NC. MIN 1286 1214 810 869	29.9 27.4 23.9 25.7 21.5 13.6 6.1 12.4 16.9 10.6 6.4 10.1 1.5 1.5 AAA Fina AVE 33.0 31.1 25.3 22.3	FG 228-434 228-353 164-379 141-282 130-263 65-158 77-138 53-112 28-87 30-60 25-62 7-14 5-16 4-14 2-7 1187-2379 962-2311 I 4, No. 1 in 1 FG 289-535 237-507 140-272 161-343	FG% .525 .646 .433 .500 .494 .411 .558 .473 .322 .500 .403 .500 .313 .286 .286 .499 .416 .540 .467 .515 .469	3FG 1-4 0-0 66-178 31-87 45-103 24-81 0-0 3-11 27-81 0-0 14-38 0-0 0-2 4-14 0-1 215-600 254-751 nd No. 3 in 3FG 0-7 78-195 30-83 56-150	3FG% .250 — .371 .356 .437 .296 .000 .273 .333 — .368 — .000 .286 .000 .358 .338 coaches' 3FG% .000 .400	## 242-315 ## 89-157 ## 51-61 ## 75-109 ## 65-88 ## 39-46 ## 24-37 ## 42-53 ## 11-15 ## 18-35 ## 3-8 ## 4-6 ## 2-4 ## 0-0 ## 669-940 ## 430-646 ## 79 95-115 ## 96-115 ## 69-79	.768 .567 .836 .688 .739 .848 .649 .792 .733 .514 .375 .667 .500 	0FF 117 77 28 27 47 31 40 54 4 30 2 6 1 0 3 55 522 425	184 152 81 85 157 72 53 64 14 54 18 9 24 4 7 51 1029 802 DEF 248 133 72 126	REB 301 229 109 112 204 103 93 118 84 20 15 25 4 10 106 1551 1227 REB 399 174 87	AVG 7.9 6.2 2.9 2.9 5.4 2.8 2.4 3.2 0.5 2.2 0.7 0.9 0.2 0.5 2.8 3.2 3.2 4.0.8 3.2 3.2 4.0.9 4.0.8 4.0.	PF 90 555 49 90 85 52 67 53 26 29 22 4 21 3 0 1 1647 792 PF 93 62 56 91	45 37 79 213 63 42 16 56 43 3 46 5 47 0 1 696 509 A 35 77	70 74 59 47 31 36 42 15 16 21 21 4 4 524 613	BL 17 655 1 4 224 225 17 5 0 12 0 0 1 173 152 BL 13 7 1 47	41 36 29 58 27 24 18 39 12 1 15 2 6 0 1 309 284 ST 59 44 48	699 545 445 388 370 193 178 67 18 14 14 4 3258 2608 PTS 882 647 406 447	18.4 14.7 11.7 10.2 9.7 5.2 4.7 2.1 2.4 0.9 0.5 0.7 0.2 85.7 68.6 AVG 22.6 16.6 12.7 11.5
Overall: 31-7, ACC Player Hansbrough, Tyle: Wright, Brandan Ellington, Wayne Lawson, Ty Terry, Reyshawn Green, Danny Thompson, Deon Ginyard, Marcus Miller, Wes Stepheson, Alex Frasor, Bobby Copeland, Mike Thomas, Quentin Burke, Dewey Wood, Surry Team UNC Opponents 2007-08 Overall: 36-3, ACC Player Hansbrough, Tyle Ellington, Wayne Lawson, Ty Green, Danny Thompson, Deon	\$\frac{\mathbb{GP-GS}}{38-38}\$ \$\frac{38-37}{38-37}\$ \$\frac{38-31}{38-36}\$ \$\frac{37-0}{38-1}\$ \$\frac{38-1}{38-0}\$ \$\frac{20-0}{27-0}\$ \$\frac{21-1}{19-0}\$ \$\frac{38}{38}\$ \$\frac{\mathbb{GP-GS}}{39-39}\$ \$\frac{39-38}{39-38}\$ \$\frac{39-1}{39-38}\$	MIN 1136 1013 909 977 817 505 473 625 403 242 283 164 32 28 7650 7650 st), NC. MIN 1286 1214 810 869	29,9 27,4 23,9 25,7 21,5 13,6 12,4 16,9 10,6 6,4 10,1 1,5 1,5 1,5	FG 228-434 228-353 164-379 141-282 130-263 65-158 77-138 53-112 28-87 30-60 25-62 7-14 5-16 4-14 2-7 1187-2379 962-2311 1 4, No. 1 in r FG 289-535 237-507 140-272	FG% .525 .646 .433 .500 .494 .411 .558 .473 .322 .500 .313 .286 .286 .499 .416	3FG 1-4 0-0 66-178 31-87 45-103 24-81 0-0 3-11 27-81 0-0 14-38 0-0 0-2 4-14 0-1 215-600 254-751 nd No. 3 in 3FG 0-7 78-195 30-83	3FG% .250 	## 242-315 ## 89-157 ## 51-61 ## 75-109 ## 65-88 ## 39-46 ## 24-37 ## 42-53 ## 11-15 ## 18-35 ## 3-8 ## 4-6 ## 4-6 ## 2-4 ## 0-0 ## 669-940 ## 430-646 ## polls ## 77 ## 95-115 ## 96-115	.768 .567 .836 .688 .739 .848 .649 .793 .514 .375 .667 .500 .712 .666 FT% .806 .826	0FF 117 77 28 27 47 31 40 54 4 30 2 6 1 0 3 55 55 522 425	184 152 81 85 157 72 53 64 14 154 18 9 24 4 7 51 1029 802	REB 301 229 109 112 204 103 93 118 84 20 15 25 4 10 106 1551 1227 REB 399 174 87	AVG 7.9 6.2 2.9 2.9 5.4 2.8 2.4 3.2 0.5 2.2 0.7 0.8 0.9 0.2 2.8 40.8 32.3 AVG 10.2 4.5 2.7	PF 90 55 49 90 85 52 67 53 26 29 22 4 21 3 0 1 647 792 PF 93 62 56 91 79	45 37 79 213 63 42 16 56 43 3 46 5 47 0 1 696 509 A 35 78 165 78 165 78 165 78 165 78 165 78 165 78 78 78 78 78 78 78 78 78 78	70 74 59 47 83 66 9 31 36 42 21 1 1 4 4 524 613	BL 17 65 1 4 225 177 5 0 0 1 12 0 0 0 173 152 BL 13 7 1 4 47 51 3	41 36 29 58 27 24 18 39 12 1 15 2 6 0 1 309 284 51 59 44 51 48 27 44 42 42 44 44 44 44 44 44 44	699 545 445 388 370 193 178 151 94 78 67 18 14 4 3258 2608 PTS 882 647 406 447 428 271	18.4 14.7 11.7 10.2 9.7 5.2 4.7 4.1 2.5 0.9 0.5 0.7 0.2 85.7 68.6 AVG 22.6 16.6 12.7
Overall: 31-7, ACC Player Hansbrough, Tyle Wright, Brandan Ellington, Wayne Lawson, Ty Terry, Reyshawn Green, Danny Thompson, Deon Ginyard, Marcus Miller, Wes Stepheson, Alex Frasor, Bobby Copeland, Mike Thomas, Quentin Burke, Dewey Wood, Surry Team UNC Opponents 2007-08 Overall: 36-3, ACC Player Hansbrough, Tyle Ellington, Wayne Lawson, Ty Green, Danny Thompson, Deon Ginyard, Marcus Stepheson, Alex	\$\frac{\mathbb{GP-GS}}{38-38}\$ \$\frac{38-31}{38-36}\$ \$\frac{38-0}{38-01}\$ \$\frac{38-0}{38-01}\$ \$\frac{38-0}{28-6}\$ \$\frac{20-0}{27-0}\$ \$\frac{21-1}{19-0}\$ \$\frac{38}{38}\$ \$\frac{39-39}{39-38}\$ \$\frac{39-39}{39-38}\$ \$\frac{39-38}{39-38}\$ \$\frac{39-38}{39-39}\$ \$\frac{39-38}{39-38}\$ \$\frac{39-39}{39-38}\$ \$\frac{39-38}{39-39}\$ \$\frac{39-38}{39-39}\$ \$\frac{39-38}{39-39}\$ \$\frac{39-38}{39-39}\$ \$\frac{39-38}{39-39}\$ \$\frac{39-39}{39-38}\$ \$\frac{39-39}{39-38}\$ \$\frac{39-39}{39-38}\$ \$\frac{39-39}{39-38}\$	MIN 1136 1013 909 977 817 505 473 625 403 242 283 343 164 32 28 7650 st), NC MIN 1286 1214 810 869 836 1099 536	29.9 27.4 23.9 25.7 21.5 13.6 6.1 1.5 1.5 AAA Fina AVE 33.0 3.1 1.25.3 22.3 21.4 5.2 28.2 14.5	FG 228-434 228-353 164-379 141-282 130-263 65-158 57-138 53-112 28-87 30-60 25-62 7-14 5-16 4-14 2-7 1187-2379 962-2311 14, No. 1 in r FG 289-535 237-507 140-272 161-343 142-295 98-222 69-128	FG% .525 .646 .433 .500 .494 .411 .539	3FG 1-4 0-0 66-178 31-87 45-103 24-81 0-0 3-11 27-81 0-0 14-38 0-0 0-2 4-14 0-1 215-600 254-751 and No. 3 in 3FG 0-7 78-195 30-83 56-150 0-0 12-30 0-0	3F6% .250 .250 .371 .356 .437 .296 .000 .273 .333 .— .368 .000 .286 .000 .358 .338 coaches' 3F6% .000 .400 .361 .373 .—	## 242-315 ## 89-157 ## 51-61 ## 75-109 ## 65-88 ## 39-46 ## 24-37 ## 42-53 ## 11-15 ## 11-15 ## 35- ## 3-8 ## 4-6 ## 2-4 ## 0-0 ## 669-940 ## 430-646 ## 79 ## 304-377 ## 95-115 ## 96-115 ## 69-79 ## 4-74 ## 63-97 ## 21-47	.768 .567 .836 .688 .739 .848 .649 .793 .514 .375 .667 .500712 .666 .826 .835 .873 .595 .649	0FF 117 77 28 27 47 31 40 54 4 30 2 6 1 0 3 55 55 522 425	184 152 81 85 157 72 53 64 14 18 9 24 4 7 51 1029 802 DEF 248 133 72 126 113 100 103	REB 301 229 109 112 204 103 93 118 84 20 15 25 4 10 106 1551 1227 REB 399 174 87 193 187 175 168	AVG 7.9 6.2 2.9 2.9 5.4 2.8 2.4 3.2 0.5 2.2 0.7 0.8 0.9 0.2 0.5 2.8 40.8 32.3 AVG 10.2 4.5 2.7 4.9 4.8 4.5	PF 90 55 49 90 85 52 67 53 26 29 22 4 21 3 0 1 647 792 PF 93 62 56 91 91 79 75	45 37 79 213 63 42 16 56 43 3 46 5 47 0 1 696 509 A 35 78 165 77 41 85 77	70 74 59 47 83 31 36 42 15 16 21 1 4 4 524 613	BL 17 65 1 4 225 177 5 1 2 0 0 0 173 152 BL 13 7 1 47 51 3 333	41 36 29 58 27 24 18 39 12 1 15 2 6 0 1 309 284 ST 59 44 51 48 48 48 49 40 40 40 40 40 40 40 40 40 40	699 545 445 388 370 193 178 151 94 78 67 18 14 4 3258 2608 PTS 882 647 406 447 328 271 159	18.4 14.7 11.7 10.2 9.7 5.2 4.7 4.1 2.5 2.1 2.4 0.9 0.5 0.7 0.2 85.7 68.6 22.6 16.6 12.7 11.5 8.4 6.9
Overall: 31-7, ACC Player Hansbrough, Tyle Wright, Brandan Ellington, Wayne Lawson, Ty Terry, Reyshawn Green, Danny Thompson, Deon Ginyard, Marcus Miller, Wes Stepheson, Alex Frasor, Bobby Copeland, Mike Thomas, Quentin Burke, Dewey Wood, Surry Team UNC Opponents 2007-08 Overall: 36-3, ACC Player Hansbrough, Tyle Ellington, Wayne Lawson, Ty Green, Danny Thompson, Deon Ginyard, Marcus Stepheson, Alex Frasor, Bobby	\$\frac{\mathbb{GP-GS}}{38-38}\$ \$\frac{37-0}{38-31}\$ \$\frac{38-31}{38-36}\$ \$\frac{37-0}{38-11}\$ \$\frac{38-1}{38-10}\$ \$\frac{20-0}{27-0}\$ \$\frac{21-1}{19-0}\$ \$\$\frac{38}{38}\$ \$\frac{39-39}{39-38}\$ \$\frac{39-39}{39-38}\$ \$\frac{39-38}{39-39}\$ \$\frac{39-38}{37-0}\$ \$\frac{37-0}{12-1}\$	MIN 1136 1013 909 977 817 505 473 625 403 242 283 164 32 28 7650 7650 st), NC. MIN 1286 1214 810 869 836 1099 536 195	29.9 27.4 23.9 25.7 21.5 13.6 6.1 12.4 10.6 6.4 10.1 1.5 1.5 1.5 1.5 1.5 1.5 1.5 1.5 1.5 1	FG 228-434 228-353 164-379 141-282 130-263 65-158 77-138 53-112 28-87 30-60 25-62 7-14 5-16 4-14 2-7 1187-2379 962-2311 14, No. 1 in 1 FG 289-535 237-507 140-272 161-343 142-295 98-222 69-128 13-38	FG% .525 .646 .433 .500 .494 .411 .558 .473 .322 .500 .403 .500 .313 .286 .286 .286 .499 .416 .540 .467 .515 .469 .481 .441 .539 .342	3FG 1-4 0-0 66-178 31-87 45-103 24-81 0-0 3-11 27-81 0-0 14-38 0-0 0-2 4-14 0-1 215-600 254-751 nd No. 3 in 3FG 0-7 78-195 30-83 56-150 0-0 12-30 0-0 9-30	3FG% .250 .250 .371 .356 .437 .296 .000 .273 .333368 .000 .286 .000 .286 .000 .358 .338 coaches' 3FG% .000 .400 .400 .361 .373400	## 242-315 ## 89-157 ## 51-61 ## 75-109 ## 65-88 ## 39-46 ## 24-37 ## 42-53 ## 11-15 ## 18-35 ## 3-8 ## 4-6 ## 2-4 ## 0-0 ## 669-940 ## 430-646 ## 130-646 ## 150-15 ## 150-96-115 ## 150-96-115 ## 169-79 ## 14-74 ## 163-97 ## 12-47 ## 3-6	.768 .567 .836 .688 .739 .848 .649 .792 .733 .514 .375 .667 .500 	0FF 117 77 28 27 47 31 40 54 4 30 2 6 1 0 3 55 55 522 425 0FF 151 41 15 67 74 75 65 2	184 152 81 85 157 72 53 64 14 54 18 9 24 4 7 7 1029 802 DEF 248 133 72 126 113 100 103 20	REB 301 229 109 112 204 103 93 118 84 20 15 25 4 10 106 1551 1227 REB 399 174 87 193 187 175 168 22	AVG 7.9 6.2 2.9 2.9 5.4 2.8 2.4 3.2 0.5 2.2 0.7 0.8 0.9 0.2 0.5 2.8 32.3 AVG 10.2 4.5 4.5 1.8	PF 90 55 49 90 85 52 67 53 26 29 22 4 21 3 0 1 647 792 PF 93 62 56 91 91 79 75 9	45 37 79 213 63 42 16 56 43 3 46 5 47 0 1 696 509 A 35 77 41 85 77 25	70 74 59 47 83 36 42 15 16 21 21 4 4 524 613 70 74 53 62 70 74 53 62	BL 17 65 1 1 4 25 17 5 0 12 0 1 1 2 0 0 0 173 152 BL 13 7 1 47 51 3 33 2	41 36 29 58 27 24 18 39 12 1 15 2 6 0 1 309 284 ST 59 44 48 27 42 48 27 48 27 49 49 49 49 49 49 49 49 49 49	699 545 445 388 370 193 178 151 94 78 67 18 14 14 4 3258 2608 PTS 882 647 406 447 328 271 159 38	18.4 14.7 11.7 10.2 9.7 5.2 4.7 2.1 2.4 0.9 0.5 0.7 0.2 85.7 68.6 AVG 22.6 16.6 12.7 11.5 8.4 6.9
Overall: 31-7, ACC Player Hansbrough, Tyle Wright, Brandan Ellington, Wayne Lawson, Ty Terry, Reyshawn Green, Danny Thompson, Deon Ginyard, Marcus Miller, Wes Stepheson, Alex Frasor, Bobby Copeland, Mike Thomas, Quentin Burke, Dewey Wood, Surry Team UNC Opponents 2007-08 Overall: 36-3, ACC Player Hansbrough, Tyle Ellington, Wayne Lawson, Ty Green, Danny Thompson, Deon Ginyard, Marcus Stepheson, Alex Frasor, Bobby Thomas, Quentin	\$\frac{\mathbb{GP-GS}}{38-38}\$ \frac{37-07}{38-37-0}\$ \frac{38-31}{38-36}\$ \frac{37-0}{38-11}\$ \frac{38-1}{38-0}\$ \frac{28-6}{20-0}\$ \frac{21-1}{19-0}\$ \$\frac{38}{38}\$ \$\frac{14-2 \text{(1}}{\mathbb{GP-GS}}\$ \text{(39-39)}{39-38}\$ \frac{32-29}{39-13}\$ \frac{39-39}{39-38}\$ \frac{39-39}{39-38}\$ \frac{39-39}{39-37-0}\$ \frac{37-9}{37-9}\$	MIN 1136 1013 909 977 817 505 473 625 403 242 283 43 164 32 28 7650 7650 st), NC MIN 1286 1214 810 869 836 1099 538	29.9 27.4 23.9 25.7 21.5 13.6 6.1 12.4 16.9 10.6 6.4 10.1 1.5 1.5 1.5 1.5 12.4 24.2 2.2 2.3 21.4 28.2 21.4 28.2 14.5 16.3 15.9	FG 228-434 228-353 164-379 141-282 130-263 65-158 77-138 53-112 28-87 30-60 25-62 7-14 5-16 4-14 2-7 1187-2379 962-2311 14, No. 1 in I FG 289-535 237-507 140-272 161-343 142-295 98-222 69-128 13-38 43-78	FG% .525 .646 .433 .500 .494 .411 .558 .473 .322 .500 .403 .500 .313 .286 .286 .499 .416 .540 .467 .515 .469 .481 .441 .539 .342 .551	3FG 1-4 0-0 66-178 31-87 45-103 24-81 0-0 3-11 27-81 0-0 14-38 0-0 0-2 4-14 0-1 215-600 254-751 nd No. 3 in 3FG 0-7 78-195 30-83 56-150 0-0 12-30 0-0 9-30 3-13	3FG% .250	## 242-315 ## 89-157 ## 51-61 ## 75-109 ## 65-88 ## 39-46 ## 24-37 ## 42-53 ## 11-15 ## 18-35 ## 3-8 ## 4-6 ## 2-4 ## 0-0 ## 669-940 ## 304-377 ## 95-115 ## 96-115 ## 63-97 ## 4-74 ## 63-97 ## 21-47 ## 3-6 ## 25-32	.768 .567 .836 .688 .739 .848 .649 .792 .733 .514 .375 .667 .500 	0FF 117 77 28 27 47 31 40 54 4 30 2 6 1 0 3 5 5 5 5 2 425	184 152 81 85 157 72 53 64 14 54 18 9 24 7 51 1029 802 DEF 248 133 72 126 113 100 103 20 46	REB 301 229 109 112 204 103 93 118 84 20 15 10 106 1551 1227 REB 399 174 87 175 168 22 25 25	AVG 7.9 6.2 2.9 2.9 5.4 2.8 2.4 3.2 0.5 2.2 0.7 0.8 0.9 0.2 0.5 2.8 40.8 32.3 AVG 10.2 4.5 2.7 4.9 4.8 4.5 4.5 1.8	PF 90 555 49 90 85 52 67 53 26 29 22 4 21 3 0 1 647 792 PF 93 62 56 91 91 79 75 9 55	45 37 79 213 63 42 16 56 43 3 46 5 47 0 1 696 509 A 35 78 165 77 41 85 77 41 85 77 41 85 71 72 73 74 75 75 76 77 77 77 77 77 77 77 77 77	70 74 59 47 83 69 31 36 42 15 16 21 21 4 4 524 613 70 83 66 70 74 53 62 35	BL 17 655 1 4 224 225 17 5 0 12 0 0 173 152 BL 13 7 1 4 47 551 3 33 2 2 5	41 36 29 58 27 24 18 39 12 1 15 2 6 0 1 309 284 ST 59 44 51 48 27 42 6 6 6 1 1 1 1 1 1 1 1 1 1 1 1 1	699 545 445 388 370 193 178 67 18 14 14 4 3258 882 647 406 447 328 271 159 38 114	18.4 14.7 11.7 10.2 9.7 5.2 4.7 4.1 2.5 2.1 2.4 0.9 0.5 0.7 0.2 85.7 68.6 AVG 22.6 16.6 12.7 11.5 8.4 6.9 4.3 3.3 2.3
Overall: 31-7, ACC Player Hansbrough, Tyle: Wright, Brandan Ellington, Wayne Lawson, Ty Terry, Reyshawn Green, Danny Thompson, Deon Ginyard, Marcus Miller, Wes Stepheson, Alex Frasor, Bobby Copeland, Mike Thomas, Quentin Burke, Dewey Wood, Surry Team UNC Opponents 2007-08 Overall: 36-3, ACC Player Hansbrough, Tyle Ellington, Wayne Lawson, Ty Green, Danny Thompson, Deon Ginyard, Marcus Stepheson, Alex Frasor, Bobby Thomas, Quentin Graves, Will	\$\frac{\mathbb{GP-GS}}{38-38}\$ \$\frac{37-0}{38-31}\$ \$\frac{38-31}{38-36}\$ \$\frac{37-0}{38-11}\$ \$\frac{38-1}{38-10}\$ \$\frac{20-0}{27-0}\$ \$\frac{21-1}{19-0}\$ \$\$\frac{38}{38}\$ \$\frac{39-39}{39-38}\$ \$\frac{39-39}{39-38}\$ \$\frac{39-38}{39-39}\$ \$\frac{39-38}{37-0}\$ \$\frac{37-0}{12-1}\$	MIN 1136 1013 909 977 817 505 473 625 403 242 283 164 32 28 7650 7650 st), NC. MIN 1286 1214 810 869 836 1099 536 195	29.9 27.4 23.9 25.7 21.5 13.6 6.1 12.4 10.6 6.4 10.1 1.5 1.5 1.5 1.5 1.5 1.5 1.5 1.5 1.5 1	228-434 228-353 164-379 141-282 130-263 65-158 77-138 53-112 28-87 30-60 25-62 25-62 4-14 2-7 1187-2379 962-2311 14, No. 1 in 1 FG 289-535 237-507 140-272 161-343 142-295 98-222 69-128 13-38 43-78 27-69	FG% .525 .646 .433 .500 .494 .411 .558 .473 .322 .500 .403 .500 .313 .286 .286 .286 .499 .416 .540 .467 .515 .469 .481 .441 .539 .342	3FG 1-4 0-0 66-178 31-87 45-103 24-81 0-0 3-11 27-81 0-0 14-38 0-0 0-2 4-14 0-1 215-600 254-751 nd No. 3 in 3FG 0-7 78-195 30-83 56-150 0-0 12-30 0-0 9-30	3FG% .250 .250 .371 .356 .437 .296 .000 .273 .333368 .000 .286 .000 .286 .000 .358 .338 coaches' 3FG% .000 .400 .400 .361 .373400	## 242-315 ## 89-157 ## 51-61 ## 75-109 ## 65-88 ## 39-46 ## 24-37 ## 42-53 ## 11-15 ## 18-35 ## 3-8 ## 4-6 ## 2-4 ## 0-0 ## 669-940 ## 430-646 ## 130-646 ## 150-15 ## 150-96-115 ## 150-96-115 ## 169-79 ## 14-74 ## 163-97 ## 12-47 ## 3-6	.768 .567 .836 .688 .739 .848 .649 .792 .733 .514 .375 .667 .500 	0FF 117 77 28 27 47 31 40 54 4 30 2 6 1 0 3 55 55 522 425 0FF 151 41 15 67 74 75 65 2	184 152 81 85 157 72 53 64 14 54 18 9 24 7 51 1029 802 DEF 248 133 72 126 113 100 103 20 46 33	REB 301 229 109 112 204 103 93 118 84 20 15 10 106 1551 1227 REB 399 174 87 193 187 175 168 22 52 52	AVG 7.9 6.2 2.9 2.9 5.4 2.8 2.4 3.2 0.5 2.2 0.7 0.8 0.9 0.2 0.5 2.8 32.3 AVG 10.2 4.5 4.5 1.8	PF 90 55 49 90 85 52 67 53 26 29 22 4 21 3 0 1 647 792 PF 93 62 56 91 91 79 75 9	45 37 79 213 63 42 16 56 43 3 46 5 47 0 1 696 509 A 35 77 41 85 77 25	70 74 59 47 83 36 42 15 16 21 21 4 4 524 613 70 74 53 62 70 74 53 62	BL 17 65 1 1 4 25 17 5 0 12 0 1 1 2 0 0 0 173 152 BL 13 7 1 47 51 3 33 2	41 36 29 58 27 24 18 39 12 1 15 2 6 0 1 309 284 ST 59 44 48 27 42 48 27 48 27 49 49 49 49 49 49 49 49 49 49	699 545 445 388 370 193 178 151 94 78 67 18 14 14 4 3258 2608 PTS 882 647 406 447 328 271 159 38	18.4 14.7 11.7 10.2 9.7 5.2 4.7 4.1 2.5 2.1 2.4 0.9 0.5 0.7 0.2 85.7 68.6 AVG 22.6 16.6 12.7 11.5 8.4 6.9 4.3 3.2 2.2
Overall: 31-7, ACC Player Hansbrough, Tyle Wright, Brandan Ellington, Wayne Lawson, Ty Terry, Reyshawn Green, Danny Thompson, Deon Ginyard, Marcus Miller, Wes Stepheson, Alex Frasor, Bobby Copeland, Mike Thomas, Quentin Burke, Dewey Wood, Surry Team UNC Opponents 2007-08 Overall: 36-3, ACC Player Hansbrough, Tyle Ellington, Wayne Lawson, Ty Green, Danny Thompson, Deon Ginyard, Marcus Stepheson, Alex Frasor, Bobby Thomas, Quentin Graves, Will Copeland, Mike Tanner, J.B.	38-38 37-37 38-37 38-37 38-37 38-31 38-36 37-0 38-13 37-2 38-1 37-0 28-6 20-0 27-0 21-1 19-0 38 38 38 39-39 39-38 32-29 39-1 39-38 39-39 37-0 12-1 37-9 36-0 25-0 18-0	MIN 1136 1013 909 977 817 505 473 625 403 242 283 164 32 28 7650 7650 st), NC MIN 1286 1214 810 869 836 1099 536 195 588 186 102 29	29.9 27.4 23.9 25.7 21.5 13.6 6.1 12.4 16.9 10.6 6.4 10.1 1.5 1.5 1.5 1.5 1.5 1.5 1.5 1.5 1.5 1	FG 228-434 228-353 164-379 141-282 130-263 65-158 77-138 53-112 28-87 30-60 25-62 7-14 5-16 4-14 2-7 1187-2379 962-2311 14, No. 1 in I FG 289-535 237-507 140-272 161-343 142-295 98-222 69-128 13-38 43-78	FG% .525 .646 .433 .500 .494 .411 .558 .473 .322 .500 .403 .313 .286 .286 .499 .416 media a FG% .540 .467 .515 .469 .481 .441 .539 .342 .551 .391 .385	3FG 1-4 0-0 66-178 31-87 45-103 24-81 0-0 3-11 27-81 0-0 14-38 0-0 0-2 4-14 0-1 215-600 254-751 and No. 3 in 3FG 0-7 78-195 30-83 56-150 0-0 12-30 0-0 9-30 3-13 19-43 0-0 5-12	3FG% .250	## 242-315 ## 89-157 ## 51-61 ## 75-109 ## 65-88 ## 39-46 ## 2-53 ## 11-15 ## 18-35 ## 3-8 ## 4-6 ## 2-4 ## 0-0 ## 69-940 ## 304-377 ## 95-115 ## 96-115 ## 69-79 ## 4-74 ## 63-97 ## 21-47 ## 3-6 ## 25-32 ## 7-12 ## 6-9 ## 0-0	.768 .567 .836 .688 .739 .848 .649 .793 .514 .375 .667 .500 .712 .666 FT% .806 .826 .835 .873 .595 .649 .447 .500 .781 .583 .667	0FF 117 77 28 27 47 31 40 54 4 30 2 6 1 0 3 55 55 522 425 0 0 15 15 16 41 15 67 74 75 66 19 19 19 19 19 19 19 19 19 19 19 19 19	184 152 81 85 157 72 53 64 14 18 9 24 4 7 51 1029 802 DEF 248 133 72 126 113 100 103 20 46 33 13	REB 301 229 109 112 204 103 93 118 84 20 15 25 4 10 106 1551 1227 REB 399 174 87 175 168 22 52 52 52 52 52 52 52 52 52 52 52 52	AVG 7.9 6.2 2.9 2.9 5.4 2.8 2.4 3.2 0.5 2.2 0.7 0.8 0.9 0.2 4.5 2.8 40.8 32.3 AVG 10.2 4.5 2.7 4.9 4.8 4.5 1.8 1.4 1.4 1.4 0.8 0.1	PF 90 55 49 90 85 52 67 53 26 29 22 4 21 3 0 1 647 792 PF 93 62 56 91 91 79 75 9 55 18 16 1	45 37 79 213 63 42 16 56 43 3 46 5 5 47 0 1 696 509 A 35 78 165 77 41 85 7 25 113 12	T0 74 59 47 83 36 69 31 36 42 15 16 21 4 4 524 613 T0 83 66 70 74 53 62 11 10 62 11	BL 17 65 1 24 25 17 5 0 12 0 1 12 0 0 173 152 BL 13 7 1 47 51 3 33 2 5 5 3 8 0	41 36 29 58 27 24 18 39 12 1 15 2 6 0 1 309 284 51 48 57 49 40 51 40 40 40 40 40 40 40 40 40 40	699 545 445 388 370 193 178 151 94 78 67 18 14 4 4 3258 2608 PTS 882 647 406 447 328 3114 80 30 15	18.4 14.7 10.2 9.7 5.2 4.7 4.1 2.5 2.1 2.4 0.9 0.5 85.7 68.6 AVG 22.6 12.7 11.5 8.4 6.9 4.3 3.2 3.1 2.2 0.8
Overall: 31-7, ACC Player Hansbrough, Tyle Wright, Brandan Ellington, Wayne Lawson, Ty Terry, Reyshawn Green, Danny Thompson, Deon Ginyard, Marcus Miller, Wes Stepheson, Alex Frasor, Bobby Copeland, Mike Thomas, Quentin Burke, Dewey Wood, Surry Team UNC Opponents 2007-08 Overall: 36-3, ACC Player Hansbrough, Tyle Ellington, Wayne Lawson, Ty Green, Danny Thompson, Deon Ginyard, Marcus Stepheson, Alex Frasor, Bobby Thomas, Quentin Graves, Will Copeland, Mike Tanner, J.B. Wood, Surry	\$\frac{\mathbb{GP-GS}}{38-38}\$ \frac{37-07}{38-37-0}\$ \frac{38-31}{38-36}\$ \frac{37-0}{38-31}\$ \frac{38-1}{38-0}\$ \frac{28-6}{20-0}\$ \frac{27-0}{21-1}\$ \frac{19-0}{38-38}\$ \frac{39-39}{39-38}\$ \frac{39-39}{39-38}\$ \frac{39-39}{39-1}\$ \frac{37-9}{36-0}\$ \frac{25-0}{18-0}\$ \frac{17-1}{17-1}\$	MIN 1136 1013 909 977 817 505 473 625 403 242 283 164 32 28 7650 7650 st), NC. MIN 1286 1214 810 869 836 1099 536 195 588 186 102 29 34	29.9 27.4 23.9 25.7 21.5 13.6 6.4 10.1 1.5 1.5 4AA Fina AVE 33.0 31.1 2.5 3.2 2.3 21.4 28.2 2.4 5.5 16.3 15.9 5.2 4.1 1.6 9.2 0.0 2.0 0.0 0.0 0.0 0.0 0.0 0.0 0.0 0	FG 228-434 228-353 164-379 141-282 130-263 65-158 77-138 53-112 28-87 30-60 25-62 7-14 5-16 4-14 2-7 1187-2379 962-2311 14, No. 1 in 1 FG 289-535 237-507 140-272 161-343 142-295 98-222 69-128 13-38 43-78 27-69 12-18 5-13 6-11	FG% .525 .646 .433 .500 .494 .411 .558 .473 .322 .500 .403 .500 .313 .286 .286 .499 .416 .540 .441 .551 .469 .481 .441 .539 .342 .551 .391 .667 .385 .545	3FG 1-4 0-0 66-178 31-87 45-103 24-81 0-0 3-11 27-81 0-0 14-38 0-0 0-2 4-14 0-1 215-600 254-751 nd No. 3 in 3FG 0-7 78-195 30-83 56-150 0-0 12-30 0-0 9-30 3-13 19-43 0-0 5-12 0-0	3FG% .250	## 242-315 ## 89-157 ## 51-61 ## 75-109 ## 65-88 ## 39-46 ## 24-37 ## 42-53 ## 11-15 ## 18-35 ## 3-8 ## 4-6 ## 2-4 ## 0-0 ## 669-940 ## 430-646 ## 79 ## 130-377 ## 95-115 ## 69-79 ## 4-74 ## 63-97 ## 21-47 ## 3-6 ## 25-32 ## 7-12 ## 6-9 ## 0-0 ## 26-6 ## 15-6 #	.768 .567 .836 .688 .739 .848 .649 .792 .733 .514 .375 .667 .500 .712 .666 FT% .806 .826 .835 .873 .595 .649 .447 .500 .781 .583 .667 .	0FF 117 77 28 27 47 31 40 54 4 30 2 6 1 0 3 5 5 5 2 425 0 FF 151 41 15 67 74 75 65 2 6 6 19 19 19 19 19 19 19 19 19 19 19 19 19	184 152 81 85 157 72 53 64 14 54 18 9 24 4 7 51 1029 802 DEF 248 133 100 103 20 46 33 11 55	REB 301 229 109 1112 204 103 93 118 84 20 15 16 17 17 1227 REB 399 174 87 175 187 175 187 175 187 175 187 175 187 187 187 187 187 188 188 188 188 188	AVG 7.9 6.2 2.9 2.9 5.4 2.8 2.4 3.2 0.5 2.2 0.7 0.8 0.9 0.2 0.5 2.8 40.8 32.3 AVG 10.2 4.5 2.7 4.9 4.8 4.5 1.8 1.4 1.4 0.8 0.1 0.5	PF 90 555 49 90 85 52 67 53 26 29 22 4 21 3 0 1 647 792 PF 93 62 56 91 91 79 75 18 16 1 3	45 37 79 213 63 42 16 56 43 3 46 5 47 0 1 696 509 A 35 78 165 77 41 85 77 41 85 77 41 85 125 136 136 137 147 147 147 147 147 147 147 14	70 74 59 47 83 69 31 36 42 15 16 21 21 4 4 524 613 70 83 66 70 74 53 62 35 10 62 11 11 11 11 11 11 11 11 11 11 11 11 11	BL 17 65 1 4 24 25 17 5 0 12 0 0 15 173 152 BL 13 7 1 47 51 3 3 3 2 2 5 3 3 8 8 0 0 0	41 36 29 58 27 24 18 39 12 1 15 2 6 0 1 309 284 ST 59 44 51 48 27 42 6 6 12 13 14 15 15 15 15 15 15 15 15 15 15	699 545 445 388 370 193 178 67 18 67 18 14 4 4 3258 2608 PTS 882 647 406 447 328 271 159 38 114 80 30 155	18.4 14.7 11.7 11.7 10.2 9.7 5.2 4.7 4.1 2.5 2.1 2.4 0.9 0.5 0.7 0.2 85.7 68.6 AVG 12.7 68.6 4.3 3.3 3.1 2.2 1.2 2.8 0.8 0.8
Overall: 31-7, ACC Player Hansbrough, Tyle Wright, Brandan Ellington, Wayne Lawson, Ty Terry, Reyshawn Green, Danny Thompson, Deon Ginyard, Marcus Miller, Wes Stepheson, Alex Frasor, Bobby Copeland, Mike Thomas, Quentin Burke, Dewey Wood, Surry Team UNC Opponents 2007-08 Overall: 36-3, ACC Player Hansbrough, Tyle Ellington, Wayne Lawson, Ty Green, Danny Thompson, Deon Ginyard, Marcus Stepheson, Alex Frasor, Bobby Thomas, Quentin Graves, Will Copeland, Mike Tanner, J.B. Wood, Surry Little, Greg	\$\frac{\mathbb{GP-GS}}{38-38}\$ \$\frac{38-31}{38-37}\$ \$\frac{38-31}{38-36}\$ \$\frac{37-0}{38-11}\$ \$\frac{38-1}{38-0}\$ \$\frac{20-0}{27-0}\$ \$\frac{21-1}{19-0}\$ \$\frac{38}{38}\$ \$\frac{38-0}{27-0}\$ \$\frac{21-1}{39-38}\$ \$\frac{39-39}{39-38}\$ \$\frac{39-39}{39-38}\$ \$\frac{39-39}{39-38}\$ \$\frac{39-39}{39-38}\$ \$\frac{39-39}{39-1}\$ \$\frac{36-0}{25-0}\$ \$\frac{12-1}{17-1}\$ \$\frac{10-0}{10-0}\$	MIN 1136 1013 909 977 817 505 473 625 403 242 283 43 164 32 88 7650 7650 8t), NC MIN 1286 1214 810 869 836 1099 536 195 588 186 102 29 344 15	AVE 29.9 27.4 23.9 25.7 21.5 13.6 12.4 16.9 10.6 6.4 10.1 1.5 1.5 1.5 1.5 1.5 1.5 1.5 1.5 1.5 1	FG 228-434 228-353 164-379 141-282 130-263 65-158 77-138 53-112 28-87 30-60 25-62 25-62 4-14 2-7 1187-2379 962-2311 I 4, No. 1 in I FG 289-535 237-507 140-272 161-343 142-295 98-222 69-128 13-38 43-78 27-69 12-18 5-13 6-11 2-11	FG% .525 .646 .433 .500 .494 .411 .558 .473 .322 .500 .403 .500 .313 .286 .286 .499 .416 media a FG% .540 .467 .515 .545 .391 .667 .385 .591 .391 .667 .385 .545	3FG 1-4 0-0 66-178 31-87 45-103 24-81 0-0 3-11 27-81 0-0 14-38 0-0 0-2 4-14 0-1 215-600 254-751 and No. 3 in 3FG 0-7 78-195 30-83 56-150 0-0 12-30 0-0 12-30 0-0 12-30 0-0 12-30 0-0 15-12 0-0 1-6	3FG% .250	## 242-315 ## 89-157 ## 51-61 ## 75-109 ## 65-88 ## 39-46 ## 24-37 ## 42-53 ## 11-15 ## 18-35 ## 3-8 ## 4-6 ## 4-6 ## 2-4 ## 0-0 ## 669-940 ## 30-646 ## 304-377 ## 95-115 ## 96-115 ## 69-79 ## 4-74 ## 63-97 ## 21-47 ## 63-97 ## 63-	.768 .567 .836 .688 .739 .848 .649 .792 .733 .514 .375 .667 .500712 .666 FT% .806 .826 .835 .873 .595 .649 .447 .500 .781 .583 .667333	0FF 117 77 28 27 47 31 40 54 30 2 6 1 0 3 555 522 425 0FF 151 41 15 67 74 75 65 2 6 19 8 19 19 19 19 19 19 19 19 19 19 19 19 19	184 152 81 85 157 72 53 64 14 54 18 9 24 4 7 51 1029 802 DEF 248 133 72 126 113 100 103 20 46 33 13 15 53 15 15 16 16 17 17 18 18 18 18 18 18 18 18 18 18	REB 301 229 109 1112 204 103 93 118 84 20 15 14 10 106 1551 1227 REB 399 174 87 175 168 22 2 2 2 8 5	AVG 7.9 6.2 2.9 2.9 5.4 2.8 2.4 3.2 0.5 2.2 0.7 0.8 0.9 0.2 0.5 2.8 40.8 32.3 AVG 10.2 4.5 2.7 4.9 4.8 4.5 4.5 1.4 0.8 0.1 1.4 0.8 0.5 0.5	PF 90 555 49 90 85 52 67 53 26 29 22 4 21 3 0 1 647 792 PF 93 62 56 91 91 79 75 9 18 16 1 3 3 3	45 37 79 213 63 42 16 56 43 3 46 5 5 47 0 1 696 509 A 35 78 165 77 41 85 77 25 113 12 3 0 1 2 2 2 3 3 3 4 1 2 2 3 3 4 4 1 2 3 4 4 1 2 5 7 7 7 7 8 7 8 7 8 7 8 7 8 7 8 7 8 7 8 7 8 7 8 8 8 7 8 7 8 7 8 8 8 8 8 8 8 8 8 8 8 8 8	T0 74 59 47 47 83 36 69 31 36 62 35 10 62 11 14 1 3 3 1	BL 17 65 1 4 225 177 5 0 12 0 0 173 152 BL 13 7 1 47 55 1 3 3 3 3 8 8 0 0 0 0 0	41 36 29 58 27 24 18 39 12 1 15 2 6 0 1 309 284 ST 59 44 44 51 48 27 42 6 6 1 1 1 1 1 1 1 1 1 1 1 1 1	699 545 445 388 370 193 178 151 94 78 67 18 14 14 4 3258 82608 PTS 882 647 406 447 328 271 159 38 114 80 30 15 14 5	18.4 14.7 11.7 10.2 9.7 5.2 4.7 4.1 2.5 2.1 2.4 0.9 0.5 0.7 0.2 85.7 68.6 12.6 12.5 11.5 8.4 6.9 4.3 3.2 1.2 2.2 1.2 0.8 0.9 0.8 0.9 0.9 0.9 0.9 0.9 0.9 0.9 0.9 0.9 0.9
Overall: 31-7, ACC Player Hansbrough, Tyle Wright, Brandan Ellington, Wayne Lawson, Ty Terry, Reyshawn Green, Danny Thompson, Deon Ginyard, Marcus Miller, Wes Stepheson, Alex Frasor, Bobby Copeland, Mike Thomas, Quentin Burke, Dewey Wood, Surry Team UNC Opponents 2007-08 Overall: 36-3, ACC Player Hansbrough, Tyle Ellington, Wayne Lawson, Ty Green, Danny Thompson, Deon Ginyard, Marcus Stepheson, Alex Frasor, Bobby Thomas, Quentin Graves, Will Copeland, Mike Tanner, J.B. Wood, Surry Little, Greg Campbell, Marc	\$\frac{\mathbb{GP-GS}}{38-38}\$ \$\frac{38-31}{38-37}\$ \$\frac{38-31}{38-36}\$ \$\frac{37-0}{38-31}\$ \$\frac{38-1}{38-0}\$ \$\frac{28-6}{20-0}\$ \$\frac{21-1}{19-0}\$ \$\frac{38}{38}\$ \$\frac{38-0}{27-0}\$ \$\frac{21-1}{21-1}\$ \$\frac{39-39}{39-38}\$ \$\frac{39-39}{39-38}\$ \$\frac{39-39}{39-38}\$ \$\frac{39-39}{39-38}\$ \$\frac{37-9}{36-0}\$ \$\frac{25-0}{18-0}\$ \$\frac{18-0}{17-1}\$ \$\frac{10-0}{19-0}\$	MIN 1136 1013 909 977 817 505 473 625 403 242 283 43 43 288 7650 51, NC MIN 1286 1214 810 869 536 1099 536 1099 536 102 29 34 155 35	AVE 29.9 27.4 23.9 25.7 21.5 13.6 12.4 16.9 10.6 6.4 10.1 2.2 2 1.5 1.5 1.5 1.5 1.5 1.5 1.5 1.5 1.5 1.5	FG 228-434 228-353 164-379 141-282 130-263 65-158 77-138 53-112 28-87 30-60 25-62 7-14 5-16 4-14 2-7 1187-2379 962-2311 I 4, No. 1 in I FG 289-535 237-507 140-272 161-343 142-295 98-222 69-128 13-38 43-78 27-69 12-18 5-13 6-11 2-11 3-10	FG% .525 .646 .433 .500 .494 .411 .558 .473 .322 .500 .403 .500 .313 .286 .286 .499 .416 media a FG% .540 .467 .515 .469 .481 .441 .539 .342 .5551 .391 .667 .385 .545	3FG 1-4 0-0 66-178 31-87 45-103 24-81 0-0 3-11 27-81 0-0 14-38 0-0 0-2 4-14 0-1 215-600 254-751 and No. 3 in 3FG 0-7 78-195 30-83 56-150 0-0 12-30 0-0 9-30 3-13 19-43 0-0 5-12 0-0 1-6 2-6	3FG% .250 — .371 .356 .437 .296 .000 .273 .333 — .368 .000 .286 .000 .286 .000 .358 .338 coaches' 3FG% .000 .400 .361 .371 .400 — .400 .231 .442 — .417 — .417 .333	## 242-315 ## 89-157 ## 51-61 ## 75-109 ## 65-88 ## 39-46 ## 24-37 ## 42-53 ## 11-15 ## 18-35 ## 3-8 ## 4-6 ## 2-4 ## 0-0 ## 669-940 ## 430-646 ## 304-377 ## 95-115 ## 96-115 ## 63-97 ## 21-47 ## 3-6 ## 25-32 ## 7-12 ## 6-9 ## 0-0 ## 2-6 ## 0-0 ## 0-	.768 .567 .836 .688 .739 .848 .649 .792 .733 .514 .375 .667 .500712 .666 FT% .806 .826 .835 .873 .595 .649 .447 .500 .781 .583 .667333	0FF 117 77 28 27 47 31 40 54 4 30 2 6 1 0 3 55 55 522 425 0 FF 151 41 15 67 74 75 65 2 6 6 19 19 19 19 19 19 19 19 19 19 19 19 19	184 152 81 85 157 72 53 64 14 54 18 9 24 4 7 51 1029 802 DEF 248 133 72 126 113 100 103 20 46 33 13 1 5 3 3 3 3 3 3 3 3 3 3 3 3 3	REB 301 229 109 112 204 103 93 118 84 20 15 25 4 10 106 1551 1227 REB 399 174 87 193 187 175 168 22 52 21 2 8 5 5 3	AVG 7.9 6.2 2.9 2.9 5.4 2.8 2.4 3.2 0.5 2.2 0.7 0.8 0.9 0.2 0.5 2.8 40.8 32.3 AVG 10.2 4.5 2.7 4.9 4.8 4.5 4.5 1.8 1.4 0.8 0.1 0.5 0.5 0.2	PF 90 55 49 90 85 52 67 53 26 29 22 4 21 3 0 1 647 792 PF 93 62 56 91 79 75 9 55 18 16 1 3 3 2 2	45 37 79 213 63 42 16 56 43 3 46 5 47 0 1 696 509 A 35 78 165 77 41 85 77 25 113 12 3 0 1 2 7	T0 74 59 47 47 83 36 69 31 36 42 11 4 4 524 613 66 70 74 11 14 1 3 3 1 8	BL 17 65 1 4 225 177 5 0 0 12 0 0 0 173 152 BL 13 7 1 47 51 3 33 3 2 5 5 3 8 8 0 0 0 0 0 0 0	41 36 29 58 27 24 18 39 12 1 15 2 6 0 1 309 284 51 48 51 42 6 6 12 13 14 15 15 15 15 16 17 18 18 18 18 18 18 18 18 18 18	699 545 445 388 370 193 178 151 94 78 67 18 14 4 4 3258 2608 PTS 882 647 406 447 406 447 328 271 159 38 114 80 30 15 14	18.4 14.7 11.7 10.2 9.7 5.2 4.7 4.1 2.5 2.1 2.4 0.9 0.5 0.7 0.2 85.7 68.6 12.7 11.5 8.4 6.9 4.3 3.2 3.1 2.2 1.2 0.8 0.9 0.8 0.9 0.9 0.9 0.9 0.9 0.9 0.9 0.9 0.9 0.9
Overall: 31-7, ACC Player Hansbrough, Tyle Wright, Brandan Ellington, Wayne Lawson, Ty Terry, Reyshawn Green, Danny Thompson, Deon Ginyard, Marcus Miller, Wes Stepheson, Alex Frasor, Bobby Copeland, Mike Thomas, Quentin Burke, Dewey Wood, Surry Team UNC Opponents 2007-08 Overall: 36-3, ACC Player Hansbrough, Tyle Ellington, Wayne Lawson, Ty Green, Danny Thompson, Deon Ginyard, Marcus Stepheson, Alex Frasor, Bobby Thomas, Quentin Graves, Will Copeland, Mike Tanner, J.B. Wood, Surry Little, Greg	\$\frac{\mathbb{GP-GS}}{38-38}\$ \$\frac{38-31}{38-37}\$ \$\frac{38-31}{38-36}\$ \$\frac{37-0}{38-11}\$ \$\frac{38-1}{38-0}\$ \$\frac{20-0}{27-0}\$ \$\frac{21-1}{19-0}\$ \$\frac{38}{38}\$ \$\frac{38-0}{27-0}\$ \$\frac{21-1}{39-38}\$ \$\frac{39-39}{39-38}\$ \$\frac{39-39}{39-38}\$ \$\frac{39-39}{39-38}\$ \$\frac{39-39}{39-38}\$ \$\frac{39-39}{39-1}\$ \$\frac{36-0}{25-0}\$ \$\frac{12-1}{17-1}\$ \$\frac{10-0}{10-0}\$	MIN 1136 1013 909 977 817 505 473 625 403 242 283 43 164 32 88 7650 7650 8t), NC MIN 1286 1214 810 869 836 1099 536 195 588 186 102 29 344 15	AVE 29.9 27.4 23.9 25.7 21.5 13.6 12.4 16.9 10.6 6.4 10.1 1.5 1.5 1.5 1.5 1.5 1.5 1.5 1.5 1.5 1	FG 228-434 228-353 164-379 141-282 130-263 65-158 77-138 53-112 28-87 30-60 25-62 25-62 4-14 2-7 1187-2379 962-2311 I 4, No. 1 in I FG 289-535 237-507 140-272 161-343 142-295 98-222 69-128 13-38 43-78 27-69 12-18 5-13 6-11 2-11	FG% .525 .646 .433 .500 .494 .411 .558 .473 .322 .500 .403 .500 .313 .286 .286 .499 .416 media a FG% .540 .467 .515 .545 .391 .667 .385 .591 .391 .667 .385 .545	3FG 1-4 0-0 66-178 31-87 45-103 24-81 0-0 3-11 27-81 0-0 14-38 0-0 0-2 4-14 0-1 215-600 254-751 and No. 3 in 3FG 0-7 78-195 30-83 56-150 0-0 12-30 0-0 12-30 0-0 12-30 0-0 12-30 0-0 15-12 0-0 1-6	3FG% .250	## 242-315 ## 89-157 ## 51-61 ## 75-109 ## 65-88 ## 39-46 ## 24-37 ## 42-53 ## 11-15 ## 18-35 ## 3-8 ## 4-6 ## 4-6 ## 2-4 ## 0-0 ## 669-940 ## 30-646 ## 304-377 ## 95-115 ## 96-115 ## 69-79 ## 4-74 ## 63-97 ## 21-47 ## 63-97 ## 63-	.768 .567 .836 .688 .739 .848 .649 .792 .733 .514 .375 .667 .500712 .666 FT% .806 .826 .835 .873 .595 .649 .447 .500 .781 .583 .667333	0FF 117 77 28 27 47 31 40 54 30 2 6 1 0 3 555 522 425 0FF 151 41 15 67 74 75 65 2 6 19 8 19 19 19 19 19 19 19 19 19 19 19 19 19	184 152 81 85 157 72 53 64 14 54 18 9 24 4 7 51 1029 802 DEF 248 133 100 103 20 46 33 11 55 33 34 44	REB 301 229 109 1112 204 103 93 118 84 20 15 14 10 106 1551 1227 REB 399 174 87 175 168 22 2 2 2 8 5	AVG 7.9 6.2 2.9 2.9 5.4 2.8 2.4 3.2 0.5 2.2 0.7 0.8 0.9 0.2 0.5 2.8 40.8 32.3 AVG 10.2 4.5 2.7 4.9 4.8 4.5 4.5 1.4 0.8 0.1 1.4 0.8 0.5 0.5	PF 90 555 49 90 85 52 67 53 26 29 22 4 21 3 0 1 647 792 PF 93 62 56 91 91 79 75 9 18 16 1 3 3 3	45 37 79 213 63 42 16 56 43 3 46 5 5 47 0 1 696 509 A 35 78 165 77 41 85 77 25 113 12 3 0 1 2 2 2 3 3 3 4 1 2 2 3 3 4 4 1 2 3 4 4 1 2 5 7 7 7 7 8 7 8 7 8 7 8 7 8 7 8 7 8 7 8 7 8 7 8 8 8 7 8 7 8 7 8 8 8 8 8 8 8 8 8 8 8 8 8	T0 74 59 47 4	BL 17 65 1 4 225 177 5 0 12 0 0 173 152 BL 13 7 1 47 55 1 3 3 3 3 8 8 0 0 0 0 0	41 36 29 58 27 24 18 39 12 1 15 2 6 0 1 309 284 ST 59 44 44 51 48 27 42 6 6 1 1 1 1 1 1 1 1 1 1 1 1 1	699 545 445 388 370 193 178 151 94 78 67 18 14 14 4 3258 82608 PTS 882 647 406 447 328 271 159 38 114 80 30 15 14 5	18.4 14.7 11.7 10.2 9.7 5.2 4.7 4.1 2.5 2.1 2.4 0.9 0.5 0.7 0.2 85.7 68.6 12.6 12.5 11.5 8.4 6.9 4.3 3.2 1.2 2.2 1.2 0.8 0.9 0.8 0.9 0.9 0.9 0.9 0.9 0.9 0.9 0.9 0.9 0.9
Overall: 31-7, ACC Player Hansbrough, Tyle Wright, Brandan Ellington, Wayne Lawson, Ty Terry, Reyshawn Green, Danny Thompson, Deon Ginyard, Marcus Miller, Wes Stepheson, Alex Frasor, Bobby Copeland, Mike Thomas, Quentin Burke, Dewey Wood, Surry Team UNC Opponents 2007-08 Overall: 36-3, ACC Player Hansbrough, Tyle Ellington, Wayne Lawson, Ty Green, Danny Thompson, Deon Ginyard, Marcus Stepheson, Alex Frasor, Bobby Thomas, Quentin Graves, Will Copeland, Mike Tanner, J.B. Wood, Surry Little, Greg Campbell, Marc Moody, Patrick Wooten, Jack Team	## GP-GS 38-38 37-37 38-	MIN 1136 1013 909 977 817 505 473 625 403 242 283 164 32 28 7650 7650 8t), NC MIN 1286 1214 810 869 836 1099 536 102 29 34 15 35 33 33 33 33	29.9 27.4 23.9 25.7 21.5 13.6 6.1 12.4 16.9 10.6 6.1 1.5 1.5 1.5 1.5 1.5 1.5 1.5 1.5 1.5 1	FG 228-434 228-353 164-379 141-282 130-263 65-158 77-138 53-112 28-87 30-60 25-62 7-14 5-16 4-14 2-7 1187-2379 962-2311 14, No. 1 in I FG 289-535 237-507 140-272 161-343 142-295 98-222 69-128 13-38 43-78 27-69 12-18 5-13 6-11 2-11 3-10 1-7 2-7	FG% .525 .646 .433 .500 .494 .411 .558 .473 .322 .500 .403 .500 .313 .286 .286 .499 .416 .540 .467 .515 .469 .481 .441 .539 .342 .551 .391 .667 .385 .545 .182 .300 .143 .286	3FG 1-4 0-0 66-178 31-87 45-103 24-81 0-0 3-11 27-81 0-0 14-38 0-0 0-2 4-14 0-1 215-600 254-751 and No. 3 in 3FG 0-7 78-195 30-83 56-150 0-0 12-30 0-0 12-30 0-0 12-30 0-0 12-30 0-0 1-6 2-6 0-0 1-5	3FG% .250	## 242-315 ## 89-157 51-61 75-109 65-88 39-46 24-37 42-53 11-15 18-35 3-8 4-6 4-6 2-4 0-0 669-940 430-646 ## 304-377 95-115 96-115 69-79 44-74 63-97 21-47 21-47 3-6 25-32 7-12 6-9 0-0 0-0 0-0 3-6 0-0 0-0 0-0 3-6 0-0	.768 .567 .836 .688 .739 .848 .649 .792 .733 .514 .375 .667 .500	0FF 117 777 28 27 47 31 40 54 4 30 2 6 1 0 3 5 5 5 5 2 425 0 FF 151 41 155 67 74 75 65 2 6 6 19 9 19 19 19 19 19 19 19 19 19 19 19 1	184 152 81 85 157 72 53 64 14 54 18 9 24 4 7 51 1029 802 DEF 248 133 72 126 113 100 103 20 46 33 13 15 15 15 15 16 16 16 16 16 16 16 16 16 16	REB 301 229 109 1112 204 103 93 118 84 20 15 16 1551 1227 REB 399 174 87 175 168 22 21 22 8 5 3 3 9 6 132	AVG 7.9 6.2 2.9 2.9 5.4 2.8 2.4 3.2 0.5 2.2 0.7 0.8 0.9 0.2 0.5 2.8 40.8 41.4 1.4 0.8 0.1 1.4 1.4 0.8 0.1 0.5 0.5 0.2 0.5 0.3 3.5	PF 90 555 49 90 85 52 67 53 26 29 22 4 21 3 0 1 647 792 PF 93 62 56 91 91 79 75 18 16 1 3 3 3 2 2 2 0 0	45 37 79 213 63 42 16 56 43 3 46 5 5 47 0 1 696 509 A 35 78 165 77 41 85 77 41 85 77 41 85 77 41 85 12 3 40 12 13 14 15 16 16 16 16 16 16 16 16 16 16	T0 74 59 47 83 669 31 366 42 15 16 21 4 1 4 524 613 662 35 10 62 11 14 4 1 1 8 8 4 4 0 3 3	BL 17 65 1 4 24 25 17 5 0 12 0 0 1 173 152 BL 13 7 1 4 47 51 3 33 8 8 0 0 0 0 0 1 1	41 36 29 58 27 24 18 39 12 1 15 2 6 0 1 309 284 ST 59 44 51 48 27 42 6 6 0 1 1 1 1 1 1 1 1 1 1 1 1 1	699 545 445 388 370 193 178 151 94 78 67 18 14 14 4 3258 882 647 406 447 328 271 159 38 114 80 30 15 8 5 5	18.4 14.7 11.7 10.2 9.7 5.2 4.7 4.1 2.5 2.1 2.4 0.9 0.5 0.7 0.2 85.7 68.6 16.6 12.7 11.5 8.4 6.9 4.3 3.1 2.2 1.2 0.8 0.5 0.8
Overall: 31-7, ACC Player Hansbrough, Tyle Wright, Brandan Ellington, Wayne Lawson, Ty Terry, Reyshawn Green, Danny Thompson, Deon Ginyard, Marcus Miller, Wes Stepheson, Alex Frasor, Bobby Copeland, Mike Thomas, Quentin Burke, Dewey Wood, Surry Team UNC Opponents 2007-08 Overall: 36-3, ACC Player Hansbrough, Tyle Ellington, Wayne Lawson, Ty Green, Danny Thompson, Deon Ginyard, Marcus Stepheson, Alex Frasor, Bobby Thomas, Quentin Graves, Will Copeland, Mike Tanner, J.B. Wood, Surry Little, Greg Campbell, Marc Moody, Patrick Wooten, Jack	\$\frac{\mathbb{GP-GS}}{38-38}\$ \$\frac{37-37}{38-31}\$ \$\frac{38-31}{38-36}\$ \$\frac{38-10}{38-31}\$ \$\frac{38-1}{38-36}\$ \$\frac{38-1}{28-6}\$ \$\frac{20-0}{27-0}\$ \$\frac{21-1}{19-0}\$ \$\frac{38}{38}\$ \$\frac{32-39}{39-38}\$ \$\frac{32-39}{39-38}\$ \$\frac{39-39}{39-38}\$ \$\frac{39-39}{37-0}\$ \$\frac{12-1}{37-9}\$ \$\frac{36-0}{18-0}\$ \$\frac{17-1}{10-0}\$ \$\frac{19-0}{17-0}\$	MIN 1136 1013 909 977 817 505 473 625 403 242 283 164 32 28 7650 7650 st), NC MIN 1286 1214 810 869 836 1099 536 1095 588 186 102 29 344 15 355 33	29.9 27.4 23.9 25.7 21.5 13.6 6.1 12.4 16.9 10.6 6.1 1.5 1.5 1.5 1.5 1.5 1.5 1.5 1.5 1.5 1	FG 228-434 228-353 164-379 141-282 130-263 65-158 77-138 53-112 28-87 30-60 25-62 7-14 5-16 4-14 2-7 1187-2379 962-2311 14, No. 1 in I FG 289-535 237-507 140-272 161-343 142-295 98-222 69-128 13-38 43-78 27-69 12-18 5-13 6-11 2-11 3-10 1-7	FG% .525 .646 .433 .500 .494 .411 .558 .473 .322 .500 .403 .500 .313 .286 .286 .499 .416 media a FG% .540 .467 .515 .469 .481 .441 .539 .342 .551 .391 .391 .3667 .385 .545 .182 .300 .143	3FG 1-4 0-0 66-178 31-87 45-103 24-81 0-0 3-11 27-81 0-0 14-38 0-0 0-2 4-14 0-1 215-600 254-751 and No. 3 in 3FG 0-7 78-195 30-83 56-150 0-0 12-30 0-0 9-30 3-13 19-43 0-0 5-12 0-0 1-6 2-6 0-0	3FG% .250 .250 .371 .356 .437 .296 .000 .273 .333368 .000 .286 .000 .358 .338 coaches' 3FG% .000 .400 .400 .400 .400 .401 .401 .401	## 242-315 ## 89-157 ## 51-61 ## 75-109 ## 65-88 ## 39-46 ## 2-53 ## 11-15 ## 18-35 ## 3-8 ## 4-6 ## 2-4 ## 0-0 ## 669-940 ## 430-646 ## 74 ## 69-79 ## 4-74 ## 63-97 ## 21-47 ## 3-6 ## 25-32 ## 7-12 ## 6-9 ## 0-0 ## 2-6 ## 0-0 ## 0-0 ## 2-6 ## 0-0 ## 0-0 ## 3-6 ## 0-0	.768 .567 .836 .688 .739 .848 .649 .793 .514 .375 .667 .500712 .666 FT% .806 .826 .835 .873 .595 .649 .447 .500 .781 .583 .6673333595	0FF 117 77 28 27 47 31 40 54 4 30 2 6 1 0 3 55 522 425 0FF 151 41 15 67 74 75 65 2 6 6 19 8 19 9 19 9 19 9 19 19 19 19 19 19 19 19	184 152 81 85 157 72 53 64 14 54 18 9 24 4 7 51 1029 802 DEF 248 133 100 103 20 46 33 11 55 33 34 44	REB 301 229 109 1112 204 103 93 118 84 20 15 16 1551 1227 REB 399 174 87 193 187 175 168 22 52 52 52 52 52 52 53 66 66 66 66 67 67 68 68 68 68 68 68 68 68 68 68 68 68 68	AVG 7.9 6.2 2.9 2.9 5.4 2.8 2.4 3.2 0.5 2.2 0.7 0.8 0.9 0.2 0.5 2.8 32.3 AVG 10.2 4.5 1.8 1.4 1.4 0.8 1.4 1.4 0.8 0.5 0.5 0.5 0.5 0.5 0.3	PF 90 555 49 90 85 52 67 53 26 29 22 4 21 3 0 1 647 792 PF 93 62 56 91 91 79 55 18 16 1 3 3 3 2 2 2 2	45 37 79 213 63 42 16 56 43 3 46 5 47 0 1 696 509 A 35 78 165 77 41 85 77 25 113 0 1 2 1 2 3 0 1 1 2 2 3 1 2 3 3 4 4 4 7 8 7 8 7 8 7 8 8 8 8 8 8 8 8 8 8 8 8 8	T0 74 59 47 4	BL 17 65 1 4 225 177 5 0 0 12 0 0 0 173 152 8 L 13 7 1 47 51 3 33 2 2 5 3 8 8 0 0 0 0 0 0 0 0 0	41 36 29 58 27 24 18 39 12 1 15 2 6 0 1 309 284 51 44 51 48 27 42 6 6 12 1 1 1 1 1 1 1 1 1 1 1 1 1	699 545 445 388 370 193 178 151 94 78 67 18 14 4 3258 2608 PTS 882 647 406 447 328 271 159 38 114 80 30 15 14 5 8	18.4 14.7 11.7 10.2 9.7 5.2 4.7 4.1 2.5 2.1 2.4 0.9 0.5 0.7 0.2 85.7 68.6 12.7 11.5 8.4 6.9 4.3 3.2 3.2 1.2 0.8 0.8 0.8 0.8 0.8 0.8 0.8 0.8

2008-09																				
Overall: 34-4, ACC																				
Player Hansbrough, Tylei	GP-GS r 34-34	MIN 1029	AVE 30.3	FG 223-434	FG% .514	3FG 9-23	3FG% .391	FT 249-296	FT% .841	OFF 103	DEF 173	REB 276	AVG 8.1	PF 77	A 34	T0 63	BL 12	ST 42	PTS 704	AVG 20.7
Lawson, Ty	35-35	1048		182-342	.532	51-108	.472	166-208	.798	23	81	104	3.0	59	230	66	5	75	581	16.6
Ellington, Wayne	38-37	1155		215-445	.483	85-204	.417	87-112	.777	57	129	186	4.9	57	101	62	6	36	602	15.8
Green, Danny Thompson, Deon	38-38 38-37	1040 943		184-391 164-333	.471 .492	77-184 0-0	.418	52-61 73-113	.852 .646	70 70	108 146	178 216	4.7 5.7	84 85	104 26	63 48	51 40	67 35	497 401	13.1 10.6
Davis, Ed	38-2	716	18.8	99-191	.518	0-0		55-96	.573	83	167	250	6.6	74	22	40	65	14	253	6.7
Graves, Will	20-0	224		31-71	.437	10-36	.278	8-9	.889	22	29	51	2.6	32	15	23	2	7	80	4.0
Zeller, Tyler Frasor, Bobby	15-2 38-4	117 662	7.8 17.4	17-36 37-111	.472	0-0 20-73	.274	13-17 6-13	.765 .462	11 23	19 52	30 75	2.0	20 52	<u>3</u> 54	8 26	<u>3</u> 5	<u>3</u> 22	47 100	3.1 2.6
Drew II, Larry	38-0	364	9.6	20-57	.351	6-26	.231	7-17	.412	5	36	41	1.1	36	74	45	1	15	53	1.4
Ginyard, Marcus Tanner, J.B.	3-0 21-0	37 45	12.3 2.1	1-4 8-19	.250 .421	0-0 5-14	.357	2-4 2-6	.500	<u>6</u> 2	<u>2</u> 5	<u>8</u> 7	2.7 0.3	5 4	<u>4</u> 1	3 1	0	2	23	1.3
Moody, Patrick	21-0	45	2.1	7-12	.583	0-0	.337	8-13	.615	4	11	15	0.3	7	0	3	3	2	22	1.0
Copeland, Mike	17-1	42	2.5	4-16	.250	0-2	.000	5-5	1.000	4	9	13	0.8	8	1	2	0	0	13	0.8
Watts, Justin Wooten, Jack	27-0 19-0	85 37	3.1	8-33 4-11	.242	0-6 1-5	.000	3-7 1-4	.429	7	13 5	20 5	0.7	6 1	<u>5</u> 2	9	<u>3</u>	2	19 10	0.7
Campbell, Marc	20-0	37	1.9	1-3	.333	0-1	.000	2-2	1.000	1	4	5	0.3	2	9	7	0	2	4	0.2
Team				4005.0500	400					65	52	117	40.0			1	400		0440	
UNC Opponents	38 38	7625 7625		1205-2509 1013-2468	.480 .410	264-682 274-814	.387 .337	739-983 435-627	.752 .694	556 494	1041 863	1597 1357	42.0 35.7	609 785	685 518	472 605	196 167	325 266	3413 2735	89.8 72.0
2009-10																				
Overall: 20-17, AC					=00/		0=00/		====/				****							****
Player Thompson, Deon	GP-GS 37-37	MIN 994	AVE 26.9	FG 196-405	FG% .484	3FG 0-2	3FG% .000	FT 115-166	FT% .693	0FF 106	DEF 141	REB 247	AVG 6.7	PF 80	A 31	T0 65	BL 33	ST 38	PTS 507	AVG 13.7
Davis, Ed	23-23	641	27.9	111-192	.578	0-2	_	87-132	.659	66	154	220	9.6	42	22	46	64	10	309	13.4
Graves, Will	36-34	874		115-314	.366	73-197	.371	50-62	.806	55	112	167	4.6	62	32	33	7	23 14	353	9.8
Zeller, Tyler Drew, Larry	27-0 37-36	469 1064		100-192 107-266	.521	0-2 38-108	.000	52-72 63-104	.722	52 13	73 86	125 99	4.6 2.7	49 71	7 222	34 120	24 1	29	252 315	9.3
Ginyard, Marcus	33-31	1009	30.6	91-224	.406	25-81	.309	47-70	.671	55	105	160	4.8	56	92	65	4	44	254	7.7
Henson, John	37-12 r 36-4	586 625		88-181 67-155	.486	4-18 8-33	.222	32-73 54-78	.438	60 6	103 49	163 55	4.4 1.5	39 61	34 71	45 61	60	26 33	212 196	5.7 5.4
Strickland, Dexter Wear, Travis	32-1	324		43-104	.432	2-6	.333	23-31	.742	36	33	69	2.2	35	7	24	2	<u></u>	111	3.5
McDonald, Leslie	34-0	350	10.3	42-136	.309	11-53	.208	19-29	.655	17	33	50	1.5	31	22	18	5	8	114	3.4
Wear, David	27-2 23-2	280 143	10.4 6.2	31-71 15-37	.437	8-16 4-9	.500	9-16 6-14	.563 .429	17 8	28 11	45 19	1.7 0.8	20 12	11 18	20 15	<u>2</u> 4	7 5	79 40	2.9
Watts, Justin Thornton, Thomas		25	2.1	2-6	.333	2-5	.400	0-14	.000	1	2	3	0.8	3	1	3	0	1	6	0.5
Petree, Terrence	12-0	17	1.4	3-4	.750	0-0		0-2	.000	1	5	6	0.5	1	1	2	0	0	6	0.5
Campbell, Marc Gallagher, James	12-1 12-1	31 19	2.6	1-6 0-1	.167	1-5 0-0	.200	1-2 0-1	.500	0	1 2	<u>1</u> 3	0.1	1 1	<u>4</u> 2	5 0	0	3	<u>4</u> 0	0.3
Team	12 1		1.0	0 1	.000	0 0			.000	64	57	121	0.0			6				0.0
UNC	37	7451		1012-2294	.441	170 FOE												0=0		
Onnonents							.329	558-854 409-585	.653 699	558 484	995 870	1553 1354	42.0 36.6	564 713	577 536	562 508	209 168	250 318	2758 2661	74.5 71.9
Opponents	37	7451) (1 ₀ +\	984-2389	.412	284-829	.343	409-585	.699	558 484	995 870	1553 1354	42.0 36.6	564 713	577 536	562 508	209 168	318	2758 2661	74.5 71.9
Opponents 2010-11, Overall: Player	37	7451	? (1st), AVE	984-2389	.412	284-829	.343	409-585	.699											
2010-11, Overall: Player Zeller, Tyler	37 29-8, AC GP-GS 37-36	7451 C: 14-2 MIN 1041	AVE 28.1	984-2389 NCAA Final 8, FG 210-384	.412 , No. 7 i FG% .547	284-829 in media and 3FG 0-0	.343 d No. 8 in 3FG% -	409-585 coaches' p FT 161-211	.699 olls FT% .763	0FF 107	870 DEF 161	REB 268	36.6 AVG 7.2	713 PF 100	536 A 23	T0 50	BL 45	318 ST 27	2661 PTS 581	71.9 AVG 15.7
2010-11, Overall: Player Zeller, Tyler Barnes, Harrison	29-8, AC GP-GS 37-36 37-36	7451 CC: 14-2 MIN 1041 1087	28.1 29.4	984-2389 NCAA Final 8, FG	.412 , No. 7 i FG% .547 .423	284-829 in media and 3FG 0-0 67-195	.343 d No. 8 in 3FG% - .344	409-585 coaches' p FT 161-211 93-124	.699 olls FT% .763	0FF 107 75	DEF 161 141	REB 268 216	36.6 AVG 7.2 5.8	PF 100 72	536 A 23 53	T0 500 72	168 BL 45 16	318 ST 27 27	PTS 581 580	AVG 15.7 15.7
2010-11, Overall: Player Zeller, Tyler Barnes, Harrison Henson, John Strickland, Dexter	29-8, AC GP-GS 37-36 37-36 37-36 37-36	7451 CC: 14-2 MIN 1041 1087 989 1000	28.1 29.4 26.7 27.0	984-2389 NCAA Final 8, FG 210-384 210-497 182-364 94-206	.412 , No. 7 i FG% .547 .423 .500 .456	284-829 in media and 3FG 0-0 67-195 1-6 8-32	.343 d No. 8 in 3FG% - .344 .167 .250	409-585 coaches' p FT 161-211 93-124 68-142 83-121	.699 olls FT% .763 .750 .479 .686	0FF 107 75 120 34	DEF 161 141 254 82	REB 268 216 374 116	36.6 AVG 7.2 5.8 10.1 3.1	713 PF 100 72 65 71	536 A 23 53 30 82	T0 50 72 76 54	168 BL 45 16 118	318 ST 27 27 22 46	PTS 581 580 433 279	71.9 AVG 15.7 15.7 11.7 7.5
2010-11, Overall: Player Zeller, Tyler Barnes, Harrison Henson, John Strickland, Dexter McDonald, Leslie	29-8, AC GP-GS 37-36 37-36 37-36 7 37-36 36-0	7451 6C: 14-2 MIN 1041 1087 989 1000 565	28.1 29.4 26.7 27.0 15.7	984-2389 NCAA Final 8, FG 210-384 210-497 182-364 94-206 86-223	.412 , No. 7 i FG% .547 .423 .500 .456 .386	284-829 in media and 3FG 0-0 67-195 1-6 8-32 51-134	.343 d No. 8 in 3FG% - .344 .167 .250 .381	409-585 coaches' p FT 161-211 93-124 68-142 83-121 29-39	.699 olls FT% .763 .750 .479 .686 .744	0FF 107 75 120 34 28	DEF 161 141 254 82 49	REB 268 216 374 116 77	36.6 AVG 7.2 5.8 10.1 3.1 2.1	713 PF 100 72 65 71 63	536 A 23 53 30 82 20	T0 50 72 76 54 30	168 BL 45 16 118 0 2	318 ST 27 27 22 46 19	PTS 581 580 433 279 252	AVG 15.7 15.7 11.7 7.5 7.0
2010-11, Overall: Player Zeller, Tyler Barnes, Harrison Henson, John Strickland, Dexter McDonald, Leslie Marshall, Kendall	29-8, AC GP-GS 37-36 37-36 37-36 7 37-36 36-0	7451 CC: 14-2 MIN 1041 1087 989 1000	28.1 29.4 26.7 27.0 15.7 24.6	984-2389 NCAA Final 8, FG 210-384 210-497 182-364 94-206	.412 , No. 7 i FG% .547 .423 .500 .456	284-829 in media and 3FG 0-0 67-195 1-6 8-32	.343 d No. 8 in 3FG% - .344 .167 .250	409-585 coaches' p FT 161-211 93-124 68-142 83-121	.699 olls FT% .763 .750 .479 .686	0FF 107 75 120 34	DEF 161 141 254 82	REB 268 216 374 116	36.6 AVG 7.2 5.8 10.1 3.1	713 PF 100 72 65 71	536 A 23 53 30 82	T0 50 72 76 54	168 BL 45 16 118	318 ST 27 27 22 46	PTS 581 580 433 279	71.9 AVG 15.7 15.7 11.7 7.5
2010-11, Overall: Player Zeller, Tyler Barnes, Harrison Henson, John Strickland, Dexter McDonald, Leslie Marshall, Kendall Bullock, Reggie Knox, Justin	37 29-8, AC GP-GS 37-36 37-36 37-36 36-0 37-20 27-0 37-1	7451 CC: 14-2 MIN 1041 1087 989 1000 565 912 392 534	28.1 29.4 26.7 27.0 15.7 24.6 14.5 14.4	984-2389 NCAA Final 8, FG 210-384 210-497 182-364 94-206 86-223 76-182 62-169 63-120	.412 , No. 7 i FG% .547 .423 .500 .456 .386 .418 .367 .525	284-829 in media and 3FG 0-0 67-195 1-6 8-32 51-134 20-53 29-98 0-0	.343 d No. 8 in 3FG% 	409-585 coaches' p FT 161-211 93-124 68-142 83-121 29-39 58-84 13-23 43-67	.699 olls FT% .763 .750 .479 .686 .744 .690 .565	0FF 107 75 120 34 28 6 22 40	DEF 161 141 254 82 49 71 54 78	1354 REB 268 216 374 116 77 76 118	36.6 AVG 7.2 5.8 10.1 3.1 2.1 2.8 3.2	713 PF 100 72 65 71 63 50 25 70	536 A 23 53 30 82 20 230 16 13	508 T0 50 72 76 54 30 92 13 42	168 BL 45 16 118 0 2 3 3 12	318 ST 27 27 22 46 19 40 18 8	2661 PTS 581 580 433 279 252 230 166 169	71.9 AVG 15.7 15.7 11.7 7.5 7.0 6.2 6.1 4.6
2010-11, Overall: Player Zeller, Tyler Barnes, Harrison Henson, John Strickland, Dexter McDonald, Leslie Marshall, Kendall Bullock, Reggie Knox, Justin Drew, Larry	29-8, AC GP-GS 37-36 37-36 37-36 37-36 37-36 37-20 27-0 37-1 21-17	7451 CC: 14-2 MIN 1041 1087 989 1000 565 912 392 534 479	28.1 29.4 26.7 27.0 15.7 24.6 14.5 14.4 22.8	984-2389 NCAA Final 8, FG 210-384 210-497 182-364 94-206 86-223 76-182 62-169 63-120 33-86	.412 , No. 7 i FG% .547 .423 .500 .456 .386 .418 .367 .525 .384	284-829 in media and 3FG 0-0 67-195 1-6 8-32 51-134 20-53 29-98 0-0 6-29	.343 d No. 8 in 3FG% - .344 .167 .250 .381 .377 .296 - .207	409-585 coaches' p F1 161-211 93-124 68-142 83-121 29-39 58-84 13-23 43-67 21-31	.699 olls FT% .763 .750 .479 .686 .744 .690 .565 .642 .677	0FF 107 75 120 34 28 6 22 40 4	870 DEF 161 141 254 82 49 71 54 78 45	REB 268 216 374 116 77 76 118 49	36.6 AVG 7.2 5.8 10.1 3.1 2.1 2.2 2.8 3.2 2.3	713 PF 100 72 65 71 63 50 25 70 41	536 A 23 53 30 82 20 230 16 13 82	508 50 72 76 54 30 92 13 42 38	168 BL 45 16 118 0 2 3 3 12 0	318 ST 27 22 46 19 40 18 8 23	PTS 581 580 433 279 252 230 166 169 93	71.9 AVG 15.7 15.7 11.7 7.5 7.0 6.2 6.1 4.6 4.4
2010-11, Overall: Player Zeller, Tyler Barnes, Harrison Henson, John Strickland, Dexter McDonald, Leslie Marshall, Kendall Bullock, Reggie Knox, Justin	37 29-8, AC GP-GS 37-36 37-36 37-36 36-0 37-20 27-0 37-1	7451 CC: 14-2 MIN 1041 1087 989 1000 565 912 392 534	28.1 29.4 26.7 27.0 15.7 24.6 14.5 14.4 22.8	984-2389 NCAA Final 8, FG 210-384 210-497 182-364 94-206 86-223 76-182 62-169 63-120	.412 , No. 7 i FG% .547 .423 .500 .456 .386 .418 .367 .525	284-829 in media and 3FG 0-0 67-195 1-6 8-32 51-134 20-53 29-98 0-0	.343 d No. 8 in 3FG% 	409-585 coaches' p FT 161-211 93-124 68-142 83-121 29-39 58-84 13-23 43-67	.699 olls FT% .763 .750 .479 .686 .744 .690 .565	0FF 107 75 120 34 28 6 22 40	DEF 161 141 254 82 49 71 54 78	1354 REB 268 216 374 116 77 76 118	36.6 AVG 7.2 5.8 10.1 3.1 2.1 2.8 3.2	713 PF 100 72 65 71 63 50 25 70	536 A 23 53 30 82 20 230 16 13	508 T0 50 72 76 54 30 92 13 42	168 BL 45 16 118 0 2 3 3 12	318 ST 27 27 22 46 19 40 18 8	2661 PTS 581 580 433 279 252 230 166 169	71.9 AVG 15.7 15.7 11.7 7.5 7.0 6.2 6.1 4.6
2010-11, Overall: Player Zeller, Tyler Barnes, Harrison Henson, John Strickland, Dextet McDonald, Leslie Marshall, Kendall Bullock, Reggie Knox, Justin Drew, Larry Watts, Justin Crouch, Patrick Bolick, Daniel	37 29-8, AC GP-GS 37-36 37-36 37-36 37-36 37-20 27-0 37-1 21-17 34-0 12-0	7451 6C: 14-2 MIN 1041 1087 989 1000 565 912 392 534 479 314 20	28.1 29.4 26.7 27.0 15.7 24.6 14.5 14.4 22.8 9.2 1.7	984-2389 NCAA Final 8, FG 210-384 210-497 182-364 94-206 86-223 76-182 62-169 63-120 33-86 21-56 4-8 1-4	.412 , No. 7 i FG% .547 .423 .500 .456 .386 .418 .367 .525 .384 .375 .500	284-829 in media and 3FG 0-0 67-195 1-6 8-32 51-134 20-53 29-98 0-0 6-29 7-21 1-3 0-1	.343 d No. 8 in 3FG%	409-585 1 coaches' p FT 161-211 93-124 68-142 83-121 29-39 58-84 13-23 43-67 21-31 16-30 0-0 4-4	.699 olls FT% .763 .750 .479 .686 .744 .690 .565 .642 .677 .533	0FF 107 75 120 34 28 6 22 40 4 22 0	DEF 161 141 254 82 49 71 54 45 42 1	REB 268 216 374 116 77 76 118 49 64 1 5	36.6 AVG 7.2 5.8 10.1 3.1 2.1 2.1 2.8 3.2 2.3 1.9 0.1 0.4	713 PF 100 72 65 71 63 50 25 70 41 29 5	536 A 23 53 30 82 20 230 16 13 82 18 0 2	508 T0 50 72 76 54 30 92 13 42 38 15 3	168 BL 45 16 118 0 2 3 3 12 0 4 0 0	318 ST 27 22 46 19 40 18 8 23 2 0	PTS 581 580 433 279 252 230 166 169 93 65 9	71.9 AVG 15.7 15.7 7.5 7.0 6.2 6.1 4.6 4.4 1.9 0.8 0.4
2010-11, Overall: Player Zeller, Tyler Barnes, Harrison Henson, John Strickland, Dexter McDonald, Leslie Marshall, Kendall Bullock, Reggie Knox, Justin Drew, Larry Watts, Justin Crouch, Patrick Bolick, Daniel Johnston, D.J.	37 29-8, AC GP-GS 37-36 37-36 37-36 37-36 37-20 27-0 37-1 21-17 34-0 12-0 14-1 13-1	7451 6C: 14-2 MIN 1041 1087 989 1000 565 912 392 534 479 314 20	28.1 29.4 26.7 27.0 15.7 24.6 14.5 14.4 22.8 9.2 1.7 1.4	984-2389 NCAA Final 8, FG 210-384 210-497 182-364 94-206 86-223 76-182 62-169 63-120 33-86 21-56 4-8 1-4 2-8	.412 , No. 7 i FG% .547 .423 .500 .456 .386 .418 .367 .525 .384 .375 .500 .250	284-829 in media and 3FG 0-0 67-195 1-6 8-32 51-134 20-53 29-98 0-0 6-29 7-21 1-3 0-1	.343 d No. 8 in 3FG%344 .167 .250 .381 .377 .296207 .333 .333 .000 .000	409-585 1 coaches' p FT 161-211 93-124 68-142 83-121 29-39 58-84 13-23 43-67 21-31 16-30 0-0 4-4	.699 olls FT% .763 .750 .479 .686 .744 .690 .565 .642 .677 .533	0FF 107 75 120 34 28 6 22 40 4 22 0 0	870 DEF 161 141 254 82 49 71 54 78 45 42 1 5 6	REB 268 216 374 116 77 76 118 49 64 1 5 8	36.6 AVG 7.2 5.8 10.1 3.1 2.1 2.8 3.2 2.3 1.9 0.1 0.4 0.6	713 PF 100 72 65 71 63 50 25 70 41 29 5 1 0	536 A 23 53 30 82 20 230 16 13 82 18 0 2	508 70 50 72 76 54 30 92 13 42 38 15 3 1	168 BL 45 16 118 0 2 3 3 12 0 4 0 0	318 ST 27 22 46 19 40 18 8 23 2 0 0	2661 PTS 581 580 433 279 252 230 166 169 93 65 9 6	71.9 AVG 15.7 15.7 7.5 7.0 6.2 6.1 4.6 4.4 1.9 0.8 0.4 0.3
2010-11, Overall: Player Zeller, Tyler Barnes, Harrison Henson, John Strickland, Dextet McDonald, Leslie Marshall, Kendall Bullock, Reggie Knox, Justin Drew, Larry Watts, Justin Crouch, Patrick Bolick, Daniel	37 29-8, AC GP-GS 37-36 37-36 37-36 37-20 27-0 37-1 21-17 34-0 12-0 14-1 13-1 11-1	7451 CC: 14-2 MIN 1041 1087 989 1000 565 912 392 534 479 314 20 19 21 16 18	28.1 29.4 26.7 27.0 15.7 24.6 14.5 14.4 22.8 9.2 1.7 1.4 1.6 1.5	984-2389 NCAA Final 8,	.412 , No. 7 i FG% .547 .423 .500 .456 .386 .418 .367 .525 .384 .375 .500 .250 .250 .000	284-829 in media and 3FG 0-0 67-195 1-6 8-32 51-134 20-53 29-98 0-0 6-29 7-21 1-3 0-1 0-1 0-4 0-3	.343 d No. 8 in 3FG%	409-585 1 coaches' p FT 161-211 93-124 68-142 83-121 29-39 58-84 13-23 43-67 21-31 16-30 0-0 4-4 0-0 1-2 0-0	.699 olls FT% .763 .750 .479 .686 .744 .690 .565 .642 .677 .533	0FF 107 75 120 34 28 6 22 40 4 22 0	870 DEF 161 141 254 82 49 71 54 45 42 1 5 6 3 3	REB 268 216 374 116 77 76 118 49 64 1 5 8 4 5	36.6 AVG 7.2 5.8 10.1 3.1 2.1 2.2 3.2 2.3 1.9 0.1 0.4 0.6 0.4	713 PF 100 72 65 71 63 50 25 70 41 29 5 1 0 2	536 A 23 53 30 82 20 230 16 13 82 18 0 2 11 1	508 T0 50 72 76 54 30 92 13 42 38 15 3 1 1 2	## BL 45 16 118 0 2 3 3 12 0 0 0 1 1 0 0 0 0 0 0 0 0 0 0 0 0 0	318 ST 27 22 46 19 40 18 8 23 2 0 0 0 0	2661 PTS 581 580 433 279 252 230 166 169 93 65 9 6 4	71.9 AVG 15.7 15.7 7.5 7.0 6.2 6.1 4.6 4.4 1.9 0.8 0.4 0.3 0.1 0.0
2010-11, Overall: Player Zeller, Tyler Barnes, Harrison Henson, John Strickland, Dexter McDonald, Leslie Marshall, Kendall Bullock, Reggie Knox, Justin Drew, Larry Watts, Justin Crouch, Patrick Bolick, Daniel Johnston, D.J. Hatchell, Van Dupont, David Cooper, Stewart	37 29-8, AC GP-GS 37-36 37-36 37-36 37-36 37-20 27-0 37-1 21-17 34-0 12-0 14-1 13-1	7451 6C: 14-2 MIN 1041 1087 989 1000 565 912 392 534 479 314 20 19 21	28.1 29.4 26.7 27.0 15.7 24.6 14.5 14.4 22.8 9.2 1.7 1.4 1.6	984-2389 NCAA Final 8,	.412 , No. 7 i FG% .547 .423 .500 .456 .386 .418 .367 .525 .384 .375 .500 .250 .250	284-829 in media and 3FG 0-0 67-195 1-6 8-32 51-134 20-53 29-98 0-0 6-29 7-21 1-3 0-1 0-1	.343 d No. 8 in 3FG%344 .167 .250 .381 .377 .296207 .333 .333 .000 .000	409-585 1 coaches' p FT 161-211 93-124 68-142 83-121 29-39 58-84 13-23 43-67 21-31 16-30 0-0 4-4 0-0 1-2	.699 olls FT% .763 .750 .479 .686 .744 .690 .565 .642 .677 .533 - 1.000500	484 OFF 107 75 120 34 28 6 22 40 0 0 2 1 1 2	870 DEF 161 141 254 82 49 71 54 78 45 42 1 5 6 3 3 3	REB 268 216 374 116 77 76 118 49 64 1 5 8 4 5 4	36.6 AVG 7.2 5.8 10.1 3.1 2.1 2.1 2.8 3.2 2.3 1.9 0.1 0.4	713 PF 100 72 65 71 63 50 25 70 41 29 5 1 0 2	536 A 23 53 30 82 20 230 16 13 82 18 0 2	508 T0 50 72 76 54 30 92 13 42 38 15 3 1 1	BL 45 16 118 0 2 3 3 12 0 4 0 0	318 ST 27 22 46 19 40 18 8 23 2 0 0 0	2661 PTS 581 580 433 279 252 230 166 169 93 65 9 6 4	71.9 AVG 15.7 15.7 11.7 7.5 7.0 6.2 6.1 4.6 4.4 1.9 0.8 0.4 0.3 0.1
2010-11, Overall: Player Zeller, Tyler Barnes, Harrison Henson, John Strickland, Dexter McDonald, Leslie Marshall, Kendall Bullock, Reggie Knox, Justin Drew, Larry Watts, Justin Crouch, Patrick Bolick, Daniel Johnston, D.J. Hatchell, Van Dupont, David	37 29-8, AC GP-GS 37-36 37-36 37-36 36-0 37-20 27-0 37-1 21-17 34-0 12-0 14-1 13-1 11-1 12-0	7451 CC: 14-2 MIN 1041 1087 989 1000 565 912 392 534 479 314 20 19 21 16 18	28.1 29.4 26.7 27.0 15.7 24.6 14.5 14.4 22.8 9.2 1.7 1.4 1.6 1.5 1.5	984-2389 NCAA Final 8,	.412 , No. 7 i FG% .547 .423 .500 .456 .386 .418 .367 .525 .384 .375 .500 .250 .000	284-829 in media and 3FG 0-0 67-195 1-6 8-32 51-134 20-53 29-98 0-0 6-29 7-21 1-3 0-1 0-1 0-4 0-3	.343 d No. 8 im 3FG% 344 .167 .250 .381 .377 .296207 .333 .333 .000 .000 .000	409-585 1 coaches' p FT 161-211 93-124 68-142 83-121 29-39 58-84 13-23 43-67 21-31 16-30 0-0 4-4 0-0 1-2 0-0	.699 olls FT% .763 .750 .479 .686 .744 .690 .565 .642 .677 .533 - .500 .500	0FF 107 75 120 344 28 6 22 40 4 22 0 0 0 2 1 2	870 DEF 161 141 254 82 49 71 54 45 42 1 5 6 3 3	REB 268 216 374 116 77 76 118 49 64 1 5 8 4 5	36.6 AVG 7.2 5.8 10.1 3.1 2.1 2.2 3.2 2.3 1.9 0.1 0.4 0.6 0.4	713 PF 100 72 65 71 63 50 25 70 41 29 5 1 0 2	536 A 23 53 30 82 20 230 16 13 82 18 0 2 11 1	508 T0 50 72 76 54 30 92 13 42 38 15 3 1 1 2	## BL 45 16 118 0 2 3 3 12 0 0 0 1 1 0 0 0 0 0 0 0 0 0 0 0 0 0	318 ST 27 22 46 19 40 18 8 23 2 0 0 0 0	2661 PTS 581 580 433 279 252 230 166 169 93 65 9 6 4	71.9 AVG 15.7 15.7 11.7 7.5 7.0 6.2 6.1 4.6 4.4 1.9 0.8 0.4 0.3 0.1 0.0
2010-11, Overall: Player Zeller, Tyler Barnes, Harrison Henson, John Strickland, Dexter McDonald, Leslie Marshall, Kendall Bullock, Reggie Knox, Justin Drew, Larry Watts, Justin Crouch, Patrick Bolick, Daniel Johnston, D.J. Hatchell, Van Dupont, David Cooper, Stewart Team	37 29-8, AC GP-GS 37-36 37-36 37-36 36-0 37-20 27-0 37-1 21-17 34-0 12-0 14-1 13-1 11-1 12-0	7451 CC: 14-2 MIN 1041 1087 989 1000 565 912 392 534 479 314 20 19 21 16 18 17	28.1 29.4 26.7 27.0 15.7 24.6 14.5 14.4 22.8 9.2 1.7 1.4 1.6 1.5 1.5	984-2389 NCAA Final 8,	.412 , No. 7 i FG% .547 .423 .500 .456 .386 .418 .367 .525 .384 .375 .500 .250 .000	284-829 in media and 3FG 0-0 67-195 1-6 8-32 51-134 20-53 29-98 0-0 6-29 7-21 1-3 0-1 0-1 0-4 0-3 0-0	.343 d No. 8 im 3FG% 344 .167 .250 .381 .377 .296207 .333 .000 .000 .000	409-585 1 coaches' p FT 161-211 93-124 68-142 83-121 29-39 58-84 13-23 43-67 21-31 16-30 0-0 4-4 0-0 1-2 0-0	.699 olls FT% .763 .750 .479 .686 .744 .690 .565 .642 .677 .533 - 1.000500	0FF 107 75 120 34 28 6 22 40 4 1 22 1 1 61	870 DEF 161 141 254 82 49 71 54 78 45 42 1 5 6 3 3 3 55	REB 268 216 374 116 77 76 118 49 64 1 5 8 4 116	36.6 AVG 7.2 5.8 10.1 3.1 2.1 2.8 3.2 2.3 1.9 0.1 0.4 0.6 0.4 0.3	713 PF 100 72 65 71 63 50 25 70 41 29 5 1 0 2	536 A 23 53 30 82 20 230 16 13 82 18 0 2 1 1 1	508 50 50 72 76 54 30 92 13 42 38 15 3 1 1 2	168 BL 45 16 118 0 2 3 3 12 0 4 0 0 0 0 0 0	318 ST 27 22 46 19 40 18 8 23 2 0 0 0 0	2661 PTS 581 580 433 279 2552 230 166 169 93 65 9 6 4 1 0 0	71.9 AVG 15.7 15.7 7.5 7.0 6.2 6.1 4.6 4.4 1.9 0.8 0.4 0.3 0.1 0.0 0.0
2010-11, Overall: Player Zeller, Tyler Barnes, Harrison Henson, John Strickland, Dexter McDonald, Leslie Marshall, Kendall Bullock, Reggie Knox, Justin Drew, Larry Watts, Justin Crouch, Patrick Bolick, Daniel Johnston, D.J. Hatchell, Vand Cooper, Stewart Team UNC Opponents	37 29-8, AC GP-GS 37-36 37-36 37-36 37-20 27-0 37-1 21-17 34-0 12-0 14-1 13-1 11-1 12-0 12-0 37 37	7451 CC: 14-2 MIN 1041 1087 989 1000 565 912 392 534 479 314 20 19 21 16 18 17 7424 7424	AVE 28.1 29.4 26.7 27.0 15.7 24.6 14.5 14.4 22.8 9.2 1.7 1.4 1.6 1.5 1.5	984-2389 NCAA Final 8,	.412 , No. 7 i FG% .547 .423 .500 .456 .418 .367 .525 .384 .375 .500 .250 .000 .000	284-829 in media and 3FG 0-0 67-195 1-6 8-32 51-134 20-53 29-98 0-0 6-29 7-21 1-3 0-1 0-1 0-4 0-3 0-0 190-580 267-806	.343 d No. 8 im 3FG%	409-585 1 coaches' p FT 161-211 93-124 68-142 83-121 29-39 58-84 13-23 43-67 21-31 16-30 0-0 4-4 0-0 1-2 0-0 0-0 590-878 382-580	.699 olls FT% .763 .750 .479 .686 .744 .690 .565 .642 .677 .533 1.000500672	OFF 107 75 120 34 28 6 22 40 2 1 2 1 61 525	870 DEF 161 141 254 82 49 71 54 78 45 42 1 5 6 3 3 3 55 1053	REB 268 216 374 116 77 76 64 1 5 8 4 4 116 1578	36.6 AVG 7.2 5.8 10.1 2.1 2.1 2.2 2.3 1.9 0.1 0.4 0.6 0.4 0.3 42.6	713 PF 100 72 65 71 63 50 25 70 41 29 5 1 0 2 1 2	536 A 23 53 30 82 20 230 16 13 82 18 0 2 1 1 1 1 573	508 T0 50 72 76 54 30 92 13 42 38 15 3 1 1 2 493	BL 45 16 118 0 2 3 3 3 12 0 0 0 0 0 0	318 ST 27 27 22 46 19 40 18 8 23 2 0 0 0 0	2661 PTS 581 580 433 279 252 230 166 169 93 65 9 6 4 1 0 0	71.9 AVG 15.7 15.7 7.5 7.0 6.2 6.1 4.6 4.4 1.9 0.8 0.4 0.3 0.1 0.0 77.5
2010-11, Overall: Player Barnes, Harrison Henson, John Strickland, Dexter McDonald, Leslie Marshall, Kendall Bullock, Reggie Knox, Justin Drew, Larry Watts, Justin Crouch, Patrick Bolick, Daniel Johnston, D.J. Hatchell, Van Dupont, David Cooper, Stewart Team UNC Opponents 2011-12 Overall: 32-6, ACC	37 29-8, AC GP-GS 37-36 37-36 37-36 36-0 37-20 27-0 37-1 21-17 34-0 14-1 13-1 11-1 12-0 12-0 37 37	7451 CC: 14-2 MIN 1041 1087 989 1000 565 912 392 534 479 314 20 19 21 16 18 17 7424 7424	AVE 28.1 29.4 26.7 27.0 15.7 24.6 14.5 14.4 22.8 9.2 1.7 1.4 1.66 1.55 1.4 4 AA Financial AAA Financial AAAA Financial AAAAA Financial AAAAAA Financial AAAAAA Financial AAAAAA Financial AAAAAA Financial AAAAAAAAAAAAAAAAAAAAAAAAAAAAAAAAAAAA	984-2389 NCAA Final 8, FG 210-384 210-497 182-364 94-206 86-223 76-182 62-169 63-120 33-86 21-56 4-8 1-4 2-8 0-5 0-4 0-2 1044-2318 948-2339	.412 , No. 7 i FG% .547 .423 .500 .456 .386 .418 .367 .525 .384 .375 .500 .250 .000 .000 .000	284-829 in media and 3FG 0-0 67-195 1-6 8-32 51-134 20-53 29-98 0-0 6-29 7-21 1-3 0-1 0-1 0-4 0-3 0-0 190-580 267-806 nd No. 6 in	.343 d No. 8 im 3FG%344 .167 .250 .381 .377 .296207 .333 .333 .000 .000 .000 .000 .000 .0	409-585 coaches' p FT 161-211 93-124 68-142 29-39 58-84 13-23 43-67 21-31 16-30 0-0 4-4 0-0 1-2 0-0 0-0 590-878 382-580	.699 olls FT% .763 .750 .479 .686 .744 .690 .565 .642 .677 .533 1.000500672 .659	0FF 107 75 120 34 28 6 22 40 0 0 2 1 2 1 525 454	DEF 161 141 254 49 71 54 45 45 66 3 3 3 55 1053 889	REB 268 216 374 116 77 76 118 49 64 1 5 5 4 116 1578 1343	36.6 AVG 7.2 5.8 10.1 3.1 2.1 2.1 2.1 2.3 1.9 0.1 0.4 0.6 0.4 0.3 42.6 36.3	713 PF 100 72 65 71 63 50 25 70 41 29 5 1 0 2 1 2 744	536 A 23 53 30 82 20 230 16 13 82 18 0 2 1 1 1 573 474	T0 508 T0 50 72 76 54 30 92 13 15 3 1 1 2 493 528	BL 45 16 118 0 0 2 3 3 3 12 0 0 0 0 0 0 0 0 0 0 0 0 0 0 0 0 0 0	318 ST 27 27 22 22 40 19 40 18 8 23 2 0 0 0 0 0 2 2 2 2 2 2 2 2 3 4 4 6 6 6 7 9 9 9 9 9 9 9 9 9 9 9 9 9	2661 PTS 581 580 433 279 252 230 166 169 93 65 9 6 4 1 0 0 2868 2545	71.9 AVG 15.7 15.7 7.0 6.2 6.1 4.6 4.4 1.9 0.8 0.4 0.3 0.1 0.0 77.5 68.8
2010-11, Overall: Player Zeller, Tyler Barnes, Harrison Henson, John Strickland, Dexter McDonald, Leslie Marshall, Kendall Bullock, Reggie Knox, Justin Drew, Larry Watts, Justin Crouch, Patrick Bolick, Daniel Johnston, D.J. Hatchell, Vand Cooper, Stewart Team UNC Opponents	37 29-8, AC GP-GS 37-36 37-36 37-36 37-20 27-0 37-1 21-17 34-0 12-0 14-1 13-1 11-1 12-0 12-0 37 37 37 :: 14-2 (1 GP-GS 38-37	7451 6C: 14-2 MIN 1041 1087 989 1000 565 912 392 534 479 314 20 19 21 166 18 17 7424 4st), NC MIN 1111	AVE 28.1 29.4 26.7 27.0 15.7 24.6 14.5 29.8 14.4 422.8 9.2 1.7 1.4 1.6 1.5 1.5 1.4 AA Fina AVE 29.2 29.2	984-2389 NCAA Final 8, FG 210-384 210-497 182-364 94-206 86-223 76-182 62-169 63-120 33-86 21-56 4-8 1-4 2-8 0-5 0-4 0-2 1044-2318 948-2339 Il 8, No. 4 in r FG 229-521	.412 , No. 7 i FG% .547 .423 .500 .456 .386 .418 .367 .525 .500 .250 .250 .000 .000 .405 .405	284-829 in media and 3FG 0-0 67-195 1-6 8-32 51-134 20-53 29-98 0-0 6-29 7-21 1-3 0-1 0-1 0-4 0-3 0-0 190-580 267-806 nd No. 6 in 3FG 49-137	.343 d No. 8 im 3FG% 344 .167 .250 .381 .377 .296207 .333 .303 .000 .000 .000 .000 .000 .0	409-585 1 coaches' p FT 161-211 93-124 68-142 83-121 29-39 58-84 13-23 43-67 21-31 16-30 0-0 4-4 0-0 1-2 0-0 0-0 590-878 382-580 polls FT 141-195	.699 olls FT% .763 .750 .479 .686 .744 .690 .565 .642 .677 .533 - 1.000500500 FT% .659	0FF 107 75 120 34 28 6 22 40 0 0 2 1 525 454	DEF 161 141 254 82 49 71 54 78 45 42 1 5 6 3 3 3 5 5 1053 889	REB 268 216 374 116 77 76 118 49 64 1 5 4 116 1578 1343 REB 198	36.6 AVG 7.2 5.8 10.1 3.1 2.1 2.8 3.2 2.3 1.9 0.1 0.4 0.6 0.4 0.3 42.6 36.3	713 PF 100 72 65 71 63 50 25 70 41 29 5 1 0 2 1 2 597 744	536 A 23 53 30 82 20 230 16 13 82 18 0 2 1 1 1 573 474	T0 508 T0 50 72 76 54 30 92 13 3 15 1 1 2 2 493 528	BL 45 168 118 0 2 2 3 3 3 12 0 0 0 0 0 0 0 0 0 0 0 0 0 0 0 0 0 0 0	318 ST 27 27 22 46 19 40 18 8 23 2 0 0 0 0 0 0 0 0 0 0 0 0 0	2661 PTS 581 580 433 279 252 230 166 169 93 65 9 6 4 1 0 0 2868 2545	71.9 AVG 15.7 15.7 11.7 7.5 6.2 6.1 4.6 4.4 1.9 0.8 0.4 0.3 0.1 0.0 77.5 68.8 AVG 17.1
2010-11, Overall: Player Zeller, Tyler Barnes, Harrison Henson, John Strickland, Dexter McDonald, Leslie Marshall, Kendall Bullock, Reggie Knox, Justin Drew, Larry Watts, Justin Crouch, Patrick Bolick, Daniel Johnston, D.J. Hatchell, Van Dupont, David Cooper, Stewart Team UNC Opponents 2011-12 Overall: 32-6, ACC Player Barnes, Harrison Zeller, Tyler	37 29-8, AC GP-GS 37-36 37-36 37-36 37-20 27-0 37-1 21-17 34-0 12-0 14-1 13-1 11-1 11-0 12-0 12-0 37 37 37 38-38	7451 CC: 14-2 MIN 1041 1087 989 1000 565 912 392 534 479 314 20 19 21 18 17 7424 7424 (st), NC. MIN 1111 1070	AVÉ 28.1 29.4 26.7 27.0 15.7 24.6 6 14.5 14.4 22.8 9.2 1.7 1.4 1.6 1.5 1.5 1.4 AA Fina AVE 29.2 28.2 28.2	984-2389 NCAA Final 8, FG 210-384 210-497 182-364 94-206 86-223 76-182 62-169 63-120 33-86 21-56 4-8 1-4 2-8 0-5 0-4 0-2 1044-2318 948-2339	.412 , No. 7 i FG% .547 .423 .500 .456 .386 .418 .367 .525 .384 .375 .500 .250 .000 .000 .405 media a FG% .440 .553	284-829 in media and 3FG 0-0 67-195 1-6 8-32 51-134 20-53 29-98 0-0 6-29 7-21 1-3 0-1 0-4 0-3 0-0 190-580 267-806 nd No. 6 in 3FG 49-137 0-0	.343 d No. 8 im 3FG% 344 .167 .256 .381 .377 .296207 .333 .333 .000 .000 .000 .000 .000 .0	409-585 1 coaches' p FT 161-211 93-124 68-142 83-121 29-39 58-84 13-23 43-67 21-31 16-30 0-0 4-4 0-0 0-0 1-2 0-0 0-0 590-878 382-580 polls FT 141-195	.699 olls FT% .763 .750 .479 .686 .744 .690 .565 .642 .677 .533 - 1.000500672 .659 FT% .723	0FF 107 75 120 34 28 6 22 40 4 22 2 0 0 0 2 1 61 525 454	DEF 161 141 254 82 49 71 54 78 45 42 1 5 6 3 3 3 55 1053 889	REB 268 216 374 116 77 76 118 49 45 5 8 4 116 1578 1343 REB 198 365	36.6 AVG 7.2 5.8 10.1 3.1 2.1 2.8 3.2 2.3 1.9 0.1 0.4 0.6 0.4 0.3 42.6 36.3 AVG 5.2 9.6	713 PF 100 72 65 71 63 50 25 70 41 29 5 1 0 2 1 2 597 744 PF 68 102	536 A 23 53 30 82 20 230 16 13 82 18 0 2 1 1 1 573 474 A 43 36	T0 508 T0 50 72 76 54 30 92 13 42 38 1 1 2 493 528 T0 74 73	BL 45 0 2 3 3 12 0 0 0 0 0 0 204 114 BL 13 58	318 ST 27 22 46 19 40 18 8 8 23 2 0 0 0 0 0 0 0 0 0 0 0 0 0	2661 PTS 581 580 433 279 252 230 166 169 93 65 9 6 4 1 0 0 2868 2545	71.9 AVG 15.7 15.7 11.7 7.5 7.0 6.2 6.1 4.6 4.4 1.9 0.8 0.4 0.3 0.1 0.0 77.5 68.8 AVG 17.1 16.3
2010-11, Overall: Player Zeller, Tyler Barnes, Harrison Henson, John Strickland, Dexter McDonald, Leslie Marshall, Kendall Bullock, Reggie Knox, Justin Drew, Larry Watts, Justin Crouch, Patrick Bolick, Daniel Johnston, D.J. Hatchell, Van Dupont, David Cooper, Stewart Team UNC Opponents 2011-12 Overall: 32-6, ACC Player Barnes, Harrison Zeller, Tyler Henson, John	37 29-8, AC GP-GS 37-36 37-36 37-36 37-20 27-0 37-1 21-17 34-0 12-0 14-1 13-1 11-1 12-0 27-0 37-1 27-0 37-1 34-0 38-37 37 37 37	7451 CC: 14-2 MIN 1041 1087 989 1000 565 912 392 534 479 314 20 19 21 16 18 17 7424 7424 st), NC MIN 1111 1070 1019	AVE 28.1 29.4 4.1 22.8 9.2 1.7 1.4 4.4 22.8 9.2 1.7 1.4 4.4 22.8 9.2 2.7 1.4 2.5 1.5 1.5 1.5 1.5 2.9 2.2 29.1 29.2 28.2 29.1	984-2389 NCAA Final 8, FG 210-384 210-497 182-364 94-206 86-223 76-182 62-169 63-120 33-86 21-56 4-8 1-4 2-8 0-5 0-4 0-2 1044-2318 948-2339 Il 8, No. 4 in r FG 229-521 220-398 205-410	.412 , No. 7 i FG% .547 .423 .500 .456 .418 .367 .525 .384 .375 .500 .250 .000 .000 .405 media a FG% .440 .553 .500	284-829 in media and 3FG 0-0 67-195 1-6 8-32 51-134 20-53 29-98 0-0 6-29 7-21 1-3 0-1 0-1 0-4 0-3 0-0 190-580 267-806 nd No. 6 in 3FG 49-137 0-0 0-0	.343 d No. 8 im 3FG%	409-585 1 coaches' p FT 161-211 93-124 68-142 83-121 29-39 58-84 13-23 43-67 21-31 16-30 0-0 4-4 0-0 1-2 0-0 0-0 590-878 382-580 polls FT 141-195 181-224 69-135	.699 olls FT% .763 .750 .479 .686 .744 .690 .565 .642 .677 .533 1.000500672 .659 FT% .723 .808	OFF 107 75 120 34 28 6 22 40 4 22 0 0 2 1 61 525 454 OFF 74 146 89	DEF 161 141 254 82 49 71 54 45 45 6 3 3 3 55 1053 889 DEF 124 219 259	REB 268 216 374 116 777 76 118 49 64 1 55 8 116 1578 1343 REB 198 365 348	36.6 AVG 7.2 5.8 10.1 2.1 2.1 2.3 1.9 0.1 0.4 0.6 0.4 0.3 42.6 36.3 AVG 5.2 9.6 9.9	713 PF 100 72 65 71 63 50 25 70 41 0 2 59 744 PF 68 102 55	536 A 23 53 30 82 20 230 16 13 82 18 0 2 1 1 1 573 474 A 43 36 44	T0 508 T0 50 72 76 54 30 92 13 15 3 1 1 2 493 528	BL BL BL 13 58 101	\$\begin{array}{c} \$	2661 PTS 581 580 433 279 252 230 166 169 93 65 9 64 1 0 0 2868 2545 PTS 648 621 479	71.9 AVG 15.7 15.7 11.7 7.5 7.0 6.2 6.1 4.6 4.4 1.9 0.8 0.4 0.3 0.1 0.0 0.0 77.5 68.8 AVG 17.1 16.3 13.7
2010-11, Overall: Player Zeller, Tyler Barnes, Harrison Henson, John Strickland, Dexter McDonald, Leslie Marshall, Kendall Bullock, Reggie Knox, Justin Drew, Larry Watts, Justin Crouch, Patrick Bolick, Daniel Johnston, D.J. Hatchell, Van Dupont, David Cooper, Stewart Team UNC Opponents 2011-12 Overall: 32-6, ACC Player Barnes, Harrison Zeller, Tyler Henson, John Bullock, Reggie Marshall, Kendall	37 29-8, AC GP-GS 37-36 37-36 37-36 37-36 37-20 27-0 37-1 21-17 34-0 12-0 14-1 13-1 11-1 12-0 12-0 37 37 37 38-38 38-38 35-34 38-38 36-35	7451 6C: 14-2 MIN 1041 1087 989 1000 565 912 392 534 479 314 20 19 216 18 17 7424 7424 st), NC MIN 1111 1070 1019 965 1188	28.1 29.4 26.7 27.0 15.7 24.6 14.5 14.4 22.8 9.2 1.7 1.4 1.6 1.5 1.5 1.4 4 29.2 28.2 29.1 29.2 33.0	984-2389 NCAA Final 8, FG 210-384 210-497 182-364 94-206 86-223 76-182 62-169 63-120 33-86 21-56 4-8 1-4 2-8 0-5 0-4 0-2 1044-2318 948-2339 Il 8, No. 4 in r FG 229-521 220-398 205-410 124-290 105-225	.412 , No. 7 i FG% .547 .423 .500 .456 .386 .418 .367 .525 .500 .250 .250 .000 .000 .000 .405 media a FG% .440 .553 .500 .456 .440 .456 .440	284-829 in media and 3FG 0-0 67-195 1-6 8-32 51-134 20-53 29-98 0-0 6-29 7-21 1-3 0-1 0-4 0-3 0-0 190-580 267-806 nd No. 6 in 3FG 49-137 0-0 71-186 28-79	.343 d No. 8 im 3FG% 344 .167 .250 .381 .377 .296207 .333 .333 .000 .000 .000 .000 .000 .0	409-585 1 coaches' p FT 161-211 93-124 68-142 83-121 29-39 58-84 13-23 43-67 21-31 16-30 0-0 4-4 0-0 0-0 1-2 0-0 0-0 590-878 382-580 polls FT 141-195 181-224 69-135 16-22 55-79	.699 olls FT% .763 .750 .479 .686 .744 .690 .565 .642 .677 .533 - 1.000500672 .659 FT% .723 .808 .511 .727	0FF 107 75 120 34 28 6 22 40 0 0 2 1 525 454 0 0 FF 74 146 89 63 6	DEF 161 141 254 82 49 71 54 45 42 1 5 6 3 3 3 5 5 1053 889	REB 268 216 374 116 77 77 76 118 49 64 1 5 4 116 1578 1343 REB 198 365 348 193 94	36.6 AVG 7.2 5.8 10.1 3.1 2.1 2.8 3.2 2.3 1.9 0.1 0.4 0.6 0.4 0.3 42.6 36.3 AVG 5.2 9.6 9.9 5.1 2.6	713 PF 100 72 65 71 63 50 25 70 41 29 5 1 0 2 1 2 597 744 PF 68 102 55 46 56	536 A 23 53 30 20 230 16 13 82 18 0 2 1 1 1 1 573 474 A 43 36 44 52 351	T0 508 T0 50 72 76 54 30 92 13 42 15 1 1 1 2 493 528 T0 74 73 38 101	BL 45 0 2 3 3 3 12 0 0 4 0 0 0 0 0 114 BL 13 58 101 8	318 ST 27 27 22 46 19 40 18 8 23 2 0 0 0 0 0 0 0 0 0 0 0 0 0	2661 PTS 581 580 433 279 252 230 166 169 93 65 9 6 4 1 0 0 2868 2545 PTS 648 621 479 335 293	71.9 AVG 15.7 15.7 11.7 7.5 7.0 6.2 6.1 4.6 4.4 1.9 0.8 0.4 0.3 0.1 0.0 0.0 77.5 68.8 AVG 17.1 16.3 13.7 8.8 8.1
2010-11, Overall: Player Zeller, Tyler Barnes, Harrison Henson, John Strickland, Dexter McDonald, Leslie Marshall, Kendall Bullock, Reggie Knox, Justin Drew, Larry Watts, Justin Crouch, Patrick Bolick, Daniel Johnston, D.J. Hatchell, Van Dupont, David Cooper, Stewart Team UNC Opponents 2011-12 Overall: 32-6, ACC Player Barnes, Harrison Zeller, Tyler Henson, John Bullock, Reggie Marshall, Kendall Strickland, Dexter	37 29-8, AC GP-GS 37-36 37-36 37-36 37-36 37-20 27-0 37-1 21-17 34-0 12-0 14-1 13-1 11-1 12-0 12-0 37 37 38-38 38-38 35-34 38-18 36-35 719-19	7451 6C: 14-2 MIN 1041 1087 989 1000 565 912 392 534 479 314 20 19 21 166 18 17 7424 7424 st), NC MIN 111 1070 1019 965 1188 461	AVE 28.1 29.4 26.7 27.0 15.7 24.6 14.5 29.2 1.7 1.4 1.66 1.5 1.5 1.4 AVE 29.2 28.2 29.1 25.4 33.0 24.3 3.0 24.3	984-2389 NCAA Final 8, FG 210-384 210-497 182-364 94-206 86-223 76-182 62-169 63-120 33-86 21-56 4-8 1-4 2-8 0-5 0-4 0-2 1044-2318 948-2339 18, No. 4 in r FG 229-521 220-398 205-410 124-290 105-225 57-100	.412 , No. 7 i FG% .547 .423 .500 .456 .386 .418 .367 .525 .384 .375 .500 .250 .000 .000 .000 .405 media a FG% .440 .553 .500 .450	284-829 in media and 3FG 0-0 67-195 1-6 8-32 51-134 20-53 29-98 0-0 6-29 7-21 1-3 0-1 0-4 0-3 0-0 190-580 267-806 nd No. 6 in 3FG 49-137 0-0 0-0 71-186 28-79 0-2	.343 d No. 8 im 3FG% 344 .167 .256 .381 .377 .296207 .333 .333 .000 .000 .000 .000 .000 .0	409-585 1 coaches' p FT 161-211 93-124 68-142 83-121 29-39 58-84 13-23 43-67 4-4 0-0 1-2 0-0 0-0 590-878 382-580 polls FT 141-195 181-224 69-135 16-22 55-79 28-42	.699 olls FT% .763 .750 .479 .686 .744 .690 .565 .642 .677 .533 - 1.000500 FT% .723 .808 .511 .727 .696 .667	0FF 107 75 120 34 28 6 22 40 0 0 2 1 1 61 525 454 0 0 FF 74 146 89 6 6	## Page 18	REB 268 216 374 116 15 8 4 116 1578 1343 REB 198 365 348 193 94 39	36.6 AVG 7.2 5.8 10.1 3.1 2.1 2.8 3.2 2.3 1.9 0.1 0.4 0.6 0.4 0.3 42.6 36.3 AVG 5.2 9.6 9.9 5.1 2.6 2.1	713 PF 100 72 65 71 63 50 25 70 41 29 5 1 0 2 1 2 597 744 PF 68 102 55 46 56 29	536 A 23 53 30 82 20 230 16 13 82 18 0 2 1 1 1 1 573 474 A 43 36 44 52 351 39	T0 508 T0 50 72 76 54 30 92 13 42 38 15 1 1 2 2 1 1 2 29 3528 T0 74 73 45 38 101 26	168 BL 45 16 118 0 2 3 3 12 0 0 0 0 1 1 0 0 0 204 114 BL 13 58 101 8 6 6 3	318 ST 27 22 46 19 40 18 8 23 2 0 0 0 0 0 0 232 278 ST 41 34 20 25 46 40 40 40 40 40 40 40 40 40 40	2661 PTS 581 580 433 279 252 230 166 169 93 65 9 6 4 1 0 0 2868 2545 PTS 648 621 479 335 293 142	71.9 AVG 15.7 15.7 11.7 7.5 6.2 6.1 4.6 4.4 1.9 0.8 0.4 0.3 0.1 0.0 77.5 68.8 AVG 17.1 16.3 13.7 8.8 8.1 7.5
2010-11, Overall: Player Barnes, Harrison Henson, John Strickland, Dexter McDonald, Leslie Marshall, Kendall Bullock, Reggie Knox, Justin Drew, Larry Watts, Justin Crouch, Patrick Bolick, Daniel Johnston, D.J. Hatchell, Van Dupont, David Cooper, Stewart Team UNC Opponents 2011-12 Overall: 32-6, ACC Player Barnes, Harrison Zeller, Tyler Henson, John Bullock, Reggie Marshall, Kendall Strickland, Dexter McAdoo, James M	37 29-8, AC GP-GS 37-36 37-36 37-36 37-20 27-0 37-1 21-17 34-0 12-0 14-1 13-1 11-1 12-0 12-0 37 37 38-38 38-38 35-34 38-18 36-35 7 19-19	7451 CC: 14-2 MIN 1041 1087 989 1000 565 912 392 534 479 314 20 19 21 168 17 7424 7424 (st), NC. MIN 1111 1070 1019 965 1188 461 594	AVE 28.1 29.4 4 22.8 9.2 1.7 1.4 1.6 1.5 1.5 1.4 4 29.8 29.2 29.1 25.4 33.0 315.6 15.6 15.6 15.6 1.5 1.5 1.5 1.5 1.5 1.5 1.5 1.5 1.5 1.5	984-2389 NCAA Final 8, FG 210-384 210-497 182-364 94-206 86-223 76-182 62-169 63-120 33-86 21-56 4-8 1-4 2-8 0-5 0-4 0-2 1044-2318 948-2339 18 8, No. 4 in r FG 229-521 220-398 205-410 124-290 105-225 57-100 85-196	.412 , No. 7 i FG% .547 .423 .500 .456 .386 .418 .367 .525 .384 .375 .500 .250 .000 .000 .450 .405 media a FG% .440 .553 .500 .450 .450 .450 .450 .440 .553 .500 .450	284-829 in media and 3FG 0-0 67-195 1-6 8-32 51-134 20-53 29-98 0-0 6-29 7-21 1-3 0-1 0-1 0-4 0-3 0-0 190-580 267-806 nd No. 6 in 3FG 49-137 0-0 71-186 28-79 0-2 0-0	.343 d No. 8 im 3FG% 344 .167 .250 .381 .377 .296207 .333 .000 .000 .000 .000 .000 .000 .0	409-585 1 coaches' p FT 161-211 93-124 68-142 83-121 29-39 58-84 13-23 43-67 21-31 16-30 0-0 4-4 0-0 0-0 590-878 382-580 polls FT 141-195 181-224 69-135 16-22 55-79 28-42 60-94	.699 olls FT% .763 .750 .479 .686 .744 .690 .565 .642 .677 .533 - 1.000500672 .659 FT% .723 .808 .511 .727 .696 .667 .638	484 OFF 107 75 120 34 28 6 22 40 0 0 2 1 61 525 454 OFF 74 146 89 63 6 10 53	## DEF 161 141 254 82 49 71 54 78 45 6 3 3 3 55 1053 889 ## DEF 124 219 259 130 88 29 94	REB 268 216 374 116 77 76 118 49 64 1 5 8 116 1578 1343 REB 198 365 348 193 94 147	36.6 AVG 7.2 5.8 10.1 3.1 2.1 2.8 3.2 2.3 1.9 0.1 0.4 0.6 0.4 0.3 42.6 36.3 AVG 5.2 9.6 9.9 5.1 2.6 2.1 3.9	713 PF 100 72 65 71 63 50 25 70 41 29 5 1 0 2 1 2 597 744 PF 68 102 55 46 56 69 53	536 A 23 53 30 82 20 230 16 13 82 1 1 1 573 474 A 43 36 44 52 351 39 11	T0 508 T0 50 72 76 54 30 92 13 42 38 15 1 2 493 528 T0 74 73 45 38 101 26 29	BL 13 58 101 8 6 3 13	318 ST 27 22 46 19 40 18 8 8 23 2 0 0 0 0 0 0 0 0 0 0 0 0 0	2661 PTS 581 580 433 279 252 230 166 169 93 65 9 6 4 1 0 0 2868 2545 PTS 648 621 479 335 293 142 230	71.9 AVG 15.7 15.7 11.7 7.5 7.0 6.2 6.1 4.6 4.4 0.3 0.1 0.0 0.0 77.5 68.8 AVG 17.1 16.3 13.7 8.8 8.1 7.5 6.1
2010-11, Overall: Player Zeller, Tyler Barnes, Harrison Henson, John Strickland, Dexter McDonald, Leslie Marshall, Kendall Bullock, Reggie Knox, Justin Drew, Larry Watts, Justin Crouch, Patrick Bolick, Daniel Johnston, D.J. Hatchell, Van Dupont, David Cooper, Stewart Team UNC Opponents 2011-12 Overall: 32-6, ACC Player Barnes, Harrison Zeller, Tyler Henson, John Bullock, Reggie Marshall, Kendall Strickland, Dexter McAdoo, James M Hairston, P.J. Watts, Justin	37 29-8, AC GP-GS 37-36 37-36 37-36 37-36 37-20 27-0 37-1 21-17 34-0 12-0 12-0 37 37 37 11-1 12-0 12-0 37 37 38-37 38-38 35-34 38-18 36-35 719-19 4 38-3 37-0 38-1	7451 CC: 14-2 MIN 1041 1087 989 1000 565 912 392 534 479 314 20 19 21 16 18 17 7424 7424 st), NC. MIN 1111 1070 1019 965 1188 461 594 482 273	28.1 29.4 6 14.5 14.4 22.8 9.2 1.77 1.44 1.6 1.5 1.5 1.4 4 22.8 28.2 25.4 33.0 24.3 15.6 7.2 13.0 7.2	984-2389 NCAA Final 8, FG 210-384 210-497 182-364 94-206 86-223 76-182 62-169 63-120 33-86 21-56 4-8 1-4 2-8 0-5 0-4 0-2 1044-2318 948-2339 al 8, No. 4 in r FG 229-521 220-398 205-410 124-290 105-225 57-100 85-196 61-198 19-45	.412 , No. 7 i FG% .547 .423 .500 .456 .386 .418 .367 .525 .000 .000 .000 .000 .405 .458 .440 .553 .500 .440 .553 .500 .428 .440 .440 .440 .440 .440 .440 .440 .44	284-829 in media and 3FG 0-0 67-195 1-6 8-32 51-134 20-53 29-98 0-0 6-29 7-21 1-3 0-1 0-4 0-3 0-0 190-580 267-806 nd No. 6 in 3FG 49-137 0-0 71-186 28-79 0-2 0-0 38-139 1-6	.343 d No. 8 im 3FG% 344 .167 .250 .381 .377 .296207 .333 .333 .000 .000 .000 .000328 .331 coaches' 3FG% .358382 .354 .000 .382 .354	## 141-195 ## 161-212 ## 161-211 ## 161-211 ## 161-211 ## 163-124 ## 163-23 ## 16-30 ## 0-0 ## 1-2 ## 0-0 ## 0-0 ## 1-2 ## 0-0 ## 1-2 ## 0-0 ## 1-2 ## 0-0 ## 1-2 ## 0-0 ## 1-2 ## 0-0 ## 1-2 ## 0-0 ## 1-2 ## 0-0 ## 1-2 ## 0-0 ## 16-22 ## 0-3 ## 16-3 ## 16	.699 olls FT% .763 .750 .479 .686 .744 .690 .565 .642 .677 .533 1.000500500672 .659 FT% .723 .808 .511 .727 .696 .667 .638 .839 .368	0FF 107 75 120 34 28 6 22 40 0 0 2 1 1 61 525 454 0 0 FF 74 146 89 6 6	DEF 161 141 254 82 49 71 54 78 45 42 1 5 6 6 3 3 3 3 5 5 5 1053 889 DEF 124 219 259 130 88 29 94 20 20 20 20 20 20 20 20 20 20 20 20 20	REB 268 216 374 116 77 77 76 118 49 64 1 5 8 4 1578 1343 REB 198 365 348 193 94 39 147 81 51	36.6 AVG 7.2 5.8 10.1 3.1 2.1 2.3 3.2 2.3 1.9 0.1 0.4 0.6 0.4 0.3 42.6 36.3 AVG 5.2 9.6 9.9 5.1 2.6 2.1 3.9 2.2 1.3	713 PF 100 72 65 71 63 50 25 70 41 29 5 1 0 2 1 2 597 744 PF 68 102 55 46 56 29 53 54 26	536 A 23 53 30 20 230 16 13 82 18 0 2 1 1 1 1 573 474 A 43 36 44 52 351 39 11 28 8	T0 508 T0 50 72 76 54 30 92 13 38 15 3 1 1 2 2 493 528 T0 74 73 88 101 26 29 27 11	BL 45 0 2 3 3 12 0 0 0 0 0 0 0 0 0 0 0 0 0 0 0 0 0 0	318 ST 27 22 46 19 40 18 8 23 2 0 0 0 0 0 0 232 278 ST 41 34 42 43 43 44 45 46 47 47 47 47 47 47 47 47 47 47	2661 PTS 581 580 433 279 252 230 166 169 93 65 9 6 4 1 0 0 2868 2545 PTS 648 621 479 335 293 142 230 212 46	71.9 AVG 15.7 15.7 11.7 7.5 7.0 6.2 6.1 4.6 4.4 1.9 0.8 0.4 0.3 0.1 0.0 0.0 77.5 68.8 AVG 17.1 16.3 13.7 8.8 8.1 7.5 6.1 1.2
2010-11, Overall: Player Barnes, Harrison Henson, John Strickland, Dexter McDonald, Leslie Marshall, Kendall Bullock, Reggie Knox, Justin Drew, Larry Watts, Justin Crouch, Patrick Bolick, Daniel Johnston, D.J. Hatchell, Van Dupont, David Cooper, Stewart Team UNC Opponents 2011-12 Overall: 32-6, ACC Player Barnes, Harrison Zeller, Tyler Henson, John Bullock, Reggie Marshall, Kendall Strickland, Dexter McAdoo, James M Hairston, P.J. Watts, Justin White, Stilman	37 29-8, AC GP-GS 37-36 37-36 37-36 37-36 37-20 27-0 37-1 21-17 34-0 12-0 14-1 13-1 11-1 12-0 12-0 37 37 38-38 35-34 38-38 36-35 719-19 1 38-3 37-0 38-1 34-2	7451 CC: 14-2 MIN 1041 1087 989 1000 565 912 392 534 479 314 20 19 21 166 18 17 7424 7424 st), NC MIN 1111 1070 1019 965 1188 461 594 482 273 196	AVE 28.1 29.4 26.7 27.0 15.7 24.6 14.5 14.4 22.8 9.2 1.7 1.4 46 1.5 1.5 1.4 4 29.2 28.2 29.1 1.4 1.6 1.5 1.5 1.5 1.5 1.5 1.5 1.5 1.5 1.5 1.5	984-2389 NCAA Final 8, FG 210-384 210-497 182-364 94-206 86-223 76-182 62-169 63-120 33-86 21-56 4-8 1-4 2-8 0-5 0-4 0-2 1044-2318 948-2339 Il 8, No. 4 in r FG 229-521 220-398 205-410 124-290 105-225 57-100 85-196 61-198 19-45 6-30	.412 .No. 7 i FG% .547 .423 .500 .456 .386 .418 .367 .525 .500 .250 .250 .000 .000 .405 .405 media a FG% .440 .553 .500 .428 .467 .570 .434 .308	284-829 in media and 3FG 0-0 67-195 1-6 8-32 51-134 20-53 29-98 0-0 6-29 7-21 1-3 0-1 0-4 0-3 0-0 190-580 267-806 nd No. 6 in 3FG 49-137 0-0 0-0 71-186 28-79 0-2 0-0 38-139 1-6 3-19	.343 d No. 8 im 3FG% 344 .167 .250 .381 .377 .296207 .333 .333 .000 .000 .000 .000 .000 .0	## 409-585 ## 161-211 ## 161-211 ## 163-124 ## 13-23 ## 13-23 ## 13-23 ## 16-30 ## 0-0 ## 16-00 ## 1-2 ## 0-0 ## 0-0 ## 1-2 ## 0-0 ## 1-2 ## 0-0 ## 1-2 ## 1-195 ## 141-195 ## 141-195 ## 141-195 ## 16-22 ## 16-22 ## 16-22 ## 16-22 ## 16-22 ## 16-22 ## 16-22 ## 16-22 ## 16-22 ## 16-22 ## 16-22 ## 16-22 ## 16-22 ## 16-24 ## 16-22 ## 16-2	.699 olls FT% .763 .750 .479 .686 .744 .690 .565 .642 .677 .533 - 1.000500500 FT% .723 .808 .511 .727 .696 .667 .638 .839 .368	0FF 107 75 120 34 28 6 22 40 0 0 2 1 525 454 146 89 63 63 6 10 53 28 11	## Page 14	REB 268 216 374 116 77 77 76 118 49 64 1 5 8 4 1578 1343 REB 198 365 348 193 94 39 147 81 12	36.6 AVG 7.2 5.8 10.1 3.1 2.1 2.8 3.2 2.3 1.9 0.1 0.4 0.6 36.3 AVG 5.2 9.6 9.9 5.1 2.6 2.1 3.9 2.2 1.3 0.4	713 PF 100 72 65 71 63 50 25 70 41 29 5 1 0 2 1 2 597 744 PF 68 102 55 46 56 29 53 54 632	536 A 23 53 30 220 230 16 13 82 18 0 2 1 1 1 1 573 474 A 43 36 44 45 22 351 39 11 28 8	T0 508 T0 50 72 76 54 30 92 13 3 15 3 1 1 1 2 2 493 528 T0 74 73 345 38 101 26 29 27 11 5	8L 45 0 0 0 0 0 0 0 0 0 0 0 0 0 0 0 0 0 0	318 ST 27 27 22 46 19 40 18 8 23 2 0 0 0 0 0 0 0 0 278 ST 41 34 20 27 28 28 29 40 40 40 40 40 40 40 40 40 40	2661 PTS 581 580 433 279 252 230 166 169 93 65 9 6 4 1 0 0 2868 2545 PTS 648 621 479 335 293 142 230 212 46 29	71.9 AVG 15.7 15.7 11.7 7.5 6.2 6.1 4.6 4.4 1.9 0.8 0.4 0.3 0.1 0.0 0.0 77.5 68.8 AVG 17.1 16.3 13.7 8.8 8.1 7.5 6.1 5.7 1.2 0.9
2010-11, Overall: Player Player Zeller, Tyler Barnes, Harrison Henson, John Strickland, Dexter McDonald, Leslie Marshall, Kendall Bullock, Reggie Knox, Justin Drew, Larry Watts, Justin Crouch, Patrick Bolick, Daniel Johnston, D.J. Hatchell, Van Dupont, David Cooper, Stewart Team UNC Opponents 2011-12 Overall: 32-6, ACC Player Barnes, Harrison Zeller, Tyler Henson, John Bullock, Reggie Marshall, Kendall Strickland, Dexter McAdoo, James M Hairston, P.J. Watts, Justin White, Stilman Hubert, Desmond	37 29-8, AC GP-GS 37-36 37-36 37-36 37-36 37-20 27-0 37-1 21-17 34-0 12-0 14-1 13-1 11-1 12-0 12-0 37 37 38-38 35-34 38-38 35-34 38-18 36-35 7 19-19 (38-3 37-0 38-1 34-0 25-0	7451 6C: 14-2 MIN 1041 1087 989 1000 565 912 392 534 479 314 20 19 21 166 18 17 7424 7424 (st), NC MIN 1111 1070 1019 965 1188 461 594 482 273 196 123	AVE 28.1 29.4 26.7 27.0 15.7 24.6 6 14.5 14.4 22.8 9.2 21.7 1.4 1.6 1.5 1.5 1.4 22.8 29.2 29.1 25.4 33.0 7.2 2 6.3 24.3 15.6 13.0 7.2 2 6.8 4.9	984-2389 NCAA Final 8, FG 210-384 210-497 182-364 94-206 86-223 76-182 62-169 63-120 33-86 21-56 4-8 1-4 2-8 0-5 0-4 0-2 1044-2318 948-2339 18, No. 4 in r FG 229-521 220-398 205-410 124-290 105-225 57-100 85-196 61-198 19-45 6-30 8-18	.412 .No. 7 i FG% .547 .423 .500 .456 .386 .418 .367 .525 .384 .375 .500 .250 .250 .000 .000 .000 .450 .405 media a FG% .440 .553 .500 .428 .467 .570 .434 .308 .422 .200 .444	284-829 in media and 3FG 0-0 67-195 1-6 8-32 51-134 20-53 29-98 0-0 6-29 7-21 1-3 0-1 0-4 0-3 0-0 190-580 267-806 nd No. 6 in 3FG 49-137 0-0 71-186 28-79 0-2 0-0 38-139 1-6	.343 d No. 8 im 3FG% 344 .167 .250 .381 .377 .296207 .333 .333 .000 .000 .000 .000328 .331 coaches' 3FG% .358382 .354 .000 .382 .354	## 141-195 ## 161-212 ## 161-211 ## 161-211 ## 161-211 ## 163-124 ## 163-23 ## 16-30 ## 0-0 ## 1-2 ## 0-0 ## 0-0 ## 1-2 ## 0-0 ## 1-2 ## 0-0 ## 1-2 ## 0-0 ## 1-2 ## 0-0 ## 1-2 ## 0-0 ## 1-2 ## 0-0 ## 1-2 ## 0-0 ## 1-2 ## 0-0 ## 16-22 ## 0-3 ## 16-3 ## 16	.699 olls FT% .763 .750 .479 .686 .744 .690 .565 .642 .677 .533 - 1.000500 FT% .723 .808 .511 .727 .696 .667 .638 .839 .368 .583 .077	### A	## Page 12	REB 268 216 374 116 177 76 118 49 64 1 5 8 8 1343 REB 198 365 348 193 94 47 81 51 12 37	36.6 AVG 7.2 5.8 10.1 3.1 2.1 2.8 3.2 2.3 1.9 0.1 0.4 0.6 0.4 0.3 42.6 36.3 AVG 5.2 9.6 9.9 5.1 2.6 2.1 3.9 2.2 1.3 0.4 1.5	713 PF 100 72 65 71 63 50 25 70 41 29 5 1 0 2 1 2 597 744 PF 68 102 55 46 56 29 53 54 26	536 A 23 53 30 20 230 16 13 82 18 0 2 1 1 1 1 573 474 A 43 36 44 52 351 39 11 28 8	T0 508 T0 50 72 76 54 30 92 13 42 38 15 3 1 2 493 528 T0 74 73 45 38 101 26 29 27 11 5 8	8L 45 16 118 0 2 2 3 3 3 12 0 0 0 0 0 0 0 0 0 0 0 0 0 0 0 0 0 0	318 ST 27 27 22 46 19 40 18 8 8 23 2 0 0 0 0 0 0 0 0 0 0 0 0 0	2661 PTS 581 580 433 279 252 230 166 169 93 65 9 6 4 1 0 0 2868 2545 PTS 648 621 479 335 293 142 230 212 46	71.9 AVG 15.7 15.7 11.7 7.5 6.2 6.1 4.6 4.4 1.9 0.8 0.4 0.3 0.1 0.0 77.5 68.8 AVG 17.1 16.3 13.7 8.8 8.1 7.5 6.1 5.7 1.2 0.9 0.7
2010-11, Overall: Player Barnes, Harrison Henson, John Strickland, Dexter McDonald, Leslie Marshall, Kendall Bullock, Reggie Knox, Justin Drew, Larry Watts, Justin Crouch, Patrick Bolick, Daniel Johnston, D.J. Hatchell, Van Dupont, David Cooper, Stewart Team UNC Opponents 2011-12 Overall: 32-6, ACC Player Barnes, Harrison Zeller, Tyler Henson, John Bullock, Reggie Marshall, Kendall Strickland, Dexter McAdoo, James M Hairston, P.J. Watts, Justin White, Stilman Hubert, Desmond Simmons, Jacksol Dupont, David	37 29-8, AC GP-GS 37-36 37-36 37-36 37-36 37-20 27-0 37-1 21-17 34-0 12-0 14-1 13-1 11-1 12-0 12-0 37 37 38-38 38-37 38-38 36-35 7 19-19 4 38-3 37-0 38-1 34-2 25-0 n 23-0 21-1	7451 CC: 14-2 MIN 1041 1087 989 1000 565 912 392 534 479 314 20 19 16 18 17 7424 7424 st), NC MIN 1111 1070 1019 965 1188 461 594 482 273 196 123 424 31	AVE 28.1 29.4 4.6 15.7 1.4 4.6 1.5 1.5 1.4 4.6 1.5 1.5 1.5 1.4 4.6 1.5 1.5 1.5 1.4 4.6 1.5 1.5 1.5 1.4 1.6 1.5 1.5 1.5 1.4 1.6 1.5 1.5 1.5 1.4 1.6 1.5 1.5 1.5 1.5 1.5 1.5 1.5 1.5 1.5 1.5	984-2389 NCAA Final 8, FG 210-384 210-497 182-364 94-206 86-223 76-182 62-169 63-120 33-86 21-56 4-8 1-4 2-8 0-5 0-4 0-2 1044-2318 948-2339 al 8, No. 4 in FG 229-521 220-398 205-410 124-290 105-225 57-100 85-196 61-198 19-45 6-30 8-18 7-17	.412 , No. 7 i FG% .547 .423 .500 .456 .386 .418 .367 .525 .500 .000 .000 .000 .450 .405 media a FG% .440 .553 .500 .428 .467 .570 .434 .308 .422 .200 .444 .412 .300	284-829 in media and 3FG 0-0 67-195 1-6 8-32 51-134 20-53 29-98 0-0 6-29 7-21 1-3 0-1 0-4 0-3 0-0 190-580 267-806 nd No. 6 in 3FG 49-137 0-0 71-186 28-79 0-2 0-0 38-139 1-6 3-19 0-0 0-0 3-6	.343 d No. 8 im 3FG% 344 .167 .250 .381 .377 .296207 .333 .333 .000 .000 .000 .000328 .331 coaches' 3FG% .358382 .354 .000 .273 .167 .158273 .167	## A09-585 ## Coaches' p FT 161-211 ## 93-124 ## 68-142 ## 83-121 ## 29-39 ## 58-84 ## 13-23 ## 43-67 ## 21-31 ## 16-30 ## 0-0 ## 1-2 ## 0-0 ## 0-0 ## 1-2 ## 0-0 ## 141-195 ## 181-224 ## 69-135 ## 16-22 ## 55-79 ## 28-42 ## 69-94 ## 52-62 ## 7-19 ## 14-24 ## 1-13 ## 1-14 ## 1-2	.699 olls FT% .763 .750 .479 .686 .744 .690 .565 .642 .677 .533 1.000500500672 .659 FT% .723 .808 .511 .727 .696 .667 .638 .839 .368 .583 .077 .250 .500	0FF 107 75 120 34 28 6 22 40 0 0 2 1 2 1 525 454 0 6 10 53 6 6 10 53 6 6 10 53 6 6 6 74 10 10 10 10 10 10 10 10 10 10 10 10 10	DEF 161 141 254 49 71 54 45 42 1 5 6 3 3 3 3 3 3 3 1053 889 DEF 124 219 259 130 88 29 94 53 30 11 11 2	REB 268 216 374 116 77 77 76 118 49 64 1 55 8 4 116 1578 1343 REB 198 365 348 193 94 39 147 81 51 12 37 77 3	36.6 AVG 7.2 5.8 10.1 3.1 2.1 2.1 2.8 3.2 2.3 1.9 0.1 0.4 0.3 42.6 36.3 AVG 5.2 9.6 9.9 5.1 2.6 2.1 3.9 0.4 1.5 0.7 0.1	713 PF 100 72 65 71 63 50 25 70 41 29 5 1 0 2 1 2 597 744 PF 68 102 55 46 56 29 53 54 26 32 18 1 3	536 A 23 53 30 82 20 230 16 13 82 18 0 2 11 1 1 573 474 A 43 36 44 52 351 39 11 28 8 32 6 1 2	T0 508 T0 50 72 76 54 30 92 13 42 15 3 1 1 2 493 528 T0 74 73 45 38 101 26 29 27 11 5 8 2 0 0	BL 45 0 0 0 0 0 0 0 0 0 0 0 0 0 0 0 0 0 0 0	318 ST 27 27 22 46 19 40 18 8 23 2 0 0 0 0 0 0 232 278 ST 41 34 25 33 35 43 25 43 43 43 44 45 45 45 45 45 45 45 45 45	2661 PTS 581 580 433 279 252 230 166 169 93 65 9 6 4 1 0 0 2868 2545 PTS 648 621 479 335 293 142 230 212 46 29 17 15 10	71.9 AVG 15.7 15.7 11.7 7.5 7.0 6.2 6.1 4.6 4.4 1.9 0.8 0.4 0.3 0.1 0.0 77.5 68.8 AVG 17.1 16.3 13.7 8.8 8.1 7.5 6.1 1.2 0.9 0.7 0.5
2010-11, Overall: Player Barnes, Harrison Henson, John Strickland, Dexter McDonald, Leslie Marshall, Kendall Bullock, Reggie Knox, Justin Drew, Larry Watts, Justin Crouch, Patrick Bolick, Daniel Johnston, D.J. Hatchell, Van Dupont, David Cooper, Stewart Team UNC Opponents 2011-12 Overall: 32-6, ACC Player Barnes, Harrison Zeller, Tyler Henson, John Bullock, Reggie Marshall, Kendall Strickland, Dexter McAdoo, James M Hairston, P.J. Watts, Justin White, Stilman Hubert, Desmond Simmons, Jackson Dupont, David Crouch, Patrick	37 29-8, AC GP-GS 37-36 37-36 37-36 37-36 37-20 27-0 37-1 21-17 34-0 12-0 14-1 13-1 11-1 12-0 12-0 37 38-38 38-38 35-34 38-38 36-35 19-19 4 38-3 38-10 38-11 34-2 25-0 n 23-1 23-1	7451 CC: 14-2 MIN 1041 1087 989 1000 565 912 392 534 479 314 20 19 216 18 17 7424 1st), NC MIN 1111 1070 1019 9655 1188 461 594 482 273 196 123 42 311 38	AVE 28.1 29.4 61.5 1.5 1.5 1.4 AVE 29.2 28.1 29.1 25.4 6.1 3.0 24.3 15.6 6.1 3.0 24.3 15.0 24.0 24	984-2389 NCAA Final 8, FG 210-384 210-497 182-364 94-206 86-223 76-182 62-169 63-120 33-86 21-56 4-8 1-4 2-8 0-5 0-4 0-2 1044-2318 948-2339 Il 8, No. 4 in r FG 229-521 220-398 205-410 124-290 105-225 57-100 85-196 61-198 19-45 6-30 8-18 7-17 3-10 3-11	.412 .No. 7 i FG% .547 .423 .500 .456 .386 .418 .367 .525 .500 .250 .250 .000 .000 .405 .405 media a FG% .440 .553 .500 .428 .467 .570 .434 .308 .422 .200 .444 .412 .300 .273	284-829 in media and 3FG 0-0 67-195 1-6 8-32 51-134 20-53 29-98 0-0 6-29 7-21 1-3 0-1 0-4 0-3 0-0 190-580 267-806 nd No. 6 in 3FG 49-137 0-0 71-186 28-79 0-2 0-0 38-139 1-6 3-19 0-0 0-0 3-6 1-6	.343 d No. 8 im 3FG% 344 .167 .250 .381 .377 .296207 .333 .333 .000 .000 .000 .000 .000 .0	## 409-585 ## 161-211 ## 161-211 ## 163-124 ## 68-142 ## 83-121 ## 13-23 ## 43-67 ## 21-31 ## 16-30 ## 0-0 ## 1-2 ## 0-0 ## 0-0 ## 1-2 ## 0-0 ## 1-2 ## 0-0 ## 141-195 ## 181-224 ## 69-135 ## 16-22 ## 52-62 ## 52-62 ## 7-19 ## 14-24 ## 1-13 ## 1-2 ## 1-2 ## 1-2 ## 1-2 ## 1-2 ## 1-2	.699 olls FT% .763 .750 .479 .686 .744 .690 .565 .642 .677 .533 - 1.000670 .686 .744 .690 .565 .647 .638 .839 .511 .727 .696 .667 .638 .839 .368 .583 .077 .250 .500	0FF 107 75 120 34 28 6 22 40 0 0 2 1 525 454 0 6 10 53 6 6 22 1 1 6 1 1 1 1 1 1 1 1 1 1 1 1 1	DEF 161 141 254 82 49 71 54 45 42 1 5 6 3 3 3 5 5 1053 889 DEF 124 219 259 130 88 29 94 53 30 11 16 16	REB 268 216 374 116 77 77 76 118 49 64 1 5 8 4 157 8 1343 REB 198 365 348 193 94 39 147 81 51 12 37 17 3 6 6	36.6 AVG 7.2 5.8 10.1 3.1 2.1 2.8 3.2 2.3 1.9 0.1 0.4 0.6 0.4 0.3 42.6 36.3 AVG 5.2 9.6 9.9 9.5 1 2.6 2.1 3.9 2.2 1.3 0.4 1.5 0.7 0.1 0.3	713 PF 100 72 65 71 63 50 25 70 41 29 5 1 0 2 1 2 597 744 PF 68 102 55 46 56 29 53 54 26 32 18 1 3 3	536 A 23 53 30 20 230 16 13 82 18 0 2 1 1 1 1 573 474 A 43 36 44 452 351 39 11 28 8 32 6 1 2 6	T0 508 T0 50 72 76 54 30 92 13 38 15 3 1 1 1 1 2 493 528 T0 74 73 38 101 26 29 27 11 5 8 8 2 2 0 9 9	168 BL 45 16 118 0 2 3 3 12 0 0 0 1 0 0 0 0 0 0	318 ST 27 22 46 19 40 18 8 23 2 0 0 0 0 0 0 232 278 ST 41 34 20 25 43 25 43 25 43 25 43 43 43 43 44 45 45 45 46 47 47 47 47 47 47 47 47 47 47	2661 PTS 581 580 433 279 252 230 166 169 93 65 9 6 4 1 0 0 2868 2545 PTS 648 621 479 335 293 142 230 212 246 29 17 15	71.9 AVG 15.7 15.7 11.7 7.5 6.2 6.1 4.6 4.4 1.9 0.8 0.4 0.3 0.1 0.0 0.0 77.5 68.8 AVG 17.1 16.3 13.7 8.8 8.1 7.5 6.1 5.7 1.2 0.9 0.7 0.5 0.4
2010-11, Overall: Player Player Barnes, Harrison Henson, John Strickland, Dexter McDonald, Leslie Marshall, Kendall Bullock, Reggie Knox, Justin Drew, Larry Watts, Justin Crouch, Patrick Bolick, Daniel Johnston, D.J. Hatchell, Van Dupont, David Cooper, Stewart Team UNC Opponents 2011-12 Overall: 32-6, ACC Player Barnes, Harrison Zeller, Tyler Henson, John Bullock, Reggie Marshall, Kendall Strickland, Dexter McAdoo, James M Hairston, P.J. Watts, Justin White, Stilman Hubert, Desmond Simmons, Jackso Dupont, David Crouch, Patrick Cooper, Stewart	37 29-8, AC GP-GS 37-36 37-36 37-36 37-36 37-20 27-0 37-1 21-17 34-0 12-0 14-1 13-1 11-1 12-0 12-0 37 37 38-38 38-37 38-38 36-35 7 19-19 4 38-3 37-0 38-1 34-2 25-0 n 23-0 21-1	7451 CC: 14-2 MIN 1041 1087 989 1000 565 912 392 534 479 314 20 19 16 18 17 7424 7424 st), NC MIN 1111 1070 1019 965 1188 461 594 482 273 196 123 424 31	AVE 28.1 29.4 4.6 15.7 1.4 4.6 1.5 1.5 1.4 4.6 1.5 1.5 1.5 1.4 4.6 1.5 1.5 1.5 1.4 4.6 1.5 1.5 1.5 1.4 1.6 1.5 1.5 1.5 1.4 1.6 1.5 1.5 1.5 1.4 1.6 1.5 1.5 1.5 1.5 1.5 1.5 1.5 1.5 1.5 1.5	984-2389 NCAA Final 8, FG 210-384 210-497 182-364 94-206 86-223 76-182 62-169 63-120 33-86 21-56 4-8 1-4 2-8 0-5 0-4 0-2 1044-2318 948-2339 al 8, No. 4 in FG 229-521 220-398 205-410 124-290 105-225 57-100 85-196 61-198 19-45 6-30 8-18 7-17	.412 , No. 7 i FG% .547 .423 .500 .456 .386 .418 .367 .525 .500 .000 .000 .000 .450 .405 media a FG% .440 .553 .500 .428 .467 .570 .434 .308 .422 .200 .444 .412 .300	284-829 in media and 3FG 0-0 67-195 1-6 8-32 51-134 20-53 29-98 0-0 6-29 7-21 1-3 0-1 0-4 0-3 0-0 190-580 267-806 nd No. 6 in 3FG 49-137 0-0 71-186 28-79 0-2 0-0 38-139 1-6 3-19 0-0 0-0 3-6	.343 d No. 8 im 3FG% 344 .167 .250 .381 .377 .296207 .333 .333 .000 .000 .000 .000328 .331 coaches' 3FG% .358382 .354 .000 .273 .167 .158273 .167	## A09-585 ## Coaches' p FT ## 161-211 ## 93-124 ## 68-142 ## 83-121 ## 29-39 ## 58-84 ## 13-23 ## 43-67 ## 21-31 ## 16-30 ## 0-0 ## 1-2 ## 0-0 ## 0-0 ## 1-2 ## 0-0 ## 1-19 ## 141-195 ## 181-224 ## 69-135 ## 16-22 ## 55-79 ## 28-42 ## 69-94 ## 52-62 ## 7-19 ## 14-24 ## 1-13 ## 1-4 ## 1-2	.699 olls FT% .763 .750 .479 .686 .744 .690 .565 .642 .677 .533 1.000500500672 .659 FT% .723 .808 .511 .727 .696 .667 .638 .839 .368 .583 .077 .250 .500	0FF 107 75 120 34 28 6 22 40 0 0 2 1 2 1 525 454 0 6 10 53 6 6 10 53 6 6 10 53 6 6 6 74 10 10 10 10 10 10 10 10 10 10 10 10 10	## DEF 161 141 254 82 49 71 54 78 45 6 3 3 555 1053 889 ## DEF 124 219 259 130 88 29 94 53 30 11 16 11 2 6 6 0 0	REB 268 216 374 116 77 77 76 118 49 64 1 55 8 4 116 1578 1343 REB 198 365 348 193 94 39 147 81 51 12 37 77 3	36.6 AVG 7.2 5.8 10.1 3.1 2.1 2.1 2.8 3.2 2.3 1.9 0.1 0.4 0.3 42.6 36.3 AVG 5.2 9.6 9.9 5.1 2.6 2.1 3.9 0.4 1.5 0.7 0.1	713 PF 100 72 65 71 63 50 25 70 41 29 5 1 0 2 1 2 597 744 PF 68 102 55 46 56 29 53 54 26 32 18 1 3	536 A 23 53 30 82 20 230 16 13 82 18 0 2 11 1 1 573 474 A 43 36 44 52 351 39 11 28 8 32 6 1 2	T0 508 T0 50 72 76 54 30 92 13 42 15 3 1 1 2 493 528 T0 74 73 45 38 101 26 29 27 11 5 8 2 0 0	BL 45 0 0 0 0 0 0 0 0 0 0 0 0 0 0 0 0 0 0 0	318 ST 27 27 22 46 19 40 18 8 23 2 0 0 0 0 0 0 232 278 ST 41 34 25 33 35 43 25 43 43 43 44 45 45 45 45 45 45 45 45 45	2661 PTS 581 580 433 279 252 230 166 169 93 65 9 6 4 1 0 0 2868 2545 PTS 648 621 479 335 293 142 230 212 46 29 17 15 10	71.9 AVG 15.7 15.7 11.7 7.5 7.0 6.2 6.1 4.6 4.4 1.9 0.8 0.4 0.3 0.1 0.0 77.5 68.8 AVG 17.1 16.3 13.7 8.8 8.1 7.5 6.1 1.2 0.9 0.7 0.5
2010-11, Overall: Player Player Barnes, Harrison Henson, John Strickland, Dexter McDonald, Leslie Marshall, Kendall Bullock, Reggie Knox, Justin Drew, Larry Watts, Justin Crouch, Patrick Bolick, Daniel Johnston, D.J. Hatchell, Van Dupont, David Cooper, Stewart Team UNC Opponents 2011-12 Overall: 32-6, ACC Player Barnes, Harrison Zeller, Tyler Henson, John Bullock, Reggie Marshall, Kendall Strickland, Dexter McAdoo, James M Hairston, P.J. Watts, Justin White, Stilman Hubert, Desmond Simmons, Jackson Dupont, David Crouch, Patrick	37 29-8, AC GP-GS 37-36 37-36 37-36 37-36 37-20 27-0 37-1 21-17 34-0 12-0 14-1 13-1 11-1 12-0 12-0 37 38-38 38-38 35-34 38-38 36-35 19-19 4 38-3 38-10 38-11 34-2 25-0 n 23-1 23-1	7451 CC: 14-2 MIN 1041 1087 989 1000 565 912 392 534 479 314 20 19 21 16 18 17 7424 7424 (st), NC MIN 1111 1070 1019 965 1188 461 594 482 273 196 123 38 32 7625	AVE 28.1 29.4 61.5 1.5 1.5 1.4 AVE 29.2 28.1 29.1 25.4 6.1 3.0 24.3 15.6 6.1 3.0 24.3 15.0 24.0 24	984-2389 NCAA Final 8, FG 210-384 210-497 182-364 94-206 86-223 76-182 62-169 63-120 33-86 21-56 4-8 1-4 2-8 0-5 0-4 0-2 1044-2318 948-2339 Il 8, No. 4 in r FG 229-521 220-398 205-410 124-290 105-225 57-100 85-196 61-198 19-45 6-30 8-18 7-17 3-10 3-11	.412 .No. 7 i FG% .547 .423 .500 .456 .386 .418 .367 .525 .500 .250 .250 .000 .000 .405 .405 media a FG% .440 .553 .500 .428 .467 .570 .434 .308 .422 .200 .444 .412 .300 .273	284-829 in media and 3FG 0-0 67-195 1-6 8-32 51-134 20-53 29-98 0-0 6-29 7-21 1-3 0-1 0-4 0-3 0-0 190-580 267-806 nd No. 6 in 3FG 49-137 0-0 71-186 28-79 0-2 0-0 38-139 1-6 3-19 0-0 0-0 194-580	.343 d No. 8 im 3FG% 344 .167 .250 .381 .377 .296207 .333 .333 .000 .000 .000 .000 .000 .0	## 409-585 ## 161-211 ## 161-211 ## 163-124 ## 68-142 ## 83-121 ## 13-23 ## 43-67 ## 21-31 ## 16-30 ## 0-0 ## 1-2 ## 0-0 ## 0-0 ## 1-2 ## 0-0 ## 1-2 ## 0-0 ## 141-195 ## 181-224 ## 69-135 ## 16-22 ## 52-62 ## 52-62 ## 7-19 ## 14-24 ## 1-13 ## 1-2 ## 1-2 ## 1-2 ## 1-2 ## 1-2 ## 1-2	.699 olls FT% .763 .750 .479 .686 .744 .690 .565 .642 .677 .533 - 1.000670 .686 .744 .690 .565 .647 .638 .839 .511 .727 .696 .667 .638 .839 .368 .583 .077 .250 .500	### A	DEF 161 141 254 82 49 71 54 45 42 1 5 6 3 3 3 5 5 1053 889 DEF 124 219 259 130 88 29 94 53 30 11 16 16	REB 268 216 374 116 15 8 4 116 1578 365 348 193 94 47 81 12 37 17 3 6 11 12 37 17 3 6 11 12 12 15 15 15 15 15 15 15 15 15 15 15 15 15	36.6 AVG 7.2 5.8 10.1 3.1 2.1 2.8 3.2 2.3 1.9 0.1 0.4 0.6 0.4 0.3 42.6 36.3 AVG 5.2 9.6 9.9 9.5 1 2.6 2.1 3.9 2.2 1.3 0.4 1.5 0.7 0.1 0.3	713 PF 100 72 65 71 63 50 25 70 41 29 5 1 0 2 1 2 597 744 PF 68 102 55 46 29 53 54 26 32 18 1 3 3 4	536 A 23 53 30 20 230 16 13 82 18 0 2 1 1 1 1 573 474 A 43 36 44 452 351 39 11 28 8 32 6 1 2 6	T0 508 T0 50 72 76 54 30 92 13 38 15 3 1 1 1 1 2 493 528 T0 74 73 38 101 26 29 27 11 5 8 8 2 2 0 9 9	168 8L 45 16 118 0 2 3 3 12 0 0 0 1 0 0 0 0 0 0	318 ST 27 22 46 19 40 18 8 23 2 0 0 0 0 0 0 232 278 ST 41 34 20 25 43 25 43 25 43 25 43 43 43 43 44 45 45 45 46 47 47 47 47 47 47 47 47 47 47	2661 PTS 581 580 433 279 252 230 166 169 93 65 9 6 4 1 0 0 2868 2545 PTS 648 621 479 335 293 142 230 212 246 29 17 15	71.9 AVG 15.7 15.7 11.7 7.5 6.2 6.1 4.6 4.4 1.9 0.8 0.4 0.3 0.1 0.0 0.0 77.5 68.8 AVG 17.1 16.3 13.7 8.8 8.1 7.5 6.1 5.7 1.2 0.9 0.7 0.5 0.4

2012-13																				
Overall: 25-11, AC	C: 12-6 ((3rd), N	CAA 2n	d Round																
Player	GP-GS	MIN	AVE	FG	FG%	3FG	3FG%	FT 00 110	FT%	OFF	DEF	REB	AVG	PF	A	TO	BL	ST	PTS	AVG
Hairston, P.J. McAdoo James M	34-14 36-36	804 1076	23.6	159-369 209-470	.431	89-225 0-2	.396	88-113 100-173	.779 .578	65 89	82 174	147 263	4.3 7.3	64 84	46 41	39 96	14 14	43 54	495 518	14.6 14.4
Bullock, Reggie	35-35	1100	31.4	172-356	.483	88-202	.436	56-73	.767	71	155	226	6.5	50	101	43	10	44	488	13.9
Paige, Marcus	35-34	1021	29.2	95-267	.356	45-131	.344	51-61	.836	8	86	94	2.7	61	161	86	5	48	286	8.2
Strickland, Dexter		1005	27.9	105-241	.436	4-23	.174	68-98	.694	20	67	87	2.4	56	150	47	3	42	282	7.8
McDonald, Leslie	30-1	530	17.7	71-199	.357	42-117	.359	31-39	.795	21	41	62	2.1	42	36	20	3	16	215	7.2
Johnson, Brice Tokoto, J.P.	36-2 35-0	380 302	10.6 8.6	90-176 40-82	.511	0-0 1-11	.091	15-26 10-26	.577 .385	33 27	82 32	115 59	3.2	56 27	10 26	19 31	19 5	17 17	195 91	5.4 2.6
James, Joel	30-3	281	9.4	30-58	.517	0-0	031	9-16	.563	27	45	72	2.4	35	6	20	10	7	69	2.3
Simmons, Jackson		234	7.3	25-38	.658	0-0	-	9-14	.643	28	27	55	1.7	25	8	6	4	2	59	1.8
Hubert, Desmond		338	9.4	19-35	.543	0-0	_	3-14	.214	26	34	60	1.7	27	4	13	30	8	41	1.1
Davis, Luke	20-0 13-0	82 18	4.1	2-2 2-7	.286	2-2 1-3	.333	2-2 0-0	1.000	0	<u>4</u> 0	<u>4</u> 1	0.2	<u>6</u> 2	24	<u>7</u> 4	0	3	<u>8</u> 5	0.4
Moody, Wade Manor, James	12-0	17	1.4	2-11	.182	0-4	.000	0-0		2	1	3	0.1	1	0	0	0	1	4	0.4
Robinson, Denzel	12-0	17	1.4	1-2	.500	0-0	-	0-0	_	2	2	4	0.3	0	0	1	0	0	2	0.2
Tanner, Frank	13-1	20	1.5	1-8	.125	0-3	.000	0-0	-	2	0	2	0.2	2	1	3	0	0	2	0.2
Team		7005		1000 0001	444	070 700	070	440.055	075	66	67	133	00.5	F00	010	7	447	000	2	70.7
UNC Opponents	36 36	7225 7225		1023-2321 918-2170	.441 .423	272-723 248-717	.376 .346	442-655 408-581	.675 .702	488 417	899 911	1387 1328	38.5 36.9	538 599	616 439	442 558	117 134	303 244	2762* 2492	76.7 69.2
opponents	30	1223		310-2170	.423	240-717	.540	400-301	.702	417	311	1320	30.5	333	433	330	134	244	2432	03.2
* two UNC points on	3/3/201	3 were s	cored by	y a Florida Stat	e player															
2013-14																				
Overall: 24-10, AC	C: 13-5 ((T-3rd),	NCAA 2	2nd Round, No	o. 19 in	media and l	No. 21 in	coaches' po	olls											
Player	GP-GS	MIN	AVE	FG	FG%	3FG	3FG%	FT	FT%	OFF	DEF	REB	AVG	PF	Α	T0	BL	ST	PTS	AVG
Paige, Marcus	34-33		35.6	191-434	.440	86-221	.389	128-146	.877	18	91	109	3.2	68	143	73	7	51	596	17.5
McAdoo, James M McDonald, Leslie		1023 677	30.1	173-378 88-228	.458	0-7 43-138	.000	138-257 41-66	.537 .621	90 10	140 39	230 49	6.8 2.0	92 73	59 37	48 28	31	45 11	484 260	14.2 10.4
Johnson, Brice	34-2	661	19.4	150-265	.566	0-0	.512	51-82	.622	77	132	209	6.1	95	30	40	43	25	351	10.3
Tokoto, J.P.	34-33	975	28.7	129-264	.489	8-36	.222	49-98	.500	65	132	197	5.8	92	103	64	18	55	315	9.3
Meeks, Kennedy	34-17	553	16.3	103-188	.548	0-0	_	51-87	.586	80	127	207	6.1	58	27	35	27	11	257	7.6
Britt, Nate James, Joel	34-16 30-13	711 236	7.9	58-158 19-49	.367	3-12 0-0	.250	54-68 14-18	.794 .778	7 30	42 51	49 81	2.7	84 37	80 6	58 18	3	37 2	173 52	5.1 1.7
Hicks, Isaiah	34-0	249	7.3	15-36	.417	1-5	.200	11-19	.579	14	21	35	1.0	35	7	14	12	5	42	1.2
Manor, James	8-1	13	1.6	3-6	.500	2-4	.500	0-0	_	0	2	2	0.3	1	1	0	1	0	8	1.0
Simmons, Jackson		184	5.8	11-20	.550	0-0	_	10-20	.500	13	21	34	1.1	20	9	4	1	5	32	1.0
Moody, Wade	12-1	25	2.1	3-6	.500	3-5	.600	0-0	-	0	17	0	0.0	3	6	1	0	0	9	0.8
Hubert, Desmond Robinson, Denzel	31-0 8-1	189 13	6.1	7-15 1-2	.467 .500	0-0 0-0		5-17 0-0	.294	17 1	17 4	34 5	1.1 0.6	21 1	3	8	12	0	19 2	0.6
Davis, Luke	21-0	130	6.2	2-8	.250	0-6	.000	0-4	.000	1	7	8	0.4	10	11	6	0	2	4	0.2
Team										60	41	101				8				
UNC	34	6850 6850		953-2057	.463	146-434	.336 .317	552-882	.626 .670	483 395	867 784	1350	39.7	690	523 374	406 462	161	249	2604	76.6 69.8
Opponents	34	0000		810-1949	.416	211-665	.317	541-807	.670	393	704	1179	34.7	717	3/4	402	136	202	2372	09.0
2014-15																				
Overall: 26-12, AC								•	FTO/	055	DEE	DED	AVC	DE		TO	DI	СТ	DTC	AVC
Player Paige, Marcus	GP-GS 38-38	MIN 1263	AVE 33.2	FG 172-416	FG% .413	3FG 94-238	3FG% .395	FT 96-111	FT% .865	0FF 14	DEF 96	REB 110	AVG 2.9	PF 62	A 170	T0 73	BL 8	ST 65	PTS 534	AVG 14.1
Johnson, Brice	38-37	940	24.7	207-366	.566	0-0	030	78-115	.678	89	206	295	7.8	112	35	58	42	26	492	12.9
Meeks, Kennedy	37-32	862	23.3	168-299	.562	0-1	.000	84-131	.641	95	176	271	7.3	98	39	58	46	23	420	11.4
Jackson, Justin		1014		157-329	.477	28-92	.304	66-93	.710	52	87	139	3.7	55	88	52	19	20	408	10.7
Tokoto, J.P.	38-34			116-271	.428	12-32	.375	72-117	.615	61	152	213	5.6	91	163	85	13	56	316	8.3
Hicks, Isaiah Britt, Nate	38-3 38-3	562 582	14.8 15.3	99-182 61-159	.544	0-1 26-71	.000	54-87 60-68	.621 .882	<u>56</u> 11	57 43	113 54	3.0	95 69	11 57	34 38	15 1	9 18	252 208	6.6 5.5
Berry II, Joel	30-0	397	13.2	40-99	.404	17-48	.354	28-37	.757	3	23	26	0.9	44	46	21	1	12	125	4.2
Pinson, Theo	24-1	300	12.5	25-68	.368	7-26	.269	11-18	.611	21	51	72	3.0	22	37	17	5	14	68	2.8
James, Joel	38-3	382	10.1	41-91	.451	0-0	_	12-18	.667	25	47	72	1.9	52	6	20	9	4	94	2.5
Seymore, Sasha	6-0	11	1.8	2-4	.500	0-0	_	3-4 3-4	.750 .750	7	1 5	2 12	0.3	17	0	3	0	0	<u>7</u> 21	1.2
Simmons, Jackson Hubert, Desmond		102 81	3.6	9-13 2-5	.692 .400	0-0 0-0		3-4 3-9	.333	10	5 12	22	1.0	17 14	1	<u>2</u>	1	2	7	0.8
Coleman, Justin	10-0	19	1.9	0-6	.000	0-4	.000	1-2	.500	1	2	3	0.3	1	3	1	0	0	1	0.1
White, Stilman	9-0	23	2.6	0-1	.000	0-1	.000	0-0	_	1	0	1	0.1	2	3	0	0	0	0	0.0
Davis, Luke	3-1	4	1.3	0-0	_	0-0	_	0-0	-	0	0	0	0.0	1	1	0	0	0	0	0.0
Dalton, Spenser	2-0	2	1.0	0-0	_	0-0		0-0		0 79	<u>0</u> 57	136	0.0	0	0	0 13	0	1	0	0.0
Team										/(1										

.358 .300

571-814 591-843

1015

526

.701 .701

40.6

32.9

1541 1250

.476 184-514 .398 247-822

1099-2309 889-2232

Dalton, Spenser Team

UNC

Opponents

38 7650 38 7650

160 251 147 255

77.7

68.8

2616

2015-16																				
Overall: 33-7, ACC	: 14-4 (1	st), NC	AA Fina	list, No. 3 in	media a	nd No. 2 in	coaches'	polls												
Player	GP-GS	MIN	AVE	FG	FG%	3FG	3FG%	FT	FT%	OFF	DEF	REB	AVG	PF	Α	T0	BL	ST	PTS	AVG
Johnson, Brice Berry II, Joel	40-39 40-39	1228		267-435 177-397	.614	0-0 68-178	.382	144-184 91-105	.783 .867	115 26	301 108	416 134	3.4	106 89	58 151	71 62	59 9	43 58	678 513	17.0 12.8
Paige, Marcus	34-34			141-354	.398	74-208	.356	72-93	.774	15	71	86	2.5	51	128	42	15	39	428	12.6
Jackson, Justin	40-38		28.4	194-416	.466	35-120	.292	64-96	.667	71	85	156	3.9	69	113	42	17	25	487	12.2
Meeks, Kennedy Hicks, Isaiah	33-28 40-3	679 723	20.6	131-239 132-215	.548 .614	0-0 0-0		42-61 93-123	.689 .756	80 79	116 106	196 185	5.9 4.6	74 121	35 27	46 47	34 23	27 20	304 357	9.2 8.9
Britt, Nate	39-0	600	15.4	73-190	.384	26-81	.321	40-50	.800	13	44	57	1.5	46	68	34	0	25	212	5.4
Pinson, Theo	40-7	747	18.7	59-146	.404	18-62	.290	45-67	.672	43	84	127	3.2	69	115	49	10	24	181	4.5
James, Joel	37-10 33-0	289 178	7.8 5.4	34-75 15-40	.453	0-0 2-7	.286	12-23 6-14	.522 .429	35 24	49 30	84 54	2.3	45 26	<u> </u>	15 10	<u>7</u> 3	<u>1</u> 3	80 38	2.2 1.2
Maye, Luke Williams, Kenny	30-0	122	4.1	8-22	.364	1-13	.077		1.000	4	7	11	0.4	11	6	1	0	3	23	0.8
Coleman, Justin	14-1	17	1.2	1-4	.250	0-2	.000	1-2	.500	0	1	1	0.1	2	1	1	0	0	3	0.2
White, Stilman	18-0	30	1.7	1-8	.125	0-2	.000	1-2	.500	4	2	6	0.3	5	2	2	0	0	3	0.2
Coker, Kanler Dalton, Spenser	13-0 18-1	16 21	1.2	1-4 1-9	.250	0-2 0-7	.000	0-0 0-0		1 1	6 1	7 2	0.5	2	1 0	2 1	0	0	2	0.2
Egbuna, Toby	16-0	19	1.2	0-7	.000	0-3	.000	0-0	_	0	2	2	0.1	1	0	1	0	1	0	0.0
Team	40	8000		1235-2561	.482	224 605	.327	C17 00C	747	57 ECO	43 1056	100 1624	40.6	710	710	5	177	200	3311	82.8
UNC Opponents	40 40	8000		993-2385	.416	224-685 308-850	.362	617-826 505-725	.747 .697	568 451	829	1280	32.0	718 734	712 434	431 511	177 122	269 225	2801	70.0
2016-17																				
Overall: 33-7, ACC	: 14-4 (1	st), NC	AA Chai	mpions, No. 5	in med	ia and No. 1	in coacl	nes' polls												
Player	GP-GS	MIN	AVE	FG	FG%	3FG	3FG%	FT	FT%	OFF	DEF	REB	AVG	PF	Α	TO	BL	ST	PTS	AVG
Jackson, Justin	40-39 38-37	1280 1155		264-596 182-427	.443	105-284 88-230	.370	98-131 106-137	.748 .774	58 16	128 102	186 118	4.7 3.1	55 84	113 138	68 72	<u>9</u> 5	31 53	731 558	18.3
Berry II, Joel Meeks, Kennedy	40-40	973	24.3	206-371	.555	0-0	.383	89-143	.622	152	226	378	9.5	94	41	48	47	38	501	12.5
Hicks, Isaiah	39-39	907	23.3	174-302	.576	0-0	-	113-145	.779	72	141	213	5.5	119	55	64	29	16	461	11.8
Bradley, Tony	38-0	555		102-178	.573	0-0	238	65-105	.619	98 34	97	195	5.1	69 40	23 56	25 30	<u>22</u> 8	10 23	269	7.1
Williams, Kenny Pinson, Theo	26-22 21-13	617 500	23.7	58-139 43-113	.417	27-80 9-38	.338	19-30 33-47	.633 .702	28	52 69	<u>86</u> 97	3.3 4.6	37	77	30	4	18	162 128	6.2
Maye, Luke	35-1	497	14.2	78-163	.479	16-40	.400	22-38	.579	58	80	138	3.9	63	41	30	7	15	194	5.5
Britt, Nate	40-7	760	19.0	64-181	.354	26-78 7-30	.333	27-37	.730 .667	11 11	62	73 43	1.8 1.2	71 31	94 28	37 14	2	41 9	181 69	4.5 1.9
Robinson, Brando Woods, Seventh	40-0	281 309	7.8 7.7	22-64 17-60	.283	2-11	.233	18-27 25-41	.610	6	32 49	55	1.4	28	<u> </u>	42	2	21	61	1.5
White, Stilman	27-1	97	3.6	10-20	.500	2-4	.500	16-18	.889	5	6	11	0.4	9	5	3	0	3	38	1.4
Rush, Shea	20-0	33	1.7	4-14	.286	1-3	.333	6-12	.500	1	3	4	0.2	4	0	2	1	3	15	0.8
Coker, Kanler Rohlman, Aaron	21-1	28 33	1.3	2-4 0-1	.500	0-0 0-0		5-5 0-0	1.000	2 1	2 12	13	0.2	6 1	1	1 1	0	1 1	9	0.4
Team	200		1./	01	.000	0 0		0 0		77	58	135	0.7	1		5				0.0
UNC	40	8025		1226-2633	.466	283-798	.355	642-916	.701	630	1119	1749	43.7	712	722	473	139	283	3377	84.4
Opponents	40	8025							725	207			21 /	702	4E0					
				982-2377	.413	319-939	.340	541-746	.725	367	890	1257	31.4	782	458	544	177	249	2824	70.6
2017-18	0 11 7		4) NOA							367	890	1257	31.4	782	458	544	177	249	2824	70.6
Overall: 26-11, AC		(Tied 3r		A 2nd Round,	, No. 10	in media aı	nd No. 14	in coaches	' polls											
Overall: 26-11, AC	GP-GS	(Tied 3r MIN 1193	AVE 33.1	A 2nd Round, FG 208-525		in media ar 3FG 93-270	nd No. 14 3FG% .344		' polls FT% .893	0FF 20	DEF 107	REB 127	AVG 3.5	PF 58	458 A 116	T0 68	BL 12	ST 42	PTS 617	AVG 17.1
Overall: 26-11, AC Player Berry II, Joel Maye, Luke	GP-GS 36-36 37-37	(Tied 3r MIN 1193 1193	33.1 32.2	AA 2nd Round, FG 208-525 251-516	, No. 10 FG% .396 .486	in media ai 3FG 93-270 50-116	nd No. 14 3FG% .344 .431	in coaches FT 108-121 73-117	' polls FT% .893	OFF 20 113	DEF 107 260	REB 127 373	AVG 3.5 10.1	PF 58 92	A 116 88	T0 68 69	BL 12 38	ST 42 36	PTS 617 625	AVG 17.1 16.9
Overall: 26-11, AC Player Berry II, Joel Maye, Luke Johnson, Cameron	GP-GS 36-36 37-37 26-20	(Tied 3r MIN 1193 1193 762	33.1 32.2 29.3	AA 2nd Round, FG 208-525 251-516 113-265	, No. 10 FG% .396 .486 .426	in media ai 3FG 93-270 50-116 47-138	nd No. 14 3FG% .344 .431 .341	in coaches FT 108-121 73-117 50-59	' polls FT% .893 .624 .847	OFF 20 113 44	DEF 107 260 78	REB 127 373 122	AVG 3.5 10.1 4.7	PF 58 92 45	A 116 88 60	T0 68 69 27	BL 12 38 5	ST 42 36 18	PTS 617 625 323	AVG 17.1 16.9 12.4
Overall: 26-11, AC Player Berry II, Joel Maye, Luke Johnson, Cameron Williams, Kenny	GP-GS 36-36 37-37 26-20 37-36 37-37	(Tied 3r MIN 1193 1193 762 1149 1100	33.1 32.2 29.3 31.1 29.7	A 2nd Round, FG 208-525 251-516 113-265 156-321 130-275	, No. 10 FG% .396 .486 .426 .486	in media ar 3FG 93-270 50-116 47-138 72-179 12-53	nd No. 14 3FG% .344 .431	in coaches FT 108-121 73-117 50-59 38-54 108-132	' polls FT% .893 .624 .847 .704	0FF 20 113 44 39 55	DEF 107 260 78 97 185	REB 127 373 122 136 240	AVG 3.5 10.1 4.7 3.7 6.5	PF 58 92 45 69 84	A 116 88 60 88 187	T0 68 69 27 40 89	BL 12 38 5 18 20	\$T 42 36 18 38 40	PTS 617 625 323 422 380	AVG 17.1 16.9 12.4 11.4 10.3
Overall: 26-11, AC Player Berry II, Joel Maye, Luke Johnson, Cameron Williams, Kenny Pinson, Theo Manley, Sterling	GP-GS 36-36 37-37 26-20 37-36 37-37 37-0	(Tied 3r MIN 1193 1193 762 1149 1100 369	33.1 32.2 29.3 31.1 29.7 10.0	AA 2nd Round, FG 208-525 251-516 113-265 156-321 130-275 73-129	, No. 10 FG% .396 .486 .426 .486 .473	in media al 3FG 93-270 50-116 47-138 72-179 12-53 0-0	nd No. 14 3FG% .344 .431 .341 .402 .226	l in coaches FT 108-121 73-117 50-59 38-54 108-132 54-78	' polls FT% .893 .624 .847 .704 .818	0FF 20 113 44 39 55 49	DEF 107 260 78 97 185 84	REB 127 373 122 136 240 133	AVG 3.5 10.1 4.7 3.7 6.5 3.6	PF 58 92 45 69 84 44	116 88 60 88 187	T0 68 69 27 40 89 32	BL 12 38 5 18 20 24	\$T 42 36 18 38 40 2	PTS 617 625 323 422 380 200	AVG 17.1 16.9 12.4 11.4 10.3 5.4
Overall: 26-11, AC Player Berry II, Joel Maye, Luke Johnson, Cameron Williams, Kenny Pinson, Theo Manley, Sterling Brooks, Garrison	GP-GS 36-36 37-37 26-20 37-36 37-37 37-0 37-16	(Tied 3r MIN 1193 1193 762 1149 1100 369 540	33.1 32.2 29.3 31.1 29.7 10.0 14.6	208-525 251-516 113-265 156-321 130-275 73-129 65-123	, No. 10 FG% .396 .486 .426 .486 .473 .566	in media al 3FG 93-270 50-116 47-138 72-179 12-53 0-0 0-0	nd No. 14 3FG% .344 .431 .341 .402 .226	Fin coaches FT 108-121 73-117 50-59 38-54 108-132 54-78 37-63	' polls FT% .893 .624 .847 .704 .818 .692 .587	0FF 20 113 44 39 55 49	DEF 107 260 78 97 185 84 67	REB 127 373 122 136 240 133 128	AVG 3.5 10.1 4.7 3.7 6.5 3.6 3.5	PF 58 92 45 69 84 44 68	A 116 88 60 88 187 11 20	T0 68 69 27 40 89 32 33	BL 12 38 5 18 20 24	\$T 42 36 18 38 40 2	PTS 617 625 323 422 380 200 167	AVG 17.1 16.9 12.4 11.4 10.3 5.4 4.5
Overall: 26-11, ACP layer Berry II, Joel Maye, Luke Johnson, Cameron Williams, Kenny Pinson, Theo Manley, Sterling Brooks, Garrison Felton, Jalek Platek, Andrew	GP-GS 36-36 37-37 26-20 37-36 37-37 37-0 37-16 22-1 35-0	(Tied 3r MIN 1193 1193 762 1149 1100 369 540 213 264	33.1 32.2 29.3 31.1 29.7 10.0 14.6 9.7 7.5	208-525 251-516 113-265 156-321 130-275 73-129 65-123 24-62 27-55	, No. 10 FG% .396 .486 .426 .486 .473 .566 .528 .387	93-270 50-116 47-138 72-179 12-53 0-0 0-0 11-35 10-27	nd No. 14 3FG% .344 .431 .341 .402 .226314 .370	Fin coaches FT 108-121 73-117 50-59 38-54 108-132 54-78 37-63 4-6 7-10	'polls FT% .893 .624 .847 .704 .818 .692 .587 .667	0FF 20 113 44 39 55 49 61 2	DEF 107 260 78 97 185 84 67 18	REB 127 373 122 136 240 133 128 20 39.	AVG 3.5 10.1 4.7 3.7 6.5 3.6 3.5 0.9	PF 58 92 45 69 84 44 68 11 21	A 116 88 60 88 187 11 20 35 18	T0 68 69 27 40 89 32 33 24 10	BL 12 38 5 18 20 24 11 2	\$T 42 36 18 38 40 2 11 8	PTS 617 625 323 422 380 200 167 63 71	AVG 17.1 16.9 12.4 11.4 10.3 5.4 4.5 2.9 2.0
Overall: 26-11, AC Player Berry II, Joel Maye, Luke Johnson, Cameron Williams, Kenny Pinson, Theo Manley, Sterling Brooks, Garrison Felton, Jalek Platek, Andrew Robinson, Brando	GP-GS 36-36 37-37 26-20 37-36 37-37 37-0 37-16 22-1 35-0 on 35-0	(Tied 3r MIN 1193 1193 762 1149 1100 369 540 213 264 302	33.1 32.2 29.3 31.1 29.7 10.0 14.6 9.7 7.5 8.6	A 2nd Round, FG 208-525 251-516 113-265 156-321 130-275 73-129 65-123 24-62 27-55 21-56	, No. 10 FG% .396 .486 .426 .486 .473 .566 .528 .387 .491	in media at 3FG 93-270 50-116 47-138 72-179 12-53 0-0 0-0 11-35 10-27 9-23	nd No. 14 3FG% .344 .431 .402 .226314 .370 .391	108-121 73-117 50-59 38-54 108-132 54-78 37-63 4-6 7-10	' polls FT% .893 .624 .847 .704 .818 .692 .587 .667 .700	0FF 20 113 44 39 55 49 61 2 15	DEF 107 260 78 97 185 84 67 18 24	REB 127 373 122 136 240 133 128 20 39.	AVG 3.5 10.1 4.7 3.7 6.5 3.6 3.5 0.9 1.1	PF 58 92 45 69 84 44 68 11 21 45	A 116 88 60 88 187 11 20 35 18 22	T0 68 69 27 40 89 32 33 24 10	BL 12 38 5 18 20 24 11 2	\$T 42 36 18 38 40 2 11 8 3	PTS 617 625 323 422 380 200 167 63 71 61	AVG 17.1 16.9 12.4 11.4 10.3 5.4 4.5 2.9 2.0 1.7
Overall: 26-11, AC Player Berry II, Joel Maye, Luke Johnson, Cameron Williams, Kenny Pinson, Theo Manley, Sterling Brooks, Garrison Felton, Jalek Robinson, Brandd Huffman, Brando	GP-GS 36-36 37-37 26-20 37-36 37-0 37-16 22-1 35-0 on 35-0 n 29-0	(Tied 3r MIN 1193 1193 762 1149 1100 369 540 213 264 302 98	33.1 32.2 29.3 31.1 29.7 10.0 14.6 9.7 7.5 8.6 3.4	208-525 251-516 113-265 156-321 130-275 73-129 65-123 24-62 27-55 21-56 19-35	, No. 10 FG% .396 .486 .426 .486 .473 .566 .528 .387 .491 .375	in media al 3FG 93-270 50-116 47-138 72-179 12-53 0-0 0-0 11-35 10-27 9-23 0-0	nd No. 14 3FG% .344 .431 .402 .226	108-121 73-117 50-59 38-54 108-132 54-78 37-63 4-6 7-10 10-14 9-16	' polls FT% .893 .624 .847 .704 .818 .692 .587 .667 .700 .714	0FF 20 113 44 39 55 49 61 2 15 20	DEF 107 260 78 97 185 84 67 18 24 28	REB 127 373 122 136 240 133 128 20 39. 48 41	AVG 3.5 10.1 4.7 3.7 6.5 3.6 3.5 0.9 1.1 1.4	PF 58 92 45 69 84 44 68 11 21 45 18	A 116 88 60 88 187 11 20 35 18 22	70 68 69 27 40 89 32 33 24 10 16	BL 12 38 5 18 20 24 11 2 5 8	\$T 42 36 18 38 40 2 11 8 3 6	PTS 617 625 323 422 380 200 167 63 71 61 47	AVG 17.1 16.9 12.4 11.4 10.3 5.4 4.5 2.9 2.0 1.7 1.6
Overall: 26-11, ACP Player Berry II, Joel Maye, Luke Johnson, Cameron Williams, Kenny Pinson, Theo Manley, Sterling Brooks, Garrison Felton, Jalek Platek, Andrew Robinson, Brando Huffman, Brando Woods, Seventh	GP-GS 36-36 37-37 26-20 37-36 37-37 37-0 37-16 22-1 35-0 on 35-0	(Tied 3r MIN 1193 1193 762 1149 1100 369 540 213 264 302	33.1 32.2 29.3 31.1 29.7 10.0 14.6 9.7 7.5 8.6	208-525 251-516 113-265 156-321 130-275 73-129 65-123 24-62 27-55 21-56 19-35 9-30 3-12	, No. 10 FG% .396 .486 .426 .486 .528 .387 .491 .375 .543 .300 .250	in media at 3FG 93-270 50-116 47-138 72-179 12-53 0-0 0-0 11-35 10-27 9-23	nd No. 14 3FG% .344 .431 .402 .226314 .370 .391	108-121 73-117 50-59 38-54 108-132 54-78 37-63 4-6 7-10	' polls FT% .893 .624 .847 .704 .818 .692 .587 .667 .700	0FF 20 113 44 39 55 49 61 2 15 20 17 1	DEF 107 260 78 97 185 84 67 18 24 28 24 13	REB 127 373 122 136 240 133 128 20 39.	AVG 3.5 10.1 4.7 3.7 6.5 3.6 3.5 0.9 1.1	PF 58 92 45 69 84 44 68 11 21 45 18 21 6	A 116 88 60 88 187 11 20 35 18 22 1 20 2	T0 68 69 27 40 89 32 33 24 10	BL 12 38 5 18 20 24 11 2	\$T 42 36 18 38 40 2 11 8 3	PTS 617 625 323 422 380 200 167 63 71 61	AVG 17.1 16.9 12.4 11.4 10.3 5.4 4.5 2.9 2.0 1.7
Overall: 26-11, AC Player Berry II, Joel Maye, Luke Johnson, Cameron Williams, Kenny Pinson, Theo Manley, Sterling Brooks, Garrison Felton, Jalek Platek, Andrew Robinson, Brando Huffman, Brando Woods, Seventh Rush, Shea Rohlman, Aaron	GP-GS 36-36 37-37 26-20 37-36 37-37 37-0 37-16 22-1 35-0 on 35-0 n 29-0 20-0 20-0 21-1	(Tied 3r MIN 1193 1193 762 1149 1100 369 540 213 264 302 98 140 29 30	33.1 32.2 29.3 31.1 29.7 10.0 14.6 9.7 7.5 8.6 3.4 7.0 1.5	A 2nd Round, FG 208-525 251-516 113-265 156-321 130-275 73-129 65-123 24-62 27-55 21-56 19-35 9-30 3-12	, No. 10 FG% .396 .486 .426 .473 .566 .528 .387 .491 .375 .543 .300 .250	in media at 3FG 93-270 50-116 47-138 72-179 12-53 0-0 0-0 11-35 10-27 9-23 0-0 0-4 1-3 0-0	nd No. 14 3FG% .344 .431 .341 .402 .226 - .314 .370 .391 - .000 .333	108-121 73-117 50-59 38-54 108-132 54-78 37-63 4-6 7-10 10-14 9-16 4-5 0-0	'polls FT% .893 .624 .847 .704 .818 .692 .587 .700 .714 .563 .800	0FF 20 113 44 39 55 49 61 2 15 20 17 1	DEF 107 260 78 97 185 84 67 18 24 28 24 13 4	REB 127 373 122 136 240 133 128 20 39. 48 41 14 6	AVG 3.5 10.1 4.7 3.7 6.5 3.6 3.5 0.9 1.1 1.4 0.7 0.3	PF 58 92 45 69 84 44 68 11 21 45 18 21 6 2	116 88 60 88 187 11 20 35 18 22 1 20 2	70 68 69 27 40 89 32 33 24 10 16 12 12 6	BL 12 38 5 18 20 24 11 2 2 5 8 1 3 0	\$T 42 36 18 38 40 2 11 8 3 6 0 6	PTS 617 625 323 422 380 200 167 63 71 61 47 22 7 6	AVG 17.1 16.9 12.4 11.4 10.3 5.4 4.5 2.9 2.0 1.7 1.6 1.1 0.4
Overall: 26-11, AC Player Berry II, Joel Maye, Luke Johnson, Cameron Williams, Kenny Pinson, Theo Manley, Sterling Brooks, Garrison Felton, Jalek Platek, Andrew Robinson, Brando Huffman, Brando Woods, Seventh Rush, Shea Rohlman, Aaron Miller, Walker	GP-GS 36-36 37-37 26-20 37-36 37-36 37-16 22-1 35-0 on 35-0 n 29-0 20-0 20-0 21-1 20-0	(Tied 3r MIN 1193 1193 762 1149 1100 369 540 213 264 302 98 140 29 30	33.1 32.2 29.3 31.1 29.7 10.0 14.6 9.7 7.5 8.6 3.4 7.0 1.5	A 2nd Round, FG 208-525 251-516 113-265 156-321 130-275 73-129 65-123 24-62 27-55 21-56 19-35 9-30 3-12 3-3 2-7	, No. 10 FG% .396 .486 .426 .486 .473 .566 .528 .387 .491 .375 .543 .300 .250 1.000	in media al 3FG 93-270 50-116 47-138 72-179 12-53 0-0 0-0 11-35 10-27 9-23 0-0 0-4 1-3 0-0 0-0	nd No. 14 3FG% .344 .431 .341 .402 .226314 .370 .391000 .333	108-121 73-117 50-59 38-54 108-132 54-78 37-63 4-6 7-10 10-14 9-16 4-5 0-0 0-1	'polls FT% .893 .624 .847 .704 .818 .692 .587 .700 .714 .563 .800 .	0FF 20 113 44 39 55 49 61 2 15 20 17 1 2	DEF 107 260 78 97 185 84 67 18 24 28 24 13 4 7	REB 127 373 122 136 240 133 128 20 39. 48 41 14	AVG 3.5 10.1 4.7 3.7 6.5 3.6 0.9 1.1 1.4 1.4 0.7 0.3 0.4	PF 58 92 45 69 84 44 68 11 21 45 18 21 6 2 3	A 116 88 60 88 187 11 20 35 18 22 1 20 2	70 68 69 27 40 89 32 33 24 10 16 12 12 6	BL 12 38 5 18 20 24 11 2 2 5 8 1 3	\$T 42 36 18 38 40 2 11 8 3 6 0 6 3	PTS 617 625 323 422 380 200 167 63 71 61 47 22 7 6 5	AVG 17.1 16.9 12.4 11.4 10.3 5.4 4.5 2.0 1.7 1.6 1.1 0.3 0.3
Overall: 26-11, AC Player Berry II, Joel Maye, Luke Johnson, Cameron Williams, Kenny Pinson, Theo Manley, Sterling Brooks, Garrison Felton, Jalek Platek, Andrew Robinson, Brando Huffman, Brando Woods, Seventh Rush, Shea Rohlman, Aaron Miller, Walker Ma, Kane	GP-GS 36-36 37-37 26-20 37-36 37-16 22-1 35-0 on 35-0 n 29-0 20-0 20-0 21-1 20-0	(Tied 3r MIN 1193 1193 762 1149 1100 369 540 213 264 302 98 140 29 30	33.1 32.2 29.3 31.1 29.7 10.0 14.6 9.7 7.5 8.6 3.4 7.0 1.5	A 2nd Round, FG 208-525 251-516 113-265 156-321 130-275 73-129 65-123 24-62 27-55 21-56 19-35 9-30 3-12 3-3 2-7	, No. 10 FG% .396 .486 .426 .473 .566 .528 .387 .491 .375 .543 .300 .250 1.000 .286 .333	93-270 50-116 47-138 72-179 12-53 0-0 0-0 11-35 10-27 9-23 0-0 0-4 1-3 0-0 0-0	nd No. 14 3FG% .344 .431 .341 .402 .226314 .370 .391000 .333	108-121 73-117 50-59 38-54 108-132 54-78 37-63 4-6 7-10 10-14 9-16 4-5 0-0 0-1 1-1	'polls FT% .893 .624 .847 .704 .818 .692 .587 .667 .700 .714 .563 .800 -	0FF 20 113 444 39 55 49 61 2 15 20 17 1 2 2 2 1 0	DEF 107 260 78 97 185 84 67 18 24 28 24 13 4 7 6 1	REB 127 373 122 136 240 133 128 20 39. 48 41 14 6	AVG 3.5 10.1 4.7 6.5 3.6 3.5 0.9 1.1 1.4 0.7 0.3 0.4 0.1	PF 58 92 45 69 84 44 68 11 21 45 18 21 6 2 3 0	116 88 60 88 187 11 20 35 18 22 1 20 2 2	70 68 69 27 40 89 32 33 24 10 16 12 12 6 2	BL 12 38 5 18 20 24 11 2 5 8 1 3 0 0 2 0	\$T 42 36 18 38 40 2 11 8 3 6 0 6 3 0 0	PTS 617 625 323 422 380 200 167 63 71 61 47 22 7 6 5 2	AVG 17.1 16.9 12.4 11.3 5.4 4.5 2.9 2.0 1.7 1.6 1.1 0.4 0.3 0.3
Overall: 26-11, AC Player Berry II, Joel Maye, Luke Johnson, Cameron Williams, Kenny Pinson, Theo Manley, Sterling Brooks, Garrison Felton, Jalek Platek, Andrew Robinson, Brandd Woods, Seventh Rush, Shea Rohlman, Aaron Miller, Walker Ma, Kane Team UNC	GP-GS 36-36 37-37 26-20 37-36 37-37 37-10 22-1 35-0 on 35-0 n 29-0 20-0 21-1 20-0 12-1	(Tied 3r MIN 1193 1193 762 1149 1100 369 540 213 264 302 98 140 29 30 29	33.1 32.2 29.3 31.1 29.7 10.0 14.6 9.7 7.5 8.6 3.4 7.0 1.5	A 2nd Round, FG 208-525 251-516 113-265 156-321 130-275 73-129 65-123 24-62 27-55 21-56 19-35 9-30 3-12 3-3 2-7 1-3	, No. 10 FG% .396 .486 .426 .473 .566 .528 .387 .491 .375 .543 .300 .250 1.000 .286 .333	in media at 3FG 93-270 50-116 47-138 72-179 12-53 0-0 0-0 11-35 10-27 9-23 0-0 0-4 1-3 0-0 0-0 0-1 305-849	nd No. 14 3F6% .344 .431 .341 .402 .226000 .333000 .359	108-121 73-117 50-59 38-54 108-132 54-78 37-63 4-6 7-10 10-14 9-16 4-5 0-0 0-1 1-1 0-0	, polls FT% .893 .624 .847 .704 .818 .692 .587 .667 .700 .714 .563 .800 - .000 1.000	0FF 20 113 44 39 55 49 61 2 15 20 17 1 2 2 2 1 5 5 5 5 7 7 7 7 7 7 7 7	DEF 107 260 78 97 185 84 67 18 24 28 24 13 4 7 6 156	REB 127 373 122 136 240 133 128 20 39. 48 41 14 6 9 7	AVG 3.5 10.1 4.7 3.7 6.5 3.6 3.5 0.9 1.1 1.4 1.4 0.7 0.3 0.4 0.4	PF 58 92 45 69 84 44 68 11 21 45 18 21 6 2 3 0	116 88 60 88 187 11 20 35 18 22 2 2 4 0	70 68 69 27 40 89 32 33 24 10 16 12 12 6 2	BL 12 38 5 18 20 24 11 2 5 8 1 3 0 0 2 0 151	\$T 42 36 18 38 40 2 11 8 3 6 0 6 3 0 0	PTS 617 625 323 422 380 200 167 63 71 61 47 22 7 6 5	AVG 17.1 16.9 12.4 11.4 10.3 5.4 4.5 2.9 2.0 1.7 1.6 1.1 0.4 0.3 0.3 0.2
Overall: 26-11, ACP layer Berry II, Joel Maye, Luke Johnson, Cameron Williams, Kenny Pinson, Theo Manley, Sterling Brooks, Garrison Felton, Jalek Platek, Andrew Robinson, Brando Huffman, Brando Woods, Seventh Rush, Shea Rohlman, Aaron Miller, Walker Ma, Kane Junc Dopponents	GP-GS 36-36 37-37 26-20 37-36 37-37 37-10 22-1 35-0 on 35-0 n 29-0 20-0 21-1 20-0 12-1	(Tied 3r MIN 1193 1193 762 1149 1100 369 540 213 264 302 98 140 29 30	33.1 32.2 29.3 31.1 29.7 10.0 14.6 9.7 7.5 8.6 3.4 7.0 1.5	A 2nd Round, FG 208-525 251-516 113-265 156-321 130-275 73-129 65-123 24-62 27-55 21-56 19-35 9-30 3-12 3-3 2-7	, No. 10 FG% .396 .486 .426 .473 .566 .528 .387 .491 .375 .543 .300 .250 1.000 .286 .333	93-270 50-116 47-138 72-179 12-53 0-0 0-0 11-35 10-27 9-23 0-0 0-4 1-3 0-0 0-0	nd No. 14 3FG% .344 .431 .341 .402 .226314 .370 .391000 .333	108-121 73-117 50-59 38-54 108-132 54-78 37-63 4-6 7-10 10-14 9-16 4-5 0-0 0-1 1-1	'polls FT% .893 .624 .847 .704 .818 .692 .587 .667 .700 .714 .563 .800 -	0FF 20 113 444 39 55 49 61 2 15 20 17 1 2 2 2 1 0	DEF 107 260 78 97 185 84 67 18 24 28 24 13 4 7 6 1	REB 127 373 122 136 240 133 128 20 39. 48 41 14 6	AVG 3.5 10.1 4.7 6.5 3.6 3.5 0.9 1.1 1.4 0.7 0.3 0.4 0.1	PF 58 92 45 69 84 44 68 11 21 45 18 21 6 2 3 0	116 88 60 88 187 11 20 35 18 22 1 20 2 2	70 68 69 27 40 89 32 33 24 10 16 12 12 6 2	BL 12 38 5 18 20 24 11 2 5 8 1 3 0 0 2 0 151	\$T 42 36 18 38 40 2 11 8 3 6 0 6 3 0 0	PTS 617 625 323 422 380 200 167 63 71 61 47 22 7 6 5 2	AVG 17.1 16.9 12.4 11.3 5.4 4.5 2.9 2.0 1.7 1.6 1.1 0.4 0.3 0.3
Overall: 26-11, ACP layer Berry II, Joel Maye, Luke Johnson, Cameron Williams, Kenny Pinson, Theo Manley, Sterling Brooks, Garrison Felton, Jalek Platek, Andrew Robinson, Brandc Huffman, Brandc Woods, Seventh Rush, Shea Rohlman, Aaron Miller, Walker Ma, Kane Team UNC Dipponents 2018-19	GP-GS 36-36 37-37 26-20 37-36 37-36 37-16 22-1 35-0 on 35-0 n 29-0 20-0 20-0 21-1 20-0 12-1	(Tied 3r MIN 1193 1193 762 1149 1100 369 540 213 264 302 98 140 29 30 7425 7425	AVE 33.1 32.2 29.3 31.1 29.7 10.0 14.6 9.7 7.5 8.6 3.4 7.0 1.5 1.1	A 2nd Round, FG 208-525 251-516 113-265 156-321 130-275 73-129 65-123 24-62 27-55 21-56 19-35 9-30 3-12 3-3 2-7 1-3	, No. 10 FG% .396 .486 .426 .473 .566 .528 .387 .491 .375 .543 .300 .250 1.000 .286 .333	in media al 3FG 93-270 50-116 47-138 72-179 12-53 0-0 0-0 11-35 10-27 9-23 0-0 0-4 1-3 0-0 0-0 0-1 305-849 357-940	nd No. 14 3FG% .344 .431 .341 .402 .226	108-121 73-117 50-59 38-54 108-132 54-78 37-63 4-6 7-10 10-14 9-16 4-5 0-0 0-1 1-1 1-1 0-0	'polls FT% .893 .624 .847 .704 .818 .692 .587 .667 .700 .714 .563 .800	0FF 20 113 44 39 55 49 61 2 15 20 17 1 2 2 2 1 5 5 5 5 7 7 7 7 7 7 7 7	DEF 107 260 78 97 185 84 67 18 24 28 24 13 4 7 6 156	REB 127 373 122 136 240 133 128 20 39. 48 41 14 6 9 7	AVG 3.5 10.1 4.7 3.7 6.5 3.6 3.5 0.9 1.1 1.4 1.4 0.7 0.3 0.4 0.4	PF 58 92 45 69 84 44 68 11 21 45 18 21 6 2 3 0	116 88 60 88 187 11 20 35 18 22 2 2 4 0	70 68 69 27 40 89 32 33 24 10 16 12 12 6 2	BL 12 38 5 18 20 24 11 2 5 8 1 3 0 0 2 0 151	\$T 42 36 18 38 40 2 11 8 3 6 0 6 3 0 0	PTS 617 625 323 422 380 200 167 63 71 61 47 22 7 6 5	AVG 17.1 16.9 12.4 11.4 10.3 5.4 4.5 2.9 2.0 1.7 1.6 1.1 0.4 0.3 0.3 0.2
Overall: 26-11, ACP layer Berry II, Joel Maye, Luke Johnson, Cameron Williams, Kenny Pinson, Theo Manley, Sterling Brooks, Garrison Felton, Jalek Platek, Andrew Robinson, Brando Woods, Seventh Rush, Shea Rohlman, Aaron Miller, Walker Ma, Kane Team UNC Opponents 2018-19 Overall: 29-7, ACC	GP-GS 36-36 37-37 26-20 37-36 37-36 37-16 22-1 35-0 on 35-0 n 29-0 20-0 20-0 21-1 20-0 12-1	(Tied 3r MIN 1193 1193 762 1149 1100 369 540 213 264 302 98 140 29 30 29 13	32.1 32.2 29.3 31.1 29.7 10.0 14.6 9.7 7.5 8.6 3.4 7.0 1.5 1.4	A 2nd Round,	, No. 10 FG% .396 .486 .426 .486 .473 .566 .528 .387 .491 .375 .543 .300 .250 1.000 .286 .333	93-270 50-116 47-138 72-179 12-53 0-0 0-0 11-35 10-27 9-23 0-0 0-4 1-3 0-0 0-0 0-1 305-849 357-940	nd No. 14 3F6% .344 .431 .341 .402 .226314 .370 .391000 .333000 .359 .380	108-121 73-117 50-59 38-54 108-132 54-78 37-63 4-6 7-10 10-14 9-16 4-5 0-0 0-1 1-1 0-0	, polls FT% .893 .624 .847 .704 .818 .692 .587 .700 .714 .563 .800 .000 1.000	0FF 20 113 44 39 55 49 61 2 15 20 17 1 2 2 1 3 3 3 3 5 5 5 5 5 5 5 5 7 7 7 7 7 7 7 7	DEF 107 260 78 97 185 84 67 18 24 28 24 13 4 7 6 1059 854	REB 127 373 122 136 240 133 128 20 39. 48 41 14 6 9 7 1 126 1570 1216	AVG 3.5 10.1 4.7 3.7 6.5 3.6 3.5 0.9 1.1 1.4 1.4 0.7 0.3 0.4 0.4 0.1	PF 58 92 45 69 84 44 45 11 21 45 18 21 6 2 3 0 587 658	116 88 60 88 187 11 20 35 18 22 1 20 2 2 4 0	T0 68 69 27 40 89 32 33 24 10 16 12 12 1 0 4 445 433	BL 12 38 5 18 20 24 11 2 2 5 8 1 3 0 2 2 0 151 176	\$T 42 36 18 38 40 2 11 8 3 6 0 0 0 0 0	PTS 617 625 323 422 380 200 167 63 71 61 47 22 7 6 5 2	AVG 17.1 16.9 12.4 11.4 10.3 5.4 4.5 2.9 2.0 1.7 1.6 1.1 0.4 0.3 0.3 0.2 81.6 73.3
Overall: 26-11, ACP Player Berry II, Joel Maye, Luke Johnson, Cameron Williams, Kenny Pinson, Theo Manley, Sterling Brooks, Garrison Felton, Jalek Platek, Andrew Robinson, Brando Huffman, Brando Woods, Seventh Rush, Shea Rohlman, Aaron Miller, Walker Ma, Kane Team UNC Opponents 2018-19 Overall: 29-7, ACC Player Johnson, Camero	GP-GS 36-36 37-37 26-20 37-36 37-37 37-0 37-10 22-1 35-0 n 29-0 20-0 21-1 20-0 12-1 37 37 GP-GS n 36-36	(Tied 3r MIN 1193 1193 762 1149 1100 369 540 213 264 302 98 140 29 30 29 13 7425 7425	33.1 32.2 29.3 31.1 29.7 10.0 14.6 3.4 7.0 1.5 1.1	A 2nd Round, FG 208-525 251-516 113-265 156-321 130-275 73-129 65-123 24-62 27-55 21-56 19-35 9-30 3-12 3-3 2-7 1-3 1105-2417 972-2297 Sweet 16, No FG 211-417	, No. 10 FG% .396 .486 .426 .473 .566 .528 .387 .491 .375 .543 .300 .250 .250 .286 .333 .457 .423	93-270 50-116 47-138 72-179 12-53 0-0 0-0 11-35 10-27 9-23 0-0 0-4 1-3 0-0 0-0 0-1 305-849 357-940	nd No. 14 3FG% .344 .431 .341 .402 .226314 .370 .391000 .333000 .359 .380 0. 9 in cc 3FG% .457	108-121 73-117 50-59 38-54 108-132 54-78 37-63 4-6 7-10 10-14 9-16 4-5 0-0 0-1 1-1 0-0 503-677 410-597	, polls FT% .893 .624 .847 .704 .818 .692 .587 .667 .700 .714 .563 .800 .000 1.000 .743 .687	0FF 20 113 44 39 55 49 61 2 15 20 17 1 2 2 1 3 3 3 3 49 61 2 5 5 5 5 5 5 5 6 1 7 7 7 7 7 7 7 7 7 7 7 7 7 7 7 7 7 7	DEF 107 260 78 97 185 84 67 18 24 24 13 4 7 6 1059 854	REB 127 373 122 136 240 133 128 20 39. 48 41 14 6 9 7 1 1216	AVG 3.5 10.1 4.7 3.7 6.5 3.6 3.5 0.9 1.1 1.4 0.7 0.3 0.4 0.1 42.4 32.9	PF 58 92 45 69 84 44 68 11 21 45 18 21 6 2 3 0	116 88 60 88 187 11 20 35 18 22 1 20 2 4 0	T0 68 69 27 40 32 33 32 44 10 6 12 12 12 6 445 433	BL 12 38 5 18 20 24 11 2 2 5 8 1 3 0 2 2 0	\$T 42 36 18 38 40 2 11 8 3 6 0 0 0 0 0 0	PTS 617 625 323 422 380 200 167 63 71 61 47 22 7 6 5 2 2 3018 2711 PTS 608	AVG 17.1 16.9 12.4 11.4 10.3 5.4 4.5 2.0 1.7 1.6 1.1 0.3 0.3 0.2 81.6 73.3
Overall: 26-11, ACP Player Berry II, Joel Maye, Luke Johnson, Cameron Williams, Kenny Pinson, Theo Manley, Sterling Brooks, Garrison Felton, Jalek Platek, Andrew Robinson, Brando Huffman, Brando Woods, Seventh Rush, Shea Rohlman, Aaron Miller, Walker Ma, Kane Team UNC Opponents 2018-19 Overall: 29-7, ACC Player Johnson, Camero White, Coby	GP-GS 36-36 37-37 26-20 37-36 37-37 37-0 37-16 22-1 35-0 n 29-0 20-0 20-0 21-1 20-0 12-1 37 37 37 S: 16-2 (T GP-GS n 36-36 35-35	(Tied 3r MIN 1193 1193 762 1149 1100 369 540 213 264 302 98 140 29 30 29 13 7425 7425	33.1.1 32.2 29.3 31.1 29.7 10.0 9.7 7.5 8.6 3.4 7.0 1.5 1.1	A 2nd Round, FG 208-525 251-516 113-265 156-321 130-275 73-129 65-123 24-62 27-55 21-56 19-35 9-30 3-12 3-3 2-7 1-3 1105-2417 972-2297 Sweet 16, N FG 211-417 188-445	, No. 10 FG% .396 .486 .426 .473 .566 .528 .387 .491 .375 .543 .300 .250 1.000 .286 .333 .457 .423	93-270 50-116 47-138 72-179 12-53 0-0 0-0 11-35 10-27 9-23 0-0 0-4 1-3 0-0 0-0 0-1 305-849 357-940	nd No. 14 3FG% .344 .431 .341 .402 .226	108-121 73-117 50-59 108-132 54-78 37-63 4-6 7-10 10-14 9-16 4-5 0-0 0-1 1-1 0-0 503-677 410-597	'polls FT% .893 .624 .847 .704 .818 .692 .587 .667 .700 .714 .563 .800743 .687687	0FF 20 113 44 39 55 49 61 2 15 20 17 1 2 2 1 3 3 4 49 61 2 5 5 5 5 6 1 7 7 7 7 7 7 7 7 7 7 7 7 7 7 7 7 7 7	DEF 107 260 78 97 185 84 67 18 24 28 24 13 4 7 6 1059 854	REB 127 373 122 136 240 133 128 20 39. 48 41 14 6 9 7 1 126 1570 1216	AVG 3.5 10.1 4.7 3.7 6.5 3.6 3.5 0.9 1.1 1.4 0.7 0.3 0.4 0.1 42.4 32.9 AVG 5.8 3.5	PF 58 92 45 69 84 44 68 11 21 45 18 21 6 2 3 0	116 88 60 88 187 11 20 35 18 22 1 20 2 2 4 0 674 541	70 68 69 27 40 32 33 24 10 16 12 12 6 2 1 0 4 445 433	BL 12 38 5 18 20 24 11 2 2 5 8 1 3 0 2 0 151 176 BL 10 11	\$T 42 36 18 38 40 2 11 8 3 6 0 0 0 0 0 0 0 0 0 2 18 3 3 3 6 6 6 7 8 9 9 9 9 9 9 9 9 9 9 9 9 9	PTS 617 625 323 422 380 200 167 63 71 61 47 22 7 6 5 2 3018 2711 PTS 608 562	AVG 17.1 16.9 12.4 11.4 10.3 5.4 4.5 2.9 2.0 1.7 1.6 1.1 0.3 0.3 0.2 81.6 73.3
Overall: 26-11, ACP layer Berry II, Joel Maye, Luke Johnson, Cameron Williams, Kenny Pinson, Theo Manley, Sterling Brooks, Garrison Felton, Jalek Platek, Andrew Robinson, Brandc Woods, Seventh Rush, Shea Rohlman, Aaron Miller, Walker Ma, Kane Team UNC Opponents 2018-19 Overall: 29-7, ACC Player Johnson, Camero White, Coby Maye, Luke	GP-GS 36-36 37-37 26-20 37-36 37-37 37-0 37-16 22-1 35-0 on 35-0 20-0 20-0 21-1 20-0 12-1 37 37 S: 16-2 (T GP-GS n 35-35 36-36	(Tied 3r MIN 1193 1193 762 1149 1100 369 540 213 264 302 98 140 29 30 29 13 7425 7425	33.1 32.2 29.3 31.1 29.7 10.0 14.6 9.7 7.5 8.6 3.4 1.5 1.1	A 2nd Round, FG 208-525 251-516 113-265 156-321 130-275 73-129 65-123 24-62 27-55 21-56 19-35 3-12 3-3 2-7 1-3 1105-2417 972-2297 Sweet 16, N FG 211-417 188-445 198-460	, No. 10 FG% .396 .486 .426 .473 .566 .528 .387 .491 .375 .543 .300 .250 1.000 .286 .333 .457 .423	93-270 50-116 47-138 72-179 12-53 0-0 0-0 11-35 10-27 9-23 0-0 0-4 1-3 0-0 0-1 305-849 357-940 nedia and N 3FG 96-210 82-232 36-125	nd No. 14 3FG% .344 .431 .341 .402 .226314 .370 .391000 .333000 .359 .380 0. 9 in cc 3FG% .457 .353 .288	# in coaches FT 108-121 73-117 50-59 38-54 108-132 54-78 37-63 4-6 7-10 10-14 9-16 4-5 0-0 0-1 1-1 0-0 503-677 410-597 paches' polls FT 90-110 104-130 103-133	, polls FT% .893 .624 .847 .704 .818 .692 .587 .700 .714 .563 .800 .000 1.000 .743 .687	0FF 20 113 44 39 55 49 61 2 15 20 17 1 2 2 1 3 5 5 5 5 49 61 2 7 0 7 0 5 5 1 7 1 1 1 1 1 1 1 1 1 1 1 1 1 1 1 1	DEF 107 260 78 97 185 84 67 18 24 28 24 13 4 7 6 1059 854	REB 127 373 122 136 240 133 128 20 39. 48 41 14 6 9 7 1 126 1570 1216	AVG 3.5 10.1 4.7 3.7 6.5 3.6 3.5 0.9 1.1 1.4 0.7 0.3 0.4 0.1 42.4 32.9 AVG 5.8 3.5 10.5	PF 58 92 45 69 84 44 45 11 21 45 18 21 6 2 3 0 587 658 PF 53 68 93	A 116 88 60 88 187 11 20 35 18 22 1 20 2 2 4 0 674 541 A 86 143 84	70 68 69 27 40 89 32 33 24 10 16 12 12 6 2 1 0 4 445 433	BL 12 38 5 18 20 24 11 2 2 5 8 1 3 0 2 2 0	\$T 42 36 18 38 40 2 11 1 8 3 6 6 0 0 0 0 0 213 228 \$T 43 38 23	PTS 617 625 323 422 380 200 167 63 71 61 47 22 7 6 5 2 2 3018 2711 PTS 608 562 535	AVG 17.1 16.9 12.4 11.4 10.3 5.4 4.5 2.9 2.0 1.7 1.6 0.4 0.3 0.3 0.2 81.6 73.3 AVG 16.9 16.1 14.9
Overall: 26-11, ACP layer Berry II, Joel Maye, Luke Johnson, Cameron Williams, Kenny Pinson, Theo Manley, Sterling Brooks, Garrison Felton, Jalek Platek, Andrew Robinson, Brando Woods, Seventh Rush, Shea Rohlman, Aaron Miller, Walker Dopponents 2018-19 Overall: 29-7, ACC Player Johnson, Camero White, Coby Maye, Luke Little, Nassir Williams, Kenny	GP-GS 36-36 37-37 26-20 37-36 37-0 37-10 22-1 35-0 n 29-0 20-0 21-1 20-0 12-1 37 37 37 37 37 37 37 37 37 37 37 37 37	(Tied 3r MIN 1193 1193 762 1149 1100 369 540 213 264 302 98 140 29 13 7425 7425 (ied 1st) MIN 1078 999 1112 654 1080	33.1 32.2 29.3 31.1 29.7 10.0 14.6 9.7 7.5 8.6 3.4 7.0 1.5 1.1 1.5 1.1	A 2nd Round, FG 208-525 251-516 113-265 156-321 130-275 73-129 65-123 24-62 27-55 21-56 19-35 9-30 3-12 3-3 2-7 1-3 1105-2417 972-2297 Sweet 16, N FG 211-417 188-445 198-460 131-273 107-268	, No. 10 FG% .396 .486 .426 .426 .528 .387 .491 .375 .543 .300 .250 1.000 .286 .333 .457 .423 0. 3 in rr FG% .506 .422 .430 .480 .399	93-270 50-116 47-138 72-179 12-53 0-0 0-0 11-35 10-27 9-23 0-0 0-4 1-3 0-0 0-1 305-849 357-940 media and N 3FG 96-210 82-232 36-125 14-52	nd No. 14 3FG% .344 .431 .341 .402 .226	108-121 73-117 50-59 38-54 108-132 54-78 37-63 4-6 7-10 10-14 9-16 4-5 0-0 0-1 1-1 0-0 503-677 410-597 104-130 104-130 104-130 105-164	, polls FT% .893 .624 .847 .704 .818 .692 .587 .667 .700 .714 .563 .800 .000 1.000 	0FF 20 113 44 39 55 49 61 2 15 20 17 1 2 2 1 3 6 5 5 5 5 6 1 7 7 7 7 7 7 8 5 1 1 1 1 1 1 1 1 1 1 1 1 1 1 1 1 1 1	DEF 107 260 78 97 185 84 67 18 24 24 13 4 7 6 1059 854 DEF 142 112 285 109 99	REB 127 373 122 136 240 133 128 20 39. 48 41 14 6 9 7 1 1216 REB 207 124 377 147	AVG 3.5 10.1 4.7 3.7 6.5 3.6 3.5 0.9 1.1 1.4 1.4 0.7 0.4 0.4 0.1 42.4 32.9 AVG 5.8 3.5 10.5 4.6 3.9	PF 58 92 45 69 84 44 68 11 21 45 18 21 6 2 3 0	A 116 88 60 88 187 11 20 35 18 22 1 20 2 2 4 0 674 541	T0 68 69 27 40 32 33 32 44 10 16 12 12 12 6 445 443 T0 54 93 71 48 59	BL 12 38 5 18 20 24 11 2 5 8 1 3 0 2 151 176 BL 10 11 20 11 11 20 11	\$T 42 36 18 38 40 2 11 8 3 6 0 0 0 0 2 2 2 3 6 8 3 8 4 9 9 9 9 9 9 9 9 9 9 9 9 9	PTS 617 625 323 422 380 200 167 63 71 61 47 22 7 7 6 5 2 2 3018 2711 PTS 608 562 5353 308	AVG 17.1 16.9 12.4 11.4 10.3 5.4 4.5 2.9 2.0 1.7 1.6 1.1 0.4 0.3 0.3 0.2 81.6 73.3 AVG 16.9 16.1 14.9 14.9 16.9 1
Overall: 26-11, ACP layer Berry II, Joel Maye, Luke Johnson, Cameron Williams, Kenny Pinson, Theo Manley, Sterling Brooks, Garrison Felton, Jalek Platek, Andrew Robinson, Brando Huffman, Brando Woods, Seventh Rush, Shea Rohlman, Aaron Miller, Walker Ma, Kane Team UNC Opponents 2018-19 Overall: 29-7, ACC Player Johnson, Camero White, Coby Maye, Luke Liviliams, Kenny Brooks, Garrison	GP-GS 36-36 37-37 26-20 37-36 37-37 37-0 37-16 22-1 35-0 0n 29-0 20-0 20-0 21-1 20-0 12-1 37 37 37 37 37 36-36 36-36 36-36 36-36 36-36	(Tied 3r MIN 1193 1193 762 1149 1100 369 540 213 264 302 98 140 29 30 29 13 7425 7425 7425	33.1.1 32.2 29.3 31.1.1 29.7 7.5 8.6 6.3 4.4 7.0 1.5 1.1 1.1 1.1 1.1	A 2nd Round, FG 208-525 251-516 113-265 156-321 130-275 73-129 65-123 24-62 27-55 21-56 19-35 9-30 3-12 3-3 2-7 1-3 1105-2417 972-2297 Sweet 16, N FG 211-417 188-445 198-460 131-273 107-268 116-202	, No. 10 FG% .396 .486 .426 .473 .566 .528 .387 .491 .375 .543 .300 .250 .250 .286 .333 .457 .423	93-270 50-116 47-138 72-179 12-53 0-0 0-0 11-35 10-27 9-23 0-0 0-4 1-3 0-0 0-1 305-849 357-940 media and N 3FG 96-210 82-232 36-125 14-52 43-146 0-0	nd No. 14 3FG% .344 .431 .341 .402 .226	108-121 73-117 50-59 38-54 108-132 54-78 37-63 4-6 7-10 10-14 9-16 4-5 0-0 0-1 1-1 0-0 503-677 410-597 paches' polls FT 90-110 104-130 103-133 77-100 51-64 53-83	, polls FT% .893 .624 .847 .704 .818 .692 .587 .667 .700 .714 .563 .800 - .000 1.000 - .743 .687 .818 .800 .774 .779 .797	0FF 20 113 444 399 61 2 2 15	DEF 107 260 78 97 185 84 67 18 24 13 4 7 6 1059 854 DEF 142 112 285 109 99	REB 127 373 122 136 240 133 128 20 39, 48 41 14 6 9 7 1 126 1570 1216 REB 207 124 377 147 139 202	AVG 3.5 10.1 4.7 3.7 6.5 3.6 3.5 0.9 1.1 1.4 0.7 0.3 0.4 0.1 42.4 32.9 40.1 42.4 32.9 5.8 3.5 10.5 4.6 3.5	PF 58 92 45 69 84 44 68 11 21 45 18 21 6 2 3 0	116 88 60 88 187 11 20 35 18 22 1 20 2 2 4 0 674 541	70 68 69 27 40 32 33 24 10 16 12 12 12 6 2 1 0 4 445 433 71 48 93 71 48 93 30 71 89 93 71 89 94 95 95 96 96 97 97 97 97 97 97 97 97 97 97 97 97 97	BL 12 38 5 18 20 24 11 2 2 5 8 1 3 0 2 0 151 176 BL 10 11 20 11 18	\$T 42 36 18 38 40 2 11 8 3 6 0 0 0 0 0 2 13 228 \$T 43 38 23 19 43 24 24 25 26 27 28 28 28 28 28 28 28 28 28 28 28 28 28	PTS 617 625 323 422 380 200 167 63 71 61 47 22 7 6 5 2 3018 2711 PTS 608 562 535 353 308 285	AVG 17.1 16.9 12.4 11.4 10.3 5.4 4.5 2.9 2.0 1.7 1.6 1.1 0.3 0.3 0.2 81.6 73.3
Overall: 26-11, ACP layer Berry II, Joel Maye, Luke Johnson, Cameron Williams, Kenny Pinson, Theo Manley, Sterling Brooks, Garrison Felton, Jalek Platek, Andrew Robinson, Brando Huffman, Brando Woods, Seventh Rush, Shea Rohlman, Aaron Willer, Walker Ma, Kane Team UNC Dipponents 2018-19 Dverall: 29-7, ACC Player Johnson, Camero White, Coby Maye, Luke Little, Nassir Willen, Serniy Brooks, Garrison Manley, Sterling	GP-GS 36-36 37-37 26-20 37-36 37-37 37-0 37-16 22-1 35-0 on 35-0 n 29-0 20-0 21-1 20-0 12-1 37 37 37 37 38: 16-2 (T GP-GS n 36-36 35-35 36-36 36	(Tied 3r MIN 1193 1193 762 1149 1100 369 540 213 264 302 98 140 29 30 7425 7425 Fied 1st) MIN 1078 999 1112 654 1080 829 149	33.1 32.2 29.3 31.1 29.7 10.0 14.6 9.7 7.5 8.6 3.4 1.5 1.1 1.1 1.1 1.1 29.9 30.9 18.2 30.9 8.3	A 2nd Round, FG 208-525 251-516 113-265 156-321 130-275 73-129 65-123 24-62 27-55 21-56 19-35 9-30 3-12 3-3 3-12 1105-2417 972-2297 Sweet 16, N FG 211-417 188-445 198-460 131-273 107-268 116-202 26-45	, No. 10 FG% .396 .486 .426 .486 .528 .387 .491 .375 .543 .300 .250 1.000 .286 .333 .457 .423 .457 .423	93-270 50-116 47-138 72-179 12-53 0-0 0-0 11-35 10-27 9-23 0-0 0-4 1-3 0-0 0-1 305-849 357-940 media and N 3FG 96-210 82-232 36-125 14-52 43-146 0-0 0-0	nd No. 14 3FG% .344 .431 .341 .402 .226314 .370 .391 .000 .333000 .359 .380 0. 9 in cc 3FG% .457 .353 .288 .269 .295	108-121 73-117 50-59 38-54 108-132 54-78 37-63 4-6 7-10 10-14 9-16 4-5 0-0 0-1 1-1 0-0 503-677 410-597 paches' polls FT 90-110 104-130 103-133 77-100 51-64 53-83 11-20	, polls FT% .893 .624 .847 .704 .818 .692 .587 .667 .700 .714 .563 .800 .743 .687 .FT% .818 .800 .774 .797 .797 .639 .550	0FF 20 113 444 39 55 49 61 2 17 1 2 2 1 0 70 511 362 0FF 65 12 92 58 40 82 14	DEF 107 260 78 97 185 84 67 18 24 13 4 7 6 1059 854 DEF 142 285 109 99 99 91 20	REB 127 373 122 136 240 133 128 20 39. 48 41 14 6 9 7 1 126 1570 1216 REB 207 124 377 147 139 202 53	AVG 3.5 10.1 4.7 3.7 6.5 3.6 3.5 0.9 1.1 1.4 0.7 0.3 0.4 0.1 42.4 32.9 AVG 5.8 3.5 10.5 4.6 3.5 5.8 3.5 10.1 4.7 4.7 4.7 4.7 5.7 4.7 5.7 4.7 5.7 4.7 5.8 5.8 6.9 5.8 6.9 6.9 6.9 6.9 6.9 6.9 6.9 6.9 6.9 6.9	PF 58 92 45 69 84 44 68 11 21 6 2 3 0	116 88 60 88 187 11 20 35 18 22 1 20 2 4 0 674 541 86 143 84 24 126 45 45	T0 68 69 27 40 40 16 12 12 6 2 1 0 445 433 T0 54 89 30 12	BL 12 38 5 18 20 24 11 2 2 5 8 1 3 0 2 0 151 176 BL 10 11 20 19 11 18 8	\$T 42 36 18 38 40 2 11 8 3 6 0 0 0 0 0 0 0 0 0 0 0 0 0 0 0 0 0 0	PTS 617 625 323 422 380 200 167 63 71 61 47 22 7 6 5 2 3018 2711 PTS 608 562 535 353 308 285 63	AVG 17.1 16.9 12.4 11.3 5.4 4.5 2.9 2.0 1.7 1.6 1.1 0.3 0.3 0.2 81.6 73.3 AVG 16.9 16.1 14.9 9.8 8.6 7.9 3.5
Overall: 26-11, ACP layer Berry II, Joel Maye, Luke Johnson, Cameron Williams, Kenny Pinson, Theo Manley, Sterling Brooks, Garrison Felton, Jalek Platek, Andrew Robinson, Brando Woods, Seventh Rush, Shea Rohlman, Brando Woods, Seventh Rush, Shea Rohlman, Brando UNC Opponents 2018-19 Overall: 29-7, ACC Player Johnson, Camero White, Coby Maye, Luke Little, Nassir Williams, Kenny Brooks, Garrison Manley, Sterling Robinson, Brando	GP-GS 36-36 37-37 26-20 37-36 37-37 37-0 37-16 22-1 35-0 on 35-0 n 29-0 20-0 21-1 20-0 12-1 37 37 37 37 38: 16-2 (T GP-GS n 36-36 35-35 36-36 36	(Tied 3r MIN 1193 1193 762 1149 1100 369 540 213 264 302 98 140 29 30 29 13 7425 7425 7425	33.1 32.2 29.3 31.1 29.7 10.0 14.6 9.7 7.5 8.6 3.4 1.5 1.1 1.1 1.1 1.1 29.9 30.9 18.2 30.9 8.3	A 2nd Round, FG 208-525 251-516 113-265 156-321 130-275 73-129 65-123 24-62 27-55 21-56 19-35 9-30 3-12 3-3 2-7 1-3 1105-2417 972-2297 Sweet 16, N FG 211-417 188-445 198-460 131-273 107-268 116-202	, No. 10 FG% .396 .486 .426 .473 .566 .528 .387 .491 .375 .543 .300 .250 .250 .286 .333 .457 .423	93-270 50-116 47-138 72-179 12-53 0-0 0-0 11-35 10-27 9-23 0-0 0-4 1-3 0-0 0-1 305-849 357-940 media and N 3FG 96-210 82-232 36-125 14-52 43-146 0-0	nd No. 14 3FG% .344 .431 .341 .402 .226	108-121 73-117 50-59 38-54 108-132 54-78 37-63 4-6 7-10 10-14 9-16 4-5 0-0 0-1 1-1 0-0 503-677 410-597 paches' polls FT 90-110 104-130 103-133 77-100 51-64 53-83	, polls FT% .893 .624 .847 .704 .818 .692 .587 .667 .700 .714 .563 .800 - .000 1.000 - .743 .687 .818 .800 .774 .779 .797	0FF 20 113 444 399 61 2 2 15	DEF 107 260 78 97 185 84 67 18 24 13 4 7 6 1059 854 DEF 142 112 285 109 99	REB 127 373 122 136 240 133 128 20 39, 48 41 14 6 9 7 1 126 1570 1216 REB 207 124 377 147 139 202	AVG 3.5 10.1 4.7 3.7 6.5 3.6 3.5 0.9 1.1 1.4 0.7 0.3 0.4 0.1 42.4 32.9 40.1 42.4 32.9 5.8 3.5 10.5 4.6 3.5	PF 58 92 45 69 84 44 68 11 21 45 18 21 6 2 3 0	A 116 88 60 88 187 11 20 35 18 22 1 20 2 2 4 0 674 541 A 86 143 84 126 45 4 4 4 4 4 4 4 4 7	T0 68 69 27 40 89 32 33 32 44 10 16 12 12 12 6 6 2 1 1 0 54 433 T0 54 93 71 48 59 30 12 17 15	BL 12 38 5 18 20 24 11 2 2 5 8 1 3 0 2 0 151 176 BL 10 11 20 11 18	\$T 42 36 18 38 40 2 11 8 3 6 0 0 0 0 2 2 11 8 3 2 3 4 3 4 3 4 4 5 6 7 7 8 8 8 8 8 8 8 8 8 8 8 8 8	PTS 617 625 323 422 380 200 167 63 71 61 47 22 7 6 5 2 3018 2711 PTS 608 562 535 353 308 285	AVG 17.1 16.9 12.4 11.4 10.3 5.4 4.5 2.9 2.0 1.7 1.6 1.1 0.3 0.3 0.2 81.6 73.3
Overall: 26-11, ACP layer Berry II, Joel Maye, Luke Johnson, Cameron Williams, Kenny Pinson, Theo Manley, Sterling Brooks, Garrison Felton, Jalek Platek, Andrew Robinson, Brando Huffman, Brando Woods, Seventh Rush, Shea Rohlman, Aaron Miller, Walker Ma, Kane Team UNC Dopponents 2018-19 Dverall: 29-7, ACC Player Johnson, Camero White, Coby Maye, Luke Little, Nassir Williams, Kenny Brooks, Garrison Manley, Sterling Robinson, Brando Black, Leaky Woods, Seventh	GP-GS 36-36 37-37 26-20 37-36 37-37 37-0 37-16 22-1 35-0 0n 29-0 20-0 20-0 21-1 20-0 12-1 37 37 37 37 37 36-36	(Tied 3r MIN 1193 1193 762 1149 1100 369 540 213 264 302 98 140 29 30 29 13 7425 7425 7425	33.1 32.2 29.3 31.1 29.7 10.0 14.6 9.7 7.5 8.6 3.4 7.0 1.5 1.1 1.5 1.1 29.9 28.5 30.9 30.0 8.3 11.8 10.3 10.8	A 2nd Round, FG 208-525 251-516 113-265 156-321 130-275 73-129 65-123 24-62 27-55 21-56 19-35 9-30 3-12 3-3 2-7 1-3 1105-2417 972-2297 Sweet 16, No FG 211-417 188-445 198-460 131-273 107-268 116-202 26-45 42-85 23-49 31-74	, No. 10 FG% .396 .486 .426 .473 .566 .528 .387 .491 .375 .543 .300 .250 .286 .333 .457 .423 o. 3 in m FG% .506 .422 .430 .480 .399 .574 .578 .494 .469 .419	93-270 50-116 47-138 72-179 12-53 0-0 0-0 11-35 10-27 9-23 0-0 0-4 1-3 0-0 0-1 305-849 357-940 media and N 3FG 96-210 82-232 36-125 14-52 43-146 0-0 0-0 23-50 5-12 4-10	nd No. 14 3FG% .344 .431 .341 .402 .226	108-121 73-117 50-59 38-54 108-132 54-78 37-63 4-6 7-10 10-14 9-16 4-5 0-0 0-1 1-1 0-0 503-677 410-597 20aches' polls FT 90-110 104-130 103-133 77-100 51-64 53-83 11-20 12-19 6-7 18-28	, polls FT% .893 .624 .847 .704 .563 .800	0FF 20 113 444 399 555 499 611 2 20 177 1 2 2 1 1 0 0 70 511 362 0 65 12 92 58 40 82 14 16 10 4	DEF 107 260 78 97 185 84 67 18 24 24 13 4 7 6 1059 854 DEF 142 112 285 109 99 120 39 40 39 40 99 29	REB 127 373 122 136 240 133 128 20 39 48 41 14 6 9 7 1 1216 REB 207 124 377 147 139 202 53 56 49 33	AVG 3.5 10.1 4.7 3.7 6.5 3.6 3.5 0.9 1.1 1.4 1.4 0.7 0.3 0.4 0.1 42.4 32.9 42.4 32.9 5.8 3.5 10.5 4.6 3.9 5.6 2.9 1.1	PF 58 92 45 69 84 44 68 11 21 45 18 21 6 2 3 0	A 116 88 60 88 187 11 20 35 18 22 1 20 2 4 0 674 541 A 86 143 84 126 45 4 4 4 4 4 4 4 7 7 7 7	T0 68 69 27 40 89 32 33 24 10 16 12 12 1 1 0 445 433 T0 54 89 30 30 12 17	BL 12 38 5 18 20 24 11 2 2 5 8 1 3 0 2 0 151 176 BL 10 11 12 10 11 18 8 5 4 4	\$T 42 36 18 38 40 2 11 8 3 6 0 0 0 0 0 2 2 3 43 38 43 22 8 8 3 8 40 9 9 9 9 9 9 9 9 9 9 9 9 9	PTS 617 625 323 422 380 200 167 63 71 61 47 22 7 6 5 2 3018 2711 PTS 608 562 535 308 285 63 119 57 84	AVG 17.1 16.9 12.4 11.4 10.3 5.4 4.5 2.9 1.7 1.6 1.1 0.4 0.3 0.3 0.2 81.6 73.3 AVG 16.9 16.1 14.9 9.8 8.6 7.9 3.5 3.4 2.5 2.5
Overall: 26-11, ACP layer Berry II, Joel Maye, Luke Johnson, Cameron Williams, Kenny Pinson, Theo Manley, Sterling Brooks, Garrison Felton, Jalek Platek, Andrew Robinson, Brando Huffman, Brando Woods, Seventh Rush, Shea Rohlman, Aaron Willer, Walker Ma, Kane Team UNC Dopponents 2018-19 Dverall: 29-7, ACC Player Johnson, Camero White, Coby Maye, Luke Little, Nassir Williams, Kenny Brooks, Garrison Manley, Sterling Robinson, Brando Block, Leaky Woods, Seventh Huffman, Brando	GP-GS 36-36 37-37 26-20 37-36 37-37 37-0 37-06 22-1 35-0 01 35-0 01 20-0 20-0 21-1 20-0 12-1 37 37 37 37 38: 16-2 (T GP-GS 36-36	(Tied 3r MIN 1193 1193 762 1149 1100 369 540 213 264 302 98 140 29 13 7425 7425 7425 7425 7425 7425 7425 7425	33.12 29.3 31.1 29.7 10.0 9.7 7.5 8.6 3.4 1.5 1.1 1.5 1.1 1.1 29.7 7.5 8.6 3.4 1.5 1.1 1.5 1.1 1.1 29.7 7.5 8.6 3.4 1.5 1.1 1.5 1.1 1.0 1.0 1.0 1.0 1.0 1.0 1.0 1.0 1.0	A 2nd Round, FG 208-525 251-516 113-265 156-321 130-275 73-129 65-123 24-62 27-55 21-56 19-35 9-30 3-12 3-3 2-7 1-3 1105-2417 972-2297 Sweet 16, N FG 211-417 188-445 198-460 131-273 107-268 116-202 26-45 42-85 23-49 31-74 13-22	, No. 10 FG% .396 .486 .426 .473 .566 .528 .387 .491 .375 .543 .300 .250 1.000 .286 .333 .457 .423 .423 .4430 .489 .596 .494 .494 .494 .499 .591	93-270 50-116 47-138 72-179 12-53 0-0 0-0 11-35 10-27 9-23 0-0 0-4 1-3 0-0 0-1 305-849 357-940 media and N 3FG 96-210 82-232 36-125 14-52 43-146 0-0 0-0 23-50 5-12 4-10 0-0	nd No. 14 3FG% .344 .431 .341 .402 .226	108-121 73-117 50-59 38-54 108-132 54-78 37-63 4-6 7-10 10-14 9-16 4-5 0-0 0-1 1-1 0-0 503-677 410-597 paches' polls FT 90-110 104-130 103-133 77-100 51-64 53-83 11-20 12-19 6-7 18-28 5-12	, polls FT%. 893 .624 .847 .704 .818 .692 .587 .667 .700 .714 .563 .800 -00 1.000 1.000 	0FF 20 113 444 399 555 499 611 2 20 177 1 2 2 1 0 0 700 5111 362 0 65 12 992 58 40 82 144 166 10 4 11	DEF 107 260 78 97 185 84 67 18 24 13 4 7 6 1 156 1059 854 DEF 142 285 109 99 99 120 39 40 39 40 39 13	REB 127 373 122 136 240 133 128 20 39. 48 41 14 6 9 7 1 126 1570 1216 REB 207 124 377 147 139 202 53 56 49 33 24	AVG 3.5 10.1 4.7 3.7 6.5 3.6 3.5 0.9 1.1 1.4 0.7 0.3 0.4 0.1 42.4 32.9 4.6 3.5 10.5 4.6 3.5 10.5 4.6 3.5 10.1 4.7 4.7 4.7 4.7 4.7 4.7 4.7 4.7 4.7 4.7	PF 58 92 45 69 84 44 68 11 21 45 18 21 6 2 3 0	116 88 60 88 187 11 20 35 18 22 1 20 2 2 4 0 674 541 86 143 84 24 126 45 4 48 27 72 2	T0 68 69 27 40 40 16 12 12 12 6 2 1 1 0 44 443 3 71 48 93 71 15 51 1 1	BL 12 38 5 18 20 24 11 2 2 5 8 1 3 0 2 0 151 176 BL 10 11 20 19 11 18 8 5 4 4 4 3 3	\$T 42 36 18 38 40 2 11	PTS 617 625 323 422 380 200 167 63 71 61 47 22 7 6 5 2 3018 2711 PTS 608 562 535 353 308 285 63 119 57 84 31	AVG 17.1 16.9 12.4 11.4 10.3 5.4 4.5 2.9 2.0 1.7 1.6 1.1 0.3 0.3 0.2 81.6 73.3 AVG 16.9 16.1 14.9 9.8 8.6 7.9 3.5 3.4 2.5 2.5 1.1
Overall: 26-11, ACP layer Berry II, Joel Maye, Luke Johnson, Cameron Williams, Kenny Pinson, Theo Manley, Sterling Brooks, Garrison Felton, Jalek Platek, Andrew Robinson, Brandd Huffman, Brandd Woods, Seventh Rush, Shea Rohlman, Aaron Miller, Walker Man, Kane Team UNC Dipponents 2018-19 Diverall: 29-7, ACC Player Johnson, Camero White, Coby Maye, Luke Little, Nassir Williams, Kenny Brooks, Garrison Manley, Sterling Robinson, Brandd Platek, Andrew	GP-GS 36-36 37-37 26-20 37-36 37-37 37-0 37-16 22-1 35-0 0n 29-0 20-0 20-0 21-1 20-0 12-1 37 37 37 37 37 36-36	(Tied 3r MIN 1193 1193 762 1149 1100 369 540 213 264 302 98 140 29 30 29 13 7425 7425 7425	33.1 32.2 29.3 31.1 29.7 10.0 14.6 9.7 7.5 8.6 3.4 7.0 1.5 1.1 1.5 1.1 29.9 28.5 30.9 30.0 8.3 11.8 10.3 10.8	A 2nd Round, FG 208-525 251-516 113-265 156-321 130-275 73-129 65-123 24-62 27-55 21-56 19-35 9-30 3-12 3-3 2-7 1-3 1105-2417 972-2297 Sweet 16, No FG 211-417 188-445 198-460 131-273 107-268 116-202 26-45 42-85 23-49 31-74	, No. 10 FG% .396 .486 .426 .473 .566 .528 .387 .491 .375 .543 .300 .250 .286 .333 .457 .423 o. 3 in m FG% .506 .422 .430 .480 .399 .574 .578 .494 .469 .419	93-270 50-116 47-138 72-179 12-53 0-0 0-0 11-35 10-27 9-23 0-0 0-4 1-3 0-0 0-1 305-849 357-940 media and N 3FG 96-210 82-232 36-125 14-52 43-146 0-0 0-0 23-50 5-12 4-10	nd No. 14 3FG% .344 .431 .341 .402 .226	108-121 73-117 50-59 38-54 108-132 54-78 37-63 4-6 7-10 10-14 9-16 4-5 0-0 0-1 1-1 0-0 503-677 410-597 20aches' polls FT 90-110 104-130 103-133 77-100 51-64 53-83 11-20 12-19 6-7 18-28	, polls FT% .893 .624 .847 .704 .563 .800	0FF 20 113 444 399 555 499 611 2 20 177 1 2 2 1 1 0 0 70 511 362 0 65 12 92 58 40 82 14 16 10 4	DEF 107 260 78 97 185 84 67 18 24 24 13 4 7 6 1059 854 DEF 142 112 285 109 99 120 39 40 39 40 99 29	REB 127 373 122 136 240 133 128 20 39 48 41 14 6 9 7 1 1216 REB 207 124 377 147 139 202 53 56 49 33	AVG 3.5 10.1 4.7 3.7 6.5 3.6 3.5 0.9 1.1 1.4 1.4 0.7 0.3 0.4 0.1 42.4 32.9 42.4 32.9 5.8 3.5 10.5 4.6 3.9 5.6 2.9 1.1	PF 58 92 45 69 84 44 68 11 21 45 18 21 6 2 3 0	A 116 88 60 88 187 11 20 35 18 22 1 20 2 4 0 674 541 A 86 143 84 126 45 4 4 4 4 4 4 4 7 7 7 7	T0 68 69 27 40 89 32 33 32 44 10 16 12 12 12 6 6 2 1 1 0 54 433 T0 54 93 71 48 59 30 12 17 15	BL 12 38 5 18 20 24 11 2 2 5 8 1 3 0 2 0 151 176 BL 10 11 12 10 11 18 8 5 4 4	\$T 42 36 18 38 40 2 11 8 3 6 0 0 0 0 0 2 2 3 43 38 43 22 8 8 3 8 40 9 9 9 9 9 9 9 9 9 9 9 9 9	PTS 617 625 323 422 380 200 167 63 71 61 47 22 7 6 5 2 3018 2711 PTS 608 562 535 308 285 63 119 57 84	AVG 17.1 16.9 12.4 11.4 10.3 5.4 4.5 2.9 1.7 1.6 1.1 0.4 0.3 0.3 0.2 81.6 73.3 AVG 16.9 16.1 14.9 9.8 8.6 7.9 3.5 3.4 2.5 2.5
Overall: 26-11, ACP layer Berry II, Joel Maye, Luke Johnson, Cameron Williams, Kenny Pinson, Theo Manley, Sterling Brooks, Garrison Felton, Jalek Platek, Andrew Robinson, Brando Huffman, Brando Woods, Seventh Rush, Shea Rohlman, Aaron Miller, Walker Ma, Kane Team UNC Opponents 2018-19 Overall: 29-7, ACC Player Johnson, Camero White, Coby Maye, Luke Little, Nassir Williams, Kenny Brooks, Garrison Manley, Sterling Robinson, Brando Black, Leaky Woods, Seventh Huffman, Brando Black, Leaky Woods, Seventh Huffman, Brando Black, Leaky Woods, Seventh Huffman, Brando Black, Lakey Smith, K.J. Miller, Walker	GP-GS 36-36 37-37 26-20 37-36 37-37 37-0 37-10 22-1 35-0 n 29-0 20-0 21-1 20-0 12-1 37 37 37 37 37 37 37 37 37 37 37 37 37	(Tied 3r MIN 1193 1193 762 1149 1100 369 540 213 264 302 98 140 29 13 1078 999 1112 654 1080 829 149 414 237 366 67 115 40 30	33.1 32.2 29.3 31.1 29.7 10.0 14.6 9.7 7.5 8.6 3.4 7.0 1.5 1.1 1.5 1.1 29.9 28.5 30.0 23.0 23.0 8.3 10.8 8.1 10.8 10.8 10.8 10.8 10.8 10.8	A 2nd Round, FG 208-525 251-516 113-265 156-321 130-275 73-129 65-123 24-62 27-55 21-56 19-35 9-30 3-12 3-3 2-7 1-3 1105-2417 972-2297 Sweet 16, No FG 211-417 188-445 198-460 131-273 107-268 116-202 26-45 42-85 42-85 42-85 42-85 42-85 7-15 7-15 7-12	, No. 10 FG% .396 .486 .426 .486 .473 .566 .528 .387 .491 .375 .543 .300 .286 .333 .457 .423 0. 3 in rr FG% .506 .422 .430 .480 .399 .574 .578 .491 .469 .419 .591 .467 .583	93-270 50-116 47-138 72-179 12-53 0-0 0-0 11-35 10-27 9-23 0-0 0-4 1-3 0-0 0-1 305-849 357-940 media and N 3FG 96-210 82-232 36-125 14-52 43-146 0-0 0-0 23-50 5-12 4-10 0-0 5-15 3-7 0-0	nd No. 14 3FG% .344 .431 .341 .402 .226	108-121 73-117 50-59 38-54 108-132 54-78 37-63 4-6 7-10 10-14 9-16 4-5 0-0 0-1 1-1 0-0 503-677 410-597 104-130 104-130 103-133 77-100 51-64 53-83 11-20 12-19 6-7 18-28 5-12 2-4 4-5 2-5	, polls FT% .893 .624 .847 .704 .818 .692 .587 .667 .700 .714 .563 .800 .714 .563 .800 .774 .639 .550 .632 .857 .643 .417 .500 .800 .400	0FF 20 113 444 399 555 499 61 2 20 177 1 2 2 1 0 0 70 511 362 0 FF 65 12 92 14 16 10 4 11 4 1 1 1	DEF 107 260 78 97 185 84 67 18 24 24 13 4 7 6 1059 854 DEF 142 112 285 109 99 120 39 40 39 29 13 56	REB 127 373 122 136 240 133 128 20 39. 48 41 14 6 9 7 1 1216 REB 207 1214 377 139 202 53 56 49 33 24 9 3 7	AVG 3.5 10.1 4.7 3.7 6.5 3.6 3.5 0.9 1.1 1.4 1.4 0.7 0.3 0.4 0.1 42.4 32.9 AVG 5.8 3.5 10.5 4.6 3.9 5.6 2.9 1.0 0.9 0.3 0.1 0.4	PF 58 92 45 69 84 44 68 11 21 45 18 21 6 6 2 3 0	A 116 88 60 88 187 11 20 35 18 22 1 20 2 4 0 674 541 86 143 84 126 45 4 4 4 4 4 4 7 7 7 7 7 7 7	T0 68 69 27 40 89 32 33 32 44 10 16 12 12 12 6 2 17 10 54 433 T0 54 93 71 15 51 1 5 51 1 1 5 3 3 1	BL 12 38 5 18 20 24 11 2 5 8 1 3 0 2 151 176 BL 10 11 18 8 5 4 4 3 3 3 1 1	\$T 42 36 18 38 40 2 11 8 3 6 0 0 0 0 2 2 2 3 8 3 8 4 0 0 0 0 0 0 0 0 0 0 0 0 0	PTS 617 625 323 422 380 200 167 63 71 61 47 22 7 7 6 5 2 2 3018 2711 PTS 608 562 535 308 285 63 119 57 84 31 35 21 16	AVG 17.1 16.9 12.4 11.4 11.3 5.4 4.5 2.9 1.7 1.6 1.1 0.4 0.3 0.3 0.2 81.6 73.3 AVG 16.9 16.1 14.9 9.8 8.6 7.9 3.5 1.1 1.1 1.1 0.8
Overall: 26-11, ACP layer Berry II, Joel Maye, Luke Johnson, Cameron Williams, Kenny Pinson, Theo Manley, Sterling Brooks, Garrison Felton, Jalek Platek, Andrew Robinson, Brando Huffman, Brando Woods, Seventh Rush, Shea Rohlman, Aaron Miller, Walker Ma, Kane Team UNC Opponents 2018-19 Overall: 29-7, ACC Player Johnson, Camero White, Coby Maye, Luke Little, Nassir Williams, Kenny Brooks, Garrison Manley, Sterling Robinson, Brando Black, Leaky Woods, Seventh Huffman, Brando Platek, Andrew Smith, K.J. Miller, Walker Ellis, Caleb	GP-GS 36-36 37-37 26-20 37-36 37-10 37-10 37-10 37-10 35-0 n 29-0 20-0 20-0 21-1 20-0 12-1 37 37 37 37 37 37 37 37 37 37 37 37 37	(Tied 3r MIN 1193 1193 762 1149 1100 369 540 213 264 302 98 140 29 30 30 29 13 7425 7425 7425 7425 7425 7425 7425 7425	33.12 29.3 31.1 29.7 10.0 9.7 7.5 8.6 3.4 7.0 1.5 1.1 1.1 1.1 29.9 28.5 30.9 18.2 30.0 8.3 11.8 10.8 10.8 10.8 10.8 10.8 10.8 10.8	A 2nd Round, FG 208-525 251-516 113-265 156-321 130-275 73-129 65-123 24-62 27-55 21-56 19-35 9-30 3-12 3-3 2-7 1-3 1105-2417 972-2297 Sweet 16, N FG 211-417 188-445 198-460 131-273 107-268 116-202 26-45 42-85 23-49 31-74 13-22 14-30 7-15 7-12 4-6	, No. 10 FG% .396 .486 .426 .486 .473 .566 .528 .387 .491 .375 .543 .300 .250 .286 .333 .457 .423 0. 3 in III FG% .506 .422 .430 .480 .480 .491 .578 .494 .469 .591 .467 .467 .583 .667	93-270 50-116 47-138 72-179 12-53 0-0 0-0 11-35 10-27 9-23 0-0 0-4 1-3 0-0 0-1 305-849 357-940 media and N 3FG 96-210 82-232 36-125 14-52 43-146 0-0 0-0 23-50 5-12 4-10 0-0 5-15 3-7 0-0	nd No. 14 3FG% .344 .431 .341 .402 .226314 .370 .391000 .333000 .359 .380 0. 9 in cc 3FG% .457 .353 .288 .269 .295	108-121 73-117 50-59 38-54 108-132 54-78 37-63 4-6 7-10 10-14 9-16 4-5 0-0 0-1 1-1 0-0 503-677 410-597 20aches' polls FT 90-110 104-130 103-133 77-100 51-64 53-83 11-20 12-19 6-7 18-28 5-12 2-4 4-5 2-5 1-3	, polls FT%. 893 .624 .847 .704 .818 .692 .587 .667 .700 .714 .563 .800 .000 1.000 - .743 .687 .818 .800 .774 .770 .797 .639 .550 .632 .857 .643 .417 .500 .800 .800 .833	0FF 20 113 444 399 555 499 611 2 2 15 5 65 12 92 58 40 82 14 16 10 4 11 4 1 1 2	DEF 107 260 78 97 185 84 67 18 24 13 4 7 6 1 1 56 1059 854 DEF 142 112 285 109 99 120 39 40 39 40 39 40 39 40 39 40 40 40 40 40 40 40 40 40 40 40 40 40	REB 127 373 122 136 240 133 128 20 39, 48 41 14 6 9 7 1 126 1570 1216 REB 207 124 377 147 139 202 53 56 49 33 24 9 37 2	AVG 3.5 10.1 4.7 3.7 6.5 3.6 3.5 0.9 1.1 1.4 0.7 0.3 0.4 0.1 42.4 32.9 AVG 5.8 3.5 10.5 4.6 2.9 1.6 2.9 1.0 0.9 0.3 0.1 0.4 0.1	PF 58 92 45 69 84 44 68 11 21 45 18 21 6 2 3 0	## 116 ## 88 60 88 187 11 20 35 18 22 1 20 2 2 4 0 674 541 ## 86 143 84 24 126 45 4 48 27 77 77 77 1 1	T0 68 69 27 40 32 33 32 44 10 16 12 12 12 6 2 1 1 0 14 445 433 T0 54 93 71 1 1 5 5 1 1 1 5 3 3 1 1 1	BL 12 38 5 18 20 24 11 2 2 5 8 1 3 0 2 0 151 176 BL 10 11 120 19 11 18 8 5 4 4 4 3 3 3 3 4 1 1 1 1 1 1 1 1 1 1 1 1 1	\$T 42 36 18 38 40 2 11 8 3 6 0 0 0 0 2 2 13 228 \$T 43 38 23 19 40 40 2 11 40 40 40 40 40 40 40 40 40 40	PTS 617 625 323 422 380 200 167 63 71 61 47 22 7 6 5 2 3018 2711 PTS 608 562 535 353 308 285 63 119 57 84 31 35 21 16 10	AVG 17.1 16.9 12.4 11.4 10.3 5.4 4.5 2.9 2.0 1.7 1.6 1.1 0.3 0.3 0.2 81.6 73.3 AVG 16.9 16.1 14.9 9.8 8.6 7.9 3.5 3.4 2.5 2.5 1.1 1.1 0.8 0.5
Overall: 26-11, AC Player Berry II, Joel Maye, Luke Johnson, Cameron Williams, Kenny Pinson, Theo Manley, Sterling Brooks, Garrison Felton, Jalek Platek, Andrew Robinson, Brando Woods, Seventh Rush, Shea Rohlman, Aaron Miller, Walker Ma, Kane Team UNC Opponents 2018-19 Overall: 29-7, ACC Player Johnson, Camero White, Coby Maye, Luke Little, Nassir Williams, Kenny Brooks, Garrison Manley, Sterling Robinson, Brando Black, Leaky Woods, Seventh Huffman, Brando Platek, Andrew Smith, K.J. Miller, Walker Ellis, Caleb Rush, Shea	GP-GS 36-36 37-37 26-20 37-36 37-37 37-0 37-10 22-1 35-0 n 29-0 20-0 21-1 20-0 12-1 37 37 37 37 37 37 37 37 37 37 37 37 37	(Tied 3r MIN 1193 1193 762 1149 1100 369 540 213 264 302 98 140 29 13 1078 999 1112 654 1080 829 149 414 237 366 67 115 40 30	33.1 32.2 29.3 31.1 29.7 10.0 14.6 9.7 7.5 8.6 3.4 7.0 1.5 1.1 1.5 1.1 29.9 28.5 30.0 23.0 23.0 8.3 10.8 8.1 10.8 10.8 10.8 10.8 10.8 10.8	A 2nd Round, FG 208-525 251-516 113-265 156-321 130-275 73-129 65-123 24-62 27-55 21-56 19-35 9-30 3-12 3-3 2-7 1-3 1105-2417 972-2297 Sweet 16, No FG 211-417 188-445 198-460 131-273 107-268 116-202 26-45 42-85 42-85 42-85 42-85 42-85 7-15 7-15 7-12	, No. 10 FG% .396 .486 .426 .486 .473 .566 .528 .387 .491 .375 .543 .300 .286 .333 .457 .423 0. 3 in rr FG% .506 .422 .430 .480 .399 .574 .578 .491 .469 .419 .591 .467 .583	93-270 50-116 47-138 72-179 12-53 0-0 0-0 11-35 10-27 9-23 0-0 0-4 1-3 0-0 0-1 305-849 357-940 media and N 3FG 96-210 82-232 36-125 14-52 43-146 0-0 0-0 23-50 5-12 4-10 0-0 5-15 3-7 0-0	nd No. 14 3FG% .344 .431 .341 .402 .226	108-121 73-117 50-59 38-54 108-132 54-78 37-63 4-6 7-10 10-14 9-16 4-5 0-0 0-1 1-1 0-0 503-677 410-597 104-130 104-130 103-133 77-100 51-64 53-83 11-20 12-19 6-7 18-28 5-12 2-4 4-5 2-5	, polls FT% .893 .624 .847 .704 .818 .692 .587 .667 .700 .714 .563 .800 .714 .563 .800 .774 .639 .550 .632 .857 .643 .417 .500 .800 .400	0FF 20 113 444 399 555 499 61 2 20 177 1 2 2 1 0 0 70 511 362 0 FF 65 12 92 14 16 10 4 11 4 1 1 1	DEF 107 260 78 97 185 84 67 18 24 24 13 4 7 6 1059 854 DEF 142 112 285 109 99 120 39 40 39 29 13 56	REB 127 373 122 136 240 133 128 20 39. 48 41 14 6 9 7 1 1216 REB 207 1214 377 139 202 53 56 49 33 24 9 3 7	AVG 3.5 10.1 4.7 3.7 6.5 3.6 3.5 0.9 1.1 1.4 1.4 0.7 0.3 0.4 0.1 42.4 32.9 AVG 5.8 3.5 10.5 4.6 3.9 5.6 2.9 1.0 0.9 0.3 0.1 0.4	PF 58 92 45 69 84 44 68 11 21 45 18 21 6 6 2 3 0	A 116 88 60 88 187 11 20 35 18 22 1 20 2 4 0 674 541 86 143 84 126 45 4 4 4 4 4 4 7 7 7 7 7 7 7	T0 68 69 27 40 89 32 33 32 44 10 16 12 12 12 6 2 17 10 54 433 T0 54 93 71 15 51 1 5 51 1 1 5 3 3 1	BL 12 38 5 18 20 24 11 2 5 8 1 3 0 2 151 176 BL 10 11 18 8 5 4 4 3 3 3 1 1	\$T 42 36 18 38 40 2 11 8 3 6 0 0 0 0 2 2 2 3 8 3 8 4 0 0 0 0 0 0 0 0 0 0 0 0 0	PTS 617 625 323 422 380 200 167 63 71 61 47 22 7 7 6 6 5 2 2 3018 2711 PTS 608 562 535 308 285 63 119 57 84 31 35 21 16	AVG 17.1 16.9 12.4 11.4 11.3 5.4 4.5 2.9 1.7 1.6 1.1 0.4 0.3 0.3 0.2 81.6 73.3 AVG 16.9 16.1 14.9 9.8 8.6 7.9 3.5 1.1 1.1 0.4 0.3 0.3 0.2
Overall: 26-11, AC Player Berry II, Joel Maye, Luke Johnson, Cameron Williams, Kenny Pinson, Theo Manley, Sterling Brooks, Garrison Felton, Jalek Platek, Andrew Robinson, Brando Woods, Seventh Rush, Shea Rohlman, Aaron Miller, Walker Ma, Kane Team UNC Opponents 2018-19 Overall: 29-7, ACC Player Johnson, Camero White, Coby Maye, Luke Little, Nassir Williams, Kenny Brooks, Garrison Manley, Sterling Robinson, Brando Black, Leaky Woods, Seventh Huffman, Brando Platek, Andrew Smith, K.J. Miller, Walker Ellis, Caleb	GP-GS 36-36 37-37 26-20 37-36 37-10 37-10 37-10 37-10 35-0 n 29-0 20-0 20-0 21-1 20-0 12-1 37 37 37 37 37 37 37 37 37 37 37 37 37	(Tied 3r MIN 1193 762 1149 1100 369 540 213 264 302 98 140 29 13 7425 7425 (ied 1st) MIN 1078 999 1112 654 1080 829 149 414 237 366 67 115 40 30 29 30 30 29 30 30 29 30 30 29 30 30 29 30 30 29 30 30 30 30 30 30 30 30 30 30 30 30 30	33.12 29.3 31.1 29.7 10.0 9.7 7.5 8.6 3.4 7.0 1.5 1.1 1.1 1.1 29.9 28.5 30.9 18.2 30.0 8.3 11.8 10.8 10.8 10.8 10.8 10.8 10.8 10.8	A 2nd Round, FG 208-525 251-516 113-265 156-321 130-275 73-129 65-123 24-62 27-55 21-56 19-35 9-30 3-12 3-3 2-7 1-3 1105-2417 972-2297 Sweet 16, N FG 211-417 188-445 198-460 131-273 107-268 116-202 26-45 42-85 23-49 31-74 13-22 14-30 7-15 7-12 4-6	, No. 10 FG% .396 .486 .426 .486 .473 .566 .528 .387 .491 .375 .543 .300 .250 .286 .333 .457 .423 0. 3 in III FG% .506 .422 .430 .480 .480 .491 .578 .494 .469 .591 .467 .467 .583 .667	## media and \$\frac{3FG}{93-270}\$ \$93-270\$ \$50-116\$ \$47-138\$ \$72-179\$ \$12-53\$ \$0-0\$ \$0-0\$ \$11-35\$ \$10-27\$ \$9-23\$ \$0-0\$ \$0-4\$ \$1-3\$ \$0-0\$ \$0-1\$ \$305-849\$ \$357-940\$ ## media and N \$\$3FG\$ \$96-210\$ \$82-232\$ \$36-125\$ \$14-52\$ \$43-146\$ \$0-0\$ \$0-0\$ \$23-50\$ \$5-12\$ \$4-10\$ \$0-0\$ \$5-15\$ \$3-7\$ \$0-0\$ \$1-1\$ \$0-2\$ \$312-862\$	nd No. 14 3FG% .344 .431 .341 .402 .226314 .370 .391000 .333000 .359 .380 0. 9 in cc 3FG% .457 .353 .288 .269 .295	108-121 73-117 50-59 38-54 108-132 54-78 37-63 4-6 7-10 10-14 9-16 4-5 0-0 0-1 1-1 0-0 503-677 410-597 20aches' polls FT 90-110 104-130 103-133 77-100 51-64 53-83 11-20 12-19 6-7 18-28 5-12 2-4 4-5 2-5 1-3	, polls FT%. 893 .624 .847 .704 .818 .692 .587 .667 .700 .714 .563 .800 .000 1.000 - .743 .687 .818 .800 .774 .770 .797 .639 .550 .632 .857 .643 .417 .500 .800 .800 .833	0FF 20 113 44 49 55 49 61 22 15 20 17 1 362 0FF 65 12 92 58 40 82 14 16 10 4 11 1 2 2 3	DEF 107 260 78 97 185 84 67 18 24 28 24 13 4 7 6 1059 854 DEF 142 112 285 109 99 120 39 40 39 40 39 22 40 39 40 39 40 40 40 40 40 40 40 40 40 40 40 40 40	REB 127 373 122 136 240 133 128 20 39. 48 41 14 6 9 7 1126 1570 1216 REB 207 124 377 147 139 202 53 56 49 33 24 9 3 7 2 6	AVG 3.5 10.1 4.7 3.7 6.5 3.6 3.5 0.9 1.1 1.4 0.7 0.3 0.4 0.1 42.4 32.9 AVG 5.8 3.5 10.5 4.6 2.9 1.6 2.9 1.0 0.9 0.3 0.1 0.4 0.1	PF 58 92 45 69 84 44 68 11 21 45 18 21 6 2 3 0	## 116 ## 88 60 88 187 11 20 35 18 22 1 20 2 2 4 0 674 541 ## 86 143 84 24 126 45 4 48 27 77 77 77 1 1	T0 68 69 27 40 32 33 32 44 10 16 12 12 12 6 2 1 1 0 14 445 433 T0 54 93 71 1 1 5 5 1 1 1 5 3 3 1 1 1	BL 12 38 5 18 20 24 11 2 2 5 8 1 3 0 2 0 151 176 BL 10 11 120 19 11 18 8 5 4 4 4 3 3 3 3 4 1 1 1 1 1 1 1 1 1 1 1 1 1	\$T 42 36 18 38 40 2 11 8 3 6 0 0 0 0 2 2 13 228 \$T 43 38 23 19 40 40 2 11 40 40 40 40 40 40 40 40 40 40	PTS 617 625 323 422 380 200 167 63 71 61 47 22 7 6 5 2 3018 2711 PTS 608 562 535 353 308 285 63 119 57 84 31 35 21 16 10	AVG 17.1 16.9 12.4 11.4 10.3 5.4 4.5 2.9 2.0 1.7 1.6 1.1 0.3 0.3 0.2 81.6 73.3 AVG 16.9 16.1 14.9 9.8 8.6 7.9 3.5 3.4 2.5 2.5 1.1 1.1 0.8 0.5

2019-20																				
Overall: 14-19, ACC: 6-14 (Tied 13th)																				
Player	GP-GS	MIN	AVE	FG	FG%	3FG	3FG%	FT	FT%	OFF	DEF	REB	AVG	PF	Α	T0	BL	ST	PTS	AVG
Anthony, Cole	22-22	768	34.9	131-345	.380	49-141	.348	96-128	.750	10	115	125	5.7	64	88	77	6	29	407	18.5
Brooks, Garrison	32-31	1118	34.9	207-387	.535	2-7	.286	123-192	.641	103	170	273	8.5	82	63	66	17	17	539	16.8
Robinson, Brando		724	30.2	93-225	.413	59-160	.369	38-46	.826	22	54	76	3.2	67	57	39	10	25	283	11.8
Bacot, Armando	32-32	780	24.4	114-243	.469	0-0	_	80-124	.645	87	176	263	8.2	81	39	55	36	16	308	9.6
Harris, Anthony	5-0	61	12.2	12-22	.545	3-7	.429	7-8	.875	3	2	5	1.0	6	3	2	0	4	34	6.8
Black, Leaky	32-31	954	29.8	80-223	.359	16-63	.254	32-46	.696	45	116	161	5.0	71	83	56	25	40	208	6.5
Keeling, Christian	33-9	632	19.1	86-200	.430	16-50	.320	24-32	.750	25	68	93	2.8	53	21	37	6	16	212	6.4
Pierce, Justin	32-2	591	18.5	62-166	.373	16-71	.225	19-35	.543	56	72	128	4.0	54	29	26	9	13	159	5.0
Platek, Andrew	31-9	555	17.9	45-124	.363	13-57	.228	18-30	.600	22	42	64	2.1	24	44	19	2	10	121	3.9
Francis, Jeremiah	16-3	217	13.6	15-66	.227	4-20	.200	18-26	.692	1	19	20	1.3	18	26	19	0	7	52	3.3
Huffman, Brando	n 14-0	51	3.6	8-12	.667	0-0	_	2-5	.400	7	6	13	0.9	8	0	2	3	0	18	1.3
Smith, K.J.	21-3	121	5.8	5-20	.250	1-10	.100	7-8	.875	2	11	13	0.6	8	16	9	0	5	18	0.9
Rush, Shea	15-1	23	1.6	2-9	.222	2-8	.250	2-3	.667	1	3	4	0.3	2	0	4	1	0	8	0.5
Miller, Walker	23-0	62	2.7	4-10	.400	0-0	_	3-4	.750	4	10	14	0.6	7	2	5	1	0	11	0.5
Ellis, Caleb	11-0	13	1.3	1-3	.333	0-1	.000	0-0	_	1	1	2	0.2	1	0	0	0	0	2	0.2
McAdoo, Ryan	10-0	12	1.2	0-2	.000	0-0	_	1-2	.500	1	0	1	0.1	3	1	0	0	0	1	0.1
O'Han, Robbie	12-1	13	1.1	0-1	.000	0-0	_	0-0	_	0	1	1	0.1	1	0	1	0	1	0	0.0
Team										64	62	126				9			2	
UNC	33	6700		865-2058	.420	181-595	.304	470-689	.682	454	928	1382	41.9	550	472	426	116	183	2383*	72.2
Opponents	33	6700		843-2000	.422	277-824	.336	440-583	.755	296	836	1132	34.3	616	455	378	138	229	2403	72.8

^{*} two UNC points on 11/6/2019 were scored by a Notre Dame player

2020-21 Overall: 18-11, AC	r. 10 6 /	Tiod 5#) NCA	A 1et Dound																
Player	GP-GS	MIN	AVE	FG	FG%	3FG	3FG%	FT	FT%	OFF	DEF	REB	AVG	PF	Α	TO	BL	ST	PTS	AVG
Bacot, Armando	29-28	660	22.8	137-218	.628	0-1	.000	83-125	.664	92	135	227	7.8	65	23	41	26	19	357	12.3
Love, Caleb	29-26	806	27.8	104-329	.316	34-128	.266	63-78	.808	11	64	75	2.6	62	104	91	10	34	305	10.5
Brooks, Garrison	28-25	782	27.9	112-239	.469	4-8	.500	57-94	.606	65	129	194	6.9	76	39	45	23	20	285	10.2
Sharpe, Day'Ron	29-4	559	19.3	112-216	.519	0-2	.000	51-101	.505	98	122	220	7.6	59	42	57	26	23	275	9.5
Davis, RJ	29-10	644	22.2	79-226	.350	32-99	.323	55-67	.821	12	54	66	2.3	44	56	54	2	19	245	8.4
Walton, Kerwin	29-20	607	20.9	79-178	.444	58-138	.420	21-25	.840	8	42	50	1.7	30	53	34	5	15	237	8.2
Black, Leaky	29-28	796	27.4	58-158	.367	10-45	.222	36-52	.692	39	104	143	4.9	54	70	37	10	36	162	5.6
Kessler, Walker	29-0	254	8.7	52-90	.578	1-4	250	22-41	.537	45	49	94	3.2	35	9	16	25	15	127	4.4
Platek, Andrew	29-2	382	13.2	37-94	.394	18-55	.327	15-18	.833	21	27	48	1.7	32	25	23	5_	13	107	3.7
Harris, Anthony	16-0	174	10.9	19-43	.442	4-16	.250	9-17	.529	6	10	16	1.0	20	20	11	0	9	51	3.2
Johnson, Puff	14-0	59	4.2	6-14	.429	1-9	.111	2-2	1.000	1	6	7	0.5	5	1	2	1	1	15	1.1
Lebo, Creighton	7-0	10	1.5	3-4	.750	0-1	.000	0-0	_	1	1	2	0.3	0	0	1	0	0	6	0.9
Manley, Sterling	3-0	5	1.6	1-2	.500	0-0		0-0		1	0	1	0.3	0	0	0	3	0	2	0.7
Miller, Walker	7-1	17	2.4	1-3	.333	0-0	_	2-2		1	2	3	0.4	3	0	1	1	0	4	0.6
Smith, K.J.	9-1	21	2.3	1-6	.167	0-1	.000	1-2	.500	0	5	5	0.6	1	0	1	0	0	3	0.3
Farris, Duwe	6-0	8	1.3	0-2	.000	0-0		0-0		1	1	2	0.3	0	0	0	0	0	0	0.0
McAdoo, Ryan	9-0	17	1.9	0-4	.000	0-2	.000	0-0	_	0	1	1	0.1	0	1	1	0	0	0	0.0
Team										55	34	89				9				
UNC	29	5800		801-1826	.439	162-509	.318	417-624	.668	457	786	1243	42.9	486	443	424	137	204	2181	75.2
Opponents	29	5800		735-1734	.424	233-665	.350	325-466	.697	282	660	942	32.5	526	376	396	133	247	2028	69.9



KENPOM STATS

OVERALL KENPOM RANKING							
Year	National Rank						
2020-21	34						
2019-20	84						
2018-19	7						
2017-18	8						
2016-17	3						
2015-16	2						
2014-15	11						
2013-14	27						
2012-13	32						
2011-12	6						
2010-11	14						
2009-10	61						
2008-09	1						
2007-08	3						
2006-07	3						
2005-06	12						
2004-05	2						
2003-04	11						
2002-03	55						
2001-02	137						

ADJ. OFFENSIVE EFFICIENCY (PTS/100 POSSESSIONS)

(1 13/100 1	UJJEJJIUNJ)	
Year	Nat'l Rk	Rating
2020-21	52	110.3
2019-20	77	107.7
2018-19	8	119.7
2017-18	6	120.3
2016-17	9	120.7
2015-16	1	124.1
2014-15	10	116.5
2013-14	48	111.7
2012-13	27	110.0
2011-12	13	114.0
2010-11	49	109.8
2009-10	102	105.5
2008-09	1	122.4
2007-08	1 4	120.4
2006-07		119.4
2005-06	11	114.5
2004-05	2	121.9
2003-04	11	115.3
2002-03	68	106.4
2001-02	119	103.2

ADJ. DEFENSIVE EFFICIENCY (PTS/100 POSSESSIONS)

(1 10/100 1	0000000000	
Year	Nat'l Rk	Rating
2020-21	27	91.7
2019-20	94	98.4
2018-19	15	92.0
2017-18	38	96.7
2016-17	11	92.5
2015-16	27	95.6
2014-15	51	96.0
2013-14	21	95.4
2012-13	55	94.9
2011-12	14	91.1
2010-11	4	90.4
2009-10	39	94.4
2008-09	21	92.9
2007-08	19	92.5
2006-07	10	91.5
2005-06	39	94.5
2004-05	12	91.7
2003-04	23	93.5
2002-03	60	95.9
2001-02	174	101.7

STRENGTH OF SCHEDULE

JINLINGIII O	JUILDULL
Year	National Rank
2020-21	34
2019-20	24
2018-19	8
2017-18	1
2016-17	6
2015-16	6
2014-15	1
2013-14	19
2012-13	19
2011-12	35
2010-11	8

2009-10	10
2008-09	15
2007-08	3
2006-07	7
2005-06	22
2004-05	1
2003-04	1
2002-03	6
2001-02	7

FFFFCTIVE	FIELD GOAL PO	:т
Year	Nat'l Rk	Pct
2020-21	251	48.3
2019-20	309	46.4
2018-19	80	52.9
2017-18	124	52.0
2016-17	115	51.7
2015-16	54	52.6
2014-15	74	51.6
2013-14	158	49.9
2012-13	129	49.9
2011-12	141	49.8
2010-11	169	49.1
2009-10	204	48.0
2008-09	45	52.8
2007-08	49	53.0
2006-07	23	54.4
2005-06	26	53.6
2004-05	4	56.0
2003-04	89	51.0
2002-03	116	50.7
2001-02	174	50.5

TURNOVER PCT. Year Nat'l Rk Pct 2020-21 20.3 2019-20 2018-19 119 84 18.1 17.2 16.7 2017-18 61 39 21 16.2 15.4 18.2 2016-17 2015-16 109 2014-15 2013-14 2012-13 16.9 17.2 76 33 2011-12 10 16.4 18.3 20.9 16.5 18.7 18.5 22.7 21.0 20.3 20.8 22.7 68 192 2010-11 2009-10 2008-09 10 2007-08 2006-07 52 38 2005-06 2004-05 239 149

OFFENSIVE REBOUND PCT. Nat'l Rk Year

103 134

232

Pct

2003-04 2002-03

2001-02

itai	Nat i KK	rui
2020-21	1	40.9
2019-20	12	35.3
2018-19	16	35.3
2017-18	3	37.4
2016-17	3 1 3 5	41.3
2015-16	3	40.7
2014-15		40.0
2013-14	13	38.1
2012-13	77	34.6
2011-12	10	39.6
2010-11	27	36.9
2009-10	16	38.9
2008-09	21	38.9
2007-08	1 12	42.4
2006-07	12	39.7
2005-06	/	41.2
2004-05	18	39.7
2003-04	13	39.7
2002-03	245	31.2
2001-02	262	30.8

2001-02	202	30.6
FTA/FGA		
Year	Nat'l Rk	Pct
2020-21	98	34.2
2019-20	154	33.5
2018-19	255	30.2

2017-18	315	28.0
2016-17	208	34.3
2015-16	285	32.3
2014-15	225	35.2
2013-14	97	42.9
2012-13	335	28.2
2011-12	150	37.3
2010-11	167	37.9
2009-10	179	37.3
2008-09	75	39.8
2007-08	128	38.0
2006-07	99	39.5
2005-06	61	40.5
2004-05	20	44.2
2003-04	107	39.2
2002-03	278	31.8
2001-02	212	35.7

TWO-POINT PCT.		
Year	Nat'l Rk	Pct
2020-21	227	48.5
2019-20	283	46.8
2018-19	92	52.1
2017-18	135	51.0
2016-17	102	51.0
2015-16	21	53.9
2014-15	56	51.0
2013-14	117	49.7
2012-13	224	46.3
2011-12	103	49.7
2010-11	112	49.7
2009-10	178	47.6
2008-09	62	51.0
2007-08	46	52.1
2006-07	11	54.6
2005-06	28	52.5
2004-05	12	54.1
2003-04	75	50.2
2002-03	119	49.2
2001-02	107	49.3

THREE-POIN	T PCT.	
Year	Nat'l Rk	Pct
2020-21	262	31.8
2019-20	306	30.4
2018-19	84	36.2
2017-18	112	35.9
2016-17	148	35.5
2015-16	259	32.7
2014-15	99	35.8
2013-14	201	33.6
2012-13	38	37.2
2011-12	207	33.4
2010-11	248	32.8
2009-10	225	32.8
2008-09	24	38.5
2007-08	78	37.2
2006-07	130	35.8
2005-06	51	37.5
2004-05	7	40.3
2003-04	118	35.2
2002-03	142	35.3
2001-02	131	35.0

FREE THROW PCT.		
Year	Nat'l Rk	Pct
2020-21	294	66.8
2019-20	265	68.2
2018-19	60	74.3
2017-18	68	74.3
2016-17	172	70.2
2015-16	32	74.7
2014-15	141	70.2
2013-14	343	62.6
2012-13	226	67.7
2011-12	215	68.2
2010-11	236	67.2
2009-10	282	65.3
2008-09	15	75.6
2007-08	12	75.7
2006-07	111	71.2
2005-06	120	70.8
2004-05	53	72.5

2002-03	263	66.3
2001-02	163	69.0
2 DT ATT/E	ATT	
3-PT ATT/F0		
Year	Nat'l Rk	Pct
2020-21	338	22.3
2019-20	334	28.9
2018-19	253	35.8
2017-18	240	34.1
2016-17	306	30.3
2015-16	338	26.7
2014-15	350	22.3
2013-14	349	21.1
2012-13	237	30.9
2011-12	337	23.5
2010-11	327	25.0
2009-10	338	23.4
2008-09	300	27.2
2007-08	339	22.6
2006-07	342	25.2
2005-06	199	31.7
2004-05	230	30.4
2003-04	257	29.0

2002-03

2001-02

ASSISTS/FIELD GOALS MADE		
Year	Nat'l Rank	A/FGM
2020-21	85	55.3
2019-20	102	54.5
2018-19	14	60.6
2017-18	13	61.0
2016-17	39	59.2
2015-16	58	57.3
2014-15	35	60.2
2013-14	95	54.9
2012-13	41	60.2
2011-12	58	58.1
2010-11	135	54.9
2009-10	81	57.0
2008-09	100	57.0
2007-08	237	51.9
2006-07	85	59.0
2005-06	25	64.0
2004-05	37	62.6
2003-04	50	61.3
2002-03	37	61.6
2001-02	6	67.3

37.6

POINTS DISTRIBUTION		
TWO-POINTERS		
Year	Nat'l Rk	Pct
2020-21	15	58.6
2019-20	21	57.4
2018-19	85	52.2
2017-18	77	53.0
2016-17	38	55.8
2015-16	38 5 2 2	61.5
2014-15	2	62.0
2013-14	2	62.0
2012-13	95	54.5
2011-12	13	60.8
2010-11	12	59.6
2009-10	9	60.6
2008-09	98	54.8
2007-08	5	59.9
2006-07	13	59.7
2005-06	142	52.7
2004-05	172	52.3
2003-04	72	55.4
2002-03	269	48.3
2001-02	249	49.0

THREE-POINTERS		
Year	Nat'l Rk	Pct
2020-21	338	22.3
2019-20	330	22.8
2018-19	224	30.3
2017-18	192	30.3
2016-17	294	25.3
2015-16	342	20.3
2014-15	344	18.7
2013-14	349	16.8
2012-13	122	29.3

2011-12	335	18.8
2010-11	326	19.9
2009-10	330	19.1
2008-09	285	23.1
2007-08	337	18.8
2006-07	327	19.8
2005-06	212	26.2
2004-05	219	25.5
2003-04	251	23.7
2002-03	27	34.5
2001-02	60	31.5
FREE THROWS		
Year	Nat'l Rk	Pct

Year	Nat'l Rk	Pct
2020-21	129	19.1
2019-20	139	19.7
2018-19	244	17.5
2017-18	297	16.7
2016-17	224	18.9
2015-16	270	18.6
2014-15	249	19.3
2013-14	221	21.2
2012-13	336	16.2
2011-12	172	20.3
2010-11	215	20.6
2009-10	206	20.2
2008-09	77	22.1
2007-08	99	21.4
2006-07	156	20.5
2005-06	116	21.1
2004-05	71	22.2
2003-04	150	20.9
2002-03	297	17.2
2001-02	232	19.6

AVERAGE P	OSSESSION I	.ENGTH
Year	Nat'l Rk	Sec.
2020-21	25	15.7
2019-20	87	16.7
2018-19	5	14.6
2017-18	14	15.4
2016-17	25	15.4
2015-16	19	15.5
2014-15	11	16.0
2013-14	10	15.3
2012-13	14	15.8
2011-12	3	14.5
2010-11	9	15.2
2009-10	6	15.0

Stats courtesy of Ken Pomeroy at KenPom.com

68.8

2003-04



SELECT PLAYER HIGHLIGHTS

ANTHONY, COLE (#2, Guard, New York, N.Y.)

ACC-record 34 points vs. Notre Dame in his college debut • All-ACC Freshman team and third-team All-ACC

GP-GS MIN AVE 3FG 3FG% DEF AVG FG FG% PTS Years 2019-20 .380 125 88 407 22-20 767 34.9 131-345 49-141 .348 96-128 .750 10 115 5.7 64 29 18.5

BARNES, HARRISON (#40, Forward, Ames, Iowa) Led Carolina in scoring in 2011 and 2012 • 2011 ACC Rookie of the Year • 2012 first-team All-ACC; 2016 U.S. Olympian

Years	GP-GS	MIN	AVE	FG	FG%	3FG	3FG%	FT	FT%	OFF	DEF	REB	AVG	PF	Α	T0	BL	ST	PTS	AVG
2010-11	37-36	1087	29.4	210-497	.423	67-195	.344	93-124	.750	75	141	216	5.8	72	53	72	16	27	580	15.7
2011-12	38-37	1111	29.2	229-521	.440	49-137	.358	141-195	.723	74	124	198	5.2	68	43	74	13	41	648	17.1
Totals	75-73	2198	29.3	439-1018	.431	116-332	.349	234-319	.734	149	265	414	5.5	140	96	146	29	68	1228	16.4

BERRY II, JOEL (#2, Guard, Apopka, Fla.)
2017 Final Four Most Outstanding Player • 2016 ACC Tournament MVP • 2018 third-team All-America and first-team All-ACC • two-time Cousy Award finalist • only Tar Heel to earn All-Final Four honors twice • second all-time at UNC in three-pointers

Years	GP-GS	MIN	AVE	FG	FG%	3FG	3FG%	FT	FT%	OFF	DEF	REB	AVG	PF	Α	T0	BL	ST	PTS	AVG
2014-15	30-0	397	13.2	40-99	.404	17-48	.354	28-37	.757	3	23	26	0.9	44	46	21	1	12	125	4.2
2015-16	40-39	1228	30.7	177-397	.446	68-178	.382	91-105	.867	26	108	134	3.4	89	151	62	9	58	513	12.8
2016-17	38-37	1155	30.4	182-427	.426	88-230	.383	106-137	.774	16	102	118	3.1	84	138	72	5	53	558	14.7
2017-18	36-36	1193	33.1	208-525	.396	93-270	.344	108-121	.893	20	107	127	3.5	58	116	68	12	42	617	17.1
Totals	144-112	3073	27.6	607-1448	410	277-726	366	333-400	833	65	340	405	2.8	275	451	223	27	165	1913	126

BLACK, JIMMY (#21, Guard, The Bronx, N.Y.)

Captain and starting point guard on 1982 national champions

Years	GP-GS	MIN	AVE	FG	FG%	3FG	3FG%	FT	FT%	OFF	DEF	REB	AVG	PF	Α	T0	BL	ST	PTS	AVG
1978-79	29			23-48	.479			18-29	.621			19	0.7	28	39		1	11	64	2.2
1979-80	27			46-102	.451			42-62	.677			15	0.6	68	85		8	42	134	5.0
1980-81	37			89-167	.533			93-118	.788			54	1.5	98	188		1	64	271	7.3
1981-82	34			100-195	.513			59-80	.738			59	1.7	81	213	87	8	58	259	7.6
Totals	127	2892	22.8	258-512	.504			212-289	.734			147	1.2	275	525	268	18	175	728	5.7

BRADLEY, DUDLEY (#22, Forward, Edgewood, Md.)
Defensive stalwart was MVP of the 1979 ACC Tournament

Years	GP-GS	MIN	AVE FG	FG%	3FG	3FG%	FT	FT%	OFF	DEF	REB	AVG	PF	Α	TO	BL	ST	PTS	AVG
1975-76	27		19-65	.292			8-16	.500			33	1.2	24	12		1	13	46	1.7
1976-77	33		17-48	.354			2-9	.222			39	1.2	33	15		3	19	36	1.2
1977-78	31		76-159	.478			22-41	.537			108	3.5	68	45		4	61	174	5.6
1978-79	29		109-213	.512			48-79	.608			105	3.6	76	57		8	97	266	9.2
Totals	120		221.495	456			20.1/5	552			282	2.4	177	120		16	100	522	11

BRENNAN, PETE (#35, Forward, Brooklyn, N.Y.)
Second-leading scorer on 1957 NCAA champions • 1958 ACC Player of the Year & first-team All-America

Years	GP-GS	MIN	AVE	FG	FG%	3FG	3FG% FT	FT%	OFF	DEF	REB	AVG	PF	Α	TO	BL	ST	PTS	AVG
1955-56	23			101-240	.421		107-162	.661			219	9.5	64					309	13.4
1956-57	32			143-363	.394		185-262	.706			332	10.4	99					471	14.7
1957-58	26			170-388	.436		214-291	.735			303	11.7	85					554	21.3
Totals	81			414-991	.418		506-715	.708			854	10.5	248					1334	16.5

BROOKS, GARRISON (#15, Forward, LaFayette, Ala.)

Led ACC in scoring in conference games, second-team All-ACC and league's Most Improved Player in 2019-20

Years	GP-GS	MIN	AVE	FG	FG%	3FG	3FG%	FT	FT%	OFF	DEF	REB	AVG	PF	Α	T0	BL	ST	PTS	AVG
2017-18	37-16	540	14.6	65-123	.528	0-0	_	37-63	.587	61	67	128	3.5	68	20	33	11	11	16 7	4.5
2018-19	36-36	825	22.9	116-202	.574	0-0	_	53-83	.639	82	121	203	5.6	104	44	30	18	20	285	7.9
2019-20	32-31	1118	34.9	207-387	.535	2-7	.286	123-192	.641	103	170	273	8.5	82	63	66	17	17	539	16.8
2020-21	28-25	782	27.9	112-239	.469	4-8	.500	57-94	.606	65	129	194	6.9	76	39	45	23	20	285	10.2
Totals	133-108	3265	24.5	500-951	.526	6-15.	400	270-432	.625	311	487	798	6.0	330	166	174	69	68	1276	9.6

BROWN, LARRY (#11, Guard, Long Beach, N.Y.)
Hall of Fame coach; leading scorer on Dean Smith's first UNC team; 1964 U.S. Olympic gold medalist

Years	GP-GS	MIN	AVE FG	FG%	3FG	3FG%	FT	FT%	OFF	DEF	REB	AVG	PF	Α	T0	BL	ST	PTS	AVG
1960-61	18		28-54	.519			25-34	.735			28	1.6	37					81	4.5
1961-62	17		90-204	.441]	101-127	.795			52	3.1	55					281	16.5
1962-63	21		102-231	.442			95-122	.779			50	2.4	71					299	14.2
Totals	56		220-489	450			221-283	781			130	23	163					661	11 8

BUNTING, BILL (#31, Forward, New Bern, N.C.)
Forward on 1967-68-69 teams that won three ACC championships and played in three Final Fours

Years	GP-GS	MIN	AVE FG	FG%	3FG	3FG%	FT	FT%	OFF	DEF	REB	AVG	PF	Α	T0	BL	ST	PTS	AVG
1966-67	32		96-212	.453			55-86	.639			179	5.6	84					247	7.7
1967-68	31		85-199	.427			75-110	.682			193	6.2	80					245	7.9
1968-69	32		217-363	.598			143-175	.817			247	7.7	99	42				577	18.0
Totals	95		398-774	.514			273-371	.736			619	6.5	263					1069	11.3

CALABRIA, DANTE (#24, Guard, Beaver Falls, Pa.)

Holds UNC single-season record for three-point accuarcy (.496 in 1994-95)

Years	GP-GS	MIN	AVE	FG	FG%	3FG	3FG%	FT	FT%	OFF	DEF	REB	AVG	PF	Α	T0	BL	ST	PTS	AVG
1992-93	35			24-52	.462	9-23	.391	7-9	.778			27	8.0	26	29	21	1	9	64	1.8
1993-94	35			93-216	.431	41-118	.347	55-76	.724			103	2.9	72	84	44	2	37	282	8.1
1994-95	33			120-237	.506	66-133	.496	41-57	.719			159	4.8	67	88	60	4	38	347	10.5
1995-96	32			136-320	.425	77-195	.395	56-79	.709	37	100	137	4.3	61	135	70	1	32	405	12.7
Totals	135	3188	23.6	373-825	452	193-469	.412	159-221	719	115	311	426	3.2	226	336	195	8	116	1098	8.1

CAPEL, JASON (#25, Forward, Fayetteville, N.C.) Led Carolina to the 2000 Final Four as a No. 8 seed

Years	GP-GS	MIN	AVE	FG	FG%	3FG	3FG%	FT	FT%	OFF	DEF	REB	AVG	PF	Α	T0	BL	ST	PTS	AVG
1998-99	26			69-161	.429	23-56	.411	76-89	.854	21	85	106	4.1	57	51	51	3	23	237	9.1
1999-2000	36			141-318	.443	46-121	.380	116-140	.829	66	179	245	6.8	103	92	87	9	35	444	12.3
2000-01	33			124-264	.470	56-134	.418	73-93	.785	62	180	242	7.3	74	111	54	9	36	377	11.4
2001-02	25			119-279	.427	39-126	.310	112-136	.824	65	149	214	8.6	68	75	65	2	29	389	15.6
Totals	120	3845	32.0	453-1022	.443	164-437	.375	377-458	.823	214	593	807	6.7	302	329	257	23	123	1447	12.1

CARTER, VINCE (#15, Guard/Forward, Daytona Beach, Fla.)

Earned All-ACC and All-America honors in 1998 • led UNC to consecutive ACC titles and Final Fours in 1997-98

Years	GP-GS	MIN	AVE	FG	FG%	3FG	3FG%	FT	FT%	OFF	DEF	REB	AVG	PF	Α	TO	BL	ST	PTS	AVG
1995-96	31			91-185	.492	19-55	.345	31-45	.689	51	68	119	3.8	57	40	36	18	20	232	7.5
1996-97	34			166-316	.525	36-107	.336	75-100	.750	58	94	152	4.5	72	83	47	26	49	443	13.0
1997-98	38			224-379	.591	44-107	.411	100-147	.680	74	121	195	5.1	61	74	40	36	45	592	15.6
Totals	103	2677	26.0	481-880	.547	99-269	.368	206-292	.705	183	283	466	4.5	190	197	123	80	114	1267	12.3

CHAMBERLAIN, BILL (#31, Forward, New York, N.Y.)

Most Valuable Player in 1971 NIT championship

Years	GP-GS	MIN	AVE	FG	FG%	3FG	3FG%	FT	FT%	OFF	DEF	REB	AVG	PF	Α	T0	BL	ST	PTS	AVG
1969-70	16		7	6-141	.539			32-49	.653			90	5.6	37	24				184	11.5
1970-71	31		17	9-313	.572			87-123	.707			216	7.0	87	86				445	14.4
1971-72	30		13	4-266	.504			60-83	.723			169	5.6	84	80				328	10.9
Totals	77		38	39-720	.540			179-255	.702			475	6.2	208	190				957	12.4

CHILCUTT, PETE (#32, Forward/Center, Eutaw, Ala.)
Senior tri-captain in 1991 leading UNC to ACC Tournament and NCAA East Regional titles

Years	GP-GS	MIN	AVE	FG	FG%	3FG	3FG%	FT	FT%	OFF	DEF	REB	AVG	PF	Α	TO	BL	ST	PTS	AVG
1987-88	34			66-117	.564	0-1	.000	36-51	.706			110	3.2	32	43	41	10	10	168	4.9
1988-89	37			110-205	.537	3-8	.375	33-53	.623			200	5.4	31	51	56	8	23	256	6.9
1989-90	34			132-257	.514	12-30	.400	30-42	.714			225	6.6	54	47	69	30	41	306	9.0
1990-91	35			175-325	.538	5-19	.263	65-85	.765			231	6.6	38	47	60	35	41	420	12.0
Totals	140	3180	22 7	483-904	534	20-58	345	164-231	710			766	5.5	155	188	226	83	115	1150	8.2

CLARK, RUSTY (#43, Center, Fayetteville, N.C.)

Holds UNC's single-game rebound record (30) • starting center on 1967-68-69 ACC champions that played in three Final Fours

Years	GP-GS	MIN	AVE	FG	FG%	3FG	3FG%	FT	FT%	OFF	DEF	REB	AVG	PF	Α	TO	BL	ST	PTS	AVG
1966-67	32			181-328	.552			85-123	.691			330	10.3	107					447	13.9
1967-68	31			187-393	.476			115-168	.684			345	11.1	100					489	15.8
1968-69	28			145-282	.514			113-157	.720			258	9.2	75	35				403	14.4
Totals	91			513-1003	.511			313-448	.699			933	10.3	282					1339	14.7

COTA, ED (#5, Guard, Brooklyn, N.Y.)

Only player in NCAA history with 1,000 points and assists and 500 rebounds • starting point guard in 1997-98-2000 Final Fours

Years	GP-GS	MIN	AVE	FG	FG%	3FG	3FG%	FT	FT%	OFF	DEF	REB	AVG	PF	Α	T0	BL	ST	PTS	AVG
1996-97	34			95-195	.487	8-25	.320	75-105	.714	22	71	93	2.7	49	234	124	8	57	273	8.0
1997-98	37			102-207	.493	10-33	.303	84-102	.824	31	102	133	3.6	41	274	113	7	58	298	8.1
1998-99	32			110-271	.406	42-102	.412	75-111	.676	29	108	137	4.3	41	238	118	5	37	337	10.5
1999-2000	35			131-296	.443	33-90	.367	59-81	.728	24	130	154	4.4	45	284	115	5	40	354	10.1
Totals	138	4631	33.6	438-969	.452	93-250	.372	293-399	.734	106	411	517	3.7	176	1030	470	25	192	1262	9.1

CUNNINGHAM, BILLY (#32, Forward, Brookyln, N.Y.)
Set NCAA record with 40 consecutive double-doubles • averaged UNC career record 15.4 rebounds • 1965 ACC Player of Year • first-team All-**America in 1964 and 1965**

Years	GP-GS	MIN	AVE	FG	FG%	3FG	3FG%	FT	FT%	OFF	DEF	REB	AVG	PF	Α	T0	BL	ST	PTS	AVG
1962-63	21			186-380	.489		10	05-170	.618			339	16.1	79					477	22.7
1963-64	24			233-526	.443		15	57-249	.631			379	15.8	83					623	26.0
1964-65	24			237-481	.493		13	35-212	.637			344	14.3	100					609	25.4
Totals	69			656-1387	.473		3	97-631	.629			1062	15.4	262					1709	24.8

DAUGHERTY, BRAD (#42, Center, Black Mountain, N.C.)
First-team All-America in 1986, All-ACC in 1985 and 1886 • finished career No. 1 at UNC in field goal percentage

Years	GP-GS	MIN	AVE	FG	FG%	3FG	3FG%	FT	FT%	OFF	DEF	REB	AVG	PF	Α	TO	BL	ST	PTS	AVG
1982-83	35			110-197	.558	0-1	.000	67-101	.663			181	5.2	106	33	52	36	10	287	8.2
1983-84	30			128-210	.610			59-87	.678			167	5.6	92	43	56	29	19	315	10.5
1984-85	36			238-381	.625			147-198	.742			349	9.7	112	77	103	45	28	623	17.3
1985-86	34			284-438	.648			119-174	.684			306	9.0	92	61	79	36	35	687	20.2
Totals	135	3973	29.4	760-1226	.620	0-1	.000	392-560	.700			1003	7.4	402	214	290	146	92	1912	14.2

DAVIS, ED (#32, Forward, Richmond, Va.)

Key reserve on 2009 national championship, leading team in blocked shots for season and rebounds in NCAA final

Years	GP-GS	MIN	AVE	FG	FG%	3FG	3FG%	FT	FT%	OFF	DEF	REB	AVG	PF	Α	T0	BL	ST	PTS	AVG
2008-09	38-2	716	18.8	99-191	.518	0-0	_	55-96	.573	83	167	250	6.6	74	22	40	65	14	253	6.7
2009-10	23-23	641	27.9	111-192	.578	0-0	_	87-132	.659	66	154	220	9.6	42	22	46	64	10	309	13.4
Totals	61-25	1357	22 2	210-383	548	0-0	_	142-228	623	149	221	470	77	116	44	86	129	24	562	9.2

DAVIS. HUBERT (#40. Guard. Burke. Va.)

Holds Carolina's career record for three-point accuracy (.435) • second-team All-ACC in 1992

Years	GP-GS	MIN	AVE	FG	FG%	3FG	3FG%	FT	FT%	OFF	DEF	REB	AVG	PF	Α	T0	BL	ST	PTS	AVG
1988-89	35			44-86	.512	4-13	.308	24-31	.774			27	8.0	10	9	12	1	3	116	3.3
1989-90	34			111-249	.446	44-111	.396	59-74	.797			60	1.8	42	52	31	6	33	325	9.6
1990-91	35			161-309	.521	64-131	.489	81-97	.835			85	2.4	35	66	37	9	30	467	13.3
1991-92	33			241-474	.508	85-198	.429	140-169	.828			76	2.3	42	52	45	7	42	707	21.4
Totals	137	2919	21.3	557-1118	.498	197-453	435	304-371	.819	27	221	248	1.8	129	179	125	23	108	1615	11.8

DAVIS, WALTER (#24, Forward, Pineville, N.C.)

Voted one of 50 greatest ACC players in history • 1976 Olympic gold medalist • averaged double figure scoring all four years

Years	GP-GS	MIN	AVE	FG	FG%	3FG	3FG%	FT	FT%	OFF	DEF	REB	AVG	PF	Α	TO	BL	ST	PTS	AVG
1973-74	27			161-322	.500			65-82	.793			126	4.7	54	72				387	14.3
1974-75	31			200-396	.505			98-130	.754			195	6.3	87	137				498	16.1
1975-76	29			190-351	.541			101-130	.777			166	5.7	83	96		16	71	481	16.6
1976-77	32			203-351	.578			91-117	.778			183	5.7	106	104		22	78	497	15.5
Totals	119			754-1420	531			355-459	773			670	5.6	330	409		38*	149*	1863	15.7

DEDMON, LEE (#35, Forward, Baltimore, Md.)

Was co-Most Valuable Player of the 1971 ACC Tournament • member of '71 NIT champions

Years	GP-GS	MIN	AVE	FG	FG%	3FG	3FG%	FT	FT%	OFF	DEF	REB	AVG	PF	Α	T0	BL	ST	PTS	AVG
1968-69	32			109-237	.460			59-97	.608			221	6.9	106	46				277	8.7
1969-70	25			133-276	.482			80-121	.661			235	9.4	86	46				346	13.8
1970-71	32			136-273	.498			124-170	.729			273	8.5	111	88				396	12.4
Totals	89			378-786	481			263-388	678			729	8.2	303	180				1019	114

DILLON, JOHN (#13, Forward, Savannah, Ga.)

Two-time All-America and leading scorer in 1946, UNC's first Final Four team

Years	GP-GS	MIN	AVE	FG	FG%	3FG	3FG%	FT	FT%	OFF	DEF	REB	AVG	PF	Α	T0	BL	ST	PTS	AVG
1945-46				74				36											184	
1945-46				178				96											452	
1946-47				70				60											200	
1947-48				58				66-98	.673					48					182	
Totals				380				258											1018	

DOHERTY, MATT (#44, Forward, East Meadow, N.Y.)
Starting small forward on 1982 NCAA champions • earned National Coach of the Year honors at Carolina in 2001

Years	GP-GS	MIN	AVE	FG	FG%	3FG	3FG%	FT	FT%	OFF	DEF	REB	AVG	PF	Α	T0	BL	ST	PTS	AVG
1980-81	28			57-125	.456			53-75	.707			84	3.0	42	67	61	3	23	167	6.0
1981-82	34			122-235	.519			71-92	.772			103	3.0	60	107	65	1	26	315	9.3
1982-83	36			124-283	.438	20-49	.408	111-142	.782			135	3.8	78	150	66	10	32	379	10.5
1983-84	31			115-233	.494			74-97	.763			124	4.0	50	124	67	17	29	304	9.8
Totals	129	4077	31.6	418-876	.477	20-49	.408	309-406	.761			446	3.5	230	448	259	31	110	1165	9.0

ELLINGTON, WAYNE (#22, Guard, Wynnewood, Pa.)

Most Outstanding Player in 2009 Final Four • finished his career second at UNC in three-pointers (229)

Years	GP-GS	MIN	AVE	FG	FG%	3FG	3FG%	FT	FT%	OFF	DEF	REB	AVG	PF	Α	T0	BL	ST	PTS	AVG
2006-07	38-37	909	23.9	164-379	.433	66-178	.371	51-61	.836	28	81	109	2.9	49	79	47	1	29	445	11.7
2007-08	39-38	1214	31.1	237-507	.467	78-195	.400	95-115	.826	41	133	174	4.5	62	78	66	7	44	647	16.6
2008-09	38-37	1155	30.4	215-445	.483	85-204	.417	87-112	.777	57	129	186	4.9	57	101	62	6	36	602	15.8
Totals	115-112	3278	28.5	616-1331	.463	229-577	.397	233-288	.809	126	343	469	4.1	168	258	175	14	109	1694	14.7

FELTON, RAYMOND (#2, Guard, Latta, S.C.)

Bob Cousy Award winner, All-ACC in 2005 • starting point guard on NCAA champions • set UNC single-game assist record (18)

Years	GP-GS	MIN	AVE	FG	FG%	3FG	3FG%	FT	FT%	OFF	DEF	REB	AVG	PF	Α	TO	BL	ST	PTS	AVG
2002-03	35	1240	35.4	151-379	.398	69-193	.358	79-114	.693	29	114	143	4.1	92	235	130	9	56	450	12.9
2003-04	30-30	1039	34.6	113-269	.420	35-112	.312	85-105	.810	17	102	119	4.0	70	213	102	7	63	346	11.5
2004-05	36-35	1142	31.7	150-330	.455	70-159	.440	94-134	.701	23	132	155	4.3	71	249	129	11	72	464	12.9
Tatala	101	2401	22.0	414 070	400	174 404	275	050 050	721		240	417	4 1	022	007	201	07	101	1000	10 E

FORD, PHIL (#12, Guard, Rocky Mount, N.C.)
Two-time National Player of the Year, three-time All-America and All-ACC • 1976 Olympic gold medalist • finished career as Carolina's alltime leader in points and assists • ACC Tournament MVP as a freshman in 1975

Years	GP-GS	MIN	AVE	FG	FG%	3FG	3FG% FT	FT%	OFF	DEF	REB	AVG	PF	Α	T0	BL	ST	PTS	AVG
1974-75	31			191-370	.516		126-161	.783			85	2.7	74	161				508	16.4
1975-76	29			206-387	.532		128-164	.780			51	1.8	72	203		1	52	540	18.6
1976-77	33			230-431	.534		157-184	.853			63	1.9	85	217		1	57	617	18.7
1977-78	30			238-452	.527		149-184	.810			62	2.1	69	172		3	54	625	20.8
Totals	123			865-1640	.527		560-693	.808			261	2.1	300	753		5*	163*	2290	16.6

FORTE, JOSEPH (#40, Guard, Greenbelt, Md.)

2001 ACC Player of the Year and first-team All-America • 2000 NCAA South Regional MVP

Years	GP-GS	MIN	AVE	FG	FG%	3FG	3FG%	FT	FT%	OFF	DEF	REB	AVG	PF	Α	T0	BL	ST	PTS	AVG
1999-2000	36			228-497	.459	56-156	.359	88-117	.752	58	140	198	5.5	78	94	85	15	54	600	16.7
2000-01	33			251-558	.450	55-146	.377	133-156	.853	41	160	201	6.1	60	116	84	12	67	690	20.9
Totals	69	2340	33.9	479-1055	.454	111-302	.368	221-273	.810	99	300	399	5.8	138	210	169	27	121	1290	18.7

FOX, RICK (#44, Forward, Nassau, The Bahamas)
1991 ACC Player of the Year and ACC Tournament MVP • hit game-winning shot to beat NCAA top seed Oklahoma in 1990

Years	GP-GS	MIN	AVE	FG	FG%	3FG	3FG%	FT	FT%	OFF	DEF	REB	AVG	PF	Α	TO	BL	ST	PTS	AVG
1987-88	34			59-94	.628	3-9	.333	15-30	.500			63	1.9	68	32	41	5	26	136	4.0
1988-89	37			165-283	.583	13-29	.448	83-105	.790			142	3.8	122	76	88	16	47	426	11.5
1989-90	34			203-389	.522	70-160	.438	75-102	.735			157	4.6	112	84	108	6	54	551	16.2
1990-91	35			206-455	.453	67-196	.342	111-138	.804			232	6.6	103	131	102	17	70	590	16.9
Totals	140	3180	22.7	633-1221	.518	153-394	.388	284-375	.757			594	4.2	405	323	339	44	197	1703	12.2

GREEN, DANNY (#14, Forward, North Babylon, N.Y.)

Played in more wins (123) than any Tar Heel • only UNC player with 1,000 points, 500 rebounds, 200 assists, 100 blocks & steals • one of three Tar Heels with Michael Jordan and James Worthy to win NCAA and NBA championships

Years	GP-GS	MIN	AVE	FG	FG%	3FG	3FG%	FT	FT%	OFF	DEF	REB	AVG	PF	Α	T0	BL	ST	PTS	AVG
2005-06	31-0	475	15.3	81-187	.433	27-76	.355	42-53	.792	36	80	116	3.7	50	33	41	32	21	231	7.5
2006-07	37-0	505	13.6	65-158	.411	24-81	.296	39-46	.848	31	72	103	2.8	52	42	31	25	24	193	5.2
2007-08	39-1	869	22.3	161-343	.469	56-150	.373	69-79	.873	67	126	193	4.9	91	77	74	47	48	447	11.5
2008-09	38-38	1040	27.4	184-391	.471	77-184	.418	52-61	.852	70	108	178	4.7	84	104	63	51	67	497	13.1
Totals	145-39	2889	19.9	491-1079	.455	184-491	.375	202-239	.845	204	386	590	4.1	277	256	209	155	160	1368	9.4

GRIMALDI, VINCE (#13/15, Forward, Philadelphia, Pa.)

Top three in scoring in three consecutive seasons

Years	GP-GS	MIN	AVE	G FG%	3FG	3FG%	FT	FT%	OFF	DEF	REB	AVG	PF	Α	T0	BL	ST	PTS	AVG
1950-51	27		132-40	.327			51-85	.600										315	11.7
1951-52	27		133-42	9 .310			55											321	11.8
1952-53	27		159-42	8 .371			64-100	.640										382	14.1
Totals	81		424-126	.336			170											1018	12.6

HANSBROUGH, TYLER (#50, Forward, Poplar Bluff, Mo.)
Only four-time first-team All-America and All-ACC player in ACC history • national champion • ACC's all-time leading scorer• NCAA record for free thows made • fourth-leading scorer in NCAA Tournament history • 2008 National Player of the Year

Years	GP-GS	MIN	AVE	FG	FG%	3FG	3FG%	FT	FT%	OFF	DEF	REB	AVG	PF	Α	T0	BL	ST	PTS	AVG
2005-06	31-30	943	30.4	199-349	.570	2-4	.500	187-253	.739	111	132	243	7.8	88	40	77	23	38	587	18.9
2006-07	38-38	1136	29.9	228-434	.525	1-4	.250	242-315	.768	117	184	301	7.9	90	45	74	17	41	699	18.4
2007-08	39-39	1286	33.0	289-535	.540	0-7	.000	304-377	.806	151	248	399	10.2	93	35	83	13	59	882	22.6
2008-09	34-34	1029	30.3	223-434	.514	9-23	.391	249-296	.841	103	173	276	8.1	77	34	63	12	42	704	20.7
Totals	1/12/1/11	1301	30.0	020 1752	536	12.20	216	092-12/1	701	492	727	1210	9.6	2/10	15/	297	65	190	2972	20.2

HAYWOOD, BRENDAN (#00, Center, Greensboro, N.C.)

Carolina's all-time leader in field goal percentage and blocked shots • led UNC to 2000 Final Four

Years	GP-GS	MIN	AVE	FG	FG%	3FG	3FG%	FT	FT%	OFF	DEF	REB	AVG	PF	Α	T0	BL	ST	PTS	AVG
1997-98	38			35-66	.530	0-0	_	40-63	.635	37	54	91	2.4	44	6	23	33	12	110	2.9
1998-99	34			160-247	.648	0-0		88-131	.672	85	150	235	6.9	96	33	66	60	10	408	12.0
1999-2000	36			191-274	.697	0-0	_	106-176	.602	96	175	271	7.5	108	37	68	91	7	488	13.6
2000-01	33			155-262	.592	0-0		95-184	.516	105	137	242	7.3	97	42	66	120	18	405	12.3
Totals	141	3315	23.5	541-849	.637	0-0		329-554	.594	323	516	839	6.0	345	118	223	304	47	1411	10.0

HENSON, JOHN (#31, Forward, Tampa, Fla.)

2011 and 2012 ACC Defensive Player of the Year, 2011 FoxSports.com National Defensive Player of the Year • 2012 first-team All-ACC • UNC's career leader in blocks per game and second all-time in blocks

Years	GP-GS	MIN	AVE	FG	FG%	3FG	3FG%	FT	FT%	OFF	DEF	REB	AVG	PF	Α	T0	BL	ST	PTS	AVG
2009-10	37-12	586	15.8	88-181	.486	4-18	.222	32-73	.438	60	103	163	4.4	39	34	45	60	26	212	5.7
2010-11	37-36	989	26.7	182-364	.500	1-6	.167	68-142	.479	120	254	374	10.1	65	30	76	118	22	433	11.7
2011-12	35-34	1019	29.1	205-410	.500	0-0	_	69-135	.511	89	259	348	9.9	55	44	45	101	20	479	13.7
Totals	109-82	2594	23.8	475-955	497	5-24	208	169-350	483	269	616	885	8.1	159	108	166	279	68	1124	10.3

HICKS, ISAIAH (#4, Forward, Oxford, N.C.)
Starting power forward on 2017 NCAA champions • shares UNC record for ACC wins (59) and is second in career games played (151) • key basket with 26 seconds to play in 2017 national championship game vs. Gonzaga

Years	GP-GS	MIN	AVE	FG	FG%	3FG	3FG%	FT	FT%	OFF	DEF	REB	AVG	PF	Α	T0	BL	ST	PTS	AVG
2013-14	34-0	249	7.3	15-36	.417	1-5	.200	11-19	.579	14	21	35	1.0	35	7	14	12	5	42	1.2
2014-15	38-3	562	14.8	99-182	.544	0-1	.000	54-87	.621	56	57	113	3.0	95	11	34	15	9	252	6.6
2015-16	40-3	723	18.1	132-215	.614	0-0	-	93-123	.756	79	106	185	4.6	121	27	47	23	20	357	8.9
2016-17	39-39	907	23.3	174-302	.576	0-0	-	113-145	.779	72	141	213	5.5	119	55	64	29	16	461	11.8
Totals	151-45	2441	16.2	420-735	.571	1-6	.167	271-374	.725	221	325	546	3.6	370	100	159	79	50	1112	7.4

JACKSON, JUSTIN (#44, Forward, Tomball, Texas)
2017 consensus first-team All-America and ACC Player of the Year • joined Lennie Rosnebluth and Ty Lawson as the only Tar Heels to win ACC Player-of-the-Year honors and lead UNC to NCAA title in the same year • set single-season UNC record for three-pointers with 105 in 2017 • second in UNC history in NCAA Tournament scoring with 239 points • led UNC in scoring in 2017 Final Four with 38 points • joined Rick Fox as the only Tar Heels with 1,600 points, 150 three-pointers, 400 rebounds and 300 assists

Years	GP-GS	MIN	AVE	FG	FG%	3FG	3FG%	FT	FT%	OFF	DEF	REB	AVG	PF	Α	T0	BL	ST	PTS	AVG
2013-14	38-37	1014	26.7	157-329	.477	28-92	.304	66-93	.710	52	87	139	3.7	55	88	52	19	20	408	10.7
2014-15	40-38	1135	28.4	194-416	.466	35-120	.292	64-96	.667	71	85	156	3.9	69	113	42	17	25	487	12.2
2015-16	40-39	1280	32.0	264-596	.443	105-284	.370	98-131	.748	58	128	186	4.7	55	113	68	9	31	731	18.3
Totals	118-114	3429	29.1	615-1341	.459	168-496	.339	228-320	.713	181	300	481	4.1	179	314	162	45	76	1626	13.8

JAMISON, ANTAWN (#31, Forward, Charlotte, N.C.)
1998 National and ACC Player of the Year, ACC Tournament and NCAA East Regional MVP • three-time first-team All-ACC

Years	GP-GS	MIN	AVE	FG	FG%	3FG	3FG%	FT	FT%	OFF	DEF	REB	AVG	PF	Α	T0	BL	ST	PTS	AVG
1995-96	32			201-322	.624	0-1	.000	82-156	.526	119	190	309	9.7	69	33	59	33	25	484	15.1
1996-97	35			270-496	.544	2-11	.182	126-203	.621	131	198	329	9.4	93	30	63	22	40	668	19.1
1997-98	37			316-546	.579	6-15	.400	184-276	.667	126	263	389	10.5	94	30	61	30	28	822	22.2
Totals	104	3478	33.4	787-1364	.577	8-27	.296	392-635	.617	376	651	1027	9.9	256	93	183	85	93	1974	19.0

JOHNSON, BRICE (#11, Forward, Orangeburg, S.C.)
2016 consensus first-team All-America, first-team All-ACC, NCAA East Regional MVP and All-ACC Tournament, All-East Regional and All-Final Four • set UNC's single-season rebound (416) and double-doubles (23) record in 2016

Years	GP-GS	MIN	AVE	FG	FG%	3FG	3FG%	FT	FT%	OFF	DEF	REB	AVG	PF	Α	T0	BL	ST	PTS	AVG
2012-13	36-2	380	10.6	90-176	.511	0-0	-	15-26	.577	33	82	115	3.2	56	10	19	19	17	195	5.4
2013-14	34-2	661	19.4	150-265	.566	0-0	_	51-82	.622	77	132	209	6.1	95	30	40	43	25	351	10.3
2014-15	38-37	940	24.7	207-366	.566	0-0	_	78-115	.678	89	206	295	7.8	112	35	58	42	26	492	12.9
2015-16	40-39	1121	28.0	267-435	.614	0-0	-	144-184	.783	115	301	416	10.4	106	58	71	59	43	678	17.0
Totals	148-80	3102	21.0	714-1242	.575	0-0	-	288-407	.708	314	721	1035	7.0	369	133	188	163	111	1716	11.6

JOHNSON, CAMERON (#13, Guard, Moon Township, Pa.)

Led ACC in three-point percentage in 2019 (.457) • second-most threes in a season in UNC history (96) • first-team All-ACC

Years	GP-GS	MIN	AVE	FG	FG%	3FG	3FG%	FT	FT%	OFF	DEF	REB	AVG	PF	Α	T0	BL	ST	PTS	AVG
2017-18	26-20	762	29.3	113-265	.426	47-138	.341	50-59	.847	44	78	122	4.7	45	60	27	5	18	323	12.4
2018-19	36-36	1078	29.9	211-417	.506	96-210	.457	90-110	.818	65	142	207	5.8	53	86	54	10	43	608	16.9
Totals	62-56	1840	29.7	324-682	475	143-348	411	140-160	828	100	220	320	5.3	QQ	146	21	15	16	931	15.0

JONES, BOBBY (#34, Forward, Charlotte, N.C.)

Finished career as Carolina's leader in field goal percentage (.608) • 2019 Naismith Hall of Fame inductee

Years	GP-GS	MIN	AVE	FG	FG%	3FG	3FG%	FT	FT%	OFF	DEF	REB	AVG	PF	Α	T0	BL	ST	PTS	AVG
1971-72	31			127-190	.668			62-95	.653			195	6.3	78	75				316	10.2
1972-73	33			206-343	.601			84-128	.656			348	10.5	89	130				496	15.0
1973-74	28			189-326	.580			74-120	.617			274	9.8	72	80				452	16.1
Totals	92			522-859	.608			220-343	.641			817	8.9	239	285				1264	13.7

JORDAN, MICHAEL (#23, Guard, Wilmington, N.C.)
Two-time National Player of the Year, All-America and Olympic gold medalist • hit game-winning shot against Georgetown in 1982 NCAA championship game • named best male athlete in ACC history and ESPN's Greatest Athlete of the 20th Century

Years	GP-GS	MIN	AVE	FG	FG%	3FG	3FG%	FT	FT%	OFF	DEF	REB	AVG	PF	Α	T0	BL	ST	PTS	AVG
1981-82	34			191-358	.534			78-108	.722			149	4.4	91	61	57	8	41	460	13.5
1982-83	36			282-527	.535	34-76	.447	123-167	.737			197	5.5	110	56	76	28	78	721	20.0
1983-84	31			247-448	.551			113-145	.779			163	5.3	70	64	67	35	50	607	19.6
Totals	101	3107	30.8	720-1333	.540	34-76	.447	314-420	.748			509	5.0	271	181	200	71	169	1788	17.7

KARL, GEORGE (#22, Guard, Pittsburgh, Pa.)
Point guard led UNC to 1972 Final Four and 1971 NIT title

Years	GP-GS	MIN	AVE	FG	FG%	3FG	3FG%	FT	FT%	OFF	DEF	REB	AVG	PF	Α	TO	BL	ST	PTS	AVG
1970-71	32			150-286	.524			92-115	.800			104	3.3	88	78				392	12.3
1971-72	29			125-241	.519			89-113	.788			72	2.5	85	124				339	11.7
1972-73	33			219-437	.501			124-163	.761			103	3.1	105	192				562	17.0
Totals	94			494-964	.512			305-391	.780			279	3.0	278	394				1293	13.8

KEARNS, TOMMY (#40, Guard, Bergenfield, N.J.)

Point guard on 1957 team that went 32-0 and won NCAA title • two-time All-ACC selection

Years	GP-GS	MIN	AVE	FG	FG%	3FG	3FG%	FT	FT%	OFF	DEF	REB	AVG	PF	Α	T0	BL	ST	PTS	AVG
1955-56	22			38-106	.358			55-85	.647			45	2.0	49					131	5.9
1956-57	32			138-318	.434			135-190	.711			100	3.1	82					411	12.8
1957-58	26			135-328	.412			118-188	.627			93	3.6	71					388	14.9
Totals	80			311-752	414			308-463	665			238	3.0	202					930	116

KUESTER, JOHN (#15, Guard, Richmond, Va.)

MVP of the ACC Tournament and NCAA East Regional in 1977

Years	GP-GS	MIN	AVE FG	FG%	3FG	3FG%	FT	FT%	OFF	DEF	REB	AVG	PF	Α	TO	BL	ST	PTS	AVG
1973-74	28		10-20	.500			12-15	.800			12	0.4	25	22				32	1.1
1974-75	31		30-66	.455			33-49	.673			30	0.9	57	61				93	3.0
1975-76	29		86-193	.446			30-42	.714			54	1.9	74	154		4	52	202	7.0
1976-77	33		125-242	.517			71-87	.816			73	2.2	80	133		4	66	321	9.7
Totals	121		251-521	192		1	46.102	756			160	1 /	236	270		Q*	110*	6/18	5.4

KUPCHAK, MITCH (#21, Center, Brentwood, N.Y)
ACC Player of the Year and All-America in 1976 • one of seven Tar Heels to average a double-double in back-to-back seasons

Years	GP-GS	MIN	AVE	FG FG%	3FG	3FG%	FT	FT%	OFF	DEF	REB	AVG	PF	Α	TO	BL	ST	PTS	AVG
1972-73	33		99-1	.604			56-95	.589			165	5.0	57	34				254	7.7
1973-74	27		123-2	19 .562			44-70	.629			191	7.1	67	50				290	10.7
1974-75	31		239-3	97 .602			97-150	.647			334	10.8	90	39				575	18.5
1975-76	28		190-3	.576			112-150	.747			316	11.3	77	37		32	15	492	17.6
Totals	110		651-11	10 586			309-465	665			1006	25	291	160		22*	15*	1611	135

LaGARDE, TOMMY (#35, Forward, Detroit, Mich.)

1976 Olympic gold medalist

Years	GP-GS	MIN	AVE FG	FG%	3FG	3FG%	FT	FT%	OFF	DEF	REB	AVG	PF	Α	TO	BL	ST	PTS	AVG
1973-74	22		20-36	.556			9-19	.474			34	1.5	24	4				49	2.2
1974-75	31		83-157	.529			72-98	.735			143	4.6	98	36				238	7.7
1975-76	29		156-255	.612			106-131	.809			221	7.6	89	24		15	26	418	14.4
1976-77	20		108-182	.593			86-110	.782			147	7.4	69	18		31	18	302	15.1
Totals	102		367-630	.583			273-358	.763			545	5.3	280	82		46*	44*	1007	9.9

LANG, KRIS (#42, Forward, Gastonia, N.C.)
Four-year starter led UNC to 2000 Final Four and a No. 1 ranking in 2001

Years	GP-GS	MIN	AVE	FG	FG%	3FG	3FG%	FT	FT%	OFF	DEF	REB	AVG	PF	Α	T0	BL	ST	PTS	AVG
1998-99	34			148-256	.578	0-0	_	63-94	.670	52	130	182	5.4	72	16	49	16	22	359	10.6
1999-2000	35			122-240	.508	0-0		51-78	.654	55	96	151	4.3	68	10	54	21	19	295	8.4
2000-01	33			160-291	.550	0-0	_	53-102	.520	69	119	188	5.7	76	23	52	22	18	373	11.3
2001-02	26			146-291	.502	0-1	.000	73-113	.646	43	114	157	6.0	62	25	51	33	22	365	14.0
Totals	128	3259	25.5	576-1078	.534	0-1	.000	240-387	.620	219	459	678	5.3	278	74	206	92	81	1392	10.9

LARESE, YORK (#22, Forward, New York, N.Y.)

Three-time All-ACC selection • holds ACC single-game free throw record (21 for 21 against Duke)

Years	GP-GS	MIN	AVE	FG	FG%	3FG	3FG%	FT	FT%	OFF	DEF	REB	AVG	PF	Α	T0	BL	ST	PTS	AVG
1958-59	25	854	34.2	141-310	.454			96-132	.727			128	5.1	76	73				378	15.1
1959-60	24			123-310	.397			131-151	.868			132	5.5	69					377	15.7
1960-61	23			204-437	.467			124-158	.785			147	6.4	61					532	23.1
Totals	72			468-1057	.443			351-441	.796			407	5.7	206					1287	17.9

LAWSON, TY (#5, Guard, Clinton, Md.)
Led UNC to 2009 NCAA title • Cousy Award winner, first-team All-America, ACC Player of the Year and NCAA South Regional MVP • second in ACC history in assist-error • set single-season ACC assist-error record in 2009 • set NCAA finals record with eight steals against Michigan State

Years	GP-GS	MIN	AVE	FG	FG%	3FG	3FG%	FT	FT%	OFF	DEF	REB	AVG	PF	Α	T0	BL	ST	PTS	AVG
2006-07	38-31	977	25.7	141-282	.500	31-87	.356	75-109	.688	27	85	112	2.9	90	213	83	4	58	388	10.2
2007-08	32-29	810	25.3	140-272	.515	30-83	.361	96-115	.835	15	72	87	2.7	56	165	70	1	51	406	12.7
2008-09	35-35	1048	29.9	182-342	.532	51-108	.472	166-208	.798	23	81	104	3.0	59	230	66	5	75	581	16.6
Totals	105-95	2835	27.0	463-896	.517	112-278	.403	337-432	.780	65	238	303	2.9	205	608	219	10	184	1375	13.1

LEBO, JEFF (#14, Guard, Carlisle, Pa.)

Is second in career three-point accuracy and fourth in free throw percentage

Years	GP-GS	MIN	AVE	FG	FG%	3FG	3FG%	FT	FT%	OFF	DEF	REB	AVG	PF	Α	T0	BL	ST	PTS	AVG
1985-86	34			130-253	.514			54-73	.740			84	2.5	70	137	46	1	40	314	9.2
1986-87	34			156-293	.532	67-149	.450	79-93	.849			72	2.1	73	144	64	3	46	458	13.5
1987-88	33			120-275	.436	78-168	.464	86-98	.878			87	2.6	66	159	76	1	34	404	12.2
1988-89	32			118-274	.431	66-176	.375	89-103	.864			84	2.6	75	140	77	2	39	391	12.2
Totals	133	4048	30.4	524-1095	479	211-493	428	308-367	839			327	25	284	580	263	7	159	1567	11.8

LEWIS, BOBBY (#22, Guard, Washington, D.C.)
Holds single-game UNC scoring record (49 vs. Florida State) • two-time All-America • third in career points per game

Years	GP-GS	MIN	AVE	FG	FG%	3FG	3FG%	FT	FT%	OFF	DEF	REB	AVG	PF	Α	T0	BL	ST	PTS	AVG
1964-65	24			191-391	.488		123-	-175	.703			192	8.0	53					505	21.0
1965-66	27			259-489	.530		222-	-274	.810			142	5.3	59					740	27.4
1966-67	32			212-475	.446		167-	-211	.791			176	5.5	82					591	18.5
Totals	83			662-1355	.489		512	-660	.776			510	6.1	194					1836	22.1

LIFSON, AL (#12/21, Forward, Elizabeth, N.J.)

Held UNC career scoring mark prior to Lennie Rosenbluth

Years	GP-GS	MIN	AVE	FG	FG%	3FG	3FG%	FT	FT%	OFF	DEF	REB	AVG	PF	Α	T0	BL	ST	PTS	AVG
1951-52	27			163-401	.406			99											425	15.8
1952-53	23			119-334	.356			100-142	.704										338	14.7
1953-54	19			102-260	.392			74-97	.763			66	3.5	71					278	14.6
1954-55	21			93-216	.431			95-139	.683			88	4.2	76					281	13.4
Totals	90			477-1211	394			368				154*	3 9*	147*					1322	147

LITTLE, NASSIR (#5, Forward, Orange Park, Fla.) Selected in the first round of the 2019 NBA Draft by Portland

Years	GP-GS	MIN	AVE	FG	FG%	3FG	3FG%	FT	FT%	OFF	DEF	REB	AVG	PF	Α	T0	BL	ST	PTS	AVG
2018-19	36-0	654	18.2	131-273	.480	14-52	.269	77-100	.770	58	109	167	4.6	59	24	48	19	19	353	9.8

LYNCH, GEORGE (#34, Forward, Roanoke, Va.)
Captain on 1993 national champions • second in UNC career steals and third in rebounds

Years	GP-GS	MIN	AVE	FG	FG%	3FG	3FG%	FT	FT%	OFF	DEF	REB	AVG	PF	Α	T0	BL	ST	PTS	AVG
1989-90	34			112-215	.521	1-3	.333	67-101	.663			183	5.4	105	34	66	14	37	292	8.6
1990-91	35			172-329	.523	7-10	.700	85-135	.630			258	7.4	91	41	86	15	49	436	12.5
1991-92	33			192-356	.539	1-8	.125	74-114	.649			291	8.8	105	86	77	10	66	459	13.9
1992-93	38			235-469	.501	2-11	1.82	88-132	.667			365	9.6	85	72	89	21	89	560	14.7
Totals	140	3705	26.5	711-1369	.519	11-32	.344	314-482	.651	249	848	1097	7.8	386	233	318	60	241	1747	12.5

MADDEN, KEVIN (#22, Forward, Staunton, Va.)

Scored over 1,000 points • key scorer on 1989 ACC Tournament champions

Years	GP-GS	MIN	AVE	FG	FG%	3FG	3FG%	FT	FT%	OFF	DEF	REB	AVG	PF	Α	T0	BL	ST	PTS	AVG
1985-86	34			68-115	.591			32-46	.696			61	1.8	35	38	34	6	11	168	4.9
1987-88	32			107-186	.575	19-41	.463	41-60	.683			90	2.8	40	51	45	5	25	274	8.6
1988-89	37			224-381	.588	8-31	.258	86-141	.610			177	4.8	67	70	66	17	37	542	14.6
1989-90	31			120-211	.569	2-12	.167	70-99	.707			147	4.7	57	58	65	7	27	312	10.1
Totals	134	2867	21.4	519-893	.581	29-84	.345	229-346	.662			475	3.5	199	217	210	35	100	1296	9.7

MARSHALL, KENDALL (#5, Point Guard, Dumfries, Va.)
2012 Bob Cousy Award winner, CBSSports.com first-team All-America • set ACC career record for assist-turnover ratio, second in ACC history in assists per game, UNC career leader in assists per game and assist-turnover ratio • set ACC single-season records in 2012 for assists, assists per game and double-figure assist games

Years	GP-GS	MIN	AVE	FG	FG%	3FG	3FG%	FT	FT%	OFF	DEF	REB	AVG	PF	Α	T0	BL	ST	PTS	AVG
2010-11	37-20	912	24.6	76-182	.418	20-53	.377	58-84	.690	6	71	77	2.1	50	230	92	3	40	230	6.2
2011-12	36-35	1188	33.0	105-225	.467	28-79	.354	55-79	.696	6	88	94	2.6	56	351	101	6	43	293	8.1
Totals	73-55	2100	28.8	181-407	.445	48-132	.364	113-163	.693	12	159	171	2.3	106	581	193	9	83	523	7.2

MAY, SEAN (#42, Forward, Bloomington, Ind.)
2005 Final Four Most Outstanding Player, NCAA Regional MVP, ACC Male Athlete of the Year, All-ACC • 26 points, 10 rebounds in national championship game vs. Illinois

Years	GP-GS	MIN	AVE	FG	FG%	3FG	3FG%	FT	FT%	OFF	DEF	REB	AVG	PF	Α	T0	BL	ST	PTS	AVG
2002-03	11	306	27.8	51-108	.472	0-4	.000	23-40	.575	25	64	89	8.1	24	11	21	20	17	125	11.4
2003-04	29-29	839	28.9	163-352	.463	0-4	.000	115-167	.689	100	185	285	9.8	76	40	69	37	40	441	15.2
2004-05	37-36	992	26.8	228-402	.567	0-3	.000	191-252	.758	142	255	397	10.7	88	62	94	38	43	647	17.5
Totals	77	2137	27.8	442-862	.513	0-11	.000	329-459	.717	267	504	771	10.0	188	113	184	95	100	1213	15.8

MAYE, LUKE (#32, Forward, Hendersonville, N.C.)

2017 NCAA South Regional Most Outstanding Player • made game-winning basket with 0.3 seconds to play to beat Kentucky in 2017 Elite Eight • first-team All-ACC as a junior • two-time second-team Academic All-America and two-time ACC Scholar-Athlete of the Year • most rebounds in consecutive seasons by a Tar Heel • only Tar Heel to score 30 points at both Duke and NC State and only Tar Heel with three 30-point games against NC State

Years	GP-GS	MIN	AVE	FG	FG%	3FG	3FG%	FT	FT%	OFF	DEF	REB	AVG	PF	Α	T0	BL	ST	PTS	AVG
2015-16	33-0	178	5.4	15-40	.375	2-7	.286	60-14	.429	24	30	54	1.6	26	7	10	3	3	38	1.2
2016-17	35-1	497	14.2	78-163	.479	16-40	.400	22-38	.579	58	80	138	3.9	63	41	30	7	15	194	5.5
2017-18	37-37	1193	32.2	251-516	.486	50-116	.431	73-117	.624	113	260	373	10.1	92	88	69	38	36	625	16.9
2018-19	36-36	1112	30.9	198-460	.430	36-125	.288	103-133	.774	92	285	377	10.5	93	84	71	20	23	535	14.9
Totals	141-74	2980	21.1	542-1179	.460	104-288	.361	204-302	.675	287	655	942	6.7	274	220	180	68	77	1392	9.9

McADOO, JAMES MICHAEL (#43, Forward, Norfolk, Va.) Second-team All-ACC in 2013 and 2014

Years	GP-GS	MIN	AVE	FG	FG%	3FG	3FG%	FT	FT%	OFF	DEF	REB	AVG	PF	Α	T0	BL	ST	PTS	AVG
2011-12	38-3	594	15.6	85-196	.434	0-0	-	60-94	.638	53	94	147	3.9	53	11	29	13	33	230	6.1
2012-13	36-36	1076	29.9	209-470	.445	0-2	.000	100-173	.578	89	174	263	7.3	84	41	96	14	54	518	14.4
2013-14	34-34	1023	30.1	173-378	.458	0-7	.000	138-257	.537	90	140	230	6.8	92	59	48	31	45	484	14.2
Totals	109.72	2603	2/1 0	467-1044	447	0.0	nnn	209 524	560	222	400	640	5.0	220	111	172	50	122	1222	11.4

McADOO, ROBERT (#35, Center, Greensboro, N.C.)

First-team All-America, ACC Tournament MVP • led UNC to 1972 Final Four

Years	GP-GS	MIN	AVE	FG	FG%	3FG	3FG%	FT	FT%	OFF	DEF	REB	AVG	PF	Α	TO	BL	ST	PTS	AVG
1971-72	31			243-471	.516	_	_	118-167	.707			312	10.1	83	72				604	19.5

McCANTS, RASHAD (#32, Forward, Asheville, N.C.)

First-team All-ACC in 2004 • second-leading scorer on 2005 national champions

Years	GP-GS	MIN	AVE	FG	FG%	3FG	3FG%	FT	FT%	OFF	DEF	REB	AVG	PF	Α	T0	BL	ST	PTS	AVG
2002-03	35	1048	29.9	215-438	.491	72-174	.414	92-132	.697	58	104	162	4.6	95	51	81	19	49	594	17.0
2003-04	30-29	961	32.0	216-451	.479	78-191	.408	89-119	.748	62	75	137	4.6	62	65	76	20	53	599	20.0
2004-05	33-30	856	25.9	183-374	.489	71-168	.423	91-126	.722	27	72	99	3.0	80	88	63	22	43	528	16.0
Totals	QQ	2865	29.2	614-1263	486	221-533	415	272-377	721	147	251	308	41	237	204	220	61	145	1721	17.6

McINNIS, JEFF (#5, Guard, Charlotte, N.C.)
Point guard on 1995 NCAA Southeast Regional champions • two-time All-ACC (second team in 1996, third team in 1995)

Years	GP-GS	MIN	AVE	FG	FG%	3FG	3FG%	FT	FT%	OFF	DEF	REB	AVG	PF	Α	T0	BL	ST	PTS	AVG
1993-94	35			70-153	.458	27-65	.415	30-47	.638			58	1.7	31	85	50	0	26	197	5.6
1994-95	34			155-316	.491	44-112	.393	66-99	.667			138	4.1	74	180	72	0	44	420	12.4
1995-96	31			178-409	.435	67-171	.392	88-110	.800	17	64	81	2.6	72	170	78	0	38	511	16.5
Totals	100	2745	27.5	403-878	.459	138-348	.397	184-256	.719	63	214	277	2.8	177	435	200	0	108	1128	11.3

MEEKS, KENNEDY (#3, Forward, Charlotte, N.C.)
One of six Tar Heels to start in two national championship games • fifth in career rebounds at UNC with 1,052 • career-high 25 points and 14 rebounds in 2017 national semifinal vs. Oregon • career-high 17 rebounds in 2017 South Regional final vs. Kentucky • had key offensive rebound, block and steal in the final 30 seconds of the 2017 national championship game vs. Gonzaga

Years	GP-GS	MIN	AVE	FG	FG%	3FG	3FG%	FT	FT%	OFF	DEF	REB	AVG	PF	Α	TO	BL	ST	PTS	AVG
2013-14	34-17	553	16.3	103-188	.548	0-0	_	51-87	.586	80	127	207	6.1	58	27	35	27	11	257	7.6
2014-15	37-32	862	23.3	168-299	.562	0-1	.000	84-131	.641	95	176	271	7.3	98	39	58	46	23	420	11.4
2015-16	33-28	679	20.6	131-239	.548	0-0	_	42-61	.689	80	116	196	5.9	74	35	46	34	27	304	9.2
2016-17	40-40	973	24.3	206-371	.555	0-0	-	89-143	.622	152	226	378	9.5	94	41	48	47	38	501	12.5
Totals	144-117	3067	21.3	608-1097	554	0-1	000	266-422	630	407	645	1052	7.3	324	142	187	154	99	1482	10.3

MILLER, LARRY (#44, Forward, Catasauqua, Pa.)

Two-time All-America, ACC Player of the Year and ACC Tournament MVP

Years	GP-GS	MIN	AVE	FG	FG%	3FG	3FG% FT	FT%	OFF	DEF	REB	AVG	PF	Α	TO	BL	ST	PTS	AVG
1965-66	27			219-400	.548		127-187	.679			277	10.3	64					565	20.9
1966-67	32			278-553	.503		144-218	.661			299	9.3	90					700	21.9
1967-68	32			268-545	.492		181-256	.707			261	8.2	70					717	22.4
Totals	91			765-1498	.511		452-661	.684			837	9.2	224					1982	21.8

MOE, DOUG (#35, Forward, Brooklyn, N.Y.)

Second in UNC career rebounding average • one of seven Tar Heels to average a career double-double

Years	GP-GS	MIN	AVE	FG	FG%	3FG	3FG% FT	FT%	OFF	DEF	REB	AVG	PF	Α	T0	BL	ST	PTS	AVG
1958-59	25	846	33.8	106-265	.400		104-164	.634			179	7.2	74	67				316	12.6
1959-60	12			60-144	.417		82-113	.726			135	11.3	36					202	16.8
1960-61	23			163-401	.406		143-207	.691			321	14.0	58					469	20.4
Totals	60			329-810	406		329-484	680			635	10.6	168					987	16.5

MONTROSS, ERIC (#00, Center, Indianapolis, Ind.)

Two-time All-ACC, 1994 All-America • starting center on 1993 national champions

Years	GP-GS	MIN	AVE	FG	FG%	3FG	3FG%	FT	FT%	OFF	DEF	REB	AVG	PF	Α	T0	BL	ST	PTS	AVG
1990-91	35			81-138	.587	0-0	_	41-67	.612			148	4.2	79	11	32	30	6	203	5.8
1991-92	31			140-244	.574	0-0		68-109	.624			218	7.0	112	18	47	30	17	348	11.2
1992-93	38			222-361	.615	0-0		156-228	.684			290	7.6	113	28	66	47	22	600	15.8
1993-94	35			183-327	.560	0-0	_	110-197	.558			285	8.1	104	29	66	62	18	476	13.6
Totals	139	3501	25.2	626-1070	.585	0-0		375-601	.624	334	607	941	6.8	408	86	211	169	63	1627	11.7

O'KOREN, MIKE (#31, Forward, Jersey City, N.J.)

One of seven ACC players to earn first-team All-America honors three times • scored 31 against UNLV in 1977 Final Four

Years	GP-GS	MIN	AVE	FG	FG%	3FG	3FG% FT	FT%	OFF	DEF	REB	AVG	PF	Α	TO	BL	ST	PTS	AVG
1976-77	33			172-298	.577		114-157	.726			217	6.6	91	60		7	48	458	13.9
1977-78	27			173-269	.643		122-163	.748			180	6.7	76	85		7	46	468	17.3
1978-79	28			135-259	.521		144-188	.766			202	7.2	77	99		15	46	414	14.8
1979-80	29			163-298	.547		99-152	.651			216	7.4	83	104		8	43	425	14.7
Totals	117	1012	8.7	643-1124	.572		479-660	.726			815	7.0	327	348	73	37	183	1765	15.1

OKULAJA, ADEMOLA (#13, Forward, Berlin, Germany)
First-team All-ACC in 1999 • starting small forward on 1997 and 1998 ACC champions, Final Four teams

Years	GP-GS	MIN	AVE	FG	FG%	3FG	3FG%	FT	FT%	OFF	DEF	REB	AVG	PF	A	T0	BL	ST	PTS	AVG
1995-96	32			64-122	.525	20-41	.488	49-66	.742	65	102	167	5.2	/2	69	63	8	34	197	6.2
1996-97	35			101-243	.416	40-111	.360	38-66	.576	80	146	226	6.5	76	96	67	7	51	280	8.0
1997-98	38			104-251	.414	24-93	.258	71-114	.623	75	138	213	5.6	72	80	59	8	44	303	8.0
1998-99	34			155-351	.442	59-137	.431	105-141	.745	90	194	284	8.4	54	82	67	10	46	474	13.9
Totals	139	4390	31.6	424-967	438	143-382	.374	263-387	680	310	580	890	64	274	327	256	33	175	1254	9.0

PAIGE, MARCUS (#5, Guard, Marion, Iowa)

First-team All-ACC and second-team All-America in 2014 • three-time Academic All-America and two-time winner of the ACC's Skip Prosser Award • set UNC records for most career 3FGs and most NCAA Tournament threes in a season and career • one of two players in ACC history with 1,800 points, 500 assists, 300 rebounds, 275 three-pointers and 200 steals

Years	GP-GS	MIN	AVE	FG	FG%	3FG	3FG%	FT	FT%	OFF	DEF	REB	AVG	PF	Α	TO	BL	ST	PTS	AVG
2012-13	35-34	1021	29.2	95-267	.356	45-131	.344	51-61	.836	8	86	94	2.7	61	161	86	5	48	286	8.2
2013-14	34-33	1211	35.6	191-434	.440	86-221	.389	128-146	.877	18	91	109	3.2	68	143	73	7	51	596	17.5
2014-15	38-38	1263	33.2	172-416	.413	94-238	.395	96-111	.865	14	96	110	2.9	62	170	73	8	65	534	14.1
2015-16	34-34	1075	31.6	141-354	.398	74-208	.356	72-93	.774	15	71	86	2.5	51	128	42	15	39	428	12.6
Totals	141-139	4570	32.4	599-1471	.407	299-798	.375	347-411	.844	55	344	399	2.8	242	602	274	35	203	1844	13.1

PERKINS, SAM (#41, Center, Latham, N.Y.)

Held school record for rebounds from 1984 to 2009 • three-time first-team All-America • 1981 ACC Rookie of the Year • UNC's third-leading scorer in history • starting center on 1982 national champions

Years	GP-GS	MIN	AVE	FG	FG%	3FG	3FG%	FT	FT%	OFF	DEF	REB	AVG	PF	Α	T0	BL	ST	PTS	AVG
1980-81	37			199-318	.626			152-205	.741			289	7.8	115	27	87	67	23	550	14.9
1981-82	32			174-301	.578			109-142	.768			250	7.8	74	35	53	53	33	457	14.3
1982-83	35			218-415	.525	12-28	.429	145-177	.819			330	9.4	91	47	71	65	41	593	16.9
1983-84	31			195-331	.589			155-181	.856			298	9.6	70	51	61	60	28	545	17.6
Totals	135	4459	33 N	786-1365	576	12-28	429	561-705	796			1168	8.7	350	160	272	245	125	2145	15.9

PHELPS, DERRICK (#14, Guard, Pleasantville, N.Y.)
Holds Carolina career record for steals (247) • starting point guard on 1993 national champions • first-team All-ACC 1994

Years	GP-GS	MIN	AVE	FG	FG%	3FG	3FG%	FT	FT%	OFF	DEF	REB	AVG	PF	Α	TO	BL	ST	PTS	AVG
1990-91	30			25-51	.490	2-9	.222	16-21	.762			33	1.1	30	58	40	3	27	68	2.3
1991-92	33			106-265	.400	17-60	.283	74-104	.712			115	3.5	75	207	111	10	78	303	9.2
1992-93	36			111-243	.457	15-48	.313	56-83	.675			157	4.4	68	196	110	3	82	293	8.1
1993-94	33			97-198	.490	25-66	.379	86-115	.748			127	3.8	61	176	78	2	60	305	9.2
Totals	132	3239	24 5	339-757	448	59-183	322	232-323	718	119	313	432	3 3	234	637	339	18	247	969	73

PINSON, THEO (#1, Forward/Guard, Greensboro, N.C.)

One of three Tar Heels (with Ed Cota and Walter Davis) with 500 rebounds and 400 assists • third all-time at UNC in assist/turnover ratio (players with 400 or more assists) • starter on 2017 national champions • first-team 2018 All-ACC Tournament

Years	GP-GS	MIN	AVE	FG	FG%	3FG	3FG%	FT	FT%	OFF	DEF	REB	AVG	PF	Α	T0	BL	ST	PTS	AVG
2014-15	24-1	300	12.5	25-68	.368	7-26	.269	11-18	.611	21	51	72	3.0	22	37	17	5	14	68	2.8
2015-16	40-7	747	18.7	59-146	.404	18-62	.290	45-67	.672	43	84	127	3.2	69	115	49	10	24	181	4.5
2016-17	21-13	500	23.8	43-113	.381	9-38	.237	33-47	.702	28	69	97	4.6	37	77	31	4	18	128	6.1
2017-18	37-37	1100	29.7	130-275	.473	12-53	.226	108-132	.818	55	185	240	6.5	84	187	89	20	40	380	10.3
Totals	122-58	2647	21.7	257-602	.427	46-179	.257	197-264	.746	147	389	536	4.4	212	416	186	39	96	757	6.2

QUIGG, JOE (#41, Forward, Brooklyn, N.Y.)
Center on 1957 unbeaten national champions • made winning free throws in third overtime in NCAA title game

Years	GP-GS	MIN	AVE FG	FG%	3FG	3FG%	FT	FT%	OFF	DEF	REB	AVG	PF	Α	T0	BL	ST	PTS	AVG
1955-56	23		92-229	.402			91-140	.650			207	9.0	75					275	12.0
1956-57	31		111-256	.434			97-135	.719			268	8.7	89					319	10.3
Totals	54		203-485	.419			188-275	.684			475	8.8	164					594	11.0

REESE, BRIAN (#31, Forward, The Bronx, N.Y.)
Starting small forward on 1993 national champions, 1994 ACC Tournament champs

Years	GP-GS	MIN	AVE	FG	FG%	3FG	3FG%	FT	FT%	OFF	DEF	REB	AVG	PF	Α	TO	BL	ST	PTS	AVG
1990-91	33			56-105	.533	3-5	.600	18-33	.545			54	1.6	14	17	20	2	9	133	4.0
1991-92	32			120-245	.490	16-51	.314	59-76	.776			125	3.9	45	70	81	4	15	315	9.8
1992-93	35			152-300	.507	22-60	.367	72-104	.692			125	3.6	34	83	82	7	24	398	11.4
1993-94	34			107-219	.489	6-32	.188	47-92	.511			132	3.9	47	96	77	4	22	267	7.9
Totals	134	2570	19.2	435-869	.501	47-148	.318	196-305	.643	177	259	436	3.3	140	266	260	17	70	1113	8.3

REID, J.R. (#34, Forward, Virginia Beach, Va.)

One of three Tar Heels to earn NCAA Regional honors three times • 1989 ACC Tournament MVP • 1988 consensus All-America

Years	GP-GS	MIN	AVE	FG	FG%	3FG	3FG%	FT	FT%	OFF	DEF	REB	AVG	PF	Α	T0	BL	ST	PTS	AVG
1986-87	36			198-339	.584	0-0	_	132-202	.653			268	7.4	110	66	94	27	47	528	14.7
1987-88	33			222-366	.607	0-0	_	151-222	.680			293	8.9	113	57	127	38	39	595	18.0
1988-89	27			164-267	.614	0-0		101-151	.669			170	6.3	81	36	71	22	23	429	15.9
Totals	96	2788	29.0	584-972	.601	0-0	_	384-575	.668			731	7.6	304	159	292	87	109	1552	16.2

RICE, KING (#21, Guard, Binghamton, N.Y.)
Tri-captain on 1991 team that won ACC Tournament and won NCAA East Regional

Years	GP-GS	MIN	AVE	FG	FG%	3FG	3FG%	FT	FT%	OFF	DEF	REB	AVG	PF	Α	T0	BL	ST	PTS	AVG
1987-88	34			22-56	.393	2-12	.167	24-30	.800			26	8.0	20	55	38	0	21	70	2.1
1988-89	37			57-131	.435	18-46	.391	60-73	.822			47	1.3	36	150	72	0	34	192	5.2
1989-90	34			97-239	.406	29-94	.309	89-118	.754			69	2.0	51	217	101	0	54	312	9.2
1990-91	35			91-199	.457	26-63	.413	79-109	.725			62	1.8	51	207	76	1	38	287	8.2
Totals	140	3206	22.9	267-625	.427	75-215	.349	252-330	.764			204	1.5	158	629	287	1	147	861	6.2

ROSENBLUTH, LENNIE (#10, Forward, The Bronx, N.Y.)
1957 National and ACC Player of the Year, ACC Tournament and NCAA East Regional MVP • led UNC to 32-0 record and NCAA title • holds UNC career scoring record at 28.0 points a game

Years	GP-GS	MIN	AVE	FG	FG%	3FG	3FG%	T FT%	OFF	DEF	REB	AVG	PF	Α	TO	BL	ST	PTS	AVG
1954-55	21			189-444	.426		158-22	2 .712			246	11.7	65					536	25.5
1955-56	23			227-496	.458		160-21	7 .737			264	11.5	67					614	26.7
1956-57	32			306-632	.484		285-37	6 .758			280	8.8	78					897	28.0
Totals	76			722-1572	.459		603-81	5 .740			790	10.4	210					2047	26.9

SCOTT, CHARLIE (#33, Forward/Guard, New York, N.Y.)
Naismith Basketball Hall of Fame inductee in 2018 • Three-time All-ACC, two-time All-America, 1968 Olympic gold medalist, 1970 ACC Male Athlete of the Year • One of six 2,000-point scorers in UNC history • ABA Rookie of the Year • Scored game-high 25 points as Boston Cetics won game six to clinch 1976 NBA Finals

Years	GP-GS	MIN	AVE F	G FG%	3FG	3FG%	FT	FT%	OFF	DEF	REB	AVG	PF	Α	TO	BL	ST	PTS	AVG
1967-68	32		234-49	0 .478		9	4-139	.676			195	6.1	89	117				562	17.6
1968-69	32		290-57	7 .503		13	4-192	.698			226	7.1	70	108				714	22.3
1969-70	27		281-61	1 .460		16	9-215	.786			232	8.6	58	85				731	27.1
Totals	91		205-167	<u> </u>		30	27-546	727			653	72	217	310				2007	22 1

SHAFFER, LEE (#12, Forward, Pittsburgh, Pa.)

First-team All-America and ACC Player of the Year in 1960

Years	GP-GS	MIN	AVE	FG	FG%	3FG	3FG%	FT	FT%	OFF	DEF	REB	AVG	PF	Α	T0	BL	ST	PTS	AVG
1957-58	26			103-240	.430			80-108	.731			159	6.1	70					286	11.0
1958-59	25	821	32.8	128-273	.468			74-96	.770			178	7.1	59	30				330	13.2
1959-60	24			169-388	.436			99-126	.786			269	11.2	70					437	18.2
Totala	75			400 001	444			252 220	767			COC	0.1	100	20				1052	140

SHARPE, DAY'RON (#11, Forward/Center, Greenville, N.C.)

All-ACC Freshman team • Led the country in offensive rebound percentage (.183) • Set UNC record for most offensive rebounds per 40 minutes (7.0).

Years	GP-GS	MIN	AVE	FG	FG%	3FG	3FG%	FT	FT%	OFF	DEF	REB	AVG	PF	Α	T0	BL	ST	PTS	AVG
2020-21	29-4	559	19.3	112-216	.519	0-2	.000	51-101	.505	98	122	220	7.6	59	42	57	26	23	275	9.5

SMITH, KENNY (#30, Guard, Queens, N.Y.)

Basketball Times' National Player of the Year in 1987 • led UNC to 14-0 ACC record • broke UNC's career assists and steals records

Years	GP-GS	MIN	AVE	FG	FG%	3FG	3FG%	FT	FT%	OFF	DEF	REB	AVG	PF	Α	T0	BL	ST	PTS	AVG
1983-84	23			83-160	.519			44-55	.800			40	1.7	35	114	71	0	28	210	9.1
1984-85	36			173-334	.518			98-114	.860			92	2.6	54	235	102	3	64	444	12.3
1985-86	34			164-318	.516			80-99	.808			75	2.2	49	210	96	2	52	408	12.0
1986-87	34			208-414	.502	87-213	.408	71-88	.807			76	2.2	47	209	104	3	51	574	16.9
Totals	127	4217	33 2	628-1226	.512	87-213	408	293-356	823			283	22	185	768	373	8	195	1636	12 9

STACKHOUSE, JERRY (#42, Forward, Kinston, N.C.)

Sports Illustrated's Player of the Year, All-America, All-ACC and NCAA Southeast Regional MVP in 1995

Years	GP-GS	MIN	AVE	FG	FG%	3FG	3FG%	FT	FT%	OFF	DEF	REB	AVG	PF	Α	T0	BL	ST	PTS	AVG
1993-94	35			138-296	.466	2-20	.100	150-205	.732			176	5.0	55	69	87	17	42	428	12.2
1994-95	34			215-416	.517	37-90	.411	185-260	.712			280	8.2	74	93	111	59	50	652	19.2
Totals	60	100/	27.6	252.712	106	20.110	355	335 465	720	171	295	456	6.6	120	162	100	76	92	1090	15.7

THOMPSON, DEON (#21, Forward, Torrance, Calif.)

Held NCAA record for games played (since broken) • starting power forward on 2009 national champions

Years	GP-GS	MIN	AVE	FG	FG%	3FG	3FG%	FT	FT%	OFF	DEF	REB	AVG	PF	Α	T0	BL	ST	PTS	AVG
2006-07	38-1	473	12.4	77-138	.558	0-0	_	24-37	.649	40	53	93	2.4	67	16	36	17	18	178	4.7
2007-08	39-38	836	21.4	142-295	.481	0-0	_	44-74	.595	74	113	187	4.8	91	41	53	51	27	328	8.4
2008-09	38-37	943	24.8	164-333	.492	0-0	_	73-113	.646	70	146	216	5.7	85	26	48	40	35	401	10.6
2009-10	337-37	994	26.9	196-405	.484	0-2	.000	115-166	.693	106	141	247	6.7	80	31	65	33	38	507	13.7
Totals	152-112	3246	21 4	570 1171	101	0.2	nnn	256-390	656	290	452	743	4.0	323	114	202	1/11	110	1/11/	0.3

VAYDA, JERRY (#21/43, Forward, Bayonne, N.J.)

Scored more than 1,000 points and was UNC's first player to earn All-ACC honors in 1954

Years	GP-GS	MIN	AVE	FG	FG%	3FG	3FG%	FT	FT%	OFF	DEF	REB	AVG	PF	Α	TO	BL	ST	PTS	AVG
1952-53	27			111-266	.417			79-120	.658										301	11.1
1953-54	21			123-298	.413			111-176	.631			183	8.7	61					357	17.0
1954-55	21			97-250	.388			113-167	.677			190	9.0	62					307	14.6
1955-56	23			67-167	.401			88-121	.727			135	5.9	62					222	9.7
Totals	92			398-981	.406			391-584	.670			508*	5.5*	185*					1187	12.9

WALLACE, RASHEED (#30, Forward, Philadelphia, Pa.)

Earned All-America and All-ACC honors in 1995; second in ACC history in career field goal percentage

Years	GP-GS	MIN	AVE	FG	FG%	3FG	3FG%	FT	FT%	OFF	DEF	REB	AVG	PF	Α	T0	BL	ST	PTS	AVG
1993-94	35			139-230	.604	0-1	.000	55-91	.604			232	6.6	81	18	49	63	24	333	9.5
1994-95	34			238-364	.654	1-3	.333	89-141	.631			279	8.2	95	35	52	93	17	566	16.6
Totals	69	1762	25.5	377-594	.635	1-4	.250	144-232	.621	188	323	511	7.4	176	53	101	156	41	899	13.0

WHITE, COBY (#2, Guard, Goldsboro, N.C.)

First Tar Heel freshman to score 30 or more points three times • Set UNC freshman record with 82 3FGs • Set UNC record for most threes in consecutive games (12) • No. 7 pick in the first round of the 2019 NBA Draft (Chicago)

Years GP-GS MIN AVE FG FG% 3FG 3FG% FT% NFF DEF REB AVG TO PTS AVG 2018-19 35-35 999 28.5 188-445 .422 82-232 .353 104-130 .800 12 112 124 3.5 68 143 93 11 38 562 16.1

WILLIAMS, DONALD (#21, Guard, Garner, N.C.

Final Four MVP in 1993 • scored 25 points against Kansas and Michigan in Final Four • fourth-most 3FGs in UNC history • through 2020 is still the last player to score 25 points in both games in a Final Four

Years	GP-GS	MIN	AVE	FG	FG%	3FG	3FG%	FT	FT%	OFF	DEF	REB	AVG	PF	Α	T0	BL	ST	PTS	AVG
1991-92	29			26-69	.377	9-31	.290	4-7	.571			19	0.7	12	18	17	1	4	65	2.2
1992-93	37			174-380	.458	83-199	.417	97-117	.829			71	1.9	52	46	39	2	38	528	14.3
1993-94	26			127-301	.422	42-124	.339	77-100	.770			62	2.4	29	56	37	2	27	373	14.3
1994-95	34			189-442	.428	87-218	.399	61-97	.629			100	2.9	37	82	39	3	24	526	15.5
Totals	126	2901	23.0	516-1192	.433	221-572	.386	239-321	.745	62	190	252	2.0	130	202	132	8	93	1492	11.8

WILLIAMS, JAWAD (#21, Forward, Cleveland, Ohio)

Starting power forward on 2005 NCAA champions

Years	GP-GS	MIN	AVE	FG	FG%	3FG	3FG%	FT	FT%	OFF	DEF	REB	AVG	PF	Α	T0	BL	ST	PTS	AVG
2001-02	28			104-202	.515	21-55	.382	44-79	.557	47	71	118	4.2	39	34	44	16	17	273	9.8
2002-03	34			182-406	.448	45-136	.331	97-129	.752	54	137	191	5.6	72	67	60	37	35	506	14.9
2003-04	29-26	780	26.9	127-277	.458	18-59	.305	92-127	.724	76	82	158	5.4	51	40	45	13	13	364	12.6
2004-05	37-37	888	24.0	178-329	.541	40-105	.381	87-107	.813	54	94	148	4.0	63	51	54	20	25	483	13.1
Totals	128	3456	27 N	591-1214	487	124-355	349	320-442	724	231	384	615	4.8	225	192	203	86	90	1626	12 7

WILLIAMS, MARVIN (#24, Forward, Bremerton, Wash.)

ACC Rookie of the Year in 2005 • scored game-winning basket in 2005 NCAA championship game

PTS AVG GP-GS OFF AVG PF Years MIN AVE FG FG% 3FG 3FG% FT FT% DEF REB Α TO BL ST 2004-05 125-247 92 36-0 800 22.2 .506 19-44 .432 138-163 .847 65 171 236 6.6 26 56 17 39 407 11.3

WILLIAMS, SCOTT (#42, Forward/Center, Hacienda Heights, Calif.)

One of four Tar Heels with 1,000 points, 750 rebounds and 150 blocks

Years	GP-GS	MIN	AVE	FG	FG%	3FG	3FG%	FT	FT%	OFF	DEF	REB	AVG	PF	Α	T0	BL	ST	PTS	AVG
1986-87	36			78-157	.497	0-1	.000	43-77	.558			150	4.2	94	31	49	27	29	199	5.5
1987-88	34			162-283	.572	3-7	.429	107-159	.673			217	6.4	122	42	80	43	45	434	12.8
1988-89	35			165-297	.556	0-2	.000	68-104	.654			254	7.3	113	26	65	50	30	398	11.4
1989-90	33			190-343	.554	1-7	.143	96-156	.615			240	7.3	114	25	72	41	36	477	14.5
Totals	138	3055		595-1080	.551	4-17	.235	314-496	.633			861	6.2	443	124	266	161	140	1508	10.9

WILLIAMS, SHAMMOND (#3, Guard, Greenville, S.C.)

Set UNC career record for three-pointers (now second) • ACC Tournament and NCAA East Regional MVP in 1997

Years	GP-GS	MIN	AVE	FG	FG%	3FG	3FG%	FT	FT%	OFF	DEF	REB	AVG	PF	Α	T0	BL	ST	PTS	AVG
1994-95	29			12-31	.387	6-20	.300	18-21	.857	2	10	12	0.4	9	20	22	0	7	48	1.7
1995-96	32			84-186	.452	46-116	.397	53-69	.768	9	73	82	2.6	44	65	57	0	15	267	8.3
1996-97	35			155-367	.422	95-227	.419	87-107	.813	24	91	115	3.3	66	153	94	0	31	492	14.1
1997-98	38			209-428	.488	86-215	.400	133-146	.911	20	103	123	3.2	45	161	98	2	39	637	16.8
Totals	134	3160	23.6	460-1012	455	233-578	403	291-343	848	55	277	332	25	164	399	271	2	92	1444	10.8

WOLF, JOE (#24, Forward, Kohler, Wis.)
First-team All-ACC in 1987, leading UNC to No. 1 ranking and unbeaten ACC record

Years	GP-GS	MIN	AVE	FG	FG%	3FG	3FG%	FT	FT%	OFF	DEF	REB	AVG	PF	Α	T0	BL	ST	PTS	AVG
1983-84	30			38-79	.481			25-33	.758			85	2.8	32	14	20	3	5	101	3.4
1984-85	30			112-198	.566			50-64	.781			158	5.3	79	58	59	14	17	274	9.1
1985-86	34			149-280	.532			42-59	.712			224	6.6	83	72	71	11	17	340	9.2
1986-87	34			212-371	.571	23-40	.575	69-87	.793			240	7.1	85	99	57	11	45	516	15.2
Totals	128	3185	24.9	511-928	.551	23-40	.575	186-243	.765			707	5.5	279	243	207	39	84	1231	9.6

WOOD, AL (#30, Forward, Gray, Ga.)
One of six 2,000-point scorers in UNC history • holds UNC Final Four scoring record (39 points in 1981 semifinal vs. Virginia)

Years	GP-GS	MIN	AVE	FG	FG%	3FG	3FG%	FT	FT%	OFF	DEF	REB	AVG	PF	Α	TO	BL	ST	PTS	AVG
1977-78	31			125-207	.604			31-43	.721			121	3.9	73	38		16	24	281	9.1
1978-79	29			210-367	.572			95-125	.760			119	4.1	78	33		23	28	515	17.8
1979-80	29			216-378	.571			118-154	.766			151	5.2	78	51		12	27	550	19.0
1980-81	37			274-522	.525			121-156	.776			233	6.3	99	49		13	47	669	18.1
Totals	126	2188	17.4	825-1474	.560			365-478	.764			624	5.0	328	171	118	64	126	2015	16.0

WORTHY, JAMES (#52, Forward, Gastonia, N.C.)
1982 Helms National Player of the Year, Final Four, NCAA East Regional and ACC Tournament MVP • scored 28 points against Georgetown in national championship game • One of six players (all Hall of Famers) to win NBA Finals MVP and Final Four Most Outstanding Player honors (with Wilt Chamberlain, Magic Johnson, Hakeem Olajuwon, Isiah Thomas and Bill Walton)

Years	GP-GS	MIN	AVE	FG	FG%	3FG	3FG%	FT	FT%	OFF	DEF	REB	AVG	PF	Α	T0	BL	ST	PTS	AVG
1979-80	14			74-126	.587			27-45	.600			104	7.4	37	26		22	17	175	12.5
1980-81	36			208-416	.500			96-150	.640			301	8.4	99	100		35	48	512	14.2
1981-82	34			203-354	.573			126-187	.674			215	6.3	75	82	94	37	52	532	15.6
Totals	84	2788	33.2	485-896	541			249-382	652			620	7.4	211	208	252	94	117	1219	14 5

WRIGHT, BRANDAN (#34, Forward, Brentwood, Tenn.) 2007 ACC Rookie of the Year, ACC Tournament MVP and Freshman All-America

Years	GP-GS MI	N AVE	FG	FG%	3FG	3FG%	FT	FT%	OFF	DEF	REB	AVG	PF	Α	T0	BL	ST	PTS	AVG
2006-07	37-37 101	3 27.4	228-353	.646	0-0	_	89-157	.567	77	152	229	6.2	55	37	59	65	36	545	14.7

WUYCIK, DENNIS (#44, Forward, Ambridge, Pa.)
Two-time first-team All-ACC selection and All-America in 1972 leading UNC to ACC title and Final Four

Years	GP-GS	MIN	AVE	FG	FG%	3FG	3FG%	FT	FT%	OFF	DEF	REB	AVG	PF	Α	T0	BL	ST	PTS	AVG
1969-70	27			148-270	.548			81-108	.750			203	7.5	83	39				377	14.0
1970-71	29			182-300	.607			169-197	.858			177	6.1	90	80				533	18.4
1971-72	31			189-310	.610			181-212	.854			176	5.7	93	74				559	18.0
Totals	87			519-880	.590			431-517	.834			556	6.4	266	193				1469	16.9

ZELLER, TYLER (#44, Forward, Washington, Ind.)
2012 ACC Player of the Year, Wooden All-America first team, consensus second-team All-America • 2012 Academic All-America of the Year • two-time Academic All-America and two-time ACC scholar-athlete of the year

Years	GP-GS	MIN	AVE	FG	FG%	3FG	3FG%	FT	FT%	OFF	DEF	REB	AVG	PF	Α	TO	BL	ST	PTS	AVG
2008-09	15-2	117	7.8	17-36	.472	0-0	-	13-17	.765	11	19	30	2.0	20	3	8	3	3	47	3.1
2009-10	27-0	469	17.4	100-192	.521	0-2	.000	52-72	.722	52	73	125	4.6	49	7	34	24	14	252	9.3
2010-11	37-36	1041	28.1	210-384	.547	0-0	_	161-211	.763	107	161	268	7.2	100	23	50	45	27	581	15.7
2011-12	38-38	1070	28.2	220-398	.553	0-0	_	181-224	.808	146	219	365	9.6	102	36	73	58	34	621	16.3
Totals	117-76	2697	23.1	547-1010	.542	0-2	.000	407-524	.777	316	472	788	6.7	271	69	165	130	78	1501	12.8



HONORS & AWARDS

NAISMITH MEMORIAL BASKETBALL HALL OF FAME (11)

Ben Carnevale: Coach, 1970 Frank McGuire: Coach, 1977 Dean Smith: Coach, 1983 Billy Cunningham: Player, 1986 Bob McAdoo: Player, 2000 Larry Brown: Coach, 2002 James Worthy: Player, 2003 Roy Williams: Coach, 2007 Michael Jordan: Player, 2009 Charlie Scott: Player, 2018 Bobby Jones: Player, 2019

NABC COLLEGIATE BASKETBALL HALL OF FAME (12)

Ben Carnevale: Coach, 1970
Frank McGuire: Coach, 1977
Dean Smith: Coach, 1983
Billy Cunningham: Player, 1986
Bob McAdoo: Player, 2000
Larry Brown: Coach, 2002
James Worthy: Player, 2003
Roy Williams: Coach, 2007
Phil Ford: Player, 2012
Charlie Scott: Player, 2015
Sam Perkins: Player, 2018
Antawn Jamison: Player, 2021

A STEP UP ASSISTANT COACHES HALL OF FAME (2)

Steve Robinson: 2019 Bill Guthridge: 2021

NORTH CAROLINA SPORTS HALL OF FAME (18)

Jack Cobb: 1968 Bones McKinney: 1970 Monk McDonald: 1976 Dean Smith: 1981 Bobby Jones: 1989 Phil Ford: 1991 Bob McAdoo: 1993 Lee Shaffer: 1993 Walter Davis: 1996 James Worthy: 1997 Brad Daugherty: 2001 Pete Brennan: 2007 Roy Williams: 2008 Michael Jordan: 2010 Lennie Rosenbluth: 2012 Bill Guthridge: 2013 Antawn Jamison: 2016 Julius Peppers: 2020

CONSENSUS

NATIONAL PLAYERS OF THE YEAR (4)

Phil Ford: 1978 (co-consensus with Butch Lee,

Marquette)
Michael Jordan: 1984
Antawn Jamison: 1998
Tyler Hansbrough: 2008

NATIONAL PLAYERS OF THE YEAR

(list by player)

Jack Cobb: 1926 (Helms Foundation)
George Glamack: 1940 (Helms Foundation),
1941 (Helms Foundation)

Lennie Rosenbluth: 1957 (Helms Foundation)
Phil Ford: 1978 (USBWA, NABC, The Sporting



JUSTIN JACKSON earned consensus first-team All-America honors, was the ACC Player of the Year and was selected to the NCAA South Regional and Final Four All-Tournament teams in 2017. He led UNC to ACC regular-season and NCAA championships.

News, John Wooden Award)

James Worthy: 1982 (Helms Foundation)
Michael Jordan: 1983 (The Sporting News),
1984 (The Sporting News, Associated Press,
United Press International, USBWA, NABC,
Basketball Weekly, John Wooden Award, Naismith Award, Rupp Trophy)

Kenny Smith: 1987 (Basketball Times)
Jerry Stackhouse: 1995 (Sports Illustrated)
Antawn Jamison: 1998 (Associated Press, John
Wooden Award, Naismith Award, NABC,
USBWA, The Sporting News, CBS/Chevrolet,
Basketball America, Basketball Times, Basketball News, Rupp Trophy)

Sean May: 2005 (Sports Illustrated)

Tyler Hansbrough: 2008 (Associated Press, US-BWA, NABC, John Wooden Award, Naismith Award, Sports Illustrated, The Sporting News, ESPN.com, Rupp Trophy, CBS/Chevrolet, Basketball Times)

Brice Johnson: 2016 (KenPom.com)

(list by award)

Associated Press: Jordan (1984), Jamison

(1998), Hansbrough (2008)

Wooden: Ford (1978), Jordan (1984), Jamison

(1998), Hansbrough (2008)

Naismith: Jordan (1984), Jamison (1998), Hans-

brough (2008)

NABC: Ford (1978), Jordan (1984), Jamison

(1998), Hansbrough (2008)

USBWA: Ford (1978). Jordan (1984). Jamison

(1998), Hansbrough (2008)

Helms Foundation: Cobb (1926), Glamack (1940, 1941), Rosenbluth (1957), Worthy (1982) Rupp Trophy: Jordan (1984), Jamison (1998),

Hansbrough (2008)

The Sporting News: Ford (1978), Jordan (1983, 1984), Jamison (1998), Hansbrough (2008)

Sports Illustrated: Stackhouse (1995), May

(2005), Hansbrough (2008)

Basketball Times: Smith (1987), Jamison

(1998), Hansbrough (2008) **ESPN.com:** Hansbrough (2008)

KenPom.com: Johnson (2016) **CBS/Chevrolet:** Jamison (1998), Hansbrough

(2008)

UPI: Jordan (1984)

Basketball Weekly: Jordan (1984) Basketball America: Jamison (1998) Basketball News: Jamison (1998)

Eleven players have won national player of the year honors a total of 13 times.

CONSENSUS FIRST-TEAM ALL-AMERICAS

(18 players, 27 awards)

Cartwright Carmichael: 1923, 1924
Jack Cobb: 1924, 1925, 1926
George Glamack: 1940, 1941
Lennie Rosenbluth: 1957
Larry Miller: 1968
Robert McAdoo: 1972
Phil Ford: 1977, 1978
James Worthy: 1982
Michael Jordan: 1983, 1984
Sam Perkins: 1983, 1984
Kenny Smith: 1987

J.R. Reid: 1988 Jerry Stackhouse: 1995 Antawn Jamison: 1998 Joseph Forte: 2001

Tyler Hansbrough: 2007, 2008, 2009

Brice Johnson: 2016 Justin Jackson: 2017 Most Consensus All-Americas by Players: Kansas 23, Duke 21, Kentucky 21, UNC 18, Wisconsin 18; Most Consensus All-Americas by Awards: Kansas 30, UNC 27, Kentucky 26, Purdue 26, Duke 24, Penn 24

ALL-AMERICAS

(first-team selections unless noted)

- •• Cartwright Carmichael: Helms 1923, 1924
- ••• Jack Cobb: Helms 1924, 1925, 1926
- •• George Glamack: Helms 1940, 1941; NEA 1940; Converse 1940 (2nd), 1941 (2nd)
- Jim Jordan: Helms, 1945 (2nd), 1946
- John "Hook" Dillon: Sporting News 1946;
 Maxwell 1946; Converse 1946 (2nd); Helms 1946 (3rd); NABC 1947 (3rd)
- Lennie Rosenbluth: Helms 1955 (3rd), 1956, 1957; Associated Press 1956 (2nd), 1957; Colliers 1956 (3rd), 1957; Converse 1956 (2nd), 1957; International News 1956 (2nd), 1957; NABC 1956 (2nd), 1957; NEA 1956 (3rd), 1957; UPI 1956 (2nd), 1957; USBWA/Look 1957
- Tommy Kearns: Converse 1957 (2nd); Sporting News 1958 (2nd); Associated Press 1958 (3rd)
- Pete Brennan: Sporting News 1958; USBWA/ Look 1958; Converse 1958; Associated Press 1958 (2nd); Helms 1958 (2nd); International News 1958 (2nd); NABC 1958 (3rd); UPI 1958 (3rd)
- York Larese: Associated Press 1959 (3rd), 1961 (3rd); NABC 1960 (3rd), 1961 (2nd); Converse 1961 (2nd); Helms 1961 (2nd); Sporting News 1961 (2nd); NEA 1961 (3rd); UPI 1961 (3rd)
- Doug Moe: Sporting News 1959 (2nd); US-BWA/Look 1961, Sporting News 1961 (2nd); NABC 1961 (3rd); NEA 1961 (3rd)
- Lee Shaffer: American Weekly 1959 (3rd);
 NABC 1959 (3rd); USBWA/Look 1960;
 Converse 1960 (2nd); Helms 1960 (2nd);
 NEA 1960 (2nd); Sporting News 1960 (2nd);
 Associated Press 1960 (3rd); UPI 1960 (3rd)
- •• Billy Cunningham: USBWA 1964; Converse 1964 (2nd), 1965; Helms 1965; NABC 1965 (2nd); Sporting News 1965 (2nd); UPI 1965 (2nd); Associated Press 1965 (3rd)
- •• Bobby Lewis: Helms 1966, 1967; Associated Press 1966 (3rd); NABC 1966 (3rd), 1967 (3rd)
- •• Larry Miller: USBWA 1967, 1968; Converse 1967, 1968; Helms 1967, 1968; Associated Press 1967 (2nd), 1968; NABC 1967 (2nd), 1968; Sporting News 1968 (2nd); UPI 1967 (3rd), 1968 (2nd); Basketball News 1968; NEA 1968 (2nd)
- •• Charlie Scott: Converse 1968 (2nd), 1969, 1970; Basketball News 1968 (3rd), 1970; USBWA 1969, 1970; NABC, 1969, 1970; Helms, 1969, 1970; Basketball Weekly 1969, 1970; NBA Coaches 1970; NEA 1970; Associated Press 1969 (2nd), 1970 (2nd); Sporting News 1969 (2nd), 1970; UPI 1969 (2nd), 1970 (2nd)
- Bill Chamberlain: NBA Coaches 1972 (2nd); NEA 1972 (2nd)
- Robert McAdoo: Converse 1972; Helms 1972; NBA Coaches 1972; NEA 1972; Sporting News 1972; USBWA 1972; Associated Press 1972 (2nd); UPI 1972 (2nd); NABC 1972 (3rd)
- Dennis Wuycik: Helms 1972; Basketball Weekly 1972; Converse 1972 (2nd), NABC 1972 (2nd)

- Bobhy Jones: USBWA 1974; Helms 1974;
 Converse 1974; Associated Press 1974 (2nd);
 Basketball Weekly 1974 (2nd); NABC 1974 (2nd); NEA 1974 (2nd); UPI 1974 (2nd)
- •• Mitch Kupchak: Citizen Savings Helms Foundation 1975, 1976; USBWA 1976; Converse 1976; Associated Press 1976 (2nd); NABC 1976 (2nd); UPI 1976 (2nd); Basketball Weekly 1976 (3rd)
- ••• Phil Ford: Converse 1975 (2nd), 1976, 1977, 1978; Basketball Weekly 1976, 1977, 1978; Citizen Savings Helms Foundation 1976, 1977, 1978; NABC 1976, 1977, 1978; Associated Press 1976 (2nd), 1977, 1978; UPI 1976 (2nd), 1977 (2nd), 1978; Sporting News 1976, 1977 (2nd), 1978; USBWA 1977, 1978; Wooden 1977, 1978
- Tommy LaGarde: Converse 1977 (2nd); Sporting News 1977 (2nd)
- ••• Mike O'Koren: Citizen Savings Helms Foundation 1978, 1979, 1980; Converse 1978, 1979, 1980; Basketball Weekly 1978 (2nd), 1979, 1980 (2nd); USBWA 1979, 1980; Sporting News 1979, 1980; NABC 1978 (3rd), 1979 (2nd), 1980 (2nd); UPI 1979 (2nd), 1980 (2nd)
- •• AI Wood: Converse 1980, 1981; USBWA 1981; Citizen Savings Helms Foundation 1981; Wooden 1981; Associated Press 1981 (2nd); Basketball Times 1981 (2nd); NABC 1981 (2nd)
- James Worthy: Converse 1981 (2nd), 1982;
 USBWA 1982; Basketball Times 1982;
 Basketball Weekly 1982; First Interstate Bank
 Helms Foundation 1982; NABC 1982; Naismith 1982; NBA Coaches 1982; NEA 1982;
 Sporting News 1982; UPI 1982; Wooden 1982; Associated Press 1982 (2nd)
- ••• Sam Perkins: USBWA 1982, 1983, 1984; Converse 1982, 1983, 1984; First Interstate Bank Helms Foundation 1982, 1983, 1984; Basketball Times 1982 (3rd), 1983 (3rd), 1984; Basketball Weekly 1982 (2nd), 1983 (2nd), 1984; Naismith 1982 (2nd), 1983, 1984; Sporting News 1982 (2nd), 1983 (2nd), 1984; NABC 1982 (2nd), 1983 (2nd), 1984 (2nd); UPI 1982 (2nd), 1983, 1984; ABAUSA 1983, 1984; Associated Press 1983 (3rd), 1984; ESPN 1983, 1984; NBA Coaches 1984; Wooden 1983, 1984
- Michael Jordan: Associated Press 1983, 1984; ABAUSA 1983, 1984; Basketball Times 1983, 1984; Basketball Weekly 1983, 1984; Converse 1983, 1984; ESPN 1983, 1984; First Interstate Bank Helms Foundation 1983, 1984; NABC 1983, 1984; Naismith 1983, 1984; NBA Coaches 1983, 1984; NEA 1983, 1984; Sporting News 1983, 1984; UPI 1983, 1984; USBWA 1983, 1984; Wooden 1983, 1984
- Brad Daugherty: USBWA 1986; Wooden 1986; Basketball Weekly 1986; Associated Press 1986 (2nd); Basketball Times 1986 (2nd); NABC 1986 (2nd); Sporting News 1986 (2nd); UPI 1986 (2nd)
- Kenny Smith: NABC 1986 (4th), 1987; Associated Press 1987; Basketball Times 1987; Basketball Weekly 1987; Converse 1987; First Interstate Bank Helms Foundation 1987; Sporting News 1987; Naismith 1987; UPI 1987; USBWA 1987
- J.R. Reid: Associated Press 1988; Basketball Weekly 1988; USBWA 1988; Sporting News 1988 (2nd); UPI 1988 (2nd); Basketball Times 1988, 1989 (3rd); NABC 1988, 1989 (3rd);

- Rick Fox: Sporting News 1991 (3rd)
- •• Eric Montross: Wooden 1993, 1994; Basketball Weekly 1993 (2nd), 1994; NABC 1993 (2nd), 1994; Associated Press 1993 (2nd), 1994 (2nd); Sporting News 1993 (2nd), 1994 (2nd); UPI 1993 (3rd); Basketball Times, 1993 (3rd), 1994 (3rd); Naismith 1994
- Jerry Stackhouse: Associated Press 1995;
 NABC 1995; UPI 1995; USBWA 1995;
 Wooden 1995; Basketball Times 1995 (2nd),
 Sporting News 1995 (2nd); Basketball Weekly 1995 (3rd)
- Rasheed Wallace: Basketball Times 1995;
 Sporting News 1995; Wooden 1995; Associated Press 1995 (2nd); NABC 1995 (2nd); UPI 1995 (2nd); USBWA 1995 (2nd); Basketball Weekly 1995 (3rd)
- •• Antawn Jamison: Wooden 1997, 1998; Associated Press 1997 (2nd), 1998; NABC 1997 (2nd), 1998; Sporting News 1997 (2nd), 1998; Basketball Weekly 1997 (2nd), 1998; Basketball Times 1997 (3rd), 1998; USBWA 1998; Basketball America 1998; Basketball News 1998
- Vince Carter: Wooden 1998; Associated Press 1998 (2nd); Basketball News, 1998 (2nd); Basketball Times 1998 (2nd); NABC 1998 (2nd); Sporting News 1998 (2nd); USBWA, 1998 (2nd); Basketball Weekly, 1998 (3rd)
- Shammond Williams: Basketball News 1998 (3rd)
 Brendan Haywood: Sporting News 2001 (2nd);
 NABC 2001 (3rd)
- Joseph Forte: Associated Press 2001; Basketball Times 2001; CBS Sportsline 2001; ESPN 2001, NABC 2001; Sporting News 2001; USBWA 2001; Wooden 2001
- Sean May: ESPN 2004 (3rd); ESPN 2005; Rupp 2005; Wooden 2005; Associated Press 2005 (2nd); Basketball Times 2005 (2nd); Sporting News 2005 (2nd); Sports Illustrated 2005 (2nd); USBWA 2005 (2nd)
- Rashad McCants: Basketball Times 2004 (2nd); CBS 2004 (2nd); Sports Illustrated 2004 (2nd); Associated Press 2004 (3rd); Sporting News 2004 (3rd); NABC 2005 (3rd)
- Raymond Felton: Associated Press 2005 (3rd)

 •••• Tyler Hansbrough: Sporting News 2006,
 2007, 2008, 2009; Associated Press 2006
 (3rd), 2007 (2nd), 2008, 2009; Basketball
 Times 2006 (3rd), 2007 (2nd), 2008, 2009
 (2nd); NABC 2006 (3rd), 2007, 2008, 2009;
 Rupp 2006, 2007, 2008, 2009; Sports IIlustrated 2007 (2nd), 2008, 2009; USBWA
 2007, 2008, 2009; Wooden 2007, 2008,
 2009; Fox 2008, 2009 (2nd)
- Ty Lawson: Basketball Times 2009; CBS Sportsline 2009; Sports Illustrated 2009; Wooden 2009; Associated Press 2009 (2nd); NABC 2009 (2nd); Rupp 2009 (2nd); Sporting News 2009 (2nd); Fox 2009 (3rd)
- Tyler Zeller: Sporting News 2011 (2nd), 2012 (2nd); Wooden 2012; Associated Press 2012 (2nd); Basketball Times 2012 (2nd); NABC 2012 (2nd); USBWA 2012 (2nd); CBSSports. com 2012 (3rd)
- Harrison Barnes: NABC 2012 (2nd); Sporting News 2012 (3rd)
- Kendall Marshall: CBSSports.com 2012; Associated Press 2012 (3rd)
- Marcus Paige: Sporting News 2014 (2nd); Basketball Times 2014 (3rd)

ALL-AMERICAS, continued (first-team selections unless noted)

- Brice Johnson: Associated Press 2016; Basketball Times 2016; NABC 2016; Scout.com 2016: Sports Illustrated 2016: USA Today 2016; USBWA 2016; Wooden 2016; Sporting News 2016 (3rd)
- Justin Jackson: Associated Press 2017; NABC 2017; Sporting News 2017; Wooden 2017; Basketball Times 2017 (2nd); Sports Illustrated 2017 (2nd); USA Today 2017 (2nd); USBWA 2017 (2nd),

Joel Berry II: NABC 2018 (3rd)

Luke Maye: Basketball Times 2018 (2nd); Associated Press 2018 (3rd); NBC Sports 2018 (3rd); Sporting News 2018 (3rd); USA Today 2018 (3rd)

Cameron Johnson: NBC Sports 2019 (2nd); Basketball Times 2019 (3rd)

Coby White: NBC Sports 2019 (3rd)

• number of seasons named first-team All-America

39 Tar Heels have earned first-team All-America honors a total of 63 times. Nine others have won second-team honors and six made third-team.

FIRST-TEAM ALL-AMERICA **SELECTIONS BY YEAR**

1923: Cartwright Carmichael* (H)

1924: Cartwright Carmichael* (H), Jack Cobb* (H)

1925: Jack Cobb* (H)

1926: Jack Cobb* (H)

1940: George Glamack* (H, NEA)

1941: George Glamack*

1946: John "Hook" Dillon (M, TSN), Jim Jordan (H)

1956: Lennie Rosenbluth (H)

1957: Lennie Rosenbluth* (AP, CO, CV, H, INS, NEA, UPI, USBWA/Look)

1958: Pete Brennan (AP, CV, TSN, USBWA/Look)

1960: Lee Shaffer (USBWA/Look)

1961: Doug Moe (USBWA)

1964: Billy Cunningham (USBWA)

1965: Billy Cunningham (CV, H, USBWA)

1966: Bobby Lewis (H)

1967: Bobby Lewis (H), Larry Miller (CV, H,

1968: Larry Miller* (AP, BBN, Coaches, CV, H, USBWA. UPI)

1969: Charlie Scott (BBW, Coaches, CV, H, USBWA)

1970: Charlie Scott (BBW, Coaches, CV, H, NBA, NEA, TSN, USBWA)

1972: Robert McAdoo* (H, NBA, NEA, TSN, USBWA), Dennis Wuycik (H, BW)

1974: Bobby Jones (CV, USBWA)

1975: Mitch Kupchak (H)

1976: Phil Ford (BBW, Coaches, CV, H, TSN), Mitch Kupchak (H, Coaches, USBWA)

1977: Phil Ford* (AP, BBW, Coaches, CV, H, USBWA, W)

1978: Phil Ford* (AP, BBW, Coaches, CV, H, NEA, TSN, USBWA, UPI, W), Mike O'Koren (CV, H)

1979: Mike O'Koren (BBW, CV, H, TSN, USBWA) 1980: Mike O'Koren (CV, H, TSN, USBWA), Al Wood (CV)

1981: AI Wood (CV, H, USBWA, W)

1982: Sam Perkins (CV, H, USBWA), James Worthy* (BBW, BT, CV, H, N, NABC, NBA, NEA, TSN, UPI, USBWA, W)

1983: Michael Jordan* (ABAUSA, AP, BBT, BBW, CV, ESPN, H, N, NABC, NBA, NEA, TSN, USBWA, UPI, W), Sam Perkins* (ABAU-SA, CV, ESPN, H, N, UPI, USBWA, W)

1984: Michael Jordan* (ABAUSA, AP, BBT, BBW, CV, ESPN, H, N, NABC, NBA, NEA, TSN, USBWA, UPI, W), Sam Perkins* (ABAUSA, AP, BBT, BBW, CV, ESPN, H, N, NBA, NEA, TSN, UPI, USBWA, W)

1986: Brad Daugherty (BBW, USBWA, W) 1987: Kenny Smith* (AP, BBT, BBW, CV, H, NABC, TSN, UPI, USBWA, W)

1988: J.R. Reid* (AP, BBT, BBW, NABC, US-BWA)

1993: Eric Montross (N, W)

1994: Eric Montross (BBT, NABC, W)

1995: Jerry Stackhouse* (AP, NABC, UPI, US-BWA, W), Rasheed Wallace (BBT, TSN, W)

1997: Antawn Jamison (W)

1998: Vince Carter (W), Antawn Jamison* (AP, BBA, BBN, BBT, BBW, NABC, TSN, USBWA,

2001: Joseph Forte* (AP. BBT, CBS, ESPN.

NABC, TSN, USBWA, W) 2005: Sean May (ESPN, R, W)

2006: Tyler Hansbrough (R, TSN)

2007: Tyler Hansbrough* (R, NABC, TSN, USBWA. W)

2008: Tyler Hansbrough* (AP, BBT, F, R, NABC, SI, TSN, USBWA, W)

2009: Tyler Hansbrough* (AP, R, NABC, SI, TSN, USBWA, W), Ty Lawson (BBT, CBS, SI,

2012: Kendall Marshall (CBS). Tyler Zeller (W) 2016: Brice Johnson* (AP, BBT, NABC, USBWA,

W, SI, USA, Scout)

2017: Justin Jackson* (AP, NABC, Sporting News, Wooden)

* consensus first-team All-Americas

Kev to All-America Teams: AP- Associated Press; BBA- Basketball America; BBN- Basketball News; BBT- Basketball Times; BBW- Basketball Weekly: CO- Colliers: CV- Converse: F- Fox: H- Helms; INS- International News Service; M- Maxwell; N- Naismith; NABC- National Association of Basketball Coaches; NEA- Newspaper Enterprises; NBA- NBA Coaches; R- Rupp; SI- Sports Illustrated: TSN- The Sporting News: UPI- United Press International; USA- USA Today; USBWA- U.S. Basketball Writers Association; W- John Wooden

MULTI-YEAR FIRST-TEAM ALL-AMERICA SELECTIONS

FOUR TIMES (one player)

Tyler Hansbrough: 2006, 2007, 2008, 2009

THREE OR MORE TIMES (five players)

Jack Cobb: 1924, 1925, 1926 Phil Ford: 1976, 1977, 1978 Mike O'Koren: 1978, 1979, 1980 Sam Perkins: 1982, 1983, 1984

TWO OR MORE TIMES (18 players)

Cartwright Carmichael: 1923, 1924 George Glamack: 1940, 1941 Lennie Rosenbluth: 1956, 1957 **Billy Cunningham: 1964, 1965** Bobby Lewis: 1966, 1967 Larry Miller: 1967, 1968 Charlie Scott: 1969, 1970 Mitch Kupchak: 1975, 1976 Al Wood: 1980, 1981

James Worthy: 1981, 1982 Michael Jordan: 1983, 1984 Eric Montross: 1993, 1994 **Antawn Jamison:** 1997, 1998 Hansbrough is the only four-time first-team All-America in ACC history.

Hansbrough, Cobb, Ford, O'Koren and Perkins are among the seven players in ACC history to earn first-team All-America honors at least three times (with NC State's David Thompson and Virginia's Ralph Sampson).

WAYMAN TISDALE AWARD National Freshman of the Year (USBWA)

Marvin Williams: 2005 Tyler Hansbrough: 2006

FRESHMAN ALL-AMERICAS (16)

Phil Ford: Basketball Weekly, 1975

Michael Jordan: Basketball Weekly, 1982; NBC,

Brad Daugherty: Basketball Weekly, 1983 (2nd) J.R. Reid: Basketball Times, 1987; Basketball Weekly, 1987

Jerry Stackhouse: Basketball Weekly, 1994; Basketball Times, 1994

Rasheed Wallace: Basketball Weekly, 1994 (4th) Antawn Jamison: Basketball Weekly, 1996 (2nd);

Basketball Times, 1996 (2nd) Ed Cota: Basketball Weekly, 1997; Basketball Times, 1997 (2nd)

Kris Lang: College Hoops Insider, 1999

Joseph Forte: The Sporting News, 2000; Basketball Times, 2000 (2nd)

Marvin Williams: Basketball Times, 2005; The Sporting News, 2005

Tyler Hansbrough: The Sporting News, 2006;

Basketball Times, 2006 Brandan Wright: The Sporting News, 2007; Bas-

ketball Times, 2007

Harrison Barnes: USBWA, 2011; FoxSports.com,

Kendall Marshall: The Sporting News, 2011; USBWA, 2011 (2nd)

Marcus Paige: Kyle Macy, 2013 Coby White: Kyle Macy, 2019

Cole Anthony: Kyle Macy, Basketball Times (2nd), 2020

ACC 50TH ANNIVERSARY TEAM Lennie Rosenbluth: 1955-57

Billy Cunningham: 1963-65 **Larry Miller: 1966-68** Charlie Scott: 1968-70 **Bobby Jones:** 1972-74 Walter Davis: 1974-77 **Phil Ford:** 1974-78 James Worthy: 1980-82 **Sam Perkins:** 1981-84 Michael Jordan: 1982-84 Brad Daugherty: 1983-86 Antawn Jamison: 1996-98

Carolina had 12 players on the ACC's 50th Anniversary Team selected in 2003, more than any other school. Michael Jordan was selected the No. 1 Male Athlete in ACC history.

ACC PLAYERS OF THE YEAR (14 players, 15 awards)

Lennie Rosenbluth: 1957
Pete Brennan: 1958
Lee Shaffer: 1960
Billy Cunningham: 1965
Larry Miller: 1967, 1968
Mitch Kupchak: 1976
Phil Ford: 1978
Michael Jordan: 1984
Antawn Jamison: 1998

Tyler Hansbrough: 2008 Ty Lawson: 2009 Tyler Zeller: 2012 Justin Jackson: 2017

Joseph Forte: 2001 (co-winner)

ACC COACHES OF THE YEAR (4 coaches, 12 awards)

Frank McGuire: 1957 Dean Smith: 1967, 1968, 1971, 1976, 1977,

1979, 1988, 1993 Bill Guthridge: 1998 Roy Williams: 2006, 2011

ACC ATHLETES OF THE YEAR (9 players, 10 awards)

Lennie Rosenbluth: 1957 Larry Miller: 1967

Charlie Scott: 1970 (co-winner)

Phil Ford: 1977, 1978 James Worthy: 1982 Michael Jordan: 1984 Antawn Jamison: 1998 Sean May: 2005 Tyler Hansbrough: 2008

ACC TOURNAMENT MVPs (18 players, 19 awards)

Lennie Rosenbluth: 1957 Larry Miller: 1967, 1968 Charlie Scott: 1969

Lee Dedmon: 1971 (co-Winner)

Robert McAdoo: 1972 Phil Ford: 1975 John Kuester: 1977 Dudley Bradley: 1979 Sam Perkins: 1981 James Worthy: 1982 J.R. Reid: 1989 Rick Fox: 1991

Jerry Stackhouse: 1994 Shammond Williams: 1997 Antawn Jamison: 1998 Brandan Wright: 2007 Tyler Hansbrough: 2008 Joel Berry II: 2016

Larry Miller, Wake Forest's Len Chappell and Duke's J.J. Redick are the only players to win ACC Player of the Year and ACC Tournament MVP honors in the same season on two occasions.

ALL-ATLANTIC COAST CONFERENCE TEAMS

Jerry Vayda: 1954 (2nd) Lennie Rosenbluth: 1955, 1956, 1957 Tommy Kearns: 1957, 1958

Pete Brennan: 1957 (2nd), 1958

Doug Moe: 1959, 1961 Lee Shaffer: 1959 (2nd), 1960 York Larese: 1959, 1960, 1961 Larry Brown: 1962 (2nd), 1963 Jim Hudock: 1962 (2nd) Billy Cunningham: 1963, 1964, 1965 Bobby Lewis: 1965 (2nd), 1966, 1967 Larry Miller: 1966 (2nd), 1967, 1968

Rusty Clark: 1968 (2nd) **Charlie Scott:** 1968, 1969, 1970

Bill Bunting: 1969 Dick Grubar: 1969 (2nd) Dennis Wuycik: 1971, 1972

George Karl: 1971 (2nd), 1972 (2nd), 1973

Robert McAdoo: 1972 Bill Chamberlain: 1972 (2nd) Bobby Jones: 1973 (2nd), 1974 Darrell Elston: 1974 (2nd) Mitch Kupchak: 1975, 1976 Walter Davis: 1976 (2nd), 1977 Phil Ford: 1976, 1977, 1978 Tommy LaGarde: 1977 (2nd)

Mike O'Koren: 1978, 1979 (2nd), 1980 Al Wood: 1979, 1980 (2nd), 1981 James Worthy: 1981 (2nd), 1982 Sam Perkins: 1982, 1983, 1984 Michael Jordan: 1983, 1984 Brad Daugherty: 1985, 1986

Kenny Smith: 1985 (2nd), 1986 (2nd), 1987

Steve Hale: 1986 (2nd)

Joe Wolf: 1987 J.R. Reid: 1987 (2nd), 1988 Jeff Lebo: 1988 (2nd) Steve Bucknall: 1989 (2nd) Kevin Madden: 1989 (2nd) Rick Fox: 1990 (3rd), 1991 Pete Chilcutt: 1991 (3rd) Hubert Davis: 1992 (2nd)

George Lynch: 1992 (3rd), 1993 Eric Montross: 1993, 1994 (2nd) Derrick Phelps: 1994 (2nd) Rasheed Wallace: 1995 Jerry Stackhouse: 1995 Dante Calabria: 1996 (3rd)

Jeff McInnis:1995 (3rd), 1996 (2nd) **Antawn Jamison:** 1996, 1997, 1998

Serge Zwikker: 1997 (3rd) **Vince Carter:** 1997 (3rd), 1998

Shammond Williams:1997 (3rd), 1998 (2nd) **Ed Cota:**1998 (2nd), 1999 (2nd), 2000 (2nd)

Ademola Okulaja: 1999

Brendan Haywood: 2000 (3rd), 2001 (2nd) **Joseph Forte:** 2000 (2nd), 2001

Jason Capel: 2001 (3rd), 2002 (3rd)

Raymond Felton: 2003 (3rd), 2004 (3rd), 2005

Sean May: 2004 (2nd), 2005 Rashad McCants: 2004, 2005 (3rd) Jawad Williams: 2005 (3rd) David Noel: 2006 (2nd) Reyshawn Terry: 2006 (3rd)

Tyler Hansbrough: 2006, 2007, 2008, 2009

Brandan Wright: 2007 (2nd)
Wayne Ellington: 2008 (2nd)
Ty Lawson: 2009
Danny Green: 2009 (3rd)

Harrison Barnes: 2011 (2nd), 2012 John Henson: 2011 (2nd), 2012 Tyler Zeller: 2011 (2nd), 2012

Kendall Marshall: 2011 (3rd), 2012 (2nd)
Reggie Bullock: 2013 (2nd media, 2nd coaches)
James Michael McAdoo: 2013 (2nd media, 2nd coaches); 2014 (2nd media, 3rd coaches)
Marcus Paige: 2014 (media, coaches), 2015

(2nd coaches, 3rd media)

Brice Johnson: 2015 (3rd media, 3rd coaches),

2016 (media, coaches)

Justin Jackson: 2017

Joel Berry II: 2017 (2nd), 2018 Luke Maye: 2018, 2019 (2nd) Cameron Johnson: 2019 Coby White: 2019 (2nd)
Garrison Brooks: 2020 (2nd)
Cole Anthony: 2020 (3rd)
Armando Bacot: 2021 (3rd)

85 players have earned 152 first-, second- or third-team All-ACC honors; 51 players have earned 78 first-team honors.

MULTI-YEAR FIRST-TEAM ALL-ACC SELECTIONS

FOUR TIMES

Tyler Hansbrough: 2006, 2007, 2008, 2009

THREE TIMES

Lennie Rosenbluth: 1955, 1956, 1957 York Larese: 1959, 1960, 1961 Billy Cunningham: 1963, 1964, 1965 Charlie Scott: 1968, 1969, 1970 Phil Ford: 1976, 1977, 1978 Sam Perkins: 1982, 1983, 1984 Antawn Jamison: 1996, 1997, 1998

TWO TIMES

Tommy Kearns: 1957, 1958
Doug Moe: 1959, 1961
Bobby Lewis: 1966, 1967
Larry Miller: 1967, 1968
Dennis Wuycik: 1971, 1972
Mitch Kupchak: 1975, 1976
Mike O'Koren: 1978, 1980
Al Wood: 1979, 1981
Michael Jordan: 1983, 1984
Brad Daugherty: 1985, 1986

ALL-ACC BY SEASON

1954: 2nd– Jerry Vayda 1955: 1st– Lennie Rosenbluth 1956: 1st– Lennie Rosenbluth

1957: 1st- Tommy Kearns, Lennie Rosenbluth;

2nd- Pete Brennan

1958: 1st- Pete Brennan, Tommy Kearns1959: 1st- York Larese, Doug Moe; 2nd- Lee Shaffer

1960: 1st- York Larese, Lee Shaffer

1961: 1st- York Larese

1962: 2nd- Larry Brown, Jim Hudock 1963: 1st- Larry Brown, Billy Cunningham

1964: 1st- Billy Cunningham

1965: 1st- Billy Cunningham; 2nd- Bob Lewis 1966: 1st- Bobby Lewis; 2nd- Larry Miller 1967: 1st- Bobby Lewis, Larry Miller 1968: 1st- Larry Miller, Charlie Scott; 2nd-Rusty Clark

1969: 1st– Bill Bunting, Charlie Scott; 2nd– Dick Grubar

1970: 1st- Charlie Scott

1971: 1st- Dennis Wuycik; 2nd- George Karl 1972: 1st- Robert McAdoo, Dennis Wuycik; 2nd- Bill Chamberlain, George Karl 1973: 1st- George Karl; 2nd- Bobby Jones 1974: 1st- Bobby Jones; 2nd- Darrell Elston

1975: 1st- Mitch Kupchak

1976: 1st- Phil Ford, Mitch Kupchak; 2nd- Walter Davis

1977: 1st- Walter Davis, Phil Ford; 2nd- Tommy

LaGarde 1978: 1st– Phil Ford, Mike O'Koren

1979: 1st- Al Wood; 2nd- Mike O'Koren 1980: 1st- Mike O'Koren; 2nd- Al Wood 1981: 1st- Al Wood; 2nd- James Worthy 1982: 1st- Sam Perkins, James Worthy

1983: 1st- Michael Jordam, Sam Perkins 1984: 1st- Michael Jordan, Sam Perkins

1985: 1st- Brad Daugherty; 2nd- Kenny Smith

1986: 1st- Brad Daugherty; 2nd- Steve Hale, Kenny Smith

1987: 1st- Kenny Smith, Joe Wolf; 2nd- J.R. Reid

1988: 1st- J.R. Reid; 2nd- Jeff Lebo 1989: 2nd- Steve Bucknall, Kevin Madden

1990: 3rd- Rick Fox

1991: 1st- Rick Fox; 3rd- Pete Chilcutt 1992: 2nd- Hubert Davis; 3rd- George Lynch 1993: 1st- George Lynch, Eric Montross 1994: 2nd- Eric Montross, Derrick Phelps 1995: 1st- Jerry Stackhouse, Rasheed Wallace;

3rd- Jeff McInnis

1996: 1st- Antawn Jamison; 2nd- Jeff McInnis;

3rd- Dante Calabria

1997: 1st– Antawn Jamison; 3rd– Vince Carter, Shammond Williams, Serge Zwikker

1998: 1st– Vince Carter, Antawn Jamison; 2nd– Ed Cota, Shammond Williams

1999: 1st- Ademola Okulaja; 2nd- Ed Cota 2000: 2nd- Ed Cota, Joseph Forte; 3rd- Brendan Haywood

2001: 1st– Joseph Forte; 2nd– Brendan Haywood; 3rd– Jason Capel

2002: 3rd- Jason Capel 2003: 3rd- Raymond Felton

2004: 1st– Rashad McCants; 2nd– Sean May; 3rd– Raymond Felton

2005: 1st- Raymond Felton, Sean May; 3rd-

Rashad McCants, Jawad Williams

2006: 1st- Tyler Hansbrough; 2nd- David Noel; 3rd- Reyshawn Terry

2007: 1st– Tyler Hansbrough; 2nd– Brandan Wright

2008: 1st- Tyler Hansbrough; 2nd- Wayne Ellington

2009: 1st– Tyler Hansbrough, Ty Lawson; 3rd– Danny Green

2011: 2nd- Harrison Barnes, John Henson, Tyler Zeller; 3rd- Kendall Marshall

2012: 1st- Harrison Barnes, John Henson, Tyler Zeller; 2nd- Kendall Marshall

2013: 2nd— Reggie Bullock (media, coaches), James Michael McAdoo (media, coaches)

2014: 1st- Marcus Paige (media, coaches); 2nd- James Michael McAdoo (media); 3rd-James Michael McAdoo (coaches)

2015: 2nd– Marcus Paige (coaches); 3rd– Paige (media), Brice Johnson (coaches, media)

2016: 1st- Brice Johnson (media, coaches) 2017: 1st- Justin Jackson; 2nd-Joel Berry II

2018: 1st- Joel Berry II, Luke Maye

2019: 1st- Cameron Johnson; 2nd-Coby White, Luke Maye

2020: 2nd- Garrison Brooks; 3rd- Cole Anthony

2021: 3rd- Armando Bacot

Carolina placed three players on the first team in 2012 for the first time in school history and the second time in ACC history...Carolina has placed four players on the first two teams three times (in 1972, 1998 and 2012)...Carolina has placed multiple players on the first team 23 times.

ALL-ACC TOURNAMENT TEAMS

Skippy Winstead: 1954 Lennie Rosenbluth: 1956, 1957 Tommy Kearns: 1957 (2nd), 1958

Joe Quigg: 1957 (2nd)
Bob Cunningham: 1957 (2nd)
Pete Brennan: 1957, 1958
Ray Stanley: 1958 (2nd)
Lee Shaffer: 1959, 1960
Doug Moe: 1959 (2nd)
York Larese: 1959 (2nd), 1960

Larry Brown: 1963 (2nd)
Billy Cunningham: 1963, 1964
Bobby Lewis: 1966 (2nd), 1967
Larry Miller: 1966 (2nd), 1967, 1968
Rusty Clark: 1967 (2nd), 1968 (2nd)
Dick Grubar: 1967 (2nd), 1968, 1969 (2nd)
Charlie Scott: 1968, 1969, 1970 (2nd)

Bill Bunting: 1969 (2nd) **Lee Dedmon:** 1971 **George Karl:** 1971 (2nd), 1972

Robert McAdoo: 1972 Steve Previs: 1972 (2nd) Dennis Wuycik: 1972 Mitch Kupchak: 1975, 1976

Walter Davis: 1975 (2nd), 1976 (2nd), 1977

(2nd)

Phil Ford: 1975, 1977, 1978 (2nd)

John Kuester: 1977 Mike O'Koren: 1977, 1979 Dudley Bradley: 1979 Dave Colescott: 1979

Al Wood: 1979 (2nd), 1980, 1981 (2nd)

Jimmy Black: 1981 (2nd) James Worthy: 1981, 1982

Sam Perkins: 1981, 1982, 1983 (2nd)

Michael Jordan: 1982, 1983 (2nd), 1984 (2nd) Matt Doherty: 1982 (2nd), 1983 (2nd), 1984

Brad Daugherty: 1985

Kenny Smith: 1985, 1987 (2nd)

Joe Wolf: 1987

Jeff Lebo: 1987, 1988 (2nd), 1989 **J.R. Reid:** 1987 (2nd), 1988, 1989

Scott Williams: 1988 Steve Bucknall: 1989 (2nd) Rick Fox: 1989 (2nd), 1991 Hubert Davis: 1991, 1992 Pete Chilcutt: 1991 (2nd) King Rice: 1991 (2nd)

George Lynch: 1992, 1993 (2nd) **Eric Montross:** 1993, 1994 (2nd)

Brian Reese: 1993

Donald Williams: 1993 (2nd), 1995 (2nd)

Derrick Phelps: 1994

Jerry Stackhouse: 1994, 1995 Rasheed Wallace: 1994 (2nd), 1995

Dante Calabria: 1995 (2nd) Jeff McInnis: 1995 (2nd) Antawn Jamison: 1997, 1998 Shammond Williams: 1997, 1998

Ed Cota: 1997 (2nd), 1998 (2nd), 1999 (2nd)

Serge Zwikker: 1997 (2nd) Vince Carter: 1998 (2nd)

Ademola Okulaja: 1998 (2nd), 1999

Kris Lang: 1999 (2nd) Max Owens: 1999 Joseph Forte: 2001

Brendan Haywood: 2001 (2nd) Jason Capel: 2001 (2nd) Raymond Felton: 2003, 2005 Jawad Williams: 2003 (2nd) Reyshawn Terry: 2006 (2nd)

Tyler Hansbrough: 2006, 2008, 2009 **Wayne Ellington:** 2007, 2008, 2009 (2nd)

Ty Lawson: 2007 Brandan Wright: 2007 Marcus Ginyard: 2008

Harrison Barnes: 2011, 2012 (2nd)

Tyler Zeller: 2011, 2012 John Henson: 2011 (2nd)

Kendall Marshall: 2011 (2nd), 2012

Reggie Bullock: 2013 P.J. Hairston: 2013

Marcus Paige: 2013 (2nd), 2015, 2016

Justin Jackson: 2015 (2nd) Brice Johnson: 2015, 2016



HARRISON BARNES is one of nine Tar Heels to win ACC Rookie of the Year honors. Barnes won the award in 2011. He tied UNC's freshman scoring record when he scored 40 points against Clemson.

Joel Berry II: 2016, 2018 (2nd) Isaiah Hicks: 2017 (2nd) Luke Maye: 2018, 2019 (2nd)

Theo Pinson: 2018 Cameron Johnson: 2019 Coby White: 2019 (2nd) Armando Bacot: 2021

Tyler Hansbrough is the only Tar Heel to be a first-team All-ACC Tournament selection three

times

ACC ROOKIES OF THE YEAR (9)

Sam Perkins: 1981 Michael Jordan: 1982 J.R. Reid: 1987 Ed Cota: 1997 Joseph Forte: 2000 Marvin Williams: 2005 Tyler Hansbrough: 2006 Brandan Wright: 2007 Harrison Barnes: 2011

ALL-ACC FRESHMAN TEAMS

Dante Calabria: 1993 (2nd) Jerry Stackhouse: 1994 Rasheed Wallace: 1994

Jeff McInnis: 1994 (Honorable Mention)

Antawn Jamison: 1996 Ed Cota: 1997 Kris Lang: 1999 Joseph Forte: 2000 Jawad Williams: 2002 Raymond Felton: 2003 Rashad McCants: 2003 Marvin Williams: 2005 Tyler Hansbrough: 2006 Bobby Frasor: 2006

Ty Lawson: 2007

Brandan Wright: 2007 Ed Davis: 2009 Harrison Barnes: 2011 Kendall Marshall: 2011 Marcus Paige: 2013 Kennedy Meeks: 2014 Justin Jackson: 2015 Coby White: 2019 Cole Anthony: 2020 Caleb Love: 2021 Day'Ron Sharpe: 2021

ACC DEFENSIVE PLAYER OF THE YEAR

John Henson: 2011, 2012

ACC MOST IMPROVED PLAYER

Marcus Paige: 2014 (media, coaches)

Luke Maye: 2018 Garrison Brooks: 2020

ACC SIXTH MAN OF THE YEAR

Isaiah Hicks: 2016 (media, coaches)

ALL-ACC DEFENSIVE TEAMS

Brendan Haywood: 2001 Jackie Manuel: 2004, 2005 Marcus Ginyard: 2008 Danny Green: 2009 John Henson: 2011, 2012 J.P. Tokoto: 2014 (media, coaches) Brice Johnson: 2016 (coaches)

ACC PLAYERS OF THE WEEK - CAREER (first awarded in 1969-70)

Antawn Jamison: 12 (1 in 1996, 4 in 1997, 7 in 1998)

Tyler Hansbrough: 10 (1 in 2006, 8 in 2008, 1 in 2009)

Phil Ford: 6 (1 in 1976, 2 in 1977, 3 in 1978) **Luke Maye:** 5 (3 in 2018, 2 in 2019) Joel Berry II: 5 (1 in 2016, 4 in 2017)

Marcus Paige: 5 (4 in 2014, 1 in 2016) Michael Jordan: 5 (3 in 1983, 2 in 1984) Mike O'Koren: 5 (2 in 1978, 2 in 1979, 1 in

1980)

Brice Johnson: 4 (2016) Joseph Forte: 4 (2001)

Sam Perkins: 4 (2 in 1983, 2 in 1984)

John Henson: 3 (2012)

Sean May: 3 (2 in 2004, 1 in 2005)

Hubert Davis: 3 (1992)

Brad Daugherty: 3 (1 in 1985, 2 in 1986) Mitch Kupchak: 3 (1 in 1975, 2 in 1976) **Bobby Jones:** 3 (1 in 1973, 2 in 1974)

Robert McAdoo: 3 (1972) Justin Jackson: 2 (2017) **Ty Lawson:** 2 (2009) Wayne Ellington: 2 (2008)

Rashad McCants: 2 (1 in 2003, 1 in 2004) Jason Capel: 2 (1 in 2000, 1 in 2001) Brendan Haywood: 2 (1 in 2000, 1 in 2001) **Shammond Williams:** 2 (1 in 1997, 1 in 1998)

Jeff McInnis: 2 (1 in 1995, 1 in 1996) Rick Fox: 2 (1 in 1989, 1 in 1991) Jeff Lebo: 2 (1 in 1987, 1 in 1988)

Kenny Smith: 2 (1987)

Joe Wolf: 2 (1 in 1986, 1 in 1987)

James Worthy: 2 (1982) **Dennis Wuycik:** 2 (1971) **Charlie Scott:** 2 (1970) **Cole Anthony:** 1 (2020) Cameron Johnson: 1 (2019) Coby White: 1 (2019)

James Michael McAdoo: 1 (2014)

Reggie Bullock: 1 (2013)

P.J. Hairston: 1 (2013) Harrison Barnes: 1 (2012) **Tyler Zeller:** 1 (2012) Brandan Wright: 1 (2007) Raymond Felton: 1 (2005) Ed Cota: 1 (1999) **Serge Zwikker:** 1 (1997) Jerry Stackhouse: 1 (1994) **Derrick Phelps:** 1 (1994) George Lynch: 1 (1993) **Eric Montross:** 1 (1993) **Steve Bucknall:** 1 (1989) King Rice: 1 (1989) J.R. Reid: 1 (1988) **Steve Hale:** 1 (1986) Jimmy Black: 1 (1982) Al Wood: 1 (1981) Dave Colescott: 1 (1980) Walter Davis: 1 (1977) **Tommy LaGarde:** 1 (1977) **George Karl:** 1 (1973) Bill Chamberlain: 1 (1972)

ACC PLAYERS OF THE WEEK - SINGLE SEASON

Tyler Hansbrough: 8 in 2008 Antawn Jamison: 7 in 1998 Joel Berry II: 4 in 2017 Brice Johnson: 4 in 2016 Marcus Paige: 4 in 2014 Joseph Forte: 4 in 2001 Antawn Jamison: 4 in 1997

Jamison shares the ACC career record with 12 selections with Duke's J.J. Redick; Hansbrough holds the ACC single-season record with eight selections in 2007-08

ACC FRESHMAN OF THE WEEK

Tyler Hansbrough: 10 (2006) Brandan Wright: 6 (2007) Sam Perkins: 6 (1981) **Coby White:** 5 (2019) Marvin Williams: 5 (2005) Joseph Forte: 4 (2000) James Worthy: 4 (1980) Harrison Barnes: 3 (2011) Kendall Marshall: 3 (2011) Raymond Felton: 3 (2003) Ed Cota: 3 (1997) Antawn Jamison: 3 (1996) J.R. Reid: 3 (1987) Jeff Lebo: 3 (1986) Walter Davis: 3 (1974) Caleb Love: 2 (2021) **Cole Anthony:** 2 (2020) Rashad McCants: 2 (2003) Vince Carter: 2 (1996) Jerry Stackhouse: 2 (1994) Kenny Smith: 2 (1984) Michael Jordan: 2 (1982)

Mike O'Koren: 2 (1977) **Phil Ford:** 2 (1975) Ed Stahl: 2 (1973)

Bobby Jones: 2 (1972, rookie award) George Karl: 2 (1971, rookie award)

RJ Davis: 1 (2021) Walker Kessler: 1 (2021) **Day'Ron Sharpe:** 1 (2021) Kerwin Walton: 1 (2021) **Kennedy Meeks:** 1 (2014) Reggie Bullock: 1 (2011) Wayne Ellington: 1 (2007) **Ty Lawson:** 1 (2007) Jawad Williams: 1 (2002) Kris Lang: 1 (1999)

Dave Popson: 1 (1984) Jimmy Black: 1 (1979) Al Wood: 1 (1978) Mitch Kupchak: 1 (1973)

Hansbrough's 10 equals the ACC single-season record with Georgia Tech's Kenny Anderson (1990) and Duke's Jabari Parker (2014)

NATIONAL COACHES OF THE YEAR (5 coaches, 12 awards)

Frank McGuire: United Press International, 1957 Dean Smith: National Association of Basketball Coaches, 1977; U.S. Basketball Writers Association, Basketball Weekly, 1979; Medalist, 1982; Naismith, 1993

Bill Guthridge: National Association of Basketball Coaches, Naismith Award, The Sporting News,

CBS/Chevrolet, 1998

Matt Doherty: Associated Press, 2001 Roy Williams: New York Athletic Club, 2005, 2009, 2017; Associated Press, USBWA, Rupp Award, SportsIllustrated.com, 2006; USA Today, 2019

U.S. BASKETBALL WRITERS ASSOCIATION DISTRICT COACH OF THE YEAR

Dean Smith: 1993 Matt Doherty: 2001 Roy Williams: 2006, 2011

NABC DISTRICT COACH OF THE YEAR

Roy Williams: 2016

JOE LAPCHICK TROPHY

(Top senior college basketball player)

Sam Perkins: 1984

BOB COUSY AWARD

(Top college point guard)

Raymond Felton: 2005 Ty Lawson: 2009 Kendall Marshall: 2012

ALL-SOUTHERN CONFERENCE

Cartwright Carmichael: 1922, 1923, 1924

Monk McDonald: 1922, 1924 Jack Cobb: 1924, 1925, 1926 Bill Dodderer: 1924, 1925, 1926

Artie Newcombe: 1926 Tom Alexander: 1932 Virgil Weathers: 1932

Jim McCachren: 1934, 1935, 1936 Stewart "Snooks" Aitken: 1935 Ivan "Jack" Glace: 1935

Earl Ruth: 1937 Paul Severin: 1940

George Glamack: 1940, 1941 Bob Rose: 1941, 1942 Bovce Box: 1944 Bernie Mock: 1944 Manny Alvarez: 1945 Jim Jordan: 1945 John "Hook" Dillon: 1946

Jim White: 1947 **Bob Paxton:** 1947, 1948 Coy Carson: 1949 Hugo Kappler: 1949

ALL-SOUTHERN CONFERENCE **TOURNAMENT TEAMS**

Cartwright Carmichael: 1924 Monk McDonald: 1924 Jack Cobb: 1925, 1926

Bunn Hackney: 1926, 1927 (2nd)

Artie Newcombe: 1926 Bill Dodderer: 1926 (2nd) John Purser: 1927 (2nd) Tom Alexander: 1932

Virgil Weathers: 1932, 1933 (2nd), 1934 Wilmer Hines: 1932 (2nd), 1933 (2nd) Stewart "Snooks" Aitken: 1934, 1935 Ivan "Jack" Glace: 1934, 1935 Jim McCachren: 1934, 1935, 1936 Melvin Nelson: 1935 (2nd)

Andy Bershak: 1936 (2nd), 1937 (2nd) **Earl Ruth:** 1936 (2nd), 1937, 1938 (2nd)

Ramsay Potts: 1937 (2nd) George Glamack: 1940, 1941 (2nd) Jimmy Howard: 1940 (2nd)

Bob Rose: 1941 Bernie Mock: 1944 Boyce Box: 1944 John Dewell: 1944 (2nd) Jack Fitch: 1944 (2nd) Manny Alvarez: 1945

Jim Jordan: 1945, 1946 (2nd) John Dillon: 1945 (2nd), 1946 (2nd) Bob Paxton: 1945 (2nd), 1947, 1948 Horace "Bones" McKinney: 1946 (2nd)

Jim White: 1947 Jim Hamilton: 1947 (2nd)

U.S. BASKETBALL Writers association (USBWA) All-district teams

Lennie Rosenbluth: 1956, 1957

Pete Brennan: 1958 Lee Shaffer: 1960 York Larese: 1961 Doug Moe: 1961

Billy Cunningham: 1963, 1964, 1965

Bobby Lewis: 1966 Larry Miller: 1967, 1968 Charlie Scott: 1969, 1970 Dennis Wuycik: 1971, 1972 Robert McAdoo: 1972 George Karl: 1973 Bobby Jones: 1974 Mitch Kupchak: 1976

Phil Ford: 1976, 1977, 1978 Mike O'Koren: 1979, 1980 Al Wood: 1979, 1981 James Worthy: 1981, 1982 Sam Perkins: 1982, 1983, 1984 Michael Jordan: 1983, 1984 Brad Daugherty: 1985, 1986 Kenny Smith: 1985, 1986, 1987

Steve Hale: 1986 Joe Wolf: 1987

J.R. Reid: 1987, 1988, 1989

Jeff Lebo: 1988 Rick Fox: 1990, 1991 Hubert Davis: 1992 George Lynch: 1993 Eric Montross: 1993, 1994 Derrick Phelps: 1994 Jerry Stackhouse: 1995 Rasheed Wallace: 1995

Antawn Jamison: 1996, 1997, 1998

Jeff McInnis: 1996 Vince Carter: 1998

Ed Cota: 1998, 1999, 2000 (2nd)

Ademola Okulaja: 1999 Brendan Haywood: 2001 Joseph Forte: 2001

Sean May: 2004 (2nd), 2005 Rashad McCants: 2004, 2005 Raymond Felton: 2005 David Noel: 2006 Tyler Hansbrough: 2006, 2007, 2008, 2009

Wayne Ellington: 2008 Ty Lawson: 2009

Harrison Barnes: 2011, 2012 John Henson: 2011, 2012 Tyler Zeller: 2011, 2012 Kendall Marshall: 2012 Reggie Bullock: 2013

James Michael McAdoo: 2013, 2014

Marcus Paige: 2014, 2015 Brice Johnson: 2016 Joel Berry II: 2017 Justin Jackson: 2017 Luke Maye: 2018, 2019 Cameron Johnson: 2019 Coby White: 2019 Cole Anthony: 2020 Garrison Brooks: 2020

NATIONAL ASSOCIATION OF BASKETBALL COACHES (NABC) ALL-DISTRICT TEAMS

Al Wood: 1981

James Worthy: 1981 (2nd), 1982
Sam Perkins: 1982, 1983, 1984
Michael Jordan: 1983, 1984
Eric Montross: 1993, 1994
George Lynch: 1993
Derrick Phelps: 1994 (2nd)
Jerry Stackhouse: 1995
Rasheed Wallace: 1995
Jeff McInnis: 1996
Dante Calabria: 1996 (2nd)

Antawn Jamison: 1996 (2nd), 1997, 1998

Vince Carter: 1998 Shammond Williams: 1998 (2nd)

Brendan Haywood: 2001 Joseph Forte: 2001

Rashad McCants: 2003 (2nd); 2004 (2nd),

2005

Raymond Felton: 2004, 2005 Sean May: 2004 (2nd), 2005 (2nd)

Tyler Hansbrough: 2006, 2007, 2008, 2009

Brandan Wright: 2007
Ty Lawson: 2008, 2009
Harrison Barnes: 2011, 2012
Tyler Zeller: 2011, 2012
John Henson: 2012 (2nd)
Kendall Marshall: 2012 (2nd)
James Michael McAdoo: 2013 (2nd)
Marcus Paige: 2014, 2015 (2nd)

Brice Johnson: 2016
Justin Jackson: 2017

Joel Berry II: 2017 (2nd), 2018 Luke Maye: 2018, 2019 (2nd) Cameron Johnson: 2019 (2nd)

MOST VALUABLE PLAYERS OF REGULAR-SEASON TOURNAMENTS

Pete Brennan: Dixie Classic, 1957 Doug Moe: Dixie Classic, 1960

Bobby Lewis: Tampa Invitational, 1966 (Co-Win-

ner)

Larry Miller: Tampa Invitational, 1966 (Co-Win-

ner); Far West Classic, 1967 Al Wood: Kodak Classic, 1978 Jimmy Black: Cable Car Classic, 1981 Michael Jordan: Greece Invitational, 1983 Sam Perkins: Stanford Invitational, 1983; ECAC Holiday Festival, 1983

Brad Daugherty: Great Alaska Shootout, 1985 Jeff Lebo: Central Fidelity Holiday Classic, 1987 Rick Fox: Diet Pepsi Tournament of Champions,

1988; Red Lobster Classic, 1990

George Lynch: Diet Pepsi Tournament of Champi-



JOEL BERRY II was MVP of the Maui Invitational in 2016. Later that season, he was the Most Outstanding Player in the 2017 Final Four.

ons, 1992

Eric Montross: Diet Pepsi Tournament of Champions, 1993

Jerry Stackhouse: Diet Pepsi Tournament of Champions, 1994

Jeff McInnis: Diet Pepsi Tournament of Champi-

ons, 1995

Antawn Jamison: Harris Teeter Pepsi Challenge, 1996; Carrs Great Alaska Shootout, 1997; Harris Teeter Pepsi Challenge, 1997 Ed Cota: Chase Preseason NIT, 1998 Jason Capel: Food Lion MVP Classic, 1998:

Orange Bowl Classic, 1999

Joseph Forte: Maui Classic, 1999; NABC Classic, 2000; Hardee's Tournament of Champions, 2000

Kris Lang: Food Lion MVP Classic, 1999
Rashad McCants: Preseason NIT, 2002
Raymond Felton: Maui Invitational, 2004
Tyler Hansbrough: Las Vegas Invitational, 2007

Ty Lawson: Maui Invitational, 2008

Marcus Paige: Hall of Fame Tipoff, 2013

Justin Jackson: CBE Hall of Fame Classic, 2016

Joel Berry II: Maui Invitational, 2016

REGULAR-SEASON ALL-TOURNAMENT TEAMS

Lennie Rosenbluth: Dixie Classic, 1954, 1955, 1956

Pete Brennan: Dixie Classic, 1956, 1957; Kentucky Invitational. 1957

Dick Kepley: Blue Grass Festival, 1958 Lee Shaffer: Dixie Classic, 1958, 1959; Ken-

tucky Invitational, 1959

York Larese: Kentucky Invitational, 1959; Dixie

Classic, 1959, 1960

Doug Moe: Dixie Classic, 1960

Bobby Lewis: Tampa Invitational, 1966

Larry Miller: Tampa Invitational, 1966; Far West

Classic, 1967

Charlie Scott: Far West Classic, 1967; ECAC Holiday Festival, 1968; Carolina Classic, 1969

Bill Bunting: ECAC Holiday Festival, 1968 Bill Chamberlain: Carolina Classic, 1969; Big Four Tournament, 1970



KENNEDY MEEKS was selected to the 2017 All-Final Four team. He tied his career high with 25 points and added 14 rebounds in the national semifinal vs. Oregon and made three key plays – an offensive rebound, a block (above) and a steal - in the final minute of Carolina's 71-65 win over Gonzaga in the championship game.

Dennis Wuycik: Big Four Tournament, 1971; Sugar Bowl Tournament, 1971

Robert McAdoo: Big Four Tournament, 1971; Sugar Bowl Tournament, 1971

George Karl: Big Four Tournament, 1971; Rainbow Classic, 1972

Bobby Jones: Big Four Tournament, 1972; Rainbow Classic, 1972

Ed Stahl: Big Four Tournament, 1972

Mitch Kupchak: International Christmas Tournament,

Phil Ford: International Christmas Tournament, 1974; Big Four Tournament, January 1976, November 1976 (2nd Team), 1977; Far West Classic, 1976: Rainbow Classic, 1977

Tommy LaGarde: Big Four Tournament, January 1976, November 1976 (2nd Team); Far West Classic, 1976

Walter Davis: Big Four Tournament, November 1976 (2nd Team); Far West Classic, 1976

Mike O'Koren: Big Four Tournament, November 1976 (2nd Team), 1977, 1978, 1979; Rainbow Classic, 1977; Kodak Classic, 1978

Dudley Bradley: Kodak Classic, 1978

Al Wood: Big Four Tournament, 1978, 1979; Kodak Classic, 1978; Great Alaska Shootout, 1980

James Worthy: Great Alaska Shootout, 1980; Big Four Tournament, 1980; Cable Car Classic, 1981

Sam Perkins: Great Alaska Shootout, 1980; Big Four Tournament, 1980 (2nd Team); Rainbow Classic, 1982; Greece Invitational, 1983; Stanford Invitational, 1983; ECAC Holiday Festival, 1983

Jimmy Black: Cable Car Classic, 1981

Michael Jordan: Rainbow Classic, 1982; Greece Invitational, 1983

Buzz Peterson: Greece Invitational, 1983; Stanford Invitational, 1983

Matt Doherty: Stanford Invitational, 1983; ECAC Holiday Festival, 1983

Brad Daugherty: ECAC Holiday Festival, 1983; Great Alaska Shootout, 1985; Orange Bowl Classic, 1985

Kenny Smith: Great Alaska Shootout, 1985; Dallas Morning News Classic, 1986

Jeff Lebo: Orange Bowl Classic, 1985; Central

Fidelity Holiday Classic, 1987

Joe Wolf: Dallas Morning News Classic, 1986 Scott Williams: Central Fidelity Holiday Classic, 1987: Diet Pepsi Tournament of Champions. 1988

Rick Fox: Diet Pepsi Tournament of Champions, 1988; Maui Classic, 1989; Mile High Classic, 1989; Red Lobster Classic, 1990

George Lynch: Diet Pepsi Tournament of Champions, 1990 & 1992; Red Lobster Classic, 1990; Kraft Rainbow Classic, 1992

Pete Chilcutt: Red Lobster Classic, 1990 Eric Montross: Diet Pepsi Tournament of Champions, 1991, 1992; Kraft Rainbow Classic, 1992

Donald Williams: Diet Pepsi Tournament of Champions, 1992, 1993; Preseason NIT, 1993

Jerry Stackhouse: Diet Pepsi Tournament of Champions, 1994

Rasheed Wallace: Diet Pepsi Tournament of Champions, 1994

Jeff McInnis: Diet Pepsi Tournament of Champions, 1994, 1995; Maui Classic, 1995

Dante Calabria: Diet Pepsi Tournament of Champions, 1995

Antawn Jamison: Diet Pepsi Tournament of Champions, 1995; Harris Teeter Pepsi Challenge, 1996; Carrs Great Alaska Shootout, 1997

Serge Zwikker: Harris Teeter Pepsi Challenge, 1996 Vince Carter: Carrs Great Alaska Shootout, 1997 Ed Cota: Carrs Great Alaska Shootout, 1997; Chase Preseason NIT, 1998; Harris Teeter Pepsi Challenge, 1998; Maui Invitational, 1999; Food Lion MVP Classic, 1999

Brendan Haywood: Chase Preseason NIT, 1998; Maui Invitational, 1999; NABC Classic, 2000

Jason Capel: Harris Teeter Pepsi Challenge, 1998; Food Lion MVP Classic, 1999

Kris Lang: Food Lion MVP Classic, 1999; Hardee's Tournament of Champions, 2000

Joseph Forte: Maui Invitational, 1999; NABC Classic, 2000; Hardee's Tournament of Champions, 2000

Raymond Felton: Preseason NIT, 2002; Maui Invitational, 2004

Jackie Manuel: Preseason NIT, 2002 Rashad McCants: Preseason NIT, 2002; Maui Invitational, 2004

Tyler Hansbrough: Preseason NIT, 2006; Las Vegas Invitational, 2007; Maui Invitational,

Brandan Wright: Preseason NIT, 2006 Wavne Ellington: Las Vegas Invitational, 2007 Danny Green: Las Vegas Invitational, 2007; Maui Invitational, 2008

Ty Lawson: Maui Invitational, 2008

Tyler Zeller: EA Sports Puerto Rico Tipoff, 2011; Las Vegas Invitational, 2011

P.J. Hairston: Las Vegas Invitational, 2011 Reggie Bullock: Maui Invitational, 2012 Brice Johnson: Hall of Fame Tipoff, 2013 Marcus Paige: Hall of Fame Tipoff, 2013 Joel Berry II: Maui Invitational, 2016 Kennedy Meeks: Maui Invitational, 2016

Luke Maye: PK80, 2017

Coby White: Las Vegas Invitational, 2018 Garrison Brooks: Maui Invitational, 2020

MOST VALUABLE PLAYERS OF POSTSEASON TOURNAMENTS

Lennie Rosenbluth: NCAA East Regional, 1957 Bobby Lewis: NCAA East Regional, 1967 Rusty Clark: NCAA East Regional, 1968 Charlie Scott: NCAA East Regional, 1969

Bill Chamberlain: NIT. 1971

Dennis Wuycik: NCAA East Regional, 1972 John Kuester: NCAA East Regional, 1977 Al Wood: NCAA West Regional, 1981

James Worthy: NCAA East Regional, 1982; NCAA Final Four, 1982

George Lynch: NCAA East Regional, 1993 Donald Williams: NCAA Final Four, 1993 Jerry Stackhouse: NCAA Southeast Regional.

Shammond Williams: NCAA East Regional, 1997 Antawn Jamison: NCAA East Regional, 1998 Joseph Forte: NCAA South Regional, 2000 Sean May: NCAA East Regional, 2005; NCAA Final Four, 2005

Tyler Hansbrough: NCAA East Regional, 2008 Tv Lawson: NCAA South Regional, 2009 Wayne Ellington: NCAA Final Four, 2009 Brice Johnson: NCAA East Regional, 2016 Luke Maye: NCAA South Regional, 2017 Joel Berry II: NCAA Final Four, 2017

POSTSEASON ALL-TOURNAMENT TEAMS

Lennie Rosenbluth: NCAA Final Four, 1957 Pete Brennan: NCAA Final Four, 1957 Bobby Lewis: NCAA East Regional, 1967 Rusty Clark: NCAA East Regional, 1967, 1968;

NCAA Final Four, 1967 (2nd)

Larry Miller: NCAA East Regional, 1967, 1968; NCAA Final Four, 1968

Charlie Scott: NCAA East Regional, 1968, 1969; NCAA Final Four, 1968 (2nd), 1969

Bill Bunting: NCAA East Regional, 1969 Bill Chamberlain: NIT, 1971

Dennis Wuycik: NCAA East Regional, 1972 Robert McAdoo: NCAA East Regional, 1972; NCAA Final Four, 1972

George Karl: NCAA East Regional, 1972; NIT,

1973

Bobby Jones: NIT, 1973

Brad Hoffman: NCAA East Regional, 1975 Mitch Kupchak: NCAA East Regional, 1975 Phil Ford: NCAA East Regional, 1975 (2nd) Walter Davis: NCAA East Regional, 1977 John Kuester: NCAA East Regional, 1977 Mike O'Koren: NCAA Final Four, 1977 Al Wood: NCAA West Regional, 1981; NCAA

Final Four, 1981

James Worthy: NCAA West Regional, 1981; NCAA East Regional, 1982; NCAA Final Four,

Sam Perkins: NCAA West Regional, 1981; NCAA East Regional, 1982; NCAA Final Four, 1982 Jimmy Black: NCAA East Regional, 1982 Michael Jordan: NCAA Final Four, 1982; NCAA

East Regional, 1983

Brad Daugherty: NCAA Southeast Sub-Regional, 1985; NCAA Southeast Regional, 1985;

NCAA West Regional, 1986

Kenny Smith: NCAA Southeast Sub-Regional, 1985; NCAA Southeast Regional, 1985 J.R. Reid: NCAA East Regional, 1987; NCAA West Regional, 1988; NCAA Southeast Re-

gional, 1989

Rick Fox: NCAA East Regional, 1991 Hubert Davis: NCAA East Regional, 1991 Eric Montross: NCAA Southeast Regional, 1992: NCAA East Regional, 1993; NCAA Final Four, 1993

George Lynch: NCAA East Regional, 1993; NCAA Final Four, 1993

Donald Williams: NCAA East Regional, 1993; NCAA Final Four, 1993; NCAA Southeast Regional, 1995

Jerry Stackhouse: NCAA Southeast Regional,

1995

Rasheed Wallace: NCAA Southeast Regional,

1995

Shammond Williams: NCAA East Regional, 1997; NCAA East Regional, 1998

Antawn Jamison: NCAA East Regional, 1997; NCAA East Regional, 1998

Vince Carter: NCAA East Regional, 1997; NCAA East Regional, 1998

Ed Cota: NCAA East Regional, 1997; NCAA East Regional, 1998; NCAA South Regional, 2000 Jason Capel: NCAA South Regional, 2000 Joseph Forte: NCAA South Regional, 2000 Sean May: NCAA East Regional, 2005; NCAA

Final Four, 2005

Rashad McCants: NCAA East Regional, 2005;

NCAA Final Four, 2005

Raymond Felton: NCAA Final Four, 2005 Tyler Hansbrough: NCAA East Regional, 2007, 2008; NCAA South Regional, 2009; NCAA Final Four, 2009

Brandan Wright: NCAA East Regional, 2007 Wayne Ellington: NCAA East Regional, 2008;

NCAA Final Four, 2009

Ty Lawson: NCAA East Regional, 2008; NCAA South Regional, 2009; NCAA Final Four, 2009

Danny Green: NCAA South Regional, 2009

Will Graves: NIT, 2010 Deon Thompson: NIT, 2010

Harrison Barnes: NCAA East Regional, 2011 Tyler Zeller: NCAA East Regional, 2011; NCAA

Midwest Regional, 2012

Joel Berry II: NCAA Final Four, 2016; NCAA South Regional, 2017: NCAA Final Four, 2017

Brice Johnson: NCAA East Regional, 2016; NCAA

Final Four, 2016

Marcus Paige: NCAA East Regional, 2016 Justin Jackson: NCAA South Regional, 2017:

NCAA Final Four, 2017

Luke Maye: NCAA South Regional, 2017 Kennedy Meeks: NCAA Final Four, 2017

J.R. Reid (1987-89), Ed Cota (1997-98, 2000) and Tyler Hansbrough (2007-09) earned NCAA all-regional honors three times

COLLEGE SPORTS INFORMATION DIRECTORS OF AMERICA (CoSIDA) **ACADEMIC ALL-AMERICA TEAM**

Billy Cunningham: 1965 Charlie Scott: 1970 Steve Previs: 1972 Dennis Wuycik: 1972 **Kim Huband:** 1972 (3rd) Brad Hoffman: 1975 (2nd) Ed Stahl: 1975 (2nd)

Tommy LaGarde: 1975 (2nd), 1976

Bruce Buckley: 1976 (2nd) Steve Hale: 1986 Henrik Rödl: 1993 (3rd) Eric Montross: 1994 Tyler Zeller: 2011, 2012

Marcus Paige: 2014 (2nd), 2015 (2nd), 2016

Luke Maye: 2018 (2nd), 2019 (2nd)

ACADEMIC ALL-AMERICA OF THE YEAR

Tyler Zeller: 2012

NCAA POST-GRADUATE SCHOLARSHIP WINNERS

Bob Bennett: 1966 John O'Donnell: 1974 **Bruce Buckley: 1977** Steve Hale: 1986 Pearce Landry: 1995

ACADEMIC ALL-ACC TEAM

Charlie Shaffer: 1963, 1964 Billy Cunningham: 1965 Tom Gauntlett: 1967 Charlie Scott: 1970 Dave Chadwick: 1971 Kim Huband: 1972 Steve Previs: 1972 Dennis Wuycik: 1972 John O'Donnell: 1973, 1974 **Brad Hoffman:** 1975

Tommy LaGarde: 1975, 1976, 1977 **Bruce Buckley: 1976, 1977**

Eric Kenny: 1981 Matt Doherty: 1984

Ed Stahl: 1975

Steve Hale: 1984, 1985, 1986

James Daye: 1986 **Jeff Lebo:** 1988 David May: 1988, 1989

Jason Burgess: 1992

Henrik Rödl: 1990, 1991, 1992, 1993

Eric Montross: 1993, 1994 Matt Wenstrom: 1993 **Pearce Landry:** 1994, 1995 Pat Sullivan: 1995 Will Johnson: 2001, 2003 Jason Capel: 2002 Kris Lang: 2002

Byron Sanders: 2004, 2006

Melvin Scott: 2005

Tyler Zeller: 2009, 2010, 2011, 2012 Marcus Paige: 2013, 2014, 2015, 2016 Luke Maye: 2016, 2017, 2018, 2019

Nassir Little: 2019 **RJ Davis: 2021** Kerwin Walton: 2021

Four-time recipients: Marcus Paige, Henrik Rödl,

Tyler Zeller, Luke Maye

Three-time recipients: Tommy LaGarde, Steve

Hale, Luke Maye

Two-time recipients: Charlie Shaffer, John O'Donnell, Bruce Buckley, David May, Eric Montross, Pearce Landry, Will Johnson, Byron Sanders



TYLER ZELLER was the ACC Player of the Year. a John R. Wooden Team All-America and the Academic All-America of the Year in 2012.

SKIP PROSSER AWARD

Tyler Zeller: 2011, 2012 Marcus Paige: 2015, 2016 Luke Maye: 2018, 2019

Atlantic Coast Conference's Scholar-Athlete of the Year for Men's Basketball (named for the late Wake Forest coach)

PATTERSON MEDAL

Monk McDonald: 1924 Jack Cobb: 1926 Henry Satterfield: 1929 Virgil Weathers: 1934 Andy Bershak: 1938 Paul Severin: 1941 Bobby Gersten: 1942 Jim Jordan: 1946 Albert Long: 1955 Jerry Vayda: 1956 Lennie Rosenbluth: 1957 Larry Miller: 1968 Bill Bunting: 1969 Charlie Scott: 1970 Dennis Wuycik: 1972 George Karl: 1973 Charles Waddell: 1975 Mitch Kupchak: 1976 Walter Davis: 1977 Phil Ford: 1978 Al Wood: 1981 **Brad Daugherty: 1986** Kenny Smith: 1987 **Jeff Lebo:** 1989 Antawn Jamison: 1998 **Brendan Havwood: 2001**

Tyler Hansbrough: 2009 Tyler Zeller: 2012 Marcus Paige: 2016 Justin Jackson: 2017 Joel Berry: 2018 Luke Maye: 2019

The Patterson Medal is the most prestigious award given to student-athletes at UNC. The medal recognizes annually a male and female student-athlete who have completed their eligibility at UNC. The award is based primarily on career athletic accomplishments. The recipients must have played at least three collegiate seasons. Sportsmanship and leadership are also considered.



TEAM HONORS & AWARDS

SCHOLAR-ATHLETE AWARD

(Presented to the player recommended by coaches as one who best exemplifies the term "student-athlete.")

1985-86 Steve Hale 1986-87 Jeff Lebo 1987-88 Jeff Lebo 1988-89 Jeff Lebo 1989-90 Scott Williams 1990-91 Henrik Rödl 1991-92 Henrik Rödl 1992-93 Henrik Rödl 1993-94 Eric Montross 1994-95 Pearce Landry 1995-96 Dante Calabria 1996-97 Charlie McNairy 1997-98 Brad Frederick 1998-99 Brad Frederick 1999-00 Brian Bersticker 2000-01 Michael Brooker 2001-02 Will Johnson 2002-03 Will Johnson 2003-04 Phillip McLamb 2004-05 Byron Sanders 2005-06 Byron Sanders 2006-07 Wes Miller 2007-08 Bobby Frasor 2008-09 Jack Wooten 2009-10 Tyler Zeller 2010-11 Tyler Zeller

TYLER ZELLER SCHOLAR-ATHLETE AWARD

(Presented to the player who best exemplifies the term "student-athlete." Named for the 2012 Academic All-America of the Year.

2014-15 Marcus Paige 2015-16 Marcus Paige 2016-17 Luke Maye 2017-18 Luke Maye 2018-19 Luke Maye 2019-20 Robbie O'Han 2020-21 Walker Miller

2011-12 Tyler Zeller

2012-13 Marcus Paige

2013-14 Marcus Paige

BUTCH BENNETT AWARD (1926-2012)

(Given to the freshman who exemplified determination, sportsmanship and sacrifice for the good of the team. Given in memory of Butch Bennett, a member of the 1967-68 freshman team, who died of leukemia.)

1967-68 Lee Dedmon 1968-69 Steve Previs 1969-70 Donn Johnston 1970-71 Bobby Jones 1971-72 Brad Hoffman 1972-73 Tony Shaver 1973-74 Woody Coley 1974-75 Phil Ford 1975-76 Ged Doughton 1976-77 Mike O'Koren 1977-78 Al Wood 1978-79 Jimmy Black 1979-80 James Worthy 1980-81 Matt Doherty 1981-82 Michael Jordan

1982-83 Brad Daugherty 1983-84 Kenny Smith 1984-85 Ranzino Smith 1985-86 Jeff Lebo 1986-87 J.R. Reid 1987-88 Rick Fox 1988-89 Hubert Davis 1989-90 George Lynch 1990-91 Pat Sullivan 1991-92 Donald Williams 1992-93 Dante Calabria 1993-94 Rasheed Wallace 1994-95 Shammond Williams 1995-96 Antawn Jamison 1996-97 Ed Cota 1997-98 Brian Bersticker 1998-99 Kris Lang 1999-00 Jonathan Holmes 2000-01 Brian Morrison 2001-02 Jawad Williams 2002-03 David Noel 2003-04 Reyshawn Terry 2004-05 Marvin Williams 2005-06 Tyler Hansbrough 2006-07 Brandan Wright 2007-08 no recipient 2008-09 Tyler Zeller 2009-10 Travis Wear 2010-11 Kendall Marshall 2011-12 James Michael McAdoo

MARVIN WILLIAMS CAROLINA WAY AWARD

(Player who best exemplifies playing hard, being unselfish and thinking of the team first)

2014-15 Jackson Simmons 2015-16 Marcus Paige 2016-17 Nate Britt 2017-18 Theo Pinson 2018-19 Kenny Williams 2019-20 Walker Miller 2020-21 Kerwin Walton

2012-13 Jackson Simmons

2013-14 Marcus Paige

CARMICHAEL-COBB AWARD (1968-2012)

1967-68 Rusty Clark & Dick Grubar

(Given by Whit Cobb in memory of All-Americas Cartwright Carmichael and Jack Cobb. Awarded to the outstanding defensive player based on coaches' grades.)

1969-70 Charlie Scott 1970-71 Steve Previs 1971-72 Steve Previs 1972-73 Bobby Jones 1973-74 Bobby Jones 1974-75 Mickey Bell 1975-76 John Kuester 1976-77 John Kuester 1977-78 Dudley Bradley 1978-79 Dudley Bradley 1979-80 Mike O'Koren 1980-81 Al Wood 1981-82 Jimmy Black 1982-83 Matt Doherty 1983-84 Michael Jordan

1984-85 Steve Hale

1985-86 Steve Hale

1968-69 Bill Bunting

1986-87 Joe Wolf 1987-88 Steve Bucknall 1988-89 Jeff Lebo 1989-90 King Rice 1990-91 Rick Fox 1991-92 Derrick Phelps 1992-93 Derrick Phelps 1993-94 Derrick Phelps 1994-95 Rasheed Wallace 1995-96 Dante Calabria 1996-97 Ademola Okulaja 1997-98 Vince Carter, Makhtar Ndiaye 1998-99 Brendan Haywood 1999-00 Brendan Haywood 2000-01 Brendan Haywood 2001-02 Kris Lang 2002-03 Raymond Felton 2003-04 Jackie Manuel 2004-05 Jackie Manuel 2005-06 Wes Miller 2006-07 Marcus Ginyard 2007-08 Marcus Ginyard 2008-09 Bobby Frasor 2009-10 Marcus Ginvard 2010-11 Tyler Zeller 2011-12 John Henson, Tyler Zeller

GEORGE LYNCH BEST DEFENSIVE PLAYER AWARD

2012-13 Marcus Paige 2013-14 Marcus Paige 2014-15 Marcus Paige 2015-16 Marcus Paige 2016-17 Nate Britt 2017-18 Kenny Williams 2018-19 Garrison Brooks 2019-20 Garrison Brooks 2020-21 Day'Ron Sharpe

MOST VALUABLE PLAYER (1951-2012)

1950-51 Hugo Kappler 1951-52 Al Lifson 1952-53 Vince Grimaldi 1953-54 Jerry Vayda 1954-55 Lennie Rosenbluth 1955-56 Lennie Rosenbluth 1956-57 Lennie Rosenbluth 1957-58 Pete Brennan 1958-59 Harvey Salz 1959-60 Lee Shaffer 1960-61 Doug Moe 1961-62 Jim Hudock 1962-63 Billy Cunningham 1963-64 Billy Cunningham 1964-65 Billy Cunningham 1965-66 Bobby Lewis 1966-67 Bobby Lewis, Larry Miller 1967-68 Larry Miller 1968-69 Charlie Scott 1969-70 Charlie Scott 1970-71 Dennis Wuycik

1971-72 Robert McAdoo, Dennis Wuycik 1972-73 Bobby Jones 1973-74 Bobby Jones

1974-75 Mitch Kupchak 1975-76 Mitch Kupchak 1976-77 Walter Davis 1977-78 Phil Ford 1978-79 Dudley Bradley

1979-80 Mike O'Koren 1980-81 Al Wood

1981-82 James Worthy 2001-02 Jason Capel 1982-83 Michael Jordan, Sam Perkins 2002-03 Rashad McCants 1983-84 Michael Jordan, Sam Perkins 2003-04 Rashad McCants 1984-85 Brad Daugherty 2004-05 Sean May 1985-86 Brad Daugherty MOST IMPROVED PLAYER (2006-12) 1986-87 Kenny Smith 1987-88 J.R. Reid 2005-06 Wes Miller 1988-89 Steve Bucknall 2006-07 Ty Lawson 1989-90 Rick Fox 2007-08 Quentin Thomas 2008-09 Ed Davis, Wayne Ellington 1990-91 Rick Fox 1991-92 Hubert Davis 2009-10 John Henson 1992-93 George Lynch 2010-11 John Henson 1993-94 Derrick Phelps 2011-12 James Michael McAdoo 1994-95 Jerry Stackhouse 1995-96 Jeff McInnis DANNY GREEN MOST IMPROVED PLAYER AWARD 1996-97 Antawn Jamison 2012-13 P.J. Hairston 1997-98 Antawn Jamison 2013-14 J.P. Tokoto 1998-99 Ademola Okulaja 2014-15 Isaiah Hicks, Joel James 1999-00 Ed Cota 2015-16 Joel Berry II 2016-17 Luke Maye 2000-01 Joseph Forte 2001-02 Jason Capel, Kris Lang 2017-18 Luke Maye 2002-03 Raymond Felton 2018-19 Garrison Brooks 2003-04 Rashad McCants 2019-20 Garrison Brooks 2004-05 Raymond Felton, Sean May 2020-21 Armando Bacot 2005-06 David Noel 2006-07 Tyler Hansbrough FOY ROBERSON AWARD (1943-2012) 2007-08 Tyler Hansbrough (Most Inspirational Player Award in memory of a 2008-09 Tyler Hansbrough, Ty Lawson former basketball player who was killed in World 2009-10 Deon Thompson 2010-11 Harrison Barnes, Tyler Zeller 1942-43 George McCachren 2011-12 Kendall Marshall, Tyler Zeller 1943-44 Jack Fitch **DEAN SMITH MOST VALUABLE PLAYER AWARD** 1944-45 Jim Jordan 2012-13 Reggie Bullock 1945-46 Bob Paxton 2013-14 Marcus Paige 1946-47 James White 2014-15 Marcus Paige 1947-48 Taylor Thorne 2015-16 Brice Johnson 1948-49 Dan Nyimicz 2016-17 Justin Jackson 1949-50 John Tsantes 2017-18 Joel Berry II 1950-51 Charles Thorne 2018-19 Cameron Johnson 1951-52 Howard Deasy 2019-20 Garrison Brooks 1952-53 Vince Grimaldi 2020-21 Armando Bacot 1953-54 Skippy Winstead 1954-55 Jerry Vayda JIMMIE DEMPSEY AWARD 1955-56 Jerry Vayda **OVERALL STATISTICAL LEADER (1972-2005)** 1956-57 Lennie Rosenbluth 1971-72 Dennis Wuycik 1957-58 Tommy Kearns 1972-73 Bobby Jones 1958-59 Danny Lotz 1973-74 Darrell Elston 1959-60 Ray Stanley 1974-75 Mitch Kupchak 1960-61 Dick Kepley 1975-76 Walter Davis 1961-62 Donnie Walsh 1976-77 Walter Davis 1962-63 Peppy Callahan 1977-78 Mike O'Koren 1963-64 Charlie Shaffer 1978-79 Mike O'Koren 1964-65 Ray Respess 1979-80 Mike O'Koren 1965-66 Jimmy Moore 1966-67 Donnie Moe 1980-81 Al Wood 1981-82 Sam Perkins, James Worthy 1967-68 Ralph Fletcher 1982-83 Sam Perkins 1968-69 Joe Brown 1983-84 Sam Perkins 1969-70 Jim Delany 1984-85 Brad Daugherty 1970-71 Steve Previs 1985-86 Steve Hale 1971-72 Bill Chambers 1986-87 Joe Wolf 1972-73 Donn Johnston 1987-88 J.R. Reid 1973-74 Ray Hite 1988-89 J.R. Reid 1974-75 Mickey Bell 1989-90 Rick Fox 1975-76 Dave Hanners 1990-91 Rick Fox 1976-77 Woody Coley 1991-92 George Lynch 1977-78 Ged Doughton 1992-93 George Lynch, Brian Reese 1978-79 Ged Doughton 1993-94 Derrick Phelps 1979-80 John Virgil 1994-95 Jerry Stackhouse 1980-81 Eric Kenny 1995-96 Ademola Okulaja 1981-82 Cecil Exum 1996-97 Vince Carter 1982-83 Cecil Exum 1997-98 Vince Carter 1983-84 Cecil Exum 1998-99 Ademola Okulaja 1984-85 Steve Hale 1999-00 Joseph Forte 1985-86 Steve Hale

2000-01 Joseph Forte

1988-89 Steve Bucknall 1989-90 Jeff Denny 1990-91 King Rice 1991-92 George Lynch 1992-93 Derrick Phelps 1993-94 Brian Reese 1994-95 Pat Sullivan 1995-96 Webb Tyndall 1996-97 Makhtar Ndiaye 1997-98 Ademola Okulaja 1998-99 Ademola Okulaja 1999-00 Jason Capel 2000-01 Jonathan Holmes 2001-02 Will Johnson 2002-03 Will Johnson 2003-04 Jackie Manuel 2004-05 Jackie Manuel 2005-06 Dewey Burke 2006-07 Dewey Burke 2007-08 Quentin Thomas 2008-09 Marcus Ginyard 2009-10 Justin Watts 2010-11 Justin Watts 2011-12 Justin Watts

1987-88 Jeff Lebo

BILL GUTHRIDGE AWARD

(Given in honor of the Tar Heels' former head and assistant coach of 33 years to the person who demonstrates great loyalty to the program behind the scenes)

2012-13 Angie Bitting, Smith Center Director 2013-14 Ronnie Sykes, Smith Center Security 2014-15 Randy Young, Smith Center

RICK SHARP AWARD (1985-2005)

1984-85 Cliff Morris

1985-86 James Dave

(Given to the player who contributed the most to the team in practice sessions and behind the scenes. In memory of Rick Sharp, the Emmy award-winning producer of CBS College Basketball and CBS Sports and a 1964 UNC graduate. Beginning in 2005-06, the Rick Sharp Award was combined with the Foy Roberson Award.)

1986-87 Michael Norwood 1987-88 Joe Jenkins 1988-89 David May 1989-90 Matt Wenstrom 1990-91 Scott Cherry 1991-92 Jason Burgess 1992-93 Scott Cherry, Matt Wenstrom 1993-94 Pat Sullivan 1994-95 Charlie McNairy 1995-96 David Neal 1996-97 Charlie McNairy 1997-98 Brad Frederick 1998-99 Scott Williams 1999-00 Michael Brooker 2000-01 Jim Everett 2001-02 Jonathan Holmes 2002-03 Jonathan Holmes 2003-04 Wes Miller 2004-05 Wes Miller

1986-87 Dave Popson



JERSEYS IN THE RAFTERS Retired and Honored Numbers

RETIRED NUMBERS (last year played at UNC)

Jack Cobb (1926)

#10 • Lennie Rosenbluth (1957)

#12 • Phil Ford (1978)

#20 • George Glamack (1941)

#23 • Michael Jordan (1984)

#33 • Antawn Jamison (1998)

#50 • Tyler Hansbrough (2009)

#52 • James Worthy (1982)

HONORED NUMBERS (last year played at UNC)

Cartwright Carmichael (1924)

#00 • Brendan Haywood (2001)

#00 • Eric Montross (1994)

#2 • Joel Berry II (2018)

#2 • Raymond Felton (2005)

#5 • Marcus Paige (2016)

#5 • Tv Lawson (2009)

#8 • Jim Jordan (1946)

#11 • Brice Johnson (2016)

#11 • Larry Brown (1963)

#12 • Lee Shaffer (1960)

#13 • John Dillon (1948)

#15 • Vince Carter (1998)

#21 • Donald Williams (1995)

#21 • Mitch Kupchak (1976)

#22 • Wayne Ellington (2009)

#22 • Bobby Lewis (1967)

#22 • York Larese (1961)

#24 • Walter Davis (1977)

#30 • Rasheed Wallace (1995)

#30 • Kenny Smith (1987)

#30 • Al Wood (1981)

#31 • Mike O'Koren (1980)

#31 • Bill Chamberlain (1972)

#32 • Rashad McCants (2005)

#32 • Billy Cunningham (1965)

#33 • Charlie Scott (1970)

#34 • George Lynch (1993)

#34 • J.R. Reid (1989)

#34 • Bobby Jones (1974)

#35 • Robert McAdoo (1972)

#35 • Doug Moe (1961)

#35 • Pete Brennan (1958)

#40 • Harrison Barnes (2012)

#40 • Joseph Forte (2001)

#40 • Tommy Kearns (1958)

#41 • Sam Perkins (1984)

#42 • Sean May (2005)

#42 • Jerry Stackhouse (1995)

#42 • Brad Daugherty (1986)

#44 • Justin Jackson (2017)

#44 • Tyler Zeller (2012)

#44 • Dennis Wuycik (1972)

#44 • Larry Miller (1968)

#45 • Tommy LaGarde (1977)





CRITERIA FOR RETIRED AND HONORED JERSEYS

Retired: National Player of the Year (Associated Press, NABC, USBWA, The Sporting News, Wooden Award or Naismith Award)

Honored: first- or second-team All-America (by a team that the NCAA uses to determine consensus All-America honors, currently the Associated Press, NABC, USBWA and The Sporting News); ACC Player of the Year; Most Valuable Player of NCAA Tournament winning team; Most Outstanding Player of the NCAA Final Four; Olympic gold medalist



#40 HARRISON BARNES (2010-11)

Ames, Iowa Honored: Second-team All-America

Scored 1,228 points, an average of 16.4 per game • Earned second-team NABC All-America honors in 2012 • Led the Tar Heels in scoring in each of his two seasons • 2011 ACC Rookie of the Year • Earned second-team All-ACC honors as a freshman and first-team honors in 2012 • NCAA East Regional selection in 2011 after scoring 20-plus points in each of his first three NCAA Tournament games • Set ACC Tournament scoring record

with 40 points against Clemson in 2011 semifinals • Tied the fifth-highest scoring output in ACC Tournament history • Scored 20 or more points 21 times in his career • Starting small forward in the 2015 and 2016 NBA Finals for the Golden State Warriors • Won NBA title in 2015 and a gold medal with Team USA in the 2016 Olympics • In his 10th year in the NBA, fourth with Sacramento.



#2 JOEL BERRY II (2014-18) Apopka, Fla. Honored: Final Four Most Outstanding Player

The 2017 Final Four Most Outstanding Player • One of seven players to score 20 or more points in consecutive national championship games (first since UCLA's Bill Walton in 1972-73) • The only Tar Heel to earn All-Final Four honors in two seasons (2016 and 2017) • One of six Tar Heels to start in two national championship games • Played in 14 NCAA Tourna-

ment wins, tied for second in school history • Played in 10

ACC Tournament victories (tied for the most by a Tar Heel with Eric Montross and

Derrick Phelps, who played from 1990-94) • One of four Tar Heels with 1,800 points (1,813) and 400 assists (451) with Phil Ford, Walter Davis and Marcus Paige and one of two (with Davis) with 1,800 points, 400 rebounds (405) and 400 assists • One of three (with Ford and Paige) in the top 15 in UNC history in points and assists • Finished his career 13th in UNC history in scoring and assists • Made 266 3FGs (.366) and shot 83.3 percent from the FT line (tied for the eighth highest in UNC history) • Second in 3FGs behind Marcus Paige • Scored 22 points in the 2017 national championship game vs. Gonzaga and 20 in the 2016 national championship game vs. Villanova • Won MVP honors at the 2016 ACC Tournament after averaging 17.0 points and scoring 19 points in the championship game vs. Virginia • Third-team All-America and first-team All-ACC in 2018 • Two-time Cousy Award finalist • Finalist for the 2018 James A. Sullivan Award as the nation's top amateur athlete • Won the Patterson Medal in 2018 as Carolina's top male athlete.



#35 PETE BRENNAN (1955-58)

Brooklyn, N.Y.

Honored: First-team All-America, ACC Player of the Year

Scored 1,334 points and had 854 rebounds • Averaged 16.5 points, 10.5 rebounds and is one of seven Tar Heels to average a career double-double • Extended the 1957 national semifinal against Michigan State with a game-tying shot with four seconds left in the first overtime • First-team All-America and ACC Player of the Year in 1957-58 after leading UNC in scoring at 21.3 a game.



#11 LARRY BROWN (1960-63)

Long Beach, N.Y. Honored: Olympic gold medalist

First Tar Heel basketball player to play in the Olympics (1964 gold medalist in Tokyo) • Was leading scorer (16.5) in Dean Smith's first season as head coach • Earned All-ACC honors in 1962-63 as top assist man for Billy Cunningham • Assistant coach under Smith at Carolina from 1965-67 • Won an NCAA title as head coach at Kansas in 1988 and an NBA title with the Detroit Pistons in 2004

• Naismith Basketball Hall of Fame in 2003 • NBA head coach for nine teams.



CARTWRIGHT CARMICHAEL (1921-24)

Durham, N.C. Honored: First-team All-America

The first Tar Heel to earn first-team All-America honors in any sport • Three-time All-Southern Conference selection and All-America in 1923 and 1924 • Led Carolina to a 56-7 record, two league titles and two league postseason championships • The 1924 team went 26-0 and was named national champions by the Helms Foundation.



#15 VINCE CARTER (1995-98)

Daytona Beach, Fla.

Honored: First-team All-America, Olympic Gold Medalist

First-team All-America selection in 1997-98 • Helped lead Carolina to ACC championships and Final Four appearances in 1997 and 1998 • One of the most spectacular dunkers in basketball history • First-team All-ACC as a junior after averaging 15.6 points and 5.1 rebounds per game and shooting an ACC-leading 59.1 percent from the field • Entered the NBA Draft after his junior season and

was the fifth pick in the first round • Won NBA Rookie of the Year honors in 1999 and a gold medal with the U.S. Olympic Team in Sydney in 2000 • Retired from the NBA after 2019-20, his 22nd season in the NBA, the most in NBA history • Finished his career third in NBA history in games (behind Robert Parish and Kareem Abdul-Jabbar), sixth in three-pointers (2,290) and 19th in scoring with 25,728 points.



#31 BILL CHAMBERLAIN (1969-72)

New York, N.Y. Honored: Second-team All-America

Earned MVP honors in the 1971 NIT after scoring a career-high 34 points in the title game against Georgia Tech • Hit 13 of 18 shots from the field in the champion-ship game and had 10 rebounds • Scored 24 points and held Massachusetts star Julius Erving to 13 in the NIT first round • Second-team All-America in 1972.




JACK COBB (1923-26)

Durham, N.C.
Retired: National Player of the Year

UNC's first three-time All-America • Teamed with Cartwright Carmichael in 1924 to lead the Tar Heels to their first national championship • Named National Player of the Year in 1926 • Averaged 15 points per game in an era when the team averaged only 35 points per contest • Three-time all-conference selection • Led Carolina to three straight Southern Conference tournament and reg-

ular-season championships \bullet Member of the Helms Hall of Fame and North Carolina Sports Hall of Fame.



#32 BILLY CUNNINGHAM (1962-65)

Brooklyn, N.Y. Honored: First-team All-America

Kangaroo Kid led the ACC in rebounding three times • ACC Player of the Year in 1965 and a three-time All-ACC selection • USBWA All-America in 1964 and 1965 • Led the ACC in scoring in 1964 (26.0) and 1965 (25.4) • Averaged 24.8 points and 15.4 rebounds per game in his career • UNC record 60 career double-doubles, including an NCAA record 40 in a row (since broken) • Academic

All-America • NBA Rookie of the Year with Philadelphia • Played on a world championship team with the 76ers in 1967 and coached Philadelphia to the NBA title in 1983 • Inducted into the Naismith Basketball Hall of Fame in 1985 • Named one of the NBA's 50 greatest players of all time.



#42 BRAD DAUGHERTY (1982-86)

Black Mountain, N.C. Honored: First-team All-America

Set record (since broken) as Carolina's all-time leader in career field goal percentage at .620 • Consensus second-team All-America in 1986 • Was a USBWA first-team All-America that year • Scored 1,912 points and grabbed 1,003 rebounds • Currently top 10 at UNC in field goal shooting, rebounding and points • Led UNC to 111-26 record • Led the ACC in scoring and rebounding in 1986

• Two-time All-ACC selection and finalist for the Wooden Award in 1986 • Was the first pick overall in the 1986 NBA Draft • Averaged 19.0 points in eight NBA seasons, was a five-time all-star and had his number retired by the Cleveland Cavaliers • TV analyst who has done broadcast work in NBA and college basketball and NASCAR.



#24 WALTER DAVIS (1973-77)

Pineville, N.C. Honored: Olympic Gold medalist

Olympic gold medalist in 1976 • Scored 1,863 points, grabbed 670 rebounds and had 409 assists as a Tar Heel • Banked in a 25-footer at buzzer to cap famous 17-second comeback against Duke in 1974 • Scored 31 points in 1975 ACC quarterfinal against Wake Forest, then held NC State star David Thompson to 7 of 21 shooting in championship game • NBA Rookie of the Year with Phoe-

nix in 1978 • Five-time NBA All-Star • Phoenix Suns retired his No. 6.



#13 JOHN "HOOK" DILLON (1945-48)

Savannah, Ga.

Honored: First-team All-America

Earned All-America honors in 1946 and 1947 and was the leading scorer on the 1946 squad, Carolina's first Final Four team • Had great performances in the 1946 NCAA Tournament in Madison Square Garden, scoring 16 points against NYU, 15 versus Ohio State and 16 in the finals against Oklahoma A&M • Played for the Tar Heels from 1945 through 1948 after playing three years in the

Savannah (Ga.) Ice Delivery city league and Benedictine Military Academy.



#22 WAYNE ELLINGTON (2006-09) Wynnewood, Pa. Honored: Most Outstanding Player of the Final Four

Most Outstanding Player of the 2009 Final Four • Scored 17 first-half points in championship game win over Michigan State, helping the Tar Heels sprint to a 55-34 lead • Made five three-pointers, scored 20 points and grabbed nine rebounds against Villanova in the semifinals • Set Final Four record for highest three-point percentage as he made 8 of 10 threes (80 percent) •

Now 21st in UNC scoring with 1,694 points, an average of 14.7 per game • Made 229 three-pointers, now the third-most in UNC history • Earned All-ACC Tournament honors in three seasons (first team in 2007 & 2008, second team in 2009) • Carolina was 52-0 in his career when he shot 50 percent or better from the floor • Averaged 19.2 points and 5.7 rebounds

in the 2009 NCAA Tournament, shooting 55.0 percent from the floor (44 of 80) and 17 of 32 from three-point range (.531) • First round pick by the Minnesota Timberwolves in the 2009 NBA Draft • In his 13th season in the NBA • Averaged 9.6 points for Detroit in 2020-21.



#2 RAYMOND FELTON (2002-05)

Latta, S.C. Honored: MVP of NCAA champions

Won the 2005 Bob Cousy Award as the nation's top point guard • Voted by his teammates as co-MVP of 2005 Tar Heels • First-team All-ACC and All-Final Four in 2005 in leading the Tar Heels to the NCAA title • Scored 1,260 points and had 697 assists • Led the ACC in assists in 2004 and 2005 in three-point accuracy (44.0 percent) as a junior • Tied NIT record with 17 assists against Wyo-

ming in 2003 • Late three-pointer then last-minute steal and free throws helped beat No. 1 ranked Illinois in 2005 NCAA final • Was MVP of the 2004 Maui Invitational • Started 92 consecutive games • First Tar Heel to have 1,000 points, 600 assists, 300 rebounds, 100 steals and 100 three-pointers • First round pick in 2005 by Charlotte • Played 14 seasons in the NBA • Scored 10,853 points and had 5,096 assists in the NBA, the second most assists by a Tar Heel behind only Michael Jordan.



#12 PHIL FORD (1974-78)

Rocky Mount, N.C.

Retired: National Player of the Year, First-Team All-America, ACC Player of the Year, Olympic Gold Medalist

Named one of the ACC's Top 10 Male Athletes in the league's first 50 years • Held Carolina career scoring mark for 31 years with 2,290 points • Currently second in scoring and third in assists (753) • Directed the famed Four Corners • Averaged 18.6 points and 6.1 assists • First-team All-America in 1976, 1977 and 1978, ACC Male

Athlete of the Year in 1977 and 1978 • ACC Player of the Year in 1978 • Directed Carolina to three straight first-place ACC regular-season finishes, ACC Tournament titles in 1975 and 1977 and NCAA championship game in 1977 • National Player of the Year in 1978 by the Wooden Award, USBWA, NABC and Sporting News • Olympic gold medalist in 1976 • ACC Tournament Most Valuable Player in 1975 when he led UNC to the title as a freshman • Scored career-high 34 points against Duke in his last game at Carmichael Auditorium • Led UNC to a 99-24 record • NBA Rookie of the Year in 1979 with the Kansas City Kings • Spent 12 years (1988-2000) as a Tar Heel assistant coach, leading UNC to six Final Fours • Inducted into the NABC College Basketball Hall of Fame in 2012.



#40 JOSEPH FORTE (1999-2001)

Greenbelt, Md.

Honored: ACC Player of the Year, First-team All-America

Co-ACC Player of the Year and consensus first-team All-America in 2001 • MVP of the NCAA South Regional as a freshman • ACC Rookie of the Year in 2000 after setting UNC freshman scoring record (16.7) • Averaged 20.9 points as a sophomore as he led UNC to a share of the ACC regular-season title • Set Tar Heel rebounding record for guards with 16 in win at Duke in 2001 • Scored 28

points against Tulsa in 2000 regional final and a career-high 38 against the Hurricanes a year later in Chapel Hill.



#20 GEORGE GLAMACK (1938-41)

Johnstown, Pa.

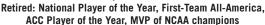
Retired: National Player of the Year, First-team All-America

Shot the ball according to the lines painted on the court due to poor eyesight and was nicknamed "The Blind Bomber" • In 1940 and 1941, he was named All-Southern Conference, All-America and National Player of the Year • Accurate hook shot with either hand • Led Carolina to 1940 Southern Conference championship • Averaged 20.6 points and led the 1941 team to the SoCon regular-

season title and first appearance in the NCAA Tournament • Played five professional seasons.

#50 TYLER HANSBROUGH (2005-09)

Poplar Bluff, Mo.





Earned first-team All-America and first-team All-ACC honors in each of his four seasons, the only player in ACC history to accomplish those feats • First in ACC and now 13th in NCAA history with 2,872 points • Carolina's all-time leading scorer in NCAA Tournament play with 325 points, fourth-most in NCAA history behind only

Christian Laettner, Elvin Hayes and Danny Manning . Holds NCAA career record for made free throws (982) and is second in free throw attempts (1,241) • The 2008 National Player of the Year, ACC Player of the Year, ACC Male Athlete of the Year, ACC Tournament MVP, NCAA East Regional Player of the Year • Consensus first-team All-America in 2007, 2008 and 2009, the 14th three-time consensus All-America since 1945 and the first since 1985 • Only player in ACC history to lead his school in scoring and rebounding for four seasons • Became the 13th player in ACC history and the first Tar Heel to earn first-team All-ACC Tournament honors three times • Third Tar Heel to earn a spot on All-NCAA Regional Team in three seasons • Set the ACC record for career 20-point games with 79 • Set the ACC record for career double-figure games with 133 • Broke Sam Perkins' UNC rebounding record (finished with 1,219) • Averaged 20.2 points, the sixth-highest average in UNC history • Scored 461 more points and made 110 more field goals and 260 more free throws than any player in Smith Center history • Helped Carolina achieve a 120-22 record, including 50-14 in ACC regular-season play, 8-2 in ACC Tournament action and 14-3 in the NCAA Tournament • Three consecutive No. 1 seeds in the NCAA Tournament (and a No. 3 in 2006), two Final Fours (2008, 2009) and the 2009 NCAA title • Three consecutive ACC regular-season championships • Won all four games at Duke • First round pick by the Indiana Pacers in the 2009 NBA Draft • Played seven seasons in the NBA.



#00 BRENDAN HAYWOOD (1997-2001) Greensboro, N.C.

Honored: Second-team All-America

ACC's career field goal percentage leader at 63.7 percent • Is ninth in ACC history with 304 blocked shots, a UNC record • Second-team All-America by The Sporting News in 2001 • Set single-season UNC blocked shot record with 120 as a senior • Registered triple-double against Miami with 18 points, 14 rebounds and 10 blocks

• Led the nation in field goal percentage (.697) in 2000 • Scored 28 points and had 15 rebounds in win over Missouri in 2000 NCAA first round • Had 20 points and 12 rebounds vs. Florida in 2000 Final Four • Played 13 seasons in the NBA • Won NBA title with the Dallas Mavericks in 2011 • An NBA basketball analyst with NBA Radio and Turner Sports.



#44 JUSTIN JACKSON (2014-17)

Tomball, Texas

Honored: ACC Player of the Year, First-team All-America

One of three Tar Heels (with Lennie Rosenbluth and Ty Lawson) to win ACC Player-of-the-Year honors and an NCAA championship in the same year • Led UNC to 2017 national title • Consensus first-team All-America in 2017 • Averaged a team-high 18.3 points and broke UNC single-season record with 105 three-point field goals • Second in UNC history with 239 points in NCAA Tournament

play • Joined Rick Fox as only Tar Heels with 1,600 career points and 150 three-pointers, 400 rebounds and 300 assists • Started 114 of 118 games • Finished his career tied for 23rd in UNC scoring with 1,626 points and 14th in three-pointers with 168 • Led Carolina in scoring in the 2017 Final Four with 38 points (22 in national semifinals vs. Oregon) • Drafted 15th in the first round in 2017 by Portland (traded that night to Sacramento) • In his fifth year in the NBA • Member of the 2021 NBA champion Milwaukee Bucks, joining the team just prior to the playoffs • Became the fourth Tar Heel to win an NCAA title and an NBA championship as a player.

#33 ANTAWN JAMISON (1995-98)





Retired: National Player of the Year, ACC Player of the Year, First-team All-America

Unanimous National Player of the Year in 1998 • Second Tar Heel and third player in ACC history to be named ACC Player of the Year, ACC Tournament MVP, NCAA Regional MVP and National Player of the Year in the same season • Scored 822 points, the second-highest figure in UNC history, and grabbed a single-season UNC-record

389 rebounds that year • Averaged 22.2 points and 10.5 rebounds, the first double-double by a Tar Heel since Mitch Kupchak in 1976 • ACC Male Athlete of the Year • First player in ACC history to earn first-team All-ACC honors as a freshman, sophomore and junior • Led UNC to ACC Tournament titles and Final Fours in 1997 and 1998 • First freshman to ever lead the ACC in field goal percentage • Had 20 rebounds at Virginia as a freshman • Averaged 30.3 points and 12.0 rebounds in three home wins over Duke • Overcame a leg injury to tally 22 points and 18 rebounds in 1998 ACC final versus Duke • Now seventh at UNC in career rebounds with 1,027 and eighth in scoring with 1,974 points • Played in the NBA All-Star Game in 2005 and 2008 • Played 16 seasons in the NBA • Scored 20,042 career points • One of 44 players in NBA history to score 20,000 points • Rejoined the Washington Wizards in 2019 as Director of Pro Personnel.



#11 BRICE JOHNSON (2012-16)

Orangeburg, S.C. Honored: First-team All-America

Consensus first-team All-America in 2016, earning first-team honors from the AP, NABC and USBWA as well as SI, ESPN and the Wooden team • Unanimous first-team All-ACC as a senior • Led UNC to 33 wins, ACC regular-season and Tournament titles, NCAA East Regional championship and a berth in the NCAA finals • Set UNC single-season records with 416 rebounds and

23 double-doubles • Averaged 17.0 points and 10.4 rebounds and led the ACC in field goal percentage at .614 • Winner of KenPom.com's statistical National Player of the Year • Earned All-Tournament honors at ACC, NCAA Regional and Final Four • Had 25 points and 12 rebounds in NCAA regional final vs. Notre Dame • First Tar Heel with three consecutive 20-point/10-rebound games in NCAA Tournament play • Set UNC post-season record with eight blocked shots vs. Florida Gulf Coast in 2016 first round • Established himself as a top player with a 39-point, 23-rebound game at Florida State • Finished his career with 1,716 points and 1,035 rebounds • Is now sixth at UNC in career rebounds and 18th in scoring • He and Sam Perkins are the only Tar Heels with 1,700 points, 1,000 rebounds, 150 blocks, 100 assists and 100 steals • First round draft pick in 2016 by the L.A. Clippers.



#34 BOBBY JONES (1971-74) Charlotte, N.C. Honored: First-team All-America

Inducted in the Naismith Memorial Basketball Hall of Fame in 2019 • Shot 66.8 percent from the floor in 1972, still the ACC single-season record, and one of three seasons in which he led the ACC • Averaged 15.0 points, 10.5 rebounds and 4.0 assists as a junior • In 1974 game at Duke, he stole an inbounds pass and dribbled the length of the floor for a lay-up at the buzzer to give Carolina a 73-

71 victory • In the rematch, Jones scored four points in Tar Heel rally from eight points down with 17 seconds left in regulation • Scored 24 points as UNC won in overtime, 96-92 • Member of U.S. Olympic Team that won controversial silver medal in the 1972 Munich Games after his sophomore year • Earned first-team All-America honors from USBWA as a senior • One of best defensive players in NBA history • Earned All-Defensive First Team honors eight consecutive years • Won the NBA Sixth Man Award in 1983 and was a member of the world champion Philadelphia 76ers in 1983.



#8 JIM JORDAN (1944-46)

Chester, W. Va. Honored: Second-team All-America

The U.S. Navy transferred him from Mt. St. Mary's College to the ROTC unit at UNC • Helped UNC post a 22-6 record and was the only unanimous selection to the All-Southern Conference team in 1945 • Was standout for 1946 team that posted a 30-5 record and reached the NCAA finals before losing to Oklahoma A&M • A second-team All-America in 1945.



#23 MICHAEL JORDAN (1981-84)

Wilmington, N.C.

Retired: National Player of the Year, ACC Player of the Year, First-team All-America, Olympic Gold Medalist

Selected ESPN's Greatest Athlete of the 20th Century
• Enshrined in the Naismith Basketball Hall of Fame in
2009 • ACC's No. 1 Male Athlete in the league's first
50 years • Consensus All-America in 1983 and 1984 •
Sporting News National Player of the Year as a sophomore
and unanimous selection in 1984 • Hit game-winning

jump shot to beat Georgetown for 1982 NCAA title • Averaged 17.7 points and 5.0 rebounds as a Tar Heel • Led the ACC in scoring in 1984 with 19.4 points per game • Won gold medals in the 1984 and 1992 Olympics • Leading U.S. scorer in 1983 Pan American Games and 1984 Olympics • ACC Rookie of the Year in 1982, Player and Male Athlete of the Year in 1984 • Steal and dunk against Virginia in 1983 is one of the most memorable plays in Carolina history • Capped a 16-point second-half comeback with the slam dunk • Third overall selection by the Chicago Bulls in 1984 Draft • Led Bulls to six NBA championships • Five-time MVP (1988, 1991, 1992, 1996, 1998) • Ten-time All-NBA selection, nine-year all-defensive team, six-time NBA Finals MVP, three-time All-Star game MVP, led NBA in scoring a record 10 times • Owner of the NBA's Charlotte Hornets.



#40 TOMMY KEARNS (1955-58) Bergenfield, N.J.

Honored: Second-team All-America

Carolina's third-leading scorer (12.8) and assist leader on undefeated 1957 NCAA champions • Scored 29 points in double overtime win at Maryland and hit winning free throws with 11 seconds to play in 75-73 win over Duke to preserve the perfect record • Jumped center (despite being 5-11) against 7-footer Wilt Chamberlain in 1957 NCAA final vs. Kansas • First-team All-ACC guard in 1957

and 1958 and a second-team Converse All-America in 1957.



#21 MITCH KUPCHAK (1972-76)

Brentwood, N.Y.

Honored: ACC Player of the Year, First-team All-America, Olympic Gold Medalist

First to play at Carolina after freshman eligibility rule went into effect • Averaged double-doubles in points and rebounds in 1975 and 1976 • Finished his career second and is currently eighth in UNC history in rebounds with 1,006 • Two-time All-ACC selection as a junior and senior • ACC Player of the Year and All-America in 1976 • Start-

ing center on the gold medal winning 1976 U.S. Olympic Team • Played on three NBA championship teams with the Washington Bullets and Los Angeles Lakers • Won six NBA titles as an executive with the Lakers • Currently the general manager of the Charlotte Hornets.

#45 TOMMY LAGARDE (1973-77)





Honored: Olympic Gold Medalist, Second-team All-America

Won a gold medal on the 1976 U.S. Olympic Team • Named second-team All-America in 1977, despite missing final third of season after injuring his knee at Maryland Averaged 15.1 points and 7.4 rebounds that year • Led the ACC in 1976 in field goal percentage at 61.2 percent and was second in free throw percentage at 80.9 • One of two Tar Heels to shoot 60 percent from the floor and 80

percent from the free throw in in the same season • Is 11th at UNC in field goal percentage at 58.3 percent • Two-time Academic All-America • Played six seasons in the NBA and was a member of the 1978-79 NBA champion Seattle SuperSonics.



#22 YORK LARESE (1958-61) New York, N.Y. Honored: Second-team All-America

Three-time All-ACC selection from 1959-61 and a second-team All-America as a senior • Led the ACC in foul shooting in 1960 at 86.8 percent, including a 21 for 21 effort against Duke, which stands today as the ACC record Shot 86.8 percent from the free throw line in 1959-60 which was the single-season UNC record for 25 years and is still the seventh-best by a Tar Heel • Scored 1,287

points as a Tar Heel.



#5 TY LAWSON (2006-09)

Clinton, Md.

Honored: First-team All-America, MVP of NCAA champions, ACC Player of the Year

The 2009 ACC Player of the Year, MVP of the NCAA South Regional and a Final Four All-Tournament Team selection • Won the 2009 Bob Cousy Award as the best point guard in the country • First point guard to win ACC Player of the Year honors in 31 years • One of three Tar

Heels (with Lennie Rosenbluth and Justin Jackson) to win ACC Player of the Year honors and an NCAA title in the same season • First-team All-America by the NABC, Wooden, Sports Illustrated • Career assist-error ratio of 2.78 is second in UNC and sixth in ACC history • Averaged a team-high 20.8 points with 34 assists, seven turnovers and 16 steals in 2009 NCAA Tournament • Set Final Four records for most free throws made with 25 and attempts with 35 • Led all players on both teams with 21 points and eight steals (set championship game record) and added six assists and one turnover in the NCAA championship game win over Michigan State • Had seven steals in the first half as UNC shot 52.9 percent from the floor and built a 55-34 lead (most points ever in first half of an NCAA final) • Led the ACC in assists (230, 6.6 per), assist-error and steals (75) • First point guard to ever lead UNC in field goal percentage • Had 230 assists and only 66 turnovers in 2009, an assist-error ratio of 3.49 that set the ACC record and is now fourth • MVP at the 2008 Maui Invitational • First round pick in 2009 NBA Draft by Denver • Played in the NBA for nine seasons.



#22 BOBBY LEWIS (1964-67) Washington, D.C. Honored: First-team All-America

Averaged 27.4 points in 1966, the second-highest single-season figure in UNC history • Is 12th in scoring at UNC with 1,836 points • Scored 49 points against Florida State on Dec. 16, 1965, most ever by a Tar Heel • Holds UNC record with five consecutive 30-point games • MVP of the 1967 NCAA East Regional after scoring 31 points against Boston College in the championship game . An

All-America and All-ACC selection in 1966 and 1967 • Senior co-captain of Dean Smith's first ACC championship and Final Four team in 1967.

#34 GEORGE LYNCH (1989-93)

Roanoke, Va. Honored: MVP of NCAA champions



UNC's MVP of the 1993 NCAA champions • One of only two players in ACC history to compile 1,500 points, 1,000 rebounds, 200 steals and 200 assists • Currently ranks second at Carolina in steals (241) and third in rebounds (1,097) • His dunk gave Carolina the lead for good after stealing a cross-court pass in a memorable comeback win over Florida State in 1993 home win • Had double-

doubles in points and rebounds in each of Carolina's last four games during the 1993 title run, averaging 17.5 points and 11.0 rebounds in wins over Arkansas, Cincinnati, Kansas and Michigan . Most Outstanding Player of the 1993 NCAA East Regional and a member of the Final Four All-Tournament team • First-team All-ACC in 1993 • Played 12 seasons in the NBA, mostly with the Lakers and 76ers.



#42 SEAN MAY (2002-05)

Bloomington, Ind.

Honored: First-team All-America, MVP of NCAA champions, Most Outstanding Player of the Final Four

Averaged 22.3 points and 10.7 rebounds in 2005 NCAA Tournament and was named MVP of the Final Four • Had 26 points and 10 rebounds in NCAA final vs. No. 1 Illinois • Had 29 points and 12 rebounds in regional final vs. Wisconsin and was MVP of the East Regional • Sports Illustrated's National Player of the Year in 2005

• First-team All-ACC and All-America (ESPN) and consensus second-team All-America • Averaged 17.5 points and 10.7 rebounds as a junior and 15.8 points and 10.0 rebounds in his career • One of seven Tar Heels to average a career double-double • Had 26 points and 24 rebounds against Duke in last home game, a 75-73 win that clinched ACC title • Set a UNC single-season record in 2005 with 397 boards • First round pick by Charlotte in 2005 • In his seventh year on staff at Carolina, his first as an assistant coach.

#35 ROBERT MCADOO (1971-72) Greensboro, N.C. Honored: First-team All-America



Member of the Naismith Hall of Fame • Transfer from Vincennes Junior College who helped Carolina to a 26-5 record in 1971-72 • The Tar Heels won the ACC regularseason and tournament titles and advanced to the Final Four • Led UNC in scoring (19.5) and rebounding (10.1) · All-ACC, ACC Tournament MVP and all-tournament selection in the NCAA East Regional and Final Four • First UNC player to enter the NBA Draft with college eligibility

remaining • NBA Rookie of the Year for the Buffalo Braves in 1973 and the MVP in 1975 • Five-time NBA All-Star and NBA champion with the Lakers in 1982 and 1985 • One of seven players in NBA history to lead the league in scoring in three straight seasons (with George Mikan, Neil Johnston, Wilt Chamberlain, George Gervin, Michael Jordan and Kevin Durant) • Won three NBA championships with the Miami Heat as an assistant coach • His son, Ryan, is a senior on the UNC basketball team.

#32 RASHAD MCCANTS (2002-05) Asheville, N.C. Honored: Second-team All-America

Second-team All-America by Sports Illustrated and Basketball Times as a sophomore in 2004 when he led the ACC in scoring (20.0) • Earned first-team All-ACC honors in 2004 and third-team honors in 2005 • Averaged 16.0 points and led UNC with 71 three-pointers on the 2005 NCAA title team • Scored 14 first-half points in NCAA final vs. Illinois • Earned NCAA All-Syracuse Re-

gional and Final Four honors • Scored 28 points in his freshman debut and broke UNC freshman scoring record with 17.0 points per game • MVP of 2002 Preseason NIT • Made 221 three-pointers and scored 1,721 points • Scored the second-most points in Smith Center history (860) • Averaged 10 points in four NBA seasons.

#44 LARRY MILLER (1965-68)



Catasauqua, Pa. Honored: First-team All-America, ACC Player of the Year

Earned first-team All-America, ACC Player of the Year and ACC Tournament MVP honors in 1967 and 1968 • Consensus first-team All-America in 1968 on one of the greatest five-man teams ever (with Lew Alcindor, Elvin Hayes, Pete Maravich and Wes Unseld) • A second-team consensus All-America in 1967 • One of three players in ACC history to win ACC Player of the Year and Tourna-

ment MVP honors in consecutive seasons . One of only four to win ACC Tournament MVP honors twice • The only Tar Heel to win ACC Player of the Year honors twice • Standout on Dean Smith's first two ACC championship and Final Four teams • ACC Male Athlete of the Year in 1968 • Scored in double figures a school-record 64 consecutive games • Still seventh at UNC in scoring with 1,982 points and fifth in scoring average at 21.8 per game • One of only three Tar Heels to average 20 points a game in three seasons • Averaged 20.9 points and 10.3 rebounds in 1965-66, 21.9 points and 9.3 rebounds in 1966-67 and 22.4 points and 8.2 rebounds in 1967-68 • Scored 30 or more points 11 times with a high of 38 at Virginia in 1967 • Grabbed 834 rebounds as one of the top rebounding small forwards to play for the Tar Heels • Scored 32 points on 13 of 14 shooting from the floor in an 82-73 victory over Duke in the 1967 ACC Tournament championship game • Led Carolina to an overall record of 70-21, including 32-10 in ACC regular-season play (54-10 overall, 24-4 in ACC play his last two seasons • UNC finished his junior season ranked No. 4 in the nation by the AP and No. 3 by the coaches and his senior year No. 4 in both polls • Those were Carolina's first-ever consecutive seasons in the Top 10 • Played seven seasons in the ABA and set the league's all-time single-game record with 67 points.



#35 DOUG MOE (1958-61) Brooklyn, N.Y. Honored: First-team All-America

Two-time AII-ACC selection and a first-team USBWA AII-America as a senior in 1961 • Averaged 20.4 points and 14.0 rebounds as a senior and 10.6 rebounds in his career • Billy Cunningham is the only Tar Heel to average more rebounds in a season or career • MVP of the 1960 Dixie Classic, with 22 points and 18 rebounds in the semifinal versus Villanova and a stifling defensive ef-

fort against Duke's Art Heyman in the final • Played professionally in Italy and twice was European Player of the Year • Three-time all-star in the ABA • Head coach for 15 seasons with the San Antonio Spurs, Denver Nuggets and Philadelphia 76ers • Won 628 games as an NBA head coach • NBA Coach of the Year (Denver) in 1988.



#00 ERIC MONTROSS (1990-94) Indianapolis, Ind. Honored: First-team All-America

Two-time second-team All-America selection and member of the 1994 John Wooden All-America team • Averaged 15.8 points and 7.6 rebounds as starting center for the 1993 NCAA champions • Scored 23 points in national semifinals vs. Kansas and 16 against Michigan in championship game in 1993 Final Four • First-team All-ACC selection as a junior • Named to all-tournament

teams at the ACC Tournament, NCAA East Regional and Final Four in 1993 • Career totals include 1,627 points, 941 rebounds and 169 blocked shots • Played nine seasons in the NBA after being selected in the first round by the Boston Celtics • Senior Major Gifts Director with the Rams Club and in his 16th season as radio analyst on the Tar Heel Sports Network.



#31 MIKE O'KOREN (1976-80)

Jersey City, N.J. Honored: First-team All-America

First-team All-America in 1978, 1979 and 1980 • Led the ACC and was second nationally in field goal shooting as a sophomore • Earned first-team All-ACC honors in 1978 and 1980 • Scored 21 points in the 1977 ACC Tournament final against Virginia to lead the Tar Heels to a 75-69 victory • Scored a career-high 31 against UNLV in the 1977 Final Four • Had 17 points, 20 rebounds, seven

assists and four steals while holding Gene Banks scoreless in the second half of 74-68 victory over Duke on Jan. 13, 1979 • Co-captain of 1979 U.S. Pan American Games team which captured the gold medal • Averaged 15.1 points and 7.0 rebounds as a Tar Heel • Played eight seasons in the NBA with the New Jersey Nets and Washington Bullets.



#5 MARCUS PAIGE (2012-16) Marion, Iowa Honored: Second-team All-America

Carolina's all-time leader in career three-pointers (299), three-point attempts (798), single-season and career threes in NCAA Tournament play (20 in 2016, 39 career) and consecutive games making a three (41) • Only player in NCAA Tournament history with multiple three-pointers in all 13 career games • Three-pointer with 4.7 seconds to play against Villanova in the 2016 NCAA

championship game is one of the most memorable shots in Final Four and Carolina basketball history • First-team All-ACC and Sporting News second-team All-America in 2014 • Scored 35 points in overtime win at NC State and had 31 in win over Louisville as a sophomore • One of only two players in ACC history (with Duke's Jason Williams) with 1,800 points, 500 assists, 350 rebounds, 275 three-pointers and 200 steals • Finished his career 11th in UNC scoring, fourth in free throw percentage (.844), eighth in assists (602) and third in steals (203) • Shot 46 percent from three-point range in NCAA Tournament play, including 20 of 41 (.488) as a senior • Made six threes vs. Indiana in 2016 East semifinal • First Tar Heel to be team captain three times • First to win the team's defensive player of the year award four times • UNC's Most Valuable Player in 2014 and 2015 • One of three players in ACC history (with Maryland's Tom McMillen and Duke's Mike Gminski) to earn Academic All-America honors three times • ACC's top scholar-athlete in basketball in 2015 and 2016.



#41 SAM PERKINS (1980-84)

Latham, N.Y. Honored: Olympic Gold medalist, First-team All-America

2018 inductee in the NABC College Basketball Hall of Fame • Finished his career as Carolina's all-time leading rebounder (1,168) and second-leading scorer (2,145) • Nearly 40 years after playing his final collegiate game he is still second in UNC history in rebounds and third in scoring • Three-time first-team All-America and All-ACC selection from 1982-84 • ACC Rookie of the Year and

ACC Tournament MVP in 1981 • Won three ACC regular-season championships, two ACC Tournament crowns and played in the Final Four in 1981 and 1982 • 1982 NCAA champions • All-Tournament at 1981 NCAA West Regional, 1982 NCAA East Regional and the 1982 Final Four • Averaged 15.9 points and 8.6 rebounds • Won gold medals at 1983 Pan American Games and 1984 Olympics • Outstanding 17-year NBA career in which he played in the NBA Finals with three different teams (Lakers, Sonics and Pacers) • Scored 15,324 points in the NBA.

#34 J.R. REID (1986-89)



Virginia Beach, Va. Honored: First-team All-America

Consensus All-America in 1988 after averaging 18.0 points, 8.9 rebounds and shooting 60.7 percent from the floor • ACC Rookie of the Year in 1987 with 528 points and 268 rebounds • Scored 31 points twice as a freshman, including an NCAA Tournament game versus Notre Dame in which he went 15 for 18 from the floor • MVP of the 1989 ACC Tournament • Earned All-NCAA Tournament

ment honors three times, still one of only three Tar Heels to accomplish that • Is sixth in career field goal percentage (.601) at Carolina • In his third season as an assistant coach at Monmouth University.



#10 LENNIE ROSENBLUTH (1954-57)

Bronx, N.Y.

Retired: National Player of the Year, ACC Player of the Year, First-team All-America, MVP of NCAA champions

Carolina's single-season (28.0 in 1956-57) and career (26.9) scoring average leader • National Player of the Year on undefeated 1957 squad, leading UNC to the national championship in a triple-overtime victory over Kansas • Held UNC career points mark (2,047) for 21 years and is now fourth • Still holds UNC record for points in a season

(895 in 1956-57) and is second in free throws made and attempted in both a season and a career • Three-time All-ACC selection and ACC Player and Athlete of the Year in 1957 • Second-team All-America as a junior • One of four players (with Tyler Hansbrough, Antawn Jamison and Duke's Christian Laettner) to win ACC Player of the Year, ACC Tournament MVP, NCAA Regional MVP and National Player of the Year honors in the same season • One of three Tar Heels (with Ty Lawson and Justin Jackson) to win ACC Player of the Year honors and an NCAA title in the same season.



#33 CHARLIE SCOTT (1967-70)

New York, N.Y.

Honored: Olympic Gold medalist, First-team All-America

2018 Naismith Basketball Hall of Fame and 2015 NABC Collegiate Basketball Hall of Fame inductee • Standout player on 1968 and 1969 ACC championship and Final Four teams • First-team All-America in 1969 and 1970 and a three-time All-ACC selection • First Black scholarship athlete at Carolina • MVP of the NCAA East Regional in 1969 and co-ACC Athlete of the Year in 1970

• Sixth in scoring at Carolina with 2,007 points and tied for third in scoring average at 22.1 per game • Averaged 7.2 rebounds per game • Led ACC with 27.1 points per game as a senior, third-best ever at UNC • Scored in double figures in 52 straight games, the third-longest streak by a Tar Heel • Scored 40 points in 1969 ACC Tournament final against Duke, rallying Carolina from a nine-point halftime deficit to an 11-point victory, and was named MVP • Jump shot at the buzzer gave Carolina an 87-85 win over Davidson in NCAA East Regional final • Academic All-America • Won gold medal at 1968 Olympics in Mexico City • Played 10 seasons in ABA and NBA, winning an NBA title with Boston in 1976.



#12 LEE SHAFFER (1957-60)

Pittsburgh, Pa.

Honored: First-team All-America, ACC Player of the Year

First-team All-America and ACC Player of the Year in 1960 after leading the league in scoring at 18.2 points and grabbing 11.2 rebounds per game • Had 20 rebounds versus Notre Dame • All-ACC Tournament as junior and senior, scoring 21, 23, 11, 29 and 21 points in five tournament games over two seasons • Two-time All-Dixie Classic selection.



#30 KENNY SMITH (1983-87)

Queens, N.Y.

Honored: First-team All-America

Consensus first-team All-America and All-ACC choice in 1987 after leading UNC with 16.9 points and 209 assists • 1987 National Player of the Year by Basketball Times • Set school record (since broken) with 86 assists in NCAA Tournament play • Averaged 12.9 points and 6.0 assists as a Tar Heel • Led UNC to 14-0 ACC records and No. 1 rankings in 1984 and 1987 • Scored career-high 41

points in 1987 season at Clemson • Broke Phil Ford's UNC career assist record • Finished his career as Carolina's all-time assists (768) and steals leader (195) • Played 11 years in the NBA and won titles with Houston in 1994 and 1995 • Basketball TV analyst for Turner • Co-host of *Inside the NBA*, an Emmy Award winning studio show • His son, K.J., played for the Tar Heels from 2018-21.



#42 JERRY STACKHOUSE (1993-95)

Kinston, N.C.

Honored: First-team All-America

Consensus first-team All-America in 1995 and All-ACC selection that year • Sports Illustrated's National Player of the Year in 1995 • ACC Tournament MVP as a freshman in 1994 • Averaged 19.2 points and shot 41 percent from three-point range in 1995 • Scored 25 points, 11 rebounds and four assists in UNC's 102-100 win at Duke in 1995 • Had 18 points and 12 rebounds and led No.

2 seed Carolina past No. 1 Kentucky in the 1995 Southeast Regional final • Third player selected in the 1995 NBA Draft • Played 18 seasons in the NBA, scoring 16,409 points • An NBA All-Star in 2000 and 2001 • In his third season as head coach at Vanderbilt.



#30 RASHEED WALLACE (1993-95) Philadelphia, Pa.

Honored: First-team All-America

First-team All-America and first-team All-ACC as a sophomore in 1995 • Helped Carolina beat top-seeded Kentucky in Birmingham, Ala., to advance to the 1995 Final Four • Led the ACC in field goal percentage at 65.4 percent, the third-best mark in ACC history • Is second at Carolina and the ACC in career field goal accuracy at 63.5 percent • Scored 25 points in UNC's 102-100 win

at Duke in 1995 • Fourth player selected in the 1995 NBA Draft • Played 16 seasons in the NBA, winning a title in Detroit in 2004 • A four-time NBA All-Star • Scored 16,006 points in the NBA • In his first season on staff at the University of Memphis with Penny Hardaway and Larry Brown.



#21 DONALD WILLIAMS (1991-95)

Garner, N.C.

Honored: Most Outstanding Player of the Final Four

The Most Outstanding Player of the 1993 Final Four after scoring 25 points in both the national semifinals against Kansas and the championship game against Michigan's Fab Five • No player has scored 25 points in both the national semifinal and championship game since • Made 8 of 12 shots from the floor, including five three-pointers, and clinched the win with four free throws in the

final 11 seconds • Scored 109 points in the last five games of the 1993 NCAA Tournament, an average of 21.8 points per game • Set Final Four records making 10 three-pointers and by shooting 80 percent from three-point range • Made 10 of 14 threes in the Final Four, 5 of 7 in both games • Sent UNC to the Final Four by connecting on consecutive three-pointers in overtime win over Cincinnati in the East Regional final • Scored 1,492 points as a Tar Heel, an average of 11.8 per contest • Scored in double figures 77 times, with 20 or more points on 25 occasions • Is tied for fifth at UNC with 221 three-pointers • Scored a career-high 28 points against Minnesota in Madison Square Garden in the 1993 Preseason NIT • Scored 24 points in the 102-100, double overtime win at Duke in 1995.

#30 AL WOOD (1977-81)







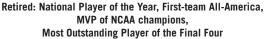
Honored: First-team All-America

Led Carolina in scoring three times with averages of 17.8, 19.0 and 18.1 from 1979-81 • First-team All-America in 1981 after he led UNC to the NCAA final • Was MVP at the 1981 West Regional, then scored 39 points, an NCAA semifinal record, and had 10 rebounds in beating Virginia • Still fifth in scoring at UNC with 2,015 points • First-team All-ACC in 1979 and 1981 •

Member of the 1980 U.S. Olympic Team • Played six seasons in the NBA.

#52 JAMES WORTHY (1979-82)





Naismith Hall of Fame inductee in 2003 • Named one of the 50 greatest NBA and ACC players • One of six players (all Hall of Famers) to win NBA Finals MVP and Final Four Most Outstanding Player honors (with Wilt Chamberlain, Magic Johnson, Hakeem Olajuwon, Isiah Thomas

and Bill Walton) Scored 28 points to earn MVP honors at 1982 Final Four • Also MVP of the 1982 ACC Tournament and East Regional • First-team All-America in 1981 and 1982 • Helms Foundation's 1982 National Player of the Year • Averaged 14.5 points and 7.4 rebounds • ACC Athlete of the Year and first-team All-ACC as a junior • First player selected in 1982 NBA Draft • Seven-time NBA All-Star, won championships with the Lakers in 1985, 1987 and 1988 • MVP of the 1988 NBA Finals • Coaching consultant with the Lakers and a TV analyst.



#44 DENNIS WUYCIK (1969-72) Ambridge, Pa. Honored: First-team All-America

Led the ACC in field goal percentage in 1971 at 60.7 percent • Led the ACC in free throw percentage in 1972 at .854 • Two-time All-ACC selection after scoring 18.4 and 18.0 points his last two seasons • Earned All-America honors in 1972 from the Helms Foundation and Basketball Weekly and was an Academic All-America • Scored 24 versus Maryland in 1972 ACC championship game •

MVP of 1972 NCAA East Regional and scored 47 points in two games at the Final Four • Top 10 at UNC in career field goal percentage (.590) and free throw percentage (83.4) • One of two Tar Heels to ever shoot 60 percent from the floor and 80 percent from the free throw line in the same season and the only player to accomplish that twice.



#44 TYLER ZELLER (2008-12)

Washington, Ind.

Honored: First-team All-America, ACC Player of the Year


2012 Wooden All-America Team and ACC Player of the Year • First UNC senior to win ACC Player-of-the-Year honors since Phil Ford in 1978 • Joined Duke's Shane Battier (2001) as the only players to win ACC Player of the Year and Academic All-America of the Year in the same season • First Tar Heel to win Academic All-America of the Year and first to earn first-team Academic

All-America honors twice • Averaged 16.0 points as a junior/senior • Scored in double figures 77 times with a career-high 32 against LIU in the 2011 NCAA Tournament • Scored 30 or more points three times and 20 or more points 20 times • Played on the 2009 national championship team • Led UNC to 2011 and 2012 ACC regular-season titles (28-4 combined record) and consecutive appearances in the NCAA Elite Eight • Won the Skip Prosser Award in 2011 and 2012 as the ACC's top scholar-athlete in men's basketball • Four-time Academic All-ACC selection (second Tar Heel to receive that honor four times, Henrik Rödl, 1990-93) • First round pick in the 2012 NBA Draft • Played eight seasons in the NBA.



ALL-TIME ROSTER

NAME	YEARS PLAYED	HOMETOWN
Aitken, Stuart "Snooks"	1932-35	Charlotte, N.C.
Akins, Bill	1988-89	Fuquay-Varina, N.C.
Alexander, Tom	1929-32	Charlotte, N.C.
Allen, Bill	1944-45	Tulsa, Okla.
Altemose, Bob	1942-44 1944-45	Stroudsburg, Pa.
Alvarez, Manny Ambler, John	1944-45	Clarksburg, W.Va. Asheville, N.C.
Anderson, Don	1943-46	Ottawa, III.
Andrews, Preston	1913-16	Charlotte, N.C.
Anisko, Paul	1952-53	Elizabeth, N.J.
Anthony, Cole	2019-20	New York, N.Y.
Antolini, Ed	1940-42	Rutherford, N.J.
Asch, Roy	1939-40	Long Island, N.Y.
Austin, John	1970-71	Charlotte, N.C.
Bacot, Armando	2019-	Richmond, Va.
Baggett, Robert	1926-27	Lillington, N.C.
Bailey, Edgar "Junie" Barber, Howard "Red"	1946-47 1924-26	Memphis, Tenn. Raleigh, N.C.
Barber, Milton	1930-33	Raleigh, N.C.
Barlow, Jeb	1980-82	Fuquay-Varina, N.C.
Barnes, Harrison	2010-12	Ames, Iowa
Barnes, Octavus	1994-95	Wilson, N.C.
Bauer, Fred	1944-45	Palmyra, N.J.
Beach, Tom	1943-44	Mountain City, Tenn.
Beale, Earle	1930-31, 32-34	Wilmington, N.C.
Bell, Mickey	1972-75	Goldsboro, N.C.
Bennett, Benton	1948-50	Norwood, N.C.
Bennett, Bob	1963-66	Mt. Lebanon, Pa.
Berry II, Joel	2014-18	Apopka, Fla.
Bershak, Andy	1935-38	Clairton, Pa.
Bersticker, Brian	1997-2002	Virginia Beach, Va.
Black, Jimmy Black, Kenny	1978-82 1943-44	The Bronx, N.Y. Norfolk, Va.
Black, Rechon "Leaky"	2018-	Concord, N.C.
Blood, Ben	1933-35	Passaic, N.J.
Bohlander, Justin	2003-04	Winston-Salem, N.C.
Bolick, Daniel	2010-11	Carrboro, N.C.
Boone, Adam	2000-02	Minneapolis, Minn.
Boone, Pete	1936-38	Greensboro, N.C.
Bostick, Jim	1966-67	Atlanta, Ga.
Bowden, Hal	1952-53	Durham, N.C.
Bowers, Bruce	1962-63	Wellesley Hills, Mass.
Bowman, Dave	1937-40	Plainfield, N.J.
Box, Boyce	1943-44 1979-83	Jonesboro, Texas
Braddock, Jim Bradley, Dudley	1975-79	Chattanooga, Tenn. Edgewood, Md.
Bradley, Tony	2016-17	Bartow, Fla.
Brandt, George	1931-33	Washington, D.C.
Branson, Les	1938-40	Asheville, N.C.
Brennan, Pete	1955-58	Brooklyn, N.Y.
Britt, Nate	2013-17	Upper Marlboro, Md.
Brooker, Lofton	1929-32	Asheville, N.C.
Brooker, Michael	1997-2001	Sandersville, Ga.
Brooks, Garrison	2017-21	Lafayette, Ala.
Brown, Bill	1962-65	Charlotte, N.C.
Brown, Billy	1927-30	Greenville, N.C.
Brown, Joe Brown, Larry	1966-69 1960-63	Valdese, N.C. Long Beach, N.Y.
Brown, Lou	1958-61	Jersey City, N.J.
Brown, Sanford	1918-20, 21-22	Asheville, N.C.
Brownlee, John	1981-83	Fort Worth, Texas
Brust, Chris	1978-82	Babylon, N.Y.
Brust, Matt	1984-85	Babylon, N.Y.
Buckley, Bruce	1973-77	Bladensburg, Md.
Bucknall, Steve	1985-89	London, England
Budko, Pete	1977-81	Lutherville, Md.
Bullock, Reggie	2010-13	Kinston, N.C.
Bunting, Bill	1966-69	New Bern, N.C.
Burgess, Jason	1991-92	Charlotte, N.C.
Burke, Dewey Burns, Charlie	2005-07	Philadelphia, Pa.
Byerly, Guy	1961-63 1940-42	Wadesboro, N.C. Mount Airy, N.C.
Byrd, Tom	1940-42	WOUTE ATTY, N.O.
5,10, 10111	13-3-44	
Calabria, Dante	1992-96	Beaver Falls, Pa.
Calhoun, Jesse "Ikie"	1925-27	Rocky Mount, N.C.
Callahan, Peppy	1960-63	Smithtown, N.Y.
Campbell, Greg	1965-66	Bayonne, N.J.



NAME	YEARS PLAYED	HOMETOWN
Campbell, Marc	2007-10	Raleigh, N.C.
Capel, Jason	1998-2002	Fayetteville, N.C.
Carmichael, Billy	1917-20, 21-22	Durham, N.C.
Carmichael, Cartwright	1920-24	Durham, N.C.
Carr, Albert	1937-38	Durham, N.C.
Carr, Watts	1937-39	Durham, N.C.
Carrington, George	1910-13	Durham, N.C.
Carson, Coy	1946-49	Asheville, N.C.
Carter, Jippy	1950-53	Charlotte, N.C.
Carter, Vince	1995-98	Daytona Beach, Fla.
Cathey, George	1926-29	Candler, N.C.
Cernugel, Tony	1937-38, 39-40	Steelton, Pa.
Chadwick, Dave	1968-71	Orlando, Fla.
Chamberlain, Bill	1969-72	New York, N.Y.
Chambers, Bill B.	1972-76	Greensboro, N.C.
Chambers, Bill L.	1969-72	Durham, N.C.
Chambers, Lenoir	1911-14	Charlotte, N.C.
Chandler, Stuart	1931-33	Durham, N.C.
Cherry, Scott	1989-93	Ballston Spa, N.Y.
Chilcutt, Pete	1987-91	Eutaw, Ala.
Choate, Page	1928-31	Salisbury, N.C.
Clark, Franklin "Rusty"	1966-69	Fayetteville, N.C.
Clarke, Buddy	1954-55	Louisville, Ky.
Cleland, Tom	1928-31	Bronx, N.Y.
Cobb, Jack	1923-26	Durham, N.C.
Cohen, Raymond	1930-31	Henderson, N.C.
Coker, Kanler	2015-17	Gainesville, Ga.
Cole, Mervin	1946-48	Manchester, Conn.
Coleman, Justin	2014-16	Raleigh, N.C.
Colescott, Dave	1976-80	Marion, Ind.
Coley, Woody	1974-77	Lumberton, N.C.
Collett, Noah	1931-32	Salisbury, N.C.
Conlon, Marty	1960-61	Bronx, N.Y.
Connor, Henry	1930-32	Wilson, N.C.
Cooke, Mike	1961-64	Mount Airy, N.C.
Cooner, Randy	1934-35	Asheville, N.C.
Cooper, Stewart	2010-12	Winston-Salem, N.C.
Copeland, Mike	2005-09	Winston-Salem, N.C.
Corson, Craig	1969-72	Contoocook, N.H.
Cota, Ed	1996-00	Brooklyn, N.Y.
Cowan, James "Zeke"	1915-16	Asheville, N.C.
Cox, John	1970-71	Sanford, N.C.
Craig, Tom	1928-29	Statesville, N.C.
Creticos, Soc	1943-44	Charleston, S.C.
	.973-74, 75-76, 77-78	Burlington, N.C.
Crotty, John	1957-60	Jersey City, N.J.
Crouch, Patrick	2010-12	Asheville, N.C.
Crouch, Walter	1929-30	High Point, N.C.
Cuneo, Frank	1937-40	New York, N.Y.
Cunningham, Billy	1962-65	Brooklyn, N.Y.
Cunningham, Bob	1955-58	Bronx, N.Y.
Curry, Ronald	1998-99, 2000-01	Hampton, Va.
Cuthbertson, Reynolds	1916-19	Charlotte, N.C.
Dalton, Spenser	2014-16	Asheville, N.C.
Dameron, Emerson "Sandy"	1928-31	Clinton, N.C.
Daugherty, Brad	1982-86	Black Mountain, N.C.
0 - 9/		




NAME	YEARS PLAYED	HOMETOWN
Davis, Ed	2008-10	Richmond, Va.
Davis, Hubert	1988-92	Burke, Va.
Davis, Larry	1992-94	Denmark, S.C.
Davis, Luke	2012-15	Raleigh, N.C.
Davis, RJ	2020-	White Plains, N.Y.
Davis, Robert "Rusty"	1913-16	Wilmington, N.C.
Davis, Robert	1925-27	Wilmington, N.C.
Davis, Walter	1973-77	Pineville, N.C.
Daye, James	1984-86	Burlington, N.C.
Deasy, Howard	1948-52	Bronx, N.Y.
Dedmon, Lee	1968-71	Baltimore, Md.
DeLancy, Bill	1925-26	Reidsville, N.C.
Delany, Jim	1967-70	South Orange, N.J.
DeLorenzo, Vincent	1945-46	Bergenfield, N.J.
Denny, Jeff	1986-90	Rural Hall, N.C.
Devin, Billy	1923-26	Oxford, N.C.
Dewell, John	1943-44	Newton, Kan.
Dillon, John "Hook"	1944-48	Savannah, Ga.
Dilworth, Ben	1937-40	Bryn Mawr, Pa.
Dittmar, John	1951-52	Jacksonville, Fla.
Dodderer, Bill	1923-26, 27-28	Waynesville, N.C.
Doherty, Matt	1980-84	East Meadow, N.J.
Donnan, Dick	1942-44	Rutherford, N.J.
Donohue, Jim	1958-60, 61-62	Yonkers, N.Y.
Douglass, Jay	1919-20	Winston-Salem, N.C.
Doughton, Ged	1975-79	Winston-Salem, N.C.
Dowd, Carey	1913-14	Charlotte, N.C.
Dowd, James	1918-19	Charlotte, N.C.
Dowd, William	1943-44	Charlotte, N.C.
Drew II, Larry	2008-11	Encino, Calif.
Duls, Ferdinand	1910-11	Wilmington, N.C.
Dunn, D'Marco	2021-	Tucson, Ariz.
Dupont, David	2010-12	Greensboro, N.C.
Durham, Archie	1930-31	Bynum, N.C.
,		
Earey, Mike	1969-70	Chapel Hill, N.C.
Eaton, George	1920-21	Hickory, N.C.
Edwards, Ben	1913-14	Greensboro, N.C.
Edwards, Paul	1929-32	Spray, N.C.
Egbuna, Toby	2015-16	Clemmons, N.C.
Eggleston, Don	1968-71	Charlotte, N.C.
Ellington, Bill	1950-51	High Point, N.C.
Ellington, Wayne	2006-09	Wynnewood, Pa.
Ellis, Caleb	2017-20	Apex, N.C.
Elston, Darrell	1971-74	Tipton, Ind.
Elstun, Doug	1987-88	Overland Park, Kan.
Erwin, Roy	1911-12	Bell Buckle, Tenn.
Erwin, Jesse	1919-21	Durham, N.C.
Evans, Emanuel	1926-27	Fayetteville, N.C.
Everett, Charlie	2004-05	Charlotte, N.C.
Everett, Jim	1999-2001	Charlotte, N.C.
Everett, Joe	2001-02	Charlotte, N.C.
Evtimov, Vasco	1996-97, 98-99	Sofia, Bulgaria
Exum, Cecil	1980-84	Dudley, N.C.
•		<i></i>
Farleigh, Stuart	1928-30	Chicago, III.
Farris, Duwe	2020-	Charlotte, N.C.
Fearrington, James	1917-18	Winston-Salem, N.C.
Feimster, Hank	1940-41	Scotts, N.C.
Feldman, Larry	1943-44	Brooklyn, N.Y.
Felton, Jalek	2017-18	West Columbia, S.C.
Felton, Raymond	2002-05	Latta, S.C.
i citori, rtayirioria	2002-03	Latta, O.O.

AME enner, Julian	YEARS PLAYED 1927-28	HOMETOWN Tarboro, N.C.
erraro, Hal	1948-51	Arcadia, Kan.
ields, John	1945-46	Miami, Fla.
ingleton, Neil	2001-02	Durham, England
isher, Michael	1945-46	
itch, Jack	1943-44, 46-47	Etna, Pa.
itzsimmons, Owen	1915-16	Charlotte, N.C.
leming, Charles	1913-14	Wilson, N.C.
letcher, Ralph	1965-68	Arlington, Va.
ogler, Eddie	1967-70	Flushing, N.Y.
ord, Phil	1974-78	Rocky Mount, N.C.
orte, Joseph	1999-2001	Greenbelt, Md.
oster, Brooks	2004-05	Boiling Springs, S.C.
ox, Rick	1987-91	Nassau, The Bahamas
rancis, Jeremiah	2019-20	Reynoldsburg, Ohio
rasor, Bobby rederick, Brad	2005-09 1996-99	Blue Island, III. Lawrence, Kan.
reedman, Ellis	1941-43	Harrisburg, Pa.
rye, Jim	1965-68	Homewood, III.
uller, Walter	1914-15	Bradenton, Fla.
ullei, waitei	1314-13	Brademon, ma.
aines, Tom	1950-52	Jamesville, N.C.
alantai, Bill	1962-64	Brooklyn, N.Y.
Gallagher, James	2009-10	Atlanta, Ga.
arcia, Dawson	2021-	Prior Lake, Minn.
Garvin, Dick	1944-45	Pocatello, Idaho
Gauntlett, Tom	1964-67	Dallas. Pa.
ersten, Bobby	1939-42	Long Beach, N.Y.
leth, Ed	1992-93, 94-96	Norfolk, Va.
linyard, Marcus	2005-10	Alexandria, Va.
lipple, Dale	1968-71	Burlington, N.C.
ilace, Ivan "Jack"	1932-35	Harrisburg, Pa.
lamack, George	1938-41	Johnstown, Pa.
lancy, Gene	1952-54	Belleville, N.J.
lodwin, Marion	1949-50	Kenly, N.C.
loodson, Robert	1913-14	Salisbury, N.C.
Goodwin, Frank	1954-55	Belleville, N.J.
raham, Tom	1921-23	Charlotte, N.C.
randin, Elliot	1916-17	Tidioute, Pa.
Frant, Damion	2002-05	Kingston, Jamaica
iraves, Will	2007-10	Greensboro, N.C.
Freen, Danny	2005-09	North Babylon, N.Y.
reen, Johnny	1929-30	Rockford, III.
reen, Winton	1921-24	Wilmington, N.C.
reene, Hilliard	1954-56	Zebulon, N.C.
reene, John	1988-90	Raleigh, N.C.
ribble, Dickson	1965-66	Raleigh, N.C.
riffith, Robert	1918-20	Charlotte, N.C.
rimaldi, Vince	1950-53	Philadelphia, Pa.
roll, Stan	1956-57	Brooklyn, N.Y.
rubar, Dick	1966-69	Schenectady, N.Y.
rubb, Foy	1935-38	Spencer, N.C.
urganus, Ransom	1927-28	Onslow, N.C.
uyes, Leonard	1949-50	Greensboro, N.C.
wynn, John	1916-18	Eden, N.C.
ackney, Bunn	1924-27	Durham, N.C.
ackney, Rufus	1926-29	Durham, N.C.
airston, P.J.	2011-13	Greensboro, N.C.
ale, Steve	1982-86	Jenks, Okla.
amilton, Jim	1946-47	Weir, Kansas
anby, Howard	1920-21	Wilmington, N.C.
nnes, John	1910-11	Winston-Salem, N.C.
anners, Dave	1973-76	Columbus, Ohio
ansbrough, Tyler	2005-09	Poplar Bluff, Mo.
arnden, Chuck	1939-41	Narberth, Pa.
arper, Lacy "Puny"	1927-30	Pittsboro, N.C.
arpold, Wayne	1950-51	Chester, W. Va.
arrell, Beemer	1916-17	Marshville, N.C.
arris, Anthony	2019-	Woodbridge, Va.
arris, Kenny	1989-91	Petersburg, Va.
arris, Bucky	1930-35	Raleigh, N.C.
arrison, Ray	1972-74	Greensboro, N.C.
arrison, Billy	1934-35	Enfield, N.C.
arrison, William Jr.	1963-64	Durham, N.C.
larry, Eric	1974-76	Durham, N.C.
lartley, Dick	1942-43, 46-48	High Point, N.C.
larvell, Billy	1924-26	Charlotte, N.C.
lassell, Charles "Pud"	1963-65	Beaufort, N.C.
lassell, Ray	1963-66	Beaufort, N.C.
latchell, Van	2010-11	Chapel Hill, N.C.
lathaway, Bill	1956-57	Long Beach, N.Y.
layes, Bill	1930-31	High Point, N.C.
ayes, Robert	1927-28	

NAME	YEARS PLAYED	HOMETOWN
Hayworth, Jim	1942-43, 45-47	High Point, N.C.
Hayworth, Lewis	1941-44	High Point, N.C.
Henderson, Willis	1954-55	Charlotte, N.C.
Hendlin, Harry	1930-31	Bronx, N.Y.
Hendrick, Frank	1916-17	Charlotte, N.C.
Henry, David	1930-33	New Bern, N.C.
Hensley, Marty	1986-87, 88-89	Marion, N.C.
Henson, John	2009-12	Tampa, Fla.
Hicks, Ísaiah	2013-17	Oxford, N.C.
Hines, Wilmer	1930-33	Columbia, S.C.
Hirsch, Sid	1930-31	Brooklyn, N.Y.
Hite, Ray	1971-74	Hyattsville, Md.
Hodges, Luther	1916-19	Leaksville, N.C.
Hoffman, Brad	1972-75	
		Columbus, Ohio
Holden, Bill	1925-26	Wilmington, N.C.
Holding, Clem	1914-16	Raleigh, N.C.
Holland, Gehrmann	1956-59	Beaufort, N.C.
Holland, Woody	1938-39	Greensboro, N.C.
Holley, Jesse	2003-05	Roselle, N.J.
Holmes, Jonathan	1999-2003	Bloomington, Ind.
Holmes, Terry	1948-49	Chapel Hill, N.C.
Homewood, Roy	1912-16	Burlington, N.C.
Hooker, C.J.	2003-05	Palmer, Alaska
Howard, Jimmy	1938-41	Norfolk, Va.
Howell, Harry	1924-25	Fayetteville, N.C.
		Gastonia, N.C.
Howell, Lee	1930-31	
Huband, Kim	1969-72	Wilmington, N.C.
Hubert, Desmond	2011-15	Cream Ridge, N.J.
Hudock, Jim	1959-62	Tunkhannock, Pa.
Huffman, Brandon	2017-20	Goldsboro, N.C.
Hughes, Lester "Red"	1945-46	Atlanta, Ga.
Hunter, Curtis	1982-83, 84-87	Durham, N.C.
Hussey, Jack	1942-43	High Point, N.C.
Hutchins, Jim	1934-35	Winston-Salem, N.C.
Hutchinson, Joel (Jenks)	1929-30	LaGrange, Ga.
Hyatt, Rodney	1986-88	Wadesboro, N.C.
annarella, Mike	1963-64	Sharon Hills, Pa.
Jackson, Justin	2014-17	Tomball, Texas
James, Joel	2012-16	West Palm Beach, Fla.
James, Larry	1942-43	
Jamison, Antawn	1995-98	Charlotte, N.C.
Jamison, Roger	1971-72	Greensboro, N.C.
Jenkins, Joe	1987-88	Elizabeth City, N.C.
Johnson, Brice	2012-16	Orangeburg, S.C.
Johnson, Cameron	2017-19	Moon Township, Pa.
ohnson, Donovan "Puff"	2020-	Moon Township, Pa.
Johnson, Earl	1963-64	Raleigh, N.C.
Johnson, John	1913-16	Lynchburg, Va.
Johnson, Troy		Bessemer City, N.C.
	1023-27	
	1923-24	
Johnson, Will	1999-2003	Hickory, N.C.
lohnson, Will lohnston, Donn	1999-2003 1970-73	Hickory, N.C. Jamestown, N.Y.
lohnson, Will lohnston, Donn lohnston, D.J.	1999-2003 1970-73 2010-11	Hickory, N.C. Jamestown, N.Y. Lower Gwynedd, Pa.
lohnson, Will lohnston, Donn lohnston, D.J. lones, Bobby	1999-2003 1970-73 2010-11 1971-74	Hickory, N.C. Jamestown, N.Y. Lower Gwynedd, Pa. Charlotte, N.C.
lohnson, Will lohnston, Donn lohnston, D.J. lones, Bobby lones, Dan	1999-2003 1970-73 2010-11 1971-74 1931-33	Hickory, N.C. Jamestown, N.Y. Lower Gwynedd, Pa. Charlotte, N.C. Wilmington, N.C.
lohnson, Will lohnston, Donn lohnston, D.J. lones, Bobby lones, Dan lones, Harry	1999-2003 1970-73 2010-11 1971-74 1931-33 1960-62	Hickory, N.C. Jamestown, N.Y. Lower Gwynedd, Pa. Charlotte, N.C. Wilmington, N.C. Charlotte, N.C.
Johnson, Will Johnston, Donn Johnston, D.J. Jones, Bobby Jones, Dan Jones, Harry Jordan, Jim	1999-2003 1970-73 2010-11 1971-74 1931-33 1960-62 1944-46	Hickory, N.C. Jamestown, N.Y. Lower Gwynedd, Pa. Charlotte, N.C. Wilmington, N.C. Charlotte, N.C. Chester, Pa.
lohnson, Will lohnston, Donn lohnston, D.J. lones, Bobby lones, Dan lones, Harry lordan, Jim	1999-2003 1970-73 2010-11 1971-74 1931-33 1960-62	Hickory, N.C. Jamestown, N.Y. Lower Gwynedd, Pa. Charlotte, N.C. Wilmington, N.C. Charlotte, N.C.
lohnson, Will lohnston, Donn lohnston, D.J. lones, Bobby lones, Dan lones, Harry lordan, Jim	1999-2003 1970-73 2010-11 1971-74 1931-33 1960-62 1944-46	Hickory, N.C. Jamestown, N.Y. Lower Gwynedd, Pa. Charlotte, N.C. Wilmington, N.C. Charlotte, N.C. Chester, Pa.
lohnson, Will lohnston, Donn lohnston, D.J. lones, Bobby lones, Dan lones, Harry lordan, Jim lordan, Michael	1999-2003 1970-73 2010-11 1971-74 1931-33 1960-62 1944-46 1981-84 1948-51	Hickory, N.C. Jamestown, N.Y. Lower Gwynedd, Pa. Charlotte, N.C. Wilmington, N.C. Charlotte, N.C. Chester, Pa.
lohnson, Will lohnston, Donn lohnston, D.J. lones, Bobby lones, Dan lones, Harry lordan, Jim lordan, Michael Kappler, Hugo	1999-2003 1970-73 2010-11 1971-74 1931-33 1960-62 1944-46 1981-84	Hickory, N.C. Jamestown, N.Y. Lower Gwynedd, Pa. Charlotte, N.C. Wilmington, N.C. Charlotte, N.C. Chester, Pa. Wilmington, N.C.
lohnson, Will lohnston, Donn lohnston, D.J. lones, Bobby lones, Dan lones, Harry lordan, Jim lordan, Michael Kappler, Hugo Karl, George	1999-2003 1970-73 2010-11 1971-74 1931-33 1960-62 1944-46 1981-84 1948-51 1970-73	Hickory, N.C. Jamestown, N.Y. Lower Gwynedd, Pa. Charlotte, N.C. Wilmington, N.C. Charlotte, N.C. Chester, Pa. Wilmington, N.C. Brooklyn, N.Y. Penn Hills, Pa.
lohnson, Will lohnston, Donn lohnston, D.J. lones, Bobby lones, Dan lones, Harry lordan, Jim lordan, Michael Kappler, Hugo Karl, George Katz, Art	1999-2003 1970-73 2010-11 1971-74 1931-33 1960-62 1944-46 1981-84 1948-51 1970-73 1961-64	Hickory, N.C. Jamestown, N.Y. Lower Gwynedd, Pa. Charlotte, N.C. Wilmington, N.C. Charlotte, N.C. Chester, Pa. Wilmington, N.C. Brooklyn, N.Y. Penn Hills, Pa. Williston Park, N.Y.
lohnson, Will lohnston, Donn lohnston, D.J. lones, Bobby lones, Dan lones, Harry lordan, Jim lordan, Michael Kappler, Hugo Karl, George Katz, Art Kaveny, Paul	1999-2003 1970-73 2010-11 1971-74 1931-33 1960-62 1944-46 1981-84 1948-51 1970-73 1961-64 1933-36	Hickory, N.C. Jamestown, N.Y. Lower Gwynedd, Pa. Charlotte, N.C. Wilmington, N.C. Charlotte, N.C. Chester, Pa. Wilmington, N.C. Brooklyn, N.Y. Penn Hills, Pa. Williston Park, N.Y. Montclair, N.J.
lohnson, Will lohnston, Donn lohnston, D.J. lones, Bobby lones, Dan lones, Harry lordan, Jim lordan, Michael Kappler, Hugo Karl, George Katz, Art Kaveny, Paul Kearns, Tommy	1999-2003 1970-73 2010-11 1971-74 1931-33 1960-62 1944-46 1981-84 1948-51 1970-73 1961-64 1933-36 1955-58	Hickory, N.C. Jamestown, N.Y. Lower Gwynedd, Pa. Charlotte, N.C. Wilmington, N.C. Charlotte, N.C. Chester, Pa. Wilmington, N.C. Brooklyn, N.Y. Penn Hills, Pa. Williston Park, N.Y. Montclair, N.J. Bergenfield, N.J.
Johnson, Will Johnston, Donn Johnston, D.J. Jones, Bobby Jones, Dan Jones, Harry Jordan, Jim Jordan, Michael Kappler, Hugo Karl, George Katz, Art Kaveny, Paul Kearns, Tommy Keeling, Christian	1999-2003 1970-73 2010-11 1971-74 1931-33 1960-62 1944-46 1981-84 1948-51 1970-73 1961-64 1933-36 1955-58 2019-20	Hickory, N.C. Jamestown, N.Y. Lower Gwynedd, Pa. Charlotte, N.C. Wilmington, N.C. Charlotte, N.C. Chester, Pa. Wilmington, N.C. Brooklyn, N.Y. Penn Hills, Pa. Williston Park, N.Y. Montclair, N.J. Bergenfield, N.J. Augusta, Ga.
Johnson, Will Johnston, Donn Johnston, D.J. Johnston, D.J. Jones, Bobby Jones, Dan Jones, Harry Jordan, Jim Jordan, Michael Kappler, Hugo Karl, George Katz, Art Kaveny, Paul Keeling, Christian Keesler, Ed	1999-2003 1970-73 2010-11 1971-74 1931-33 1960-62 1944-46 1981-84 1948-51 1970-73 1961-64 1933-36 1955-58 2019-20 1914-15	Hickory, N.C. Jamestown, N.Y. Lower Gwynedd, Pa. Charlotte, N.C. Wilmington, N.C. Charlotte, N.C. Chester, Pa. Wilmington, N.C. Brooklyn, N.Y. Penn Hills, Pa. Williston Park, N.Y. Montclair, N.J. Bergenfield, N.J. Augusta, Ga. Charlotte, N.C.
lohnson, Will lohnston, Donn lohnston, D.J. lohnston, D.J. lones, Bobby lones, Dan lones, Harry lordan, Jim lordan, Michael Kappler, Hugo Karl, George Katz, Art Kaveny, Paul Keerns, Tommy Keeling, Christian Keesler, Ed Kendall, F. Bloomfield	1999-2003 1970-73 2010-11 1971-74 1931-33 1960-62 1944-46 1981-84 1948-51 1970-73 1961-64 1933-36 1955-58 2019-20 1914-15 1930-31	Hickory, N.C. Jamestown, N.Y. Lower Gwynedd, Pa. Charlotte, N.C. Wilmington, N.C. Charlotte, N.C. Chester, Pa. Wilmington, N.C. Brooklyn, N.Y. Penn Hills, Pa. Williston Park, N.Y. Montclair, N.J. Bergenfield, N.J. Augusta, Ga. Charlotte, N.C. Shelby, N.C.
lohnson, Will lohnston, Donn lohnston, D.J. lones, Bobby lones, Dan lones, Harry lordan, Jim lordan, Michael Kappler, Hugo Karl, George Katz, Art Kaveny, Paul Kearns, Tommy Keeling, Christian Keesler, Ed Kendall, F. Bloomfield Kendrick, Frank	1999-2003 1970-73 2010-11 1971-74 1931-33 1960-62 1944-46 1981-84 1948-51 1970-73 1961-64 1933-36 1955-58 2019-20 1914-15 1930-31 1915-16	Hickory, N.C. Jamestown, N.Y. Lower Gwynedd, Pa. Charlotte, N.C. Wilmington, N.C. Charlotte, N.C. Chester, Pa. Wilmington, N.C. Brooklyn, N.Y. Penn Hills, Pa. Williston Park, N.Y. Montclair, N.J. Bergenfield, N.J. Augusta, Ga. Charlotte, N.C. Shelby, N.C. Charlotte, N.C.
lohnson, Will lohnston, Donn lohnston, D.J. lones, Bobby lones, Dan lones, Harry lordan, Jim lordan, Michael Kappler, Hugo Karl, George Katz, Art Kaveny, Paul Kearns, Tommy Keeling, Christian Keesler, Ed Kendall, F. Bloomfield Kenny, Eric	1999-2003 1970-73 2010-11 1971-74 1931-33 1960-62 1944-46 1981-84 1948-51 1970-73 1961-64 1933-36 1955-58 2019-20 1914-15 1930-31 1915-16 1978-81	Hickory, N.C. Jamestown, N.Y. Lower Gwynedd, Pa. Charlotte, N.C. Wilmington, N.C. Charlotte, N.C. Chester, Pa. Wilmington, N.C. Brooklyn, N.Y. Penn Hills, Pa. Williston Park, N.Y. Montclair, N.J. Bergenfield, N.J. Augusta, Ga. Charlotte, N.C. Shelby, N.C. Charlotte, N.C. Asheville, N.C.
lohnson, Will lohnston, Donn lohnston, D.J. lones, Bobby lones, Dan lones, Harry lordan, Jim lordan, Michael Kappler, Hugo Karl, George Katz, Art Kaveny, Paul Kearns, Tommy Keeling, Christian Keesler, Ed Kendall, F. Bloomfield Kenny, Fric Kenly, Eric Kepley, Dick	1999-2003 1970-73 2010-11 1971-74 1931-33 1960-62 1944-46 1981-84 1948-51 1970-73 1961-64 1933-36 1955-58 2019-20 1914-15 1930-31 1915-16 1978-81 1957-59, 60-61	Hickory, N.C. Jamestown, N.Y. Lower Gwynedd, Pa. Charlotte, N.C. Wilmington, N.C. Charlotte, N.C. Chester, Pa. Wilmington, N.C. Brooklyn, N.Y. Penn Hills, Pa. Williston Park, N.Y. Montclair, N.J. Bergenfield, N.J. Augusta, Ga. Charlotte, N.C. Shelby, N.C. Charlotte, N.C. Asheville, N.C. Roanoke, Va.
lohnson, Will lohnston, Donn lohnston, D.J. lones, Bobby lones, Dan lones, Harry lordan, Jim lordan, Michael Kappler, Hugo Karl, George Katz, Art Kaveny, Paul Kearns, Tommy Keeling, Christian Keesler, Ed Kendall, F. Bloomfield Kenny, Fric Kenly, Eric Kepley, Dick	1999-2003 1970-73 2010-11 1971-74 1931-33 1960-62 1944-46 1981-84 1948-51 1970-73 1961-64 1933-36 1955-58 2019-20 1914-15 1930-31 1915-16 1978-81	Hickory, N.C. Jamestown, N.Y. Lower Gwynedd, Pa. Charlotte, N.C. Wilmington, N.C. Charlotte, N.C. Chester, Pa. Wilmington, N.C. Brooklyn, N.Y. Penn Hills, Pa. Williston Park, N.Y. Montclair, N.J. Bergenfield, N.J. Augusta, Ga. Charlotte, N.C. Shelby, N.C. Charlotte, N.C. Asheville, N.C. Roanoke, Va. Newnan, Ga.
lohnson, Will lohnston, Donn lohnston, Donn lohnston, D.J. lones, Bobby lones, Dan lones, Harry lordan, Jim lordan, Michael Kappler, Hugo Karl, George Katz, Art Kaveny, Paul Keeling, Christian Keesler, Ed Kendall, F. Bloomfield Kendrick, Frank Keenley, Dick Kessler, Walker	1999-2003 1970-73 2010-11 1971-74 1931-33 1960-62 1944-46 1981-84 1948-51 1970-73 1961-64 1933-36 1955-58 2019-20 1914-15 1930-31 1915-16 1978-81 1957-59, 60-61	Hickory, N.C. Jamestown, N.Y. Lower Gwynedd, Pa. Charlotte, N.C. Wilmington, N.C. Charlotte, N.C. Chester, Pa. Wilmington, N.C. Brooklyn, N.Y. Penn Hills, Pa. Williston Park, N.Y. Montclair, N.J. Bergenfield, N.J. Augusta, Ga. Charlotte, N.C. Shelby, N.C. Charlotte, N.C. Asheville, N.C. Roanoke, Va. Newnan, Ga.
Johnson, Will Johnston, Donn Johnston, D.J. Johnston, D.J. Johnston, D.J. Johnston, D.J. Johnson, Bobby Jones, Ban Jones, Harry Jordan, Jim Jordan, Michael Kappler, Hugo Karl, George Katz, Art Kaveny, Paul Kearns, Tommy Keeling, Christian Keesler, Ed Kendall, F. Bloomfield Kendrick, Frank Kenny, Eric Kepley, Dick Kessler, Walker King, Clyde	1999-2003 1970-73 2010-11 1971-74 1931-33 1960-62 1944-46 1981-84 1948-51 1970-73 1961-64 1933-36 1955-58 2019-20 1914-15 1930-31 1915-16 1978-81 1957-59, 60-61 2020-21 1944-45	Hickory, N.C. Jamestown, N.Y. Lower Gwynedd, Pa. Charlotte, N.C. Wilmington, N.C. Charlotte, N.C. Chester, Pa. Wilmington, N.C. Brooklyn, N.Y. Penn Hills, Pa. Williston Park, N.Y. Montclair, N.J. Bergenfield, N.J. Augusta, Ga. Charlotte, N.C. Shelby, N.C. Charlotte, N.C. Asheville, N.C. Roanoke, Va. Newnan, Ga. Goldsboro, N.C.
Johnson, Will Johnston, Donn Johnston, D.J. Johnston, D.J. Jones, Bobby Jones, Dan Jones, Harry Jordan, Jim Jordan, Michael Kappler, Hugo Karl, George Katz, Art Kaveny, Paul Kearns, Tommy Keeling, Christian Keesler, Ed Kendall, F. Bloomfield Kendrick, Frank Kenny, Eric Kepley, Dick Kessler, Walker King, Clyde Kittrell, Tom	1999-2003 1970-73 2010-11 1971-74 1931-33 1960-62 1944-46 1981-84 1948-51 1970-73 1961-64 1933-36 1955-58 2019-20 1914-15 1930-31 1915-16 1978-81 1957-59, 60-61 2020-21 1944-45 1919-20	Hickory, N.C. Jamestown, N.Y. Lower Gwynedd, Pa. Charlotte, N.C. Wilmington, N.C. Charlotte, N.C. Chester, Pa. Wilmington, N.C. Brooklyn, N.Y. Penn Hills, Pa. Williston Park, N.Y. Montclair, N.J. Bergenfield, N.J. Augusta, Ga. Charlotte, N.C. Shelby, N.C. Charlotte, N.C. Asheville, N.C. Roanoke, Va. Newnan, Ga. Goldsboro, N.C. Henderson, N.C.
Johnson, Will Johnston, Donn Johnston, D.J. Johnston, D.J. Jones, Bobby Jones, Dan Jones, Harry Jordan, Jim Jordan, Michael Kappler, Hugo Karl, George Katz, Art Kaveny, Paul Kearns, Tommy Keeling, Christian Keesler, Ed Kendall, F. Bloomfield Kendrick, Frank Kenny, Eric Kepley, Dick Kessler, Walker King, Clyde Kittrell, Tom Knox, Justin	1999-2003 1970-73 2010-11 1971-74 1931-33 1960-62 1944-46 1981-84 1948-51 1970-73 1961-64 1933-36 1955-58 2019-20 1914-15 1930-31 1915-16 1978-81 1957-59, 60-61 2020-21 1944-45 1919-20 2010-11	Hickory, N.C. Jamestown, N.Y. Lower Gwynedd, Pa. Charlotte, N.C. Wilmington, N.C. Charlotte, N.C. Chester, Pa. Wilmington, N.C. Brooklyn, N.Y. Penn Hills, Pa. Williston Park, N.Y. Montclair, N.J. Bergenfield, N.J. Augusta, Ga. Charlotte, N.C. Shelby, N.C. Charlotte, N.C. Asheville, N.C. Roanoke, Va. Newnan, Ga. Goldsboro, N.C. Henderson, N.C. Tuscaloosa, Ala.
Johnson, Will Johnston, Donn Johnston, D.J. Johnston, D.J. Jones, Bobby Jones, Dan Jones, Harry Jordan, Jim Jordan, Michael Kappler, Hugo Karl, George Katz, Art Kaveny, Paul Kearns, Tommy Keeling, Christian Keesler, Ed Kendall, F. Bloomfield Kendrick, Frank Kenny, Eric Kepley, Dick Kessler, Walker King, Clyde Kittrell, Tom Knox, Justin Kocornik, Dick	1999-2003 1970-73 2010-11 1971-74 1931-33 1960-62 1944-46 1981-84 1948-51 1970-73 1961-64 1933-36 1955-58 2019-20 1914-15 1930-31 1915-16 1978-81 1957-59, 60-61 2020-21 1944-45 1919-20 2010-11 1953-54	Hickory, N.C. Jamestown, N.Y. Lower Gwynedd, Pa. Charlotte, N.C. Wilmington, N.C. Charlotte, N.C. Chester, Pa. Wilmington, N.C. Brooklyn, N.Y. Penn Hills, Pa. Williston Park, N.Y. Montclair, N.J. Bergenfield, N.J. Augusta, Ga. Charlotte, N.C. Shelby, N.C. Charlotte, N.C. Asheville, N.C. Roanoke, Va. Newnan, Ga. Goldsboro, N.C. Henderson, N.C. Tuscaloosa, Ala. West Orange, N.J.
Johnson, Will Johnston, Donn Johnston, Donn Johnston, D.J. Jones, Bobby Jones, Dan Jones, Harry Jordan, Jim Jordan, Michael Kappler, Hugo Karl, George Katz, Art Kaveny, Paul Keeling, Christian Keesler, Ed Kendall, F. Bloomfield Kendrick, Frank Keenly, Eric Kepley, Dick Kessler, Walker King, Clyde Kittrell, Tom Kocornik, Dick Kohler, Norm	1999-2003 1970-73 2010-11 1971-74 1931-33 1960-62 1944-46 1981-84 1948-51 1970-73 1961-64 1933-36 1955-58 2019-20 1914-15 1930-31 1915-16 1978-81 1957-59, 60-61 2020-21 1944-45 1919-20 2010-11 1953-54 1946-48	Hickory, N.C. Jamestown, N.Y. Lower Gwynedd, Pa. Charlotte, N.C. Wilmington, N.C. Charlotte, N.C. Chester, Pa. Wilmington, N.C. Brooklyn, N.Y. Penn Hills, Pa. Williston Park, N.Y. Montclair, N.J. Bergenfield, N.J. Augusta, Ga. Charlotte, N.C. Shelby, N.C. Charlotte, N.C. Asheville, N.C. Roanoke, Va. Newnan, Ga. Goldsboro, N.C. Henderson, N.C. Tuscaloosa, Ala. West Orange, N.J. New York, N.Y.
Johnson, Will Johnston, Donn Johnston, Donn Johnston, D.J. Johnston, D.J. Johnston, D.J. Johnson, Bobby Jones, Ban Jones, Harry Jordan, Jim Jordan, Michael Kappler, Hugo Karl, George Katz, Art Kaveny, Paul Keerns, Tommy Keeling, Christian Keesler, Ed Kendall, F. Bloomfield Kendrick, Frank Kenny, Eric Kepley, Dick Kessler, Walker King, Clyde Kittrell, Tom Knox, Justin Kocornik, Dick Kohler, Norm Koonce, Donald	1999-2003 1970-73 2010-11 1971-74 1931-33 1960-62 1944-46 1981-84 1948-51 1970-73 1961-64 1933-36 1955-58 2019-20 1914-15 1930-31 1915-16 1978-81 1957-59, 60-61 2020-21 1944-45 1919-20 2010-11 1953-54 1946-48 1923-24	Hickory, N.C. Jamestown, N.Y. Lower Gwynedd, Pa. Charlotte, N.C. Wilmington, N.C. Charlotte, N.C. Chester, Pa. Wilmington, N.C. Brooklyn, N.Y. Penn Hills, Pa. Williston Park, N.Y. Montclair, N.J. Bergenfield, N.J. Augusta, Ga. Charlotte, N.C. Shelby, N.C. Charlotte, N.C. Asheville, N.C. Roanoke, Va. Newnan, Ga. Goldsboro, N.C. Henderson, N.C. Tuscaloosa, Ala. West Orange, N.J. New York, N.Y. Wilmington, N.C.
lohnson, Will lohnston, Donn lohnston, D.J. lohnston, D.J. lones, Bobby lones, Dan lones, Harry lordan, Jim lordan, Michael Kappler, Hugo Karl, George Katz, Art Kaveny, Paul Keerns, Tommy Keeling, Christian Keesler, Ed Kendall, F. Bloomfield Kendrick, Frank Kenny, Eric Kepley, Dick Kessler, Walker King, Clyde Kittrell, Tom Knox, Justin Koocornik, Dick Kohler, Norm Koonce, Donald Kornegay, Bob	1999-2003 1970-73 2010-11 1971-74 1931-33 1960-62 1944-46 1981-84 1948-51 1970-73 1961-64 1933-36 1955-58 2019-20 1914-15 1930-31 1915-16 1978-81 1957-59, 60-61 2020-21 1944-45 1919-20 2010-11 1953-54 1946-48 1923-24 1940-41	Hickory, N.C. Jamestown, N.Y. Lower Gwynedd, Pa. Charlotte, N.C. Wilmington, N.C. Charlotte, N.C. Charlotte, N.C. Chester, Pa. Wilmington, N.C. Brooklyn, N.Y. Penn Hills, Pa. Williston Park, N.Y. Montclair, N.J. Bergenfield, N.J. Augusta, Ga. Charlotte, N.C. Shelby, N.C. Charlotte, N.C. Asheville, N.C. Roanoke, Va. Newnan, Ga. Goldsboro, N.C. Henderson, N.C. Tuscaloosa, Ala. West Orange, N.J. New York, N.Y. Wilmington, N.C. Mount Olive, N.C.
Johnson, Will Johnston, Donn Johnston, D.J. Johnston, D.J. Johnes, Bobby Jones, Dan Jones, Harry Jordan, Jim Jordan, Michael Kappler, Hugo Karl, George Katz, Art Kaveny, Paul Kearns, Tommy Keeling, Christian Keesler, Ed Kendall, F. Bloomfield Kendrick, Frank Kenny, Eric Kepley, Dick Kessler, Walker King, Clyde Kittrell, Tom Knox, Justin Kocornik, Dick Kohler, Norm Koonce, Donald Kornegay, Bob Krafcisin, Steve	1999-2003 1970-73 2010-11 1971-74 1931-33 1960-62 1944-46 1981-84 1948-51 1970-73 1961-64 1933-36 1955-58 2019-20 1914-15 1930-31 1915-16 1978-81 1957-59, 60-61 2020-21 1944-45 1919-20 2010-11 1953-54 1946-48 1923-24 1940-41 1976-77	Hickory, N.C. Jamestown, N.Y. Lower Gwynedd, Pa. Charlotte, N.C. Wilmington, N.C. Charlotte, N.C. Charlotte, N.C. Chester, Pa. Wilmington, N.C. Brooklyn, N.Y. Penn Hills, Pa. Williston Park, N.Y. Montclair, N.J. Bergenfield, N.J. Augusta, Ga. Charlotte, N.C. Shelby, N.C. Charlotte, N.C. Asheville, N.C. Roanoke, Va. Newnan, Ga. Goldsboro, N.C. Henderson, N.C. Tuscaloosa, Ala. West Orange, N.J. New York, N.Y. Wilmington, N.C. Mount Olive, N.C. Chicago Ridge, Ill.
Johnson, Will Johnston, Donn Johnston, D.J. Jones, Bobby Jones, Dan Jones, Harry Jordan, Jim Jordan, Michael Kappler, Hugo Karl, George Katz, Art Kaveny, Paul Kearns, Tommy Keeling, Christian Keesler, Ed Kendall, F. Bloomfield Kendrick, Frank Kenny, Eric Kepley, Dick Kessler, Walker Kitnel, Tom Knox, Justin Kocornik, Dick Kohler, Norm Koonce, Donald Kornegay, Bob Krafcisin, Steve Krause, Dieter	1999-2003 1970-73 2010-11 1971-74 1931-33 1960-62 1944-46 1981-84 1948-51 1970-73 1961-64 1933-36 1955-58 2019-20 1914-15 1930-31 1915-16 1978-81 1957-59, 60-61 2020-21 1944-45 1919-20 2010-11 1953-54 1946-48 1923-24 1940-41 1976-77 1960-63	Hickory, N.C. Jamestown, N.Y. Lower Gwynedd, Pa. Charlotte, N.C. Wilmington, N.C. Charlotte, N.C. Charlotte, N.C. Chester, Pa. Wilmington, N.C. Brooklyn, N.Y. Penn Hills, Pa. Williston Park, N.Y. Montclair, N.J. Bergenfield, N.J. Augusta, Ga. Charlotte, N.C. Shelby, N.C. Charlotte, N.C. Asheville, N.C. Roanoke, Va. Newnan, Ga. Goldsboro, N.C. Henderson, N.C. Tuscaloosa, Ala. West Orange, N.J. New York, N.Y. Wilmington, N.C. Mount Olive, N.C.
Johnson, Will Johnston, Donn Johnston, D.J. Jones, Bobby Jones, Dan Jones, Harry Jordan, Jim Jordan, Michael Kappler, Hugo Karl, George Katz, Art Kaveny, Paul Kearns, Tommy Keeling, Christian Keesler, Ed Kendall, F. Bloomfield Kendrick, Frank Kenny, Eric Kepley, Dick Kessler, Walker King, Clyde Kittrell, Tom Knox, Justin Koornik, Dick Kohler, Norm Koonce, Donald Kornegay, Bob Krafcisin, Steve Krause, Dieter Kuester, John	1999-2003 1970-73 2010-11 1971-74 1931-33 1960-62 1944-46 1981-84 1948-51 1970-73 1961-64 1933-36 1955-58 2019-20 1914-15 1930-31 1915-16 1978-81 1957-59, 60-61 2020-21 1944-45 1919-20 2010-11 1953-54 1946-48 1923-24 1940-41 1976-77	Hickory, N.C. Jamestown, N.Y. Lower Gwynedd, Pa. Charlotte, N.C. Wilmington, N.C. Charlotte, N.C. Charlotte, N.C. Chester, Pa. Wilmington, N.C. Brooklyn, N.Y. Penn Hills, Pa. Williston Park, N.Y. Montclair, N.J. Bergenfield, N.J. Augusta, Ga. Charlotte, N.C. Shelby, N.C. Charlotte, N.C. Asheville, N.C. Roanoke, Va. Newnan, Ga. Goldsboro, N.C. Henderson, N.C. Tuscaloosa, Ala. West Orange, N.J. New York, N.Y. Wilmington, N.C. Mount Olive, N.C. Chicago Ridge, Ill.



NAME	YEARS PLAYED	HOMETOWN
Laczkowski, Matt	1999-2000	Westminster, Md.
LaGarde, Tommy	1973-77	Detroit, Mich.
Landry, Pearce	1993-95	Greensboro, N.C.
Landry, Rob	2021-	Greensboro, N.C.
Lang, Kris	1998-2002	Gastonia, N.C.
Larese, York	1958-61	New York, N.Y.
Lawson, Ty	2006-09	Clinton, Md.
Lebed, Hank	1948-49	Fayetteville, N.C.
Lebo, Creighton	2020-	Wilson, N.C.
Lebo, Jeff	1985-89	Carlisle, Pa.
Lee, P.A.	1941-42	Dunn, N.C.
Leonard, Clyde	1930-31	East Spencer, N.C.
Lewis, Bobby	1964-67	Washington, D.C.
	1940-42	Fallston, N.C.
Lewis, Wray		
Lifson, Al	1951-55	Elizabeth, N.J.
Liipfert, Bailey	1917-21	Winston-Salem, N.C.
Likins, Paul	1951-55	Elkhart, Ind.
Lineberger, Henry	1921-24	Belmont, N.C.
Lineberger, Joe	1930-33	Belmont, N.C.
Little, Bryce	1916-17	Marshville, N.C.
Little, Crowell	1936-37	Asheville, N.C.
Little, Greg	2007-08	Durham, N.C.
Little, Nassir	2018-19	Orange Park, Fla.
Long, Albert	1952-55	Durham, N.C.
Long, Cyrus	1910-12, 13-14	Charlotte, N.C.
Long, Meb	1912-16	Charlotte, N.C.
Long, Morris	1932-34	Chicago, III.
Longest, Ed	1929-30, 31-32	Beaufort, N.C.
Loock, Bill	1940-41	New Rochelle, N.Y.
Lotz, Danny	1956-59	Northport, N.Y.
Lougee, Edgar	1942-43	Durham, N.C.
Loughran, George	1914-15	Asheville, N.C.
Inva Calah	2020-	
	2020- 1975-76	St. Louis, Mo.
Lutz, Loren	1975-76	Alamosa, Colo.
Lutz, Loren Lynch, George	1975-76 1989-93	Alamosa, Colo. Roanoke, Va.
Lutz, Loren Lynch, George Lynch, Peter	1975-76 1989-93 1916-19	Alamosa, Colo. Roanoke, Va. Raleigh, N.C.
Lutz, Loren Lynch, George Lynch, Peter	1975-76 1989-93	Alamosa, Colo. Roanoke, Va.
Lutz, Loren Lynch, George Lynch, Peter Lynn, Clyde	1975-76 1989-93 1916-19 1994-96	Alamosa, Colo. Roanoke, Va. Raleigh, N.C. Greensboro, N.C.
Lutz, Loren Lynch, George Lynch, Peter Lynn, Clyde Ma, Kane	1975-76 1989-93 1916-19 1994-96 2017-18	Alamosa, Colo. Roanoke, Va. Raleigh, N.C. Greensboro, N.C. Greensboro, N.C.
Lutz, Loren Lynch, George Lynch, Peter Lynn, Clyde Ma, Kane Madden, Kevin	1975-76 1989-93 1916-19 1994-96 2017-18 1985-86, 87-90	Alamosa, Colo. Roanoke, Va. Raleigh, N.C. Greensboro, N.C. Greensboro, N.C. Staunton, Va.
Lutz, Loren Lynch, George Lynch, Peter Lynn, Clyde Ma, Kane Madden, Kevin Maddie, Bud	1975-76 1989-93 1916-19 1994-96 2017-18 1985-86, 87-90 1950-54	Alamosa, Colo. Roanoke, Va. Raleigh, N.C. Greensboro, N.C. Greensboro, N.C. Staunton, Va. The Bronx, N.Y.
Lutz, Loren Lynch, George Lynch, Peter Lynn, Clyde Ma, Kane Madden, Kevin Maddie, Bud Mahler, Carl	1975-76 1989-93 1916-19 1994-96 2017-18 1985-86, 87-90 1950-54 1921-23	Alamosa, Colo. Roanoke, Va. Raleigh, N.C. Greensboro, N.C. Greensboro, N.C. Staunton, Va. The Bronx, N.Y. Wilmington, N.C.
Lutz, Loren Lynch, George Lynch, Peter Lynn, Clyde Ma, Kane Madden, Kevin Maddie, Bud Mahler, Carl Makkonen, Timo	1975-76 1989-93 1916-19 1994-96 2017-18 1985-86, 87-90 1950-54 1921-23 1981-84	Alamosa, Colo. Roanoke, Va. Raleigh, N.C. Greensboro, N.C. Staunton, Va. The Bronx, N.Y. Wilmington, N.C. Lahti, Finland
Lutz, Loren Lynch, George Lynch, Peter Lynn, Clyde Ma, Kane Madden, Kevin Maddie, Bud Mahler, Carl Makkonen, Timo Manek, Brady	1975-76 1989-93 1916-19 1994-96 2017-18 1985-86, 87-90 1950-54 1921-23 1981-84 2021-22	Alamosa, Colo. Roanoke, Va. Raleigh, N.C. Greensboro, N.C. Staunton, Va. The Bronx, N.Y. Wilmington, N.C. Lahti, Finland Harrah, Minn.
Lutz, Loren Lynch, George Lynch, Peter Lynn, Clyde Ma, Kane Madden, Kevin Maddie, Bud Mahler, Carl Makkonen, Timo Manek, Brady Manley, Sterling	1975-76 1989-93 1916-19 1994-96 2017-18 1985-86, 87-90 1950-54 1921-23 1981-84 2021-22 2017-21	Alamosa, Colo. Roanoke, Va. Raleigh, N.C. Greensboro, N.C. Staunton, Va. The Bronx, N.Y. Wilmington, N.C. Lahti, Finland Harrah, Minn. Reynoldsburg, Ohio
Lutz, Loren Lynch, George Lynch, Peter Lynn, Clyde Ma, Kane Madden, Kevin Maddie, Bud Mahler, Carl Makkonen, Timo Manek, Brady Manley, Sterling Manor, James	1975-76 1989-93 1916-19 1994-96 2017-18 1985-86, 87-90 1950-54 1921-23 1981-84 2021-22 2017-21 2012-14	Alamosa, Colo. Roanoke, Va. Raleigh, N.C. Greensboro, N.C. Staunton, Va. The Bronx, N.Y. Wilmington, N.C. Lahti, Finland Harrah, Minn. Reynoldsburg, Ohio Carrboro, N.C.
Lutz, Loren Lynch, George Lynch, Peter Lynn, Clyde Ma, Kane Madden, Kevin Maddie, Bud Mahler, Carl Makkonen, Timo Manek, Brady Manley, Sterling Manor, James Manuel, Jackie	1975-76 1989-93 1916-19 1994-96 2017-18 1985-86, 87-90 1950-54 1921-23 1981-84 2021-22 2017-21 2012-14 2001-05	Alamosa, Colo. Roanoke, Va. Raleigh, N.C. Greensboro, N.C. Staunton, Va. The Bronx, N.Y. Wilmington, N.C. Lahti, Finland Harrah, Minn. Reynoldsburg, Ohio Carrboro, N.C. West Palm Beach, Fla.
Lutz, Loren Lynch, George Lynch, Peter Lynn, Clyde Ma, Kane Madden, Kevin Maddie, Bud Mahler, Carl Makkonen, Timo Manek, Brady Manley, Sterling Manor, James Manuel, Jackie Markham, Bill	1975-76 1989-93 1916-19 1994-96 2017-18 1985-86, 87-90 1950-54 1921-23 1981-84 2021-22 2017-21 2012-14 2001-05 1930-33	Alamosa, Colo. Roanoke, Va. Raleigh, N.C. Greensboro, N.C. Staunton, Va. The Bronx, N.Y. Wilmington, N.C. Lahti, Finland Harrah, Minn. Reynoldsburg, Ohio Carrboro, N.C. West Palm Beach, Fla. Durham, N.C.
Lutz, Loren Lynch, George Lynch, Peter Lynn, Clyde Ma, Kane Madden, Kevin Maddie, Bud Mahler, Carl Makkonen, Timo Manek, Brady Manley, Sterling Manor, James Manuel, Jackie Markham, Bill	1975-76 1989-93 1916-19 1994-96 2017-18 1985-86, 87-90 1950-54 1921-23 1981-84 2021-22 2017-21 2012-14 2001-05	Alamosa, Colo. Roanoke, Va. Raleigh, N.C. Greensboro, N.C. Staunton, Va. The Bronx, N.Y. Wilmington, N.C. Lahti, Finland Harrah, Minn. Reynoldsburg, Ohio Carrboro, N.C. West Palm Beach, Fla.
Lutz, Loren Lynch, George Lynch, Peter Lynn, Clyde Ma, Kane Madden, Kevin Maddie, Bud Mahler, Carl Makkonen, Timo Manek, Brady Manley, Sterling Manor, James Manuel, Jackie Markham, Bill Markin, Walter	1975-76 1989-93 1916-19 1994-96 2017-18 1985-86, 87-90 1950-54 1921-23 1981-84 2021-22 2017-21 2012-14 2001-05 1930-33	Alamosa, Colo. Roanoke, Va. Raleigh, N.C. Greensboro, N.C. Staunton, Va. The Bronx, N.Y. Wilmington, N.C. Lahti, Finland Harrah, Minn. Reynoldsburg, Ohio Carrboro, N.C. West Palm Beach, Fla. Durham, N.C.
Lutz, Loren Lynch, George Lynch, Peter Lynn, Clyde Ma, Kane Madden, Kevin Maddie, Bud Mahler, Carl Makkonen, Timo Manek, Brady Manley, Sterling Manor, James Manuel, Jackie Markham, Bill Markin, Walter Marks, Dan	1975-76 1989-93 1916-19 1994-96 2017-18 1985-86, 87-90 1950-54 1921-23 1981-84 2021-22 2017-21 2012-14 2001-05 1930-33 1944-45	Alamosa, Colo. Roanoke, Va. Raleigh, N.C. Greensboro, N.C. Staunton, Va. The Bronx, N.Y. Wilmington, N.C. Lahti, Finland Harrah, Minn. Reynoldsburg, Ohio Carrboro, N.C. West Palm Beach, Fla. Durham, N.C. St. Paul, Minn.
Lutz, Loren Lynch, George Lynch, Peter Lynn, Clyde Ma, Kane Madden, Kevin Maddie, Bud Mahler, Carl Makkonen, Timo Manek, Brady Manley, Sterling Manor, James Manuel, Jackie Markham, Bill Markin, Walter Marks, Dan Marpet, Artie	1975-76 1989-93 1916-19 1994-96 2017-18 1985-86, 87-90 1950-54 1921-23 1981-84 2021-22 2017-21 2012-14 2001-05 1930-33 1944-45 1941-43	Alamosa, Colo. Roanoke, Va. Raleigh, N.C. Greensboro, N.C. Staunton, Va. The Bronx, N.Y. Wilmington, N.C. Lahti, Finland Harrah, Minn. Reynoldsburg, Ohio Carrboro, N.C. West Palm Beach, Fla. Durham, N.C. St. Paul, Minn. Chapel Hill, N.C.
Lutz, Loren Lynch, George Lynch, Peter Lynn, Clyde Ma, Kane Madden, Kevin Maddie, Bud Mahler, Carl Makkonen, Timo Manek, Brady Manley, Sterling Manor, James Manuel, Jackie Markham, Bill Markin, Walter Marks, Dan Marpet, Artie Marshall, Kendall	1975-76 1989-93 1916-19 1994-96 2017-18 1985-86, 87-90 1950-54 1921-23 1981-84 2021-22 2017-21 2012-14 2001-05 1930-33 1944-45 1941-43 1928-31 2010-12	Alamosa, Colo. Roanoke, Va. Raleigh, N.C. Greensboro, N.C. Staunton, Va. The Bronx, N.Y. Wilmington, N.C. Lahti, Finland Harrah, Minn. Reynoldsburg, Ohio Carrboro, N.C. West Palm Beach, Fla. Durham, N.C. St. Paul, Minn. Chapel Hill, N.C. Yonkers, N.Y. Dumfries, Va.
Lutz, Loren Lynch, George Lynch, Peter Lynn, Clyde Ma, Kane Madden, Kevin Maddie, Bud Mahler, Carl Makkonen, Timo Manek, Brady Manley, Sterling Manor, James Manuel, Jackie Markham, Bill Markin, Walter Marpet, Artie Marshall, Kendall Martin, Warren	1975-76 1989-93 1916-19 1994-96 2017-18 1985-86, 87-90 1950-54 1921-23 1981-84 2021-22 2017-21 2012-14 2001-05 1930-33 1944-45 1941-43 1928-31 2010-12 1981-83, 84-86	Alamosa, Colo. Roanoke, Va. Raleigh, N.C. Greensboro, N.C. Staunton, Va. The Bronx, N.Y. Wilmington, N.C. Lahti, Finland Harrah, Minn. Reynoldsburg, Ohio Carrboro, N.C. West Palm Beach, Fla. Durham, N.C. St. Paul, Minn. Chapel Hill, N.C. Yonkers, N.Y. Dumfries, Va. Axton, Va.
Lutz, Loren Lynch, George Lynch, Peter Lynn, Clyde Ma, Kane Madden, Kevin Maddie, Bud Mahler, Carl Makkonen, Timo Manek, Brady Manley, Sterling Manor, James Manuel, Jackie Markham, Bill Markin, Walter Marks, Dan Marpet, Artie Marshall, Kendall Martin, Warren Massey, Moulton	1975-76 1989-93 1916-19 1994-96 2017-18 1985-86, 87-90 1950-54 1921-23 1981-84 2021-22 2017-21 2012-14 2001-05 1930-33 1944-45 1941-43 1928-31 2010-12 1981-83, 84-86 1915-16	Alamosa, Colo. Roanoke, Va. Raleigh, N.C. Greensboro, N.C. Staunton, Va. The Bronx, N.Y. Wilmington, N.C. Lahti, Finland Harrah, Minn. Reynoldsburg, Ohio Carrboro, N.C. West Palm Beach, Fla. Durham, N.C. St. Paul, Minn. Chapel Hill, N.C. Yonkers, N.Y. Dumfries, Va. Axton, Va. Princeton, N.C.
Lutz, Loren Lynch, George Lynch, Peter Lynn, Clyde Ma, Kane Madden, Kevin Maddie, Bud Mahler, Carl Makkonen, Timo Manek, Brady Manley, Sterling Manor, James Manuel, Jackie Markham, Bill Markin, Walter Marse, Dan Marpet, Artie Marshall, Kendall Martin, Warren Massey, Moulton Mathes, Albert	1975-76 1989-93 1916-19 1994-96 2017-18 1985-86, 87-90 1950-54 1921-23 1981-84 2021-22 2017-21 2012-14 2001-05 1930-33 1944-45 1941-43 1928-31 2010-12 1981-83, 84-86 1915-16 1937-40	Alamosa, Colo. Roanoke, Va. Raleigh, N.C. Greensboro, N.C. Staunton, Va. The Bronx, N.Y. Wilmington, N.C. Lahti, Finland Harrah, Minn. Reynoldsburg, Ohio Carrboro, N.C. West Palm Beach, Fla. Durham, N.C. St. Paul, Minn. Chapel Hill, N.C. Yonkers, N.Y. Dumfries, Va. Axton, Va. Princeton, N.C. Newark, N.J.
Lutz, Loren Lynch, George Lynch, Peter Lynn, Clyde Ma, Kane Madden, Kevin Maddie, Bud Mahler, Carl Makkonen, Timo Manek, Brady Manley, Sterling Manor, James Manuel, Jackie Markham, Bill Markin, Walter Marks, Dan Marpet, Artie Marshall, Kendall Martin, Warren Massey, Moulton Mathes, Albert May, David	1975-76 1989-93 1916-19 1994-96 2017-18 1985-86, 87-90 1950-54 1921-23 1981-84 2021-22 2017-21 2012-14 2001-05 1930-33 1944-45 1941-43 1928-31 2010-12 1981-83, 84-86 1915-16 1937-40 1987-89	Alamosa, Colo. Roanoke, Va. Raleigh, N.C. Greensboro, N.C. Staunton, Va. The Bronx, N.Y. Wilmington, N.C. Lahti, Finland Harrah, Minn. Reynoldsburg, Ohio Carrboro, N.C. West Palm Beach, Fla. Durham, N.C. St. Paul, Minn. Chapel Hill, N.C. Yonkers, N.Y. Dumfries, Va. Axton, Va. Princeton, N.C. Newark, N.J. Greensboro, N.C.
Lutz, Loren Lynch, George Lynch, Peter Lynn, Clyde Ma, Kane Madden, Kevin Maddie, Bud Mahler, Carl Makkonen, Timo Manek, Brady Manley, Sterling Manor, James Manuel, Jackie Markham, Bill Markin, Walter Marka, Dan Marpet, Artie Marshall, Kendall Martin, Warren Massey, Moulton Mathes, Albert May, David May, Sean	1975-76 1989-93 1916-19 1994-96 2017-18 1985-86, 87-90 1950-54 1921-23 1981-84 2021-22 2017-21 2012-14 2001-05 1930-33 1944-45 1941-43 1928-31 2010-12 1981-83, 84-86 1915-16 1937-40 1987-89 2002-05	Alamosa, Colo. Roanoke, Va. Raleigh, N.C. Greensboro, N.C. Staunton, Va. The Bronx, N.Y. Wilmington, N.C. Lahti, Finland Harrah, Minn. Reynoldsburg, Ohio Carrboro, N.C. West Palm Beach, Fla. Durham, N.C. St. Paul, Minn. Chapel Hill, N.C. Yonkers, N.Y. Dumfries, Va. Axton, Va. Princeton, N.C. Newark, N.J. Greensboro, N.C. Bloomington, Ind.
Lutz, Loren Lynch, George Lynch, Peter Lynn, Clyde Ma, Kane Madden, Kevin Maddie, Bud Mahler, Carl Makkonen, Timo Manek, Brady Manley, Sterling Manor, James Manuel, Jackie Markham, Bill Markin, Walter Marks, Dan Marpet, Artie Marshall, Kendall Martin, Warren Massey, Moulton Mathes, Albert May, David May, Sean Maye, Luke	1975-76 1989-93 1916-19 1994-96 2017-18 1985-86, 87-90 1950-54 1921-23 1981-84 2021-22 2017-21 2012-14 2001-05 1930-33 1944-45 1941-43 1928-31 2010-12 1981-83, 84-86 1915-16 1937-40 1987-89 2002-05 2015-19	Alamosa, Colo. Roanoke, Va. Raleigh, N.C. Greensboro, N.C. Staunton, Va. The Bronx, N.Y. Wilmington, N.C. Lahti, Finland Harrah, Minn. Reynoldsburg, Ohio Carrboro, N.C. West Palm Beach, Fla. Durham, N.C. St. Paul, Minn. Chapel Hill, N.C. Yonkers, N.Y. Dumfries, Va. Axton, Va. Princeton, N.C. Newark, N.J. Greensboro, N.C. Bloomington, Ind. Huntersville, N.C.
Lutz, Loren Lynch, George Lynch, Peter Lynn, Clyde Ma, Kane Madden, Kevin Maddie, Bud Mahler, Carl Makkonen, Timo Manek, Brady Manley, Sterling Manor, James Manuel, Jackie Markham, Bill Markin, Walter Marks, Dan Marpet, Artie Marshall, Kendall Martin, Warren Massey, Moulton Mathes, Albert May, David May, Sean Maye, Luke McAdoo, James Michael	1975-76 1989-93 1916-19 1994-96 2017-18 1985-86, 87-90 1950-54 1921-23 1981-84 2021-22 2017-21 2012-14 2001-05 1930-33 1944-45 1941-43 1928-31 2010-12 1981-83, 84-86 1915-16 1937-40 1987-89 2002-05 2015-19 2011-14	Alamosa, Colo. Roanoke, Va. Raleigh, N.C. Greensboro, N.C. Staunton, Va. The Bronx, N.Y. Wilmington, N.C. Lahti, Finland Harrah, Minn. Reynoldsburg, Ohio Carrboro, N.C. West Palm Beach, Fla. Durham, N.C. St. Paul, Minn. Chapel Hill, N.C. Yonkers, N.Y. Dumfries, Va. Axton, Va. Princeton, N.C. Newark, N.J. Greensboro, N.C. Bloomington, Ind. Huntersville, N.C. Norfolk, Va.
Lutz, Loren Lynch, George Lynch, Peter Lynn, Clyde Ma, Kane Madden, Kevin Maddie, Bud Mahler, Carl Makkonen, Timo Manek, Brady Manley, Sterling Manor, James Manuel, Jackie Markham, Bill Markin, Walter Marks, Dan Marpet, Artie Marshall, Kendall Martin, Warren Massey, Moulton Mathes, Albert May, David May, Sean Maye, Luke McAdoo, James Michael McAdoo, Robert	1975-76 1989-93 1916-19 1994-96 2017-18 1985-86, 87-90 1950-54 1921-23 1981-84 2021-22 2017-21 2012-14 2001-05 1930-33 1944-45 1941-43 1928-31 2010-12 1981-83, 84-86 1915-16 1937-40 1987-89 2002-05 2015-19 2011-14	Alamosa, Colo. Roanoke, Va. Raleigh, N.C. Greensboro, N.C. Staunton, Va. The Bronx, N.Y. Wilmington, N.C. Lahti, Finland Harrah, Minn. Reynoldsburg, Ohio Carrboro, N.C. West Palm Beach, Fla. Durham, N.C. St. Paul, Minn. Chapel Hill, N.C. Yonkers, N.Y. Dumfries, Va. Axton, Va. Princeton, N.C. Bloomington, Ind. Huntersville, N.C. Norfolk, Va. Greensboro, N.C. Norfolk, Va. Greensboro, N.C.
Lutz, Loren Lynch, George Lynch, Peter Lynn, Clyde Ma, Kane Madden, Kevin Maddie, Bud Mahler, Carl Makkonen, Timo Manek, Brady Manley, Sterling Manor, James Manuel, Jackie Markham, Bill Markin, Walter Marka, Dan Marpet, Artie Marshall, Kendall Martin, Warren Massey, Moulton Mathes, Albert May, David May, Sean Maye, Luke McAdoo, James Michael McAdoo, Robert McAdoo, Ryan	1975-76 1989-93 1916-19 1994-96 2017-18 1985-86, 87-90 1950-54 1921-23 1981-84 2021-22 2017-21 2012-14 2001-05 1930-33 1944-45 1941-43 1928-31 2010-12 1981-83, 84-86 1915-16 1937-40 1987-89 2002-05 2015-19 2011-14 1971-72	Alamosa, Colo. Roanoke, Va. Raleigh, N.C. Greensboro, N.C. Staunton, Va. The Bronx, N.Y. Wilmington, N.C. Lahti, Finland Harrah, Minn. Reynoldsburg, Ohio Carrboro, N.C. West Palm Beach, Fla. Durham, N.C. St. Paul, Minn. Chapel Hill, N.C. Yonkers, N.Y. Dumfries, Va. Axton, Va. Princeton, N.C. Newark, N.J. Greensboro, N.C. Bloomington, Ind. Huntersville, N.C. Norfolk, Va. Greensboro, N.C. Boca Raton, Fla.
Marks, Dan Marpet, Artie Marshall, Kendall Martin, Warren Massey, Moulton Mathes, Albert May, David May, Sean Maye, Luke McAdoo, James Michael McAdoo, Robert McAdoo, Ryan McCabe, Gerry	1975-76 1989-93 1916-19 1994-96 2017-18 1985-86, 87-90 1950-54 1921-23 1981-84 2021-22 2017-21 2012-14 2001-05 1930-33 1944-45 1941-43 1928-31 2010-12 1981-83, 84-86 1915-16 1937-40 1987-89 2002-05 2015-19 2011-14 1971-72 2019- 1952-56	Alamosa, Colo. Roanoke, Va. Raleigh, N.C. Greensboro, N.C. Staunton, Va. The Bronx, N.Y. Wilmington, N.C. Lahti, Finland Harrah, Minn. Reynoldsburg, Ohio Carrboro, N.C. West Palm Beach, Fla. Durham, N.C. St. Paul, Minn. Chapel Hill, N.C. Yonkers, N.Y. Dumfries, Va. Axton, Va. Princeton, N.C. Bloomington, Ind. Huntersville, N.C. Norfolk, Va. Greensboro, N.C. Boca Raton, Fla. Bronx, N.Y.
Lutz, Loren Lynch, George Lynch, Peter Lynn, Clyde Ma, Kane Madden, Kevin Maddie, Bud Mahler, Carl Makkonen, Timo Manek, Brady Manley, Sterling Manor, James Manuel, Jackie Markham, Bill Markin, Walter Mars, Dan Marpet, Artie Marshall, Kendall Martin, Warren Massey, Moulton Mathes, Albert May, David May, Sean Maye, Luke McAdoo, James Michael McAdoo, Robert McAdoo, Ryan	1975-76 1989-93 1916-19 1994-96 2017-18 1985-86, 87-90 1950-54 1921-23 1981-84 2021-22 2017-21 2012-14 2001-05 1930-33 1944-45 1941-43 1928-31 2010-12 1981-83, 84-86 1915-16 1937-40 1987-89 2002-05 2015-19 2011-14 1971-72	Alamosa, Colo. Roanoke, Va. Raleigh, N.C. Greensboro, N.C. Staunton, Va. The Bronx, N.Y. Wilmington, N.C. Lahti, Finland Harrah, Minn. Reynoldsburg, Ohio Carrboro, N.C. West Palm Beach, Fla. Durham, N.C. St. Paul, Minn. Chapel Hill, N.C. Yonkers, N.Y. Dumfries, Va. Axton, Va. Princeton, N.C. Newark, N.J. Greensboro, N.C. Bloomington, Ind. Huntersville, N.C. Norfolk, Va. Greensboro, N.C. Boca Raton, Fla.



NAME	YEARS PLAYED	HOMETOWN
McCachren, Jim	1933-36	Charlotte, N.C.
McCachren, William	1936-37, 38-39	Charlotte, N.C.
McCants, Rashad	2002-05	Asheville, N.C.
McComb, Ken	1960-61	White Plains, N.Y.
McDonald, Leslie	2009-14	Memphis, Tenn.
McDonald, Monk	1920-24	Charlotte, N.C.
McDonald, Sam	1922-25	Charlotte, N.C.
McDuffie, Lewis "Mac"	1916-17	Columbus, Ga.
McInnis, Jeff	1993-96	Charlotte, N.C.
McKinney, Horace "Bones"	1945-46	Durham, N.C.
McKoy, Justin	2021-	Raleigh, N.C.
McKnight, Roy	1910-12	Chapel Hill, N.C.
McLamb, Phillip	2001-04	Charlotte, N.C.
McNairy, Charlie	1994-97	Kinston, N.C.
McSweeney, Bryan	1961-64	Hewlett, N.Y.
Meeks, Kennedy	2013-17	Charlotte, N.C.
Melendez, Orlando	1997-02	Juana Diaz, Puerto Rico
Mendler, Lew	1944-45	Charlotte, N.C.
Meroney, Dave "Red"	1936-37	Greensboro, N.C.
Miles, Hall	1945-47	Durham, N.C.
Miller, Bill	1947-48	Williamsburg, Ky.
Miller, Jonathan	2002-04	Burlington, N.C.
Miller, Larry	1965-68	Catasauqua, Pa.
Miller, Walker	2017-21	Greensboro, N.C.
Miller, Wes	2004-07	Charlotte, N.C.
Minor, William "Ike"	1931-33, 34-35	Charlotte, N.C.
Mirken, Mark	1964-67	Brooklyn, N.Y.
Mitchell, Norm	1947-49	Bloomington, Ind.
Mock, Bernie	1943-44	Booneville, N.C.
Moe, Doug	1958-61	Brooklyn, N.Y.
Moe, Donnie	1965-67	Brooklyn, N.Y.
Montross, Eric	1990-94	Indianapolis, Ind.
Moody, Patrick	2007-09	Asheville, N.C.
Moody, Wade	2012-14	Mount Airy, N.C.
Moore, James	1929-31	Trenton, N.C.
Moore, Jim	1963-64, 65-66	Wilmington, N.C.
Morris, Cliff	1983-85	Durham, N.C.
Morris, John	1917-21	Roxboro, N.C.
Morris, Worth	1925-28	Charlotte, N.C.
Morrison, Brian	2000-02	Redmond, Wash.
Morrison, Ian	1964-65	St. Petersburg, Fla.
Mullis, Clyde "Pete"	1935-38	Charlotte, N.C.
Murray, Robert	1920-21	Burlington, N.C.
	1931-32	
Myers, Bill	1931-32	Charlotte, N.C.
N = :	1040 40	0 5 0 :
Nagy, Fritz	1942-43	Cuyahoga Falls, Ohio
Nalle, Brodie	1931-33	Charlotte, N.C.
Nathan, Marx	1945-46, 47-48	Chapel Hill, N.C.
Ndiaye, Makhtar	1996-98	Dakar, Senegal
Neal, David	1994-96	Raleigh, N.C.
Nearman, Sherman "Nemo"	1946-50	Charleston, W.Va.
	1921-23, 25-26	Charlotte, N.C.
Neiman, Abe Neiman, David		Charlotte, N.C. Charlotte, N.C.
Neiman, Abe Neiman, David	1921-23, 25-26	Charlotte, N.C.
Neiman, Abe Neiman, David Nelson, Joe	1921-23, 25-26 1928-30	Charlotte, N.C. Charlotte, N.C. Daytona Beach, Fla.
Neiman, Abe Neiman, David Nelson, Joe Nelson, Melvin Newby, Terrence	1921-23, 25-26 1928-30 1940-41	Charlotte, N.C. Charlotte, N.C.

NAME Noel. David	YEARS PLAYED 2002-06	HOMETOWN Durham. N.C.
Norfolk, Ira	1944-46	Baltimore, Md.
Norwood, Michael	1985-87	Henderson, N.C.
Nyimicz, Dan	1946-49	Rahway, N.J.
D'Donnell, John	1971-74	New York, N.Y.
O'Han, Robbie	2019-20	Raleigh, N.C.
O'Koren, Mike	1976-80	Jersey City, N.J.
Okulaja, Ademola	1995-99	Berlin, Germany
Owens, Max	1997-2001	Macon, Ga.
Paige, Marcus	2012-16	Marion, Iowa
Paine, George	1940-43	Wynnewood, Pa.
Parker, John	1912-13	Bradenton, Fla.
Patterson, Fred	1915-16	Concord, N.C.
Patterson, Richard	1949-51	Pilot Mountain, N.C.
Paxton, Bob	1944-48	Spokane, Wash.
Penton, Dan	1922-24	Wilmington, N.C.
Pepper, Mike	1977-81	Vienna, Va.
Peppers, Julius	1999-2001	Bailey, N.C.
Perkins, Aubrey	1925-28	Greensboro, N.C.
Perkins, Sam	1980-84	Latham, N.Y.
Perry, Gales Perry, Curtis "Sis"	1939-40 1916-18, 21-22	Chapel Hill, N.C. Durham, N.C.
Pessar, Hank	1916-18, 21-22	New York, N.Y.
Petree, Terrence	2009-10	Winston-Salem, N.C.
Peters, Pete	1946-47	Wilson, N.C.
Peterson, Buzz	1981-85	Asheville, N.C.
Phelps, Derrick	1990-94	Pleasantville, N.Y.
Phillips, Bob	1950-53	Chapel Hill, N.C.
Phipps, John	1931-32	Fries, Va.
Pierce, Justin	2019-20	Glen Ellyn, III.
Pinson, Theo	2014-18	Greensboro, N.C.
Platek, Andrew	2017-21	Guilderland, N.Y.
Poole, Barney	1943-44	Gloster, Miss.
Poole, Jim	1943-44	Winston-Salem, N.C.
Poole, Jimmy	1922-25	Greensboro, N.C.
Poole, Grey	1957-60	Raleigh, N.C.
Popson, Dave	1983-87	Ashley, Pa.
Poteet, Yogi	1959-61, 62-63	Hendersonville, N.C.
Potts, Ramsey Pou, James	1935-37 1913-14	Memphis, Tenn. Raleigh, N.C.
Powell, Jack	1952-53	High Point, N.C.
Prevatte, Dick	1928-29	Fairmont, N.C.
Previs, Steve	1969-72	Bethel Park, Pa.
Price, Damien	2001-04	Greensboro, N.C.
Price, Henry "Red"	1926-29	Ellerbe, N.C.
Propst, Floyd	1951-52	Camp LeJeune, N.C.
Purser, Carr	1925-28	Charlotte, N.C.
Purser, John	1921-25	Charlotte, N.C.
Quigg, Joe	1955-57	Brooklyn, N.Y.
Race, George	1927-28, 29-30	Cincinnati, Ohio
Radovich, Tony	1952-57	Hoboken, N.J.
Ragan, Bill	1925-26	High Point, N.C.
Rainey, John	1935-36	Asheville, N.C.
Ramsey, Frank	1934-35	Danville, Va.
Ranson, Lucius	1912-13	Huntersville, N.C.
Ravenel, Sam	1917-18	Charleston, S.C.
Redding, Frank	1949-52	Asheboro, N.C.
Redmon, Herman	1912-13	Madison, N.C.
Reese, Brian	1990-94 1929-30	Bronx, N.Y. Winston-Salem, N.C.
Reid, Garrison Reid, J.R.	1929-30	Virginia Beach, Va.
Respess, Ray	1962-65	Pantego, N.C.
Rice, King	1987-91	Binghamton, N.Y.
Ritch, Marvin "Philly"	1910-11	Charlotte, N.C.
Robbins, Austin	1939-40	Rocky Mount, N.C.
Roberson, Foy	1937-40	Durham, N.C.
Robinson, Brandon	2016-20	Douglasville, Ga.
Robinson, Denzel	2012-14	Chapel Hill, N.C.
Robinson, Lynwood	1981-83	Mt. Olive, N.C.
Robinson, Will	2005-06	Chapel Hill, N.C.
Rödl, Henrik	1989-93	Heusenstamm, Germany
Rodman, Cam	1941-43, 46-47	Washington, N.C.
Rohlman, Aaron	2016-18	Gastonia, N.C.
Ronner, Terry	1963-64	Wilmington, N.C.
Roper, Gary	1984-85	Andrews, N.C.
Rose, Bob Rosemond, Ken	1939-42 1955-57	Smithfield, N.C. Hillsborough, N.C.
Rosemona, Ken Rosenbluth, Lennie	1955-57 1954-57	Bronx, N.Y.
Rourke, Bill	1918-21	Shallotte, N.C.
vounte, DIII		<u> </u>
Rozier, Clifford	1990-91	Bradenton, Fla.

NAME	YEARS PLAYED	HOMETOWN
Ruth, Earl Ryan, Fred "Rip"	1935-38 1946-49	Charlotte, N.C. Trenton, N.J.
rijani, riod imp	13.0.0	,
Salvadori, Kevin	1990-94	Pittsburgh, Pa. Brooklyn, N.Y.
Salz, Harvey Sanders, Byron	1957-60 2002-06	Gulfport, Miss.
Satterfield, Henry	1927-29	Durham, N.C.
Sawyer, Holmes	1918-19	Asheville, N.C.
Scholbe, Roger Schwarz, Ernie	1945-48 1950-53	Milwaukee, Wis. Philadelphia, Pa.
Scott, Charlie	1967-70	New York, N.Y.
Scott, Melvin	2001-05	Baltimore, Md.
Scruggs, Boyce	1915-16 1955-58	Rutherfordton, N.C. Draper, N.C.
Searcy, Roy Seixas, Vic	1942-43, 46-47	Philadelphia, Pa.
Severin, Paul	1938-41	Tarentum, Pa.
Seymore, Sasha	2014-15	New Bern, N.C.
Shaffer, Charlie Shaffer, Dean	1961-64 1980-81	Chapel Hill, N.C. Durham, N.C.
Shaffer, Lee	1957-60	Pittsburgh, Pa.
Sharpe, Bill	1926-27	Wilson, N.C.
Sharpe, Day'Ron Shaver, Tony	2020-21 1973-74	Greenville, N.C. High Point, N.C.
Shepard, Carlyle	1915-17, 19-21	Wilmington, N.C.
Sher, Phil	1929-30	Durham, N.C.
Shook, Bud	1941-42	Tarboro, N.C.
Shores, Tommy Shytle, Ed	1953-54 1940-42	Asheville, N.C. Hendersonville, N.C.
Sides, Bob	1924-27	Greensboro, N.C.
Simmons, Jackson	2011-15	Webster, N.C.
Slater, John Smith, Bill	1929-31 1951-52	New Bern, N.C. Bethel, N.C.
Smith, James	1973-74	Lantana, Fla.
Smith, Julian	1939-42	Farmville, N.C.
Smith, Junius Smith, Kenny	1910-12 1983-87	Charlotte, N.C. Queens, N.Y.
Smith, K.J.	2017-21	Calabasas, Calif.
Smith, Larry	1991-92	Smithfield, N.C.
Smith, Mike	1964-66	North Salem, Ind.
Smith, Ranzino Smith, Winslow	1984-88 1927-29, 30-31	Chapel Hill, N.C. Charlotte, N.C.
Smithwick, Jim	1963-66	Morehead City, N.C.
Snyder, Roy	1940-41	Natrona Heights, Pa.
Sprague, Pete Spurlock, Harold	1953-54 1944-46	Haverford, Pa. Bucyrus, Ohio
Stackhouse, Jerry	1993-95	Kinston, N.C.
Stahl, Ed	1972-75	Columbus, Ohio
Stallard, Sam Stanley, Ray	1943-44 1957-60	Gate City, Va. Brookyn, N.Y.
Stein, Lewis	1911-12	Wilmington, N.C.
Stephenson, Glen	1952-53	Erwin, N.C.
Stephenson, Travis	1991-93 2006-08	Angier, N.C.
Stepheson, Alex Stevenson, Buster	1943-44, 45-46	Los Angeles, Calif. Winston-Salem, N.C.
Stirnweiss, George "Snuffy"	1937-38	New York, N.Y.
Stoopack, Chester "Red"	1936-38	Brooklyn, N.Y.
Strickland, Dexter Styles, Dontrez	2009-13 2021-	Rahway, N.J. Kinston, N.C.
Suggs, Reid	1940-42	Thomasville, N.C.
Sullivan, Pat	1990-93, 94-95	Bogota, N.J.
Sullivan, Ryan Sutton, Ed	1995-97 1954-55	Bogota, N.J. Cullowhee, N.C.
Swartzberg, Fred	1954-55	High Point, N.C.
Tandy, George "Yank"	1913-16	Jacksonville, III.
Tanner, J.B. Tanner, Frank	2007-09 2012-13	Hendersonville, N.C. Charlotte, N.C.
Taylor, Bill	1962-63	Cary, N.C.
Taylor, Cooper	1951-52, 53-54	Raleigh, N.C.
Teague, Ed Tennent, Charles "Buzz"	1943-44 1916-18	Washington, D.C. Asheville, N.C.
Tennent, George "Raby"	1918-17	Asheville, N.C.
Terrell, Simon	1948-50	Warrenton, N.C.
Terry, Reyshawn	2003-07	Winston-Salem, N.C.
Thomas, Gene Thomas, Quentin	1946-47 2004-08	Oakland, Calif.
Thompson, Clive	1944-45	Washington, D.C.
Thompson, Deon	2006-10	Torrance, Calif.
Thorne, Charlie Thorne, Taylor	1948-51	Rocky Mount, N.C.
Thornton, Thomas	1942-43, 45-48 2009-10	Rocky Mount, N.C. Greensboro, N.C.
Tillett, Bill	1910-13	Charlotte, N.C.
Tokoto, J.P.	2012-15	Menomonee Falls, Wis.
Tsantes, John Turk, Irving	1948-50 1949-50	Wilmington, N.C. Brookyln, N.Y.
IMIN, IIVIIIS	13-73-30	200 Ayiii, N. I.

NAME	YEARS PLAYED	HOMETOWN
Turner, Bill Tuttle, Gerald	1927-28 1966-69	Winston-Salem, N.C. London, Ky.
Tuttle, Richard	1968-71	London, Ky.
Tyndall, Webb	1995-97	Kinston, N.C.
Jnderwood, Emmett	1925-26	Fayetteville, N.C.
/alentine, Keith	1975-76	Richmond, Va.
/anstory, Bill	1925-28	Fayetteville, N.C.
/ayda, Jerry	1952-56	Bayonnne, N.J.
/inroot, Richard	1961-63	Charlotte, N.C.
/irgil, John	1976-80	Elm City, N.C.
/oris, Bill	1944-45	Van Nuys, Calif.
Waddell, Charles	1972-74	Southern Pines, N.C.
Nagner, Edwin	1946-48	Hollis, N.Y.
Vakeley, William	1910-11	Orange, N.J.
Valker, Cliff	1953-54	Durham, N.C.
Vallace, Jack	1951-53	Elkins, W.Va.
Vallace, Rasheed	1993-95	Philadelphia, Pa.
Valsh, Donnie	1959-62	Riverdale, N.Y.
Valters, John	1930-31	Honking Minn
Walton, Kerwin	2020-	Hopkins, Minn.
Vard, Dick Vashington, Donald	1954-55 1972-73	Wilson, N.C.
vasnington, Donaid Vatkins, Jackson	2021-	Washington, D.C. Richmond, Va.
Vatkins, Jackson Vatkins, John	1926-27	Oxford, N.C.
Vatson, Bill	1938-40	Narberth, Pa.
Vatson, Bill Vatt, Lawrence	1938-40	Reidsville, N.C.
Vatt, Lawrence Vatts, Justin	2008-12	Durham, N.C.
Vear, David	2008-12	Huntington Beach, Calif.
Vear, Travis	2009-10	Huntington Beach, Calif.
Veathers, Virgil	1931-34	Shelby, N.C.
Vebb, Ricky	1967-69	Greenville, N.C.
Vebster, Latch	1934-36	Leaksville, N.C.
Veinstein, Harvey	1946-48	New York, N.Y.
Vells, Darius	1948-51	Roseboro, N.C.
Venstrom, Matt	1989-93	Katy, Texas
Vhite, Bill	1948-51	Camp Hill, Pa.
White, Coby	2018-19	Goldsboro, N.C.
White, Jim	1941-43, 45-47	Kannapolis, N.C.
White, Kenny	1999-2000	Chattanooga, Tenn.
White, Stilman	2011-12, 2014-17	Wilmington, N.C.
Whitehead, Gra	1967-68	Scotland Neck, N.C.
Wideman, Frank	1942-44	Washington, D.C.
Wiel, Randy	1975-79	Curacao, N.A.
Wiley, John	1927-28	Durham, N.C.
Wilkins, Thomas	2005-06	Cary, N.C.
Williams, Donald	1991-95	Garner, N.C.
Villiams, Jawad	2001-05	Cleveland, Ohio
Villiams, Kenny	2015-19	Midlothian, Va.
Villiams, Lloyd	1920-22	Charlotte, N.C.
Villiams, Marvin	2004-05	Bremerton, Wash.
Villiams, Scott Christopher	1986-90	Hacienda Heights, Calif.
Villiams, Scott Carmichael	1997-99	Lawrence, Kan.
Villiams, Shammond	1994-98	Greenville, S.C.
Vilson, Don	1941-42	Northbrook, III.
Vilson, Glenn	1925-26	Dallas, N.C.
Vinstead, Skippy	1951-54	Roxboro, N.C.
Volf, Jeff	1976-80	Kohler, Wisc.
Volf, Joe	1983-87	Kohler, Wisc.
Vood, Al	1977-81	Gray, Ga.
Vood, Billy	1942-43	Nashville, Tenn.
Vood, Surry	2005-08	Raleigh, N.C.
Voodall, Ches	1919-21	Charlotte, N.C.
Voods, Seventh	2016-19	Columbia, S.C.
Vooten, Jack	2007-09	Burlington, N.C.
Vorley, Dick	1937-39	Asheville, N.C.
Vorthy, James	1979-82	Gastonia, N.C.
Vright, Brandan	2006-07	Nashville, Tenn.
Vright, Hank	1935-37	Andrews, S.C.
Vright, T.B. Vuycik, Dennis	1921-22 1969-72	Greensboro, N.C. Ambridge, Pa.
rokley, John	1963-66	Mount Airy, N.C.
Yonakor, Rich	1976-80	Euclid, Ohio
oung, Bob	1954-57	New York, N.Y.
Zaiser, Eugene	1932-33	New York, N.Y.
Zaliagiris, Tom	1974-78	Livonia, Mich.
Zeller, Tyler	2008-12	Washington, Ind.
Zwikker, Serge	1993-97	Maassluis,

The Netherlands
The all-time roster is not a lettermen's list. It includes any player who appeared in at least one varsity game for UNC and newcomers on the 2021-22 roster.



STARTING LINEUPS (1957-2021)

YEAR	POINT GUARD TWO GUARD		SMALL FORWARD	POWER FORWARD	POST
2020-21	Caleb Love	Kerwin Walton	Leaky Black	Garrison Brooks	Armando Bacot
2019-20	Cole Anthony	Brandon Robinson	Leaky Black	Garrison Brooks	Armando Bacot
2018-19	Coby White	Kenny Williams	Cameron Johnson	Luke Maye	Garrison Brooks
2017-18	Joel Berry II	Kenny Williams	Theo Pinson	Cameron Johnson/Luke Maye	Luke Maye/Garrison Brooks
2016-17	Joel Berry II	Kenny Williams/Theo Pinson	Justin Jackson	Isaiah Hicks	Kennedy Meeks
2015-16	Joel Berry II	Marcus Paige	Justin Jackson	Isaiah Hicks	Kennedy Meeks
2014-15	Marcus Paige	Justin Jackson	J.P. Tokoto	Brice Johnson	Kennedy Meeks
2013-14	Marcus Paige/ Nate Britt	Leslie McDonald/ Marcus Paige	J.P. Tokoto	James Michael McAdoo	Kennedy Meeks/ Joel James
2012-13	Marcus Paige	Dexter Strickland	Reggie Bullock/	James Michael McAdoo/	Desmond Hubert/
			P.J. Hairston	Reggie Bullock	James Michael McAdoo
2011-12	Kendall Marshall	Reggie Bullock/ Dexter Strickland		John Henson	Tyler Zeller
2010-11	Kendall Marshall/ Larry Drew		Harrison Barnes	John Henson	Tyler Zeller
2009-10	Larry Drew II	Marcus Ginyard	Will Graves	Deon Thompson	Ed Davis/John Henson
2008-09	Ty Lawson	Wayne Ellington	Danny Green	Deon Thompson	Tyler Hansbrough
2007-08	Ty Lawson	Wayne Ellington	Marcus Ginyard	Deon Thompson	Tyler Hansbrough
2006-07	Ty Lawson	Wayne Ellington	Marcus Ginyard	Brandan Wright	Tyler Hansbrough
2005-06	Bobby Frasor	Wes Miller/ Marcus Ginyard	Reyshawn Terry	David Noel	Tyler Hansbrough
2004-05 2003-04	Raymond Felton	Jackie Manuel Melvin Scott	Rashad McCants Rashad McCants	Jawad Williams Jawad Williams	Sean May
2003-04	Raymond Felton Raymond Felton	Jackie Manuel	Rashad McCants	Jawad Williams	Sean May
2002-03	Raymond Fellon	Jackie Manuel	Rasilau McCants	Jawau Williams	David Noel/Byron Sanders/ Sean May
2001-02	Adam Boone/ Melvin Scott	Jackie Manuel/	Jason Capel	Will Johnson/ Jawad Williams	Kris Lang
2000-01	Ronald Curry	Joseph Forte	Jason Capel	Kris Lang	Brendan Haywood
1999-00	Ed Cota	Joseph Forte	Jason Capel	Kris Lang	Brendan Haywood
1998-99	Ed Cota	Jason Capel/ Max Owens	Ademola Okulaja	Kris Lang	Brendan Haywood
1997-98	Ed Cota/	Shammond Williams/	Vince Carter/	Ademola Okulaja/	Antawn Jamison/
	Shammond Williams	Vince Carter	Ademola Okulaja	Antawn Jamison/	Makhtar Ndiaye
1996-97	Shammond Williams	Vince Carter	Ademola Okulaja	Antawn Jamison	Serge Zwikker
1995-96	Jeff McInnis		Vince Carter/ Ademola Okulaja	Antawn Jamison	Serge Zwikker
1994-95	Jeff McInnis	Donald Williams	Dante Calabria	Jerry Stackhouse	Rasheed Wallace
1993-94	Derrick Phelps	Donald Williams/ Dante Calabria		Kevin Salvadori/ Rasheed Wallace	Eric Montross
1992-93 1991-92	Derrick Phelps	Henrik Rodl/ Donald Williams	Brian Reese Brian Reese/Henrik Rodl/	George Lynch	Eric Montross Eric Montross
1991-92	Derrick Phelps	Hubert Davis	Pat Sullivan	George Lynch	Eric Montross
1990-91	King Rice	Hubert Davis	Rick Fox	George Lynch	Pete Chilcutt
1989-90	King Rice	Rick Fox	Kevin Madden	Pete Chilcutt	Scott Williams
1988-89	Jeff Lebo/ King Rice	Steve Bucknall	Kevin Madden	Rick Fox/ J.R. Reid	Scott Williams
1987-88	Jeff Lebo	Kevin Madden/ Ranzino Smith	Steve Bucknall	J.R. Reid	Scott Williams
1986-87	Kenny Smith	Jeff Lebo	Dave Popson	J.R. Reid	Joe Wolf
1985-86	Kenny Smith	Steve Hale/ Jeff Lebo	Joe Wolf/Steve Hale	Dave Popson/Joe Wolf	Brad Daugherty
1984-85	Kenny Smith	Steve Hale	Buzz Peterson/Joe Wolf	Joe Wolf/ Dave Popson	Brad Daugherty
1983-84	Kenny Smith/ Steve Hale	Michael Jordan	Matt Doherty	Sam Perkins	Brad Daugherty
1982-83	Jim Braddock	Michael Jordan/ Buzz Peterson	Matt Doherty/Michsel Jordan	Sam Perkins /Matt Doherty	Brad Daugherty/Sam Perkins
1981-82	Jimmy Black	Michael Jordan	Matt Doherty	James Worthy	Sam Perkins
1980-81	Jimmy Black	Mike Pepper	Al Wood	James Worthy	Pete Budko/Sam Perkins
1979-80	Dave Colescott	Al Wood/ John Virgil	Mike O'Koren/Al Wood	James Worthy/Mike O'Koren	Jeff Wolf
1978-79	Dave Colescott	Dudley Bradley	Al Wood	Mike O'Koren	Jeff Wolf/Pete Budko
1977-78	Phil Ford	Tom Zaliagiris	Al Wood	Mike O'Koren	Rich Yonakor/Jeff Wolf
1976-77 1975-76	Phil Ford Phil Ford	John Kuester John Kuester	Walter Davis Walter Davis	Mike O'Koren Tommy LaGarde	Tommy LaGarde Mitch Kupchak
1974-75	Phil Ford	Brad Hoffman	Walter Davis	Tommy LaGarde	Mitch Kupchak
1973-74	Ray Harrison	Darrell Elston	John O'Donnell/ Walter Davis	Bobby Jones	Mitch Kupchak/ Ed Stahl
1972-73	George Karl	Darrell Elston	Donn Johnston	Bobby Jones	Ed Stahl
1971-72	George Karl		Bobby Jones/ Bill Chamberlain	Dennis Wuycik	Robert McAdoo
1970-71	George Karl	Steve Previs	Bill Chamberlain	Dennis Wuycik	Lee Dedmon
1969-70	Eddie Fogler		Bill Chamberlain/Charlie Scott	Dennis Wuycik	Lee Dedmon
1968-69	Eddie Fogler	Dick Grubar	Charlie Scott	Bill Bunting	Rusty Clark
1967-68	Dick Grubar	Charlie Scott	Larry Miller	Bill Bunting	Rusty Clark
1966-67	Dick Grubar	Bobby Lewis	Larry Miller	Bill Bunting	Rusty Clark
1965-66	John Yokley	Bobby Lewis	Larry Miller	Tom Gauntlett	Bob Bennett
1964-65	John Yokley/Bill Brown/	Bobby Lewis	Ray Respess	Tom Gauntlett	Billy Cunningham
1963-64	lan Morrison Mike Cooke	Charlie Shaffer	Ray Respess	Bob Bennett/ Bryan McSweeney	Billy Cunningham
1962-63	Larry Brown	Yogi Poteet	Charlie Shaffer	Ray Respess/ Bryan McSweeney	Billy Cunningham
1961-62	Larry Brown	Donnie Walsh	Jim Hudock	Jim Donohue	Bryan McSweeney
1960-61	Donnie Walsh	York Larese	Jim Hudock	Doug Moe	Dick Kepley
1959-60	Harvey Salz	York Larese	Lee Shaffer	Ray Stanley	Doug Moe/Hugh Donohue
1958-59	Harvey Salz	York Larese	Lee Shaffer	Doug Moe	Dick Kepley
1957-58	Tommy Kearns	Harvey Salz	Pete Brennan	Ray Stanley	Dick Kepley
1956-57	Tommy Kearns	Bob Cunningham	Pete Brennan	Lennie Rosenbluth	Joe Quigg
1955-56	Tony Radovich	Jerry Vayda	Pete Brennan	Lennie Rosenbluth	Joe Quigg

·	LINEUPS (CONT.)				
YEAR	GUARD	GUARD	FORWARD	FORWARD	CENTER
1954-55	Tony Radovich	Al Lifson	Jerry Vayda	Lennie Rosenbluth	Bob Young
1953-54	Skippy Winstead	Al Lifson	Jerry Vayda	Bud Maddie	Paul Likins
1952-53	Vince Grimaldi	Al Lifson	Jerry Vayda	Jack Wallace	Bud Maddie
1951-52	Vince Grimaldi	Al Lifson	Howard Deasy (G)	Jack Wallace	Paul Likins
950-51	Vince Grimaldi	Howard Deasy	Dick Patterson	Hugo Kappler	Bud Maddie
1949-50	Charlie Thorne	Howard Deasy	John Tsantes	Hugo Kappler	Nemo Nearman
1948-49	Rip Ryan	Dan Nyimicz	Coy Carson	Hugo Kappler	Nemo Nearman
947-48	Norm Kohler	Mervin Cole	Bob Paxton	Bill Miller	Nemo Nearman
946-47	Norm Kohler	Jim White	Jim Hamilton	Bob Paxton	Nemo Nearman
945-46	Jim White	Jim Jordan	Bob Paxton	Hook Dillon	Bones McKinney
944-45	Don Anderson	Dick Garvin	Jim Jordan	Hook Dillon	Bob Paxton
943-44	Buster Stevenson	Jack Fitch	Bernie Mock	Boyce Box	John Dewell
942-43	Ellis Freedman	Lewis Hayworth	Dick Hartley	Fritz Nagy	Jim White
941-42	Bobby Gersten	Reid Suggs	George Paine	Julian Smith	Bob Rose
940-41	Bobby Gersten	Jimmy Howard	Paul Severin	Bob Rose	George Glamack
939-40	Al Mathes	Jimmy Howard	Paul Severin	Ben Dilworth	George Glamack
938-39	Les Branson	Jimmy Howard	Paul Severin	Bill McCachren	George Glamack
937-38	Foy Grubb	Earl Ruth	Pete Mullis	Andy Bershak	Ben Dilworth
936-37	Ramsey Potts	Earl Ruth	Pete Mullis	Andy Bershak	Dave Meroney
935-36	Jim McCachren	Earl Ruth	Melvin Nelson	Andy Bershak	Latch Webster
934-35	Jim McCachren	Bucky Harris	Stuart Aitken	Melvin Nelson	Jason Glace
933-34	Jim McCachren	Dave McCachren	Stuart Aitken	Virgil Weathers	Jason Glace
932-33	Dave McCachren	Stuart Aitken	Virgil Weathers	Wilmer Hines	George Brandt
931-32	Dave McCachren	Tom Aexander	Virgil Weathers	Wilmer Hines	Paul Edwards
930-31	Tom Aexander	Artie Marpet	Jimmy Moore	Paul Edwards	Sandy Dameron
929-30	Billy Brown	Artie Marpet	Dave Neiman	Sandy Dameron	Puny Harper
928-29	Billy Brown	Artie Marpet	Rufus Hackney	Henry Satterfield	Puny Harper
927-28	Pinky Morris	Bill Dodderer	Rufus Hackney	Bill Vanstory	Carr Purser
926-27	Bunn Hackney	Worth Morris	Rufus Hackney	Bill Vanstory	Red Price
925-26	Bunn Hackney	Billy Devin	Jack Cobb	Bill Dodderer	Artie Newcombe
924-25	Billy Devin	John Purser	Sam McDonald (G)	Jack Cobb	Bill Dodderer
923-24	Monk McDonald	Winton Green	Jack Cobb	Cart Carmichael	Bill Dodderer
922-23	Monk McDonald	Carl Mahler	Sam McDonald	Winton Green	Cart Carmichael
921-22	Monk McDonald	Billy Carmichael	Winton Green	Sis Perry	Cart Carmichael
920-21	Monk McDonald	Howard Hanby	Carlyle Shepard	Cart Carmichael	Bailey Lipfert
919-20	John Morris	Jay Douglass	Carlyle Shepard	Billy Carmichael	Bailey Lipfert
918-19	John Morris	Rennie Cuthberton	Peter Lynch	Billy Carmichael	Bailey Lipfert
917-18	Charles Tennent	Rennie Cuthberton	Peter Lynch	Billy Carmichael	Bailey Lipfert
916-17	Charles Tennent	George Tennent	Caryle Shepard	Lewis McDuffie	Elliott Grandin
915-16	Preston Andrews	George Tennent	John Johnson	Meb Long	George Tandy
914-15	Preston Andrews	Raby Tennent	John Johnson	Meb Long	George Tandy
913-14	Lenoir Chambers	Raby Tennent	Carey Dowd	Meb Long	George Tandy
1912-13	Herman Redmon	Lenoir Chambers	Will Tillett	Meb Long	George Carrington
1911-12	Roy Erwin	Lenoir Chambers	Will Tillett	Junius Smith	George Carrington
1910-11	Cyrus Long	John Hanes	Will Tillett	Junius Smith	Marvin Ritch

Notes

This list comprises the most often-used starting lineups or in some cases a lineup where a player replaced an injured starter for a significant period of time or where a player (i.e. Rasheed Wallace in 1993-94) became a starter late in the season and started in the post-season.

In 1997-98, Carolina rotated six players in the starting lineup throughout the season.

Starters from 1911-56 researched and compiled by Ron Smith.



JERSEY NUMBERS

0

Jesse Holley, Joel James, Nate Britt, Seventh Woods, **Anthony Harris**

00

Eric Montross^, Brendan Haywood^

1

Melvin Scott, Marcus Ginyard, Dexter Strickland, Theo Pinson, Leaky Black

2

Raymond Felton^, Wayne Ellington, Marc Campbell, Leslie McDonald, Joel Berry II^, Coby White, Cole Anthony, **Caleb Love**

3

John Rainey, Jimmy Howard, Soc Creitcos, Don Wilson, Herbert Porter, Clive Thompson, Taylor Thorne, Charlie Thorne, Irving Turk, Jeff Denny, Pat Sullivan, Shammond Williams, Vasco Evtimov, Brian Morrison, Reyshawn Terry, Daniel Bolick, Wade Moody, Kennedy Meeks, Andrew Platek, **Dontrez Styles**

4

Jim McCachren, Foy Grubb, Pete Mullis, Bill Watson, Wray Lewis, Dan Marks, Lewis Hayworth, Vic Seixas, Buster Stevenson, Bob Paxton, Bill White, Charlie Thorne, Lynwood Robinson, James Daye, Kenny Harris, Larry Davis, David Neal, Makhtar Ndiaye, Scott Williams, Brooks Foster, Bobby Frasor, Luke Davis, Isaiah Hicks, Brandon Robinson, **R.J. Davis**

5

Stuart Aiken, Crowell Little, Foy Roberson, Julian Smith, Ed Antolini, Lew Hayworth, George Paine, Don Anderson, Ira Norfolk, Larry James, Vic Seixas, Dan Nyimicz, Marion Godwin, Richard Patterson, Henrik Rödl, Jeff McInnis, Ed Cota, Jackie Manuel, Ty Lawson^, Dexter Strickland, Kendall Marshall, Marcus Paige, Tony Bradley, Jalek Felton, Nassir Little, **Armando Bacot**

6

Earle Beale, Pete Mullis, Foy Grubb, Julian Smith, Ed Shytle, Dick Hartley, Walter Markin, Marx Nathan, Buster Stevenson, Hal Ferraro

7

Dave McCachren, Jim McCachren, Earl Ruth, Bobby Gersten, Edgar Lougee, P.A. Lee, Jim White, Don Anderson, Mervin Cole, Simon Terrell

8

Ike Manor, Earl Ruth, Bill McCachren, Bob Rose, Barney Poole, Jim Jordan^, Jim Hamilton, Rip Ryan, Richard Patterson

9

Bucky Harris, Hank Wright, Dick Worley, Chuck Harnden, Ellis Freedman, Jim Hayworth, Lew Hayworth, Fred Bauer, Norm Mitchell

10 (retired)

Paul Kaveny, Chester Stoopack, George Paine, Bobby Gersten, Cam Rodman, Clyde King, Roger Scholbe, Darius Wells, Lennie Rosenbluth* - 11

Morrie Long, Geiorge Stirnweiss, Paul Severin, Lewis Hayworth, Dick Garvin, Jim White, Harvey Weinstein, John Tsantes, Richard Patterson, Wayne Harpold, Charles Ellenwood, Ken Rosemond, John Crotty, Larry Brown^, Ray Hassell, Gerald Tuttle, John Austin, Tony Shaver, Keith Valentine, Mike Pepper, Rodney Hyatt, Scott Cherry, Michael Brooker, Quentin Thomas, Larry Drew II, Stilman White, Brice Johnson, Shea Rush, Day'Ron Sharpe, **D'Marco Dunn**

12 (retired)

Melvin Nelson, Ramsey Potts, Al Mathes, George McCachren, Vincent DiLorenzo, Coy Carson, Hal Ferraro, Al Lifson, Lee Shaffer^, Harry Jones, Ray Respess, Jim Frye, Richard Tuttle, Ray Hite, Phil Ford*

13

Virgil Weathers, Frank Cuneo, Ed Shytle, Ellis Freedman, Bernie Mock, John Dillon^, Benton Bennett, Bill White, Vince Grimaldi, Ian Morrison, Dick Grubar, Steve Previs, Brad Hoffman, Ademola Okulaja, Neil Fingleton, Will Graves, Van Hatchell, J.P. Tokoto, Kanler Coker, Cameron Johnson, Jeremiah Francis, Walker Kessler, **Dawson Garcia**

14

Ben Blood, Ramsey Potts, Woody Holland, Guy Byerly, George Paine, Hugo Kappler, Simon Terrell, Skippy Winstead, Dave Hanners, Derek McAllister, Jeff Lebo, Derrick Phelps, Ryan Sullivan, Jonathan Holmes, Danny Green, Terrence Petree, Desmond Hubert, Brandon Robinson, Kane Ma, **Puff Johnson**

15

Frank Ramsey, Andy Bershak, Hank Feimster, Reid Suggs, Bob Altemose, Boyce Box, Bill Voris, Jack Fitch, Bones McKinney, Hank Lebed, Hugo Kappler, Bill Smith, Vince Grimaldi, Willis Henderson, John Kuester, Brian Ellerby, Courtney Dupree, Jason Burgess, Shammond Williams, Vince Carter^, Kenny White, Damien Price, Charlie Everett, Dewey Burke, J.B. Tanner, Leslie McDonald, Stewart Cooper, P.J. Hairston, Garrison Brooks, **Rob Landry**

16

Jason Glace, Tony Cernugle, Les Branson, Bob Rose, Reid Suggs, Ed Shytle, Dan Marks, Michael Fisher, Norman Kohler

17

Latch Webster, Watts Carr, Dick Donnan, Joe Nelson, Don Wilson, Reid Suggs, Fritz Nagy, Manny Alvarez, Ed Wagner, Miles Hall, Irving Turk, Bill White

18

Dave "Red" Meroney, Ben Dilworth, Bob Rose, Jim White, Jack Fitch, Nemo Nearman, Norman Kohler, Bill Wood, Harold Spurlock 19

Pete Boone, Hank Pessar, Cam Rodman, John Dewell, Norman Kohler, Bob Shuford, Bill Allen, Marx Nathan, Fred Swartzberg

20 (retired)

George Glamack*, Dan Marks, Frank Wideman, Lester Hughes, Dan Nyimicz, Hal Ferraro, Frank Redding, Ike Neeley, Cooper Taylor, Paul Anisko, Gene Glancy, Bob Young, Wallace Graham, Donnie Walsh, Peppy Callahan, John Yokley, Eddie Fogler, Bill Chambers, Ray Harrison, David Colescott, Cliff Morris, Steve Bucknall

21

Dave Bowman, Bill Locke, Wray Lewis, John Fields, Rip Ryan, Bill Miller, Howard Deasy, Jerry Vayda, Al Lifson, Mitch Kupchak^, Jimmy Black, Michael Norwood, King Rice, Donald Williams^, Terrence Newby, Jawad Williams, Deon Thompson, Jackson Simmons, Seventh Woods, Sterling Manley

22

Junie Bailey, Terry Holmes, Leonard Guyes, Benton Bennett, Paul Likins, Edward Sutton, Roy Searcy, York Larese^, Mike Cooke, Bobby Lewis^, Jim Delany, George Karl, Dudley Bradley, Buzz Peterson, Kevin Madden, Pearce Landry, Webb Tyndall, Scott Williams, Ronald Curry, Justin Bohlander, Wes Miller, Wayne Ellington^, David Dupont, Frank Tanner, Isaiah Hicks, Walker Miller, Justin McKoy

23 (retired)

Albert Carr, John Tsantes, Bud Maddie, Skippy Winstead, Buddy Clarke, Jimmy Guill, Ged Doughton, Michael Jordan*

24

Bob Altemose, Ernie Schwarz, Walter Davis^, Jim Braddock, Joe Wolf, Doug Elstun, Dante Calabria, Max Owens, Jesse Holley, Marvin Williams, Surry Wood, Justin Watts, Sasha Seymore, Kenny Williams, **Kerwin Walker**

25

Jippy Carter, Albert Long, James Smith, Donnie Smith, Randy Wiel, Steve Hale, Jason Capel, Damion Grant, Justin Knox, J.P. Tokoto, Justin Coleman, Aaron Rohlman, Caleb Ellis, **Creighton Lebo**

30

Darius Wells, Jack Wallace, Cliff Walker, Bill Hathaway, Ray Stanley, Dieter Krause, Jim Moore, Mike Iannarella, Greg Campbell, Al Armour, Dale Gipple, John O'Donnell, Woody Coley, Al Wood^, Kenny Smith^, Rasheed Wallace^, Phillip McLamb, Will Robinson, Jack Wooten, Thomas Thornton, Patrick Crouch, James Manor, Stilman White, K.J. Smith, Jackson Watkins

32

Leonard Guyes, Frank Redding, Bob Phillips, Gerry McCabe, Bob Cunningham, Lou Brown, Peppy Callahan, Billy Cunningham^, Mark Mirken, Dave Chadwick, Darrell Elston, Tom Zaliagiris, Eric Kenny, John Brownlee, Pete Chilcutt, Orlando Melendez, Rashad McCants^, Alex Stepheson, Ed Davis, D.J. Johnston, Luke Maye, Justin Pierce

33 (retired)

Nemo Nearman, Bob Phillips, Jack Powell, Gerry McCabe, Danny Lotz, Jim Hudock, Bill Brown, Charlie Scott^, Roger Jamison, Dean Shaffer, Ranzino Smith, Kevin Salvadori, Antawn Jamison*

34

Frank Redding, Bill Ellington, Frank Goodwin, John Dittmar, Paul Anisko, Dick Kepley, Richard Vinroot, Bruce Bowers, Charles Hassell, Terry Ronner, Pud Hassell, Jim Moore, Jim Bostick, Don Eggleston, Bobby Jones^, Pete Budko, J.R. Reid^, George Lynch^, Charlie McNairy, David Noel, Brandan Wright, David Wear, Stewart Cooper, Denzel Robinson, Toby Egbuna, Robbie O'Han, **Duwe Farris**

35

Cooper Taylor, Pete Brennan^, Doug Moe^, Charlie Burns, Bill Galantai, Ralph Fletcher, Lee Dedmon, Robert McAdoo^, Charles Waddell, Dave Popson, Joe Jenkins, Travis Stephenson, Brad Frederick, Jim Everett, C.J. Hooker, Patrick Moody, James Gallagher, Reggie Bullock, **Ryan McAdoo**

40

Dick Kocornik, Tommy Kearns^, Yogi Poteet, Bill Harrison, Earl Johnson, Donnie Moe, Ricky Webb, Bill Chambers, Donn Johnston, Bruce Buckley, Gary Roper, Hubert Davis, Ed Geth, Joseph Forte^, Mike Copeland, Harrison Barnes^

41

Paul Likins, Joe Quigg, Jim Donohue, Terry Ronner, Jim Smithwick, Joe Brown, Mike Earey, John Cox, Geff Crompton, Sam Perkins^, Byron Sanders

42

Hal Bowden, Bud Maddie, Walter Green, Hilliard Green, Harvey Salz, Marty Conlon, Charlie Shaffer, Tom Gauntlett, Gra Whitehead, Kim Huband, Bill Chambers, Jeff Wolf, Brad Daugherty^, Scott Williams, Jerry Stackhouse^, Kris Lang, Sean May^, Joel James, Brandon Huffman

43

Jerry Vayda, Stan Groll, Grey Poole, Art Katz, Mike Smith, Dickson Gribble, Rusty Clark, Craig Corson, Ed Stahl, John Virgil, Jeb Barlow, Curtis Hunter, Larry Smith, Matt Laczkowski, Joe Everett, Travis Wear, James Michael McAdoo, Spenser Dalton

44

Tony Radovich, Mike Steppe, Bryan McSweeney, Mark Mirken, Larry Miller^, Dennis Wuycik^, Donald Washington, Eric Harry, Matt Doherty, Rick Fox, Clyde Lynn, Will Johnson, Tyler Zeller^, Justin Jackson^

45

Grey Poole, Tommy LaGarde^, Chris Brust, Marty Hensley, Clifford Rozier, Serge Zwikker, Julius Peppers, Jesse Holley, Stilman White, **Brady Manek**

50 (retired)

Rich Yonakor, Cecil Exum, Bill Akins, Octavus Barnes, Brian Bersticker, Tyler Hansbrough*

5

Timo Makkonen

52 (retired)

James Worthy*

54

Steve Krafcisin, Warren Martin, John Greene, Vasco Evtimov

55

Matt Wenstrom, Wade Moody, Christian Keeling

* player for whom the number is retired ^ player for whom the number is honored

RETIRED NUMBERS

- 10 Lennie Rosenbluth
- 12 Phil Ford
- 20 George Glamack
- 23 Michael Jordan
- 33 Antawn Jamison
- 50 Tyler Hansbrough
- 52 James Worthy

FIRST-GAME STARTERS (since 1972-73)

The following Carolina players started their first game as freshmen:

Name	Season
Phil Ford	1974-75
Mike O'Koren	1976-77
James Worthy	1979-80
Michael Jordan	1981-82
Kenny Smith	1983-84
J.R. Reid	1986-87
Pete Chilcutt	1987-88
Rick Fox	1987-88
Vince Carter	1995-96
Antawn Jamison	1995-96
Ed Cota	1996-97
Brendan Haywood	1997-98
Jason Capel	1998-99
Kris Lang	1998-99
Joseph Forte	1999-00
Adam Boone	2000-01
Jawad Williams	2001-02
Raymond Felton	2002-03
Sean May	2002-03
Rashad McCants	2002-03
Quentin Thomas	2004-05
Bobby Frasor	2005-06
Marcus Ginyard	2005-06
Tyler Hansbrough	2005-06
Wayne Ellington	2006-07
Brandan Wright	2006-07
Tyler Zeller	2008-09
Harrison Barnes	2010-11
Marcus Paige	2012-13
Nate Britt	2013-14
Justin Jackson	2014-15
Theo Pinson	2014-15
Garrison Brooks	2017-18
Jalek Felton	2017-18
Coby White	2018-19
Cole Anthony	2019-20
Armando Bacot	2019-20
RJ Davis	2020-21
Caleb Love	2020-21

FOUR-YEAR STARTERS

Name	Seasons
Meb Long	1912-16
Bailey Lipfert	1917-21
Cart Carmichael	1920-24
Monk McDonald	1920-24
Bill Dodderer	1923-26, 1927-28
Nemo Nearman	1946-50
Walter Davis	1973-77
Phil Ford	1974-78
Mike O'Koren	1976-80
Sam Perkins	1980-84
Brad Daugherty	1982-86
Kenny Smith	1983-87
Jeff Lebo	1985-89
Ademola Okulaja	1995-99
Jason Capel	1998-2002
Kris Lang	1998-2002
Tyler Hansbrough	2005-09
Marcus Paige	2012-16
Kennedy Meeks	2013-17
Garrison Brooks	2017-21



BIRTHDAYS

	JANUARY			MARCH			MAY	
	Name	Year	1	Donnie Walsh	1941	1	Jalek Felton	1998
1	Max Owens	1978	3	Cameron Johnson	1996		Patrick Crouch	1990
	Willis Henderson	1934		Eric Hoots	1981	2	J.B. Tanner	1987
	Bones McKinney	1919		Jim Delany	1948	6	Jim Hayworth	1923
4	James Michael McAdoo	1993	4	Henrik Rödl	1969	8	Marcus Ginyard	1987
	Jim Bostick	1947		Pud Hassell	1943	10	Charles Burns	1940
6	James Manor	1992	5	Larry Drew II	1990	12	Lynwood Robinson	1963
7	Justin McKoy	2001	6	Armando Bacot	2000		George Karl	1951
8	Tony Bradley	1998		Brad Hoffman	1953	15	Cole Anthony	2000
	Jesse Holley	1984		Vince Grimaldi	1935	4-	Will Graves	1988
11	John "Hook" Dillon	1924	7	Luke Maye	1997	17	Hubert Davis	1970
11	Chris Brust	1960	8	Don Eggleston	1949 1965		Dave Popson	1964 1963
	Eric Henry Mike Cooke	1956 1942	14	Kenny Smith Dave Hanners	1954	10	Buzz Peterson Dick Kocornik	1963
12	Jackson Simmons	1993	14	Donnie Moe	1945	19		1976
13	Nate Britt	1994		Jim Hudock	1940	22	David May	1967
15	Justin Knox	1989		Harry Jones	1939	24	Mitch Kupchak	1954
	Nat Cartmell	1883	16	-	1991	25	Kim Huband	1950
14	Mark Mirken	1945	-	Ed Sutton	1935	26	Jeremiah Francis	2000
17	Tyler Zeller	1990	17		1966		Jim Jordan	1925
18	Damion Grant	1982		Bruce Buckley	1955	28	Ronald Curry	1979
	Julius Peppers	1980		Dale Gripple	1949		Bruce Bowers	1941
19	Jason Capel	1980	19	Dudley Bradley	1957	30	Harrison Barnes	1992
22	Joel James	1994	20	Denzel Robinson	1991		Vasco Evtimov	1977
	Lennie Rosenbluth	1933		Matt Laczkowski	1978	31	Caleb Ellis	1997
24	Van Hatchell	1989		James Daye	1964			
26	Vince Carter	1977		Bobby Lewis	1945		JUNE	
27	Joe Jenkins	1966	21	•	1968	1	Christian Keeling	1998
28	Wes Miller	1983		Craig Corson	1949		Jim Braddock	1961
	Cliff Morris	1963	23	Joseph Forte	1981		Bill Brown	1943
00	Tony Shaver	1954	25	Mike Copeland	1986	2	Jack Wooten	1987
29		1953	27	Ray Harrison	1953 1972	3	Al Wood	1958 1957
31	Jim Moore Jr. Dick Worley	1945 1916	27	Larry Smith Justin Jackson	1995	3	Loren Lutz Billy Cunningham	1943
31	Dick Worley	1910	20	Earl Johnson	1943	5	Ed Davis	1989
	FEBRUARY		29	Jackie Manuel	1983		Ray Hite	1952
3	Melvin Scott	1982		Donn Johnston	1951	6	Aaron Rohlman	1996
	Steve Hale	1964		Dennis Wuycik	1950		Harvey Salz	1937
	John Virgil	1958		Danny Lotz	1937	7	George Glamack	1919
4	Leslie McDonald	1991	31	Jonathan Holmes	1980	10	John Greene	1968
	Pete Budko	1960		J.R. Reid	1968		Marty Hensley	1967
5	Kennedy Meeks	1995				11	Stewart Cooper	1989
	Michael Norwood	1965		APRIL	1005		Dickson Gribble	1946
6	John Kuester	1955	1	Joel Berry II	1995	10	Ray Hassell	1944
9	Mike O'Koren Phil Ford	1958 1956		Jerod Haase Warren Martin	1974 1963	12	Antawn Jamison David Neal	1976 1976
9	Steve Previs	1950	2	Brandon Huffman	1998		Eddie Fogler	1948
10	Tommy LaGarde	1955	_	Randy Wiel	1951	14		1999
10	Billy Chambers	1950	4	Sean May	1984		Brian Bersticker	1979
11		2000	-	Larry Miller	1946		Sam Perkins	1961
13	Ged Doughton	1957	5	Shammond Williams	1975		Jim Frye	1946
14	Orlando Melendez	1979	7	Reyshawn Terry	1984	16	Gra Whitehead	1948
16	Coby White	2000		Jim Everett	1979	18	Marty Hensley	1967
17	Michael Jordan	1963	8	Andrew Platek	1998	19	Marvin Williams	1986
18	Scott Cherry	1971	9	Luke Davis	1991	21	Nemo Nearman	1926
	Charles Waddell	1953		Brooks Foster	1986	22	Danny Green	1987
19	Jawad Williams	1983	10	Will Robinson	1984	25	Timo Makkonen	1961
23	5	1956	12	Doug Wojcik	1964	26	Dontrez Styles	2002
24	Donald Williams	1973	14	Bryan McSweeney	1942		K.J. Smith	1996
25	Matt Doherty Ray Respess	1962 1943	15	Richard Vinroot Scott Carmichael Williams	1941 1977	27	Raymond Felton Brice Johnson	1984 1994
27		1943	21	Randy Wiel	1977	28		1954
۷ ـ	James Worthy	1961	22	Donald Washington	1952	20	Frank Goodwin	1934
28	D'Marco Dunn	2003		Bob Cunningham	1936	29	Garrison Brooks	1999
	Quentin Thomas	1986	23	Rusty Clark	1947	30	Eric Kenny	1959
	Bob Bennett	1944	27	Donald Washington	1952		,	
	Dean Smith	1931	28	Serge Zwikker	1973			
			30	Ryan McAdoo	1999			
				Kanler Coker	1993			
			1			1		


	ши	1		SEDTEMPED (cont.)	1	NOVEMBED (cont.)	
1	JULY Justin Watts	1990	14	SEPTEMBER (cont.) Pete Chilcutt	1968	NOVEMBER (cont.) 13 Albert Long 1	931
2	Brian Reese	1971	1-7	Lee Dedmon	1948	S .	992
4	Geff Crompton	1955		Larry Brown	1940	,	987
6	Anthony Harris	2000	15	J.P. Tokoto	1993	9	939
	Justin Pierce	1998	16	Deon Thompson	1988		996
	Dean Shaffer	1961		Dick Hartley	1922	19 Brad Frederick 1	976
7	C.J. Hooker	1983	17	Rasheed Wallace	1974	20 Jimmy Black 1	960
9	David Chadwick	1949	20	Dawson Garcia	2001	21 Terrence Newby 1	.977
10	Ademola Okulaja	1975	21	David Wear	1990	C.B. McGrath 1	.975
14	Webb Tyndall	1975		Travis Wear	1990	,	.983
15	Desmond Hubert	1992		Ryan Sullivan	1976		.969
16	Marc Campbell	1986		Ron Gauntlett	1945		.979
1.0	John Brownlee	1963	00	Doug Moe	1938	29 Wayne Ellington 1	.987
18	York Larese	1938		Frank Tanner	1990	DECEMBED	
19	Cooper Taylor	1931 1987	23	Clyde Lynn Eric Montross	1974 1971	DECEMBER 2 Bill Akins 1	.967
21 23	Phillip McLamb Damien Price	1982		Pete Brennan	1971		.965
24	Isaiah Hicks	1994	24	Bob MacKinnon	1960		.905
27	Rick Fox	1969	25	Rashad McCants	1984		979
	Thomas Thornton	1987	23	Bob McAdoo	1951		973
	Keith Valentine	1957		Bob Young	1935	-	968
25	Brian Morrison	1982	26	Gerald Tuttle	1946	8	971
26	Walker Kessler	2001	27	Caleb Love	2001		948
	Dick Grubar	1947		Jim Smithwick	1944	Dick Donnan 1	923
27	Stilman White	1992				16 David Dupont 1	.989
	Bill Guthridge	1937		OCTOBER		Bill Chamberlain 1	949
	Kenny Harris	1971	1	Dexter Strickland	1990	17 Jeff Denny 1	.967
31	Derrick Phelps	1972	2	Terrence Petree	1987		.964
			3	Justin Bohlander	1984		.929
	AUGUST			Charlie McNairy	1974	9	.998
1	Ranzino Smith	1966	_	Rich Yonakor	1958	0	.980
	Woody Coley	1955	5	Brandan Wright	1987		.951
2	Roy Williams	1950	_	Jeff Lebo	1966		.941
3	Jason Burgess Buddy Clark	1970 1935	6	Larry Davis Tommy Kearns	1973 1936		.997 .967
4	Rob Landry	2000	8	Doug Elstun	1968	, ,	.907
4	lan Morrison	1945	0	Mickey Bell	1953		.962
O	Mike Smith	1939	9	Bill B. Chambers	1953		947
7	Seventh Woods	1998	10	Richard Tuttle	1948		951
,	Alex Stepheson	1987	11	Donovan "Puff" Johnson	2000		990
	Cecil Exum	1962	14	Dieter Krause	1940		970
	Greg Campbell	1946	18	Jonathan Miller	1981		
12	Ed Geth	1974		Will Johnson	1980	This is not a complete list.	
15	Darrell Elston	1952	19	Brad Daugherty	1965	Please submit corrections or additions	
	Bill Harrison	1943		Charlie Thorne	1927	to stevekirschner@unc.edu.	
16	Walker Miller	1997	20	Kerwin Walton	2001		
	Adam Boone	1981	21	RJ Davis	2001		
	Dave Colescott	1957	22	Jeff McInnis	1974		
19		1991	25	DJ Johnston	1988		
26	Bill Bunting	1947	0.7	Art Katz	1942		
20	Bobby Gersten	1920	27	Pearce Landry	1972		
30	Fred Quartlebaum	1967	28	Jackson Watkins Michael Brooker	2000 1977		
	SEPTEMBER		20	Patrick Moody	1977		
1	Duwe Farris	2000	23	Thomas Wilkins	1983		
2	Mike Pepper	1958		Steve Robinson	1957		
_	Yogi Poteet	1940	30		1915		
3	George Lynch	1970	31		1986		
	Kevin Madden	1966		Clifford Rozier	1972		
	Jeff Wolf	1958		Joe Brown	1946		
4	Brady Manek	1998					
6	Wade Moody	1991		NOVEMBER			
8	Creighton Lebo	2001	1	Octavus Barnes	1974		
_	Byron Sanders	1983	2	Spenser Dalton	1993		
9	Jeb Barlow	1960	_	Surry Wood	1984		
	Mike Pepper	1958	3	Ty Lawson	1987		
1.0	Walter Davis	1954	4	Tyler Hansbrough	1985		
	Curtis Hunter	1963	4	Matt Wenstrom	1970		
11	Justin Coleman	1994	5	Theo Pinson	1995		
10	Marcus Paige	1993	6	Jerry Stackhouse	1974		
12	Bill Galantai Ralph Fletcher	1941 1946	6 8	Day'Ron Sharpe Dante Calabria	2001 1973		
13	Naipii Fietchei	1940	0	Frank McGuire	1973		
			9	Bill McCachren	1914		
		ļ	J	Diff Wicodofffor	1010		



ALL-TIME SCORES

1910-11	F11 Wake Forest A L 25-30	F28 Charlotte YMCA A W 51-46
Record: 7-4 (H: 6-1, A: 1-3)	F13 Guilford RAL W 45-27	M1 Davidson A W 40-12
Coach: Nat Cartmell	F15 Roanoke (Salem, Va.) A W 18-17	M3 Camp Jackson (Columbia, S.C.) A W 37-30
	F16 Washington & Lee A L 22-29	M15 NC A&E (NC State) A L 29-39
J27 Virginia Christian (Lynchburg) H W 42-21	F17 VMI A L 24-28	
F1 Durham YMCA H W 60-18	F18 Virginia A L 26-43	1919-20
F3 Wake Forest H W 31-28	F19 Staunton Military Academy A W 28-16	Record: 8-9 (H: 5-1, A: 3-7, N: 0-1)
F8 Davidson H W 27-25	F20 Lynchburg YMCA A L 20-63	Coach: Fred Boye
F15 Charlotte YMCA H W 42-28	F27 Elon A L 15-19	D10 D 1 VM04
F18 Wake Forest A L 16-38 F21 Tennessee H W 40-21	1015 10	D10 Durham YMCA H W 40-30 D13 Leaksville YMCA H W 35-22
	1915-16	D13 Leaksville YMCA H W 35-22 J10 Durham YMCA A L (OT) 30-34
F24 Virginia H L 15-18 F27 Virginia Christian (Lynchburg,) A L 31-33	Record: 12-6 (H: 5-1, A: 6-3, N: 1-2) Coach: Charles Doak	J15 Guilford A W 50-23
F28 Woodberry Forest (Orange, Va.) A W 23-11	Coach: Charles Doak	J16 Davidson A L 20-31
M1 Virginia A L 16-24	D15 Durham YMCA H L 16-26	J17 Charlotte YMCA A L 32-40
WII VIIgilia A L 10-24	D17 Durham YMCA A W 18-14	J21 Durham YMCA H W 28-27
1911-12	J10 Elon H W 31-10	J24 Trinity (Duke) A W 36-25
Record: 4-5 (H: 3-4, A: 0-1, N: 1-0)	J13 Statesville YMCA H W 51-14	J29 Davidson H W 23-22
Coach: Nat Cartmell	J15 Wake Forest RAL L 22-27	F7 Virginia A L 25-40
	F3 Maryville H W 39-24	F9 Georgetown A L 27-36
J5 Durham YMCA H L 18-29	F7 Virginia RICH L 24-30	F10 Catholic A W 32-28
J9 Elon H W 36-5	F8 Virginia Tech ROA L 27-44	F11 Navy A L 24-37
J12 William & Mary H W 35-21	F9 Roanoke A L 13-45	F27 Virginia RAL L 31-37
J31 Guilford H L 20-35	F10 Randolph-Macon (Bedford, Va.) A W 47-18	M1 Trinity (Duke) H L 18-19
F2 Virginia Christian (Lynchburg) H W 43-17	F11 Washington & Lee A L 18-25	M3 NC State H W 41-12
F12 Durham YMCA A L 18-26	F12 VMI A W (OT) 25-23	M6 NC State A L 21-32
F16 Virginia Tech H L 28-37	F16 Davidson H W 20-14	
F19 Durham YMCA H L 28-29	F19 Elon A W 19-15	1920-21
F26 Wake Forest RAL W 18-15	F24 Guilford A W 51-21	Record: 12-8 (H: 7-0, A: 4-8, N: 1-0)
1010 12	F25 Davidson STV W 31-21	Coach: Fred Boye
1912-13	F26 Statesville YMCA A W 34-30 M2 Guilford H W 40-26	DS Durham VMCA A W 32.16
Record: 4-7 (H: 4-2, A: 0-4, N: 0-1) Coach: Nat Cartmell	M2 Guilford H W 40-26	D8 Durham YMCA A W 22-16 J14 South Carolina H W 34-15
Guacii: Nat Cartifieli	1916-17	J19 Elon H W 37-12
J25 Durham YMCA H L 22-23	Record: 5-4 (H: 4-1, A: 0-3, N: 1-0)	J26 Trinity (Duke) A L 22-25
F3 Davidson H W 42-8	Coach: Howell Peacock	F1 Virginia A W 28-26
F5 Elon H W 41-11	Couch Howell I cacock	F2 Washington & Lee A W 29-25
F7 Emory & Henry H L 17-20	J30 Durham YMCA H W 49-30	F3 VMI A L 23-38
F10 Virginia RAL L 19-30	F2 Davidson H L 31-36	F4 Georgetown A L 22-38
F15 Wake Forest A L (OT) 21-22	F13 Virginia Tech H W 31-23	F5 Army A L 26-34
F22 NC A&M (NC State) A L 18-26	F22 VMI H W 33-22	F7 Rutgers A L 20-25
F25 Virginia Tech H W 29-9	F24 Virginia LYN W 35-24	F8 Yale A L 30-32
F28 Guilford A L 29-44	F26 Washington & Lee A L 23-40	F9 Navy A L 24-50
M1 Elon A L 19-23	F27 VMI A L 34-47	F10 Lynchburg Elks A W 33-15
M4 Wake Forest H W 19-15	F28 Virginia Tech ROA L 22-30	F14 Durham YMCA H W 44-25
	M3 Guilford H W 55-28	F18 Davidson H W 37-20
1913-14	1017.10	F19 NC State H W 62-10
Record: 10-8 (H: 3-1, A: 6-5, N: 1-2)	1917-18	F23 Trinity (Duke) H W 41-19
Coach: Nat Cartmell	Record: 9-3 (H: 7-0, A: 2-2, N: 0-1) Coach: Howell Peacock	F26 Virginia H W 43-12
D13 Elon H L 15-21	Coach: Howell Peacock	M2 NC State A L 31-32 M5 Trinity (Duke) RAL W 55-18
D16 Durham YMCA H W 37-24	D11 Durham YMCA H W 66-13	Wis mility (Duke) RAL W 55-16
D29 Charlotte YMCA A W 43-32	D15 Durham YMCA A W 44-24	1921-22
D30 Charlotte YMCA A W 53-29	J31 Emory & Henry H W 63-21	Record: 15-6 (H: 6-1, A: 4-4, N: 5-1)
J14 Durham YMCA A L 37-42	F1 Georgia H W 36-27	Southern Conference 3-3 Tied 7th Place,
J30 Guilford A W (OT) 23-22	F11 Elon H W 29-25	SoCon Tournament Champion
J31 Elon A W 29-16	F15 Elon A L 21-28	Coach: Fred Boye
F6 Wake Forest H W 28-24	F16 Guilford A W 28-24	
F9 Virginia RAL L 27-67	F18 Lynchburg Athletic Club A L 23-38	D12 Durham YMCA A L 18-41
F14 Wake Forest A L 30-39	F19 Virginia LYN L 35-45	J12 South Carolina H W 44-28
F16 Durham YMCA RAL W 44-28	F22 Guilford H W 31-19	J14 Durham YMCA H L 25-46
F19 Guilford H W 38-13	F28 Davidson H W 28-22	J19 Wake Forest A W 44-27
F24 Wake Forest RAL L 29-32	M7 South Carolina H W 58-21	J31 NC State A W 30-17
F27 Woodberry Forest A W 25-21		F2 Wofford H W 54-26
F28 VMI A L 29-37	1918-19	F4 Trinity (Duke) H W 38-22
M2 Staunton Military Academy A W 41-10	Record: 9-7 (H: 3-2, A: 6-3, N: 0-2)	F6 NC State H W 49-19
M3 Lynchburg YMCA A L 34-42	Coach: None	F11 Elon H W 59-24
M4 Virginia A L 23-56		F14 Wake Forest H W 32-28
1011.15	J23 Durham YMCA H L 22-40	F17 VMI A W 31-26
1914-15	J28 Guilford H W 47-23	F18 Washington & Lee A L 25-38
Record: 6-10 (H: 3-1, A: 2-7, N: 1-2)	F7 Durham YMCA H L 21-25	F20 Virginia A L (OT) 29-31
Coach: Charles Doak	F8 Wake Forest H W 30-17	F21 Army A L 22-52
D12 Durham VMCA	F11 Elon H W 44-12	Southern Conference Tournament E24 Howard (Samford) ATI W 35.22
D12 Durham YMCA H L 14-22 D16 Durham YMCA A L 25-44	F14 Guilford	F24 Howard (Samford) ATL W 35-22 F25 Newberry ATL W 32-27
D16 Durham YMCA A L 25-44 D19 Durham YMCA H W 25-24	F15 Virginia A L 29-40 F17 Washington & Lee A W 31-27	F25 Newberry ATL W 32-27 F27 Georgia ATL W 33-25
J11 Elon H W 25-24	F17 Washington & Lee A W S1-27 F18 VMI A W 42-28	F28 Alabama ATL W 20-11
J16 Wake Forest RAL L 23-26	F19 Virginia Tech A L 14-37	M1 Mercer ATL W 40-26
F2 Wake Forest H W 32-20	F20 Virginia Tech ROA L 22-28	M2 Washington & Lee RAL L 36-39
F8 Virginia RAL L (OT) 29-30	F27 Virginia RAL L 21-31	M7 Trinity (Duke) A W 29-23
5 2 (6.7) 25 00	1	

1922-23								
	NI 1 1)			1925 Southern Conference Tourn		14/	40.10	J27 Greensboro Night Hawks H W 43-21
Record: 15-1 (H: 7-0, A: 7-0, Southern Conference 5-0, Reg		son Ch	amnion	F26 Virginia Tech F27 LSU	ATL ATL	W W	42-13 35-21	F1 NC State A W 31-21 F4 Duke H W 27-14
Coach: Fred Boye	ului oca.	3011 011	ampion	F28 Georgia Tech	ATL	W	34-26	F6 Virginia A W 26-22
2000				M2 Georgia	ATL	W	40-19	F11 Duke A W 32-23
D16 Durham YMCA	Α	W	31-28	M3 Tulane	ATL	W	36-28	F17 NC State H W 31-21
J9 Durham YMCA	Н	W	50-21					F20 Wake Forest H W 29-16
J19 Wake Forest	Н	W	38-26	1925-26	N 4 0			Southern Conference Tournament
J23 Mercer J30 VMI	H A	W	33-22 26-20	Record: 20-5 (H: 10-0, A: 6-5, Southern Conference 6-2, 4th,			mnion	F24 LSU ATL L 38-44
J31 Washington & Lee	A	W	24-21	Coach: Harlan Sanborn	Tourna	nent one	шрин	1928-29
F1 Lynchburg	Α	W	50-31					Record: 17-8 (H: 7-1, A: 8-6, N: 2-1)
F3 Trinity (Duke)	Α	W	20-19	J9 Durham YMCA	Α	W	42-35	Southern Conference 12-2, 2nd Place
F5 Wake Forest	Α	W	25-23	J12 Durham YMCA	Н	W	41-19	Coach: James Ashmore
F9 Florida	Н	W	59-14	J14 Wofford	Н	W	41-23	11 00 40
F17 Trinity (Duke) F19 NC State	H H	W	36-22 39-9	J15 Clemson J16 Guilford	H H	W	50-20 44-20	J1 Butler A L 20-43 J2 Ohio State A L 30-43
F21 NC State	A	W	45-26	J20 Wake Forest	A	L	28-29	J3 Louisville A L 19-27
F24 Virginia	Ĥ	W	39-16	J23 Duke	H	w	38-22	J4 Kentucky A W 26-15
Southern Conference Tournamen	<u>ıt</u>			J27 Elon	Н	W	40-25	J5 Tennessee A W 28-26
F27 Mississippi College	ATL	W	28-21	F2 NC State	Н	W	31-21	J12 Davidson CHAR W 34-21
F28 Mississippi	ATL	L	32-34	F4 Virginia	A	W	47-16	J17 South Carolina H L 25-28
1923-24				F5 Catholic F6 Navy	A A	W L (2 OT)	32-25	J19 Wake Forest
Record: 26-0 (H: 10-0, A: 12-	0. N· 4-0))		F8 Harvard	A	L (2 01)	37-40	J24 Georgia A W 31-29
Southern Conference 7-0, Tour			oion,	F9 Maryland	Α	L	22-23	J25 Atlanta Athletic Club A L 18-34
Helms National Champion				F10 VMI	Α	W	39-22	J26 South Carolina A W 45-33
Coach: Norman Shepard				F11 Washington & Lee	Α	W	43-26	J29 Virginia H W 29-20
D15 D		147	00.00	F13 Florida	Н	W	42-6	J31 Virginia Tech H W 33-27
D15 Durham Elks D30 Charlotte YMCA	A A	W	33-20 31-29	F16 Wake Forest F18 NC State	H A	W L	32-22 8-17	F2
J8 Mercer	H%	W	35-23	F20 Duke	A	W	44-21	F8 Maryland A W 28-22
J15 Guilford	Н	W	50-22	F23 Davidson	H	W	53-18	F9 Princeton A L (OT) 19-20
J19 Davidson	CHAR	W	37-27	Southern Conference Tournamen				F11 Wake Forest H W 34-11
J22 Durham Elks	Н	W	49-23	F26 Clemson	ATL	W	52-21	F13 NC State A W 35-34
J23 Elon	Н	W	60-13	F27 Virginia	ATL	W	25-23	F16 Duke H W 27-24
J26 Wake Forest J31 Trinity (Duke)	A H	W	32-16 31-20	M1 Mississippi M2 Mississippi A&M (State)	ATL ATL	W	38-23 38-23	F22 Davidson H W 45-7 F23 VMI H W 32-19
J31 Trinity (Duke) F2 VMI	A	W	40-25	M2 Mississippi A&M (State)	AIL	VV	30-23	Southern Conference Tournament
F4 Catholic	A	W	35-22	1926-27				M1 Mississippi A&M (State) ATL W 43-18
F5 Maryland	Α	W	26-20	Record: 17-7 (H: 7-3, A: 7-3, N	l: 3-1)			M2 Duke ATL L 17-34
F7 Lynchburg	Α	W	38-26	Southern Conference 7-2, 8th	Place			
F8 Washington & Lee	Α	W	19-16	Coach: James Ashmore				1929-30
F9 Virginia	A	W	33-20	D20 Craanahara VMCA	^	14/	25 21	Record: 14-11 (H: 8-6, A: 5-3, N: 1-2)
F14 South Carolina F16 William & Mary	H H	W	53-19 54-16	D29 Greensboro YMCA D30 Salisbury YMCA	A A	W L	35-21 28-29	Southern Conference 4-7, 16th Place Coach: James Ashmore
F18 NC State	Н.	W	44-9	D31 Charlotte YMCA	A	W	36-15	oddii. James Asimore
F19 Trinity (Duke)	Α	W	23-20	J6 Durham YMCA	Н	W	37-16	D11 Raleigh YMCA H L 29-42
F21 Wake Forest	Н	W	33-12	J12 Durham YMCA	Α	W	46-22	D12 Greensboro YMCA H W 41-10
	Α	W	41-24	J15 Hampden-Sydney	Н	W	64-5	D13 Durham YMCA H W 28-27
F23 NC State			26-17	J19 Georgia	Н	W	34-27 29-31	D16 High Point YMCA H W 28-12
F27 Washington & Lee	Н	W			1.1			IIO Creambara VMCA A W 99.25
F27 Washington & Lee Southern Conference Tournamen	Н <u>It</u>		41-20	J24 Charlotte Monograms	H H	L		J10 Greensboro YMCA A W 88-25
F27 Washington & Lee Southern Conference Tournamen F29 Kentucky	H <u>nt</u> ATL	W	41-20 37-20	J24 Charlotte Monograms J27 Wake Forest	Н	L	23-30	J11 Davidson CHAR L 20-22
F27 Washington & Lee Southern Conference Tournamen	H <u>It</u> ATL ATL		41-20 37-20 33-23	J24 Charlotte Monograms				
F27 Washington & Lee Southern Conference Tournamen F29 Kentucky M1 Vanderbilt	H <u>It</u> ATL ATL	W W	37-20	J24 Charlotte Monograms J27 Wake Forest J29 NC State J31 Duke F3 Virginia Tech	H H A H	L W W	23-30 40-20 40-33 36-22	J11 Davidson CHAR L 20-22 J14 Guilford H W 49-24 J16 Washington & Lee H L 17-27 J21 Charlotte Monograms H W 23-19
F27 Washington & Lee Southern Conference Tournamen F29 Kentucky M1 Vanderbilt M3 Mississippi A&M (State) M4 Alabama	H ATL ATL ATL ATL ATL	W W W	37-20 33-23 26-18	J24 Charlotte Monograms J27 Wake Forest J29 NC State J31 Duke F3 Virginia Tech F4 Virginia	H H A H	L W W W	23-30 40-20 40-33 36-22 42-13	J11 Davidson CHAR L 20-22 J14 Guilford H W 49-24 J16 Washington & Lee H L 17-27 J21 Charlotte Monograms H W 23-19 J25 Wake Forest RAL W 49-18
F27 Washington & Lee Southern Conference Tournamen F29 Kentucky M1 Vanderbilt M3 Mississippi A&M (State)	H ATL ATL ATL ATL ATL	W W W	37-20 33-23 26-18	J24 Charlotte Monograms J27 Wake Forest J29 NC State J31 Duke F3 Virginia Tech F4 Virginia F5 VMI	H A H H A	L W W W	23-30 40-20 40-33 36-22 42-13 33-14	J11 Davidson CHAR L 20-22 J14 Guilford H W 49-24 J16 Washington & Lee H L 17-27 J21 Charlotte Monograms H W 23-19 J25 Wake Forest RAL W 49-18 J28 NC State A W 27-25
F27 Washington & Lee Southern Conference Tournamen F29 Kentucky M1 Vanderbilt M3 Mississippi A&M (State) M4 Alabama % first game in the Indoor Ath	H ATL ATL ATL ATL ATL	W W W	37-20 33-23 26-18	J24 Charlotte Monograms J27 Wake Forest J29 NC State J31 Duke F3 Virginia Tech F4 Virginia F5 VMI F7 Maryland	H A H H A	L W W W W	23-30 40-20 40-33 36-22 42-13 33-14 23-28	J11 Davidson CHAR L 20-22 J14 Guilford H W 49-24 J16 Washington & Lee H L 17-27 J21 Charlotte Monograms H W 23-19 J25 Wake Forest RAL W 49-18 J28 NC State A W 27-25 F1 Duke H L 14-35
F27 Washington & Lee Southern Conference Tournamen F29 Kentucky M1 Vanderbilt M3 Mississippi A&M (State) M4 Alabama	H ATL ATL ATL ATL ATL ATL	W W W	37-20 33-23 26-18	J24 Charlotte Monograms J27 Wake Forest J29 NC State J31 Duke F3 Virginia Tech F4 Virginia F5 VMI	H A H H A	L W W W	23-30 40-20 40-33 36-22 42-13 33-14	J11 Davidson CHAR L 20-22 J14 Guilford H W 49-24 J16 Washington & Lee H L 17-27 J21 Charlotte Monograms H W 23-19 J25 Wake Forest RAL W 49-18 J28 NC State A W 27-25
F27 Washington & Lee Southern Conference Tournamen F29 Kentucky M1 Vanderbilt M3 Mississippi A&M (State) M4 Alabama % first game in the Indoor Ath 1924-25	H ATL ATL ATL ATL ATL Office Country ATL ATL ATL ATL ATL ATL ATL	W W W W	37-20 33-23 26-18	J24 Charlotte Monograms J27 Wake Forest J29 NC State J31 Duke F3 Virginia Tech F4 Virginia F5 VMI F7 Maryland F8 Maryland	H A H A A	L W W W W L	23-30 40-20 40-33 36-22 42-13 33-14 23-28 32-23 26-31 19-13	J11 Davidson CHAR L 20-22 J14 Guilford H W 49-24 J16 Washington & Lee H L 17-27 J21 Charlotte Monograms H W 23-19 J25 Wake Forest RAL W 49-18 J28 NC State A W 27-25 F1 Duke H L 14-35 F5 Virginia Tech A W 30-21 F6 Washington & Lee A L 24-39 F7 Virginia A W 40-37
F27 Washington & Lee Southern Conference Tournamen F29 Kentucky M1 Vanderbilt M3 Mississippi A&M (State) M4 Alabama % first game in the Indoor Ath 1924-25 Record: 20-5 (H: 8-2, A: 7-3,	H ATL ATL ATL ATL ATL Office Country ATL ATL ATL ATL ATL ATL ATL	W W W W	37-20 33-23 26-18	J24 Charlotte Monograms J27 Wake Forest J29 NC State J31 Duke F3 Virginia Tech F4 Virginia F5 VMI F7 Maryland F8 Maryland F9 Navy F12 NC State F15 Wake Forest	H H A A A A RAL	L W W W W L W L	23-30 40-20 40-33 36-22 42-13 33-14 23-28 32-23 26-31 19-13 32-26	J11 Davidson CHAR L 20-22 J14 Guilford H W 49-24 J16 Washington & Lee H L 17-27 J21 Charlotte Monograms H W 23-19 J25 Wake Forest RAL W 49-18 J28 NC State A W 27-25 F1 Duke H L 14-35 F5 Virginia Tech A W 30-21 F6 Washington & Lee A L 24-39 F7 Virginia A W 40-37 F8 Maryland A L 26-34
F27 Washington & Lee Southern Conference Tournamen F29 Kentucky M1 Vanderbilt M3 Mississippi A&M (State) M4 Alabama % first game in the Indoor Ath 1924-25 Record: 20-5 (H: 8-2, A: 7-3, Southern Conference 6-2, Tour Coach: Monk McDonald	H ATL ATL ATL ATL ATL Office Country N: 5-0)	W W W W <i>urt (Tin</i>	37-20 33-23 26-18 <i>Can)</i>	J24 Charlotte Monograms J27 Wake Forest J29 NC State J31 Duke F3 Virginia Tech F4 Virginia F5 VMI F7 Maryland F8 Maryland F9 Navy F12 NC State F15 Wake Forest F19 Maryland	H H H A A A A RAL H	L W W W W L W L	23-30 40-20 40-33 36-22 42-13 33-14 23-28 32-23 26-31 19-13 32-26 19-23	J11 Davidson CHAR L 20-22 J14 Guilford H W 49-24 J16 Washington & Lee H L 17-27 J21 Charlotte Monograms H W 23-19 J25 Wake Forest RAL W 49-18 J28 NC State A W 27-25 F1 Duke H L 14-35 F5 Virginia Tech A W 30-21 F6 Washington & Lee A L 24-39 F7 Virginia A W 40-37 F8 Maryland A L 26-34 F11 NC State H L 26-28
F27 Washington & Lee Southern Conference Tournamen F29 Kentucky M1 Vanderbilt M3 Mississippi A&M (State) M4 Alabama % first game in the Indoor Ath 1924-25 Record: 20-5 (H: 8-2, A: 7-3, Southern Conference 6-2, Tour Coach: Monk McDonald J8 Durham Elks	H ATL ATL ATL ATL ATL Office Country N: 5-0) rnament	W W W W urt (Tin	37-20 33-23 26-18 <i>Can)</i> sion	J24 Charlotte Monograms J27 Wake Forest J29 NC State J31 Duke F3 Virginia Tech F4 Virginia F5 VMI F7 Maryland F8 Maryland F9 Navy F12 NC State F15 Wake Forest F19 Maryland F22 Duke	H H H A A A A R A H H	L W W W W L W L	23-30 40-20 40-33 36-22 42-13 33-14 23-28 32-23 26-31 19-13 32-26	J11 Davidson CHAR L 20-22 J14 Guilford H W 49-24 J16 Washington & Lee H L 17-27 J21 Charlotte Monograms H W 23-19 J25 Wake Forest RAL W 49-18 J28 NC State A W 27-25 F1 Duke H L 14-35 F5 Virginia Tech A W 30-21 F6 Washington & Lee A L 24-39 F7 Virginia A W 40-37 F8 Maryland A L 26-34 F11 NC State H L 26-28 F12 Loyola, Chicago H L 25-26
F27 Washington & Lee Southern Conference Tournamen F29 Kentucky M1 Vanderbilt M3 Mississippi A&M (State) M4 Alabama % first game in the Indoor Ath 1924-25 Record: 20-5 (H: 8-2, A: 7-3, Southern Conference 6-2, Tour Coach: Monk McDonald J8 Durham Elks J13 Durham Elks	H ATL ATL ATL ATL ATL OF COMMENT N: 5-0) rnament A H	W W W W urt (Tin Champ	37-20 33-23 26-18 Can) sion 46-27 51-12	J24 Charlotte Monograms J27 Wake Forest J29 NC State J31 Duke F3 Virginia Tech F4 Virginia F5 VMI F7 Maryland F8 Maryland F9 Navy F12 NC State F15 Wake Forest F19 Maryland F22 Duke Southern Conference Tournament	H H A A A A R A H H	L W W W W L W L W	23-30 40-20 40-33 36-22 42-13 33-14 23-28 32-23 26-31 19-13 32-26 19-23 37-21	J11 Davidson CHAR L 20-22 J14 Guilford H W 49-24 J16 Washington & Lee H L 17-27 J21 Charlotte Monograms H W 23-19 J25 Wake Forest RAL W 49-18 J28 NC State A W 27-25 F1 Duke H L 14-35 F5 Virginia Tech A W 30-21 F6 Washington & Lee A L 24-39 F7 Virginia A W 40-37 F8 Maryland A L 26-34 F11 NC State H L 26-28 F12 Loyola, Chicago H L 25-26 F15 Duke A L 36-37
F27 Washington & Lee Southern Conference Tournamen F29 Kentucky M1 Vanderbilt M3 Mississippi A&M (State) M4 Alabama % first game in the Indoor Ath 1924-25 Record: 20-5 (H: 8-2, A: 7-3, Southern Conference 6-2, Tour Coach: Monk McDonald J8 Durham Elks	H ATL ATL ATL ATL ATL Office Country N: 5-0) rnament	W W W W urt (Tin	37-20 33-23 26-18 <i>Can)</i> sion	J24 Charlotte Monograms J27 Wake Forest J29 NC State J31 Duke F3 Virginia Tech F4 Virginia F5 VMI F7 Maryland F8 Maryland F9 Navy F12 NC State F15 Wake Forest F19 Maryland F22 Duke	H H H A A A A R A H H	L W W W W L W L	23-30 40-20 40-33 36-22 42-13 33-14 23-28 32-23 26-31 19-13 32-26 19-23	J11 Davidson CHAR L 20-22 J14 Guilford H W 49-24 J16 Washington & Lee H L 17-27 J21 Charlotte Monograms H W 23-19 J25 Wake Forest RAL W 49-18 J28 NC State A W 27-25 F1 Duke H L 14-35 F5 Virginia Tech A W 30-21 F6 Washington & Lee A L 24-39 F7 Virginia A W 40-37 F8 Maryland A L 26-34 F11 NC State H L 26-28 F12 Loyola, Chicago H L 25-26
F27 Washington & Lee Southern Conference Tournamen F29 Kentucky M1 Vanderbilt M3 Mississippi A&M (State) M4 Alabama % first game in the Indoor Ath 1924-25 Record: 20-5 (H: 8-2, A: 7-3, Southern Conference 6-2, Tour Coach: Monk McDonald J8 Durham Elks J13 Durham Elks J14 Guilford	H ATL ATL ATL ATL OF COMMENT N: 5-0) Trnament A H H	W W W W urt (Tin Champ W W	37-20 33-23 26-18 Can) sion 46-27 51-12 37-10	J24 Charlotte Monograms J27 Wake Forest J29 NC State J31 Duke F3 Virginia Tech F4 Virginia F5 VMI F7 Maryland F8 Maryland F9 Navy F12 NC State F15 Wake Forest F19 Maryland F22 Duke Southern Conference Tournament F25 Tennessee	H H A A A A A A H H A	L W W W W L W L W	23-30 40-20 40-33 36-22 42-13 33-14 23-28 32-23 26-31 19-13 32-26 19-23 37-21	J11 Davidson CHAR L 20-22 J14 Guilford H W 49-24 J16 Washington & Lee H L 17-27 J21 Charlotte Monograms H W 23-19 J25 Wake Forest RAL W 49-18 J28 NC State A W 27-25 F1 Duke H L 14-35 F5 Virginia Tech A W 30-21 F6 Washington & Lee A L 24-39 F7 Virginia A W 40-37 F8 Maryland A L 26-34 F11 NC State H L 26-28 F12 Loyola, Chicago H L 25-26 F15 Duke A L 36-37 F18 Wake Forest H W 37-15
F27 Washington & Lee Southern Conference Tournamen F29 Kentucky M1 Vanderbilt M3 Mississippi A&M (State) M4 Alabama % first game in the Indoor Ath 1924-25 Record: 20-5 (H: 8-2, A: 7-3, Southern Conference 6-2, Tour Coach: Monk McDonald J8 Durham Elks J13 Durham Elks J14 Guilford J17 Davidson J20 Lynchburg J22 Wake Forest	H ATL ATL ATL ATL ATL OF THE STREET S	W W W W Urt (Tin Champ W W W W W W	37-20 33-23 26-18 Can) 46-27 51-12 37-10 44-13 26-12 22-18	J24 Charlotte Monograms J27 Wake Forest J29 NC State J31 Duke F3 Virginia Tech F4 Virginia F5 VMI F7 Maryland F8 Maryland F9 Navy F12 NC State F15 Wake Forest F19 Maryland F22 Duke Southern Conference Tournament F25 Tennessee F26 Auburn F28 Georgia	H H A A A A A A A A H H A TL	L W W W W L W L W W W	23-30 40-20 40-33 36-22 42-13 33-14 23-28 32-23 26-31 19-13 32-26 19-23 37-21 32-17 28-15	J11 Davidson CHAR L 20-22 J14 Guilford H W 49-24 J16 Washington & Lee H L 17-27 J21 Charlotte Monograms H W 23-19 J25 Wake Forest RAL W 49-18 J28 NC State A W 27-25 F1 Duke H L 14-35 F5 Virginia Tech A W 30-21 F6 Washington & Lee A L 24-39 F7 Virginia A W 40-37 F8 Maryland A L 26-34 F11 NC State H L 26-28 F12 Loyola, Chicago H L 25-26 F15 Duke A L 36-37 F18 Wake Forest H W 37-15 F19 Maryland H L
F27 Washington & Lee Southern Conference Tournamen F29 Kentucky M1 Vanderbilt M3 Mississippi A&M (State) M4 Alabama % first game in the Indoor Ath 1924-25 Record: 20-5 (H: 8-2, A: 7-3, Southern Conference 6-2, Tour Coach: Monk McDonald J8 Durham Elks J13 Durham Elks J13 Durham Elks J16 Guilford J17 Davidson J20 Lynchburg J22 Wake Forest J24 Duke	H ATL ATL ATL ATL ATL OF ATL	W W W W Urt (Tin Champ W W W W W W W	37-20 33-23 26-18 Can) ion 46-27 51-12 37-10 44-13 26-12 22-18 25-21	J24 Charlotte Monograms J27 Wake Forest J29 NC State J31 Duke F3 Virginia Tech F4 Virginia F5 VMI F7 Maryland F8 Maryland F9 Navy F12 NC State F15 Wake Forest F19 Maryland F22 Duke Southern Conference Tournament F25 Tennessee F26 Auburn F28 Georgia	H H A A A A A A H H A T L A T L	L W W W W L W L W W L	23-30 40-20 40-33 36-22 42-13 33-14 23-28 32-23 26-31 19-13 32-26 19-23 37-21 32-17 28-15	J11 Davidson CHAR L 20-22 J14 Guilford H W 49-24 J16 Washington & Lee H L 17-27 J21 Charlotte Monograms H W 23-19 J25 Wake Forest RAL W 49-18 J28 NC State A W 27-25 F1 Duke H L 14-35 F5 Virginia Tech A W 30-21 F6 Washington & Lee A L 24-39 F7 Virginia A W 40-37 F8 Maryland A L 26-34 F11 NC State H L 26-28 F12 Loyola, Chicago H L 25-26 F15 Duke A L 36-37 F18 Wake Forest H W 37-15 F19 Maryland H L
F27 Washington & Lee Southern Conference Tournamen F29 Kentucky M1 Vanderbilt M3 Mississippi A&M (State) M4 Alabama % first game in the Indoor Ath 1924-25 Record: 20-5 (H: 8-2, A: 7-3, Southern Conference 6-2, Tour Coach: Monk McDonald J8 Durham Elks J13 Durham Elks J14 Guilford J17 Davidson J20 Lynchburg J22 Wake Forest J24 Duke J31 Maryland	H ATL ATL ATL ATL OF COLUMN STATE A H H H H A A A A	W W W W Urt (Tin Champ W W W W W W W W	37-20 33-23 26-18 Can) 46-27 51-12 37-10 44-13 26-12 22-18 25-21 21-16	J24 Charlotte Monograms J27 Wake Forest J29 NC State J31 Duke F3 Virginia Tech F4 Virginia F5 VMI F7 Maryland F8 Maryland F9 Navy F12 NC State F15 Wake Forest F19 Maryland F22 Duke Southern Conference Tournamen F25 Tennessee F26 Auburn F28 Georgia 1927-28 Record: 17-2 (H: 10-0, A: 6-1,	H H A H H A A A A A A A H H H ATL ATL ATL	L W W W W L W L W W L	23-30 40-20 40-33 36-22 42-13 33-14 23-28 32-23 26-31 19-13 32-26 19-23 37-21 32-17 28-15	J11 Davidson CHAR L 20-22 J14 Guilford H W 49-24 J16 Washington & Lee H L 17-27 J21 Charlotte Monograms H W 23-19 J25 Wake Forest RAL W 49-18 J28 NC State A W 27-25 F1 Duke H L 14-35 F5 Virginia Tech A W 30-21 F6 Washington & Lee A L 24-39 F7 Virginia A W 40-37 F8 Maryland A L 26-34 F1 NC State H L 26-28 F12 Loyola, Chicago H L 25-26 F15 Duke A L 36-37 F18 Wake Forest H W 37-15 F19 Maryland H L <
F27 Washington & Lee Southern Conference Tournamen F29 Kentucky M1 Vanderbilt M3 Mississippi A&M (State) M4 Alabama % first game in the Indoor Ath 1924-25 Record: 20-5 (H: 8-2, A: 7-3, Southern Conference 6-2, Tour Coach: Monk McDonald J8 Durham Elks J13 Durham Elks J13 Durham Elks J16 Guilford J17 Davidson J20 Lynchburg J22 Wake Forest J24 Duke J31 Maryland F2 Harvard	H ATL ATL ATL ATL ATL OF THE STATE OF THE ST	W W W W W Champ W W W W W W W W W W W W W W W W W W W	37-20 33-23 26-18 Can) 46-27 51-12 37-10 44-13 26-12 22-18 25-21 21-16 22-23	J24 Charlotte Monograms J27 Wake Forest J29 NC State J31 Duke F3 Virginia Tech F4 Virginia F5 VMI F7 Maryland F8 Maryland F9 Navy F12 NC State F15 Wake Forest F19 Maryland F22 Duke Southern Conference Tournament F25 Tennessee F26 Auburn F28 Georgia 1927-28 Record: 17-2 (H: 10-0, A: 6-1, Southern Conference 7-1, Tied	H H A H H A A A A A A A H H H ATL ATL ATL	L W W W W L W L W W L	23-30 40-20 40-33 36-22 42-13 33-14 23-28 32-23 26-31 19-13 32-26 19-23 37-21 32-17 28-15	J11 Davidson CHAR L 20-22 J14 Guilford H W 49-24 J16 Washington & Lee H L 17-27 J21 Charlotte Monograms H W 23-19 J25 Wake Forest RAL W 49-18 J28 NC State A W 27-25 F1 Duke H L 14-35 F5 Virginia Tech A W 30-21 F6 Washington & Lee A L 24-39 F7 Virginia A W 40-37 F8 Maryland A L 26-34 F11 NC State H L 26-28 F12 Loyola, Chicago H L 25-26 F15 Duke A L 36-37 F18 Wake Forest H W 37-15 F19 Maryland H L
F27 Washington & Lee Southern Conference Tournamen F29 Kentucky M1 Vanderbilt M3 Mississippi A&M (State) M4 Alabama % first game in the Indoor Ath 1924-25 Record: 20-5 (H: 8-2, A: 7-3, Southern Conference 6-2, Tour Coach: Monk McDonald J8 Durham Elks J13 Durham Elks J14 Guilford J17 Davidson J20 Lynchburg J22 Wake Forest J24 Duke J31 Maryland	H ATL ATL ATL ATL OF COLUMN STATE A H H H H A A A A	W W W W Urt (Tin Champ W W W W W W W W	37-20 33-23 26-18 Can) 46-27 51-12 37-10 44-13 26-12 22-18 25-21 21-16	J24 Charlotte Monograms J27 Wake Forest J29 NC State J31 Duke F3 Virginia Tech F4 Virginia F5 VMI F7 Maryland F8 Maryland F9 Navy F12 NC State F15 Wake Forest F19 Maryland F22 Duke Southern Conference Tournamen F25 Tennessee F26 Auburn F28 Georgia 1927-28 Record: 17-2 (H: 10-0, A: 6-1,	H H A H H A A A A A A A H H H ATL ATL ATL	L W W W W L W L W W L	23-30 40-20 40-33 36-22 42-13 33-14 23-28 32-23 26-31 19-13 32-26 19-23 37-21 32-17 28-15	J11 Davidson CHAR L 20-22 J14 Guilford H W 49-24 J16 Washington & Lee H L 17-27 J21 Charlotte Monograms H W 23-19 J25 Wake Forest RAL W 49-18 J28 NC State A W 27-25 F1 Duke H L 14-35 F5 Virginia Tech A W 30-21 F6 Washington & Lee A L 24-39 F7 Virginia A W 40-37 F8 Maryland A L 26-34 F1 NC State H L 26-28 F12 Loyola, Chicago H L 25-26 F15 Duke A L 36-37 F18 Wake Forest H W 37-15 F19 Maryland H L <
F27 Washington & Lee Southern Conference Tournamen F29 Kentucky M1 Vanderbilt M3 Mississippi A&M (State) M4 Alabama % first game in the Indoor Ath 1924-25 Record: 20-5 (H: 8-2, A: 7-3, Southern Conference 6-2, Tour Coach: Monk McDonald J8 Durham Elks J13 Durham Elks J16 Guilford J17 Davidson J20 Lynchburg J22 Wake Forest J24 Duke J31 Maryland F2 Harvard F3 Crescent AC (Brooklyn) F4 Navy F5 VMI	H ATL	W W W W W Champ	37-20 33-23 26-18 Can) 46-27 51-12 37-10 44-13 26-12 22-18 25-21 21-16 22-23 24-32 20-39 31-19	J24 Charlotte Monograms J27 Wake Forest J29 NC State J31 Duke F3 Virginia Tech F4 Virginia F5 VMI F7 Maryland F8 Maryland F9 Navy F12 NC State F15 Wake Forest F19 Maryland F22 Duke Southern Conference Tournament F25 Tennessee F26 Auburn F28 Georgia 1927-28 Record: 17-2 (H: 10-0, A: 6-1, Southern Conference 7-1, Tied Coach: James Ashmore D3 Durham YMCA	H H A A A A A RAL H H ATL ATL ATL ATL ATL	L W W W W L W W L W W L W	23-30 40-20 40-33 36-22 42-13 33-14 23-28 32-23 26-31 19-13 32-26 19-23 37-21 32-17 28-15 20-23	J11 Davidson CHAR L 20-22 J14 Guilford H W 49-24 J16 Washington & Lee H L 17-27 J21 Charlotte Monograms H W 23-19 J25 Wake Forest RAL W 49-18 J28 NC State A W 27-25 F1 Duke H L 14-35 F5 Virginia Tech A W 30-21 F6 Washington & Lee A L 24-39 F7 Virginia A W 40-37 F8 Maryland A L 26-34 F11 NC State H L 26-28 F12 Loyola, Chicago H L 25-26 F15 Duke A L 36-37 F18 Wake Forest H W 37-15 F19 Maryland H L 22-29 F21 Virginia Tech H W 41-23 F22 Navy A W 43-33 F24 Davidson H W 19-10 Southern Conference Tournament F28 Georgia ATL L 17-26 1930-31 Record: 15-9 (H: 10-3, A: 3-4, N: 1-1)
F27 Washington & Lee Southern Conference Tournamen F29 Kentucky M1 Vanderbilt M3 Mississippi A&M (State) M4 Alabama % first game in the Indoor Ath 1924-25 Record: 20-5 (H: 8-2, A: 7-3, Southern Conference 6-2, Tour Coach: Monk McDonald J8 Durham Elks J13 Durham Elks J13 Durham Elks J16 Guilford J17 Davidson J20 Lynchburg J22 Wake Forest J24 Duke J31 Maryland F2 Harvard F3 Crescent AC (Brooklyn) F4 Navy F5 VMI F6 Washington & Lee	H ATL ATL ATL ATL OF THE STATE	W W W W W Champ	37-20 33-23 26-18 Can) ion 46-27 51-12 37-10 44-13 26-12 22-18 25-21 21-16 22-23 24-32 20-39 31-19 31-15	J24 Charlotte Monograms J27 Wake Forest J29 NC State J31 Duke F3 Virginia Tech F4 Virginia F5 VMI F7 Maryland F8 Maryland F9 Navy F12 NC State F15 Wake Forest F19 Maryland F22 Duke Southern Conference Tournamen F25 Tennessee F26 Auburn F28 Georgia 1927-28 Record: 17-2 (H: 10-0, A: 6-1, Southern Conference 7-1, Tied Coach: James Ashmore D3 Durham YMCA D10 Salisbury YMCA	H H A A A A A RAL H H ATL ATL ATL ATL H H H	L W W W W L W L W W L W	23-30 40-20 40-33 36-22 42-13 33-14 23-28 32-23 26-31 19-13 32-26 19-23 37-21 32-17 28-15 20-23	J11 Davidson CHAR L 20-22 J14 Guilford H W 49-24 J16 Washington & Lee H L 17-27 J21 Charlotte Monograms H W 23-19 J25 Wake Forest RAL W 49-18 J28 NC State A W 27-25 F1 Duke H L 14-35 F5 Virginia Tech A W 30-21 F6 Washington & Lee A L 24-39 F7 Virginia A W 40-37 F8 Maryland A L 26-34 F11 NC State H L 26-28 F12 Loyola, Chicago H L 25-26 F15 Duke A L 36-37 F18 Wake Forest H W 37-15 F19 Maryland H L 22-29 F21 Virginia Tech H W 41-23 F22 Navy A W 43-33 F24 Davidson H W 19-10 Southern Conference Tournament F28 Georgia ATL L 17-26 1930-31 Record: 15-9 (H: 10-3, A: 3-4, N: 1-1) Southern Conference 6-6, Tied 9th Place
F27 Washington & Lee Southern Conference Tournamen F29 Kentucky M1 Vanderbilt M3 Mississippi A&M (State) M4 Alabama % first game in the Indoor Ath 1924-25 Record: 20-5 (H: 8-2, A: 7-3, Southern Conference 6-2, Tour Coach: Monk McDonald J8 Durham Elks J13 Durham Elks J13 Durham Elks J16 Guilford J17 Davidson J20 Lynchburg J22 Wake Forest J24 Duke J31 Maryland F2 Harvard F3 Crescent AC (Brooklyn) F4 Navy F5 VMI F6 Washington & Lee F10 NC State	H ATL ATL ATL ATL OF THE STATE	W W W W W W Champ	37-20 33-23 26-18 Can) ion 46-27 51-12 37-10 44-13 26-12 22-18 25-21 21-16 22-23 24-32 20-39 31-19 31-15 27-17	J24 Charlotte Monograms J27 Wake Forest J29 NC State J31 Duke F3 Virginia Tech F4 Virginia F5 VMI F7 Maryland F8 Maryland F9 Navy F12 NC State F15 Wake Forest F19 Maryland F22 Duke Southern Conference Tournament F25 Tennessee F26 Auburn F28 Georgia 1927-28 Record: 17-2 (H: 10-0, A: 6-1, Southern Conference 7-1, Tied Coach: James Ashmore D3 Durham YMCA D10 Salisbury YMCA D27 Charlotte Monograms	H H A A A A A A A A A A A T L A D T L A D T L A D T L A D T L A D D D D D D D D D D D D D D D D D D	L W W W W L W L W L W W L W W W W W W W	23-30 40-20 40-33 36-22 42-13 33-14 23-28 32-23 26-31 19-13 32-26 19-23 37-21 32-17 28-15 20-23	J11 Davidson CHAR L 20-22 J14 Guilford H W 49-24 J16 Washington & Lee H L 17-27 J21 Charlotte Monograms H W 23-19 J25 Wake Forest RAL W 49-18 J28 NC State A W 27-25 F1 Duke H L 14-35 F5 Virginia Tech A W 30-21 F6 Washington & Lee A L 24-39 F7 Virginia A W 40-37 F8 Maryland A L 26-34 F11 NC State H L 26-28 F12 Loyola, Chicago H L 25-26 F15 Duke A L 36-37 F18 Wake Forest H W 37-15 F19 Maryland H L 22-29 F21 Virginia Tech H W 41-23 F22 Navy A W 43-33 F24 Davidson H W 19-10 Southern Conference Tournament F28 Georgia ATL L 17-26 1930-31 Record: 15-9 (H: 10-3, A: 3-4, N: 1-1)
F27 Washington & Lee Southern Conference Tournamen F29 Kentucky M1 Vanderbilt M3 Mississippi A&M (State) M4 Alabama % first game in the Indoor Ath 1924-25 Record: 20-5 (H: 8-2, A: 7-3, Southern Conference 6-2, Tour Coach: Monk McDonald J8 Durham Elks J13 Durham Elks J13 Durham Elks J16 Guilford J17 Davidson J20 Lynchburg J22 Wake Forest J24 Duke J31 Maryland F2 Harvard F3 Crescent AC (Brooklyn) F4 Navy F5 VMI F6 Washington & Lee F10 NC State F12 South Carolina	H ATL ATL ATL ATL OF ATL	W W W W W Champ	37-20 33-23 26-18 Can) 46-27 51-12 37-10 44-13 26-12 22-18 25-21 21-16 22-23 24-32 20-39 31-19 31-15 27-17 27-28	J24 Charlotte Monograms J27 Wake Forest J29 NC State J31 Duke F3 Virginia Tech F4 Virginia F5 VMI F7 Maryland F8 Maryland F9 Navy F12 NC State F15 Wake Forest F19 Maryland F22 Duke Southern Conference Tournament F25 Tennessee F26 Auburn F28 Georgia 1927-28 Record: 17-2 (H: 10-0, A: 6-1, Southern Conference 7-1, Tied Coach: James Ashmore D3 Durham YMCA D10 Salisbury YMCA D27 Charlotte Monograms D29 Tulane	H H A A A A A A A A A A A A A A A A A A	L W W W W L W L W L W L W W L W W L W W W L W W W L W W W L W W W W L W	23-30 40-20 40-33 36-22 42-13 33-14 23-28 32-23 26-31 19-13 32-26 19-23 37-21 32-17 28-15 20-23 40-5 45-12 33-30 23-21	J11 Davidson CHAR L 20-22 J14 Guilford H W 49-24 J16 Washington & Lee H L 17-27 J21 Charlotte Monograms H W 23-19 J25 Wake Forest RAL W 49-18 J28 NC State A W 27-25 F1 Duke H L 14-35 F5 Virginia Tech A W 30-21 F6 Washington & Lee A L 24-39 F7 Virginia A W 40-37 F8 Maryland A L 26-34 F11 NC State H L 26-28 F12 Loyola, Chicago H L 25-26 F15 Duke A L 36-37 F18 Wake Forest H W 37-15 F19 Maryland H L 22-29 F21 Virginia Tech H W 41-23 F22 Navy A W 43-33 F24 Davidson H W 19-10 Southern Conference Tournament F28 Georgia ATL L 17-26 1930-31 Record: 15-9 (H: 10-3, A: 3-4, N: 1-1) Southern Conference 6-6, Tied 9th Place Coach: James Ashmore
F27 Washington & Lee Southern Conference Tournamen F29 Kentucky M1 Vanderbilt M3 Mississippi A&M (State) M4 Alabama % first game in the Indoor Ath 1924-25 Record: 20-5 (H: 8-2, A: 7-3, Southern Conference 6-2, Tour Coach: Monk McDonald J8 Durham Elks J13 Durham Elks J13 Durham Elks J16 Guilford J17 Davidson J20 Lynchburg J22 Wake Forest J24 Duke J31 Maryland F2 Harvard F3 Crescent AC (Brooklyn) F4 Navy F5 VMI F6 Washington & Lee F10 NC State	H ATL ATL ATL ATL OF THE STATE	W W W W W W Champ	37-20 33-23 26-18 Can) ion 46-27 51-12 37-10 44-13 26-12 22-18 25-21 21-16 22-23 24-32 20-39 31-19 31-15 27-17	J24 Charlotte Monograms J27 Wake Forest J29 NC State J31 Duke F3 Virginia Tech F4 Virginia F5 VMI F7 Maryland F8 Maryland F9 Navy F12 NC State F15 Wake Forest F19 Maryland F22 Duke Southern Conference Tournament F25 Tennessee F26 Auburn F28 Georgia 1927-28 Record: 17-2 (H: 10-0, A: 6-1, Southern Conference 7-1, Tied Coach: James Ashmore D3 Durham YMCA D10 Salisbury YMCA D27 Charlotte Monograms	H H A A A A A A A A A A A T L A D T L A D T L A D T L A D T L A D D D D D D D D D D D D D D D D D D	L W W W W L W L W L W W L W W W W W W W	23-30 40-20 40-33 36-22 42-13 33-14 23-28 32-23 26-31 19-13 32-26 19-23 37-21 32-17 28-15 20-23	J11 Davidson CHAR L 20-22 J14 Guilford H W 49-24 J16 Washington & Lee H L 17-27 J21 Charlotte Monograms H W 23-19 J25 Wake Forest RAL W 49-18 J28 NC State A W 27-25 F1 Duke H L 14-35 F5 Virginia Tech A W 30-21 F6 Washington & Lee A L 24-39 F7 Virginia A W 40-37 F8 Maryland A L 26-34 F11 NC State H L 26-28 F12 Loyola, Chicago H L 25-26 F15 Duke A L 36-37 F18 Wake Forest H W 37-15 F19 Maryland H L 22-29 F21 Virginia Tech H W 41-23 F22 Navy A W 43-33 F24 Davidson H W 19-10 Southern Conference Tournament F28 Georgia ATL L 17-26 1930-31 Record: 15-9 (H: 10-3, A: 3-4, N: 1-1) Southern Conference 6-6, Tied 9th Place
F27 Washington & Lee Southern Conference Tournamen F29 Kentucky M1 Vanderbilt M3 Mississippi A&M (State) M4 Alabama % first game in the Indoor Ath 1924-25 Record: 20-5 (H: 8-2, A: 7-3, Southern Conference 6-2, Tour Coach: Monk McDonald J8 Durham Elks J13 Durham Elks J16 Guilford J17 Davidson J20 Lynchburg J22 Wake Forest J24 Duke J31 Maryland F2 Harvard F3 Crescent AC (Brooklyn) F4 Navy F5 VMI F6 Washington & Lee F10 NC State F12 South Carolina F14 Duke F17 Wake Forest F19 NC State F19 NC State	H ATL ATL ATL ATL OF STATE ATL ATL ATL ATL ATL ATL ATL ATL ATL AT	W W W W W W W W W W W W W W W W W W W	37-20 33-23 26-18 Can) 46-27 51-12 37-10 44-13 26-12 22-18 25-21 21-16 22-23 24-32 20-39 31-19 31-15 27-17 27-28 34-18 43-24 29-10	J24 Charlotte Monograms J27 Wake Forest J29 NC State J31 Duke F3 Virginia Tech F4 Virginia F5 VMI F7 Maryland F8 Maryland F9 Navy F12 NC State F15 Wake Forest F19 Maryland F22 Duke Southern Conference Tournamen F25 Tennessee F26 Auburn F28 Georgia 1927-28 Record: 17-2 (H: 10-0, A: 6-1, Southern Conference 7-1, Tied Coach: James Ashmore D3 Durham YMCA D10 Salisbury YMCA D27 Charlotte Monograms D29 Tulane D30 Tulane D31 Tulane D31 Tulane D31 Charlotte Monograms	H H A A A A A A A A A A A A A A A A A A	L W W W W L W W L W W L W W L W W L W W L W W L W W L W W L W W W L W	23-30 40-20 40-33 36-22 42-13 33-14 23-28 32-23 26-31 19-13 32-26 19-23 37-21 32-17 28-15 20-23 40-5 45-12 33-30 23-21 19-20 38-8 42-31	J11 Davidson CHAR L 20-22 J14 Guilford H W 49-24 J16 Washington & Lee H L 17-27 J21 Charlotte Monograms H W 23-19 J25 Wake Forest RAL W 49-18 J28 NC State A W 27-25 F1 Duke H L 14-35 F5 Virginia Tech A W 30-21 F6 Washington & Lee A L 24-39 F7 Virginia A W 40-37 F8 Maryland A L 26-34 F11 NC State H L 26-28 F12 Loyola, Chicago H L 25-26 F15 Duke A L 36-37 F18 Wake Forest H W 37-15 F19 Maryland H L 22-29 F21 Virginia Tech H W 41-23 F22 Navy A W 43-33 F24 Davidson H W 19-10 Southern Conference Tournament F28 Georgia ATL L 17-26 1930-31 Record: 15-9 (H: 10-3, A: 3-4, N: 1-1) Southern Conference 6-6, Tied 9th Place Coach: James Ashmore J5 Durham YMCA H W 31-14 J7 Raleigh YMCA H W 33-13 Guilford H W 33-13 J8 J8 J8 J8 J8 J8 J8
F27 Washington & Lee Southern Conference Tournamen F29 Kentucky M1 Vanderbilt M3 Mississippi A&M (State) M4 Alabama % first game in the Indoor Ath 1924-25 Record: 20-5 (H: 8-2, A: 7-3, Southern Conference 6-2, Tour Coach: Monk McDonald J8 Durham Elks J13 Durham Elks J16 Guilford J17 Davidson J20 Lynchburg J22 Wake Forest J24 Duke J31 Maryland F2 Harvard F3 Crescent AC (Brooklyn) F4 Navy F5 VMI F6 Washington & Lee F10 NC State F12 South Carolina F14 Duke F17 Wake Forest F19 NC State F19 NC State F19 NC State F11 Virginia	H ATL ATL ATL ATL OF STATE ATL ATL ATL ATL ATL ATL ATL ATL ATL AT	W W W W W W W W W W W W W W W W W W W	37-20 33-23 26-18 Can) 46-27 51-12 37-10 44-13 26-12 22-18 25-21 21-16 22-23 24-32 20-39 31-19 31-15 27-17 27-28 34-18 43-24 29-10 26-15	J24 Charlotte Monograms J27 Wake Forest J29 NC State J31 Duke F3 Virginia Tech F4 Virginia F5 VMI F7 Maryland F8 Maryland F9 Navy F12 NC State F15 Wake Forest F19 Maryland F22 Duke Southern Conference Tournament F25 Tennessee F26 Auburn F28 Georgia 1927-28 Record: 17-2 (H: 10-0, A: 6-1, Southern Conference 7-1, Tied Coach: James Ashmore D3 Durham YMCA D10 Salisbury YMCA D27 Charlotte Monograms D29 Tulane D30 Tulane D31 Tulane D31 Tulane D31 Guilford	H H A A A A A A A A TL ATL ATL ATL ATL H H A A A A A H H H	L W W W W L W L W L W L W W L W W W L W	23-30 40-20 40-33 36-22 42-13 33-14 23-28 32-23 26-31 19-13 32-26 19-23 37-21 32-17 28-15 20-23 40-5 45-12 33-30 23-21 19-20 38-8 42-31 42-24	J11 Davidson CHAR L 20-22 J14 Guilford H W 49-24 J16 Washington & Lee H L 17-27 J21 Charlotte Monograms H W 23-19 J25 Wake Forest RAL W 49-18 J28 NC State A W 27-25 F1 Duke H L 14-35 F5 Virginia Tech A W 30-21 F6 Washington & Lee A L 24-39 F7 Virginia A W 40-37 F8 Maryland A L 26-34 F11 NC State H L 26-28 F12 Loyola, Chicago H L 25-26 F15 Duke A L 36-37 F18 Wake Forest H W 37-15 F19 Maryland H L 22-29 F21 Virginia Tech H W 37-14 F22 Navy A W 43-33 F24 Davidson H W 19-10 Southern Conference Tournament F28 Georgia ATL L 17-26 1930-31 Record: 15-9 (H: 10-3, A: 3-4, N: 1-1) Southern Conference 6-6, Tied 9th Place Coach: James Ashmore L W 31-14 J7 Raleigh YMCA H W 33-13 J9 Randolph-Macon H W 34-13 J8 J8 J8 J8 J8 J8 J8 J8 J8
F27 Washington & Lee Southern Conference Tournamen F29 Kentucky M1 Vanderbilt M3 Mississippi A&M (State) M4 Alabama % first game in the Indoor Ath 1924-25 Record: 20-5 (H: 8-2, A: 7-3, Southern Conference 6-2, Tour Coach: Monk McDonald J8 Durham Elks J13 Durham Elks J16 Guilford J17 Davidson J20 Lynchburg J22 Wake Forest J24 Duke J31 Maryland F2 Harvard F3 Crescent AC (Brooklyn) F4 Navy F5 VMI F6 Washington & Lee F10 NC State F12 South Carolina F14 Duke F17 Wake Forest F19 NC State F19 NC State	H ATL ATL ATL ATL OF STATE ATL ATL ATL ATL ATL ATL ATL ATL ATL AT	W W W W W W W W W W W W W W W W W W W	37-20 33-23 26-18 Can) 46-27 51-12 37-10 44-13 26-12 22-18 25-21 21-16 22-23 24-32 20-39 31-19 31-15 27-17 27-28 34-18 43-24 29-10	J24 Charlotte Monograms J27 Wake Forest J29 NC State J31 Duke F3 Virginia Tech F4 Virginia F5 VMI F7 Maryland F8 Maryland F9 Navy F12 NC State F15 Wake Forest F19 Maryland F22 Duke Southern Conference Tournament F25 Tennessee F26 Auburn F28 Georgia 1927-28 Record: 17-2 (H: 10-0, A: 6-1, Southern Conference 7-1, Tied Coach: James Ashmore D3 Durham YMCA D10 Salisbury YMCA D27 Charlotte Monograms D29 Tulane D30 Tulane D31 Tulane D31 Guilford J20 Georgia	H H A A A A A A A A A H H H A A A A A H H H H H H H	L W W W W L W L W W L W W L W W L W W W L W W W L W	23-30 40-20 40-33 36-22 42-13 33-14 23-28 32-23 26-31 19-13 32-26 19-23 37-21 32-17 28-15 20-23 40-5 45-12 33-30 23-21 19-20 38-8 42-31 42-24 35-29	J11 Davidson
F27 Washington & Lee Southern Conference Tournamen F29 Kentucky M1 Vanderbilt M3 Mississippi A&M (State) M4 Alabama % first game in the Indoor Ath 1924-25 Record: 20-5 (H: 8-2, A: 7-3, Southern Conference 6-2, Tour Coach: Monk McDonald J8 Durham Elks J13 Durham Elks J16 Guilford J17 Davidson J20 Lynchburg J22 Wake Forest J24 Duke J31 Maryland F2 Harvard F3 Crescent AC (Brooklyn) F4 Navy F5 VMI F6 Washington & Lee F10 NC State F12 South Carolina F14 Duke F17 Wake Forest F19 NC State F19 NC State F19 NC State F11 Virginia	H ATL ATL ATL ATL OF STATE ATL ATL ATL ATL ATL ATL ATL ATL ATL AT	W W W W W W W W W W W W W W W W W W W	37-20 33-23 26-18 Can) 46-27 51-12 37-10 44-13 26-12 22-18 25-21 21-16 22-23 24-32 20-39 31-19 31-15 27-17 27-28 34-18 43-24 29-10 26-15	J24 Charlotte Monograms J27 Wake Forest J29 NC State J31 Duke F3 Virginia Tech F4 Virginia F5 VMI F7 Maryland F8 Maryland F9 Navy F12 NC State F15 Wake Forest F19 Maryland F22 Duke Southern Conference Tournament F25 Tennessee F26 Auburn F28 Georgia 1927-28 Record: 17-2 (H: 10-0, A: 6-1, Southern Conference 7-1, Tied Coach: James Ashmore D3 Durham YMCA D10 Salisbury YMCA D27 Charlotte Monograms D29 Tulane D30 Tulane D31 Tulane D31 Tulane D31 Guilford	H H A A A A A A A A TL ATL ATL ATL ATL H H A A A A A H H H	L W W W W L W L W L W L W W L W W W L W	23-30 40-20 40-33 36-22 42-13 33-14 23-28 32-23 26-31 19-13 32-26 19-23 37-21 32-17 28-15 20-23 40-5 45-12 33-30 23-21 19-20 38-8 42-31 42-24	J11 Davidson CHAR L 20-22 J14 Guilford H W 49-24 J16 Washington & Lee H L 17-27 J21 Charlotte Monograms H W 23-19 J25 Wake Forest RAL W 49-18 J28 NC State A W 27-25 F1 Duke H L 14-35 F5 Virginia Tech A W 30-21 F6 Washington & Lee A L 24-39 F7 Virginia A W 40-37 F8 Maryland A L 26-34 F11 NC State H L 26-28 F12 Loyola, Chicago H L 25-26 F15 Duke A L 36-37 F18 Wake Forest H W 37-15 F19 Maryland H L 22-29 F21 Virginia Tech H W 37-14 F22 Navy A W 43-33 F24 Davidson H W 19-10 Southern Conference Tournament F28 Georgia ATL L 17-26 1930-31 Record: 15-9 (H: 10-3, A: 3-4, N: 1-1) Southern Conference 6-6, Tied 9th Place Coach: James Ashmore L W 31-14 J7 Raleigh YMCA H W 33-13 J9 Randolph-Macon H W 34-13 J8 J8 J8 J8 J8 J8 J8 J8 J8



J20	Wake Forest	Н	W	30-13
J23	Virginia Tech	Н	L	28-31
J27	NC State	Н	W	22-16
J31	Duke	Α	L	18-30
F3	NC State	Α	L	20-23
F5	Virginia Tech	Α	W	30-24
F6	VMI	Α	W	42-13
F7	Virginia	Α	W	28-24
F9	Washington & Lee	Α	L	31-39
F10	Maryland	Α	L (OT)	31-33
F12	Davidson	Н	L	28-30
F14	Duke	Н	L	23-34
F19	Wake Forest	RAL	W	45-25
F21	VMI	Н	W	30-21
F24	Sewanee (Univ./the South)	Н	W	37-28
1931	Southern Conference Tourna	ment		
F27	Vanderbilt	ATL	W	23-21
F28	Maryland	ATL	L	17-19

1931-32 Record: 16-5 (H: 9-1, A: 2-3, N: 5-1) Southern Conference 6-4, Tied 5th Place Coach: George Shepard

Raleigh YMCA	Н	W	25-14 49-23
			45-29
			37-16
			38-26
0			32-17
NC State	Α	Ľ	18-19
Duke	Н	W	37-20
Wake Forest	RAL	W	34-24
Virginia Tech	Α	W	31-20
Maryland	Α	L	25-26
Virginia	Α	W (OT)	26-24
Davidson	Н	W	32-28
Duke	Α	L	18-24
Maryland	Н	W	32-26
Washington & Lee	Н	W	27-18
NC State	Н	L	17-36
ern Conference Tournament			
Tennessee	ATL	W	35-25
Kentucky	ATL	W	43-42
Auburn	ATL	W	52-31
Georgia	ATL	L	24-26
	Guilford Davidson Furman Virginia Tech Wake Forest NC State Duke Wake Forest Virginia Tech Maryland Virginia Davidson Duke Maryland Washington & Lee NC State ern Conference Tournament Tennessee Kentucky Auburn	Guilford H Davidson CHAR Furman H Virginia Tech H Wake Forest H NC State A Duke H Wake Forest RAL Virginia Tech A Maryland A Virginia A Davidson H Duke A Maryland H Washington & Lee H NC State H verne Conference Tournament Tennessee Kentucky ATL Auburn ATL	Guilford H W Davidson CHAR W Furman H W Virginia Tech H W Wake Forest H W NC State A L Duke H W Wake Forest RAL W Virginia Tech A W Maryland A L Virginia A W (OT) Davidson H W Duke A L Maryland H W Washington & Lee H W NC State H W Verenconference Tournament Tennessee ATL W Kentucky ATL W Auburn ATL W

1932-33

Record: 12-5 (H: 6-1, A: 3-3, N: 3-1) Southern Conference 6-3, Tied 5th Place

Coach: George Shepard

J5	Guilford	Н	W	66-9
J7	Davidson	CHAR	W	56-18
J13	Virginia Tech	Н	W	58-26
J14	Wake Forest	Н	W	36-33
J18	NC State	Н	W	32-23
J21	Wake Forest	RAL	W	38-26
J27	VMI	Н	W	36-17
J31	Duke	Α	L	32-36
F3	Maryland	Α	L	29-42
F4	Navy	Α	L	40-66
F6	VMI	Α	W	32-29
F7	Washington & Lee	Α	W	34-23
F11	Duke	Н	L	24-31
F16	Davidson	Н	W	39-26
F20	NC State	Α	W	35-28
South	<u>iern Conference Tournament</u>			
F24	Virginia Tech	RAL	W	32-27
F25	South Carolina	RAL	L (2 OT)	32-34

1933-34

Record: 18-4 (H: 8-1, A: 7-2, N: 3-1) Southern Conference 12-2, Tied 2nd Place **Coach:** George Shepard

J3	Clemson	Н	W	38-26
J6	Davidson	CHAR	W	38-23
J10	Viscose Club (Roanoke, Va.)	Α	W	26-25
J11	Virginia Tech	Α	W	31-14
J12	VMI	Α	W	38-18
J13	Washington & Lee	A	W	34-24
J16	Wake Forest	Н	W	41-21
J17	VMI	H	W	37-11
J17	Virginia	H	W	44-35
	<u> </u>			
J24	NC State	A	L	30-34
J26	Virginia Tech	Н	W	42-21
J29	Virginia	Α	W	24-23
J30	Maryland	Α	W	28-24
J31	Navy	Α	L	24-26
F3	Duke	Н	W	25-21
F6	Wake Forest	RAL	W	41-24
F10	NC State	Н	W	45-24
F13	Davidson	Н	W	39-25
F16	Duke	Α	W	30-25
F21	South Carolina	Н	L	30-45
South	ern Conference Tournament			
M1	Virginia	RAL	W	27-18
M2	Duke	RAL	L	18-22

1934-35

Record: 23-2 (H: 9-0, A: 9-2, N: 5-0) Southern Conference 12-1, Regular-Season & Tournament Champion

Coach: George Shepard


10	FI		147	04.01
J3	Elon	Н	W	34-21
J5	Davidson	CHAR	W	36-26
J8	Wake Forest	Н	W	31-11
J10	Washington & Lee	Α	W	36-34
J11	VMI	Α	W	24-19
J12	Virginia Tech	Α	W	29-9
J15	Virginia	Н	W	36-20
J18	Maryland	Α	W	39-31
J19	Navy	Α	W	30-19
J21	Crescent AC (Brooklyn)	Α	W	38-32
J22	New York Athletic Club	Α	W	38-32
J23	Army	Α	L	19-29
J28	Virginia Tech	Н	W	29-13
J30	NC State	Н	W	33-27
F2	Wake Forest	RAL	W	32-21
F6	Duke	Α	Ë	27-33
F9	South Carolina	Α	W	32-31
F13	Davidson	Н	W	38-26
F16	Duke	H	W	24-20
F19	NC State	Α	W	37-35
F20	South Carolina	H	W	42-17
F21	VMI	Н.	W	33-20
	iern Conference Tournamen		**	33 20
F28	South Carolina	RAL	W	46-25
M1	NC State	RAL	W	30-28
M2	Washington & Lee	RAL	W	35-27

1935-36

Record: 21-4 (H: 9-1, A: 8-3, N: 4-0) Southern Conference 13-3 2nd Place, SoCon Tournament Champion Coach: Walter Skidmore

J3	Clemson	Н	W	24-23
J4	Davidson	CHAR	W	45-27
J7	Wake Forest	Н	W	26-19
J10	Virginia Tech	Α	W	40-21
J11	Washington & Lee	Α	L	25-28
J13	Virginia	Н	W	38-25
J15	NYŪ	A-MSG%	's L	33-55
J18	NC State	Н	W	37-35
J20	South Carolina	Н	W	38-18
J23	VMI	Α	W	43-21
J24	Virginia	Α	L (OT)	30-33
J25	Maryland	Α	W	44-32
J28	Virginia Tech	Н	W	34-26
F1	South Carolina	Α	W	43-41
F4	Wake Forest	Α	W	32-23
F6	Duke	Н	L (OT)	34-36
F8	Navy	Н	W	39-25
F21	Duke	Α	W	30-28
F24	Clemson	Α	W (OT)	35-34
F27	NC State	Α	W	31-29
F28	VMI	Н	W (OT)	35-31
F29	Davidson	Н	W	31-16
Sout	hern Conference Tourname	ent		
M5		RAL	W	39-21
M6		RAL	W	31-28
M7	Washington & Lee	RAL	W	50-45
	3			


% first game in original Madison Square Garden



1936-37 Record: 18-5 (H: 8-1, A: 8-1, N: 2-3) Southern Conference 14-3, 2nd Place Coach: Walter Skidmore

J5	Leaksville YMCA	Н	W	59-12
J7	Wake Forest	Н	L	23-24
J9	Davidson	CHAR L	(OT)	33-35
J11	VMI	Α	W	56-29
J12	Virginia Tech	Α	W	38-26
J15	NYU	A-MSG	L	30-37
J16	St. Joseph's	Α	W	36-34
J19	NC State	Α	W	41-35
J21	Wake Forest	Α	W	31-30
J26	Virginia	Н	W	33-15
J29	Maryland	Н	W	41-24

F1 NC State	24 21	L LLE Walsa Farant		14/	E / E 1	1049.43
F1 NC State H W F2 Davidson H W	34-31 34-20	J15 Wake Forest J17 The Citadel	H H	W W	54-51 66-36	1942-43
	45-22	J19 VMI	Н	W	53-24	Record: 12-10 (H: 8-3, A: 2-5, N: 2-2) Southern Conference 8-9, 11th Place
9		I .				l '
	44-35	J23 NC State	H	W	52-41	Coach: Bill Lange
	41-35	J27 Navy	A	W	44-40	NOO M-OFI
9	41-25	J30 Wake Forest	A	L	36-42	N28 McCrary Eagles (Asheboro) H W 35-34
	44-32	F3 Clemson	A	W	39-31	D5 Charlotte YMCA H W 42-25
3	19-29		DAN	L	25-44	D8 Fort Bragg R.C. H W 40-28
F25 Duke A W	37-32	F7 Davidson	Н	W	41-28	J1 Maryland A L 40-47
1937 Southern Conference Tournament	04.00	F10 Duke	Н	L	44-50	J2 Virginia LYN L 45-50
M4 Duke RAL W	34-30	F13 McCrary Eagles (Asheboro)	Н	W	45-37	J6 High Point A W 56-27
M5 Wake Forest RAL W	37-35	F16 NC State	Α	W	60-36	J9 Wake Forest H W 49-37
M6 Washington & Lee RAL L	33-44	F19 Clemson	Н	W	47-30	J12 George Washington H L 33-34
		F22 Duke	Α	W	31-27	J15 Virginia Tech A W 38-35
1937-38		Southern Conference Tournament				J16 Washington & Lee A L 28-35
Record: 16-5 (H: 11-0, A: 4-4, N: 1-1)		F29 Clemson	RAL	W	50-41	J20 NC State A L 36-47
Southern Conference 13-2, Regular-Season Char	mpion	M1 Wake Forest	RAL	W	43-35	J29 VMI LYN W 37-35
Coach: Walter Skidmore		M2 Duke	RAL	W	39-23	J30 Wake Forest DUR W 32-31
						F1 Davidson CHAR L 41-57
	47-20	1940-41				F2 Clemson H W 52-33
	60-16	Record: 19-9 (H: 12-1, A: 6-5, N				F6 Duke H L 39-51
J8 Davidson CHAR W	37-35	Southern Conference 14-1, Regu	ılar-Sea	son Cha	ampion,	F9 NC State H W 45-38
J11 Wake Forest H W	31-26	NCAA Final Eight				F12 Davidson H W 50-27
J13 Virginia Tech A W	38-32	Coach: Bill Lange				F16 Maryland H L 31-40
J14 VMI A W	31-17					F18 Richmond A L 51-53
J15 Washington & Lee A W	34-31	D5 Greensboro YMCA	Н	W	48-32	F20 South Carolina H W 50-27
J18 Wake Forest A L	34-44	D7 Hanes Hosiery (Winston-Salem)	Α	L	32-33	F26 Duke A L 24-43
J21 Princeton A L	32-53	D13 Guilford	Α	W	51-26	
J22 St. Joseph's A L	29-34	D14 McCrary Eagles (Asheboro)	Н	W	46-35	1943-44
J25 NC State H W	39-31	D31 Hanes Hosiery (Winston-Salem)	Н	W	45-40	Record: 17-10 (H: 7-5, A: 5-4, N: 5-1)
J28 Maryland H W	43-24	J2 Lehigh	Н	W	62-58	Southern Conference 9-1, Regular-Season Champion
	44-34		A-MSG	Ĺ	41-42	Coach: Bill Lange
F5 NYU H W	57-39	J6 St. Joseph's	Α	L	41-42	8
F9 Davidson H W	41-30	J10 Washington & Lee	Α	W	43-39	D1 Camp Butner H W 46-35
	34-24	J11 VMI	Α	W	56-30	D3 Columbia Air Base H W 47-35
	48-22	J14 Wake Forest	Н	W	61-45	D4 Cherry Point M.A.S. H L 34-41
	42-39	J18 NYU	Н	Ĺ	49-53	D9 Fort Bragg R.C. A L 44-52
	41-32	J21 NC State	Α	w	47-26	D11 Milligan H L 35-42
F25 Duke A L	33-39	J24 Maryland	A	W	55-36	D16 Catawba ELK W 74-37
Southern Conference Tournament	33 33	J25 Navy	A	Ľ	34-42	D18 Fort Jackson H L 53-57
M3 Washington & Lee RAL L	33-48	J28 Wake Forest	A	w	43-40	D20 Seymour Johnson AFB A W 48-42
Wis Washington & Lee 107.E	33 40	J31 Virginia Tech	Н	W	60-35	D30 Fort Bragg R.C. H L 25-41
1938-39		F3 Maryland	H	W	44-29	J5 Virginia A L 36-39
		F4 Davidson	Н	W	38-30	J8 Davidson CHAR W 43-37
Record: 10-11 (H: 7-4, A: 2-4, N: 1-2)		F7 Duke		W		
Southern Conference 7-7, 7th Place		F10 Clemson	Н	W	51-33 76-53	
Coach: Walter Skidmore			Н			
10 All 1: 01 : 1: (D 1) 110/ W	F7 10	F12 NC State	Н	W	60-30	J15 NC State H W 52-24
J2 Atlantic Christian (Barton) H% W	57-19	F17 Washington & Lee	Н	W	65-32	J18 Duke A W 37-33
J3 Princeton H L	20-30	F20 Duke	A	L	33-35	J20 VMI LYN W 50-22
	44-31	F22 Davidson	W-S	W	39-31	J22 Virginia Tech H W 42-29
J7 Davidson CHAR L	39-46	Southern Conference Tournament	D 4 1		07.00	J26 NC State A W 42-27
J12 Virginia A L	29-37	F27 Duke	RAL	L	37-38	J29 Richmond A W 49-45
J13 VMI A W	35-28	NCAA Eastern Regional				F2 Basic Training Ctr. #10 A-GBO L 40-53
J14 Washington & Lee LYN W	46-39		MAD	L	20-26	F5 Duke H L 40-41
J17 Wake Forest H L	37-57	M22 Dartmouth	MAD	L	59-60	F8 Davidson H W 43-40
J18 Virginia Tech H L	35-36					F10 Duke A W 39-30
	32-34	1941-42				F12 Norfolk N.T.S. A L 43-56
	38-46	Record: 14-9 (H: 10-1, A: 3-7, N				Southern Conference Tournament
J24 NC State A L	22-35	Southern Conference 9-5, 7th Pl	ace			F25 Richmond RAL W 62-41
J31 Wake Forest A W	56-54	Coach: Bill Lange				F25 Virginia Tech RAL W 39-24
	41-66	NO7 1 1 1 1 1 1 1 1 1 1 1 1 1 1 1 1 1 1 1		14.	60.01	F26 Duke RAL L 27-44
	43-41	N27 Lynn's White Flash (Raleigh)	Н	W	63-31	1044.45
	35-28	D9 Hanes Hosiery (Winston-Salem)		L	55-66	1944-45
F10 Duke H W	37-32		CHAR	W	37-22	Record: 22-6 (H: 9-3, A: 7-3, N: 6-0)
	48-37	D16 High Point YMCA	A	W	35-23	Southern Conference 11-3 4th Place,
	40-25	D31 McCrary Eagles (Asheboro)	Н	W	43-41	SoCon Tournament Champion
F24 Duke A L	38-41	J3 St. Joseph's	A	L	28-33	Coach: Ben Carnevale
Southern Conference Tournament		J10 Fordham	Н	W	34-25	
M1 Clemson RAL L	43-44	J13 Wake Forest	Н	W	51-30	D6 Fort Bragg P.C. H W 44-20
% first game played in Woollen Gym		J16 Clemson	Α	W	54-34	D9 Camp Butner (Durham) DUR W (OT) 43-41
		J17 South Carolina	Α	L	36-38	D13 High Point H W 75-18
1939-40		J20 NC State	Н	W	41-28	D15 Catawba A W 67-35
Record: 23-3 (H: 13-1, A: 5-1, N: 5-1)		J27 Wake Forest	Α	L	20-36	D16 South Carolina A L 27-38
Southern Conference 11-2 2nd Place,		J30 VMI	Н	W	49-28	D19 Morris Field Flyers (Elkin) A W 51-29
SoCon Tournament Champion		F3 Davidson	Н	W	45-38	J3 Wake Forest H W 65-29
Coach: Bill Lange		F7 Duke	Н	L	40-52	J5 Maryland H W 53-28
		F12 NC State		_ (OT)	30-32	J6 South Carolina H L 40-41
	49-32	F13 Washington & Lee	Н	W	62-26	J10 Davidson CHAR W 47-32
D15 Lynn's White Flash (Raleigh) H W	49-42	F18 Akron Goodyear	Н	W	32-31	J12 Norfolk N.A.S. H L 22-59
	43-32	F20 Maryland	Α	W	34-30	J13 Virginia LYN W 42-35
D29 Greensboro Eatman-Smith's H W	70-28	F21 Navy	A L	_ (OT)	39-42	J16 Fort Bragg R.C. A L 34-44
D30 McCrary Eagles (Asheboro) A W	42-38	F24 Richmond	Н	W	47-30	J18 Virginia Tech A W 55-30
J3 Appalachian State H W	58-49	F27 Duke	A L	_ (OT)	40-41	J20 Duke H L 41-50
J4 Catawba H W	29-25	Southern Conference Tournament				J22 Wake Forest A W 65-40
J6 Davidson CHAR W	55-47	M5 Wake Forest	RAL	L	26-32	J24 Virginia Tech H W 60-28
J11 Virginia Tech W-S W	46-25					J26 NC State H W 61-46
		254				




J27	High Point	Α	W	76-25
F1	William & Mary	Н	W	80-46
F3	Norfolk N.A.S.	Α	L	46-65
F6	Catawba	Н	W	64-30
F7	Davidson	Н	W	89-20
F12	NC State	Α	W	43-35
F14	Duke	Α	W	50-38
1945	Southern Conference Tourn	<u>ament</u>		
F22	NC State	RAL	W	52-28
F23	South Carolina	RAL	W	39-26
F24	Duke	RAL	W	49-38


Record: 30-5 (H: 13-1, A: 14-2, N: 3-2)
Southern Conference 13-1, Regular-Season Champion,
NCAA Finalist
Coach: Ben Carnevale

N28 Fort Bragg R.C.	Н	W	54-50
D5 Camp Lee (Va.)	Н	W	55-40
D8 Camp Pickett (Va.)	Н	W	64-46
D11 Greensboro ORD	Α	L	63-64
D14 Catawba	Н	W	65-32
D15 Davidson	Н	W	63-31
D21 South Carolina	Н	W	56-32
D27 NYU	A-MSG	W	43-41
D29 St. Joseph's (Pa.)	Α	W	47-36
J5 Fort Bragg A.O.C.	Н	W	65-33
J7 Maryland	Н	W	64-28
J9 Duke	Н	L (OT)	46-51
J11 Virginia	Α	W	44-32
J12 Virginia Tech	Α	W	48-40
J15 Davidson	Α	W	58-30
J18 High Point	Α	W	65-34
J19 South Carolina	Α	W	52-31
J23 NC State	Н	W	71-34
J25 High Point	Н	W	57-16
J26 Camp Lee (Petersbu		W	50-49
J28 Wake Forest	Α	W	70-47
F2 Wake Forest	Н	W	61-32
F5 Greensboro ORD	Н	W	74-39
F8 Maryland	Α	W	33-31
F9 Navy	Α	W	51-49
F11 NC State	Α	W	55-44
F13 Virginia Tech	Н	W	63-42
F16 Duke	Α	W	54-44
F20 Catawba	Α	W	64-38
F23 Little Creek A.B. (No		L	46-60
Southern Conference Tourna		147	F 4 0 =
F28 Maryland	RAL	W	54-27
M1 Wake Forest	RAL	L	29-31

M21	NCAA Eastern Regional NYU Ohio State	NYC NYC W	W V (OT)	57-49 60-57
	NCAA Championship Oklahoma A&M (State)	NYC	L	40-43
South	47 d: 19-8 (H: 11-2, A: 5-5, Nern Conference 10-2, 2nd u: Tom Scott			
J25 J28 J30 F1 F3 F7 F8 F11 F14 F17 F18 F20 F28	Virginia Maryland Navy South Carolina Wake Forest NC State NYU Virginia Tech Davidson Duke Georgia Tech South Carolina Davidson Wake Forest Duke	H H A A H A-MSG H A H H	W W W L L W W L L W W W W W W W W W W W	63-29 47-46 48-33 44-41 51-65 53-60 58-42 62-65 50-48 63-38 57-61 35-39 70-49 46-48 47-60 57-51 55-46 49-28 53-47 46-38 53-47
	ern Conference Tournament Richmond South Carolina NC State	DUR DUR DUR	W W L	55-43 58-33 48-50
South	.48 d: 20-7 (H: 11-1, A: 6-5, N lern Conference 11-4, 3rd F l: Tom Scott			
D10 D12 D31 J3 J5 J6 J9 J10 J12 J15 J17 J24 J26 J30 F3 F7 F114 F16 F21 F24 F27 South MM5	Loyola Maryland Maryland Tennessee South Carolina Virginia Tech Washington & Lee Wake Forest NYU Temple Pennsylvania Virginia Tech Davidson NC State Duke Maryland William & Mary Wake Forest NC State Davidson NC State Ouke Maryland Virginia Tech Tech Davidson NC State Duke Maryland Virginia Tech NC State Davidson NC State Davidson NC State Davidson NC State Davidson Duke Virginia Tech NC State	H H H H A A H H A A A A H H A A A A H H A A A H H A A A H H A A A H H A A A H H A A A H H A A A A H H A A A A H H A	W W W W W W W W W L L W W L L W L W L L W L W L L W L W L L W L W L L W L W L W L W L W L L W	51-32 51-30 74-22 54-36 59-43 64-47 70-46 52-43 63-45 39-31 60-36 56-35 51-61 52-46 68-35 50-42 42-81 48-42 51-47 63-61 47-53 45-69 52-46 45-56
South	.49 d: 20-8 (H: 10-3, A: 6-3, N nern Conference 13-5, 3rd F n: Tom Scott			
D2 D4 D6 D9 D10 D28	Lenoir-Rhyne Guilford Elon Catawba Hanes Hosiery (Winston-Salem) Arizona	H H H A LAF	W W W W W	68-51 52-32 66-32 57-47 64-60 60-49



				A 100 TO
J3	Maryland	Н	W	55-47
J6		A-MS		48-72
18	Virginia Tech	Α	W	56-48
10		H	Ĺ	41-64
12	Wake Forest	Α	W	55-50
15	Washington & Lee	LYN	W	69-52
20	William & Mary	Н	W	69-61
22	NC State	Α	L	36-67
24	Virginia Tech	Н	W	78-59
28	Davidson	Н	L	37-47
29	Furman	Н	W	61-44
31	Tennessee	Α	L	56-84
5	Duke	Н	W	64-34
11	Maryland	Α	W	66-52
12	George Washington	Α	L	41-53
15	Wake Forest	Н	W	69-54
19	NC State (-/18)	Н	L	39-79
21	South Carolina	Α	W	62-48
22		CHAF	R W	53-52
25	Duke	Α	W	64-40
	ern Conference Tournament			
M3	Maryland	DUR		79-61
14	NC State (-/15)	DUR	L	40-43
eco out	-50 rd: 17-12 (H: 7-3, A: 9-6, nern Conference 13-6, 5th h: Tom Scott			
eco out oac	rd: 17-12 (H: 7-3, A: 9-6, hern Conference 13-6, 5th h: Tom Scott		W	57-39 58-50
Sout Soac	rd: 17-12 (H: 7-3, A: 9-6, hern Conference 13-6, 5th	Place H		57-39 58-50 48-62
Reco Sout Coac 01 03	rd: 17-12 (H: 7-3, A: 9-6, hern Conference 13-6, 5th h: Tom Scott Elon Richmond	Place H A	W W	58-50
South Soac 01 03 05 07	rd: 17-12 (H: 7-3, A: 9-6, hern Conference 13-6, 5th h: Tom Scott Elon Richmond Virginia Tech	Place H A A	W W L	58-50 48-62
Record South Coac 01 03 05 07 09 Dixie	rd: 17-12 (H: 7-3, A: 9-6, hern Conference 13-6, 5th h: Tom Scott Elon Richmond Virginia Tech Lenoir-Rhyne George Washington Classic	Place H A A H	W W L L (3 OT)	58-50 48-62 78-79 44-54
6000 6000 6000 6000 6000 6000 6000 600	rd: 17-12 (H: 7-3, A: 9-6, hern Conference 13-6, 5th h: Tom Scott Elon Richmond Virginia Tech Lenoir-Rhyne George Washington Classic West Virginia	Place H A A H RAL	W W L L (3 OT) L	58-50 48-62 78-79 44-54 50-58
Reco South Coac 01 03 05 07 09 0ixie 028	rd: 17-12 (H: 7-3, A: 9-6, hern Conference 13-6, 5th h: Tom Scott Elon Richmond Virginia Tech Lenoir-Rhyne George Washington Classic West Virginia Duke	Place H A A H RAL RAL	W W L L (3 OT) L W	58-50 48-62 78-79 44-54 50-58 59-52
Record South Coac 1	rd: 17-12 (H: 7-3, A: 9-6, hern Conference 13-6, 5th h: Tom Scott Elon Richmond Virginia Tech Lenoir-Rhyne George Washington Classic West Virginia Duke Rhode Island	Place H A A H RAL RAL RAL	W W L L (3 OT) L W L (OT)	58-50 48-62 78-79 44-54 50-58 59-52 60-65
Reco South Coac D1 D3 D5 D7 D9 Dixie D28 D29 D30 J2	rd: 17-12 (H: 7-3, A: 9-6, hern Conference 13-6, 5th h: Tom Scott Elon Richmond Virginia Tech Lenoir-Rhyne George Washington Classic West Virginia Duke Rhode Island Maryland	Place H A A H RAL RAL H	W W L L (3 OT) L W L (OT) W	58-50 48-62 78-79 44-54 50-58 59-52 60-65 55-53
Record Coac	rd: 17-12 (H: 7-3, A: 9-6, hern Conference 13-6, 5th h: Tom Scott Elon Richmond Virginia Tech Lenoir-Rhyne George Washington Classic West Virginia Duke Rhode Island Maryland Hanes Hosiery (Winston-Salem	Place H A A H RAL RAL H A A	W W L L (3 OT) L L W L (OT) W L	58-50 48-62 78-79 44-54 50-58 59-52 60-65 55-53 48-52
Reco Reco Reco Reco Reco Reco Reco Reco	rd: 17-12 (H: 7-3, A: 9-6, hern Conference 13-6, 5th h: Tom Scott Elon Richmond Virginia Tech Lenoir-Rhyne George Washington Classic West Virginia Duke Rhode Island Maryland Hanes Hosiery (Winston-Salem Davidson	Place H A A H RAL RAL H A A A	W W L L (3 OT) L W L (0T) W L W W	58-50 48-62 78-79 44-54 50-58 59-52 60-65 55-53 48-52 63-53
Reco Reco Reco Reco Reco Reco Reco Reco	rd: 17-12 (H: 7-3, A: 9-6, hern Conference 13-6, 5th her Conference 13-	Place H A A A H RAL RAL H O A A	W W L (3 OT) L W (OT) W L W L	58-50 48-62 78-79 44-54 50-58 59-52 60-65 55-53 48-52 63-53 44-83
01 03 05 07 09 029 029 030 012 015 017 019	rd: 17-12 (H: 7-3, A: 9-6, hern Conference 13-6, 5th h: Tom Scott Elon Richmond Virginia Tech Lenoir-Rhyne George Washington Classic West Virginia Duke Rhode Island Maryland Hanes Hosiery (Winston-Salem Davidson Kentucky (-/2) Miami	Place HAAAH RAL RAL AAAAA	W W L L (3 OT) L W L (OT) W L W L W W	58-50 48-62 78-79 44-54 50-58 59-52 60-65 55-53 48-52 63-53 44-83 55-53
Coac Coac Coac Coac Coac Coac Coac Coac	rd: 17-12 (H: 7-3, A: 9-6, hern Conference 13-6, 5th h: Tom Scott Elon Richmond Virginia Tech Lenoir-Rhyne George Washington Classic West Virginia Duke Rhode Island Maryland Hanes Hosiery (Winston-Salem Davidson Kentucky (-/2) Miami	Place H A A H RAL RAL H A A A A A	W W L L (3 OT) L W L (OT) W L W L W W W	58-50 48-62 78-79 44-54 50-58 59-52 60-65 55-53 48-52 63-53 44-83 55-53 65-51
Reco South Coac D1 D3 D5 D7 D9 Dixie D28 D29 D30 P1 P1 P1 P1 P1 P1 P1 P1 P1 P1 P1 P1 P1	rd: 17-12 (H: 7-3, A: 9-6, hern Conference 13-6, 5th h: Tom Scott Elon Richmond Virginia Tech Lenoir-Rhyne George Washington Classic West Virginia Duke Rhode Island Maryland Hanes Hosiery (Winston-Salem Davidson Kentucky (-/2) Miami Miami Wake Forest	Place HAAAH RALL RALL HAAAAAAAAAAAAAAAAAAAAAA	W W L L (3 OT) L W L (OT) W L W L W W W W	58-50 48-62 78-79 44-54 50-58 59-52 60-65 55-53 48-52 63-53 44-83 55-53 65-51 54-50
Coac D1 D3 D3 D3 D3 D3 D3 D3	rd: 17-12 (H: 7-3, A: 9-6, hern Conference 13-6, 5th hern Conference 13-6, 5th hern Conference 13-6, 5th hern Scott Elon Richmond Virginia Tech Lenoir-Rhyne George Washington Classic West Virginia Duke Rhode Island Maryland Hanes Hosiery (Winston-Salem Davidson Kentucky (-/2) Miami Miami Wake Forest South Carolina	Place HAAAH RALL HAAAAAAAAAH	W W L L (3 OT) L W L (OT) W L W L W W W W W	58-50 48-62 78-79 44-54 50-58 59-52 60-65 55-53 48-53 44-83 55-53 65-51 54-50 64-42
Coac D1 D3 D3 D5 D7 D9 D1 D3 D28 D29 D30 D1 D1 D1 D1 D1 D1 D1 D	rd: 17-12 (H: 7-3, A: 9-6, Inern Conference 13-6, 5th her Conference 13	Place HAAAH RALL RALL HAAAAAAAAAAAAAAAAAAAAAA	W W L L (3 OT) L W L (OT) W L W L W W W W	58-50 48-62 78-79 44-54 50-58 59-52 60-65 55-53 44-83 55-53 65-51 54-50 64-42 57-61
Coac Coac Coac Coac Coac Coac Coac Coac	rd: 17-12 (H: 7-3, A: 9-6, hern Conference 13-6, 5th hern Conference 13-6, 5th hern Conference 13-6, 5th hern Scott Elon Richmond Virginia Tech Lenoir-Rhyne George Washington Classic West Virginia Duke Rhode Island Maryland Hanes Hosiery (Winston-Salem Davidson Kentucky (-/2) Miami Miami Wake Forest South Carolina	Place HAAAH RALL HAAAAAAAAH H	W W L (3 OT) L W (OT) W L W W W W W W L L	58-50 48-62 78-79 44-54 50-58 59-52 60-65 55-53 48-52 63-53 44-83 55-51 54-50 64-42 57-61 66-53
Reco South Coac D1 D3 D5 D7 D9 Dixie D28 D29 D30 P1 P1 P1 P1 P1 P1 P1 P1 P1 P1 P1 P1 P1	rd: 17-12 (H: 7-3, A: 9-6, 1 nern Conference 13-6, 5th h: Tom Scott Elon Richmond Virginia Tech Lenoir-Rhyne George Washington Classic West Virginia Duke Rhode Island Maryland Hanes Hosiery (Winston-Salem Davidson Kentucky (-/2) Miami Miami Wake Forest South Carolina NC State (-/12) Virginia Tech	Place HAAAH RALL RALL HAAAAAH HH	W W L C T S T S T S T S T S T S T S T S T S T	58-50 48-62 78-79 44-54 50-58 59-52 60-65 55-53 44-83 55-53 65-51 54-50 64-42 57-61
Coac Coac Coac Coac Coac Coac Coac Coac	rd: 17-12 (H: 7-3, A: 9-6, 1 nern Conference 13-6, 5th h: Tom Scott Elon Richmond Virginia Tech Lenoir-Rhyne George Washington Classic West Virginia Duke Rhode Island Maryland Hanes Hosiery (Winston-Salem Davidson Kentucky (-/2) Miami Miami Wake Forest South Carolina NC State (-/12) Virginia Tech Davidson	Place HAAAH RALL HAAAAH HHHH	W W L L (3 OT) L W L (OT) W L W W W W W W W W W W W W W W W W W	58-50 48-62 78-79 44-54 50-58 59-52 60-65 55-53 44-83 55-53 65-51 54-50 66-53 67-54
Coac Coac	rd: 17-12 (H: 7-3, A: 9-6, hern Conference 13-6, 5th h: Tom Scott Elon Richmond Virginia Tech Lenoir-Rhyne George Washington Classic West Virginia Duke Rhode Island Maryland Hanes Hosiery (Winston-Salem Davidson Kentucky (-/2) Miami Miami Wake Forest South Carolina NC State (-/12) Virginia Tech Davidson The Citadel	Place HAAAH RALL HAAAAH HHHHHHHHHHHHHHHHHHHHH	W W L L (3 OT) L W L (OT) W L W W W W W W W W W W W W W W W W W	58-50 48-62 78-79 44-54 50-58 59-52 60-65 55-53 48-52 63-53 65-51 54-50 64-42 57-61 66-53 77-39
Coac D1 D3 D5 D7 D9 Dixie	rd: 17-12 (H: 7-3, A: 9-6, hern Conference 13-6, 5th hern Scott Elon Richmond Virginia Tech Lenoir-Rhyne George Washington Classic West Virginia Duke Rhode Island Maryland Hanes Hosiery (Winston-Salem Davidson Kentucky (-/2) Miiami Miami Wake Forest South Carolina NC State (-/12) Virginia Tech Davidson The Citadel Maryland	Place HAAAH RALL HAAAAAAAH HHHHAA	W W L L (3 OT) L W L (OT) W L W W W W W W W W W W W W W W W W W	58-50 48-62 78-79 44-54 50-58 59-52 60-65 54-53 44-83 55-53 65-51 64-42 57-61 66-53 67-54 77-39 69-56



F13 William & Mary	Α	W	52-46
F17 Duke	Н	W	58-55
F21 NC State (-/9)	Α	L	44-70
F24 Duke	Α	W	64-46
1950 Southern Conference Tou	rnament		
M2 William & Mary	DUR	L	43-50

Record: 12-15 (H: 6-3, A: 6-7, N: 0-5) Southern Conference 9-8, 9th Place Coach: Tom Scott

Guaci	ii: Ioiii Scott			
N29	McCrary Eagles (Asheboro) A	W	84-57
D2	Elon	Α	W	57-48
D5	Hanes Hosiery (W-Salem)	Α	W	75-58
D7	Richmond	Н	W	69-46
D9	Davidson	Α	W	72-69
D20	Eastern Kentucky	PK	L	62-85
D22	Xavier	PK	L	58-92
Dixie	Classic			
D28	Navy	RAL	L	49-60
D29	Duke	RAL	L	63-71
D30	Rhode Island	RAL	L	69-93
J2	Maryland	Н	L	59-67
J4	NYU	A-MSG	L	60-66
J6	Temple	Α	L	67-70
J11	Wake Forest	Α	W	65-56
J13	Davidson	Н	W	56-53
J15	West Virginia	Н	L	49-62
J19	George Washington	Α	L	71-76
J20	Maryland	Α	L	55-56
J27	NC State (-/8)	Α	L	58-71
J30	Wake Forest	Н	W	82-70
F2	Duke	Н	W	71-68
F3	Furman	Н	W	89-64
F6	George Washington	Н	W	66-60
F9	South Carolina	Α	L	65-66
F10	The Citadel	A	W	71-53
F17	NC State (-/9)	H	L	53-68
F23	Duke	Α	L	72-84

1951-52

Clemson

Record: 12-15 (H: 5-4, A: 5-10, N: 2-1) Southern Conference 8-11, 11th Place Coach: Tom Scott

D1	The Citadel	Α	W	87-69
D3	Furman	Α	W	100-57
D5	Duke (-/12)	Α	L	59-77
D7	Richmond	Α	W	62-56
D17	Hanes Hosiery (W-Salem)	Α	W	70-59
D20	Illinois (-/3)	Α	L	66-86
D22	Bradley	Α	L	66-79
<u>Dixie</u>	Classic			
D27	Southern California	RAL	W	49-45
D28	NC State (-/19)	RAL	L	51-58
D29	Columbia	RAL	W	61-60
J3	Maryland	Н	W	51-47

65-59

J10	Wake Forest	Α	L	53-55
J14	Davidson	Н	W	78-77
J18	Maryland	Α	L	51-71
J19	Temple	Α	W	70-65
J26	NC State	Н	L (OT)	53-58
J29	Wake Forest	Н	L	46-55
F1	Duke	Н	L	66-73
F6	West Virginia (-/12)	Α	L	65-80
F8	The Citadel	Н	W	80-62
F9	Furman	Н	W	68-53
F12	South Carolina	Н	L	68-75
F16	Clemson	Α	L	69-77
F18	Davidson	Α	L (OT)	71-76
F23	NC State	Α	L	52-71
F29	Duke (-/15)	Α	L	64-94

1952-53

Record: 17-10 (H: 8-3, A: 8-4, N: 1-3) Southern Conference 15-6, 8th Place **Coach:** Frank McGuire


D1	The Citadel	Н	W	70-50
D3	Washington & Lee	Н	W	67-48
D6	Richmond	Н	W	80-64
D10	Clemson	Н	W	82-56
Dixie	Classic			
D29	Holy Cross	RAL	L	73-85
D30	Princeton	RAL	W	73-59
D31	Pennsylvania	RAL	L	62-70
J3	Maryland	Н	W	59-49
J6	East Carolina	Α	W	79-66
J8	VMI	Α	W	79-62
J9	Washington & Lee	Α	W	97-75
J13	Davidson	Н	W	71-60
J14	VMI	Н	W	97-58
J17	Maryland	Α	L	66-68
J20	Wake Forest	Н	W	72-68
J24	NC State (-/8)	Α	W	70-69
J30	Davidson	Α	W	73-52
J31	Clemson	Α	W	91-80
F3	Richmond	Α	L (2 OT)	82-87
F6	Duke	Н	L	89-95
F7	NYU	Н	L	78-82
F13		Α	W	76-72
F14	The Citadel	Α	W	94-69
F17	Wake Forest	Α	L	63-89
F21	NC State (-/15)	Н	L	66-87
F27	Duke	Α	L	58-83
	ern Conference Tournament			
М5	NC State (-/12)	RAL	L	54-86

1953-54

Record: 11-10 (H: 6-3, A: 4-3, N: 1-4) ACC 5-6, 5th Place

Coach: Frank McGuire

D11	William & Mary	Н	W	71-61
D12	South Carolina	Н	W	82-56
D19	Clemson	Н	W	85-48



Dixie	Classic			
D28	Navy	RAL	L	62-86
D29	Seton Hall	RAL	L	63-73
D30	Oregon State (-/4)	RAL	L	53-65
J8	The Citadel	Н	W	83-42
J9	Wake Forest	Α	W	66-65
J11	Davidson	Α	W	70-54
J16	Virginia	Н	W	78-66
J19	NC State	Н	L	77-84
F2	Washington & Lee	LYN	W	69-60
F4	Duke (-/8)	Α	L	47-63
F8	Virginia	Α	L	69-83
F11	Wake Forest	Н	L	62-76
F13	Clemson	Α	W	72-56
F16	Davidson	Н	W	89-69
F20	Duke (-/14)	Н	L	63-67
F24	NC State	Α	L	48-57
F27	The Citadel	Α	W	79-52
ACC 1	<u>Fournament</u>			
M4	NC State (-/18)	RAL	L	51-52

1954-55

Record: 10-11 (H: 4-3, A: 4-5, N: 2-3)

ACC 8-6, Tied 4th Place Coach: Frank McGuire

Coac	h: Frank McGuire			
D4	Clemson	Н	W	99-66
D9	South Carolina	Н	W	88-67
D11	William & Mary	Α	L	76-79
D18	Maryland	Н	L	60-70
Dixie	Classic			
D27	Southern California (-/13)	RAL	W	67-58
D28	NC State (-/2)	RAL	L	44-47
D29	Duke (-/18)	RAL	W	65-52
J3	LSU	Α	L	77-84
J4	Alabama (-/13)	Α	L	55-77
J8	Wake Forest	Н	W	95-78
J11	Virginia	Н	W	96-87
J14	South Carolina	Α	W	73-64
J15		Α	W	95-87
J18	NC State (-/2)	Α	W	84-80
F4	Duke	Н	L	68-91
F11	Virginia	GBO	L	73-98
F12	Maryland (-/11)	Α	L	61-63
F16	Wake Forest	Α	W	83-79
F22	NC State (-/6)	Н	L	75-79
F25		Α	L	74-96
	<u> Tournament</u>			
М3	Wake Forest	RAL	L	82-95

1955-56

Record: 18-5 (H: 10-0, A: 3-3, N: 5-2) ACC 11-3, Regular-Season Champion


Coach: Frank McGuire

D3	Clemson	Н	W	73-58
D9	Georgia Tech	CHAR%	W	88-76
D10	South Carolina	Н	W	92-75
D14	Alabama (16/5)	Н	W	99-77
D17	Maryland (16/-)	Α	W	68-62
Dixie	Classic			
D29	Villanova (4/-)	RAL	W	86-63
D30	Duke (4/8)	RAL	W	74-64
D31	NC State (4/3)	RAL	L	60-82
J3	LSU (4/-)	Н	W	95-69
J7	Wake Forest (5/-)	Α	L	71-76
J10	Virginia (5/-)	Н	W	101-65
J13	South Carolina (9/-)	CHAR	W	75-73
J14	Clemson (9/-)	A W	(20	T) 103-99
J16	Maryland (9/-)	Н	W	64-55
J18	NC State (9/3)	Н	W	73-69
F4	Duke (9/10)	Α	L	59-64
F7	William & Mary (9/-)	Н	W	115-63
F11	Virginia (12/-)	Α	W	83-72
F15	Wake Forest (10/-)	Н	W	77-73
F21	NC State (10/6)	Α	L	73-79
F24	Duke (9/11)	Н	W	73-65
ACC 1	Tournament			
M1	Virginia (8/-)	RAL	W	81-77
M2	Wake Forest (8/20)	RAL	L	56-77

% first game in "old" Charlotte Coliseum

Record: 32-0 (H: 8-0, A: 8-0, N: 16-0)
ACC 14-0, Regular-Season & Tournament Champion
NCAA Champion
Coach: Frank McGuire


D4 Furman D8 Clemson D12 George Washington (6/-) D15 South Carolina (6/-) D17 Maryland (6/-) D20 NYU (3/-) D21 Dartmouth (3/-) D22 Holy Cross (3/-) Dixie Classic	H CHAR NOR A N H A-MSG BOS BOS	W W W (OT) W W W	94-66 94-75 82-55 90-86 70-61 64-59 89-61 83-70
D27 Utah (2/-) D28 Duke (2/9) D29 Wake Forest (2/-) J8 William & Mary (2/-) J11 Clemson (2/-) J12 Virginia (2/-) J15 NC State (2/-) J30 Western Carolina (1/-) F9 Duke (1/-) F11 Virginia (1/-) F13 Wake Forest (1/11) F19 NC State (1/-) F22 South Carolina (1/-) F26 Wake Forest (1/13) M1 Duke (1/-) ACC Tournament	RAL RAL A H A A H H A A A H A A A A A A A A A	W W W W W W W W W W W W W W W W W W W	97-76 87-71 63-55 71-61 86-54 102-90 83-57 77-59 65-61 75-73 68-59 72-69 86-57 75-62 69-64 86-72
M7 Clemson (1/-) M8 Wake Forest (1/20) M9 South Carolina (1/-) NCAA East Regional	RAL RAL RAL	W W W	81-61 61-59 95-75
M12 Yale (1/-) M15 Canisius (1/20) M16 Syracuse (1/-) NCAA Final Four	NYC PHI PHI	W W W	90-74 87-75 67-58
M22 Michigan State (1/11) M23 Kansas (1/2)			74-70 54-53
1957-58 Record: 19-7 (H: 6-2, A: 6-2, ACC 10-4, Tied 2nd Place Coach: Frank McGuire	N: 7-3)		
D7 Clemson D10 George Washington D12 Furman (1/-) D14 South Carolina (1/-) University of Kentucky Invitation	H A CHAR H	W W W	79-55 86-59 91-74
D20 Minnesota (1/10) D21 West Virginia (1/8)			70-58
	LEX LEX	W L	70-58 73-67 64-75
Dixie Classic D26 St. Louis (4/18) D27 Duke (4/-) D28 NC State (4/-) J7 William & Mary (4/-) J9 Virginia (3/-) J11 Maryland (3/1) J15 NC State (6/20) J18 Clemson (6/-) F1 South Carolina (7/-) F8 Duke (7/13) F11 Virginia (7/-) F13 Wake Forest (11/-) F15 Notre Dame (11/17) F15 Notre Dame (11/17) F18 NC State (11/9) F22 Maryland (16/14) F28 Duke (9/6) ACC Tournament M6 Clemson (13/-) M7 NC State (13/14)	RAL RAL RAL H H		73-67
Dixie Classic D26 St. Louis (4/18) D27 Duke (4/-) D28 NC State (4/13) J4 Wake Forest (4/-) J7 William & Mary (4/-) J9 Virginia (3/-) J11 Maryland (3/11) J15 NC State (6/20) J18 Clemson (6/-) F1 South Carolina (7/-) F8 Duke (7/13) F11 Virginia (7/-) F13 Wake Forest (11/-) F15 Notre Dame (11/17) F18 NC State (11/9) F22 Maryland (16/14) F28 Duke (9/6) ACC Tournament M6 Clemson (13/-) M7 NC State (13/14) M8 Maryland (13/17)	RAL RAL H H A A H A CHI A RAL	W W W W W L L (OT) W W L W W U W	73-67 64-75 63-48 76-62 39-30 71-45 79-63 82-66 61-74 57-58 90-81 115-88 75-91 73-66 60-57 70-89 81-69 66-59 46-59
Dixie Classic D26 St. Louis (4/18) D27 Duke (4/-) D28 NC State (4/13) J4 Wake Forest (4/-) J7 William & Mary (4/-) J9 Virginia (3/-) J11 Maryland (3/11) J15 NC State (6/20) J18 Clemson (6/-) F1 South Carolina (7/-) F8 Duke (7/13) F11 Virginia (7/-) F13 Wake Forest (11/-) F15 Notre Dame (11/17) F18 NC State (11/9) F22 Maryland (16/14) F28 Duke (9/6) ACC Tournament M6 Clemson (13/-) M7 NC State (13/14)	RAL RAL H H A A A CHI A RAL RAL RAL RAL RAL N: 9-3)	W W W W W L L (OT) W W L W W L W	73-67 64-75 63-48 76-62 39-30 71-45 79-63 82-66 61-74 57-58 90-81 115-88 75-91 73-66 60-57 70-89 81-69 66-59 46-59



D16 South Carolina (13/-)	Α	W	70-57
	А	٧٧	70-57
Blue Grass Festival	1.011	W	01.77
D19 Notre Dame (10/-)	LOU	• • •	81-77
D20 Northwestern (10/6)	LOU	W	78-64
Dixie Classic			
D29 Yale (3/-)	RAL	W	92-65
D30 Michigan State (3/7)	RAL	L	58-75
D31 Cincinnati (4/2)	RAL	W	90-88
J3 Notre Dame (3/-)	CHAR	W	69-54
J8 Wake Forest (3/-)	Н	W	44-34
J14 NC State (3/1)	Α	W	72-68
North-South Doubleheader			
J30 Clemson (2/-)	CHAR	W	60-46
J31 South Carolina (2/-)	CHAR	W	62-50
F4 Maryland (2/-)	Н	W	64-57
F6 Duke (2/-)	Α	W	89-80
F12 Wake Forest (2/-)	Α	W	75-66
F14 Loyola (III.) (2/-)	A-CHI	W	76-57
F18 NC State (1/6)	Н	W	74-67
F21 Maryland (1/-)	Α	L	51-69
F25 Virginia (3/-)	A	Ĺ	68-69
F28 Duke (3/-)	Н	W	72-62
ACC Tournament	- 11	**	72-02
M5 Clemson (5/-)	RAL	W	93-69
M6 Duke (5/-)	RAL	W	74-71
M7 NC State (5/10)	RAL	L	56-80
NCAA East Regional	NAL	L	30-60
	NYC	L	63-76
M10 Navy (9/-)	NYC	L	63-76
1959-60			
1959-60 Record: 18-6 (H: 5-1, A: 4-0, ACC 12-2, Regular-Season Ch Coach: Frank McGuire			
Record: 18-6 (H: 5-1, A: 4-0, ACC 12-2, Regular-Season Ch Coach: Frank McGuire	ampion	١٨/	02.56
Record: 18-6 (H: 5-1, A: 4-0, ACC 12-2, Regular-Season Ch Coach: Frank McGuire D5 South Carolina	ampion H	W	93-56
Record: 18-6 (H: 5-1, A: 4-0, ACC 12-2, Regular-Season Ch Coach: Frank McGuire D5 South Carolina D11 Kansas	ampion H RAL	W	60-49
Record: 18-6 (H: 5-1, A: 4-0, ACC 12-2, Regular-Season Ch Coach: Frank McGuire D5 South Carolina D11 Kansas D12 Kansas State	ampion H RAL RAL		
Record: 18-6 (H: 5-1, A: 4-0, ACC 12-2, Regular-Season Ch Coach: Frank McGuire D5 South Carolina D11 Kansas D12 Kansas State University of Kentucky Invitation	ampion H RAL RAL	W	60-49 68-52
Record: 18-6 (H: 5-1, A: 4-0, ACC 12-2, Regular-Season Ch Coach: Frank McGuire D5 South Carolina D11 Kansas D12 Kansas State University of Kentucky Invitation D18 Kentucky (-/13)	H RAL RAL RAL LEX	W W	60-49 68-52 70-76
Record: 18-6 (H: 5-1, A: 4-0, ACC 12-2, Regular-Season Ch Coach: Frank McGuire D5 South Carolina D11 Kansas D12 Kansas State University of Kentucky Invitation D18 Kentucky (-/13) D19 St. Louis (-/7)	ampion H RAL RAL	W	60-49 68-52
Record: 18-6 (H: 5-1, A: 4-0, ACC 12-2, Regular-Season Ch Coach: Frank McGuire D5 South Carolina D11 Kansas D12 Kansas State University of Kentucky Invitation D18 Kentucky (-/13) D19 St. Louis (-/7) Dixie Classic	H RAL RAL tex LEX LEX	W W L L	60-49 68-52 70-76 52-68
Record: 18-6 (H: 5-1, A: 4-0, ACC 12-2, Regular-Season Ch Coach: Frank McGuire D5 South Carolina D11 Kansas D12 Kansas State University of Kentucky Invitation D18 Kentucky (-/13) D19 St. Louis (-/7) Dixie Classic D28 Minnesota	H RAL RAL aal LEX LEX	W W L L	60-49 68-52 70-76 52-68 72-65
Record: 18-6 (H: 5-1, A: 4-0, ACC 12-2, Regular-Season Ch Coach: Frank McGuire D5 South Carolina D11 Kansas D12 Kansas State University of Kentucky Invitation D18 Kentucky (-/13) D19 St. Louis (-/7) Dixie Classic D28 Minnesota D29 Duke (-/18)	H RAL RAL aal LEX LEX RAL RAL	W W L L W	60-49 68-52 70-76 52-68 72-65 75-53
Record: 18-6 (H: 5-1, A: 4-0, ACC 12-2, Regular-Season Ch Coach: Frank McGuire D5 South Carolina D11 Kansas D12 Kansas State University of Kentucky Invitation D18 Kentucky (-/13) D19 St. Louis (-/7) Dixie Classic D28 Minnesota D29 Duke (-/18) D30 Wake Forest (-/19)	H RAL RAL tex LEX LEX RAL RAL RAL	W W L L W W	60-49 68-52 70-76 52-68 72-65 75-53 50-53
Record: 18-6 (H: 5-1, A: 4-0, ACC 12-2, Regular-Season Ch Coach: Frank McGuire D5 South Carolina D11 Kansas D12 Kansas State University of Kentucky Invitation D18 Kentucky (-/13) D19 St. Louis (-/7) Dixie Classic D28 Minnesota D29 Duke (-/18) D30 Wake Forest (-/19) J2 Notre Dame	H RAL RAL LEX LEX RAL RAL RAL CHAR	W W L L W W L	60-49 68-52 70-76 52-68 72-65 75-53 50-53 75-65
Record: 18-6 (H: 5-1, A: 4-0, ACC 12-2, Regular-Season Ch Coach: Frank McGuire D5 South Carolina D11 Kansas D12 Kansas State University of Kentucky Invitation D18 Kentucky (-/13) D19 St. Louis (-/7) Dixie Classic D28 Minnesota D29 Duke (-/18) D30 Wake Forest (-/19) J2 Notre Dame J9 Wake Forest (19/8)	H RAL RAL LEX LEX RAL RAL RAL CHAR GBO	W W L L W W L W	60-49 68-52 70-76 52-68 72-65 75-53 50-53 75-65 62-59
Record: 18-6 (H: 5-1, A: 4-0, ACC 12-2, Regular-Season Ch Coach: Frank McGuire D5 South Carolina D11 Kansas D12 Kansas State University of Kentucky Invitation D18 Kentucky (-/13) D19 St. Louis (-/7) Dixie Classic D28 Minnesota D29 Duke (-/18) D30 Wake Forest (-/19) J2 Notre Dame J9 Wake Forest (19/8) J13 NC State (16/-)	H RAL RAL LEX LEX RAL RAL RAL CHAR GBO H	W W L W W L W	60-49 68-52 70-76 52-68 72-65 75-53 50-53 75-65 62-59 62-51
Record: 18-6 (H: 5-1, A: 4-0, ACC 12-2, Regular-Season Ch Coach: Frank McGuire D5 South Carolina D11 Kansas D12 Kansas State University of Kentucky Invitation D18 Kentucky (-/13) D19 St. Louis (-/7) Dixie Classic D28 Minnesota D29 Duke (-/18) D30 Wake Forest (-/19) J2 Notre Dame J9 Wake Forest (19/8) J13 NC State (16/-) J16 Virginia (16/-)	H RAL RAL LEX LEX RAL RAL CHAR GBO	W W L W W L W W	60-49 68-52 70-76 52-68 72-65 75-53 50-53 75-65 62-59 62-51 76-57
Record: 18-6 (H: 5-1, A: 4-0, ACC 12-2, Regular-Season Ch Coach: Frank McGuire D5 South Carolina D11 Kansas D12 Kansas State University of Kentucky Invitation D18 Kentucky (-/13) D19 St. Louis (-/7) Dixie Classic D28 Minnesota D29 Duke (-/18) D30 Wake Forest (-/19) J2 Notre Dame J9 Wake Forest (19/8) J13 NC State (16/-) J16 Virginia (16/-) F3 Maryland (17/-)	H RAL RAL LEX LEX RAL RAL CHAR GBO A	W W L W W W W W	60-49 68-52 70-76 52-68 72-65 75-53 50-53 75-65 62-59 62-51 76-57 75-66
Record: 18-6 (H: 5-1, A: 4-0, ACC 12-2, Regular-Season Ch Coach: Frank McGuire D5 South Carolina D11 Kansas D12 Kansas State University of Kentucky Invitation D18 Kentucky (-/13) D19 St. Louis (-/7) Dixie Classic D28 Minnesota D29 Duke (-/18) D30 Wake Forest (-/19) J2 Notre Dame J9 Wake Forest (19/8) J13 NC State (16/-) J16 Virginia (16/-) F3 Maryland (17/-) F8 Clemson (17/-)	H RAL RAL LEX LEX RAL RAL CHAR GBO H GBO A A	W W L W W W W W W	60-49 68-52 70-76 52-68 72-65 75-53 50-53 75-65 62-59 62-51 76-57 75-66 73-54
Record: 18-6 (H: 5-1, A: 4-0, ACC 12-2, Regular-Season Ch Coach: Frank McGuire D5 South Carolina D11 Kansas D12 Kansas State University of Kentucky Invitation D18 Kentucky (-/13) D19 St. Louis (-/7) Dixie Classic D28 Minnesota D29 Duke (-/18) D30 Wake Forest (-/19) J2 Notre Dame J9 Wake Forest (19/8) J13 NC State (16/-) J16 Virginia (16/-) F3 Maryland (17/-) F8 Clemson (17/-) F11 Wake Forest (13/-)	H RAL RAL LEX LEX RAL RAL CHAR GBO H GBO A H H	W W L W W W W W W L	60-49 68-52 70-76 52-68 72-65 75-53 50-53 75-65 62-59 62-51 76-57 75-66 73-54 69-80
Record: 18-6 (H: 5-1, A: 4-0, ACC 12-2, Regular-Season Ch Coach: Frank McGuire D5 South Carolina D11 Kansas D12 Kansas State University of Kentucky Invitation D18 Kentucky (-/13) D19 St. Louis (-/7) Dixie Classic D28 Minnesota D29 Duke (-/18) D30 Wake Forest (-/19) J2 Notre Dame J9 Wake Forest (19/8) J13 NC State (16/-) J16 Virginia (16/-) F3 Maryland (17/-) F8 Clemson (17/-) F11 Wake Forest (13/-) F13 Duke (13/-)	H RAL RAL LEX LEX RAL RAL RAL CHAR GBO H GBO A A H H H	W W L W W W W W W W	60-49 68-52 70-76 52-68 72-65 75-53 50-53 75-65 62-59 62-51 76-57 75-66 73-54 69-80 84-57
Record: 18-6 (H: 5-1, A: 4-0, ACC 12-2, Regular-Season Ch Coach: Frank McGuire D5 South Carolina D11 Kansas D12 Kansas State University of Kentucky Invitation D18 Kentucky (-/13) D19 St. Louis (-/7) Dixie Classic D28 Minnesota D29 Duke (-/18) D30 Wake Forest (-/19) J2 Notre Dame J9 Wake Forest (19/8) J13 NC State (16/-) J16 Virginia (16/-) F3 Maryland (17/-) F8 Clemson (17/-) F11 Wake Forest (13/-) F13 Duke (13/-) F17 NC State (19/-)	H RAL RAL LEX LEX RAL RAL CHAR GBO H GBO A H H	W W L W W W W W W L	60-49 68-52 70-76 52-68 72-65 75-53 50-53 75-65 62-59 62-51 76-57 75-66 73-54 69-80
Record: 18-6 (H: 5-1, A: 4-0, ACC 12-2, Regular-Season Ch Coach: Frank McGuire D5 South Carolina D11 Kansas D12 Kansas State University of Kentucky Invitation D18 Kentucky (-/13) D19 St. Louis (-/7) Dixie Classic D28 Minnesota D29 Duke (-/18) D30 Wake Forest (-/19) J2 Notre Dame J9 Wake Forest (19/8) J13 NC State (16/-) J16 Virginia (16/-) F3 Maryland (17/-) F8 Clemson (17/-) F11 Wake Forest (13/-) F17 NC State (19/-) North-South Doubleheader	H RAL RAL LEX LEX RAL RAL CHAR GBO A A H H A	W W L L W W W W W W W W W W W W	60-49 68-52 70-76 52-68 72-65 75-53 50-53 75-65 62-59 62-51 76-57 75-66 73-54 69-80 84-57 66-62
Record: 18-6 (H: 5-1, A: 4-0, ACC 12-2, Regular-Season Ch Coach: Frank McGuire D5 South Carolina D11 Kansas D12 Kansas State University of Kentucky Invitation D18 Kentucky (-/13) D19 St. Louis (-/7) Dixie Classic D28 Minnesota D29 Duke (-/18) D30 Wake Forest (-/19) J2 Notre Dame J9 Wake Forest (19/8) J13 NC State (16/-) J16 Virginia (16/-) F3 Maryland (17/-) F8 Clemson (17/-) F11 Wake Forest (13/-) F13 Duke (13/-) F17 NC State (19/-) North-South Doubleheader F19 Clemson (19/-)	H RAL RAL LEX LEX RAL RAL CHAR GBO A A H H A CHAR	W W L L W W W W W W W W W W W W W W	60-49 68-52 70-76 52-68 72-65 75-53 50-53 75-65 62-59 62-51 76-57 75-66 73-54 69-80 84-57 66-62
Record: 18-6 (H: 5-1, A: 4-0, ACC 12-2, Regular-Season Ch Coach: Frank McGuire D5 South Carolina D11 Kansas D12 Kansas State University of Kentucky Invitation D18 Kentucky (-/13) D19 St. Louis (-/7) Dixie Classic D28 Minnesota D29 Duke (-/18) D30 Wake Forest (-/19) J2 Notre Dame J9 Wake Forest (19/8) J13 NC State (16/-) J16 Virginia (16/-) F3 Maryland (17/-) F8 Clemson (17/-) F11 Wake Forest (13/-) F13 Duke (13/-) F17 NC State (19/-) North-South Doubleheader F19 Clemson (19/-) F20 South Carolina (19/-)	H RAL RAL LEX LEX RAL RAL CHAR GBO A A H H A CHAR CHAR CHAR CHAR CHAR CHAR	W W W L W W W W W W W W W W W W W W W W	60-49 68-52 70-76 52-68 72-65 75-53 50-53 75-65 62-59 62-51 76-57 75-66 73-54 69-80 84-57 66-62 85-80 81-85
Record: 18-6 (H: 5-1, A: 4-0, ACC 12-2, Regular-Season Ch Coach: Frank McGuire D5 South Carolina D11 Kansas D12 Kansas State University of Kentucky Invitation D18 Kentucky (-/13) D19 St. Louis (-/7) Dixie Classic D28 Minnesota D29 Duke (-/18) D30 Wake Forest (-/19) J2 Notre Dame J9 Wake Forest (19/8) J13 NC State (16/-) J16 Virginia (16/-) F3 Maryland (17/-) F8 Clemson (17/-) F11 Wake Forest (13/-) F13 Duke (13/-) F17 NC State (19/-) North-South Doubleheader F19 Clemson (19/-) F20 South Carolina (19/-) F23 Maryland	H RAL RAL LEX LEX RAL RAL RAL GBO H GBO A A H H A CHAR CHAR CHAR H	W W W L W W W W W W W W W W W W W W W W	60-49 68-52 70-76 52-68 72-65 75-53 50-53 75-65 62-59 62-51 76-57 75-66 73-54 69-80 84-57 66-62 85-80 81-85 81-64
Record: 18-6 (H: 5-1, A: 4-0, ACC 12-2, Regular-Season Ch Coach: Frank McGuire D5 South Carolina D11 Kansas D12 Kansas State University of Kentucky Invitation D18 Kentucky (-/13) D19 St. Louis (-/7) Dixie Classic D28 Minnesota D29 Duke (-/18) D30 Wake Forest (-/19) J2 Notre Dame J9 Wake Forest (19/8) J13 NC State (16/-) J16 Virginia (16/-) F3 Maryland (17/-) F8 Clemson (17/-) F11 Wake Forest (13/-) F13 Duke (13/-) F17 NC State (19/-) North-South Doubleheader F19 Clemson (19/-) F20 South Carolina (19/-) F23 Maryland F25 Virginia	H RAL RAL LEX RAL RAL CHAR GBO A A H H A CHAR CHAR CHAR CHAR CHAR CHAR	W W W L W W W W W W W W W W W W W W W W	60-49 68-52 70-76 52-68 72-65 75-53 50-53 75-65 62-59 62-51 76-57 75-66 73-54 69-80 81-85 81-64 97-58
Record: 18-6 (H: 5-1, A: 4-0, ACC 12-2, Regular-Season Ch Coach: Frank McGuire D5 South Carolina D11 Kansas D12 Kansas State University of Kentucky Invitation D18 Kentucky (-/13) D19 St. Louis (-/7) Dixie Classic D28 Minnesota D29 Duke (-/18) D30 Wake Forest (-/19) J2 Notre Dame J9 Wake Forest (19/8) J13 NC State (16/-) J16 Virginia (16/-) F3 Maryland (17/-) F8 Clemson (17/-) F11 Wake Forest (13/-) F13 Duke (13/-) F17 NC State (19/-) North-South Doubleheader F19 Clemson (19/-) F20 South Carolina (19/-) F23 Maryland	H RAL RAL LEX LEX RAL RAL RAL GBO H GBO A A H H A CHAR CHAR CHAR H	W W W L W W W W W W W W W W W W W W W W	60-49 68-52 70-76 52-68 72-65 75-53 50-53 75-65 62-59 62-51 76-57 75-66 73-54 69-80 84-57 66-62 85-80 81-85 81-64

1960 ACC Tournament M3 Virginia (16/-) M4 Duke (16/-)	RAL RAL	W L	84-63 69-71
1960-61 Record: 19-4 (H: 7-0, A: 6-3, ACC 12-2, Regular-Season Ch Coach: Frank McGuire			
D5 LSU D6 Virginia D13 Kentucky (5/20) D16 Kansas State (5/20) D17 Kansas (5/16) D19 Creighton (5/-) Dixie Classic	H H GBO A A	W W L L W	77-61 81-47 65-70 69-77 78-70 72-64
D29 Maryland (11/-) D30 Villanova (11/-) D31 Duke (11/6) J7 Notre Dame (6/-) J10 Wake Forest (6/-) J14 Virginia (7/-) J18 NC State (6/-) J31 Clemson (4/-) F2 Maryland (5/-) F4 Duke (5/4) F8 South Carolina (6/-) F11 Wake Forest (6/-) F15 NC State (7/-) North-South Doubleheader F17 South Carolina (7/-) F18 Clemson (7/-) F25 Duke (7/6)	RAL RAL CHAR H A A H H A A H CHAR CHAR	W W W W W W W L L W W W	81-57 87-67 76-71 73-71 83-74 92-70 58-52 97-66 63-56 77-81 82-89 93-78 62-56 92-68 61-55 69-66
1961-62 Record: 8-9 (H: 4-2, A: 1-4, N ACC 7-7, Tied 4th Place Coach: Dean Smith	: 3-3)		
D2 Virginia D5 Clemson D11 Indiana J6 Notre Dame J10 Wake Forest J13 Virginia J15 South Carolina J17 NC State F3 Duke (-/6) F6 Maryland F10 Wake Forest F14 NC State North-South Doubleheader F16 Clemson F17 South Carolina F19 Maryland F19 Maryland F24 Duke (-/8)	H A GBO CHAR A GBO H A A H A CHAR CHAR H H	W W L W W L L L L W L W L	80-46 54-52 70-76 99-80 72-91 100-71 83-71 66-56 57-79 62-79 80-87 57-85 69-59 82-97 70-67 74-82
ACC Tournament M1 South Carolina	RAL	L	55-57

1962-63				North-South Doubleheader			
Record: 15-6 (H: 6-2, A: 6-3,	N: 3-1)			F19 South Carolina	CHAR	W	76-63
ACC 10-4, 3rd Place				F20 Clemson	CHAR	W	86-84
Coach: Dean Smith				F23 Virginia) 105-101
				F27 Duke (-/5)	Н	W	71-66
D1 Georgia	Н	W	89-65	ACC Tournament	DAI		76.00
D5 Clemson	Н	W	64-48	M4 Wake Forest	RAL	L	76-92
D8 South Carolina	A	W	75-65	1005.00			
D15 Indiana D17 Kentucky	A A	L W	76-90 68-66	1965-66 Record: 16-11 (H: 8-2, A: 2-7	N. 6 2)		
J2 Yale	H	W	86-77	ACC 8-6, Tied 3rd Place	, IN: 10-∠)		
J5 Notre Dame	A	W (OT)		Coach: Dean Smith			
J9 Wake Forest (10/-)	A	W (01)	70-08	Coach: Dean Siniti			
J14 Maryland (10/-)	A	W	78-56	D1 Clemson	Α	L	74-84
J16 NC State	Ĥ	W (OT)		D4 William & Mary	H%	W	82-68
J19 Virginia	A	W	86-81	D6 Ohio State	Α	W	82-72
F2 Duke (-/3)	Н	L	69-77	D8 Richmond	Н	W	127-76
F7 Maryland	Н	W	82-68	D11 Vanderbilt (-/4)	Α	L	72-81
F9 Wake Forest	Н	L	71-72	D16 Florida State	Н	W	115-80
F12 NC State	Α	W	68-63	D18 Florida	CHAR	W	66-59
North-South Doubleheader				D27 Princeton	GBO	W	75-61
F15 South Carolina	CHAR	W	78-74	Triangle Doubleheader			
F16 Clemson	CHAR	W	79-63	D30 Utah	RAL	W	90-85
F20 Virginia	Н	W	85-73	D31 West Virginia	RAL	L	97-102
F23 Duke (-/2)	Α	L	93-106	J3 Maryland	Н	W	67-52
ACC Tournament				J5 Wake Forest	Α	W	99-83
F28 South Carolina	RAL	W	93-76	J8 Duke (-/1)	Н	L	77-88
M1 Wake Forest	RAL	L	55-56	J12 NC State	Н	W	83-75
1000 04				J15 Virginia	A	L	69-70
1963-64	N			F3 Wake Forest	Н	W	115-87
Record: 12-12 (H: 6-2, A: 2-8	, N: 4-2)			F5 Maryland	Α	L	66-76
ACC 6-8, 5th Place				F7 South Carolina	H A MCC	W	104-70
Coach: Dean Smith				F9 NYU	A-MSG		78-83
DO C		14/	00.07	F12 Virginia Tech	Н	L	75-81
D2 South Carolina D3 Clemson	H A	W L(20T)	92-87 64-66	F15 NC State	Α	L	77-87
D3 Clemson D7 Indiana	CHAR	W W	77-70	North-South Doubleheader F18 Clemson	CHAR	W	70-66
D9 Kentucky (-/9)	A	L	80-100	F19 South Carolina	CHAR	W	83-71
D14 LSU	A	W	76-71	F22 Virginia	Н	W	81-79
D16 Tulane	A	W	109-81	F26 Duke (-/2)	А	L	63-77
D18 Georgia	Ĥ	W	99-71	ACC Tournament	, ,	_	30 //
J4 Notre Dame	GBO	W	78-68	M3 Maryland	RAL	W	77-70
J9 Wake Forest	A	Ľ	71-80	M4 Duke (-/2)	RAL	Ľ	20-21
J11 Duke (-/9)	A	Ĺ	64-84			-	
J13 Maryland	Н	W	97-88	% first game in Carmichael Au	ıditorium		
J15 NC State	Н	W	79-71				
J18 Virginia Tech	Н	L(20T)	88-90	1966-67			
F3 Virginia	Н	W	89-76	Record: 26-6 (H: 8-1, A: 6-2,	N: 12-3)		
F8 Wake Forest	Н	W	81-73	ACC 12-2, Regular-Season & 7	Tourname	ent Cha	ampion
F12 NYU	A-MSG	L	68-69	NCAA Final Four			
North-South Doubleheader				Coach: Dean Smith			
F14 Clemson		L(20T)					
F15 South Carolina	CHAR	W	84-81	D1 Clemson (9/-)	Н	W	76-65
F18 Maryland	Α	L	64-74	D3 Penn State (9/-)	GBO	W	93-63
F22 NC State	A	L	49-51	D9 Tulane (8/-)	Н	W	92-69
F24 Virginia	A	L	64-79	D13 Kentucky (8/4)	A	W	64-55
F29 Duke (-/4)	Н	L	69-104	D17 NYU (6/-)	GBO	W	95-58
ACC Tournament	DAI	14/	90.63	Tampa Invitational Tournament	T A B A	14/	00.00
M5 South Carolina	RAL	W	80-63	D19 Columbia (6/-)	TAM	W	98-66
M6 Duke (-/4)	RAL	L	49-65	D20 Florida State (6/-)	TAM	W	81-54 101-56
1964 65				D27 Furman (3/-) D30 Ohio State (3/-)	GBO CHAR	W	101-56
1964-65 Record: 15-9 (H: 5-2, A: 4-5,	N. 6-21			J2 Princeton (3/-)	CHAR H	L VV	81-91
ACC 10-4, Tied 2nd Place	IN: U-Z)			J2 Princeton (3/-) J4 Wake Forest (3/-)	A	W	76-74
Coach: Dean Smith				J4 wake Forest (3/-) J7 Duke (3/-)	A	W	59-56
OUACH: Deall SHIIIII				J1 NC State (5/-)	H	W	79-78
D1 Clemson (13/-)	Н	W	77-59	J28 Virginia (2/-)	Н	W	103-76
D3 Georgia (13/-)	A	L VV	77-59 61-64	F4 Maryland (2/-)	H	W	85-77
D5 Georgia (13/-) D5 South Carolina (13/-)	A	W	82-71	F7 Virginia (2/-)	A	W	79-75
D7 Kentucky (13/11)	CHAR	W	82-67	F9 Wake Forest (2/-)	H	W	75-73
D10 Tulane	Н	W	111-74	F11 Georgia Tech (2/-)	A	L	80-82
D12 Indiana	A	Ľ	81-107	F14 NC State (2/-)	A	W	77-60
D14 Vanderbilt (-/3)	GBO	W	84-78	North-South Doubleheader			00
Virginia Tech Tournament			-	F17 South Carolina (4/-)	CHAR	W	80-55
D18 Mississippi State	BL	W	84-80	F18 Clemson (4/-)	CHAR	Ľ	88-92
D19 Alabama	BL	Ĺ	61-66	F22 Maryland (5/-)	A	W	79-78
D21 Florida	Α	L	54-73	F25 Virginia Tech (5/-)	Н	W	110-78
J4 Maryland	Α	Ĺ	68-76	M1 S. Carolina (3/-)	Α	L	57-70
J6 Wake Forest	Α	L	85-107	M4 Duke (3/-)	Н	W	92-79
J9 Duke (-/8)	Α	W	65-62	ACC Tournament			
J13 NC State	Н	L	62-65	M9 NC State (4/-)	GBO	W	56-53
J16 Virginia	Α	W	87-80	M10 Wake Forest (4/-)	GBO	W	89-79
J30 Maryland	Н	L	80-91	M11 Duke (4/-)	GBO	W	82-73
F6 NYÚ	GBO	W	100-78	NCAA East Regional			
F9 Wake Forest	Н	W	107-91	M17 Princeton (4/5)	CP	W	78-70
F17 NC State	Α	W	69-68	M18 Boston College (4/9)	CP	W	96-80
				258			




1967 NCAA Final Four			
M24 Dayton (4/-)	LOU	L	62-76
M25 Houston (4/7)	LOU	L	62-84

1967-68

Record: 28-4 (H: 8-1, A: 6-2, N: 14-1) ACC 12-2, Regular-Season & Tournament Champion NCAA Finalist
Coach: Dean Smith

Coach: Dean Smith					
D2 D6 D9 D12 D16	Virginia Tech (4/-) Kent (5/-) Vanderbilt (5/8) Kentucky (5/4) Princeton (7/10)	H H A GBO GBO	W W L W	89-76 107-83 76-89 84-77 71-63	
	lest Classic				
D28 D29 D30 J3 J6 J10 J13 J27 F1 F3 F6	Stanford (5/-) Utah (5/7) Oregon State (5/-) Wake Forest (3/-) Duke (3/-) NC State (3/-) Clemson (3/-) Georgia Tech (3/-) Florida State (3/-) Maryland (3/-) Virginia (3/-)	PORT PORT H H A A CHAR H A	W W W W W W W W	87-78 86-84 68-61 74-62 75-72 68-66 115-83 82-54 86-80 73-67 108-64	
F8	Wake Forest (3/-)	Α	W	80-60	
F10	Virginia Tech (3/-)	A	W	80-70	
F12	NC State (3/-) -South Doubleheader	Н	W	96-84	
F16 F17 F21 F24 F28 M2	Clemson (3/-)	CHAR CHAR H A H	W W W L L(30T)	96-74 84-80 83-60 92-74 86-87 86-87	
	<u>Fournament</u>				
M7 M8 M9 NCAA	Wake Forest (5/-) South Carolina (5/-) NC State (5/-) East Regional	CHAR CHAR CHAR	W W (OT) W	83-70 82-79 87-50	
M15	St. Bonaventure (4/3) Davidson (4/8)	RAL RAL	W W	91-72 70-66	
M22	NCAA Final Four Ohio State (4/-) UCLA (4/2)	LA LA	W L	80-66 55-78	



1968-69
Record: 27-5 (H: 9-0, A: 7-1, N: 11-4)
ACC 12-2, Regular-Season & Tournament Champion,
NCAA Final Four
Coach: Dean Smith

D2	Oregon (2/-)	GBO	W	89-78
D3	Oregon (2/-)	Н	W	106-73
D7	Kentucky (2/3)	Α	W	87-77
D9	Vanderbilt (2/12)	CHAR	W	100-78
D16	Clemson (2/-)	Н	W	90-69
D17	Virginia (2/-)	Н	W	94-67
ECAC	Holiday Festival			
D27	Villanova (2/8)	NYC%	W	69-61
D28	St. John's (2/-)	NYC	L	70-72
D30	Princeton (2/-)	NYC	W	103-76
J4	Duke (4/-)	Н	W	94-70
J8	NC State (2/-)	Н	W	83-63
J11	Virginia Tech (2/-)	Н	W	99-77
J14	Georgia Tech (2/-)	Α	W	101-70
J18	Wake Forest (2/-)	Α	W	94-89
F1	Maryland (2/-)	Н	W	107-87
F4	Virginia (2/-)	Α	W	99-76
F6	Wake Forest (2/-)	Н	W	84-76
F8	Florida State (2/-)	GBO	W	100-82
F10	NC State (2/-)	Α	W	85-62
North	-South Doubleheader			
F14	South Carolina (2/-)	CHAR	L	66-68
F15	Clemson (2/-)	CHAR	W	107-81
F19	Maryland (3/-)	Α	W	88-86
F22	The Citadel (3/-)	Н	W	106-59
F26	South Carolina (2/8)	Α	W	68-62
M1	Duke (2/-)	Α	L	81-87
ACC '	<u>Tournament</u>			
M6	Clemson (4/-)	CHAR	W	94-70
M7	Wake Forest (4/-)	CHAR	W	80-72
M8	Duke (4/-)	CHAR	W	85-74
NCAA	Last Regional			
M13		CP	W	79-78
M15		CP	W	87-85
	\ Final Four			
	Purdue (4/6)	LOU	L	65-92
M22	Drake (4/11)	LOU	L	84-104

% UNC's first game in new Madison Square Garden

1969-70

Record: 18-9 (H: 7-2, A: 6-3, N: 5-4) ACC 9-5, Tied 2nd Place; NIT Participant


Coach: Dean Smith

D1	Florida Southern (7/-)	Н	W	112-47
D3	Mercer (7/-)	Н	W	100-52
D8	Kentucky (7/2)	CHAR	L	87-94
D13	Florida State (5/-)	GBO	W	86-75
D16	Virginia (5/-)	Α	W	80-76
D20	Tulane (7/-)	Α	W	96-87
D22	Rice (7/-)	Α	W	99-87
Carol	ina Classic			
D29	Harvard (4/-)	GBO	W	92-74
D30	Bowling Green (4/-)	GBO	W	89-72
J3	Rice (4/-)	CHAR	W	98-72
J5	South Carolina (4/3)	Α	L	52-65
J7	NC State (4/10)	Α	W	78-69
J10	Duke (4/19)	Н	W	86-78
J15	Clemson (7/-)	Α	W	96-91
J17	Wake Forest (7/-)	Н	L	90-91
J31	Maryland (9/-)	Α	W	77-69
F3	Virginia (9/-)	Н	W	87-72
F5	Wake Forest (7/-)	Α	L	85-88
F9	NC State (7/5)	Н	W	88-86
North	-South Doubleheader			
F13	Clemson (10/-)	CHAR	W	110-66
F14	Georgia Tech (10/-)	CHAR	L	95-104
F18		Н	W	90-83
F21	South Carolina (13/4)	Н	L	62-79
F25	Virginia Tech (19/-)	Н	W	98-70
F28	Duke (19/-)	Α	L	83-91
ACC 1	<u>Fournament</u>			
M5	Virginia	CHAR	L	93-95
	nal Invitation Tournament			
M14	Manhattan	NYC	L	90-95

1970-71

Record: 26-6 (H: 9-0, A: 4-4, N: 13-2) ACC 11-3, Regular-Season Champion, NIT Champion **Coach:** Dean Smith

D1 East Tennessee State	Н	W	109-79
D5 William & Mary	A	W	101-72
D12 Creighton	CHAR	W	106-86
D15 Virginia	Н	W	80-75
Big Four Tournament			
D18 NC State (20/-)	GBO	L	70-82
D19 Duke (20/-)	GBO	W	83-81
D22 Utah (20/-)	Α	L	86-105
D29 Penn State (17/-)	GBO	W	73-57
D30 Northwestern	GBO	W	98-74
J2 Tulane	CHAR	W	101-79
J4 South Carolina (-/2)	Н	W	79-64
J9 Duke (20/-)	Н	W	79-74
J14 Clemson (15/-)	Н	W	92-72
J16 Wake Forest (15/-)	Α	L	84-96
J30 Maryland (20/-)	Н	W	105-79
F4 Wake Forest (16/-)	Н	W	93-75
F8 NC State (16/-)	Α	W	65-63
North-South Doubleheader			
North-South Doubleheader F12 Georgia Tech (11/-)	CHAR	W	87-58
F12 Georgia Tech (11/-)	CHAR CHAR	W	87-58 86-48
F12 Georgia Tech (11/-)			
F12 Georgia Tech (11/-) F13 Clemson (11/-)	CHAR	W	86-48
F12 Georgia Tech (11/-) F13 Clemson (11/-) F17 Maryland (8/-)	CHAR A	W	86-48 100-76
F12 Georgia Tech (11/-) F13 Clemson (11/-) F17 Maryland (8/-) F20 South Carolina (8/7)	CHAR A A	W W L	86-48 100-76 66-72
F12 Georgia Tech (11/-) F13 Clemson (11/-) F17 Maryland (8/-) F20 South Carolina (8/7) F22 Florida State (8/-)	CHAR A A H	W W L W	86-48 100-76 66-72 70-61
F12 Georgia Tech (11/-) F13 Clemson (11/-) F17 Maryland (8/-) F20 South Carolina (8/7) F22 Florida State (8/-) F27 Virginia (13/-)	CHAR A A H A	W W L W	86-48 100-76 66-72 70-61 75-74
F12 Georgia Tech (11/-) F13 Clemson (11/-) F17 Maryland (8/-) F20 South Carolina (8/7) F22 Florida State (8/-) F27 Virginia (13/-) M3 NC State (12/-)	CHAR A A H A	W W L W W	86-48 100-76 66-72 70-61 75-74 97-81
F12 Georgia Tech (11/-) F13 Clemson (11/-) F17 Maryland (8/-) F20 South Carolina (8/7) F22 Florida State (8/-) F27 Virginia (13/-) M3 NC State (12/-) M6 Duke (12/-) ACC Tournament M11 Clemson (13/-)	CHAR A A H A H A	W W L W W L	86-48 100-76 66-72 70-61 75-74 97-81 83-92
F12 Georgia Tech (11/-) F13 Clemson (11/-) F17 Maryland (8/-) F20 South Carolina (8/7) F22 Florida State (8/-) F27 Virginia (13/-) M3 NC State (12/-) M6 Duke (12/-) ACC Tournament M11 Clemson (13/-) M12 Virginia (13/-)	CHAR A A H A H A GBO GBO	W W L W W W L	86-48 100-76 66-72 70-61 75-74 97-81 83-92 76-41 78-68
F12 Georgia Tech (11/-) F13 Clemson (11/-) F17 Maryland (8/-) F20 South Carolina (8/7) F22 Florida State (8/-) F27 Virginia (13/-) M3 NC State (12/-) M6 Duke (12/-) ACC Tournament M11 Clemson (13/-) M12 Virginia (13/-) M13 South Carolina (13/6)	CHAR A A H A H A GBO GBO GBO	W W L W W L	86-48 100-76 66-72 70-61 75-74 97-81 83-92
F12 Georgia Tech (11/-) F13 Clemson (11/-) F17 Maryland (8/-) F20 South Carolina (8/7) F22 Florida State (8/-) F27 Virginia (13/-) M3 NC State (12/-) M6 Duke (12/-) ACC Tournament M11 Clemson (13/-) M12 Virginia (13/-) M13 South Carolina (13/6) National Invitation Tournamen	CHAR A A H A H A GBO GBO GBO	W W L W W L	86-48 100-76 66-72 70-61 75-74 97-81 83-92 76-41 78-68 51-52
F12 Georgia Tech (11/-) F13 Clemson (11/-) F17 Maryland (8/-) F20 South Carolina (8/7) F22 Florida State (8/-) F27 Virginia (13/-) M3 NC State (12/-) M6 Duke (12/-) ACC Tournament M11 Clemson (13/-) M12 Virginia (13/-) M13 South Carolina (13/6) National Invitation Tournamen M20 Massachusetts (13/-)	CHAR A A H A H A GBO GBO GBO GBO NYC	W W L W W L	86-48 100-76 66-72 70-61 75-74 97-81 83-92 76-41 78-68 51-52
F12 Georgia Tech (11/-) F13 Clemson (11/-) F17 Maryland (8/-) F20 South Carolina (8/7) F22 Florida State (8/-) F27 Virginia (13/-) M3 NC State (12/-) M6 Duke (12/-) M6 Duke (12/-) M11 Clemson (13/-) M12 Virginia (13/-) M13 South Carolina (13/6) Mational Invitation Tournamen M20 Massachusetts (13/-) M22 Providence (13/-)	CHAR A A H A GBO GBO GBO GBO NYC NYC	W W L W W L	86-48 100-76 66-72 70-61 75-74 97-81 83-92 76-41 78-68 51-52 90-49 86-79
F12 Georgia Tech (11/-) F13 Clemson (11/-) F17 Maryland (8/-) F20 South Carolina (8/7) F22 Florida State (8/-) F27 Virginia (13/-) M3 NC State (12/-) M6 Duke (12/-) ACC Tournament M11 Clemson (13/-) M12 Virginia (13/-) M13 South Carolina (13/6) National Invitation Tournamen M20 Massachusetts (13/-)	CHAR A A H A H A GBO GBO GBO GBO NYC	W W L W W L	86-48 100-76 66-72 70-61 75-74 97-81 83-92 76-41 78-68 51-52



1971-72

Record: 26-5 (H: 9-0, A: 4-4, N: 13-1) ACC 9-3, Regular-Season & Tournament Champion NCAA Final Four

Coach: Dean Smith

oouo.	. Dean Chile			
D2	Rice (2/-)	Н	W	127-69
D4	Pittsburgh (2/-)	Α	W	90-75
D6	Princeton (2/-)	Α	L	73-89
D11	Virginia Tech (3/-)	Н	W	93-60
Big Fo	our Tournament			
D17	Wake Forest (4/-)	GBO	W	99-76
D18	NC State (4/-)	GBO	W	99-68
D27	Harvard (4/-)	CHAR	W	96-78
Sugar	Bowl Tournament			
D29	St. Joseph's (4/-)	NO	W	93-77
D30	Bradley (4/-)	NO	W	75-69
J8	Furman (3/-)	Н	W	118-66
J12	Clemson (3/-)	Α	W	81-61
J15	Virginia (3/8)	Α	W	85-79
J19	Wake Forest (3/-)	Н	W	92-77
J22	Duke (3/-)	Α	L	74-76
J29	Maryland (3/18)	Н	W	92-72
F3	Wake Forest (4/-)	A-GBO	W	71-59
F7	NC State (4/-)	Н	W	101-78
North-	-South Doubleheader			
F11	Clemson (3/-)	CHAR	W	73-50
F12	Georgia Tech (3/-)	CHAR	W	118-73
F16	Maryland (3/19)	A L	(OT)	77-79
F19	Notre Dame (3/-)	NYC	W	99-74
F23	Georgia Tech (5/-)	Н	W	87-66
F26	Virginia (5/13)	Н	W	91-78
F29	NC State (5/-)	Α	L	84-85
M4	Duke (3/-)	Н	W	93-69
ACC T	<u>'ournament</u>			
M10	Duke (3/-)	GBO	W	63-48
M11	Maryland (3/13)	GBO	W	73-64
NCAA	East Regional			
M16	South Carolina (2/6)	MOR	W	92-69
M18	Pennsylvania (2/3)	MOR	W	73-59
NCAA	Final Four			
M23	Florida State (2/10)	LA	L	75-79
M25	Louisville (2/4)	LA	W	105-91



1972-73 Record: 25-8 (H: 6-3, A: 4-2, N: 15-3)
ACC 8-4, 2nd Place; NIT Semifinalist **Coach:** Dean Smith

N25 St. Thomas (Fla.)	Н	W	107-62
D2 Pittsburgh	Н	W	99-70
D5 Dartmouth	GBO	W	128-86
D9 Virginia Tech (13/-)	CHAR	W	96-82
D11 Kentucky (13/8)	LOU	W	78-70
Big Four Tournament			
D15 Duke (11/-)	GBO	W	91-86
D16 NC State (11/6)	GBO	L	61-68
D22 California (13/-)	Α	W	64-61
Rainbow Classic			
D28 Utah (11/-)	HON	W	73-61
D29 Washington (11/-)	HON	W	89-72
D30 Louisville (11/-)	HON	W	89-86
J4 Furman (9/-)	CHAR	W	100-67
J6 Nebraska (9/-)	GBO	W	79-62
J10 Clemson (7/-)	Н	W	92-58
J17 Wake Forest (4/-)	A-GBO	W	99-80
J20 Duke (4/-)	Н	W	82-71
J25 Virginia (3/-) J27 Maryland (3/4)	H A	L L	78-84 88-94
J31 Wake Forest (8/-)	H	W	69-51
F5 NC State (8/2)	А	L	73-76
North-South Doubleheader	A	L	/3-/0
F9 Georgia Tech (6/-)	CHAR	W	107-72
F10 Clemson (6/-)	CHAR	W	84-69
F14 Maryland (6/10)	Н	W	95-85
F17 Florida State (6/-)	NYC	W	91-79
F21 Miami (Ohio) (6/-)	Н	Ľ	92-102
F24 Virginia (6/-)	Α	W	76-68
F27 NC State (6/2)	Н	L	78-82
M3 Duke (7/-)	Α	W	72-70
ACC Tournament			
M8 Wake Forest (8/-)	GBO I	(OT)	52-54
National Invitation Tournament			
M17 Oral Roberts (11/-)	NYC	W	82-65
M20 Massachusetts (11/-)	NYC	W	73-63
M24 Notre Dame (11/-)	NYC	L	71-78
M25 Alabama (11/-)	NYC	W	88-69

Record: 22-6 (H: 9-1, A: 5-2, N: 8-3) ACC 9-3, Tied 2nd Place; NIT Participant

Coach: Dean Smith

D1	Houston (5/14)	GBO	W	97-74
D5	California (5/-)	Н	W	74-70
D8	Vermont (5/-)	Н	W	103-48
D10	Kentucky (5/10)	GBO	W	101-84
D15			W	81-63
D20	Virginia Tech (4/-)	CHAR	W	83-78
D28	9	Α	W	112-72
	our Tournament			
J4	NC State (4/5)	GBO	L	77-78
J5	Duke (4/-)	GBO	W	84-75
J9	Clemson (5/-)	Α	W	102-90
J12	Virginia (5/-)	Α	W	87-75
J16	Wake Forest (5/-)	Н	W	95-78
J19	Duke (5/-)	Α	W	73-71
J22	NC State (5/3)	Н	L	80-83
J26	Maryland (4/5)	Н	W	82-73
J30	Wake Forest (4/-)	Α	W	77-67
F2	Clemson (4/-)	Н	W	61-60
North	-South Doubleheader			
F8	Furman (4/-)	CHAR	W	95-69
F9	Georgia Tech (4/-)	CHAR	W	112-70
F13	Maryland (4/6)	Α	L	80-91
F16	Florida State (4/-)	GBO	W	104-85
F20	Miami (Ohio) (6/-)	Н	W	83-69
F23	Virginia (6/-)	Н	W	94-61
F26	NC State (6/1)	Α	L	72-83
M2	Duke (4/-)	Н	W (OT)	96-92
ACC T	<u>ournament</u>			
M7	Wake Forest (6/-)	GBO	W	76-62
M8	Maryland (6/4)	GBO	L	85-105
Natio	nal Invitation Tournament			
M16	Purdue (8/-)	NYC	L	71-82

1974-75

Record: 23-8 (H: 9-1, A: 6-3, N: 8-4) ACC 8-4, Tied 2nd Place, Tournament Champion; NCAA

Final 16

Coach: Dean Smit

Coacl	h: Dean Smith			
N30 D4	St. Thomas (Fla.) (11/-) East Tennessee State (9/-)	H H	W W	101-74 93-71
D7	Houston (9/20)	Α	W	96-87
D9	Kentucky (9/15)	LOU	L	78-90
D21	Yale (10/-)	Α	W	70-53
D28	Utah (8/-)	GBO	W	94-91
	our Tournament	0.00	I (OT)	06.00
J3	Duke (8/-)	GBO	L (OT)	96-99
J4	NC State (8/1)	GBO	L	67-82
J9	Clemson (15/-)	H H	W	74-72 109-67
J11 J15	Howard (15/-) Wake Forest (14/-)	A	W	80-78
J13	NC State (14/4)	A	L (OT)	85-88
J22	Virginia (14/-)	Н	L (01)	85-70
J25	Maryland (14/2)	A	W	69-66
J29	Wake Forest (10/-)	Н	W	101-91
F1	Clemson (10/-)	A	Ľ	72-80
F3	South Florida (10/-)	Н	W	79-72
	-South Doubleheader		••	7372
F7	Furman (12/-)	CHAR	W	86-81
F8	Georgia Tech (12/-)	CHAR	W	111-81
F12	Duke (11/-)	Н	W	78-70
F15	Maryland (11/3)	Н	L	74-96
F17	Virginia Tech (11/-)	Α	W	87-75
F22	Virginia (13/-)	Α	L	62-65
F25	NC State (13/7)	Н	W	76-74
M1	Duke (14/-)	Α	W	74-70
ACC 1	<u>Cournament</u>			
M6	Wake Forest (12/-)	GBO	W (OT)	101-100
M7	Clemson (12/14)	GBO	W (OT)	76-71
M8	NC State (12/8)	GBO	W	70-66
	East Regional			
	New Mexico State (7/-)	CHAR	W	93-69
M20	.,	PROV	L	76-78
M22	Boston College (6/-)	PROV	W	110-90

1975-76

Record: 25-4 (H: 8-1, A:11-0, N: 6-3) ACC 11-1, Regular-Season Champion NCAA Tournament Participant Coach: Dean Smith

N29 D4	Howard (5/-) Seton Hall (4/-)	H NYC	W W	115-75 75-63
		Н	W	88-75
D6 D8	Virginia Tech (4/-)	CHAR	W	
	Kentucky (4/7)			90-77
D20	East Tennessee State (4/-)		W	104-67
D22	South Florida (4/-)	Α	W	70-64
	our Tournament	0.00		00.05
J2	Wake Forest (3/-)	GB0	L	83-95
J3	Duke (3/-)	GBO	W	77-74
J5	Yale (3/-)	Н	W	81-42
J7	Clemson (6/-)	Α	W	83-64
J10	Virginia (6/-)	Α	W	85-82
J14	Wake Forest (7/5)	Н	W	99-74
J17	Duke (7/-)	Α	W	89-87
J18	NC State (7/13)	Н	L	67-68
J25	Maryland (5/2)	Н	W (OT)	95-93
J28	Wake Forest (4/-)	Α	W (OT)	88-85
J31	Clemson (4/-)	Н	W	79-64
F4	Detroit Mercy (4/-)	Α	W	91-76
North-	-South Doubleheader			
F6	Georgia Tech (4/-)	CHAR	W	79-74
F7	Furman (4/-)	CHAR	W	97-64
F11	Maryland (3/4)	Α	W	81-69
F14	Tulane (3/-)	Α	W (4 OT)	113-106
F18	Miami (Ohio) (3/-)	Α	W	77-75
F21	Virginia (3/-)	Н	W	73-71
F24	NC State (3/15)	Α	W	91-79
F28		Н	W	91-71
	ournament			
M5	Clemson (4/-)	MD	W	82-74
M6	Virginia (4/-)	MD	Ĺ	62-67
	Mideast Regional		-	02 07
	Alabama (5/8)	DAY	L	64-79

976-77

Record: 28-5 (H: 7-1, A: 5-2, N: 16-2)

ACC 9-3, Regular-Season & Tournament Champion

GBO

Н

Α

ROA

Н

PORT

PORT

PORT

GBO

Н

A H

Α

Α

Н

A CHAR

CHAR

GBO

Н

Α

Н

CHAR

GBO

GBO

RAL

СР

CP

ATL

ATL

W

W

W

W

W

W

W

W

W

W W

W

W

L

W

W

W

W

W

W

W

W

W

W

W

W

GBO L (OT)

78-66 96-97

90-70

81-58

81-77

113-93

100-84

86-60

75-54

91-63 91-67

77-75

77-68

73-75

71-68

66-67

73-93

98-74

88-71 97-70

106-94

100-65

66-64

90-73

84-71

96-89

70-56

75-69

69-66

79-77

79-72

84-83

59-67

	A Finalist
	h: Dean Smith
Big F	our Tournament
N26	NC State (3/15)
N27	Wake Forest (3/-)
D1	Marshall (9/-)
D6	Michigan State (9/-)
	Virginia Tech (12/-)
	BYU (11/-)
	lest Classic
	Oral Roberts (10/-)
	Oregon (9/-)
	Weber State (9/-)
	Clemson (6/16)
J8	
	Wake Forest (5/7)
	Duke (5/-)
	NC State (4/-)
	Maryland (4/13)
	Wake Forest (4/10)
	Clemson (4/19)
F4	-South Doubleheader Georgia Tech (13/-)
F5	Furman (13/-)
F9	Maryland (14/-)
F12	Tulane (14/-)
F16	South Florida (13/-)
	Virginia (13/-)
F23	NC State (9/-)
	Duke (9/-)
	Louisville (9/10)
	<u>Fournament</u>
	NC State (6/-)
	Virginia (6/-)
	East Regional


M12 Purdue (4/-)

NCAA Final Four M26 UNLV (5/4)

M17 Notre Dame (5/10)

M19 Kentucky (5/13)

M28 Marquette (5/7)



1977-78
Record: 23-8 (H: 10-0, A: 4-5, N: 9-3)
ACC 9-3, Regular-Season Champion
NCAA Tournament Participant
Coach: Dean Smith

N26 Oregon State (1/-)	CHAR	W	94-63
N30 Oregon State (2/-)	Н	W	90-64
Big Four Tournament			
D2 Duke (2/-)	GBO	W	79-66
D3 NC State (2/-)	GBO	W	87-82
D7 William & Mary (2/-)	Α	L	75-78
D10 Rochester (2/-)	Н	W	101-43
D17 Cincinnati (5/6)	GBO	W	67-59
D23 Tulane (3/-)	Α	W	108-103
Rainbow Classic			
D28 Brigham Young (2/-)	HON	W	94-81
D29 Texas Tech (2/-)	HON	W	88-76
D30 Stanford (2/-)	HON	W	92-61
J4 Clemson (2/-)	Α	W (OT)	79-77
J7 Virginia (2/13)	Α	W	76-61
J14 Duke (2/-)	Α	L	84-92
J15 Wake Forest (2/-)	Н	W	71-69
J18 NC State (5/-)	Н	W	69-64
J21 Maryland (5/-)	Н	W	85-71
J26 Wake Forest (3/-)	Α	L	62-71
J28 Clemson (3/-)	Н	W	98-64
J30 Mercer (3/-)	Н	W	73-70
North-South Doubleheader			
F3 Furman (6/-)	CHAR	L	83-89
F4 Virginia Tech (6/-)	CHAR	W	101-88
F8 Maryland (7/-)	Α	W	66-64
F11 Rutgers (7/-)	NYC	W	74-57
F12 Providence (7/20)	Α	L	59-61
F15 Kent (11/-)	Н	W	92-59
F18 Virginia (11/-)	Н	W	71-54
F23 NC State (8/-)	Α	L	67-72
F25 Duke (8/13)	Н	W	87-83
ACC Tournament			
M2 Wake Forest (10/-)	GBO	L	77-82
NCAA West Regional		_	
M11 San Francisco (11/20)	TEMPE	L	64-68
		_	

Record: 23-6 (H: 9-0, A: 5-3, N: 9-3) ACC 9-3, Regular-Season & Tournament Champion NCAA Tournament Participant

Coach: Dean Smith

N29	Northwestern (14/-)	Α	W	97-67
Big I	Four Tournament			
DĪ	Wake Forest (14/-)	GBO	W	73-55

D2	Duke (14/1)	GB0	L	68-78
D4	Detroit Mercy (14/-)	Н	W	93-76
D9	Jacksonville (14/-)	Н	W	85-56
D16	Michigan State (13/3)	Н	W	70-69
D22	Cincinnati (6/-)	Α	W	62-59
Koda	k Classic			
D29	Dartmouth (5/-)	ROCH	W	86-67
D30	Niagara (5/-)	ROCH	W	121-69
J3	Clemson (5/-)	GB0	W	90-68
J6	Virginia (3/-)	Н	W (2 OT)	86-74
J10	Wake Forest (3/-)	Α	L	56-59
J13	Duke (3/7)	Н	W	74-68
J14	Arkansas (3/10)	GBO	W	63-57
J17	NC State (2/14)	Α	W	70-69
J20	Maryland (2/19)	Α	W	54-53
J25	Wake Forest (2/-)	Н	W	76-69
J27	Clemson (2/-)	Α	L	61-66
North	-South Doubleheader			
F2	Furman (4/-)	CHAR	L	70-83
F3	Virginia Tech (4/-)	CHAR	W (OT)	92-80
F7	Maryland (6/-)	Н	W	76-67
F10	Providence (6/-)	CHAR	W	89-55
F14	William & Mary (4/-)	Н	W	85-60
F17	Virginia (4/-)	Α	W	66-57
F22	NC State (4/-)	Н	W	71-56
F24	Duke (4/6)	Α	L	40-47
ACC 1	Tournament			
M2	Maryland (7/-)	GB0	W	102-79
МЗ	Duke (7/5)	GBO	W	71-63
NCAA	East Regional			
M11	Pennsylvania (3/-)	RAL	L	71-72
	-			

1979-80

Record: 21-8 (H: 8-1, A: 5-4, N: 8-3) ACC 9-5, Tied 2nd Place NCAA Tournament Participant

Coach: Dean Smith

Big Fo	our Tournament			
N30	NC State (6/-)	GBO	W	97-84
D1	Duke (6/3)	GBO	L	74-86
D3	South Florida (6/-)	SP	W	93-62
D8	Cincinnati (8/-)	GBO	W	68-63
D15	Detroit Mercy (8/-)	Н	W	90-72
D22	Indiana (8/5)	Α	W	61-57
J2	Clemson (6/-)	Α	L	76-93
J5	Virginia (6/13)	Α	L	82-88
J7	Mercer (6/-)	Α	W	81-63
J9	Wake Forest (15/-)	Н	W	72-68
J12	Duke (15/1)	Α	W	82-67
J14	Georgia Tech (15/-)	GBO	W	54-53
J16	NC State (9/16)	Н	W	67-64
J20	Maryland (9/-)	Н	L	86-92
J23	Wake Forest (13/-)	Α	W	73-61
J26	Clemson (13/12)	Н	W	73-70
J29	William & Mary (13/-)	Н	W	71-61
North	-South Doubleheader			
F1	The Citadel (11/-)	CHAR	W	51-40
F2	Furman (11/-)	CHAR	W	75-63
F4	Yale (11/-)	Н	W	85-74
F7	Maryland (11/7)	Α	L	69-70
F11	Georgia Tech (11/-)	Α	W	60-50
F14	Rutgers (11/-)	NYC	W (OT)	73-70
F16	Virginia (11/-)	Н	W	68-51
F20	NC State (8/-)	Α	L	50-63
F23	Duke (8/17)	Н	W	96-71
ACC T	ournament			
F28	Wake Forest (10/-)	GBO	W	75-62
F29	Duke (10/-)	GBO	L	61-75
NCAA	Midwest Regional			
M9	Texas A&M (15/-)	DTX	L(20T)	61-78

1980-81

Record: 29-8 (H: 7-2, A: 8-2, N: 14-4) ACC 10-4, 2nd Place, Tournament Champion NCAA Finalist

Coach: Dean Smith

Great	Alaska Shootout					
N28	Alaska-Anchorage (13/-)	Α	W	69-50		
N29	Georgetown (13/16)	AN	W	83-71		
N30	Arkansas (13/20)	AN	W	64-58		
D2	Mercer (13/-)	Н	W	89-74		
Big Four Tournament						
D5	Duke (10/-)	GBO	W	78-76		
D6	Wake Forest (10/-)	GBO	L	71-82		


D13	South Florida (10/-)	GBO	W	73-64
D20	Indiana (8/11)	Н	W	65-56
D22	Rutgers (8/-)	CHAR	W	71-64
Winst	on Tire Holiday Classic			
D29	Louisville (6/-)	LA	W	86-64
D30	Minnesota (6/-)	LA	L	60-76
J3	Kansas (6/-)	KC	L	55-56
J7	Maryland (16/8)	Н	W	75-66
J10	Virginia (16/3)	Α	L	57-63
J14	NC State (17/-)	Н	W	73-70
J17	Duke (17/-)	Н	W	80-65
J22	Wake Forest (17/3)	Α	W	74-60
J24	Georgia Tech (17/-)	Н	W	100-60
J28	Clemson (12/-)	Α	W	61-47
J31	NC State (12/-)	Α	W	57-54
F3	Virginia (12/1)	Н	L(20T)	79-80
North-	-South Doubleheader			
F6	St. Joseph's (11/-)	CHAR	W	87-64
F7	Furman (11/-)	CHAR	W	79-64
F11	Wake Forest (10/7)	Н	L	68-84
F15	Maryland (10/19)	Α	W	76-63
F18	William & Mary (13/-)	Α	W	81-55
F21	Clemson (13/-)	Н	W	75-61
F25	Georgia Tech (11/-)	Α	W	76-51
F28	Duke (11/-)	Α	L (OT)	65-66
ACC T	<u> Tournament</u>			
M5	NC State (12/-)	MD	W	69-54
M6	Wake Forest (12/11)	MD	W	58-57
M7	Maryland (12/20)	MD	W	61-60
1981	NCAA West Regional			
	Pittsburgh (6/-)	EP	W	74-57
M19	Utah (6/14)	Α	W	61-56
M21		SLC	W	82-68
	Final Four			
	Virginia (6/5)	PHI	W	78-65
M30	Indiana (6/9)	PHI	L	50-63

1981-82

Record: 32-2 (H: 9-1, A: 7-1, N: 16-0) ACC 12-2, Regular-Season & Tournament Champion

NCAA Champion

Coach: Dean Smith					
N28	Kansas (1/-)	CHAR	W	74-67	
N30	Southern California (1/-)	GBO	W	73-62	
D3	Tulsa (1/9)	Н	W	78-70	
D12	South Florida (1/-)	Н	W	75-39	
D19		NYC	W	59-36	
D26	Kentucky (1/2)	ERNJ	W	82-69	
	Car Classic				
D28			V (OT)	56-50	
D29		A	W	76-57	
J4	William & Mary (1/-)	Н	W	64-40	
J6	Maryland (1/-)	A	W	66-50	
J9	Virginia (1/2)	Н	W	65-60	
J13	NC State (1/12)	A	W	61-41	
J16	Duke (1/-)	A	W	73-63	
J21	Wake Forest (1/-)	Н	L	48-55	
J23 J27	Georgia Tech (1/-)	A H	W	66-54	
J27 J30	Clemson (2/-) NC State (2/17)	Н	W	77-72 58-44	
F3	Virginia (2/3)	A	L VV	58-74	
	-South Doubleheader	A	L	36-74	
F5	Furman (2/-)	CHAR	W	96-69	
F6	The Citadel (2/-)	CHAR	W	67-46	
F11	Maryland (2/-)	Н	W	59-56	
F14	Georgia (2/-)	GBO	W	66-57	
F17	Wake Forest (2/14)	A-GBO	W	69-51	
F20	Clemson (2/-)	A	W	55-49	
F24	Georgia Tech (2/-)	Ĥ	W	77-54	
F27	Duke (2/-)	H	W	84-66	
	ournament				
M5	Georgia Tech (1/-)	GBO	W	55-39	
M6	NC State (1/-)	GBO	W	58-46	
M7	Virginia (1/3)	GBO	W	47-45	
NCAA	East Regional				
M13	James Madison (1/-)	CHAR	W	52-50	
M19	Alabama (1/13)	RAL	W	74-69	
M21	Villanova (1/-)	RAL	W	70-60	
	Final Four				
	Houston (1/-)	NO	W	68-63	
M29	Georgetown (1/6)	NO	W	63-62	



1982-83 **Record:** 28-8 (H: 8-1, A: 6-3, N: 14-4) ACC 12-2, Regular-Season Champion NCAA Final Eight Coach: Dean Smith

N20	St. John's (3/19)	SPR	L (OT)	74-78
N27	Missouri (3/15)	STL	L	60-64
N30	Tulane (3/-)	Н	W (3 OT)	70-68
D4	LSU (15/-)	ERNJ	W	47-43
D11	Santa Clara (17/-)	GBO	W	79-56
Oil Ci	ty Classic			
D17	Tulsa (17/-)	Α	L	74-84
D18	Texas-Pan American (17/-)	TUL	W	106-50
D21	Chattanooga (17/-)	Α	W	73-66
Rainb	ow Classic			
D28	Texas Tech	HON	W	79-47
D29	Oklahoma	HON	W	77-69
D30	Missouri (-/12)	HON	W	73-58
J5	Rutgers (18/-)	GBO	W	86-69
J8	Syracuse (18/9)	CHAR	W	87-64
J12	Maryland (11/-)	Н	W	72-71
J15	Virginia (11/2)	Α	W	101-95
J19	NC State (3/-)	Н	W	99-81
J22	Duke (3/-)	Н	W	103-82
J24	Georgia State (3/-)	Н	W	95-55
J27	Wake Forest (3/19)	A-GBO	W	80-78
J29	Georgia Tech (3/-)	GBO	W	72-65
F2	Clemson (1/-)	Α	W	84-81
North-	-South Doubleheader			
F4		CHAR	W	81-36
F5	Furman (1/-)	CHAR	W	78-43
F10	Virginia (1/3)	Н	W	64-63
F13	Villanova (1/12)	Н	L	53-56
F16	Maryland (3/-)	Α	L	94-106
F19	NC State (3/-)	Α	L	63-70
F24	Wake Forest (11/-)	Н	W	100-85
F27	Clemson (11/-)	Н	W	93-80
M2	Georgia Tech (8/-)	Α	W	85-73
М5	Duke (8/-)	Α	W	105-81
ACC T	<u>'ournament</u>			
	Clemson (5/-)	ATL	W	105-79
M12	NC State (5/-)	ATL	L (OT)	84-91
	East Regional			
	James Madison (8/-)	GBO	W	68-49
	Ohio State (8/-)	SYR	W	64-51
M27	Georgia (8/18)	SYR	L	77-82

1983-84


Record: 28-3 (H: 9-0, A: 9-0, N: 10-3) ACC 14-0, Regular-Season Champion NCAA Final 16

Coach: Dean Smith

	Missouri (1/-)	GBO	W	64-57
	Chattanooga (1/-)	Н	W	85-63
	<u>ord Invitational</u>			
D2	Fordham (2/-)	STAN	W	73-56
D3	Stanford (2/-)	Α	W	88-75
D10		Α	W	87-64
D21		Н	W	103-58
	Holiday Festival		147	74.61
D27		NYC	W	74-61
D29		NYC	W	64-51
J5	Boston Univ. (1/-)	CHAR	W	87-54
J7	NC State (1/12)	A A	W	81-60
J12	Maryland (1/5)	A-GBO	W	74-62 70-62
J14		A-GBO H	W	69-66
J18 J21	Virginia (1/-) Duke (1/-)	А	W	78-73
J21 J25	Wake Forest (1/17)	H	W	100-63
J23	Georgia Tech (1/-)	H	W	73-61
J29	LSU (1/10)	H	W	90-79
F1	Clemson (1/-)	GBO	W	97-75
	-South Doubleheader	abo	••	37 70
F3	Furman (1/-)	CHAR	W	83-48
F4	The Citadel (1/-)	CHAR	W	76-60
F9	Virginia (1/-)	Α	W	85-72
F12	Arkansas (1/-)	PBA	L	64-65
F18	NC State (1/-)	Н	W	95-71
F19	Maryland (1/-)	Н	W	78-63
F26	Clemson (1/-)	Α	W	82-71
F29		Α	W	69-56
M3	Duke (1/15)	Н	W (2 OT)	96-83
	ACC Tournament			
М9	Clemson (1/-)	GBO	W	78-66
	Duke (1/16)	GBO	L	75-77
	NCAA East Regional			
	Temple (1/20)	CHAR	W	77-66
M22	Indiana (1/-)	ATL	L	68-72
100	0.5			
1984	- -85 rd: 27-9 (H: 7-2. A: 8-	2 N. 12 A		

Record: 27-9 (H: 7-2, A: 8-3, N: 12-4) ACC 9-5, Regular-Season Champion NCAA Final Eight

Coach: Dean Smith			
N25 Fordham D2 Boston University (19/-) D3 Howard (19/-) D8 Oral Roberts (16/-) D15 Wake Forest (13/-)	CHAR A H H A-GBO	W W W W	81-65 89-72 77-63 87-65 79-73
Suntory Bowl D21 Wichita State (10/-) D23 Arizona State (10/-) Hawaii Pacific Invitational	OS TOK	W W	80-69 85-66
D29 Hawai'i Pacific (7/-) D30 Missouri (7/-) J3 Stetson (9/-) J5 Florida State (9/-) J9 Maryland (5/-) J12 Virginia (5/-) J13 SMU (5/4) J16 NC State (6/-) J19 Duke (6/2) J21 Jacksonville (6/-) J27 Georgia Tech (8/16)	A HON ORL MIA H A GBO H H GBO	W L W W W L W L	88-69 76-81 85-71 78-69 75-74 65-61 82-84 86-76 77-93 74-68 62-66
J30 Clemson (11/-) North-South Doubleheader	А	L	50-52
F1 The Citadel (11/-) F2 Furman (11/-) F7 Virginia (15/-) F10 LSU (15/-) F13 Maryland (13/20) F16 NC State (13/-) F20 Wake Forest (13/-) F23 Clemson (13/-) F27 Georgia Tech (8/10) M2 Duke (8/5) ACC Tournament	CHAR CHAR H A A H H A	W W W W L W W	83-62 77-55 82-73 75-70 60-54 76-85 69-59 84-50 62-67 78-68
M8 Wake Forest (6/-) M9 NC State (6/18) M10 Georgia Tech (6/9)	ATL V ATL ATL	V (OT) W L	72-61 57-51 54-57



1985	NCAA	Southeast	Regional

M14	Middle Tennessee State (7/-)	ND	W	76-57
M16	Notre Dame (7/-)	Α	W	60-58
M22	Auburn (7/-)	BIR	W	62-56
M24	Villanova (7/-)	BIR	L	44-56

1985-86

Record: 28-6 (H: 11-1, A: 6-3, N: 11-2) ACC 10-4, 3rd Place; NCAA Final 16 Coach: Dean Smith

N24	UCLA (2/-)	Н	W	107-70
N26	Iona (2/-)	Н	W	110-67
Great	Alaska Shootout			
N29	Missouri (1/-)	AN	W	84-63
N30	Purdue (1/-)	AN	W	73-62
D1	UNLV (1/16)	AN	W	65-60
D7	Rutgers (1/-)	GBO	W	114-71
D14	Ohio University (1/-)	Н	W	99-57
D17	Jacksonville (1/-)	Α	W	69-65
D20	Stanford (1/-)	Н	W	89-55
D22	The Citadel (1/-)	CHAR	W	104-51
Orang	e Bowl Classic			
D27	Manhattan (1/-)	MIA	W	129-45
D28	Brown (1/-)	MIA	W	115-63
D31	Florida State (1/-)	CHAR	W	109-64
J4	NC State (1/-)	Н	W	90-79
J9	Fordham (1/-)	NYC	W	92-68
J11	Wake Forest (1/-)	A-GBO	W	89-65
J14	Maryland (1/-)	Α	W	71-67
J18	Duke (1/3)	H#	W	95-92
J19	Marquette (1/-)	Α	W	66-64
J25	Georgia Tech (1/4)	Н	W	85-77
J26	Notre Dame (1/16)	Н	W	73-61
J30	Virginia (1/-)	Α	L	73-86
F1	Clemson (1/-)	Н	W	85-67
F4	Georgia Tech (1/2)	Α	W (OT)	78-77
F8	Wake Forest (1/-)	Н	W	91-62
F12	Clemson (1/-)	Α	W	79-64
F20	Maryland (1/-)	Н	L (OT)	72-77
F23	NC State (1/20)	Α	L	65-76
F26	Virginia (3/-)	Н	W	85-79
M2	Duke (3/1)	Α	L	74-82
ACC 1	Tournament Tournament			
M7	Maryland (4/-)	GBO	L	75-85
NCAA	West Regional			
M13		OG	W	84-72
	UAB (8/-)	OG	W	77-59
	Louisville (8/7)	HOU	L	79-94

first game in Dean E. Smith Center



1986-87 Record: 32-4 (H: 13-0, A: 11-2, N: 8-2) ACC 14-0, Regular-Season Champion NCAA Final Eight Coach: Dean Smith

Hawa	ii Thanksgiving Festival			
	Hawai'i (1/-)	Α	W	98-78
	Hawai'i Loa (1/-)	Α	W	118-80
D1	UCLA (1/-)	Α	Ĺ	84-89
D3	Stetson (1/-)	Н	W	100-64
D6	Miami (1/-)	Н	W	122-77
D13	Jacksonville (5/-)	Н	W	98-69
	Illinois (4/5)	Н	W	90-77
	Furman (4/-)	CHAR	W	95-65
D27		KC	W	81-62
Dallas	Morning News Classic			
D29	Purdue (4/2)	DAL	W	94-81
D30	SMU (4/-)	Α	W (OT)	88-86
J3	La Salle (4/-)	Α	W	79-72
J8	Maryland (3/-)	Н	W	98-65
J10	Duke (3/17)	Α	W	85-77
J14	Virginia (3/-)	Α	W	95-80
J18	NC State (3/17)	Н	W	96-78
J22	Wake Forest (2/-)	A-GBO	W	79-53
J24	Georgia Tech (2/-)	Н	W	92-55
J28	Clemson (1/14)	Α	W	108-99
F1	Notre Dame (1/-)	Α	L	58-60
F5	NC State (3/-)	Α	W	96-79
F8	Virginia (3/-)	Н	W (OT)	74-73
F11	Wake Forest (3/-)	Н	W	94-85
F14	Maryland (3/-)	Α	W	93-86
F15	Marquette (3/-)	Н	W	83-74
F18	East Tennessee State (3/		W	118-65
F21	Clemson (3/10)	Н	W	96-80
F26	Duke (2/17)	Н	W	77-71
M1	Georgia Tech (2/-)	Α	W	92-76
	ACC Tournament			
M6	Maryland (2/-)	MD	W	82-63
M7	Virginia (2/-)	MD	W (2 OT)	84-82
M8	NC State (2/-)	MD	L	67-68
	East Regional			
	Pennsylvania (2/-)	CHAR		113-82
	Michigan (2/-)	CHAR		109-97
	Notre Dame (2/18)	ERNJ	W	74-68
M21	Syracuse (2/10)	ERNJ	L	75-79

ACC 11-3, Regular-Season C	, N: 9-2)			M12 Duke (9/7)	ATL	W	
NCAA Final Eight	hampion			M17 Southeast Regional M17 Southern (5/-)	ATL	W	
Coach: Dean Smith				M17 Southern (5/-) M19 UCLA (5/-)	ATL	W	
oddin Bean ennin				M23 Michigan (5/10)	LEX	Ľ	
Hall of Fame Game							
N21 Syracuse (3/1)	SPR V	V (OT)	96-93	^ first game in "new" Charlott	te Coliseur	η	
Central Fidelity Holiday Classic	_						
N27 Southern California (3/-		W	82-77	1989-90	c N 7 5		
N28 Richmond (3/-)	A	W	87-76	Record: 21-13 (H: 11-2, A: 3-			
D3 Stetson (1/-) D5 Vanderbilt (1/-)	H A	W L	86-74 76-78	ACC 8-6, Tied 3rd Place; NCA Coach: Dean Smith	A FIIIai 10)	
D12 SMU (5/-)	H	W	90-74	Goden: Dean Smith			
D17 The Citadel (4/-)	CHAR	W	98-74	Maui Classic			
D19 Illinois (4/-)	Α	W	85-74	N24 James Madison (7/-)	MAUI	W	
D30 Nevada (4/-)	Α	W	115-91	N25 Villanova (7/-)	MAUI	W	
J2 UCLA (4/-)	Α	W	80-73	N26 Missouri (7/11)	MAUI	L	
J6 Fordham (4/-)	GBO V			N30 Alabama (12/-)	A	L	ç
J9 La Salle (4/-) J14 Maryland (2/-)	H A	W	96-82 71-65	D2 Central Florida (12/-) D3 Towson State (12/-)	H H	W	
J16 Virginia (2/-)	H	W	87-62	ACC-BIG EAST Challenge	- ''	**	
J21 Duke (2/9)	H	Ĺ	69-70	D7 Georgetown (17/3)	ERNJ	L	
J24 NC State (2/20)	Α	W	77-73	D9 Iowa (17/-)	Α	L	
J28 Wake Forest (3/-)	A-GBO	L	80-83	D16 DePaul	Н	W	
J30 Georgia Tech (3/-)	Н	W	73-71	D23 Kansas State	CHAR	W	
F4 Clemson (8/-) F11 NC State (6/16)	A H V	W W (OT)	88-64 75-73	D27 Kentucky (24/-) Mile High Classic	LOU	W	12
F14 Virginia (6/-)	A	W (O1)	64-58	D29 Colorado State (24/-)	DEN	L	
F17 Wake Forest (5/-)	Ĥ	W	80-62	D30 Colorado (24/-)	DEN		10
F20 Maryland (5/-)	Н	W	74-73	J3 Old Dominion	Н	W	
F21 Temple (5/1)	Н	L	66-83	J6 Pepperdine	Н	W	
F28 Clemson (9/-)	Н	W	88-52	J10 Maryland	Α	L	
M2 Georgia Tech (6/13)	A	W	97-80	J13 Virginia	Н	W	
M6 Duke (6/9) ACC Tournament	Α	L	81-96	J17 Duke (-/8) J20 NC State (-/19)	H A	W	
M11 Wake Forest (9/-)	GBO	W	83-62	J22 Wake Forest	Ĥ	W	
M12 Maryland (9/-)	GBO	W	74-64	J27 Clemson	Н.	W	
M13 Duke (9/8)	GBO	L	61-65	F1 Georgia Tech (25/13)	Α	L	7
NCAA West Regional				F5 Miami (25/-)	Н	W	
M17 North Texas (7/-)	SLC	W	83-65	F7 NC State	Н	L	
M19 Loyola Marymount (7/1		W	123-97	F11 Wake Forest	A	W	
M25 Michigan (7/10) M27 Arizona (7/2)	SEA SEA	W L	78-69 52-70	F14 Virginia F17 Maryland	A H	L L	
WZ/ Alizolia (//Z)	JLA	_	32-70	F24 Clemson (-/23)	A	Ĺ	
1988-89				F28 Georgia Tech (-/11)	Н	W	
Record: 29-8 (H: 12-2, A: 7-4				M4 Duke (-/5)	Α	W	
ACC 9-5, Tied 2nd Place, Tou	ırnament C	hampi	on NCAA	ACC Tournament			
Final 16				M9 Virginia	CHAR I	∟ (OT)	
Coach: Dean Smith				M15 SW Missouri State	AUS	W	
Dodge Preseason NIT				M17 Oklahoma (-/1)	AUS	W	
N18 Chattanooga (6/-)	Н	W	111-84	M22 Arkansas (-/7)	DAL	Ĺ	
N20 Georgia (6/-)	Н	W	99-91				
N23 Missouri (5/13)	NIVO						
	NYC	L	81-91	1990-91			
N25 Indiana (5/20)	NYC	W	106-92	Record: 29-6 (H: 11-2, A: 7-2)	
N28 Stanford (5/-)	NYC H			Record: 29-6 (H: 11-2, A: 7-2 ACC 10-4, Tournament Champ)	
N28 Stanford (5/-) <u>Diet Pepsi Tournament Of Cham</u>	NYC H 1pions	W	106-92 87-76	Record: 29-6 (H: 11-2, A: 7-2 ACC 10-4, Tournament Champ NCAA Final Four)	
N28 Stanford (5/-)	NYC H	W	106-92	Record: 29-6 (H: 11-2, A: 7-2 ACC 10-4, Tournament Champ)	
N28 Stanford (5/-) Diet Pepsi Tournament Of Cham D2 Arizona (10/11) D3 Missouri (10/8) D7 Vanderbilt (8/-)	NYC H Ipions CHAR^ CHAR H	W W W W	106-92 87-76 79-72 76-60 89-77	Record: 29-6 (H: 11-2, A: 7-2 ACC 10-4, Tournament Champ NCAA Final Four Coach: Dean Smith N24 San Diego State (5/-)	pion H	W	
N28 Stanford (5/-) Diet Pepsi Tournament Of Cham D2 Arizona (10/11) D3 Missouri (10/8) D7 Vanderbilt (8/-) D10 Richmond (8/-)	NYC H Ipions CHAR^ CHAR H GBO	W W W W W	106-92 87-76 79-72 76-60 89-77 76-68	Record: 29-6 (H: 11-2, A: 7-2 ACC 10-4, Tournament Champ NCAA Final Four Coach: Dean Smith N24 San Diego State (5/-) N27 Jacksonville (5/-)	pion H H		1
N28 Stanford (5/-) Diet Pepsi Tournament Of Cham D2 Arizona (10/11) D3 Missouri (10/8) D7 Vanderbilt (8/-) D10 Richmond (8/-) D19 UCLA (8/20)	NYC H Ipions CHAR^ CHAR H GBO H	W W W W W	106-92 87-76 79-72 76-60 89-77 76-68 104-78	Record: 29-6 (H: 11-2, A: 7-2 ACC 10-4, Tournament Champ NCAA Final Four Coach: Dean Smith N24 San Diego State (5/-) N27 Jacksonville (5/-) Diet Pepsi Tournament Of Cham	pion H H pions	W W	1
N28 Stanford (5/-) Diet Pepsi Tournament Of Cham D2 Arizona (10/11) D3 Missouri (10/8) D7 Vanderbilt (8/-) D10 Richmond (8/-) D19 UCLA (8/20) D22 Towson State (8/-)	NYC H npions CHAR^ CHAR H GBO H HER	W W W W W W	106-92 87-76 79-72 76-60 89-77 76-68 104-78 102-74	Record: 29-6 (H: 11-2, A: 7-2 ACC 10-4, Tournament Champ NCAA Final Four Coach: Dean Smith N24 San Diego State (5/-) N27 Jacksonville (5/-) Diet Pepsi Tournament Of Champ N30 South Carolina (4/-)	Pion H H pions CHAR	W W	-
N28 Stanford (5/-) Diet Pepsi Tournament Of Cham D2 Arizona (10/11) D3 Missouri (10/8) D7 Vanderbilt (8/-) D10 Richmond (8/-) D19 UCLA (8/20) D22 Towson State (8/-) D29 San Diego State (7/-)	NYC H Ipions CHAR^ CHAR H GBO H	W W W W W	106-92 87-76 79-72 76-60 89-77 76-68 104-78 102-74 103-92	Record: 29-6 (H: 11-2, A: 7-2 ACC 10-4, Tournament Cham; NCAA Final Four Coach: Dean Smith N24 San Diego State (5/-) N27 Jacksonville (5/-) Diet Pepsi Tournament Of Cham; N30 South Carolina (4/-) D1 lowa State (4/-)	pion H H pions	W W	1
N28 Stanford (5/-) Diet Pepsi Tournament Of Cham D2 Arizona (10/11) D3 Missouri (10/8) D7 Vanderbilt (8/-) D10 Richmond (8/-) D19 UCLA (8/20) D22 Towson State (8/-) D29 San Diego State (7/-)	NYC H npions CHAR^ CHAR H GBO H HER A	W W W W W W W	106-92 87-76 79-72 76-60 89-77 76-68 104-78 102-74	Record: 29-6 (H: 11-2, A: 7-2 ACC 10-4, Tournament Champ NCAA Final Four Coach: Dean Smith N24 San Diego State (5/-) N27 Jacksonville (5/-) Diet Pepsi Tournament Of Champ N30 South Carolina (4/-)	Pion H H pions CHAR	W W	-
N28 Stanford (5/-) Diet Pepsi Tournament Of Cham D2 Arizona (10/11) D3 Missouri (10/8) D7 Vanderbilt (8/-) D10 Richmond (8/-) D19 UCLA (8/20) D22 Towson State (8/-) D29 San Diego State (7/-) J3 Pepperdine (7/-) J5 DePaul (6/-) J7 Iowa (6/9)	NYC H Ipions CHAR^ CHAR H GBO H HER A A H	W W W W W W W W W L	106-92 87-76 79-72 76-60 89-77 76-68 104-78 102-74 103-92 102-80 87-67 97-98	Record: 29-6 (H: 11-2, A: 7-2 ACC 10-4, Tournament Champ NCAA Final Four Coach: Dean Smith N24 San Diego State (5/-) N27 Jacksonville (5/-) Diet Pepsi Tournament Of Champ N30 South Carolina (4/-) D1 lowa State (4/-) ACC-BIG EAST Challenge D6 Connecticut (10/14) D10 Kentucky (10/25)	H H Pions CHAR CHAR	W W L W	-
N28 Stanford (5/-) Diet Pepsi Tournament Of Cham D2 Arizona (10/11) D3 Missouri (10/8) D7 Vanderbilt (8/-) D10 Richmond (8/-) D19 UCLA (8/20) D22 Towson State (8/-) D29 San Diego State (7/-) J3 Pepperdine (7/-) J5 DePaul (6/-) J7 Iowa (6/9) J11 Maryland (8/-)	NYC H Ipions CHAR^ CHAR H GBO H HER A A H H	W W W W W W W W W L	106-92 87-76 79-72 76-60 89-77 76-68 104-78 102-74 103-92 102-80 87-67 97-98 88-72	Record: 29-6 (H: 11-2, A: 7-2 ACC 10-4, Tournament Champ NCAA Final Four Coach: Dean Smith N24 San Diego State (5/-) N27 Jacksonville (5/-) Diet Pepsi Tournament Of Champ N30 South Carolina (4/-) D1 lowa State (4/-) ACC-BIG EAST Challenge D6 Connecticut (10/14) D10 Kentucky (10/25) D15 Alabama (9/20)	H H Pions CHAR CHAR H H	W W L W W	-
N28 Stanford (5/-) Diet Pepsi Tournament Of Cham D2 Arizona (10/11) D3 Missouri (10/8) D7 Vanderbilt (8/-) D10 Richmond (8/-) D19 UCLA (8/20) D22 Towson State (8/-) D29 San Diego State (7/-) J3 Pepperdine (7/-) J5 DePaul (6/-) J7 Iowa (6/9) J11 Maryland (8/-) J15 Virginia (8/-)	NYC H H Ipions CHAR^ CHAR H GBO H HER A A A H H A	W W W W W W W W L W	106-92 87-76 79-72 76-60 89-77 76-68 104-78 102-74 103-92 102-80 87-67 97-98 88-72 83-106	Record: 29-6 (H: 11-2, A: 7-2 ACC 10-4, Tournament Champ NCAA Final Four Coach: Dean Smith N24 San Diego State (5/-) N27 Jacksonville (5/-) Diet Pepsi Tournament Of Champ N30 South Carolina (4/-) D1 lowa State (4/-) ACC-BIG EAST Challenge D6 Connecticut (10/14) D10 Kentucky (10/25) D15 Alabama (9/20) D22 Purdue (8/-)	H H Pions CHAR CHAR	W W L W	-
N28 Stanford (5/-) Diet Pepsi Tournament Of Cham D2 Arizona (10/11) D3 Missouri (10/8) D7 Vanderbilt (8/-) D10 Richmond (8/-) D19 UCLA (8/20) D22 Towson State (8/-) D29 San Diego State (7/-) J3 Pepperdine (7/-) J5 DePaul (6/-) J7 lowa (6/9) J11 Maryland (8/-) J15 Virginia (8/-) J18 Duke (13/1)	NYC H Ipions CHAR^ CHAR H GBO H HER A A H A A H A	W W W W W W L W L W	106-92 87-76 79-72 76-60 89-77 76-68 104-78 102-74 103-92 102-80 87-67 97-98 88-72 83-106 91-71	Record: 29-6 (H: 11-2, A: 7-2 ACC 10-4, Tournament Champ NCAA Final Four Coach: Dean Smith N24 San Diego State (5/-) N27 Jacksonville (5/-) Diet Pepsi Tournament Of Champ N30 South Carolina (4/-) D1 lowa State (4/-) ACC-BIG EAST Challenge D6 Connecticut (10/14) D10 Kentucky (10/25) D15 Alabama (9/20) D22 Purdue (8/-) Red Lobster Classic	pion H H pions CHAR CHAR H H H A	W W L W W W W	-
N28 Stanford (5/-) Diet Pepsi Tournament Of Cham D2 Arizona (10/11) D3 Missouri (10/8) D7 Vanderbilt (8/-) D10 Richmond (8/-) D19 UCLA (8/20) D22 Towson State (8/-) D29 San Diego State (7/-) J3 Pepperdine (7/-) J5 DePaul (6/-) J7 Iowa (6/9) J11 Maryland (8/-) J15 Virginia (8/-)	NYC H H Ipions CHAR^ CHAR H GBO H HER A A A H H A	W W W W W W W W L W	106-92 87-76 79-72 76-60 89-77 76-68 104-78 102-74 103-92 102-80 87-67 97-98 88-72 83-106	Record: 29-6 (H: 11-2, A: 7-2 ACC 10-4, Tournament Champ NCAA Final Four Coach: Dean Smith N24 San Diego State (5/-) N27 Jacksonville (5/-) Diet Pepsi Tournament Of Champ N30 South Carolina (4/-) D1 lowa State (4/-) ACC-BIG EAST Challenge D6 Connecticut (10/14) D10 Kentucky (10/25) D15 Alabama (9/20) D22 Purdue (8/-)	H H Pions CHAR CHAR H H	W W L W W	-
N28 Stanford (5/-) Diet Pepsi Tournament Of Cham D2 Arizona (10/11) D3 Missouri (10/8) D7 Vanderbilt (8/-) D10 Richmond (8/-) D19 UCLA (8/20) D22 Towson State (8/-) D29 San Diego State (7/-) J3 Pepperdine (7/-) J5 DePaul (6/-) J7 lowa (6/9) J11 Maryland (8/-) J15 Virginia (8/-) J18 Duke (13/1) J21 NC State (13/15)	NYC H Ipions CHAR^ CHAR H GBO H HER A A H A H H	W W W W W W L W L W W	106-92 87-76 79-72 76-60 89-77 76-68 104-78 102-74 103-92 102-80 87-67 97-98 88-72 83-106 91-71 84-81	Record: 29-6 (H: 11-2, A: 7-2 ACC 10-4, Tournament Champ NCAA Final Four Coach: Dean Smith N24 San Diego State (5/-) N27 Jacksonville (5/-) Diet Pepsi Tournament Of Champ N30 South Carolina (4/-) D1 lowa State (4/-) ACC-BIG EAST Challenge D6 Connecticut (10/14) D10 Kentucky (10/25) D15 Alabama (9/20) D22 Purdue (8/-) Red Lobster Classic D29 DePaul (7/-)	Pion H H H Fions CHAR CHAR H H A ORL	W W L W W W W	-
N28 Stanford (5/-) Diet Pepsi Tournament Of Cham D2 Arizona (10/11) D3 Missouri (10/8) D7 Vanderbilt (8/-) D10 Richmond (8/-) D19 UCLA (8/20) D22 Towson State (8/-) D29 San Diego State (7/-) J3 Pepperdine (7/-) J5 DePaul (6/-) J7 Iowa (6/9) J11 Maryland (8/-) J15 Virginia (8/-) J15 Virginia (8/-) J18 Duke (13/1) J21 NC State (13/15) J25 Wake Forest (7/-) J28 Georgia Tech (7/-) F1 Clemson (3/-)	NYC H Ipions CHAR^ CHAR H GBO H HER A A A H H A A H A A A A A A A A A A A	W W W W W L W W W W L L W W L L W W W W	106-92 87-76 79-72 76-60 89-77 76-68 104-78 102-74 103-92 102-80 87-67 97-98 88-72 83-106 91-71 84-81 88-74 92-85 82-85	Record: 29-6 (H: 11-2, A: 7-2 ACC 10-4, Tournament Champ NCAA Final Four Coach: Dean Smith N24 San Diego State (5/-) N27 Jacksonville (5/-) Diet Pepsi Tournament Of Champ N30 South Carolina (4/-) D1 lowa State (4/-) ACC-BIG EAST Challenge D6 Connecticut (10/14) D10 Kentucky (10/25) D15 Alabama (9/20) D22 Purdue (8/-) Red Lobster Classic D29 DePaul (7/-) D30 Stanford (7/-) J3 Cornell (7/-) J5 Notre Dame (7/-)	Pion H H Pions CHAR CHAR H H ORL A ERNJ	W W W W W W W W W	-
N28 Stanford (5/-) Diet Pepsi Tournament Of Cham D2 Arizona (10/11) D3 Missouri (10/8) D7 Vanderbilt (8/-) D10 Richmond (8/-) D19 UCLA (8/20) D22 Towson State (8/-) D29 San Diego State (7/-) J3 Pepperdine (7/-) J5 DePaul (6/-) J7 Iowa (6/9) J11 Maryland (8/-) J15 Virginia (8/-) J18 Duke (13/1) J21 NC State (13/15) J25 Wake Forest (7/-) J28 Georgia Tech (7/-) F1 Clemson (3/-) F9 NC State (6/17)	NYC H Ipions CHAR^ CHAR H GBO H HER A A H H A A H A A H A-GBO H A A	W W W W W W W L L W W W L L L	106-92 87-76 79-72 76-60 89-77 76-68 104-78 102-92 102-80 87-67 97-98 88-72 83-106 91-71 84-81 88-74 92-85 82-85 88-98	Record: 29-6 (H: 11-2, A: 7-2 ACC 10-4, Tournament Champ NCAA Final Four Coach: Dean Smith N24 San Diego State (5/-) N27 Jacksonville (5/-) Diet Pepsi Tournament Of Champ N30 South Carolina (4/-) D1 lowa State (4/-) ACC-BIG EAST Challenge D6 Connecticut (10/14) D10 Kentucky (10/25) D15 Alabama (9/20) D22 Purdue (8/-) Red Lobster Classic D29 DePaul (7/-) D30 Stanford (7/-) J3 Cornell (7/-) J5 Notre Dame (7/-) J9 Maryland (5/-)	pion H H H pions CHAR CHAR H H A ORL ORL A ERNJ H	W W W W W W W W W W W W W W W W W W W	1
N28 Stanford (5/-) Diet Pepsi Tournament Of Cham D2 Arizona (10/11) D3 Missouri (10/8) D7 Vanderbilt (8/-) D10 Richmond (8/-) D19 UCLA (8/20) D22 Towson State (8/-) D29 San Diego State (7/-) J3 Pepperdine (7/-) J5 DePaul (6/-) J7 lowa (6/9) J11 Maryland (8/-) J15 Virginia (8/-) J18 Duke (13/1) J21 NC State (13/15) J25 Wake Forest (7/-) J28 Georgia Tech (7/-) F1 Clemson (3/-) F9 NC State (6/17) F12 Virginia (6/-)	NYC H Ipions CHAR^ CHAR H GBO H HER A A H H A H A H A-GBO H A H H A-GBO H H H H H H H H H H H H H H H H H H H	W W W W W W W W W W W W W W W W W W W	106-92 87-76 79-72 76-60 89-77 76-68 104-78 102-74 103-92 102-80 87-67 97-98 88-72 83-106 91-71 84-81 88-74 92-85 82-85 88-98 85-67	Record: 29-6 (H: 11-2, A: 7-2 ACC 10-4, Tournament Champ NCAA Final Four Coach: Dean Smith N24 San Diego State (5/-) N27 Jacksonville (5/-) Diet Pepsi Tournament Of Champ N30 South Carolina (4/-) D1 lowa State (4/-) ACC-BIG EAST Challenge D6 Connecticut (10/14) D10 Kentucky (10/25) D15 Alabama (9/20) D22 Purdue (8/-) Red Lobster Classic D29 DePaul (7/-) D30 Stanford (7/-) J3 Cornell (7/-) J5 Notre Dame (7/-) J9 Maryland (5/-) J12 Virginia (5/13)	Pion H H H CHAR CHAR H H A ORL A ERNJ H A V	W W W W W W W W W W	1
N28 Stanford (5/-) Diet Pepsi Tournament Of Cham D2 Arizona (10/11) D3 Missouri (10/8) D7 Vanderbilt (8/-) D10 Richmond (8/-) D19 UCLA (8/20) D22 Towson State (8/-) D29 San Diego State (7/-) J3 Pepperdine (7/-) J5 DePaul (6/-) J7 lowa (6/9) J11 Maryland (8/-) J15 Virginia (8/-) J18 Duke (13/1) J21 NC State (13/15) J25 Wake Forest (7/-) J28 Georgia Tech (7/-) F1 Clemson (3/-) F9 NC State (6/17) F12 Virginia (6/-) F14 Old Dominion (6/-)	NYC H Ipions CHAR^ CHAR H GBO H HER A A H H A A H A-GBO H A A H A-GBO H A	W W W W W W W W W W W L L W W W W W W W	106-92 87-76 79-72 76-60 89-77 76-68 104-78 102-80 87-67 97-98 88-72 83-106 91-71 84-81 88-74 92-85 82-85 88-98 85-67 87-77	Record: 29-6 (H: 11-2, A: 7-2 ACC 10-4, Tournament Champ NCAA Final Four Coach: Dean Smith N24 San Diego State (5/-) N27 Jacksonville (5/-) Diet Pepsi Tournament Of Champ N30 South Carolina (4/-) D1 lowa State (4/-) ACC-BIG EAST Challenge D6 Connecticut (10/14) D10 Kentucky (10/25) D15 Alabama (9/20) D22 Purdue (8/-) Red Lobster Classic D29 DePaul (7/-) D30 Stanford (7/-) J3 Cornell (7/-) J5 Notre Dame (7/-) J9 Maryland (5/-) J12 Virginia (5/13) J19 Duke (5/12)	Pion H H H CHAR CHAR H H A ORL ORL A ERNJ H A A V	W W W W W W W W W W W C OT L	1
N28 Stanford (5/-) Diet Pepsi Tournament Of Cham D2 Arizona (10/11) D3 Missouri (10/8) D7 Vanderbilt (8/-) D10 Richmond (8/-) D19 UCLA (8/20) D22 Towson State (8/-) D29 San Diego State (7/-) J3 Pepperdine (7/-) J5 DePaul (6/-) J7 lowa (6/9) J11 Maryland (8/-) J15 Virginia (8/-) J18 Duke (13/1) J21 NC State (13/15) J25 Wake Forest (7/-) J28 Georgia Tech (7/-) F1 Clemson (3/-) F9 NC State (6/17) F12 Virginia (6/-) F14 Old Dominion (6/-) F16 Wake Forest (8/-)	NYC H Ipions CHAR^ CHAR H GBO H HER A A H H A H A H A-GBO H A H H A-GBO H H H H H H H H H H H H H H H H H H H	W W W W W W W W W W W W W W W W W W W	106-92 87-76 79-72 76-60 89-77 76-68 104-78 102-91 102-80 87-67 97-98 88-72 83-106 91-71 84-81 88-74 92-85 82-85 82-85 88-98 85-67 87-77 99-76	Record: 29-6 (H: 11-2, A: 7-2 ACC 10-4, Tournament Champ NCAA Final Four Coach: Dean Smith N24 San Diego State (5/-) N27 Jacksonville (5/-) Diet Pepsi Tournament Of Champ N30 South Carolina (4/-) D1 lowa State (4/-) ACC-BIG EAST Challenge D6 Connecticut (10/14) D10 Kentucky (10/25) D15 Alabama (9/20) D22 Purdue (8/-) Red Lobster Classic D29 DePaul (7/-) D30 Stanford (7/-) J3 Cornell (7/-) J5 Notre Dame (7/-) J9 Maryland (5/-) J12 Virginia (5/13) J19 Duke (5/12) J23 Wake Forest (7/-)	Pion H H H CHAR CHAR H H A ORL A ERNJ H A V	W W W W W W W W W W	1
N28 Stanford (5/-) Diet Pepsi Tournament Of Cham D2 Arizona (10/11) D3 Missouri (10/8) D7 Vanderbilt (8/-) D10 Richmond (8/-) D19 UCLA (8/20) D22 Towson State (8/-) D29 San Diego State (7/-) J3 Pepperdine (7/-) J5 DePaul (6/-) J7 lowa (6/9) J11 Maryland (8/-) J15 Virginia (8/-) J18 Duke (13/1) J21 NC State (13/15) J25 Wake Forest (7/-) J28 Georgia Tech (7/-) F1 Clemson (3/-) F9 NC State (6/17) F12 Virginia (6/-) F14 Old Dominion (6/-)	NYC H Ipions CHAR^ CHAR H GBO H HER A A H H A A H A-GBO H A A H A H A H H A H A H H A H H A H H A H	W W W W W W W W W W W L L W W W W W W W	106-92 87-76 79-72 76-60 89-77 76-68 104-78 102-80 87-67 97-98 88-72 83-106 91-71 84-81 88-74 92-85 82-85 88-98 85-67 87-77	Record: 29-6 (H: 11-2, A: 7-2 ACC 10-4, Tournament Champ NCAA Final Four Coach: Dean Smith N24 San Diego State (5/-) N27 Jacksonville (5/-) Diet Pepsi Tournament Of Champ N30 South Carolina (4/-) D1 lowa State (4/-) ACC-BIG EAST Challenge D6 Connecticut (10/14) D10 Kentucky (10/25) D15 Alabama (9/20) D22 Purdue (8/-) Red Lobster Classic D29 DePaul (7/-) D30 Stanford (7/-) J3 Cornell (7/-) J5 Notre Dame (7/-) J9 Maryland (5/-) J12 Virginia (5/13) J19 Duke (5/12)	Pion H H H CHAR CHAR CHAR H H A ORL A ERNJ H A A	W W W W W W W W W W W W W W W W W W W	1
N28 Stanford (5/-) Diet Pepsi Tournament Of Cham D2 Arizona (10/11) D3 Missouri (10/8) D7 Vanderbilt (8/-) D10 Richmond (8/-) D19 UCLA (8/20) D22 Towson State (8/-) D29 San Diego State (7/-) J3 Pepperdine (7/-) J5 DePaul (6/-) J7 Iowa (6/9) J11 Maryland (8/-) J15 Virginia (8/-) J18 Duke (13/1) J21 NC State (13/15) J25 Wake Forest (7/-) F1 Clemson (3/-) F1 Clemson (3/-) F1 Virginia (6/-) F14 Old Dominion (6/-) F16 Wake Forest (8/-) F19 Maryland (8/-) F21 Nevada (8/-) F25 Clemson (5/-)	NYC H Ipions CHAR^ CHAR H GBO H HER A A H A H A-GBO H A H A-GBO H A H A H H H H H H H H H H H H H H H	W W W W W W W W W W W W W W W W W W W	106-92 87-76 79-72 76-60 89-77 76-68 104-78 102-74 103-92 102-80 87-67 97-98 88-72 83-106 91-71 84-81 88-74 92-85 82-85 88-98 85-67 87-77 99-76 96-75 109-86 100-86	Record: 29-6 (H: 11-2, A: 7-2 ACC 10-4, Tournament Champ NCAA Final Four Coach: Dean Smith N24 San Diego State (5/-) N27 Jacksonville (5/-) Diet Pepsi Tournament Of Champ N30 South Carolina (4/-) D1 lowa State (4/-) ACC-BIG EAST Challenge D6 Connecticut (10/14) D10 Kentucky (10/25) D15 Alabama (9/20) D22 Purdue (8/-) Red Lobster Classic D29 DePaul (7/-) D30 Stanford (7/-) J3 Cornell (7/-) J3 Cornell (7/-) J9 Maryland (5/-) J12 Virginia (5/13) J19 Duke (5/12) J23 Wake Forest (7/-) J31 Clemson (9/-) F6 NC State (9/-)	pion H H H SIONS CHAR CHAR H H A ORL A ERNJ H A A A H A A A A	W W W W W W W W W W W W W W W W W W W	1
N28 Stanford (5/-) Diet Pepsi Tournament Of Cham D2 Arizona (10/11) D3 Missouri (10/8) D7 Vanderbilt (8/-) D10 Richmond (8/-) D19 UCLA (8/20) D22 Towson State (8/-) D29 San Diego State (7/-) J3 Pepperdine (7/-) J5 DePaul (6/-) J7 lowa (6/9) J11 Maryland (8/-) J15 Virginia (8/-) J18 Duke (13/1) J21 NC State (13/15) J25 Wake Forest (7/-) J28 Georgia Tech (7/-) F1 Clemson (3/-) F9 NC State (6/17) F12 Virginia (6/-) F14 Old Dominion (6/-) F16 Wake Forest (8/-) F19 Maryland (8/-) F21 Nevada (8/-) F25 Clemson (5/-) M1 Georgia Tech (5/-)	NYC H Ipions CHAR^ CHAR H GBO H HER A A H A H A-GBO H A H A-GBO H A H A H A H A H A H A H A H A H A H	W W W W W W W W W W W W W W W W W W W	106-92 87-76 79-72 76-60 89-77 76-68 104-78 102-74 103-92 102-80 87-67 97-98 88-72 83-106 91-71 84-81 88-74 92-85 82-85 82-85 88-98 85-67 87-77 99-76 86-75 109-86 100-86 74-76	Record: 29-6 (H: 11-2, A: 7-2 ACC 10-4, Tournament Champ NCAA Final Four Coach: Dean Smith N24 San Diego State (5/-) N27 Jacksonville (5/-) Diet Pepsi Tournament Of Champ N30 South Carolina (4/-) D1 lowa State (4/-) ACC-BIG EAST Challenge D6 Connecticut (10/14) D10 Kentucky (10/25) D15 Alabama (9/20) D22 Purdue (8/-) Red Lobster Classic D29 DePaul (7/-) J3 Cornell (7/-) J3 Cornell (7/-) J4 Notre Dame (7/-) J5 Notre Dame (7/-) J12 Virginia (5/13) J19 Duke (5/12) J23 Wake Forest (7/-) J27 Georgia Tech (7/-) J31 Clemson (9/-) F6 NC State (9/-) F7 NC State (9/-)	pion H H H GENE ORL A ERNJ H A A A H A A H A A H A A H A A H A H	W W W W W W W W W W W W W W W W W W W	1
N28 Stanford (5/-) Diet Pepsi Tournament Of Cham D2 Arizona (10/11) D3 Missouri (10/8) D7 Vanderbilt (8/-) D10 Richmond (8/-) D19 UCLA (8/20) D22 Towson State (8/-) D29 San Diego State (7/-) J3 Pepperdine (7/-) J5 DePaul (6/-) J7 lowa (6/9) J11 Maryland (8/-) J15 Virginia (8/-) J18 Duke (13/1) J21 NC State (13/15) J25 Wake Forest (7/-) J28 Georgia Tech (7/-) F1 Clemson (3/-) F9 NC State (6/17) F12 Virginia (6/-) F14 Old Dominion (6/-) F16 Wake Forest (8/-) F19 Maryland (8/-) F21 Nevada (8/-) F25 Clemson (5/-) M1 Georgia Tech (5/-) M5 Duke (5/9)	NYC H Ipions CHAR^ CHAR H GBO H HER A A H A H A-GBO H A H A-GBO H A H A H H H H H H H H H H H H H H H	W W W W W W W W W W W W W W W W W W W	106-92 87-76 79-72 76-60 89-77 76-68 104-78 102-74 103-92 102-80 87-67 97-98 88-72 83-106 91-71 84-81 88-74 92-85 82-85 88-98 85-67 87-77 99-76 96-75 109-86 100-86	Record: 29-6 (H: 11-2, A: 7-2 ACC 10-4, Tournament Champ NCAA Final Four Coach: Dean Smith N24 San Diego State (5/-) N27 Jacksonville (5/-) Diet Pepsi Tournament Of Champ N30 South Carolina (4/-) D1 lowa State (4/-) ACC-BIG EAST Challenge D6 Connecticut (10/14) D10 Kentucky (10/25) D15 Alabama (9/20) D22 Purdue (8/-) Red Lobster Classic D29 DePaul (7/-) J3 Cornell (7/-) J3 Cornell (7/-) J5 Notre Dame (7/-) J9 Maryland (5/-) J12 Virginia (5/13) J19 Duke (5/12) J23 Wake Forest (7/-) J27 Georgia Tech (7/-) J31 Clemson (9/-) F6 NC State (9/-) F7 NC State (9/-) F9 Virginia (9/11)	pion H H H CHAR CHAR CHAR H H A ORL A ERNJ H A A H A H A H A H A H A H A H H A H	W W W W W W W W W W W L W L W L W W W W	1
N28 Stanford (5/-) Diet Pepsi Tournament Of Cham D2 Arizona (10/11) D3 Missouri (10/8) D7 Vanderbilt (8/-) D10 Richmond (8/-) D19 UCLA (8/20) D22 Towson State (8/-) D29 San Diego State (7/-) J3 Pepperdine (7/-) J5 DePaul (6/-) J7 lowa (6/9) J11 Maryland (8/-) J15 Virginia (8/-) J18 Duke (13/1) J21 NC State (13/15) J25 Wake Forest (7/-) J28 Georgia Tech (7/-) F1 Clemson (3/-) F9 NC State (6/17) F12 Virginia (6/-) F14 Old Dominion (6/-) F16 Wake Forest (8/-) F19 Maryland (8/-) F21 Nevada (8/-) F25 Clemson (5/-) M1 Georgia Tech (5/-)	NYC H Ipions CHAR^ CHAR H GBO H HER A A H A H A-GBO H A H A-GBO H A H A H A H A H A H A H A H A H A H	W W W W W W W W W W W W W W W W W W W	106-92 87-76 79-72 76-60 89-77 76-68 104-78 102-74 103-92 102-80 87-67 97-98 88-72 83-106 91-71 84-81 88-74 92-85 82-85 82-85 88-98 85-67 87-77 99-76 86-75 109-86 100-86 74-76	Record: 29-6 (H: 11-2, A: 7-2 ACC 10-4, Tournament Champ NCAA Final Four Coach: Dean Smith N24 San Diego State (5/-) N27 Jacksonville (5/-) Diet Pepsi Tournament Of Champ N30 South Carolina (4/-) D1 lowa State (4/-) ACC-BIG EAST Challenge D6 Connecticut (10/14) D10 Kentucky (10/25) D15 Alabama (9/20) D22 Purdue (8/-) Red Lobster Classic D29 DePaul (7/-) J3 Cornell (7/-) J3 Cornell (7/-) J4 Notre Dame (7/-) J5 Notre Dame (7/-) J12 Virginia (5/13) J19 Duke (5/12) J23 Wake Forest (7/-) J27 Georgia Tech (7/-) J31 Clemson (9/-) F6 NC State (9/-) F7 NC State (9/-)	pion H H H GENE ORL A ERNJ H A A A H A A H A A H A A H A A H A H	W W W W W W W W W W W W W W W W W W W	1

ATL

ATL

W

W

M11 Maryland (9/-)

M12 Duke (9/7)

88-58

77-74

93-79

88-81

87-92

80-79

78-68

73-80

93-101

92-42

87-70

81-93 74-87

70-51

79-63 121-110

67-78

90-78

95-69

88-98

92-70

79-60

91-81

73-61

83-60

75-102

87-74 77-88

72-67

80-81

76-80

61-69

81-79

87-75

85-92

83-70

79-77

73-96

99-63

74-76

79-64 84-81

95-79

86-74

90-75

71-60

108-64

82-47

105-73

89-86 60-74

91-81

86-88

90-77

91-97

92-70

77-58


85-70

87-75

118-93

104-61

106-101




	The Citadel (8/-)	Н	W	118-50	
F23	Clemson (6/-)	Н	W	73-57	
F28	Georgia Tech (4/-)	Α	W	91-74	
МЗ	Duke (4/8)	Н	L	77-83	
1991	ACC Tournament				
	Clemson (7/-)	CHAR	W	67-59	
M9		CHAR	W	76-71	
	Duke (7/6)	CHAR	W	96-74	
		CHAR	VV	90-74	
	NCAA East Regional	01/15		101.66	
	Northeastern (4/-)	SYR	W	101-66	
	Villanova (4/-)	SYR	W	84-69	
	Eastern Michigan (4/-)	ERNJ	W	93-67	
M24	Temple (4/-)	ERNJ	W	75-72	
1991	NCAA Final Four				
M30	Kansas (4/12)	INDY	L	73-79	
1991	-92				
	rd: 23-10 (H: 13-2, A: 5-	5 N. 5-3	١		
	9-7, 3rd Place; NCAA Fir		,		
	h: Dean Smith	iai 10			
Guac	ii: Dean Silitii				
NOA	The Citadel (8/-)	Н	W	97-58	
			W		
	Houston (6/-)	A		68-65	
	Towson State (6/-)	Н	W	98-88	
D1	Cornell (6/-)	Н	W	109-66	
	BIG EAST Challenge				
D4		ERNJ	W	83-54	
D7	Central Florida (5/-)	Н	W	101-72	
D15	Florida State (5/-)	Н	L	74-86	
D17	Jacksonville (9/-)	Α	W	98-87	
J2	Purdue (8/-)	Н	W	78-50	
J4	Colorado (8/-)	Н	W	85-64	
J9	Clemson (8/-)	H	W	103-69	
J11	Notre Dame (8/-)	NYC	i.	76-88	
	Maryland (8/-)	Н	W	96-76	
		А			
J16	Wake Forest (14/-)		W	90-79	
J19	Villanova (14/-)	Н	W	76-64	
J22	NC State (10/-)	Α	L	88-99	
J25	Virginia (10/-)	Н	W	77-56	
F2	Georgia Tech (11/20)	Α	W	86-76	
F5	Duke (9/1)	Н	W	75-73	
F8	Wake Forest (9/-)	Н	W	80-78	
F15	Clemson (6/-)	Α	W	80-72	
F19	Virginia (4/-)	A	Ĺ	73-86	
F22	NC State (4/-)	Ĥ	Ĺ	94-99	
F27	Florida St. (10/22)	A	Ĺ	96-110	
		A			
M1	Maryland (10/-)		L	80-82	
M4	Georgia Tech (16/-)	Н	W	79-75	
M8	Duke (16/1)	Α	L	77-89	

1992 ACC Tournament M13 Wake Forest (20/-) M14 Florida State (20/18) M15 Duke (20/1) 1992 NCAA Southeast Regional M19 Miami (Ohio) (18/-) M21 Alabama (18/13) M27 Ohio State (18/3)	CHAR CHAR CHAR CIN CIN LEX	W W L W	80-65 80-76 74-94 68-63 64-55 73-80
1992-93 Record: 34-4 (H: 12-0, A: 10- ACC 14-2, Regular-Season Ch: NCAA Champion Coach: Dean Smith		-2)	
D1 Old Dominion (7/-)	. н	W	119-82
Diet Pepsi Tournament Of Champ D4 South Carolina (7/-) D5 Texas (7/-) D9 Virginia Tech (5/-) D13 Houston (5/-) D20 Butler (5/-) D22 Ohio State (5/-)	CHAR CHAR ROA H A	W W W W	108-67 104-68 78-62 84-76 103-56 84-64
Rainbow Classic D28 SW Louisiana (5/-) D29 Michigan (5/6) D30 Hawaii (5/-) J4 Cornell (5/-) J7 NC State (6/-) J9 Maryland (6/-) J13 Georgia Tech (5/8) J16 Clemson (5/-) J20 Virginia (3/7) J24 Seton Hall (3/10) J27 Florida State (3/19) J30 Wake Forest (3/-) F3 Duke (6/5) F6 NC State (6/-) F9 Maryland (6/-) F14 Georgia Tech (6/-) F17 Clemson (3/-) F21 Virginia (3/23) F22 Notre Dame (3/-) F27 Florida State (3/6) M3 Wake Forest (1/14) M7 Duke (1/6)	HON A H A H H A A H A A H A H A H H A H A H	W L W W W W W W W W W W W W W W W W W W	80-59 78-79 101-84 98-60 100-67 101-73 80-67 82-72 80-58 70-66 82-77 62-88 67-81 104-58 77-63 77-66 80-67 78-58 85-56 86-76 83-65 83-69
M12 Maryland (1/-) M13 Virginia (1/-) M14 Georgia Tech (1/-)	CHAR CHAR CHAR	W W L	102-66 74-56 75-77
NCAA East Regional M18 East Carolina (4/-) M20 Rhode Island (4/-) M26 Arkansas (4/12) M28 Cincinnati (4/7) NCAA Final Four A3 Kansas (4/9) A5 Michigan (4/3)	W-S W-S ERNJ ERNJ NO	W W W W (OT)	85-65 112-67 80-74 75-68 78-68 77-71
1993-94 Record: 28-7 (H: 14-1, A: 6-4. ACC 11-5, 2nd Place, Tournan NCAA 2nd Round Coach: Dean Smith		mpion	
Preseason NIT N17 Western Kentucky (1/-) N19 Cincinnati (1/22) N24 Massachusetts (1/18) N26 Minnesota (1/9) D1 Hawai'i (4/-)	H H NYC NYC H	W W L (OT) W	101-87 90-63 86-91 90-76 92-77
Diet Pepsi Tournament Of Champ D3 George Washington (4/22) D4 BYU (4/-) D9 Colorado State (2/-) D18 Ohio State (2/-) D20 Pittsburgh (2/-) J2 Marshall (2/-) J5 NC State (2/-) J8 Maryland (2/-) J12 Georgia Tech (1/17) J15 Clemson (1/-) J19 Virginia (4/-) J22 LSU (4/-) J24 Butler (4/-) J26 Florida State (4/-)		W W W W W W L W L W	87-62 97-65 89-66 81-68 106-93 116-62 88-58 75-70 69-89 106-62 77-81 88-65 104-64 90-77

J30 Wake Forest (4/-) F3 Duke (2/1) F5 NC State (2/-) F10 Maryland (1/-) F12 Georgia Tech (1/-) F17 Clemson (2/-) F19 Virginia (2/-) F23 Notre Dame (4/-) F26 Florida State (4/-) M2 Wake Forest (5/-) M5 Duke (5/2) ACC Tournament M11 Florida State (4/-) M12 Wake Forest (4/-)	H H A H A H A CHAR	W W W L L W W W L W	85-61 89-78 77-64 95-89 89-96 69-77 69-56 80-71 78-75 61-68 87-77
M13 Virginia (4/-) NCAA East Regional M18 Liberty (1/-)	CHAR	W	73-66 71-51
M20 Boston College (1/-)	MD	Ľ	72-75
1994-95 Record: 28-6 (H: 12-1 A: 7-3 ACC 12-4, Tied 1st Place, Tou NCAA Final Four Coach: Dean Smith		Finalist	
N26 Texas (2/-) N29 Pittsburgh (2/-)	H H	W W	96-92 90-67
Diet Pepsi Tournament of Champ D2 South Carolina (2/-) D3 Cincinnati (2/10) D8 Villanova (1/24) D17 VMI (1/-) D22 Hawai'i (1/-) D29 Old Dominion (1/-) D31 UNC Asheville (1/-) J4 NC State (1/-) J7 Maryland (1/7) J11 Georgia Tech (4/22) J14 Clemson (4/18) J18 Virginia (3/18) J19 Virginia (3/18) J21 Virginia Tech (3/-) J25 Florida State (3/-) J28 Wake Forest (3/16) F2 Duke (2/-) F4 NC State (2/-) F7 Maryland (1/8) F12 Georgia Tech (1/18) F16 Clemson (2/-) F19 Virginia (2/16) F25 Florida State (3/-) F28 Wake Forest (2/9) M4 Duke (2/-) ACC Tournament M10 Clemson (4/-) M11 Maryland (4/10) M12 Wake Forest (4/7) NCAA Southeast Regional M17 Murray State (4/-) M19 Iowa State (4/2) M23 Georgetown (4/22) M25 Kentucky (4/2) NCAA Final Four NCAA Final Four NCAA Final Four	CHAR CHAR H H A A H GBO H A A H A A H H A A H H A A H H A H	W W W W W W W W W W W W W W W W W W W	95-58 86-76 75-66 129-89 88-76 98-79 95-77 70-80 100-90 86-75 83-66 79-76 100-70 62-61 102-100 82-63 73-86 85-81 66-39 71-73 80-78 70-79 99-86 78-62 97-92 80-82 80-70 73-51 74-64 74-61
1995-96 Record: 21-11 (H: 9-3, A: 7-5	, N: 5-3)		06-73
ACC 10-6, 3rd Place; NCAA 2 Coach: Dean Smith	and Round		
Maui Classic N20 Vanderbilt (20/-) N21 Michigan State (20/-) N22 Villanova (20/3) N28 Richmond (17/-) Diet Pepsi Tournament Of Champ	MAUI MAUI MAUI H	W W L W	71-63 92-70 75-77 83-76
D1 Tulane (17/-) D2 Stanford (17/16) D7 Georgia (13/-) D16 Dartmouth (10/-) D20 Pittsburgh (11/-) D28 UNC Asheville (11/-) D30 Texas (11/-)	CHAR CHAR H H A A	W W W W W	89-71 87-63 85-74 96-66 66-49 66-49 72-74

D30 Texas (11/-)
J4 NC State (16/-)
J6 Maryland (16/-)
J10 Georgia Tech (10/-)
J14 Clemson (10/16)



J17	Virginia (10/-)	Α	W	67-53
J20	Villanova (10/7)	Α	L	56-76
J24	Florida State (11/-)	Α	W	82-71
J27	Wake Forest (11/9)	Н	W	65-59
J31	Duke (8/-)	Н	W	73-72
F3	NC State (8/-)	Α	L	75-78
F6	Maryland (12/-)	Н	L	78-84
F10	Georgia Tech (12/-)	Н	L (OT)	83-92
F14	Clemson (17/-)	Α	W	53-48
F17	Virginia (17/-)	Н	W	71-66
F22	VMI (17/-)	Н	W	99-76
F24	Florida State (17/-)	Н	L	80-84
F27	Wake Forest (19/13)	Α	L	60-84
М3	Duke (19/-)	Α	W	84-78
<u>1996</u>	ACC Tournament			
M8	Clemson (20/-)	GBO	L	73-75
1996	NCAA East Regional			
M15	New Orleans (25/-)	RICH	W	83-62
M17	Texas Tech (25/8)	RICH	L	73-92

Record: 28-7 (H: 11-1, A: 6-4, N: 11-2)
ACC 11-5, Tied 2nd Place, Tournament Champion
NCAA Final Four
Coach: Dean Smith

Hall Of Fame Tip-Off Classic N22 Arizona (7/19)

N22	Arizona (7/19)	SPR	L	72-83
N25	Richmond (7/-)	Н	W	86-75
N29	Pittsburgh (14/-)	Н	W	82-61
D2	Bethune-Cookman (14/	′-) H	W	106-62
Harris	s Teeter Pepsi Challenge			
D6	Southern California (14/-)	CHAR	W	99-84
D7	South Carolina (14/-)	CHAR	W	86-75
D15	VMI (11/-)	Α	W	105-61
D18	LSU (12/-)	GBO	W	67-48
<u>Jimm</u>	y V Classic			
D20	Massachusetts (12/-)	ERNJ	W	83-69
D22	Princeton (12/-)	Α	W	69-60
J4	Wake Forest (11/2)	Α	L	57-81
J8	Maryland (13/19)	Н	L	75-85
J11	Virginia (13/-)	Α	L	63-75
J15	NC State (22/-)	Н	W	59-56
J18	Georgia Tech (22/-)	Н	W	73-50
J22	Florida State (19/-)	Α	L	71-84
J26	Clemson (19/2)	Н	W	61-48
J29	Duke (19/12)	Α	L	73-80
F1	Middle Tennessee St.	(19/-)H	W	99-49
F6	Florida State (20/-)	Н	W	90-62
F8	Virginia (20/-)	Н	W	81-57
F12	NC State (16/-)	Α	W	45-44
F15	Georgia Tech (16/-)	Α	W	72-68

F19	Wake Forest (12/4)	Н	W	74-60
F22	Maryland (12/14)	Α	W	93-81
F26	Clemson (8/12)	Α	W	76-69
M2	Duke (8/7)	Н	W	91-85
ACC 1	<u>Fournament</u>			
M7	Virginia (5/-)	GBO	W	78-68
M8	Wake Forest (5/8)	GBO	W	86-73
M9	NC State (5/-)	GBO	W	64-54
NCAA	East Regional			
M13	Fairfield (4/-)	W-S	W	82-74
M15	Colorado (4/24)	W-S	W	73-56
M21	California (4/-)	SYR	W	63-57
M23	Louisville (4/25)	SYR	W	97-74
NCAA	Final Four			
M29	Arizona (4/15)	INDY	L	58-66

1997-98

Record: 34-4 (H: 12-1, A: 9-2, N: 13-1) ACC 13-3, 2nd Place, Tournament Champion NCAA Final Four Coach: Bill Guthridge

	Middle Tennessee St. (4/-)		W	84-56
	Richmond (4/-)	Α	W	84-65
	California (4/-)	Н	W	71-47
	Great Alaska Shootout			
	UCLA (4/7)	AN	W	109-68
	Seton Hall (4/-)	AN	W	95-65
	Purdue (4/6)	AN	W	73-69
Direc	TV Great Eight Classic			
D3	Louisville (3/-)	CHI	W	81-72
<u>Harris</u>	s Teeter Pepsi Challenge			
D5	Chattanooga (3/-)	CHAR	W	68-38
D6	Virginia Tech (3/-)	CHAR	W	78-57
D13	Princeton (2/22)	Н	W	50-42
D16	Hampton (1/-)	Н	W	92-69
	Florida State (1/17)	Α	W	81-73
D27		Α	W (OT)	82-80
D29	Bethune-Cookman (1/-)	Α	W	97-46
J3	Clemson (1/21)	Α	W	73-70
J8	Georgia Tech (1/-)	Н	W	96-75
J10	Virginia (1/-)	Н	W	81-73
J14	Maryland (1/-)	Α	L (OT)	83-89
J17	Appalachian State (1/-)	Н	W	96-63
J21	NC State (2/-)	Α	W	74-60
J24	Florida State (2/20)	Н	W	103-55
J28	Clemson (2/-)	Н	W	88-79
J31	Wake Forest (2/-)	Α	W	79-73
F5	Duke (2/1)	Н	W	97-73
F8	Georgia Tech (2/-)	Α	W (2 OT)	107-100
F11	Virginia (1/-)	Α	W	60-45
F14	Maryland (1/24)	Н	W	85-67
F21	NC State (1/-)	Н	L	72-86
F24	Wake Forest (3/-)	Н	W	72-53
F28	Duke (3/1)	Α	L	75-77
ACC 1	<u> Tournament</u>			
M6	NC State (4/-)	GBO	W	73-46
M7	Maryland (4/20)	GBO	W (OT)	83-73
M8	Duke (4/1)	GBO	W	83-68
NCAA	East Regional			
M12	Navy (1/-)	HTF	W	88-52
M14	UNC Charlotte (1/-)	HTF	W (OT)	93-83
M19	Michigan State (1/16)	GBO	W	73-58
M21	Connecticut (1/6)	GBO	W	75-64
NCAA	Final Four			
M28	Utah (1/7)	SA	L	59-65

1998-99

Record: 24-10 (H: 12-2, A: 7-5, N: 5-3) ACC 10-6, 3rd Place, Tournament Finalist NCAA West 1st Round

N13 Appalachian State (11/-) H

Coach: Bill Guthridge

Buffalo (7/-)

Prese	ason NIT			
N16	Florida International (10/-)) H	W	65-44
N18	Georgia (10/-)	Н	W	65-58
N23	Hampton (9/-)	Α	W	86-75
Prese	ason NIT			
N25	Purdue (9/14)	NYC	W	54-47
N27	Stanford (9/3)	NYC	W	57-49
N30	Middle Tennessee St. (3/-)	Α	W	75-54
<u>Food</u>	Lion MVP Classic			
D4	Old Dominion (3/-)	CHAR	W	63-61
D5	College of Charleston (3/-)	CHAR	L	64-66



D12	UNC Charlotte (7/-)	Н	W (OT)	75-73
D17		H	W	77-72
D19	Dartmouth (7/-)	A	W	82-68
D22	Georgia Tech (7/-)	A	Ľ	64-66
D29	California (9/-)	A	ī	71-78
J2	Clemson (9/14)	Н	W	69-53
J6	Florida State (11/-)	A	W	72-54
J13	Maryland (9/5)	Н	Ĺ	76-89
J16	NC State (9/-)	Α	W	59-56
J21	Virginia (10/-)	Н	W	71-47
J23	Wake Forest (10/-)	Α	W	52-40
J27	Duke (10/2)	Α	L	77-89
J31	Georgia Tech (10/-)	Н	W	75-66
F4	Clemson (12/-)	Α	L	63-78
F7	Florida State (12/-)	Н	W	98-64
F13	Maryland (12/7)	Α	L	64-81
F17	NC State (14/-)	Н	W	62-53
F20	Virginia (14/-)	Α	W	67-66
F23	Wake Forest (14/-)	Н	W (OT)	68-65
F27	Duke (14/1)	Н	L	61-81
	<u>Fournament</u>			
M5	Georgia Tech (15/-)	CHAR		78-49
M6	Maryland (15/5)	CHAR	W	86-79
M7	Duke (15/1)	CHAR	L	73-96
	West Regional			
M11	Weber State (13/-)	SEA	L	74-76

1999-2000

87-64

98-49

J6


Clemson (14/-)

Record: 22-14 (H: 7-5, A: 6-5, N: 9-4) ACC 9-7, Tied 3rd Place; NCAA Final Four Coach: Bill Guthridge

March Lords of a col			
Maui Invitational			
N22 Southern California (4/-)	MAUI	W	82-65
N23 Georgetown (4/-)	MAUI	W	85-79
N24 Purdue (4/24)	MAUI	W	90-75
ACC-Big Ten Challenge			
D1 Michigan State (2/8)	Н	L	76-86
Food Lion MVP Classic			
D3 Coll. of Charleston (2/-)	CHAR	W	72-54
D4 UNLV (2/-)	CHAR	W	102-78
D7 Buffalo (7/-)	Α	W	91-67
Great 8 Basketball Challenge			
D8 Cincinnati (7/1)	CHI	L	68-77
D12 Tennessee Tech (7/-)	Н	W	85-59
Orange Bowl Classic			
D18 Miami (7/-)	SUN	W	78-68
Jimmy V Classic			
D21 Indiana (6/20)	ERNJ	L	73-82
D23 Louisville (6/-)	Α	L	80-97
J2 Howard (13/-)	Н	W	86-53

65-45

Н



F20 F23 F26 M1 M4 2000 M10 2000 M17 M19 M24 M26	Maryland (-/19) Georgia Tech Duke (-/4) ACC Tournament Wake Forest NCAA South Regional Missouri Stanford (-/3) Tennessee (-/11) Tulsa (-/18)	H A H A A H H A A H A CHAR BIR AUS	W L L L W W W W L W (OT) L L W W W W	83-75 57-66 68-71 85-87 71-76 75-63 70-53 86-90 70-62 87-64 76-90 70-67 73-81 74-72 76-90 52-58 84-70 60-53 74-69 59-55
	NCAA Final Four Florida (-/13)	INDY	L	59-71
	• • • •			

Record: 26-7 (H: 12-2, A: 8-3, N: 6-2) ACC 13-3, Tied 1st Place, Tournament Finalist NCAA 2nd Round

Coach: Matt Doherty

NABC	Classic			
N10	Winthrop (6/-)	Н	W	66-61
N11	Tulsa (6/-)	Н	W	91-81
N17	Appalachian State (7/-)	Α	W	99-69
ACC-I	Big Ten Challenge			
N29	Michigan State (6/3)	Α	L	64-77
D2	Kentucky (6/-)	Н	L	76-93
D4	Miami (14/-)	Н	W	67-45
D9	Texas A&M (14/-)	HOU	W	82-60
D17	Buffalo (15/-)	Н	W	95-74
D23	UCLA (15/-)	Α	W	80-70
Food	Lion MVP Classic			
D29	Massachusetts (14/-)	CHAR	W	91-60
D30	College of Charleston (14/-)	CHAR	W	64-60
J2	Georgia Tech (13/-)	Α	W	84-70
J6	Wake Forest (13/4)	Н	W	70-69
J10	Maryland (9/14)	Α	W	86-83
J13	Marquette (9/-)	Н	W	84-54
J17	Clemson (6/-)	Н	W	92-65
J20	Florida State (6/-)	Α	W	80-70
J24	Virginia (5/13)	Н	W	88-81
J28	NC State (5/-)	Α	W	60-52

F1	Duke (4/2)	Α	W	85-83
F3	Georgia Tech (4/-)	Н	W	82-69
F6	Wake Forest (1/19)	Α	W	80-74
F10	Maryland (1/13)	Н	W	96-82
F18	Clemson (1/-)	Α	L	65-75
F22	Florida State (2/-)	Н	W	95-67
F25	Virginia (2/9)	Α	L	66-86
F28	NC State (4/-)	Н	W	76-63
M4	Duke (4/2)	Н	L	81-95
ACC T	<u>ournament</u>			
М9	Clemson (6/-)	ATL	W	99-81
M10	Georgia Tech (6/-)	ATL	W	70-63
M11	Duke (6/3)	ATL	L	53-79
NCAA	South Regional			
M16	Princeton (6/-)	NO	W	70-48
M18	Penn State (6/-)	NO	L	74-82

2001-02

Record: 8-20 (H: 6-9, A: 1-9, N: 1-2) ACC 4-12, Tied 7th Place Coach: Matt Doherty

N16	Hampton	Н	L	69-77
N20	Davidson	Н	L	54-58
ACC-I	Big Ten Challenge			
N28	Indiana	Н	L	66-79
D2	Georgia Tech	Н	W	83-77
D8	Kentucky (-/11)	Α	L	59-79
D16	Binghamton	Н	W	61-60
Tourn	ament of Champions			
D21	College of Charleston	CHAR	L	60-66
D22	St. Joseph's (-/15)	CHAR	W	92-76
D27	NC A&T	Н	W	104-66
D30	Texas A&M	Н	W	96-62
J5	Wake Forest (-/23)	Н	L	62-84
J9	Maryland (-/4)	Α	L	79-112
J12	Virginia (-/7)	Н	L	67-71
J16	Florida State	Α	L	71-81
J19	Connecticut	Α	L	54-86
J23	NC State	Н	L	59-77
J27	Clemson	Α	W	87-69
J31	Duke (-/1)	Н	L	58-87
F2	Georgia Tech	Α	L	74-86
F6	Wake Forest (-/19)	Α	L	66-90
F10	Maryland (-/3)	Н	L	77-92
F12	Virginia (-/10)	Α	L	63-73
F17	Florida State	Н	W	95-85
F20	Ohio	Н	L	78-86
F24	NC State	Α	L	76-98
F27	Clemson	Н	W	96-78
МЗ	Duke (-/3)	Α	L	68-93
ACC 1	<u> Tournament</u>			

CHAR L

48-60

81-67

2002-03

M8 Duke (-/3)

F12 Virginia

Record: 19-16 (H: 13-5, A: 3-9, N: 3-2)

ACC 6-10, Tied 6th Place **Coach:** Matt Doherty

Preseason NIT			
N18 Penn State	Н	W	85-55
N20 Rutgers	Н	W	71-67
N24 Old Dominion	Α	W	67-59
Preseason NIT			
N27 Kansas (-/2)	NYC	W	67-56
N29 Stanford	NYC	W	74-57
ACC-Big Ten Challenge			
D3 Illinois (12/25)	Α	L	65-92
D7 Kentucky (12/18)	Н	L	81-98
D19 Vermont (23/-)	Н	W	80-54
D22 Florida State (23/-)	Α	W	69-48
ECAC Holiday Classic			
D27 Iona (22/-)	NYC	L	56-65
D28 St. John's (22/-)	A-MSG	W	63-59
J4 Miami	Α	_ (OT)	61-64


Florida State (23/-)	Α	W	69-48
Holiday Classic			
Iona (22/-)	NYC	L	56-65
St. John's (22/-)	A-MSG	W	63-59
Miami	Α	L (OT)	61-64
Davidson	Н	W	79-64
Virginia	Α	L	72-79
Clemson	Н	W	68-66
Connecticut (-/6)	Н	W	68-65
Maryland (-/12)	Н	L	66-81
NC State	Α	L	77-86
Georgia Tech	Α	L	68-88
Wake Forest (-/17)	Н	L	75-79
Duke (-/9)	Α	L	74-83
Florida State	Н	W	61-60
	Holiday Classic Iona (22/-) St. John's (22/-) Miami Davidson Virginia Clemson Connecticut (-/6) Maryland (-/12) NC State Georgia Tech Wake Forest (-/17) Duke (-/9)	Holiday Classic	Holiday Classic Iona (22/-) NYC L St. John's (22/-) A-MSG W Miami A L (OT) Davidson H W Virginia A L Clemson H W Connecticut (-/6) H W Maryland (-/12) H L NC State A L Georgia Tech A L Uwke (-/9) A L

F15	Clemson	Α	L	77-80
F18	NC A&T	Н	W	93-57
F22	Maryland (-/13)	Α	L	56-96
F25	NC State	Н	L (OT)	67-75
M1	Georgia Tech	Н	W	67-66
M5	Wake Forest (-/9)	Α	L	60-75
M9	Duke (-/10)	Н	W	82-79
ACC 1	<u> Tournament</u>			
M14	Maryland (-/14)	GBO	W	84-72
M15	Duke (-/12)	GBO	L	63-75
Natio	nal Invitation Tournament			
M18	DePaul	Н	W	83-72
M24	Wyoming	Н	W	90-74
M26	Georgetown	Н	L	74-79

2003-04

Record: 19-11 (H: 12-2, A: 4-7, N: 3-2)
ACC 8-8, 5th Place; NCAA South Second Round
Coach: Roy Williams

N22	Old Dominion (9/-)	Н	W	90-64
N24	Davidson (9/-)	A-CHAF	R W	91-68
N29	Cleveland State (9/-)	Α	W	82-76
ACC-	Big Ten Challenge			
D2	Illinois (10/11)	GBO	W	88-81
D7	George Mason (10/-)	Н	W	115-81
D14	Akron (7/-)	Н	W	64-53
D20	Wake Forest (4/14)	Н	L(30T)	114-119
D28	UNC Wilmington (9/-)	MYR	W	71-54
D30	Coastal Carolina (9/-)	Н	W	105-72
J3	Kentucky (9/8)	Α	L	56-61
J7	Miami (12/-)	Н	W	89-64
J11	Georgia Tech (12/8)	Н	W	103-88
J14	Maryland (9/-)	Α	L	84-90
J17	Connecticut (9/1)	Н	W	86-83
J22	Florida State (7/-)	Α	L (OT)	81-90
J24	Virginia (7/-)	Н	W	96-77
J28	NC State (12/-)	Н	W	68-66
J31	Clemson (12/-)	Α	L	72-81
F5	Duke (17/1)	Н	L (OT)	81-83
F7	Wake Forest (17/16)	Α	W	79-73
F10	Georgia Tech (14/15)	Α	L	77-88
F15	Maryland (14/-)	Н	W	97-86
F21	Florida State (16/-)	Н	W	78-71
F24	Virginia (12/-)	Α	L	72-74
F29	NC State (12/14)	Α	W	71-64
M2	Clemson (14/-)	Н	W	69-53
M6	Duke (14/3)	Α	L	65-70
ACC 1	<u> Tournament</u>			
M12	Georgia Tech (16/14)	GBO	L	82-83
NCAA	South Regional			
M18	Air Force (18/-)	DEN	W	63-52
M20	Texas (18/12)	DEN	L	75-78




Record: 33-4 (H:15-0, A: 8-2, N:10-2) ACC 14-2, Regular-Season Champion,

NCAA Champion
Coach: Roy Williams

N19 Santa Clara (4/-)	OAK	L	66-77
Maui Invitational	MALLI	14/	00.50
N22 BYU (11/-)	MAUI	W	86-50 94-81
N23 Tennessee (11/-)	MAUI MAUI	W	106-92
N24 Iowa (11/-)		W	97-65
N28 Southern California (11/-) Н	VV	97-65
ACC-Big Ten Challenge	^	W	70.60
D1 Indiana (9/-) D4 Kentucky (9/8)	A H	W	70-63 91-78
		W	109-60
D12 Loyola (8/-)	Н	W	
D19 Virginia Tech (5/-)	A		85-51
D21 Vermont (4/-)	Н	W	93-65
D28 UNC Wilmington (4/-)	Н	W	96-75
D30 Cleveland State (4/-)	Н	W	107-64
J2 William & Mary (4/-)	Н	W	105-66
J8 Maryland (3/22)	Н	W	109-75
J12 Georgia Tech (3/8)	Н	W	91-69
J15 Wake Forest (3/4)	Α	L	82-95
J19 Clemson (6/-)	Α	W	77-58
J22 Miami (6/-)	Н	W	87-67
J29 Virginia (3/-)	Α	W	110-76
F3 NC State (2/-)	Н	W	95-71
F6 Florida State (2/-)	Α	W	81-60
F9 Duke (2/7)	Α	L	70-71
F13 Connecticut (2/19)	A-HTF	W	77-70
F16 Virginia (4/-)	Н	W	85-61
F19 Clemson (4/-)	Н	W	88-56
F22 NC State (2/-)	Α	W	81-71
F27 Maryland (2/-)	Α	W	85-83
M3 Florida State (2/-)	Н	W	91-76
M6 Duke (2/6)	Н	W	75-73
ACC Tournament			
M11 Clemson (2/-)	DC	W	88-81
M12 Georgia Tech (2/-)	DC	L	75-78
NCAA East Regional			
M18 Oakland (2/-)	CHAR	W	96-68
M20 Iowa State (2/-)	CHAR	W	92-65
M25 Villanova (2/19)	SYR	W	67-66
M27 Wisconsin (2/20)	SYR	W	88-82
NCAA Final Four			
A2 Michigan State (2/15)	STL	W	87-71
A4 Illinois (2/1)	STL	W	75-70





2005-06 Record: 23-8 (H: 13-4, A: 8-2, N: 2-2)
ACC 12-4, 2nd Place; NCAA East Second Round **Coach:** Roy Williams

N19 N22 N25	Gardner-Webb Cleveland State UC Santa Barbara	H H H	W W W	83-80 112-55 83-66
ACC-I	Big Ten Challenge			
N29		Н	L	64-68
D3	Kentucky (-/10)	Α	W	83-79
D7	Saint Louis (23/-)	Н	W	75-63
D17	Santa Clara (19/-)	Н	W	76-58
D21	USC (17/-)	Α	L	59-74
D28	UNC Asheville (23/-)	Н	W	89-47
J3	Davidson (25/-)	Н	W	82-58
J7	NC State (25/13)	Н	W	82-69
J10	Virginia Tech (20/-)	Α	W	64-61
J14	Miami (20/-)	Н	L	70-81
J19	Virginia (24/-)	Α	L	68-72
J22	Florida State (24/-)	Α	W	81-80
J25	Boston College (-/20)	Н	L	74-81
J28	Arizona	Н	W	86-69
F2	Maryland	Α	W	77-62
F4	Clemson	Н	W	76-61
F7	Duke (23/2)	Н	L	83-87
F12	Miami (23/-)	Α	W	80-70
F15	Georgia Tech (23/-)	Н	W	82-75
F19	Wake Forest (23/-)	Α	W	83-72
F22	NC State (21/15)	Α	W	95-71
F26	Maryland (21/-)	Н	W	81-57
M1	Virginia (13/-)	Н	W	99-54
M4	Duke (13/1)	Α	W	83-76
	<u>Fournament</u>			
	Virginia (10/-)	GBO	W	79-67
M11	Boston College (10/11)	GBO	L	82-85
	East Regional	D 41/		60.6=
M17		DAY	W	69-65
M19	George Mason (10/-)	DAY	L	60-65

2006-07

Record: 31-7 (H: 16-1, A: 6-4, N: 9-2)
ACC 11-5, Tied 1st Place; NCAA East Final Eight
Coach: Roy Williams

Prese	reseason NIT Tipoff					
N14	Sacred Heart (2/-)	CHAR^	W	103-81		
N15	Winthrop (2/-)	CHAR	W	73-66		
N19	Gardner-Webb (2/-)	Н	W	103-50		
Prese	ason NIT Tipoff					
N22	Gonzaga (2/-)	NYC	L	74-82		
N24	Tennessee (2-22)	NYC	W	101-87		

ACC-B	ig Ten Challenge			
	Ohio State (7/3)	Н	W	98-89
	Kentucky (7/-)	Н	W	75-63
	High Point (3/-)	Н	W	94-69
D16	UNC Asheville (3/-)	Н	W	93-62
D19	Florida Atlantic (2/-)	Н	W	105-52
D22	Saint Louis (2/-)	Α	W	69-48
D28	Rutgers (2/-)	Н	W	87-48
D31	Dayton (2/-)	Н	W	81-51
	Penn (2/-)	Н	W	102-64
J7	Florida State (2/-)	Н	W	84-58
	Virginia (1/-)	Н	W	79-69
J13	Virginia Tech (1/-)	Α	L	88-94
	Clemson (4/19)	Α	W	77-55
	Georgia Tech (4/-)	Н	W	77-61
	Wake Forest (4/-)	Α	W	88-60
	Arizona (4/17)	Α	W	92-64
	Miami (3/-)	Н	W	105-64
	NC State (3/-)	Α	L	79-83
	Duke (5/16)	Α	W	79-73
	Wake Forest (5/-)	Н	W	104-67
	Virginia Tech (4/-)	Н	L (OT)	80-81
	Boston College (4/17)	Α	W	77-72
	NC State (5/-)	Н	W	83-64
	Maryland (5/-)	Α	L	87-89
	Georgia Tech (8/-)	A	L	77-84
	Duke (8/14)	Н	W	86-72
	ournament	OTD	141	70.50
	Florida State (8/-)	STP	W	73-58
	Boston College (8/-)	STP	W	71-56
	NC State (8/-)	STP	W	89-80
	East Regional	W C	14/	00.05
	Eastern Kentucky (4/-)	W-S	W	86-65
	Michigan State (4/-)	W-S	W	81-67
	Southern Cal (4/23)	ERNJ	W (OT)	74-64
IVI∠5	Georgetown (4/8)	EKINJ	L (OT)	84-96


2007-08

Record: 36-3 (H: 14-2, A: 13-0, N: 9-1) ACC 14-2, 1st Place; NCAA Final Four Coach: Roy Williams

	yae			
N14	Davidson (1/-)	A-CHAF	R W	72-68
Las V	egas Invitational			
N18	Iona (1/-)	Н	W	107-72
N20	SC State (1/-)	Н	W	110-64
N23	Old Dominion (1-)	LV	W	99-82
N24	BYU (1/-)	LV	W	73-63
ACC-E	Big Ten Challenge			
N28	Ohio State (1/-)	Α	W	66-55
D1	Kentucky (1/-)	Α	W	86-77
D4	Penn (1/-)	Α	W	106-71
D16	Rutgers (1/-)	Α	W	93-71
	Nicholls (1/-)	Н	W	88-78
	UC Santa Barbara (1/-)	Н	W	105-70
D27	Nevada (1/-)	Н	W	106-70
D30	Valparaiso (1/-)	Н	W	90-58
J2	Kent State (1/-)	Н	W	90-61
J6	Clemson (1/19)	Α	W (OT)	90-88
J9	UNC Asheville (1/-)	Н	W	93-81
J12	NC State (1/-)	Н	W	93-62
J16	Georgia Tech (1/-)	Α	W	83-82
J19	Maryland (1/-)	Н	L	80-82
J23	Miami (5/-)	Α	W	98-82
J31	Boston College (4/-)	Н	W	91-69
F3	Florida State (4/-)	Α	W (OT)	84-73
F6	Duke (3/2)	Н	L	78-89
F10	Clemson (3/-)	Н	W (2 OT)	103-93
	Virginia (5/-)	Α	W	75-74
F16	Virginia Tech (5/-)	Н	W	92-53
	NC State (3/-)	Α	W	84-70
F24	Wake Forest (3/-)	Н	W	89-73
M1	Boston College (3/-)	Α	W	90-80
M4	Florida State (1/-)	Н	W	90-77
M8	Duke (1/6)	Α	W	76-68
	<u>'ournament</u>			
	Florida State (1/-)	CHAR		82-70
	Virginia Tech (1/-)	CHAR		68-66
	Clemson (1/22)	CHAR	W	86-81
	East Regional			
	Mt. St. Mary's (1/-)	RAL	W	113-74
	Arkansas (1/-)	RAL	W	108-77
	Washington St (1/21)	CHAR	W	68-47
	Louisville (1/13)	CHAR	W	83-73
<u>NCAA</u>	Final Four			

66-84

A5 Kansas (1/4)



2008-09 **Record:** 34-4 (H: 14-1, A: 8-2, N: 12-1) ACC 13-3, 1st Place; NCAA Champion Coach: Roy Williams

00401	ii. Noy Williams			
N15	Penn (1/-)	Н	W	86-71
	Kentucky (1/-)	H	W	77-58
N21		Α	W	84-67
	orts Maui Invitational	,,	•••	0107
	Chaminade (1/-)	MAUI	W	115-70
N25		MAUI	W	98-69
N26		MAUI	W	102-87
N30		Н	W	116-48
	Big Ten Challenge	• • •	•••	110 .0
D3	Michigan State (1/13)	DET	W	98-63
D13	Oral Roberts (1/-)	Н	W	100-84
D18		Н	W	91-73
D20	Valparaiso (1/-)	CHI	W	85-63
D28	Rutgers (1/-)	Н	W	97-75
D31	Nevada (1/-)	Α	W	84-61
J4	Boston College (1/-)	Н	L	78-85
J7	College of Charleston (1/-)	Н	W	108-70
J11	Wake Forest (3/4)	Α	L	89-92
J15	Virginia (5/-)	Α	W	83-61
J17	Miami (5/-)	Н	W	82-65
J21	Clemson (5/10)	Н	W	94-70
J28	Florida State (5/-)	Α	W	80-77
J31	NC State (5/-)	Α	W	93-76
F3	Maryland (3/-)	Н	W	108-91
F7	Virginia (3/-)	Н	W	76-61
F11	Duke (3/6)	Α	W	101-87
F15	Miami (3/-)	Α	W	69-65
F18	NC State (3/-)	Н	W	89-80
F21	Maryland (3/-)	Α	L (OT)	85-88
F28	Georgia Tech (4/-)	Н	W	104-74
M4	Virginia Tech (2/-)	Α	W	86-78
M8	Duke (2/7)	Н	W	79-71
	<u>Tournament</u>			
	Virginia Tech (1/-)	ATL	W	79-76
	Florida State (1/22)	ATL	L	70-73
	South Regional			
	Radford (2/-)	GB0	W	101-58
	LSU (2/21)	GBO	W	84-70
	Gonzaga (2/10)	MEM	W	98-77
	Oklahoma (2/7)	MEM	W	72-60
	Final Four	DET	147	00.60
A4	Villanova (2/11)	DET	W	83-69
A6	Michigan State (2/8)	DET	W	89-72

2009-10

Record: 20-17 (H: 14-5, A: 4-8, N: 2-4) ACC 5-11, Tied 10th Place; NIT Finalist

Coach: Roy Williams

0			
Coaches vs. Cancer		147	00.70
N9 FIU (6/-)	Н	W	88-72
N11 NC Central (6/-)	H	W	89-42
N15 Valparaiso (6/-)	Н	W	88-77
Coaches vs. Cancer	NIVO	147	77 70
N19 Ohio State (6/15)	NYC	W	77-73
N20 Syracuse (6/-)	NYC	L	71-87
N23 Gardner-Webb (11/-)	Н	W	93-72
N29 Nevada (11/-)	Н	W	80-73
ACC/Big Ten Challenge		14/	00.00
D1 Michigan State (10/9)	Н	W	89-82
D5 Kentucky (10/5)	A	L	66-68
D12 Presbyterian (11/-)	Н	W	103-64
D19 Texas (10/2)	ARL	L	90-103
D22 Marshall (10/-)	Н	W	98-61
D28 Rutgers (9/-)	Н	W	81-67
D30 Albany (9/-)	Н	W	87-70
J4 College of Charleston (9/-)		L (OT)	79-82
J10 Virginia Tech (9/-)	Н	W	78-64
J13 Clemson (12/24)	Α	L	64-83
J16 Georgia Tech (12/20)	Н	L	71-73
J20 Wake Forest (12/-)	Н	L	69-82
J26 NC State (-/-)	Α	W	77-63
J31 Virginia (-/-)	Н	L	60-75
F4 Virginia Tech (-/-)	Α	L	70-74
F7 Maryland (-/-)	Α	L	71-92
F10 Duke (-/8)	Н	L	54-64
F13 NC State (-/-)	Н	W	74-61
F16 Georgia Tech (-/-)	Α	L	51-68
F20 Boston College (-/-)	A	L	67-71
F24 Florida State (-/-)	Н	L	67-77
F27 Wake Forest (-/-)	A	W	77-68
M2 Miami (-/-)	Н	W	69-62
M6 Duke (-/4)	Α	L	50-82
ACC Tournament	0.00		FO 60
M11 Georgia Tech (-/-)	GBO	L	58-62
National Invitational Tournament	110	14/	00.70
M16 William & Mary (-/-)	H^	W	80-72
M20 Mississippi State (-/-)	A	W W	76-74 60-55
M23 UAB (-/-)	A NYC		
M30 Rhode Island (-/-)		W (OT)	68-67
A1 Dayton (-/-)	NYC	L	68-79
A NUT i Ci A	_		

^ NIT game in Carmichael Arena

Record: 29-8 (H: 15-0, A: 7-3, N: 7-5) ACC 14-2, First; NCAA East Final Eight

Coach: Roy Williams

ouaci	i. Noy Williams			
N12	Lipscomb (8/-)	Н	W	80-66
EA Sp	orts Puerto Rico Tip-Off			
N18	Hofstra (8/-)	PR	W	107-63
N19	Minnesota (8/-)	PR	L	67-72
N21	Vanderbilt (8/-)	PR	L	65-72
N23	UNC Asheville (25/-)	Н	W	80-69
N28	College of Charleston (25/-)	Н	W	74-69
ACC/E	Big Ten Challenge			
N30	Illinois (-/20)	Α	L	67-79
D4	Kentucky (-/10)	Н	W	75-73
D8	Evansville (-/-)	Α	W	76-49
D11	Long Beach State (-/-)	Н	W	96-91
D18	Texas (-/22)	GBO	L	76-78
D21	William and Mary (-/-)	Н	W	85-60
D28	Rutgers (-/-)	NYC	W	78-55
J2	Saint Francis (Pa.) (-/-)	Н	W	103-54
J8	Virginia (-/-)	Α	W	62-56
J13	Virginia Tech (-/-)	Н	W	64-61
J16	Georgia Tech (-/-)	Α	L	58-78
J18	Clemson (-/-)	Н	W	75-65
J26	Miami (-/-)	Α	W	74-71
J29	NC State (-/-)	Н	W	84-64
F1	Boston College (23/-)	Α	W	106-74
F6	Florida State (23/-)	Н	W	89-69
F9	Duke (20/5)	Α	L	73-79
F12	Clemson (20/-)	Α	W	64-62
F15	Wake Forest (19/-)	Н	W	78-64
F19	Boston College (19/-)	Н	W	48-46
F23	NC State (19/-)	Α	W	75-63
F27	Maryland (19/-)	Н	W	87-76



M5	Duke (13/4)	Н	W	81-67
ACC T	<u>ournament</u>			
W11	Miami (6/-)	GBO	W	61-59
W12	Clemson (6/-)	GBO	W (OT)	92-87
W13	Duke (6/5)	GBO	L	58-75
NCAA	East Regional			
W18	Long Island (7/-)	CHAR	W	102-87
M20	Washington (7/23)	CHAR	W	86-83
M25	Marquette (7/-)	NWK	W	81-63
M27	Kentucky (7/11)	NWK	L	69-76

Record: 32-6 (H: 17-1, A: 8-2, N: 7-3) ACC 14-2, 1st Place; NCAA Elite Eight Coach: Roy Williams

Coact	Coach: Roy Williams					
N11	Michigan State (1/-)	USS CV	W	67-55		
N13		Α	W	91-75		
Las V	egas Invitational					
N20	Mississippi Valley State (1/-)	Н	W	101-75		
N22	Tennessee State (1/-)	Н	W	102-69		
N25	South Carolina (1/-)	LV	W	87-62		
N26	UNLV (1/-)	LV	L	80-90		
ACC-E	Big Ten Challenge					
N30	Wisconsin (5/9)	Н	W	60-57		
D3	Kentucky (5/1)	Α	L	72-73		
D6	Evansville (4/-)	Н	W	97-48		
D10	Long Beach State (4/-)	Н	W	84-78		
D17	Appalachian State (5/-)	Н	W	97-82		
D19	Nicholls (5/-)	Н	W	99-49		
D21	Texas (5/-)	Н	W	82-63		
D29	Elon (5/-)	Н	W	100-62		
J1	Monmouth (5/-)	Н	W	102-65		
J7	Boston College (3/-)	Н	W	83-60		
J10	Miami (3/-)	Н	W	73-56		
J14	Florida State (3/-)	Α	L	57-90		
J19	Virginia Tech (8/-)	Α	W	82-68		
J26	NC State (7/-)	Н	W	74-55		
J29	Georgia Tech (7/-)	Н	W	93-81		
J31	Wake Forest (5/-)	Α	W	68-53		
F4	Maryland (5/-)	Α	W	83-74		
F8	Duke (5/10)	Н	L	84-85		
F11	Virginia (5/19)	Н	W	70-52		
F15	Miami (8/-)	Α	W	73-64		
F18	Clemson (8/-)	Н	W	74-52		
F22	NC State (7/-)	Α	W	86-74		
F25	Virginia (7/25)	Α	W	54-51		
F29	Maryland (6/-)	Н	W	88-64		
MЗ	Duke (6/4)	Α	W	88-70		
	<u>'ournament</u>					
М9	Maryland (4/-)	ATL	W	85-69		
M10		ATL	W	69-67		
M11	Florida State (4/17)	ATL	L	82-85		

72-70

Florida State (13/-)



<u> 2012</u>	NCAA Tournament			
M16	Vermont (4/-)	GBO	W	77-58
M18	Creighton (4/19)	GBO	W	87-73
2012	NCAA Midwest Regional			
M23	Ohio (4/-)	STL	W (OT)	73-65
M25	Kansas (4/5)	STL	L	67-80

2012-13 Record: 25-11 (H: 14-2, A: 6-6, N: 5-3) ACC 12-6, 3rd Place; NCAA 3rd Round Coach: Roy Williams

N9 N11	Gardner-Webb (11/-) Florida Atlantic (11/-)	H H	W	76-59 80-56
N16		А	W	78-63
	orts Maui Invitational	Α	VV	70-03
N19		MAUI	W	95-49
N20		MAUI	Ë	71-82
N21	Chaminade (9/-)	MAUI	W	112-70
	Big Ten Challenge			
N27	Indiana (14/1)	Α	L	59-83
D1	UAB (14/-)	Н	W	102-84
D8	East Tennessee State (20)/-) H	W	78-55
D15	East Carolina (21/-)	Н	W	93-87
D19	Texas (23/-)	Α	L	67-85
D22	McNeese State (23/-)	Н	W	97-63
D29	UNLV (-/20)	Н	W	79-73
J6	Virginia (-/-)	Α	L	52-61
J10	Miami (-/-)	Н	L	59-68
J12	Florida State (-/-)	Α	W	77-72
J19	Maryland (-/-)	Н	W	62-52
J23	Georgia Tech (-/-)	Н	W	79-63
J26	NC State (-/18)	Α	L	83-91
J29	Boston College (-/-)	A	W	82-70
F2	Virginia Tech (-/-)	Н	W (OT)	72-60
F5	Wake Forest (-/-)	Н	W	87-62
F9	Miami (-/8)	A	L	61-87
F13	Duke (-/2)	A	L W	68-73
F16	Virginia (-/-)	Н		93-81
F19 F23	Georgia Tech (-/-)	A H	W	70-58
F28	NC State (-/-)	А	W	76-65 68-59
г26 МЗ	Clemson (-/-) Florida State (-/-)	Н	W	79-58
M6	Maryland (-/-)	А	W	79-58 79-68
M9	Duke (-/3)	Н	L	53-69
	Tournament	П	L	55-69
	Florida State (-/-)	GBO	W	83-62
M16		GBO	W	79-76
M17	. ,	GBO	Ľ	77-87
1		200	-	0,

	NCAA South Regional Villanova (-/-)	KC	W	78-71
	Kansas (-/3)	KC	L	58-70
2013	-14			
	d: 24-10 (H: 15-3, A: 6-5			
	13-5, T-3rd Place; NCAA 3 I: Roy Williams	3rd Rou	nd	
	•			
N8 Hall n	Oakland (12/-) f Fame Tipoff	Н	W	84-61
N15	Holy Cross (12/-)	Н	W	62-54
	Belmont (12/-) Richmond (24/-)	H UNCAS	L S W	80-83 82-72
	Louisville (24/3)	UNCAS		93-84
D1	UAB (16/-)	Α	L	59-63
	Big Ten Challenge Michigan State (-/1)	Α	W	79-65
D7	UNCG (-/-)	Н	W	81-50
D14 D18	Kentucky (18/11) Texas (14/-)	H H	W L	82-77 83-86
D21	Davidson (14/-)	Н	W (OT)	97-85
D27 D31	Northern Kentucky (19/-) UNC Wilmington (19/-)	H H	W W	75-60 84-51
J5	Wake Forest (19/-)	A	L	67-73
J8	Miami (-/-)	Н	L	57-63
J11 J18	Syracuse (-/2) Boston College (-/-)	A H	L W	45-57 82-71
J20	Virginia (-/-)	Α	L	61-76
J26 J29	Clemson (-/-) Georgia Tech (-/-)	H A	W	80-61 78-65
F1	NC State (-/-)	Н	W	84-70
F4 F8	Maryland (-/-) Notre Dame (-/-)	H A	W W	75-63 73-62
F15	Pittsburgh (-/25)	H	W	75-02
	Florida State (-/-)	Α	W	81-75
	Duke (-/5) Wake Forest (-/-)	H H	W W	74-66 105-72
F26	NC State (19/-)	Α	W (OT)	85-84
M1 M3	Virginia Tech (19/-) Notre Dame (14/-)	A H	W	60-56 63-61
8M	Duke (14/4)	Α	L	81-93
	<u>ournament</u> Pittsburgh (15/-)	GBO	L	75-80
NCAA	Tournament			
	Providence (19/-) Iowa State (19/9)	SA SA	W L	79-77 83-85
2014 Recor	•1 5 d: 26-12 (H: 10-5, A: 8-4	. N: 8-	3)	
ACC :	11-7, 5th Place; NCAA Fir			
Coach	: Roy Williams			
	NC Central (6/-)	Н	W	76-60
	4 Atlantis Robert Morris (6/-)	Н	W	103-59
		A-CHAF		90-72
Battle N26	4 Atlantis	ВΛЦ	L	66 71
	Butler (5/-) UCLA (5/22)	BAH BAH	W	66-74 78-56
	Florida (5/18)	BAH	W	75-64
<u>АСС-Е</u> D3	lig Ten Challenge Iowa (12/-)	Н	L	55-60
D7	East Carolina (12/-)	Н	W	108-64
D13 D16	Kentucky (21/1) UNCG (24/-)	A A	L W	70-84 79-56
CBS S	ports Classic			
D20 D27	Ohio State (24/12) UAB (20/-)	CHI H	W W	82-74 89-58
D30	William and Mary (19/-)	Н	W	86-64
J3 J5	Clemson (19/-) Notre Dame (18/13)	A H	W L	74-50 70-71
J10	Louisville (18/5)	Н	W	70-71
J14	NC State (15/-)	Α	W	81-79
J18 J21	Virginia Tech (15/-) Wake Forest (15/-)	H A	W W	68-53 87-71
J24	Florida State (15/-)	Н	W	78-74
J26 J31	Syracuse (13/-) Louisville (13/10)	H A	W L (OT)	93-83 68-78
F2	Virginia (12/3)	Н	L	64-75
F7 F14	Boston College (12/-)	A A	W	79-68
F14 F18	Pitt (12/-) Duke (15/4)	A	L L (OT)	76-89 90-92
F21	Georgia Tech (15/-)	Н	W	89-60
F24	NC State (15/-)	Н	L	46-58



	Georgia Tech (19/-)	А	W	81-49
M7	Duke (19/3)	Н	L	77-84
ACC	Tournament			
M11	Boston College (19/-)	GBO	W	81-63
M12	Louisville (19/14)	GBO	W	70-60
M13	Virginia (19/3)	GBO	W	71-67
M14	Notre Dame (19/11)	GBO	L	82-90
NCA/	A Tournament			
M19	Harvard (15/-)	JAX	W	67-65
M21	Arkansas (15/21)	JAX	W	87-78
NCA/	A West Regional			
M26	Wisconsin (15/3)	LA	L	72-79


2015-16

Record: 33-7 (H: 15-1, A: 6-5, N: 12-1) ACC 14-4, 1st Place; NCAA Finalist

Coach: Roy Williams			
N13 Temple (1/-) CBE Hall of Fame Classic	ANNAP	W	91-67
N15 Fairfield (1/-)	Н	W	92-65
N18 Wofford (1/-)	H	W	78-58
N21 Northern Iowa (1/-)	Α	L	67-71
CBE Hall of Fame Classic			
N23 Northwestern (9/-)	KC	W	80-69
N24 Kansas State (9/-)	KC	W	80-70
ACC-Big Ten Challenge			
D1 Maryland (9/2)	Н	W	89-81
D6 Davidson (9/-)	Н	W	98-65
D12 Texas (3/-)	Α	L	82-84
D16 Tulane (11/-)	Н	W	96-72
CBS Sports Classic			
D19 UCLA (11/22)	BKLN	W	89-76
D21 Appalachian State (11/-)		W	94-70
D28 UNCG (7/-)	Н	W	96-63
D30 Clemson (7/-)	Н	W	80-69
J2 Georgia Tech (7/-)	Н	W	86-78
J4 Florida State (6/-)	Α	W	106-90
J9 Syracuse (6/-)	A	W	84-73
J16 NC State (5/-)	Н	W	67-55
J20 Wake Forest (2/-)	Н	W	83-68
J24 Virginia Tech (2/-)	A	W	75-70
J30 Boston College (2/-)	Н	W	89-62
F1 Louisville (2/19)	A	L	65-71
F6 Notre Dame (2/-)	A A	L W	76-80
F9 Boston College (9/-) F14 Pitt (9/-)	H	W	68-65 85-64
F14 Pitt (9/-) F17 Duke (5/20)	Н	L	73-74
F20 Miami (5/11)	Н	W	96-71
F24 NC State (7/-)	A	W	80-68
F24 NC State (77-) F27 Virginia (7/3)	A	L	74-79
F27 Vilgilia (7/3) F29 Syracuse (8/-)	H	W	75-70
M5 Duke (8/17)	A	W	76-72
ACC Tournament	^	v v	10-12
M10 Pitt (7/-)	DC	W	88-71
M11 Notre Dame (7/-)	DC	W	78-47
M12 Virginia (7/4)	DC	W	61-57
	20	••	01 07

73-64

F28 Miami (15/-)



2016	NCAA Tournament			
M17	Florida Gulf Coast (3/-)	RAL	W	83-67
M19	Providence (3/-)	RAL	W	85-66
2016	NCAA East Regional			
M25	Indiana (3/14)	PHI	W	101-86
M27	Notre Dame (3/-)	PHI	W	88-74
2016	NCAA Final Four			
A2	Syracuse (3/-)	HOU	W	83-66
A4	Villanova (3/6)	HOU	L	74-77

Record: 33-7 (H: 16-0, A: 7-5, N: 10-2) ACC 14-4, 1st Place; NCAA Champion Coach: Roy Williams

N11 Tulane (7/-)	Α	W	95-75
Maui Jim Maui Invitational			
N13 Chattanooga (7/-)	Н	W	97-57
N15 Long Beach State (5/-)	Н	W	93-67
N18 Hawai'i (5/-)	Α	W	83-68
Maui Jim Maui Invitational			
N21 Chaminade (4/-)	MAUI	W	104-61
N22 Oklahoma State (4/-)	MAUI	W	107-75
N23 Wisconsin (4/16)	MAUI	W	71-56
ACC-Big Ten Challenge			
N30 Indiana (3/13)	Α	L	67-76
D4 Radford (3/-)	Н	W	95-50
D7 Davidson (7/-)	Н	W	83-74
D11 Tennessee (7/-)	Н	W	73-71
CBS Sports Classic			
D17 Kentucky (7/6)	LV	L	100-103
D21 Northern Iowa (8/-)	Н	W	85-42
D28 Monmouth (9/-)	Н	W	102-74
D31 Georgia Tech (9/-)	Α	L	63-75
J3 Clemson (14/-)	Α \	W (OT) 89-86
J8 NC State (14/-)	Н	W	107-56
J11 Wake Forest (11/-)	Α	W	93-87
J14 Florida State (11/9)	Н	W	96-83
J16 Syracuse (9/-)	Н	W	85-68
J21 Boston College (9/-)	Α	W	90-82
J26 Virginia Tech (9/-)	Н	W	91-72
J28 Miami (9/-)	Α	L	62-77
J31 Pittsburgh (12/-)	Н	W	80-78
F5 Notre Dame (12/20)	H-GB0%	W	83-76
F9 Duke (8/18)	Α	L	78-86
F15 NC State (10/-)	Α	W	97-73
F18 Virginia (10/14)	Н	W	65-41
F22 Louisville (8/6)	Н	W	74-63
F25 Pittsburgh (8/-)	Α	W	85-67
F27 Virginia (5/23)	Α	L	43-53
M4 Duke (5/17)	Н	W	90-83
ACC Tournament			
M9 Miami (6/-)	BKLN	W	78-53
M10 Duke (6/14)	BKLN	L	83-93
NCAA Tournament			
M17 Texas Southern (5/-)	GRNVL	W	103-64
M19 Arkansas (5/-)	GRNVL	W	72-65

2017	NCAA South Regional			
M24	Butler (5/21)	MEM	W	92-80
M26	Kentucky (5/6)	MEM	W	75-73
2017	NCAA Final Four			
A1	Oregon (5/9)	GLEN	W	77-76
АЗ	Gonzaga (5/2)	GLEN	W	71-65
	-			

% in Greensboro due to water crisis in Chapel Hill

ACC :	.18 d: 26-11 (H: 12-3, A: 7- 11-7, Tied 3rd Place n: Roy Williams	5, N: 7-3)		
N10 PK80	Northern Iowa (9/-)	Н	W	86-69
N15 N20 PK80	Stanford (9/-)	H A	W W	93-81 96-72
N23 N24		PORT-MC PORT-VC PORT-MC	W W L	102-78 87-68 45-63
	ig Ten Challenge			
N29	0	Н	W	86-71
D1	Davidson (13/-)	A-CHAR	W	85-75
D3 D6	Tulane (13/-) Western Carolina (11/-)	H H	W W	97-73 104-61
	Tennessee (7/20)	А	W	78-73
	Wofford (5/-)	Н	L	75-79
CBS S	ports Classic			
	Ohio State (5/-)	NO	W	86-72
D30	Wake Forest (13/-)	H	W	73-69
J3 J6	Florida State (12/24) Virginia (12/8)	A A	L L	80-81 49-61
J9	Boston College (20/-)	Н	W	96-66
J13	Notre Dame (20/-)	Α	W	69-68
J16	Clemson (15/20)	Н	W	87-79
J20	Georgia Tech (15/-)	Н	W	80-66
J22	Virginia Tech (10/-)	A	L	69-80
J27 J30	NC State (10/-) Clemson (19/20)	H L A	(OT) L	91-95 78-82
F3	Pitt (19/-)	Н	W	96-65
F8	Duke (21/9)	Н	W	82-78
F10	NC State (21/-)	Α	W	96-89
F12	Notre Dame (14/-)	H	W	83-66
F17 F21	Louisville (14/-) Syracuse (10/-)	A A	W W	93-76 78-74
F27	Miami (9/-)	H	L	88-91
M3	Duke (9/5)	Α	Ĺ	64-74
ACC T	<u>ournament</u>			
M7	Syracuse (12/-)	BKLN	W	78-59
M8	Miami (12/24)	BKLN	W W	82-65 74-69
M9 M10	Duke (12/5) Virginia (12/1)	BKLN BKLN	L	63-71
	Tournament	DIVER	-	00 / 1
	Lipscomb (10/-)	CHAR	W	84-66
M18	Texas A&M (10/-)	CHAR	L	65-86
ACC :	.19 d: 29-7 (H: 14-2, A: 11- 16-2, Tied 1st Place l: Roy Williams	1, N: 4-4)		
N6	Wofford (8/-)	Α	W	78-67
N9	Elon (8/-)	Α	W	116-67
N12	Stanford (7/-)	H	W	90-72
	nental Tire Las Vegas Invita Tennessee Tech (7/-)	<u>ашинан</u> Н	W	108-58
N19	Saint Francis (7/-)	Н.	W	101-76
N22	Texas (7/-)	LV	L	89-92
N23	UCLA (7/17)	LV	W	94-78
	Rig Ten Challenge	۸		67.04
N28 D5	Michigan (11/7) UNCW (14/-)	A H	L W	67-84 97-69
D15	Gonzaga (12/4)	H	W	103-90
CBS S	ports Classic			
D22	Kentucky (9/19)	CHI	L	72-80
D29	Davidson (14/-)	Н	W	82-60
J2 J5	Harvard (15/-) Pittsburgh (15/-)	H A	W W	77-57 85-60
18 12	NC State (12/15)	A	W	90-82
J12	Louisville (12/-)	Ĥ	L	62-83
J15	Notre Dame (13/-)	Н	W	75-69
J19	Miami (13/-)	Α	W	85-76
J21	Virginia Tech (11/10)	H A	W W	103-82 77-54
J29	Georgia Tech (9/-) 270		VV	77-04
	2/(,		



F2	Louisville (9/15)	Α	W	79-69
F5	NC State (8/-)	Н	W	113-96
F9	Miami (8/-)	Н	W (OT)	88-85
F11	Virginia (8/4)	Н	L	61-69
F16	Wake Forest (8/-)	Α	W	95-57
F20	Duke (8/1)	Α	W	88-72
F23	Florida State (8/16)	Н	W	77-59
F26	Syracuse (5/-)	Н	W	93-85
M1	Clemson (5/-)	Α	W	81-79
M5	Boston College (3/-)	Α	W	79-66
M9	Duke (3/4)	Н	W	79-70
ACC T	ournament			
M14	Louisville (3/-)	CHAR	W	83-70
M15	Duke (3/5)	CHAR	L	73-74
NCAA	Tournament			
M22	Iona (3/-)	COL	W	88-73
M24	Washington (3/-)	COL	W	81-59
NCAA	Midwest Regional			
	Auburn (3/14)	KC	L	80-97

2019-20


Record: 14-19 (H: 7-8, A: 3-9, N: 4-2)

	6-14, Tied 13th Place		,	
Coaci	1: Roy Williams			
N6	Notre Dame (9/-)	Н	W	76-65
N8	UNCW (9/-)	Α	W	78-62
N15		Н	W	77-61
	oy Mowers Battle 4 Atlantis			
	Elon (5/-)	Н	W	75-61
	Alabama (6/-)	BAH	W	76-67
	Michigan (6/-)	BAH	L	64-73
N29		BAH	W	78-74
ACC-E	Big Ten Challenge			
D4	Ohio State (7/6)	Н	L	49-74
D8	Virginia (7/5)	Α	L	47-56
D15	Wofford (17/-)	Н%	L	64-68
D18	Gonzaga (-/2)	Α	L	81-94
	ports Classic			
D21		LV	W	74-64
D30	Yale (-/-)	Н	W	70-67
J4	Georgia Tech (-/-)	Н	L	83-96
J8	Pittsburgh (-/-)	Н	L	65-73
J11	Clemson (-/-)	Н	L (OT)	76-79
J18	Pittsburgh (-/-)	Α	L	52-66
J22	Virginia Tech (-/-)	Α	L(20T)	77-79
J25	Miami (-/-)	Н	W	94-71
J27	NC State (-/-)	Α	W	75-65
F1	Boston College (-/-)	Н	L	70-71
F3	Florida State (-/8)	Α	L	59-65
F8	Duke (-/7)	Н	L (OT)	96-98
F11	at Wake Forest (-/-)	Α	L	57-74
F15	Virginia (-/-)	Н	L	62-64
F17	Notre Dame (-/-)	Α	L	76-77
F22	Louisville (-/11)	Α	L	55-72
F25	NC State (-/-)	Н	W	85-79
F29	Syracuse (-/-)	Α	W	92-79
M3	Wake Forest (-/-)	Н	W	93-83
M7	Duke (-/12)	Α	L	76-89
ACC 1	<u>ournament</u>			
	Virginia Tech (-/-)	GB0	W	78-56
M11	Syracuse (-/-)	GB0	L	53-81

% at Carmichael Arena

Record: 18-11 (H: 10-1, A: 3-7, N: 5-3) ACC 10-6, Tied 5th Place Coach: Roy Williams

	-					
N25	College of Charleston (1	.6/-) H	W	79-60		
Camping World Maui Inviational						
N30	vs. UNLV (14/-)	ASHE	W	78-51		
D1	vs. Stanford (14/-)	ASHE	W	67-63		
D2	vs. Texas (14/17)	ASHE	L	67-69		
ACC-	Big Ten Challenge					
D8	Iowa (16/3)	Α	L	80-93		
D12	NC Central (16/-)	Н	W	73-67		
CBS S	Sports Classic					
D19	Kentucky (22/-)	CLEVE	W	75-63		
D22	NC State (17/-)	Α	L	76-79		
D30	Georgia Tech (-/-)	Α	L	67-72		
J2	Notre Dame (-/-)	Н	W	66-65		
J5	Miami (-/-)	Α	W	67-65		
J12	Syracuse (-/-)	Н	W	81-75		
J16	Florida State (-/-)	Α	L	75-82		
J20	Wake Forest (-/-)	Н	W	80-73		
J23	NC State (-/-)	Н	W	86-76		
J26	Pittsburgh (-/-)	Α	W	75-65		
F2	Clemson (-/-)	Α	L	50-63		
F6	Duke (-/-)	Α	W	91-87		
F13	Virginia (-/9)	Α	L	48-60		
F16	Northeastern (-/-)	Н	W	82-62		
F20	Louisville (-/-)	Н	W	99-54		
F24	Marquette (-/-)	Н	L	70-83		
F27	Florida State (-/11)	Н	W	78-70		
M1	Syracuse (-/-)	Α	L	70-72		
M6	Duke (-/-)	Н	W	91-73		
ACC :	<u> Fournament</u>					
M10	Notre Dame (-/-)	GBO	W	101-59		
M11	Virginia Tech (/-22)	GBO	W	81-73		
M12	Florida State (-/15)	GBO	L	66-69		
NCAA	Tournament					
M19	Wisconsin (-/-)	WLAF	L	62-85		





ARMANDO BACOT had a double-double in Carolina's ACC Tournament second round win over Virginia Tech in 2021. It was the 903rd and final win of Hall of Fame coach Roy Williams' career.



BEST RECORDS TO START SEASONS

UNDEFEATED IN ... GAMES BEFORE A LOSS

Lost First Game: 1912, 1913, 1914, 1915, 1916, 1919, 1922, 1929, 1930, 1966, 1983, 1997, 2002, 2005

1 game: 1917, 1920, 1927, 1937, 1939, 1941, 1942, 1964, 1965, 1977, 1980

2 games: 1944, 1950, 1952, 1955, 1961, 1962, 1968, 1970, 1972, 1979, 1987, 1989, 1990, 1991, 1994, 1996, 2011, 2014

3 games: 1921, 1943, 1946, 1954, 1960, 1963, 1975, 2000, 2001, 2006, 2007, 2015, 2016, 2021

4 games: 1928, 1931, 1936, 1945, 1947, 1953, 1971, 1978, 1988, 2010, 2013

5 games: 1911, 1918, 1926, 1951, 1958, 1981, 2003, 2012, 2018, 2019, 2020

6 games: 1932, 1959, 1973, 1976, 1992, 2004

7 games: 1933, 1938, 1949, 1956, 1969, 1974, 2017

8 games: 1925, 1985, 1993, 1999

9 games: 1934, 1967, 1995

11 games: 1935 **12 games:** 1948

13 games: 1982, 2009

14 games: 1940

15 games: 1923 **17 games:** 1998

18 games: 2008

21 games: 1984, 1986

Carolina went 26-0 in 1924 and 32-0 in 1957

BEST RECORD AFTER ... GAMES

5 Games (5-0): 1911, 1918, 1923, 1924, 1925, 1926, 1932, 1933, 1934, 1935, 1938, 1940, 1948, 1949, 1951, 1956, 1957, 1958, 1959, 1967, 1969, 1973, 1974, 1976, 1981, 1982, 1984, 1985, 1986, 1992, 1993, 1995, 1998, 1999, 2003, 2004, 2008, 2009, 2012, 2017, 2018, 2019, 2020

10 Games (10-0): 1923, 1924, 1935, 1940, 1948, 1957, 1982, 1984, 1986, 1998, 2008, 2009

15 Games (15-0): 1923, 1924, 1957, 1984, 1986, 1998, 2008

20 Games (20-0): 1924, 1957, 1984, 1986

25 Games (25-0): 1924, 1957

30 Games (30-0): 1957

31 Games (31-0): 1957

32 Games (32-0): 1957

33 Games (31-2): 1982, 2008

34 Games (32-2): 1982, 2008

35 Games (33-2): 2008

36 Games (34-2): 2008

37 Games (35-2): 2008

38 Games (36-2): 2008

39 Games (36-3): 2008

40 Games (33-7): 2016, 2017

UNDEFEATED IN ... ACC REGULAR-SEASON GAMES BEFORE A LOSS

Lost First ACC Game: 1966, 1980, 1990, 1992, 1995, 1997, 1999, 2004, 2009, 2013, 2014, 2017, 2021

1 Game: 1964, 1970, 1981, 1989, 2002, 2003, 2010, 2015, 2018, 2020

2 Games: 1955, 1962, 1963, 1965, 1975, 1978, 1979, 1988, 1991, 1994, 1996, 2000, 2006, 2007, 2011, 2012, 2019

3 Games: 1956, 1972, 1973, 2005, 2008

4 Games: 1954, 1958, 1971, 1974, 1976, 1977,

1982, 1985, 1998

 $\textbf{5 Games:}\ 1986$

6 Games: 1960, 1993

7 Games: 1961

8 Games: 1983, 2016

9 Games: 1969

10 Games: 1967

11 Games: 1959, 2001

12 Games: 1968

Carolina went 14-0 in ACC regular-season play in 1957, 1984 and 1987

BEST ACC RECORD AFTER ... GAMES

1 Game (1-0): 1954, 1955, 1956, 1957, 1958, 1959, 1960, 1961, 1962, 1963, 1964, 1965, 1967, 1968, 1969, 1970, 1971, 1972, 1973, 1974, 1975, 1976, 1977, 1978, 1979, 1981, 1982, 1983, 1984, 1985, 1986, 1987, 1988, 1989, 1991, 1993, 1994, 1996, 1998, 2000, 2001, 2002, 2003, 2005, 2006, 2007, 2008, 2010, 2011, 2012, 2015, 2016, 2018, 2019, 2020

2 Games (2-0): 1954, 1955, 1956, 1957, 1958, 1959, 1960, 1961, 1962, 1963, 1965, 1967, 19678, 1969, 1971, 1972, 1973, 1974, 1975, 1976, 1977, 1978, 1979, 1982, 1983, 1984, 1985, 1986, 1987, 1988, 1991, 1993, 1994, 1996, 1998, 2000, 2001, 2005, 2006, 2007, 2008, 2011, 2012, 2016, 2019

3 Games (3-0): 1954, 1956, 1957, 1958, 1959, 1960, 1961, 1967, 1968, 1969, 1971, 1972, 1973, 1974, 1976, 1977, 1982, 1983, 1984, 1985, 1986, 1987, 1993, 1998, 2001, 2005, 2008, 2016

4 Games (4-0): 1954, 1957, 1958, 1959, 1960, 1961, 1967, 1968, 1969, 1971, 1974, 1976, 1977, 1982, 1983, 1984, 1985, 1986, 1987, 1993, 1998, 2001, 2016



JOE WOLF averaged 15.2 points and 7.1 rebounds in leading the Tar Heels to a 14-0 record in ACC regular-season play in 1986-87.

5 Games (5-0): 1957, 1959, 1960, 1961, 1967, 1968, 1969, 1983, 1984, 1986, 1987, 1993, 2001, 2016

6 Games (6-0): 1957, 1959, 1960, 1961, 1967, 1968, 1969, 1983, 1984, 1987, 1993, 2001, 2016

7 Games (7-0): 1957, 1959, 1961, 1967, 1968, 1969, 1983, 1984, 1987, 2001, 2016

8 Games (8-0): 1957, 1959, 1967, 1968, 1969, 1983, 1984, 1987, 2001, 2016

9 Games (9-0): 1957, 1959, 1967, 1968, 1969, 1984, 1987, 2001

10 Games (10-0): 1957, 1959, 1967, 1968, 1984, 1987, 2001

11 Games (11-0): 1957, 1959, 1968, 1984, 1987, 2001

12 Games (12-0): 1957, 1968, 1984, 1987

13 Games (13-0): 1957, 1984, 1987

14 Games (14-0): 1957, 1984, 1987

15 Games (13-2): 1993, 1998, 2001, 2005, 2008, 2011, 2012, 2019

16 Games (14-2): 1993, 2005, 2008, 2011, 2012, 2019

17 Games (15-2): 2019

18 Games (16-2): 2019

19 Games (6-13): 2020

20 Games (6-14): 2020

Multiple Losses to Begin a Season: 3 in 1929, 2002; 2 in 1915, 1983

Multiple Losses to Begin ACC Play: 3 in 1997, 2014; 2 in 1980, 2009, 2013, 2021



NEUTRAL SITES LEGEND

Legend for neutral sites listed in game-by-game scores, series records, ACC Tournament results, 100-point games, overtime games, games as No. 1 in AP poll and games against AP-ranked teams

AN- Anchorage, Alaska (Buckner Fieldhouse, 1981; Sullivan Center, 1986, 1998)

ANNAP- Annapolis, Md. (Alumni Hall)

ARL- Arlington, Texas (Dallas Cowboys Stadium)

ASHE- Asheville, N.C. (Civic Center)

ATL- Atlanta, Ga. (Omni, 1977-89; Georgia Dome, 2001-09, Phillips Arena, 2012)

AUS- Austin, Texas (Erwin Center)

BAH - Paradise Island, The Bahamas (Imperial Arena)

BIR- Birmingham, Ala. (Jefferson Civic Center)

BKLN- Brooklyn, N.Y. (Barclays Center)

BL- Blacksburg, Va.

BOS- Boston, Mass. (Boston Garden)

CHAR- Charlotte, N.C. (Armory Auditorium, 1940-54; Charlotte Coliseum on Independence Avenue, 1955-88; Charlotte Coliseum/Hornets arena 1989-2005; Charlotte Bobcats Arena, 2007-08; Time Warner Cable Arena, 2008-2015, Spectrum Center, 2018-present)

CHI- Chicago, III. (Chicago Stadium, 1958, 1959; United Center 1998, 2000, 2009, 2015)

CIN- Cincinnati, Ohio (Riverfront Coliseum)

CLEVE- Cleveland, Ohio (Rocket Loan Mortgage Arena)

COL- Columbus, Ohio (Nationwide Arena)

CP- College Park, Md. (Cole Field House)

DAL- Dallas, Texas (Reunion Arena)

DAN- Danville, Va.

DAY- Dayton, Ohio (Dayton Arena)

DC- Washington, D.C. (MCI Center, 2005; Verizon Center, 2016)

DEN- Denver, Colo. (McNichol Arena/Pepsi Center)

DET- Detroit, Mich. (Ford Field)

DTX- Denton, Texas

DUR- Durham, N.C. (Duke Indoor Stadium)

ELK- Elkin, N.C.

EP- El Paso, Texas (Special Events Center)

ERNJ- East Rutherford, N.J. (Meadowlands)

GBO- Greensboro, N.C. (Greensboro Coliseum)

GLEN- Glendale, Ariz. (University of Phoenix Stadium)

GRNVL- Greensville, S.C. (Bon Secours Wellness Arena)

HER- Hershey Park, Pa. (Hershey Arena)

HON- Honolulu, Hawai'i (Blaisdell Center)

HOU- Houston, Texas (Summit/Compac Center, 1986, 2001; NRG Stadium, 2016)

HTF- Hartford, Conn. (Hartford Civic Center)

INDY- Indianapolis, Ind. (Hoosier/RCA Dome)

JAX - Jacksonville, Fla. (Veterans Memorial Arena)

KC- Kansas City, Mo. (Memorial Auditorium, 1957; Kemper Arena, 1981, 1987; Sprint Center, 2013, 2016)

LA- Los Angeles, Calif. (Sports Arena, 1968, 1972, 1980; STAPLES Center. 2015)

LAF- Lafayette, La. (Camelia Bowl)

LEX- Lexington, Ky. (Memorial Coliseum, 1958, 1960; Rupp Arena, 1989, 1992)

LOU- Louisville, Ky. (Freedom Hall)

LV- Las Vegas, Nev. (Orleans Center 2008, 2012; T-Mobile Arena 2017)

LYN- Lynchburg, Va.

MAD- Madison, Wis.

MAUI- Maui, Hawai'i (Lahaina Civic Center)

MD- Landover, Md. (Capital Centre/US Air Arena)

MEM- Memphis, Tenn. (FedExForum)

MIA- Miami, Fla. (Knight Center)

MOR- Morgantown, W.Va.

MYR- Myrtle Beach, S.C.

ND- South Bend, Ind. (Joyce Center)

NO- New Orleans, La. (Municipal Auditorium, 1972; Louisiana Super-

dome, 1982, 1993, 1994, 2001; Smoothie King Center, 2018)

NOR- Norfolk, Va.

NWK- Newark, N.J. (Prudential Center)

NYC- New York, N.Y. (Madison Square Garden)

OAK- Oakland, Calif. (The Arena)

OG- Ogden, Utah (Dee Events Center)

ORL- Orlando, Fla. (Orlando Civic Center, 1985; Orlando Arena, 1991)

OS- Osaka, Japan (Osakajo Hall)

PBA- Pine Bluff, Ark. (Convention Center)

PHI- Philadelphia, Pa. (Palestra, 1957; Spectrum, 1981, 1996; Wells Fargo Center, 2016)

PK- Pikeville, Ky.

PORT- Portland, Ore. (Veterans Memorial Coliseum, 1968, 1977, 2018-

VC; Moda Center, 2018-MC)

PR- San Juan, Puerto Rico (Coliseo de Puerto Rico)

PROV- Providence, R.I. (Providence Civic Center)

RAL- Raleigh, N.C. (Memorial Auditorium through 1946; Reynolds Coliseum through 1999; RBC Center/PNC Arena since 2000)

RICH- Richmond, Va. (Robins Center, 1988; Richmond Coliseum, 1996) ROA- Roanoke. Va.

ROCH- Rochester, N.Y. (War Memorial Coliseum)

SA- San Antonio, Texas (Alamodome, 1998, 2008; AT&T Center, 2014)

SC- Santa Clara, Calif. (Toso Pavilion)

SEA- Seattle, Wash., (Kingdome, 1988, 1995; Key Arena, 1999)

SLC- Salt Lake City, Utah (Huntsman Center)

SP- St. Petersburg, Fla. (Bayfront Arena)

SPR- Springfield, Mass. (Civic Center)

STAN- Stanford, Calif. (Maples Pavilion)

STL- St. Louis, Mo. (Checkerdome, 1983; Edward Jones Dome, 2005, 2012)

STP- Tampa, Fla. (St. Pete Times Forum)

STV- Statesville, N.C.

SUN- Sunrise, Fla. (National Car Rental Center)

SY- Syracuse, N.Y. (Carrier Dome)

TAL- Tallahassee, Fla. (Leon County Civic Center)

TAM- Tampa, Fla.

TEMPE- Tempe, Ariz. (University Activity Center)

TOK- Tokyo, Japan (Aoyoma Gaukin Hall)

TUL- Tulsa, Okla. (Mabee Center)

UNCAS- Uncasville, Conn. (Mohegan Sun)

WLAF- West Lafayette, Ind. (Mackey Arena)

W-S- Winston-Salem, N.C. (Lawrence Joel Coliseum 1993, 1997, 2007)

the season listed is the spring semester of that season;

i.e, any game site from the 2020-21 season is listed as 2021



SERIES RECORDS

OPPONENT	UNC	OPPONENT	LAST TIME	OPPONENT	UNC	OPPONENT	LAST TIME
Air Force Academy	1	0	3-18-2004	Florida Gulf Coast	1	0	3-17-2016
Akron	1	Ö	12-14-2003	Florida International	2	0	11-9-2009
Alabama	8	4	11-27-2019	Florida Southern	1	0	12-1-1969
UAB	4	1	12-27-2014	Florida State	51	16	3-12-2021
Alaska Anchorage	1	0	11-28-1980	Fordham	5	1	1-6-1988
Albany	1	0	12-30-2009	Furman	23	2	12-22-1986
	6			Turman	20	_	12-22-1300
Appalachian State		0	12-21-2015		_	_	
Arizona	4	3	1-27-2007	Gardner-Webb	5	0	11-5-2019
Arizona State	1	0	12-23-1984	George Mason	1	1	3-19-2006
Arkansas	7	3	11-24-2017	Georgetown	4	5	3-25-2007
Army	0	3	1-23-1935	George Washington	4	6	12-3-1993
Auburn	3	1	3-29-2019	Georgia	13	5	11-18-1998
				Georgia State	1	0	1-24-1983
Barton (formerly Atlantic Christian)	3	0	12-15-1939	Georgia Tech	69	27	12-30-2020
Belmont	0	1	11-17-2013	Gonzaga	3	2	12-18-2019
Bethune-Cookman	2	0	12-29-1997	Guilford	23	2	12-4-1948
	1	0		dalliold	25	2	12-4-1540
Binghamton			12-16-2001		_	_	
Boston College	18	6	2-1-2020	Hampden-Sydney	1	0	1-15-1927
Boston University	2	0	12-2-1984	Hampton	2	1	11-16-2001
Bowling Green	1	0	12-30-1969	Harvard	4	2	1-2-2019
Bradley	1	1	12-30-1971	Hawai'i	5	0	11-18-2016
Brigham Young	5	0	11-24-2007	Hawai'i-Loa	1	0	11-29-1986
Brown	1	0	12-28-1985	Hawai'i-Pacific	1	0	12-29-1984
Bucknell	1	0	11-15-2017	High Point	8	0	12-9-2006
Buffalo	3	0	12-17-2000	Hofstra	1	0	11-18-2010
Butler	3	3	3-24-2017	Holy Cross	2	1	11-15-2013
Dutiei	3	3	3-24-2017				
				Houston	5	1	12-13-1992
California	4	1	12-29-1998	Howard	5	0	1-2-2000
UC Santa Barbara	3	0	11-21-2008				
Canisius	1	0	3-15-1957	Illinois	4	4	11-30-2010
Catawba	10	0	12-9-1948	Indiana	6	9	11-30-2016
Catholic	3	0	2-5-1926	Iona	4	1	3-22-2019
Chaminade	3	0	11-21-2016	lowa	1	4	12-8-2020
Chattanooga	5	0	11-13-2016	Iowa State	3	1	3-23-2014
Central Florida	2	0	12-7-1991				
Charlotte	2	Ö	12-12-1998	Jacksonville	6	0	12-17-1991
Cincinnati	7	1	12-8-1999	James Madison	3	0	11-24-1989
The Citadel	19	0	11-24-1991				
Clemson	133	23	2-2-2021	Kansas	6	5	3-24-2013
Cleveland State	3	0	11-22-2005	Kansas State	5	1	11-24-2015
Coastal Carolina	1	0	12-30-2003	Kent State	3	0	1-2-2008
	5	3		Kentucky	25	16	12-19-2020
College of Charleston			11-25-2020	Rentucky	25	10	12-19-2020
Colorado	3	0	3-15-1997				
Colorado State	1	1	12-9-1993	LaSalle	2	1	1-9-1988
Columbia	2	0	12-19-1966	Lehigh	1	0	1-2-1941
Connecticut	5	1	2-13-2005	Lenoir-Rhyne	1	1	12-7-1949
Cornell	3	Ō	1-4-1993	Liberty	1	Ō	3-18-1994
Creighton	3	0	3-18-2012	Lipscomb	2	0	3-16-2018
				Long Beach State	4	0	11-15-2016
Dartmouth	6	1	12-19-1998	Long Island	1	0	3-18-2011
Davidson	67	11	12-29-2018	LSU	10	2	3-21-2009
Dayton	1	2	4-1-2010	Louisville	16	7	2-20-2021
DePaul	4	1	3-18-2003	Loyola (Chicago)	2	1	12-12-2004
Detroit	3	0	12-15-1979	Loyola Marymount	1	0	3-19-1988
Drake	0	1	3-22-1969	Loyola (Maryland)	1	0	12-31-1947
Duke	141	114	3-6-2021				
Duquesne	1	0	3-13-1969	Manhattan	1	1	12-27-1985
Duquesile	1	U	3-13-1303		4		
5 o !!			1070014	Marquette		2	2-23-2021
East Carolina	4	0	12-7-2014	Marshall	3	0	12-22-2009
Eastern Kentucky	1	1	3-15-2007	Maryland	123	57	12-1-2015
Eastern Michigan	1	0	3-22-1991	Maryville	1	0	2-3-1916
East Tennessee State	6	0	12-8-2012	Massachusetts	4	1	12-29-2000
Elon	20	4	11-20-2019	McNeese State	1	0	12-22-2012
Emory and Henry	1	1	1-31-1918	Mercer	7	0	12-2-1980
Evansville	3	0	12-6-2011	Miami	26	8	1-5-2021
				Miami (Ohio)	3	1	3-19-1992
Fairfield	2	0	11-15-2015	Michigan	4	4	11-28-2019
Florida	4						
		2	11-28-2014	Michigan State	12	4	11-26-2017
Florida Atlantic	2	0	11-11-2012				
				I			

OPPONENT Middle Tennessee State Milligan Minnesota Mississippi Mississippi College Mississippi State Mississippi Valley State Missouri Monmouth Mount St. Mary's Murray State	UNC 4 0 3 1 1 6 1 5 2 1 2	OPPONENT 0 1 2 1 0 0 0 4 0 0 0	LAST TIME 11-30-1998 12-11-1943 11-19-2010 2-28-1926 2-27-1923 11-19-2011 11-20-2011 3-17-2000 12-28-2016 3-21-2008 3-17-2006
Navy Nebraska Nevada UNLV Newberry New Mexico State New Orleans NYU Niagara Nicholls UNC Asheville North Carolina A&T North Carolina Central UNCG NC State UNCW Northeastern Northern Iowa Northern Kentucky North Texas Northwestern Notre Dame	6 1 5 5 1 1 7 1 2 8 2 2 3 161 5 2 2 1 1 4 27	14 0 0 0 1 0 0 0 0 0 0 0 0 0 0 0 0 0 0 0	3-12-1998 1-6-1973 11-29-2009 11-30-2020 2-25-1922 3-15-1975 3-15-1996 12-17-1966 12-30-1978 12-19-2011 11-13-2011 2-18-2003 11-14-2014 12-28-2015 1-23-2021 11-8-2019 2-16-2021 11-10-2017 12-27-2013 3-17-1988 11-23-2015 3-10-2021
Oakland (Mich.) Ohio State Ohio University Oklahoma Oklahoma State Old Dominion Oral Roberts Oregon Oregon State	2 12 2 3 1 8 4 6 3	0 3 1 0 1 0 0 0 0	11-8-2013 12-4-2019 3-23-2012 3-29-2009 11-22-2016 11-23-2007 12-13-2008 11-29-2019 11-30-1977
Penn Penn State Pepperdine Pittsburgh Portland Presbyterian Princeton Providence Purdue	6 4 2 15 1 1 8 4	2 1 0 5 0 0 5 1 2	11-15-2008 11-18-2002 1-6-1990 1-26-2021 11-23-2017 12-12-2009 3-16-2001 3-19-2016 11-24-1999
Radford Randolph-Macon Rhode Island Rice Richmond Roanoke Robert Morris Rochester Rutgers	2 2 2 3 16 1 1 1	0 0 2 0 2 1 0 0 0	12-4-2016 1-9-1931 3-30-2010 12-2-1971 11-23-2013 2-9-1916 11-16-2014 12-10-1977 12-28-2010
Sacred Heart St. Bonaventure Saint Francis (Pa.) St. John's St. Joseph's (Pa.) Saint Louis St. Thomas (Fla.) Samford San Diego State	1 1 2 2 5 3 3 1 2	0 0 0 2 3 1 0 0	11-14-2006 3-15-1968 11-19-2018 12-28-2002 12-22-2002 12-22-2006 11-30-1974 2-24-1922 11-24-1990

OPPONENT San Francisco Santa Clara Seton Hall South Carolina South Carolina State South Florida Southern Southern California Southern Methodist SW Missouri State Southwestern Louisiana Stanford Stetson Syracuse	UNC 0 3 4 57 1 6 1 8 2 1 1 13 3 14	0PPONENT 1 1 1 21 0 0 1 1 1 0 0 0 0 6	LAST TIME 3-11-1978 12-17-2005 11-28-1997 11-25-2011 11-20-2007 12-12-1981 3-17-1989 3-23-2007 12-12-1987 3-15-1990 12-28-1992 12-1-2020 12-3-1987 3-1-2021
Temple Tennessee Tennessee State Tennessee Tech Texas Texas A&M Texas-Pan American Texas Southern Texas Tech Towson State Tulane Tulsa	4 10 1 2 3 2 1 1 2 3 16 3	3 1 0 0 9 2 0 0 1 0	11-13-2015 12-17-2017 11-22-2011 11-16-2018 12-2-2020 3-18-2018 12-18-1982 3-17-2017 3-17-1996 11-30-1991 12-3-2017 11-11-2000
UCLA University of the South Utah	10 1 7	3 0 2	12-21-2019 2-24-1931 3-28-1998
Valparaiso Vanderbilt Vermont Villanova Virginia VMI Virginia Tech	3 6 4 11 131 36 70	0 4 0 5 60 4 15	11-15-2009 11-21-2010 3-16-2012 4-4-2016 2-13-2021 12-15-1996 3-11-2021
Wake Forest Washington Washington & Lee Washington State Weber State Western Carolina Western Kentucky West Virginia Wichita State William and Mary Winthrop Wisconsin Wofford Wyoming	163 3 24 1 1 2 1 0 1 20 2 3 4 1	67 0 14 0 1 0 0 5 0 3 0 2 2	1-20-2021 3-24-2019 2-2-1954 3-27-2008 3-11-1999 12-6-2017 11-17-1993 12-31-1965 12-21-1984 12-30-2014 11-15-2006 3-19-2021 12-15-2019 3-24-2003
Xavier	0	1	12-22-1950
Yale	7	1	12-30-2019

2021-22 regular-season opponents or possible regular-season tournament opponents in bold $% \left(1\right) =\left(1\right) \left(1\right)$



SERIES RESULTS

AIR FORCE	ACADEM	Y (UNC	3 1-0)			
Date	W-L	NC	AFA	Site	Rank	Coach
3-18-04	W	63	52	Denver, Pepsi Center, NCAAs	18/-	DES
AKRON (UN	C 1-0)					
Date	W-L	NC	AK	Site	Rank	Coach
12-14-03	W	64	53	home, Smith Center	7/-	RW
ALABAMA (UNC 8-4	l)				
Date	W-L	NC	UA	Site	Rank	Coach
2-28-22	W	20	11	Atlanta, Municipal Auditorium, SoCon	_	none
2-24-24	W	26	18	Atlanta, Municipal Auditorium, SoCon	_	NS
1-4-55	L	55	77	away, Foster Auditorium	-/13	FM
12-14-55	W	99	77	home, Woollen Gym	16/5	FM
12-19-64	L	61	66	Blacksburg, Cassell, Va. Tech Inv.	_	DES
3-25-73	W	88	69	New York, MSG, NIT	11/-	DES
3-13-76	L	64	79	Dayton, NCAAme	5/8	DES
3-19-82	W	74	69	Raleigh, Reynolds, NCAAe	1/13	DES
11-30-89	L	93	101	away, Coleman Coliseum	12/-	DES
12-15-90	W	95	79	home, Smith Center	9/20	DES
3-21-92	W	64	55	Cincinnati, Riverfront, NCAAse	18/13	DES
11-27-19	W	76	67	Battle 4 Atlantis, Bahamas	6/-	RW

UNC Bests vs. Alabama

Points: 29 by Lennie Rosenbluth, 12/14/55

3FG: 5 by Hubert Davis, 11/30/89

Rebounds: 15 by Billy Cunningham, 12/19/64 in Blacksburg, Va.; by Armando Bacot,

11/27/19 in The Bahamas

Assists: 9 by George Karl, 3/25/73 in New York~

Blocked Shots: 2 by Pete Chilcutt, 12/15/90; by George Lynch and Kevin Salvadori,

3/21/92 in Cincinnati^

Steals: 5 by Dave Hanners, 3/13/76 in Dayton, Ohio^

	Side of Salar Hammers, 6, 25,75 m. Sayton, 6,110										
UAB (UNC 4	l-1)										
Date	W-L	NC	UAB	Site	Rank	Coach					
3-15-86	W	77	59	Ogden, Dee Events Ctr, NCAAw	8/-	DES					
3-23-10	W	60	55	away, Bartow Arena, NIT	_	RW					
12-1-12	W	102	84	home, Smith Center	14/-	RW					
12-1-13	L	59	63	away, Bartow Arena	16/-	RW					
12-27-14	W	89	58	home, Smith Center	20/-	RW					
ALASKA-AN	ICHORA	GE (UNI	: 1-0)								
Date	W–L	NC	UAA	Site	Rank	Coach					
11-28-80	W	69	50	Anchorage, Buckner Fieldhouse Great Alaska Shootout	13/-	DES					
ALBANY (UI	NC 1-0)										
Date	W-L	NC	ALB	Site	Rank	Coach					
12-30-09	W	87	70	home, Smith Center	9/-	RW					
ADDAL ADUL	AN CTA	TE (UNIC									
APPALACHIA Date	W-L	NC	ASU	Site	Rank	Coach					
1-3-40	W	58	49	away		BL					
1-17-98	W	96	63	home, Smith Center	1/-	BG					
11-13-98	W	87	64	home, Smith Center	11/-	BG					
11-17-00	W	99	69	away, Holmes Center	7/-	MD					
12-17-11	W	97	82	home, Smith Center	5/-	RW					
12-21-15	W	94	70	home, Smith Center	7/-	RW					
ARIZONA (U											
Date	W–L	NC	UA	Site	Rank	Coach					
12-28-48	W	60	49	Lafayette, La., Camelia Bowl	7.0	TS					
3-27-88	L	52	70	Seattle Kingdome, NCAAw	7/2	DES					
12-2-88	W	79	72	Charlotte Coliseum, Diet Pepsi	10/11						
11-22-96	L	72	83	Springfield CC, Hall of Fame Tip	7/19						
3-29-97	L	58	66	Indianapolis, RCA Dome, NCAA FF	4/15	DES					
1-28-06	W	86	69	home, Smith Center	4/17	RW					
1-27-07	W	92	64	away, McKale Center	4/17	RW					
UNC Bests V			× 2/20	/07 in IndiananalisA, by Tyler Hanshr	ough 1/	00/06					

Points: 21 by Vince Carter, 3/29/97 in Indianapolis^; by Tyler Hansbrough, 1/28/06

3FG: 4 by Wes Miller, 1/28/06

Rebounds: 11 by Pete Chilcutt, 12/2/88 in Charlotte; by Antawn Jamison, 3/29/97 in Indianapolis^; by Tyler Hansbrough, 1/28/06

Assists: 9 by Bobby Frasor, 1/28/06

Blocked Shots: 2 by Steve Bucknall, 12/4/88 in Charlotte; by Danny Green, 1/28/06; by Serge Zwikker, 11/22/96 in Springfield, Mass.

Steals: 5 by Ed Cota, 11/22/96 in Springfield, Mass.

Most Arizona Points vs. UNC: 31 by Michael Dickerson, Nov. 22, 1996 in Springfield, Mass.

ARIZONA STATE (UNC 1-0)										
Date	W-L	NC	ASU	Site	Rank	Coach				
12-23-84	W	85	66	Tokyo, Japan, Suntory Bowl	10/-	DES				
ARKANSAS										
Date	W-L	NC	UA	Site	Rank	Coach				
1-14-79	W	63	57	Greensboro Coliseum	3/10	DES				
11-30-80	W	64	58	Anchorage, Buckner Fieldhouse	13/20	DES .				
				Great Alaska Shootout						
2-12-84	L	64	65	Pine Bluff, Ark., Convention Center	1/-	DES				
3-22-90	L	73	96	Dallas, Reunion, NCAAmw	-/7	DES				
3-26-93	W	80	74	Meadowlands, NCAAe	4/12	DES				
4-1-95	L	68	75	Seattle, Kingdome, NCAA FF	4/6	DES				
3-23-08	W	108	77	Raleigh, RBC Center, NCAAe	1/-	RW				
3-21-15	W	87	78	Jacksonville, Vet. Mem., NCAAw	15/21	RW				
3-19-17	W	72	65	Greenville, S.C./Bon Secours	5/-	RW				
				Wellness Arena, NCAAs						
11-24-17	W	87	68	Portland, Ore., Moda Center, PK80	9/-	RW				

UNC Bests vs. Arkansas

Points: 28 by Luke Maye, 11/24/17 in Portland, Ore. 3FG: 5 by Donald Williams, 4/1/95 in Seattle, Wash.^ Rebounds: 16 by Luke Maye, 11/24/17 in Portland, Ore. Assists: 9 by Dante Calabria, 4/1/95 in Seattle, Wash.^
Blocked Shots: 4 by Rasheed Wallace, 4/1/95 in Seattle, Wash.^

Steals: 5 by Dudley Bradley, 1/14/79 in Greensboro; by Marcus Paige, 3/21/15 in Jacksonville Fla.^; by Justin Jackson, 3/19/17 in Greenville, S.C.^

Most Arkansas Points vs. UNC: 27 by Michael Qualls, 3/21/15 in Jacksonville Fla.^

ARMY (UNC	0-3)					
Date	W-L	NC	USMA	Site	Rank	Coach
2-5-21	L	26	34	away, Hayes Gymnasium	_	FB
2-21-22	L	22	52	away, Hayes Gymnasium	_	none
1-23-35	L	19	29	away, Hayes Gymnasium	_	GS
AUBURN (U	NC 3-1)					
Date	W-L	NC	AU	Site	Rank	Coach
2-26-27	W	28	15	Atlanta, Municipal Auditorium, SoCon		JA
2-28-32	W	52	31	Atlanta, Municipal Auditorium, SoCon	_	GS
3-22-85	W	62	56	Birmingham, Jefferson CC, NCAAse	7/-	DES
3-29-19	L	80	97	Kansas City, Sprint Center, NCAAmw	3/14	RW
BARTON (UN						
Date	W–L	NC	BC	Site	Rank	Coach
1-4-38	W	47	20	home, Indoor Athletic Court	_	WS
1-2-39	W	57	19	home, Woollen Gym		WS
12-15-39	W	49	32	home, Woollen Gym	_	BL
DELMONT (,				
BELMONT (L			DEL	Cita	Dank	0h
Date 11-17-2013	W–L	NC 80	BEL 83	Site	Rank 12/-	Coach RW
11-17-2013) L	00	63	home, Smith Center	12/-	LVV
BETHUNE-C	ООКМАІ	N (UNC	2-0)			
Date	W–L	NC	BC	Site	Rank	Coach
12-2-96	W	106	62	home, Smith Center	14/-	DES
12-29-97	W	97	46	away, Ocean Center	1/-	BG
				•		
BINGHAMTO						
Date	W–L	NC	BI	Site	Rank	Coach
12-16-01	W	61	60	home, Smith Center	_	MD
DOCTON COL	LECE /	INC 10	. c)			
BOSTON COI Date	W-L	NC I	BC	Site	Rank	Coach
3-18-67	W	96	80	College Park, Cole FH, NCAAe	4/9	DES
3-22-75	W	110	90	Providence CC, NCAAe	6/-	DES
3-20-94	L	72	75	Landover, Capital Ctr, NCAAe	1/-	DES
1-25-06	Ĺ	74	81	home, Smith Center	-/20	RW
3-11-06	Ĺ	82	85	Greensboro Coliseum, ACC	10/11	
2-17-07	W	77	72	away, Conte Forum	4/21	RW
	W	71	72 56	Tampa, STP Times Forum, ACC	8/-	RW
3-10-07					6/- 4/-	
1-31-08	W	91	69	home, Smith Center		RW
3-1-08	W	90	80	away, Conte Forum	3/-	RW
1-4-09	L	78	85	home, Smith Center	1/-	RW
2-20-10	L	67	71	away, Conte Forum	_	RW
2-1-11	W	106	74	away, Conte Forum	23/-	RW
2-19-11	W	48	46	home, Smith Center	19/-	RW
1-7-12	W	83	60	home, Smith Center	3/-	RW
1-29-13	W	82	70	away, Conte Forum	_	RW
1-18-14	W	82	71	home, Smith Center	_	RW

3-11-15	W	81	63	Greensboro Coliseum, ACC	19/-	RW	Date	W–L	NC	CC	Site
1-30-16	W	89	62	home, Smith Center	2/-	RW	1-5-39	W	44	31	home, Woollen Gym
2-9-16 1-21-17	W	68 90	65 82	away, Conte Forum away, Conte Forum	9/- 9/-	RW RW	1-4-40	W	29 74	25 37	home, Woollen Gym Elkin, N.C.
1-21-17	W	96	66	home, Smith Center	20/-	RW	12-10-43	W	67	35	away, Linn-Corriher Gym
3-5-19	W	79	66	away, Conte Forum	3/-	RW	2-6-45	W	64	30	home, Woollen Gym
2-1-20	ï	70	71	home, Smith Center		RW	12-14-45	W	65	32	home, Woollen Gym
	_	, 0	, -	nome, emmer conter			2-20-46	W	64	38	away, Linn-Corriher Gym
(individual	series i	highs m	ay be fo	ound on pages 128, 131 and 133)			12-9-46	W	48	33	home, Woollen Gym
UNC vs. BC	in the	1ČC – 16	5-5; UN	C at home/all at Smith Center— 6-3; UNC	on the r	oad/all at	12-3-47	W	51	32	home, Woollen Gym
Conte Forui	m – 8-1;	UNC at	neutral	sites- 4-2 (1-0 in College Park, 1-0 in	Provide	ence, 1-0	12-9-48	W	57	47	home, Woollen Gym
				0-1 in Landover); Dean Smith vs. BC - 2-							
				- 32 (106-74, 2010-11); UNC Largest I	Loss- 7	′ (74-81,	CATHOLIC (-		
2005-06;	/8-85,	2008-	09); UI	NC Most Points- 110 (1974-75)			Date	W–L	NC	CU	Site
DOCTON UN	IIVEDEI	TV (IINI	2 0)				2-10-20 2-4-24	W	32 35	28	away
<u>BOSTON UN</u> Date	M-F	NC	BU	Site	Rank	Coach	2-4-24	W	32	22 25	away away
1-5-84	W	87	54	Charlotte Coliseum	1/-	DES	2-3-20	**	32	23	away
12-2-84	W	89	72	Boston Garden	19/-	DES	CHAMINAD	E (UNC	3-0)		
							Date	W-L	NC	CH	Site
BOWLING G	REEN (JNC 1-C	1)				11-24-08	W	115	70	Maui Invitational, Lahaina CC
Date	W-L	NC	BGSU	Site	Rank		11-21-12	W	112	70	Maui Invitational, Lahaina CC
12-30-69	W	89	72	Greensboro, Carolina Classic	4/-	DES	11-21-16	W	104	61	Maui Invitational, Lahaina CC
BRADLEY (L				0.5			CHATTANOO				0
Date	W–L	NC	BU	Site	Rank		Date	W–L	NC	UTC	Site
12-22-51 12-30-71	L	66 75	79 60	away, Robertson Mem. Fieldhouse	— 4/-	TS	12-21-82	W	73	66	away, UTC Arena
12-30-71	W	75	69	New Orleans, Mun. Aud., Sugar Bowl	4/-	DES	11-28-83 11-18-88	W	85 111	63 84	home, Carmichael home, Smith Center, pre-NIT
BRIGHAM Y	OUNG (IINC 5-	3)				12-5-97	W	68	38	Charlotte Coliseum, Harris Teeter
Date	W-L	NC	BYU	Site	Rank	Coach	11-13-17	W	97	57	home, Smith Center, Maui Invitational
12-20-76	W	113	93	home, Carmichael	11/-	DES	11 10 17	•••	37	07	nome, omen center, waar mitational
12-28-77	W	94	81	Honolulu, Rainbow Classic	2/-	DES	CENTRAL FI	LORIDA	(UNC 2	(-0)	
12-4-93	W	97	65	Charlotte, Diet Pepsi	4/-	DES	Date	W-L	NC	UCF	Site
11-22-04	W	86	50	Maui Invitational, Lahaina CC	11/-	RW	12-2-89	W	92	42	home, Smith Center
11-24-07	W	73	63	Las Vegas Invitational	1/-	RW	12-7-91	W	101	72	home, Smith Center
BROWN (UN	-	NO	BII	0.11	D I.	0	CHARLOTTE			LINGO	0.11
Date	W–L	NC 115	BU 63	Site Miami Knight Ctr Oranga Royal Classic	Rank	Coach	Date 3-14-98	W-L	NC 93	UNCC 83	Site
12-28-85	W	115	63	Miami, Knight Ctr, Orange Bowl Classic	1/-	DES	12-12-98		95 75	os 73	Hartford Civic Center, NCAAe home, Smith Center
BUCKNELL	(IINC 1	·O)					12-12-90	W (OL)	75	73	nome, Smith Center
Date	W-L	NC	BU	Site	Rank	Coach	CINCINNAT	I (UNC :	7-1)		
11-15-17		93	81	home, Smith Center	9/-	RW	Date	W-L	NC	UC	Site
				,			12-31-58	W	72	68	Raleigh, Reynolds, Dixie Classic
BUFFALO (U)					12-17-77	W	67	59	Greensboro Coliseum
Date	W-L	NC	UB	Site	Rank	Coach	12-22-78	W	62	59	away, Riverfront Coliseum
12-8-98	W	98	49	home, Smith Center	7/-	BG	12-8-79	W	68	63	Greensboro Coliseum
12-7-99	W	91	67	away, Alumni Arena	7/-	BG		W (ot)	75	68	Meadowlands, NCAAe
12-17-00	W	95	74	home, Smith Center	15/-	MD	11-19-93	W	90	63	home, Smith Center, preNIT
DIITI ED /III	nc 2 2/						12-3-94 12-8-99	W L	86 68	76 77	Charlotte Coliseum, Diet Pepsi Chicago, United Center, Great 8
<u>BUTLER (UN</u> Date	W-L	NC	BU	Site	Dank	Coach	12-0-99	L	00	//	Chicago, Officed Center, Great 8
1-1-29	L	20	43	away, Butler Fieldhouse	Naiik	JA	UNC Bests	vs Cinc	innati		
12-20-92	W	103	56	away, Hinkle Fieldhouse	5/-	DES				r. 12/31	./58 in Raleigh
1-24-94	W	104	64	home, Smith Center	4/-	DES	3FG: 4 by 1				
11-20-12	L	71	82	Maui Invitational, Lahaina CC	9/-	RW					3/28/93 in East Rutherford N.J.^
11-26-14	L	66	74	Battle 4 Atlantis, Bahamas	5/-	RW	Assists: 8	oy Derr	ck Phe	elps, 11/	19/93
3-24-17	W	92	80	Memphis, FedExForum, NCAAs	5/21	RW	Blocked Sh	ots: 5 b	y Rash	need Wal	llace, 11/19/93
							Steals: 6 b	y Georg	ge Lync	h, 3/28/	93 in East Rutherford N.J.^
CALIFORNIA	-	-							_		
Date	W–L	NC	UC	Site	Rank		Most Cincir	nnati Po	ints vs.	. UNC: 29	9 by Oscar Robertson, Dec. 31, 1958 in
12-22-72	W	64	61	away, Harmon Gym	13/-	DES	THE OLTAB		10.0\		
12-5-73	W	74 62	70 57	home, Carmichael	5/-	DES	THE CITADE			Citodal	Cito
3-21-97	W	63 71	57 47	Syracuse, Carrier Dome, NCAAe	4/- 4/-	DES	Date 12-17-40	W–L	NC	Citadel	Site home, Woollen Gym
11-22-97 12-29-98	W L	71	47 78	home, Smith Center Oakland Arena, Pete Newell Challenge	4/- 9/-	BG BG	1-30-50	W	66 77	36 39	home, Woollen Gym
12-23-30	_	/ 1	70	Oakland Alena, I ete Newen Chanenge	31-	ВС	2-10-51	W	71	53	away, The Citadel Armory
UC SANTA I	BARBAR	A (UNC	3-0)				12-1-51	W	87	69	away, The Citadel Armory
Date	W-L	NC	BYU	Site	Rank	Coach	2-8-52	W	80	62	home, Woollen Gym
11-25-05	W	83	66	home, Smith Center	_	RW	12-1-52	W	70	50	home, Woollen Gym
12-22-07	W	105	70	home, Smith Center	1/-	RW	2-14-53	W	94	69	away, The Citadel Armory
11-21-08	W	84	67	away, Campus Events Center	1/-	RW	1-8-54	W	83	42	home, Woollen Gym
							2-27-54	W	79	52	away, The Citadel Armory
CANISIUS (2-22-69	W	106	59	home, Carmichael
Date	W–L	NC	CC	Site	Rank		2-1-80	W	51	40	Charlotte Coliseum, North-South
3-15-57	W	87	75	Philadelphia, Palestra, NCAAe	1/20	FM	2-6-82	W	67	46	Charlotte Coliseum, North-South
							2-4-83	W	81	36	Charlotte Coliseum, North-South
							2-4-84	W	76	60	Charlotte Coliseum, North-South
							2-1-85	W	83 104	62 51	Charlotte Coliseum, North-South
							12-22-85	W	104	51	Charlotte Coliseum

12/- RW

19/-RW CATAWBA (UNC 10-0)

W-L NC

Date

CC

Site

Rank Coach

Rank

Rank

1/-

9/-

4/-

Rank

17/-

1/-

3/-

7/-

Rank

12/-

Rank

1/-

7/-

Rank

4/2

5/6

6/-

8/-

4/7

7/1 BG

1958 in Raleigh

3/-

11/-

2/-

1/-

1/-

1/-

4/-

8/-

8/-

11/-

DES

Rank Coach BLTS TS TS TS FM FΜ FΜ FM

5/-

Coach FΒ NS HS

Coach

RW

RW

RW

Coach

DES

DES DES

BG

RW

Coach

DES

DES

Coach

Coach

FΜ

DES

DES

DES

DES 1/22 DES 2/10 DES

BG

BG

WS BL BL BC BC BC ВС TS TS TS

79

81

68

63

away, Conte Forum

Greensboro Coliseum, ACC

W

W

2-7-15

3-11-15

12-22-85 12-17-87

2-18-91

11-24-91

51 74

50

58

Charlotte Coliseum

Charlotte Coliseum

home, Smith Center

home, Smith Center

98

118

97

W

W

W

CLEMSON	(UNC 13	3-23)				
Date	W-L	NC	CU	Site	Rank	
1-15-26	W	50	20	home, Indoor Athletic Court	_	HS
2-26-26 1-3-34	W	52 38	21 26	Atlanta, Municipal Auditorium, SoCon home, Indoor Athletic Court	_	HS GS
1-3-36	W	24	23	home, Indoor Athletic Court	_	WS
2-24-36	W (ot)	35	34	away, Clemson Field House	_	WS
2-1-38	W	44	34	home, Indoor Athletic Court	_	WS
3-1-39	L	43	44	Raleigh, Mem. Auditorium, SoCon	_	WS
2-3-40 2-19-40	W	39 47	31 30	away, Clemson Field House home, Woollen Gym	_	BL BL
2-29-40	W	50	41	Raleigh, Mem. Auditorium, SoCon	_	BL
2-10-41	W	76	53	home, Woollen Gym	_	BL
1-16-42	W	54	34	away, Clemson Field House	_	BL
2-2-43 1-5-52	W	52 65	33 59	home, Woollen Gym home, Woollen Gym	_	BL TS
2-16-52	L	69	77	away, Clemson Field House		TS
12-10-52		82	56	home, Woollen Gym	_	FM
1-31-53	W	91	80	away, Clemson Field House	_	FM
12-19-53		85	48	home, Woollen Gym	_	FM
2-13-54 12-4-54	W	72 99	56 66	away, Clemson Field House home, Woollen Gym	_	FM FM
1-15-55	W	95	87	away, Clemson Field House	_	FM
12-3-55	W	73	58	home, Woollen Gym	_	FM
1-14-56			99	away, Clemson Field House	9/-	FM
12-8-56 1-11-57	W	94 86	75 54	Charlotte home, Woollen Gym	<u> </u>	FM FM
3-7-57	W	81	61	Raleigh, Reynolds, ACC	1/-	FM
12-7-57	W	79	55	home, Woollen Gym	_	FM
1-18-58	W	90	81	away, Clemson Field House	6/-	FM
3-6-58	W	62	51	Raleigh, Reynolds, ACC	13/-	FM
12-3-58 1-30-59	W	83 60	67 46	home, Woollen Gym Charlotte, North-South	— 2/-	FM FM
3-5-59	W	93	69	Raleigh, Reynolds, ACC	5/-	FM
2-8-60	W	73	54	away, Clemson Field House	17/-	FM
2-19-60	W	85	80	Charlotte, North-South	19/-	FM
1-31-61 2-18-61	W	77 61	46 55	home, Woollen Gym	4/- 7/-	FM FM
12-5-61	W	54	52	Charlotte, North-South away, Clemson Field House		DES
2-16-62	W	69	59	Charlotte, North-South	_	DES
12-5-62	W	64	48	home, Woollen Gym	_	DES
2-16-63	W	79	63	Charlotte, North-South	_	DES
12-3-63 2-14-64	L (2ot) L (2ot)	64 90	66 97	away, Clemson Field House Charlotte, North-South	_	DES DES
12-1-64	W (201)	77	59	home, Woollen Gym	13/-	DES
2-20-65	W	86	84	Charlotte, North-South	_	DES
12-1-65	L	74	84	away, Clemson Field House	_	DES
2-18-66 12-1-66	W	70 76	66 65	Charlotte, North-South home, Carmichael	— 9/-	DES DES
2-18-67	L	88	92	Charlotte, North-South	4/-	DES
1-13-68	W	115	83	away, Clemson Field House	3/-	DES
2-16-68	W	96	74	Charlotte, North-South	3/-	DES
12-16-68	W	90 107	69 81	home, Carmichael	2/- 2/-	DES DES
2-15-69 3-6-69	W	94	70	Charlotte, North-South Charlotte, ACC	2/- 4/-	DES
1-15-70	W	96	91	away, Littlejohn Coliseum	7/-	DES
2-13-70	W	110	66	Charlotte, North-South	10/-	DES
1-14-71	W	92	72	home, Carmichael	15/-	DES
2-13-71 3-11-71	W W	86 76	48 41	Charlotte, North-South Greensboro Coliseum, ACC	11/- 13/-	DES DES
1-12-72	W	81	61	away, Littlejohn Coliseum	3/-	DES
2-11-72	W	73	50	Charlotte, North-South	3/-	DES
1-10-73	W	92	58	home, Carmichael	7/-	DES
2-10-73 1-9-74	W W	84 102	69 90	Charlotte, North-South away, Littlejohn Coliseum	6/- 5/-	DES DES
2-2-74	W	61	60	home, Carmichael	4/-	DES
1-9-75	W	74	72	home, Carmichael	15/-	DES
2-1-75	L	72	80	away, Littlejohn Coliseum	10/-	DES
3-7-75 1-7-76	W (ot) W	76 83	71 64	Greensboro Coliseum, ACC away, Littlejohn Coliseum	12/14 6/-	DES DES
1-7-76	W	79	64	home, Carmichael	4/-	DES
3-5-76	W	82	74	Landover, Capital Centre, ACC	4/-	DES
1-5-77	W	91	63	Greensboro Coliseum	6/16	DES
1-29-77	L W (ot)	73 79	93 77	away, Littlejohn Coliseum	4/19	DES
1-4-78 1-28-78	W (ot) W	79 98	64	away, Littlejohn Coliseum home, Carmichael	2/- 3/-	DES DES
1-3-79	W	90	68	Greensboro Coliseum	5/-	DES
1-27-79	L	61	66	away, Littlejohn Coliseum	2/-	DES
1-2-80	L	76	93	away, Littlejohn Coliseum	6/-	DES
1-26-80 1-28-81	W	73 61	70 47	home, Carmichael away, Littlejohn Coliseum	13/12 12/-	DES
2-21-81	W	75	61	home, Carmichael	13/-	DES
1-27-82	W	77	72	home, Carmichael	2/-	DES
2-20-82	W	55 94	49 01	away, Littlejohn Coliseum	2/-	DES
2-2-83 2-27-83	W	84 93	81 80	away, Littlejohn Coliseum home, Carmichael	1/- 11/-	DES DES
, 00	•••	50	50		/	220

3-11-83	W	105	79	Atlanta, Omni, ACC	5/-	DES
2-1-84	W	97	75	Greensboro Coliseum	1/-	DES
2-26-84	W	82	71	away, Littlejohn Coliseum	1/-	DES
3-9-84	W	78	66	Greensboro Coliseum, ACC	1/-	DES
1-30-85	L	50	52	away, Littlejohn Coliseum	11/-	DES
2-23-85	W	84	50	home, Carmichael	13/-	DES
2-1-86	W	85	67	home, Smith Center	1/-	DES
2-12-86	W	79	64	away, Littlejohn Coliseum	1/-	DES
1-28-87	W	108	99	**	1/14	DES
				away, Littlejohn Coliseum		
2-21-87	W	96	80	home, Smith Center	3/10	DES
2-4-88	W	88	64	away, Littlejohn Coliseum	8/-	DES
2-28-88	W	88	52	home, Smith Center	9/-	DES
2-1-89	Ĺ	82	85	away, Littlejohn Coliseum	3/-	DES
				3.		
2-25-89	W	100	86	home, Smith Center	5/-	DES
1-27-90	W	83	60	home, Smith Center	_	DES
2-24-90	L	61	69	away, Littlejohn Coliseum	-/23	DES
1-31-91	W	90	77	away, Littlejohn Coliseum	9/-	DES
2-23-91	W	73	57	home, Smith Center	6/-	DES
3-8-91	W	67	59	Charlotte Coliseum, ACC	7/-	DES
1-9-92	W	103	69	home, Smith Center	8/-	DES
2-15-92	W	80	72	away, Littlejohn Coliseum	6/-	DES
1-16-93	W	82	72	away, Littlejohn Coliseum	5/-	DES
				* * * * * * * * * * * * * * * * * * * *		
2-17-93	W	80	67	home, Smith Center	3/-	DES
1-15-94	W	106	62	home, Smith Center	1/-	DES
2-17-94	L	69	77	away, Littlejohn Coliseum	2/-	DES
1-14-95	W	83	66	away, Littlejohn Coliseum	4/18	DES
2-16-95	W	66	39	home, Smith Center	2/-	DES
3-10-95	W	78	62	Greensboro Coliseum, ACC	4/-	DES
1-14-96	W	86	53	home, Smith Center	10/16	DES
2-14-96	W	53	48	away, Littlejohn Coliseum	17/-	DES
3-8-96	Ë	73	75	Greensboro Coliseum, ACC	20/-	DES
				•		
1-26-97	W	61	48	home, Smith Center	19/2	DES
2-26-97	W	76	69	away, Littlejohn Coliseum	8/12	DES
1-3-98	W	73	70	away, Littlejohn Coliseum	1/21	BG
1-28-98	W	88	79	home, Smith Center	2/-	BG
	W		53			
1-2-99		69		home, Smith Center	9/14	BG
2-4-99	L	63	78	away, Littlejohn Coliseum	12/-	BG
1-6-00	W	65	45	home, Smith Center	11/-	BG
2-6-00	W	73	60	away, Littlejohn Coliseum	_	BG
1-17-01	W	92	65	home, Smith Center	6/-	MD
2-18-01	L	65	75	away, Littlejohn Coliseum	1/-	MD
3-9-01	W	99	81	Atlanta, Georgia Dome, ACC	6/-	MD
1-27-02	W	87	69	away, Littlejohn Coliseum	_	MD
2-27-02	W	96	78	home, Smith Center	_	MD
1-14-03	W	68	66		_	
				home, Smith Center		MD
2-15-03	L	77	80	away, Littlejohn Coliseum	_	MD
1-31-04	L	72	81	away, Littlejohn Coliseum	12/-	RW
3-2-04	W	69	53	home, Smith Center	14/-	RW
1-19-05	W	77	58	away, Littlejohn Coliseum	6/-	RW
2-19-05	W	88	56	home, Smith Center	4/-	RW
3-11-05	W	88	81	Washington DC, MCI Center, ACC	2/-	RW
2-4-06	W	76	61	home, Smith Center	_	RW
1-17-07	W	77	55	away, Littlejohn Coliseum	4/19	RW
1-6-08	W (ot)	90	88	away, Littlejohn Coliseum	1/19	RW
	W (2ot)		93	home, Smith Center	3/-	RW
3-16-08	W	86	81	Charlotte Coliseum, ACC	1/22	RW
1-21-09	W	94	70	home, Smith Center	5/10	RW
1-13-10	L	64	83	away, Littlejohn Coliseum	12/24	
1-13-10	W	75	65	home, Smith Center		RW
2-12-11	W	64	62	away, Littlejohn Coliseum	20/-	RW
3-12-11	W (ot)	92	87	Greensboro Coliseum, ACC	6/-	RW
2-18-12	W	74	52	home, Smith Center	8/-	RW
2-28-13	W	68	59	away, Littlejohn Coliseum	_	RW
1-26-14	W	80	61	home, Smith Center		RW
1-5-15	W	74	50	away, Littlejohn Coliseum	19/-	RW
12-30-15	W	80	69	home, Smith Center	7/-	RW
1-3-17	W (ot)	89	86	away, Littlejohn Coliseum	14/-	RW
1-16-18	W	87	79	home, Smith Center	15/20	
1-30-18	L	78	82	away, Littlejohn Coliseum	19/20	
3-2-19	W	81	79	away, Littlejohn Coliseum	5/-	RW
1-11-20	L (ot)	76	79	home, Smith Center	_	RW
2-2-21	Ĺ	50	63	away, Littlejohn Coliseum	_	RW
	_	00	00	ana,, Ettiojoiii ooliseulli		

(individual series highs may be found on pages 128, 131 and 133)

UNC at home—59-1 (28-1 at Smith Center, 13-0 at Carmichael Auditorium, 14-0 at Woollen Gymnasium, 4-0 at Indoor Athletic Court); UNC on the road—40-18 (29-15 at Littlejohn Coliseum, 11-3 at Clemson Fieldhouse); UNC at neutral sites—34-4 (17-2 in Charlotte, 8-1 in Greensboro, 3-0 in Atlanta, 4-1 in Raleigh, 1-0 in Landover, 1-0 in Washington, D.C.); Dean Smith vs. Clemson—68-13; Bill Guthridge vs. Clemson—5-1; Matt Doherty vs. Clemson—5-2; Roy Williams vs. Clemson—21-5; UNC in Overtime—8-3; UNC Largest Win—44 (110-66, 1969-70; 106-62, 1993-94); UNC Largest Loss—20 (73-93, 1976-77); UNC Most Points—115 (1967-68)

a. =./=. a			•			
CLEVELAND Date	W-L	NC	CC	Site	Rank	Coach
11-29-03	W	82	76	away, Convocation Center	9/-	RW
12-30-04	W	107	64	home, Smith Center	4/-	RW
11-22-05	W	112	55	home, Smith Center		RW
		/UNIO 4	۵)			
COASTAL CA Date	W-L	NC	CC	Site	Rank	Coach
12-30-03	W	105	72	home, Smith Center	9/-	RW
				,		
COLLEGE OF						
Date	W–L	NC 64	CC 66	Site	Rank 3/-	Coach
12-5-98 12-3-99	L W	72	54	Charlotte Coliseum, Food Lion Classic Charlotte Coliseum, Food Lion Classic	3/- 2/-	BG BG
12-30-00	W	64	60	Charlotte Coliseum, Food Lion Classic	14/-	MD
12-21-01	Ë	60	66	Charlotte Coliseum, Tour. of Cham.		MD
1-7-09	W	108	70	home, Smith Center	3/-	RW
1-4-10	L (ot)	79	82	away, Carolina First Arena	9/-	RW
11-28-10	W	74	69	home, Smith Center	25/-	RW
11-25-20	W	79	60	home, Smith Center	16/-	RW
3FG: 3 by W Rebounds: 1 Assists: 8 by	oy Jose Vill John 16 by E y Ty La ots: 7 b	ph Fortonson are depicted by the second seco	e, 12/3 id Melv s, 1/4/1 L/7/09 lan Hay	0/2000 in Charlotte in Scott, 12/21/01 in Charlotte 0 wood, 12/3/99 in Charlotte		
COLORADO (UNC 3-	0)				
Date	W-L	NC	UC	Site	Rank	
12-30-89	W	106	101	Denver, McNichols, Mile High Classic	24/-	DES
1-4-92	W	85	64	home, Smith Center	8/-	DES
3-15-97	W	73	56	Winston-Salem, LJVM, NCAAe	4/24	DES
COLORADO S	STATE (I	JNC 1-1)			
Date	W-L	NC	CSU	Site	Rank	Coach
12-29-89	L	67	78	Denver, McNichols, Mile High Classic		DES
12-9-93	W	89	66	home, Smith Center	2/-	DES
<u>COLUMBIA (</u> Date	<u>UNU 2-</u> W–L	NC	CU	Site	Rank	Coach
12-29-51	W	61	60	Raleigh, Reynolds, Dixie Classic	Naiik	TS
12-19-66	W	98	66	Tampa Invitational	6/-	DES
<u>CONNECTIC</u>						
llate	W–L	NC 79	UC	Site	Rank	
	14/		64	home, Smith Center, ACC/Big East	10/14	
12-6-90	W				1 /6	
12-6-90 3-21-98	W	75	64	Greensboro Coliseum, NCAAe	1/6	BG MD
12-6-90 3-21-98 1-19-02	W L	75 54	64 86	Greensboro Coliseum, NCAAe away, Gampel Pavilion, Storrs	_	MD
12-6-90 3-21-98 1-19-02 1-18-03	W L W	75 54 68	64 86 65	Greensboro Coliseum, NCAAe away, Gampel Pavilion, Storrs home, Smith Center	 -/6	MD MD
12-6-90 3-21-98 1-19-02 1-18-03 1-17-04	W L	75 54	64 86	Greensboro Coliseum, NCAAe away, Gampel Pavilion, Storrs	_	MD MD RW
12-6-90 3-21-98 1-19-02 1-18-03 1-17-04 2-13-05 UNC Bests v Points: 27 b 3FG: 4 by R Rebounds: 1 Assists: 10 Blocked Sho	W L W W ws. Conn by Rash ashad 14 by G by Ray bts: 3 b	75 54 68 86 77 ecticut and McC McCant eeorge L mond F y Jawad	64 86 65 83 70 Cants, ss, 1/18 ynch, elton,	Greensboro Coliseum, NCAAe away, Gampel Pavilion, Storrs home, Smith Center home, Smith Center away, Hartford Civic Center	 -/6 9/1	MD MD RW
12-6-90 3-21-98 1-19-02 1-18-03 1-17-04 2-13-05 UNC Bests v Points: 27 t 3FG: 4 by R Rebounds: 1 Assists: 10 Blocked Sho Steals: 5 by	W L W W W W St. Conner by Rashad 14 by G by Ray ots: 3 by Raymore Points	75 54 68 86 77 ecticut ad McCant deorge L mond F y Jawac ond Fel vs. UNC	64 86 65 83 70 Cants, ss, 1/18 synch, elton, d Willia	Greensboro Coliseum, NCAAe away, Gampel Pavilion, Storrs home, Smith Center home, Smith Center away, Hartford Civic Center 1/18/03; by McCants, 1/17/04 3/03 12/6/90 2/13/05 ms, 1/19/02		MD MD RW RW
12-6-90 3-21-98 1-19-02 1-18-03 1-17-04 2-13-05 UNC Bests v Points: 27 t 3FG: 4 by R Rebounds: 1 Assists: 10 Blocked Sho Steals: 5 by	W L W W W W St. Conner by Rashad 14 by G by Ray ots: 3 by Raymore Points	75 54 68 86 77 ecticut ad McCant deorge L mond F y Jawac ond Fel vs. UNC	64 86 65 83 70 Cants, ss, 1/18 synch, elton, d Willia	Greensboro Coliseum, NCAAe away, Gampel Pavilion, Storrs home, Smith Center home, Smith Center away, Hartford Civic Center 1/18/03; by McCants, 1/17/04 3/03 12/6/90 2/13/05 ms, 1/19/02 d Jackie Manuel, 2/13/05		MD MD RW RW
12-6-90 3-21-98 1-19-02 1-18-03 1-17-04 2-13-05 UNC Bests v Points: 27 t 3FG: 4 by R Rebounds: 1 Assists: 10 Blocked Sho Steals: 5 by Most UConn CORNELL (U) Date 1-3-91	W L W W W W Ss. Connot by Rashad 4 by G by Ray Dots: 3 by Raymore Points NC 3-01 W-L W	75 54 68 86 77 ecticut ad McCant eorge L mond F y Jawac ond Fel vs. UNC	64 86 65 83 70 Cants, 1/18 ynch, 1 elton, 1 Willia ton and 2: 29 by	Greensboro Coliseum, NCAAe away, Gampel Pavilion, Storrs home, Smith Center home, Smith Center away, Hartford Civic Center 1/18/03; by McCants, 1/17/04 3/03 12/6/90 2/13/05 ms, 1/19/02 d Jackie Manuel, 2/13/05 y Caron Butler, 1/19/02; by Emeka Oka Site away, Newman Arena		MD MD RW RW
12-6-90 3-21-98 1-19-02 1-18-03 1-17-04 2-13-05 UNC Bests v Points: 27 t 3FG: 4 by R Rebounds: 1 Assists: 10 Blocked Shc Steals: 5 by Most UConn CORNELL (U) Date 1-3-91 12-1-91	W L W W W S. Connor by Rashad 14 by G by Ray by Ray by Raymor Points NC 3-01 W-L W W	75 54 68 86 77 ecticut ad McCant deorge L mond Fel vs. UNC NC 108 109	64 86 65 83 70 Cants, s, 1/18 ynch, elton, d Willia ton and to 2: 29 by	Greensboro Coliseum, NCAAe away, Gampel Pavilion, Storrs home, Smith Center home, Smith Center away, Hartford Civic Center 1/18/03; by McCants, 1/17/04 3/03 12/6/90 22/13/05 ms, 1/19/02 d Jackie Manuel, 2/13/05 y Caron Butler, 1/19/02; by Emeka Oka Site away, Newman Arena home, Smith Center		MD MD RW RW PW
12-6-90 3-21-98 1-19-02 1-18-03 1-17-04 2-13-05 UNC Bests v Points: 27 b 3FG: 4 by R Rebounds: 1 Assists: 10 Blocked Sho Steals: 5 by Most UConn CORNELL (U) Date 1-3-91 12-1-91	W L W W W W Ss. Connot by Rashad 4 by G by Ray Dots: 3 by Raymore Points NC 3-01 W-L W	75 54 68 86 77 ecticut ad McCant eorge L mond F y Jawac ond Fel vs. UNC	64 86 65 83 70 Cants, 1/18 ynch, 1 elton, 1 Willia ton and 2: 29 by	Greensboro Coliseum, NCAAe away, Gampel Pavilion, Storrs home, Smith Center home, Smith Center away, Hartford Civic Center 1/18/03; by McCants, 1/17/04 3/03 12/6/90 2/13/05 ms, 1/19/02 d Jackie Manuel, 2/13/05 y Caron Butler, 1/19/02; by Emeka Oka Site away, Newman Arena		MD MD RW RW
12-6-90 3-21-98 1-19-02 1-18-03 1-17-04 2-13-05 UNC Bests v Points: 27 t 3FG: 4 by R Rebounds: 1 Assists: 10 Blocked Sho Steals: 5 by Most UConn CORNELL (U) Date 1-3-91 1-4-93	W L W W W W Srs. Connoy Rash ashad L4 by G by Raymore. 3 by Raymore. Points NC 3-01 W-L W W W W	75 54 68 86 77 secticut had McCant ecorge L mond F y Jawac ond Fel vs. UNC 108 109 98	64 86 65 83 70 Cants, s, 1/18 ynch, elton, d Willia ton and to 2: 29 by	Greensboro Coliseum, NCAAe away, Gampel Pavilion, Storrs home, Smith Center home, Smith Center away, Hartford Civic Center 1/18/03; by McCants, 1/17/04 3/03 12/6/90 22/13/05 ms, 1/19/02 d Jackie Manuel, 2/13/05 y Caron Butler, 1/19/02; by Emeka Oka Site away, Newman Arena home, Smith Center		MD MD RW RW PW
12-6-90 3-21-98 1-19-02 1-18-03 1-17-04 2-13-05 UNC Bests v Points: 27 the Second of	W L W W W W Srs. Connoy Rash ashad L4 by G by Raymore. 3 by Raymore. Points NC 3-01 W-L W W W W	75 54 68 86 77 secticut had McCant ecorge L mond F y Jawac ond Fel vs. UNC 108 109 98	64 86 65 83 70 Cants, s, 1/18 ynch, elton, d Willia ton and to 2: 29 by	Greensboro Coliseum, NCAAe away, Gampel Pavilion, Storrs home, Smith Center home, Smith Center away, Hartford Civic Center 1/18/03; by McCants, 1/17/04 3/03 12/6/90 22/13/05 ms, 1/19/02 d Jackie Manuel, 2/13/05 y Caron Butler, 1/19/02; by Emeka Oka Site away, Newman Arena home, Smith Center		MD MD RW RW PW
12-6-90 3-21-98 1-19-02 1-18-03 1-17-04 2-13-05 UNC Bests v Points: 27 t 3FG: 4 by R Rebounds: 1 Assists: 10 Blocked Sho Steals: 5 by Most UConn CORNELL (UI) Date 1-3-91 12-1-91 1-4-93 CREIGHTON Date	W L W W W W St. Connoy Rashashad L4 by G by Raynots: 3 by Raymot Points NC 3-0: W-L W W W W (UNC 3	75 54 68 86 77 secticut and McCantieorge L mond Fel vs. UNC 108 109 98	64 86 65 83 70 Cants, 1, 1/18 elton, 1 Williaton and 64 66 60	Greensboro Coliseum, NCAAe away, Gampel Pavilion, Storrs home, Smith Center home, Smith Center away, Hartford Civic Center 1/18/03; by McCants, 1/17/04 3/03 12/6/90 2/13/05 ms, 1/19/02 d Jackie Manuel, 2/13/05 y Caron Butler, 1/19/02; by Emeka Oka Site away, Newman Arena home, Smith Center home, Smith Center		MD MD RW RW PW
12-6-90 3-21-98 1-19-02 1-18-03 1-17-04 2-13-05 UNC Bests v Points: 27 t 3FG: 4 by R Rebounds: 1 Assists: 10 Blocked Sho Steals: 5 by Most UConn CORNELL (U) Date 1-3-91 1-4-93 CREIGHTON Date 12-19-60	W L W W W W S. Connor by Rashad L4 by G by Ray ots: 3 b G Raymo Points W L W W W W W W W W W W W W W W W W W	75 54 68 86 77 secticut and McCant deorge L mond Fel y Jawac ond Fel vs. UNC 108 109 98 -0) NC	64 86 65 83 70 Cants, s, 1/18 yelelton, d William ton and ton and ton and ton and 64 64 66 60	Greensboro Coliseum, NCAAe away, Gampel Pavilion, Storrs home, Smith Center home, Smith Center away, Hartford Civic Center 1/18/03; by McCants, 1/17/04 3/03 12/6/90 2/13/05 ms, 1/19/02 d Jackie Manuel, 2/13/05 y Caron Butler, 1/19/02; by Emeka Oka Site away, Newman Arena home, Smith Center Site		MD MD RW RW PW
12-6-90 3-21-98 1-19-02 1-18-03 1-17-04 2-13-05 UNC Bests v Points: 27 t 3F6: 4 by R Rebounds: 1 Assists: 10 Blocked Sho Steals: 5 by Most UConn CORNELL (U) 0-12-19-1 1-4-93 CCREIGHTON Date 12-19-60 12-19-60 12-12-70	W L W W W W S. Connor by Rashad L4 by G by Ray More Points NC 3-0 W L W W W W W W W W W W W W W W W W W	75 54 68 86 77 secticut ad McCant deorge L mond Fel vs. UNC NC 108 109 98 -0) NC 72	64 86 65 83 70 Cants, s, 1/18 elton, d Willia ton and 64 66 60 CU 64	Greensboro Coliseum, NCAAe away, Gampel Pavilion, Storrs home, Smith Center home, Smith Center away, Hartford Civic Center 1/18/03; by McCants, 1/17/04 3/03 12/6/90 2/13/05 ms, 1/19/02 d Jackie Manuel, 2/13/05 y Caron Butler, 1/19/02; by Emeka Oka Site away, Newman Arena home, Smith Center home, Smith Center Site away, Omaha Civic Auditorium		MD MD RW RW RW 7//04 Coach DES DES DES DES
12-6-90 3-21-98 1-19-02 1-18-03 1-17-04 2-13-05 UNC Bests v Points: 27 the second of	W L W W W Ss. Connoy Rashashad 14 by G by Raynots: 3 by Raymore Points NC 3-07 W-L W W W W W W W W W W W W W W W W W W	75 54 68 86 77 secticut and McCantieorge L mond Fel vs. UNC 108 109 98 -0) NC 72 106 87	64 86 65 83 70 Cants, s, 1/18 ynch, id William ton and	Greensboro Coliseum, NCAAe away, Gampel Pavilion, Storrs home, Smith Center home, Smith Center away, Hartford Civic Center 1/18/03; by McCants, 1/17/04 3/03 12/6/90 2/13/05 ms, 1/19/02 d Jackie Manuel, 2/13/05 y Caron Butler, 1/19/02; by Emeka Oka Site away, Newman Arena home, Smith Center home, Smith Center Site away, Omaha Civic Auditorium Charlotte Coliseum		MD MD RW RW RW PW
12-6-90 3-21-98 1-19-02 1-18-03 1-17-04 2-13-05 UNC Bests v Points: 27 the Second of	W L W W W S. Connoy Rashad L4 by G by Raymore Points NC 3-01 W-L W W W W W W W W W W W W W W W W W W	75 54 68 86 77 secticut and McCanni ecorge L mond Fel y Jawac ond Fel vs. UNC 108 109 98 -0) NC 72 106 87	64 86 65 83 70 Cants, s, 1/18 elton, d Williatton and 64 66 60 CU 64 86 73	Greensboro Coliseum, NCAAe away, Gampel Pavilion, Storrs home, Smith Center home, Smith Center away, Hartford Civic Center 1/18/03; by McCants, 1/17/04 3/03 12/6/90 2/13/05 ms, 1/19/02 d Jackie Manuel, 2/13/05 y Caron Butler, 1/19/02; by Emeka Oka Site away, Newman Arena home, Smith Center home, Smith Center Site away, Omaha Civic Auditorium Charlotte Coliseum Greensboro Coliseum, NCAAmw		MD MD RW RW RW PW
12-6-90 3-21-98 1-19-02 1-18-03 1-17-04 2-13-05 UNC Bests v Points: 27 th 3FG: 4 by R Rebounds: 1 Assists: 10 Blocked Sho Steals: 5 by Most UConn CORNELL (UI) Date 1-3-91 1-4-93 CREIGHTON Date 12-19-60 12-12-70 3-18-12 DARTMOUTH Date	W L W W W S. Connor by Rashad 14 by G by Ray by Ray by Ray of Raymor Points W—L W W W W W W W W W W W W W W W W W W	75 54 68 86 77 secticut ad McCant deorge L mond Fel y Jawac ond Fel vs. UNC 108 109 98 -0) NC 72 106 87 6-1) NC	64 86 65 83 70 Cants, s, 1/18 yelcton, d William ton and 64 66 60 CU 64 86 73	Greensboro Coliseum, NCAAe away, Gampel Pavilion, Storrs home, Smith Center home, Smith Center away, Hartford Civic Center 1/18/03; by McCants, 1/17/04 3/03 12/6/90 2/13/05 ms, 1/19/02 d Jackie Manuel, 2/13/05 y Caron Butler, 1/19/02; by Emeka Oka Site away, Newman Arena home, Smith Center home, Smith Center Site away, Omaha Civic Auditorium Charlotte Coliseum Greensboro Coliseum, NCAAmw		MD MD RW RW RW PW
12-6-90 3-21-98 1-19-02 1-18-03 1-17-04 2-13-05 UNC Bests v Points: 27 t 3FG: 4 by R Rebounds: 1 Assists: 10 Blocked Sho Steals: 5 by Most UConn CORNELL (U) Date 1-3-91 1-4-93 CREIGHTON Date 12-19-60 12-12-70 3-18-12 DARTMOUTH Date 3-22-41	W L W W W S. Connor by Rashad 14 by G by Raymore Points NC 3-0 W-L W W W W W W W W W W W W W W W W W W	75 54 68 86 77 secticut ad McCant deorge L mond Fel vs. UNC NC 108 109 98 -0) NC 72 106 87 6-1) NC 59	64 86 65 83 70 Cants, s, 1/18 9, s, 1/18 6elton, d Willia ton and 64 66 60 CU 64 64 66 60	Greensboro Coliseum, NCAAe away, Gampel Pavilion, Storrs home, Smith Center home, Smith Center away, Hartford Civic Center 1/18/03; by McCants, 1/17/04 3/03 12/6/90 2/13/05 ms, 1/19/02 d Jackie Manuel, 2/13/05 y Caron Butler, 1/19/02; by Emeka Oka Site away, Newman Arena home, Smith Center home, Smith Center Site away, Omaha Civic Auditorium Charlotte Coliseum Greensboro Coliseum, NCAAmw		MD MD RW RW RW PW
12-6-90 3-21-98 1-19-02 1-18-03 1-17-04 2-13-05 UNC Bests v Points: 27 t 3FG: 4 by R Rebounds: 1 Assists: 10 Blocked Sho Steals: 5 by Most UConn CORNELL (U) Date 12-19-11 1-4-93 CREIGHTON Date 12-19-60 12-12-70 3-18-12 DARTMOUTH Date 3-22-41 12-21-56	W L W W W W Srs. Connoy Rash ashad L4 by G by Ray ots: 3 by Raymor Points NC 3-07 W-L W W W W W W W W W W W W W W W W W W	75 54 68 86 77 lecticut lad McCant mond F y Jawac ond Fel vs. UNC 108 109 98 -0) NC 106 87 6-1) NC 59 89	64 86 65 83 70 Cants, s, 1/18 yynch, , elton, d Willia ton and 64 66 60 CU 64 86 73	Greensboro Coliseum, NCAAe away, Gampel Pavilion, Storrs home, Smith Center home, Smith Center away, Hartford Civic Center 1/18/03; by McCants, 1/17/04 3/03 12/6/90 2/13/05 ms, 1/19/02 d Jackie Manuel, 2/13/05 y Caron Butler, 1/19/02; by Emeka Oka Site away, Newman Arena home, Smith Center home, Smith Center Site away, Omaha Civic Auditorium Charlotte Coliseum Greensboro Coliseum, NCAAmw Site Madison, Wis., NCAAe Boston Garden		MD MD RW RW RW PW
12-6-90 3-21-98 1-19-02 1-18-03 1-17-04 2-13-05 UNC Bests v Points: 27 b 3FG: 4 by R Rebounds: 1 Assists: 10 Blocked Sho Steals: 5 by Most UConn CORNELL (U) Date 1-3-91 12-1-91 12-1-960 12-12-70 3-18-12 DARTMOUTH Date 3-22-41 12-21-56 12-5-72	W L W W W W Srs. Connoy Rash ashad L4 by G by Ray ots: 3 by Raymor Points NC 3-07 W-L W W W W W W W W W W W W W W W W W W	75 54 68 86 77 secticut and McCantieorge L mond Fel y Jawacond Fel vs. UNC 108 109 98 -0) NC 72 106 87 6-1) NC 59 89 128	64 86 65 83 70 Cants, 19 Willia 19 Willia 19 CU 64 66 60 60 61 86	Greensboro Coliseum, NCAAe away, Gampel Pavilion, Storrs home, Smith Center home, Smith Center away, Hartford Civic Center 1/18/03; by McCants, 1/17/04 3/03 12/6/90 2/13/05 ms, 1/19/02 id Jackie Manuel, 2/13/05 y Caron Butler, 1/19/02; by Emeka Oka Site away, Newman Arena home, Smith Center home, Smith Center Site away, Omaha Civic Auditorium Charlotte Coliseum Greensboro Coliseum, NCAAmw Site Madison, Wis., NCAAe Boston Garden Greensboro Coliseum		7/04 Coach DES DES Coach FM DES RW Coach FM DES BL FM DES
12-6-90 3-21-98 1-19-02 1-18-03 1-17-04 2-13-05 UNC Bests v Points: 27 the state of the state o	W L W W W W Srs. Connoy Rash ashad L4 by G by Ray ots: 3 by Raymor Points W-L W W W W W W W W W W W W W W W W W W	75 54 68 86 77 lecticut lad McCant mond F y Jawac ond Fel vs. UNC 108 109 98 -0) NC 106 87 6-1) NC 59 89	64 86 65 83 70 Cants, s, 1/18 yynch, , elton, d Willia ton and 64 66 60 CU 64 86 73	Greensboro Coliseum, NCAAe away, Gampel Pavilion, Storrs home, Smith Center home, Smith Center away, Hartford Civic Center 1/18/03; by McCants, 1/17/04 3/03 12/6/90 2/13/05 ms, 1/19/02 d Jackie Manuel, 2/13/05 y Caron Butler, 1/19/02; by Emeka Oka Site away, Newman Arena home, Smith Center home, Smith Center Site away, Omaha Civic Auditorium Charlotte Coliseum Greensboro Coliseum, NCAAmw Site Madison, Wis., NCAAe Boston Garden		MD MD RW RW RW PW
3FG: 4 by R Rebounds: 1 Assists: 10 Blocked Sho Steals: 5 by	W L W W W St. Connor by Rashad L4 by Raybots: 3 by Raymor Points NC 3-07 W-L W W W W W W W W W W W W W W W W W W	75 54 68 86 77 secticut and McCanni ecorge L mond Fel y Jawaco ond Fel vs. UNC 108 109 98 -0) NC 72 106 87 6-1) NC 59 89 128 86	64 86 65 83 70 Cants, s, 1/18 elton, d William ton and 64 66 60 CU 64 86 67	Greensboro Coliseum, NCAAe away, Gampel Pavilion, Storrs home, Smith Center home, Smith Center away, Hartford Civic Center 1/18/03; by McCants, 1/17/04 3/03 12/6/90 2/13/05 ms, 1/19/02 d Jackie Manuel, 2/13/05 y Caron Butler, 1/19/02; by Emeka Oka Site away, Newman Arena home, Smith Center home, Smith Center Site away, Omaha Civic Auditorium Charlotte Coliseum Greensboro Coliseum, NCAAmw Site Madison, Wis., NCAAe Boston Garden Greensboro Coliseum Rochester, War Mem., Kodak Classic		MD MD RW RW RW PW

DAVIDSON	(UNC 67	'-11)				
Date	W-L	NC	DC	Site	Rank	Coach
2-7-11	W	27	25	home, Bynum Gym	_	NC
2-3-13	W	42	8	home, Bynum Gym	_	NC
2-16-16	W	20	14	Statesville	_	CD
2-25-16	W	31	21	home, Bynum Gym	_	CD
2-2-17	L	31	36	home, Bynum Gym	_	HP
2-28-18	W	28	22	home, Bynum Gym	_	HP
3-1-19	W	40	12	away, Alumni Gym	_	none
1-16-20	L	20	31	away, Alumni Gym	_	FB
1-29-20	W	23	22	home, Bynum Gym	_	FB
2-18-21	W	37	20	home, Bynum Gym	_	FB
1-19-24 1-17-25	W	37 44	27 13	Charlotte, City Auditorium	_	NS MM
2-23-26	W	53	18	home, Indoor Athletic Court home, Indoor Athletic Court	_	HS
1-12-29	W	34	21	Charlotte, Central High	_	JA
2-22-29	W	45	7	home, Indoor Athletic Court	_	JA
1-11-30	Ľ	20	22	Charlotte, Central High	_	JA
2-24-30	W	19	10	home, Indoor Athletic Court	_	JA
1-10-31	L	17	18	Charlotte, Armory Auditorium	_	JA
2-12-31	L	28	30	home, Indoor Athletic Court	_	JA
1-9-32	W	45	29	Charlotte, Central High	_	JA
2-11-32	W	32	28	home, Indoor Athletic Court	_	GS
1-7-33	W	56	18	Charlotte, Central High	_	GS
2-16-33	W	39	26	home, Indoor Athletic Court	_	GS
1-6-34	W	38	23	Charlotte, Central High	_	GS
2-13-34	W	39	25	home, Indoor Athletic Court	_	GS
1-5-35	W	36	26	Charlotte, Central High	_	GS
2-13-35	W	38	26	home, Indoor Athletic Court	_	GS
1-4-36	W	45	27	Charlotte, Central High	_	WS
2-29-36	W (at)	31 33	16 35	home, Indoor Athletic Court	_	WS WS
1-9-37 2-2-37	L (ot) W	34	20	Charlotte, Central High home, Indoor Athletic Court	_	WS
1-8-38	W	37	35	Charlotte, Armory Auditorium	_	WS
2-9-38	W	41	30	home, Indoor Athletic Court		WS
1-7-39	Ë	39	46	Charlotte, Armory Auditorium	_	WS
2-7-39	W	35	28	home, Woollen Gym	_	WS
1-6-40	W	55	47	Charlotte, Armory Auditorium	_	BL
2-7-40	W	41	28	home, Woollen Gym	_	BL
2-4-41	W	38	30	home, Woollen Gym	_	BL
2-22-41	W	39	31	Winston-Salem	_	BL
12-13-41	W	37	22	Charlotte, Armory Auditorium	_	BL
2-3-42	W	45	38	home, Woollen Gym	_	BL
2-1-43	L	41	57	Charlotte, Central High	_	BL
2-12-43	W	50	27	home, Woollen Gym	_	BL
1-8-44	W	43	37	Charlotte, Armory Auditorium	_	BL
2-8-44	W	43 47	40 32	home, Woollen Gym	_	BL
1-10-45 2-7-45	W	89	32 20	Charlotte, Armory Auditorium home, Woollen Gym	_	BC BC
12-15-45		63	31	home, Woollen Gym	_	BC
1-15-46	W	58	30	away, Alumni Gym		BC
2-8-47	W	55	46	home, Woollen Gym	_	TS
2-18-47	W	46	38	Charlotte, Armory Auditorium	_	TS
1-30-48	W	50	42	home, Woollen Gym	_	TS
2-24-48	W	52	46	Charlotte, Armory Auditorium	_	TS
1-28-49	L	37	47	home, Woollen Gym	_	TS
2-22-49	W	53	52	Charlotte, Armory Auditorium	_	TS
1-7-50	W	63	53	away, Johnston Gym	_	TS
1-28-50	W	67	54	home, Woollen Gym	_	TS
12-9-50	W	72	69	away, Johnston Gym	_	TS
1-13-51	W	56	53	home, Woollen Gym	_	TS
1-14-52	W	78	77	home, Woollen Gym	_	TS
2-18-52	L (ot)	71	76	away, Johnston Gym	_	TS
1-13-53	W	71	60	home, Woollen Gym	_	FM
1-30-53	W	73	52	away, Johnston Gym	_	FM
1-11-54	W	70	54	away, Johnston Gym	_	FM
2-16-54	W	89	69	home, Woollen Gym	4/0	DES
3-16-68 3-15-69	W	70 87	66 85	Raleigh, Reynolds, NCAAe College Park, Cole FH, NCAAe	4/8 4/5	DES DES
11-20-01	L VV	54	58	home, Smith Center		MD
1-8-03	W	79	64	home, Smith Center	_	MD
11-24-03	W	91	68	away, Charlotte Coliseum	9/-	RW
1-3-06	W	82	58	home, Smith Center	9/- 25/-	RW
11-14-07	W	72	68	away, Bobcats Arena, Charlotte	1/-	RW
12-21-13		97	85	home, Smith Center	14/-	RW
11-22-14		90	72	away, TWC Arena, Charlotte	6/-	RW
12-6-15	W	98	65	home, Smith Center	9/-	RW
12-7-16	W	83	74	home, Smith Center	7/-	RW
12-1-17	W	85	75	away, Spectrum Center	13/-	RW
12-29-18	W	82	60	home, Smith Center	14/-	RW

UNC at home— 38-4 (6-1 Smith Center, 11-1 Carmichael Auditoroium, 15-1 Woollen Gymnasium, 6-1 Bynum Gymnasium); UNC vs. Davidson at Bobcast Arena/TWC Arena/ Spectrum Center— 3-0; UNC vs. Davidson in Charlotte— 13-1

UNC Bests			0/1/				2-6-43	L	39	51	home, Woollen Gym	_	BL
				5/69 in College Park, Md.^			2-26-43	L	24	43	away, Duke Indoor Stadium	_	BL
3FG: 7 by .					/17:/	011-44-	1-18-44 2-5-44	W	37	33	away, Duke Indoor Stadium	_	BL
				16/68 in Raleigh^; by Luke Maye, 12/1	/1 / In (Unariotte	2-5-44	L W	40 39	41 30	home, Woollen Gym	_	BL BL
				12/24/03 in Charlotte erry, 1/3/06; by J.P. Tokoto, 12/21/13			2-10-44	L	27	43	away, Duke Indoor Stadium Raleigh, Mem. Auditorium, SoCon		BL
Steals: 5 b							1-20-45	Ĺ	41	50	home, Woollen Gym	_	BC
Otouloi o k), J.I. I	onoto,	12/21/1				2-14-45	W	50	38	away, Duke Indoor Stadium	_	BC
DAYTON (U	NC 1-2)						2-24-45	W	49	38	Raleigh, Mem. Auditorium, SoCon	_	ВС
Date	W-L	NC	UD	Site	Rank	Coach	1-9-46	L (ot)	46	51	home, Woollen Gym	_	BC
3-24-67	L	62	76	Louisville, Freedom Hall, NCAA FF	4/-	DES	2-16-46	W	54	44	away, Duke Indoor Stadium	_	BC
12-31-06	W	81	51	home, Smith Center	2/-	RW	2-11-47	W	49	28	home, Woollen Gym	_	TS
4-1-10	L	68	79	New York, MSG, NIT	_	RW	2-28-47	W	57	47	away, Duke Indoor Stadium	_	TS
							2-7-48	W	48	42	home, Woollen Gym	_	TS
DEPAUL (U							2-27-48	L	45	56	away, Duke Indoor Stadium	_	TS
Date	W–L	NC	DU	Site		Coach	2-5-49	W	64	34	home, Woollen Gym	_	TS
12-21-46		53	60	away		TS	2-25-49	W	64	40	away, Duke Indoor Stadium	_	TS
1-5-89 12-16-89	W	87 70	67 51	away, Horizon Center home, Smith Center	6/-	DES DES	12-29-49 2-17-50	W	59 58	52 55	Raleigh, Reynolds, Dixie Classic	_	TS TS
12-10-89		90	75	Orlando Arena, Red Lobster Classic	— 7/-	DES	2-17-50	W	64	46	home, Woollen Gym away, Duke Indoor Stadium		TS
3-18-03	W	83	72	home, Smith Center, NIT	_	MD	12-29-50	Ľ	63	71	Raleigh, Reynolds, Dixie Classic		TS
3 10 03	**	00	, _	nome, omiti ochter, ivii		IVID	2-2-51	W	71	68	home, Woollen Gym	_	TS
DETROIT M	ERCY (U	NC 3-0	0)				2-23-51	Ľ	72	84	away, Duke Indoor Stadium	_	TS
Date	W-L	NC	UDM	Site	Rank	Coach	12-5-51	L	59	77	away, Duke Indoor Stadium	_	TS
2-4-76	W	91	76	away, UD Memorial Building	4/-	DES	2-2-52	L	66	73	home, Woollen Gym	_	TS
12-4-78	W	93	76	home, Carmichael	14/-	DES	2-29-52	L	64	94	away, Duke Indoor Stadium	_	TS
12-15-79	W	90	72	home, Carmichael	8/-	DES	2-6-53	L	89	95	home, Woollen Gym	_	FM
							2-27-53	L	58	83	away, Duke Indoor Stadium	_	FM
DRAKE (UN	-						2-4-54	L	47	63	away, Duke Indoor Stadium	-/8	FM
Date	W_L	NC	DU	Site		Coach	2-20-54	L	63	67	home, Woollen Gym	-/14	FM
3-22-69	L	84	104	Louisville, Freedom Hall, NCAA FF	4/11	DES	12-29-54	W	65	52	Raleigh, Reynolds, Dixie Classic	-/18	FM
DUIVE (UNC	141 11	4)					2-4-55	L L	68 74	91 96	home, Woollen Gym	_	FM FM
DUKE (UNC Date	W-L	NC	DU	Site	Rank	Coach	2-25-55 12-30-55	W	74	64	away, Duke Indoor Stadium Raleigh, Reynolds, Dixie Classic	— 4/8	FM
1-24-20	W	36	25	away, Angier B. Duke Gymnasium	—	FB	2-4-56	Ľ	59	64	away, Duke Indoor Stadium	9/10	
3-1-20	Ë	18	19	home, Bynum Gym	_	FB	2-24-56	W	73	65	home, Woollen Gym	9/11	
1-26-21	Ĺ	22	25	away, Angier B. Duke Gymnasium	_	FB	12-28-56		87	71	Raleigh, Reynolds, Dixie Classic	2/9	FM
2-23-21	W	41	19	home, Bynum Gym	_	FB	2-9-57	W	75	73	home, Woollen Gym	1/-	FM
3-5-21	W	55	18	Raleigh, Raleigh Auditorium	_	FB	3-1-57	W	86	72	away, Duke Indoor Stadium	1/-	FM
2-4-22	W	38	22	home, Bynum Gym	_	none	12-27-57	W	76	62	Raleigh, Reynolds, Dixie Classic	4/-	FM
3-7-22	W	29	23	away, Angier B. Duke Gymnasium	_	none	2-8-58	L	75	91	home, Woollen Gym	7/13	FM
2-3-23	W	20	19	away, Angier B. Duke Gymnasium	_	none	2-28-58	L	46	59	away, Duke Indoor Stadium	9/6	FM
2-17-23	W	36	22	home, Bynum Gym	_	none	2-6-59	W	89	80	away, Duke Indoor Stadium	2/-	FM
1-31-24	W	31	20	home, Indoor Athletic Court	_	NS	2-28-59	W	72	62	home, Woollen Gym	3/-	FM
2-19-24	W	23	20	away, Alumni Memorial Gymnasium	_	NS	3-6-59	W	74	71	Raleigh, Reynolds, ACC	5/-	FM
1-24-25	W	25 34	21 18	away, Alumni Memorial Gymnasium	_	MM	12-29-59	W	75	53 57	Raleigh, Reynolds, Dixie Classic home, Woollen Gym	-/18	FM
2-14-25 1-13-26	W	38	20	home, Indoor Athletic Court home, Indoor Athletic Court	_	MM HS	2-13-60 2-27-60	W	84 75	50	away, Duke Indoor Stadium	13/-	FM FM
2-20-26	W	44	21	away, Alumni Memorial Gymnasium		HS	3-4-60	L	69	71	Raleigh, Reynolds, ACC	16/-	FM
1-31-27	W	40	33	away, Alumni Memorial Gymnasium		JA	12-31-60		76	71	Raleigh, Reynolds, Dixie Classic		
2-22-27	W	37	21	home, Indoor Athletic Court	_	JA	2-4-61	Ľ	77	81	away, Duke Indoor Stadium	5/4	FM
2-4-28	W	27	23	home, Indoor Athletic Court	_	JA	2-25-61		69	66	home, Woollen Gym	7/6	FM
2-11-28	W	32	23	away, Alumni Memorial Gymnasium	_	JA	2-3-62	Ĺ	57	79	away, Duke Indoor Stadium	-/6	DES
2-2-29	L	20	36	away, Alumni Memorial Gymnasium	_	JA	2-24-62	L	74	82	home, Woollen Gym	-/8	DES
2-16-29	W	27	24	home, Indoor Athletic Court	_	JA	2-2-63	L	69	77	home, Woollen Gym	-/3	DES
3-2-29	L	17	34	Atlanta, Municipal Auditorium, SoCon	_	JA	2-23-63	L	93	106	away, Duke Indoor Stadium	-/2	DES
2-1-30	L	14	35	home, Indoor Athletic Court	_	JA	1-11-64	L	64	84	away, Duke Indoor Stadium	-/9	DES
2-15-30	L	36	37	away, Card Gym	_	JA	2-29-64	L	69	104	home, Woollen Gym	-/4	DES
1-31-31	L	18	30	away, Card Gym	_	JA	3-6-64	L	49	65	Raleigh, Reynolds, ACC	-/4	DES
2-14-31 1-30-32	L W	23 37	34 20	home, Indoor Athletic Court home, Indoor Athletic Court	_	JA GS	1-9-65 2-27-65	W	65 71	62 66	away, Duke Indoor Stadium home, Woollen Gym	-/8 -/5	DES DES
2-13-32	L	18	24	away, Card Gym	_	GS	1-8-66	L	77	88	home, Carmichael	-/3 -/1	DES
1-31-33	Ĺ	32	36	away, Card Gym	_	GS	2-26-66	Ĺ	63	77	away, Duke Indoor Stadium	-/2	DES
2-11-33	Ĺ	24	31	home, Indoor Athletic Court	_	GS	3-4-66	Ĺ	20	21	Raleigh, Reynolds, ACC	-/2	DES
2-3-34	W	25	21	home, Indoor Athletic Court	_	GS	1-7-67	W	59	56	away, Duke Indoor Stadium	3/-	DES
2-16-34	W	30	25	away, Card Gym	_	GS	3-4-67	W	92	79	home, Carmichael	3/-	DES
3-2-34	L	18	22	Raleigh, Mem. Auditorium, SoCon	_	GS	3-11-67	W	82	73	Greensboro Coliseum, ACC	4/-	DES
2-6-35	L	27	33	away, Card Gym	_	GS	1-6-68	W	75	72	home, Carmichael	3/-	DES
2-16-35	W	24	20	home, Indoor Athletic Court	_	GS	3-2-68	L (3ot)	86	87	away, Duke Indoor Stadium	3/10	DES
2-6-36	L (ot)	34	36	home, Indoor Athletic Court	_	WS	1-4-69	W	94	70	home, Carmichael	4/-	DES
2-21-36	W	30	28	away, Card Gym	_	WS	3-1-69	L	81	87	away, Duke Indoor Stadium	2/-	DES
2-12-37	W	41	35	home, Indoor Athletic Court	_	WS	3-8-69	W	85	74	Charlotte Coliseum, ACC	4/-	DES
2-25-37 3-4-37	W	37 34	32 30	away, Card Gym	_	WS WS	1-10-70 2-28-70	W	86 83	78 91	home, Carmichael	4/19 19/-	DES DES
3-4-37 2-12-38	W	34 34	30 24	Raleigh, Mem. Auditorium, SoCon home, Indoor Athletic Court	_	WS WS	12-19-70	L W	83 83	91 81	away, Duke Indoor Stadium Greensboro, Big Four	19/- 20/-	DES
2-12-38	L VV	33	39	away, Card Gym		WS WS	12-19-70	W	os 79	74	home, Carmichael	20/-	DES
2-23-38	W	37	32	home, Woollen Gym	_	WS	3-6-71	L	83	92	away, Duke Indoor Stadium	12/-	DES
2-10-33	Ľ	38	41	away, Card Gym	_	WS	3-25-71	W	73	67	New York, MSG, NIT	13/-	DES
2-10-40	Ĺ	44	50	home, Woollen Gym	_	BL	1-22-72	Ľ	74	76	away, Cameron Indoor Stadium	3/-	DES
2-23-40	W	31	27	away, Duke Indoor Stadium	_	BL	3-4-72	W	93	69	home, Carmichael	3/-	DES
3-2-40	W	39	23	Raleigh, Mem. Auditorium, SoCon	_	BL	3-10-72	W	63	48	Greensboro Coliseum, ACC	3/-	DES
2-7-41	W	51	33	home, Woollen Gym	_	BL	12-15-72	W	91	86	Greensboro Coliseum, Big Four	11/-	DES
2-20-41	L	33	35	away, Duke Indoor Stadium	_	BL	1-20-73	W	82	71	home, Carmichael	4/-	DES
2-27-41	L	37	38	Raleigh, Mem. Auditorium, SoCon	_	BL	3-3-73	W	72	70	away, Cameron Indoor Stadium	7/-	DES
2-7-42	L	40	52	home, Woollen Gym	_	BL	1-5-74	W	84	75	Greensboro Coliseum, Big Four	4/-	DES
2-27-42	L (ot)	40	41	away, Duke Indoor Stadium	_	BL	1-19-74	W	73	71	away, Cameron Indoor Stadium	5/-	DES
						2	80						

3-2-74	W (ot)	96	92	home, Carmichael	4/-	DES
1-3-75	L (ot)	96	99	Greensboro Coliseum, Big Four	8/-	DES
2-12-75	W	78	70	home, Carmichael	11/-	DES
3-1-75	W	74	70	away, Cameron Indoor Stadium	14/-	DES
1-3-76	W	77	74	Greensboro Coliseum, Big Four	3/-	DES
1-17-76	W	89	87	away, Cameron Indoor Stadium	7/-	DES
2-28-76	W	91	71	home, Carmichael	4/-	DES
	W	77	68		5/-	
1-15-77				home, Carmichael		DES
2-26-77	W	84	71	away, Cameron Indoor Stadium	9/-	DES
12-2-77	W	79	66	Greensboro Coliseum, Big Four	2/-	DES
1-14-78	L	84	92	away, Cameron Indoor Stadium	2/-	DES
2-25-78	W	87	83	home, Carmichael	8/13	DES
12-2-78	L	68	78	Greensboro Coliseum, Big Four	14/1	DES
1-13-79	W	74	68	home, Carmichael	3/7	DES
2-24-79	Ĺ	40	47	away, Cameron Indoor Stadium	4/6	DES
3-3-79	W	71	63	Greensboro Coliseum, ACC	7/5	DES
12-1-79	L	74	86	Greensboro, Big Four	6/3	DES
				, 0		
1-12-80	W	82	67	away, Cameron Indoor Stadium	15/1	DES
2-23-80	W	96	71	home, Carmichael	8/17	DES
2-29-80	L	61	75	· ·	10/-	DES
				Greensboro Coliseum, ACC		
12-5-80	W	78	76	Greensboro Coliseum, Big Four	10/-	DES
1-17-81	W	80	65	home, Carmichael	17/-	DES
2-28-81	L (ot)	65	66	away, Cameron Indoor Stadium	11/-	DES
1-16-82	W	73	63	away, Cameron Indoor Stadium	1/-	DES
2-27-82	W	84	66		2/-	DES
				home, Carmichael		
1-22-83	W	103	82	home, Carmichael	3/-	DES
3-5-83	W	105	81	away, Cameron Indoor Stadium	8/-	DES
1-21-84	W	78	73	away, Cameron Indoor Stadium	1/-	DES
3-3-84	W (2ot)	96	83	home, Carmichael	1/15	DES
3-10-84	L	75	77	· ·	1/16	DES
				Greensboro Coliseum, ACC		
1-19-85	L	77	93	home, Carmichael	6/2	DES
3-2-85	W	78	68	away, Cameron Indoor Stadium	8/5	DES
1-18-86	W	95	92	home, Smith Center	1/3	DES
3-2-86	L	74	82	away, Cameron Indoor Stadium	3/1	DES
1-10-87	W	85	77		3/17	DES
				away, Cameron Indoor Stadium		
2-26-87	W	77	71	home, Smith Center	2/17	DES
1-21-88	L	69	70	home, Smith Center	2/9	DES
3-6-88	L	81	96	away, Cameron Indoor Stadium	6/9	DES
3-13-88	L	61	65	Greensboro Coliseum, ACC	9/8	DES
	W			· ·		
1-18-89		91	71	away, Cameron Indoor Stadium	13/1	DES
3-5-89	L	86	88	home, Smith Center	5/9	DES
3-12-89	W	77	74	Atlanta, Omni, ACC	9/7	DES
1-17-90	W	79	60	home, Smith Center	-/8	DES
3-4-90	W	87	75	away, Cameron Indoor Stadium	-/5	DES
1-19-91	Ë	60	74		5/12	DES
				away, Cameron Indoor Stadium		
3-3-91	L	77	83	home, Smith Center	4/8	DES
3-10-91	W	96	74	Charlotte Coliseum, ACC	7/6	DES
				,		
2-5-92	W	75	73	home, Smith Center	9/1	DES
3-8-92	L	77	89	away, Cameron Indoor Stadium	16/1	DES
3-15-92	L	74	94	Charlotte Coliseum, ACC	20/1	DES
2-3-93	L	67	81	away, Cameron Indoor Stadium	6/5	DES
3-7-93	W	83	69	home, Smith Center	1/6	DES
2-3-94	W	89	78		2/1	
				home, Smith Center		DES
3-5-94	W	87	77	away, Cameron Indoor Stadium	5/2	DES
2-2-95	W (2ot)	102	100	away, Cameron Indoor Stadium	2/-	DES
3-4-95	W	99	86	home, Smith Center	2/-	DES
1-31-96	W	73	72	home, Smith Center	8/-	DES
3-3-96	W	84	78	away, Cameron Indoor Stadium	19/-	DES
1-29-97	L	73	80	away, Cameron Indoor Stadium	19/12	DES
3-2-97	W	91	85	home, Smith Center	8/7	DES
2-5-98	W	97	73	home, Smith Center	2/1	BG
2-28-98	L	75	77	away, Cameron Indoor Stadium	3/1	BG
3-8-98	W	83	68	Greensboro Coliseum, ACC	4/1	BG
1-27-99	Ë	77	89	away, Cameron Indoor Stadium	10/2	BG
				J.		
2-27-99	L	61	81	home, Smith Center	14/1	BG
3-7-99	L	73	96	Charlotte Coliseum, ACC	15/1	BG
				,		
2-3-00	L (ot)	86	90	home, Smith Center	-/3	BG
3-4-00	L	76	90	away, Cameron Indoor Stadium	-/4	BG
2-1-01	W	85	83	away, Cameron Indoor Stadium	4/2	MD
				J.		
3-4-01	L	81	95	home, Smith Center	4/2	MD
3-11-01	L	53	79	Atlanta, Georgia Dome, ACC	6/3	MD
1-31-02	L	58	87	home, Smith Center	-/1	MD
3-3-02	L	68	93	away, Cameron Indoor Stadium	-/3	MD
3-8-02	L	48	60	Charlotte Coliseum, ACC	-/3	MD
				,		
2-5-03	L	74	83	away, Cameron Indoor Stadium	-/9	MD
3-9-03	W	82	79	home, Smith Center	-/10	MD
3-15-03	L	63	75	Greensboro Coliseum, ACC	-/12	MD
2-5-04	L (ot)	81	83	home, Smith Center	17/1	RW
3-6-04	L	65	70	away, Cameron Indoor Stadium	14/3	RW
2-9-05	L	70	71	away, Cameron Indoor Stadium	2/7	RW
3-6-05	W	75	73	home, Smith Center	2/6	RW
2-7-06	L	83	87	home, Smith Center	23/2	RW
3-4-06	W	83	76	away, Cameron Indoor Stadium	13/1	RW
2-7-07	W	79	73	away, Cameron Indoor Stadium	5/16	RW
				J.		
3-3-07	W	86	72	home, Smith Center	8/14	RW
2-6-08	L	78	89	home, Smith Center	3/2	RW
				:		

W W W L L W L L (ot) L W L W L W L W W W W W W W	76 101 79 54 50 73 81 58 84 88 86 53 74 81 90 77 73 76 78 90 83 82 64 74 88	68 87 71 64 82 79 67 75 85 70 73 69 66 93 92 84 74 72 86 83 93 78 74 69 72	away, Cameron Indoor Stadium away, Cameron Indoor Stadium home, Smith Center home, Smith Center away, Cameron Indoor Stadium away, Cameron Indoor Stadium home, Smith Center Greensboro Coliseum, ACC home, Smith Center away, Cameron Indoor Stadium away, Cameron Indoor Stadium home, Smith Center away, Cameron Indoor Stadium home, Smith Center away, Cameron Indoor Stadium home, Smith Center away, Cameron Indoor Stadium home, Smith Center away, Cameron Indoor Stadium Barclays Center, Brooklyn, ACC away, Cameron Indoor Stadium Barclays Center, Brooklyn, ACC away, Cameron Indoor Stadium	1/6 3/6 2/7 -/8 -/4 20/5 13/4 6/5 5/10 6/4 -/2 -/3 -/5 14/4 15/4 15/4 15/2 8/17 8/18 5/17 6/14 21/9 9/5 12/5 8/17	RW RW RW RW RW RW RW RW RW RW RW RW RW R
Ĺ	64	74	away, Cameron Indoor Stadium	9/5	RW
W	79	70	· · · · · · · · · · · · · · · · · · ·	3/4	RW
L	73	74	Charlotte, Spectrum Center, ACC	3/5	RW
L (ot)	96	98	home, Smith Center	-/7	RW
L	76	89	away, Cameron Indoor Stadium	-/12	RW
W	91	87	away, Cameron Indoor Stadium	_	RW
W	91	73	home, Smith Center	_	RW
	W W L L W L L (ot) L W W L L (ot) L W W L L (ot) L W W W W W L L (ot) L W W W W W W W W W W W W W W W W W W	W 101 W 79 L 54 L 50 L 73 W 81 L 58 L 84 W 88 L 68 L 53 W 74 L 81 L (ot) 90 L 77 L 73 W 76 L 78 W 90 L 83 W 76 L 78 W 90 L 83 W 76 L 78 W 90 L 77 L 73 U 76 L 78 W 90 L 83 U 76 L 78 U 90 U 77 U 73 U 76 U 77 U 76 U 77 U 77 U 77 U 77 U 77	W 101 87 W 79 71 L 54 64 L 50 82 L 73 79 W 81 67 L 58 75 L 84 85 W 88 70 L 68 73 L 53 69 W 74 66 L 81 93 L 67 72 L 77 84 L 73 74 W 76 72 L 78 86 W 90 83 L 83 93 W 82 78 L 64 74 W 74 69 W 88 72 W 79 70 L 73 74 L (ot) 96 98 L 73 74 L (ot) 96 98 U 74 69 U 88 72 U 79 70 U 73 74 U 76 98 U 87 88	W 101 87 away, Cameron Indoor Stadium W 79 71 home, Smith Center L 54 64 home, Smith Center L 50 82 away, Cameron Indoor Stadium W 81 67 home, Smith Center L 58 75 Greensboro Coliseum, ACC L 84 85 home, Smith Center W 88 70 away, Cameron Indoor Stadium L 68 73 away, Cameron Indoor Stadium L 68 73 away, Cameron Indoor Stadium L 53 69 home, Smith Center W 74 66 home, Smith Center L 81 93 away, Cameron Indoor Stadium L 60t) 90 92 away, Cameron Indoor Stadium L 77 84 home, Smith Center L 73 74 home, Smith Center W 76 72 away, Cameron Indoor Stadium A w 90 83 home, Smith Center L 83 93 Barclays Center, Brooklyn, ACC W 82 78 home, Smith Center L 64 74 away, Cameron Indoor Stadium W 74 69 Barclays Center, Brooklyn, ACC W 88 72 away, Cameron Indoor Stadium W 79 70 home, Smith Center L 73 74 Charlotte, Spectrum Center, ACC L (ot) 96 98 home, Smith Center L 76 89 away, Cameron Indoor Stadium away, Cameron Indoor Stadium W 91 87 away, Cameron Indoor Stadium	W 101 87 away, Cameron Indoor Stadium 3/6 W 79 71 home, Smith Center 2/7 L 54 64 home, Smith Center -/8 L 50 82 away, Cameron Indoor Stadium -/4 L 73 79 away, Cameron Indoor Stadium 20/5 W 81 67 home, Smith Center 13/4 L 58 75 Greensboro Coliseum, ACC 6/5 L 84 85 home, Smith Center 5/10 W 88 70 away, Cameron Indoor Stadium 6/4 L 68 73 away, Cameron Indoor Stadium -/2 L 53 69 home, Smith Center -/5 L 81 93 away, Cameron Indoor Stadium 14/4 L (ot) 90 92 away, Cameron Indoor Stadium 15/4 L 73 74 home, Smith Center 5/20 W 76 72

(individual series highs may be found on pages 128, 131 and 133) UNC at home—65-37 (20-16 at Smith Center, 18-2 at Carmichael Auditorium, 13-14 at Woollen Gymnasium, 11-4 at Indoor Athletic Court, 3-1 at Bynum Gymnasium); UNC on the road- 49-55 (38-46 at Cameron Indoor Stadium/Duke Indoor Stadium, 3-7 at Card Gym, 5-1 at Alumni Memorial Gymnasium, 3-1 at Angier B. Duke Gymnasium, **Junc** at neutral sites—27-22 (12-7 in Raleigh, 10-8 in Greensboro, 2-4 in Charlotte, 2-1 in New York City, 1-2 in Atlanta); **Dean Smith vs. Duke—**59-35; **Bill Guthridge vs. Duke—**2-6; **Matt Doherty vs. Duke—**2-7; **Roy Williams vs. Duke—**18-22; **UNC in Overtime—**4-10; **UNC Largest Win—**37 (55-18, 1920-21); **UNC Largest Loss—**35 (69-104, 1963-64); **UNC** Most Points- 105 (1982-83)

DUQUESNE	(IINC 1	-U)				
Date	W-L	NC	DU	Site	Rank	Coach
3-13-69	W	79	78	College Park, Cole FH, NCAAe	4/9	DES
FACT CADO	I INIA /II	NC 4 O				
EAST CARO Date	W–L	NC 4-0	ECU	Site	Rank	Coach
1-6-53	W	79	66	away, Christenbury Gym	- Kalik	FM
3-18-93	W	85	65	Winston-Salem, LJVM, NCAAe	4/-	DES
12-15-12	W	93	87	home. Smith Center	21/-	RW
12-7-14	W	108	64	home, Smith Center	12/-	RW
FAOTERNIK	FNTUO	(IIII.				
EASTERN K Date	ENTUCE W-L	NC NC	EKU	Site	Rank	Coach
12-20-50	L	62	85	Pikeville, Ky.	Naiik	TS
3-15-07	W	86	65	Winston-Salem, LJVM, NCAAe	4/-	RW
0 10 07		00	00	Williaton Galein, Esvin, Northe	17	
EASTERN N	IICHIGA	N (UNC	1-0)			
Date	W-L	NC	EMU	Site	Rank	Coach
3-22-91	W	93	67	Meadowlands, NCAAe	4/-	DES
EAST TENN	FSSFF S	STATE (IINC 6-0	n		
Date	W-L	NC	ETSU	Site	Rank	Coach
12-1-70	W	109	79	home, Carmichael	_	DES
12-15-73	W	81	63	home, Carmichael	- /	DES
	V V	OI	00	nome, oanmenaer	5/-	DES
12-4-74	W	93	71	home, Carmichael	5/- 9/-	DES
12-4-74 12-20-75		93 104	71 67		9/- 4/-	
12-20-75 2-18-87	W W W	93 104 118	71 67 65	home, Carmichael away, Freedom Hall CC home, Smith Center	9/- 4/- 3/-	DES DES DES
12-20-75	W	93 104	71 67	home, Carmichael away, Freedom Hall CC	9/- 4/-	DES DES
12-20-75 2-18-87 12-8-12	W W W	93 104 118	71 67 65	home, Carmichael away, Freedom Hall CC home, Smith Center	9/- 4/- 3/-	DES DES DES
12-20-75 2-18-87	W W W	93 104 118	71 67 65	home, Carmichael away, Freedom Hall CC home, Smith Center	9/- 4/- 3/-	DES DES DES
12-20-75 2-18-87 12-8-12	W W W W	93 104 118 78	71 67 65 55	home, Carmichael away, Freedom Hall CC home, Smith Center home, Smith Center	9/- 4/- 3/- 20/-	DES DES DES RW
12-20-75 2-18-87 12-8-12 ELON (UNC Date	W W W W 20-4)	93 104 118 78	71 67 65 55 EC 5	home, Carmichael away, Freedom Hall CC home, Smith Center home, Smith Center	9/- 4/- 3/- 20/-	DES DES DES RW
12-20-75 2-18-87 12-8-12 ELON (UNC Date 1-9-12 2-5-13 3-1-13	W W W W W 20-4) W-L W	93 104 118 78 NC 36 41 19	71 67 65 55 EC 5 11 23	home, Carmichael away, Freedom Hall CC home, Smith Center home, Smith Center Site home, Bynum Gym home, Bynum Gym away, West Dormitorium	9/- 4/- 3/- 20/- Rank —	DES DES DES RW Coach NC NC NC
12-20-75 2-18-87 12-8-12 ELON (UNC Date 1-9-12 2-5-13 3-1-13 12-13-13	W W W W 20-4) W-L W W L L	93 104 118 78 NC 36 41 19 15	71 67 65 55 EC 5 11 23 21	home, Carmichael away, Freedom Hall CC home, Smith Center home, Smith Center Site home, Bynum Gym home, Bynum Gym away, West Dormitorium home, Bynum Gym	9/- 4/- 3/- 20/-	DES DES DES RW Coach NC NC NC
12-20-75 2-18-87 12-8-12 ELON (UNC Date 1-9-12 2-5-13 3-1-13 12-13-13 1-31-14	W W W W 20-4) W-L W W L L	93 104 118 78 NC 36 41 19 15 29	71 67 65 55 EC 5 11 23 21 16	home, Carmichael away, Freedom Hall CC home, Smith Center home, Smith Center Site home, Bynum Gym home, Bynum Gym away, West Dormitorium home, Bynum Gym away, West Dormitorium	9/- 4/- 3/- 20/- Rank — — —	DES DES DES RW
12-20-75 2-18-87 12-8-12 ELON (UNC Date 1-9-12 2-5-13 3-1-13 12-13-13 1-31-14 1-11-15	W W W W W W L L W W W	93 104 118 78 NC 36 41 19 15 29 15	71 67 65 55 EC 5 11 23 21 16 9	home, Carmichael away, Freedom Hall CC home, Smith Center home, Smith Center Site home, Bynum Gym home, Bynum Gym away, West Dormitorium home, Bynum Gym away, West Dormitorium home, Bynum Gym	9/- 4/- 3/- 20/- Rank — —	DES DES DES RW Coach NC NC NC NC NC
12-20-75 2-18-87 12-8-12 ELON (UNC Date 1-9-12 2-5-13 3-1-13 12-13-13 1-31-14 1-11-15 2-27-15	W W W W W L L W W L L	93 104 118 78 NC 36 41 19 15 29 15 15	71 67 65 55 55 11 23 21 16 9	home, Carmichael away, Freedom Hall CC home, Smith Center home, Smith Center Site home, Bynum Gym home, Bynum Gym away, West Dormitorium home, Bynum Gym away, West Dormitorium home, Bynum Gym away, West Dormitorium	9/- 4/- 3/- 20/- Rank 	DES DES DES RW Coach NC NC NC NC CD CD
12-20-75 2-18-87 12-8-12 ELON (UNC. Date 1-9-12 2-5-13 3-1-13 12-13-13 1-31-14 1-11-15 2-27-15 1-10-16	W W W W W W W W W W W W L L W W W L W W W L W W W L W W W L W	93 104 118 78 NC 36 41 19 15 29 15 15 31	71 67 65 55 55 11 23 21 16 9 19	home, Carmichael away, Freedom Hall CC home, Smith Center home, Smith Center Site home, Bynum Gym home, Bynum Gym away, West Dormitorium	9/- 4/- 3/- 20/- Rank — — — —	DES DES DES RW Coach NC NC NC NC CD CD
12-20-75 2-18-87 12-8-12 ELON (UNC Date 1-9-12 2-5-13 3-1-13 12-13-13 1-31-14 1-11-15 2-27-15 1-10-16 2-19-16	W W W W W W W W W W W L L W W W L W	93 104 118 78 NC 36 41 19 15 29 15 15 15 31	71 67 65 55 55 11 23 21 16 9 19 10 15	home, Carmichael away, Freedom Hall CC home, Smith Center home, Smith Center Site home, Bynum Gym home, Bynum Gym away, West Dormitorium	9/- 4/- 3/- 20/- Rank 	DES DES DES RW Coach NC NC NC NC CD CD CD CD CD
12-20-75 2-18-87 12-8-12 ELON (UNC. Date 1-9-12 2-5-13 3-1-13 12-13-13 1-31-14 1-11-15 2-27-15 1-10-16 2-19-16 2-11-18	W W W W W W L L W W W W W W W W W W W W	93 104 118 78 NC 36 41 19 15 29 15 15 31 19 29	71 67 65 55 55 11 23 21 16 9 19 10 15 25	home, Carmichael away, Freedom Hall CC home, Smith Center home, Smith Center Site home, Bynum Gym home, Bynum Gym away, West Dormitorium home, Bynum Gym	9/- 4/- 3/- 20/- Rank	DES DES DES RW Coach NC NC NC NC CD CD CD CD CD HP
12-20-75 2-18-87 12-8-12 ELON (UNC Date 1-9-12 2-5-13 3-1-13 12-13-13 1-31-14 1-11-15 2-27-15 1-10-16 2-19-16	W W W W W W W W W W W L L W W W L W	93 104 118 78 NC 36 41 19 15 29 15 15 15 31	71 67 65 55 55 11 23 21 16 9 19 10 15	home, Carmichael away, Freedom Hall CC home, Smith Center home, Smith Center Site home, Bynum Gym home, Bynum Gym away, West Dormitorium	9/- 4/- 3/- 20/- Rank 	DES DES DES RW Coach NC NC NC NC CD CD CD CD CD

2-17-73 2-16-74		9 10		79 85	New York, MSG Greensboro Coliseum	6/- 4/-	DES DES	12-3-51 2-9-52	W	100 68	57 53	away, Textile Hall home, Woollen Gym	_	TS TS
3-23-72		7		79	LA Sports Arena, NCAA FF	2/10	DES	2-3-51	W	89	64	home, Woollen Gym	_	TS
2-22-71		70		61	home, Carmichael	8/-	DES	2-10-50	W	59	53	away, Textile Hall		TS
12-13-6		86		75	Greensboro Coliseum	2/- 5/-	DES	1-12-32	W	61	44	home, Woollen Gym		GS
2-1-68	W	10		80 82	Greensboro Coliseum	3/- 2/-	DES	1-12-31	W	23 37	16	home, Indoor Athletic Court		GS
12-20-6 2-1-68	6 W	8		54 80	Tampa Invitational home, Carmichael	6/- 3/-	DES DES	Date 1-12-31	W–L W	NC 23	FU 16	Site home, Indoor Athletic Court	Rank	Coach JA
12-16-6		11		80	home, Carmichael	<u> </u>	DES	FURMAN (U			FU	Sito	Dank	Cocch
Date 12.16.6	W-L			FSU 80	Site	Rank		EUDMAN /!!	ואור ממי	2)				
FLORIDA					Cito	Daul:	Casal	1-6-88	W (ot)	76	67	Greensboro Coliseum	4/-	DES
FLORIDA	CTATE '	IINO =	1 10	`				1-9-86	W W (a+)	92	68 67	New York, Madison Square Garden	1/-	DES
12-1-69	W	11	.2	47	home, Carmichael	7/-	DES	11-25-84	W	81	65	Charlotte Coliseum	1,	DES
Date	W–L			FSC	Site		Coach	12-2-83	W	73	56	Stanford Invitational, Maples Pavilion	1 2/-	DES
FLORIDA					Cito	Davi.	Cerel	1-10-42	W	34	25	home, Woollen Gym	_	BL
El Colo -		DN //-	NO -	٥)				1-4-41	L	41	42	away, Madison Square Garden	_	BL
11-09-0	9 W	88	ಶ	72	home, Smith Ctr., Coaches vs. Cancer	6/-	RW	Date	W–L	NC 4.1	FU	Site	Rank	Coach
11-16-9		6		44	home, Smith Center, preNIT	10/-	BG	FORDHAM (FILE	Cito	David.	Conni
Date	W-L			FIU	Site	Rank		FORDULAR (IINO E	1)				
FLORIDA						P	0	(1985-86)						
FLORES	INTER**			NO 0 -						び); UNI	Large	st Loss- 33 (57-90, 2011-12); UNC N	iost Poil	ns- 109
3-17-16	W	83	3	67	Raleigh, PNC Arena, NCAAe	3/-	RW					5-1; Roy Williams vs. FSU- 21-9; UNC		
Date	W-L			UF	Site		Coach					Angeles); Dean Smith vs. FSU- 20-5;		
FLORIDA					•							a, 1-0 in Miami, 1-0 in New York City,		
El Colo -	0111 5 66	ACT "		1.0								Civic Center/Tucker Center; UNC at net		
11-11-1	2 W	80	U	56	home, Smith Center, Maui Invitation	ai 11/-	ΚW					nith Center, 3-0 at Carmichael Auditori		
12-19-0		10		52 56	home, Smith Center	2/-	RW						um). #	IC on the
Date 12-19-∩				FAU 52			Coach	(individual	carios L	niahe m	ov he fo	ound on pages 128, 131 and 133)		
	AILANI W-L				Site	Pank	Coach	J-1Z-Z1	L	JU	Uβ	Greensbord Conseum, ACC	-/13	17.44
FLORIDA	ΔΤΙ ΔΝΤ	C (IIM	C 2-C	1)				3-12-21	L	66	69	Greensboro Coliseum, ACC	-/11 -/15	RW
	1 011	43.	J.10	¬ D	, aar, nonor, 500. 21, 1304			2-27-21	W	78	70	home, Smith Center	 -/11	RW
Most Flor	rida Poi	ıts ve	UNC	. 24 h	y Gary Keller, Dec. 21, 1964			1-16-21	Ĺ	75	82	away, Tucker Center	-/6	RW
otouis. 4	Jy Jus	540		., . 1/2	_o, III The Danamas			2-23-13	Ľ	59	65	away, Tucker Center	-/8	RW
					28/14 in The Bahamas			2-23-19	W	77	59	home, Smith Center	8/16	
					wood, 4/1/2000 in Indianapolis^			1-3-18	Ë	80	81	away, Tucker Center	12/24	
					in Indianapolis^			1-14-17	W	96	83	home, Smith Center	11/9	
	,		,		s, 11/28/14 in The Bahamas			1-4-16	W	106	90	away, Tucker Center	6/-	RW
					0 in Indianapolis^			1-24-15	W	78	74	home, Smith Center	15/-	RW
Points: 2	4 by Bo	bby L	.ewis	, 12/1	8/65 in Charlotte			2-17-14	W	81	75	away, Leon County Civic Center	_	RW
UNC Bes								3-15-13	W	83	62	Greensboro Coliseum, ACC	_	RW
								3-3-13	W	79	58	home, Smith Center	_	RW
11-28-1	5 W	7	5	64	Battle 4 Atlantis, Bahamas	5/18	KW	1-12-13	W	77	72	away, Leon County Civic Center	_	RW
					Indy, RCA Dome, Final Four		BG BW	3-11-12		82 77		Atlanta, Philips Arena, ACC		
4-3-00	o w	5		71		-/13			L		90 85		3/- 4/17	RW
12-18-6		6		59	Charlotte Coliseum	_	DES	1-14-12	Ľ	57	90	away, Leon County Civic Center	3/-	RW
12-21-6		5		73	away, Florida Gymnasium	_	DES	3-2-11	W	72	70	away, Leon County Civic Center	13/-	RW
2-13-26	W	4:		6	home, Indoor Athletic Court	_	HS	2-6-11	W	89	69	home, Smith Center	23/-	RW
2-9-23	W	59	9	14	home, Bynum Gym	_	none	3-2-10	L	67	77	home, Smith Center	_	RW
Date	W-L			UF	Site	Rank	Coach	3-14-09	L	70	73	Atlanta, Georgia Dome, ACC	1/22	
FLORIDA	-							1-28-09	W	80	77	away, Leon County Civic Center	5/-	RW
								3-14-08	W	82	70	Charlotte Coliseum, ACC	1/-	RW
11-15-1	5 W	9:	2	65	home, Smith Center, CBE Classic	1/-	RW	3-4-08	W	90	77	home, Smith Center	1/-	RW
3-13-97		8		74	Winston-Salem, LJVM, NCAAe	4/-	DES	2-3-08	W (ot)	84	73	away, Leon County Civic Center	4/-	RW
Date	W–L			FF 74	Site	Rank	Coach	3-9-07	W W (a+)	73	58	Tampa, STP Times Forum, ACC	8/-	RW
FAIRFIELI				EL	Cito	Dante	Coash					home, Smith Center		
EVIDEIEI I	י אוואר י	2 - 01						1-7-07	W	84	58		2/-	RW
5 11	•••	J.			,	.,		1-22-06	W	81	80	away, Leon County Civic Center	24/-	RW
12-6-11		9		48	home, Smith Center	4/-	RW	3-3-05	W	91	76	home, Smith Center	2/-	RW
12-8-10	W	7		49	away, Roberts Stadium	_	RW	2-6-05	W	81	60	away, Leon County Civic Center	2/-	RW
12-18-0		9		73	home, Smith Center	1/-	RW	2-21-04	W	78	71	home, Smith Center	16/-	RW
Date	W-L			EV	Site		Coach	1-22-04	L (ot)	81	90	away, Leon County Civic Center	7/-	RW
EVANSVI				EV	Cito	Davi.	Cerri	2-8-03	W (0+)	61	60	home, Smith Center	— 7/	MD
EMANGM	HE ON	ר ט מי						12-22-02	W			away, Leon County Civic Center		MD MD
1-31-19	TO M	0.	J	L 1	nome, bynum dym		HE			95 69	85 48		23/-	
1-31-191		6:		21	home, Bynum Gym	_	NC HP	2-17-02	W	95	85	home, Smith Center		MD
2-5-191		. N		20	home, Bynum Gym	Kalik	NC	1-16-02	L	71	81	away, Leon County Civic Center		MD
Date	W-L			E&HC	Site	Rank	Coach	2-22-01	W	95	67	home, Smith Center	2/-	MD
EMORY 8	HENRY	(UNC	1-1)					1-20-01	W	80	70	away, Leon County Civic Center	6/-	MD
	.,			.,	, , , , , , , , , , , , , , , , , , , ,	,		2-23-00	W	70	67	away, Leon County Civic Center		BG
					2/29/11; by Nassir Little and Garrison	Brooks.	11/9/18	1-22-00	Ľ	71	76	home, Smith Center	21/-	BG
					cot, 11/20/19			2-7-99	W	98	64	home, Smith Center	12/-	BG
					.2/29/11; by Cole Anthony, 11/20/19			1-6-99	W	72	54	away, Leon County Civic Center	11/-	BG
					, 11/20/19			1-24-98	W	103	55	home, Smith Center	2/20	
					11/20/19		-	12-20-97	W	81	73	away, Leon County Civic Center	1/17	
					/29/11; by Cameron Johnson, Nassir	Little a	and Coby	2-6-97	W	90	62	home, Smith Center	20/-	DES
Points: 2								1-22-97	L	71	84	away, Leon County Civic Center	19/-	DES
Elon Best			_		1,00,10			2-24-96	L	80	84	home, Smith Center	17/-	DES
F1 5		10						1-24-96	W	82	71	away, Leon County Civic Center	11/-	DES
11-20-2	0 W	7	J	61	home, Smith Center, Battle 4 Atlantis	5/-	RW	2-25-95	W	80	78 71	away, Leon County Civic Center	3/-	DES
					away, Schar Center							home, Smith Center		
12-29-1		11		67		5/- 8/-	RW	1-25-95	W	100	70		4/- 3/-	DES
12-2-50		10		48 62	home, Smith Center	<u> </u>	RW	3-11-94	W	78 83	75 69	Charlotte Coliseum, ACC	4/- 4/-	DES
12-1-49		5		48	away, Alumni Gym		TS	2-26-94	W	78	75	home, Smith Center	4/-	DES
12-0-46		5		32 39	home, Woollen Gym		TS	1-26-94	W	90	76 77	away, Leon County Civic Center away, Leon County Civic Center	3/6 4/-	DES
12-6-47		6		32	home, Woollen Gym		TS	2-27-93	W	86	76	away, Leon County Civic Center	3/6	DES
12-8-47		7		22	home, Woollen Gym	_	TS	1-27-93	W	82	77	home, Smith Center	3/19	
1-3-35	W	3		21	home, Indoor Athletic Court	_	GS	3-14-92	W	80	76	Charlotte Coliseum, ACC	20/18	
1-27-26		40		25	home, Indoor Athletic Court	_	HS	2-27-92	Ĺ	96	110	away, Leon County Civic Center	10/22	
1-23-24		60		13	home, Indoor Athletic Court		NS	12-15-91	L	74	86	home, Smith Center	5/-	DES
2-11-22		59		24	away, West Dormitorium		none	12-31-85	W	109	64	Charlotte Coliseum	1/-	DES
1-19-21	W	3	7	12	home, Bynum Gym		FB	1-5-85	W	78	69	Miami, Knight Center	9/-	DES

12-4-56 12-12-57	W W	94 91	66 74	home, Woollen Gym Charlotte Coliseum	_	FM FM	12-27-97 11-18-98		82 65	80 58	away, Stegeman Coliseum home, Smith Center, preNIT	1/- 10/-	BG BG
12-27-66	W	101	56	Greensboro Coliseum	3/-	DES				56	nome, Smith Center, preivir	10/-	DG
1-8-72 1-4-73	W	118 100	66 67	home, Carmichael Charlotte Coliseum	3/- 9/-	DES DES	GEORGIA S Date	<u>tate (un</u> W–L	NC 1-0) NC	GSU	Site	Rank	Coach
2-8-74	W	95	69	Charlotte Coliseum, North-South	4/-	DES	1-24-83	W	95	55	home, Carmichael	3/-	DES
2-7-75	W	86	81	Charlotte Coliseum, North-South	12/-	DES	OFOROIA T	FOU (UN)					
2-7-76 2-5-77	W	97 88	64 71	Charlotte Coliseum, North-South Charlotte Coliseum, North-South	4/- 13/-	DES DES	GEORGIA T Date	ECH (UNI W-L	U 69-27 NC	GT	Site	Rank	Coach
2-3-78	Ľ	83	89	Charlotte Coliseum, North-South	6/-	DES	2-28-25	W	34	26	Atlanta, Municipal Auditorium, SoCon	_	MM
2-2-79	L	70	83	Charlotte Coliseum, North-South	4/-	DES	2-14-47	W	58	48	home, Woollen Gym	_	TS
2-2-80 2-7-81	W	75 79	63 64	Charlotte Coliseum, North-South Charlotte Coliseum, North-South	11/- 7/-	DES DES	12-9-55 2-11-67	W L	88 80	76 82	Charlotte Coliseum away, Alexander Mem. Coliseum	<u> </u>	FM DES
2-5-82	W	96	69	Charlotte Coliseum, North-South	2/-	DES	1-27-68	W	82	54	Charlotte Coliseum	3/-	DES
2-5-83	W	78	43	Charlotte Coliseum, North-South	1/-	DES	1-14-69	W	101	70	away, Alexander Mem. Coliseum	2/-	DES
2-3-84 2-2-85	W	83 77	48 55	Charlotte Coliseum, North-South Charlotte Coliseum, North-South	1/- 11/-	DES DES	2-14-70 2-12-71	L W	95 87	104 58	Charlotte Coliseum, North-South Charlotte Coliseum, North-South	10/- 11/-	DES DES
12-22-86	W	95	65	Charlotte Coliseum	4/-	DES	3-27-71	W	84	66	New York, MSG, NIT	13/-	DES
OADDNED W	/EDD //	INO E O					2-12-72	W	118	73	Charlotte Coliseum, North-South	13/-	DES
GARDNER-W Date	M-F	NC NC	GW	Site	Rank	Coach	2-23-72 2-9-73	W	87 107	66 72	home, Carmichael Charlotte Coliseum, North-South	5/- 6/-	DES DES
11-19-05	W	83	80	home, Smith Center	_	RW	2-9-74	W	112	70	Charlotte Coliseum, North-South	4/-	DES
11-19-06	W	103	50	home, Smith Center	2/-	RW	2-8-75	W	111	81	Charlotte Coliseum, North-South	12/-	DES
11-23-09 11-9-12	W	93 76	72 59	home, Smith Center home, Smith Center	11/- 11/-	RW RW	2-6-76 2-4-77	W	79 98	74 74	Charlotte Coliseum, North-South Charlotte Coliseum, North-South	4/- 12/-	DES DES
11-15-19	W	77	61	home, Smith Center	6/-	RW	1-14-80	W	54	53	Greensboro Coliseum	4/-	DES
OFODOF MA	CON (II	NO 1 1					2-11-80	W	60	50	away, Alexander Mem. Coliseum	13/-	DES
GEORGE MA: Date	<u> </u>	NC I-I	GM	Site	Rank	Coach	1-24-81 2-25-81	W	100 76	60 51	home, Carmichael away, Alexander Mem. Coliseum	17/- 11/-	DES DES
12-7-04	W	115	81	home, Smith Center	10/-	RW	1-23-82	W	66	54	away, Omni	1/-	DES
3-19-06	L	60	65	Dayton Arena, NCAAe	10/-	RW	2-24-82	W	77	54	home, Carmichael	2/-	DES
GEORGETOW	/N (IIN	C 4-5)					3-5-82 1-24-83	W W	55 72	39 65	Greensboro Coliseum, ACC Greensboro Coliseum	1/-	DES DES
Date	W–L	NC	GU	Site	Rank	Coach	3-2-83	W	85	73	away, Omni	3/-	DES
2-9-20	L	27	36	away, Ryan Gymnasium		FB	1-28-84	W	73	61	home, Carmichael	1/-	DES
2-4-21 11-29-80	L W	22 83	38 71	away, Ryan Gymnasium Anchorage, Buckner Fieldhouse	13/16	FB S DES	2-29-84 1-27-85	W L	69 62	56 66	away, Omni home, Carmichael	1/- 8/16	DES DES
11 25 00	**	00	, 1	Great Alaska Shootout	15/10	DEO	2-27-85	Ĺ	62	67	away, Omni	8/10	DES
3-29-82	W	63	62	New Orleans Superdome, NCAA FF	1/6	DES	3-10-85	L	54	57	Atlanta, Omni, ACC	6/9	DES
12-7-89 3-23-95	L W	81 74	93 64	Meadowlands, ACC/Big East Birmingham, Jefferson CC, NCAAse	17/3 4/22	DES	1-25-86 2-4-86	W W (ot)	85 78	77 77	home, Smith Center away, Omni	1/4 1/2	DES DES
11-23-99	W	85	79	Maui Invitational, Lahaina CC	4/-	BG	1-24-87	W	92	55	home, Smith Center	2/-	DES
3-26-03	L	74	79	home, Smith Center, NIT		MD	3-1-87	W	92	76	away, Omni	2/-	DES
3-25-07	L (ot)	84	96	Meadowlands, NCAAe	4/8	RW	1-30-88 3-2-88	W	73 97	71 80	home, Smith Center away, Omni	3/- 6/13	DES DES
UNC Bests v	/s. Geo	rgetown					1-28-89	W	92	85	home, Smith Center	7/-	DES
				9/82 in New Orleans^			3-1-89	L	74	76	away, Alexander Mem. Coliseum	5/-	DES
,			,	8/95 in Birmingham, Ala.^ 11/29/80 in Anchorage, Alaska			3-10-89 2-1-90	W L	77 75	62 102	Atlanta, Omni, ACC away, Alexander Mem. Coliseum	9/- 25/13	DES
Assists: 11							2-28-90	W	81	79	home, Smith Center	-/11	DES
				illace, 3/23/95 in Birmingham, Ala.^			1-27-91	L	86	88	home, Smith Center	7/-	DES
Steals: 5 by	/ Kevin	IVIadde	en, 12/	7/89 in East Rutherford N.J.			2-28-91 2-2-92	W W	91 86	74 76	away, Alexander Mem. Coliseum away, Alexander Mem. Coliseum	4/- 11/20	DES DES
Most George	etown F	oints v	s. UNC:	27 by Mark Tillmon, 12/7/89 in East R	utherfo	rd N.J.	3-4-92	W	79	75	home, Smith Center	16/-	DES
CEODCE WA	CHING.	TON (III	IC 4 C)				1-13-93	W	80	67	home, Smith Center away, Alexander Mem. Coliseum	5/8	DES
GEORGE WA	W–L	NC	GWU	Site	Rank	Coach	2-14-93 3-14-93	W L	77 75	66 77	Charlotte Coliseum, ACC	6/- 1/-	DES DES
1-12-43	L	33	34	home, Woollen Gym	_	BL	1-12-94	L	69	89	away, Alexander Mem. Coliseum	1/17	DES
1-10-49	L	41	64	home, Woollen Gym	_	TS	2-12-94	L	89	96 75	home, Smith Center	1/-	DES
2-12-49 12-9-49	L L	41 44	53 54	away home, Woollen Gym	_	TS TS	1-11-95 2-12-95	W W	86 85	75 81	home, Smith Center away, Alexander Mem. Coliseum	4/22 1/18	
2-4-50	L	41	56	away	_	TS	1-10-96	L	77	80	away, Omni	10/-	DES
1-19-51	L	71 66	76 60	away	_	TS	2-10-96	L (ot)	83	92	home, Smith Center	12/-	DES
2-6-51 12-12-56	W	66 82	60 55	home, Woollen Gym Norfolk	_	TS FM	1-18-97 2-15-97	W	73 72	50 68	home, Smith Center away, Alexander Mem. Coliseum	22/- 16/-	DES DES
12-10-57	W	86	59	away	_	FM	1-8-98	W	96	75	home, Smith Center	1/-	BG
12-3-93	W	87	62	Charlotte Coliseum, Diet Pepsi	4/22	DES		W (2 ot)		100 66	away, Alexander Mem. Coliseum	2/-	BG BG
GEORGIA (UI	NC 13-	5)					12-22-98 1-31-99	L W	64 75	66	away, Alexander Mem. Coliseum home, Smith Center	7/- 10/-	BG
Date	W-L	NC	UG	Site	Rank	Coach	3-5-99	W	78	49	Charlotte Coliseum, ACC	15/-	BG
2-1-18	W	36	27 25	home, Bynum Gym	_	HP	1-29-00	W W (at)	70 74	53 72	away, Alexander Mem. Coliseum	_	BG BG
2-27-22 3-2-25	W	33 40	19	Atlanta, Municipal Auditorium, SoCon Atlanta, Municipal Auditorium, SoCon		none MM	3-1-00 1-2-01	W (ot) W	84	70	home, Smith Center away, Alexander Mem. Coliseum	13/-	MD
1-19-27	W	34	27	home, Indoor Athletic Court		JA	2-3-01	W	82	69	home, Smith Center	4/-	MD
2-28-27 1-20-28	L W	20 35	23 29	Atlanta, Municipal Auditorium, SoCon	_	JA JA	3-10-01	W W	70 83	63 77	Atlanta, Georgia Dome, ACC	6/-	MD MD
1-20-28 1-24-29	W	31	29 29	home, Indoor Athletic Court away, Woodruff Hall		JA JA	12-2-01 2-2-02	L VV	83 74	86	home, Smith Center away, Alexander Mem. Coliseum		MD
2-28-30	L	17	26	Atlanta, Municipal Auditorium, SoCon		JA	1-29-03	L	68	88	away, Alexander Mem. Coliseum	_	MD
3-1-32	L	24	26 65	Atlanta, Municipal Auditorium, SoCon		GS	3-1-03	W	67	66 88	home, Smith Center	— 12/9	MD PW
12-1-62 12-18-63	W	89 99	65 71	home, Woollen Gym home, Woollen Gym		DES DES	1-11-04 2-10-04	W L	103 77	88 88	home, Smith Center away, Alexander Mem. Coliseum	12/8 14/15	
12-3-64	L	61	64	away, Georgia Coliseum	3/-	DES	3-12-04	L	82	83	Greensboro Coliseum, ACC	16/14	l RW
2-14-82 3-27-83	W L	66 77	57 82	Greensboro Coliseum Syracuse, Carrier Dome, NCAAe	2/- 8/18	DES DES	1-12-05 3-12-05	W L	91 75	69 78	home, Smith Center Washington DC, MCI, ACC	13/8 2/-	RW RW
3-27-63 11-20-88	W	99	91	home, Smith Center, preNIT	6/-	DES	2-15-06	W	82	75	home, Smith Center	23/-	RW
12-7-95	W	85	74	home, Smith Center	13/-	DES	1-20-07	W	77	61	home, Smith Center	4/-	RW

(individual series highs may be found on pages 128, 131 and 134)

UNC at home— 30-6 (25-5 at Smith Center, 4-1 at Carmichael Auditorium, 1-0 at Woollen Gymasium); **UNC on the road**— 22-15 (16-13 at McCamish Pavilion/Alexander Memorial Coliseum, 6-2 at the Omni); UNC at neutral sites- 17-6 (10-2 in Charlotte, 3-1 in Atlanta, 3-2 in Greensboro, 1-0 in New York City, 0-1 in Washington, D.C.); Dean Smith vs. Georgia Tech- 40-13; Bill Guthridge vs. Georgia Tech- 6-1; Matt Doherty vs. Georgia Tech- 5-2; Roy Williams vs. Georgia Tech- 15-11; UNC in Overtime- 3-1; UNC Largest Win- 45 (118-73, 1971-72); UNC Largest Loss- 27 (75-102, 1989-90); UNC Most Points- 118 (1971-72)

GONZAGA (UNC 3-2)

Date	W-L	NC	GON	Site	Rank	Coach
11-22-06	L	74	82	New York, MSG, preNIT	2/-	RW
3-27-09	W	98	77	Memphis, FedEx Forum, NCAAs	2/10	RW
4-3-17	W	71	65	Glendale, Univ. of Phoenix Stadium, NCAA FF	5/2	RW
12-15-18	W	103	90	home, Smith Center	12/4	RW
12-18-19	L	81	94	away, McCarthey Athletic Center	-/2	RW

UNC Bests vs. Gonzaga

Points: 25 by Cameron Johnson, 12/15/18 **3FG:** 6 by Cameron Johnson, 12/15/18 Rebounds: 16 by Luke Maye, 12/15/18

Assists: 9 by Ty Lawson, 3/27/09 in Memphis, Tenn.^
Blocked Shots: 4 by Brandan Wright, 3/22/06 in New York Steals: 4 by Danny Green, 3/27/09 in Memphis, Tenn.^

Most Gonzaga Points vs. UNC: 26 by Corey Kispert, 12/18/19

GUILFORD (UNC 23-2)

GUILFORD	(UNC 23-	<u>·2) </u>				
Date	W-L	NC	GC	Site	Rank	Coach
1-31-191	2 L	20	35	home, Bynum Gym	_	NC
2-28-13	L	29	44	away, Guilford College Gymnasium	_	NC
1-30-14	W (ot)	23	22	away, Guilford College Gymnasium	_	NC
2-19-14	W	38	13	home, Bynum Gym	_	NC
2-13-15	W	45	27	Raleigh, Raleigh Auditorium	_	CD
2-24-16	W	51	21	away, Guilford College Gymnasium	_	CD
3-2-16	W	40	26	home, Bynum Gym	_	CD
3-3-17	W	55	28	home, Bynum Gym	_	HP
2-16-18	W	28	24	away, Guilford College Gymnasium	_	HP
2-22-18	W	31	19	home, Bynum Gym	_	HP
1-12-19	W	47	23	home, Bynum Gym	_	none
2-14-19	W	56	23	away, Guilford College Gymnasium	_	none
1-15-20	W	51	23	away, Guilford College Gymnasium	_	FB
1-15-24	W	50	22	home, Indoor Athletic Court	_	NS
1-16-25	W	37	10	home, Indoor Athletic Court	_	MM
1-16-26	W	44	20	home, Indoor Athletic Court	_	HS
1-13-28	W	42	24	home, Indoor Athletic Court	_	JA
1-14-30	W	49	24	home, Indoor Athletic Court	_	JA
1-8-31	W	33	13	home, Indoor Athletic Court	_	JA
1-6-32	W	49	23	home, Indoor Athletic Court	_	GS
1-5-33	W	66	9	home, Indoor Athletic Court	_	GS
1-6-38	W	60	16	home, Indoor Athletic Court	_	WS
12-13-41	W	51	26	away, Alumni Gym	_	BL
12-6-47	W	51	30	home, Woollen Gym	_	TS
12-4-48	W	52	32	home, Woollen Gym	_	TS

HAMPDE	N-SYDNEY	(UNC	1-0)
Date	W I	NC	HCC.

1-15-27 W 64 5 home, Indoor Athletic Court — JA	Date	VV-L	NU	нэс	Site	капк	Coacn	
	1-15-27	W	64	5	home, Indoor Athletic Court	_	JA	

HAMPTON (UNC 2-1)

Date	W-L	NC	Н	Site	Rank	Coach
12-16-97	W	92	69	home, Smith Center	1/-	BG
11-23-98	W	86	75	away, Convocation Center	9/-	BG
11-16-01	L	69	77	home, Smith Center	_	MD

HADWADD (I	INC 4.2	١٨				
HARVARD (I		NC	U11	Cito	Donk	Cooch
Date	W–L		HU	Site	Rank	Coach
2-2-25	L	22	23	away, Hemenway Gymnasium	_	MM
2-8-26	L (ot)	37	40	away, Hemenway Gymnasium	_	HS
12-29-69	W	92	74	Greensboro Coliseum, Carolina Classic	4/-	DES
12-27-71	W	96	78	Charlotte Coliseum	4/-	DES
3-19-15	W	67	65	Jacksonville, NCAAw	15/-	RW
1-2-19	W	77	57	home, Smith Center	15/-	RW
<u>HAWAI'I (UI</u>						
Date	W–L	NC	UH	Site	Rank	Coach
11-28-86	W	98	78	away, Thanksgiving Festival,		
				Blaisdell Center	1/-	DES
12-30-92	W	101	84	away, Rainbow Classic, Blaisdell	5/-	DES
12-1-93	W	92	77	home, Smith Center	4/-	DES
12-22-94	W	88	76	away, Sheriff Center	1/-	DES
11-18-17	W	83	68	away, Sheriff Center	5/-	RW
HAWAI'I LO	-	-				
Year	W–L	NC	HLC	Site	Rank	Coach
11-29-86	W	118	80	away, Klum Gym	1/-	DES
HAWAI'I PA	CIEIC (11	NC 1-0)			
Date	W-L	NC 1-U	HPC	Site	Rank	Coach
12-29-84	W	88	69	Honolulu, Hawaii Pacific Invite	7/-	DES
12 25-04	**	50	09	Bloch Arena	, ,-	DLO
HIGH POINT	(UNC 8	3-0)		Diocii Aiona		
Date	W-L	NC	HPC	Site	Rank	Coach
1-6-43	W	56	27	away		BL
12-13-44	W	75	18	home, Woollen Gym		BC
1-27-45		76	25		_	
1-27-45	W	76 65	25 34	away	_	BC
				away	_	BC
1-25-46	W	57	16	home, Woollen Gym	_	BC
12-11-46	W	44	41	home, Woollen Gym	_	TS
12-10-47	W	54	36	home, Woollen Gym	_	TS
12-9-06	W	94	69	home, Smith Center	3/-	RW
HUESTBY (I	INC 1_0	١				
HOFSTRA (L			HOF	Site	Rank	Cnach
HOFSTRA (U Date 11-18-10	JNC 1-0 W-L W	NC 107	H0F 63	Site San Juan, Puerto Rico Tip-Off	Rank 8/-	Coach RW
Date	W-L	NC				
Date 11-18-10 HOLY CROS	W-L W	NC 107 2-1)	63	San Juan, Puerto Rico Tip-Off	8/-	RW
Date 11-18-10 HOLY CROSS Date	W-L W S (UNC: W-L	NC 107 2-1) NC	63 HCC	San Juan, Puerto Rico Tip-Off Site	8/-	RW
Date 11-18-10 HOLY CROSS Date 12-29-52	W-L W S (UNC) W-L L	NC 107 2-1) NC 73	63 HCC 85	San Juan, Puerto Rico Tip-Off Site Raleigh, Reynolds, Dixie Classic	8/- Rank	RW Coach TS
Date 11-18-10 HOLY CROSE Date 12-29-52 12-22-56	W-L W S (UNC: W-L	NC 107 2-1) NC	63 HCC 85 70	San Juan, Puerto Rico Tip-Off Site Raleigh, Reynolds, Dixie Classic Boston Garden	8/- Rank — 3/-	Coach TS FM
Date 11-18-10 HOLY CROSS Date 12-29-52	W-L W S (UNC) W-L L	NC 107 2-1) NC 73	63 HCC 85	San Juan, Puerto Rico Tip-Off Site Raleigh, Reynolds, Dixie Classic	8/- Rank — 3/-	RW Coach TS
Date 11-18-10 HOLY CROSS Date 12-29-52 12-22-56 11-15-13	W-L W S (UNC : W-L L W	NC 107 2-1) NC 73 83 62	63 HCC 85 70	San Juan, Puerto Rico Tip-Off Site Raleigh, Reynolds, Dixie Classic Boston Garden	8/- Rank — 3/-	Coach TS FM
Date 11-18-10 HOLY CROS: Date 12-29-52 12-22-56 11-15-13 HOUSTON (W-L W S (UNC : W-L L W W	NC 107 2-1) NC 73 83 62	63 HCC 85 70 54	San Juan, Puerto Rico Tip-Off Site Raleigh, Reynolds, Dixie Classic Boston Garden home, Smith Center Hall of Fame Tipoff	8/- Rank 3/- 12/-	Coach TS FM RW
Date 11-18-10 HOLY CROSS Date 12-29-52 12-22-56 11-15-13 HOUSTON (C)	W-L W S (UNC) W-L L W W	NC 107 2-1) NC 73 83 62	63 HCC 85 70 54	San Juan, Puerto Rico Tip-Off Site Raleigh, Reynolds, Dixie Classic Boston Garden home, Smith Center Hall of Fame Tipoff Site	8/- Rank 3/- 12/- Rank	Coach TS FM RW
Date 11-18-10 HOLY CROSE Date 12-29-52 12-22-56 11-15-13 HOUSTON (Date 3-25-67	W-L W S (UNC : W-L L W W W UNC 5-1	NC 107 2-1) NC 73 83 62 NC	HCC 85 70 54 UH 84	Site Raleigh, Reynolds, Dixie Classic Boston Garden home, Smith Center Hall of Fame Tipoff Site Louisville, Freedom Hall, NCAA FF	8/- Rank 3/- 12/- Rank 4/7	Coach TS FM RW
Date 11-18-10 HOLY CROSS Date 12-29-52 12-22-56 11-15-13 HOUSTON (Date 3-25-67 12-1-73	W-L W S (UNC : W-L W W W UNC 5-1 W-L L	NC 107 2-1) NC 73 83 62) NC 62 97	63 HCC 85 70 54 UH 84 74	San Juan, Puerto Rico Tip-Off Site Raleigh, Reynolds, Dixie Classic Boston Garden home, Smith Center Hall of Fame Tipoff Site Louisville, Freedom Hall, NCAA FF Greensboro Coliseum	8/- Rank 3/- 12/- Rank 4/7 5/14	Coach TS FM RW Coach DES DES
Date 11-18-10 HOLY CROSS Date 12-29-52 12-22-56 11-15-13 HOUSTON (Date 3-25-67 12-1-73 12-7-74	W-L W S (UNC: W-L W W W W UNC 5-1 W-L L W W	NC 107 2-1) NC 73 83 62) NC 62 97 96	HCC 85 70 54 UH 84 74 87	San Juan, Puerto Rico Tip-Off Site Raleigh, Reynolds, Dixie Classic Boston Garden home, Smith Center Hall of Fame Tipoff Site Louisville, Freedom Hall, NCAA FF Greensboro Coliseum away, Hofheinz Pavilion	8/- Rank — 3/- 12/- Rank 4/7 5/14 9/20	Coach TS FM RW Coach DES DES DES
Date 11-18-10 HOLY CROSS Date 12-29-52 12-22-56 11-15-13 HOUSTON (I Date 3-25-67 12-1-73 12-7-74 3-27-82	W-L W	NC 107 2-1) NC 73 83 62 1) NC 62 97 96 68	HCC 85 70 54 UH 84 74 87 63	San Juan, Puerto Rico Tip-Off Site Raleigh, Reynolds, Dixie Classic Boston Garden home, Smith Center Hall of Fame Tipoff Site Louisville, Freedom Hall, NCAA FF Greensboro Coliseum away, Hofheinz Pavilion New Orleans Superdome, NCAA FF	8/- Rank	Coach TS FM RW Coach DES DES DES DES DES
Date 11-18-10 HOLY CROSS Date 12-29-52 12-22-56 11-15-13 HOUSTON (I) Date 3-25-67 12-1-73 12-7-74 3-27-82 11-27-91	W-L W S (UNC : W-L L W W W UNC 5-1 L W W W W	NC 107 2-1) NC 73 83 62 NC 62 97 96 68 68 68	HCC 85 70 54 UH 84 74 87 63 65	San Juan, Puerto Rico Tip-Off Site Raleigh, Reynolds, Dixie Classic Boston Garden home, Smith Center Hall of Fame Tipoff Site Louisville, Freedom Hall, NCAA FF Greensboro Coliseum away, Hofheinz Pavilion New Orleans Superdome, NCAA FF away, Hofheinz Pavilion	8/- Rank	Coach TS FM RW Coach DES DES DES DES DES
Date 11-18-10 HOLY CROSS Date 12-29-52 12-22-56 11-15-13 HOUSTON (I Date 3-25-67 12-1-73 12-7-74 3-27-82	W-L W	NC 107 2-1) NC 73 83 62 1) NC 62 97 96 68	HCC 85 70 54 UH 84 74 87 63	San Juan, Puerto Rico Tip-Off Site Raleigh, Reynolds, Dixie Classic Boston Garden home, Smith Center Hall of Fame Tipoff Site Louisville, Freedom Hall, NCAA FF Greensboro Coliseum away, Hofheinz Pavilion New Orleans Superdome, NCAA FF	8/- Rank	Coach TS FM RW Coach DES DES DES DES DES
Date 11-18-10 HOLY CROSS Date 12-29-52 12-22-56 11-15-13 HOUSTON (CONTINUE TO	W-L W S (UNC 5-1 W W W W W W W W W W W W W W W W W W W	NC 107 2-1) NC 73 83 62 NC 62 97 96 68 68 84	HCC 85 70 54 UH 84 74 87 63 65	San Juan, Puerto Rico Tip-Off Site Raleigh, Reynolds, Dixie Classic Boston Garden home, Smith Center Hall of Fame Tipoff Site Louisville, Freedom Hall, NCAA FF Greensboro Coliseum away, Hofheinz Pavilion New Orleans Superdome, NCAA FF away, Hofheinz Pavilion	8/- Rank	Coach TS FM RW Coach DES DES DES DES DES
Date 11-18-10 HOLY CROSS Date 12-29-52 12-22-56 11-15-13 HOUSTON (Date 3-25-67 12-1-73 12-7-74 3-27-82 11-27-91 12-13-92	W-L W -L L W -W W -L L W-L L W -W W -W W -W W -W W -W W -W	NC 107 2-1) NC 73 83 62 NC 62 97 96 68 68 84	HCC 85 70 54 UH 84 74 87 63 65 76	San Juan, Puerto Rico Tip-Off Site Raleigh, Reynolds, Dixie Classic Boston Garden home, Smith Center Hall of Fame Tipoff Site Louisville, Freedom Hall, NCAA FF Greensboro Coliseum away, Hofheinz Pavilion New Orleans Superdome, NCAA FF away, Hofheinz Pavilion home, Smith Center	8/- Rank — 3/- 12/- Rank 4/7 5/14 9/20 1/- 6/- 5/-	Coach TS FM RW Coach DES DES DES DES DES DES
Date 11-18-10 HOLY CROSS Date 12-29-52 12-22-56 11-15-13 HOUSTON (Date 3-25-67 12-1-73 12-7-74 3-27-82 11-27-91 12-13-92 HOWARD (UDate	W-L W S (UNC: W L W W W W UNC: 5-1 W W W W W W W W W W W W W W W	NC 107 2-1) NC 73 83 62 NC 62 97 96 68 84	HCC 85 70 54 UH 84 74 87 63 65 76	San Juan, Puerto Rico Tip-Off Site Raleigh, Reynolds, Dixie Classic Boston Garden home, Smith Center Hall of Fame Tipoff Site Louisville, Freedom Hall, NCAA FF Greensboro Coliseum away, Hofheinz Pavilion New Orleans Superdome, NCAA FF away, Hofheinz Pavilion home, Smith Center	8/- Rank — 3/- 12/- Rank 4/7 5/14 9/20 1/- 6/- 5/- Rank	Coach TS FM RW Coach DES DES DES DES DES DES
Date 11-18-10 HOLY CROSS Date 12-29-52 12-22-56 11-15-13 HOUSTON (I) Date 3-25-67 12-1-73 12-7-74 3-27-82 11-27-91 12-13-92 HOWARD (U) Date 2-24-22	W-L W	NC 107 2-1) NC 73 83 62 NC 62 97 96 68 68 84 NC 35	HCC 85 70 54 UH 84 74 87 63 65 76	San Juan, Puerto Rico Tip-Off Site Raleigh, Reynolds, Dixie Classic Boston Garden home, Smith Center Hall of Fame Tipoff Site Louisville, Freedom Hall, NCAA FF Greensboro Coliseum away, Hofheinz Pavilion New Orleans Superdome, NCAA FF away, Hofheinz Pavilion home, Smith Center Site Atlanta, Municipal Auditorium, SoCon	8/- Rank	RW Coach TS FM RW Coach DES DES DES DES DES DES Coach none
Date 11-18-10 HOLY CROSS Date 12-29-52 12-22-56 11-15-13 HOUSTON (I) Date 3-25-67 12-1-73 12-7-74 3-27-82 11-27-91 12-13-92 HOWARD (U) Date 2-24-22 1-1-75	W-L W	NC 107 NC 73 83 62 NC 62 97 96 68 84 NC 35 109	HCC 85 70 54 UH 84 74 87 63 65 76	San Juan, Puerto Rico Tip-Off Site Raleigh, Reynolds, Dixie Classic Boston Garden home, Smith Center Hall of Fame Tipoff Site Louisville, Freedom Hall, NCAA FF Greensboro Coliseum away, Hofheinz Pavilion New Orleans Superdome, NCAA FF away, Hofheinz Pavilion home, Smith Center Site Atlanta, Municipal Auditorium, SoCon home, Carmichael	8/- Rank - 3/- 12/- Rank 4/7 5/14 9/20 1/- 6/- 5/- Rank - 15/-	RW Coach TS FM RW Coach DES
Date 11-18-10 HOLY CROSS Date 12-29-52 12-22-56 11-15-13 HOUSTON (CONTINUE) 3-25-67 12-1-73 12-7-74 3-27-82 11-27-91 12-13-92 HOWARD (UDate 2-24-22 1-11-75 11-29-75	W-L W -L L W -W W -L W -L W -L W -L W -L W -W W -W	NC 107 2-1) NC 73 83 62) NC 62 97 96 68 84 NC 05 88 84	HCC 85 70 54 UH 84 74 87 63 65 76	San Juan, Puerto Rico Tip-Off Site Raleigh, Reynolds, Dixie Classic Boston Garden home, Smith Center Hall of Fame Tipoff Site Louisville, Freedom Hall, NCAA FF Greensboro Coliseum away, Hofheinz Pavilion New Orleans Superdome, NCAA FF away, Hofheinz Pavilion home, Smith Center Site Atlanta, Municipal Auditorium, SoCon home, Carmichael home, Carmichael	Rank — 3/- 12/- 2/- 2/- 2/- 2/- 2/- 2/- 2/- 2/- 2/-	Coach TS FM RW Coach DES
Date 11-18-10 HOLY CROSS Date 12-29-52 12-22-56 11-15-13 HOUSTON (I) Date 3-25-67 12-1-73 12-7-74 3-27-82 11-27-91 12-13-92 HOWARD (U) Date 2-24-22 1-11-75 11-29-75 12-3-84	W-L W	NC 107 2-1) NC 73 83 62 NC 62 97 96 68 84 NC 35 109 115 77	HCC 85 70 54 WH 84 74 87 63 65 76 HU 22 67 75 63	San Juan, Puerto Rico Tip-Off Site Raleigh, Reynolds, Dixie Classic Boston Garden home, Smith Center Hall of Fame Tipoff Site Louisville, Freedom Hall, NCAA FF Greensboro Coliseum away, Hofheinz Pavilion New Orleans Superdome, NCAA FF away, Hofheinz Pavilion home, Smith Center Site Atlanta, Municipal Auditorium, SoCon home, Carmichael home, Carmichael home, Carmichael	Rank -3/-12/- Rank 4/7 5/14 9/20 1/-6/-5/- Rank - 15/- 5/- 19/-	Coach TS FM RW Coach DES
Date 11-18-10 HOLY CROSS Date 12-29-52 12-22-56 11-15-13 HOUSTON (CONTINUE) 3-25-67 12-1-73 12-7-74 3-27-82 11-27-91 12-13-92 HOWARD (UDate 2-24-22 1-11-75 11-29-75	W-L W -L L W -W W -L W -L W -L W -L W -L W -W W -W	NC 107 2-1) NC 73 83 62) NC 62 97 96 68 84 NC 05 88 84	HCC 85 70 54 UH 84 74 87 63 65 76	San Juan, Puerto Rico Tip-Off Site Raleigh, Reynolds, Dixie Classic Boston Garden home, Smith Center Hall of Fame Tipoff Site Louisville, Freedom Hall, NCAA FF Greensboro Coliseum away, Hofheinz Pavilion New Orleans Superdome, NCAA FF away, Hofheinz Pavilion home, Smith Center Site Atlanta, Municipal Auditorium, SoCon home, Carmichael home, Carmichael	Rank — 3/- 12/- 2/- 2/- 2/- 2/- 2/- 2/- 2/- 2/- 2/-	Coach TS FM RW Coach DES
Date 11-18-10 HOLY CROSS Date 12-29-52 12-22-56 11-15-13 HOUSTON (I) Date 3-25-67 12-1-73 12-7-74 3-27-82 11-27-91 12-13-92 HOWARD (U) Date 2-24-22 1-11-75 11-29-75 11-29-75 12-3-84 1-2-00	W-L W S (UNC: W-L L W W W UNC: S-1 W-L W W W W W W W W W W W W W W W W W W	NC 107 2-1) NC 73 83 62 NC 97 96 68 68 84 NC 35 109 115 77 786	HCC 85 70 54 WH 84 74 87 63 65 76 HU 22 67 75 63	San Juan, Puerto Rico Tip-Off Site Raleigh, Reynolds, Dixie Classic Boston Garden home, Smith Center Hall of Fame Tipoff Site Louisville, Freedom Hall, NCAA FF Greensboro Coliseum away, Hofheinz Pavilion New Orleans Superdome, NCAA FF away, Hofheinz Pavilion home, Smith Center Site Atlanta, Municipal Auditorium, SoCon home, Carmichael home, Carmichael home, Carmichael	Rank -3/-12/- Rank 4/7 5/14 9/20 1/-6/-5/- Rank - 15/- 5/- 19/-	Coach TS FM RW Coach DES
Date 11-18-10 HOLY CROSS Date 12-29-52 12-22-56 11-15-13 HOUSTON (I) Date 3-25-67 12-1-73 12-7-74 3-27-82 11-27-91 12-13-92 HOWARD (U) Date 2-24-22 1-11-75 11-29-75 12-3-84 1-2-00	W-L W	NC 107 2-1) NC 73 83 62 NC 62 97 96 68 84 NC 35 109 115 77 86	HCC 85 70 54 WH 84 74 87 63 65 76 HU 22 67 75 63 53	San Juan, Puerto Rico Tip-Off Site Raleigh, Reynolds, Dixie Classic Boston Garden home, Smith Center Hall of Fame Tipoff Site Louisville, Freedom Hall, NCAA FF Greensboro Coliseum away, Hofheinz Pavilion New Orleans Superdome, NCAA FF away, Hofheinz Pavilion home, Smith Center Site Atlanta, Municipal Auditorium, SoCon home, Carmichael home, Carmichael home, Carmichael	Rank 3/- 12/- Rank 4/7 5/14 9/20 1/- 6/- 5/- Rank - 15/- 5/- 19/- 13/-	Coach TS FM RW Coach DES DES DES DES DES DES DES DES DES BG
Date 11-18-10 HOLY CROSS Date 12-29-52 12-22-56 11-15-13 HOUSTON (I) Date 3-25-67 12-1-73 12-7-74 3-27-82 11-27-91 12-13-92 HOWARD (U) Date 2-24-22 1-11-75 11-29-75 12-3-84 1-2-00 ILLINOIS (U) Date	W-L W S (UNC: L W W W UNC 5-1 W-L W W W W W W W W W W W W W W W	NC 107 2-1) NC 73 83 62 NC 62 97 96 68 84 NC N	HCC 85 70 54 UH 84 74 87 63 65 76 HU 22 67 75 63 53	Site Raleigh, Reynolds, Dixie Classic Boston Garden home, Smith Center Hall of Fame Tipoff Site Louisville, Freedom Hall, NCAA FF Greensboro Coliseum away, Hofheinz Pavilion New Orleans Superdome, NCAA FF away, Hofheinz Pavilion home, Smith Center Site Atlanta, Municipal Auditorium, SoCon home, Carmichael home, Carmichael home, Carmichael home, Smith Center	Rank — 3/- 12/- Rank 4/7 5/14 9/20 1/- 6/- 5/- Rank — 15/- 5/- 19/- 13/-	Coach DES
Date 11-18-10 HOLY CROSS Date 12-29-52 12-22-56 11-15-13 HOUSTON (CONTINUE) 3-25-67 12-1-73 12-7-74 3-27-82 11-27-91 12-13-92 HOWARD (UDate 2-24-22 1-11-75 11-29-75 12-3-84 1-2-00 ILLINOIS (UDate 12-20-51	W-L W	NC 107 2-1) NC 73 83 62 NC 62 97 96 68 84 NC 109 115 77 86	HCC 85 70 54 UH 84 74 87 63 65 76 HU 22 67 75 63 53	Site Raleigh, Reynolds, Dixie Classic Boston Garden home, Smith Center Hall of Fame Tipoff Site Louisville, Freedom Hall, NCAA FF Greensboro Coliseum away, Hofheinz Pavilion New Orleans Superdome, NCAA FF away, Hofheinz Pavilion home, Smith Center Site Atlanta, Municipal Auditorium, SoCon home, Carmichael home, Carmichael home, Carmichael home, Carmichael home, Smith Center Site away, Huff Hall	8/- Rank 3/- 12/- Rank 4/7 5/14 9/20 1/- 6/- 5/- 5/- 13/- Rank -/3	Coach DES
Date 11-18-10 HOLY CROSS Date 12-29-52 12-22-56 11-15-13 HOUSTON (I) Date 3-25-67 12-1-73 12-7-74 3-27-82 11-27-91 12-13-92 HOWARD (U) Date 2-24-22 1-11-75 11-29-75 12-3-84 1-2-00 ILLINOIS (U) Date 12-20-51 12-20-86	W-L W S (UNC 5-1 L W W W W W W W W W W W W W W W W W W W	NC 107 2-1) NC 73 83 62 NC 62 97 96 68 84 NC 35 109 115 77 86 NC 66 90	HCC 85 70 54 WH 84 74 87 63 65 76 HU 22 67 75 63 53	Site Raleigh, Reynolds, Dixie Classic Boston Garden home, Smith Center Hall of Fame Tipoff Site Louisville, Freedom Hall, NCAA FF Greensboro Coliseum away, Hofheinz Pavilion New Orleans Superdome, NCAA FF away, Hofheinz Pavilion home, Smith Center Site Atlanta, Municipal Auditorium, SoCon home, Carmichael home, Carmichael home, Carmichael home, Carmichael home, Smith Center Site away, Huff Hall home, Smith Center	Rank — 3/- 12/- Rank 4/7 5/14 9/20 1/- 6/- 5/- 15/- 15/- 13/- Rank — 15/- 4/5 4/5	Coach TS FM RW Coach DES
Date 11-18-10 HOLY CROS: Date 12-29-52 12-22-56 11-15-13 HOUSTON (I) Date 3-25-67 12-1-73 12-7-74 3-27-82 11-27-91 12-13-92 HOWARD (I) Date 2-24-22 1-11-75 11-29-75 12-3-84 1-2-00 ILLINOIS (U) Date 12-20-51 12-20-86 2-19-87	W-L W	NC 107 2-1) NC 73 83 62 NC 62 97 96 68 84 NC 35 109 115 77 86 NC 66 690 85	HCC 85 70 54 WH 84 74 87 63 65 76 HU 22 67 75 63 53	San Juan, Puerto Rico Tip-Off Site Raleigh, Reynolds, Dixie Classic Boston Garden home, Smith Center Hall of Fame Tipoff Site Louisville, Freedom Hall, NCAA FF Greensboro Coliseum away, Hofheinz Pavilion New Orleans Superdome, NCAA FF away, Hofheinz Pavilion home, Smith Center Site Atlanta, Municipal Auditorium, SoCon home, Carmichael home, Carmichael home, Carmichael home, Carmichael home, Smith Center Site away, Huff Hall home, Smith Center away, Assembly Hall	Rank -3/-12/- Rank 4/7 5/14 9/20 1/-66/- 5/- 15/- 5/- 19/- 13/-	Coach TS FM RW Coach DES
Date 11-18-10 HOLY CROSS Date 12-29-52 12-22-56 11-15-13 HOUSTON (I) Date 3-25-67 12-1-73 12-7-74 3-27-82 11-27-91 12-13-92 HOWARD (I) Date 2-24-22 1-11-75 11-29-75 12-3-84 1-2-00 ILLINOIS (I) Date 12-20-51 12-20-86 2-19-87 12-3-02	W-L W S (UNC 5-1 W-L W W W UNC 5-1 W-L W W W W W W W W W W W W W W W W W W	NC 107 2-1) NC 73 83 62 NC 62 97 96 68 84 NC 35 109 115 77 86 NC 666 90 85 65	HCC 85 70 54 WH 84 74 87 63 65 76 HU 22 67 75 63 53	Site Raleigh, Reynolds, Dixie Classic Boston Garden home, Smith Center Hall of Fame Tipoff Site Louisville, Freedom Hall, NCAA FF Greensboro Coliseum away, Hofheinz Pavilion New Orleans Superdome, NCAA FF away, Hofheinz Pavilion home, Smith Center Site Atlanta, Municipal Auditorium, SoCon home, Carmichael home, Carmichael home, Carmichael home, Carmichael home, Smith Center Site away, Huff Hall home, Smith Center away, Assembly Hall away, Assembly Hall away, Assembly Hall away, Assembly Hall	Rank — 3/- 12/- Rank 4/7 5/14 9/20 1/- 6/- 5/- 15/- 5/- 13/- Rank -/3 4/- 12/25	Coach TS FM RW Coach DES
Date 11-18-10 HOLY CROSS Date 12-29-52 12-22-56 11-15-13 HOUSTON (I) Date 3-25-67 12-1-73 12-7-74 3-27-82 11-27-91 12-13-92 HOWARD (U) Date 12-24-22 1-11-75 11-29-75 12-3-84 1-2-00 ILLINDIS (U) Date 12-20-86 2-19-87 12-3-02 12-2-03	W-L W	NC 107 2-1) NC 73 83 62 NC 62 97 96 68 84 NC 666 90 115 77 86 NC 666 90 85 65 88	HCC 85 70 54 WH 84 74 87 63 65 76 HU 22 67 75 63 53	Site Raleigh, Reynolds, Dixie Classic Boston Garden home, Smith Center Hall of Fame Tipoff Site Louisville, Freedom Hall, NCAA FF Greensboro Coliseum away, Hofheinz Pavilion New Orleans Superdome, NCAA FF away, Hofheinz Pavilion home, Smith Center Site Atlanta, Municipal Auditorium, SoCon home, Carmichael home, Carmichael home, Carmichael home, Smith Center Site away, Huff Hall home, Smith Center away, Assembly Hall away, Assembly Hall away, Assembly Hall Greensboro Coliseum, ACC/Big10 Greensboro Coliseum, ACC/Big10	8/- Rank —3/- 12/- Rank 4/7 5/14 9/20 1/- 6/- 5/- Rank -/3 4/5 4/- 12/25 10/11	Coach DES
Date 11-18-10 HOLY CROSS Date 12-29-52 12-22-56 11-15-13 HOUSTON (I) Date 3-25-67 12-1-73 12-7-74 3-27-82 11-27-91 12-13-92 HOWARD (U) Date 2-24-22 1-11-75 11-29-75 12-3-84 1-2-00 ILLINOIS (U) Date 12-20-51 12-20-86 2-19-87 12-3-02 12-2-03 4-4-05	W-L W	NC 107 2-1) NC 73 83 62) NC 62 97 96 68 84 NC 35 109 115 77 86 NC 66 90 85 65 88 75	HCC 85 70 54 WH 84 74 87 63 65 76 HU 22 67 75 63 53	Site Raleigh, Reynolds, Dixie Classic Boston Garden home, Smith Center Hall of Fame Tipoff Site Louisville, Freedom Hall, NCAA FF Greensboro Coliseum away, Hofheinz Pavilion New Orleans Superdome, NCAA FF away, Hofheinz Pavilion home, Smith Center Site Atlanta, Municipal Auditorium, SoCon home, Carmichael home, Carmichael home, Carmichael home, Smith Center Site away, Huff Hall home, Smith Center away, Assembly Hall away, Assembly Hall away, Assembly Hall away, Assembly Hall Greensboro Coliseum, ACC/Big10 St Louis, EJ Dome, NCAA FF	Rank — 3/- 12/- Rank 4/7 5/14 9/20 1/- 6/- 5/- Rank — 15/- 5/- 13/- Rank -/3 4/5 4/- 12/25 10/11 2/1	Coach DES
Date 11-18-10 HOLY CROSS Date 12-29-52 12-22-56 11-15-13 HOUSTON (I) Date 3-25-67 12-1-73 12-7-74 3-27-82 11-27-91 12-13-92 HOWARD (U) Date 2-24-22 1-11-75 11-29-75 12-3-84 1-2-00 ILLINOIS (U) Date 12-20-51 12-20-86 2-19-87 12-3-02 12-2-03 4-4-05 11-29-05	W-L W	NC 107 2-1) NC 73 83 62 NC 62 97 96 68 84 NC 109 115 77 86 NC 66 90 85 65 65 65 64	HCC 85 70 54 WH 84 74 87 63 65 76 HU 22 67 75 63 53	Site Raleigh, Reynolds, Dixie Classic Boston Garden home, Smith Center Hall of Fame Tipoff Site Louisville, Freedom Hall, NCAA FF Greensboro Coliseum away, Hofheinz Pavilion New Orleans Superdome, NCAA FF away, Hofheinz Pavilion home, Smith Center Site Atlanta, Municipal Auditorium, SoCon home, Carmichael home, Carmichael home, Carmichael home, Carmichael home, Smith Center Site away, Huff Hall home, Smith Center away, Assembly Hall away, Assembly Hall away, Assembly Hall away, Assembly Hall St Louis, EJ Dome, NCAA FF home, Smith Center, ACC/Big10 St Louis, EJ Dome, NCAA FF	Rank — 3/- 12/- Rank 4/7 5/14 9/20 1/- 6/- 5/- Rank — 15/- 5/- 13/- Rank -/3 4/5 4/- 12/25 12/25 12/1 -/13	Coach TS FM RW Coach DES
Date 11-18-10 HOLY CROSS Date 12-29-52 12-22-56 11-15-13 HOUSTON (I) Date 3-25-67 12-1-73 12-7-74 3-27-82 11-27-91 12-13-92 HOWARD (U) Date 2-24-22 1-11-75 11-29-75 12-3-84 1-2-00 ILLINOIS (U) Date 12-20-51 12-20-86 2-19-87 12-3-02 12-2-03 4-4-05	W-L W	NC 107 2-1) NC 73 83 62) NC 62 97 96 68 84 NC 35 109 115 77 86 NC 66 90 85 65 88 75	HCC 85 70 54 WH 84 74 87 63 65 76 HU 22 67 75 63 53	Site Raleigh, Reynolds, Dixie Classic Boston Garden home, Smith Center Hall of Fame Tipoff Site Louisville, Freedom Hall, NCAA FF Greensboro Coliseum away, Hofheinz Pavilion New Orleans Superdome, NCAA FF away, Hofheinz Pavilion home, Smith Center Site Atlanta, Municipal Auditorium, SoCon home, Carmichael home, Carmichael home, Carmichael home, Smith Center Site away, Huff Hall home, Smith Center away, Assembly Hall away, Assembly Hall away, Assembly Hall away, Assembly Hall Greensboro Coliseum, ACC/Big10 St Louis, EJ Dome, NCAA FF	Rank — 3/- 12/- Rank 4/7 5/14 9/20 1/- 6/- 5/- Rank — 15/- 5/- 13/- Rank -/3 4/5 4/- 12/25 10/11 2/1	Coach DES

INDIANA (U	NC 6-9)				
Date	W-L	NC	IU	Site	Rank	Coach
12-11-61	L	70	76	Greensboro Coliseum	_	DES
12-15-62	L	76	90	away, New Fieldhouse	_	DES
12-7-63	W	77	70	Charlotte Coliseum	_	DES
12-12-64	L	81	107	away, New Fieldhouse	_	DES
12-22-79	W	61	57	away, Assembly Hall	8/5	DES
12-20-80	W	65	56	home, Carmichael	8/11	DES
3-30-81	L	50	63	Philadelphia Spectrum, NCAA FF	6/9	DES
3-22-84	L	68	72	Atlanta, Omni, NCAAe	1/-	DES
11-25-88	W	106	92	New York, MSG, preNIT	5/20	DES
12-21-99	L	73	82	Meadowlands, Jimmy V Classic	6/20	BG
11-28-01	L	66	79	home, Smith Center, ACC/Big10	-/24	MD
12-01-04	W	70	63	away, ACC/Big10, Assembly Hall	9/-	RW
11-29-12	L	59	83	away, ACC/Big10, Assembly Hall	14/1	RW
3-25-16	W	101	86	Philadelphia, Wells Fargo Center, NCAAe	3/14	RW
11-30-16	L	67	76	away, ACC/Big10, Assembly Hall	3/13	RW

UNC at home— 1-1 (0-1 at Smith Center, 1-0 at Carmichsel Auditorium); **UNC away**— 2-4 (2-2 at Assembly Hall, 0-2 at New Fieldhouse); **UNC at neutral sites**— 3-4 (1-0 in Charlotte, 1-0 in New York City, 1-1 in Philadelphia, 0-1 in Atlanta, 0-1 in Greensboro, 0-1 in East Rutherford, N.J.)

UNC Bests vs. Indiana

Points: 29 by Billy Cunningham, 12/7/63 in Charlotte; by Jeff Lebo, 11/25/88 in New York

 $\bf 3FG: 6$ by Jeff Lebo, 11/25/88 in New York; by Marcus Paige, 3/25/16 in Philadelphia^ Rebounds: 16 by Billy Cunningham, 12/15/62

Assists: 11 by Ed Cota, 12/21/99 in East Rutherford N.J.

Blocked Shots: 4 by Kris Lang, 11/28/01

Steals: 4 by Jimmy Black, 11/30/81 in Philadelphia

Most Indiana Points vs. UNC: 31 by A.J. Guyton, 12/21/99 in East Rutherford, N.J.; by Jay Edwards, 11/25/88 in New York

DINA (UNC 4-1) Date W-L NC IC Site New York, MSG, Holiday Festival 1/- DES 11-26-85 W 110 67 home, Carmichael 2/- DES 12-27-02 L 56 65 New York, MSG, Holiday Festival 22/- MD 11-18-07 W 107 72 home, Smith Center, Las Vegas Inv. 1/- RW 3-22-19 W 88 73 Columbus, Nationwide Arena, NCAAmw 3/- RW	,	,					
Date W-L NC IC Site Rank Coach 12-27-83 W 74 61 New York, MSG, Holiday Festival 1/- DES 11-26-85 W 110 67 home, Carmichael 2/- DES 12-27-02 L 56 65 New York, MSG, Holiday Festival 22/- MD 11-18-07 W 107 72 home, Smith Center, Las Vegas Inv. 1/- RW 3-22-19 W 88 73 Columbus, Nationwide Arena, NCAAmw 3/- RW 100WA (UNC 1-4)	IONA (UNC	4-1)					
12-27-83			NC	IC	Site	Rank	Coach
11-26-85	12-27-83	W	74	61	New York, MSG, Holiday Festival	1/-	DES
11-18-07 W 107 72 home, Smith Center, Las Vegas Inv. 1/- 3/- 22-19 W 88 73 Columbus, Nationwide Arena, NCAAmw 3/- RW	11-26-85	W	110	67	home, Carmichael	2/-	DES
11-18-07 W 107 72 home, Smith Center, Las Vegas Inv. 1/- RW 3-22-19 W 88 73 Columbus, Nationwide Arena, NCAAmw 3/- RW	12-27-02	L	56	65	New York, MSG, Holiday Festival	22/-	MD
DWA (UNC 1-4) Date W-L NC UI Site Rank Coach -7-89	11-18-07	W	107	72	home, Smith Center, Las Vegas Inv.	1/-	RW
Date W-L NC UI Site Rank Coach 1-7-89 L 97 98 home, Smith Center 6/9 DES 12-9-89 L 74 87 away, Carver-Hawkeye Arena 17/- DES 11-24-04 W 106 92 Maui Invitational, Lahaina CC 11/- RW 12-3-14 L 55 60 home, Smith Center, ACC/Big 10 12/- RW 12-8-20 L 80 93 away, Carver-Hawkeye Arena 16/3 RW IOWA STATE (UNC 3-1) U Stie Rank Coach Coach ACC/Big 10 12/- RW Date W-L NC ISU Site Rank Coach 4/- DES 3-19-95 W 73 51 Tallahassee, Leon Cty CC, NCAAse 4/-24 DES 3-20-05 W 92 65 Charlotte Coliseum, NCAAe 2/- RW JACKSONVILLE (UNC 6-0) John S San Antonio, AT&T Ctr, NCAAe 19/9	3-22-19	W	88	73	Columbus, Nationwide Arena, NCAAmw	3/-	RW
Date W-L NC UI Site Rank Coach 1-7-89 L 97 98 home, Smith Center 6/9 DES 12-9-89 L 74 87 away, Carver-Hawkeye Arena 17/- DES 11-24-04 W 106 92 Maui Invitational, Lahaina CC 11/- RW 12-3-14 L 55 60 home, Smith Center, ACC/Big 10 12/- RW 12-8-20 L 80 93 away, Carver-Hawkeye Arena 16/3 RW IOWA STATE (UNC 3-1) U Stie Rank Coach Coach ACC/Big 10 12/- RW Date W-L NC ISU Site Rank Coach 4/- DES 3-19-95 W 73 51 Tallahassee, Leon Cty CC, NCAAse 4/-24 DES 3-20-05 W 92 65 Charlotte Coliseum, NCAAe 2/- RW JACKSONVILLE (UNC 6-0) John S San Antonio, AT&T Ctr, NCAAe 19/9	IOWA (UNC	1-4)					
1-7-89			NC	UI	Site	Rank	Coach
12-9-89	1-7-89	L			home. Smith Center		
11-24-04 W 106 92 Maui Invitational, Lahaina CC 11/- RW 12-3-14	12-9-89	L	74	87		17/-	DES
12-8-20 L 80 93 away, Carver-Hawkeye Arena 16/3 RW	11-24-04	W	106	92	Maui Invitational, Lahaina CC	11/-	RW
Date W-L NC Ste NC Ste NC ACC/Big 10	12-3-14	L	55	60	home, Smith Center, ACC/Big 10	12/-	RW
Date W-L NC ISU Site Rank Coach	12-8-20	L	80	93	away, Carver-Hawkeye Arena	16/3	RW
Date W-L NC ISU Site Rank Coach 12-1-90 W 118 93 Charlotte Coliseum, Diet Pepsi 4/- DES 3-19-95 W 73 51 Tallahassee, Leon Cty CC, NCAAse 4/24 DES 3-20-05 W 92 65 Charlotte Coliseum, NCAAe 2/- RW 3-23-13 L 83 85 San Antonio, AT&T Ctr, NCAAe 19/9 RW JACKSONVILLE (UNC 6-0) Date W-L NC JU Site Rank Coach 12-9-78 W 85 56 home, Carmichael 14/- DES 1-21-85 W 74 68 Greensboro Coliseum 6/- DES 12-17-85 W 69 65 away, Swisher Gym 1/- DES 12-13-86 W 98 69 home, Smith Center 5/- DES 11-27-90 W 104 61 home, Smith Center <td></td> <td></td> <td></td> <td></td> <td>ACC/Big 10</td> <td></td> <td></td>					ACC/Big 10		
Date W-L NC ISU Site Rank Coach 12-1-90 W 118 93 Charlotte Coliseum, Diet Pepsi 4/- DES 3-19-95 W 73 51 Tallahassee, Leon Cty CC, NCAAse 4/24 DES 3-20-05 W 92 65 Charlotte Coliseum, NCAAe 2/- RW 3-23-13 L 83 85 San Antonio, AT&T Ctr, NCAAe 19/9 RW JACKSONVILLE (UNC 6-0) Date W-L NC JU Site Rank Coach 12-9-78 W 85 56 home, Carmichael 14/- DES 1-21-85 W 74 68 Greensboro Coliseum 6/- DES 12-17-85 W 69 65 away, Swisher Gym 1/- DES 12-13-86 W 98 69 home, Smith Center 5/- DES 11-27-90 W 104 61 home, Smith Center <td>INWA STATI</td> <td>(UNC</td> <td>3-1)</td> <td></td> <td></td> <td></td> <td></td>	INWA STATI	(UNC	3-1)				
12-1-90				ISU	Site	Rank	Coach
3-20-05 W 92 65 Charlotte Coliseum, NCAAe 2/- RW 3-23-13 L 83 85 San Antonio, AT&T Ctr, NCAAe 19/9 RW NC	12-1-90	W	118	93	Charlotte Coliseum, Diet Pepsi	4/-	DES
San Antonio, AT&T Ctr, NCAAe 19/9 RW	3-19-95	W	73	51	Tallahassee, Leon Cty CC, NCAAse	4/24	DES
Date W-L NC JU Site Rank Coach	3-20-05	W	92	65	Charlotte Coliseum, NCAAe	2/-	RW
Date W-L NC JU Site Rank Coach 12-9-78 W 85 56 home, Carmichael 14/- DES 1-21-85 W 74 68 Greensboro Coliseum 6/- DES 12-17-85 W 69 65 away, Swisher Gym 1/- DES 12-13-86 W 98 69 home, Smith Center 5/- DES 11-27-90 W 104 61 home, Smith Center 5/- DES 12-17-91 W 98 87 away, Veterans Mem. Coliseum 9/- DES JAMES MADISON (UNC 3-U) Date W-L NC JMU Site Rank Coach 3-13-82 W 52 50 Charlotte Coliseum, NCAAe 1/- DES 3-19-83 W 68 49 Greensboro Coliseum, NCAAe 8/- DES	3-23-13	L	83	85	San Antonio, AT&T Ctr, NCAAe	19/9	RW
Date W-L NC JU Site Rank Coach 12-9-78 W 85 56 home, Carmichael 14/- DES 1-21-85 W 74 68 Greensboro Coliseum 6/- DES 12-17-85 W 69 65 away, Swisher Gym 1/- DES 12-13-86 W 98 69 home, Smith Center 5/- DES 11-27-90 W 104 61 home, Smith Center 5/- DES 12-17-91 W 98 87 away, Veterans Mem. Coliseum 9/- DES JAMES MADISON (UNC 3-U) Date W-L NC JMU Site Rank Coach 3-13-82 W 52 50 Charlotte Coliseum, NCAAe 1/- DES 3-19-83 W 68 49 Greensboro Coliseum, NCAAe 8/- DES	IACKSONVII	IF (IIN	C 6-0)				
12-9-78 W 85 56 home, Carmichael 14/- DES 1-21-85 W 74 68 Greensboro Coliseum 6/- DES 12-17-85 W 69 65 away, Swisher Gym 1/- DES 12-13-86 W 98 69 home, Smith Center 5/- DES 11-27-90 W 104 61 home, Smith Center 5/- DES 12-17-91 W 98 87 away, Veterans Mem. Coliseum 9/- DES JAMES MADISON (UNC 3-0) Date W-L NC JMU Site Rank Coach 3-13-82 W 52 50 Charlotte Coliseum, NCAAe 1/- DES 3-19-83 W 68 49 Greensboro Coliseum, NCAAe 8/- DES				JU	Site	Rank	Coach
1-21-85 W 74 68 Greensboro Coliseum 6/- DES 12-17-85 W 69 65 away, Swisher Gym 1/- DES 12-13-86 W 98 69 home, Smith Center 5/- DES 11-27-90 W 104 61 home, Smith Center 5/- DES 12-17-91 W 98 87 away, Veterans Mem. Coliseum 9/- DES JAMES MADISON (UNC 3-0) Date W-L NC JMU Site Rank Coach 3-13-82 W 52 50 Charlotte Coliseum, NCAAe 1/- DES 3-19-83 W 68 49 Greensboro Coliseum, NCAAe 8/- DES							
12-13-86 W 98 69 home, Smith Center 5/- DES 11-27-90 W 104 61 home, Smith Center 5/- DES 12-17-91 W 98 87 away, Veterans Mem. Coliseum 9/- DES	1-21-85	W			•	6/-	DES
11-27-90 W 104 61 home, Smith Center away, Veterans Mem. Coliseum 5/- DES JAMES MADISON (UNC 3-0) Date W-L NC JMU Site Rank Coach 3-13-82 W 52 50 Charlotte Coliseum, NCAAe 1/- DES 3-19-83 W 68 49 Greensboro Coliseum, NCAAe 8/- DES	12-17-85	W	69	65	away, Swisher Gym	1/-	DES
12-17-91 W 98 87 away, Veterans Mem. Coliseum 9/- DES JAMES MADISON (UNC 3-0) Date W-L NC JMU Site Rank Coach 3-13-82 W 52 50 Charlotte Coliseum, NCAAe 1/- DES 3-19-83 W 68 49 Greensboro Coliseum, NCAAe 8/- DES	12-13-86	W	98	69	home, Smith Center	5/-	DES
JAMES MADISON (UNC 3-0): Date W-L NC JMU Site Rank Coach 3-13-82 W 52 50 Charlotte Coliseum, NCAAe 1/- DES 3-19-83 W 68 49 Greensboro Coliseum, NCAAe 8/- DES	11-27-90	W	104	61	home, Smith Center	5/-	DES
Date W-L NC JMU Site Rank Coach 3-13-82 W 52 50 Charlotte Coliseum, NCAAe 1/- DES 3-19-83 W 68 49 Greensboro Coliseum, NCAAe 8/- DES	12-17-91	W	98	87	away, Veterans Mem. Coliseum	9/-	DES
Date W-L NC JMU Site Rank Coach 3-13-82 W 52 50 Charlotte Coliseum, NCAAe 1/- DES 3-19-83 W 68 49 Greensboro Coliseum, NCAAe 8/- DES	IAMES MAD	ISON (I	INC 3-0	1)			
3-13-82 W 52 50 Charlotte Coliseum, NCAAe 1/- DES 3-19-83 W 68 49 Greensboro Coliseum, NCAAe 8/- DES					Site	Rank	Coach
3-19-83 W 68 49 Greensboro Coliseum, NCAAe 8/- DES							
,							
					Maui Invitational, Lahaina CC		

KANSAS (L	JNC 6-5)					
Date	W-L	NC	UK	Site	Rank	Coach
3-23-57	W (3ot)	54	53	Kansas City, Mun. Aud., NCAA FF	1/2	FM
12-11-59	W	60	49	Raleigh, Reynolds	_	FM
12-17-60	W	78	70	away, Allen Fieldhouse	5/16	FM
1-3-81	L	55	56	Kansas City, Kemper	6/-	DES
11-28-81	W	74	67	Charlotte Coliseum	1/-	DES
3-30-91	L	73	79	Indianapolis Hoosier Dome, NCAA FF	4/12	DES
4-3-93	W	78	68	New Orleans Superdome, NCAA FF	4/9	DES
11-27-02	W	67	56	New York, MSG, preNIT	-/2	MD
4-5-08	L	66	84	San Antonio, Alamodome, NCAA FF	1/4	RW
3-25-12	L	67	80	St. Louis, EJ Dome, NCAAmw	4/5	RW
3-24-13	L	58	70	Kansas City, Sprint Ctr, NCAAs	-/3	RW

UNC at home-0-0; UNC in Lawrence-1-0; UNC at neutral sites-5-5; UNC Largest Win-11 (60-49, 1959-60; 67-56, 2002-03); UNC Largest Loss-18 (66-84, 2007-08); UNC Most Points-78 (1960-61)

UNC Bests vs. Kansa

Points: 25 by York Larese, 12/17/60; by Hubert Davis, 3/30/91 in Indianapolis^; by Donald Williams, 4/3/93 in New Orleans^; by Rashad McCants, 11/27/02 in New York **3F6:** 5 by Donald Williams, 4/3/93 in New Orleans^

Rebounds: 14 by Lee Shaffer, 12/11/59 in Raleigh; by Doug Moe, 12/17/60

Assists: 7 by Jimmy Black, 11/28/81 in Charlotte; by Rick Fox, 3/30/91 in Indianapolis^; by Stilman White, 3/25/12 in St. Louis^

Blocked Shots: 5 by Sean May, 11/27/02 in New York

Steals: 5 by Melvin Scott, 11/27/02 in New York; by Marcus Paige, 3/2413 in Kansas City, Mo. $^{\wedge}$

 $\textbf{Most KU Points vs. UNC:} \ 25 \ \text{by Brandon Rush, } 4/5/08 \ \text{in San Antonio} \land$

KANSAS ST	KANSAS STATE (UNC 5-1)											
Date	W-L	NC	KSU	Site	Rank	Coach						
12-12-59	W	68	52	Raleigh, Reynolds	_	FM						
12-16-60	L	69	77	away, Ahearn Fieldhouse	5/20	FM						
3-21-81	W	82	68	Salt Lake City, Huntsman, NCAAw	6/-	DES						
12-27-86	W	81	62	Kansas City, Kemper	4/-	DES						
12-23-89	W	79	63	Charlotte Coliseum	_	DES						
11-24-15	W	80	70	Kansas City, Sprint Ctr, CBE Classic	9/-	RW						

UNC Bests vs. Kansas State

Points: 31 by York Larese, 12/16/60

Rebounds: 17 by Al Wood, 3/21/81 in Salt Lake City, Utah^

Assists: 7 by King Rice, 12/23/89 in Charlotte
Most KSU Points vs. UNC: 33 by Larry Comley, 12/16/60

KENT STATE (UNC 3-0) Date W-L NC KSU Site Rank Coach 12-6-67 W 107 5/-83 home, Carmichael DES 2-15-78 home, Carmichael 59 11/-W 92 DES 1-2-08 W 90 61 home. Smith Center 1/-RW

1-2-06	VV	90	01	nome, Smith Center	1/-	IK VV
KENTUCKY	(IINC 2	5-16)				
Date	W-L	NC	UK	Site	Rank	Coach
2-29-24	W	41	20	Atlanta, Municipal Auditorium, SoCon	—	NS
1-4-29	W	26	15	away, Alumni Gym	_	JA
2-27-32	W	43	42	Atlanta, Municipal Auditorium, SoCon	_	GS
1-9-50	Ĺ	44	83	away, Alumni Gym	_	TS
12-18-59	L	70	76	away, Memorial Coliseum	-/13	FM
12-13-60	L	65	70	Greensboro Coliseum	5/20	FM
12-17-62	W	68	66	away, Memorial Coliseum	_	DES
12-9-63	L	80	100	away, Memorial Coliseum	-/9	DES
12-7-64	W	82	67	Charlotte Coliseum	13/11	DES
12-13-66	W	64	55	away, Memorial Coliseum	8/4	DES
12-12-67	W	84	77	Greensboro Coliseum	5/4	DES
12-7-68	W	87	77	away, Memorial Coliseum	2/3	DES
12-8-69	L	87	94	Charlotte Coliseum	7/2	DES
12-11-72	W	78	70	Louisville, Freedom Hall	13/8	DES
12-10-73	W	101	84	Greensboro Coliseum	5/10	DES
12-9-74	L	78	90	Louisville, Freedom Hall	9/15	DES
12-8-75	W	90	77	Charlotte Coliseum	4/7	DES
3-19-77	W	79	72	College Park, Cole FH, NCAAe	5/13	DES
12-26-81	W	82	69	Meadowlands	1/2	DES
12-27-89	W	121	110	Louisville, Freedom Hall	24/-	DES
12-10-90	W	84	81	home, Smith Center	10/25	
3-25-95	W	74	61	Birmingham, Jefferson CC, NCAAse	4/2	DES
12-2-00	L	76	93	home, Smith Center	6/-	MD
12-8-01	L	59	79	away, Rupp Arena	-/11	MD
12-7-02	L	81	98	home, Smith Center	12/18	
1-3-04	L	56	61	away, Rupp Arena	9/8	RW
12-4-04	W	91	78	home, Smith Center	9/8	RW
12-3-05	W	83	79	away, Rupp Arena	-/10	RW
12-2-06	W	75	63	home, Smith Center	7/-	RW
12-1-07	W	86 77	77	away, Rupp Arena	1/-	RW
11-18-08 12-5-09	W L	77 66	58 68	home, Smith Center	1/- 10/5	RW RW
12-5-09	L	90	80	away, Rupp Arena	10/5	LZ AA

12-4-10	W	75	73	home, Smith Center	-/10	RW
12-4-10	**	75	75	nome, omiti denter	-/10	1 / 4 /
3-27-11	L	69	76	Newark, Prudential Center, NCAAe	7/11	RW
12-3-11	L	72	73	away, Rupp Arena	5/1	RW
12-14-13	W	82	77	home , Smith Center	18/11	RW
12-13-14	L	70	84	away, Rupp Arena	21/1	RW
12-17-16	L	100	103	Las Vegas, T-Mobile Arena,	7/6	RW
				CBS Sports Classic		
3-26-17	W	75	73	Memphis, FedExForum	5/6	RW
12-22-18	L	72	80	Chicago, United Center,	9/19	RW
				CBS Sports Classic		
12-19-20	W	75	63	Cleveland, Rocket Mortgage Fieldhouse,	22/-	RW
				CBS Sports Classic		

UNC at home—6-2, all at Smith Center; UNC on the road—6-8 (3-2 at Memorial Coliseum, 2-5 at Rupp Arena, 1-1 at Alumni Gym); UNC at neutral sites—13-6 (2-1 in Charlotte, 2-1 in Greensboro, 2-1 in Louisville, 1-0 in Atlanta, 1-0 in Birmingham, 1-0 in Cleveland, 1-0 in College Park, 1-0 in East Rutherford, N.J., 1-0 in Memphis, 1-0 in Raleigh, 0-1 in Chicago, 0-1 in Las Vegas, 0-1 in Newark); Dean Smith vs. Kentucky—13-3; Matt Doherty vs. Kentucky—0-3; Roy Williams vs. Kentucky—9-7; UNC Largest Win—19 (77-58, 2008-09); UNC Largest Loss—42 (44-86, 1949-50; UNC Most Points—121 (121-110, 1989-90)

UNC Bests vs. Kentucky

Points: 34 by Justin Jackson, 12/17/16 in Las Vegas

3FG: 4 by Rick Fox, 12/27/89 in Louisville, Ky.; by Rashad McCants, 12/4/04; by Reyshawn Terry, 12/2/06; by Will Graves, 12/5/09; by Harrison Barnes, 12/3/11; by Marcus Paige, 12/13/14; by Justin Jackson, 12/17/16 in Las Vegas

Rebounds: 20 by Billy Cunningham, 12/9/63 Assists: 13 by King Rice, 12/27/89 in Louisville, Ky. Blocked Shots: 5 by Tyler Zeller, 12/4/10 Steals: 6 by John Kuester, 12/8/75 in Charlotte

Most Kentucky Points vs. UNC: 47 by Malik Monk, 12/17/16 in Las Vegas

LACALLE (II	NC 2.1\					
LASALLE (U Date	<u>NU Z-1)</u> W–L	NC	LU	Site	Rank	Coach
1-11-47	VV-L	62	65	away, Convention Hall	naiin	TS
1-11-47	W	79	72	away, Palestra	4/-	DES
1-9-88	W	96	82	home, Smith Center	4/-	DES
1-9-00	vv	90	02	nome, Smith Center	4/-	DLS
LEHIGH (UN	C 1-0)					
Date	W-L	NC	LU	Site	Rank	Coach
1-2-41	W	62	58	home, Woollen Gym		BL
LENOIR-RH	VNF (IIN	ቦ 1₋1\				
Date	W-L	NC	LRC	Site	Rank	Coach
12-2-48	W	68	51	home, Woollen Gym	_	TS
12-7-49 I	(3 ot)	78	79	away, Hickory Community Center	_	TS
	_ (,			,,,		
LIBERTY (U						
Date	W-L	NC	LC	Site	Rank	Coach
3-18-94	W	71	51	Landover, Capital Centre, NCAAe	1/-	DES
LIPSCOMB (UNC 2-0))				
Date	W-L	NC	LI	Site	Rank	Coach
11-12-201	.0 W	80	66	home, Smith Center	8/-	RW
3-16-18	W	84	66	Charlotte, Spectrum Center, NCAAw	10/-	RW
				· · · · · · · · · · · · · · · · · · ·		
LONG BEAC			_			
Date	W-L	NC	LB	Site	Rank	Coach
12-11-201		96	91	home, Smith Center	_	RW
12-10-201		84	78	home, Smith Center	4/-	RW
11-16-201		78	63	away, Walter Pyramid	11/-	RW
11-15-201	.6 W	93	67	home, Smith Center	5/-	RW
LONG ISLAN	D (UNC	1-0)				
Date	W-L	NC	LIU	Site	Rank	Coach
3-18-11	W	102	87	Charlotte Coliseum, NCAAe	7/-	RW
1011 (11112 4	0.0\					
LSU (UNC 1 Date	0-2) W–L	NC	LSU	Site	Rank	Coach
2-27-25	W-L	35	21		Kalik	MM
2-27-25	L VV	38	44	Atlanta, Municipal Auditorium, SoCon Atlanta, Municipal Auditorium, SoCon		JA
2-24-26 1-3-55	L	30 77	84	away, Parker Coliseum		FM
1-3-55	W	77 95	84 69	home, Woollen Gym	<u> </u>	FM
12-5-60	W	95 77	61	home, Woollen Gym	4/- —	FM
12-14-63	W	76	71			DES
12-14-65	W	76 47	43	away, Parker Coliseum Meadowlands	— 15/-	DES
	W		43 79			DES
1-29-84 2-10-85		90 75	79 70	home, Carmichael	1/10 15/-	DES
	W	75 88	65	away, LSU Assembly Center	15/- 4/-	DES
1-22-94				New Orleans Superdome		
12-18-96 3-21-09	W	67 84	48 70	Greensboro Coliseum NCAAs	12/-	DES RW
3-21-09	VV	04	70	Greensboro Coliseum, NCAAs	2/21	L(AA

LOUISVILLE	(UNC 1	6-7)				
Year	W-L	NC	UL	Site	Rank	Coach
1-23-29	L	19	27	away, Knights of Columbus Gym	_	JA
3-25-72	W	105	91	LA Sports Arena, Final Four	2/4	DES
12-30-72	W	89	86	Honolulu, Blaisdell, Rainbow Classic	11/-	DES
2-27-77	W	96	89	Charlotte Coliseum	9/10	DES
12-29-80	W	86	64	LA Sports Arena, Winston Tire Classic	6/-	DES
3-20-86	L	79	94	Houston, Summit, NCAAw	8/7	DES
3-23-97	W	97	74	Syracuse, Carrier Dome, NCAAe	4/25	DES
12-3-97	W	81	72	Chicago, United Center, Great 8	3/-	BG
12-17-98	W	77	72	home, Smith Center	7/-	BG
12-23-99	L	80	97	away, Freedom Hall	6/-	BG
3-29-08	W	83	73	Charlotte Coliseum, NCAAe	1/13	RW
11-24-13	W	93	84	Uncasville, Conn., Mohegan Sun	24/3	RW
				Hall of Fame Tipoff		
1-10-15	W	72	71	home, Smith Center	18/5	RW
1-31-15	L (ot)	68	78	away, KFC Yum! Center	13/10	
3-12-15	W	70	60	Greensboro Coliseum, ACC	19/14	
2-1-16	L	65	71	away, KFC Yum! Center	2/19	RW
2-22-17	W	74	63	home, Smith Center	8/6	RW
2-17-18	W	93	76	away, KFC Yum! Center	14/-	RW
1-12-19	L	62	83	home, Smith Center	12/-	RW
2-2-19	W	79	69	away, KFC Yum! Center	9/15	RW
3-14-19	W	83	70	Charlotte, Spectrum Center, ACC	3/-	RW
2-22-20	L	55	72	away, KFC Yum! Center	-/11	RW
2-20-21	W	99	54	home, Smith Center	_	RW

(individual series highs may be found on pages 129, 131 and 134)

UNC at home—4-1, all at Smith Center; UNC on the road—2-5 (2-3 KFC Yum! Center, 0-1 at Freedom Hall, 0-1 at Knights of Columbus Gym); UNC at neutral sites—10-1 (3-0 in Charlotte, 2-0 in Los Angeles, 1-0 in Chicago, 1-0 in Greensboro, 1-0 in Honolulu, 1-0 in Syracuse, 1-0 in Uncasville, Conn., 0-1 in Houston); Dean Smith vs. Louisville—5-1; Roy Williams vs. Louisville—9-4; UNC Largest Win—45 (99-54, 2020-21); UNC Largest Loss—21 (62-83, 2018-19); UNC Most Points—105 (105-91, 1971-72)

LOYOLA (CI	HICAGO)	(UNC 2	2-1)			
Date	W-L	NC	LU	Site	Rank	Coach
2-12-30	L	25	26	home, Indoor Athletic Court	_	JA
2-14-59	W	76	57	away, Chicago Stadium	2/-	FM
12-12-04	W	109	60	home, Smith Center	8/-	RW
LOYOLA (M				0.1	D I .	0 1
Date	W–L	NC	LC	Site	Rank	Coach
12-31-47	W	64	47	away, Baltimore Coliseum	_	TS
LOYOLA MA	RYMOU	NT (UN	C 1-0)			
Date	W-L	NC	LMU	Site	Rank	Coach
3-19-88	W	123	97	Salt Lake City, Huntsman, NCAAw	7/15	DES
MANHATTA	N (IINC	1_1)				
Date	W-L	NC	МС	Site	Rank	Coach
3-14-70	L	90	95	New York, MSG, NIT		DES
12-27-85	W	129	45	Miami, Knight Ctr, Orange Bowl Classic	1/-	DES
				, 8		
MARQUETT						
Date	W–L	NC	MU	Site	Rank	Coach
3-28-77	L	59	67	Atlanta, Omni, Final Four	5/7	DES
2-19-86	W	66	64	away, Mecca Arena	1/-	DES
2-15-87	W	83	74	home, Smith Center	3/-	DES
1-13-01	W	84	54	home, Smith Center	9/-	MD
3-25-11	W	81	63	Newark, Prudential Center, NCAAe	7/-	RW
2-24-21	L	70	83	home, Smith Center	_	RW
MARSHALL	(UNC 3	-0)				
Date	W–L	NC	MU	Site	Rank	Coach
12-1-76	W	90	70	home, Carmichael	9/-	DES
1-2-94	W	116	62	home, Smith Center	2/-	DES
12-22-09	W	98	61	home, Smith Center	10/-	RW
		:				
MARYLAND	W-L	23-57) NC	UM	Site	Rank	Coach
Date						
2-5-24 1-31-25	W	26 21	20 16	away, The Gymnasium away, The Gymnasium	_	NS MM
					_	HS
2-9-26	L	22 23	23 28	away, The Gymnasium	_	ЛS
2-7-27	L W			away, The Gymnasium		JA
2-8-27		32	23	away, The Gymnasium	_	
2-19-27	L	19	23	home, Indoor Athletic Court	_	JA
2-8-29	W	28	22	away, The Gymnasium	_	JA
2-8-30	L	26	34	away, The Gymnasium	_	JA
2-19-30	L	22	29	home, Indoor Athletic Court	_	JA
2-10-31	L (ot)	31	33	away, The Gymnasium		JA
2-28-31	L	17	19	Atlanta, Municipal Auditorium, SoCon	_	JA
2-6-32	L	25	26	away, Ritchie Coliseum	_	GS
2-19-32	W	32	26	home, Indoor Athletic Court	_	GS
2-3-33	L	29	42	away, Ritchie Coliseum	_	GS

away, Ritchie Coliseum

GS

1-30-34

W

28

1-18-35 W 39	31	away, Ritchie Coliseum	_	GS	3-2-79	W	102	79	Greensboro Coliseum, ACC	7/- D	ES
1-25-36 W 44	32	away, Ritchie Coliseum	_	WS	1-20-80	L	86	92	home, Carmichael	9/- D	ES
1-29-37 W 41	24	home, Indoor Athletic Court	_	WS	2-7-80	L	69	70	away, Cole Field House	11/7 D	
2-6-37 W 44	35	away, Ritchie Coliseum	_	WS	1-7-81	W	75	66	home, Carmichael	16/8 D	
		3.	_								
1-28-38 W 43	24	home, Indoor Athletic Court	_	WS	2-15-81	W	76	63	away, Cole Field House	10/19 D	
1-20-39 L (ot) 32	34	away, Ritchie Coliseum	_	WS	3-7-81	W	61	60	Landover, Capital Centre, ACC	12/20 D	
2-3-39 L 41	66	home, Woollen Gym	_	WS	1-6-82	W	66	50	away, Cole Field House	1/- D	ES
1-24-41 W 55	36	away, Ritchie Coliseum	_	BL	2-11-82	W	59	56	home, Carmichael	2/- D	ES
2-3-41 W 44	29	home, Woollen Gym	_	BL	1-12-83	W	72	71	home, Carmichael	11/- D	ES
2-20-42 W 34	30	away, Ritchie Coliseum	_	BL	2-16-83	Ľ	94	106	away, Cole Field House		ES
	47			BL	1-12-84	W	74	62			ES
		away, Ritchie Coliseum	_						away, Cole Field House		
2-16-43 L 31	40	home, Woollen Gym	_	BL	2-19-84	W	78	63	home, Carmichael		ES
1-5-45 W 53	28	home, Woollen Gym	_	BC	1-9-85	W	75	74	home, Carmichael	5/- D	ES
1-7-46 W 64	28	home, Woollen Gym	_	BC	2-13-85	W	60	54	away, Cole Field House	13/20 D	ES
2-8-46 W 33	31	away, Ritchie Coliseum	_	ВС	1-14-86	W	71	67	away, Cole Field House	1/- D	ES
2-28-46 W 54	27	Raleigh, Mem. Auditorium, SoCon	_	BC	2-20-86	L (ot)	72	77	home, Smith Center		ES
1-4-47 W 58	42	-		TS	3-7-86		75	85	Greensboro Coliseum, ACC		ES
		home, Woollen Gym	_	I		L			·		
1-24-47 L 57	61	away, Ritchie Coliseum	_	TS	1-8-87	W	98	65	home, Smith Center		ES
1-3-48 W 70	46	home, Woollen Gym	_	TS	2-14-87	W	93	86	away, Cole Field House	3/- D	ES
2-13-48 W 51	47	away, Ritchie Coliseum	_	TS	3-6-87	W	82	63	Landover, Capital Centre, ACC	2/- D	ES
1-3-49 W 55	47	home, Woollen Gym	_	TS	1-14-88	W	71	65	away, Cole Field House	2/- D	ES
2-11-49 W 66	52	away, Ritchie Coliseum	_	TS	2-20-88	W	74	73	home, Smith Center		ES
3-3-49 W 79	61	Durham, Duke Indoor Stadium, SoCon	_	TS	3-12-88	W	74	64	Greensboro Coliseum, ACC		ES
		· · · · · · · · · · · · · · · · · · ·									
1-2-50 W 55	53	home, Woollen Gym	_	TS	1-11-89	W	88	72	home, Smith Center		ES
2-3-50 W 69	56	away, Ritchie Coliseum	_	TS	2-19-89	W	86	75	away, Cole Field House		ES
1-2-51 L 59	67	home, Woollen Gym	_	TS	3-11-89	W	88	58	Atlanta, Omni, ACC	9/- D	ES
1-20-51 L 55	56	away, Ritchie Coliseum	_	TS	1-10-90	L	88	98	away, Cole Field House	— D	ES
1-3-52 W 51	47	home, Woollen Gym	_	TS	2-17-90	L	76	80	home, Smith Center	— D	ES
1-18-52 L 51	71	away, Ritchie Coliseum	_	TS	1-9-91	W	105	73	home, Smith Center		ES
	49		_	FM	2-16-91	W	87	75 75	away, Cole Field House		ES
		home, Woollen Gym							· · · · · · · · · · · · · · · · · · ·		
1-17-53 L 66	68	away, Ritchie Coliseum	_	FM	1-13-92	W	96	76	home, Smith Center		ES
12-18-54 L 60	70	home, Woollen Gym	_	FM	3-1-92	L	80	82	away, Cole Field House	10/- D	ES
2-12-55 L 61	63	away, Ritchie Coliseum	-/11	FM	1-9-93	W	101	73	home, Smith Center	6/- D	ES
12-17-55 W 68	62	away, Cole Field House	16/-	FM	2-9-93	W	77	63	away, Cole Field House	6/- D	ES
1-16-56 W 64	55	home, Woollen Gym	9/-	FM	3-12-93	W	102	66	Charlotte Coliseum, ACC		ES
12-17-56 W 70	61		6/-	FM	1-8-94	W	75	70			ES
		home, Woollen Gym		I					away, Cole Field House		
2-5-57 W (2ot) 65	61	away, Cole Field House	1/-	FM	2-10-94	W	95	89	home, Smith Center		ES
1-11-58 L 61	74	away, Cole Field House	3/11	FM	1-7-95	W	100	90	home, Smith Center	1/7 D	ES
2-22-58 W 66	59	home, Woollen Gym	16/14	l FM	2-7-95	L	73	86	away, Cole Field House	1/8 D	ES
3-8-58 L 74	86	Raleigh, Reynolds, ACC	13/17	7 FM	3-11-95	W (ot)	97	92	Greensboro Coliseum, ACC	4/10 D	ES
2-4-59 W 64	57	home, Woollen Gym	2/-	FM	1-6-96	W (ot)	88	86	away, Cole Field House		ES
				I							
2-21-59 L 51	69	away, Cole Field House	1/-	FM	2-6-96	L	78	84	home, Smith Center	12/- D	
2-3-60 W 75	66	away, Cole Field House	17/-	FM	1-8-97	L	75	85	home, Smith Center	13/19 D	
2-23-60 W 81	64	home, Woollen Gym	_	FM	2-22-97	W	93	81	away, Cole Field House	12/14 D	ES
12-29-60 W 81	57	Raleigh, Reynolds, Dixie Classic	11/-	FM	1-14-98	L (ot)	83	89	away, Cole Field House	1/- B	G
1-16-61 W 58	52	away, Cole Field House	7/-	FM	2-14-98	W	85	67	home, Smith Center	1/24 B	G
2-2-61 W 63	56	home, Woollen Gym	5/-	FM	3-7-98	W (ot)	83	73	Greensboro Coliseum, ACC	4/20 B	
									·		
2-6-62 L 62	79	away, Cole Field House	_	DES	1-13-99	L	76	89	home, Smith Center	9/5 B	
2-19-62 W 70	67	home, Woollen Gym	_	DES	2-13-99	L	64	81	away, Cole Field House	12/7 B	G
1-14-63 W 78	56	away, Cole Field House	10/-	DES	3-6-99	W	86	79	Charlotte Coliseum, ACC	15/5 B	G
2-7-63 W 82	68	home, Woollen Gym	_	DES	1-27-00	W	75	63	home, Smith Center	-/22 B	G
1-13-64 W 97	88	home. Woollen Gvm	_	DES	2-26-00	L	73	81	away, Cole Field House	-/19 B	G
2-18-64 L 64	74	away, Cole Field House		DES	1-10-01	W	86	83	away, Cole Field House	9/6 M	
		•								1/13 M	
1-4-65 L 68	76	away, Cole Field House	_	DES	2-10-01	W	96	82	home, Smith Center		
1-30-65 L 80	91	home, Woollen Gym	_	DES	1-9-02	L	79	112	away, Cole Field House		1D
1-3-66 W 67	52	home, Carmichael	_	DES	2-10-02	L	77	92	home, Smith Center		1D
2-5-66 L 66	76	away, Cole Field House	_	DES	1-22-03	L	66	81	home, Smith Center	-/12 M	1D
3-3-66 W 77	70	Raleigh, Reynolds, ACC	_	DES	2-22-03	L	56	96	away, Comcast Center	-/13 M	1D
2-4-67 W 85	77	home, Carmichael	2/-	DES	3-14-03	W	84	72	Greensboro Coliseum, ACC	-/14 M	
2-22-67 W 79	78	away, Cole Field House	5/-	DES	1-14-04	Ë	84	90	away, Comcast Center		W
		3.			2-15-04						
2-3-68 W 73	67	away, Cole Field House	3/-	DES		W	97	86	home, Smith Center		
2-21-68 W 83	60	home, Carmichael	3/-	DES	1-8-05	W	109	75	home, Smith Center	3/22 R	
2-1-69 W 107	87	home, Carmichael	2/-	DES	2-27-05	W	85	83	away, Comcast Center		W
2-19-69 W 88	86	away, Cole Field House	3/-	DES	2-2-06	W	77	62	away, Comcast Center	— R'	W
1-31-70 W 77	69	away, Cole Field House	9/-	DES	2-26-06	W	81	57	home, Smith Center	21/- R	W
2-18-70 W 90	83	home, Carmichael	13/-	DES	2-25-07	Ľ	87	89	away, Comcast Center		W
	79		20/-		1-19-08		80	82			W
		home, Carmichael		DES		L			home, Smith Center		
2-17-71 W 100	76	away, Cole Field House	8/-	DES	2-3-09	W	108	91	home, Smith Center		W
1-29-72 W 92	72	home, Carmichael	3/18		2-21-09	L (ot)	85	88	away, Comcast Center		W
2-16-72 L (ot) 77	79	away, Cole Field House	3/19	DES	2-7-10	L	71	92	away, Comcast Center	— R'	W
3-11-72 W 73	64	Greensboro Coliseum, ACC	3/13		2-27-11	W	87	76	home, Smith Center	19/- R	W
1-27-73 L 88	94	away, Cole Field House	3/4	DES	2-4-12	W	83	74	away, Comcast Center		W
2-14-73 W 95	85	home, Carmichael	6/10	DES	2-29-12	W	88	64	home, Smith Center		W
1-26-74 W 82	73	home, Carmichael	4/5	DES	3-9-12	W	85	69	Atlanta, Philips Arena, ACC		W
2-13-74 L 80	91	away, Cole Field House	4/6	DES	1-19-13	W	62	52	home, Smith Center		W
3-8-74 L 85	105	Greensboro Coliseum, ACC	6/4	DES	3-6-13	W	79	68	away, Comcast Center	— R	W
1 0F 7F W CO	66	away, Cole Field House	14/2	DES	3-16-13	W	79	76	Greensboro Coliseum, ACC	— R	W
1-25-75 W 69	00	home, Carmichael		DES	2-4-14	W	75	63	home, Smith Center		W
			5/2	DES	12-1-15	W	89	81	home, Smith Center, ACC/Big10	9/2 R	
2-15-75 L 74	96			PLO	12-1-10	VV	U J	OI	nome, omiti denter, ACC/DISTO	JIZ K	* *
2-15-75 L 74 1-25-76 W (ot) 95	96 93	home, Carmichael		DEc							
2-15-75 L 74 1-25-76 W (ot) 95 2-11-76 W 81	96 93 69	home, Carmichael away, Cole Field House	3/4	DES		5-	17 /0-	0		(4 5	
2-15-75 L 74 1-25-76 W (ot) 95 2-11-76 W 81 1-22-77 W 71	96 93 69 68	home, Carmichael away, Cole Field House away, Cole Field House	3/4 4/13	DES					mith Center); UNC on the road – 47-36 (
2-15-75 L 74 1-25-76 W (ot) 95 2-11-76 W 81	96 93 69	home, Carmichael away, Cole Field House	3/4						mith Center); UNC on the road– 47-36 (ee); UNC at neutral sites– 17-4; Dean Sm .		
2-15-75 L 74 1-25-76 W (ot) 95 2-11-76 W 81 1-22-77 W 71	96 93 69 68	home, Carmichael away, Cole Field House away, Cole Field House	3/4 4/13	DES	Center, 29	9-18 at C	Cole Fiel	ld Hous		ith vs. Mary	yland-
2-15-75 L 74 1-25-76 W (ot) 95 2-11-76 W 81 1-22-77 W 71 2-9-77 W 97 1-21-78 W 85	96 93 69 68 70 71	home, Carmichael away, Cole Field House away, Cole Field House home, Carmichael home, Carmichael	3/4 4/13 14/- 5/-	DES DES DES	Center, 29 62-21; Bi	9-18 at C I II Guthri d	ole Fiel ige vs. I	ld Hous Marylan	e); UNC at neutral sites— 17-4; Dean Sm d— 4-4; Matt Doherty vs. Maryland— 3	ith vs. Mary -4; Roy Wil	yland– illiams
2-15-75 L 74 1-25-76 W (ot) 95 2-11-76 W 81 1-22-77 W 97 1-21-78 W 85 2-8-78 W 66	96 93 69 68 70 71 64	home, Carmichael away, Cole Field House away, Cole Field House home, Carmichael home, Carmichael away, Cole Field House	3/4 4/13 14/- 5/- 7/-	DES DES DES DES	Center, 29 62-21; Bi vs. Maryla	9-18 at C I II Guthrid Ind- 15	Cole Fiel Ige vs. I i-5; UN U	ld Hous Marylan C in Ov	e); UNC at neutral sites—17-4; Dean Sm. d— 4-4; Matt Doherty vs. Maryland— 3- ertime— 5-6; UNC Largest Win— 36 (64	ith vs. Mary -4; Roy Wi 4-28, 194	yland- illiams 15-46;
2-15-75 L 74 1-25-76 W (ot) 95 2-11-76 W 81 1-22-77 W 71 2-9-77 W 97 1-21-78 W 85 2-8-78 W 66 1-20-79 W 54	96 93 69 68 70 71 64 53	home, Carmichael away, Cole Field House away, Cole Field House home, Carmichael home, Carmichael away, Cole Field House away, Cole Field House	3/4 4/13 14/- 5/- 7/- 2/19	DES DES DES DES DES	Center, 29 62-21; Bi vs. Maryla 102-66,	9-18 at C I II Guthrid I nd — 15 1992-93	Cole Fiel Ige vs. I i-5; UN U	ld Hous Marylan C in Ov	e); UNC at neutral sites— 17-4; Dean Sm d— 4-4; Matt Doherty vs. Maryland— 3	ith vs. Mary -4; Roy Wi 4-28, 194	yland- illiams 15-46;
2-15-75 L 74 1-25-76 W (ot) 95 2-11-76 W 81 1-22-77 W 97 1-21-78 W 85 2-8-78 W 66	96 93 69 68 70 71 64	home, Carmichael away, Cole Field House away, Cole Field House home, Carmichael home, Carmichael away, Cole Field House	3/4 4/13 14/- 5/- 7/-	DES DES DES DES	Center, 29 62-21; Bi vs. Maryla 102-66, (2004-05	9-18 at C I II Guthrid I nd — 15 1992-93	Cole Fiel Ige vs. I i-5; UN U	ld Hous Marylan C in Ov	e); UNC at neutral sites—17-4; Dean Sm. d— 4-4; Matt Doherty vs. Maryland— 3- ertime— 5-6; UNC Largest Win— 36 (64	ith vs. Mary -4; Roy Wi 4-28, 194	yland- illiams 15-46;

UNC Bests vs. Maryland

Points: 40 by Billy Cunningham, 1/13/64 3FG: 7 by Wayne Ellington, 2/3/09

Rebounds: 30 by Rusty Clark, 2/21/68 (UNC record)

Assists: 16 by Kendall Marshall, 2/4/12 Blocked Shots: 7 by John Henson, 2/27/11 Steals: 7 by Derrick Phelps, 2/10/94

Maryland Points vs. UNC: 38 by Jim O'Brien, 1/27/73 Maryland Rebounds: 21 by Len Elmore, 2/13/74 Maryland Assists: 14 by Steve Blake, 1/9/02

MARYVILLI	F (UNC 1	-0)				
Date	W-L	NC	MC	Site	Rank	Coach
2-3-1916		39	24	home, Bynum Gym	_	CD
MASSACHI						
Date	W–L	NC	UM	Site	Rank	Coach
3-20-71	W	90	49	New York, MSG, NIT	13/-	DES
3-20-73	W	73	63	New York, MSG, NIT	11/-	DES
11-24-93		86	91	New York, MSG, preNIT	1/18	DES
12-20-96		83	69	Meadowlands, Jimmy V Classic	12/-	DES
12-29-00	W	91	60	Charlotte Coliseum, Food Lion Classic	14/-	MD
MCNEESE	STATE (U	INC 1-0)			
Date	W-L	NC	McN	Site	Rank	Coach
12-22-20	12 W	97	63	home, Smith Center	_	RW
MERCER (L	INC 7 O					
Date	W–L	NC	MU	Site	Rank	Coach
3-1-22	W	40	26	Atlanta, Municipal Auditorium, SoCon	_	none
1-23-23	W	33	22	home, Bynum Gym		none
1-8-24	W	34	23	home, Indoor Athletic Court		NS
12-3-69	W	100	52	home, Carmichael	7/-	DES
1-30-78	W	73	70	home, Carmichael	3/-	DES
1-7-80	W	81	63	away, Macon Coliseum	6/-	DES
12-2-80	W	89	74	home, Carmichael	13/-	DES
MIAMI (UN Date	W-L	NC	UM	Site	Rank	Coach
1-13-50	W	55	53	away, Coral Gables Coliseum		TS
1-13-50	W	65	51	away, Coral Gables Coliseum		TS
12-6-86	W	122	77	home, Smith Center	1/-	DES
2-5-90	W	87	74	home, Smith Center	25/-	DES
12-18-99		78	68	Sunrise, Fla., Nat'l Car Rental Ctr,	7/-	BG
12 10 33	**	70	00	Orange Bowl Classic	,,	БС
12-4-00	W	67	45	home, Smith Center	14/-	MD
1-4-03	L (ot)	61	64	away, Convocation Center	_	MD
1-7-04	W	89	64	home, Smith Center	12/-	RW
1-22-05	W	87	67	home, Smith Center	6/-	RW
1-14-06	L	70	81	home, Smith Center	20/-	RW
2-12-06	W	80	70	away, BankUnited Center	23/-	RW
1-31-07	W	105	64	home, Smith Center	3/-	RW
1-23-08	W	98	82	away, BankUnited Center	5/-	RW
1-17-09	W	82	65	home, Smith Center	5/-	RW
2-15-09	W	69	65	away, BankUnited Center	3/-	RW
3-2-10	W	69	62	home, Smith Center	_	RW
1-26-11	W	74	71	away, BankUnited Center	_	RW
3-11-11	W	61	59	Greensboro Coliseum, ACC	6/-	RW
1-10-12	W	73	56	home, Smith Center	3/-	RW
2-15-12	W	73	64	away, BankUnited Center	8/-	RW
1-10-13	L	59	68	home, Smith Center		RW
2-9-13	L	61	87	away, BankUnited Center	-/8	RW
3-17-13	L	77	87	Greensboro Coliseum, ACC	-/9	RW
1-8-14	L	57	63	home, Smith Center	15/	RW
2-28-15	W	73	64 71	away, BankUnited Center	15/-	RW
2-20-16 1-28-17	W L	96 62	71 77	home, Smith Center away, Watsco Center	5/11 9/-	RW RW
3-9-17	W	78	53	Barclays Center, Brooklyn, ACC	9/- 6/-	RW
3-9-17 2-27-18	L VV	76 88	91	home, Smith Center	9/-	RW
3-8-18	W	82	65	Barclays Center, Brooklyn, ACC	12/24	
1-19-19	W	85	76	away, Watsco Center	13/-	RW
2-9-19	W (ot)	88	85	home, Smith Center	8/-	RW
1-25-20	W	94	71	home, Smith Center		RW
1-5-21	W	67	65	away, Watsco Center		RW
1 0 21	* *	07	00	away, watsoo contel		

(individual series highs may be found on pages 129, 131 and 134) UNC at home (all at Smith Center)– 12-4; UNC on the road– 10-3; UNC at Watsco Center/ BankUnited/Convocation Center- 8-3; UNC at neutral sites- 4-1; Roy Williams vs. Miami-20-7; UNC in Overtime- 1-1; UNC Largest Win- 55 (122-77, 1986-87); UNC Largest Loss- 26 (61-87, 2012-13); UNC Most Points- 122 (1986-87)

<u>MIAMI (OHI</u>	<u>0) (UN(</u>	; 3-1)				
Date	W-L	NC	MU	Site	Rank	Coach
2-21-73	L	92	102	home, Carmichael	6/-	DES
2-20-74	W	83	69	home, Carmichael	6/-	DES
2-18-76	W	77	75	away, Millett Hall	3/-	DES
3-19-92	W	68	63	Cincinnati, Riverfront, NCAAse	18/-	DES
MICHIGAN (UNC 4-	4)				
Date	W-L	NC	UM	Site	Rank	Coach
3-14-87	W	109	97	Charlotte Coliseum, NCAAe	2/-	DES
3-25-88	W	78	69	Seattle Kingdome, NCAAw	7/10	DES
3-23-89	L	87	92	Lexington, Ky, Rupp Arena, NCAAse	5/10	DES
12-29-92	L	78	79	Honolulu, Blaisdell, Rainbow Classic	5/6	DES
4-5-93	W	77	71	New Orleans Superdome, NCAA FF	4/3	DES
11-29-17	W	86	71	home, Smith Center, ACC/Big 10	13/-	RW
11-28-18	L	67	84	away, Crisler Center, ACC/Big 10	11/7	RW
11-28-19	L	64	73	Battle 4 Atlantis, Bahamas	6/-	RW

UNC Bests vs. Michigan

Points: 27 by J.R. Reid, 3/14/87 in Charlotte[^]; by Luke Maye, 11/29/17

3FG: 5 by Kenny Smith, 3/14/87 in Charlotte[^]; by Jeff Lebo, 3/23/89 in Lexington, Ky.^; by Donald Williams, 4/5/93 in New Orleans^

Rebounds: 16 by George Lynch, 12/29/92 in Honolulu

Assists: 10 by Steve Bucknall, 3/23/89 in Lexington, Ky.^

Blocked Shots: 2 by Scott Williams, 3/25/88 in Seattle^; by Eric Montross, 12/29/92 in Honolulu; by George Lynch, 4/5/93 in New Orleans^; by Joel Berry II, 11/29/17 Steals: 6 by Derrick Phelps, 12/29/92 in Honolulu

Most Michigan Points vs. UNC: 34 by Glen Rice, 3/23/89 in Lexington, Ky.^

MICHIGAN	STATE (U	NC 12	2-4)			
Date	W-L	NC	MSU	Site	Rank	Coach
3-22-57	W (3ot)	74	70	Kansas City, Mun. Aud., NCAA FF	1/11	FM
12-30-58	L	58	75	Raleigh, Reynolds, Dixie Classic	3/7	FM
12-6-76	W	81	58	away, Jenison Field House	9/-	DES
12-16-78	W	70	69	home, Carmichael	13/3	DES
11-21-95	W	92	70	Maui Invitational, Lahaina CC	20/-	DES
3-19-98	W	73	58	Greensboro Coliseum, NCAAe	1/16	BG
12-1-99	L	76	86	home, Smith Center, ACC/Big 10	2/8	BG
1-29-00	L	64	77	away, Breslin Center, ACC/Big 10	6/3	MD
4-2-05	W	87	71	St Louis, EJ Dome, NCAA FF	2/15	RW
3-17-07	W	81	67	Winston-Salem, LJVM, NCAAe	4/-	RW
12-3-08	W	98	63	Detroit, Ford Field, ACC/Big 10	1/13	RW
4-6-09	W	89	72	Detroit, Ford Field, Final Four	2/8	RW
12-1-09	W	89	82	home, Smith Center, ACC/Big 10	10/9	RW
11-11-11	W	67	55	USS Carl Vinson, San Diego	1/-	RW
12-4-13	W	79	65	away, Breslin Center, ACC/Big 10	-/1	RW
11-26-17	L	45	63	Portland, Moda Center, PK80	9/4	RW

UNC at home- 1-2; UNC at Smith Center- 1-1; UNC in Lansing- 2-1; UNC at neutral sites-8-2; UNC Largest Win- 35 (98-63, 2008-09); UNC Largest Loss- 18 (45-63, 2017-18)

UNC Bests vs. Michigan State

Points: 33 by Tyler Hansbrough, 3/17/07 in Winston-Salem^

3FG: 4 by Dante Calabria, 11/21/95 in Maui

Rebounds: 17 by Pete Brennan, 3/22/57 in Kansas City, Mo.^

Assists: 11 by Ed Cota, 12/199

Blocked Shots: 9 by John Henson, 11/11/11 on USS Carl Vinson, San Diego

Steals: 8 by Ty Lawson, 4/6/09 in Detroit^

Most Michigan State Points vs. UNC: 31 by Morris Peterson, 12/1/99

MIDDLE TEN	INESSE	E STAT	E (UNC 4	l-0)		
Date	W-L	NC	MTSU	Site	Rank	Coach
3-14-85	W	76	57	South Bend, A&CC, NCAAse	7/-	DES
2-1-97	W	99	49	home, Smith Center	19/-	DES
11-14-97	W	84	56	home, Smith Center	4/-	BG
11-30-98	W	75	54	away, Murphy Center	3/-	BG
MILLIGAN (UNC O-1	1)				
Date	W-L	NC	MC	Site	Rank	Coach
12-11-43	L	35	42	home, Woollen Gym	_	BL
MINNESOTA	(UNC :	3-2)				
Date	W-L	NC	UM	Site	Rank	Coach
12-20-57	W	73	67	Lexington, Ky., Memorial Coliseum	1/10	FM
12-28-59	W	72	65	Raleigh, Reynolds, Dixie Classic		FM
12-30-80	L	60	76	LA Sports Arena, Winston Tire Classic	6/-	DES
11-26-93	W	90	76	New York, MSG, preNIT	1/9	DES
11-19-10	L	67	72	San Juan, Puerto Rico Tip-Off	8/-	RW
MISSISSIPP	PI (UNC	1-1)				
Date	W-L	NC	UM	Site	Rank	Coach

Atlanta, Municipal Auditorium, SoCon —

HS

Atlanta, Municipal Auditorium, SoCon

2-28-23

W

38

23

3-1-26

MISSISSIPP	I COLLI	GE (UN	IC 1-0)				UNLV (UNC	5-1)					
Date	W-L	NC	MC	Site	Rank	Coach	Date	W-L	NC	UNLV	Site		Coach
2-27-23	W	28	21	Atlanta, Municipal Auditorium, SoCon	_	none	3-26-77	W	84	83	Atlanta, Omni, Final Four	5/4	DES
MISSISSIPP	OI CTATI	: /UNC (c 0)				12-1-85	W	65	60	Anchorage, Sullivan Arena Great Alaska Shootout	1/16	DES
Date	W-L	NC	MSU	Site	Rank	Coach	12-4-99	W	102	78	Charlotte Coliseum, Food Lion Classic	2/-	BG
3-3-24	W	33	23	Atlanta, Municipal Auditorium, SoCon	_	NS	11-26-11	Ľ	80	90	Las Vegas Inv., Orleans Arena	1/-	RW
3-2-26	W	38	23	Atlanta, Municipal Auditorium, SoCon	_	HS	12-29-12	W	79	73	home, Smith Center	-/20	RW
3-1-29	W	43	18	Atlanta, Municipal Auditorium, SoCon	_	JA	11-30-20	W	78	51	Asheville, Civic Center,	14/-	RW
12-18-64	W	84	80	Blacksburg, Cassell, Va. Tech Inv.	_	DES					Camping World Maui Invitational		
3-20-10 11-19-12	W	76 95	74 49	away, Humphrey Coliseum, NIT Maui Invitational, Lahaina CC	— 9/-	RW RW	UNC Bests v	ro LIMI	v				
11-19-12	VV	95	49	Maur IIIVItational, Lanama CC	91-	L/ AA			-	en 3/2	6/77 in Atlanta^		
MISSISSIPP	PI VALLE	Y STAT	E (UNC	1-0)							1 in Las Vegas, RJ Davis, 11/30/20 in	Ashevil	lle
Date	W-L	NC	MVS	Site	Rank	Coach					1/30/20 in Asheville		
11-20-201	1 W	101	75	home, Smith Center	1/-	RW					in Charlotte		
											wood, 12/4/99 in Charlotte		
MISSOURI (1184	Cita	Dank	0	Steals: 4 by	/ P.J. F	lairston	, 12/29	/12		
Date 11-27-82	W–L L	NC 60	UM 64	Site St. Louis, Checker Dome	Rank 3/15	Coach DES	NEWBERRY	(IINC 1	۰۵۱				
12-30-82	W	73	58	Honolulu, Blaisdell, Rainbow Classic		DES	Date	W-L	NC	NC	Site	Rank	Coach
11-26-83	W	64	57	Greensboro Coliseum	1/-	DES	2-25-22	W	32	27	Atlanta, Municipal Auditorium, SoCon	_	none
12-30-84	L	76	81	Honolulu, Hawaii Pacific Invit.,	7/-	DES					•		
				Bloch Arena			NEW MEXIC			-			
11-29-85	W	84	63	Anchorage, Sullivan Arena	1/-	DES	Date	W–L	NC	NMSU	Site	Rank	Coach
11 02 00		0.1	0.1	Great Alaska Shootout	E/12	DEC	3-15-75	W	93	69	Charlotte Coliseum, NCAAe	7/-	DES
11-23-88 12-3-88	L W	81 76	91 60	New York, MSG, preNIT Charlotte Coliseum, Diet Pepsi	5/13 10/8	DES DES	NEW ORLEA	NS (IIN	r 1-0)				
11-26-89	Ľ	73	80	Maui Invitational, Lahaina CC	7/11	DES	Date	W-L	NC	UNO	Site	Rank	Coach
3-17-00	W	84	70	Birmingham, Jefferson CC, NCAAs	_	BG	3-15-96	W	83	62	Richmond Coliseum, NCAAe	25/-	DES
UNC Bests v							NEW YORK						_
				, 3/17/2000 in Birmingham, Ala.^			Date	W–L	NC	NYU	Site	Rank	
				ood, 3/17/2000 in Birmingham, Ala.^			1-15-36 1-15-37	L	33 30	55 37	away, Madison Square Garden	_	WS WS
ASSISIS: 10	by Eu	Cota, 5	0/1//20	00 in Birmingham, Ala.^			2-5-38	L W	57	37 39	away, Madison Square Garden home, Indoor Athletic Court	_	WS
Most MU Po	nints: 2	4 by Je	ff Stror	ng, Dec. 30, 1984			1-18-41	L	49	53	home, Woollen Gym		BL
		. 2, 00	01.0.	.5, 200, 00, 150 .			12-27-45	W	43	41	away, Madison Square Garden	_	BC
MONMOUTH	(UNC	1-0)					3-21-46	W	57	49	New York, MSG, NCAAe	_	ВС
Date	W-L	NC	M	Site	Rank	Coach	1-14-47	W	50	48	away, Madison Square Garden	_	TS
1-1-2012	W	102	65	home, Smith Center	5/-	RW	2-3-47	L	47	60	home, Woollen Gym	_	TS
													TS
12-28-201	.6 W	102	74	home, Smith Center	9/-	RW	1-15-48	L	34	63	away, Madison Square Garden		
				home, Smith Center	9/-	RW	1-6-49	L	48	72	away, Madison Square Garden	-/20	TS
MOUNT ST.	MARY'S	S (UNC	1-0)	, 			1-6-49 1-4-51	L L	48 60	72 66	away, Madison Square Garden away, Madison Square Garden	-/20 —	TS TS
	MARY'S W-L	S (UNC NC	1-0) MSM	Site	Rank	Coach	1-6-49 1-4-51 2-7-53	L L L	48 60 78	72 66 82	away, Madison Square Garden away, Madison Square Garden home, Woollen Gym	-/20 — —	TS TS FM
MOUNT ST. Date	MARY'S	S (UNC	1-0)	, 			1-6-49 1-4-51	L L	48 60	72 66	away, Madison Square Garden away, Madison Square Garden home, Woollen Gym away, Madison Square Garden	-/20 —	TS TS
MOUNT ST. Date	MARY'S W-L W	NC 113	1-0) MSM 74	Site	Rank	Coach	1-6-49 1-4-51 2-7-53 12-20-56	L L W	48 60 78 64	72 66 82 59	away, Madison Square Garden away, Madison Square Garden home, Woollen Gym	-/20 — — 3/-	TS TS FM FM
MOUNT ST. Date 3-21-08 MURRAY ST Date	MARY'S W-L W TATE (UI	S (UNC NC 113 NC 2-0) NC	1-0) MSM 74	Site Raleigh, RBC Center, NCAAe Site	Rank 1/-	Coach RW	1-6-49 1-4-51 2-7-53 12-20-56 2-12-64 2-6-65 2-9-66	L L W L W	48 60 78 64 68 100 78	72 66 82 59 69 78 83	away, Madison Square Garden away, Madison Square Garden home, Woollen Gym away, Madison Square Garden away, Madison Square Garden Greensboro away, Madison Square Garden	-/20 — 3/- —	TS TS FM FM DES DES DES
MOUNT ST. Date 3-21-08 MURRAY ST Date 3-17-95	MARY'S W-L W ATE (U) W-L W	NC 2-0) NC 80	1-0) MSM 74 MSU 70	Site Raleigh, RBC Center, NCAAe Site Tallahassee, Leon Cty CC, NCAAse	Rank 1/- Rank 4/-	Coach RW	1-6-49 1-4-51 2-7-53 12-20-56 2-12-64 2-6-65	L L W L	48 60 78 64 68 100	72 66 82 59 69 78	away, Madison Square Garden away, Madison Square Garden home, Woollen Gym away, Madison Square Garden away, Madison Square Garden Greensboro	-/20 — 3/- —	TS TS FM FM DES DES
MOUNT ST. Date 3-21-08 MURRAY ST Date	MARY'S W-L W TATE (UI	S (UNC NC 113 NC 2-0) NC	1-0) MSM 74	Site Raleigh, RBC Center, NCAAe Site	Rank 1/-	Coach RW	1-6-49 1-4-51 2-7-53 12-20-56 2-12-64 2-6-65 2-9-66 12-17-66	L L W L W L	48 60 78 64 68 100 78 95	72 66 82 59 69 78 83	away, Madison Square Garden away, Madison Square Garden home, Woollen Gym away, Madison Square Garden away, Madison Square Garden Greensboro away, Madison Square Garden	-/20 — 3/- —	TS TS FM FM DES DES DES
MOUNT ST. Date 3-21-08 MURRAY ST Date 3-17-95 3-17-06	MARY'S W-L W FATE (UI W-L W	NC 2-0) NC 80	1-0) MSM 74 MSU 70	Site Raleigh, RBC Center, NCAAe Site Tallahassee, Leon Cty CC, NCAAse	Rank 1/- Rank 4/-	Coach RW	1-6-49 1-4-51 2-7-53 12-20-56 2-12-64 2-6-65 2-9-66 12-17-66	L L W L W L W	48 60 78 64 68 100 78 95	72 66 82 59 69 78 83 58	away, Madison Square Garden away, Madison Square Garden home, Woollen Gym away, Madison Square Garden away, Madison Square Garden Greensboro away, Madison Square Garden Greensboro	-/20 — 3/- — — 6/-	TS TS FM FM DES DES DES
MOUNT ST. Date 3-21-08 MURRAY ST Date 3-17-95 3-17-06 NAVY (UNC	MARY'S W-L W ATE (UI W-L W W	NC 2-0) NC 80 69	1-0) MSM 74 MSU 70 65	Site Raleigh, RBC Center, NCAAe Site Tallahassee, Leon Cty CC, NCAAse Dayton Arena, NCAAe	Rank 1/- Rank 4/- 10/-	Coach RW Coach DES RW	1-6-49 1-4-51 2-7-53 12-20-56 2-12-64 2-6-65 2-9-66 12-17-66 NIAGARA (U	L L W L W L W	48 60 78 64 68 100 78 95	72 66 82 59 69 78 83 58	away, Madison Square Garden away, Madison Square Garden home, Woollen Gym away, Madison Square Garden away, Madison Square Garden Greensboro away, Madison Square Garden Greensboro	-/20 3/- 6/-	TS TS FM FM DES DES DES DES
MOUNT ST. Date 3-21-08 MURRAY ST Date 3-17-95 3-17-06 NAVY (UNC Date	MARY'S W-L W-L W-L W W-L W-L	NC 2-0) NC 80 69	1-0) MSM 74 MSU 70 65	Site Raleigh, RBC Center, NCAAe Site Tallahassee, Leon Cty CC, NCAAse Dayton Arena, NCAAe Site	Rank 1/- Rank 4/-	Coach RW Coach DES RW	1-6-49 1-4-51 2-7-53 12-20-56 2-12-64 2-6-65 2-9-66 12-17-66	L L W L W L W	48 60 78 64 68 100 78 95	72 66 82 59 69 78 83 58	away, Madison Square Garden away, Madison Square Garden home, Woollen Gym away, Madison Square Garden away, Madison Square Garden Greensboro away, Madison Square Garden Greensboro	-/20 — 3/- — — 6/-	TS TS FM FM DES DES DES
MOUNT ST. Date 3-21-08 MURRAY ST Date 3-17-95 3-17-06 NAVY (UNC	MARY'S W-L W ATE (UI W-L W W	NC 2-0) NC 80 69	1-0) MSM 74 MSU 70 65	Site Raleigh, RBC Center, NCAAe Site Tallahassee, Leon Cty CC, NCAAse Dayton Arena, NCAAe	Rank 1/- Rank 4/- 10/-	Coach RW Coach DES RW	1-6-49 1-4-51 2-7-53 12-20-56 2-12-64 2-6-65 2-9-66 12-17-66 NIAGARA (U	L L W L W L W W M-L W	48 60 78 64 68 100 78 95 NC 121	72 66 82 59 69 78 83 58	away, Madison Square Garden away, Madison Square Garden home, Woollen Gym away, Madison Square Garden away, Madison Square Garden Greensboro away, Madison Square Garden Greensboro	-/20 3/- 6/-	TS TS FM FM DES DES DES DES
MOUNT ST. Date 3-21-08 MURRAY ST Date 3-17-95 3-17-06 NAVY (UNC Date 2-11-20	MARY'S W-L W-L W-W W-L W-L L	NC 2-0) NC 80 69	1-0) MSM 74 MSU 70 65 USNA 37	Site Raleigh, RBC Center, NCAAe Site Tallahassee, Leon Cty CC, NCAAse Dayton Arena, NCAAe Site away, Dahlgren Hall	Rank 1/- Rank 4/- 10/-	Coach DES RW Coach FB	1-6-49 1-4-51 2-7-53 12-20-56 2-12-64 2-6-65 2-9-66 12-17-66 NIAGARA (U Date 12-30-78	L L W L W L W W M-L W	48 60 78 64 68 100 78 95 NC 121	72 66 82 59 69 78 83 58	away, Madison Square Garden away, Madison Square Garden home, Woollen Gym away, Madison Square Garden away, Madison Square Garden Greensboro away, Madison Square Garden Greensboro	-/20 3/- 6/-	TS TS FM FM DES DES DES DES
MOUNT ST. Date 3-21-08 MURRAY ST Date 3-17-95 3-17-06 NAVY (UNC Date 2-11-20 2-9-21 2-4-25 2-6-26	MARY'S W-L W W-L W W 6-14) W-L L L L L L (ot)	NC 2-0) NC 80 69 NC 24 24 20 30	MSU 70 65 USNA 37 50 39 31	Site Raleigh, RBC Center, NCAAe Site Tallahassee, Leon Cty CC, NCAAse Dayton Arena, NCAAe Site away, Dahlgren Hall	Rank 1/- Rank 4/- 10/- Rank —	Coach RW Coach DES RW Coach FB FB MM HS	1-6-49 1-4-51 2-7-53 12-20-56 2-12-64 2-6-65 2-9-66 12-17-66 NIAGARA (U Date 12-30-78 NICHOLLS (I) Date 12-19-07	L L W L W L W-L W-L W-L W-L	48 60 78 64 68 100 78 95 NC 121	72 66 82 59 69 78 83 58 NU 69	away, Madison Square Garden away, Madison Square Garden home, Woollen Gym away, Madison Square Garden away, Madison Square Garden Greensboro away, Madison Square Garden Greensboro Site Rochester, War Mem., Kodak Classic Site home, Smith Center	-/20 3/ 6/- Rank 5/-	TS TS FM FM DES DES DES DES DES
MOUNT ST. Date 3-21-08 MURRAY ST Date 3-17-95 3-17-06 NAVY (UNC Date 2-11-20 2-9-21 2-4-25 2-6-26 2-9-27	MARY'S W-L W W-L W W 6-14) L L L L L (ot) L	NC 2-0) NC 80 69 NC 24 24 20 30 26	MSU 70 65 USNA 37 50 39 31 31	Site Raleigh, RBC Center, NCAAe Site Tallahassee, Leon Cty CC, NCAAse Dayton Arena, NCAAe Site away, Dahlgren Hall	Rank 1/- Rank 4/- 10/- Rank — — —	Coach PES RW Coach FB FB MM HS JA	1-6-49 1-4-51 2-7-53 12-20-56 2-12-64 2-6-65 2-9-66 12-17-66 NIAGARA (U Date 12-30-78 NICHOLLS (I)	L L W L W W NC 1-0 W-L W	48 60 78 64 68 100 78 95 NC 121	72 66 82 59 69 78 83 58 NU 69	away, Madison Square Garden away, Madison Square Garden home, Woollen Gym away, Madison Square Garden away, Madison Square Garden Greensboro away, Madison Square Garden Greensboro	-/20 3/- 6/- Rank 5/-	TS TS FM FM DES DES DES DES DES Coach DES
MOUNT ST. Date 3-21-08 MURRAY ST Date 3-17-95 3-17-06 NAVY (UNC Date 2-11-20 2-9-21 2-4-25 2-6-26 2-9-27 2-22-30	MARY'S W-L W W-L W W 6-14) L L L L L (ot) L W	NC 2-0) NC 80 69 NC 24 24 20 30 26 43	MSU 70 65 USNA 37 50 39 31 31 33	Site Raleigh, RBC Center, NCAAe Site Tallahassee, Leon Cty CC, NCAAse Dayton Arena, NCAAe Site away, Dahlgren Hall	Rank 1/- Rank 4/- 10/- Rank — — — —	Coach RW Coach DES RW Coach FB FB MM HS JA GS	1-6-49 1-4-51 2-7-53 12-20-56 2-12-64 2-6-65 2-9-66 12-17-66 NIAGARA (U Date 12-30-78 NICHOLLS (I Date 12-19-07 12-19-11	L L W L W W-L W-L W-L W-L W-W-W-W-W-W-W-	48 60 78 64 68 100 78 95 NC 121 D) NC 88 99	72 66 82 59 69 78 83 58 NU 69	away, Madison Square Garden away, Madison Square Garden home, Woollen Gym away, Madison Square Garden away, Madison Square Garden Greensboro away, Madison Square Garden Greensboro Site Rochester, War Mem., Kodak Classic Site home, Smith Center	-/20 3/ 6/- Rank 5/-	TS TS FM FM DES DES DES DES DES
MOUNT ST. Date 3-21-08 MURRAY ST Date 3-17-95 3-17-06 NAVY (UNC Date 2-11-20 2-9-21 2-4-25 2-6-26 2-9-27 2-22-30 2-4-33	MARY'S W-L W W-L W W-L L L L L L L W L W L L L L	NC 2-0) NC 80 69 NC 24 24 20 30 26 43 40	MSU 70 65 USNA 37 50 39 31 31 33 66	Site Raleigh, RBC Center, NCAAe Site Tallahassee, Leon Cty CC, NCAAse Dayton Arena, NCAAe Site away, Dahlgren Hall	Rank 1/- Rank 4/- 10/- Rank	Coach RW Coach DES RW Coach FB FB MM HS JA GS GS	1-6-49 1-4-51 2-7-53 12-20-56 2-12-64 2-6-65 2-9-66 12-17-66 NIAGARA (U Date 12-30-78 NICHOLLS (I Date 12-19-07 12-19-11	L L W L W W-L W-L W-L W-L W	48 60 78 64 68 100 78 95) NC 121 0) NC 88 99	72 66 82 59 69 78 83 58 NU 69 NI 78 49	away, Madison Square Garden away, Madison Square Garden home, Woollen Gym away, Madison Square Garden away, Madison Square Garden Greensboro away, Madison Square Garden Greensboro Site Rochester, War Mem., Kodak Classic Site home, Smith Center home, Smith Center	-/20 3/- 6/- Rank 5/- Rank 1/- 5/-	TS TS FM FM DES DES DES DES DES Coach RW RW
MOUNT ST. Date 3-21-08 MURRAY ST Date 3-17-95 3-17-06 NAVY (UNC. Date 2-11-20 2-9-21 2-4-25 2-6-26 2-9-27 2-22-30 2-4-33 1-31-34	MARY'S W-L W W-L W W-L L L L L W U L L L U L L U L U L U L L U L U	NC 2-0) NC 80 69 NC 24 24 20 30 26 43 40 24	MSW 70 65 USNA 37 50 39 31 31 33 666 26	Site Raleigh, RBC Center, NCAAe Site Tallahassee, Leon Cty CC, NCAAse Dayton Arena, NCAAe Site away, Dahlgren Hall	Rank 1/- Rank 4/- 10/- Rank	Coach RW Coach DES RW Coach FB FB MM HS JA GS GS GS	1-6-49 1-4-51 2-7-53 12-20-56 2-12-64 2-6-65 2-9-66 12-17-66 NIAGARA (U Date 12-30-78 NICHOLLS (I Date 12-19-07 12-19-11 UNC ASHEV Date	L L W L W W-L W-L W-L W-L W-L	48 60 78 64 68 100 78 95) NC 121 0) NC 88 99 NC 8-0 NC	72 66 82 59 69 78 83 58 NU 69 NI 78 49	away, Madison Square Garden away, Madison Square Garden home, Woollen Gym away, Madison Square Garden away, Madison Square Garden Greensboro away, Madison Square Garden Greensboro Site Rochester, War Mem., Kodak Classic Site home, Smith Center home, Smith Center	-/20 3/ 6/- Rank 5/- Rank 1/- 5/-	TS TS FM FM DES DES DES DES Coach DES Coach RW RW
MOUNT ST. Date 3-21-08 MURRAY ST Date 3-17-95 3-17-06 NAYY (UNC Date 2-11-20 2-9-21 2-4-25 2-6-26 2-9-27 2-22-30 2-4-33 1-31-34 1-19-35	MARY'S W-L W W-L W W 6-14) L L L L L C(ot) L W U W	NC 2-0) NC 80 69 NC 24 24 20 30 26 43 40 24 30	MSU 70 65 USNA 37 50 39 31 31 33 66 26 19	Site Raleigh, RBC Center, NCAAe Site Tallahassee, Leon Cty CC, NCAAse Dayton Arena, NCAAe Site away, Dahlgren Hall	Rank 1/- Rank 4/- 10/- Rank — — — — — — —	Coach RW Coach DES RW Coach FB FB MM HS JA GS GS GS GS GS	1-6-49 1-4-51 2-7-53 12-20-56 2-12-64 2-6-65 2-9-66 12-17-66 NIAGARA (U Date 12-30-78 NICHOLLS (I Date 12-19-07 12-19-11 UNC ASHEV Date 12-31-94	L L W L W L W-L W-L W-L W-L W W	48 60 78 64 68 100 78 95 NC 121 0) NC 88 99 NC 8-0 NC 95	72 66 82 59 69 78 83 58 NU 69 NI 78 49	away, Madison Square Garden away, Madison Square Garden home, Woollen Gym away, Madison Square Garden away, Madison Square Garden Greensboro away, Madison Square Garden Greensboro Site Rochester, War Mem., Kodak Classic Site home, Smith Center home, Smith Center	-/20 3/ 6/- Rank 5/- Rank 1/- 5/-	TS TS FM FM DES DES DES DES DES Coach RW RW Coach DES
MOUNT ST. Date 3-21-08 MURRAY ST Date 3-17-95 3-17-06 NAVY (UNC Date 2-11-20 2-9-21 2-4-25 2-6-26 2-9-27 2-22-30 2-4-33 1-31-34 1-19-35 2-8-36	MARY'S W-L W W-L W W-L L L L L W U L L L U L L U L U L U L L U L U	NC 2-0) NC 80 69 NC 24 20 30 26 43 40 24 30 39	MSW 70 65 USNA 37 50 39 31 31 33 666 26	Site Raleigh, RBC Center, NCAAe Site Tallahassee, Leon Cty CC, NCAAse Dayton Arena, NCAAe Site away, Dahlgren Hall home, Indoor Athletic Court	Rank 1/- Rank 4/- 10/- Rank	Coach RW Coach DES RW Coach FB FB MM HS JA GS GS GS GS WS	1-6-49 1-4-51 2-7-53 12-20-56 2-12-64 2-6-65 2-9-66 12-17-66 NIAGARA (U Date 12-30-78 NICHOLLS (I Date 12-19-07 12-19-11 UNC ASHEV Date 12-31-94 12-28-95	L L W L W W-L W-L W-L W-L W-L	48 60 78 64 68 100 78 95) NC 121 0) NC 88 99 NC 88 99	72 66 82 59 69 78 83 58 NU 69 NI 78 49	away, Madison Square Garden away, Madison Square Garden home, Woollen Gym away, Madison Square Garden away, Madison Square Garden Greensboro away, Madison Square Garden Greensboro Site Rochester, War Mem., Kodak Classic Site home, Smith Center home, Smith Center away, Asheville Civic Center	-/20 3/ 6/- Rank 5/- Rank 1/- 5/-	TS TS FM FM DES DES DES DES Coach DES Coach RW RW
MOUNT ST. Date 3-21-08 MURRAY ST Date 3-17-95 3-17-06 NAYY (UNC Date 2-11-20 2-9-21 2-4-25 2-6-26 2-9-27 2-22-30 2-4-33 1-31-34 1-19-35	MARY'S W-L W W-L W M-L L L L Cot) L W W W	NC 2-0) NC 80 69 NC 24 24 20 30 26 43 40 24 30	MSW 70 65 USNA 37 50 39 31 31 33 66 26 19 25	Site Raleigh, RBC Center, NCAAe Site Tallahassee, Leon Cty CC, NCAAse Dayton Arena, NCAAe Site away, Dahlgren Hall	Rank 4/- 10/- Rank	Coach RW Coach DES RW Coach FB FB MM HS JA GS GS GS GS GS	1-6-49 1-4-51 2-7-53 12-20-56 2-12-64 2-6-65 2-9-66 12-17-66 NIAGARA (U Date 12-30-78 NICHOLLS (I Date 12-19-07 12-19-11 UNC ASHEV Date 12-31-94	L L L W W L W W-L W W-L W W-L W W-L W W-L W W	48 60 78 64 68 100 78 95 NC 121 0) NC 88 99 NC 8-0 NC 95	72 66 82 59 69 78 83 58 NU 69 NI 78 49	away, Madison Square Garden away, Madison Square Garden home, Woollen Gym away, Madison Square Garden away, Madison Square Garden Greensboro away, Madison Square Garden Greensboro Site Rochester, War Mem., Kodak Classic Site home, Smith Center home, Smith Center	-/20 3/ 6/- Rank 5/- Rank 1/- 5/-	TS TS FM FM DES DES DES DES DES Coach RW RW Coach DES DES
MOUNT ST. Date 3-21-08 MURRAY ST Date 3-17-95 3-17-06 NAVY (UNC Date 2-11-20 2-9-21 2-4-25 2-6-26 2-9-27 2-22-30 2-4-33 1-31-34 1-19-35 2-8-36 1-21-39	MARY'S W-L W W-L W W-L L L L (ot) L W L W L W L W L W U W L W W L	NC 2-0) NC 80 69 NC 24 24 20 30 30 26 43 40 24 30 39 38	MSW 74 850 850 850 850 850 850 850 850 850 850	Site Raleigh, RBC Center, NCAAe Site Tallahassee, Leon Cty CC, NCAAse Dayton Arena, NCAAe Site away, Dahlgren Hall home, Indoor Athletic Court away, Dahlgren Hall	Rank 4/- 10/- Rank — — — — — — — — — — — — — — — —	Coach RW Coach FB FB MM HS JA GS GS GS WS WS	1-6-49 1-4-51 2-7-53 12-20-56 2-12-64 2-6-65 2-9-66 12-17-66 NIAGARA (U Date 12-30-78 NICHOLLS (I Date 12-19-07 12-19-11 UNC ASHEV Date 12-28-95 12-28-95	L L U W L W W-L W-L W-L W W-L W W-L W W-L W W-L W W-L W W W W	48 60 78 64 68 100 78 95 NC 121 0) NC 88 99 NC 8-0 NC 95 66 89	72 66 82 59 69 78 83 58 NU 69 NI 78 49 49	away, Madison Square Garden away, Madison Square Garden home, Woollen Gym away, Madison Square Garden away, Madison Square Garden Greensboro away, Madison Square Garden Greensboro Site Rochester, War Mem., Kodak Classic Site home, Smith Center home, Smith Center away, Asheville Civic Center home, Smith Center	-/20 3/ 6/- Rank 5/- Rank 1/- 5/- Rank 1/- 23/-	TS TS FM FM DES DES DES DES Coach DES Coach RW RW Coach DES RW RW
MOUNT ST. Date 3-21-08 MURRAY ST Date 3-17-95 3-17-06 NAVY (UNC Date 2-11-20 2-9-21 2-4-25 2-6-26 2-9-27 2-22-30 2-4-33 1-31-34 1-19-35 2-8-36 1-21-39 1-27-40 1-25-41	MARY'S W-L W W-L W W-L L L L L L W W L W W U W W W W W W W W	NC 2-0) NC 80 69 NC 24 24 20 30 26 43 40 24 30 39 38 44	MSW 70 65 USNA 37 50 39 31 33 666 26 19 25 46 40	Site Raleigh, RBC Center, NCAAe Site Tallahassee, Leon Cty CC, NCAAse Dayton Arena, NCAAe Site away, Dahlgren Hall	Rank 4/- 10/- Rank — — — — — — — — — — — — — — — — — — —	Coach RW Coach DES RW Coach FB FB MM HS JA GS GS GS GS WS WS BL	1-6-49 1-4-51 2-7-53 12-20-56 2-12-64 2-6-65 2-9-66 12-17-66 NIAGARA (U Date 12-30-78 NICHOLLS (I Date 12-19-07 12-19-11 UNC ASHEV Date 12-31-94 12-28-95 12-28-05 12-16-06	L L L W L W W-L W W-L W W W W W W W W W W	48 60 78 64 68 100 78 95 NC 121 O) NC 88 99 NC 8-0 95 66 89 93	72 66 82 59 69 78 83 58 NU 69 NI 78 49 47 62	away, Madison Square Garden away, Madison Square Garden home, Woollen Gym away, Madison Square Garden away, Madison Square Garden Greensboro away, Madison Square Garden Greensboro Site Rochester, War Mem., Kodak Classic Site home, Smith Center home, Smith Center away, Asheville Civic Center home, Smith Center	-/20 3/ 6/- Rank 5/- Rank 1/- 5/- Rank 1/- 3/- 3/-	TS TS FM FM DES DES DES DES Coach DES Coach RW RW Coach DES RW RW
MOUNT ST. Date 3-21-08 MURRAY ST Date 3-17-95 3-17-06 NAVY (UNC Date 2-11-20 2-9-21 2-4-25 2-6-26 2-9-27 2-22-30 2-4-33 1-31-34 1-19-35 2-8-36 1-21-39 1-27-40 1-25-41 2-21-42 2-9-46	MARY'S W-L W W-L W W-L L L L (ot) L W W L L L U W U U W U U W U U W U U W U U W U U W U U U W U U U U W U	NC 2-0) NC 80 69 NC 24 20 30 26 43 40 24 30 39 38 44 34 39 51	MSU 70 65 USNA 37 50 39 31 31 33 66 26 19 25 46 40 42 42 49	Site Raleigh, RBC Center, NCAAe Site Tallahassee, Leon Cty CC, NCAAse Dayton Arena, NCAAe Site away, Dahlgren Hall	Rank 4/- 10/- Rank — — — — — — — — — — — — — — — — — — —	Coach RW Coach DES RW Coach FB FB MM HS JA GS GS GS WS WS BL BL BL BL BC	1-6-49 1-4-51 2-7-53 12-20-56 2-12-64 2-6-65 2-9-66 12-17-66 NIAGARA (U Date 12-30-78 NICHOLLS (I Date 12-19-07 12-19-11 UNC ASHEV Date 12-31-94 12-28-95 12-28-05 12-16-06 1-9-08 11-30-08 11-23-10	L L W L W L W W-L W-L W-L W-W-L W W W W	48 60 78 64 68 100 78 95 NC 121 NC 121 O) NC 88 99 NC 86 89 93 116 80	72 66 82 59 69 78 83 58 NU 69 NI 78 49 47 49 47 62 81 48 69	away, Madison Square Garden away, Madison Square Garden home, Woollen Gym away, Madison Square Garden away, Madison Square Garden Greensboro away, Madison Square Garden Greensboro Site Rochester, War Mem., Kodak Classic Site home, Smith Center home, Smith Center away, Asheville Civic Center home, Smith Center	-/20 3/ 6/- Rank 5/- Rank 1/- 5/- Rank 1/- 11/- 23/- 3/- 1/- 1/- 25/-	TS TS FM FM DES DES DES DES DES Coach DES Coach RW RW RW RW RW RW RW RW
MOUNT ST. Date 3-21-08 MURRAY ST Date 3-17-95 3-17-06 NAVY (UNC Date 2-11-20 2-9-21 2-4-25 2-6-26 2-9-27 2-22-30 2-4-33 1-31-34 1-19-35 2-8-36 1-21-39 1-27-40 1-25-41 2-9-46 1-25-47	MARY'S W-L W W-L W W-L L L (ot) L W W L L L C W U U W U U U U U U U U U U U U U U U	NC 2-0) NC 80 69 NC 24 24 20 30 26 43 40 24 30 39 38 44 34 34 39 51 35	MSW 74 850 850 850 850 850 850 850 850 850 850	Site Raleigh, RBC Center, NCAAe Site Tallahassee, Leon Cty CC, NCAAse Dayton Arena, NCAAe Site away, Dahlgren Hall	Rank 4/- 10/- Rank — — — — — — — — — — — — — — — — — — —	Coach RW Coach FB FB MM HS JA GS GS GS WS WS BL BL BL BC TS	1-6-49 1-4-51 2-7-53 12-20-56 2-12-64 2-6-65 2-9-66 12-17-66 NIAGARA (U Date 12-30-78 NICHOLLS (I Date 12-19-07 12-19-11 UNC ASHEV Date 12-31-94 12-28-95 12-28-05 12-16-06 1-9-08 11-30-08	L L L W L W L W W-L W W W W W W W W W W	48 60 78 64 68 100 78 95 NC 121 0) NC 88 99 NC 8-0 95 66 89 93 93 116	72 66 82 59 69 78 83 58 NU 69 NI 78 49 47 49 47 62 81 48	away, Madison Square Garden away, Madison Square Garden home, Woollen Gym away, Madison Square Garden away, Madison Square Garden Greensboro away, Madison Square Garden Greensboro Site Rochester, War Mem., Kodak Classic Site home, Smith Center home, Smith Center away, Asheville Civic Center home, Smith Center	-/20 3/ 6/- Rank 5/- Rank 1/- 1/- 11/- 23/- 3/- 1/- 1/-	TS TS FM FM DES DES DES DES Coach RW RW Coach DES RW RW RW RW
MQUNT ST. Date 3-21-08 MURRAY ST Date 3-17-95 3-17-06 NAVY (UNC Date 2-11-20 2-9-21 2-4-25 2-6-26 2-9-27 2-22-30 2-4-33 1-31-34 1-19-35 2-8-36 1-21-39 1-27-40 1-25-41 2-21-42 2-9-46 1-25-47 12-28-50	MARY'S W-L W W-L W W-L L L (ot) L W L U W L L U W L L U W L L U W L L U W L L L L	NC 2-0) NC 80 69 NC 24 24 20 30 26 43 40 24 30 39 38 44 34 39 51 35 49	MSW 74 850 850 850 850 850 850 850 850 850 850	Site Raleigh, RBC Center, NCAAe Site Tallahassee, Leon Cty CC, NCAAse Dayton Arena, NCAAe Site away, Dahlgren Hall Raleigh, Reynolds, Dixie Classic	Rank 4/- 10/- Rank — — — — — — — — — — — — — — — — — — —	Coach RW Coach PB FB FB MM HS JA GS GS GS WS WS BL BL BL BL BC TS TS	1-6-49 1-4-51 2-7-53 12-20-56 2-12-64 2-6-65 2-9-66 12-17-66 NIAGARA (U Date 12-30-78 NICHOLLS (I Date 12-19-07 12-19-11 UNC ASHEV Date 12-28-95 12-28-05 12-16-06 1-9-08 11-30-08 11-33-10 11-13-11	L L L W L W W-L W-L W W W W W W W W W W	48 60 78 64 68 100 78 95 NC 121 0) NC 88 99 NC 8-0 95 66 89 93 93 116 80 91	72 66 82 59 69 78 83 58 NU 69 NI 78 49 47 62 81 48 69 75	away, Madison Square Garden away, Madison Square Garden home, Woollen Gym away, Madison Square Garden away, Madison Square Garden Greensboro away, Madison Square Garden Greensboro Site Rochester, War Mem., Kodak Classic Site home, Smith Center home, Smith Center away, Asheville Civic Center home, Smith Center	-/20 3/ 6/- Rank 5/- Rank 1/- 5/- Rank 1/- 11/- 23/- 3/- 1/- 1/- 25/-	TS TS FM FM DES DES DES DES DES Coach DES Coach RW RW RW RW RW RW RW RW
MQUNT ST. Date 3-21-08 MURRAY ST Date 3-17-95 3-17-06 NAVY (UNC Date 2-11-20 2-9-21 2-4-25 2-6-26 2-9-27 2-22-30 2-4-33 1-31-34 1-19-35 2-8-36 1-21-39 1-27-40 1-25-41 2-21-42 2-9-46 1-25-47 12-28-50 12-28-53	MARY'S W-L W W-L W W-L L L L L C(ot) W L W W L W U L W U L U U U U U U U U U	NC 2-0) NC 80 69 NC 24 24 20 30 26 43 40 24 30 39 38 44 34 39 51 35 49 62	MSW 74 70 65 WSNA 37 50 39 31 33 66 26 19 25 46 40 42 42 49 39 60 86	Site Raleigh, RBC Center, NCAAe Site Tallahassee, Leon Cty CC, NCAAse Dayton Arena, NCAAe Site away, Dahlgren Hall Raleigh, Reynolds, Dixie Classic Raleigh, Reynolds, Dixie Classic	Rank 4/- 10/- Rank ————————————————————————————————————	Coach RW Coach FB FB MM HS GS GS GS WS WS BL BL BL BC TS TS FM	1-6-49 1-4-51 2-7-53 12-20-56 2-12-64 2-6-65 2-9-66 12-17-66 NIAGARA (U Date 12-30-78 NICHOLLS (I Date 12-19-07 12-19-11 UNC ASHEV Date 12-31-94 12-28-95 12-16-06 1-9-08 11-30-08 11-31-11 NORTH CAR	L L L W L W W MC 1-0 W-L W W W W W W W W W W W W W W W W W W	48 60 78 64 68 100 78 95 NC 121 0) NC 88 99 NC 95 66 89 93 93 116 80 91	72 66 82 59 69 78 83 58 NU 69 NI 78 49 47 62 81 48 69 75	away, Madison Square Garden away, Madison Square Garden home, Woollen Gym away, Madison Square Garden away, Madison Square Garden Greensboro away, Madison Square Garden Greensboro Site Rochester, War Mem., Kodak Classic Site home, Smith Center home, Smith Center away, Asheville Civic Center home, Smith Center away, Kimmel Arena	-/20 3/ 6/- Rank 5/- Rank 1/- 5/- 11/- 23/- 3/- 1/- 1/- 25/- 1/-	TS TS FM FM DES DES DES DES Coach RW RW Coach DES RW RW RW RW RW RW RW RW
MOUNT ST. Date 3-21-08 MURRAY ST Date 3-17-95 3-17-06 NAYY (UNC Date 2-11-20 2-9-21 2-4-25 2-6-26 2-9-27 2-22-30 2-4-33 1-31-34 1-19-35 2-8-36 1-21-39 1-27-40 1-25-47 12-21-42 2-9-46 1-25-47 12-28-50 12-28-53 3-10-59	MARY'S W-L W ATE (U) W-L W G-14) L L L (ot) L W U L W L L (ot) W L L L L L L L L L L L L L L L L L L	NC 2-0) NC 80 69 NC 24 24 20 30 26 43 40 24 30 39 38 44 39 51 35 49 62 63	MSW 74 70 65 39 31 33 66 26 19 25 46 40 42 42 49 39 60 86 76	Site Raleigh, RBC Center, NCAAe Site Tallahassee, Leon Cty CC, NCAAse Dayton Arena, NCAAe Site away, Dahlgren Hall Raleigh, Reynolds, Dixie Classic Raleigh, Reynolds, Dixie Classic New York, MSG, NCAAe	Rank 4/- 10/- Rank 4/	Coach RW Coach DES RW Coach FB FB MM HS JA GS GS GS WS WS WS TS FM FM	1-6-49 1-4-51 2-7-53 12-20-56 2-12-64 2-6-65 2-9-66 12-17-66 NIAGARA (U Date 12-30-78 NICHOLLS (I Date 12-19-07 12-19-11 UNC ASHEV Date 12-31-94 12-28-95 12-16-06 1-9-08 11-30-08 11-31-11 NORTH CAR Date	L L L W L W L W W-L W W W W W W W W W W	48 60 78 64 68 100 78 95 NC 121 0) NC 88 99 NC 95 66 89 93 93 116 80 91	72 66 82 59 69 78 83 58 NU 69 NI 78 49 47 49 47 62 81 48 69 75	away, Madison Square Garden away, Madison Square Garden home, Woollen Gym away, Madison Square Garden away, Madison Square Garden Greensboro away, Madison Square Garden Greensboro Site Rochester, War Mem., Kodak Classic Site home, Smith Center home, Smith Center away, Asheville Civic Center home, Smith Center away, Kimmel Arena	-/20 3/ 6/- Rank 5/- Rank 1/- 11/- 23/- 3/- 1/- 1/- 25/- 1/- Rank	TS TS FM FM DES DES DES DES Coach RW RW Coach DES RW RW RW RW RW Coach Coach RW RW RW RW RW RW RW RW
MQUNT ST. Date 3-21-08 MURRAY ST Date 3-17-95 3-17-06 NAVY (UNC Date 2-11-20 2-9-21 2-4-25 2-6-26 2-9-27 2-22-30 2-4-33 1-31-34 1-19-35 2-8-36 1-21-39 1-27-40 1-25-41 2-21-42 2-9-46 1-25-47 12-28-50 12-28-53	MARY'S W-L W W-L W W-L L L L L C(ot) W L W W L W U L W U L U U U U U U U U U	NC 2-0) NC 80 69 NC 24 24 20 30 26 43 40 24 30 39 38 44 34 39 51 35 49 62	MSW 74 70 65 WSNA 37 50 39 31 33 66 26 19 25 46 40 42 42 49 39 60 86	Site Raleigh, RBC Center, NCAAe Site Tallahassee, Leon Cty CC, NCAAse Dayton Arena, NCAAe Site away, Dahlgren Hall Raleigh, Reynolds, Dixie Classic Raleigh, Reynolds, Dixie Classic	Rank 4/- 10/- Rank ————————————————————————————————————	Coach RW Coach FB FB MM HS GS GS GS WS WS BL BL BL BC TS TS FM	1-6-49 1-4-51 2-7-53 12-20-56 2-12-64 2-6-65 2-9-66 12-17-66 NIAGARA (U Date 12-30-78 NICHOLLS (I Date 12-19-07 12-19-11 UNC ASHEV Date 12-31-94 12-28-95 12-28-05 12-16-06 1-9-08 11-30-08 11-31-11 NORTH CAR Date 12-27-01	L L L W L W L W W-L W-L W W W W W W W W	48 60 78 64 68 100 78 95 NC 121 O) NC 88 99 NC 8-0 95 66 89 93 116 80 91	72 66 82 59 69 78 83 58 NU 69 NI 78 49 47 49 47 49 47 62 81 48 69 75	away, Madison Square Garden away, Madison Square Garden home, Woollen Gym away, Madison Square Garden away, Madison Square Garden Greensboro away, Madison Square Garden Greensboro Site Rochester, War Mem., Kodak Classic Site home, Smith Center away, Kimmel Arena	-/20	TS TS TS FM FM DES DES DES DES DES Coach DES Coach RW
MOUNT ST. Date 3-21-08 MURRAY ST Date 3-17-95 3-17-06 NAVY (UNC Date 2-11-20 2-9-21 2-4-25 2-6-26 2-9-27 2-22-30 2-4-33 1-31-34 1-19-35 2-8-36 1-21-39 1-27-40 1-25-41 2-21-42 2-9-46 1-25-47 12-28-50 12-28-53 3-10-59 3-12-98	MARY'S W-L W W-L W W-L L L (ot) L W U L W U U U U U U U U U U U U U U U	NC 2-0) NC 80 69 NC 24 24 20 30 26 43 40 24 30 39 38 44 39 51 35 49 62 63 88	MSW 74 70 65 39 31 33 66 26 19 25 46 40 42 42 49 39 60 86 76	Site Raleigh, RBC Center, NCAAe Site Tallahassee, Leon Cty CC, NCAAse Dayton Arena, NCAAe Site away, Dahlgren Hall Raleigh, Reynolds, Dixie Classic Raleigh, Reynolds, Dixie Classic New York, MSG, NCAAe	Rank 4/- 10/- Rank 4/	Coach RW Coach DES RW Coach FB FB MM HS JA GS GS GS WS WS WS TS FM FM	1-6-49 1-4-51 2-7-53 12-20-56 2-12-64 2-6-65 2-9-66 12-17-66 NIAGARA (U Date 12-30-78 NICHOLLS (I Date 12-19-07 12-19-11 UNC ASHEV Date 12-31-94 12-28-95 12-16-06 1-9-08 11-30-08 11-31-11 NORTH CAR Date	L L L W L W L W W-L W W W W W W W W W W	48 60 78 64 68 100 78 95 NC 121 0) NC 88 99 NC 95 66 89 93 93 116 80 91	72 66 82 59 69 78 83 58 NU 69 NI 78 49 47 49 47 62 81 48 69 75	away, Madison Square Garden away, Madison Square Garden home, Woollen Gym away, Madison Square Garden away, Madison Square Garden Greensboro away, Madison Square Garden Greensboro Site Rochester, War Mem., Kodak Classic Site home, Smith Center home, Smith Center away, Asheville Civic Center home, Smith Center away, Kimmel Arena	-/20 3/ 6/- Rank 5/- Rank 1/- 11/- 23/- 3/- 1/- 1/- 25/- 1/- Rank	TS TS FM FM DES DES DES DES Coach RW RW Coach DES RW RW RW RW RW RW Coach
MOUNT ST. Date 3-21-08 MURRAY ST Date 3-17-95 3-17-06 NAYY (UNC Date 2-11-20 2-9-21 2-4-25 2-6-26 2-9-27 2-22-30 2-4-33 1-31-34 1-19-35 2-8-36 1-21-39 1-27-40 1-25-47 12-21-42 2-9-46 1-25-47 12-28-50 12-28-53 3-10-59	MARY'S W-L W W-L W W-L L L (ot) L W U L W U U U U U U U U U U U U U U U	NC 2-0) NC 80 69 NC 24 24 20 30 26 43 40 24 30 39 38 44 39 51 35 49 62 63 88	MSW 74 70 65 39 31 33 66 26 19 25 46 40 42 42 49 39 60 86 76	Site Raleigh, RBC Center, NCAAe Site Tallahassee, Leon Cty CC, NCAAse Dayton Arena, NCAAe Site away, Dahlgren Hall Raleigh, Reynolds, Dixie Classic Raleigh, Reynolds, Dixie Classic New York, MSG, NCAAe	Rank 4/- 10/- Rank 4/	Coach RW Coach FB FB MM HS JA GS GS WS WS BL BL BC TS TS FM FM FM FM FM BG	1-6-49 1-4-51 2-7-53 12-20-56 2-12-64 2-6-65 2-9-66 12-17-66 NIAGARA (U Date 12-30-78 NICHOLLS (I Date 12-19-07 12-19-11 UNC ASHEV Date 12-31-94 12-28-95 12-28-05 12-16-06 1-9-08 11-30-08 11-31-11 NORTH CAR Date 12-27-01	L L L L L W L W L W W L W W W W W W W W	48 60 78 64 68 100 78 95 NC 121 0) NC 121 0) NC 88 99 NC 95 66 89 93 93 116 80 91 NC	72 66 82 59 69 78 83 58 NU 69 NI 78 49 47 62 81 48 69 75 48 69 75	away, Madison Square Garden away, Madison Square Garden home, Woollen Gym away, Madison Square Garden away, Madison Square Garden Greensboro away, Madison Square Garden Greensboro Site Rochester, War Mem., Kodak Classic Site home, Smith Center home, Smith Center away, Asheville Civic Center home, Smith Center	-/20	TS TS TS FM FM DES DES DES DES DES Coach RW RW Coach DES RW
MOUNT ST. Date 3-21-08 MURRAY ST Date 3-17-95 3-17-06 NAVY (UNC Date 2-11-20 2-9-21 2-4-25 2-6-26 2-9-27 2-22-30 2-4-33 1-31-34 1-19-35 2-8-36 1-21-39 1-27-40 1-25-41 2-21-42 2-9-46 1-25-47 12-28-50 12-28-53 3-10-59 3-12-98	MARY'S W-L W W-L W W-L L L (ot) L W L U W L W U U U U U U U U U U U U U	NC 2-0) NC 80 69 NC 24 24 20 30 26 43 40 24 30 39 38 44 34 39 51 35 49 62 63 88	MSU 70 65 USNA 37 50 39 31 33 66 26 40 42 49 39 60 86 76 52	Site Raleigh, RBC Center, NCAAe Site Tallahassee, Leon Cty CC, NCAAse Dayton Arena, NCAAe Site away, Dahlgren Hall away, Dah	Rank 4/- 10/- Rank — — — — — — — — — — — — — — — — — — —	Coach RW Coach FB FB MM HS JA GS GS WS WS BL BL BC TS TS FM FM FM FM FM BG	1-6-49 1-4-51 2-7-53 12-20-56 2-12-64 2-6-65 2-9-66 12-17-66 NIAGARA (U Date 12-30-78 NICHOLLS (I Date 12-19-07 12-19-11 UNC ASHEV Date 12-31-94 12-28-95 12-28-05 12-16-06 1-9-08 11-30-08 11-33-10 11-13-11 NORTH CAR Date 12-27-01 2-18-03	L L L L L W L W L W W L W W W W W W W W	48 60 78 64 68 100 78 95 NC 121 0) NC 121 0) NC 88 99 NC 95 66 89 93 93 116 80 91 NC	72 66 82 59 69 78 83 58 NU 69 NI 78 49 47 62 81 48 69 75 48 69 75	away, Madison Square Garden away, Madison Square Garden home, Woollen Gym away, Madison Square Garden away, Madison Square Garden Greensboro away, Madison Square Garden Greensboro Site Rochester, War Mem., Kodak Classic Site home, Smith Center home, Smith Center away, Asheville Civic Center home, Smith Center	-/20	TS TS FM FM DES DES DES DES Coach DES Coach RW
MOUNT ST. Date 3-21-08 MURRAY ST Date 3-17-95 3-17-06 NAVY (UNC Date 2-11-20 2-9-21 2-4-25 2-6-26 2-9-27 2-22-30 2-4-33 1-31-34 1-19-35 2-8-36 1-21-39 1-27-40 1-25-47 12-28-50 12-28-53 3-10-59 3-12-98 NEBRASKA Date 1-6-73	MARY'S W-L W W-L W W-L L L (ot) L W U U U U U U U U U U U U U U U U U U	NC 2-0) NC 24 20 30 26 43 40 24 30 39 38 44 34 39 51 35 49 62 63 88	MSU 70 65 USNA 37 50 39 31 31 33 666 26 40 42 42 49 39 60 86 76 52 UN	Site Raleigh, RBC Center, NCAAe Site Tallahassee, Leon Cty CC, NCAAse Dayton Arena, NCAAe Site away, Dahlgren Hall Raleigh, Reynolds, Dixie Classic Raleigh, Reynolds, Dixie Classic New York, MSG, NCAAe Hartford Civic Center, NCAAe	Rank 4/- 10/- Rank ————————————————————————————————————	Coach RW Coach PB FB MM HS JA GS GS GS WS WS BL BL BL BC TS TS FM FM BG Coach	1-6-49 1-4-51 2-7-53 12-20-56 2-12-64 2-6-65 2-9-66 12-17-66 NIAGARA (U Date 12-30-78 NICHOLLS (I Date 12-19-07 12-19-11 UNC ASHEV Date 12-31-94 12-28-05 12-16-06 1-9-08 11-30-08 11-31-11 NORTH CAR Date 12-27-01 2-18-03 NORTH CAR Date 11-11-09	L L L L W L W L W L W L W L W L W L W L	48 60 78 64 68 100 78 95 NC 121 0) NC 121 0) NC 88 99 NC 8-0 95 66 89 93 3116 80 91 NC 104 93	72 66 82 59 69 78 83 58 NU 69 NI 78 49 47 49 47 49 47 62 81 48 69 75 81 48 69 75 L(UNC: 42	away, Madison Square Garden away, Madison Square Garden home, Woollen Gym away, Madison Square Garden away, Madison Square Garden Greensboro away, Madison Square Garden Greensboro Site Rochester, War Mem., Kodak Classic Site home, Smith Center away, Kimmel Arena Site home, Smith Center home, Smith Center home, Smith Center	-/20 3/ 6/- Rank 5/- Rank 1/- 11/- 23/- 3/- 1/- 1/- 25/- 1/- Rank Rank 6/-	TS TS FM FM DES DES DES DES DES Coach DES Coach RW
MOUNT ST. Date 3-21-08 MURRAY ST Date 3-17-95 3-17-06 NAVY (UNC Date 2-11-20 2-9-21 2-4-25 2-6-26 2-9-27 2-22-30 2-4-33 1-31-34 1-19-35 2-8-36 1-21-39 1-27-40 1-25-41 2-21-42 2-9-46 1-25-47 12-28-50 12-28-53 3-10-59 3-12-98 NEBRASKA Date 1-6-73	MARY'S W-L W W-L W W-L L L (ot) L W U U U U U U U U U U U U U U U U U U	NC 2-0) NC 80 69 NC 24 24 20 30 26 43 40 24 30 39 38 44 39 51 35 49 62 63 88 -0) NC 79	MSU 70 65 USNA 37 50 39 31 31 33 66 40 42 42 49 39 60 86 76 52 UN 62	Site Raleigh, RBC Center, NCAAe Site Tallahassee, Leon Cty CC, NCAAse Dayton Arena, NCAAe Site away, Dahlgren Hall away, Dah	Rank 4/- 10/- Rank — — — — — — — — — — — — — — — — — — —	Coach PB FB FB MM HS JA GS GS GS WS WS BL BL BC TS TS FM FM BG Coach DES	1-6-49 1-4-51 2-7-53 12-20-56 2-12-64 2-6-65 2-9-66 12-17-66 NIAGARA (U Date 12-30-78 NICHOLLS (I Date 12-19-07 12-19-11 UNC ASHEV Date 12-31-94 12-28-95 12-16-06 1-9-08 11-30-08 11-33-10 11-13-11 NORTH CAR Date 12-27-01 2-18-03 NORTH CAR Date 11-11-09 11-14-14	L L L L W L W L W L W L W L W W L W	48 60 78 64 68 100 78 95 NC 121 0) NC 121 0) NC 88 99 NC 8-0 95 66 89 93 116 80 91 104 93 CENTRA NC 89 76	72 66 82 59 69 78 83 58 NU 69 NI 78 49 47 62 81 48 69 75 NCCUNC: NCCU	away, Madison Square Garden away, Madison Square Garden home, Woollen Gym away, Madison Square Garden away, Madison Square Garden Greensboro away, Madison Square Garden Greensboro Site Rochester, War Mem., Kodak Classic Site home, Smith Center away, Kimmel Arena Site home, Smith Center Site home, Smith Ctr., Coaches vs. Cancer home, Smith Center	-/20 3/ 6/- Rank 5/- Rank 1/- 11/- 23/- 3/- 1/- 1/- 25/- 1/- Rank Rank 6/- 6/-	TS TS TS FM FM DES DES DES DES Coach DES Coach RW
MOUNT ST. Date 3-21-08 MURRAY ST Date 3-17-95 3-17-06 NAVY (UNC Date 2-11-20 2-9-21 2-4-25 2-6-26 2-9-27 2-22-30 2-4-33 1-31-34 1-19-35 2-8-36 1-21-39 1-27-40 1-25-47 12-28-50 12-28-53 3-10-59 3-12-98 NEBRASKA Date 1-6-73 NEVADA (UNDate	MARY'S W-L W W-L W W-L L L (ot) L W L U W U W U W W U W W W W U W W W W	NC 2-0) NC 80 69 NC 24 24 20 30 26 43 40 24 30 39 38 44 39 51 35 49 62 63 88 -0) NC 79	MSW 74 850 866 866 866 866 866 866 866 866 866 86	Site Raleigh, RBC Center, NCAAe Site Tallahassee, Leon Cty CC, NCAAse Dayton Arena, NCAAe Site away, Dahlgren Hall away, Dah	Rank 4/- 10/- Rank 4/- 10/- Rank	Coach PB FB FB MM HS JA GS GS GS WS WS BL BL BC TS TS FM BG Coach DES	1-6-49 1-4-51 2-7-53 12-20-56 2-12-64 2-6-65 2-9-66 12-17-66 NIAGARA (U Date 12-30-78 NICHOLLS (I Date 12-19-07 12-19-11 UNC ASHEV Date 12-31-94 12-28-05 12-16-06 1-9-08 11-30-08 11-31-11 NORTH CAR Date 12-27-01 2-18-03 NORTH CAR Date 11-11-09	L L L L W L W L W L W L W L W L W L W L	48 60 78 64 68 100 78 95 NC 121 0) NC 121 0) NC 88 99 NC 8-0 95 66 89 93 3116 80 91 NC 104 93	72 66 82 59 69 78 83 58 NU 69 NI 78 49 47 49 47 49 47 62 81 48 69 75 81 48 69 75 L(UNC: 42	away, Madison Square Garden away, Madison Square Garden home, Woollen Gym away, Madison Square Garden away, Madison Square Garden Greensboro away, Madison Square Garden Greensboro Site Rochester, War Mem., Kodak Classic Site home, Smith Center away, Kimmel Arena Site home, Smith Center home, Smith Center home, Smith Center	-/20 3/ 6/- Rank 5/- Rank 1/- 11/- 23/- 3/- 1/- 1/- 25/- 1/- Rank Rank 6/-	TS TS FM FM DES DES DES DES DES Coach DES Coach RW
MOUNT ST. Date 3-21-08 MURRAY ST Date 3-17-95 3-17-06 NAVY (UNC Date 2-11-20 2-9-21 2-4-25 2-6-26 2-9-27 2-22-30 2-4-33 1-31-34 1-19-35 2-8-36 1-21-39 1-27-40 1-25-41 2-21-42 2-9-46 1-25-47 12-28-50 12-28-53 3-10-59 3-12-98 NEBRASKA Date 1-6-73 NEVADA (UND Date 12-30-87	MARY'S W-L W W-L W W-L L L (ot) L W L U W U W U W U W W U W W W W W W W	NC 2-0) NC 24 24 20 30 26 43 40 24 30 39 38 44 34 39 51 35 49 62 63 88 -0) NC 79	MSU 70 65 USNA 37 50 39 31 31 33 666 26 40 42 42 49 39 60 866 76 52 UN 62 UN 91	Site Raleigh, RBC Center, NCAAe Site Tallahassee, Leon Cty CC, NCAAse Dayton Arena, NCAAe Site away, Dahlgren Hall savay, Dahlgren Hall away, Dahlgren Hall savay, Dahlgren Hall	Rank 4/- 10/- Rank — — — — — — — — — — — — — — — — — — —	Coach PB FB FB MM HS JA GS GS GS WS WS BL BL BL BC TS TS FM FM FM BG Coach DES	1-6-49 1-4-51 2-7-53 12-20-56 2-12-64 2-6-65 2-9-66 12-17-66 NIAGARA (U Date 12-30-78 NICHOLLS (I Date 12-19-07 12-19-11 UNC ASHEV Date 12-31-94 12-28-95 12-16-06 1-9-08 11-30-08 11-33-10 11-13-11 NORTH CAR Date 12-27-01 2-18-03 NORTH CAR Date 11-11-09 11-14-14	L L L L W L W L W L W L W L W W L W	48 60 78 64 68 100 78 95 NC 121 0) NC 121 0) NC 88 99 NC 8-0 95 66 89 93 116 80 91 104 93 CENTRA NC 89 76	72 66 82 59 69 78 83 58 NU 69 NI 78 49 47 62 81 48 69 75 NCCUNC: NCCU	away, Madison Square Garden away, Madison Square Garden home, Woollen Gym away, Madison Square Garden away, Madison Square Garden Greensboro away, Madison Square Garden Greensboro Site Rochester, War Mem., Kodak Classic Site home, Smith Center away, Kimmel Arena Site home, Smith Center Site home, Smith Ctr., Coaches vs. Cancer home, Smith Center	-/20 3/ 6/- Rank 5/- Rank 1/- 11/- 23/- 3/- 1/- 1/- 25/- 1/- Rank Rank 6/- 6/-	TS TS TS FM FM DES DES DES DES Coach DES Coach RW
MOUNT ST. Date 3-21-08 MURRAY ST Date 3-17-95 3-17-06 NAYY (UNC Date 2-11-20 2-9-21 2-4-25 2-6-26 2-9-27 2-22-30 2-4-33 1-31-34 1-19-35 2-8-36 1-21-39 1-27-40 1-25-47 12-28-50 1-21-42 2-9-46 1-25-47 12-28-50 3-10-59 3-12-98 NEBRASKA Date 1-6-73 NEVADA (UND Date 12-30-87 2-21-89	MARY'S W-L W W-L W W-L L L L L L L W U U U U U U U U U U U U	NC 2-0) NC 80 69 NC 24 24 20 30 26 43 40 24 30 39 38 44 39 51 35 49 62 63 88 -0) NC 79 NC 79	MSU 70 65 USNA 37 50 39 31 31 33 66 26 40 42 42 49 39 60 86 76 52 UN 62	Site Raleigh, RBC Center, NCAAe Site Tallahassee, Leon Cty CC, NCAAse Dayton Arena, NCAAe Site away, Dahlgren Hall sway, Dahlgren Hall away, Dahlgren Hall away, Dahlgren Hall sway, Dahlgren Hall away, Dahlgren Hall sway, Dahlgren Hall away, Dahlgren Hall sway, Dah	Rank 4/- 10/- Rank 4/- 10/- Rank 4/	Coach PRW Coach PRW Coach FB FB MM HS JA GS GS GS GS TS FM FM BC TS TS FM FM BG Coach DES Coach DES	1-6-49 1-4-51 2-7-53 12-20-56 2-12-64 2-6-65 2-9-66 12-17-66 NIAGARA (U Date 12-30-78 NICHOLLS (I Date 12-19-07 12-19-11 UNC ASHEV Date 12-31-94 12-28-95 12-16-06 1-9-08 11-30-08 11-33-10 11-13-11 NORTH CAR Date 12-27-01 2-18-03 NORTH CAR Date 11-11-09 11-14-14	L L L L W L W L W L W L W L W W L W	48 60 78 64 68 100 78 95 NC 121 0) NC 121 0) NC 88 99 NC 8-0 95 66 89 93 116 80 91 104 93 CENTRA NC 89 76	72 66 82 59 69 78 83 58 NU 69 NI 78 49 47 62 81 48 69 75 NCCUNC: NCCU	away, Madison Square Garden away, Madison Square Garden home, Woollen Gym away, Madison Square Garden away, Madison Square Garden Greensboro away, Madison Square Garden Greensboro Site Rochester, War Mem., Kodak Classic Site home, Smith Center away, Kimmel Arena Site home, Smith Center Site home, Smith Ctr., Coaches vs. Cancer home, Smith Center	-/20 3/ 6/- Rank 5/- Rank 1/- 11/- 23/- 3/- 1/- 1/- 25/- 1/- Rank Rank 6/- 6/-	TS TS TS FM FM DES DES DES DES Coach DES Coach RW
MOUNT ST. Date 3-21-08 MURRAY ST Date 3-17-95 3-17-06 NAYY (UNC Date 2-11-20 2-9-21 2-4-25 2-6-26 2-9-27 2-22-30 2-4-33 1-31-34 1-19-35 2-8-36 1-21-39 1-27-40 1-25-47 12-28-50 12-28-53 3-10-59 3-12-98 NEBRASKA Date 1-6-73 NEVADA (UND Date 12-30-87 2-21-89 12-27-07	MARY'S W-L W W-L W W-L L L (ot) L W W L W W U U U U W U U U U U W U U U U	NC 2-0) NC 24 20 30 26 43 40 24 30 39 38 44 34 39 51 35 49 62 63 88 -0) NC 79	MSU 70 65 USNA 37 50 39 31 31 33 66 40 42 42 49 39 60 86 76 52 UN 62 UN 91 86 70	Site Raleigh, RBC Center, NCAAe Site Tallahassee, Leon Cty CC, NCAAse Dayton Arena, NCAAe Site away, Dahlgren Hall away, Dah	Rank 4/- 10/- Rank 4/- 10/- Rank 4/	Coach PB FB FB MM HS JA GS GS GS WS WS BL BL BC TS TS FM FM BG Coach DES Coach DES RW	1-6-49 1-4-51 2-7-53 12-20-56 2-12-64 2-6-65 2-9-66 12-17-66 NIAGARA (U Date 12-30-78 NICHOLLS (I Date 12-19-07 12-19-11 UNC ASHEV Date 12-31-94 12-28-95 12-16-06 1-9-08 11-30-08 11-33-10 11-13-11 NORTH CAR Date 12-27-01 2-18-03 NORTH CAR Date 11-11-09 11-14-14	L L L L W L W L W L W L W L W W L W	48 60 78 64 68 100 78 95 NC 121 0) NC 121 0) NC 88 99 NC 8-0 95 66 89 93 116 80 91 104 93 CENTRA NC 89 76	72 66 82 59 69 78 83 58 NU 69 NI 78 49 47 62 81 48 69 75 NCCUNC: NCCU	away, Madison Square Garden away, Madison Square Garden home, Woollen Gym away, Madison Square Garden away, Madison Square Garden Greensboro away, Madison Square Garden Greensboro Site Rochester, War Mem., Kodak Classic Site home, Smith Center away, Kimmel Arena Site home, Smith Center Site home, Smith Ctr., Coaches vs. Cancer home, Smith Center	-/20 3/ 6/- Rank 5/- Rank 1/- 11/- 23/- 3/- 1/- 1/- 25/- 1/- Rank Rank 6/- 6/-	TS TS TS FM FM DES DES DES DES Coach DES Coach RW
MOUNT ST. Date 3-21-08 MURRAY ST Date 3-17-95 3-17-06 NAYY (UNC Date 2-11-20 2-9-21 2-4-25 2-6-26 2-9-27 2-22-30 2-4-33 1-31-34 1-19-35 2-8-36 1-21-39 1-27-40 1-25-47 12-28-50 1-21-42 2-9-46 1-25-47 12-28-50 3-10-59 3-12-98 NEBRASKA Date 1-6-73 NEVADA (UND Date 12-30-87 2-21-89	MARY'S W-L W W-L W W-L L L L L L L W U U U U U U U U U U U U	NC 2-0) NC 80 69 NC 24 24 20 30 26 43 40 24 30 39 38 44 39 51 35 49 62 63 88 -0) NC 79 NC 79	MSU 70 65 USNA 37 50 39 31 31 33 66 26 40 42 42 49 39 60 86 76 52 UN 62	Site Raleigh, RBC Center, NCAAe Site Tallahassee, Leon Cty CC, NCAAse Dayton Arena, NCAAe Site away, Dahlgren Hall sway, Dahlgren Hall away, Dahlgren Hall away, Dahlgren Hall sway, Dahlgren Hall away, Dahlgren Hall sway, Dahlgren Hall away, Dahlgren Hall sway, Dah	Rank 4/- 10/- Rank 4/- 10/- Rank 4/	Coach PRW Coach PRW Coach FB FB MM HS JA GS GS GS GS TS FM FM BC TS TS FM FM BG Coach DES Coach DES	1-6-49 1-4-51 2-7-53 12-20-56 2-12-64 2-6-65 2-9-66 12-17-66 NIAGARA (U Date 12-30-78 NICHOLLS (I Date 12-19-07 12-19-11 UNC ASHEV Date 12-31-94 12-28-95 12-16-06 1-9-08 11-30-08 11-33-10 11-13-11 NORTH CAR Date 12-27-01 2-18-03 NORTH CAR Date 11-11-09 11-14-14	L L L L W L W L W L W L W L W W L W	48 60 78 64 68 100 78 95 NC 121 0) NC 121 0) NC 88 99 NC 8-0 95 66 89 93 116 80 91 104 93 CENTRA NC 89 76	72 66 82 59 69 78 83 58 NU 69 NI 78 49 47 62 81 48 69 75 NCCUNC: NCCU	away, Madison Square Garden away, Madison Square Garden home, Woollen Gym away, Madison Square Garden away, Madison Square Garden Greensboro away, Madison Square Garden Greensboro Site Rochester, War Mem., Kodak Classic Site home, Smith Center away, Kimmel Arena Site home, Smith Center Site home, Smith Ctr., Coaches vs. Cancer home, Smith Center	-/20 3/ 6/- Rank 5/- Rank 1/- 11/- 23/- 3/- 1/- 1/- 25/- 1/- Rank Rank 6/- 6/-	TS TS TS FM FM DES DES DES DES Coach DES Coach RW

UNC GREEN	ISBUBU (IINC 3	r-U)				2-24-54	L	48	57	away, Reynolds Coliseum	_	FM
Date	W–L	NC	UNCG	Site	Rank	Coach	3-4-54	Ĺ	51	52	Raleigh, Reynolds, ACC	-/18	FM
12-7-13	W	81	50	home, Smith Center	_	RW	12-28-54	L	44	47	Raleigh, Reynolds, Dixie Classic	-/2	FM
12-16-14	W	79	56	away, Greensboro Coliseum	24/-	RW	1-18-55	W	84	80	away, Reynolds Coliseum	-/2	FM
12-28-15	W	96	63	home, Smith Center	7/-	RW	2-22-55 12-31-55	L L	75 60	79 82	home, Woollen Gym Raleigh, Reynolds, Dixie Classic	-/6 4/3	FM FM
NC STATE (UNC 161	I-79)					1-18-56	W	73	69	home, Woollen Gym	9/3	FM
Date	W-L	NC	NCS	Site		Coach	2-21-56	L	73	79	away, Reynolds Coliseum		FM
2-22-13 3-15-19	L L	18 29	26 39	away, Raleigh Auditorium away, Raleigh Auditorium	_	NC	1-15-57 2-19-57	W	83 86	57 57	away, Reynolds Coliseum home, Woollen Gym	6/- 1/-	FM FM
3-13-19	W	41	12	home, Bynum Gym	_	none FB	12-28-57	W	39	30	Raleigh, Reynolds, Dixie Classic	4/13	
3-6-20	Ĺ	21	32	away, Raleigh Auditorium	_	FB	1-15-58	L	57	58	home, Woollen Gym	6/20	
2-19-21	W	62	10	home, Bynum Gym	_	FB	2-18-58	W	81	69	away, Reynolds Coliseum	11/9	
3-2-21	L W	31 30	32 17	away, Raleigh Auditorium	_	FB	3-7-58 1-14-59	W	64 72	58 68	Raleigh, Reynolds, ACC	13/14 3/1	FM FM
1-31-22 2-6-22	W	49	19	away, Raleigh Auditorium home, Bynum Gym	_	none none	2-18-59	W	74	67	away, Reynolds Coliseum home, Woollen Gym	1/6	FM
2-19-23	W	39	9	home, Bynum Gym away,	_	none	3-7-59	L	56	80	Raleigh, Reynolds, ACC	5/10	
2-21-23	W	45	26	Raleigh Auditorium	_	none	1-13-60	W	62	51	home, Woollen Gym	16/-	FM
2-18-24 2-23-24	W	44 41	9 24	home, Indoor Athletic Court away, Raleigh Auditorium	_	NS NS	2-17-60 1-18-61	W	66 97	62 66	away, Reynolds Coliseum away, Reynolds Coliseum	19/- 6/-	FM FM
2-25-24	W	27	17	away, Thompson Gym		MM	2-15-61	W	62	56	home, Woollen Gym	7/-	FM
2-19-25	W	29	10	home, Indoor Athletic Court	_	MM	1-17-62	W	66	56	home, Woollen Gym	_	DES
2-2-26	W	31	21	home, Indoor Athletic Court	_	HS	2-14-62	L	57	85	away, Reynolds Coliseum	_	DES
2-18-26 1-19-27	L W	8 40	17 20	away, Thompson Gym home, Indoor Athletic Court	_	HS JA	1-16-63 2-12-63	W (ot) W	67 68	65 63	home, Woollen Gym away, Reynolds Coliseum	_	DES DES
2-12-27	W	19	13	away, Thompson Gym		JA	1-15-64	W	79	71	home, Woollen Gym		DES
2-1-28	W	31	21	away, Thompson Gym	_	JA	2-22-64	L	49	51	away, Reynolds Coliseum	_	DES
2-17-28	W	31	21	home, Indoor Athletic Court	_	JA	1-13-65	L	62	65	home, Woollen Gym	_	DES
1-22-29 2-13-29	W	41 35	32 34	home, Indoor Athletic Court away, Thompson Gym	_	JA JA	2-17-65 1-12-66	W	69 83	68 75	away, Reynolds Coliseum home, Carmichael	_	DES DES
1-28-30	W	27	25	away, Thompson Gym		JA	2-15-66	L	77	87	away, Reynolds Coliseum	_	DES
2-11-30	L	26	28	home, Indoor Athletic Court	_	JA	1-11-67	W	79	78	home, Carmichael	5/-	DES
1-27-31	W	22	16	home, Indoor Athletic Court	_	JA	2-14-67	W	77	60	away, Reynolds Coliseum	2/-	DES
2-3-31 1-26-32	L	20 18	23 19	away, Thompson Gym away, Thompson Gym	_	JA JA	3-9-67 1-10-68	W	56 68	53 66	Greensboro Coliseum, ACC away, Reynolds Coliseum	4/- 3/-	DES DES
2-23-32	L L	17	36	home, Indoor Athletic Court		JA	2-12-68	W	96	84	home, Carmichael	3/-	DES
1-18-33	W	32	23	home, Indoor Athletic Court	_	GS	3-9-68	W	87	50	Charlotte Coliseum, ACC	5/-	DES
2-20-33	W	35	28	away, Thompson Gym	_	GS	1-8-69	W	83	63	home, Carmichael	2/-	DES
1-24-34 2-10-34	L W	30 45	34 24	away, Thompson Gym home, Indoor Athletic Court	_	GS GS	2-10-69 1-7-70	W	85 78	62 69	away, Reynolds Coliseum away, Reynolds Coliseum	2/- 4/10	DES DES
1-30-35	W	33	27	home, Indoor Athletic Court		GS	2-9-70	W	88	86	home, Carmichael	7/5	DES
2-19-35	W	37	35	away, Thompson Gym	_	GS	12-18-70	L	70	82	Greensboro Coliseum, Big Four	20/-	DES
3-1-35	W	30	28	Raleigh, Mem. Auditorium, SoCon	_	GS	2-8-71	W	65	63	away, Reynolds Coliseum	16/-	DES
1-18-36 2-27-36	W	37 31	35 29	home, Indoor Athletic Court away, Thompson Gym	_	WS WS	3-3-71 12-18-71	W	97 99	81 68	home, Carmichael Greensboro Coliseum, Big Four	12/- 4/-	DES DES
3-6-36	W	31	28	Raleigh, Mem. Auditorium, SoCon		WS	2-7-72	W	101	78	home, Carmichael	4/-	DES
1-19-37	W	41	35	away, Thompson Gym	_	WS	2-29-72	L	84	85	away, Reynolds Coliseum	5/-	DES
2-1-37	W	34	31	home, Indoor Athletic Court	_	WS	12-16-72		61	68	Greensboro Coliseum, Big Four		DES
1-25-38 2-22-38	W	39 41	31 32	home, Indoor Athletic Court away, Thompson Gym	_	WS WS	2-5-73 2-27-73	L L	73 78	76 82	away, Reynolds Coliseum home, Carmichael	8/2 6/2	DES DES
1-24-39	Ľ	22	35	away, Thompson Gym	_	WS	1-4-74	Ĺ	77	78	Greensboro Coliseum, Big Four	4/2	DES
2-17-39	W	40	25	home, Woollen Gym	_	WS	1-22-74	L	80	83	home, Carmichael	5/3	DES
1-13-40	W	52	41	home, Woollen Gym	_	BL	2-26-74	L	72	83	away, Reynolds Coliseum	6/1	DES
2-16-40 1-21-41	W W	60 47	36 26	away, Thompson Gym away, Thompson Gym		BL BL	1-4-75 1-18-75	L L (ot)	67 85	82 88	Greensboro Coliseum, Big Four away, Reynolds Coliseum	8/1 14/4	DES DES
2-12-41	W	60	30	home, Woollen Gym	_	BL	2-25-75	W	76	74	home, Carmichael	13/7	DES
1-20-42	W	41	28	home, Woollen Gym	_	BL	3-8-75	W	70	66	Greensboro Coliseum, ACC	12/8	
2-12-42 1-20-43	L (ot)	30	32 47	away, Thompson Gym	_	BL BL	1-18-76 2-24-76	L	67	68 79	home, Carmichael	7/13	DES DES
1-20-43 2-9-43	L W	36 45	38	away, Thompson Gym home, Woollen Gym	_	BL	11-26-76	W	91 78	66	away, Reynolds Coliseum Greensboro Coliseum, Big Four	3/15 3/15	DES
1-15-44	W	52	24	home, Woollen Gym	_	BL	1-19-77	Ľ	73	75	away, Reynolds Coliseum	4/-	DES
1-26-44	W	42	27	away, Thompson Gym	_	BL	2-23-77	W	90	73	home, Carmichael	9/-	DES
1-26-45 2-12-45	W W	61 43	46 35	home, Woollen Gym away, Thompson Gym	_	BC BC	3-4-77 12-3-77	W	70 87	56 82	Greensboro Coliseum, ACC Greensboro Coliseum, Big Four	6/- 2/-	DES DES
2-12-45	W	52	28	Raleigh, Mem. Auditorium, SoCon		BC	1-18-78	W	69	64	home, Carmichael	5/-	DES
1-23-46	W	71	34	home, Woollen Gym	_	ВС	2-23-78	L	67	72	away, Reynolds Coliseum	8/-	DES
2-11-46	W	55	44	away, Thompson Gym	_	BC	1-17-79	W	70	69	away, Reynolds Coliseum	2/14	DES
2-1-47 3-8-47	L (ot) L	46 48	48 50	home, Woollen Gym Durham, Duke Indoor Stadium, SoCon	_	TS TS	2-22-79 11-30-79	W	71 97	56 84	home, Carmichael Greensboro Coliseum, Big Four	4/- 6/-	DES DES
2-3-48	Ĺ	42	81	away, Thompson Gym		TS	1-16-80	W	67	64	home, Carmichael		DES
2-21-48	L	45	69	home, Woollen Gym	_	TS	2-20-80	L	50	63	away, Reynolds Coliseum	8/-	DES
3-5-48	Ļ	50	55	Durham, Duke Indoor Stadium, SoCon	_	TS	1-14-81	W	73	70	home, Carmichael	17/-	DES
1-22-49 2-19-49	L L	36 39	67 79	away, Thompson Gym home, Woollen Gym	_	TS TS	1-31-81 3-5-81	W	57 69	54 54	away, Reynolds Coliseum Landover, Capital Centre, ACC	12/- 12/-	DES DES
2-19-49 3-4-49	L	40	43	Durham, Duke Indoor Stadium, SoCon		TS	1-13-82	W	61	41	away, Reynolds Coliseum	1/12	DES
1-21-50	Ĺ	57	61	home, Woollen Gym	_	TS	1-30-82	W	58	44	home, Carmichael	2/17	DES
2-21-50	L	44	70	away, Reynolds Coliseum	_	TS	3-6-82	W	58	46	Greensboro Coliseum, ACC	1/-	DES
1-27-51 2-17-51	L L	58 53	71 68	away, Reynolds Coliseum	_	TS TS	1-19-83 2-19-83	W L	99 63	81 70	home, Carmichael	3/- 3/-	DES DES
2-17-51 12-28-51	L	51	58	home, Woollen Gym Raleigh, Reynolds, Dixie Classic	_	TS	3-12-83	L (ot)	84	91	away, Reynolds Coliseum Atlanta, Omni, ACC	3/- 5/-	DES
1-26-52	L (ot)	53	58	home, Woollen Gym	_	TS	1-7-84	W	81	60	away, Reynolds Coliseum	1/12	DES
2-23-52	L	52	71	away, Reynolds Coliseum	_	TS	2-18-84	W	95	71	home, Carmichael	1/-	DES
1-24-53 2-21-53	W L	70 66	69 87	away, Reynolds Coliseum home, Woollen Gym	_	FM FM	1-16-85 2-16-85	W L	86 76	76 85	home, Carmichael away, Reynolds Coliseum	6/- 13/-	DES DES
2-21-33 3-5-53	Ĺ	54	86	Raleigh, Reynolds, SoCon	_	FM	3-9-85	W	57	51	Atlanta, Omni, ACC		DES
1-19-54	Ĺ	77	84	home, Woollen Gym	_	FM	1-4-86	W	90	79	home, Carmichael	1/-	DES
							200						

0 00 00		CF	7.0	Davidal California	1 /00	DEC
2-23-86	L	65	76	away, Reynolds Coliseum	1/20	DES
1-18-87	W	96	78	home, Smith Center	3/17	DES
2-5-87	W	96	79	away, Reynolds Coliseum	3/-	DES
				**		
3-8-87	L	67	68	Landover, Capital Centre, ACC	2/-	DES
1-24-88	W	77	73	away, Reynolds Coliseum	2/20	DES
2-11-88	W (ot)	75	73	home, Smith Center	6/16	DES
1-21-89	W	84	81	home, Smith Center	13/15	DES
				·		
2-9-89	L	88	98	away, Reynolds Coliseum	6/17	DES
1-20-90	W	91	81	away, Reynolds Coliseum	-/19	DES
2-7-90	L	77	88	home, Smith Center	_	DES
2-6-91	Ĺ	91	97	away, Reynolds Coliseum	9/-	DES
2-7-91	W	92	70	home, Smith Center	9/-	DES
1-22-92	L	88	99	away, Reynolds Coliseum	10/-	DES
2-22-92	L	94	99	home, Smith Center	4/-	DES
1-7-93	W	100	67	away, Reynolds Coliseum	6/-	DES
2-6-93	W	104	58	home, Smith Center	6/-	DES
1-5-94	W	88	58	home, Smith Center	2/-	DES
2-5-94	W	77	64	away, Reynolds Coliseum	2/-	DES
1-4-95	L	70	80	away, Reynolds Coliseum	1/-	DES
2-4-95	W	82	63	home, Smith Center	2/-	DES
1-4-96	W	96	72	home, Smith Center	16/-	DES
2-3-96	L	75	78	away, Reynolds Coliseum	8/-	DES
1-15-97	W	59	56	home, Smith Center	22/-	DES
2-12-97	W	45	44	away, Reynolds Coliseum	16/-	DES
3-9-97	W	64	54	Greensboro Coliseum, ACC	5/-	DES
1-21-98	W	74	60	away, Reynolds Coliseum	2/-	BG
2-21-98	Ë	72	86	home, Smith Center	1/-	BG
3-6-98	W	73	46	Greensboro Coliseum, ACC	4/-	BG
1-16-99	W	59	56	away, Reynolds Coliseum	9/-	BG
2-17-99	W	62	53	home, Smith Center	14/-	BG
				· ·	14/-	
1-8-00	W	83	75	home, Smith Center		BG
2-9-00	W	70	62	away, Entertainment Sports Arena	_	BG
1-28-01	W	60	52	away, Entertainment Sports Arena	5/-	MD
2-28-01	W	76	63	home, Smith Center	4/-	MD
1-23-02		59	77			MD
	L			home, Smith Center		
2-24-02	L	76	98	away, Entertainment Sports Arena	_	MD
1-26-03	L	78	86	away, RBC Center	_	MD
2-25-03	L (ot)	67	75	home, Smith Center	_	MD
		68	66		12/-	RW
1-28-04	W			home, Smith Center		
2-29-04	W	71	64	away, RBC Center	12/14	RW
2-3-05	W	95	71	home, Smith Center	2/-	RW
2-22-05	W	81	71	away, RBC Center	2/-	RW
1-7-06	W	82	69	home, Smith Center	25/13	
2-22-06	W	95	71	away, RBC Center	21/15	RW
2-3-07	L	79	83	away, RBC Center	3/-	RW
2-21-07	W	83	64	home, Smith Center	5/-	RW
3-11-07	W		80		8/-	
		89		Tampa, STP Times Forum, ACC		RW
1-12-08	W	93	62	home, Smith Center	1/-	RW
2-20-08	W	84	70	away, RBC Center	3/-	RW
1-31-09	W	93	76	away, RBC Center	5/-	RW
2-18-09	W	89	80	home, Smith Center	3/-	RW
1-26-10	W	77	63	away, RBC Center	_	RW
2-13-10	W	74	61	home, Smith Center	_	RW
1-29-11	W	84	64	home, Smith Center	_	RW
2-23-11	W	75	63	away, RBC Center	19/-	RW
1-26-12	W	74	55	home, Smith Center	7/-	RW
2-22-12	W	86	74	away, RBC Center	7/-	RW
3-10-12	W	69	67	Atlanta, Philips Arena, ACC	4/-	RW
1-26-13	L	83	91	away, PNC Arena	-/18	RW
2-23-13	W	76	65	home, Smith Center		RW
					_	
2-1-14	W	84	70	home, Smith Center	_	RW
2-26-14	W (ot)	85	84	away, PNC Arena	_	RW
1-14-15	W	81	79	away, PNC Arena	15/-	RW
2-24-15	Ľ	46	58	home, Smith Center	15/-	RW
1-16-16	W	84	73	home, Smith Center	5/-	RW
2-24-16	W	80	68	away, PNC Arena	7/-	RW
1-8-17	W	107	56	home, Smith Center	14/-	RW
2-15-17	W	97	73	away, PNC Arena	10/-	RW
				3.		
1-27-18	L (ot)	91	95	home, Smith Center	10/-	RW
2-10-18	W	96	89	away, PNC Arena	21/-	RW
1-8-19	W	90	82	away, PNC Arena	12/15	RW
2-5-19	W	113	96	home, Smith Center	8/-	RW
1-27-20	W	75	65	away, PNC Arena	_	RW
2-25-20	W	85	79	home, Smith Center	_	RW
12-22-20	L	76	79	away, PNC Arena	_	RW
1-23-21	W	86	76	home, Smith Center	_	RW
				and on pages 129, 131 and 134)		
(murviuudi	301169 II	igiis IIId	י אכי וטע	niu on pages 120, 131 aliu 134)		

UNC at home— 79-23 (28-7 at Smith Center, 18-3 at Carmichael Auditorium, 16-11 at Woollen Gymnasium, 13-2 at Indoor Athletic Court, 4-0 at Bynum Gymnasium); **UNC on** the road- 67-47 (17-5 at PNC Arena/RBC Center/Entertainment & Sports Arena, 29-29 at Reynolds Coliseum, 15-9 at Thompson Gym, 6-4 at Raleigh Memorial Auditorium); UNC at neutral sites- 15-9 (10-4 in Greensboro, 2-1 in Atlanta, 1-0 in Charlotte, 1-0 in Tampa, 1-1 in Landover, 0-3 in Durham); Dean Smith vs. NC State-60-30; Bill Guthridge vs. NC State- 6-1; Matt Doherty vs. NC State- 2-4; Roy Williams vs. NC State- 33-5; UNC in Overtime- 3-7; UNC Largest Win- 56 (107-56, 2016-17); UNC Largest Loss- 40 (39-79, 1948-49); **UNC Most Points-** 113 (2018-19)

<u>UNCW (UN</u> Date	W–L	NC	UNCW	Site	Rank	Coac
12-28-03	W	71	54	Myrtle Beach	Naiin 9/-	RW
12-28-04	W	96	75	home, Smith Center	4/-	RW
12-20-04	W	84	51	home, Smith Center	19/-	RW
12-5-18	W	97	69	home, Smith Center	14/-	RW
11-8-19	W	78	62	away, Trask Coliseum	9/-	RW
NORTHEAS:	TFRN (II	NC 2-0	1)			
Date	W-L	NC	NU	Site	Rank	Coac
3-15-91	W	101	66	Syracuse, Carrier Dome, NCAAe	4/-	DES
2-16-21	W	82	62	home, Smith Center	_	RW
NORTHERN						
Date	W–L	NC	NK	Site	Rank	Coac
11-21-201		67	71	away, McLeod Center	1/-	RW
12-21-201		85	42	home, Smith Center	8/- 9/-	RW
11-10-201	/ VV	86	69	home, Smith Center	9/-	RW
NORTHERN				Cito	Donk	Cooo
Date 12-27-201:	W–L 3 W	NC 75	NK 60	Site home, Smith Center	Rank 19/-	Coac RW
				nome, emin conte	10,	
<u>NORTH TEX</u> Date	(AS (UNI W-L	C 1-0) NC	UNT	Site	Rank	Coac
3-17-88	W	83	65	Salt Lake City, Huntsman, NCAAw	7/-	DES
NORTHWES	TERN (L	JNC 4-	1)			
Date	W-L	NC	NU	Site	Rank	Coac
12-19-46	L	51	65	away, Chicago Stadium	_	TS
12-20-58	W	78	64	Louisville, Freedom Hall	10/6	FΜ
				Blue Grass Festival		
12-30-70	W	98	74	Greensboro Coliseum	1.61	DES
11-29-78		97	67	away, McGaw Hall	14/-	DES
11-23-15	W	80	69	Kansas City, Sprint Ctr, CBE Classic	9/-	RW
NOTRE DAN			LIPE	Cita	Da.::I:	0
Date 2-15-58	W–L L	NC 70	UND 89	Site Chicago, Chicago Stadium	Rank 11/-	Coac FM
2-13-36 12-19-58	W	81	69 77	Louisville, Freedom Hall	10/17	
12-13-30	VV	01	//	Blue Grass Festival	10/1/	I IVI
1-3-59	W	69	54	Charlotte Coliseum	3/-	FM
1-2-60	W	75	65	Charlotte Coliseum	_	FM
1-7-61	W	73	71	Charlotte Coliseum	6/-	FM
1-6-62	W	99	80	Charlotte Coliseum	_	DES
1-5-63	W (ot)	76	68	away, Notre Dame Fieldhouse	_	DES
1-4-64	W	78	68	Greensboro Coliseum	_	DES
2-19-72	W	99	74	New York, MSG	3/-	DES
3-24-73	L	71	78	New York, MSG, NIT	11/-	DES
3-17-77	W	79	77	College Park, Cole FH, NCAAe	5/10	DES
3-16-85	W	60	58	at South Bend, A&CC, NCAAse	7/-	DES
1-26-86	W	73	61	home, Smith Center	1/16	DES
2-1-87	L	58	60	away, Athletic & Convocation Center		
	W	74	68	Meadowlands, NCAAe	2/18	DES
	W	82 76	47	Meadowlands	7/-	DES
1-5-91	1	76	88	New York, MSG	8/-	DES
1-5-91 1-11-92	L	0 F	E.C		3/-	DES
1-5-91 1-11-92 2-23-93	W	85	56 71	home, Smith Center	1/	
1-5-91 1-11-92 2-23-93 2-23-94	W W	80	71	away, Joyce Center	4/- 1/8	
3-19-87 1-5-91 1-11-92 2-23-93 2-23-94 11-26-08	W W W	80 102	71 87	away, Joyce Center Maui Invitational, Lahaina CC	1/8	RW
1-5-91 1-11-92 2-23-93 2-23-94 11-26-08 2-8-14	W W W	80 102 73	71 87 62	away, Joyce Center Maui Invitational, Lahaina CC away, Joyce Center	1/8	RW RW
1-5-91 1-11-92 2-23-93 2-23-94 11-26-08 2-8-14 3-3-14	W W W W	80 102 73 63	71 87 62 61	away, Joyce Center Maui Invitational, Lahaina CC away, Joyce Center home, Smith Center	1/8 — —	RW RW RW
1-5-91 1-11-92 2-23-93 2-23-94 11-26-08 2-8-14 3-3-14 1-5-15	W W W W L	80 102 73 63 70	71 87 62 61 71	away, Joyce Center Maui Invitational, Lahaina CC away, Joyce Center home, Smith Center home, Smith Center	1/8 — — 18/13	RW RW RW
1-5-91 1-11-92 2-23-93 2-23-94 11-26-08 2-8-14 3-3-14 1-5-15 3-14-15	W W W W L L	80 102 73 63 70 82	71 87 62 61 71 90	away, Joyce Center Maui Invitational, Lahaina CC away, Joyce Center home, Smith Center home, Smith Center Greensboro Coliseum, ACC	1/8 — — 18/13 19/11	RW RW RW RW RW
1-5-91 1-11-92 2-23-93 2-23-94 11-26-08 2-8-14 3-3-14 1-5-15 3-14-15 2-6-16	W W W W L	80 102 73 63 70 82 76	71 87 62 61 71	away, Joyce Center Maui Invitational, Lahaina CC away, Joyce Center home, Smith Center home, Smith Center	1/8 — — 18/13	RW RW RW B RW RW
1-5-91 1-11-92 2-23-93 2-23-94 11-26-08	W W W W L L	80 102 73 63 70 82	71 87 62 61 71 90 80	away, Joyce Center Maui Invitational, Lahaina CC away, Joyce Center home, Smith Center home, Smith Center Greensboro Coliseum, ACC away, Joyce Center	1/8 — 18/13 19/11 2/-	RW RW RW RW RW
1-5-91 1-11-92 2-23-93 2-23-94 11-26-08 2-8-14 3-3-14 1-5-15 3-14-15 2-6-16 3-11-16	W W W W L L	80 102 73 63 70 82 76 78	71 87 62 61 71 90 80 47	away, Joyce Center Maui Invitational, Lahaina CC away, Joyce Center home, Smith Center home, Smith Center Greensboro Coliseum, ACC away, Joyce Center Verizon Center, Washington, DC, ACC	1/8 — — 18/13 19/11 2/- 7/-	RW RW RW RW RW RW RW
1-5-91 1-11-92 2-23-93 2-23-94 11-26-08 2-8-14 3-3-14 1-5-15 3-14-15 2-6-16 3-11-16 3-27-16 2-5-17	W W W W L L L	80 102 73 63 70 82 76 78 88	71 87 62 61 71 90 80 47 74	away, Joyce Center Maui Invitational, Lahaina CC away, Joyce Center home, Smith Center home, Smith Center Greensboro Coliseum, ACC away, Joyce Center Verizon Center, Washington, DC, ACC Wells Fargo Ctr, Philadelphia, NCAAe home, Greensboro Coliseum	1/8 — 18/13 19/11 2/- 7/- 3/-	RW RW RW RW RW RW RW
1-5-91 1-11-92 2-23-93 2-23-94 11-26-08 2-8-14 3-3-14 1-5-15 3-14-15 2-6-16 3-27-16 2-5-17 1-13-18	W W W W L L W W	80 102 73 63 70 82 76 78 88 83	71 87 62 61 71 90 80 47 74 76	away, Joyce Center Maui Invitational, Lahaina CC away, Joyce Center home, Smith Center home, Smith Center Greensboro Coliseum, ACC away, Joyce Center Verizon Center, Washington, DC, ACC Wells Fargo Ctr, Philadelphia, NCAAe	1/8 18/13 19/11 2/- 7/- 3/- 12/20	RW RW RW RW RW RW RW RW
1-5-91 1-11-92 2-23-93 2-23-94 11-26-08 2-8-14 3-3-14 1-5-15 3-14-15 2-6-16 3-11-16 3-27-16	W W W W L L W W W	80 102 73 63 70 82 76 78 88 83 69	71 87 62 61 71 90 80 47 74 76 68	away, Joyce Center Maui Invitational, Lahaina CC away, Joyce Center home, Smith Center home, Smith Center Greensboro Coliseum, ACC away, Joyce Center Verizon Center, Washington, DC, ACC Wells Fargo Ctr, Philadelphia, NCAAe home, Greensboro Coliseum away, Joyce Center	1/8 — 18/13 19/11 2/- 7/- 3/- 12/20 20/-	RW RW RW B RW RW RW RW RW RW
1-5-91 1-11-92 2-23-93 2-23-94 11-26-08 2-8-14 1-5-15 3-14-15 2-6-16 3-11-16 3-27-16 2-5-17 1-13-18 2-12-18 1-15-19	W W W W L L W W W W	80 102 73 63 70 82 76 78 88 83 69 83	71 87 62 61 71 90 80 47 74 76 68	away, Joyce Center Maui Invitational, Lahaina CC away, Joyce Center home, Smith Center home, Smith Center Greensboro Coliseum, ACC away, Joyce Center Verizon Center, Washington, DC, ACC Wells Fargo Ctr, Philadelphia, NCAAe home, Greensboro Coliseum away, Joyce Center home, Smith Center	1/8 — — 18/13 19/11 2/- 7/- 3/- 12/20 20/- 14/-	RW RW RW B RW RW RW RW RW RW RW
1-5-91 1-11-92 2-23-93 2-23-94 11-26-08 2-8-14 3-3-14 1-5-15 3-14-15 2-6-16 3-11-16 3-27-16 2-5-17 1-13-18 2-12-18	W W W W L L W W W W W W W W	80 102 73 63 70 82 76 78 88 83 69 83 75	71 87 62 61 71 90 80 47 74 76 68 66	away, Joyce Center Maui Invitational, Lahaina CC away, Joyce Center home, Smith Center home, Smith Center Greensboro Coliseum, ACC away, Joyce Center Verizon Center, Washington, DC, ACC Wells Fargo Ctr, Philadelphia, NCAAe home, Greensboro Coliseum away, Joyce Center home, Smith Center home, Smith Center	1/8 — 18/13 19/11 2/- 7/- 3/- 12/20 20/- 14/- 13/- 9/-	RW RW RW RW RW RW RW RW RW RW RW
1-5-91 1-11-92 2-23-93 11-26-08 2-8-14 3-3-14 1-5-15 3-14-15 3-14-15 3-11-16 3-27-16 2-5-17 1-13-18 2-12-18 1-15-19 11-6-19	W W W W L L W W W W W W W W W W	80 102 73 63 70 82 76 78 88 83 69 83 75 76	71 87 62 61 71 90 80 47 74 76 68 66 69 65	away, Joyce Center Maui Invitational, Lahaina CC away, Joyce Center home, Smith Center home, Smith Center Greensboro Coliseum, ACC away, Joyce Center Verizon Center, Washington, DC, ACC Wells Fargo Ctr, Philadelphia, NCAAe home, Greensboro Coliseum away, Joyce Center home, Smith Center home, Smith Center home, Smith Center	1/8 — 18/13 19/11 2/- 7/- 3/- 12/20 20/- 14/- 13/- 9/-	RW RW RW RW RW RW RW RW RW RW RW

(individual series highs may be found on pages 129, 131 and 135)
UNC at home— 8-1; UNC at Smith Center— 7-1; UNC on the road— 5-3; UNC at neutral sites— 14-4; Dean Smith vs. Notre Dame— 11-3; Roy Williams vs. Notre Dame— 12-4; UNC Largest Win- 35 (82-47, 1990-91); UNC Largest Loss- 19 (70-89, 1957-58); UNC Most **Points-** 102 (102-87, 2008-09)

DAKLAND (L	JNC 2-0	1)				
Date	W–L	NC	UC	Site	Rank	Coach
3-18-05	W	96	68	Charlotte Coliseum, NCAAe	2/-	RW
11-8-13	W	84	61	home, Smith Center	12/-	RW
DHIO STATE	(UNC 1	2-3)				
ate	W-L	NC	OSU	Site	Rank	Coach
-2-29	L	30	43	away, Taft Coliseum	_	JA
3-23-46	W	60	57	New York, MSG, NCAAe	_	BC
2-6-65	W	82	72	away, St. John Arena	_	DES
2-30-66	W	105	82	Charlotte Coliseum	3/-	DES
					3/- 4/-	
-22-68	W	80	66	Los Angeles, Final Four		DES
3-25-83	W	64	51	Syracuse, Carrier Dome, NCAAe	8/-	DES
-27-92	L	73	80	Lexington, Ky., Rupp Arena, NCAAs	18/3	DES
2-22-92	W	84	64	away, St. John Arena	5/-	DES
2-18-93	W	81	68	home, Smith Center	2/-	DES
1-29-06	W	98	89	home, Smith Center, ACC/Big10	7/3	RW
1-28-07	W	66	55	away, Schottenstein Center,	1/-	RW
				ACC/Big10		
1-19-09	W	77	73	NY, MSG, Coaches vs Cancer	6/15	RW
2-20-14	W	82	74	Chicago, United Center	24/12	
U-14	**	٥٧	<i>,</i> +	•	Z-7/12	. 1144
2 22 17	۱۸/	06	70	CBS Sports Classic	5 /	DW/
2-23-17	W	86	72	New Orleans, Smoothie King Center	5/-	RW
0.4.1.				CBS Sports Classic	7.0	D
2-4-19	L	49	74	home, Smith Center, ACC/Big10	7/6	RW
NC Bests voints: 32	vs. Ohio by Bob Wayne ny, 12/	(105-8 State by Lewi Ellingto 4/19	2, 196 s, 12/6 on, 11/	5/65 28/07; by Jalek Felton, 12/23/17 in N		
				09 in New York		
				dori, 12/18/93		
iteals: 4 by	y Derric	K Phelp	os, 12/	18/93		
Nost Ohio S	D.			01 D 1 : 11/00/06		
	state Po	ints vs.	UNC: 3	0 by Ron Lewis, 11/29/06		
HIO UNIVE	RSITY (O by Ron Lewis, 11/29/06		
				Site	Rank	Coach
ate	RSITY (UNC 2-	1)	Site		
ate 2-14-85	RSITY (W–L W	UNC 2- NC 99	1) OU 57	Site home, Carmichael	Rank 1/-	DES
ate 2-14-85 2-20-02	RSITY (W–L W L	UNC 2- NC 99 78	0U 57 86	Site home, Carmichael home, Smith Center	1/-	DES MD
ate 2-14-85 2-20-02	RSITY (W–L W L	UNC 2- NC 99	1) OU 57	Site home, Carmichael	1/-	DES
2-14-85 2-20-02 3-23-12	RSITY (W-L W (ot) W (UNC 3	70NC 2- NC 99 78 73	0U 57 86 65	Site home, Carmichael home, Smith Center St. Louis, EJ Dome, NCAAmw	1/-	DES MD
2-14-85 2-20-02 3-23-12 EKLAHOMA	W-L W L W (ot)	99 78 73	0U 57 86	Site home, Carmichael home, Smith Center St. Louis, EJ Dome, NCAAmw	1/-	DES MD RW
ate 2-14-85 2-20-02 3-23-12 KLAHOMA ate	RSITY (W-L W (ot) W (UNC 3	70NC 2- NC 99 78 73	0U 57 86 65	Site home, Carmichael home, Smith Center St. Louis, EJ Dome, NCAAmw	1/- — 4/-	DES MD RW
2-14-85 2-20-02 -23-12 KLAHOMA ate 2-29-82	ERSITY (W-L W (ot) (UNC 3 W-L	70NC 2- NC 99 78 73 -0) NC	0U 57 86 65	Site home, Carmichael home, Smith Center St. Louis, EJ Dome, NCAAmw Site Honolulu, Blaisdell, Rainbow Classic	1/- - 4/-	DES MD RW
ate 2-14-85 2-20-02 -23-12 KLAHOMA ate 2-29-82 -17-90	W-L W (ot) (UNC 3 W-L W	VINC 2- NC 99 78 73 -0) NC 77 79	0U 57 86 65 00 00 69 77	Site home, Carmichael home, Smith Center St. Louis, EJ Dome, NCAAmw Site Honolulu, Blaisdell, Rainbow Classic Austin, Erwin Center, NCAAmw	1/- 4/- Rank -/1	DES MD RW Coach DES DES
ate 2-14-85 2-20-02 -23-12 KLAHOMA ate 2-29-82 -17-90	ERSITY (W-L W (ot) (UNC 3 W-L W	TUNC 2- NC 99 78 73 -0) NC 77	0U 57 86 65 U0 69	Site home, Carmichael home, Smith Center St. Louis, EJ Dome, NCAAmw Site Honolulu, Blaisdell, Rainbow Classic	1/- — 4/- Rank	DES MD RW
2-14-85 2-20-02 -23-12 KLAHOMA ate 2-29-82 -17-90 -29-09	W-L W (ot) (UNC 3 W-L W	NC 99 78 73 NC 77 79 72	00 57 86 65 U0 69 77 60	Site home, Carmichael home, Smith Center St. Louis, EJ Dome, NCAAmw Site Honolulu, Blaisdell, Rainbow Classic Austin, Erwin Center, NCAAmw	1/- 4/- Rank -/1	DES MD RW Coach DES DES
ate 2-14-85 2-20-02 -23-12 KLAHOMA ate 2-29-82 -17-90 -29-09 KLAHOMA	W-L W (ot) (UNC 3 W-L W	NC 99 78 73 NC 77 79 72	00 57 86 65 U0 69 77 60	Site home, Carmichael home, Smith Center St. Louis, EJ Dome, NCAAmw Site Honolulu, Blaisdell, Rainbow Classic Austin, Erwin Center, NCAAmw	1/- 4/- Rank -/1	DES MD RW Coach DES DES
ate 2-14-85 2-20-02 -23-12 KLAHOMA ate 2-29-82 -17-90 -29-09 KLAHOMA ate	W-L W (ot) (UNC 3 W-L W	NC 99 78 73 PC 77 79 72 (UNC 1-NC	0U 57 86 65 65 U0 69 77 60 1) 0SU	Site home, Carmichael home, Smith Center St. Louis, EJ Dome, NCAAmw Site Honolulu, Blaisdell, Rainbow Classic Austin, Erwin Center, NCAAmw Memphis, FedEx Forum, NCAAs	1/- — 4/- Rank — -/1 2/7	DES MD RW Coach DES DES RW
ate 2-14-85 2-20-02 -23-12 KLAHOMA ate 2-29-82 -17-90 -29-09 KLAHOMA ate -26-46	W-L W (ot) (UNC 3 W-L W W W	NC 2- NC 999 78 73 -0) NC 77 79 72 (UNC 1-NC 40)	0U 57 86 65 65 00 69 77 60 0SU 43	Site home, Carmichael home, Smith Center St. Louis, EJ Dome, NCAAmw Site Honolulu, Blaisdell, Rainbow Classic Austin, Erwin Center, NCAAmw Memphis, FedEx Forum, NCAAs Site New York, MSG, NCAA FF	1/- — 4/- Rank — -/1 2/7	DES MD RW Coach DES DES RW
2-14-85 2-20-02 -23-12 KLAHOMA ate 2-29-82 -17-90 -29-09 KLAHOMA ate -26-46	W-L W (ot) (UNC 3 W-L W W	NC 99 78 73 PC 77 79 72 (UNC 1-NC	0U 57 86 65 65 U0 69 77 60 1) 0SU	Site home, Carmichael home, Smith Center St. Louis, EJ Dome, NCAAmw Site Honolulu, Blaisdell, Rainbow Classic Austin, Erwin Center, NCAAmw Memphis, FedEx Forum, NCAAs	1/- — 4/- Rank — -/1 2/7	DES MD RW Coach DES DES RW
ate 2-14-85 2-20-02 -23-12 KLAHOMA ate 2-29-82 -17-90 -29-09 KLAHOMA ate 1-22-16	W-L W (ot) (UNC 3 W-L W W W W W W W-L W-L W	VINC 2-NC 99 78 73 -0) NC 77 79 72 (UNC 1-NC 40 107	0U 57 86 65 U0 69 77 60 1) 0SU 43 75	Site home, Carmichael home, Smith Center St. Louis, EJ Dome, NCAAmw Site Honolulu, Blaisdell, Rainbow Classic Austin, Erwin Center, NCAAmw Memphis, FedEx Forum, NCAAs Site New York, MSG, NCAA FF Maui Invitational, Lahaina CC	1/- — 4/- Rank — -/1 2/7 Rank — 4/-	DES MD RW Coach DES DES RW Coach BC RW
ate 2-14-85 2-20-02 -23-12 KLAHOMA ate 2-29-82 -17-90 -29-09 KLAHOMA ate -26-46 1-22-16 LD DOMINI ate	RSITY (W	VINC 2-NC 99 78 73 -0) NC 77 79 72 (UNC 1-NC 40 107 107 NC 107	0U 57 86 65 00 00 00 00 00 00 00 00 00 00 00 00 00	Site home, Carmichael home, Smith Center St. Louis, EJ Dome, NCAAmw Site Honolulu, Blaisdell, Rainbow Classic Austin, Erwin Center, NCAAmw Memphis, FedEx Forum, NCAAs Site New York, MSG, NCAA FF Maui Invitational, Lahaina CC Site	1/- -/- 4/- Rank -/1 2/7 Rank -/- 4/-	Coach BC RW Coach Coach Coach BC RW
ate 2-14-85 2-20-02 -23-12 KLAHOMA ate 2-29-82 -17-90 -29-09 KLAHOMA ate -26-46 1-22-16 LD DOMINI ate	W-L W (ot) (UNC 3 W-L W W W W W W W-L W-L W	VINC 2-NC 99 78 73 -0) NC 77 79 72 (UNC 1-NC 40 107	00 57 86 65 00 69 77 60 1) 0SU 43 75	Site home, Carmichael home, Smith Center St. Louis, EJ Dome, NCAAmw Site Honolulu, Blaisdell, Rainbow Classic Austin, Erwin Center, NCAAmw Memphis, FedEx Forum, NCAAs Site New York, MSG, NCAA FF Maui Invitational, Lahaina CC	1/- — 4/- Rank — -/1 2/7 Rank — 4/-	DES MD RW Coach DES DES RW Coach BC RW
ate 2-14-85 2-20-02 -23-12 KLAHOMA ate 2-29-82 -17-90 -29-09 KLAHOMA ate -26-46 1-22-16 LD DOMINI ate -14-89	RSITY (W	VINC 2-NC 99 78 73 -0) NC 77 79 72 (UNC 1-NC 40 107 107 NC 107	0U 57 86 65 00 00 00 00 00 00 00 00 00 00 00 00 00	Site home, Carmichael home, Smith Center St. Louis, EJ Dome, NCAAmw Site Honolulu, Blaisdell, Rainbow Classic Austin, Erwin Center, NCAAmw Memphis, FedEx Forum, NCAAs Site New York, MSG, NCAA FF Maui Invitational, Lahaina CC Site	1/	Coach BC RW Coach Coach Coach BC RW
ate 2-14-85 2-20-02 -23-12 KLAHOMA ate 2-29-82 -17-90 -29-09 KLAHOMA ate -26-46 1-22-16 LD DOMINI ate -14-89 -3-90	RSITY (W	VNC 2-NC 99 78 73 -0) NC 77 79 72 (UNC 1-NC 40 107 C 8-0) NC 87	00 57 86 65 00 69 77 60 1) 0SU 43 75	Site home, Carmichael home, Smith Center St. Louis, EJ Dome, NCAAmw Site Honolulu, Blaisdell, Rainbow Classic Austin, Erwin Center, NCAAmw Memphis, FedEx Forum, NCAAs Site New York, MSG, NCAA FF Maui Invitational, Lahaina CC Site away, Scope	1/- - - 4/- Rank -/1 2/7 Rank - 4/-	Coach BC RW
ate 2-14-85 2-20-02 -23-12 KLAHOMA ate 2-29-82 -17-90 -29-09 KLAHOMA ate -26-46 1-22-16 LD DOMINI ate -14-89 -3-90 2-1-92	W-L W (ot) (UNC 3 W-L W W W W W W-L L W W-L W W-L W W-L W	UNC 2- NC 99 78 73 -0) NC 77 79 72 (UNC 1- NC 40 107 NC 87 90	00 00 00 00 00 00 00 00 00 00 00 00 00	Site home, Carmichael home, Smith Center St. Louis, EJ Dome, NCAAmw Site Honolulu, Blaisdell, Rainbow Classic Austin, Erwin Center, NCAAmw Memphis, FedEx Forum, NCAAs Site New York, MSG, NCAA FF Maui Invitational, Lahaina CC Site away, Scope home, Smith Center home, Smith Center	1/	Coach BC RW Coach DES DES RW Coach BC RW
ate 2-14-85 2-20-02 -23-12 KLAHOMA ate 2-29-82 -17-90 -29-09 KLAHOMA ate -26-46 1-22-16 LD DOMINI ate -14-89 -3-90 2-1-92 2-29-94	CRSITY (W - L W (ot) (UNC 3 W - L W W W W W W (ot) (ot)	UNC 2- NC 99 78 73 -0) NC 77 79 72 (UNC 1- NC 40 107 (C 8-0) NC 87 90 119 98	00 00 05 05 05 05 05 05 05 05 05 05 05 0	Site home, Carmichael home, Smith Center St. Louis, EJ Dome, NCAAmw Site Honolulu, Blaisdell, Rainbow Classic Austin, Erwin Center, NCAAmw Memphis, FedEx Forum, NCAAs Site New York, MSG, NCAA FF Maui Invitational, Lahaina CC Site away, Scope home, Smith Center home, Smith Center away, Scope	1/- 4/- Rank -/1 2/7 Rank 4/- 4/- 7/- 1/-	Coach BC RW Coach BC RW Coach BC RW Coach DES DES DES DES DES DES
ate 2-14-85 2-20-02 -23-12 KLAHOMA ate 2-29-82 -17-90 -29-09 KLAHOMA ate -26-46 1-22-16 LD DOMINI ate -14-89 -3-90 2-1-92 2-29-94 2-4-98	RSITY (W - L W (UNC 3 W - L W W W W W W W W W	VINC 2-NC 99 78 73 -0) NC 77 79 72 (UNC 1-NC 40 107 NC 87 90 1119 98 63	000 57 86 65 05 000 1) 000 77 78 82 79 61	Site home, Carmichael home, Smith Center St. Louis, EJ Dome, NCAAmw Site Honolulu, Blaisdell, Rainbow Classic Austin, Erwin Center, NCAAmw Memphis, FedEx Forum, NCAAs Site New York, MSG, NCAA FF Maui Invitational, Lahaina CC Site away, Scope home, Smith Center home, Smith Center away, Scope Charlotte Coliseum, Food Lion Classic	Rank -/1 2/7 Rank -/1 2/7 Rank -/- 1/- 3/-	Coach BC RW Coach DES DES BC RW Coach DES DES DES BC
ate 2-14-85 2-20-02 -23-12 KLAHOMA ate 2-29-82 -17-90 -29-09 KLAHOMA ate -26-46 1-22-16 LD DOMINI ate -14-89 -3-90 2-1-92 2-29-94 2-4-98 1-24-02	RSITY (W-L W (ot) (UNC 3 W-L W W W W W W ION (UN W-L W W W W W W W W W W W W W W W W W W	UNC 2- NC 99 78 73 -0) NC 77 79 72 (UNC 1- NC 40 107 (C 8-0) NC 87 90 119 98 63 67	000 57 86 65 000 77 60 000 77 78 82 79 61 59	Site home, Carmichael home, Smith Center St. Louis, EJ Dome, NCAAmw Site Honolulu, Blaisdell, Rainbow Classic Austin, Erwin Center, NCAAmw Memphis, FedEx Forum, NCAAs Site New York, MSG, NCAA FF Maui Invitational, Lahaina CC Site away, Scope home, Smith Center home, Smith Center away, Scope Charlotte Coliseum, Food Lion Classic away, Scope	1/- -4/- Rank — -/1 2/7 Rank — 4/- Rank — 1/- 3/- —	Coach BC RW Coach BC RW Coach BC RW Coach DES
ate 2-14-85 2-20-02 -23-12 KLAHOMA ate 2-29-82 -17-90 -29-09 KLAHOMA ate -26-46 1-22-16 LD DOMINI ate -14-89 -3-90 2-1-92 2-2-9-94 2-4-98 1-24-02 1-22-03	RSITY (W - L	UNC 2- NC 99 78 73 -0) NC 77 79 72 (UNC 1- NC 40 107 NC 87 90 119 98 63 67 90	00 57 86 65 00 00 00 77 60 11 00 00 77 78 82 79 61 59 64	Site home, Carmichael home, Smith Center St. Louis, EJ Dome, NCAAmw Site Honolulu, Blaisdell, Rainbow Classic Austin, Erwin Center, NCAAmw Memphis, FedEx Forum, NCAAs Site New York, MSG, NCAA FF Maui Invitational, Lahaina CC Site away, Scope home, Smith Center home, Smith Center away, Scope Charlotte Coliseum, Food Lion Classic away, Scope home, Smith Center	1/- -4/- 2/7 Rank — -/1 2/7 Rank — 4/- 1/- 3/- - 9/-	Coach BC RW Coach BC RW Coach BC RW Coach DES DES DES DES DES DES DES DES RW
ate 2-14-85 2-20-02 -23-12 KLAHOMA ate 2-29-82 -17-90 -29-09 KLAHOMA ate -26-46 1-22-16 LD DOMINI ate -14-89 -3-90 2-1-92 2-2-9-94 1-24-02 1-22-03	RSITY (W-L W (ot) (UNC 3 W-L W W W W W W ION (UN W-L W W W W W W W W W W W W W W W W W W	UNC 2- NC 99 78 73 -0) NC 77 79 72 (UNC 1- NC 40 107 (C 8-0) NC 87 90 119 98 63 67	000 57 86 65 000 77 60 000 77 78 82 79 61 59	Site home, Carmichael home, Smith Center St. Louis, EJ Dome, NCAAmw Site Honolulu, Blaisdell, Rainbow Classic Austin, Erwin Center, NCAAmw Memphis, FedEx Forum, NCAAs Site New York, MSG, NCAA FF Maui Invitational, Lahaina CC Site away, Scope home, Smith Center home, Smith Center away, Scope Charlotte Coliseum, Food Lion Classic away, Scope	1/- -4/- Rank — -/1 2/7 Rank — 4/- Rank — 1/- 3/- —	Coach BC RW Coach BC RW Coach BC RW Coach DES
ate 2-14-85 2-20-02 -23-12 KLAHOMA ate 2-29-82 -17-90 -29-09 KLAHOMA ate 1-22-16 LD DOMINI ate 1-14-89 -3-90 2-1-92 2-29-94 2-4-98 1-24-02 1-22-03 1-23-07	CRSITY (W-L W (ot) (UNC 3 W-L W W W W U STATE 6 W W W W W W W W W W W W W W W W W W W	UNC 2- NC 99 78 73 -0) NC 77 79 72 (UNC 1- NC 40 107 (C 8-0) NC 87 90 119 98 63 67 90 99	00 57 86 65 00 00 00 77 60 11 00 00 77 78 82 79 61 59 64	Site home, Carmichael home, Smith Center St. Louis, EJ Dome, NCAAmw Site Honolulu, Blaisdell, Rainbow Classic Austin, Erwin Center, NCAAmw Memphis, FedEx Forum, NCAAs Site New York, MSG, NCAA FF Maui Invitational, Lahaina CC Site away, Scope home, Smith Center home, Smith Center away, Scope Charlotte Coliseum, Food Lion Classic away, Scope home, Smith Center	1/- -4/- 2/7 Rank — -/1 2/7 Rank — 4/- 1/- 3/- - 9/-	Coach BC RW Coach BC RW Coach BC RW Coach DES DES DES DES DES DES DES DES RW
ate 2-14-85 2-20-02 -23-12 KLAHOMA ate 2-29-82 -17-90 -29-09 KLAHOMA ate -26-46 1-22-16 LD DOMINI ate -14-89 -3-90 2-1-92 2-29-94 2-4-98 1-24-02 1-22-03 1-23-07 RAL ROBEI	CRSITY (W - L	UNC 2- NC 99 78 73 -0) NC 77 79 72 (UNC 1- NC 40 107 (C 8-0) NC 87 90 1119 98 63 67 99	00 00 00 00 00 00 00 00 00 00 00 00 00	Site home, Carmichael home, Smith Center St. Louis, EJ Dome, NCAAmw Site Honolulu, Blaisdell, Rainbow Classic Austin, Erwin Center, NCAAmw Memphis, FedEx Forum, NCAAs Site New York, MSG, NCAA FF Maui Invitational, Lahaina CC Site away, Scope home, Smith Center home, Smith Center away, Scope Charlotte Coliseum, Food Lion Classic away, Scope home, Smith Center Las Vegas Inv., Orleans Arena	1/- 	Coach BC RW Coach DES DES RW Coach BC RW Coach DES DES DES DES DES RW RW RW
ate 2-14-85 2-20-02 -23-12 KLAHOMA ate 2-29-82 -17-90 -29-09 KLAHOMA ate -26-46 1-22-16 LD DOMINI ate -14-89 -3-90 2-1-92 2-29-94 2-4-98 1-24-02 1-22-03 1-23-07 RAL ROBEI ate	RSITY (W - L	UNC 2- NC 99 78 73 -0) NC 77 79 72 (UNC 1- NC 40 107 K 87 90 119 98 63 67 90 99 IC 4-0) NC	000 57 86 65 000 77 60 000 77 78 82 79 61 59 64 82	Site home, Carmichael home, Smith Center St. Louis, EJ Dome, NCAAmw Site Honolulu, Blaisdell, Rainbow Classic Austin, Erwin Center, NCAAmw Memphis, FedEx Forum, NCAAs Site New York, MSG, NCAA FF Maui Invitational, Lahaina CC Site away, Scope home, Smith Center home, Smith Center away, Scope Charlotte Coliseum, Food Lion Classic away, Scope home, Smith Center Las Vegas Inv., Orleans Arena	1/- -4/- Rank — -/1 2/7 Rank 6/- -7/- 1/- 3/- -9/- 1/-	Coach DES DES RW Coach BC RW Coach DES DES DES DES DES DES DES DES RW Coach
ate 2-14-85 2-20-02 -23-12 KLAHOMA ate 2-29-82 -17-90 -29-09 KLAHOMA ate -26-46 1-22-16 LD DOMINI ate -14-89 -3-90 2-1-92 2-29-94 2-4-98 1-24-02 1-22-03 1-23-07 RAL ROBEI ate -17-73	RSITY (W - L	UNC 2- NC 99 78 73 -0) NC 77 79 72 (UNC 1- NC 40 107 NC 87 90 119 98 63 67 90 99	000 57 86 65 65 000 77 60 11 000 77 78 82 79 61 61 59 64 82	Site home, Carmichael home, Smith Center St. Louis, EJ Dome, NCAAmw Site Honolulu, Blaisdell, Rainbow Classic Austin, Erwin Center, NCAAmw Memphis, FedEx Forum, NCAAs Site New York, MSG, NCAA FF Maui Invitational, Lahaina CC Site away, Scope home, Smith Center home, Smith Center away, Scope Charlotte Coliseum, Food Lion Classic away, Scope home, Smith Center Las Vegas Inv., Orleans Arena Site New York, MSG, NIT	1/- 	Coach DES DES RW Coach BC RW Coach DES
ate 2-14-85 2-20-02 -23-12 KLAHOMA ate 2-29-82 -17-90 -29-09 KLAHOMA ate -26-46 1-22-16 LD DOMINI ate -14-89 -3-90 2-1-92 2-29-94 1-24-02 1-22-03 1-23-07 RAL ROBEI ate -17-73 2-27-76	CRSITY (W - L W Ot)	UNC 2- NC 99 78 73 -0) NC 77 79 72 (UNC 1- NC 40 107 NC 87 90 119 98 63 67 90 99	00 00 05 05 06 06 07 77 78 82 79 61 82 06U 82 0RU 65 84	Site home, Carmichael home, Smith Center St. Louis, EJ Dome, NCAAmw Site Honolulu, Blaisdell, Rainbow Classic Austin, Erwin Center, NCAAmw Memphis, FedEx Forum, NCAAs Site New York, MSG, NCAA FF Maui Invitational, Lahaina CC Site away, Scope home, Smith Center home, Smith Center away, Scope Charlotte Coliseum, Food Lion Classic away, Scope home, Smith Center Las Vegas Inv., Orleans Arena Site New York, MSG, NIT Portland, Mem. Col., Far West Classic	1/- -4/- Rank -/1 2/7 Rank -4/- Rank 6/7/- 1/- 3/9/- 1/- Rank 11/- 10/-	Coach DES DES DES RW Coach BC RW Coach DES
ate 2-14-85 2-20-02 -23-12 KLAHOMA ate 2-29-82 -17-90 -29-09 KLAHOMA ate -26-46 1-22-16 LD DOMINI ate -14-89 -3-90 2-1-92 2-29-94 2-4-98 1-24-02 1-22-03 1-23-07 RAL ROBEI ate -17-73 2-27-76 2-8-84	CRSITY (W - L W Ot)	UNC 2- NC 99 78 73 -0) NC 77 79 72 (UNC 1- NC 40 107 87 90 119 98 63 67 90 99 99 IC 4-0) NC 82 100 87	000 57 86 65 65 000 000 1) 000 43 75 000 43 75 64 82 79 61 59 64 82	Site home, Carmichael home, Smith Center St. Louis, EJ Dome, NCAAmw Site Honolulu, Blaisdell, Rainbow Classic Austin, Erwin Center, NCAAmw Memphis, FedEx Forum, NCAAs Site New York, MSG, NCAA FF Maui Invitational, Lahaina CC Site away, Scope home, Smith Center home, Smith Center away, Scope Charlotte Coliseum, Food Lion Classic away, Scope home, Smith Center Las Vegas Inv., Orleans Arena Site New York, MSG, NIT Portland, Mem. Col., Far West Classic home, Carmichael	1/- -4/- Rank -/1 2/7 Rank 6/- -7/- 1/- 3/- 9/- 1/- 1/- 10/- 16/-	Coach DES
ate 2-14-85 2-20-02 -23-12 KLAHOMA ate 2-29-82 -17-90 -29-09 KLAHOMA ate -26-46 1-22-16 LD DOMINI ate -14-89 -3-90 2-1-92 2-29-94 2-4-98 1-24-02 1-22-03 1-23-07 RAL ROBEI at -17-73 2-27-76 2-8-84	CRSITY (W - L W Ot)	UNC 2- NC 99 78 73 -0) NC 77 79 72 (UNC 1- NC 40 107 NC 87 90 119 98 63 67 90 99	00 00 05 05 06 06 07 77 78 82 79 61 82 06U 82 0RU 65 84	Site home, Carmichael home, Smith Center St. Louis, EJ Dome, NCAAmw Site Honolulu, Blaisdell, Rainbow Classic Austin, Erwin Center, NCAAmw Memphis, FedEx Forum, NCAAs Site New York, MSG, NCAA FF Maui Invitational, Lahaina CC Site away, Scope home, Smith Center home, Smith Center away, Scope Charlotte Coliseum, Food Lion Classic away, Scope home, Smith Center Las Vegas Inv., Orleans Arena Site New York, MSG, NIT Portland, Mem. Col., Far West Classic	1/- -4/- Rank -/1 2/7 Rank -4/- Rank 6/7/- 1/- 3/9/- 1/- Rank 11/- 10/-	Coach DES DES DES RW Coach BC RW Coach DES
ate 2-14-85 2-20-02 -23-12 KLAHOMA ate 2-29-82 -17-90 -29-09 KLAHOMA ate -26-46 1-22-16 LD DOMINI ate -14-89 -3-90 2-1-92 2-29-94 2-4-98 1-24-02 1-22-03 1-23-07 RAL ROBEI ate -17-73 2-27-76 2-8-84 2-13-08	CRSITY (W - L	UNC 2- NC 99 78 73 -0) NC 77 79 72 (UNC 1- NC 40 107 K 87 90 119 98 63 67 90 99 IC 4-0) NC 82 100 87 100	000 57 86 65 65 000 000 1) 000 43 75 000 43 75 64 82 79 61 59 64 82	Site home, Carmichael home, Smith Center St. Louis, EJ Dome, NCAAmw Site Honolulu, Blaisdell, Rainbow Classic Austin, Erwin Center, NCAAmw Memphis, FedEx Forum, NCAAs Site New York, MSG, NCAA FF Maui Invitational, Lahaina CC Site away, Scope home, Smith Center home, Smith Center away, Scope Charlotte Coliseum, Food Lion Classic away, Scope home, Smith Center Las Vegas Inv., Orleans Arena Site New York, MSG, NIT Portland, Mem. Col., Far West Classic home, Carmichael	1/- -4/- Rank -/1 2/7 Rank 6/- -7/- 1/- 3/- 9/- 1/- 1/- 10/- 16/-	Coach DES
ate 2-14-85 2-20-02 -23-12 KLAHOMA ate 2-29-82 -17-90 -29-09 KLAHOMA ate -26-46 1-22-16 LD DOMINI ate -14-89 -3-90 2-1-92 2-29-94 2-4-98 1-24-02 1-22-03 1-23-07 RAL ROBEI ate -17-73 2-27-76 2-8-84 2-13-08 REGON (UI	RSITY (W-L W (ot) (UNC 3 W-L W W W W W W W W W W W W W W W W W W	UNC 2- NC 99 78 73 -0) NC 77 79 72 (UNC 1- NC 40 107 NC 87 90 119 98 63 67 90 99 IC 4-0) NC 82 100 87 100	000 57 86 65 65 000 77 60 11 000 43 75 77 78 82 79 61 59 64 82 000 65 84 65 84	Site home, Carmichael home, Smith Center St. Louis, EJ Dome, NCAAmw Site Honolulu, Blaisdell, Rainbow Classic Austin, Erwin Center, NCAAmw Memphis, FedEx Forum, NCAAs Site New York, MSG, NCAA FF Maui Invitational, Lahaina CC Site away, Scope home, Smith Center home, Smith Center away, Scope Charlotte Coliseum, Food Lion Classic away, Scope home, Smith Center Las Vegas Inv., Orleans Arena Site New York, MSG, NIT Portland, Mem. Col., Far West Classic home, Carmichael home, Smith Center	1/- 	Coach DES DES RW Coach BC RW Coach DES DES DES DES DES DES DES DES DES RW Coach RW Coach RW
ate 2-14-85 2-20-02 -23-12 KLAHOMA ate 2-29-82 -17-90 -29-09 KLAHOMA ate 1-22-16 LD DOMINI ate -14-89 -3-90 2-1-92 2-29-94 2-4-98 1-24-02 1-22-03 1-23-07 RAL ROBEI ate -17-73 2-27-76 2-8-84 2-13-08 REGON (UI) ate	ERSITY (W-L W (ot) (UNC 3 W-L W W W W W W W W W W W W W W W W W W	UNC 2- NC 99 78 73 77 79 72 (UNC 1- NC 40 107 87 90 119 98 63 67 90 99 IC 4-0) NC 82 100 87 100	00	Site home, Carmichael home, Smith Center St. Louis, EJ Dome, NCAAmw Site Honolulu, Blaisdell, Rainbow Classic Austin, Erwin Center, NCAAmw Memphis, FedEx Forum, NCAAs Site New York, MSG, NCAA FF Maui Invitational, Lahaina CC Site away, Scope home, Smith Center home, Smith Center away, Scope Charlotte Coliseum, Food Lion Classic away, Scope home, Smith Center Las Vegas Inv., Orleans Arena Site New York, MSG, NIT Portland, Mem. Col., Far West Classic home, Carmichael home, Smith Center	1/- -4/- Rank -/1 2/7 Rank 6/- -7/- 1/- 3/- 9/- 1/- 1/- 10/- 16/- 1/-	Coach DES DES RW Coach BC RW Coach DES DES DES DES DES DES DES DES DES RW RW RW Coach DES DES RW Coach
ate 2-14-85 2-20-02 -23-12 KLAHOMA ate 2-29-82 -17-90 -29-09 KLAHOMA ate -26-46 1-22-16 LD DOMINI ate -14-89 -3-90 2-1-92 2-29-94 2-4-98 1-24-02 1-22-03 1-23-07 RAL ROBEI ate -17-73 2-27-76 2-8-84 2-13-08 REGON (UI) ate 2-2-68	ERSITY (W-L W (ot) (UNC 3 W-L W W W W W W ION (UN W-L W W W W W W W W W W W W W W W W W W	UNC 2- NC 997 78 73 -0) NC 77 79 72 (UNC 1- NC 40 107 NC 87 90 119 98 63 67 90 99 100 87 100 87	00	Site home, Carmichael home, Smith Center St. Louis, EJ Dome, NCAAmw Site Honolulu, Blaisdell, Rainbow Classic Austin, Erwin Center, NCAAmw Memphis, FedEx Forum, NCAAs Site New York, MSG, NCAA FF Maui Invitational, Lahaina CC Site away, Scope home, Smith Center home, Smith Center away, Scope Charlotte Coliseum, Food Lion Classic away, Scope home, Smith Center Las Vegas Inv., Orleans Arena Site New York, MSG, NIT Portland, Mem. Col., Far West Classic home, Carmichael home, Smith Center Site Greensboro Coliseum	1/- -4/- Rank -/1 2/7 Rank 6/7/- 1/- 3/9/- 1/- 10/- 16/- 1/- 1/- Rank 2/-	Coach DES
ate 2-14-85 2-20-02 -23-12 KLAHOMA ate 2-29-82 -17-90 -29-09 KLAHOMA ate -26-46 1-22-16 LD DOMINI ate -14-89 -3-90 2-1-92 2-29-94 2-4-98 1-24-02 1-22-03 1-23-07 RAL ROBEI ate -17-73 2-27-76 2-8-84 2-13-08 REGON (UI) ate 2-2-68	ERSITY (W-L W (ot) (UNC 3 W-L W W W W W W W W W W W W W W W W W W	UNC 2- NC 99 78 73 77 79 72 (UNC 1- NC 40 107 87 90 119 98 63 67 90 99 IC 4-0) NC 82 100 87 100	00	Site home, Carmichael home, Smith Center St. Louis, EJ Dome, NCAAmw Site Honolulu, Blaisdell, Rainbow Classic Austin, Erwin Center, NCAAmw Memphis, FedEx Forum, NCAAs Site New York, MSG, NCAA FF Maui Invitational, Lahaina CC Site away, Scope home, Smith Center home, Smith Center away, Scope Charlotte Coliseum, Food Lion Classic away, Scope home, Smith Center Las Vegas Inv., Orleans Arena Site New York, MSG, NIT Portland, Mem. Col., Far West Classic home, Carmichael home, Smith Center	1/- -4/- Rank -/1 2/7 Rank 6/- -7/- 1/- 3/- 9/- 1/- 1/- 10/- 16/- 1/-	Coach DES DES RW Coach BC RW Coach DES DES DES DES DES DES DES DES DES RW RW RW Coach DES DES RW Coach
ate 2-14-85 2-20-02 -23-12 KLAHOMA ate 2-29-82 -17-90 -29-09 KLAHOMA ate -26-46 1-22-16 LD DOMINI ate -14-89 -3-90 2-1-92 2-29-94 2-4-98 1-24-02 1-22-03 1-23-07 RAL ROBEI ate -17-73 2-27-76 2-8-84 2-13-08 REGON (UI) ate 2-2-68 2-3-68	ERSITY (W-L W (ot) (UNC 3 W-L W W W W W W ION (UN W-L W W W W W W W W W W W W W W W W W W	UNC 2- NC 997 78 73 -0) NC 77 79 72 (UNC 1- NC 40 107 NC 87 90 119 98 63 67 90 99 100 87 100 87	00	Site home, Carmichael home, Smith Center St. Louis, EJ Dome, NCAAmw Site Honolulu, Blaisdell, Rainbow Classic Austin, Erwin Center, NCAAmw Memphis, FedEx Forum, NCAAs Site New York, MSG, NCAA FF Maui Invitational, Lahaina CC Site away, Scope home, Smith Center home, Smith Center away, Scope Charlotte Coliseum, Food Lion Classic away, Scope home, Smith Center Las Vegas Inv., Orleans Arena Site New York, MSG, NIT Portland, Mem. Col., Far West Classic home, Carmichael home, Smith Center Site Greensboro Coliseum	1/- -4/- Rank -/1 2/7 Rank 6/7/- 1/- 3/9/- 1/- 10/- 16/- 1/- 1/- Rank 2/-	Coach DES
ate 2-14-85 2-20-02 -23-12 KLAHOMA ate 2-29-82 -17-90 -29-09 KLAHOMA ate -26-46 1-22-16 LD DOMINI ate -14-89 -3-90 2-1-92 2-2-9-94 2-4-98 1-24-02 1-22-03 1-23-07 RAL ROBEI ate -17-73 2-27-76 2-8-84 2-13-08 REGON (UI ate 2-2-68 2-3-68 2-29-76	RSITY (W - L W W W W W W W W W	UNC 2- NC 99 78 73 -0) NC 77 79 72 (UNC 1- NC 40 107 C 8-0) NC 87 90 119 98 63 67 90 99 IC 4-0) NC 82 100 87 100 NC 89 106	000 57 86 65 65 000 000 11) 000 43 75 000 43 75 61 59 64 82 79 61 59 64 82 79 64 82 79 64 82 79 64 82 78 84 86 86 86 88 86 88 88 88 88 88 88 88 88	Site home, Carmichael home, Smith Center St. Louis, EJ Dome, NCAAmw Site Honolulu, Blaisdell, Rainbow Classic Austin, Erwin Center, NCAAmw Memphis, FedEx Forum, NCAAs Site New York, MSG, NCAA FF Maui Invitational, Lahaina CC Site away, Scope home, Smith Center home, Smith Center away, Scope Charlotte Coliseum, Food Lion Classic away, Scope home, Smith Center Las Vegas Inv., Orleans Arena Site New York, MSG, NIT Portland, Mem. Col., Far West Classic home, Carmichael home, Smith Center	1/- -4/- Rank -/1 2/7 Rank 6/- -7/- 1/- 3/- 9/- 1/- 10/- 10/- 16/- 1/-	Coach DES DES RW Coach DES DES RW Coach DES DES BG MD RW RW Coach DES DES DES RW Coach DES
ate 2-14-85 2-20-02 -23-12 KLAHOMA ate 2-29-82 -17-90 -29-09 KLAHOMA ate -26-46 1-22-16 LD DOMINI ate -14-89 -3-90 2-1-92 2-29-94 2-4-98 1-24-02 1-22-03 1-23-07 RAL ROBEI ate -17-73 2-27-76 2-8-84 2-13-08 REGON (UI ate 2-2-68 2-3-68 2-29-76 1-25-08	RSITY (W - L W (ot) (UNC 3 W - L W W W W W W W W W	UNC 2- NC 99 78 73 -0) NC 77 79 72 (UNC 1- NC 40 107 K 87 90 119 98 63 67 90 99 IC 4-0) NC 82 100 87 100 NC 82 100 87 100	000 57 86 65 65 10 0050 43 75 0000 77 78 82 82 007 64 82 008 65 84 65 84	Site home, Carmichael home, Smith Center St. Louis, EJ Dome, NCAAmw Site Honolulu, Blaisdell, Rainbow Classic Austin, Erwin Center, NCAAmw Memphis, FedEx Forum, NCAAs Site New York, MSG, NCAA FF Maui Invitational, Lahaina CC Site away, Scope home, Smith Center home, Smith Center away, Scope Charlotte Coliseum, Food Lion Classic away, Scope home, Smith Center Las Vegas Inv., Orleans Arena Site New York, MSG, NIT Portland, Mem. Col., Far West Classic home, Carmichael home, Smith Center Site Greensboro Coliseum home, Carmichael Portland, Mem. Col., Far West Classic	Rank/1 2/7 Rank 6/ 1/- 3/- 9/- 1/- 10/- 10/- 1/- 1/- Rank 2/- 2/- 9/-	Coach DES DES RW Coach DES DES DES DES DES DES DES BG MD RW RW Coach DES
HIIO UNIVE late .2-14-85 .2-20-02 .3-23-12 KLAHOMA	RSITY (W - L W (ot) (UNC 3 W - L W W W W W W W W W	UNC 2- NC 99 78 73 -0) NC 77 79 72 (UNC 1- NC 40 107 K 87 90 119 98 63 67 90 99 IC 4-0) NC 82 100 87 100 NC 89 100 87 100	000 000 000 000 000 000 000 000	Site home, Carmichael home, Smith Center St. Louis, EJ Dome, NCAAmw Site Honolulu, Blaisdell, Rainbow Classic Austin, Erwin Center, NCAAmw Memphis, FedEx Forum, NCAAs Site New York, MSG, NCAA FF Maui Invitational, Lahaina CC Site away, Scope home, Smith Center home, Smith Center away, Scope Charlotte Coliseum, Food Lion Classic away, Scope home, Smith Center Las Vegas Inv., Orleans Arena Site New York, MSG, NIT Portland, Mem. Col., Far West Classic home, Carmichael home, Smith Center Site Greensboro Coliseum home, Carmichael Portland, Mem. Col., Far West Classic Maui Invitational, Lahaina CC	1/- 	Coach DES DES RW Coach DES

Battle 4 Atlantis, Bahamas

OAKLAND (UNC 2-0)

11-29-19 W

78

OREGON ST	AIE (UN	(i 3-1)				
Date	W-L	NC	OSU	Site	Rank	Coach
12-30-53	L	53	65	Raleigh, Reynolds, Dixie Classic	-/4	FM
12-30-67	W	68	61	Portland, Mem. Col., Far West Classic	5/-	DES
11-26-77	W	94	63	Charlotte Coliseum	1/-	DES
11-30-77	W	90	64	home, Carmichael	2/-	DES
PENN (UNC	6-2)					
Date	W-L	NC	UP	Site	Rank	Coach
1-24-48	W	52	46	away, Palestra	_	TS
12-31-52	L	62	70	Raleigh, Reynolds Coliseum	_	FM
3-18-72	W	73	59	Morgantown, NCAAe	2/3	DES
3-11-79	L	71	72	Raleigh, Reynolds, NCAAe	3/-	DES
3-12-87	W	113	82	Charlotte Coliseum, NCAAe	2/-	DES
1-3-07	W	102	64	home, Smith Center	2/-	RW
12-4-07	W	106	71	away, Palestra	1/-	RW
11-15-08	W	86	71	home, Smith Center	1/-	RW
PENN STAT	E (UNC	4-1)_				
Date	W–L	NC	PSU	Site	Rank	
12-3-66	W	93	63	Greensboro Coliseum	9/-	DES
12-29-70	W	73	57	Greensboro Coliseum	17/-	DES
12-28-81		56	50	Santa Clara, Toso Pavlion	1/-	DES
3-18-01	L	74	82	New Orleans Superdome, NCAAs	6/-	MD
11-18-02	W	85	55	home, Smith Center, preNIT	_	MD
PEPPERDIN						
Date	W–L	NC	PU	Site	Rank	Coach
1-3-89	W	102	80	away, Firestone Fieldhouse	7/-	DES
1-6-90	W	95	69	home, Smith Center	_	DES
PITTSBURG						
Date	W-L	NC	UP	Site	Rank	Coach
3-21-41				Madison, Wis., UW FH, NCAAe		
	L	20	26	·		BL
12-4-71	W	90	75	away, Fitzgerald Fieldhouse	2/-	DES
12-2-72	W	90 99	75 70	away, Fitzgerald Fieldhouse home, Carmichael	_	DES DES
12-2-72 3-15-81	W W W	90 99 74	75 70 57	away, Fitzgerald Fieldhouse home, Carmichael El Paso, Special Events Ctr, NCAAw	6/-	DES DES DES
12-2-72 3-15-81 12-20-93	W W W	90 99 74 106	75 70 57 93	away, Fitzgerald Fieldhouse home, Carmichael El Paso, Special Events Ctr, NCAAw away, Civic Arena	6/- 2/-	DES DES DES DES
12-2-72 3-15-81 12-20-93 11-29-94	W W W W	90 99 74 106 90	75 70 57 93 67	away, Fitzgerald Fieldhouse home, Carmichael El Paso, Special Events Ctr, NCAAw away, Civic Arena home, Smith Center	6/- 2/- 2/-	DES DES DES DES DES
12-2-72 3-15-81 12-20-93 11-29-94 12-20-95	W W W W W	90 99 74 106 90 66	75 70 57 93 67 49	away, Fitzgerald Fieldhouse home, Carmichael El Paso, Special Events Ctr, NCAAw away, Civic Arena home, Smith Center away, Civic Arena	6/- 2/- 2/- 11/-	DES DES DES DES DES DES
12-2-72 3-15-81 12-20-93 11-29-94 12-20-95 11-29-96	W W W W W	90 99 74 106 90 66 82	75 70 57 93 67 49	away, Fitzgerald Fieldhouse home, Carmichael El Paso, Special Events Ctr, NCAAw away, Civic Arena home, Smith Center away, Civic Arena home, Smith Center	6/- 2/- 2/- 11/- 14/-	DES DES DES DES DES DES DES
12-2-72 3-15-81 12-20-93 11-29-94 12-20-95 11-29-96 2-15-14	W W W W W	90 99 74 106 90 66	75 70 57 93 67 49 61 71	away, Fitzgerald Fieldhouse home, Carmichael El Paso, Special Events Ctr, NCAAw away, Civic Arena home, Smith Center away, Civic Arena home, Smith Center home, Smith Center	6/- 2/- 2/- 11/- 14/- -/25	DES DES DES DES DES DES DES RW
12-2-72 3-15-81 12-20-93 11-29-94 12-20-95 11-29-96 2-15-14 3-14-14	W W W W W W W	90 99 74 106 90 66 82 75 75	75 70 57 93 67 49 61 71	away, Fitzgerald Fieldhouse home, Carmichael El Paso, Special Events Ctr, NCAAw away, Civic Arena home, Smith Center away, Civic Arena home, Smith Center home, Smith Center Greensboro Coliseum, ACC	6/- 2/- 2/- 11/- 14/- -/25 15/-	DES DES DES DES DES DES DES RW RW
12-2-72 3-15-81 12-20-93 11-29-94 12-20-95 11-29-96 2-15-14	W W W W W W	90 99 74 106 90 66 82 75	75 70 57 93 67 49 61 71	away, Fitzgerald Fieldhouse home, Carmichael El Paso, Special Events Ctr, NCAAw away, Civic Arena home, Smith Center away, Civic Arena home, Smith Center home, Smith Center	6/- 2/- 2/- 11/- 14/- -/25	DES DES DES DES DES DES DES RW
12-2-72 3-15-81 12-20-93 11-29-94 12-20-95 11-29-96 2-15-14 3-14-14 2-14-15	W W W W W W L L	90 99 74 106 90 66 82 75 75	75 70 57 93 67 49 61 71 80 89	away, Fitzgerald Fieldhouse home, Carmichael El Paso, Special Events Ctr, NCAAw away, Civic Arena home, Smith Center away, Civic Arena home, Smith Center home, Smith Center Greensboro Coliseum, ACC away, Petersen Center	6/- 2/- 2/- 11/- 14/- -/25 15/- 12/-	DES DES DES DES DES DES DES RW RW
12-2-72 3-15-81 12-20-93 11-29-94 12-20-95 11-29-96 2-15-14 3-14-14 2-14-15 2-14-16	W W W W W W W L L	90 99 74 106 90 66 82 75 75 76 85	75 70 57 93 67 49 61 71 80 89 64	away, Fitzgerald Fieldhouse home, Carmichael El Paso, Special Events Ctr, NCAAw away, Civic Arena home, Smith Center away, Civic Arena home, Smith Center home, Smith Center Greensboro Coliseum, ACC away, Petersen Center home, Smith Center	6/- 2/- 2/- 11/- 14/- -/25 15/- 12/- 9/-	DES DES DES DES DES DES DES RW RW RW
12-2-72 3-15-81 12-20-93 11-29-94 12-20-95 11-29-96 2-15-14 3-14-14 2-14-15 2-14-16 3-10-16	W W W W W W W L L	90 99 74 106 90 66 82 75 76 85 88	75 70 57 93 67 49 61 71 80 89 64 71	away, Fitzgerald Fieldhouse home, Carmichael El Paso, Special Events Ctr, NCAAw away, Civic Arena home, Smith Center away, Civic Arena home, Smith Center home, Smith Center Greensboro Coliseum, ACC away, Petersen Center home, Smith Center Verizon Center, Washington, DC, ACC	6/- 2/- 2/- 11/- 14/- -/25 15/- 12/- 9/- 7/-	DES DES DES DES DES DES RW RW RW RW
12-2-72 3-15-81 12-20-93 11-29-94 12-20-95 11-29-96 2-15-14 3-14-14 2-14-15 2-14-16 3-10-16 1-31-17	W W W W W W W L L W W	90 99 74 106 90 66 82 75 75 76 85 88 80	75 70 57 93 67 49 61 71 80 89 64 71 78	away, Fitzgerald Fieldhouse home, Carmichael El Paso, Special Events Ctr, NCAAw away, Civic Arena home, Smith Center away, Civic Arena home, Smith Center home, Smith Center Greensboro Coliseum, ACC away, Petersen Center home, Smith Center Verizon Center, Washington, DC, ACC home, Smith Center	6/- 2/- 2/- 11/- 14/- -/25 15/- 12/- 9/- 7/- 12/-	DES DES DES DES DES DES RW RW RW RW RW
12-2-72 3-15-81 12-20-93 11-29-94 12-20-95 11-29-96 2-15-14 3-14-15 2-14-16 3-10-16 1-31-17 2-25-17 2-3-18 1-5-19	W W W W W L L W W W W W W W W W W W W W	90 99 74 106 90 66 82 75 75 76 85 88 80 85 96 85	75 70 57 93 67 49 61 71 80 89 64 71 78 67 65 60	away, Fitzgerald Fieldhouse home, Carmichael El Paso, Special Events Ctr, NCAAw away, Civic Arena home, Smith Center away, Civic Arena home, Smith Center home, Smith Center Greensboro Coliseum, ACC away, Petersen Center home, Smith Center Verizon Center, Washington, DC, ACC home, Smith Center away, Petersen Center home, Smith Center away, Petersen Center	6/- 2/- 2/- 11/- 14/- -/25 15/- 12/- 9/- 7/- 12/- 8/-	DES DES DES DES DES DES RW RW RW RW RW RW RW RW RW
12-2-72 3-15-81 12-20-93 11-29-94 12-20-95 11-29-96 2-15-14 3-14-14 2-14-15 2-14-16 3-10-16 1-31-17 2-25-17 2-3-18 1-5-19 1-8-20	W W W W W L L W W W W W L L L W W W W L L L W W W W W W L L L W W W W W W W W W W W W W L L W	90 99 74 106 90 66 82 75 75 76 85 88 80 85 96 85 65	75 70 57 93 67 49 61 71 80 89 64 71 78 65 60 73	away, Fitzgerald Fieldhouse home, Carmichael El Paso, Special Events Ctr, NCAAw away, Civic Arena home, Smith Center away, Civic Arena home, Smith Center home, Smith Center Greensboro Coliseum, ACC away, Petersen Center home, Smith Center Verizon Center, Washington, DC, ACC home, Smith Center away, Petersen Center home, Smith Center away, Petersen Center home, Smith Center	6/- 2/- 2/- 11/- 14/- -/25 15/- 12/- 9/- 7/- 12/- 8/- 19/- 15/-	DES DES DES DES DES DES RW RW RW RW RW RW RW RW RW RW RW
12-2-72 3-15-81 12-20-93 11-29-94 12-20-95 11-29-96 2-15-14 3-14-15 2-14-15 3-10-16 1-31-17 2-25-17 2-3-18 1-5-19 1-8-20 1-18-20	W W W W W L L W W W L L L	90 99 74 106 90 66 82 75 76 85 88 80 85 96 85 65 52	75 70 57 93 67 49 61 71 80 89 64 71 78 65 60 73 66	away, Fitzgerald Fieldhouse home, Carmichael El Paso, Special Events Ctr, NCAAw away, Civic Arena home, Smith Center away, Civic Arena home, Smith Center home, Smith Center Greensboro Coliseum, ACC away, Petersen Center home, Smith Center Verizon Center, Washington, DC, ACC home, Smith Center away, Petersen Center away, Petersen Center away, Petersen Center	6/- 2/- 2/- 11/- 14/- -/25 15/- 12/- 9/- 7/- 12/- 8/- 19/- 15/-	DES DES DES DES DES DES RW RW RW RW RW RW RW RW RW RW RW RW RW
12-2-72 3-15-81 12-20-93 11-29-94 12-20-95 11-29-96 2-15-14 3-14-14 2-14-15 2-14-16 3-10-16 1-31-17 2-25-17 2-3-18 1-5-19 1-8-20	W W W W W L L W W W W W L L L W W W W L L L W W W W W W L L L W W W W W W W W W W W W W L L W	90 99 74 106 90 66 82 75 75 76 85 88 80 85 96 85 65	75 70 57 93 67 49 61 71 80 89 64 71 78 65 60 73	away, Fitzgerald Fieldhouse home, Carmichael El Paso, Special Events Ctr, NCAAw away, Civic Arena home, Smith Center away, Civic Arena home, Smith Center home, Smith Center Greensboro Coliseum, ACC away, Petersen Center home, Smith Center Verizon Center, Washington, DC, ACC home, Smith Center away, Petersen Center home, Smith Center away, Petersen Center home, Smith Center	6/- 2/- 2/- 11/- 14/- -/25 15/- 12/- 9/- 7/- 12/- 8/- 19/- 15/-	DES DES DES DES DES DES RW RW RW RW RW RW RW RW RW RW RW

(individual series highs may be found on 130, 132 and 135)
UNC at home/Smith Center- 7-1/6-1; UNC on the road- 6-2; UNC at neutral sites- 2-2;
Dean Smith vs. Pittsburgh- 7-0; Roy Williams vs. Pittsburgh- 8-4; UNC Largest Win- 31
(96-65, 2017-18); UNC Largest Loss- 14 (52-66, 2019-20); UNC Most Points- 106
(106-93, 1993-94)

PORTLAND	(UNC 1-	-0)				
Date	W-L	NC	UP	Site	Rank	Coach
11-23-17	W	102	78	Portland, Moda Center, PK80	9/-	RW
PRESBYTER	RIAN (UI	NC 1-0)				
Date	W-L	NC	PU	Site	Rank	Coach
12-12-09	W	103	64	home, Smith Center	11/-	RW
PRINCETON	/IINC S	2-5)				
Date	W-L	NC	PU	Site	Rank	Coach
2-9-29	L (ot)	19	20	away, University Gym	_	JA
1-21-38	L	32	53	away, University Gym	_	WS
1-3-39	L	20	30	home, Woollen Gym	_	WS
12-30-52	W	73	59	Raleigh, Reynolds, Dixie Classic	_	DES
12-27-65	W	75	61	Greensboro Coliseum	_	DES
1-2-67	L	81	91	home, Carmichael	3/-	DES
3-17-67	W	78	70	College Park, Cole FH, NCAAe	4/5	DES
12-16-67	W	71	63	Greensboro Coliseum	7/10	DES
12-30-68	W	103	76	New York, MSG, ECAC	2/-	DES
12-6-71	L	73	89	away, Jadwin Gym	2/-	DES
12-22-96	W	69	60	away, Jadwin Gym	12/-	DES
12-13-97	W	50	42	home, Smith Center	2/22	BG
3-16-01	W	70	48	New Orleans Superdome, NCAAs	6/-	MD

6/11 RW

									_				
PROVIDENC		4-1) NC	DC	Site	Donk	Coach	ROANOKE (U			DC	Cito	Donk	Casab
Date 3-22-71	W–L W	86	PC 79	New York, MSG, NIT	13/-	DES	Date 2-15-1915	W–L W	NC 18	RC 17	Site	Rank	Coach CD
2-12-78	L	59	61	away, Providence Civic Center	7/20	DES	2-13-1915	L	13	45	away away	_	CD
2-12-78	W	89	55	Charlotte Coliseum	6/-	DES	2-9-1910	L	13	43	away		CD
3-21-14	W	79	77	San Antonio, AT&T Center, NCAAe	19/-	RW	ROBERT MOI	RRIS (U	NC 1-0)				
3-19-16	W	85	66	Raleigh, PNC Arena, NCAAe	3/-	RW	Date	W–L	NC NC	RM	Site	Rank	Coach
			00	raieign, i rio mena, rio me	O/		11-16-2014		103	59	home, Smith Ctr., Battle 4 Atlantis	6/-	RW
UNC Bests v			wick. 3	/22/71 in New York~			ROCHESTER	(UNC 1	-0)				
				4 in San Antonio, Texas^			Date	W–L	NC	UR	Site	Rank	Coach
Rebounds:	11 by L	ee Dec	dmon, 3	3/22/71 in New York~			12-10-77	W	101	43	home, Carmichael	2/-	DES
Assists: 6 b	y Phil F	Ford, 2	2/12/78	; by J.P. Tokoto, 3/21/14 in San Antoni	o, Texa	s^							
				on, 3/21/14 in San Antonio, Texas^			RUTGERS (U		-				
		ey Bra	adley, 2	2/10/79 in Charlotte; by J.P. Tokoto, 3	3/21/14	l in San	Date	W-L	NC	RU	Site	Rank	
Antonio, Te	exas^						2-7-21 2-11-78	L W	20 74	25 57	away, Ballantine Gym	— 7/-	FB DES
PURDUE (UI	NC 8-3/						2-11-76	W	73	70	New York, Madison Square Garden New York, Madison Square Garden	11/-	DES
Date	W-L	NC	PU	Site	Rank	Coach	12-22-80	W	71	64	Charlotte Coliseum	8/-	DES
3-20-69	L	65	92	Louisville, Freedom Hall, NCAA FF	4/6	DES	12-19-81	W	59	36	New York, Madison Square Garden	1/-	DES
3-16-74	L	71	82	New York, MSG, NIT	8/-	DES	1-5-83	W	86	69	Greensboro Coliseum	18/-	DES
3-12-77	W	69	66	Raleigh, Reynolds, NCAAe	4/-	DES	12-7-85	W	114	71	Greensboro Coliseum	1/-	DES
11-30-85	W	73	62	Anchorage, Sullivan Arena	1/-	DES	11-20-02	W	71	67	home, Smith Center	_	MD
				Great Alaska Shootout			12-28-06	W	87	48	home, Smith Center	2/-	RW
12-29-86	W	94	81	Reunion Arena, Dallas MN Classic	4/2	DES	12-16-07	W	93	71	away, Louis Brown Ath. Center	1/-	RW
12-22-90	W	86	74	away, Mackey Arena	8/-	DES	12-28-08	W	97	75	home, Smith Center	1/-	RW
1-2-92	W	78	50	home, Smith Center	8/-	DES	12-28-09	W	81	67	home, Smith Center	9/-	RW
11-29-97	W	73	69	Anchorage, Sullivan Arena	4/6	BG	12-28-10	W	78	55	New York, Madison Square Garden	_	RW
11-25-98	W	54	47	Great Alaska Shootout New York, MSG, preNIT	9/14	BG	SACRED HEA	DT (III	IC 1-0\				
11-24-99	W	90	75	Maui Invitational, Lahaina CC	4/24	BG	Date	W–L	NC	SH	Site	Rank	Coach
							11-14-06	W	103	81	Charlotte, Bobcats Arena, preNIT	2/-	RW
UNC Bests v													
Points: 27							ST. BONAVEI				0.1	D I.	0
Assists: 8 b				March 16, 1974~			Date 3-15-68	W–L W	NC 91	SBU 72	Site Raleigh, Reynolds, NCAAe	Rank 4/3	Coach DES
A331313. O L	Jy Lu Ci	Jia, IN	JV. 2J,	1556			3-13-00	**	<i>J</i> 1	12	Maleigh, Neyholds, Nonne	4/3	DLS
Most Purdu	e Points	vs. UN	IC: 36 I	by Rick Mount, March 20, 1969^			SAINT FRAN	CIS (PA					
							Date	W-L	NC	SF	Site	Rank	Coach
RADFORD (L							1-2-2011	W	103	54	home, Smith Center		RW
Date	W–L	NC	RAD	Site	Rank 2/-	Coach	11-19-2018	W	101	76	home, Smith Center, Las Vegas Inv.	7/-	RW
3-19-09	W	101	58	Greensboro Coliseum, NCAAs		RW							
	۱۸/	0.5	50	homa Smith Contar			CT INUNIE (N V \ /I	INC 2 2	`			
12-4-16	W	95	50	home, Smith Center	3/-	RW	ST. JOHN'S (Site	Rank	Cnach
12-4-16 RANDOLPH-				home, Smith Center			Date	W-L	NC	SJU	Site New York, MSG, ECAC	Rank 2/-	Coach DES
RANDOLPH-Date				home, Smith Center			Date 12-28-68	W–L L			Site New York, MSG, ECAC Springfield CC, Hall of Fame game	Rank 2/- 3/19	Coach DES DES
RANDOLPH-	-MACON W-L	(UNC	2-0)		3/-	RW	Date	W–L L	NC 70	SJU 72	New York, MSG, ECAC	2/-	DES
RANDOLPH- Date 2-10-1916	-MACON W-L	(UNC	2-0) RMC	Site	3/-	RW	Date 12-28-68 11-20-82	W–L L L (ot)	NC 70 74	SJU 72 78	New York, MSG, ECAC Springfield CC, Hall of Fame game	2/- 3/19	DES DES
RANDOLPH- Date 2-10-1916 1-9-1931	-MACON W-L W W	(UNC NC 47 34	2-0) RMC 18	Site away	3/-	RW Coach CD	Date 12-28-68 11-20-82 12-29-83 12-28-02	W–L L L (ot) W W	NC 70 74 64 63	72 78 51 59	New York, MSG, ECAC Springfield CC, Hall of Fame game New York, MSG, ECAC	2/- 3/19 1/8	DES DES DES
RANDOLPH- Date 2-10-1916 1-9-1931 RHODE ISLA	-MACON W-L W W	(UNC NC 47 34	2-0) RMC 18 13	Site away home, Indoor Athletic Court	3/- Rank	Coach CD JA	Date 12-28-68 11-20-82 12-29-83 12-28-02 ST. JOSEPH'S	W-L L (ot) W W	NC 70 74 64 63 (UNC 5-	72 78 51 59	New York, MSG, ECAC Springfield CC, Hall of Fame game New York, MSG, ECAC New York, MSG, Holiday Festival	2/- 3/19 1/8 22/-	DES DES DES MD
RANDOLPH- Date 2-10-1916 1-9-1931 RHODE ISLA Date	-MACON W-L W W W	(UNC NC 47 34 C 2-2) NC	2-0) RMC 18 13	Site away home, Indoor Athletic Court	Rank Rank	Coach CD JA	Date 12-28-68 11-20-82 12-29-83 12-28-02 ST. JOSEPH'S	W-L L (ot) W W S (PA.) W-L	NC 70 74 64 63 (UNC 5- NC	\$JU 72 78 51 59 \$JU	New York, MSG, ECAC Springfield CC, Hall of Fame game New York, MSG, ECAC New York, MSG, Holiday Festival	2/- 3/19 1/8 22/-	DES DES DES MD
RANDOLPH- Date 2-10-1916 1-9-1931 RHODE ISLA Date 12-30-49	-MACON W-L W W AND (UN W-L L (ot)	(UNC NC 47 34 C 2-2) NC 60	2-0) RMC 18 13	Site away home, Indoor Athletic Court Site Raleigh, Reynolds, Dixie Classic	3/- Rank	Coach CD JA Coach TS	Date 12-28-68 11-20-82 12-29-83 12-28-02 ST. JOSEPH'S Date 1-16-37	W-L L L (ot) W W S (PA.) W-L W	NC 70 74 64 63 (UNC 5- NC 36	72 78 51 59	New York, MSG, ECAC Springfield CC, Hall of Fame game New York, MSG, ECAC New York, MSG, Holiday Festival Site away, Philadelphia Arena	2/- 3/19 1/8 22/-	DES DES DES MD
RANDOLPH- Date 2-10-1916 1-9-1931 RHODE ISLA Date	-MACON W-L W W W	(UNC NC 47 34 C 2-2) NC	2-0) RMC 18 13	Site away home, Indoor Athletic Court	Rank Rank	Coach CD JA	Date 12-28-68 11-20-82 12-29-83 12-28-02 ST. JOSEPH'S	W-L L (ot) W W S (PA.) W-L	NC 70 74 64 63 (UNC 5- NC	\$JU 72 78 51 59 3) \$JU 34	New York, MSG, ECAC Springfield CC, Hall of Fame game New York, MSG, ECAC New York, MSG, Holiday Festival	2/- 3/19 1/8 22/-	DES DES DES MD
RANDOLPH- Date 2-10-1916 1-9-1931 RHODE ISLA Date 12-30-49 12-30-50 3-20-93	-MACON W-L W W AND (UN W-L L (ot) L	(UNC NC 47 34 C 2-2) NC 60 69	2-0) RMC 18 13 URI 65 93	Site away home, Indoor Athletic Court Site Raleigh, Reynolds, Dixie Classic Raleigh, Reynolds, Dixie Classic	Rank	Coach CD JA Coach TS TS	Date 12-28-68 11-20-82 12-29-83 12-28-02 ST. JOSEPH'S Date 1-16-37 1-22-38	W-L L (ot) W W S (PA.) W-L W	NC 70 74 64 63 (UNC 5- NC 36 29	5JU 72 78 51 59 3) SJU 34 34	New York, MSG, ECAC Springfield CC, Hall of Fame game New York, MSG, ECAC New York, MSG, Holiday Festival Site away, Philadelphia Arena away, Convention Hall	2/- 3/19 1/8 22/-	DES DES DES MD
RANDOLPH- Date 2-10-1916 1-9-1931 RHODE ISLA Date 12-30-49 12-30-50 3-20-93	-MACON W-L W W AND (UN W-L L (ot) L	(UNC NC 47 34 C 2-2) NC 60 69 112	2-0) RMC 18 13 URI 65 93 67	Site away home, Indoor Athletic Court Site Raleigh, Reynolds, Dixie Classic Raleigh, Reynolds, Dixie Classic Winston-Salem, LJVM, NCAAe	3/- Rank Rank 4/-	Coach CD JA Coach TS TS DES	Date 12-28-68 11-20-82 12-29-83 12-28-02 ST. JOSEPH'S Date 1-16-37 1-22-38 1-6-41	W-L L (ot) W W S (PA.) W-L W L	NC 70 74 64 63 (UNC 5-NC 36 29 41	5JU 72 78 51 59 3) 3JU 34 34 42	New York, MSG, ECAC Springfield CC, Hall of Fame game New York, MSG, ECAC New York, MSG, Holiday Festival Site away, Philadelphia Arena away, Convention Hall away, Convention Hall away, Convention Hall away, Convention Hall	2/- 3/19 1/8 22/- Rank	DES DES DES MD Coach WS WS BL
RANDOLPH- Date 2-10-1916 1-9-1931 RHODE ISLA Date 12-30-49 12-30-50 3-20-93 3-30-10	-MACON W-L W W AND (UN W-L L (ot) L W (ot)	(UNC 47 34 C 2-2) NC 60 69 112 68	2-0) RMC 18 13 URI 65 93 67 67	Site away home, Indoor Athletic Court Site Raleigh, Reynolds, Dixie Classic Raleigh, Reynolds, Dixie Classic Winston-Salem, LJVM, NCAAe New York, MSG, NIT	3/- Rank Rank 4/	Coach CD JA Coach TS TS DES RW	Date 12-28-68 11-20-82 12-29-83 12-28-02 ST. JOSEPH'S Date 1-16-37 1-22-38 1-6-41 1-3-42 12-29-45 12-29-71	W-L L (ot) W W S (PA.) W-L W L L W W	NC 70 74 64 63 (UNC 5-NC 36 29 41 28 47 93	3) 3) 3) 31 34 34 42 33 36 77	New York, MSG, ECAC Springfield CC, Hall of Fame game New York, MSG, ECAC New York, MSG, Holiday Festival Site away, Philadelphia Arena away, Convention Hall away, Convention Hall away, Convention Hall New Orleans, Mun. Aud., Sugar Bowl	2/- 3/19 1/8 22/- Rank 4/-	DES DES DES MD Coach WS WS BL BC DES
RANDOLPH- Date 2-10-1916 1-9-1931 RHODE ISLA Date 12-30-49 12-30-50 3-20-93 3-30-10 RICE (UNC 3	-MACON W-L W W-L L (ot) L W (ot) 3-0)	(UNC NC 47 34 C 2-2) NC 60 69 112 68	2-0) RMC 18 13 URI 65 93 67 67	Site away home, Indoor Athletic Court Site Raleigh, Reynolds, Dixie Classic Raleigh, Reynolds, Dixie Classic Winston-Salem, LJVM, NCAAe New York, MSG, NIT Site	Rank	Coach Coach TS TS DES RW	Date 12-28-68 11-20-82 12-29-83 12-28-02 ST. JOSEPH'S Date 1-16-37 1-22-38 1-6-41 1-3-42 12-29-45 12-29-71 2-6-81	W-L L (ot) W W S (PA.) W-L W L L W W	NC 70 74 64 63 (UNC 5-NC 36 29 41 28 47 93 87	3) 3) 3) 34 42 33 36 77 64	New York, MSG, ECAC Springfield CC, Hall of Fame game New York, MSG, ECAC New York, MSG, Holiday Festival Site away, Philadelphia Arena away, Convention Hall away, Convention Hall away, Convention Hall away, Convention Hall New Orleans, Mun. Aud., Sugar Bowl Charlotte Coliseum, North-South	2/- 3/19 1/8 22/- Rank 4/- 11/-	DES DES DES MD Coach WS WS BL BL BC DES DES
RANDOLPH- Date 2-10-1916 1-9-1931 RHODE ISLA Date 12-30-49 12-30-50 3-20-93 3-30-10 RICE (UNC : Date 12-22-69	-MACON W-L W W-L L (ot) L W (ot) 3-0) W-L W	(UNC NC 47 34 C 2-2) NC 60 69 112 68	2-0) RMC 18 13 URI 65 93 67 67 RU 87	Site away home, Indoor Athletic Court Site Raleigh, Reynolds, Dixie Classic Raleigh, Reynolds, Dixie Classic Winston-Salem, LJVM, NCAAe New York, MSG, NIT Site away, Autry Court	Rank	Coach TS TS DES RW Coach DES	Date 12-28-68 11-20-82 12-29-83 12-28-02 ST. JOSEPH'S Date 1-16-37 1-22-38 1-6-41 1-3-42 12-29-45 12-29-71	W-L L (ot) W W S (PA.) W-L W L L W W	NC 70 74 64 63 (UNC 5-NC 36 29 41 28 47 93	3) 3) 3) 31 34 34 42 33 36 77	New York, MSG, ECAC Springfield CC, Hall of Fame game New York, MSG, ECAC New York, MSG, Holiday Festival Site away, Philadelphia Arena away, Convention Hall away, Convention Hall away, Convention Hall New Orleans, Mun. Aud., Sugar Bowl	2/- 3/19 1/8 22/- Rank 4/-	DES DES DES MD Coach WS WS BL BL BC DES
RANDOLPH- Date 2-10-1916 1-9-1931 RHODE ISLA Date 12-30-49 12-30-50 3-20-93 3-30-10 RICE (UNC : Date 12-22-69 1-3-70	-MACON W-L W W-L L (ot) L W W (ot) 3-0) W-L W W	(UNC NC 47 34 C 2-2) NC 60 69 112 68	2-0) RMC 18 13 URI 65 93 67 67 RU 87 72	Site away home, Indoor Athletic Court Site Raleigh, Reynolds, Dixie Classic Raleigh, Reynolds, Dixie Classic Winston-Salem, LJVM, NCAAe New York, MSG, NIT Site away, Autry Court Charlotte Coliseum	Rank — — — — — — — — — — — — — — — — — — —	Coach TS TS DES RW Coach DES DES DES	Date 12-28-68 11-20-82 12-29-83 12-28-02 ST. JOSEPH'S Date 1-16-37 1-22-38 1-6-41 1-3-42 12-29-45 12-29-71 2-6-81 12-22-02	W-L L L (ot) W W S (PA.) W-L W L L W W W	NC 70 74 64 63 (UNC 5- NC 36 29 41 28 47 93 87 92	3) 3) 3) 34 42 33 36 77 64	New York, MSG, ECAC Springfield CC, Hall of Fame game New York, MSG, ECAC New York, MSG, Holiday Festival Site away, Philadelphia Arena away, Convention Hall away, Convention Hall away, Convention Hall away, Convention Hall New Orleans, Mun. Aud., Sugar Bowl Charlotte Coliseum, North-South	2/- 3/19 1/8 22/- Rank 4/- 11/-	DES DES DES MD Coach WS WS BL BL BC DES DES
RANDOL PH- Date 2-10-1916 1-9-1931 RHODE ISLA Date 12-30-49 12-30-50 3-20-93 3-30-10 RICE (UNC : Date 12-22-69 1-3-70	-MACON W-L W W-L L (ot) L W (ot) 3-0) W-L W	(UNC NC 47 34 C 2-2) NC 60 69 112 68	2-0) RMC 18 13 URI 65 93 67 67 RU 87	Site away home, Indoor Athletic Court Site Raleigh, Reynolds, Dixie Classic Raleigh, Reynolds, Dixie Classic Winston-Salem, LJVM, NCAAe New York, MSG, NIT Site away, Autry Court	Rank	Coach TS TS DES RW Coach DES	Date 12-28-68 11-20-82 12-29-83 12-28-02 ST. JOSEPH'S Date 1-16-37 1-22-38 1-6-41 1-3-42 12-29-45 12-29-71 2-6-81 12-22-02 SAINT LOUIS	W-L L L (ot) W W S (PA.) W-L W L L L W W W W	NC 70 74 64 63 (UNC 5- NC 36 29 41 28 47 93 87 92 3-1)	SJU 72 78 51 59 SJU 34 34 42 33 36 77 64 76	New York, MSG, ECAC Springfield CC, Hall of Fame game New York, MSG, ECAC New York, MSG, Holiday Festival Site away, Philadelphia Arena away, Convention Hall away, Convention Hall away, Convention Hall away, Convention Hall New Orleans, Mun. Aud., Sugar Bowl Charlotte Coliseum, North-South Charlotte Coliseum, Tour. of Cham.	2/- 3/19 1/8 22/- Rank 4/- 11//15	DES DES DES MD Coach WS WS BL BL BC DES DES MD
RANDOLPH- Date 2-10-1916 1-9-1931 RHODE ISLA Date 12-30-49 12-30-50 3-20-93 3-30-10 RICE (UNC 3 Date 12-22-69 1-3-70 12-2-71	-MACON W-L W W-L L (ot) L W (ot) S-O) W-L W W	(UNC NC 47 34 C 2-2) NC 60 69 112 68 NC 99 98 127	2-0) RMC 18 13 URI 65 93 67 67 RU 87 72	Site away home, Indoor Athletic Court Site Raleigh, Reynolds, Dixie Classic Raleigh, Reynolds, Dixie Classic Winston-Salem, LJVM, NCAAe New York, MSG, NIT Site away, Autry Court Charlotte Coliseum	Rank — — — — — — — — — — — — — — — — — — —	Coach TS TS DES RW Coach DES DES DES	Date 12-28-68 11-20-82 12-29-83 12-28-02 ST. JOSEPH'S Date 1-16-37 1-22-38 1-6-41 1-3-42 12-29-45 12-29-71 2-6-81 12-22-02 SAINT LOUIS Date	W-L L L (ot) W W-L W-L L L W W W W W W-L	NC 70 74 64 63 (UNC 5- NC 36 29 41 28 47 93 87 92 3-1) NC	\$JU 72 78 51 59 3) \$JU 34 42 33 36 77 64 76	New York, MSG, ECAC Springfield CC, Hall of Fame game New York, MSG, ECAC New York, MSG, Holiday Festival Site away, Philadelphia Arena away, Convention Hall away, Convention Hall away, Convention Hall away, Convention Hall New Orleans, Mun. Aud., Sugar Bowl Charlotte Coliseum, North-South Charlotte Coliseum, Tour. of Cham.	2/- 3/19 1/8 22/- Rank 4/- 11//15	DES DES DES MD WS WS BL BC DES MD
RANDOLPH- Date 2-10-1916 1-9-1931 RHODE ISLA Date 12-30-49 12-30-50 3-20-93 3-30-10 RICE (UNC.3 Date 12-22-69 1-3-70 12-2-71 RICHMOND	-MACON W-L W W-L L (ot) L W W (ot) 3-0) W-L W W (UNC 16	(UNC NC 47 34 C 2-2) NC 60 69 112 68 NC 99 98 127	2-0) RMC 18 13 URI 65 93 67 67 RU 87 72 69	Site away home, Indoor Athletic Court Site Raleigh, Reynolds, Dixie Classic Raleigh, Reynolds, Dixie Classic Winston-Salem, LJVM, NCAAe New York, MSG, NIT Site away, Autry Court Charlotte Coliseum home, Carmichael	Rank — 4/- — Rank 7/- 4/- 2/-	Coach TS TS DES RW Coach DES DES DES DES DES	Date 12-28-68 11-20-82 12-29-83 12-28-02 ST. JOSEPH'S Date 1-16-37 1-22-38 1-6-41 1-3-42 12-29-45 12-29-71 2-6-81 12-22-02 SAINT LOUIS Date 12-26-57	W-L L L (ot) W W S (PA.) W-L L L W W W W W W W W W W W W W	NC 70 74 64 63 (UNC 5- NC 36 29 41 28 47 93 87 92 3-1) NC 63	SJU 72 78 51 59 SJU 34 42 33 36 77 64 76 SLU 48	New York, MSG, ECAC Springfield CC, Hall of Fame game New York, MSG, ECAC New York, MSG, Holiday Festival Site away, Philadelphia Arena away, Convention Hall away, Convention Hall away, Convention Hall away, Convention Hall New Orleans, Mun. Aud., Sugar Bowl Charlotte Coliseum, North-South Charlotte Coliseum, Tour. of Cham. Site Raleigh, Reynolds, Dixie Classic	2/- 3/19 1/8 22/- Rank 4/- 11//15	DES DES DES MD WS WS BL BC DES MD
RANDOLPH- Date 2-10-1916 1-9-1931 RHODE ISLA Date 12-30-49 12-30-50 3-20-93 3-30-10 RICE (UNC : Date 12-22-69 1-3-70 12-2-71 RICHMOND Date	-MACON W-L W W-L L (ot) L W (ot) 3-0) W-L W W (UNC 16 W-L	(UNC NC 47 34 CC 2-2) NC 60 69 112 68 NC 99 98 127	2-0) RMC 18 13 URI 65 93 67 67 RU 87 72 69 UR	Site away home, Indoor Athletic Court Site Raleigh, Reynolds, Dixie Classic Raleigh, Reynolds, Dixie Classic Winston-Salem, LJVM, NCAAe New York, MSG, NIT Site away, Autry Court Charlotte Coliseum home, Carmichael	Rank — — — — — — — — — — — — — — — — — — —	Coach TS TS DES RW Coach DES DES DES Coach	Date 12-28-68 11-20-82 12-29-83 12-28-02 ST. JOSEPH'S Date 1-16-37 1-22-38 1-6-41 1-3-42 12-29-45 12-29-41 12-6-81 12-22-02 SAINT LOUIS Date 12-26-57 12-19-59	W-L L L (ot) W W-L W-L L L W W W W W W L	NC 70 74 64 63 (UNC 5- NC 36 29 41 28 47 93 87 92 3-1) NC 63 52	\$JU 72 78 51 59 \$31 \$34 42 33 36 77 64 76 \$\$\$ 58U 48 68	New York, MSG, ECAC Springfield CC, Hall of Fame game New York, MSG, ECAC New York, MSG, Holiday Festival Site away, Philadelphia Arena away, Convention Hall New Orleans, Mun. Aud., Sugar Bowl Charlotte Coliseum, North-South Charlotte Coliseum, Tour. of Cham. Site Raleigh, Reynolds, Dixie Classic Lexington, Ky., Memorial Coliseum	2/- 3/19 1/8 22/- Rank 4/- 11//15 Rank 4/18	DES DES DES MD Coach WS BL BC DES DES MD Coach
RANDOL PH- Date 2-10-1916 1-9-1931 RHODE ISLA Date 12-30-49 12-30-50 3-20-93 3-30-10 RICE (UNC : Date 12-22-69 1-3-70 12-2-71 RICHMOND Date 2-24-42	-MACON W-L W W-L L (ot) L W W (ot) 3-0) W-L W W (UNC 16	(UNC NC 47 34 C 2-2) NC 60 69 112 68 NC 99 98 127	2-0) RMC 18 13 URI 65 93 67 67 RU 87 72 69	Site away home, Indoor Athletic Court Site Raleigh, Reynolds, Dixie Classic Raleigh, Reynolds, Dixie Classic Winston-Salem, LJVM, NCAAe New York, MSG, NIT Site away, Autry Court Charlotte Coliseum home, Carmichael	Rank	Coach TS TS DES RW Coach DES DES DES DES DES	Date 12-28-68 11-20-82 12-29-83 12-28-02 ST. JOSEPH'S Date 1-16-37 1-22-38 1-6-41 1-3-42 12-29-45 12-29-71 2-6-81 12-22-02 SAINT LOUIS Date 12-26-57	W-L L L (ot) W W S (PA.) W-L L L W W W W W W W W W W W W W	NC 70 74 64 63 (UNC 5- NC 36 29 41 28 47 93 87 92 3-1) NC 63	SJU 72 78 51 59 SJU 34 42 33 36 77 64 76 SLU 48	New York, MSG, ECAC Springfield CC, Hall of Fame game New York, MSG, ECAC New York, MSG, Holiday Festival Site away, Philadelphia Arena away, Convention Hall away, Convention Hall away, Convention Hall away, Convention Hall New Orleans, Mun. Aud., Sugar Bowl Charlotte Coliseum, North-South Charlotte Coliseum, Tour. of Cham. Site Raleigh, Reynolds, Dixie Classic	2/- 3/19 1/8 22/- Rank 4/- 11//15	DES DES DES MD Coacl WS WS BL BC DES DES MD
RANDOLPH- Date 2-10-1916 1-9-1931 RHODE ISLA Date 12-30-49 12-30-50 3-20-93 3-30-10 RICE (UNC: Date 12-22-69 1-3-70 12-2-71 RICHMOND Date 2-24-42 2-18-43	-MACON W-L W W-L L (ot) L W (ot) 3-0) W-L W W W W W W W W W W W W W W W W W W	(UNC NC 47 34 C 2-2) NC 60 69 112 68 NC 99 98 127 NC 47	2-0) RMC 18 13 URI 65 93 67 67 RU 87 72 69 UR 30	Site away home, Indoor Athletic Court Site Raleigh, Reynolds, Dixie Classic Raleigh, Reynolds, Dixie Classic Winston-Salem, LJVM, NCAAe New York, MSG, NIT Site away, Autry Court Charlotte Coliseum home, Carmichael Site home, Woollen Gym	3/- Rank Rank 4/ Rank 7/- 4/- 2/-	Coach TS TS DES RW Coach DES DES DES DES DES DES DES	Date 12-28-68 11-20-82 12-29-83 12-28-02 ST. JOSEPH'S Date 1-16-37 1-22-38 1-6-41 1-3-42 12-29-45 12-29-45 12-29-71 2-6-81 12-22-02 SAINT LOUIS Date 12-26-57 12-19-59 12-7-05	W-L L (ot) W W S (PA.) W-L W W W W W W W W W W W W W	NC 70 74 64 63 (UNC 5- NC 36 29 41 28 47 93 87 92 3-1) NC 63 52 75	\$JU 72 78 51 59 \$3) \$34 34 42 42 76 \$44 76 \$\$\$\$\$ \$SLU 48 68 63 \$63\$	New York, MSG, ECAC Springfield CC, Hall of Fame game New York, MSG, ECAC New York, MSG, Holiday Festival Site away, Philadelphia Arena away, Convention Hall Convention Hall New Orleans, Mun. Aud., Sugar Bowl Charlotte Coliseum, North-South Charlotte Coliseum, Tour. of Cham. Site Raleigh, Reynolds, Dixie Classic Lexington, Ky., Memorial Coliseum home, Smith Center	2/- 3/19 1/8 22/- Rank 4/- 11//15 Rank 4/18 4/18 -/7 23/-	DES DES DES MD WS WS BL BC DES DES MD
RANDOL PH- Date 2-10-1916 1-9-1931 RHODE ISLA Date 12-30-49 12-30-50 3-20-93 3-30-10 RICE (UNC : Date 12-22-69 1-3-70 12-2-71 RICHMOND Date 2-24-42 2-18-43 1-14-44	-MACON W-L W W-L L (ot) L W (ot) 3-0) W-L W W W W L	(UNC NC 47 34 C 2-2) NC 60 69 112 68 NC 99 98 127 NC 47 51	2-0) RMC 18 13 URI 65 93 67 67 RU 87 72 69 UR 30 53	Site away home, Indoor Athletic Court Site Raleigh, Reynolds, Dixie Classic Raleigh, Reynolds, Dixie Classic Winston-Salem, LJVM, NCAAe New York, MSG, NIT Site away, Autry Court Charlotte Coliseum home, Carmichael Site home, Woollen Gym away, Thomas Jefferson HS	Rank — 4/- — Rank 7/- 4/- 2/-	Coach TS TS DES RW Coach DES	Date 12-28-68 11-20-82 12-29-83 12-28-02 ST. JOSEPH'S Date 1-16-37 1-22-38 1-6-41 1-3-42 12-29-45 12-29-45 12-29-71 2-6-81 12-22-02 SAINT LOUIS Date 12-26-57 12-19-59 12-7-05	W-L L (ot) W W W S (PA.) W-L W W W W W W W W W W W W W	NC 70 74 64 63 (UNC 5- NC 36 29 41 28 47 93 87 92 3-1) NC 63 52 75 69	\$JU 72 78 51 59 \$31 \$34 42 33 36 77 64 76 \$\$\$\$ 48 68 63 48 \$\$\$\$	New York, MSG, ECAC Springfield CC, Hall of Fame game New York, MSG, ECAC New York, MSG, Holiday Festival Site away, Philadelphia Arena away, Convention Hall Convention Hall New Orleans, Mun. Aud., Sugar Bowl Charlotte Coliseum, North-South Charlotte Coliseum, Tour. of Cham. Site Raleigh, Reynolds, Dixie Classic Lexington, Ky., Memorial Coliseum home, Smith Center	2/- 3/19 1/8 22/- Rank 4/- 11//15 Rank 4/18 4/18 -/7 23/-	DES DES DES MD WS WS BL BC DES DES MD
RANDOL PH- Date 2-10-1916 1-9-1931 RHODE ISLA Date 12-30-49 12-30-50 3-20-93 3-30-10 RICE (UNC.: Date 12-22-69 1-3-70 12-2-71 RICHMOND Date 2-24-42 2-18-43 1-14-44 2-25-44 3-6-47	-MACON W-L W W-L L (ot) L W W (ot) 3-0) W-L W W W UNC 16 W-L W W UNC 16 W W UNC 16 W W UNC 16 W W W W W	(UNC NC 47 34 C 2-2-2) NC 60 69 112 68 NC 99 8127 NC 47 51 49 62 55	2-0) RMC 18 13 URI 65 93 67 RU 87 72 69 UR 30 53 45 41 43	Site away home, Indoor Athletic Court Site Raleigh, Reynolds, Dixie Classic Raleigh, Reynolds, Dixie Classic Winston-Salem, LJVM, NCAAe New York, MSG, NIT Site away, Autry Court Charlotte Coliseum home, Carmichael Site home, Woollen Gym away, Thomas Jefferson HS away, Thomas Jefferson HS Raleigh, Mem. Auditorium, SoCon Durham, Duke Indoor Stadium, SoCon	Rank — 4/- 4/- 2/- Rank — — — — — — — — — — — — — — — — — — —	Coach TS TS DES RW Coach DES DES DES DES DES DES TS TS DES DES DES DES DES TS DES DES TS DES DES TS DES TS DES TS TS DES TS DES TS TS DES TS TS TS DES TS TS TS DES TS	Date 12-28-68 11-20-82 12-29-83 12-28-02 ST. JOSEPH'S Date 1-16-37 1-22-38 1-6-41 1-3-42 12-29-45 12-29-41 12-6-81 12-22-02 SAINT LOUIS Date 12-26-57 12-19-59 12-7-05 12-22-06 ST. THOMAS Date	W-L L (ot) W W W S (PA.) L L W W W W W W W W W W W W W W W W W	NC 70 74 64 63 (UNC 5- NC 36 29 41 28 47 93 87 92 3-1) NC 63 52 75 69 (UNC 3- NC	\$JU 72 78 51 51 559 \$31 442 33 364 76 44 76 \$\$SLU 48 68 63 48 \$\$0\$	New York, MSG, ECAC Springfield CC, Hall of Fame game New York, MSG, ECAC New York, MSG, Holiday Festival Site away, Philadelphia Arena away, Convention Hall away, Convention Hall away, Convention Hall away, Convention Hall New Orleans, Mun. Aud., Sugar Bowl Charlotte Coliseum, North-South Charlotte Coliseum, Tour. of Cham. Site Raleigh, Reynolds, Dixie Classic Lexington, Ky., Memorial Coliseum home, Smith Center away, Scottrade Center	2/- 3/19 1/8 22/- Rank 4/- 11//15 Rank 4/18 4/18 -/7 23/-	DES DES DES MD Coach WS WS BL BC DES DES MD Coach FM RW RW
RANDOL PH- Date 2-10-1916 1-9-1931 RHODE ISLA Date 12-30-49 12-30-50 3-20-93 3-30-10 RICE (UNC : Date 12-22-69 1-3-70 12-2-71 RICHMOND Date 2-24-42 2-18-43 1-14-44 2-25-44 3-6-47 12-3-49	-MACON W-L W W AND (UN L (ot) L W W (ot) 3-0) W-L W W W W W W W W W W W UNC 18 W L W W W W W W W W W W W W W W W W W	(UNC NC 47 34 C 2-2) NC 60 69 112 68 NC 99 98 127 5-2) NC 47 51 49 62 55 58	2-0) RMC 18 13 URI 65 93 67 67 RU 87 72 69 UR 30 53 45 41 43 50	Site away home, Indoor Athletic Court Site Raleigh, Reynolds, Dixie Classic Raleigh, Reynolds, Dixie Classic Winston-Salem, LJVM, NCAAe New York, MSG, NIT Site away, Autry Court Charlotte Coliseum home, Carmichael Site home, Woollen Gym away, Thomas Jefferson HS away, Thomas Jefferson HS Raleigh, Mem. Auditorium, SoCon Durham, Duke Indoor Stadium, SoCon away, Blues Armory	Rank — 4/- — Rank 7/- 4/- 2/-	Coach TS TS DES RW Coach DES DES DES DES TS	Date 12-28-68 11-20-82 12-29-83 12-28-02 ST. JOSEPH'S Date 1-16-37 1-22-38 1-6-41 1-3-42 12-29-45 12-29-45 12-29-71 2-6-81 12-22-02 SAINT LOUIS Date 12-26-57 12-19-59 12-7-05 12-22-06 ST. THOMAS Date 11-25-72	W-L L (ot) W W S (PA.) L L W L L W W W W W W W U C (FLA.) W W-L W W W W W W W W W W W W W W W W W	NC 70 74 64 63 (UNC 5- NC 36 29 41 28 47 93 87 92 3-1) NC 63 52 75 69 (UNC 3- NC	\$JU 72 78 51 59 \$31 42 33 36 77 64 76 \$\$10 48 68 63 48 \$\$00 \$\$	New York, MSG, ECAC Springfield CC, Hall of Fame game New York, MSG, ECAC New York, MSG, Holiday Festival Site away, Philadelphia Arena away, Convention Hall away, Convention Hall away, Convention Hall away, Convention Hall New Orleans, Mun. Aud., Sugar Bowl Charlotte Coliseum, North-South Charlotte Coliseum, Tour. of Cham. Site Raleigh, Reynolds, Dixie Classic Lexington, Ky., Memorial Coliseum home, Smith Center away, Scottrade Center Site home, Carmichael	2/- 3/19 1/8 22/- Rank 4/- 11//15 Rank 4/18 4/18 -/7 23/- 2/-	DES DES DES MD Coact WS WS BL BC DES DES MD Coact PM
RANDOLPH-Date 2-10-1916 1-9-1931 RHODE ISLA Date 12-30-49 12-30-50 3-20-93 3-30-10 RICE (UNC.: Date 12-22-69 1-3-70 12-2-71 RICHMOND Date 2-24-42 2-18-43 1-14-44 2-25-44 3-6-47 12-3-49 12-7-50	-MACON W-L W W-L L (ot) L W (ot) 3-0) W-L W W W W W W W W W W W W W W W W W W	(UNC NC 47 34 C 2-2) NC 60 69 112 68 NC 99 98 127 NC 68	2-0) RMC 18 13 URI 65 93 67 67 RU 87 72 69 UR 30 53 45 41 43 50 46	Site away home, Indoor Athletic Court Site Raleigh, Reynolds, Dixie Classic Raleigh, Reynolds, Dixie Classic Winston-Salem, LJVM, NCAAe New York, MSG, NIT Site away, Autry Court Charlotte Coliseum home, Carmichael Site home, Woollen Gym away, Thomas Jefferson HS away, Thomas Jefferson HS Raleigh, Mem. Auditorium, SoCon Durham, Duke Indoor Stadium, SoCon away, Blues Armory home, Woollen Gym	Rank — 4/- — Rank 7/- 4/- 2/-	Coach TS TS DES RW Coach DES DES DES DES TS TS TS TS TS	Date 12-28-68 11-20-82 12-29-83 12-28-02 ST. JOSEPH'S Date 1-16-37 1-22-38 1-6-41 1-3-42 12-29-45 12-29-71 2-6-81 12-22-02 SAINT LOUIS Date 12-26-57 12-19-59 12-7-05 12-22-06 ST. THOMAS Date 11-25-72 12-28-73	W-L L (ot) W W S (PA.) L L W U U U U W W W W W W W W W W W W W	NC 70 74 64 63 (UNC 5- NC 36 29 41 28 47 93 87 92 3-1) NC 63 52 75 69 (UNC 3- NC	\$JU 72 78 51 59 \$3) \$34 42 33 36 77 64 76 \$48 68 63 48 \$510 \$510 \$510 \$510 \$510 \$510 \$62 72 \$510 \$62 72	New York, MSG, ECAC Springfield CC, Hall of Fame game New York, MSG, ECAC New York, MSG, Holiday Festival Site away, Philadelphia Arena away, Convention Hall Convention Hall New Orleans, Mun. Aud., Sugar Bowl Charlotte Coliseum, North-South Charlotte Coliseum, Tour. of Cham. Site Raleigh, Reynolds, Dixie Classic Lexington, Ky., Memorial Coliseum home, Smith Center away, Scottrade Center Site home, Carmichael away	2/- 3/19 1/8 22/- Rank 4/- 11//15 Rank 4/18 -/7 23/- 2/- Rank 4/-	DES DES DES MD Coach WS WS WS BL BC DES DES MD Coach FM FM RW RW Coach DES DES DES
RANDOLPH-Date 2-10-1916 1-9-1931 RHODE ISLA Date 12-30-49 12-30-50 3-20-93 3-30-10 RICE (UNC : Date 12-22-69 1-3-70 12-2-71 RICHMOND Date 2-24-42 2-18-43 1-14-44 2-25-44 3-6-47 12-3-49 12-7-50 12-7-51	-MACON W-L W W-L L (ot) L W W (ot) 3-0) W-L W W W W W W W W W W W W W W W W W W	(UNC NC 47 34 60 69 112 68 NC 99 98 127 NC 647 551 49 62 558 69 69	2-0) RMC 18 13 URI 65 93 67 67 RU 87 72 69 UR 30 53 45 41 43 50 46 56	Site away home, Indoor Athletic Court Site Raleigh, Reynolds, Dixie Classic Raleigh, Reynolds, Dixie Classic Winston-Salem, LJVM, NCAAe New York, MSG, NIT Site away, Autry Court Charlotte Coliseum home, Carmichael Site home, Woollen Gym away, Thomas Jefferson HS away, Thomas Jefferson HS Raleigh, Mem. Auditorium, SoCon Durham, Duke Indoor Stadium, SoCon away, Blues Armory home, Woollen Gym away, Benedectine HS Gym	Rank — 4/- — Rank 7/- 4/- 2/- Rank — — — — — — — — — — — — — — — — — — —	Coach TS TS DES RW Coach BES DES DES TS TS TS TS TS TS TS	Date 12-28-68 11-20-82 12-29-83 12-28-02 ST. JOSEPH'S Date 1-16-37 1-22-38 1-6-41 1-3-42 12-29-45 12-29-45 12-29-71 2-6-81 12-22-02 SAINT LOUIS Date 12-26-57 12-19-59 12-7-05 12-22-06 ST. THOMAS Date 11-25-72	W-L L (ot) W W S (PA.) L L W L L W W W W W W W U C (FLA.) W W-L W W W W W W W W W W W W W W W W W	NC 70 74 64 63 (UNC 5- NC 36 29 41 28 47 93 87 92 3-1) NC 63 52 75 69 (UNC 3- NC	\$JU 72 78 51 59 \$31 42 33 36 77 64 76 \$\$10 48 68 63 48 \$\$00 \$\$	New York, MSG, ECAC Springfield CC, Hall of Fame game New York, MSG, ECAC New York, MSG, Holiday Festival Site away, Philadelphia Arena away, Convention Hall away, Convention Hall away, Convention Hall away, Convention Hall New Orleans, Mun. Aud., Sugar Bowl Charlotte Coliseum, North-South Charlotte Coliseum, Tour. of Cham. Site Raleigh, Reynolds, Dixie Classic Lexington, Ky., Memorial Coliseum home, Smith Center away, Scottrade Center Site home, Carmichael	2/- 3/19 1/8 22/- Rank 4/- 11//15 Rank 4/18 4/18 -/7 23/- 2/-	DES DES DES MD Coact WS WS BL BC DES DES MD Coact PM
RANDOLPH- Date 2-10-1916 1-9-1931 RHODE ISLA Date 12-30-49 12-30-50 3-20-93 3-30-10 RICE (UNC: Date 12-22-69 1-3-70 12-2-71 RICHMOND Date 2-24-42 2-18-43 1-14-44 2-25-44 3-6-47 12-3-49 12-7-50 12-7-51 12-6-52	-MACON W-L W W-L L (ot) L W W (ot) 3-0) W-L W W W W W W W W W W W W W W W W W W	(UNC NC 47 34 60 69 112 68 NC 47 51 49 62 55 86 69 62 80	2-0) RMC 18 13 URI 65 93 67 67 RU 87 72 69 UR 30 53 45 41 43 50 46 64	Site away home, Indoor Athletic Court Site Raleigh, Reynolds, Dixie Classic Raleigh, Reynolds, Dixie Classic Winston-Salem, LJVM, NCAAe New York, MSG, NIT Site away, Autry Court Charlotte Coliseum home, Carmichael Site home, Woollen Gym away, Thomas Jefferson HS away, Thomas Jefferson HS Raleigh, Mem. Auditorium, SoCon Durham, Duke Indoor Stadium, SoCon away, Blues Armory home, Woollen Gym away, Benedectine HS Gym home, Woollen Gym	Rank — 4/- — Rank — 4/- 2/- Rank — — — — — — — — — — — — — — — — — — —	Coach TS TS DES RW Coach DES DES BL BL BL BL TS TS TS TS TS TS FM	Date 12-28-68 11-20-82 12-29-83 12-28-02 ST. JOSEPH'S Date 1-16-37 1-22-38 1-6-41 1-3-42 12-29-45 12-29-71 2-6-81 12-22-02 SAINT LOUIS Date 12-26-57 12-19-59 12-7-05 12-22-06 ST. THOMAS Date 11-25-72 12-28-73 11-30-74	W-L L (ot) W W W S (PA.) L L W W U U W W W W W W W W W W W W W W	NC 70 74 64 63 (UNC 5-NC 36 29 41 28 47 93 87 92 3-1) NC 63 52 75 69 (UNC 3-NC 107 112 101	\$JU 72 78 51 59 \$3) \$34 42 33 36 77 64 76 \$48 68 63 48 \$510 \$510 \$510 \$510 \$510 \$510 \$62 72 \$510 \$62 72	New York, MSG, ECAC Springfield CC, Hall of Fame game New York, MSG, ECAC New York, MSG, Holiday Festival Site away, Philadelphia Arena away, Convention Hall Convention Hall New Orleans, Mun. Aud., Sugar Bowl Charlotte Coliseum, North-South Charlotte Coliseum, Tour. of Cham. Site Raleigh, Reynolds, Dixie Classic Lexington, Ky., Memorial Coliseum home, Smith Center away, Scottrade Center Site home, Carmichael away	2/- 3/19 1/8 22/- Rank 4/- 11//15 Rank 4/18 -/7 23/- 2/- Rank 4/-	DES DES DES MD Coach WS WS WS BL BC DES DES MD Coach FM FM RW RW Coach DES DES DES
RANDOL PH- Date 2-10-1916 1-9-1931 RHODE ISLA Date 12-30-49 12-30-50 3-20-93 3-30-10 RICE (UNC.: Date 12-22-69 1-3-70 12-2-71 RICHMOND Date 2-24-42 2-18-43 1-14-44 2-25-44 3-6-47 12-3-49 12-7-50 12-7-51 12-6-52 2-3-53	-MACON W-L W W AND (UN W-L L (ot) L W W (ot) 3-0) W-L W W W W W W W W W W W W W W W W W U(2 ot)	(UNC NC 47 34 60 69 112 68 NC 99 8 127 55 55 58 69 62 80 82	2-0) RMC 18 13 URI 65 93 67 67 RU 87 72 69 UR 30 53 45 41 43 50 46 64 87	Site away home, Indoor Athletic Court Site Raleigh, Reynolds, Dixie Classic Raleigh, Reynolds, Dixie Classic Winston-Salem, LJVM, NCAAe New York, MSG, NIT Site away, Autry Court Charlotte Coliseum home, Carmichael Site home, Woollen Gym away, Thomas Jefferson HS away, Thomas Jefferson HS Raleigh, Mem. Auditorium, SoCon Durham, Duke Indoor Stadium, SoCon away, Blues Armory home, Woollen Gym away, Benedectine HS Gym home, Woollen Gym away, Benedectine HS Gym away, Benedectine HS Gym	Rank — 4/- — Rank 7/- 4/- 2/- Rank — — — — — — — — — — — — — — — — — — —	Coach TS TS DES RW Coach DES DES DES TS	Date 12-28-68 11-20-82 12-29-83 12-28-02 ST. JOSEPH'S Date 1-16-37 1-22-38 1-6-41 1-3-42 12-29-45 12-29-71 2-6-81 12-22-02 SAINT LOUIS Date 12-26-57 12-19-59 12-7-05 12-22-06 ST. THOMAS Date 11-25-72 12-28-73 11-30-74	W-L L (ot) W W S (PA.) L L W U U W W W W W W W W W W U U W W W W	NC 70 74 64 63 (UNC 5- NC 36 29 41 28 47 93 87 92 3-1) NC 63 52 75 69 (UNC 3- NC 107 112 101	\$JU 72 78 51 51 559 \$31 442 33 364 76 77 644 76 \$\$SLU 48 68 63 48 \$\$0\$ \$\$STU 62 72 74 \$\$	New York, MSG, ECAC Springfield CC, Hall of Fame game New York, MSG, ECAC New York, MSG, Holiday Festival Site away, Philadelphia Arena away, Convention Hall away, Convention Hall away, Convention Hall New Orleans, Mun. Aud., Sugar Bowl Charlotte Coliseum, North-South Charlotte Coliseum, Tour. of Cham. Site Raleigh, Reynolds, Dixie Classic Lexington, Ky., Memorial Coliseum home, Smith Center away, Scottrade Center Site home, Carmichael away home, Carmichael	2/- 3/19 1/8 22/- Rank 4/- 11//15 Rank 4/18 -/7 23/- 2/- Rank 4/- 11/-	DES DES DES MD Coach WS WS BL BC DES DES MD Coach FM FM RW RW Coach DES
RANDOLPH- Date 2-10-1916 1-9-1931 RHODE ISLA Date 12-30-49 12-30-50 3-20-93 3-30-10 RICE (UNC : Date 12-22-69 1-3-70 12-2-71 RICHMOND Date 2-24-42 2-18-43 1-14-44 2-25-44 3-6-47 12-3-49 12-7-50 12-7-51 12-6-52 2-3-53 12-8-65	-MACON W-L W W AND (UN L (ot) L W W (ot) 3-0) W-L W W W W W UNC 18 W W U U U U U U U U U U U U U U U U U	(UNC NC 47 34 60 69 112 68 NC 47 51 49 62 55 86 69 62 80	2-0) RMC 18 13 URI 65 93 67 67 RU 87 72 69 UR 30 53 45 41 43 50 46 64	Site away home, Indoor Athletic Court Site Raleigh, Reynolds, Dixie Classic Raleigh, Reynolds, Dixie Classic Winston-Salem, LJVM, NCAAe New York, MSG, NIT Site away, Autry Court Charlotte Coliseum home, Carmichael Site home, Woollen Gym away, Thomas Jefferson HS Raleigh, Mem. Auditorium, SoCon Durham, Duke Indoor Stadium, SoCon away, Blues Armory home, Woollen Gym away, Benedectine HS Gym home, Woollen Gym away, Benedectine HS Gym home, Woollen Gym away, Benedectine HS Gym home, Carmichael	Rank — 4/- — Rank — 4/- 2/- Rank — — — — — — — — — — — — — — — — — — —	Coach TS TS DES RW Coach DES DES DES TS	Date 12-28-68 11-20-82 12-29-83 12-28-02 SI. JOSEPH'S Date 1-16-37 1-22-38 1-6-41 1-3-42 12-29-45 12-29-45 12-29-71 2-6-81 12-22-02 SAINT LOUIS Date 12-26-57 12-19-59 12-7-05 12-22-06 SI. THOMAS Date 11-25-72 12-28-73 11-30-74 SAMFORD (U	W-L L (ot) W W W S (PA.) L L W W U U W W W W W W W W W W W W W W	NC 70 74 64 63 (UNC 5- NC 36 29 41 28 47 93 87 92 3-1) NC 63 52 75 69 (UNC 3- NC 107 112 101)) NC	\$JU 72 78 51 59 \$3) \$34 42 33 36 77 64 76 \$48 68 63 48 \$510 \$510 \$510 \$510 \$510 \$510 \$62 72 \$510 \$62 72	New York, MSG, ECAC Springfield CC, Hall of Fame game New York, MSG, ECAC New York, MSG, Holiday Festival Site away, Philadelphia Arena away, Convention Hall away, Convention Hall away, Convention Hall away, Convention Hall New Orleans, Mun. Aud., Sugar Bowl Charlotte Coliseum, North-South Charlotte Coliseum, Tour. of Cham. Site Raleigh, Reynolds, Dixie Classic Lexington, Ky., Memorial Coliseum home, Smith Center away, Scottrade Center Site home, Carmichael away home, Carmichael	2/- 3/19 1/8 22/- Rank 4/- 11//15 Rank 4/18 -/7 23/- 2/- Rank 4/-	DES DES DES MD Coach WS WS BL BC DES DES MD Coach FM RW RW Coach DES DES DES DES
RANDOLPH- Date 2-10-1916 1-9-1931 RHODE ISLA Date 12-30-49 12-30-50 3-20-93 3-30-10 RICE (UNC : Date 12-22-69 1-3-70 12-2-71 RICHMOND Date 2-24-42 2-18-43 1-14-44 2-25-44 3-6-47 12-3-49 12-7-50 12-7-51 12-6-52 2-3-53 12-8-65	-MACON W-L W W AND (UN W-L L (ot) L W W (ot) 3-0) W-L W W W W W W W W W W W W W W W W W U(2 ot)	(UNC NC 47 34 C 2-2) NC 60 69 112 68 NC 99 98 127 5-2) NC 47 51 49 62 55 58 69 69 62 80 82 127	2-0) RMC 18 13 URI 65 93 67 67 RU 87 72 69 UR 30 53 45 41 43 50 46 56 64 87 76	Site away home, Indoor Athletic Court Site Raleigh, Reynolds, Dixie Classic Raleigh, Reynolds, Dixie Classic Winston-Salem, LJVM, NCAAe New York, MSG, NIT Site away, Autry Court Charlotte Coliseum home, Carmichael Site home, Woollen Gym away, Thomas Jefferson HS away, Thomas Jefferson HS Raleigh, Mem. Auditorium, SoCon Durham, Duke Indoor Stadium, SoCon away, Blues Armory home, Woollen Gym away, Benedectine HS Gym home, Woollen Gym away, Benedectine HS Gym away, Benedectine HS Gym	Rank — 4/- — Rank 7/- 4/- 2/-	Coach TS TS DES RW Coach DES DES DES TS	Date 12-28-68 11-20-82 12-29-83 12-28-02 ST. JOSEPH'S Date 1-16-37 1-22-38 1-6-41 1-3-42 12-29-45 12-29-71 2-6-81 12-22-02 SAINT LOUIS Date 12-26-57 12-19-59 12-7-05 12-22-06 ST. THOMAS Date 11-25-72 12-28-73 11-30-74	W-L L (ot) W W S (PA.) L L W L L W W W W W W W W W W W W W W	NC 70 74 64 63 (UNC 5- NC 36 29 41 28 47 93 87 92 3-1) NC 63 52 75 69 (UNC 3- NC 107 112 101	\$JU 72 78 51 59 59 \$JU 42 33 36 77 64 76 \$SLU 48 68 63 48 \$O) \$STU 62 72 74 \$HU	New York, MSG, ECAC Springfield CC, Hall of Fame game New York, MSG, ECAC New York, MSG, Holiday Festival Site away, Philadelphia Arena away, Convention Hall away, Convention Hall away, Convention Hall New Orleans, Mun. Aud., Sugar Bowl Charlotte Coliseum, North-South Charlotte Coliseum, Tour. of Cham. Site Raleigh, Reynolds, Dixie Classic Lexington, Ky., Memorial Coliseum home, Smith Center away, Scottrade Center Site home, Carmichael away home, Carmichael	2/- 3/19 1/8 22/- Rank 4/- 11//15 Rank 4/18 -/7 23/- 2/- Rank 4/- 11/-	DES DES DES MD Coach WS WS BL BC DES DES MD Coach FM FM RW RW Coach DES DES DES DES DES DES DES
RANDOLPH-Date 2-10-1916 1-9-1931 RHODE ISLA Date 12-30-49 12-30-50 3-20-93 3-30-10 RICE (UNC:) Date 12-22-69 1-3-70 12-2-71 RICHMOND Date 2-24-42 2-18-43 1-14-44 2-25-44 3-6-47 12-3-49 12-7-50 12-7-51 12-6-52 2-3-53 I 12-8-65 11-28-87	-MACON W-L W W AND (UN L (ot) L W W (ot) 3-0) W-L W W W W W UNC 18 W W U U U U U U U U U U U U U U U U U	(UNC NC 47 34 C 2-2) NC 60 69 112 68 NC 99 98 127 5-2) NC 47 51 49 62 55 58 69 69 62 80 82 127	2-0) RMC 18 13 URI 65 93 67 67 RU 87 72 69 UR 30 53 45 41 43 50 46 56 64 87 76	Site away home, Indoor Athletic Court Site Raleigh, Reynolds, Dixie Classic Raleigh, Reynolds, Dixie Classic Winston-Salem, LJVM, NCAAe New York, MSG, NIT Site away, Autry Court Charlotte Coliseum home, Carmichael Site home, Woollen Gym away, Thomas Jefferson HS away, Thomas Jefferson HS Raleigh, Mem. Auditorium, SoCon Durham, Duke Indoor Stadium, SoCon away, Blues Armory home, Woollen Gym away, Benedectine HS Gym home, Woollen Gym away, Benedectine HS Gym home, Carmichael away, Robins Center	Rank — 4/- — Rank 7/- 4/- 2/-	Coach TS TS DES RW Coach DES DES DES TS	Date 12-28-68 11-20-82 12-29-83 12-28-02 SI. JOSEPH'S Date 1-16-37 1-22-38 1-6-41 1-3-42 12-29-45 12-29-45 12-29-71 2-6-81 12-22-02 SAINT LOUIS Date 12-26-57 12-19-59 12-7-05 12-22-06 SI. THOMAS Date 11-25-72 12-28-73 11-30-74 SAMFORD (U	W-L L (ot) W W S (PA.) L L W L L W W W W W W W W W W U L W W W W	NC 70 74 64 63 (UNC 5-NC 36 29 41 28 47 93 87 92 3-1) NC 63 52 75 69 (UNC 3-NC 112 101 NC 35	\$JU 72 78 51 59 \$3) \$31 \$4 42 33 36 77 64 76 \$48 63 48 \$63 48 \$10 \$51 \$10 \$10 \$10 \$10 \$10 \$10 \$10 \$10 \$10 \$1	New York, MSG, ECAC Springfield CC, Hall of Fame game New York, MSG, ECAC New York, MSG, Holiday Festival Site away, Philadelphia Arena away, Convention Hall away, Convention Hall away, Convention Hall away, Convention Hall New Orleans, Mun. Aud., Sugar Bowl Charlotte Coliseum, North-South Charlotte Coliseum, Tour. of Cham. Site Raleigh, Reynolds, Dixie Classic Lexington, Ky., Memorial Coliseum home, Smith Center away, Scottrade Center Site home, Carmichael away home, Carmichael	2/- 3/19 1/8 22/- Rank 4/- 11//15 Rank 4/18 -/7 23/- 2/- Rank 4/- 11/-	DES DES DES MD Coacl WS WS BL BC DES DES MD Coacl FM FM RW RW Coacl DES DES DES DES DES DES
RANDOL PH- Date 2-10-1916 1-9-1931 RHODE ISLA Date 12-30-50 3-20-93 3-30-10 RICE (UNC.: Date 12-22-69 1-3-70 12-2-71 RICHMOND Date 2-24-42 2-18-43 1-14-44 2-25-44 3-6-47 12-3-49 12-7-50 12-7-51 12-6-52 2-3-53 [12-8-65 11-28-87 12-10-88 11-28-95	-MACON W-L W W L L (ot) L W W (ot) 3-0) W-L W W W W W W UNC 18 W W W W W W W W W W W W W W W W W W W	(UNC NC 47 34 60 69 112 68 NC 99 8 127 NC 47 51 49 62 55 58 69 62 80 82 127 87 76 83	2-0) RMC 18 13 URI 65 93 67 67 RU 87 72 69 UR 30 53 45 41 43 50 46 64 87 76 68 76	Site away home, Indoor Athletic Court Site Raleigh, Reynolds, Dixie Classic Raleigh, Reynolds, Dixie Classic Winston-Salem, LJVM, NCAAe New York, MSG, NIT Site away, Autry Court Charlotte Coliseum home, Carmichael Site home, Woollen Gym away, Thomas Jefferson HS away, Thomas Jefferson HS Raleigh, Mem. Auditorium, SoCon Durham, Duke Indoor Stadium, SoCon away, Blues Armory home, Woollen Gym away, Benedectine HS Gym home, Woollen Gym away, Benedectine HS Gym home, Carmichael away, Robins Center Central Fidelity Classic Greensboro Coliseum home, Smith Center	Rank — 4/- — Rank 7/- 4/- 2/- Rank — — — — — — — — — — — — — — — — — — —	Coach TS TS DES RW Coach DES	Date 12-28-68 11-20-82 12-29-83 12-28-02 ST. JOSEPH'S Date 1-16-37 1-22-38 1-6-41 1-3-42 12-29-45 12-29-45 12-29-71 2-6-81 12-22-02 SAINT LOUIS Date 11-25-72 12-2-06 ST. THOMAS Date 11-25-72 12-28-73 11-30-74 SAMFORD (U Date 2-24-22 SAN DIEGO S Date	W-L L (ot) W W S (PA.) L L W L W W W W W W W W W W W U CFLA.) W-L W W W W W W W W W W W W W W W W W W	NC 70 74 64 63 (UNC 5-NC 36 29 41 28 47 93 87 92 3-1) NC 63 52 75 69 (UNC 3-NC 107 112 101)) NC 35 UNC 2-0 NC	\$JU 72 78 51 51 559 \$31 34 42 33 36 77 64 76 \$\$SLU 68 63 48 \$\$C0 \$\$STU 62 72 74 \$\$SDSU \$\$SDSU \$\$SDSU \$\$SDSU \$\$\$SDSU \$\$\$SDSU \$\$\$CU 72 22 \$\$\$\$SDSU \$\$\$CU 72 22 \$\$\$\$\$CU 74 \$\$\$\$\$CU 74 \$\$\$\$\$CU 75 \$\$\$\$CU 75 \$\$\$\$CU 75 \$\$\$\$CU 75 \$\$\$\$CU 75 \$\$\$\$\$CU 75 \$\$\$\$\$\$CU 75 \$\$\$\$\$\$\$CU 75 \$\$\$\$\$\$\$CU 75 \$\$\$\$\$\$\$CU 75 \$\$\$\$\$\$\$\$CU 75 \$\$\$\$\$\$\$\$CU 75 \$	New York, MSG, ECAC Springfield CC, Hall of Fame game New York, MSG, ECAC New York, MSG, Holiday Festival Site away, Philadelphia Arena away, Convention Hall away, Convention Hall away, Convention Hall New Orleans, Mun. Aud., Sugar Bowl Charlotte Coliseum, North-South Charlotte Coliseum, Tour. of Cham. Site Raleigh, Reynolds, Dixie Classic Lexington, Ky., Memorial Coliseum home, Smith Center away, Scottrade Center Site home, Carmichael away home, Carmichael	2/- 3/19 1/8 22/- Rank 4/- 11//15 Rank -/7 23/- 2/- Rank 4/- 11/- Rank Rank	DES DES DES MD Coach FM FM RW RW Coach DES DES DES Coach none
RANDOLPH- Date 2-10-1916 1-9-1931 RHODE ISLA Date 12-30-49 12-30-50 3-20-93 3-30-10 RICE (UNC : Date 12-22-69 1-3-70 12-2-71 RICHMOND Date 2-24-42 2-18-43 1-14-44 2-25-44 3-6-47 12-3-49 12-7-50 12-7-51 12-6-52 2-3-53 12-8-65 11-28-87	-MACON W-L W W W-L L (ot) L W W (ot) 3-0) W-L W W W W W UNC 18 W W W W W W W W W W W W W W W W W W W	(UNC NC 47 34 C 2-2) NC 60 69 112 68 NC 99 98 127 5-1 5-1 49 62 5-5 5-8 69 62 127 87 76 83 86	2-0) RMC 18 13 URI 65 93 67 67 RU 87 72 69 UR 30 53 45 41 43 50 46 56 64 87 76 76 68 76 75	Site away home, Indoor Athletic Court Site Raleigh, Reynolds, Dixie Classic Raleigh, Reynolds, Dixie Classic Winston-Salem, LJVM, NCAAe New York, MSG, NIT Site away, Autry Court Charlotte Coliseum home, Carmichael Site home, Woollen Gym away, Thomas Jefferson HS Raleigh, Mem. Auditorium, SoCon Durham, Duke Indoor Stadium, SoCon away, Blues Armory home, Woollen Gym away, Benedectine HS Gym home, Woollen Gym away, Benedectine HS Gym home, Carmichael away, Robins Center Central Fidelity Classic Greensboro Coliseum home, Smith Center home, Smith Center	Rank — 4/- — Rank 7/- 4/- 2/- Rank — — — — — — — — — — — — — — — — — — —	Coach TS TS DES RW Coach DES	Date 12-28-68 11-20-82 12-29-83 12-28-02 ST. JOSEPH'S Date 1-16-37 1-22-38 1-6-41 1-3-42 12-29-45 12-29-45 12-29-71 2-6-81 12-22-02 SAINT LOUIS Date 12-26-57 12-19-59 12-7-05 12-22-06 ST. THOMAS Date 11-25-72 12-28-73 11-30-74 SAMFORD (U Date 2-24-22 SAN DIEGO S Date 12-29-88	W-L L (ot) W W S (PA.) L L W L L W W W W W W W W W W W W W W	NC 70 74 64 63 (UNC 5- NC 36 29 41 28 47 93 87 92 3-1) NC 63 52 75 69 (UNC 3- NC 107 112 101) NC 35	\$JU 72 78 51 59 59 3) \$SJU 42 33 36 77 64 76 76 \$SLU 62 72 74 \$SSSU 92 92	New York, MSG, ECAC Springfield CC, Hall of Fame game New York, MSG, ECAC New York, MSG, Holiday Festival Site away, Philadelphia Arena away, Convention Hall away, Convention Hall away, Convention Hall New Orleans, Mun. Aud., Sugar Bowl Charlotte Coliseum, North-South Charlotte Coliseum, Tour. of Cham. Site Raleigh, Reynolds, Dixie Classic Lexington, Ky., Memorial Coliseum home, Smith Center away, Scottrade Center Site home, Carmichael away home, Carmichael Site Atlanta, Municipal Auditorium, SoCon Site away, San Diego Sports Arena	2/- 3/19 1/8 22/- Rank 4/- 11//15 Rank 4/18 -/7 23/- 2/- Rank 4/- 11/- Rank Rank 7/-	DES DES DES MD Coacl WS WS BL BL BC DES DES MD Coacl PM
RANDOL PH-Date 2-10-1916 1-9-1931 RHODE ISLA Date 12-30-49 12-30-50 3-20-93 3-30-10 RICE (UNC.; Date 12-22-69 1-3-70 12-2-71 RICHMOND Date 2-24-42 2-18-43 1-14-44 2-25-44 3-6-47 12-3-49 12-7-50 12-7-51 12-6-52 2-3-53 11-28-85 11-28-87	-MACON W-L W W AND (UN L (ot) L W W (ot) 3-0) W-L W W W W W UNC 16 W W W W W W W W W W W W W W W W W W W	(UNC NC 47 34 C 2-2) NC 60 60 9112 68 NC 99 98 127 51 49 62 80 82 127 87 76 83 86 84	2-0) RMC 18 13 URI 65 93 67 67 RU 87 72 69 UR 30 53 45 41 43 50 46 56 64 87 76 76 68 76 65	Site away home, Indoor Athletic Court Site Raleigh, Reynolds, Dixie Classic Raleigh, Reynolds, Dixie Classic Winston-Salem, LJVM, NCAAe New York, MSG, NIT Site away, Autry Court Charlotte Coliseum home, Carmichael Site home, Woollen Gym away, Thomas Jefferson HS away, Thomas Jefferson HS Raleigh, Mem. Auditorium, SoCon Durham, Duke Indoor Stadium, SoCon away, Blues Armory home, Woollen Gym away, Benedectine HS Gym home, Woollen Gym away, Benedectine HS Gym home, Carmichael away, Robins Center Central Fidelity Classic Greensboro Coliseum home, Smith Center home, Smith Center away, Robins Center	Rank — 4/- — Rank 7/- 4/- 2/- Rank — 3/- 8/- 17/- 7/- 4/- 4/-	Coach TS TS DES RW Coach DES	Date 12-28-68 11-20-82 12-29-83 12-28-02 ST. JOSEPH'S Date 1-16-37 1-22-38 1-6-41 1-3-42 12-29-45 12-29-45 12-29-71 2-6-81 12-22-02 SAINT LOUIS Date 11-25-72 12-2-06 ST. THOMAS Date 11-25-72 12-28-73 11-30-74 SAMFORD (U Date 2-24-22 SAN DIEGO S Date	W-L L (ot) W W S (PA.) L L W U U W W W W W W W W W W U U W W W W	NC 70 74 64 63 (UNC 5-NC 36 29 41 28 47 93 87 92 3-1) NC 63 52 75 69 (UNC 3-NC 107 112 101)) NC 35 UNC 2-0 NC	\$JU 72 78 51 51 559 \$31 34 42 33 36 77 64 76 \$\$SLU 68 63 48 \$\$C0 \$\$STU 62 72 74 \$\$SDSU \$\$SDSU \$\$SDSU \$\$SDSU \$\$\$SDSU \$\$\$SDSU \$\$\$CU 72 22 \$\$\$\$SDSU \$\$\$CU 72 22 \$\$\$\$\$CU 74 \$\$\$\$\$CU 74 \$\$\$\$\$CU 75 \$\$\$\$CU 75 \$\$\$\$CU 75 \$\$\$\$CU 75 \$\$\$\$CU 75 \$\$\$\$\$CU 75 \$\$\$\$\$\$CU 75 \$\$\$\$\$\$\$CU 75 \$\$\$\$\$\$\$CU 75 \$\$\$\$\$\$\$CU 75 \$\$\$\$\$\$\$\$CU 75 \$\$\$\$\$\$\$\$CU 75 \$	New York, MSG, ECAC Springfield CC, Hall of Fame game New York, MSG, ECAC New York, MSG, Holiday Festival Site away, Philadelphia Arena away, Convention Hall away, Convention Hall away, Convention Hall New Orleans, Mun. Aud., Sugar Bowl Charlotte Coliseum, North-South Charlotte Coliseum, Tour. of Cham. Site Raleigh, Reynolds, Dixie Classic Lexington, Ky., Memorial Coliseum home, Smith Center away, Scottrade Center Site home, Carmichael away home, Carmichael	2/- 3/19 1/8 22/- Rank 4/- 11//15 Rank -/7 23/- 2/- Rank 4/- 11/- Rank Rank	DES DES DES MD Coach FM FM RW RW Coach DES DES DES Coach none
RANDOL PH-Date 2-10-1916 1-9-1931 RHODE ISLA Date 12-30-49 12-30-50 3-20-93 3-30-10 RICE (UNC : Date 12-22-69 1-3-70 12-2-71 RICHMOND Date 2-24-42 2-18-43 1-14-44 2-25-44 3-6-47 12-3-49 12-7-50 12-7-51 12-6-52 2-3-53 12-8-65 11-28-87	-MACON W-L W W W-L L (ot) L W W (ot) 3-0) W-L W W W W W UNC 18 W W W W W W W W W W W W W W W W W W W	(UNC NC 47 34 C 2-2) NC 60 69 112 68 NC 99 98 127 5-1 5-1 49 62 5-5 5-8 69 62 127 87 76 83 86	2-0) RMC 18 13 URI 65 93 67 67 RU 87 72 69 UR 30 53 45 41 43 50 46 56 64 87 76 76 68 76 75	Site away home, Indoor Athletic Court Site Raleigh, Reynolds, Dixie Classic Raleigh, Reynolds, Dixie Classic Winston-Salem, LJVM, NCAAe New York, MSG, NIT Site away, Autry Court Charlotte Coliseum home, Carmichael Site home, Woollen Gym away, Thomas Jefferson HS away, Thomas Jefferson HS Raleigh, Mem. Auditorium, SoCon Durham, Duke Indoor Stadium, SoCon away, Blues Armory home, Woollen Gym away, Benedectine HS Gym home, Woollen Gym away, Benedectine HS Gym home, Carmichael away, Robins Center Central Fidelity Classic Greensboro Coliseum home, Smith Center home, Smith Center away, Robins Center Uncasville, Conn., Mohegan Sun	Rank — 4/- — Rank 7/- 4/- 2/- Rank — — — — — — — — — — — — — — — — — — —	Coach TS TS DES RW Coach DES	Date 12-28-68 11-20-82 12-29-83 12-28-02 ST. JOSEPH'S Date 1-16-37 1-22-38 1-6-41 1-3-42 12-29-45 12-29-71 2-6-81 12-22-02 SAINT LOUIS Date 12-26-57 12-19-59 12-7-05 12-22-06 ST. THOMAS Date 11-25-72 12-28-73 11-30-74 SAMFORD (UDate 2-24-22 SAN DIEGO S Date 12-29-88 11-24-90	W-L L (ot) W W S (PA.) L L W U U U U W W W W W W U U U U W W W W	NC 70 74 64 63 (UNC 5- NC 36 29 41 28 47 93 87 92 3-1) NC 63 52 75 69 (UNC 3- NC 112 101)) NC 35 UNC 2-0 NC 103 99	\$JU 72 78 51 59 59 3) \$SJU 42 33 36 77 64 76 76 \$SLU 62 72 74 \$SSSU 92 92	New York, MSG, ECAC Springfield CC, Hall of Fame game New York, MSG, ECAC New York, MSG, Holiday Festival Site away, Philadelphia Arena away, Convention Hall away, Convention Hall away, Convention Hall New Orleans, Mun. Aud., Sugar Bowl Charlotte Coliseum, North-South Charlotte Coliseum, Tour. of Cham. Site Raleigh, Reynolds, Dixie Classic Lexington, Ky., Memorial Coliseum home, Smith Center away, Scottrade Center Site home, Carmichael away home, Carmichael Site Atlanta, Municipal Auditorium, SoCon Site away, San Diego Sports Arena	2/- 3/19 1/8 22/- Rank 4/- 11//15 Rank 4/18 -/7 23/- 2/- Rank 4/- 11/- Rank Rank 7/-	DES DES DES MD Coach FM RW RW Coach FM RW RW Coach FM RW RW Coach DES
RANDOLPH-Date 2-10-1916 1-9-1931 RHODE ISLA Date 12-30-49 12-30-50 3-20-93 3-30-10 RICE (UNC : Date 12-22-69 1-3-70 12-2-71 RICHMOND Date 2-24-42 2-18-43 1-14-44 2-25-44 3-6-47 12-3-49 12-7-50 12-7-51 12-6-52 2-3-53 11-28-87 12-10-88 11-28-95 11-25-96 11-19-97	-MACON W-L W W AND (UN L (ot) L W W (ot) 3-0) W-L W W W W W UNC 16 W W W W W W W W W W W W W W W W W W W	(UNC NC 47 34 C 2-2) NC 60 60 9112 68 NC 99 98 127 51 49 62 80 82 127 87 76 83 86 84	2-0) RMC 18 13 URI 65 93 67 67 RU 87 72 69 UR 30 53 45 41 43 50 46 56 64 87 76 76 68 76 65	Site away home, Indoor Athletic Court Site Raleigh, Reynolds, Dixie Classic Raleigh, Reynolds, Dixie Classic Winston-Salem, LJVM, NCAAe New York, MSG, NIT Site away, Autry Court Charlotte Coliseum home, Carmichael Site home, Woollen Gym away, Thomas Jefferson HS away, Thomas Jefferson HS Raleigh, Mem. Auditorium, SoCon Durham, Duke Indoor Stadium, SoCon away, Blues Armory home, Woollen Gym away, Benedectine HS Gym home, Woollen Gym away, Benedectine HS Gym home, Carmichael away, Robins Center Central Fidelity Classic Greensboro Coliseum home, Smith Center home, Smith Center away, Robins Center	Rank — 4/- — Rank 7/- 4/- 2/- Rank — 3/- 8/- 17/- 7/- 4/- 4/-	Coach TS TS DES RW Coach DES	Date 12-28-68 11-20-82 12-29-83 12-28-02 ST. JOSEPH'S Date 1-16-37 1-22-38 1-6-41 1-3-42 12-29-45 12-29-71 2-6-81 12-22-02 SAINT LOUIS Date 12-26-57 12-19-59 12-7-05 12-22-06 ST. THOMAS Date 11-25-72 12-28-73 11-30-74 SAMFORD (U) Date 2-24-22 SAN DIEGO S Date 12-29-88 11-24-90 SAN FRANCI	W-L L (ot) W W W S (PA.) L L W U U U U W W W W W W U U U W W U W U	NC 70 74 64 63 (UNC 5-NC 36 29 41 28 47 93 87 92 3-1) NC 63 52 75 69 (UNC 3-NC 107 112 101)) NC 35 UNC 2-O NC 103 99 NC 0-1)	\$JU 72 78 51 59 51 59 \$JU 34 42 33 36 77 64 76 \$SLU 488 663 48 \$OD \$STU 62 72 74 \$DU 22 63 \$SDSU 92 63	New York, MSG, ECAC Springfield CC, Hall of Fame game New York, MSG, ECAC New York, MSG, Holiday Festival Site away, Philadelphia Arena away, Convention Hall away, Convention Hall away, Convention Hall away, Convention Hall New Orleans, Mun. Aud., Sugar Bowl Charlotte Coliseum, North-South Charlotte Coliseum, Tour. of Cham. Site Raleigh, Reynolds, Dixie Classic Lexington, Ky., Memorial Coliseum home, Smith Center away, Scottrade Center Site home, Carmichael away home, Carmichael Site Atlanta, Municipal Auditorium, SoCon Site away, San Diego Sports Arena home, Smith Center	2/- 3/19 1/8 22/- Rank 4/- 11//15 Rank 4/18 -/7 23/- 2/- Rank Rank Kank Rank	DES DES DES MD Coacl DES MD Coacl DES DES MD Coacl DES
RANDOLPH-Date 2-10-1916 1-9-1931 RHODE ISLA Date 12-30-49 12-30-50 3-20-93 3-30-10 RICE (UNC.; Date 12-22-69 1-3-70 12-2-71 RICHMOND Date 2-24-42 2-18-43 1-14-44 2-25-44 3-6-47 12-3-49 12-7-50 12-7-51 12-6-52 2-3-53 11-28-85 11-28-87	-MACON W-L W W AND (UN L (ot) L W W (ot) 3-0) W-L W W W W W UNC 16 W W W W W W W W W W W W W W W W W W W	(UNC NC 47 34 C 2-2) NC 60 69 112 68 NC 99 98 127 51 49 62 80 82 127 87 76 83 86 84	2-0) RMC 18 13 URI 65 93 67 67 RU 87 72 69 UR 30 53 45 41 43 50 46 56 64 87 76 76 68 76 65	Site away home, Indoor Athletic Court Site Raleigh, Reynolds, Dixie Classic Raleigh, Reynolds, Dixie Classic Winston-Salem, LJVM, NCAAe New York, MSG, NIT Site away, Autry Court Charlotte Coliseum home, Carmichael Site home, Woollen Gym away, Thomas Jefferson HS away, Thomas Jefferson HS Raleigh, Mem. Auditorium, SoCon Durham, Duke Indoor Stadium, SoCon away, Blues Armory home, Woollen Gym away, Benedectine HS Gym home, Woollen Gym away, Benedectine HS Gym home, Carmichael away, Robins Center Central Fidelity Classic Greensboro Coliseum home, Smith Center home, Smith Center away, Robins Center Uncasville, Conn., Mohegan Sun	Rank — 4/- — Rank 7/- 4/- 2/- Rank — 3/- 8/- 17/- 7/- 4/- 4/-	Coach TS TS DES RW Coach DES	Date 12-28-68 11-20-82 12-29-83 12-28-02 ST. JOSEPH'S Date 1-16-37 1-22-38 1-6-41 1-3-42 12-29-45 12-29-71 2-6-81 12-22-02 SAINT LOUIS Date 12-26-57 12-19-59 12-7-05 12-22-06 ST. THOMAS Date 11-25-72 12-28-73 11-30-74 SAMFORD (UDate 2-24-22 SAN DIEGO S Date 12-29-88 11-24-90	W-L L (ot) W W S (PA.) L L W L L W W W W W W W W W W S (UNC W-L W W W W W W W W W W W W W W W W W W	NC 70 74 64 63 (UNC 5- NC 36 29 41 28 47 93 87 92 3-1) NC 63 52 75 69 (UNC 3- NC 112 101)) NC 35 UNC 2-0 NC 103 99	\$JU 72 78 51 59 59 3) \$SJU 42 33 36 77 64 76 76 \$SLU 62 72 74 \$SSSU 92 92	New York, MSG, ECAC Springfield CC, Hall of Fame game New York, MSG, ECAC New York, MSG, Holiday Festival Site away, Philadelphia Arena away, Convention Hall away, Convention Hall away, Convention Hall New Orleans, Mun. Aud., Sugar Bowl Charlotte Coliseum, North-South Charlotte Coliseum, Tour. of Cham. Site Raleigh, Reynolds, Dixie Classic Lexington, Ky., Memorial Coliseum home, Smith Center away, Scottrade Center Site home, Carmichael away home, Carmichael Site Atlanta, Municipal Auditorium, SoCon Site away, San Diego Sports Arena	2/- 3/19 1/8 22/- Rank 4/- 11//15 Rank 4/18 -/7 23/- 2/- Rank Rank Kank Rank	DES DES DES MD Coach FM FM RW Coach DES DES DES Coach none Coach Coac

SANTA CLAF	RA (UNC	3-1)					2-21-70	L	62	79	home, Carmichael	13/4
Date	W-L	NC	SCU	Site	Rank	Coach	1-4-71	W	79	64	home, Carmichael	-/2
12-29-81	W	76	57	away, Toso Pavilion	1/-	DES	2-20-71	L	66	72	away, Carolina Coliseum	8/7
12-11-82	W L	79 66	56 77	Greensboro Coliseum	17/- 4/-	DES RW	3-13-71 3-16-72	L	51 92	52 69	Greensboro Coliseum, ACC	13/6 2/6
11-19-04 12-17-05	W	76	58	Oakland, Pete Newell Challenge home, Smith Center	17/-	RW	11-30-90	W L	92 74	76	Morgantown, WVU Coliseum, NCAAe Charlotte Coliseum, Diet Pepsi	2/0 4/-
12 17 00		, 0	00	nome, eman conte			12-4-92	W	108	67	Charlotte Coliseum, Diet Pepsi	7/-
SETON HALL							12-2-94	W	95	58	Charlotte Coliseum, Diet Pepsi	2/-
Date	W–L	NC	SHU	Site		Coach	12-7-96	W	86	75	Charlotte Coliseum, Harris Teeter	14/-
12-29-53 12-4-75	L W	63 75	73 63	Raleigh, Reynolds, Dixie Classic New York, Madison Square Garden	<u> </u>	FM DES	11-25-11	W	87	62	Las Vegas Inv., Orleans Arena	1/-
12-4-73	W	83	54	away, Meadowlands, ACC/Big East	5/6	DES	SOUTH CAR	OLINA	STATE (UNC 1-0)	
1-24-93	W	70	66	away, Meadowlands		DES	Date	W–L	NC	SCST	Site	Rank
11-28-97	W	95	65	Anchorage, Sullivan Arena	4/-	BG	11-20-07	W	110	64	home, Smith Ctr., Las Vegas Inv.	1/-
				Great Alaska Shootout			SOUTH FLOI	RIDA (U	NC 6-0)		
SOUTH CAR							Date	W-L	NC	USF	Site	Rank
Date	W–L	NC	USC	Site	Rank		2-3-75	W	79	72	home, Carmichael	10/-
3-7-18 1-14-21	W W	58 34	21 15	home, Bynum Gym home, Bynum Gym	_	HP FB	12-22-75 2-16-77	W	70 100	64 65	away, Curtis Hixon Hall home, Carmichael	4/- 13/-
1-12-22	W	44	28	home, Bynum Gym	_	none	12-3-79	W	93	62	St. Petersburg, Bayfront Arena	6/-
2-14-24	W	53	19	home, Indoor Athletic Court	—	NS	12-13-80	W	73	64	Greensboro Coliseum	10/-
2-12-25	L	27	28	home, Indoor Athletic Court	_	MM	12-12-81	W	75	39	home, Carmichael	1/-
1-17-29 1-26-29	L W	25 45	28 33	home, Indoor Athletic Court away, Carolina Fieldhouse	_	JA JA	SOUTHERN	/IINC 1	0)			
1-20-29	W	38	8	home, Indoor Athletic Court		JA	Date	W-L	NC	SU	Site	Rank
	_ (2ot)	32	34	Raleigh, Mem. Auditorium, SoCon	_	GS	3-17-89	W	93	79	Atlanta, Omni, NCAAse	5/-
2-21-34	L	30	45	home, Indoor Athletic Court	_	GS						
2-9-35	W	32	31	away, Carolina Fieldhouse	_	GS	SOUTHERN				0.11	D I.
2-20-35 2-28-35	W W	42 46	17 25	home, Indoor Athletic Court Raleigh, Mem. Auditorium, SoCon	_	GS GS	Date 12-27-51	W–L W	NC 49	USC 45	Site Raleigh, Reynolds, Dixie Classic	Rank
1-20-36	W	38	18	home, Indoor Athletic Court		WS	12-27-54	W	67	58	Raleigh, Reynolds, Dixie Classic	 -/13
2-1-36	W	43	41	away, Carolina Fieldhouse	_	WS	11-30-81	W	73	62	Greensboro Coliseum	1/-
1-17-42	L	36	38	away, Carolina Fieldhouse	_	BL	11-27-87	W	82	77	Richmond, Robins Center	3/-
2-20-43	W	50	27	home, Woollen Gym	_	BL	10.000	147	00	0.4	Central Fidelity Classic	3.47
12-16-44 1-6-45	L L	27 40	38 41	away, Carolina Fieldhouse home, Woollen Gym	_	BL BC	12-6-96 11-22-99	W	99 82	84 65	Charlotte Coliseum, Harris Teeter Maui Invitational, Lahaina CC	14/- 4/-
2-23-45	W	39	26	Raleigh, Mem. Auditorium, SoCon		BC	11-28-04	W	97	65	home, Smith Center	11/-
12-21-45	W	56	32	home, Woollen Gym	_	BC	12-21-05	L	59	74	away, LA Sports Arena	17/-
1-19-46	W	52	31	away, Carolina Fieldhouse	_	BC	3-23-07	W	74	64	Meadowlands, NCAAe	4/23
1-28-47	W	50	49	home, Woollen Gym	_	TS	COUTUEDN		DIOT (II	INO 0 4)		
2-17-47 3-7-47	W W	53 58	47 33	away, Carolina Fieldhouse Durham, Duke Indoor Stadium, SoCon	_	TS TS	SOUTHERN Date	WETHU W-L	NC NC	SMU	Site	Rank
1-6-47	W	63	45	home, Woollen Gym		TS	1-13-85	L	82	84	Greensboro Coliseum	5/4
2-21-49	W	62	48	away, Carolina Fieldhouse	_	TS	12-30-86			86	away, Reunion Arena	4/-
1-18-50	W	64	42	home, Woollen Gym	_	TS					Dallas Morning News Classic	
2-9-51 2-12-52	L L	65 68	66 75	away, Carolina Fieldhouse	_	TS TS	12-12-87	W	90	74	home, Smith Center	5/-
2-12-52	W	76	72	home, Woollen Gym away, Carolina Fieldhouse		FM	SOUTHWES	T MISS	OURI S	TATE (IIN	r. 1-n)	
12-12-53	W	82	56	home, Woollen Gym	_	FM	Date	W–L	NC	SMSU	Site	Rank
12-9-54	W	88	67	home, Woollen Gym	-/13	FM	3-15-90	W	83	70	Austin, Erwin Center, NCAAmw	
1-14-55	W	73	64	away, Carolina Fieldhouse	_	FM	001171114/50	TERM I	01110141		1.0)	
12-10-55 1-13-56	W W	92 75	75 73	home, Woollen Gym Charlotte Coliseum	9/-	FM FM	SOUTHWES Date	W-L	NC NC	USL	Site	Rank
12-15-56	W	90	86	away, Carolina Fieldhouse	6/-	FM	12-28-92	W	80	59	Honolulu, Blaisdell, Rainbow Classic	5/-
2-22-57	W	75	62	home, Woollen Gym	1/-	FM					, , , , , , , , , , , , , , , , , , , ,	
3-9-57	W	95	75	Raleigh, Reynolds, ACC	1/-	FM	STANFORD (-	-			
12-14-57	W	70	58	home, Woollen Gym away, Carolina Fieldhouse	1/- 7/-	FM	Date	W–L	NC	SU	Site Portland, Mem. Col., Far West Classic	Rank
2-1-58 12-16-58	W W	115 70	88 57	away, Carolina Fieldhouse	//- 13/-	FM FM	12-28-67 12-30-77	W	87 92	78 61	Honolulu, Blaisdell, Rainbow Classic	5/- 2/-
1-31-59	W	62	50	Charlotte Coliseum, North-South	2/-	FM	12-3-83	W	88	75	away, Stanford Invitational	2/-
12-5-59	W	93	56	home, Woollen Gym	_	FM	12-20-85	W	89	55	home, Carmichael	1/-
2-20-60	L	81	85	Charlotte Coliseum, North-South	19/-	FM	11-28-88	W	87	76	home, Smith Center	5/-
2-8-61 2-17-61	L W	82 92	89 68	away, Carolina Fieldhouse Charlotte Coliseum, North-South	6/- 7/-	FM FM	12-30-90 12-2-95	W	71 87	60 63	Orlando Arena, Red Lobster Classic Charlotte Coliseum, Diet Pepsi	7/- 17/16
1-15-62	W	83	71	home, Woollen Gym		DES	11-27-98	W	57	49	New York, MSG, preNIT	9/3
2-17-62	Ĺ	82	97	Charlotte Coliseum, North-South	_	DES	3-19-00	W	60	53	Birmingham, Jefferson CC, NCAAs	-/3
3-1-62	L	55	57	Raleigh, Reynolds, ACC	_	DES	11-29-02	W	74	57	New York, MSG, preNIT	_
12-8-62	W	75	65	away, Carolina Fieldhouse	_	DES	11-20-17	W	96	72	away, Maples Pavilion	9/-
2-15-63 2-28-63	W W	78 93	74 76	Charlotte Coliseum, North-South Raleigh, Reynolds, ACC	_	DES DES	11-2-18 12-1-20	W	90 67	72 63	home, Smith Center Asheville, Civic Center,	7/- 14/-
12-2-63	W	92	87	home, Woollen Gym		DES	12-1-20	VV	07	03	Camping World Maui Invitational	14/-
2-15-64	W	84	81	Charlotte Coliseum, North-South	_	DES					camping from maar instantional	
3-5-64	W	80	63	Raleigh, Reynolds, ACC	_	DES	UNC Bests v					
12-5-64	W	82	71	away, Carolina Fieldhouse	13/-	DES	Points: 29					
2-19-65 2-7-66	W W	76 104	63 70	Charlotte Coliseum, North-South home, Carmichael	_	DES DES	3FGs: 6 by				0/17 12/20/85; by Scott Williams, 11/28/8	Ω
2-7-66 2-19-66	W	83	70	Charlotte Coliseum, North-South		DES					in Birmingham, Ala.^	υ
2-17-67	W	80	55	Charlotte Coliseum, North-South	4/-	DES					in, 12/20/85	
3-1-67	L	57	70	away, Carolina Fieldhouse	3/-	DES	Steals: 4 b					
2-17-68	W	84	80	Charlotte Coliseum, North-South	3/-	DES				ING		
2-28-68	L	86 82	87 79	home, Carmichael Charlotte Coliseum, ACC	3/- 5/-	DES DES	wost Stanfo	ra Poir	its vs. L	JNU: 22	by John Revelli, Dec. 3, 1983	
	\/\		1.7	OHALIOLLE COHSCUIII. ACC	J/-	レレン	1					
3-8-68 2-14-69	W L	66	68	Charlotte Coliseum, North-South	2/-	DES						
3-8-68					2/- 2/8							
3-8-68 2-14-69	L	66	68	Charlotte Coliseum, North-South		DES DES DES	294					

13/4 DES -/2

8/7 DES 13/6 DES 2/6 DES 4/- DES 7/- DES

2/-DES 14/- DES

4/-13/- DES 6/-DES 10/- DES 1/- DES

DES

RW

Rank Coach 1/- RW

Rank Coach 10/- DES DES

Rank Coach 5/- DES

Coach TS -/13 FM 1/-

DES

DES 14/- DES 4/-BG 11/- RW 17/- RW 4/23 RW

Rank Coach DES DES 5/4 4/-

Rank Coach DES

Rank Coach

Rank Coach

5/-DES

DES

DES

DES

DES

DES

DES 17/16 DES 9/3 BG

BG MD

RW 14/- RW

DES

JNC 3-0)				
W-L	NC	SU	Site	Rank (Coach
W	85	71	Orlando Civic Center	9/-	DES
W	100	64	home, Smith Center	1/-	DES
W	86	74	home, Smith Center	1/-	DES
(UNC 14	1-6)				
W-L	NC	SU	Site	Rank	Coach
W	67	58	Philadelphia, Palestra, NCAAe	1/-	FM
L	76	78	Providence Civic Center, NCAAe	6/20	DES
W	87	64	Charlotte Coliseum	18/9	DES
W	87	64	away, Carrier Dome	1/-	DES
L	75	79	Meadowlands, NCAAe	2/10	DES
W (ot)	96	93	Springfield CC, Hall of Fame game	3/1	DES
L	71	87	NY, MSG, Coaches vs Cancer	6/-	RW
L	45	57	away, Carrier Dome	-/2	RW
W	93	83	home, Smith Center	13/-	RW
W	84	73	away, Carrier Dome	6/-	RW
W	75	70	home, Smith Center	8/-	RW
W	83	66	NRG Stadium, Houston, NCAA FF	3/-	RW
W	85	68	home, Smith Center	9/-	RW
W	78	74	away, Carrier Dome	10/-	RW
W	78	59	Barclays Center, Brooklyn, ACC	12/-	RW
W	93	85	home, Smith Center	5/-	RW
W	92	79	away, Carrier Dome	_	RW
L	53	81	Greensboro Coliseum, ACC	_	RW
W	81	75	home, Smith Center	_	RW
L	70	72	away, Carrier Dome	_	RW
	W-L W W W CUNC 14 W-L W L W Cot) L W W W W W W W W W W W W W W W W W W	W 85 W 100 W 86 (UNC 14-6) W-L NC W 67 L 76 W 87 W 87 L 75 W (ot) 96 L 71 L 45 W 93 W 84 W 75 W 83 W 85 W 78 W 78 W 78 W 78 W 93 W 85 W 78 W 93 W 85 W 78 W 78 W 93 W 85 W 78	NC	W-L NC SU Site W 85 71 Orlando Civic Center W 100 64 home, Smith Center W 86 74 home, Smith Center (UNC 14-6) W-L NC SU Site W 67 58 Philadelphia, Palestra, NCAAe L 76 78 Providence Civic Center, NCAAe W 87 64 Charlotte Coliseum W 96 93 Springfield CC, Hall of Fame game L 71 87 NY, MSG, Coaches vs Cancer L 45 57 away, Carrier Dome W 93 83 home, Smith Center W 84 73 away, Carrier Dome W	W-L NC SU Site Rank (W 85 71 Orlando Civic Center 9/- W 100 64 home, Smith Center 1/- W 86 74 home, Smith Center 1/- (UNC 14-6) W-L NC SU Site Rank W 67 58 Philadelphia, Palestra, NCAAe 1/- L 76 78 Providence Civic Center, NCAAe 6/20 W 87 64 Charlotte Coliseum 18/9 W 87 64 charlotte Coliseum 1/- L 75 79 Meadowlands, NCAAe 2/10 W (ot) 96 93 Springfield CC, Hall of Fame game 3/1 L 71 87 NY, MSG, Coaches vs Cancer 6/- L 45 57 away, Carrier Dome -/2 W 93 83 home, Smith Center 8/- W 84

(individual series highs may be found on pages 130, 132 and 136)

UNC at home/Smith Center- 5-0; UNC on the road/Carrier Dome- 4-2; UNC at neutral sites-5-4; Dean Smith vs. Syracuse– 3-2; Roy Williams vs. Syracuse– 10-4; UNC in Overtime– 2-5; UNC Largest Win– 23 (87-64, 1982-83, and 87-64, 1983-84); UNC Largest Loss– 28 (53-81, 2019-20); UNC Most Points– 96, 96-83, 1987-88)

TEMPLE (UI	NC 4-3)					
Date	W-L	NC	TU	Site	Rank	Coach
1-17-48	L	51	61	away, Convention Hall	_	TS
1-6-51	L	67	70	away	_	TS
1-19-52	W	70	65	away, Convention Hall	_	TS
3-17-84	W	77	66	Charlotte Coliseum, NCAAe	1/20	DES
2-21-88	L	66	83	home, Smith Center	5/1	DES
3-24-91	W	75	72	Meadowlands, NCAAe	4/-	DES
11-13-15	W	91	67	Annapolis, Alumni Hall, Veterans Day Classic	1/-	RW

UNC Bests vs. Temple

Points: 27 by Michael Jordan, 3/17/84 in Charlotte^

Rebounds: 14 by Sam Perkins, 3/17/84 in Charlotte^
Assists: 7 by King Rice, 3/24/91 in East Rutherford, N.J.^; by Jeff Lebo, 2/21/88
Most Temple Points vs. UNC: 31 by Mark Macon, 3/24/91 in East Rutherford, N.J.^

TENNESSEE Date	W-L	10-1) NC	UT	Site	Rank	Coach
2-21-11	W	40	21		Naiin	NC
				home, Bynum Gym		
2-25-27	W	32	17	Atlanta, Municipal Auditorium, SoCon	_	JA
1-5-29	W	28	26	away, Alumni Gym	—	JA
2-26-32	W	35	25	Atlanta, Municipal Auditorium, SoCon	_	GS
1-5-48	W	52	43	home, Woollen Gym		TS
1-31-49	L	56	84	away, Alumni Gym		TS
3-24-00	W	74	69	Austin, Erwin Center, NCAAs	-/11	BG
11-23-04	W	94	81	Maui Invitational, Lahaina CC	11/-	RW
11-24-06	W	101	87	New York, MSG, preNIT	2/22	RW
12-11-16	W	73	71	home, Smith Center	7/-	RW
12-17-17	W	78	73	away, Thompson-Boling Arena	7/20	RW
TENNESSEE	STATE	(UNC 1	-0)			
Date	W-L	NC	TSU	Site	Rank	Coach
11-22-2013	1 W	102	69	home, Smith Ctr., Las Vegas Inv.	1/-	RW
TENNESSEE						
Date	W-L	NC	TT	Site	Rank	Coach
12-12-99	W	85	59	home, Smith Center	7/-	BG
11-16-18	W	108	58	home, Smith Center (Las Vegas Inv.)	7/-	RW

TEXAS (UNC	3-9)					
Date	W-L	NC	UT	Site	Rank	Coach
12-5-92	W	104	68	Charlotte Coliseum, Diet Pepsi	7/-	DES
11-26-94	W	96	92	home, Smith Center	2/-	DES
12-30-95	L	72	74	away, Erwin Center	11/-	DES
3-20-04	L	75	78	Denver, Pepsi Center, NCAAs	18/12	RW
12-19-09	L	90	103	Arlington, Dallas Cowboys Stadium	10/2	RW
12-18-10	L	76	78	Greensboro Coliseum	-/22	RW
12-21-11	W	82	63	home, Smith Center	5/-	RW
12-19-12	L	67	85	away, Erwin Center	23/-	RW
12-18-13	L	83	86	home, Smith Center	14/-	RW
12-12-15	L	82	84	away, Erwin Center	3/-	RW
11-22-18	L	89	92	Las Vegas, Orleans Arena, LVI	7/-	RW
12-2-21	L	67	69	Asheville, Civic Center, Camping World Maui Inviational	14/17	' RW

UNC at home/Smith Center- 2-1; UNC in Austin- 0-3; UNC at neutral sites- 1-5; Dean Smith vs. Texas- 2-1; Roy Williams vs. Texas- 1-8; UNC Largest Win- 36 (104-68, 1992-93); **UNC Largest Loss**- 18 (67-85, 2012-13); **UNC Most Points**- 104 (104-68, 1992-93)

UNC Bests vs. Texas

Points: 33 by Coby White, 11/22/18 at Las Vegas **3FG:** 7 by Coby White, 11/22/18 at Las Vegas Rebounds: 15 by Antawn Jamison, 12/30/95 Assists: 9 by Kendall Marshall, 12/21/11

Blocked Shots: 4 by Ed Davis, 12/19/09 in Arlington, Texas Steals: 6 by James Michael McAdoo, 12/19/09 in Arlington, Texas

Most Texas Points vs. UNC: 32 by Kerwin Roach II, 11/22/18 in Las Vegas

moot roxuo	Thou Total Total Of Street OZ by Northin Nodoli II, 11/22/10 III 2do Yogus											
TEXAS A&N	1 (UNC 2	2-2)										
Date	W-L	NC	TAMU	Site	Rank	Coach						
3-9-80	L (2ot)	61	78	Denton, NTSU Super Pit, NCAAmw	15/-	DES						
12-9-00	W	82	60	Houston, Compaq Center	14/-	MD						
12-30-01	W	96	62	home, Smith Center	_	MD						
3-18-18	L	65	86	Charlotte, Spectrum Center, NCAAw	10/-	RW						
TEXAS-PAN												
Date	W–L	NC	UTPA	Site	Rank	Coach						
12-18-82	W	106	50	Tulsa, Mabee Center, Oil City Classic	17/-	DES						
TEXAS SOU	THERN (UNC 1	-0)									
Date	W-L	NC	TSU	Site	Rank	Coach						
3-17-2017	' W	103	64	Greenville, S.C., Bon Secours	5/-	RW						
				Wellness Arena, NCAAs								
TEXAS TEC	ı (IINC 4	2 1\										
Date	W-L	NC	TTU	Site	Rank	Coach						
12-29-77	W	88	76	Honolulu, Blaisdell, Rainbow Classic	2/-	DES						
12-23-77	W	79	47	Honolulu, Blaisdell, Rainbow Classic		DES						
3-17-96	Ľ	73	92	Richmond Coliseum, NCAAe	25/8	DES						
0 17 50	_	, 0	32	memera conscam, merane	20,0	220						
TOWSON ST	TOWSON STATE (UNC 3-0)											
Date	W-L	NC	TSU	Site	Rank	Coach						
12-22-88	W	102	74	Hershey, Pa., Hershey Park Arena	8/-	DES						
12-3-89	W	87	70	home, Smith Center	12/-	DES						
11-30-91	W	98	88	home, Smith Center	6/-	DES						
TULANE (UN	IC 16-1	١										
Date	W-L	NC	TU	Site	Rank	Coach						
3-3-25	W	36	28	Atlanta, Municipal Auditorium, SoCon	_	MM						
12-29-27	W	23	21	away		JA						
12-30-27	L	19	20	away	_	JA						
12-31-27	W	38	8	away		JA						
12-16-63	W	109	81	away, Tulane Gym	_	DES						
12-10-64	W	111	74	home, Woollen Gym		DES						
12-9-66	W	92	69	home, Carmichael	8/-	DES						
12-20-69	W	96	87	away, Tulane Gym	7/-	DES						
1-2-71	W	101	79	Charlotte Coliseum		DES						
2-14-76	N (4ot)	113	106	away, Superdome	3/-	DES						
2-12-77	W	106	94	Greensboro Coliseum	14/-	DES						
12-23-77	W	108	103	away, Superdome	3/-	DES						
11-20-82	N (3ot)	70	68	home, Carmichael	3/-	DES						
12-1-95	W	89	71	Charlotte Coliseum, Diet Pepsi	17/-	DES						
12-16-15	W	96	72	home, Smith Center	11/-	RW						
11-11-16	W	95	75	away, Smoothie King Center	7/-	RW						
12-3-17	W	97	73	home, Smith Center	13/-	RW						
TULSA (UNI	· 3_1)											
Date	W-L	NC	UT	Site	Rank	Coach						
12-3-81	W	78	70	home, Carmichael	1/9	DES						
12-17-82	Ľ	74	84	away, Mabee Center, Oil City Classic	17/-	DES						
3-26-00	W	59	55	Austin, Erwin Center, NCAAs	-/18	BG						
11-11-00	W	91	81	home, Smith Center, NABC	6/-	MD						

UCLA (UNC	10-3)					
Date	W-L	NC	UCLA	Site	Rank	Coach
3-23-68	L	55	78	LA Sports Arena, NCAA FF	4/2	DES
11-24-85	W	107	70	home, Carmichael	2/-	DES
12-1-86	L	84	89	away, Pauley Pavilion	1/-	DES
1-2-88	W	80	73	away, Pauley Pavilion	4/-	DES
12-19-88	W	104	78	home, Smith Center	8/20	DES
3-19-89	W	88	81	Atlanta, Omni, NCAAse	5/-	DES
11-27-97	W	109	68	Anchorage, Sullivan Arena	4/7	BG
				Great Alaska Shootout		
1-15-00	L	68	71	home, Smith Center	13/-	BG
12-23-00	W	80	70	away, Pauley Pavilion	15/-	MD
11-27-14	W	78	56	Bahamas, Battle 4 Atlantis	5/22	RW
12-19-15	W	89	76	Brooklyn, Barclays Ctr, CBS Classic	11/22	RW
11-23-18	W	94	78	Las Vegas, Orleans Arena, LVI	7/17	RW
12-21-19	W	74	64	Las Vegas, T-Mobile Arena,	_	RW
				CBS Classic		

UNC at home vs. UCLA- 2-1; UNC at Smith Center- 1-1; UNC at Pauley Pavilion- 2-1; UNC vs. UCLA in LA Sports Arena- 0-1; UNC in neutral sites- 6-0; UNC Largest Win- 41 (109-68, 1997-98); UNC Largest Loss- 23 (55-78, 1967-68); UNC Most Points- 109 (109-68, 1997-98)

UNC Bests vs. UCLA

Points: 31 by Brad Daugherty, 11/24/85 3FG: 4 by Ranzino Smith, 1/4/88; by Marcus Paige, 11/27/14 in The Bahamas; by Coby

White, 11/23/18 at Las Vegas

Rebounds: 13 by Brendan Haywood, 12/23/2000

Assists: 13 by Kenny Smith, 11/24/85

Blocked Shots: 3 by Scott Williams, 12/19/88; by Brendan Haywood, 1/15/2000

Steals: 5 by Ronald Curry, 12/23/2000

Most UCLA Points: 34 by Lew Alcindor, 3/23/68^

UNIVERSITY	OF TH	E SOUTI	H (UNC	1-0)		
Date	W-L	NC	US	Site	Rank	Coach
2-24-31	W	37	28	home, Indoor Athletic Court	_	JA
				,		
UTAH (UNC						
Date	W–L	NC	UU	Site	Rank	Coach
12-27-56	W	97	76	Raleigh, Reynolds, Dixie Classic	2/-	FM
12-30-65	W	90	85	Raleigh, Reynolds Coliseum		DES
12-29-67	W	86	84	Portland, Mem. Col., Far West Classic	5/7	DES
12-22-70	L	86	105	away, Huntsman Center	20/-	DES
12-28-72	W	73	61	Honolulu, Blaisdell, Rainbow Classic	11/-	DES
12-28-74	W	94	91	Greensboro Coliseum	8/-	DES
3-19-81	W	61	56	away, Huntsman Center NCAAw	6/14	DES
3-13-86	W	84	72	Ogden, Dee Events Center, NCAAw	8/-	DES
3-28-98	L	59	65	San Antonio, Alamodome, Final Four	1/7	BG
VALPARAIS	O (UNC	3-0)				
Date	W–L	NC	VA	Site	Rank	Coach
12-30-07	W	90	58	home, Smith Center	1/-	RW
12-20-08	W	85	63	Chicago, United Center	1/-	RW
11-15-09	W	88	77	home, Smith Center	6/-	RW
VANDERBIL	T (IINC	6-4)				
Date	W–L	NC	VU	Site	Rank	Coach
3-1-24	W	37	20	Atlanta, Municipal Auditorium, SoCon	_	NS
2-27-31	W	23	21	Atlanta, Municipal Auditorium, SoCon		JA
12-14-64	W	84	78	Greensboro Coliseum	-/3	DES
12-11-65	L	72	81	away, Memorial Coliseum	-/4	DES
12-9-67	L	76	89	away, Memorial Coliseum	5/8	DES
12-9-68	W	100	78	Charlotte Coliseum	2/12	DES
12-5-87	L	76	78	away, Memorial Coliseum	1/-	DES
12-7-88	W	89	77	home, Smith Center	8/-	DES
11-20-95	W	71	63	Maui Invitational, Lahaina CC	20/-	DES
11-21-10	L	65	72	San Juan, Puerto Rico Tip-Off	8/-	RW
VERMONT (UNC 4-	0)				
Date	W–L	NC	UV	Site	Rank	Coach
12-8-73	W	103	48	home, Carmichael	5/-	DES
12-19-02	W	80	54	home, Smith Center	23/-	MD
12-21-04	W	93	65	home, Smith Center	4/-	RW
3-16-12	W	77	58	Greensboro Coliseum, NCAAmw	4/-	RW
VILLANOVA	(UNC 1	1-5)				
Date	W-L	NC	VU	Site	Rank	Coach
12-29-55	W	86	63	Raleigh, Reynolds, Dixie Classic	4/-	FM
12-30-60	W	87	67	Raleigh, Reynolds, Dixie Classic	11/-	DES
12-27-68	W	69	61	New York, MSG, ECAC	2/8	DES
3-21-82	W	70	60	Raleigh, Reynolds, NCAAe	1/-	DES
2-13-83	L	53	56	home, Carmichael	1/12	DES
3-24-85	L	44	56	Birmingham, Jefferson CC, NCAAse	7/-	DES
11-25-89	W	78	68	Maui Invitational, Lahaina CC	7/-	DES
3-17-91	W	84	69	Syracuse, Carrier Dome, NCAAe	4/-	DES

1-19-92	W	76	64	home, Smith Center	14/-	DES
12-8-94	W	75	66	home, Smith Center	1/24	DES
11-22-95	L	75	77	Maui Invitational, Lahaina CC	20/3	DES
1-20-96	L	56	76	away, Spectrum	10/7	DES
3-25-05	W	67	66	Syracuse, Carrier Dome, NCAAe	2/19	RW
4-4-09	W	83	69	Detroit, Ford Field, NCAA FF	2/11	RW
3-22-13	W	78	71	Kansas City, Sprint Center, NCAAs	_	RW
4-4-16	L	74	77	Houston, NRG Stadium, NCAA FF	3/6	RW

UNC Bests vs. Villanova

Points: 35 by Lenny Rosenbluth, 12/29/55 in Raleigh

3FG: 5 by Wayne Ellington, 4/4/09 in Detroit[^]; by P.J. Hairston, 3/22/13 in Kansas City, Mo.^

Rebounds: 18 by Doug Moe, 12/30/60 in Raleigh Assists: 10 by Jimmy Black, 3/21/82 in Raleigh^ Blocked Shots: 5 by Kevin Salvadori, 1/19/92 Steals: 5 by George Lynch, 1/19/92

Most Villanova Points vs. UNC: 28 by Randy Foye, 3/25/05 in Syracuse, N.Y.^

VIRGINIA	(UNC 131	l-60)				
Date	W-L	NC	VA	Site	Rank	Coach
2-24-11	L	15	18	home, Bynum Gym	_	NC
3-1-11	L	16	24	away, Fayerweather Gymnasium	_	NC
2-10-13	L	19	30	Raleigh Auditorium	_	NC
2-9-14	L	27	67	Raleigh Auditorium	_	NC
3-4-14	L	23	56	away, Fayerweather Gymnasium	_	NC
2-8-15	L (ot)	29	30	Raleigh, Raleigh Auditorium	_	CD
2-18-15	L	26	43	away, Fayerweather Gymnasium	_	CD
2-7-16	L	24	30	Richmond	_	CD
2-24-17	W	35	24	Lynchburg	_	HP
2-19-18	L	35	45	Lynchburg	_	HP
2-15-19	L	29	40	away, Fayerweather Gymnasium	_	none
2-27-19	L	21	31	Richmond	_	none
2-7-20	L	25	40	away, Fayerweather Gymnasium	_	FB
2-27-20		31	37	Raleigh Auditorium	_	FB
2-1-21	W	28	26	away, Fayerweather Gymnasium	_	FB
2-26-21		43	12	home, Bynum Gym	_	FB
2-20-22	,	29	31	away, Fayerweather Gymnasium	_	none
2-24-23		39	16	home, Bynum Gym	_	none
2-9-24	W	33	20	away, Fayerweather Gymnasium	_	NS
2-21-25		26	15	home, Indoor Athletic Court	_	MM
2-4-26	W	47	16	away, Memorial Gymnasium	_	HS
2-27-26	W	25	23 13	Atlanta, Municipal Auditorium, SoCon	_	HS
2-4-27 1-23-28		42 37	21	home, Indoor Athletic Court home, Indoor Athletic Court		JA JA
2-6-28	W	26	22	away, Memorial Gymnasium	_	JA
1-29-29		29	20	home, Indoor Athletic Court		JA
2-7-29	W	40	25	away, Memorial Gymnasium		JA
2-7-23	W	40	37	away, Memorial Gymnasium		JA
2-7-31	W	28	24	away, Memorial Gymnasium	_	JA
2-8-32	W (ot)	26	24	away, Memorial Gymnasium	_	GS
1-19-34		44	35	home, Indoor Athletic Court	_	GS
1-29-34	W	24	23	away, Memorial Gymnasium	_	GS
3-1-34	W	27	18	Raleigh, Mem. Auditorium, SoCon	_	GS
1-15-35	W	36	20	home, Indoor Athletic Court	_	GS
1-13-36	W	38	25	home, Indoor Athletic Court	_	WS
1-24-36	L (ot)	30	33	away, Memorial Gymnasium	_	WS
3-5-36	W	39	21	Raleigh, Mem. Auditorium, SoCon	_	WS
1-26-37		33	15	home, Indoor Athletic Court	_	WS
2-5-37	W	45	22	away, Memorial Gymnasium	_	WS
1-12-39		29	37	away, Memorial Gymnasium	_	WS
2-13-39		48	37	home, Woollen Gym	_	WS
2-5-40	L	25	44	Danville City Armory	_	BL
1-2-43	L	45	50	Lynchburg Armory	_	BL
1-5-44	L	36	39	away, Memorial Gymnasium	_	BL
1-13-45 1-11-46		42 44	35 32	Lynchburg Armory	_	BC BC
1-11-46		63	32 38	away, Memorial Gymnasium home, Woollen Gym	_	TS
1-21-47		78	56	home, Woollen Gym		FM
2-8-54	L	69	83	away, Memorial Gymnasium		FM
1-11-55		96	87	home, Woollen Gym	_	FM
2-11-55		73	98	Greensboro, Grimsley HS	_	FM
1-10-56		101	65	home, Woollen Gym	5/-	FM
2-11-56		83	72	away, Memorial Gymnasium	12/-	FM
3-1-56	W	81	77	Raleigh, Reynolds, ACC	8/-	FM
1-12-57		102	90	home, Woollen Gym	2/-	FM
2-11-57		68	59	away, Memorial Gymnasium	1/-	FM
1-9-58	W	82	66	home, Woollen Gym	3/-	FM
2-11-58	W	73	66	away, Memorial Gymnasium	7/-	FM
12-8-58		83	61	home, Woollen Gym	_	FM
2-25-59		68	69	away, Memorial Gymnasium	3/-	FM
1-16-60		78	57	Greensboro Coliseum	16/-	FM
2-25-60		97	58	home, Woollen Gym	_	FM
3-3-60	W	84	63	Raleigh, Reynolds, ACC	16/-	FM
12-6-60	W	81	47	home, Woollen Gym	_	FM

1-14-61	W	92	70	away, Memorial Gymnasium	7/-	FM
12-2-61	W	80	46	home, Woollen Gym	_	DES
1-13-62	W	100	71	Greensboro Coliseum	_	DES
1-19-63	W	86	81	away, Memorial Gymnasium	_	DES
2-20-63	W	85	73	home, Woollen Gym		DES
2-20-03	W	89	76		_	DES
				home, Woollen Gym		
2-24-64	L	64	79	away, Memorial Gymnasium		DES
1-16-65	W	87	80	away, Memorial Gymnasium	_	DES
2-23-65 V		105	101	home, Woollen Gym	_	DES
1-15-66	L	69	70	away, University Hall	_	DES
2-22-66	W	81	79	home, Carmichael	_	DES
1-28-67	W	103	76	home, Carmichael	2/-	DES
2-7-67	W	79	75	away, University Hall	2/-	DES
2-6-68	W	108	64	home, Carmichael	3/-	DES
2-24-68	W	92	74	away, University Hall	3/-	DES
12-17-68	W	94	67	home, Carmichael	2/-	DES
2-4-69	W	99	76	away, University Hall	2/-	DES
12-16-69	W	80	76	away, University Hall	5/-	DES
2-3-70	W	87	72	home, Carmichael	9/-	DES
3-5-70	Ľ	93	95	Charlotte Coliseum, ACC	_	DES
12-15-70	W	80	75	home, Carmichael	_	DES
			74	· ·	13/-	
2-27-71	W	75		away, University Hall		DES
3-12-71	W	78	68	Greensboro Coliseum, ACC	13/-	DES
1-15-72	W	85	79	away, University Hall	3/8	DES
2-26-72	W	91	78	home, Carmichael	5/13	DES
1-25-73	L	78	84	home, Carmichael	3/-	DES
2-24-73	W	76	68	away, University Hall	6/-	DES
1-12-74	W	87	75	away, University Hall	5/-	DES
2-23-74	W	94	61	home, Carmichael	6/-	DES
1-22-75	W	85	70	home, Carmichael	14/-	DES
2-22-75	Ľ	62	65	away, University Hall	13/-	DES
1-10-76	W	85	82	away, University Hall	6/-	DES
	W	73	71	home, Carmichael	3/-	
2-21-76				· ·		DES
3-6-76	L	62	67	Landover, Capital Centre, ACC	4/-	DES
1-8-77	W	91	67	home, Carmichael	5/-	DES
2-20-77	W	66	64	away, University Hall	13/-	DES
3-5-77	W	75	69	Greensboro Coliseum, ACC	6/-	DES
1-7-78	W	76	61	away, University Hall	2/13	DES
2-18-78	W	71	54	home, Carmichael	11/-	DES
1-6-79 V	N (2ot)	86	74	home, Carmichael	3/-	DES
2-17-79	W	66	57	away, University Hall	4/-	DES
1-5-80	Ľ	82	88	away, University Hall	6/13	DES
2-16-80	W	68	51	home, Carmichael	11/-	DES
	Ľ	57	63		16/10	
1-10-81				away, University Hall		
	L (ot)	79	80	home, Carmichael	12/1	DES
3-28-81	W	78	65	Philadelphia Spectrum, NCAA FF	6/5	DES
1-9-82	W	65	60	home, Carmichael	1/2	DES
2-3-82	L	58	74	away, University Hall	2/3	DES
3-7-82	W	47	45	Greensboro Coliseum, ACC	1/3	DES
1-15-83	W	101	95	away, University Hall	11/2	DES
2-10-83	W	64	63	home, Carmichael	1/3	DES
1-18-84	W	69	66	home, Carmichael	1/-	DES
2-9-84	W	85	72	away, University Hall	1/-	DES
1-12-85	W	65	61	away, University Hall	5/-	DES
2-7-85	W	82	73	home, Carmichael	15/-	DES
1-30-86	Ľ	73	86	away, University Hall	1/-	DES
2-26-86	W	85	79	home, Smith Center	3/-	DES
				·		
1-14-87	W	95	80	away, University Hall	3/-	DES
	W (ot)	74	73	home, Smith Center	3/-	DES
	N (2ot)	84	82	Landover, Capital Centre, ACC	2/-	DES
1-16-88	W	87	62	home, Smith Center	2/-	DES
2-14-88	W	64	58	away, University Hall	6/-	DES
1-15-89	L	83	106	away, University Hall	8/-	DES
2-12-89	W	85	67	home, Smith Center	6/-	DES
1-13-90	W	92	70	home, Smith Center	_	DES
2-14-90	L	80	81	away, University Hall	_	DES
3-9-90	L (ot)	85	92	Charlotte Coliseum, ACC	_	DES
1-12-91 V	N (2ot)	89	86	away, University Hall	5/13	DES
2-9-91	W	77	58	home, Smith Center	9/11	DES
3-9-91	W	76	71	Charlotte Coliseum, ACC	7/-	DES
1-25-92	W	77	56	home, Smith Center	10/-	DES
2-19-92	L	73	86	away, University Hall	4/-	DES
	W				3/7	
1-20-93		80	58	home, Smith Center		DES
2-21-93	W	78 74	58	away, University Hall	3/23	DES
3-13-93	W	74	56	Charlotte Coliseum, ACC	1/-	DES
1-19-94	L	77	81	away, University Hall	4/-	DES
2-19-94	W	69	56	home, Smith Center	2/-	DES
3-13-94	W	73	66	Charlotte Coliseum, ACC	4/-	DES
1-18-95	W	79	76	home, Smith Center	3/18	DES
2-19-95	L	71	73	away, University Hall	2/16	DES
1-17-96	W	67	53	away, University Hall	10/-	DES
2-17-96	W	71	66	home, Smith Center	17/-	DES
1-11-97	Ľ	63	75	away, University Hall	13/-	DES
2-8-97	W	81	57	home, Smith Center	20/-	DES
3-7-97	W	78	68	Greensboro Coliseum, ACC	5/-	DES
3-7-97 1-10-98	W	81	73	home, Smith Center	5/- 1/-	BG
1 10-30	**	01	, ,	none, omin oenter	1/-	
						2

2-11-98 1-21-99 2-20-99 1-18-00 2-20-00 1-24-01 2-25-01 1-12-02 2-12-02 1-11-03 2-12-03 1-26-04 2-24-04 1-29-05 2-16-05 1-19-06 3-10-06 1-10-07 2-12-08 1-15-09 2-7-09 1-31-10 1-8-11 2-11-12 2-25-12 1-6-13 2-16-13 1-20-14 2-2-15 3-13-15 2-27-16 3-12-16 2-18-17 2-27-17 1-6-18	W W W L L L L L W W L W W W W W L W W L W W L W W L W W L L L L W L L L L L W L L W L L L L L L L L L L L L W L L W L L L L L W L L L L L W L L L L W L L L L W L L L L L W L L L L W L L L L W L L L L W L L L L W L L L L W L L L L W L L L L W L L L L W L L L W L L L L W L L L L W L L W M L L L L	60 71 67 85 76 88 66 67 63 72 81 110 85 68 99 79 75 83 76 60 62 70 54 52 93 61 64 71 74 61 64 74 64 64 64 64 64 64 64 64 64 64 64 64 64	45 47 66 87 90 81 73 77 77 77 74 61 61 75 56 67 79 57 41 53 61	away, University Hall home, Smith Center away, University Hall away, University Hall home, Smith Center away, University Hall home, Smith Center away, University Hall home, Smith Center away, University Hall away, University Hall home, Smith Center home, Smith Center away, University Hall away, University Hall home, Smith Center away, John Paul Jones Arena away, John Paul Jones Arena home, Smith Center Greensboro Coliseum, ACC away, John Paul Jones Arena Verizon Center, Washington, DC, ACC home, Smith Center away, John Paul Jones Arena	1/- 10/- 14/- 20/ 5/13 2/9 -/7 -/10 12/- 3/- 4/- 24/- 13/- 10/- 1/- 5/- 5/- 3/ 5/19 7/25 12/3 19/3 7/4 10/14 5/23 12/8	BG BG BG BG MD MD MD MD MD RW RW RW RW RW RW RW RW RW RW RW RW RW
2-18-17	W	65	41	home, Smith Center	10/14	RW
3-10-18	L	63	71	Barclays Center, Brooklyn, ACC	12/1	RW
2-11-19	L	61	69	home, Smith Center	8/4	RW
12-8-19	L	47	56	away, John Paul Jones Arena	7/5	RW
2-15-20	Ĺ	62	64	home, Smith Center	_	RW
2-13-21	Ĺ	48	60	away, John Paul Jones Arena	-/9	RW

(individual series highs may be found on pages 130, 132 and 136)

UNC at home— 66-9 (24-6 at Smith Center, 18-2 at Carmichael Auditorium, 14-0 at Woollen Gym, 8-0 at Indoor Athletic Court, 2-1 at Bynum Gymnasium); UNC on the road- 44-37 (4-7 at John Paul Jones Arena, 23-18 at University Hall, 15-6 at Memorial Gymnasium, 2-6 at Fayerweather Gymnasium); UNC at neutral sites- 21-14 (8-1 in Greensboro [8-0 in Greensboro Coliseum, 0-1 at Grimsley High School], 4-4 in Raleigh, 3-2 in Charlotte, 2-2 in Lynchburg, 1-0 in Atlanta, 1-0 in Washington, D.C., 1-1 in Landover, 1-0 in Philadelphia, 0-1 in Brooklyn, 0-1 in Danville, 0-2 in Richmond; Dean Smith vs. Virginia— 66-18; Bill Guthridge vs. Virginia— 4-2; Matt Doherty vs. Virginia— 2-4; Roy Williams vs. Virginia— 16-14; UNC in Overtime— 6-5; UNC Largest Win— 45 (99-54, 2005-06); UNC Largest Loss- 40 (27-67, 1913-14); UNC Most Points- 110 (2004-05)

VIRGINIA I	VIRGINIA MILITARY INSTITUTE (UNC 36-4)											
Date	W–L	NC	VMI	Site	Rank	Coach						
2-28-14	L	29	37	away		NC						
2-17-15	L	24	28	away		CD						
2-12-16	W (ot)	25	23	away		CD						
2-22-17	W	33	22	home, Bynum Gym	_	HP						
2-27-17	L	34	47	away		HP						
2-18-19	W	42	28	away		none						
2-3-21	L	23	38	away		FB						
2-17-22	W	31	26	away		none						
1-30-23	W	26	20	away	_	none						
2-2-24	W	40	25	away	_	NS						
2-5-25	W	31	19	away		MM						
2-10-26	W	39	22	away	_	HS						
2-5-27	W	33	14	away		JA						
2-23-29	W	32	19	home, Indoor Athletic Court	_	JA						
2-6-31	W	42	13	away	_	JA						
2-21-31	W	30	21	home, Indoor Athletic Court	_	JA						
1-27-33	W	36	17	home, Indoor Athletic Court	_	GS						
2-6-33	W	32	29	away, Cormack Field House	_	GS						
1-12-34	W	38	18	away, Cormack Field House	_	GS						
1-17-34	W	37	11	home, Indoor Athletic Court	_	GS						
1-11-35	W	24	19	away, Cormack Field House	_	GS						
2-21-35	W	33	20	home, Indoor Athletic Court	_	GS						
1-23-36	W	43	21	away, Cormack Field House	_	WS						
2-28-36	W (ot)	35	31	home, Indoor Athletic Court	_	WS						
1-11-37	W	56	29	away, Cormack Field House	_	WS						
2-19-37	W	44	32	home, Indoor Athletic Court	_	WS						
1-14-38	W	31	17	away, Cormack Field House	_	WS						
2-15-38	W	48	22	home, Indoor Athletic Court	_	WS						
1-13-39	W	35	28	away, Cormack Field House	_	WS						
2-4-39	W	43	41	home, Woollen Gym	_	WS						

1-19-40	W	53	24	home, Woollen Gym	_	BL
1-11-41	W	56	30	away, Cormack Field House		BL
1-30-42	W	49	28	home, Woollen Gym	_	BL
1-29-43	W	37	35	Lynchburg	_	BL
1-20-44	W	50	22	Lynchburg	_	BL
1-8-53 1-14-53	W W	79 97	62 58	away, Cormack Field House home, Woollen Gym	_	FM FM
12-17-94	W	129	89	home, Smith Center	1/-	DES
2-22-96	W	99	76	home, Smith Center	17/-	DES
12-15-96	W	105	61	away, Cameron Hall	11/-	DES
VIRGINIA TE	CH (UN W-L			Cito	Dank	Casab
Date 2-16-12	W-L	NC 28	VT 37	Site home, Bynum Gym	Rank —	Coach NC
2-10-12	W	29	9	home, Bynum Gym	_	NC
2-8-16	Ĺ	27	44	Roanoke	_	CD
2-13-17	W	31	23	home, Bynum Gym	_	HP
2-28-17	L	22	30	Roanoke	_	HP
2-19-19	L	14	37	away, Fieldhouse	_	none
2-20-19 2-26-25	L W	22 42	28 13	Roanoke Atlanta, Municipal Auditorium, SoCon	_	none MM
2-3-27	W	36	22	home, Indoor Athletic Court		JA
1-31-29	W	33	27	home, Indoor Athletic Court	_	JA
2-5-30	W	30	21	away, War Memorial Gymnasium	_	JA
2-21-30	W	41	23	home, Indoor Athletic Court	_	JA
1-23-31	L	28	31	home, Indoor Athletic Court	_	JA
2-5-31 1-15-32	W W	30 38	24 26	away, War Memorial Gymnasium home, Indoor Athletic Court		JA GS
2-5-32	W	31	20	away, War Memorial Gymnasium	_	GS
1-13-33	W	58	26	home, Indoor Athletic Court	_	GS
2-24-33	W	32	27	Raleigh, Mem. Auditorium, SoCon	_	GS
1-11-34	W	31	14	away, War Memorial Gymnasium	_	GS
1-26-34	W	42	21	home, Indoor Athletic Court	_	GS
1-12-35 1-28-35	W W	29 29	9 13	away, War Memorial Gymnasium home, Indoor Athletic Court	_	GS GS
1-10-36	W	40	21	away, War Memorial Gymnasium		WS
1-28-36	W	34	26	home, Indoor Athletic Court	_	WS
1-12-37	W	38	26	away, War Memorial Gymnasium	_	WS
2-16-37	W	41	25	home, Indoor Athletic Court	_	WS
1-13-38	W	38	32	away, War Memorial Gymnasium	_	WS
1-18-39 1-11-40	L W	35 46	36 25	home, Woollen Gym Winston-Salem, Reynolds Gym		WS BL
1-31-40	W	60	35	home, Woollen Gym	_	BL
1-15-43	W	38	35	away, War Memorial Gymnasium	_	BL
1-22-44	W	42	29	home, Woollen Gym	_	BL
2-25-44	W	39	24	Raleigh, Mem. Auditorium, SoCon	_	BL
1-18-45	W	55	30 28	away, War Memorial Gymnasium	_	BC
1-24-45 1-12-46	W W	60 48	40	home, Woollen Gym away, War Memorial Gymnasium	_	BC BC
2-13-46	W	63	42	home, Woollen Gym	_	BC
2-7-47	W	57	51	home, Woollen Gym	_	TS
1-9-48	W	39	31	away, War Memorial Gymnasium	_	TS
1-26-48	W	68	35	home, Woollen Gym	_	TS
3-4-48 1-8-49	W W	61 56	40 48	Durham, Duke Indoor Stadium, SoCon away, War Memorial Gymnasium	_	TS TS
1-24-49	W	78	59	home, Woollen Gym		TS
12-5-49	L	48	62	away, War Memorial Gymnasium	_	TS
1-27-50	W	66	53	home, Woollen Gym	_	TS
	L (2ot)	88	90	home, Woollen Gym	_	DES
2-12-66 2-25-67	L W	75 110	81 78	home, Carmichael home, Carmichael	<u> </u>	DES DES
12-2-67	W	89	76	home, Carmichael	4/-	DES
2-10-68	W	80	70	away, Cassell Coliseum	3/-	DES
1-11-69	W	99	77	home, Carmichael	2/-	DES
2-25-70	W	98	70	home, Carmichael	19/-	DES
12-11-71 12-9-72	W W	93 96	60 82	home, Carmichael Charlotte Coliseum	3/- 13/-	DES DES
12-3-72	W	83	78	Charlotte Coliseum	4/-	DES
2-17-75	W	87	75	away, Cassell Coliseum	11/-	DES
12-6-75	W	88	75	home, Carmichael	4/-	DES
12-11-76	W	81	77	Roanoke Civic Center	12/-	DES
2-4-78	W (at)	101	88	Charlotte Coliseum	6/-	DES
2-3-79 12-9-92	W (ot) W	92 78	80 62	Charlotte Coliseum Roanoke Civic Center	4/- 5/-	DES DES
1-21-95	W	87	76	Greensboro Coliseum	3/-	DES
12-6-97	W	78	57	Charlotte Coliseum	3/-	BG
12-19-04	W	85	51	away, Cassell Coliseum	5/-	RW
1-10-06	W	64	61	away, Cassell Coliseum	20/-	RW
1-13-07	L L (ot)	88	94 81	away, Cassell Coliseum	1/- 4/-	RW
2-13-07 2-16-08	L (ot) W	80 92	53	home, Smith Center home, Smith Center	4/- 5/-	RW RW
3-15-08	W	68	66	Charlotte Coliseum, ACC	1/-	RW
3-4-09	W	86	78	away, Cassell Coliseum	2/-	RW
3-13-09	W	79	76	Atlanta, Georgia Dome, ACC	1/-	RW
1-10-10	W L	78 70	64 74	home, Smith Center	9/-	RW RW
2-4-10	L	70	/ 4	away, Cassell Coliseum	_	
						2

ı	1-13-11	W	64	61	home, Smith Center	_	RW
l	1-19-12	W	82	68	away, Cassell Coliseum	8/-	RW
l	2-2-13	W (ot)	72	60	home, Smith Center	_	RW
l	3-1-14	W	60	56	away, Cassell Coliseum	19/-	RW
l	1-18-15	W	68	53	home, Smith Center	15/-	RW
l	1-24-16	W	75	70	away, Cassell Coliseum	2/-	RW
l	1-26-17	W	91	72	home, Smith Center	9/-	RW
l	1-22-18	L	69	80	away, Cassell Coliseum	10/-	RW
l	1-21-19	W	103	82	home, Smith Center	11/10	RW (
l	1-22-20	L (2ot)	77	79	away, Cassell Coliseum	_	RW
l	3-10-20	W	78	56	Greensboro Coliseum, ACC	_	RW
l	3-11-21	W	81	73	Greensboro Coliseum, ACC	-/22	RW

(individual series highs may be found on pages 130, 132 and 136)

UNC vs. Virginia Tech in ACC- 17-5; UNC at home- 32-6 (7-1 at Smith Center, 6-1 at Carmichael Auditorium, 8-2 at Woollen Gymnasium, 9-1 at Indoor Athletic Court, 2-1 at Bynum Gymnasium); UNC on the road- 21-6 (8-4 at Cassell Coliseum); UNC at neutral sites- 17-3 (6-0 in Charlotte, 3-0 in Greensboro, 2-0 in Atlanta, 2-0 in Raleigh, 2-3 in Roanoke, 1-0 in Durham, 1-0 in Winston-Salem); Roy Williams vs. Virginia Tech- 17-5; UNC in Overtime- 2-3; UNC Largest Win- 39 (92-53, 2007-08); UNC Largest Loss- 23 (14-37, 1918-19); UNC Most Points- 110 (1966-67)

Value	WAKE FOR	EST (UN	C 163-6	67)			
2-18-11 L 16 38 away, Wake Forest Gymnasium — NC 2-26-12 W 18 15 Raleigh Auditorium — NC 2-15-13 L (ot) 21 22 away, Wake Forest Gymnasium — NC 3-4-13 W 19 15 home, Bynum Gym — NC 2-6-14 W 28 24 home, Bynum Gym — NC 2-14-14 L 30 39 away, Wake Forest Gymnasium — NC 2-14-14 L 30 39 away, Wake Forest Gymnasium — NC 2-2-15 W 32 20 home, Bynum Gym — CD 2-11-15 L 25 30 away, Wake Forest Gymnasium — CD 2-11-15 L 25 30 away, Wake Forest Gymnasium — none 1-19-22 W 42 27 Raleigh Auditorium — CD 1-19-23 W 32 28 home, Bynum Gym — none 1-19-29 W <td< th=""><th></th><th></th><th></th><th></th><th>Site</th><th>Rank</th><th>Coach</th></td<>					Site	Rank	Coach
2-18-11 L 16 38 away, Wake Forest Gymnasium — NC 2-26-12 W 18 15 Raleigh Auditorium — NC 2-15-13 L U 19 15 home, Bynum Gym — NC 3-4-13 W 19 15 home, Bynum Gym — NC 2-6-14 W 28 24 home, Bynum Gym — NC 2-14-14 L 29 32 Raleigh Auditorium — NC 2-24-15 W 32 20 home, Bynum Gym — CD 2-11-15 L 25 30 away, Wake Forest Gymnasium — CD 2-11-15 L 25 30 away, Wake Forest Gymnasium — none 2-11-15 L 25 30 home, Bynum Gym — none 1-19-22 W 42 27 Raleigh Auditorium — CD 1-19-23 W	2-3-11	W	31	28	home. Bynum Gym	_	
2-26-12		L				_	NC
2-15-13					-	_	
3-4-13 W 19 15 home, Bynum Gym — NC 2-6-14 W 28 24 home, Bynum Gym — NC 2-14-14 L 29 32 Raleigh Auditorium — NC 1-16-15 L 23 26 Raleigh Auditorium — CD 2-2-15 W 32 20 home, Bynum Gym — CD 2-11-15 L 25 30 away, Wake Forest Gymnasium — CD 1-15-16 L 22 27 Raleigh Auditorium — CD 2-8-19 W 30 17 home, Bynum Gym — none 1-19-22 W 42 7 away, Wake Forest Gymnasium — none 2-14-22 W 32 28 home, Bynum Gym — none 2-19-23 W 35 26 home, Bynum Gym — none 2-14-22 W 32 28 home, Bynum Gym — none 2-5-23 W 25 28 away,					_	_	
2-6-14 W 28 24 home, Bynum Gym — NC 2-14-14 L 30 39 away, Wake Forest Gymnasium — NC 2-24-14 L 29 32 Raleigh Auditorium — NC 2-16-15 L 23 26 Raleigh Auditorium — CD 2-11-15 L 25 30 away, Wake Forest Gymnasium — CD 2-8-19 W 30 17 home, Bynum Gym — none 2-8-19 W 30 17 home, Bynum Gym — none 2-14-22 W 32 28 home, Bynum Gym — none 2-14-22 W 32 23 away, Wake Forest Gymnasium — none 1-19-23 W 32 23 away, Wake Forest Gymnasium — none 1-19-24 W 33 12 home, Indoor Athletic Court NS 2-2-12-24 W <t< td=""><td></td><td></td><td></td><td></td><td></td><td></td><td></td></t<>							
2-14-14 L 30 39 away, Wake Forest Gymnasium — NC 2-24-14 L 29 32 Raleigh Auditorium — NC 1-16-15 L 23 26 Raleigh Auditorium — CD 2-21-15 W 32 20 home, Bynum Gym — CD 2-11-15-16 L 22 27 Raleigh Auditorium — CD 2-8-19 W 30 17 home, Bynum Gym — none 2-14-22 W 42 2away, Wake Forest Gymnasium — none 2-14-23 W 32 28 home, Bynum Gym — none 2-19-23 W 32 28 home, Indoor Athletic Court — NS 2-12-24 W 32 16 away, Wake Forest Gymnasium — none 2-17-25 W 22 18 away, Wake Forest Gymnasium — MM 2-17-25 W						_	
2-24-14	2-14-14					_	
1-16-15							
2-2-15 W 32 20 home, Bynum Gym — CD 2-11-15 L 25 30 away, Wake Forest Gymnasium — CD 1-15-16 L 22 27 Raleigh Auditorium — CD 2-8-19 W 30 17 home, Bynum Gym — none 1-19-22 W 32 28 home, Bynum Gym — none 1-19-23 W 38 26 home, Bynum Gym — none 1-26-24 W 32 16 away, Wake Forest Gymnasium — none 1-26-24 W 33 12 home, Indoor Athletic Court — NS 1-27-25 W 43 24 home, Indoor Athletic Court — MM 1-20-26 L 28 29 away, Wake Forest Gymnasium — HS 1-21-28 W 32 22 home, Indoor Athletic Court — JA 1-21-28					_	_	
2-11-15 L 25 30 away, Wake Forest Gymnasium — CD 2-8-19 W 30 17 home, Bynum Gym — none 1-19-22 W 44 27 away, Wake Forest Gymnasium — none 2-14-22 W 32 28 home, Bynum Gym — none 1-19-23 W 32 26 home, Bynum Gym — none 1-19-23 W 32 26 home, Bynum Gym — none 2-5-23 W 25 23 away, Wake Forest Gymnasium — none 1-26-24 W 32 16 away, Wake Forest Gymnasium — MM 1-20-25 W 22 18 away, Wake Forest Gymnasium — MM 1-20-26 L 28 29 away, Wake Forest Gymnasium — MM 1-21-27 L 23 30 home, Indoor Athletic Court — JA 1-27							
1-15-16						_	
2-8-19 W 30 17 home, Bynum Gym — none 2-14-22 W 44 27 away, Wake Forest Gymnasium — none 2-19-23 W 38 26 home, Bynum Gym — none 1-19-23 W 38 26 home, Bynum Gym — none 1-26-24 W 32 16 away, Wake Forest Gymnasium — NS 2-21-24 W 33 12 home, Indoor Athletic Court — MM 1-20-26 L 28 29 away, Wake Forest Gymnasium — MM 1-20-26 L 28 29 away, Wake Forest Gymnasium — HS 1-27-27 L 23 30 home, Indoor Athletic Court — JA 1-27-27 L 23 30 home, Indoor Athletic Court — JA 1-21-28 W 38 22 Raleigh Auditorium — JA 1-19					-	_	
1-19-22					•	_	
2-14-22						_	
1-19-23							
2-5-23 W 25 23 away, Wake Forest Gymnasium — none 1-26-24 W 32 16 away, Wake Forest Gymnasium — NS 2-21-24 W 33 12 home, Indoor Athletic Court — NS 1-22-25 W 22 18 away, Wake Forest Gymnasium — MM 1-20-26 L 28 29 away, Wake Forest Gymnasium — MM 1-20-26 L 28 29 home, Indoor Athletic Court — HS 1-27-27 L 23 30 home, Indoor Athletic Court — JA 2-15-27 W 32 26 Raleigh Auditorium — JA 1-21-28 W 38 22 Raleigh Auditorium — JA 1-21-28 W 38 22 Raleigh Auditorium — JA 1-21-29 W 41 1 home, Indoor Athletic Court — JA 1-21-30 W 37 15 home, Indoor Athletic Court — JA 1-22-31 <td></td> <td></td> <td></td> <td></td> <td></td> <td>_</td> <td></td>						_	
1-26-24 W 32 16 away, Wake Forest Gymnasium NS 1-22-12-4 W 33 12 home, Indoor Athletic Court NS 1-22-25 W 22 18 away, Wake Forest Gymnasium MM 1-20-26 L 28 29 away, Wake Forest Gymnasium HS 2-16-26 W 32 22 home, Indoor Athletic Court HS 1-127-27 L 23 30 home, Indoor Athletic Court JA 2-15-28 W 32 26 Raleigh Auditorium JA 1-21-28 W 38 22 Raleigh Auditorium JA 1-19-29 W 42 19 Raleigh Auditorium JA 1-19-29 W 42 19 Raleigh Auditorium JA 1-20-31 W 30 13 home, Indoor Athletic Court JA 1-20-31 W 30 13 home, Indoor Athletic Court JA 1-21-33 W						_	
2-21-24 W 33 12						_	
1-22-25					-	_	
2-17-25						_	
1-20-26						_	
2-16-26						_	
1-27-27					-		
2-15-27						_	
1-21-28							
2-20-28 W 29 16 home, Indoor Athletic Court — JA 1-19-29 W 42 19 Raleigh Auditorium — JA 2-11-29 W 34 11 home, Indoor Athletic Court — JA 1-25-30 W 49 18 Raleigh Auditorium — JA 2-18-30 W 37 15 home, Indoor Athletic Court — JA 1-20-31 W 30 13 home, Indoor Athletic Court — JA 2-19-31 W 45 25 Raleigh Auditorium — JA 1-12-2-32 W 34 24 Raleigh, Thompson Gym — GS 2-3-32 W 34 24 Raleigh, Thompson Gym — GS 1-14-33 W 36 33 home, Indoor Athletic Court — GS 1-21-33 W 38 26 Raleigh Memorial Auditorium — GS 1-16-34 W 41 24 Raleigh Memorial Auditorium — GS 1-8-35 <						_	
1-19-29						_	
2-11-29 W 34 11 home, Indoor Athletic Court — JA 1-25-30 W 49 18 Raleigh Auditorium — JA 2-18-30 W 37 15 home, Indoor Athletic Court — JA 1-20-31 W 30 13 home, Indoor Athletic Court — JA 1-20-31 W 45 25 Raleigh Auditorium — JA 1-22-32 W 32 17 home, Indoor Athletic Court — GS 2-3-32 W 34 24 Raleigh, Thompson Gym — GS 1-14-33 W 36 33 home, Indoor Athletic Court — GS 1-21-33 W 38 26 Raleigh Memorial Auditorium — GS 1-3-34 W 41 21 home, Indoor Athletic Court — GS 1-16-34 W 41 21 home, Indoor Athletic Court — GS 1-8-35 W 31 11 home, Indoor Athletic Court — GS 1-8-35 W 31 11 home, Indoor Athletic Court — GS 1-7-36 W 26 19 home, Indoor Athletic Court — WS 1-7-37 L 23 24 home, Indoor Athletic Court — WS 1-11-38 W 31 30 away, Gore Gymnasium — WS 1-11-38 W 31 26 home, Indoor Athletic Court — WS 1-11-38 W 31 26 home, Indoor Athletic Court — WS 1-18-38 L 34 44 away, Gore Gymnasium — WS 1-18-38 L 34 44 away, Gore Gymnasium — WS 1-18-38 L 34 44 away, Gore Gymnasium — WS 1-11-39 L 37 57 home, Woollen Gym — WS 1-31-39 W 56 54 away, Gore Gymnasium — WS 1-31-40 W 43 35 Raleigh, Mem. Auditorium, SoCon — BL 1-30-40 L 36 42 away, Gore Gymnasium — BL 1-3-42 W 51 30 home, Woollen Gym — BL 1-3-42 W 51 30 home, Woollen Gym — BL 1-3-42 W 51 30 home, Woollen Gym — BL 1-3-43 W 49 37 home, Woollen Gym — BL 1-3-44 W 43 40 away, Gore Gymnasium — BL 1-3-45 W 65 29 home, Woollen Gym — BL 1-3-45 W 65 29 home, Woollen Gym — BL							
1-25-30 W 49 18 Raleigh Auditorium — JA 2-18-30 W 37 15 home, Indoor Athletic Court — JA 1-20-31 W 30 13 home, Indoor Athletic Court — JA 2-19-31 W 45 25 Raleigh Auditorium — JA 1-12-232 W 32 17 home, Indoor Athletic Court — GS 2-3-32 W 34 24 Raleigh, Thompson Gym — GS 1-14-33 W 36 33 home, Indoor Athletic Court — GS 1-21-33 W 38 26 Raleigh Memorial Auditorium — GS 1-16-34 W 41 21 home, Indoor Athletic Court — GS 1-8-35 W 31 11 home, Indoor Athletic Court — GS 1-8-35 W 32 21 Raleigh Memorial Auditorium — GS 1-7-36 W 26 19 home, Indoor Athletic Court — WS 1-7-37 <td></td> <td></td> <td></td> <td></td> <td></td> <td>_</td> <td></td>						_	
2-18-30 W 37 15 home, Indoor Athletic Court — JA 1-20-31 W 30 13 home, Indoor Athletic Court — JA 2-19-31 W 45 25 Raleigh Auditorium — JA 1-22-32 W 32 17 home, Indoor Athletic Court — GS 2-3-32 W 34 24 Raleigh, Thompson Gym — GS 1-14-33 W 36 33 home, Indoor Athletic Court — GS 1-21-33 W 38 26 Raleigh Memorial Auditorium — GS 1-16-34 W 41 21 home, Indoor Athletic Court — GS 1-6-34 W 41 24 Raleigh Memorial Auditorium — GS 1-8-35 W 31 11 home, Indoor Athletic Court — GS 1-8-35 W 32 21 Raleigh Memorial Auditorium — WS 1-7-36 W 26 19 home, Indoor Athletic Court — WS 1-7					•		
1-20-31 W 30 13 home, Indoor Athletic Court — JA 2-19-31 W 45 25 Raleigh Auditorium — JA 1-22-32 W 32 17 home, Indoor Athletic Court — GS 2-3-32 W 34 24 Raleigh, Thompson Gym — GS 1-14-33 W 36 33 home, Indoor Athletic Court — GS 1-21-33 W 38 26 Raleigh Memorial Auditorium — GS 1-16-34 W 41 21 home, Indoor Athletic Court — GS 2-6-34 W 41 24 Raleigh Memorial Auditorium — GS 1-8-35 W 31 11 home, Indoor Athletic Court — GS 2-2-35 W 26 19 home, Indoor Athletic Court — WS 1-7-37 L 23 24 home, Indoor Athletic Court — WS <tr< td=""><td></td><td></td><td></td><td></td><td></td><td>_</td><td></td></tr<>						_	
2-19-31 W 45 25 Raleigh Auditorium — JA 1-22-32 W 32 17 home, Indoor Athletic Court — GS 2-3-32 W 34 24 Raleigh, Thompson Gym — GS 1-14-33 W 36 33 home, Indoor Athletic Court — GS 1-21-33 W 38 26 Raleigh Memorial Auditorium — GS 1-16-34 W 41 24 Raleigh Memorial Auditorium — GS 2-6-34 W 41 24 Raleigh Memorial Auditorium — GS 1-8-35 W 31 11 home, Indoor Athletic Court — GS 1-7-36 W 26 19 home, Indoor Athletic Court — WS 1-7-37 L 23 24 home, Indoor Athletic Court — WS 1-7-37 L 23 24 home, Indoor Athletic Court — WS 1-17-39 W 31 30 away, Gore Gymnasium — WS 1-11-38 <td></td> <td></td> <td></td> <td></td> <td>,</td> <td>_</td> <td></td>					,	_	
1-22-32 W 32 17 home, Indoor Athletic Court — GS 2-3-32 W 34 24 Raleigh, Thompson Gym — GS 1-14-33 W 36 33 home, Indoor Athletic Court — GS 1-21-33 W 38 26 Raleigh Memorial Auditorium — GS 1-16-34 W 41 24 Raleigh Memorial Auditorium — GS 2-6-34 W 41 24 Raleigh Memorial Auditorium — GS 1-8-35 W 31 11 home, Indoor Athletic Court — GS 2-2-35 W 32 21 Raleigh Memorial Auditorium — GS 1-7-36 W 26 19 home, Indoor Athletic Court — WS 1-7-37 L 23 24 home, Indoor Athletic Court — WS 1-7-37 L 23 24 home, Auditorium, SoCon — WS						_	
2-3-32 W 34 24 Raleigh, Thompson Gym — GS 1-14-33 W 36 33 home, Indoor Athletic Court — GS 1-21-33 W 38 26 Raleigh Memorial Auditorium — GS 1-16-34 W 41 21 home, Indoor Athletic Court — GS 1-8-35 W 31 11 home, Indoor Athletic Court — GS 1-8-35 W 32 21 Raleigh Memorial Auditorium — GS 2-2-35 W 32 21 Raleigh Memorial Auditorium — GS 1-7-36 W 26 19 home, Indoor Athletic Court — WS 2-4-36 W 32 23 away, Gore Gymnasium — WS 1-7-37 L 23 24 home, Indoor Athletic Court — WS 1-1-37 W 31 30 away, Gore Gymnasium — WS 1-1-138 W 31 26 home, Indoor Athletic Court — WS 1-18-38 <td></td> <td></td> <td></td> <td></td> <td>_</td> <td>_</td> <td></td>					_	_	
1-14-33 W 36 33 home, Indoor Athletic Court — GS 1-21-33 W 38 26 Raleigh Memorial Auditorium — GS 1-16-34 W 41 21 home, Indoor Athletic Court — GS 2-6-34 W 41 24 Raleigh Memorial Auditorium — GS 1-8-35 W 31 11 home, Indoor Athletic Court — GS 2-2-35 W 32 21 Raleigh Memorial Auditorium — GS 1-7-36 W 26 19 home, Indoor Athletic Court — WS 2-4-36 W 32 23 away, Gore Gymnasium — WS 1-7-37 L 23 24 home, Indoor Athletic Court — WS 1-12-37 W 31 30 away, Gore Gymnasium — WS 3-5-37 W 37 35 Raleigh, Mem. Auditorium, SoCon — WS 1-18-38 L 34 44 away, Gore Gymnasium — WS 1-17-39		W		24		_	
1-21-33 W 38 26 Raleigh Memorial Auditorium — GS 1-16-34 W 41 21 home, Indoor Athletic Court — GS 2-6-34 W 41 24 Raleigh Memorial Auditorium — GS 1-8-35 W 31 11 home, Indoor Athletic Court — GS 1-7-36 W 26 19 home, Indoor Athletic Court — WS 2-4-36 W 32 23 away, Gore Gymnasium — WS 1-7-37 L 23 24 home, Indoor Athletic Court — WS 1-21-37 W 31 30 away, Gore Gymnasium — WS 3-5-37 W 37 35 Raleigh, Mem. Auditorium, SoCon — WS 1-11-38 W 31 26 home, Indoor Athletic Court — WS 1-18-38 L 34 44 away, Gore Gymnasium — WS		W	36	33		_	
1-16-34 W 41 21 home, Indoor Athletic Court — GS 2-6-34 W 41 24 Raleigh Memorial Auditorium — GS 1-8-35 W 31 11 home, Indoor Athletic Court — GS 2-2-35 W 32 21 Raleigh Memorial Auditorium — GS 1-7-36 W 26 19 home, Indoor Athletic Court — WS 2-4-36 W 32 23 away, Gore Gymnasium — WS 1-7-37 L 23 24 home, Indoor Athletic Court — WS 1-21-37 W 31 30 away, Gore Gymnasium — WS 1-11-38 W 31 26 home, Indoor Athletic Court — WS 1-11-38 W 31 26 home, Indoor Athletic Court — WS 1-11-38 W 31 26 home, Woollen Gym — WS	1-21-33	W	38	26		_	GS
2-6-34 W 41 24 Raleigh Memorial Auditorium — GS 1-8-35 W 31 11 home, Indoor Athletic Court — GS 2-2-35 W 32 21 Raleigh Memorial Auditorium — GS 1-7-36 W 26 19 home, Indoor Athletic Court — WS 2-4-36 W 32 23 away, Gore Gymnasium — WS 1-7-37 L 23 24 home, Indoor Athletic Court — WS 1-21-37 W 31 30 away, Gore Gymnasium — WS 3-5-37 W 31 30 away, Gore Gymnasium — WS 1-11-38 W 31 26 home, Indoor Athletic Court — WS 1-11-38 W 31 26 home, Indoor Athletic Court — WS 1-11-38 W 31 26 home, Woollen Gym — WS 1-17-39 L 37 57 home, Woollen Gym — WS 1-31-39 W	1-16-34	W	41	21	_	_	GS
2-2-35 W 32 21 Raleigh Memorial Auditorium — GS 1-7-36 W 26 19 home, Indoor Athletic Court — WS 2-4-36 W 32 23 away, Gore Gymnasium — WS 1-7-37 L 23 24 home, Indoor Athletic Court — WS 1-21-37 W 31 30 away, Gore Gymnasium — WS 3-5-37 W 37 35 Raleigh, Mem. Auditorium, SoCon — WS 1-11-38 W 31 26 home, Indoor Athletic Court — WS 1-18-38 L 34 44 away, Gore Gymnasium — WS 1-31-39 L 37 57 home, Woollen Gym — WS 1-31-39 W 56 54 away, Gore Gymnasium — WS 1-30-40 L 36 42 away, Gore Gymnasium — BL 3-1-40	2-6-34	W	41	24		_	GS
2-2-35 W 32 21 Raleigh Memorial Auditorium — GS 1-7-36 W 26 19 home, Indoor Athletic Court — WS 2-4-36 W 32 23 away, Gore Gymnasium — WS 1-7-37 L 23 24 home, Indoor Athletic Court — WS 1-21-37 W 31 30 away, Gore Gymnasium — WS 3-5-37 W 37 35 Raleigh, Mem. Auditorium, SoCon — WS 1-11-38 W 31 26 home, Indoor Athletic Court — WS 1-18-38 L 34 44 away, Gore Gymnasium — WS 1-17-39 L 37 57 home, Woollen Gym — WS 1-31-39 W 56 54 away, Gore Gymnasium — WS 1-15-40 W 54 51 home, Woollen Gym — BL 3-1-40	1-8-35	W	31	11	home, Indoor Athletic Court	_	GS
2-4-36 W 32 23 away, Gore Gymnasium — WS 1-7-37 L 23 24 home, Indoor Athletic Court — WS 1-21-37 W 31 30 away, Gore Gymnasium — WS 3-5-37 W 37 35 Raleigh, Mem. Auditorium, SoCon — WS 1-11-38 W 31 26 home, Indoor Athletic Court — WS 1-18-38 L 34 44 away, Gore Gymnasium — WS 1-17-39 L 37 57 home, Woollen Gym — WS 1-31-39 W 56 54 away, Gore Gymnasium — WS 1-15-40 W 54 51 home, Woollen Gym — BL 1-30-40 L 36 42 away, Gore Gymnasium — BL 1-14-41 W 61 45 home, Woollen Gym — BL 1-28-41 W <td>2-2-35</td> <td>W</td> <td>32</td> <td>21</td> <td>Raleigh Memorial Auditorium</td> <td>_</td> <td>GS</td>	2-2-35	W	32	21	Raleigh Memorial Auditorium	_	GS
1-7-37 L 23 24 home, Indoor Athletic Court — WS 1-21-37 W 31 30 away, Gore Gymnasium — WS 3-5-37 W 37 35 Raleigh, Mem. Auditorium, SoCon — WS 1-11-38 W 31 26 home, Indoor Athletic Court — WS 1-18-38 L 34 44 away, Gore Gymnasium — WS 1-17-39 L 37 57 home, Woollen Gym — WS 1-31-39 W 56 54 away, Gore Gymnasium — WS 1-31-39 W 56 54 away, Gore Gymnasium — BL 1-30-40 W 54 51 home, Woollen Gym — BL 3-1-40 W 43 35 Raleigh, Mem. Auditorium, SoCon — BL 1-28-41 W 43 40 away, Gore Gymnasium — BL 1-27-42	1-7-36	W	26	19	home, Indoor Athletic Court	_	WS
1-21-37 W 31 30 away, Gore Gymnasium — WS 3-5-37 W 37 35 Raleigh, Mem. Auditorium, SoCon — WS 1-11-38 W 31 26 home, Indoor Athletic Court — WS 1-18-38 L 34 44 away, Gore Gymnasium — WS 1-17-39 L 37 57 home, Woollen Gym — WS 1-31-39 W 56 54 away, Gore Gymnasium — WS 1-15-40 W 54 51 home, Woollen Gym — BL 3-1-40 L 36 42 away, Gore Gymnasium — BL 1-14-41 W 61 45 home, Woollen Gym — BL 1-28-41 W 43 40 away, Gore Gymnasium — BL 1-27-42 L 20 36 away, Gore Gymnasium — BL 1-24-42 W	2-4-36	W	32	23	away, Gore Gymnasium	_	WS
3-5-37 W 37 35 Raleigh, Mem. Auditorium, SoCon — WS 1-11-38 W 31 26 home, Indoor Athletic Court — WS 1-18-38 L 34 44 away, Gore Gymnasium — WS 1-17-39 L 37 57 home, Woollen Gym — WS 1-31-39 W 56 54 away, Gore Gymnasium — WS 1-15-40 W 54 51 home, Woollen Gym — BL 1-30-40 L 36 42 away, Gore Gymnasium — BL 3-1-40 W 43 35 Raleigh, Mem. Auditorium, SoCon — BL 1-14-41 W 61 45 home, Woollen Gym — BL 1-28-41 W 43 40 away, Gore Gymnasium — BL 1-27-42 L 20 36 away, Gore Gymnasium — BL 1-27-42	1-7-37	L	23	24	home, Indoor Athletic Court	_	WS
1-11-38 W 31 26 home, Indoor Athletic Court — WS 1-18-38 L 34 44 away, Gore Gymnasium — WS 1-17-39 L 37 57 home, Woollen Gym — WS 1-31-39 W 56 54 away, Gore Gymnasium — WS 1-15-40 W 54 51 home, Woollen Gym — BL 1-30-40 L 36 42 away, Gore Gymnasium — BL 3-1-40 W 43 35 Raleigh, Mem. Auditorium, SoCon — BL 1-14-41 W 61 45 home, Woollen Gym — BL 1-28-41 W 43 40 away, Gore Gymnasium — BL 1-13-42 W 51 30 home, Woollen Gym — BL 1-27-42 L 20 36 away, Gore Gymnasium — BL 3-5-42 L	1-21-37	W	31	30	away, Gore Gymnasium	_	WS
1-18-38 L 34 44 away, Gore Gymnasium — WS 1-17-39 L 37 57 home, Woollen Gym — WS 1-31-39 W 56 54 away, Gore Gymnasium — WS 1-15-40 W 54 51 home, Woollen Gym — BL 1-30-40 L 36 42 away, Gore Gymnasium — BL 3-1-40 W 43 35 Raleigh, Mem. Auditorium, SoCon — BL 1-14-41 W 61 45 home, Woollen Gym — BL 1-28-41 W 43 40 away, Gore Gymnasium — BL 1-13-42 W 51 30 home, Woollen Gym — BL 1-27-42 L 20 36 away, Gore Gymnasium — BL 3-5-42 L 26 32 Raleigh, Mem. Auditorium, SoCon — BL 1-9-43 W	3-5-37	W	37	35	Raleigh, Mem. Auditorium, SoCon		WS
1-17-39 L 37 57 home, Woollen Gym — WS 1-31-39 W 56 54 away, Gore Gymnasium — WS 1-15-40 W 54 51 home, Woollen Gym — BL 1-30-40 L 36 42 away, Gore Gymnasium — BL 3-1-40 W 43 35 Raleigh, Mem. Auditorium, SoCon — BL 1-14-41 W 61 45 home, Woollen Gym — BL 1-28-41 W 43 40 away, Gore Gymnasium — BL 1-13-42 W 51 30 home, Woollen Gym — BL 1-27-42 L 20 36 away, Gore Gymnasium — BL 3-5-42 L 26 32 Raleigh, Mem. Auditorium, SoCon — BL 1-9-43 W 49 37 home, Woollen Gym — BL 1-30-43 W 32 31 Durham, Duke Indoor Stadium — BL 1-3-45	1-11-38	W	31	26	home, Indoor Athletic Court	_	WS
1-31-39 W 56 54 away, Gore Gymnasium — WS 1-15-40 W 54 51 home, Woollen Gym — BL 1-30-40 L 36 42 away, Gore Gymnasium — BL 3-1-40 W 43 35 Raleigh, Mem. Auditorium, SoCon — BL 1-14-41 W 61 45 home, Woollen Gym — BL 1-28-41 W 43 40 away, Gore Gymnasium — BL 1-13-42 W 51 30 home, Woollen Gym — BL 1-27-42 L 20 36 away, Gore Gymnasium — BL 3-5-42 L 26 32 Raleigh, Mem. Auditorium, SoCon — BL 1-9-43 W 49 37 home, Woollen Gym — BL 1-30-45 W 65 29 home, Woollen Gym — BL	1-18-38	L	34	44	away, Gore Gymnasium	_	WS
1-15-40 W 54 51 home, Woollen Gym — BL 1-30-40 L 36 42 away, Gore Gymnasium — BL 3-1-40 W 43 35 Raleigh, Mem. Auditorium, SoCon — BL 1-14-41 W 61 45 home, Woollen Gym — BL 1-28-41 W 43 40 away, Gore Gymnasium — BL 1-13-42 W 51 30 home, Woollen Gym — BL 1-27-42 L 20 36 away, Gore Gymnasium — BL 3-5-42 L 26 32 Raleigh, Mem. Auditorium, SoCon — BL 1-9-43 W 49 37 home, Woollen Gym — BL 1-30-43 W 32 31 Durham, Duke Indoor Stadium — BL 1-3-45 W 65 29 home, Woollen Gym — BC	1-17-39	L	37	57	home, Woollen Gym		WS
1-30-40 L 36 42 away, Gore Gymnasium — BL 3-1-40 W 43 35 Raleigh, Mem. Auditorium, SoCon — BL 1-14-41 W 61 45 home, Woollen Gym — BL 1-28-41 W 43 40 away, Gore Gymnasium — BL 1-13-42 W 51 30 home, Woollen Gym — BL 1-27-42 L 20 36 away, Gore Gymnasium — BL 3-5-42 L 26 32 Raleigh, Mem. Auditorium, SoCon — BL 1-9-43 W 49 37 home, Woollen Gym — BL 1-30-43 W 32 31 Durham, Duke Indoor Stadium — BL 1-3-45 W 65 29 home, Woollen Gym — BC	1-31-39	W	56	54	away, Gore Gymnasium	_	WS
3-1-40 W 43 35 Raleigh, Mem. Auditorium, SoCon — BL 1-14-41 W 61 45 home, Woollen Gym — BL 1-28-41 W 43 40 away, Gore Gymnasium — BL 1-13-42 W 51 30 home, Woollen Gym — BL 1-27-42 L 20 36 away, Gore Gymnasium — BL 3-5-42 L 26 32 Raleigh, Mem. Auditorium, SoCon — BL 1-9-43 W 49 37 home, Woollen Gym — BL 1-30-43 W 32 31 Durham, Duke Indoor Stadium — BL 1-3-45 W 65 29 home, Woollen Gym — BC	1-15-40	W	54	51		_	BL
1-14-41 W 61 45 home, Woollen Gym — BL 1-28-41 W 43 40 away, Gore Gymnasium — BL 1-13-42 W 51 30 home, Woollen Gym — BL 1-27-42 L 20 36 away, Gore Gymnasium — BL 3-5-42 L 26 32 Raleigh, Mem. Auditorium, SoCon — BL 1-9-43 W 49 37 home, Woollen Gym — BL 1-30-43 W 32 31 Durham, Duke Indoor Stadium — BL 1-3-45 W 65 29 home, Woollen Gym — BC	1-30-40	L	36	42	away, Gore Gymnasium	_	BL
1-28-41 W 43 40 away, Gore Gymnasium — BL 1-13-42 W 51 30 home, Woollen Gym — BL 1-27-42 L 20 36 away, Gore Gymnasium — BL 3-5-42 L 26 32 Raleigh, Mem. Auditorium, SoCon — BL 1-9-43 W 49 37 home, Woollen Gym — BL 1-30-43 W 32 31 Durham, Duke Indoor Stadium — BL 1-3-45 W 65 29 home, Woollen Gym — BC	3-1-40	W	43	35	Raleigh, Mem. Auditorium, SoCon		BL
1-13-42 W 51 30 home, Woollen Gym — BL 1-27-42 L 20 36 away, Gore Gymnasium — BL 3-5-42 L 26 32 Raleigh, Mem. Auditorium, SoCon — BL 1-9-43 W 49 37 home, Woollen Gym — BL 1-30-43 W 32 31 Durham, Duke Indoor Stadium — BL 1-3-45 W 65 29 home, Woollen Gym — BC							
1-27-42 L 20 36 away, Gore Gymnasium — BL 3-5-42 L 26 32 Raleigh, Mem. Auditorium, SoCon — BL 1-9-43 W 49 37 home, Woollen Gym — BL 1-30-43 W 32 31 Durham, Duke Indoor Stadium — BL 1-3-45 W 65 29 home, Woollen Gym — BC	1-28-41					_	
3-5-42 L 26 32 Raleigh, Mem. Auditorium, SoCon — BL 1-9-43 W 49 37 home, Woollen Gym — BL 1-30-43 W 32 31 Durham, Duke Indoor Stadium — BL 1-3-45 W 65 29 home, Woollen Gym — BC	1-13-42	W	51	30	home, Woollen Gym	_	BL
1-9-43 W 49 37 home, Woollen Gym — BL 1-30-43 W 32 31 Durham, Duke Indoor Stadium — BL 1-3-45 W 65 29 home, Woollen Gym — BC	1-27-42	L	20	36	away, Gore Gymnasium	_	BL
1-30-43 W 32 31 Durham, Duke Indoor Stadium — BL 1-3-45 W 65 29 home, Woollen Gym — BC							
1-30-43 W 32 31 Durham, Duke Indoor Stadium — BL 1-3-45 W 65 29 home, Woollen Gym — BC	1-9-43	W	49	37	home, Woollen Gym		BL
			32		Durham, Duke Indoor Stadium	_	
1-22-45 W 65 40 away, Gore Gymnasium — BC						_	
	1-22-45	W	65	40	away, Gore Gymnasium	_	BC

1-28-46	W	70	47	away, Gore Gymnasium	_	BC	1-25-79	W	76	69	home, Carmichael	2/-	DES
2-2-46	W	61	32	home, Woollen Gym	_	BC	1-9-80	W	72	68	home, Carmichael	15/-	DES
3-1-46	L	29	31	Raleigh, Mem. Auditorium, SoCon	_	BC	1-23-80	W	73	61	away, Memorial Coliseum	13/-	DES
1-30-47	W	70	49	home, Woollen Gym	_	TS	2-28-80	W	75	62	Greensboro Coliseum, ACC	10/-	
2-20-47	W	54	46	away, Gore Gymnasium		TS	12-6-80	Ľ	71	82	Greensboro Coliseum, Big Four	10/-	
	W	56	35		_	TS		W	74	60		17/3	
1-12-48				home, Woollen Gym			1-22-81				away, Memorial Coliseum		
2-16-48	L	47	53	away, Gore Gymnasium	_	TS	2-11-81	L	68	84	home, Carmichael	10/7	
1-12-49	W	55	50	away, Gore Gymnasium	_	TS	3-6-81	W	58	57	Landover, Capital Centre, ACC	12/11	
2-15-49	W	69	54	home, Woollen Gym	_	TS	1-21-82	L	48	55	home, Carmichael	1/-	DES
1-16-50	W	54	50	away, Gore Gymnasium	_	TS	2-17-82	W	69	51	away, Greensboro Coliseum	2/14	DES
2-7-50	L	54	57	home, Woollen Gym	_	TS	1-27-83	W	80	78	away, Greensboro Coliseum	3/19	DES
1-11-51	W	65	56	away, Gore Gymnasium	_	TS	2-24-83	W	100	85	home, Carmichael	11/-	DES
1-30-51	W	82	70	home, Woollen Gym	_	TS	1-14-84	W	70	62	away, Greensboro Coliseum	1/12	
1-10-52	L	53	55	away, Gore Gymnasium	_	TS	1-25-84	W	100	63	home, Carmichael	1/17	
1-29-52	Ĺ	46	55	home, Woollen Gym	_	TS	12-15-84		79	73	away, Greensboro Coliseum	13/-	DES
1-20-53	W	72	68	home, Woollen Gym		FM	2-20-85	W	69	59	home, Carmichael	13/-	DES
2-17-53	L	63	89	away, Gore Gymnasium	_	FM	3-8-85	W (ot)	72	61	Atlanta, Omni, ACC	6/-	DES
1-9-54	W	66	65	away, Gore Gymnasium	_	FM	1-11-86	W	89	65	away, Greensboro Coliseum	1/-	DES
2-11-54	L	62	76	home, Woollen Gym	_	FM	2-8-86	W	91	62	home, Smith Center	1/-	DES
1-8-55	W	95	78	home, Woollen Gym	_	FM	1-22-87	W	79	53	away, Greensboro Coliseum	2/-	DES
2-16-55	W	83	79	away, Gore Gymnasium	_	FM	2-11-87	W	94	85	home, Smith Center	3/-	DES
3-3-55	L	82	95	Raleigh, Reynolds, ACC	_	FM	1-28-88	L	80	83	away, Greensboro Coliseum	3/-	DES
1-7-56	L	71	76	away, Gore Gymnasium	5/-	FM	2-17-88	W	80	62	home, Smith Center	5/-	DES
2-15-56	W	77	73	home, Woollen Gym	10/-	FM	3-11-88	W	83	62	Greensboro Coliseum, ACC	9/-	DES
3-2-56	Ľ	56	77	Raleigh, Reynolds, ACC	8/20		1-25-89	W	88	74	away, Greensboro Coliseum	7/-	DES
12-29-56	W	63	55	Raleigh, Reynolds, Dixie Classic	2/-	FM	2-16-89	W	99	76	home, Smith Center	8/-	DES
2-13-57	W	72	69	home, Woollen Gym	1/11		1-22-90	W	73	61	home. Smith Center	_	DES
			64				1		72		away, Lawrence Joel Coliseum		DES
2-26-57	W	69		away, Memorial Coliseum	1/13		2-11-90	W		67	3.		
3-8-57	W	61	59	Raleigh, Reynolds, ACC	1/20		1-23-91	W	91	81	away, Lawrence Joel Coliseum	7/-	DES
1-4-58	W	71	45	home, Woollen Gym	4/-	FM	2-13-91	W	85	70	home, Smith Center	8/-	DES
2-13-58	W	60	57	away, Memorial Coliseum	11/-	FM	1-16-92	W	90	79	away, Lawrence Joel Coliseum	14/-	DES
1-8-59	W	44	34	home, Woollen Gym	3/-	FM	2-8-92	W	80	78	home, Smith Center	9/-	DES
2-12-59	W	75	66	away, Memorial Coliseum	2/-	FM	3-13-92	W	80	65	Charlotte Coliseum, ACC	20/-	DES
12-30-59	L	50	53	Raleigh, Reynolds, Dixie Classic	-/19	FM	1-30-93	L	62	88	away, Lawrence Joel Coliseum	3/-	DES
1-9-60	W	62	59	away, Greensboro Coliseum	19/8	FM	3-3-93	W	83	65	home, Smith Center	1/14	DES
2-11-60	L	69	80	home, Woollen Gym	13/-	FM	1-30-94	W	85	61	home, Smith Center	4/-	DES
1-10-61	W	83	74	home, Woollen Gym	6/-	FM	3-2-94	Ë	61	68	away, Lawrence Joel Coliseum	5/-	DES
2-11-61	W	93	78	away, Memorial Coliseum	6/-	FM	3-12-94	W (ot)	86	84	Charlotte Coliseum, ACC	3/- 4/-	DES
				•									
1-10-62	L	72	91	away, Memorial Coliseum	_	DES	1-28-95	W	62	61	away, Lawrence Joel Coliseum	3/16	
2-10-62	L	80	87	home, Woollen Gym		DES	2-28-95	L	70	79	home, Smith Center	2/9	DES
1-9-63	L	71	80	away, Memorial Coliseum	10/-	DES	3-12-95	L (ot)	80	82	Greensboro Coliseum, ACC	4/7	DES
2-9-63	L	71	72	home, Woollen Gym	_	DES	1-27-96	W	65	59	home, Smith Center	11/9	DES
3-1-63	L	55	56	Raleigh, Reynolds, ACC	_	DES	2-27-96	L	60	84	away, Lawrence Joel Coliseum	19/13	B DES
1-9-64	L	71	80	away, Memorial Coliseum	_	DES	1-4-97	L	57	81	away, Lawrence Joel Coliseum	11/2	DES
2-8-64	W	81	73	home, Woollen Gym	_	DES	2-19-97	W	74	60	home, Smith Center	12/4	
1-6-65	Ľ	85	107	away, Memorial Coliseum	_	DES	3-8-97	W	86	73	Greensboro Coliseum, ACC	5/8	DES
2-9-65	W	107	91	home, Woollen Gym	_	DES	1-31-98	W	79	73	away, Lawrence Joel Coliseum	2/-	BG
3-4-65							1						
	L	76	92	Raleigh, Reynolds, ACC	_	DES	2-24-98	W	72	53	home, Smith Center	3/-	BG
1-5-66	W	99	83	away, Memorial Coliseum	_	DES	1-23-99	W	52	40	away, Lawrence Joel Coliseum	10/-	
2-3-66	W	115	87	home, Carmichael	_	DES	2-23-99	W (ot)	68	65	home, Smith Center	14/-	BG
1-4-67	W	76	74	away, Memorial Coliseum	3/-	DES	1-12-00	L	57	66	away, Lawrence Joel Coliseum	13/-	BG
2-9-67	W	75	73	home, Carmichael	2/-	DES	2-12-00	W	87	64	home, Smith Center		BG
3-10-67	W	89	79	Greensboro Coliseum, ACC	4/-	DES	3-10-00	L	52	58	Charlotte Coliseum, ACC	_	BG
1-3-68	W	74	62	home, Carmichael	3/-	DES	1-6-01	W	70	69	home, Smith Center	13/4	MD
2-8-68	W	80	60	away, Memorial Coliseum	3/-	DES	2-6-01	W	80	74	away, Lawrence Joel Coliseum	1/19	
3-7-68	W	83	70	Charlotte Coliseum, ACC	5/-	DES	1-5-02	L	62	84	home, Smith Center	-/23	MD
1-18-69	W	94	89	away, Memorial Coliseum	2/-	DES	2-6-02	Ĺ	66	90	away, Lawrence Joel Coliseum	-/19	MD
2-6-69	W	84	76	home, Carmichael	2/-	DES	2-2-03	Ĺ	75	79	home, Smith Center	-/17	MD
3-7-69	W	80	72	Charlotte Coliseum, ACC	4/-	DES	3-5-03	Ĺ	60	75	away, Lawrence Joel Coliseum	-/9	MD
		90	91	home, Carmichael	7/-		1		114	119			
1-17-70	L			,		DES	12-20-03				home, Smith Center	4/14 17/16	
2-5-70	L	85	88	away, Memorial Coliseum	7/-	DES	2-7-04	W	79	73	away, Lawrence Joel Coliseum		
1-16-71	L	84	96	away, Memorial Coliseum	15/-	DES	1-15-05	L	82	95	away, Lawrence Joel Coliseum	3/4	RW
2-4-71	W	93	75	home, Carmichael	16/-	DES	2-19-06	W	83	72	away, Lawrence Joel Coliseum	23/-	RW
12-17-71	W	99	76	Greensboro Coliseum, Big Four	4/-	DES	1-24-07	W	88	60	away, Lawrence Joel Coliseum	5/-	RW
1-19-72	W	92	77	home, Carmichael	3/-	DES	2-10-07	W	104	67	home, Smith Center	5/-	RW
2-3-72	W	71	59	away, Greensboro Coliseum	4/-	DES	2-24-08	W	89	73	home, Smith Center	3/-	RW
1-17-73	W	99	80	away, Greensboro Coliseum	4/-	DES	1-11-09	L	89	92	away, Lawrence Joel Coliseum	3/4	RW
1-31-73	W	69	51	home, Carmichael	8/-	DES	1-20-10	L	69	82	home, Smith Center	12/-	RW
3-8-73	L (ot)	52	54	Greensboro Coliseum, ACC	8/-	DES	2-27-10	W	77	68	away, Lawrence Joel Coliseum	_	RW
1-16-74	W	95	78	home, Carmichael	5/-	DES	2-15-11	W	78	64	home, Smith Center	19/-	RW
1-30-74	W	77	67	away, Memorial Coliseum	4/-	DES	1-31-12	W	68	53	away, Lawrence Joel Coliseum	5/-	RW
3-7-74	W	76	62	Greensboro Coliseum, ACC	6/-	DES	2-5-13	W	87	62	home, Smith Center	_	RW
1-15-75	W	80	78	away, Memorial Coliseum	14/-	DES	1-5-14	L	67	73	away, Lawrence Joel Coliseum	19/-	RW
1-29-75	W \// (a+)	101	91	home, Carmichael	10/-	DES	2-22-14	W	105	72	home, Smith Center	15/	RW
	W (ot)	101	100	Greensboro Coliseum, ACC	12/-	DES	1-21-15	W	87	71	away, Lawrence Joel Coliseum	15/-	RW
1-2-76	L	83	95	Greensboro Coliseum, Big Four	3/-	DES	1-20-16	W	83	68	home, Smith Center	2/-	RW
1-14-76	W	99	74	home, Carmichael	7/5	DES	1-11-17	W	93	87	away, Lawrence Joel Coliseum	11/-	RW
	W (ot)	88	85	away, Memorial Coliseum	4/-	DES	12-30-17	7 W	73	69	home, Smith Center	13/-	RW
11-27-76	L (ot)	96	97	Greensboro Coliseum, Big Four	3/-	DES	2-16-19	W	95	57	away, Lawrence Joel Coliseum	8/-	RW
1-13-77	W	77	75	away, Memorial Coliseum	5/7	DES	2-11-20	L	57	74	away, Lawrence Joel Coliseum	_	RW
1-26-77	L	66	67	home, Carmichael	4/10	DES	3-3-20	W	93	83	home, Smith Center	_	RW
1-15-78	W	71	69	home, Carmichael	2/-	DES	1-20-21	W	80	73	home, Smith Center	_	RW
1-26-78	Ľ	62	71	away, Memorial Coliseum	3/-	DES				-	,		
3-2-78	Ĺ	77	82	Greensboro Coliseum, ACC	10/-	DES							
12-1-78	W	73	55	Greensboro Coliseum, Big Four	14/-	DES							
1-10-79	Ľ	56	59	away, Memorial Coliseum	3/-	DES							
1 10 / 3	_	50	55	anaj, memoriai conscuiii	J1 ·		200						
							299						

(individual series highs vs. Wake Forest may be found on pages 130, 132 and 136)

UNC at home— 79-18 (24-5 at Smith Center, 16-4 at Carmichael Auditorium, 19-7 at Woollen Gym, 13-2 at the Indoor Athletic Court, 7-0 at Bynum Gym); UNC on the road—55-32 (15-11 at Lawrence Joel Veterans Memorial Coliseum, 10-1 in ACC away games at the Greensboro Coliseum, 14-8 at Memorial Coliseum, 12-7 at Gore Gym, 4-5 at Wake Forest Gymnasium); UNC at neutral sites—29-17 (11-5 at Raleigh Auditorium, 1-0 at Duke, 1-0 at Thompson Gym in Raleigh, 2-5 at Reynolds Coliseum, 8-6 in ACC Tournament and Big Four games at the Greensboro Coliseum, 4-1 at the Charlotte Coliseums, 1-0 at the Capital Center in Landover, Md., and 1-0 at the Omni in Atlanta); Dean Smith vs. Wake Forest—66-28; Bill Guthridge vs. Wake Forest—5-2; Matt Doherty vs. Wake Forest—2-4; Roy Williams vs. Wake Forest—17-6; UNC in Overtime—4-4; UNC Largest Win—38 (95-57, 2018-19); UNC Largest Loss—26 (63-89, 1952-53; 62-88, 1992-93); UNC Most Points—115 (1965-66)

(95-57, 20 Most Points				Loss- 26 (63-89, 1952-53; 62-88, .	1992-9	93); UNC
			/			
WASHINGTO	JN (UNU W-L	NC	LIVA	Cito	Donk	Casah
Date 12-29-72	W	89	UW 72	Site	Rank 11/-	Coach DES
3-20-11	W	86	83	Honolulu, Blaisdell, Rainbow Classic Charlotte Coliseum, NCAAe	7/23	RW
3-24-19	W	81	59	Columbus, Nationwide Arena, NCAAmw	3/-	RW
WAGUINGTO		F (UNO	04.44	,		
WASHINGTO				Cita	Dank	0
Date 2-16-15	W–L L	NC 22	W&L 29	Site	Rank	Coach CD
2-10-15	L	18	25	away, Field Club House away, Doremus Memorial Gymnasium	_	CD
2-11-10	Ĺ	23	40	away, Doremus Memorial Gymnasium		HP
2-17-19	W	31	27	away, Doremus Memorial Gymnasium		HP
2-2-21	W	29	25	away, Doremus Memorial Gymnasium		FB
2-18-22	Ë	25	38	away, Doremus Memorial Gymnasium		none
3-1-22	Ĺ	36	39	Raleigh Auditorium	_	none
1-31-23	W	24	21	away, Doremus Memorial Gymnasium		none
2-8-24	W	19	16	away, Doremus Memorial Gymnasium		NS
2-27-24	W	26	17	home, Indoor Athletic Court	_	NS
2-6-25	W	31	15	away, Doremus Memorial Gymnasium		MM
2-25-25	L	22	29	home, Indoor Athletic Court	_	MM
2-11-26	W	43	26	away, Doremus Memorial Gymnasium	_	HS
1-16-30	L	17	27	home, Indoor Athletic Court	_	JA
2-6-30	L	24	39	away, Doremus Memorial Gymnasium		JA
2-9-31	L	31	39	away, Doremus Memorial Gymnasium		JA
2-20-32	W	27	18	home, Indoor Athletic Court	_	GS
2-7-33	W	34	23	away, Doremus Memorial Gymnasium		GS
1-13-34	W	34	24	away, Doremus Memorial Gymnasium		GS
1-10-35	W	36	34	away, Doremus Memorial Gymnasium		GS
3-2-35	W	35	27	Raleigh, Mem. Auditorium, SoCon	_	GA
1-11-36	L	25	28	away, Doremus Memorial Gymnasium	_	WS
3-7-36	W	50	45	Raleigh, Mem. Auditorium, SoCon	_	WS
2-20-37	L	19	29	Lynchburg	_	WS
3-6-37	L	33	44	Raleigh, Mem. Auditorium, SoCon	_	WS
1-15-38	W	34	31	away, Doremus Memorial Gymnasium	_	WS
2-17-38	W	42	39	home, Indoor Athletic Court		WS
3-3-38	L	33	48	Raleigh, Mem. Auditorium, SoCon	_	WS
1-14-39	W	46	39	Lynchburg, City Armory	_	WS
1-10-41	W	43	39	away, Doremus Memorial Gymnasium	_	BL
2-17-41	W	65	32	home, Woollen Gym	_	BL
2-13-42	W	62	26	home, Woollen Gym	_	BL
1-16-43	L W	28 60	35 36	away, Doremus Memorial Gymnasium		BL TS
1-10-48 1-15-49	W	69	52	Lynchburg City Armony	_	TS
1-15-49	W	67	52 48	Lynchburg City Armory home, Woollen Gym	_	FM
1-9-53	W	97	75			FM
2-2-54	W	69	60	away, Doremus Memorial Gymnasium Lynchburg City Armory		FM
WASHINGTO				Cita	Danii.	0-4-1
Date 3-27-08	W-L W	NC 68	WS 47	Site	Rank 1/21	Coach RW
3-27-08	VV	00	47	Charlotte Coliseum, NCAAe	1/21	FC VV
WEBER STA	TE (UNC	<u>: 1-1</u>)				
Date	W–L	NC	WSC	Site	Rank	Coach
12-30-76	W	75	54	Portland, Mem. Col., Far West Classic	9/-	DES
3-11-99	L	74	76	Seattle, Key Arena, NCAAw	13/-	BG
WESTERN C	ΔΡΩΙ ΙΝ	Δ (IINC	2-0)			
Date	W-L	NC	WCU	Site	Rank	Coach
1-30-57	W	77	59	away, Reid Gymnasium	1/-	FM
12-6-17	W	104	61	home, Smith Center	11/-	RW
WESTERN	ENTUC	/V (11814	1.0\			
WESTERN K Date	W-L	NC NC	WKU	Site	Rank	Coach
11-17-93	W-L W	101	WKU 87	home, Smith Center, preNIT	капк 1/-	DES
			٥,	, c contol, profitt		2 _ 0
WEST VIRGI						
Date	W–L	NC	WVU	Site	Rank	Coach
12-28-49	L	50	58	Raleigh, Reynolds, Dixie Classic	_	TS
1-15-51	L	49	62	home, Woollen Gym	/10	TS
2-6-52 12-21-57	L	65 64	80 75	away, Mountaineer Fieldhouse Lexington, Ky, Memorial Coliseum	-/12 1/8	TS FM
		U4	1.1	EVALUETOR, IVV., IVICIDORAL COUSEUM	1/()	1 171

12-21-57

12-31-65

64

75

Lexington, Ky., Memorial Coliseum

Raleigh, Reynolds

WICHITA ST Date	rate (u) W–L	<u>NC 1-0)</u> NC	WSU	Site	Rank	Coach
12-21-84	W-L	80	wsu 69	Osaka, Japan, Osakajo Hallß	10/-	DES
12-21-04	**	00	03	Osaka, Sapan, Osakajo Hanis	10/-	DLS
WILLIAM &	MARY ((UNC 20)-3)			
Date	W-L	NC	W&M	Site	Rank	Coach
1-12-12	W	35	21	home, Bynum Gym	_	NC
2-16-24	W	54	16	home, Indoor Athletic Court	_	NS
2-1-45	W	80	46	home, Woollen Gym	_	BC
2-14-48	W	63	61	away, Blow Gym	_	TS
1-20-49	W	69	61	home, Woollen Gym		TS
2-13-50	W	52	46	away, Blow Gym	_	TS
3-2-50	L	43	50	Durham, Duke Indoor Stadium, SoCon	_	TS
12-11-53	W	71	61	home, Woollen Gym	_	FM
12-11-54	L	76	79	away, Blow Gym		FM
2-7-56 1-8-57	W	115 71	63	home, Woollen Gym	9/- 2/-	FM FM
1-8-57	W	71 79	61 63	away, Blow Gym	2/- 4/-	FM
	W	79 82	68	home, Woollen Gym	4/-	DES
12-4-65 12-5-70	W	02 101	72	home, Carmichael away, Blow Gym		DES
12-3-70	L	75	72 78	away, Blow Gylli away, William & Mary Hall	2/-	DES
2-14-79	W	85	60	home, Carmichael	4/-	DES
1-29-80	W	71	61	home, Carmichael	13/-	DES
2-18-81	W	81	55	away, William & Mary Hall	13/-	DES
1-4-82	W	64	40	home, Carmichael	1/-	DES
1-2-05	W	105	66	home, Smith Center	4/-	RW
3-16-10	W	80	72	home, Carmichael, NIT		RW
12-21-10	W	85	60	home, Smith Center	_	RW
12-30-14	W	86	64	home, Smith Center	19/-	RW
12 00 1 .	••	00	٠.	nome, emili center	13,	
WINTHROP	(UNC 2	-0)				
Date	W-L	NC	WIN	Site	Rank	Coach
11-10-00	W	66	61	home, Smith Center, NABC	6/-	MD
11-15-06	W	73	66	Charlotte, Bobcats Arena, preNIT	2/-	RW
WISCONSIN		3-2)				
Date	W–L	NC	UC	Site	Rank	Coach
3-27-05	W	88	82	Syracuse, Carrier Dome, NCAAe	2/20	RW
11-30-11	W	60	57	home, Smith Center, ACC/Big Ten	5/9	RW
3-26-15	L	72	79	Los Angeles, STAPLES, NCAAw	15/3	RW
11-23-16	W	71	56	Maui Invitational, Lahaina CC	4/16	RW
3-19-21	L	62	85	West Lafayette, Ind., Mackey Arena	_	RW
				NCAAmw		
WOLLODD (IINC 4 4	2)				
WOFFORD (I	<u>UNU 4-</u> 4 W–L	NC	wc	Site	Rank	Coach
2-2-22	W	54	26	home, Bynum Gym		none
1-14-26	W	41	23	home, Indoor Athletic Court		HS
11-18-15	W	78	58	home, Smith Center	1/-	RW
	* *		79	home. Smith Center		RW
12-20-17	- 1	/ 5	, ,		5/-	
12-20-17 11-6-18	L W	75 78	67		5/- 8/-	
11-6-18	W	78	67 68	away, Richardson Indoor Stadium	8/-	RW
			67 68			
11-6-18	W L	78 64		away, Richardson Indoor Stadium	8/-	RW
11-6-18 12-15-19	W L	78 64		away, Richardson Indoor Stadium	8/-	RW
11-6-18 12-15-19 WYOMING (W L (UNC 1-	78 64 0)	68	away, Richardson Indoor Stadium home, Carmichael Arena	8/- 17/-	RW RW
11-6-18 12-15-19 WYOMING () Date 3-24-03	W L (UNC 1- W-L W	78 64 0)	68 WY0	away, Richardson Indoor Stadium home, Carmichael Arena Site	8/- 17/-	RW RW
11-6-18 12-15-19 WYOMING (Date 3-24-03	W L (UNC 1- W-L W	78 64 0) NC 90	WY0 74	away, Richardson Indoor Stadium home, Carmichael Arena Site home, Smith Center, NIT	8/- 17/- Rank	RW RW
11-6-18 12-15-19 WYOMING (Date 3-24-03 XAVIER (UN Date	W L (UNC 1- W-L W IC 0-1) W-L	78 64 0) NC 90	68 WY0 74	away, Richardson Indoor Stadium home, Carmichael Arena Site home, Smith Center, NIT Site	8/- 17/- Rank —	RW RW
11-6-18 12-15-19 WYOMING (Date 3-24-03	W L (UNC 1- W-L W	78 64 0) NC 90	WY0 74	away, Richardson Indoor Stadium home, Carmichael Arena Site home, Smith Center, NIT	8/- 17/- Rank	RW RW
11-6-18 12-15-19 WYOMING (Date 3-24-03 XAVIER (UN Date 12-22-50	W L (UNC 1- W-L W IC 0-1) W-L L	78 64 0) NC 90	68 WY0 74	away, Richardson Indoor Stadium home, Carmichael Arena Site home, Smith Center, NIT Site	8/- 17/- Rank —	RW RW
11-6-18 12-15-19 WYOMING (Date 3-24-03 XAVIER (UN Date 12-22-50 YALE (UNC	W L (UNC 1- W-L W IC 0-1) W-L L	78 64 0) NC 90 NC 58	WY0 74 XU 92	away, Richardson Indoor Stadium home, Carmichael Arena Site home, Smith Center, NIT Site Pikeville, Ky.	8/- 17/- Rank —	RW RW Coach MD Coach TS
11-6-18 12-15-19 WYOMING (Date 3-24-03 XAVIER (UN Date 12-22-50 YALE (UNC Date	W L (UNC 1- W-L W IC 0-1) W-L L	78 64 0) NC 90 NC 58	68WY074XU92YU	away, Richardson Indoor Stadium home, Carmichael Arena Site home, Smith Center, NIT Site Pikeville, Ky.	8/- 17/- Rank — Rank —	RW RW Coach MD Coach TS
11-6-18 12-15-19 WYOMING (Date 3-24-03 XAVIER (UND Date 12-22-50 YALE (UNC Date 2-8-21	W L (UNC 1- W-L W IC 0-1) W-L L V W-L L	78 64 0) NC 90 NC 58	 68 WY0 74 XU 92 YU 32 	away, Richardson Indoor Stadium home, Carmichael Arena Site home, Smith Center, NIT Site Pikeville, Ky.	Rank Rank Rank Rank Rank	RW RW Coach MD Coach TS
11-6-18 12-15-19 WYOMING (Date 3-24-03 XAVIER (UND Date 12-22-50 YALE (UNC Date 2-8-21 3-12-57	W L (UNC 1- W-L W L L T-1) W-L L W	78 64 0) NC 90 NC 58	 68 WY0 74 XU 92 YU 32 74 	away, Richardson Indoor Stadium home, Carmichael Arena Site home, Smith Center, NIT Site Pikeville, Ky. Site away New York, MSG, NCAAe	Rank Rank Rank Indicate the second se	RW RW Coach MD Coach TS Coach FB FM
11-6-18 12-15-19 WYOMING (Date 3-24-03 XAVIER (UN Date 12-22-50 YALE (UNC Date 2-8-21 3-12-57 12-29-58	W L (UNC 1- W-L W L L W-L L W-L L W-L W-L W W W	78 64 0) NC 90 NC 58 NC 30 90 92	 68 WY0 74 XU 92 YU 32 74 65 	away, Richardson Indoor Stadium home, Carmichael Arena Site home, Smith Center, NIT Site Pikeville, Ky. Site away New York, MSG, NCAAe Raleigh, Reynolds, Dixie Classic	8/- 17/- Rank — Rank — Rank — 1/- 3/-	RW RW Coach MD Coach TS Coach FB FM FM
11-6-18 12-15-19 WYOMING (Date 3-24-03 XAVIER (UN Date 12-22-50 YALE (UNC Date 2-8-21 3-12-57 12-29-58 1-2-63	W L (UNC 1- W-L W L (LC 0-1) W-L L W-L L W W W W	78 64 0) NC 90 NC 58 NC 30 90 92 86	WY0 74 XU 92 YU 32 74 65 77	away, Richardson Indoor Stadium home, Carmichael Arena Site home, Smith Center, NIT Site Pikeville, Ky. Site away New York, MSG, NCAAe Raleigh, Reynolds, Dixie Classic home, Woollen Gym	8/- 17/- Rank — Rank — Rank — 1/- 3/- —	RW RW Coach TS Coach TS Coach FB FM FM DES
11-6-18 12-15-19 WYOMING (Date 3-24-03 XAVIER (UN Date 12-22-50 YALE (UNC Date 2-8-21 3-12-57 12-29-58 1-2-63 12-21-74	W L (UNC 1-W-L W-L L V-1) W-L L W-L W-L W-L W-L W-L W-L W W W W	78 64 0) NC 90 NC 58 NC 30 90 92 86 70	XU 92 YU 32 74 65 77 53	away, Richardson Indoor Stadium home, Carmichael Arena Site home, Smith Center, NIT Site Pikeville, Ky. Site away New York, MSG, NCAAe Raleigh, Reynolds, Dixie Classic home, Woollen Gym away, Payne Whitney Gymnasium	Rank — Rank — 1/- 3/- — 10/-	RW RW Coach TS Coach FB FM FM DES DES
11-6-18 12-15-19 WYOMING (Date 3-24-03 XAVIER (UNC Date 12-22-50 YALE (UNC Date 2-8-21 3-12-57 12-29-58 1-2-63 12-21-74 1-5-76	W L (UNC 1-W-L W-L L W-L L W-L W-L W-L W-L W W W W	78 64 0) NC 90 NC 58 NC 30 90 92 86 70 81	WY0 74 XU 92 YU 32 74 65 77 53 42	away, Richardson Indoor Stadium home, Carmichael Arena Site home, Smith Center, NIT Site Pikeville, Ky. Site away New York, MSG, NCAAe Raleigh, Reynolds, Dixie Classic home, Woollen Gym away, Payne Whitney Gymnasium home, Carmichael	Rank — Rank — 1/- 3/- 10/- 3/-	RW RW Coach MD Coach TS Coach FB FM FM DES DES DES
11-6-18 12-15-19 WYOMING (Date 3-24-03 XAVIER (UNC Date 12-22-50 YALE (UNC Date 2-8-21 3-12-57 12-29-58 1-2-63 1-2-63 1-2-174 1-5-76 2-4-80	W L (UNC 1- W-L W-L L W-L L W-L W W-L W W W W W W	78 64 0) NC 90 80 81 85	XU 92 YU 32 74 65 77 753 42 74	away, Richardson Indoor Stadium home, Carmichael Arena Site home, Smith Center, NIT Site Pikeville, Ky. Site away New York, MSG, NCAAe Raleigh, Reynolds, Dixie Classic home, Woollen Gym away, Payne Whitney Gymnasium home, Carmichael home, Carmichael	Rank — Rank — 1/- 3/- — 10/-	RW RW Coach MD Coach TS Coach FB FM FM DES DES DES DES
11-6-18 12-15-19 WYOMING (Date 3-24-03 XAVIER (UNC Date 12-22-50 YALE (UNC Date 2-8-21 3-12-57 12-29-58 1-2-63 12-21-74 1-5-76	W L (UNC 1-W-L W-L L W-L L W-L W-L W-L W-L W W W W	78 64 0) NC 90 NC 58 NC 30 90 92 86 70 81	WY0 74 XU 92 YU 32 74 65 77 53 42	away, Richardson Indoor Stadium home, Carmichael Arena Site home, Smith Center, NIT Site Pikeville, Ky. Site away New York, MSG, NCAAe Raleigh, Reynolds, Dixie Classic home, Woollen Gym away, Payne Whitney Gymnasium home, Carmichael	Rank — Rank — 1/- 3/- 10/- 3/-	RW RW Coach MD Coach TS Coach FB FM FM DES DES DES
11-6-18 12-15-19 WYOMING (Date 3-24-03 XAVIER (UNC Date 12-22-50 YALE (UNC Date 2-8-21 3-12-57 12-29-58 1-2-63 1-2-63 1-2-174 1-5-76 2-4-80	W L (UNC 1- W-L W L (UNC 1- W-L W W-L W W W W W W W W W W	78 64 0) NC 90 80 81 85	XU 92 YU 32 74 65 77 753 42 74	away, Richardson Indoor Stadium home, Carmichael Arena Site home, Smith Center, NIT Site Pikeville, Ky. Site away New York, MSG, NCAAe Raleigh, Reynolds, Dixie Classic home, Woollen Gym away, Payne Whitney Gymnasium home, Carmichael home, Carmichael	Rank — Rank — 1/- 3/- 10/- 3/-	RW RW Coach MD Coach TS Coach FB FM FM DES DES DES DES

BC- Bill Carnevale (1944-46); BG- Bill Guthridge (1997-2000); BL- Bill Lange (1939-44); CD- Charles Doak (1914-16); DES- Dean Smith (1961-97); FB- Fred Boye (1919-21); FM- Frank McGuire (1952-61); GS- George Shepard (1931-35); HP- Howell Peacock (1916-18); HS- Harlan Sanborn (1925-26); JA- James Ashmore (1926-31); MD- Matt Doherty (2000-03); MM- Monk McDonald (1924-25); NC- Nat Cartmell (1910-14); NS- Norman Shepard (1923-24); RW- Roy Williams (2003-2021); TS- Tom Scott (1946-52); WS- Walter Skidmore (1935-39)

1/8 FM

DES



RECORD BY VENUE



ARENA, LOCATION	UNC W-L RECORD
Dean E. Smith Center, Chapel Hill (1986 to present)	436-81
Woollen Gym, Chapel Hill (1939 to 1965)	210-55
Carmichael Auditorium, Chapel Hill (1965 to 1986-2010-20)	170-21
Indoor Athletic Court, Chapel Hill (1924 to 1938)	130-20
Greensboro Coliseum, Greensboro, N.C. (1960 to present)	119-35
Charlotte Coliseum, Charlotte, N.C. (1956 to 1988)	91-10
Reynolds Coliseum, Raleigh, N.C. (1950-99)	69-52
Bynum Gym, Chapel Hill (1911 to 1923)	64-15
Cameron/Duke Indoor Stadium, Durham, N.C. (1940 to present)	43-50
Charlotte Coliseum, Charlotte, N.C. (1989 to 2005)	37-9
Cole Field House, College Park, Md. (1956 to 2002)	35-19
Madison Square Garden (current), New York, N.Y.	29-11
(1969-70-71-72-73-74-76-78-80-82-84-86-89-92-94-99-2003-0	
Littlejohn Coliseum, Clemson, S.C. (1969 to present)	29-15
Municipal Auditorium, Atlanta, Ga. (1922 to 1932)	26-7
University Hall, Charlottesville, Va. (1966 to 2006)	23-18
PNC/RBC Arena, Raleigh, N.C. (2000 to present)	21-5
Lawrence Joel Veterans Memorial Coliseum, Winston-Salem, N.C.	21-11
(1990 to present)	
Memorial Auditorium, Raleigh, N.C. (1932 to 1946)	20-7
Tucker Center/Leon County CC, Tallahassee, Fla. (1992 to present)	19-8
Lahaina Civic Center, Maui (1990-96-2000-05-09-13-17)	18-3
Thompson Gym, Raleigh, N.C. (1925 to 1949)	17-9
Alexander Memorial Coliseum, Atlanta, Ga. (1967 to 2011)	16-13
includes 4-2 record at McCamish Pavilion since renovation, 2013 to p	
Omni, Atlanta, Ga. (1982 to 1989, 1996)	15-6
War Memorial Gymnasium, Blacksburg, Va. (1930 to 1949)	14-0
Spectrum Center/TWC Arena, Charlotte, N.C. (2007-08-11-15-18-19)	
Memorial Coliseum, Winston-Salem, N.C. (1957 to 1981)	14-8
Carolina Fieldhouse, Columbia, S.C. (1929 to 1967)	13-5
Doremus Memorial Gymnasium, Lexington, Va. (1915 to 1953)	13-7
Neal Blaisdell Center, Honolulu, Hawaii (1973-78-83-93)	12-1
Meadowlands, East Rutherford, N.J.	12-4
(1982-83-87-90-91-92-93-97-2000-07) Gore Gymnasium, Wake Forest, N.C. (1936 to 1956)	12-7
Carrier Dome, Syracuse, N.Y. (1983-91-97-2005-14-16-18-20-21)	11-3
Raleigh Auditorium. Raleigh. N.C. (1912 to 1931)	9-12
Conte Forum, Chestnut Hill, Mass. (2007-08-10-11-13-15-16-17-19)	8-1
Superdome, New Orleans, La. (1976-78-82-93-2001)	8-1
Armory Auditorium, Charlotte, N.C. (1931 to 1949)	8-2
Watsco Center/BankUnited Center/Convocation Center,	02
Coral Gables, Fla. (2003 to present)	8-3
Cassell Coliseum, Blacksburg, Va.	8-5
(1965-68-75-2005-06-07-09-10-12-14-16-18-20)	
Memorial Coliseum, Portland, Ore. (1968-77-2018)	7-0
Capital Centre, Landover, Md. (1976-81-87)	7-3
Central High, Charlotte, N.C. (1928 to 1943)	7-3

	The state of
ARENA, LOCATION	UNC W-L RECORD
Sullivan Center, Anchorage, Alaska. (1986-98)	6-0
Madison Square Garden III, New York, N.Y.	6-10
(1936-37-41-46-47-48-49-51-57-59-64-66)	
Palestra, Philadelphia, Pa. (1948-57-87-2008)	5-0
Alumni Memorial Gymnasium, Durham, N.C. (1924 to 1929)	5-1
Charlotte YMCA (1914-19-20-24-27)	5-1
Guilford College Gymnasium, Greensboro, N.C. (1913-14-16-18-19-	-20) 5-1
Jefferson County Civic Center, Birmingham, Ala. (1985-95-2000)	5-1
Barclays Center, Brooklyn, N.Y. (2016-17-18)	5-2
Convention Hall, Philadelphia, Pa. (1938-41-42-45-48-51-52)	5-2
Athletic & Convocation Center, Joyce Athletic Center,	5-3
South Bend, Ind. (1985-87-94-2014-16-18-20)	
Citadel Armory, Charleston, S.C. (1951-52-53-55)	4-0
FedExForum, Memphis, Tenn. (2009-17)	4-0
Blow Gym, Williamsburg, Va. (1948-50-55-57-71)	4-1
MCI Center/Verizon Center, Washington, D.C. (2005-16)	4-1
Imperial Arena, Atlantis Resort, Bahamas (2015, 2020)	4-2
Orleans Arena, Las Vegas, Nev. (2008-12-19)	4-2
Erwin Center, Austin, Texas (1990-96-2000-13-16)	4-3
Memorial Coliseum, Lexington, Ky. (1958-60-63-64-67-69)	4-4
Comcast Center, College Park, Md. (2003 to present)	4-5
Freedom Hall, Louisville, Ky. (1959-67-69-73-75-90-2000)	4-6
John Paul Jones Arena, Charlottesville, Va. (2007 to present)	4-7
Dahlgren Hall, Annapolis, Md. (1921 to 1950)	4-11
Boston Garden, Boston, Mass. (1957-85)	3-0
Buckner Fieldhouse, Fort Richardson, Alaska (1981)	3-0
Ford Field, Detroit, Mich. (2009)	3-0
Hartford Civic Center, Hartford, Conn. (1998-2005)	3-0
Jacksonville Veterans Memorial Arena (Fla.) (1992-2015)	3-0
Knight Center, Miami, Fla. (1985-86)	3-0
Maples Pavilion, Palo Alto, Calif. (1984, 2018)	3-0
Riverfront Coliseum, Cincinnati, Ohio (1979-92)	3-0
Robins Center, Richmond, Va. (1988, 1998)	3-0
St. Pete Times Forum, Tampa, Fla. (2007)	3-0
Scope Arena, Norfolk, Va. (1989-95-2003)	3-0
Angier B. Duke Gymnasium, Durham, N.C. (1920 to 1923)	3-1
Asheville Civic Center, Asheville, N.C. (1996-2021)	3-1
Edward Jones Dome, St. Louis, Mo. (2005-12)	3-1
Huntsman Center, Salt Lake City, Utah (1971-81-88)	3-1
Sprint Center, Kansas City, Mo. (2013-16-19)	3-2
United Center, Chicago, III. (1998-2000-09-15-19)	3-2
Georgia Dome, Atlanta, Ga. (2001-09)	3-2
Petersen Center, Pittsburgh, Pa. (2015-17-19-20-21)	3-2
Sports Arena, Los Angeles, Calif. (1968-72-81-2006)	3-4
Wake Forest Gymnasium, Wake Forest, N.C (1911 to 1935)	3-5
Card Gym, Durham, N.C. (1930 to 1939)	3-7
Bon Secours Wellness Arena, Greenville, S.C. (2017)	2-0

ARENA, LOCATION	UNC W-L RECORD
Butler/Hinkle Fieldhouse, Indianapolis, Ind. (1929-93)	2-0
Civic Arena, Pittsburgh, Pa. (1994-96)	2-0
Coral Gables Coliseum, Coral Gables, Fla. (1950)	2-0
Dee Events Center, Ogden, Utah (1986) Greensboro YMCA (1926-30)	2-0
Hofheinz Pavilion, Houston, Texas (1975-92)	2-0
Lawlor Events Center, Reno, Nev. (1988-2009)	2-0
Linn-Corriher Gym, Salisbury, N.C. (1945-46)	2-0
Mohegan Sun, Uncasville, Conn. (2014)	2-0
Municipal Auditorium, Kansas City, Mo. (1957) Municipal Auditorium, New Orleans, La. (1972)	2-0
Nationwide Arena, Columbus, Ohio (2019)	2-0
Orlando Arena, Orlando, Fla. (1991)	2-0
Roanoke Civic Center, Roanoke, Va. (1977-93)	2-0
St. John Arena, Columbus, Ohio (1966-93)	2-0
Smoothie King Center. New Orleans (2017-18) Stan Sheriff Center, Honolulu, Hawaii (1995-2017)	2-0
Textile Hall, Greenville, S.C. (1950-52)	2-0
Toso Pavilion, Santa Clara, Calif. (1982)	2-0
Tulane Gym, New Orleans, La. (1964-70)	2-0
University of Phoenix Stadium, Glendale, Ariz. (2017)	2-0
War Memorial Coliseum, Rochester, N.Y. (1979) Wells Fargo Center, Philadelphia, Pa. (2016)	2-0 2-0
WVU Coliseum, Morgantown, W. Va. (1972)	2-0
William and Mary Hall, Williamsburg, Va. (1978)	2-0
Pauley Pavilion, Westwood, Calif. (1987-88-2001)	2-1
Phillips Arena, Atlanta, Ga. (2012)	2-1
Reunion Arena, Dallas, Texas (1987-90)	2-1
Assembly Hall, Bloomington, Ind. (1980-2005-13-17) Pepsi Center/McNichol Arena (Denver, Colo.) (1990-2004)	2-2
KFC Yum! Center, Louisville, Ky. (2015-16-18-19-20)	2-2
West Dormitory, Elon, N.C. (1913-14-15-16-18)	2-3
Fayerweather Gymnasium, Charlottesville, Va. (1911 to 1924)	2-6
Rupp Arena, Lexington, Ky. (1989-92-2002-04-06-08-10-12-15)	2-7
Ahearn Fieldhouse, Manhattan, Kan. (1961)	1-0
Allen Fieldhouse, Lawrence, Kan. (1961) Alumni Arena, Buffalo, N.Y. (2000)	1-0 1-0
Alumni Gym (Elon), Elon, N.C. (1951)	1-0
Alumni Gym (Guilford), Greensboro, N.C. (1942)	1-0
Alumni Hall (Navy), Annapolis, Md. (2016)	1-0
Aoyomo Gaukin Hall, Tokyo, Japan (1985)	1-0 1-0
Autry Court, Houston, Texas (1970) Baltimore Coliseum, Baltimore, Md. (1948)	1-0
Bayfront Arena, St. Petersburg, Fla. (1980)	1-0
Cameron Hall, Lexington, Va. (1997)	1-0
Campus Events Center, Santa Barbara, Calif. (2009)	1-0
Christenbury Gym, Greenville, N.C. (1953)	1-0
City Auditorium, Charlotte, N.C. (1924) Convocation Center, Cleveland, Ohio (2004)	1-0 1-0
Convocation Center, Hampton, Va. (1999)	1-0
Curtis Hixon Hall, Tampa, Fla. (1976)	1-0
Firestone Fieldhouse, Malibu, Calif. (1989)	1-0
Hershey Arena, Hershey, Pa. (1989)	1-0
Fitzgerald Fieldhouse, Pittsburgh, Pa. (1972) Freedom Hall Civic Center, Johnson City, Tenn. (1976)	1-0 1-0
Harmon Gym, Berkeley, Calif. (1973)	1-0
Holmes Center, Boone, N.C. (2001)	1-0
Horizon, Rosemont, III. (1989)	1-0
Humphrey Coliseum, Starkville, Miss. (2010)	1-0
Jenison Field House, East Lansing, Mich. (1977) Kimmel Arena, Asheville, N.C. (2012)	1-0 1-0
Klum Gymnasium, Honolulu, Hawaii (1987)	1-0
Leede Arena, Hanover, N.H. (1999)	1-0
Louis Brown Athletic Center (RAC), Piscataway, N.J. (2008)	1-0
LSU Assembly Center, Baton Rouge, La. (1985)	1-0
Macon Coliseum, Macon, Ga. (1980) McGaw Hall, Evanston, III. (1979)	1-0 1-0
McKale Center, Tucson, Ariz. (2007)	1-0
Mecca Arena, Milwaukee, Wis. (1986)	1-0
Millett Hall, Oxford, Ohio (1976)	1-0
Morris Field, Charlotte, N.C. (1945)	1-0
Murphy Center, Murfreesboro, Tenn. (1999) Myrtle Beach Convention Center (S.C.) (2004)	1-0 1-0
National Car Rental Center, Sunrise, Fla. (2000)	1-0
Newman Arena, Ithaca, N.Y. (1991)	1-0
Notre Dame Fieldhouse, South Bend, Ind. (1963)	1-0
Osakajo Hall, Osaka, Japan (1985)	1-0
Ocean Center, Daytona Beach, Fla. (1998) Omaha Civic Auditorium, Omaha, Neb. (1961)	1-0 1-0
Orlando Civic Center, Orlando, Fla. (1985)	1-0
Payne Whitney Gymnasium, New Haven, Conn. (1975)	1-0
Philadelphia Arena, Philadelphia, Pa. (1937)	1-0
Reid Gymnasium, Cullowhee, N.C. (1957)	1-0
Richardson Indoor Stadium, Spartanburg, S.C. (2019) Roberts Stadium, Evansville, Ind. (2011)	1-0 1-0
noson to Stadium, Evansyme, ma. (2011)	1-0

Acket Mortgage Fieldhouse, Cleveland, Ohio (2021) Joan Diego Sports Arena, San Diego, Calif. (1989) Joan Diego Sports Arena, San Diego, Calif. (1989) Joan Diego Sports Arena, San Diego, Calif. (1989) Joan Diego Sports Arena, N.C. (2019) Joan Diego Stottrade Center, St. Louis, Mo. (2007) Joan Diego Stottrade Center, St. Louis, Mo. (2007) Joan Diego Stottrade Center, El Paso, Texas (1981) Joan Diego Stottrade Center, El Paso	1-0 1-0 1-0 1-0 1-0 1-0 1-0
ichar Center, Elon, N.C. (2019) ichottenstein Center, Columbus, Ohio (2008) ichottenstein Center, St. Louis, Mo. (2007) ichottenstein Center, St. Louis, Mo. (2007) ichottenstein Center, El Paso, Texas (1981) ichottenstein Gym, Jacksonville, Fla. (1986) ichompson-Boling Arena, Knoxville, Tenn. (2018) irask Coliseum, Wilmington, N.C. (2020) irask Coliseum, Wilmingto	1-0 1-0 1-0 1-0 1-0 1-0
ichottenstein Center, Columbus, Ohio (2008) icottrade Center, St. Louis, Mo. (2007) ipecial Events Center, El Paso, Texas (1981) ivisher Gym, Jacksonville, Fla. (1986) hompson-Boling Arena, Knoxville, Tenn. (2018) irask Coliseum, Wilmington, N.C. (2020) J-D Memorial Building, Detroit, Mich. (1976) JSS Carl Vincennes, San Diego, Calif. (2012) JTC Arena, Chattanooga, Tenn. (1983) Valter Pyramid, Long Beach, Calif. (2013) Voodruff Hall, Athens, Ga. (1929)	1-0 1-0 1-0 1-0 1-0
cottrade Center, St. Louis, Mo. (2007) Special Events Center, El Paso, Texas (1981) Swisher Gym, Jacksonville, Fla. (1986) Hompson-Boling Arena, Knoxville, Tenn. (2018) Frask Coliseum, Wilmington, N.C. (2020) J-D Memorial Building, Detroit, Mich. (1976) JSS Carl Vincennes, San Diego, Calif. (2012) JTC Arena, Chattanooga, Tenn. (1983) Valter Pyramid, Long Beach, Calif. (2013) Voodruff Hall, Athens, Ga. (1929)	1-0 1-0 1-0 1-0
wisher Gym, Jacksonville, Fla. (1986) hompson-Boling Arena, Knoxville, Tenn. (2018) rask Coliseum, Wilmington, N.C. (2020) J-D Memorial Building, Detroit, Mich. (1976) JSS Carl Vincennes, San Diego, Calif. (2012) JTC Arena, Chattanooga, Tenn. (1983) Valter Pyramid, Long Beach, Calif. (2013) Voodruff Hall, Athens, Ga. (1929)	1-0 1-0
Thompson-Boling Arena, Knoxville, Tenn. (2018) rask Coliseum, Wilmington, N.C. (2020) J-D Memorial Building, Detroit, Mich. (1976) JSS Carl Vincennes, San Diego, Calif. (2012) JTC Arena, Chattanooga, Tenn. (1983) Valter Pyramid, Long Beach, Calif. (2013) Voodruff Hall, Athens, Ga. (1929)	1-0
rask Coliseum, Wilmington, N.C. (2020) J-D Memorial Building, Detroit, Mich. (1976) JSS Carl Vincennes, San Diego, Calif. (2012) JTC Arena, Chattanooga, Tenn. (1983) Valter Pyramid, Long Beach, Calif. (2013) Voodruff Hall, Athens, Ga. (1929)	
J-D Memorial Building, Detroit, Mich. (1976) JSS Carl Vincennes, San Diego, Calif. (2012) JTC Arena, Chattanooga, Tenn. (1983) Valter Pyramid, Long Beach, Calif. (2013) Voodruff Hall, Athens, Ga. (1929)	1 ^
JSS Carl Vincennes, San Diego, Calif. (2012) JTC Arena, Chattanooga, Tenn. (1983) Valter Pyramid, Long Beach, Calif. (2013) Voodruff Hall, Athens, Ga. (1929)	1-0
JTC Arena, Chattanooga, Tenn. (1983) Valter Pyramid, Long Beach, Calif. (2013) Voodruff Hall, Athens, Ga. (1929)	1-0
Valter Pyramid, Long Beach, Calif. (2013) Voodruff Hall, Athens, Ga. (1929)	1-0 1-0
Voodruff Hall, Athens, Ga. (1929)	1-0
	1-0
пання аўні, мнолуніс, існіі. (1343°43)	1-1
llumni Gym, Lexington, Ky. (1929-50)	1-1
T&T Center, San Antonio, Texas (2014)	1-1
Bartow Arena, Birmingham, Ala. (2010-14)	1-1
Bloch Arena, Honolulu, Hawaii (1985)	1-1
Breslin Center, East Lansing, Mich. (2000-14)	1-1
adwin Gymnasium, Princeton, N.J. (1972-97)	1-1 1-1
Kemper Arena, Kansas City, Mo. (1981-87) Mabee Center, Tulsa, Okla. (1983)	1-1
Mackey Arena, West Lafayette, Ind. (1991-2021)	1-1
Moda Center, Portland, Ore. (2018)	1-1
IRG Stadium, Houston, Texas (2016)	1-1
Parker Coliseum, Baton Rouge, La. (1955-64)	1-1
Prudential Center, Newark, N.J. (2011)	1-1
Richmond Coliseum, Richmond, Va. (1996)	1-1
Stegeman Coliseum/Georgia Coliseum, Athens, Ga. (1965-98)	1-1
Summit/Compaq Center, Houston, Texas (1986-2001)	1-1
-Mobile Arena, Las Vegas (2017-20)	1-1
ussembly Hall, Champaign, III. (1987-2003-11) Carolina Coliseum, Columbia, S.C.(1969-70-71)	1-2 1-2
Chicago Stadium, Chicago, III. (1947-58-59)	1-2
Coliseo de Puerto Rico, San Juan, Calif. (2011)	1-2
Payton Arena, Dayton, Ohio (1976-2006)	1-2
Kingdome, Seattle, Wash. (1988-95)	1-2
Providence Civic Center, Providence, R.I. (1975-78)	1-2
Springfield Civic Center, Springfield, Mass. (1983-88-97)	1-2
Spectrum, Philadelphia, Pa. (1981-96)	1-2
Ballantine Gym, New Brunswick, N.J. (1921)	0-1
D Arena (formerly Carolina First Arena), Charleston, S.C. (2010) Checkerdome, St. Louis, Mo. (1983)	0-1 0-1
Coleman Coliseum, Tuscaloosa, Ala. (1990)	0-1
Convention Center, Pine Bluff, Ark. (1984)	0-1
Crisler Center, Ann Arbor, Mich. (2019)	0-1
Pallas Cowboys Stadium, Arlington, Texas (2010)	0-1
ield Club House, Lexington, Va. (1915)	0-1
lorida Gymnasium, Gainesville, Fla. (1965)	0-1
Sampel Pavilion, Storrs, Conn. (2002)	0-1
Greensboro Basic Training Center #10, Greensboro, N.C. (1944)	0-1
Greensboro Overseas Replacement Division Base, Greensboro, N.C. (1946)	
Greensboro Senior High School, Greensboro, N.C. (1955) Hickory Community Center, Hickory, N.C. (1950)	0-1 0-1
Huff Hall, Champaign, III. (1952)	0-1
Key Arena, Seattle, Wash. (1999)	0-1
(nights of Columbus Gym, Louisville, Ky. (1929)	0-1
AcCarthey Athletic Center, Spokane, Wash. (2020)	0-1
AcLeod Center, Cedar Falls, Iowa (2016)	0-1
Mountaineer Fieldhouse, Morgantown, W. Va. (1952)	0-1
North Texas State University Super Pit, Denton, Texas (1980)	0-1
Robertson Memorial Fieldhouse, Peoria, III, (1952)	0-1
STAPLES Center, Los Angeles, Calif. (2015)	0-1
aft Coliseum, Columbus, Ohio (1929)	0-1
Jniversity Activity Center, Tempe, Ariz. (1978) Jamodome, San Antonio, Texas (1998-2008)	0-1 0-2
Carver-Hawkeye Arena, Iowa City, Iowa (1990-2021)	0-2
Fieldhouse, Blacksburg, Va. (1917-19)	0-2
Hemenway Gymnasium, Cambridge, Mass. (1925-26)	0-2
	0-2
New Fieldhouse, Bloomington, Ind. (1963-65)	0-2
lew Fieldhouse, Bloomington, Ind. (1963-65) Oakland Arena, Oakland, Calif. (1999-2005)	
lew Fieldhouse, Bloomington, Ind. (1963-65) Oakland Arena, Oakland, Calif. (1999-2005) Oyan Gymnasium, Washington, D.C. (1920-21)	0-2
lew Fieldhouse, Bloomington, Ind. (1963-65) Oakland Arena, Oakland, Calif. (1999-2005) Oyan Gymnasium, Washington, D.C. (1920-21) University Gym, Princeton, N.J. (1929-38)	0-2 0-2
lew Fieldhouse, Bloomington, Ind. (1963-65) Oakland Arena, Oakland, Calif. (1999-2005) Oyan Gymnasium, Washington, D.C. (1920-21)	0-2 0-2 0-3 0-3

this is not a complete list of every game played; it is as complete a record for the arenas listed as information is available; the season listed is the spring semester of that season (i.e., the 2020-21 season is listed as 2021)



RESULTS IN CHARLOTTE

Opponent	Outcome	Score
Charlotte YMCA	W	43-32
Charlotte YMCA	W	53-29
Charlotte YMCA	W	51-46
Charlotte YMCA	L	32-40
Charlotte YMCA	W	32-29
Charlotte YMCA	W	36-15
	Charlotte YMCA Charlotte YMCA Charlotte YMCA Charlotte YMCA Charlotte YMCA Charlotte YMCA	Charlotte YMCA W Charlotte YMCA W Charlotte YMCA W Charlotte YMCA L Charlotte YMCA W

CITY AUDITORIUM (1-0)

Date	Opponent	Outcome	Score
1-19-1924	Davidson	W	37-27

CENTRAL HIGH (7-3)

Date	Opponent	Outcome	Score
12-27-1927	Charlotte Monogra	m W	33-30
1-12-29	Davidson	W	34-21
1-11-30	Davidson	L	20-22
1-9-32	Davidson	W	45-29
1-7-33	Davidson	W	56-18
1-6-34	Davidson	W	38-23
1-5-35	Davidson	W	36-26
1-4-36	Davidson	W	45-27
1-9-37	Davidson	L (ot)	33-35
2-1-43	Davidson	L	41-57

ARMORY AUDITORIUM (8-2)

Date	Opponent	Outcome	Score
1-10-31	Davidson	L	17-18
1-8-38	Davidson	W	37-35
1-7-39	Davidson	L	39-46
1-6-40	Davidson	W	55-47
12-13-41	Davidson	W	37-22
1-8-44	Davidson	W	43-37
1-10-45	Davidson	W	47-32
2-18-47	Davidson	W	45-38
2-24-48	Davidson	W	52-46
2-22-49	Davidson	W	53-52

MORRIS FIELD (1-0)

Date	Upponent	Outcome	Score
12-19-44	Morris Field Fliers	W	51-29

ORIGINAL CHARLOTTE COLISEUM (91-10)

12-9-55 Georgia Tech W 88 1-13-56 South Carolina W 75 12-8-56 Clemson W 94 12-12-57 Furman W 91 1-3-59 Notre Dame W 69 1-30-59 Clemson W 60 1-31-59 South Carolina W 62 1-2-60 Notre Dame W 75 2-19-60 Clemson W 85 2-20-60 South Carolina L 81 1-7-61 Notre Dame W 73	on Independence Boulevard					
1-13-56 South Carolina W 75- 12-8-56 Clemson W 94- 12-12-57 Furman W 91- 1-3-59 Notre Dame W 69- 1-30-59 Clemson W 60- 1-31-59 South Carolina W 62- 1-2-60 Notre Dame W 75- 2-19-60 Clemson W 85- 2-20-60 South Carolina L 81- 1-7-61 Notre Dame W 73-	ore					
12-8-56 Clemson W 94-12-12-57 12-12-57 Furman W 91-13-59 1-3-59 Notre Dame W 69-130-59 1-31-59 Clemson W 60-131-59 1-2-60 Notre Dame W 75-19-60 2-19-60 Clemson W 85-19-60 2-20-60 South Carolina L 81-17-61 Notre Dame W 73-19-73-73-73-73-73-73-73-73-73-73-73-73-73-	-76					
12-12-57 Furman W 91-1-3-59 1-3-59 Notre Dame W 69-1-30-59 1-30-59 Clemson W 60-1-31-59 1-31-59 South Carolina W 62-1-30-30 1-2-60 Notre Dame W 75-1-30-30 2-19-60 Clemson W 85-1-3-30-30 2-20-60 South Carolina L 81-1-7-61 1-7-61 Notre Dame W 73-3-30-30	-73					
1-3-59 Notre Dame W 69 1-30-59 Clemson W 60 1-31-59 South Carolina W 62 1-2-60 Notre Dame W 75 2-19-60 Clemson W 85 2-20-60 South Carolina L 81 1-7-61 Notre Dame W 73	-75					
1-30-59 Clemson W 60 1-31-59 South Carolina W 62 1-2-60 Notre Dame W 75 2-19-60 Clemson W 85 2-20-60 South Carolina L 81 1-7-61 Notre Dame W 73	-74					
1-31-59 South Carolina W 62-12-60 1-2-60 Notre Dame W 75-19-60 2-19-60 Clemson W 85-19-60 2-20-60 South Carolina L 81-19-61 1-7-61 Notre Dame W 73-19-73-73-73-73-73-73-73-73-73-73-73-73-73-	-54					
1-2-60 Notre Dame W 75 2-19-60 Clemson W 85 2-20-60 South Carolina L 81 1-7-61 Notre Dame W 73	-46					
2-19-60 Clemson W 85 2-20-60 South Carolina L 81 1-7-61 Notre Dame W 73	-50					
2-20-60 South Carolina L 81-7-61 1-7-61 Notre Dame W 73-73-73-73-73-73-73-73-73-73-73-73-73-7	-65					
1-7-61 Notre Dame W 73-	-80					
	-85					
	-71					
2-17-61 South Carolina W 92	-68					
2-18-61 Clemson W 61	-55					
1-6-62 Notre Dame W 99-	-80					
2-16-62 Clemson W 69-	-59					
	-97					
2-15-63 South Carolina W 78-	-74					
	-63					
12-7-63 Indiana W 77-	-70					
2-14-64 Clemson L (2 ot) 90-	-97					
2-15-64 South Carolina W 84	-81					
12-7-64 Kentucky W 82-	-67					
2-19-65 South Carolina W 76	-63					
2-20-65 Clemson W 86-	-84					
12-18-65 Florida W 66-	-59					
2-18-66 Clemson W 70-	-66					
2-19-66 South Carolina W 83-	-71					
12-30-66 Ohio State W 105-	-82					
2-17-67 South Carolina W 80-	-55					
2-18-67 Clemson L 88-	-92					
1-27-68 Georgia Tech W 82-	-54					
2-16-68 Clemson W 96-	-74					

Date	Opponent	Outcome	Score			
2-17-68	South Carolina	W	84-80			
		W				
3-7-68	*Wake Forest	83-70 82-79				
3-8-68	*South Carolina					
3-9-68	*NC State	W	87-50			
12-9-68	Vanderbilt	W	100-78			
2-14-69	South Carolina	L	66-68			
2-15-69	Clemson	W	107-81			
3-6-69	*Clemson	W				
			94-70			
3-7-69	*Wake Forest	W	80-72			
3-8-69	*Duke	W	85-74			
12-8-69	Kentucky	L	87-94			
1-3-70	Rice	W	98-72			
2-13-70	Clemson	W	110-66			
2-14-70	Georgia Tech	L	95-104			
3-5-70	*Virginia	L	93-95			
12-12-70	Creighton	W	106-86			
1-2-71	Tulane	W	101-79			
2-12-71	Georgia Tech	W	87-58			
2-13-71	Clemson	W	86-48			
12-27-71	Harvard	W	96-78			
2-11-72	Clemson	W	73-50			
2-12-72	Georgia Tech	W	118-73			
12-9-72	Virginia Tech	W	96-82			
1-4-73	Furman	W	100-67			
2-9-73	Georgia Tech	W	107-72			
2-10-73		W	84-69			
	Clemson					
12-20-73	Virginia Tech	W	83-78			
2-8-74	Furman	W	95-69			
2-9-74	Georgia Tech	W	112-70			
2-7-75	Furman	W	86-81			
2-8-75	Georgia Tech	W	111-81			
3-15-75	^New Mexico State		93-69			
12-8-75	Kentucky	W	90-77			
2-6-76	Georgia Tech	W	79-74			
2-7-76	Furman	W	97-64			
2-4-77	Georgia Tech	W	98-74			
2-5-77	Furman	W	88-71			
2-27-77	Louisville	W	96-89			
11-26-77			94-63			
2-3-78	Furman	L	83-89			
2-4-78	Virginia Tech	W	101-88			
2-2-79	Furman	L	70-83			
2-3-79	Virginia Tech	W (ot)	92-80			
2-10-79	Providence	W	89-55			
2-1-80	The Citadel	W	51-40			
2-2-80	Furman	W	75-63			
12-22-80	Rutgers	W	71-64			
2-6-81	St. Joseph's (Pa.)	W	87-64			
2-7-81	Furman	W	79-64			
11-28-81	Kansas	W	74-67			
		W				
2-5-82	Furman		96-69			
2-6-82	The Citadel	W	67-46			
3-13-82	^James Madison	W	52-50			
1-8-83	Syracuse	W	87-64			
2-4-83	The Citadel	W	81-36			
2-5-83	Furman	W	78-43			
1-5-84	Boston Univ.	W	87-54			
2-3-84	Furman	W	83-48			
2-4-84	The Citadel	W	76-60			
3-17-84	^Temple	W	77-66			
11-25-84	Fordham	W	81-65			
2-1-85	The Citadel	W	83-62			
2-2-85	Furman	W	77-55			
12-22-85	The Citadel	W	104-51			
12-31-85	Florida State	W	109-64			
12-22-86	Furman	W	95-65			
3-12-87	^Pennsylvania	W	113-82			
3-14-87		W	109-97			
	^Michigan					
12-17-87	The Citadel	W	98-74			
CHARINTTE	COLISEUM (37	-9)				

CHARLOTTE COLISEUM (37-9)

home of the NBA Charlotte Hornets

Date	Opponent	Opponent Outcome	
12-2-88	Arizona	W	79-72
12-3-88	Missouri	W	76-60
12-23-89	Kansas State	W	79-63
3-9-90	*Virginia	L (ot)	85-92
11-30-90	South Carolina	L	74-76
12-1-90	Iowa State	W	118-93

Date	Opponent	Outcome	Score
3-8-91	*Clemson	W	67-59
3-9-91	*Virginia	W	76-71
3-10-91	*Duke	W	96-74
3-13-92	*Wake Forest	W	80-65
3-14-92	*Florida State	W	80-76
3-15-92	*Duke	L	74-94
12-4-92	South Carolina	W	108-67
12-5-92	Texas	W	104-68
3-12-93	*Maryland	W	102-66
3-13-93	*Virginia	W	74-56
3-14-93	*Georgia Tech	L	75-77
12-3-93	George Washingto	n W	87-62
12-4-93	BYU	W	97-65
3-11-94	*Florida State	W	83-69
3-12-94	*Wake Forest	W (ot)	86-84
3-13-94	*Virginia	W	73-66
12-2-94	South Carolina	W	95-58
12-3-94	Cincinnati	W	86-76
12-1-95	Tulane	W	89-71
12-2-95	Stanford	W	87-63
12-6-96	Southern Californi	a W	99-84
12-7-96	South Carolina	W	86-75
12-5-97	Chattanooga	W	68-38
12-6-97	Virginia Tech	W	78-57
12-4-98	Old Dominion	W	63-61
12-5-98	College of Charles	ton L	64-66
3-5-99	*Georgia Tech	W	78-49
3-6-99	*Maryland	W	86-79
3-7-99	*Duke	L	73-96
12-3-99	College of Charles	ton W	72-54
12-4-99	UNLV	W	102-78
3-10-00	*Wake Forest	L	52-58
12-29-00	Massachusetts	W	91-60
12-30-00	College of Charles	ton W	64-60
12-21-01	College of Charles	ton L	60-66
12-22-01	St. Joseph's (Pa.)	W	92-76
3-8-02	*Duke	L	48-60
11-24-03	Davidson	W	91-68
3-18-05	^Oakland	W	96-68
3-20-05	^Iowa State	W	92-65

CHARLOTTE BOBCATS ARENA/TIME WARNER CABLE ARENA/ **SPECTRUM CENTER (14-2)**

home of the NBA Charlotte Bobcats/Hornets					
Date	Opponent	Outcome	Score		
11-14-06	Sacred Heart	W	103-81		
11-15-06	Winthrop	W	73-66		
11-14-07	Davidson	W	72-68		
3-14-08	*Florida State	W	82-70		
3-15-08	*Virginia Tech	W	68-66		
3-16-08	*Clemson	W	86-81		
3-27-08	^Washington State	W	68-47		
3-29-08	^Louisville	W	83-73		
3-18-11	^Long Island	W	102-87		
3-20-11	^Washington	W	86-83		
11-22-14	Davidson	W	90-72		
12-1-17	Davidson	W	85-75		
3-16-18	^Lipscomb	W	84-66		
3-18-18	^Texas A&M	L	65-86		
3-14-19	*Louisville	W	83-70		
3-15-19	*Duke	L	73-74		

Overall Record in Charlotte: 164-27



RESULTS IN GREENSBORO

GREENSBORO COLISEUM (88-22)

(88-22)					
Date	Opponent	Outcome	Score		
1-9-60	Wake Forest	W	62-59		
1-16-60	Virginia	W	76-57		
12-13-60	Kentucky	<u>L</u>	65-70		
12-11-61	Indiana	L	70-76		
1-13-62	Virginia Notre Dame	W	100-71		
1-4-64	Notre Dame	W	78-68 84-78		
12-14-64	Vanderbilt NYU	W	100-78		
2-6-65 12-27-65	Princeton	W	75-61		
12-3-66	Penn State	W	93-63		
12-17-66	NYU	W	95-58		
12-27-66	Furman	W	101-56		
3-9-67	*NC State	W	56-53		
3-10-67	*Wake Forest	W	89-79		
3-11-67	*Duke	W	82-73		
12-12-67	Kentucky	W	84-77		
12-16-67	Princeton	W	71-63		
12-2-68	Oregon	W	89-78		
2-8-69	Florida State	W	100-82		
12-13-69	Florida State	W	86-75		
12-29-69	Harvard	W	92-74		
12-30-69	Bowling Green	W	89-72		
12-18-70	NC State	L	70-82		
12-19-70	Duke	W	83-81		
12-29-70	Penn State	W	73-57		
12-30-70	Northwestern	W	98-74		
3-11-71	*Clemson	W	76-41		
3-12-71	*Virginia	W	78-68		
3-13-71	*South Carolina	L	51-52		
12-17-71	Wake Forest	W	99-76		
12-18-71	NC State	W	99-68		
2-3-72	Wake Forest	W	71-59		
3-10-72	*Duke	W	63-48		
3-11-72 12-5-72	*Maryland	W	73-64		
	Dartmouth	W	128-86		
12-15-72 12-16-72	Duke NC State	L	91-86 61-68		
1-6-73	Nebraska	W	79-62		
1-17-73	Wake Forest	W	99-80		
3-8-73	*Wake Forest	L (OT)	52-54		
12-1-73	Houston	W W	97-74		
12-10-73	Kentucky	W	101-84		
1-4-74	NC State	- i	77-78		
1-5-74	Duke	W	84-75		
2-16-74	Florida State	W	104-85		
3-7-74	*Wake Forest	W	76-62		
3-8-74	*Maryland	L	85-105		
12-28-74	Utah	W	94-91		
1-3-75	Duke	L (OT)	96-99		
1-4-75	*NC State	L	67-82		
3-6-75	*Wake Forest	W (OT)	101-100		
3-7-75	*Clemson	W (OT)	76-71		
3-8-75	NC State	W	70-66		
1-2-76	Wake Forest	L	83-95		
1-3-76	Duke	W	77-74		
11-26-76	NC State	W	78-66		
11-27-76	Wake Forest	L (OT)	96-97		
1-5-77	Clemson	W	91-63		
2-12-77	Tulane	W	106-94		
3-4-77	*NC State	W	70-56		
3-5-77	*Virginia	W	75-69		
12-2-77 12-3-77	Duke NC State	W	79-66 87-82		
12-17-77	Cincinnati	W	67-59		
3-2-78	*Wake Forest	L	77-82		
12-1-78	Wake Forest	W	73-55		
12-2-78	Duke	L	68-78		
1-3-79	Clemson	W	90-68		
1-14-79	Arkansas	W	63-57		
3-2-79	*Maryland	W	102-79		
3-3-79	*Duke	W	71-63		
11-30-79	NC State	W	97-84		
12-1-79	Duke	L	74-86		
12-8-79	Cincinnati	W	68-63		
1-14-80	Georgia Tech	W	54-53		
2-28-80	*Wake Forest	W	75-62		
2-29-80	*Duke	L	61-75		

Date	Opponent	Outcome	Score		
12-5-80	Duke	Duke W			
12-6-80	Wake Forest	Wake Forest L			
12-13-80	South Florida	W	73-64		
11-30-81	Southern Californ	ia W	73-62		
2-14-82	Georgia	W	66-57		
2-17-82	Wake Forest	W	69-51		
3-5-82	*Georgia Tech	W	55-39		
3-6-82	*NC State	W	58-46		
3-7-82	*Virginia	W	47-45		
12-11-82	Santa Clara	W	79-56		
1-5-83	Rutgers	W	86-69		
1-27-83	Wake Forest	W	80-78		
1-29-83	Georgia Tech	W	72-65		
3-19-83	^James Madison	W	68-49		
11-26-83	Missouri	Missouri W			
1-14-84	Wake Forest	Wake Forest W			
2-1-84	Clemson	W	97-75		
3-9-84	*Clemson	W	78-66		
3-10-84	*Duke	L	75-77		
12-15-84	Wake Forest	W	79-73		
1-13-85	SMU	L	82-84		
1-21-85	Jacksonville	W	74-68		
12-7-85	Rutgers	W	114-71		
1-11-86	Wake Forest	W	89-65		
3-7-86	*Maryland	L	75-85		
1-22-87	Wake Forest	W	79-53		
1-6-88	Fordham	W (OT)	76-67		
1-28-88	Wake Forest	L	80-83		
3-11-88	*Wake Forest	W	83-62		
3-12-88	*Maryland	W	74-64		
3-13-88	*Duke	L	61-65		
12-10-88	Richmond	W	76-68		
1-25-89	Wake Forest	W	88-74		

RENOVATED/CURRENT **GREENSBORO COLISEUM (31-13)**

GIVELIASDO	INO COLISEONI (
Date	Opponent	Outcome	Score
1-21-95	Virginia Tech	W	87-76
3-10-95	*Clemson	W	78-62
3-11-95	*Maryland	W (OT)	97-92
3-12-95	*Wake Forest	L (OT)	80-82
3-8-96	*Clemson	L	73-75
12-18-96	LSU	W	67-48
3-7-97	*Virginia	W	78-68
3-8-97	*Wake Forest	W	86-73
3-9-97	*NC State	W	64-54
3-6-98	*NC State	W	73-46
3-7-98	*Maryland	W (OT)	83-73
3-8-98	*Duke	W	83-68
3-19-98	^Michigan State	W	73-58
3-21-98	^Connecticut	W	75-64
3-14-03	*Maryland	W	84-72
3-15-03	*Duke	L	63-75
12-2-03	Illinois	W	88-81
3-12-04	*Georgia Tech	L	82-83
3-10-06	*Virginia	W	79-67
3-11-06	*Boston College	L	82-85
3-19-09	^Radford	W	101-58
3-21-09	^LSU	W	84-70
3-11-10	*Georgia Tech	L	58-62
12-18-10	Texas	L	76-78
3-11-11	*Miami	W	61-59
3-12-11	*Clemson	W (OT)	92-87
3-13-11	*Duke	L	58-75
3-16-12	^Vermont	W	77-58
3-18-12	^Creighton	W	87-73
3-15-13	*Florida State	W	83-62
3-16-13	*Maryland	W	79-76
3-17-13	*Miami	L	77-87
3-14-14	*Pittsburgh	L	75-80
12-16-14	UNCG	W	79-56
3-11-15	*Boston College	W	81-63
3-12-15	*Louisville	W	70-60
3-13-15	*Virginia	W	71-67
3-14-15	*Notre Dame	L	82-90
2-5-17	Notre Dame	W	83-76
3-10-20	*Virginia Tech	W	78-56
3-11-20	*Syracuse	L	53-81
3-10-21	*Notre Dame	W	101-59

Date Opponent		Outcome	Score
3-11-21	*Virginia Tech	W	81-73
3-12-21	*Florida State	L	66-69

GUILFORD COLLEGE GYMNASIUM (6-1)

Date	Opponent	Outcome	Score
2-28-1913	at Guilford	L	29-44
1-30-1914	at Guilford	W (OT)	23-22
2-24-1916	at Guilford	W	51-21
2-16-1918	at Guilford	W	28-24
2-14-1919	at Guilford	W	56-23
1-15-1920	at Guilford	W	50-23
12-13-1940	at Guilford	W	51-26

MISCELLANEOUS VENUES (2-3)

12-29-1926	at Greensboro YMCA	W	35-21
1-10-1930	at Greensboro YMCA	W	88-25
2-2-1944	Basic Training	L	40-53
	Center #10		
	Military Post		
12-12-1945	Greensboro ORD	L	63-64
	Overseas Replaceme	nt Div	ision Base
2-11-1955	Virginia	L	73-98
	(Senior High School)		

Overall Record in Greensboro: 127-39

the January 9, 1960 game against Wake Forest was the first between ACC schools in the Greensboro Coliseum

SINGLE-GAME HIGHS IN GREENSBORO

MOST POINTS

*40 - Harrison Barnes, 3/12/11 vs. Clemson

39 - Michael Jordan, 1/29/83 vs. Georgia Tech

34 - Charlie Scott, 12/2/68 vs. Oregon

*33 - Rasheed Wallace, 3/11/95 vs. Maryland

*32 - Al Wood, 2/29/80 vs. Duke

*32 - Larry Miller, 3/11/67 vs. Duke

32 - Bobby Lewis, 12/27/65 vs. Princeton

31 - Brad Daugherty, 1/11/86 vs. Wake Forest *31 - Walter Davis, 3/6/75 vs. Wake Forest

*31 - Larry Miller, 3/10/67 vs. Wake Forest

31 - Bobby Lewis, 12/14/64 vs. Vanderbilt

MOST REBOUNDS

*18 - John Henson, 3/13/11 vs. Duke

*18 - Antawn Jamison, 3/8/98 vs. Duke

18 - Lee Dedmon, 12/30/69 vs. Bowling Green

18 - Larry Miller, 12/17/66 vs. NYU

18 - Billy Cunningham, 1/4/64 vs. Notre Dame

17 - Bobby Jones, 1/6/73 vs. Nebraska

16 - Rusty Clark, 12/3/66 vs. Penn State

^15 - Tyler Zeller, 3/16/12 vs. Vermont

15 - Antawn Jamison, 12/18/96 vs. LSU

*15 - Mitch Kupchak, 3/7/75 vs. Clemson

MOST ASSISTS

13 - Kenny Smith, 01/13/85 vs. SMU

^11 - Kendall Marshall, 03/18/12 vs. Creighton

11 - Walter Davis, 02/12/77 vs. Tulane

*10 - Marcus Paige, 03/15/13 vs. Florida State

^10 - Kendall Marshall, 03/16/12 vs. Vermont

*10 - Kendall Marshall, 03/11/11 vs. Miami

*10 - Raymond Felton, 03/14/03 vs. Maryland

*10 - Ed Cota, 03/07/97 vs. Virginia 10 - Brad Hoffman, 12/28/74 vs. Utah

10 - Steve Previs, 12/18/71 vs. NC State

* ACC Tournament, ^ NCAA Tournament

^{*} ACC Tournament game, ^ NCAA Tournament game



RESULTS IN DOMED STADIUMS

Date	Opponent	City	Stadium	W/L	Score	FG%	3FG%	FT%	Opp FG%
2-14-76	Tulane	New Orleans, La.	Louisiana Superdome	W (4 OT)	113-106	.453		.692	.562
12-23-77	Tulane	New Orleans, La.	Louisiana Suerdome	W	108-103	.641		.684	.529
3-27-82	^Houston (SF)	New Orleans, La.	Louisiana Superdome	W	68-63	.591		.842	.422
3-29-82	^Georgetown (CH)	New Orleans, La.	Louisiana Superdome	W	63-62	.532		.591	.529
3-25-83	^Ohio State	Syracuse, N.Y.	Carrier Dome	W	64-51	.467		.880	.444
3-27-83	^Georgia	Syracuse, N.Y.	Carrier Dome	L	77-82	.492		.882	.561
12-10-83	Syracuse	Syracuse, N.Y.	Carrier Dome	W	87-64	.625		.810	.411
3-25-88	^Michigan	Seattle, Wash.	Kingdome	W	78-69	.500	.333	.700	.491
3-27-88	^Arizona	Seattle, Wash.	Kingdome	L	52-70	.357	.316	.750	.538
3-15-91	^Northeastern	Syracuse, N.Y.	Carrier Dome	W	101-66	.582	.429	.690	.375
3-17-91	^Villanova	Syracuse, N.Y.	Carrier Dome	W	84-69	.525	.462	.667	.414
3-30-91	^Kansas (SF)	Indianapolis, Ind.	Hoosier/RCA Dome	L	73-79	.384	.167	.609	.409
4-3-93	^Kansas (SF)	New Orleans, La.	Louisiana Superdome	W	78-68	.538	.714	.708	.439
4-5-93	^Michigan (CH)	New Orleans, La.	Louisiana Superdome	W	77-71	.491	.455	.783	.484
1-22-94	LSU	New Orleans, La.	Louisiana Superdome	W	88-65	.537	.294	.641	.333
4-1-95	^Arkansas (SF)	Seattle, Wash.	Kingdome	L	68-75	.375	.357	.667	.378
3-21-97	^California	Syracuse, N.Y.	Carrier Dome	W	63-57	.449	.571	.647	.382
3-23-97	^Louisville	Syracuse, N.Y.	Carrier Dome	W	97-74	.559	.500	.833	.377
3-29-97	^Arizona (SF)	Indianapolis, Ind.	Hoosier/RCA Dome	L	58-66	.311	.190	.800	.333
3-28-98	^Utah (SF)	San Antonio, Texas	Alamodome	L	59-65	.391	.130	.286	.444
4-1-00	^Florida (SF)	Indianapolis, Ind.	Hoosier/RCA Dome	L	59-71	.351	.227	.609	.391
3-9-01	*Clemson	Atlanta, Ga.	Georgia Dome	W	99-81	.547	.526	.792	.463
3-10-01	*Georgia Tech	Atlanta, Ga.	Georgia Dome	W	70-63	.441	.286	.609	.324
3-11-01	*Duke	Atlanta, Ga.	Georgia Dome	L	53-79	.292	.278	.714	.375
3-16-01	^Princeton	New Orleans, La.	Louisiana Superdome	W	70-48	.553	.273	.833	.377
3-18-01	^Penn State	New Orleans, La.	Louisiana Superdome	L	74-82	.469	.176	.786	.437
3-25-05	^Villanova	Syracuse, N.Y.	Carrier Dome	W	67-66	.417	.421	.792	.377
3-27-05	^Wisconsin	Syracuse, N.Y.	Carrier Dome	W	88-82	.531	.313	.833	.492
4-2-05	^Michigan State (SF)	St. Louis, Mo.	Edward Jones Dome	W	87-71	.493	.350	.647	.338
4-4-05	^Illinois (CH)	St. Louis, Mo.	Edward Jones Dome	W	75-70	.519	.563	.632	.386
4-5-08	^Kansas (SF)	San Antonio, Texas	Alamodome	L	66-84	.358	.208	.867	.531
12-3-08	Michigan State	Detroit, Mich.	Ford Field	W	98-63	.479	.316	.828	.348
3-13-09	*Virginia Tech	Atlanta, Ga.	Georgia Dome	W	79-76	.446	.316	.714	.448
3-14-09	*Florida State	Atlanta, Ga	Georgia Dome	L	70-73	.373	.267	.759	.491
4-4-09	^Villanova (SF)	Detroit, Mich.	Ford Field	W	83-69	.403	.500	.595	.329
4-6-09	^Michigan State (CH)	Detroit, Mich.	Ford Field	W	89-72	.459	.417	.700	.400
12-19-09	Texas	Arlington, Texas	Dallas Cowboys Stadium	L	90-103	.480	.538	.579	.414
3-23-12	^Ohio	St. Louis, Mo.	Edward Jones Dome	W (OT)	73-65	.400	.318	.583	.324
3-25-12	^Kansas	St. Louis, Mo.	Edward Jones Dome	L	67-80	.438	.118	.750	.460
1-11-14	Syracuse	Syracuse, N.Y.	Carrier Dome	L	45-57	.392	.167	.333	.350
1-9-16	Syracuse	Syracuse, N.Y.	Carrier Dome	W	84-73	.525	.188	.850	.429
4-2-16	^Syracuse (SF)	Houston, Texas	NRG Stadium	W	83-66	.538	.235	.818	.409
4-4-16	^Villanova (CH)	Houston, Texas	NRG Stadium	L	74-77	.429	.647	.692	.583
4-1-17	^Oregon (SF)	Glendale, Ariz.	University of Phoenix Stadium	W	77-76	.368	.381	.704	.379
4-3-17	^Gonzaga (CH)	Glendale, Ariz.	University of Phoenix Stadium	W	71-65	.356	.148	.577	.339
2-21-18	Syracuse	Syracuse, N.Y.	Carrier Dome	W	78-74	.446	.364	.800	.431
2-29-20	Syracuse	Syracuse, N.Y.	Carrier Dome	W	92-79	.516	.423	.882	.444

^{*} ACC Tournament, ^ NCAA Tournament (SF) NCAA Semifinal, (CH) NCAA Championship

UNC

Highest Field Goal Percentage Lowest Field Goal Percentage Highest Three-Point Percentage Lowest Three-Point Percentage Highest Free Throw Percentage

Lowest Free Throw Percentage

OPPONENTS

Highest Field Goal Percentage Lowest Field Goal Percentage .641 (41 of 64) at Tulane (Louisiana Superdome), 12-23-77 .292 (19 of 65) vs. Duke (Georgia Dome), 3-11-01 .714 (5 of 7) vs. Kansas (Superdome), 4-3-93 .118 (2 of 17) vs. Kansas (Edward Jones Dome) 3-25-12 .882 (15 of 17) at Syracuse (Carrier Dome), 2-29-20 .882 (15 of 17) vs. Georgia (Carrier Dome, 3-27-83 .286 (2 of 7) vs. Utah (Alamadome), 3-28-98

.583 (28 of 48) by Villanova (NRG Stadium), 4-4-16 .324 (23 of 71) by Georgia Tech (Georgia Dome), 3-10-01 .324 (23 of 71) by Ohio (Edward Jones Dome), 3-23-12

UNC Record by Dome	W-L
Carrier Dome (Syracuse)	11-2
Louisiana Superdome (New Orleans)	8-1
Ford Field (Detroit)	3-0
Edward Jones Dome (St. Louis)	3-1
Georgia Dome (Atlanta)	3-2
Univ. of Phoenix Stadium (Glendale)	2-0
NRG Stadium (Houston)	1-1
Kingdome (Seattle)	1-2
Dallas Cowboys Stadium (Arlington)	0-1
Alamodome (San Antonio)	0-2
Hoosier/RCA Dome (Indianapolis)	0-3
Totals	32-15



THEO PINSON and the Tar Heels beat Oregon in the 2017 Final Four before 77,612 fans at the University of Phoenix Stadium.



RESULTS IN NEW YORK METROPOLITAN AREA

Yale, New Haven, Conn. (1-1)

Opponent Outcome Score 2-8-1921 Yale 30-32 arena unknown 12-21-1974 Yale W 70-53 (Payne Whitney Gymnasium)

Ballantine Gym, Piscataway, N.J. (0-1)

Opponent Outcome Score 2-7-1921 Rutgers 22-25

Crescent Athletic Club, Brooklyn (1-1)

Date Opponent Outcome Score 2-3-1925 Crescent AC L 24-32 1-21-1935 Crescent AC W 38-32

University Gym, Princeton, N.J. (0-2)

Date Opponent Outcome Score 2-9-1929 Princeton L (ot) 19-20 1-21-1938 Princeton 32-53

New York Athletic Club, Manhattan (1-0)

Date Opponent Outcome Score 1-22-1935 New York AC 38-32

Madison Square Garden III

Manhattan, 8th Avenue between 49th and 50th (6-10)

mannatean	., • / •		I o uii a ii a o	· • • • • · • · • · • · • · • · • · • ·
Date	Opponent	Outcome	Score	Event
1-15-1936	NYU	L	33-55	
1-15-1937	NYU	L	30-37	
1-4-1941	Fordham	L	41-42	
12-27-1945	NYU	W	43-41	
^3-21-1946	NYU	W	57-49	NCAA Regional Semifina
^3-23-1946	Ohio State	W (ot)	60-57	NCAA Regional Final
^3-26-1946	Oklahoma A&E (State	e) L	40-43	NCAA Final
1-14-1947	NYU	W	50-48	
1-15-1948	NYU	L	34-63	
1-6-1949	NYU	L	48-72	
1-4-1951	NYU	L	60-66	
12-20-1956	NYU	W	64-59	
^3-12-1957	Yale	W	90-74	NCAA First Round
^3-10-1959	Navy	L	63-76	NCAA First Round
2-12-1964	NYU	L	68-69	
2-9-1966	NYU	L	78-83	

Current Madison Square Garden, Manhattan, 4 Penn Plaza (29-11)

Date	Opponent	Outcome	Score	Event
12-27-1968	Villanova	W	69-61	ECAC Holiday Festival
12-28-1968	St. John's	L	70-72	ECAC Holiday Festival
12-30-1968	Princeton	W	103-76	ECAC Holiday Festival
~3-14-1970	Manhattan	L	90-95	NIT
~3-20-1971	Massachusetts	W	90-49	NIT
~3-22-1971	Providence	W	86-79	NIT
~3-25-1971	Duke	W	73-67	NIT
~3-27-1971	Georgia Tech	W	84-66	NIT Final
2-19-1972	Notre Dame	W	99-74	
2-17-1973	Florida State	W	91-79	
~3-17-1973	Oral Roberts	W	82-65	NIT
~3-20-1973	Massachusetts	W	73-63	NIT
~3-24-1973	Notre Dame	L	71-78	NIT
~3-25-1973	Alabama	W	88-69	NIT
~3-16-1974	Purdue	L	71-82	NIT
12-4-1975	Seton Hall	W	75-63	
2-11-1978	Rutgers	W	74-57	
2-14-1980	Rutgers	W (ot)	73-70	
12-19-1981	Rutgers	W	59-36	
12-27-1983	Iona	W	74-61	ECAC Holiday Festival
12-29-1983	St. John's	W	64-51	ECAC Holiday Festival
1-9-1986	Fordham	W	92-68	
11-23-1988	Missouri	L	81-91	Preseason NIT
11-25-1988	Indiana	W	106-92	Preseason NIT
1-11-1992	Notre Dame	L	76-88	
11-24-1993	Massachusetts	L (ot)	86-91	Preseason NIT
11-26-1993	Minnesota	W	90-76	Preseason NIT
11-25-1998	Purdue	W	54-47	Preseason NIT
11-27-1998	Stanford	W	57-49	Preseason NIT Final



Freshman guard RAYMOND FELTON led UNC to wins over Kansas and Stanford to win the 2002 Preseason NIT in Madison Square Garden.

Date	Opponent	Outcome	Score	Event
11-27-2002	Kansas	W	67-56	Preseason NIT
11-29-2002	Stanford	W	74-57	Preseason NIT Final
12-28-2002	Iona	L	56-65	ECAC Holiday Festival
12-29-2002	St. John's	W	63-59	ECAC Holiday Festival
11-22-2006	Gonzaga	L	74-82	Preseason NIT
11-24-2006	Tennessee	W	101-87	Preseason NIT
11-19-2009	Ohio State	W	77-73	Coaches vs. Cancer
11-20-2009	Syracuse	L	71-87	Coaches vs. Cancer Final
~3-30-2010	Rhode Island	W (ot)	68-67	NIT
~4-1-2010	Dayton	L	68-79	NIT Final
12-28-2010	Rutgers	W	78-55	

Jadwin Gym, Princeton, N.J. (1-1)

Date Opponent Outcome 12-6-1971 Princeton 73-89 12-22-1996 Princeton W 69-60

Meadowlands, East Rutherford, N.J. (12-4)

Date	Opponent	Outcome	Score	Event
12-26-1981	Kentucky	W	82-69	
12-4-1982	LSU	W	47-43	
^3-19-1987	Notre Dame	W	74-67	NCAA Regional Semifinal
^3-21-1987	Syracuse	L	75-79	NCAA Regional Final
12-7-1989	Georgetown	L	81-93	ACC-Big East Challenge
1-5-1991	Notre Dame	W	82-47	
^3-22-1991	Eastern Michigan	W	93-67	NCAA Regional Semifinal
^3-24-1991	Temple	W	75-72	NCAA Regional Final
12-4-1991	Seton Hall	W	83-54	ACC-Big East Challenge
1-24-1993	Seton Hall	W	70-66	
^3-26-1993	Arkansas	W	80-74	NCAA Regional Semifinal
^3-28-1993	Cincinnati	W (ot)	75-68	NCAA Regional Final
12-20-1996	Massachusetts	W	83-69	Jimmy V Classic
12-21-1999	Indiana	L	73-82	Jimmy V Classic
^3-23-2007	Southern California	a W	74-64	NCAA Regional Semifinal
^3-25-2007	Georgetown	L (ot)	84-96	NCAA Regional Final

Louis Brown Athletic Center, Piscataway, N.J. (1-0)

Outcome Score Date Opponent 12-16-2007 Rutgers W 93-71

Prudential Center, Newark, N.J. (1-1)

Date	Opponent	Outcome	Score	Event
^3-25-2011	Marquette	W	81-63	NCAA Regional Semifinal
^3-27-2011	Kentucky	L	69-76	NCAA Regional Final

Barclays Center, Brooklyn (5-2)

Date	Opponent	Outcome	Score	Event
12-19-2015	UCLA	W	89-76	CBS Sports Classic
*3-19-2017	Miami	W	78-53	ACC Tournament
*3-20-2017	Duke	L	83-93	ACC Tournament
*3-7-2018	Syracuse	W	78-59	ACC Tournament
*3-8-2018	Miami	W	82-65	ACC Tournament
*3-9-2018	Duke	W	74-69	ACC Tournament
*3-10-2018	Virginia	L	63-71	ACC Tournament Final

^{*} ACC Tournament, ^ NCAA Tournament, ~ NIT



STREAKS

ALL TIME WINNING CTDEAK

	ALL-TIME WINNI	NG STREAK
Games	Started	Ended (UNC loss against)
37	12/4/1956 vs. Furman	12/21/1957 by West Virginia (64-75)
34	12/15/1923 vs. Durham Elks	2/2/1925 by Harvard (22-23)
21	11/24/1985 vs. UCLA	1/30/1986 by Virginia (73-86)
21	11/26/1983 vs. Missouri	2/12/1984 by Arkansas (64-65)
20	12/12/1967 vs. Kentucky	2/28/1968 by South Carolina (86-87)
18	11/14/2007 at Davidson	1/19/2008 by Maryland (80-82)
18	12/4/2000 vs. Miami	2/18/2001 by Clemson (65-75)
18	12/18/1982 vs. Texas Pan American	2/13/1983 by Villanova (53-56)
17	11/14/1997 vs. Middle Tenn St	1/14/1998 by Maryland (83-89) OT
17	1/11/1946 vs. Virginia	2/23/1946 by Little Creek A.B. (46-60)
16	2/1/1997 vs. Middle Tenn St	3/29/1997 by Arizona (58-66)
16	12/3/1986 vs. Stetson	2/1/1987 by Notre Dame (58-60)
16	2/5/1982 vs. Furman	11/20/1983 by St. John's (74-78) OT

	ALL-TIME LUSING STREAK			
Games	Started	Ended (UNC win vs)		
8	12/20/1950 by Eastern Kentucky	1/11/1951 vs. Wake Forest (65-56)		
7	2/1/2020 by Boston College	2/25/2020 vs. NC State (85-79)		
6	1/5/2002 by Wake Forest	1/27/2002 vs. Clemson (87-69)		
6	2/3/1921 by VMI	2/10/1921 vs. Lynchburg Elks (38-15)		
5	1/4/2020 by Georgia Tech	1/25/2020 vs. Miami (94-71)		
5	1/22/2003 by Maryland	2/8/2003 vs. Florida State (61-60)		
5	1/31/2002 by Duke	2/17/2002 vs. Florida State (95-85)		
5	2/12/1952 by South Carolina	12/1/1953 vs. The Citadel (70-50)		
5	1/17/1939 by Wake Forest	1/31/1939 vs. Wake Forest (56-54)		
4	on 16 occasions (latest in 2019-20)			

HOME WINNING STREAK

Games	Started	Ended (UNC loss against)	
31&	3/2/2010 vs. Miami	2/8/2012 by Duke (84-85)	
26	2/2/1922 vs. Wofford	2/12/1925 by South Carolina (27-28)	
25	3/4/1992 vs. Georgia Tech	2/12/1994 by Georgia Tech (89-96)	
25	2/9/1977 vs. Maryland	1/20/1980 by Maryland (86-92)	
23	2/25/1970 vs. Virginia Tech	1/25/1973 by Virginia (78-84)	
23	12/3/1955 vs. Clemson	1/15/1958 by NC State (57-58)	
23	2/20/2016 vs. Miami	12/20/2018 by Wofford (75-79)	
21	2/21/2007 vs. NC State	1/4/2009 by Boston College (78-85)	
21	2/15/2004 vs. Maryland	11/29/2005 by Illinois (64-68)	
19	1/15/1997 vs. NC State	2/21/1998 by NC State (72-86)	
19	1/26/1937 vs. Virginia	1/3/1939 by Princeton (20-30)	
18	2/26/1986 vs. Virginia	1/21/1988 by Duke (69-70)	

& included 30 wins at the Smith Center and one at Carmichael Arena

HOME LOSING STREAK

Games	Started	Ended (UNC win vs)
5	1/5/2002 by Wake Forest	2/17/2002 vs. Florida State (95-85)
4	1/16/2010 by Georgia Tech	2/1/2010 vs. NC State (74-61)
4	3/4/2001 by Duke	12/2/2001 vs. Georgia Tech (83-77)
4	12/4/1943 by Cherry Point M.A.S.	1/11/1944 vs. Florence A.A.B. (41-19)
4	2/1/1930 by Duke	2/21/1930 vs. Virginia Tech (41-23)
3	2/1/2020 by Boston College	2/25/2020 vs. NC State (85-79)
3	1/4/2020 by Georgia Tech	1/25/2020 vs. Miami (94-71)
3	2/6/1953 by Duke	12/11/1953 vs. William & Mary (71-61)
3	1/26/1952 by NC State	2/8/1952 vs. The Citadel (80-62)
3	1/6/1945 by South Carolina	1/24/1945 vs. Virginia Tech (60-28)
3	1/17/1939 by Wake Forest	2/4/1939 vs. VMI (43-41)

SMITH CENTER WINNING STREAK

Games	Started	Ended (UNC loss against)
30	3/2/2010 vs. Miami	2/8/2012 by Duke (84-85)
25	3/4/1992 vs. Georgia Tech	2/12/1994 by Georgia Tech (89-96)
21	2/21/2007 vs. NC State	1/4/2009 by Boston College (78-85)
21	2/15/2004 vs. Maryland	11/29/2005 by Illinois (64-68)
19	1/15/1997 vs. NC State	2/21/1998 by NC State (72-86)
18	2/26/1986 vs. Virginia	1/21/1988 by Duke (69-70)

SMITH CENTER LOSING STREAK

Games	Started	Ended (UNC win vs)
5	1/5/2002 by Wake Forest	2/17/2002 vs. Florida State (95-85)
4	1/16/2010 by Georgia Tech	2/1/2010 vs. NC State (74-61)
4	3/4/2001 by Duke	12/2/2001 vs. Georgia Tech (83-77)
3	2/1/2020 by Boston College	2/25/2020 vs. NC State (85-79)
3	1/4/2020 by Georgia Tech	1/25/2020 vs. Miami (Fla.) (94-71)



Bob Cunningham, Lennie Rosenbluth, Tommy Kearns, Joe Quigg, Pete Brennan and head coach Frank McGuire were the foundation of Tar Heels in 1956 and 1957 that won a school-record 37 consecutive games.

CARMICHAEL AUDITORIUM WINNING STREAK

Games Started	Ended (UNC loss against)
25 2/9/1977 vs. Maryland	1/20/1980 by Maryland (86-92)
23 2/25/1970 vs. Virginia Tech	1/25/1973 by Virginia (78-84)

CARMICHAEL AUDITORIUM LOSING STREAK

Games	Started	Ended (UNC win vs)
2	2/21/1973 by Miami (Ohio)	12/5/1973 vs. California (74-70)
2	2/3/1981 by Virginia	2/21/1981 vs. Clemson (75-61)
2	1/19/1985 by Duke	2/7/1985 vs. Virginia (82-73)

ROAD WINNING STREAK Foded (UNC loss against...)

Games	Started	Ended (UNC loss against)
23	3/7/1922 at Duke	2/2/1925 at Harvard (22-23)
15	3/1/1975 at Duke	1/19/1977 at NC State (73-75)
15	11/14/2007 at Davidson	1/11/2009 at Wake Forest (89-92)
14	12/27/1945 at NYU	2/23/1945 at Little Creek A.B. (46-60)
11	3/2/1983 at Georgia Tech	2/12/1984 at Arkansas (64-65)

ACC ROAD WINNING STREAK

Games	Started	Ended (UNC loss against)
11	3/2/1983 at Georgia Tech	1/30/1984 at Clemson (50-52)

ROAD LOSING STREAK

NONE LOOMS OTHERN					
Games	Started	Ended (UNC win vs)			
8	3/1/1911 at Virginia	12/29/1913 at Charlotte YMCA (43-32)			
8	1/4/2003 at Miami	11/24/2003 at Davidson (91-68)			
7	1/9/1964 at Wake Forest	12/5/1964 at South Carolina (82-71)			
6	2/3/1921 at VMI	2/10/1921 at Lynchburg Elks (38-15)			
6	1/16/1943 at Washington & Lee	12/20/1943 at Seymour Johnson			
		Field (48-42)			
6	2/18/2001 at Clemson	1/27/2002 at Clemson (87-69)			
5	on eight occasions (latest: 2/2/2002-3/	(4/2002)			

WINNING STREAK VS. ACC OPPONENTS						
Games	Started	Ended (UNC loss against)				
25	12/8/1956 vs. Clemson	1/11/1958 by Maryland (61-74)				
17	3/4/1967 vs. Duke	2/28/1968 by South Carolina (86-87)				
17	2/11/1982 vs. Maryland	2/16/1983 by Maryland (94-106)				
16	1/8/1986 vs. Maryland	3/8/1987 by NC State (67-68)				
15	1/7/1984 vs. NC State	3/10/1984 by Duke (75-77)				
15	2/6/1997 vs. Florida State	1/14/1998 by Maryland (83-89) OT				

	LOSING STREAK VS. ACC OPPONENTS						
Games	Started	Ended (UNC win vs)					
7	2/1/2020 by Boston College	2/25/2020 vs. NC State (85-79)					
6	12/8/2019 by Virginia	1/25/2020 vs. Miami (94-71)					
5	1/5/2002 by Wake Forest	1/27/2002 vs. Clemson (87-69)					
5	1/31/2002 by Duke	2/17/2002 vs. Florida State (95-85)					
5	1/22/2003 by Maryland	2/8/2003 vs. Florida State (61-60)					
4	1/19/1954 by NC State	2/13/1954 vs. Clemson (72-56)					
4	2/3/1962 by Duke	2/16/1962 vs. Clemson (69-59)					
4	2/18/1964 by Maryland	3/5/1964 vs. South Carolina (80-63)					
4	2/19/1992 by Virginia	3/4/1992 vs. Georgia Tech (79-75)					
4	3/8/1996 by Clemson	1/15/1997 vs. NC State (59-56)					
4	1/31/2010 by Virginia	2/13/2010 vs. NC State (74-61)					



100-POINT GAMES

Date	Opponent	Place	W-L	UNC-Oppt	Date	Opponent	Place	W-L	UNC-Oppt
Dec. 3, 1951	Furman	A	W	100-57	Feb. 12, 1977	Tulane	GBO	W	106-94
Jan. 10, 1956	Virginia Clemson	H A	W W	101-65 103-99	Feb. 16, 1977 Dec. 10, 1977	South Florida	H A	W W	100-65 101-43
Jan. 14, 1956 Feb. 7, 1956	William & Mary	Н	W	115-63	Dec. 23, 1977	William & Mary Tulane	A	W	101-43
Jan. 12, 1957	Virginia	Н	W	102-90	Feb. 4, 1978	Virginia Tech (1)	CHAR	W	100-103
Feb. 1, 1958	South Carolina	A	W	115-88	Dec. 30, 1978	Niagara (9)	ROCH	W	121-69
1 eb. 1, 1550	South Caronna	Α	**	115-00	Mar. 2, 1979	*Maryland (6)	GBO	W	102-79
Jan. 13, 1962	Virginia	GBO	W	100-71	,,	, (2,			
Feb. 23, 1963	Duke (1)	Α	L	93-106	Jan. 24, 1981	Georgia Tech	Н	W	100-60
Dec. 9, 1963	Kentucky	Α	L	80-100	Dec. 18, 1982	Texas-Pan Am (10)	TUL	W	106-50
Dec. 16, 1963	Tulane	Α	W	109-81	Jan. 15, 1983	Virginia	Α	W	101-95
Feb. 29, 1964	Duke	Н	L	69-104	Jan. 22, 1983	Duke	Н	W	103-82
Dec. 10, 1964	Tulane	Н	W	111-74	Feb. 16, 1983	Maryland	Α	L	94-106
Dec. 12, 1964	Indiana	A	L	81-107	Feb. 24, 1983	Wake Forest	Н	W	100-85
Jan. 6, 1965	Wake Forest	A	L	85-107	Mar. 5, 1983	Duke	A	W	105-81
Feb. 6, 1965	NYU Walaa Farrant	GBO	W	100-78	Mar. 11, 1983	*Clemson (11)	ATL	W	105-79
Feb. 9, 1965 Feb. 23, 1965	Wake Forest Virginia	H H	W W (2 OT)	107-91 105-101	Dec. 21, 1983 Jan. 25, 1984	Dartmouth Wake Forest	H H	W W	103-58 100-63
Dec. 8, 1965	Richmond	H	W (2 01)	127-76	Nov. 24, 1985	UCLA	H	W	100-03
Dec. 16, 1965	Florida State	H	W	115-80	Nov 26, 1985	Iona	H	W	110-67
Dec. 31, 1965	West Virginia (2)	RAL	Ľ	97-102	Dec. 7, 1985	Rutgers	GBO	W	114-71
Feb. 3, 1966	Wake Forest	Н	W	115-87	Dec. 27, 1985	Manhattan (12)	MIA	W	129-45
Feb. 7, 1966	South Carolina	Н	W	104-70	Dec. 28, 1985	Brown (12)	MIA	W	115-63
Dec. 27, 1966	Furman	GBO	W	101-56	Dec. 31, 1985	Florida State	CHAR	W	109-64
Dec. 30, 1966	Ohio State	CHAR	W	105-82	Nov. 29, 1986	Hawaii Loa (13)	Α	W	118-80
Jan. 28, 1967	Virginia	Н	W	103-76	Dec. 3, 1986	Stetson	Н	W	100-64
Feb. 25, 1967	Virginia Tech	Н	W	110-78	Dec. 6, 1986	Miami (Fla.)	Н	W	122-77
Dec. 6, 1967	Kent	Н	W	107-83	Jan. 28, 1987	Clemson	Α	W	108-99
Jan. 13, 1968	Clemson	Α	W	115-83	Feb. 18, 1987	East Tennessee State	Н	W	118-65
Feb. 6, 1968	Virginia	H	W	108-64	Mar. 12, 1987	^Pennsylvania (14)	CHAR	W	113-82
Dec. 3, 1968	Oregon	Н	W	106-73	Mar. 14, 1987	^Michigan (14)	CHAR	W	109-97
Dec. 9, 1968	Vanderbilt	CHAR	W	100-78	Dec. 30, 1987	Nevada	A	W	115-91 123-97
Dec. 30, 1968	Princeton (3)	NYC	W W	103-76 101-70	Mar. 19, 1988	^Loyola Mrymt (15)	SLC H	W W	123-97
Jan. 14, 1969 Feb. 1, 1969	Georgia Tech Maryland	A H	W	101-70	Nov. 18, 1988 Nov. 25, 1988	Chattanooga (16) Indiana (16)	NYC	W	106-92
Feb. 8, 1969	Florida State	GBO	W	100-82	Dec. 19, 1988	UCLA	Н	W	104-78
Feb. 15, 1969	Clemson (1)	CHAR	W	107-81	Dec. 22, 1988	Towson State	HER	W	102-74
Feb. 22, 1969	The Citadel	Н	W	106-59	Dec. 29, 1988	San Diego State	A	W	103-92
Mar. 22, 1969	^Drake (4)	LOU	L	84-104	Jan. 3, 1989	Pepperdine	Α	W	102-80
Dec. 1, 1969	Florida Southern	Н	W	112-47	Jan. 15, 1989	Virginia	Α	L	83-106
Dec. 3, 1969	Mercer	Н	W	100-52	Feb. 21, 1989	Nevada	Н	W	109-86
					Feb. 25, 1989	Clemson	Н	W	100-86
Feb. 13, 1970	Clemson (1)	CHAR	W	110-66	Nov. 30, 1989	Alabama	Α	L	93-101
Feb. 14, 1970	Georgia Tech (1)	CHAR	L	95-104	Dec. 27, 1989	Kentucky	LOU	W	121-110
Dec. 1, 1970	East Tennessee State	Н	W	109-79	Dec. 30, 1989	Colorado (17)	DEN	W	106-101
Dec. 5, 1970	William & Mary	A	W	101-72	F-1 1 1000	O	^		75 100
Dec. 12, 1970 Dec. 22, 1970	Creighton Utah	CHAR A	W L	106-86 86-105	Feb. 1, 1990 Nov. 27, 1990	Georgia Tech Jacksonville	A H	L W	75-102 104-61
Jan. 2, 1971	Tulane	CHAR	W	101-79	Dec. 1, 1990	Iowa State (18)	CHAR	W	118-93
Jan. 30, 1971	Maryland	Н	W	105-79	Jan. 3, 1991	Cornell	A	W	108-64
Feb. 17, 1971	Maryland	A	W	100-76	Jan. 9, 1991	Maryland	Н	W	105-73
Dec. 2, 1971	Rice	Н	W	127-69	Feb. 18, 1991	The Citadel	Н	W	118-50
Jan. 8, 1972	Furman	Н	W	118-66	Mar. 15, 1991	^Northeastern (19)	SYR	W	101-66
Feb. 7, 1972	NC State	Н	W	101-78	Dec. 1, 1991	Cornell	Н	W	109-66
Feb. 12, 1972	Georgia Tech (1)	CHAR	W	118-73	Dec. 7, 1991	Central Florida	Н	W	101-72
Mar. 25, 1972	^Louisville (5)	LA	W	105-91	Jan. 9, 1992	Clemson	Н	W	103-69
Nov. 25, 1972	St. Thomas (Fla.)	Н	W	107-62	Feb. 27, 1992	Florida State	Α	L	96-110
Dec. 5, 1972	Dartmouth	GBO	W	128-86	Dec. 1, 1992	Old Dominion	Н	W	119-82
Jan. 4, 1973	Furman	CHAR	W	100-67	Dec. 4, 1992	South Carolina (18)	CHAR	W	108-67
Feb. 9, 1973	Georgia Tech (1)	CHAR	W	107-72	Dec. 5, 1992	Texas (18)	CHAR	W	104-68
Feb. 21, 1973 Dec. 8, 1973	Miami (Ohio) Vermont	H H	L W	92-102 103-48	Dec. 20, 1992 Dec. 30, 1992	Butler Hawaii	A	W W	103-56 101-84
Dec. 10, 1973	Kentucky	GBO	W	103-46	Jan. 7, 1993	NC State	A A	W	101-64
Dec. 28, 1973	St. Thomas (Fla.)	A	W	112-72	Jan. 9, 1993	Maryland	Н	W	101-73
Jan. 9, 1974	Clemson	A	W	102-90	Feb. 6, 1993	NC State	H	W	104-58
Feb. 9, 1974	Georgia Tech (1)	CHAR	W	112-70	Mar. 12, 1993	*Maryland (20)	CHAR	W	102-66
Feb. 16, 1974	Florida State	GBO	W	104-85	Mar. 20, 1993	^Rhode Island (21)	W-S	W	112-67
Mar. 8, 1974	*Maryland (6)	GBO	Ľ	85-105	Nov. 17, 1993	Western Kentucky (22		W	101-87
Nov. 30, 1974	St. Thomas (Fla.)	Н	W	101-74	Dec. 20, 1993	Pittsburgh	Α	W	106-93
Jan. 11, 1975	Howard	Н	W	109-67	Jan. 2, 1994	Marshall	Н	W	116-62
Jan. 29, 1975	Wake Forest	Н	W	101-91	Jan. 15, 1994	Clemson	Н	W	106-62
Feb. 8, 1975	Georgia Tech (1)	CHAR	W	111-81	Jan. 24, 1994	Butler	Н	W	104-64
Mar. 6, 1975	*Wake Forest (6)	GBO	W (OT)	101-100	Dec.17, 1994	VMI	Н	W	129-89
Mar. 22, 1975	^Boston College (7)	PROV	W	110-90	Jan. 7, 1995	Maryland	Н	W	100-90
Nov. 29, 1975	Howard	H	W	115-75	Jan. 25, 1995	Florida State	Н	W (O OT)	100-70
Dec. 20, 1975	East Tennessee State	A	W (4OT)	104-67	Feb. 2, 1995	Duke Bathuna Caaliman	A	W (2 OT)	102-100
Feb. 14, 1976 Dec. 20, 1976	Tulane Brigham Young	A H	W (40T) W	113-106 113-93	Dec. 2, 1996 Dec. 15, 1996	Bethune-Cookman VMI	H A	W	106-62 105-61
Dec. 20, 1976 Dec. 27, 1976	Oral Roberts (8)	п PORT	W	113-93	Nov. 27, 1997	UCLA (23)	AN	W	105-61
200. 27, 1370	Olai Mobella (O)	IONI	4.4	100-04	1104. 61, 1331	OOLN (20)	AIN	¥ ¥	102-00

_	_			
Date	Opponent Clarida Stata	Place	W-L	UNC-Oppt
Jan. 24, 1998 Feb. 8, 1998	Florida State Georgia Tech	H A	W W (OT)	103-55 107-100
Dec. 4, 1999	UNLV (24)	CHAR	W	102-78
,				
Dec. 27, 2001	NC A&T	Н	W	104-66
Jan. 9, 2002	Maryland (4)	A	L W	79-112
Dec. 7, 2003 Dec. 20, 2003	George Mason Wake Forest (14)	H H	L (3 OT)	115-81 114-119
Dec. 30, 2003	Coastal Carolina	H	W W	105-72
Jan. 11, 2004	Georgia Tech (8)	Н	W	103-88
Nov. 24, 2004	lowa (25)	Maui	W	106-92
Dec. 12, 2004	Loyola (Md.)	Н	W	109-60
Dec. 30, 2004 Jan. 2, 2005	Cleveland State	H H	W	107-64 105-66
Jan. 8, 2005	William and Mary Maryland	H	W	109-75
Jan. 29, 2005	Virginia	Α	W	110-76
Nov. 22, 2005	Cleveland State	Н	W	112-55
Nov. 14, 2006	Sacred Heart (26)	CHAR	W	103-81
Nov. 19, 2006	Gardner-Webb	H	W	103-50
Nov. 24, 2006 Dec. 19, 2006	Tennessee (27) Florida Atlantic	NYC H	W	101-87 105-52
Jan. 3, 2007	Penn	H	W	102-64
Jan. 31, 2007	Miami	Н	W	105-64
Feb. 10, 2007	Wake Forest	Н	W	104-67
Nov. 18, 2007	lona	H	W	107-72
Nov. 20, 2007	South Carolina State Penn	H A	W W	110-64
Dec. 4, 2007 Dec. 22, 2007	UC Santa Barbara	Н	W	106-71 105-70
Dec. 27, 2007	Nevada	H	W	106-70
Feb. 10, 2008	Clemson	Н	W (2 OT)	103-93
Mar. 21, 2008	^Mt. St. Mary's (28)	RAL	W	113-74
Mar. 23, 2008	^Arkansas (28)	RAL	W	108-77
Nov. 24, 2008 Nov. 26, 2008	Chaminade (25) Notre Dame (25)	Maui Maui	W	115-70 102-87
Nov. 30, 2008	UNC Asheville	Н	W	116-48
Dec. 13, 2008	Oral Roberts	Н	W	100-84
Jan. 7, 2009	College of Charleston	Н	W	108-70
Feb. 3, 2009	Maryland	Н	W	108-91
Feb. 11, 2009	Duke Coorgin Took	A	W	101-87
Feb. 28, 2009 Mar. 19, 2009	Georgia Tech ^Radford (29)	H GBO	W	104-74 101-58
Dec. 12, 2009	Presbyterian	Н	W	103-64
Dec. 19, 2009	Texas (30)	ARL	L	90-103
Nov. 18, 2010	Hofstra (31)	PR	W	107-63
Jan. 2, 2011 Feb. 1, 2011	Saint Francis (Pa.) Boston College	H A	W W	103-54 106-74
Mar. 18, 2011	^Long Island (32)	CHAR	W	102-87
Nov. 20, 2011	Mississippi Valley (33)	Н	W	101-75
Nov. 22, 2011	Tennessee State (33)	Н	W	102-69
Dec. 29, 2011	Elon	Н	W	100-62
Jan. 1, 2012 Nov. 21, 2012	Monmouth Chaminade (25)	H Maui	W W	102-65 112-70
Dec. 1, 2012	UAB	Н	W	102-84
Feb. 22, 2014	Wake Forest	Н	W	105-72
Nov. 16, 2014	Robert Morris	Н	W	103-59
Dec. 7, 2014	East Carolina	Н	W	108-64
Jan. 4, 2016 March 25, 2016	Florida State ^Indiana (34)	A PHI	W W	106-90 101-86
Nov. 21, 2016	Chaminade (25)	MAUI	W	101-60
Nov. 22, 2016	Oklahoma State (25)	MAUI	W	107-75
Dec. 17, 2016	Kentucky (35)	LV	L	100-103
Dec. 28, 2016	Monmouth	Н	W	102-74
Jan. 8, 2017 March 17, 2017	NC State	H GRNVI	W W	107-56 103-64
March 17, 2017 Nov. 23, 2017	^Texas Southern (36) Portland (37)	GRNVL PORT-MC	W	103-64
Dec. 6, 2017	Western Carolina	H	W	102-78
Nov. 9, 2018	Elon	A	W	116-67
Nov. 16, 2018	Tennessee Tech	Н	W	108-58
Nov. 19, 2018	Saint Francis	Н	W	101-76
Dec. 15, 2018 Jan. 21, 2019	Gonzaga Virginia Tech	H H	W W	103-90 103-82
Feb. 5, 2019	NC State	Н	W	113-96
March 10, 2021	*Notre Dame	GBO	W	101-59



LUKE MAYE scored 30 points in Carolina's 113-96 win over NC State on Feb. 5, 2019. The 113 points were the 205th time the Tar Heels hit the century mark and the most UNC ever scored against the Wolfpack.

Carolina in 100-point games: 206-20

ACC Tournament: 5-0 when scoring 100 (0-1 when allowing 100) **NCAA Tournament:** 13-0 when scoring 100 (0-1 when allowing 100)

By Decades: 50s: 6-0; 60s: 27-7; 70s: 39-4; 80s: 35-3; 90s: 34-2; 00s: 35-2; 10s: 29-2; 20s: 1-0

Record when Roy Williams' teams scored 100: 64-2 (0-3 when allowing 100) Record when Matt Doherty's teams scored 100: 2-0 (0-1 when allowing 100) Record when Bill Guthridge's teams scored 100: 4-0 (1-0 when allowing 100) Record when Dean Smith's teams scored 100: 131-0 (7-16 when allowing 100) Record when Frank McGuire's teams scored 100: 5-0 Record when Tom Scott's teams scored 100: 1-0

Legend for 100-Point Games at Neutral Sites

- (1) North-South Doubleheader
- (2) Triangle Doubleheader, Reynolds Coliseum, Raleigh
- (3) ECAC Holiday Festival, Madison Square Garden, New York City
- (4) NCAA Final Four, Freedom Hall, Louisville, Ky.
- (5) NCAA Final Four, Sports Arena, Los Angeles
- (6) ACC Tournament, Greensboro Coliseum, Greensboro
- (7) NCAA East Regional, Providence Civic Center, Providence, R.I. (8) Far West Classic, Portland Memorial Coliseum, Portland, Ore.
- (9) Kodak Classic, Rochester War Memorial Coliseum, Rochester, N.Y.
- (10) Oil City Classic, Mabee Center, Tulsa, Okla.
- (11) Atlantic Coast Conference Tournament, The Omni, Atlanta
- (12) Orange Bowl Classic, James L. Knight Center, Miami
- (13) Hawaii Thanksgiving Festival (14) NCAA East Regional, Charlotte Coliseum, Charlotte
- (15) NCAA West Regional, Jon M. Huntsman Center, Salt Lake City
- (16) Dodge Pre-Season National Invitation Tournament
- (17) Mile High Classic, Freedom Hall, Louisville, Ky.
- (18) Diet Pepsi Tournament of Champions, Charlotte Coliseum, Charlotte
- (19) NCAA East Regional, Carrier Dome, Syracuse, N.Y.
- (20) ACC Tournament, Charlotte Coliseum, Charlotte
- (21) NCAA East Regional, Lawrence B. Joel Veterans Memorial Coliseum, Winston-Salem
- (22) Pre-Season National Invitation Tournament
- (23) Great Alaska Shootout, Sullivan Arena, Anchorage, Alaska
- (24) Food Lion MVP Classic, Charlotte
- (25) Maui Invitational, Lahaina Civic Center, Lahaina, Maui
- (26) Dick's Sporting Goods Preseason NIT, Charlotte Coliseum, Charlotte
- (27) Dick's Sporting Goods Preseason NIT, Madison Square Garden, New York City
- (28) NCAA East Regional, RBC Center, Raleigh
- (29) NCAA South Regional, Greensboro Coliseum, Greensboro
- (30) Dallas Cowboys Stadium, Arlington, Texas
- (31) Puerto Rico Tip-Off, San Juan, P.R.
- (32) NCAA East Regional, Time Warner Cable Arena, Charlotte
- (33) Las Vegas Invitational, Chapel Hill
- (34) NCAA East Regional, Wells Fargo Center, Philadelphia, Pa.
- (35) CBS Sports Classic, T-Mobile Arena, Las Vegas
- (36) NCAA South Regional, Bon Secours Wellness Arena, Greenville, S.C.
- (37) PK80, Moda Center, Portland, Ore.



OVERTIME GAMES

Date	Opponent	Place	W/L	UNC	Oppt
Feb. 15, 1913	Wake Forest	Α	Ĺ	21	22
Jan. 30, 1914	Guilford	A	W	23	22
Feb. 8, 1915	Virginia	RAL	L	29	30
	VMI	A	W		
Feb. 12, 1916				25	23
Jan. 8, 1920	Durham YMCA	A	<u>L</u>	30	34
Feb. 20, 1922	Virginia	A	L	29	31
Feb. 6, 1926	Navy	Α	L (2 OT)	30	31
Feb. 8, 1926	Harvard	A	L (OT)	37	40
Feb. 9, 1929	Princeton	Α	L	19	20
Feb. 10, 1931	Maryland	Α	L	31	33
Feb. 8, 1932	Virginia	А	W	26	24
Feb. 25, 1933	South Carolina (1)	RAL	L (2 OT)	32	34
Jan. 24, 1936	Virginia	A	L L	30	33
Feb. 6, 1936	Duke	Ĥ	Ĺ	34	36
		A		35	34
Feb. 24, 1936	Clemson		W		
Feb. 28, 1936	VMI	Н	W	35	31
Jan. 9, 1937	Davidson	CHAR	L	33	35
Jan. 20, 1939	Maryland	A	L	32	34
Feb. 12, 1942	NC State	Α	L	30	32
Feb. 21, 1942	Navy	Α	L	39	42
Feb. 26, 1942	Duke	Α	L	40	41
Dec. 9, 1944	Camp Butner	DURHAM		43	41
Jan. 9, 1946	Duke	Н	L	46	51
March 23, 1946	^ Ohio State (2)	NYC	W	60	57
	NC State	H	L	46	
Feb. 1, 1947					48
Dec. 7, 1949	Lenoir-Rhyne	A	L (3 OT)	78	79
Dec. 28, 1949	Rhode Island (3)	RAL	L	60	65
Jan. 26, 1952	NC State	Н	L	53	58
Feb. 18, 1952	Davidson	Α	L	71	76
Feb. 3, 1953	Richmond	Α	L (2 OT)	82	87
Jan. 14, 1956	Clemson	А	W (2 OT)	103	99
Dec. 15, 1956	South Carolina	A	W	90	86
Feb. 5, 1957	Maryland	Α	W (2 OT)	65	61
March 22, 1957	^ Michigan State (4)	KC	W (2 OT)	74	70
		KC			
March 23, 1957	^ Kansas (4)		W (3 OT)	54	53
Feb. 25, 1961	Duke	H	W	69	66
Jan. 5, 1963	Notre Dame	Α	W	76	68
Jan. 16, 1963	NC State	Н	W	67	65
Dec. 3, 1963	Clemson	A	L (2 OT)	64	66
Jan. 18, 1964	Virginia Tech	Н	L (2 OT)	88	90
Feb. 14, 1964	Clemson (5)	CHAR	L (2 OT)	90	97
		Н	W (2 OT)	105	101
Feb. 23, 1965	Virginia				
March 17, 1967	^ Princeton (6)	CP	W	78	70
March 2, 1968	Duke	A	L (3 OT)	86	87
March 8, 1968	* South Carolina (7)	CHAR	W	82	79
Feb. 16, 1972	Maryland	A	L	77	79
March 8, 1973	* Wake Forest (8)	GBO	L	52	54
March 2, 1974	Duke	Н	W	96	92
Jan. 3, 1975	Duke (9)	GBO	L	96	99
Jan. 18, 1975	NC State	Α	L	85	88
March 6, 1975	* Wake Forest (8)	GBO	W	101	100
March 7, 1975	* Clemson (8)	GBO	W	76	71
Jan. 25, 1976	Maryland	Н	W	95	93
,					
Jan. 28, 1976	Wake Forest	A	W	88	85
Feb. 14, 1976	Tulane	Α	W (4 OT)	113	106
Nov. 27, 1976	Wake Forest (9)	GBO	L	96	97
Jan. 4, 1978	Clemson	Α	W	79	77
Jan. 6, 1979	Virginia	Н	W (2 OT)	86	74
Feb. 3, 1979	Virginia Tech	CHAR	W	92	80
Feb. 14, 1980	Rutgers	NYC	W	73	70
March 9, 1980	^ Texas A&M (10)	DTX	L (2 OT)	61	78
Feb. 3, 1981		Н		79	
	Virginia		L		80
Feb. 28, 1981	Duke	A	L	65	66
Dec. 28, 1981	Penn State (11)	SC	W	56	50
Nov. 20, 1982	St. John's (N.Y.) (12)	SPR	L	74	78
Nov. 30, 1982	Tulane	Н	W (3 OT)	70	68
March 12, 1983	* NC State (13)	ATL	L	84	91
March 3, 1984	Duke	Н	W (2 OT)	96	83
March 8, 1985	* Wake Forest (13)	ATL	W	72	61
			W	78	
Feb. 4, 1986	Georgia Tech	A			77 77
Feb. 20, 1986	Maryland	H	L	72	77
Dec. 30, 1986	SMU (14)	A	W	88	86
Feb. 8, 1987	Virginia	Н	W	74	73
March 7, 1987	* Virginia (15)	MD	W (2 OT)	84	82
Nov. 21, 1987	Syracuse (12)	SPR	W	96	93
Jan. 6, 1988	Fordham	GBO	W	76	67
Feb. 11, 1988	NC State	Н	W	75	73
March 9, 1990	* Virginia (7)	CHAR	L L	85	92
Jan. 12, 1991	Virginia	A	W (2 OT)	89	86
March 28, 1993	^ Cincinnati (16)	ERNJ	W	75	68
Nov. 24, 1993	Massachusetts (17)	NYC	L	86	91
March 12, 1994	* Wake Forest (7)	CHAR	W	86	84
,					

Date	Opponent	Place	W/L	UNC	Oppt
Feb. 2, 1995	Duke	A	W (2 OT)	102	100
March 11, 1995	* Maryland (8)	GBO	W (2 01)	97	92
March 12, 1995	* Wake Forest (8)	GBO	Ë	80	82
Jan. 6, 1996	Maryland	A	w	88	86
Feb. 10, 1996	Georgia Tech	Н	Ë	83	92
Dec. 27, 1997	Georgia	А	W	82	80
Jan. 14, 1998	Maryland	Α	L	83	89
Feb. 8, 1998	Georgia Tech	Α	W (2 OT)	107	100
March 7, 1998	* Maryland (8)	GBO	W	83	73
March 14, 1998	^ UNC Charlotte (18)	HTF	W	93	83
Dec. 12, 1998	UNC Charlotte	Н	W	75	73
Feb. 23, 1999	Wake Forest	Н	W	68	65
Feb. 3, 2000	Duke	Н	L	86	90
March 1, 2000	Georgia Tech	Н	W	74	72
Jan. 4, 2003	Miami	Α	L	61	64
Feb. 25, 2003	NC State	Н	L	67	75
(Head Coach Roy Willia			. (O OT)		110
Dec. 20, 2003	Wake Forest	Н	L (3 OT)	114	119
Jan. 22, 2004	Florida State	A	L	81	90
Feb. 5, 2004	Duke	<u>H</u>	<u>L</u>	81	83
Feb. 13, 2007	Virginia Tech	H ERNJ	L	80	81 96
March 25, 2007	^ Georgetown (16) Clemson	A EKINJ	W	90	88
Jan. 6, 2008 Feb. 3, 2008	Florida State	A	W	84	73
Feb. 10, 2008	Clemson	Ĥ	W (2 OT)	103	93
Feb. 21, 2009	Maryland	A	W (2 01)	85	88
Jan. 4, 2010	College of Charleston	A	<u> </u>	79	82
March 30, 2010	~ Rhode Island (19)	NYC	w	68	67
March 12, 2011	* Clemson (8)	GBO	W	92	87
March 23, 2012	^ Ohio (20)	STL	W	73	65
Feb. 2, 2013	Virginia Tech	Н	W	72	60
Dec. 21, 2013	Davidson	Н	W	97	85
Feb. 26, 2014	NC State	Α	W	85	84
Jan. 18, 2015	Duke	Α	L	90	92
Jan. 31, 2015	Louisville	Α	L	68	78
Jan. 3, 2017	Clemson	Α	W	89	86
Jan. 27, 2018	NC State	Н	L	91	95
Feb. 9, 2019	Miami	Н	W	88	85
Jan. 11, 2020	Clemson	Н	L	76	79
Jan. 22, 2020	Virginia Tech	Α	L (2 OT)	77	79
Feb. 8, 2020	Duke	Н	L	96	98

4 0T: Nov. 27, 1976- UNC 113, Tulane 106

3 0T: Dec. 7, 1949- Lenoir-Rhyne 79, UNC 78; March 22, 1957- UNC 74, Michigan State 70; March 23, 1957- UNC 54, Kansas 53; March 2, 1968- Duke 87, UNC 86; Nov. 30, 1982- UNC 70, Tulane 68; Dec. 20-, 2003- Wake Forest 119, UNC

2 0T: 18 times (most recent: Jan. 22, 2020– Virginia Tech 79, UNC 77)

Carolina in Overtime: 63-59 (Home: 18-16; Away: 22-28; Neutral: 23-15; Smith Center: 9-10; ACC Tournament: 9-4; NCAA Tournament: 5-3; NIT: 1-0)

Coaching Records in Overtime: (Frank McGuire: 6-1; Dean Smith: 32-19; Bill Guthridge: 7-2; Matt Doherty: 0-2; Roy Williams: 11-13)

- (1) Southern Conference Tournament, Reynolds Coliseum, Raleigh (2) NCAA East Regional, Madison Square Garden, New York City (3) Dixie Classic, Reynolds Coliseum, Raleigh (4) NCAA Final Four, Municipal Auditorium, Kansas City, Mo. (5) North-South Doubleheader, Charlotte Coliseum, Charlotte (6) NCAA East Regional, Cole Field House, College Park, Md.

- (7) ACC Tournament, Charlotte Coliseum, Charlotte (8) ACC Tournament, Greensboro Coliseum, Greensboro
- (9) Big Four Tournament, Greensboro Coliseum, Greensboro
- (10) NCAA Midwest Regional, NTSU Coliseum, Denton, Texas
- (11) Cable Car Classic, Toso Pavilion, Santa Clara, Calif.
- (12) Hall of Fame Tipoff Classic, Springfield Civic Center, Springfield, Mass.
- (13) ACC Tournament, The Omni, Atlanta
- (14) Dallas Morning News Classic, Dallas
- (15) ACC Tournament, Capital Centre, Landover, Md. (16) NCAA East Regional, Meadowlands, East Rutherford, N.J.
- (17) Pre-Season NIT, Madison Square Garden, New York City
- (18) NCAA East Regional, Hartford, Conn.
- (19) NIT, Madison Square Garden, New York City
- (20) NCAA Midwest Regional, Edward Jones Dome, St. Louis
- * ACC Tournament, ^ NCAA Tournament, ~ NIT



FAMOUS COMEBACKS, BUZZER BEATERS

1957 Season

The Tar Heels had to pull out numerous close games to preserve their perfect 32-0 record and NCAA title. Win No. 17 was a 65-61 triumph over Maryland in double overtime. Tommy Kearns' free throws provided the winning margin in the 18th consecutive win, 75-73, over Duke. The Tar Heels beat Wake Forest for the fourth time in that one year in the ACC Tournament semifinals. Carolina trailed with less than a minute left, but squeaked out a 61-59 win.

Those close games were nothing compared to the drama that unfolded in the Final Four in Kansas City. The Tar Heels won back-to-back triple overtime games against Michigan State and Kansas to capture UNC's first NCAA championship. Pete Brennan's jumper against Michigan State was a key play that extended the game into the second overtime. Joe Quigg's two free throws with six seconds remaining in the third overtime gave Carolina a 54-53 win over Kansas and Wilt Chamberlain in the final. In 1999, Sports Illustrated selected the 1957 NCAA title game as its second-favorite game of all-time.

UNC 87, Davidson 85

March 15, 1969

Charlie Scott almost single-handedly carried the Tar Heels to victory in the NCAA East Regional final in College Park, Md. Scott connected on 10 of 14 field goal attempts in the second half. Davidson had the ball with 1:05 remaining and the score tied, 85-85, but Gerald Tuttle drew a charge for the Tar Heels. Scott hit a 20-footer with three seconds left and Carolina advanced to its third consecutive Final Four.

UNC 73, Duke 71

January 19, 1974

The Tar Heels defeated the Blue Devils on a last-second shot at Cameron Indoor Stadium. The Tar Heels rallied to tie the score and Duke had the ball at half-court with four seconds left. Bobby Jones stole the inbounds pass and hit an off-balance lay-up with one second left to give Carolina a 73-71 win.

UNC 96, Duke 92 (0T)


March 2, 1974

In one of the most famous comebacks in college basketball, the Tar Heels rallied from eight points down with 17 seconds remaining against Duke to force overtime. Trailing 86-78, Bobby Jones made both ends of a one-and-one with just 17 seconds left. John Kuester cut the deficit to four with 13 seconds to play with a lay-up after Duke threw away the inbounds pass. The Blue Devils again lost the inbounds pass and Jones cut the deficit to two on a put-back off an Ed Stahl miss. Six seconds remained. The Tar Heels fouled Pete Kramer with four seconds left, and he missed the front end of the one-and-one. Stahl grabbed the rebound and called a timeout with three ticks left. Mitch Kupchak in-bounded the ball to Walter Davis, who launched a 25-foot shot as time expired. The shot banked off the glass to tie the score at 86-86. Carmichael Auditorium erupted and Carolina went on to win 96-92 in overtime.

UNC 101, Wake Forest 100 (0T)

March 6, 1975

Carolina trailed Wake Forest, 90-82, with 50 seconds remaining in the ACC quarterfinals. Phil Ford hit a 20-footer with 43 ticks left and Mitch Kupchak followed a Deacon turnover with a driving layup with 34 seconds to play. Wake Forest's inbounds pass grazed the scoreboard, turning the ball back to Carolina. Walter Davis scored to make it 90-88 with 29 seconds left. The Deacons failed to convert two one-and-one opportunities before Brad Hoffman drove the baseline and nailed a 12-footer to tie the game with two seconds left. The Tar Heels pulled out the 101-100 win in overtime and went on to capture the ACC title two days later.



UNC 70, NC State 69 (photo above)

January 17, 1979

Carolina charged out to a 40-19 halftime lead and led by 17 with 10:30 to play, but the Wolfpack got hot. Kenny Matthews hit a jumper with 32 seconds left that gave State a 69-68 lead. Dudley Bradley missed a jumper for the Tar Heels and State grabbed the rebound with 16 seconds left. Reynolds Coliseum celebrated. But Bradley stole the ball from Clyde Austin at mid-court and drove in for the game-winning dunk and a 70-69 triumph.

UNC 63, Georgetown 62

March 29, 1982

Michael Jordan hit a jumper from the left wing with 17 seconds to play to give Dean Smith his first national championship. Final Four MVP James Worthy had 28 points, but it was the freshman Jordan who took a pass from Jimmy Black and made the game-winning shot. Worthy stole an errant pass from Hoya forward Fred Brown in the final seconds to clinch the title.

UNC 70, Tulane 68 (3 0T)


November 30, 1982

John Williams made two free throws with eight seconds to play to give Tulane a 53-51 edge. Michael Jordan was whistled for an offensive foul with four seconds remaining, and it appeared the Tar Heels would start a season with three successive losses for the first time since 1928-29. However, Jordan stole the inbounds pass and hit a 24-foot prayer at the buzzer to tie the game. Carolina prevailed, 70-68, in triple overtime.

UNC 64, Virginia 63

February 10, 1983

Carolina trailed second-ranked Virginia by 16 points in the second half and was down 63-53 with 4:12 remaining. Jimmy Braddock hit a three-pointer and Matt Doherty and Sam Perkins each converted one-and-ones to close the gap to 63-60 with 2:54 remaining. Virginia held the ball and Perkins was forced to foul Ralph Sampson with 1:20 left. The All-America center missed the front end of his one-and-one. Brad-



dock missed a three-pointer, but Michael Jordan was there to put in the rebound. As Rick Carlisle dribbled up-court, Jordan stole the ball and slammed it home for a 64-63 Tar Heel lead. Carlisle missed a last-second shot and Jordan grabbed the rebound in front of a delirious Carmichael crowd.

UNC 75, Maryland 74

January 9, 1985

Lefty Driesell's Maryland Terrapins seemed poised to knock off Carolina at Carmichael Auditorium. The Terps led 72-69 with 23 seconds left and Keith Gatlin on the line for a one-and-one. The 83 percent foul shooter missed the front end and UNC's Kenny Smith sank a jump shot with 16 seconds left. Adrian Branch, a 78 percent free-throw shooter, also missed. Dave Popson provided the winning points with a high-arcing jumper with nine seconds to play. Curtis Hunter's steal and free throws secured the win.

UNC 60, Notre Dame 58

March 16, 1985

In the second round of the NCAA Tournament, the higher-seeded Tar Heels had to play at Notre Dame. Tied at 58 with 1:38 left, the Irish held for the last shot. Irish point guard David Rivers lost control of the ball, enabling Curtis Hunter to scoop it up and make a lead pass to Kenny Smith. Smith slammed it home, then stole the inbounds pass to seal the win.

UNC 96, Syracuse 93 (OT)

November 21, 1987

Undermanned Carolina faced top-ranked Syracuse in the Hall of Fame Tip-Off Classic and the Orange led by 14 with 15:39 to play. Carolina stormed back and sent the game into overtime when freshman Pete Chilcutt hit a turnaround jumper at the horn to tie the game at 85.

UNC 80, James Madison 79

November 24, 1989

The Tar Heels trailed Lefty Driesell's Dukes, 79-70, with less than a minute to play in the Maui Classic. An offensive rebound basket by Rick Fox and a steal and three-pointer by Hubert Davis cut the deficit to four with 48 seconds to play. Pete Chilcutt hit a three to pull within one with 10 ticks remaining. The Tar Heels had one last chance after a JMU player stepped out of bounds and King Rice tossed an off-balance runner from the top of the key that banked in at the buzzer.

UNC 79, Oklahoma 77

March 17, 1990

The Tar Heels trailed No. 1 ranked Oklahoma, 74-73, with 55 seconds to play when Rick Fox nailed a three-pointer from 25 feet away. The Sooners answered with a conventional three-point play and led, 77-76, but King Rice was fouled with 10 seconds left. Rice hit the first shot, but missed the second. The rebound went out-of-bounds to Carolina with eight seconds to play. Fox hit a driving bank shot off the glass as time expired that gave the Tar Heels a 79-77 win and a 10th consecutive trip to the Sweet 16.

UNC 80, Wake Forest 78

February 8, 1992

Just three days after knocking off No. 1 Duke, Carolina rallied from 22 points behind to defeat Wake Forest, 80-78, on Brian Reese's jumper at the buzzer. The comeback was the largest in Tar Heel history. UNC trailed by 20 with 14:49 to play and by 11 with 6:17 to go before a 10-0 run cut the Deacs lead to 75-74. Pat Sullivan tied the game at 78 with a pair of free throws with 38 seconds left. Reese set up the final possession with a steal with 16 seconds to go. He drove the lane and missed, but grabbed his own rebound and launched a 12-footer at the buzzer for the win.

UNC 82, Florida State 77 (photo left)

January 27, 1993

The Seminoles jumped out to a 45-28 advantage at the half and later extended the lead to as many as 21 points. Carolina trailed 73-54 with less than nine minutes to play. The Tar Heels, keyed by a pair of three-pointers by Henrik Rodl, then ran off 15 straight points and Eric Montross hit a jump hook with 1:59 left to cut the FSU lead to 77-76. George Lynch stole a crosscourt pass by Charlie Ward and slammed the ball home to give Carolina a 78-77 lead. Clutch foul shooting by Donald Williams sealed the 82-77 victory. The Tar Heels outscored the Seminoles 28-4 over the last nine minutes.

1993 NCAA Tournament

The Tar Heels had to overcome double-digit deficits on three different occasions. Carolina trailed Arkansas, 25-14, more than 10 minutes into the first half of the East Regional semifinal. Sparked by George Lynch and Donald Williams, the Tar Heels went on a 14-3 run to tie the game at 28. Carolina fell behind 38-31 before knotting the score at 45 at halftime and eventually prevailing 80-74.

The Tar Heels trailed Cincinnati 29-14 in the regional final with less than seven minutes remaining in the first half. Nick Van Exel hit his sixth three-pointer of the half with 4:50 remaining to chalk up his 21st point and a 33-20 UC lead. Led by Derrick Phelps' defense, Carolina cut the deficit to one by halftime, held Van Exel to only two points in the final 20 minutes and pulled out a 75-68 overtime win.

The Tar Heels fell behind Michigan, 23-13, in the national championship game. Carolina went on a 12-2 run to tie the game, capped off by a three-pointer by Donald Williams. Carolina took a 42-36 halftime lead and went on to win the title, 77-71. Williams finished with 25 points and hit four free throws in the final minutes to secure the win.

UNC 86, Wake Forest 84 (0T)

March 12, 1994

The Tar Heels erased a five-point deficit in the final 1:15 of regulation to down the Demon Deacons, 86-84, in overtime in the ACC semifinals. Leading 81-78, Wake Forest chose to foul Derrick Phelps with 11.8 seconds left. Phelps made the first free throw and missed the second, but grabbed the rebound. He found Dante Calabria, whose baseline drive and basket with 3.8 ticks left tied the score at 81. Freshman Jerry Stackhouse took a pass from Phelps and hit a driving shot to win the game, 86-84. Carolina went on to win its 13th ACC title the next day with a 73-66 victory over Virginia.

UNC 62, Wake Forest 61

January 28, 1995

Winston-Salem was the stage for a battle between sophomore centers Rasheed Wallace and Tim Duncan. Duncan had 18 points, 17 rebounds and seven blocks, and Wallace countered with 17 points, 10 rebounds and three blocks. Carolina trailed Wake Forest 53-43 with 6:39 left. Strong inside play from Wallace and the three-point shooting of Jeff McInnis and Donald Williams brought UNC to within one at 61-60. Williams then hit a running one-hander from the right side of the lane with 5.5 seconds remaining for a 62-61 win.

UNC 102, Duke 100 (2 0T)

February 2, 1995

The Tar Heels jumped out to a 26-9 lead on a spectacular reverse dunk by Jerry Stackhouse over two Blue Devils. Duke pulled within five at halftime and led by as many as 12 in the second half. UNC battled back from a nine-point deficit with 6:18 remaining to force overtime. The Tar Heels led by nine, but Duke made three three-pointers, including a 30-footer from Jeff Capel at the buzzer, to knot the score at 95 and force a second overtime. Donald Williams hit a pair of 12-footers in the second OT and Jeff McInnis had a steal and lay-up with under a minute to play to give Carolina a 102-100 win. Stackhouse and Rasheed Wallace each had 25 points and Williams added 24 in one of the greatest college basketball games ever played.

UNC 73, Duke 72 (photo right)


January 31, 1996

The Blue Devils' lead was three when Ademola Okulaja grabbed an offensive rebound and scored to make it 69-68 with 1:55 to go. Steve Wojciechowski hit a three-pointer for a 72-68 Duke lead with 1:13 to play, but Shammond Williams countered with a three of his own 15 seconds later. Duke turned the ball over and the Tar Heels nearly returned the favor, but Williams forced a jump ball after a scramble. Possession favored UNC and Jeff McInnis drove into the lane and fed Serge Zwikker, whose shot was blocked by Greg Newton. Dante Calabria tipped the loose ball in for a 73-72 lead. Duke had one final chance to win, but Ricky Price's baseline jumper at the buzzer hit the front of the rim.

UNC 59, NC State 56

January 15, 1997

The Tar Heels began ACC play with three straight losses for the first time in history. Carolina led 36-28 at halftime, but did not score a field goal in the second half until the 8:09 mark and had just two baskets in the first 18 minutes of the second stanza. The Wolfpack led 56-47 with 2:00 to play, but the Tar Heels went on a 12-0 run to finish the game. Antawn Jamison began the rally by forcing a steal and Shammond Williams hit a lay-up to pull within seven. Williams hit a three-pointer and Jamison added a lay-up to pull within two points with 50 seconds to play. Trailing by one with 28 seconds left, Carolina fouled and State missed the front end of a one-and-one. The Tar Heels went ahead for good with 12 seconds to play as Ademola Okulaja fed Jamison on the low block for a lay-up. Vince Carter stole the inbounds pass after the go-ahead score to secure the win.



UNC 45, NC State 44

February 12, 1997

This was the lowest scoring output in a win during Dean Smith's 36 years as head coach. The Tar Heels trailed 28-19 at the half, but pulled within 42-41 with 7:25 to play. Neither team scored until a Damon Thornton basket with 2:03 left gave State a 44-41 advantage. Serge Zwikker scored for UNC to make it 44-43. With 12.3 seconds to play, Antawn Jamison forced a turnover and freshman point guard Ed Cota drove to the left baseline and lofted a floater which found the net with 4.5 seconds remaining. Vince Carter blocked State's last shot at the buzzer to clinch the victory.

UNC 107, Ga. Tech 100 (2 0T)

February 8, 1998

The Tar Heels let a seven-point lead slip away in the final minute of regulation, but Shammond Williams put on an awesome three-point shooting display as Carolina prevailed, 107-100, in double-overtime in Atlanta. Williams forced a second overtime with a pair of free throws with six seconds left in the first extra period. In the second OT, Williams scored 12 of his career-high 42 points, including two three-pointers.

UNC 74, Tennessee 69

March 24, 2000

Carolina was unranked for the first time in 10 years and entered the NCAA Tournament as the No. 8 seed. The Tar Heels trailed 10th-ranked Tennessee, 39-36, at halftime of the regional semifinal. The Vols led by two when UNC center Brendan Haywood fouled out with 8:03 left and led, 64-57, with 4:48 to play. But freshman Joseph Forte hit a three-pointer and Jason Capel had a steal and lay-up to make it 64-62 with 3:41 left. Ed Cota tied the game on a driving lay-up and followed with a jumper to give UNC the lead with 1:59 left. Forte, Julius Peppers and Cota each hit two free throws in the final 0:34 to cap a 15-3 Tar Heel run and a 74-69 win.

UNC 70, Wake Forest 69

January 6, 2001

Brendan Haywood grabbed a loose ball in the lane and scored with 3.3 seconds to play to give the Tar Heels the win over No. 4-ranked and previously undefeated Wake Forest. Haywood finished with 24 points and 10 rebounds. His basket marked the fourth lead change in the final 1:22.

UNC 85, Duke 83

February 1, 2001

Joseph Forte had 24 points, 16 rebounds (a UNC record for guards), six assists and three steals. The Tar Heels blistered the Cameron Indoor Stadium nets by shooting 51.5 percent from the floor. Carolina led by as many as 13 in the first half, but Duke took the lead midway through the second half. Ronald Curry scored six straight points in 48 seconds to give the Tar Heels a 63-59 lead. UNC later built a seven-point lead, but the Blue Devils tied the score with three seconds left. On the ensuing inbounds play, Shane Battier fouled Brendan Haywood and the UNC seven-footer hit both free throws with one second left for the win.

UNC 86, Connecticut 83

January 17, 2004

Rashad McCants scored 27 points against the Huskies for the second straight year and for the second year in a row the Tar Heels upset Connecticut in the Smith Center. McCants scored the last 10 points of the game for Carolina, including a three-pointer with just over six seconds to play. The Huskies would go on to win the national championship. It was Roy Williams' first win as UNC's head coach over a No. 1 ranked team.

UNC 75, Duke 73

March 6, 2005

Carolina trailed, 73-64, after Blue Devil forward Lee Melchionni hit a three with 3:03 to play. But the Tar Heels outscored Duke, 11-0, the rest of the way to clinch the regular-season ACC title. Trailing by two with less than 30 seconds to play, David Noel stripped Daniel Ewing of the ball and Raymond Felton grabbed the loose ball and called timeout. On the ensuing possession, Felton hit the first of two free throws, Marvin Williams rebounded his missed second free throw and scored the go-ahead basket with 17 seconds to play. Sean May led UNC with 26 points and 24 rebounds.

UNC 75, Illinois 70

April 4, 2005

Final Four MVP Sean May led UNC with 26 points and 10 rebounds, while Raymond Felton's and Marvin Williams' late heroics gave Roy Williams his first NCAA title. Marvin Williams broke a 70-all tie with a tip-in basket with 1:27 to play. Leading 72-70, Felton, who earlier hit a three-pointer to break a 65-65 tie, stole an Illini pass with 31 seconds to play and hit three of four free throws to cap the win.

UNC vs. Clemson

2007-08 Regular Season

Carolina beat Clemson in a pair of close games during the 2007-08 regular season. In the first meeting on Jan. 6, 2008, in Clemson, Wayne Ellington hit a three-pointer with 0.4 seconds remaining in overtime to give UNC a 90-88 win. Ellington scored a career-high 36 points in the game, connecting on five three-pointers. The final shot by Ellington marked UNC's first late game-winner since David Noel rattled in a three-pointer with 1.8 seconds left on Nov. 19, 2005, to beat Gardner-Webb in the Smith Center and marked Carolina's first overtime win under head coach Roy Williams.

In the return matchup in Chapel Hill on Feb. 10, Tyler Hansbrough scored 13 of his 39 points in the two overtime periods as Carolina rallied from 15 points down to beat the Tigers, 103-93, in double overtime. The Tar Heels trailed by 11 points with 3:12 left to play in regulation beforing scoring nine straight points to cut the lead to 79-77. Quentin Thomas hit a driving layup to force the first overtime and UNC eventually won in the second extra stanza.



UNC 80, Florida State 77 (photo above)

Jan. 28, 2009

Ty Lawson sank a game-winning three-pointer as time expired to beat Florida State, 80-77, in Tallahassee in a game in which UNC led by 11 at the half, but trailed by as many as five with less than seven minutes to play. Danny Green's steal and three-point play tied the game at 77 with 1:12 to play, then Tyler Hansbrough forced a turnover by Toney Douglas with 3.2 seconds remaining. Hansbrough inbounded the ball to Lawson, who raced from his own free throw line to just outside the top of the key before launching a floater that found the bottom of the net as the buzzer rang.

2011 ACC Tournament

March 11 vs. Miami and March 12 vs. Clemson

The Tar Heels trailed by 19 points against Miami in the quarterfinals but rallied for a 61-59 win on a buzzer-beating layup by Tyler Zeller after a drive and pass from freshman point guard Kendall Marshall. It was the largest comeback by UNC in ACC Tournament history. The Hurricanes led, 53-34, with 9:51 to play but Carolina scored 27 of the final 33 points.

The next day, fourth-seeded Clemson led the #1 seed Tar Heels, 38-28, at the half before UNC rallied again for a 92-87 win in overtime. The 10-point halftime deficit is the largest Carolina has ever overcome to win at the ACC Tournament. Harrison Barnes scored 40 points, including 14 in overtime, to tie the ACC freshman scoring record and set a record for freshman scoring in an ACC Tournament game.

UNC 85, NC State 84

February 26, 2014

Marcus Paige scored 31 of his 35 points in the second half and overtime including a coast-to-coast game-winning layup with 0.9 seconds to play. Paige outdueled eventual ACC Player of the Year TJ Warren, who led the Pack with 36. UNC trailed by double digits in the first half and by six points both late in regulation and in extra time. Paige hit seven threes and J.P. Tokoto had 16 points and 10 rebounds.

UNC 75, Kentucky 73

March 26, 2017

Luke Maye came off the bench to score a career-high 17 points and hit the game-winning jumper with 0.3 seconds left to beat Kentucky, 75-73, in the NCAA South Regional championship in Memphis. The Tar Heels avenged a 103-100 defeat to the Wildcats earlier in the season. The teams came into the game with a combined 244 NCAA Tournament wins, most ever by two teams in an NCAA Tournament game. All-America forward Justin Jackson led all scorers with 19 points and Kennedy Meeks grabbed a career-best 17 rebounds. Kentucky's Malik Monk tied the game with seven seconds to play on a three-pointer, but Meeks quickly got the ball inbounds to Theo Pinson, who raced upcourt and fed Maye. His 19-footer from the left wing sent UNC to its record 20th Final Four.



MILESTONE WINS

Head Coach)	Date	Opponent
Vin #1 (Nat Cartmell)	1/27/1911	42-21 over Virginia Christian
Vin #100 (Fred Boye)	3/7/1922	29-23 over at Duke
Vin #200 (James Ashmore)	12/10/1927	45-14 over Salisbury YMCA
/in #300 (George Shepard)	1/29/1934	24-23 over Virginia in Charlottesville, Va.
/in #400 (Bill Lange)	12/30/1939	42-38 over Asheboro McCrary Eagles in Asheboro, N.C.
/in #500 (Ben Carnevale) /in #600 (Tom Scott)	2/22/1945	55-28 over NC State in Southern Conference Tournament 64-42 over South Carolina
/in #700 (Total Scott)	1/18/1950 12/29/1956	63-55 over Wake Forest in Dixie Classic in Raleigh
/in #800 (Dean Smith)	1/13/1962	100-71 over Virginia in Greensboro
/in #900 (Dean Smith)	1/27/1968	82-54 over Georgia Tech in Charlotte
Vin #1,000 (Dean Smith)	1/29/1972	92-72 over Marvland
Vin #1,100 (Dean Smith)	2/6/1976	79-74 over Georgia Tech at Charlotte
/in #1,100 (Dean Smith)	2/14/1980	73-74 over Georgia Technolite 73-70 in overtime over Rutgers in New York City
Vin #1,300 (Dean Smith)	12/29/1983	64-51 over St. John's in New York City
Vin #1,400 (Dean Smith)	2/21/1987	96-80 over Clemson
/in #1,500 (Dean Smith)	2/7/1991	92-70 over NC State
Vin #1,600 (Dean Smith)	11/29/1994	90-67 over Pittsburgh
Vin #1,700 (Bill Guthridge)	2/11/1998	60-45 over Virginia
Vin #1,700 (Matt Doherty)	1/18/2003	68-65 over Connecticut
/in #1,900 (Matt Bonerty)	1/20/2007	77-61 over Georgia Tech
/in #2,000 (Roy Williams)	3/2/2010	69-62 over Miami
/in #2,100 (Roy Williams)	12/31/2013	84-51 over UNC Wilmington
Vin #2,200 (Roy Williams)	3/9/2017	78-53 over Miami in Brooklyn in the ACC Tournament
viii #2,200 (Noy Williams)	3/3/2017	70 33 OVER WHATHI III BIOOKIYII III the 7000 Todinament
ACC win #1 (Frank McGuire)	12/12/1953	82-56 over South Carolina
CC win #500 (Matt Doherty)	2/8/2003	61-60 over Florida State
CC win #600 (Roy Williams)	1/31/2012	68-53 at Wake Forest
CC win #700 (Roy Williams)	11/6/2019	76-65 over Notre Dame
SoCon Tournament title #1 (Norman Shepard)	3/4/1924	26-18 over Alabama in Atlanta
CC Tournament win #1 (Frank McGuire)	3/1/1956	81-77 over Virginia in Raleigh
CC Tournament win #100 (Roy Williams)	3/9/2018	74-69 over Duke in Brooklyn
ACC Tournament title #1 (Frank McGuire)	3/9/1957	95-75 over South Carolina in Raleigh
ACC Tournament title #18 (Roy Williams)	3/12/2016	61-57 over Virginia in Washington, D.C.
too roumament title #10 (Noy Williams)	0/12/2010	of or over viightid in vasitington, p.o.
ICAA Tournament win #1 (Ben Carnevale)	3/21/1946	57-49 over NYU in New York City
NCAA Tournament win #100 (Roy Williams)	3/29/2009	72-60 over Oklahoma in Memphis, Tenn., in South Region final
irst win in a Final Four (Frank McGuire)	3/22/1957	74-70 in triple OT over Michigan State in Kansas City, Mo. in national semifinal
957 NCAA championship (Frank McGuire)	3/23/1957	54-53 in triple OT over Kansas in Kansas City, Mo.
982 NCAA championship (Dean Smith)	3/29/1982	62-61 over Georgetown in New Orleans
993 NCAA championship (Dean Smith)	4/5/1993	77-71 over Michigan in New Orleans
2005 NCAA championship (Roy Williams)	4/4/2005	75-70 over Illinois in St. Louis
2009 NCAA championship (Roy Williams)	4/6/2009	89-72 over Michigan State in Detroit
2017 NCAA championship (Roy Williams)	4/1/2017	71-65 over Gonzaga in Glendale, Ariz.
VIT championship (Dean Smith)	3/27/1971	84-66 over Georgia Tech in New York City
Dean Smith's first win	2/2/1961	80-46 over Virginia
Dean Smith's first win over a ranked team	12/7/1964	82-67 over Kentucky in Charlotte
Dean Smith's first ACC Tournament title	3/11/1967	82-73 over Duke in Greensboro
Dean Smith's first NCAA regional final	3/18/1967	96-80 over Boston College in College Park, Md. (advanced to first of 11 Final Fours)
Dean Smith's 13th ACC Tournament title	3/9/1997	64-54 over NC State in Greensboro
Dean Smith's 877th win	3/15/1997	73-56 over Colorado in Winston-Salem (broke Adolph Rupp's record)
Dean Smith's 879th (final) win	3/23/1997	97-74 over Louisville in Syracuse, N,Y. (advanced to 11th Final Four)
ill Guthridge's first win	11/14/1997	84-56 over Middle Tennessee State
ill Guthridge's ACC Tournament title	3/8/1998	83-68 over Duke in Greensboro
ill Guthridge's first NCAA Regional title	3/21/1998	75-64 over Connecticut in Greensboro (to go to first of two Final Fours)
Matt Doherty's first win at UNC	11/10/2000	66-61 over Winthrop
APPROXICE TO A PROXICE APPROXICE APP	11/22/2003	90-64 over Old Dominion
'oy Williams' first win	2/11/2007	90 90 NO Ct-t- :- T FI-
	3/11/2007	89-80 over NC State in Tampa, Fia.
oy Williams' first ACC Tournament title	2/17/2014	89-80 over NC State in Tampa, Fla. 81-75 at Florida State
oy Williams' first ACC Tournament title loy Williams' 300th win at UNC		
toy Williams' first ACC Tournament title toy Williams' 300th win at UNC toy Williams' 800th win	2/17/2014	81-75 at Florida State
toy Williams' first ACC Tournament title toy Williams' 300th win at UNC toy Williams' 800th win toy Williams' 400th win at UNC	2/17/2014 1/16/2017	81-75 at Florida State 85-68 over Syracuse
oy Williams' first ACC Tournament title oy Williams' 300th win at UNC oy Williams' 800th win oy Williams' 400th win at UNC oy Williams' 880th win	2/17/2014 1/16/2017 11/15/2017	81-75 at Florida State 85-68 over Syracuse 93-81 over Bucknell
toy Williams' first ACC Tournament title toy Williams' 300th win at UNC toy Williams' 800th win toy Williams' 400th win at UNC toy Williams' 880th win toy Williams' 900th win	2/17/2014 1/16/2017 11/15/2017 1/25/2020	81-75 at Florida State 85-68 over Syracuse 93-81 over Bucknell 94-71 over Miami (passed Dean Smith for fourth place all-time)
toy Williams' first ACC Tournament title toy Williams' 300th win at UNC toy Williams' 800th win toy Williams' 400th win at UNC toy Williams' 880th win toy Williams' 900th win	2/17/2014 1/16/2017 11/15/2017 1/25/2020 2/27/21	81-75 at Florida State 85-68 over Syracuse 93-81 over Bucknell 94-71 over Miami (passed Dean Smith for fourth place all-time) 78-70 over Florida State
Roy Williams' first ACC Tournament title Roy Williams' 300th win at UNC Roy Williams' 800th win Roy Williams' 400th win at UNC Roy Williams' 880th win Roy Williams' 900th win Roy Williams' 900th win	2/17/2014 1/16/2017 11/15/2017 1/25/2020 2/27/21	81-75 at Florida State 85-68 over Syracuse 93-81 over Bucknell 94-71 over Miami (passed Dean Smith for fourth place all-time) 78-70 over Florida State
Roy Williams' first ACC Tournament title Roy Williams' 300th win at UNC Roy Williams' 800th win Roy Williams' 400th win at UNC Roy Williams' 880th win Roy Williams' 900th win Roy Williams' 903rd (final) win First win in Carmichael Auditorium (Dean Smith)	2/17/2014 1/16/2017 11/15/2017 1/25/2020 2/27/21 3/11/21	81-75 at Florida State 85-68 over Syracuse 93-81 over Bucknell 94-71 over Miami (passed Dean Smith for fourth place all-time) 78-70 over Florida State 81-73 over Virginia Tech (passed Bob Knight for third place all-time)
Roy Williams' first ACC Tournament title Roy Williams' 300th win at UNC Roy Williams' 800th win Roy Williams' 400th win at UNC Roy Williams' 880th win Roy Williams' 900th win Roy Williams' 903rd (final) win First win in Carmichael Auditorium (Dean Smith) Last win in Carmichael Auditorium (Roy Williams)	2/17/2014 1/16/2017 11/15/2017 1/25/2020 2/27/21 3/11/21 12/4/1965	81-75 at Florida State 85-68 over Syracuse 93-81 over Bucknell 94-71 over Miami (passed Dean Smith for fourth place all-time) 78-70 over Florida State 81-73 over Virginia Tech (passed Bob Knight for third place all-time) 82-68 over William and Mary
Roy Williams' first ACC Tournament title Roy Williams' 300th win at UNC Roy Williams' 800th win Roy Williams' 800th win at UNC Roy Williams' 880th win Roy Williams' 900th win Roy Williams' 900th win Roy Williams' 903rd (final) win First win in Carmichael Auditorium (Dean Smith) Last win in Carmichael Auditorium (Roy Williams) First win in the Smith Center (Dean Smith)	2/17/2014 1/16/2017 11/15/2017 1/25/2020 2/27/21 3/11/21 12/4/1965 3/16/2010	81-75 at Florida State 85-68 over Syracuse 93-81 over Bucknell 94-71 over Miami (passed Dean Smith for fourth place all-time) 78-70 over Florida State 81-73 over Virginia Tech (passed Bob Knight for third place all-time) 82-68 over William and Mary 80-72 over William and Mary in NIT first round
Roy Williams' first win Roy Williams' first ACC Tournament title Roy Williams' 300th win at UNC Roy Williams' 800th win Roy Williams' 400th win at UNC Roy Williams' 880th win Roy Williams' 900th win Roy Williams' 900th win Roy Williams' 903rd (final) win First win in Carmichael Auditorium (Dean Smith) Last win in Carmichael Auditorium (Roy Williams) First win in the Smith Center (Dean Smith) Win on U.S. aircraft carrier (Roy Williams) First win over No. 1 AP-ranked team (Frank McGuire)	2/17/2014 1/16/2017 11/15/2017 1/25/2020 2/27/21 3/11/21 12/4/1965 3/16/2010 1/18/1986	81-75 at Florida State 85-68 over Syracuse 93-81 over Bucknell 94-71 over Miami (passed Dean Smith for fourth place all-time) 78-70 over Florida State 81-73 over Virginia Tech (passed Bob Knight for third place all-time) 82-68 over William and Mary 80-72 over William and Mary in NIT first round 95-92 over Duke
Roy Williams' first ACC Tournament title Roy Williams' 300th win at UNC Roy Williams' 800th win Roy Williams' 400th win at UNC Roy Williams' 880th win Roy Williams' 900th win Roy Williams' 903rd (final) win First win in Carmichael Auditorium (Dean Smith) Last win in Carmichael Auditorium (Roy Williams) First win in the Smith Center (Dean Smith) Win on U.S. aircraft carrier (Roy Williams)	2/17/2014 1/16/2017 11/15/2017 1/25/2020 2/27/21 3/11/21 12/4/1965 3/16/2010 1/18/1986 11/11/2011	81-75 at Florida State 85-68 over Syracuse 93-81 over Bucknell 94-71 over Miami (passed Dean Smith for fourth place all-time) 78-70 over Florida State 81-73 over Virginia Tech (passed Bob Knight for third place all-time) 82-68 over William and Mary 80-72 over William and Mary in NIT first round 95-92 over Duke 67-55 over Michigan State on USS Carl Vinson in San Diego



COACHING RECORDS

	Name	Years	W-L	Overall Pct.	ACC Regular	ACC R-S	ACC R-S	ACC Tournament	NCAA Tournament	AP Top 10s
					Season	Pct.	Titles	W-L (titles)	W-L (titles)	(final poll)
1910-14	Nat Cartmell	4	25-24	.510						
1914-16	Charles Doak	2	18-16	.529						
1916-18	Howell Peacock	2	14-7	.667						
1918-19	Rennie Cuthberts	on 1	9-7	.563	note	e: player-coach				
1919-21	Fred Boye	2	20-17	.541						
1921-23	No Coach	2	30-7	. 811						
1923-24	Norman Shepard	1	26-0	1.000						
1924-25	Monk McDonald	1	20-5	.800						
1925-26	Harlan Sanborn	1	20-5	.800						
1926-31	James Ashmore	5	80-37	.684						
1931-35	George Shepard	4	69-16	.812						
1935-39	Walter Skidmore	4	65-25	.722						
1939-44	Bill Lange	5	85-41	.675					0-2	
1944-46	Ben Carnevale	2	52-11	.825					2-1	
1946-52	Tom Scott	6	100-65	.606						
1952-61	Frank McGuire	9	164-58	.739	84-25	.771	5	9-6 (1)	5-1 (1)	3
1961-97	Dean Smith	36	879-254	.776	364-136	.728	17	58-23 (13)	65-27 (2)	22
1997-2000	Bill Guthridge	3	80-28	.741	32-16	.667	0	5-2 (1)	8-3	1
2000-03	Matt Doherty	3	53-43	.552	23-25	.479	1	3-3	1-1	1
2003-21	Roy Williams	18	485-163	.748	212-94	.693	9	29-15 (3)	45-13 (3)	11
Totals		110	2294-829	.735	715-296	.707	32	104-49 (18)	126-48 (6)	38

MOST SEASONS

- 36 Dean Smith, 1961-97
- 18 Roy Williams, 2003-2021
- 9 Frank McGuire, 1952-61
- 6 Tom Scott, 1946-52
- 5 Bill Lange, 1939-44
- 5 James Ashmore, 1926-31

MOST GAMES

- 1133 Dean Smith
- 648 Rov Williams
- 222 Frank McGuire
- 165 Tom Scott
- 136 Bill Lange

MOST WINS

- 879 Dean Smith
- 485 Roy Williams
- 164 Frank McGuire
- 100-Tom Scott
- 85 Bill Lange

HIGHEST WINNING PERCENTAGE (min. 100 games)

- .776 Dean Smith (879-254)
- .748 Roy Williams (485-163)
- .741 Bill Guthridge (80-28)
- .739 Frank McGuire (164-58)
- .684 James Ashmore (80-37)

MOST ACC REGULAR-SEASON WINS

- 364 Dean Smith
- 212 Roy Williams
- 84 Frank McGuire
- 32 Bill Guthridge
- 23 Matt Doherty

HIGHEST ACC WINNING PERCENTAGE

- .771 Frank McGuire (84-25)
- .728 Dean Smith (364-136)
- .693 Roy Williams (212-94)
- .667 Bill Guthridge (32-16)
- .479 Matt Doherty (23-25)

ACC REGULAR-SEASON TITLES

- 17 Dean Smith (1967, 1968, 1969, 1971, 1972, 1976, 1977, 1978, 1979, 1982, 1983, 1984, 1985, 1987, 1988, 1993, 1995)
- 9 Roy Williams (2005, 2007, 2008, 2009, 2011, 2012, 2016, 2017, 2019)
- 5 Frank McGuire (1956, 1957, 1959, 1960, 1961)
- 1 Matt Doherty (2001)

MOST ACC TOURNAMENT GAMES

- 81 Dean Smith
- 44 Roy Williams
- 15 Frank McGuire
- 7 Bill Guthridge
- 6 Matt Doherty

MOST ACC TOURNAMENT WINS

- 58 Dean Smith
- 29 Roy Williams
- 9 Frank McGuire
- 5 Bill Guthridge
- 3 Matt Doherty

ACC TOURNAMENT TITLES

- 13 Dean Smith (1967, 1968, 1969, 1972, 1975, 1977, 1979, 1981, 1982, 1989, 1991, 1994, 1997)
- 3 Roy Williams (2007, 2008, 2016)
- 1 Bill Guthridge (1998)
- 1 Frank McGuire (1957)

NCAA TOURNAMENT APPEARANCES

- 27 Dean Smith (1967, 1968, 1969, 1972, 1975, 1976, 1977, 1978, 1979, 1980, 1981, 1982, 1983, 1984, 1985, 1986, 1987, 1988, 1989, 1990, 1991, 1992, 1993, 1994, 1995, 1996, 1997)
- 16 Roy Williams (2004, 2005, 2006, 2007, 2008, 2009, 2011, 2012, 2013, 2014, 2015, 2016, 2017, 2018, 2019, 2021)
 - 3 Bill Guthridge (1998, 1999, 2000)
 - 2 Frank McGuire (1957, 1959)
 - 1 Matt Doherty (2001)
- 1 Ben Carnevale (1946)
- 1 Bill Lange (1941)

FINAL FOURS

- 11 Dean Smith (1967, 1968, 1969, 1972, 1977, 1981, 1982, 1991, 1993, 1995, 1997)
- 5 Roy Williams (2005, 2008, 2009, 2016, 2017)
- 2 Bill Guthridge (1998, 2000)
- 1 Frank McGuire (1957)
- 1 Ben Carnevale (1946)

MOST NCAA TOURNAMENT GAMES

- 92 Dean Smith
- 58 Roy Williams
- 11 Bill Guthridge
- 6 Frank McGuire
- 3 Ben Carnevale

MOST NCAA TOURNAMENT WINS

- 67 Dean Smith
- 45 Roy Williams
- 8 Bill Guthridge
- 5 Frank McGuire
- 2 Ben Carnevale

NCAA TOURNAMENT TITLES

- 3 Roy Williams (2005, 2009, 2017)
- 2 Dean Smith (1982, 1993)
- 1 Frank McGuire (1957)



NIT APPEARANCES

- 4 Dean Smith (1970, 1971, 1973, 1974)
- 1 Roy Williams (2010)
- 1 Matt Doherty (2003)

NIT WINS

- 7 Dean Smith
- 4 Roy Williams
- 2 Matt Doherty

NIT TITLE

1 - Dean Smith (1971)

SEASONS WITH 30 OR MORE WINS

- 7 Roy Williams (2005, 2007, 2008, 2009, 2012, 2016, 2017)
- 3 Dean Smith (1982, 1987, 1993)
- 1 Bill Guthridge (1998)
- 1 Frank McGuire (1957)
- 1 Ben Carnevale (1946)

SEASONS WITH 25 OR MORE WINS

- 22 Dean Smith (1967, 1968, 1969, 1971, 1972, 1973, 1976, 1977, 1981, 1982, 1983, 1984, 1985, 1986, 1987, 1988, 1989, 1991, 1993, 1994, 1995, 1997)
- 12 Roy Williams (2005, 2007, 2008, 2009, 2011, 2012, 2013, 2015, 2016, 2017, 2018, 2019)
- 1 Matt Doherty (2001)
- 1 Bill Guthridge (1998)
- 1 Frank McGuire (1957)
- 1 Ben Carnevale (1946)

SEASONS WITH 20 OR MORE WINS

- 30 Dean Smith (1967, 1968, 1969, 1971, 1972, 1973, 1974, 1975, 1976, 1977, 1978, 1979, 1980, 1981, 1982, 1983, 1984, 1985, 1986, 1987, 1988, 1989, 1990, 1991, 1992, 1993, 1994, 1995, 1996, 1997)
- 15 Roy Williams (2005, 2006, 2007, 2008, 2009, 2010, 2011, 2012, 2013, 2014, 2015, 2016, 2017, 2018, 2019)
- 3 Bill Guthridge (1998, 1999, 2000)
- 2 Frank McGuire (1957, 1959)
- 2 Tom Scott (1948, 1949)
- 2 Ben Carnevale (1945, 1946)
- 1 Matt Doherty (2001)
- 1 Bill Lange (1940)
- 1 Walter Skidmore (1936)
- 1 George Shepard (1935)
- 1 Harlan Sanborn (1926)
- 1 Monk McDonald (1925)
- 1 Norman Shepard (1924)

MOST WINS IN A SEASON

- 36 Rov Williams, 2007-08
- 34 Roy Williams, 2008-09
- 34 Bill Guthridge, 1997-98
- 34 Dean Smith, 1992-93
- 33 Roy Williams, 2016-17 33 – Roy Williams, 2015-16
- 33 Roy Williams, 2004-05

MOST WINS IN A SEASON WITHOUT A LOSS

32 - Frank McGuire, 1956-57

MOST ACC WINS IN A SEASON

- 16 Roy Williams, 2019
- 14 Roy Williams, 2017
- 14 Roy Williams, 2016
- 14 Roy Williams, 2012
- 14 Roy Williams, 2011
- 14 Roy Williams, 2008
- 14 Roy Williams, 2005 14 - Dean Smith, 1993
- 14 Dean Smith, 1987
- 14 Dean Smith, 1984
- 14 Frank McGuire, 1957

MOST ACC WINS IN A SEASON WITHOUT A LOSS

- 14 Dean Smith, 1987
- 14 Dean Smith, 1984
- 14 Frank McGuire, 1957



DEAN SMITH Head Coach 1961-97



When ESPN's award-winning SportsCentury program selected the greatest coaches of the 20th Century, it came as no surprise that Carolina basketball coach Dean Smith was among the top seven of all-time. Smith joined other legends Red Auerbach, Bear Bryant, George Halas, Vince Lombardi, John McGraw and John Wooden as the preeminent coaches in sports history.

Smith's tenure as Carolina's basketball coach from 1960-97 is a record of remarkable achievement and consistency. In 36 seasons at UNC, Smith's teams had a record of 879-254. His teams won more games than those of any other Division I men's basketball college coach in history, a record broken in 2007 by Bob Knight and surpassed again in 2011 by Mike Krzyzewski.

- \bullet Smith coached Carolina to the 1982 and 1993 NCAA championships and the 1971 NIT title.
- Under Smith, the Tar Heels won at least 20 games for 27 straight years and 30 of his final 31. No coach in history has ever produced that many consecutive 20-win seasons.
- Carolina was ranked in the final Top 10 of both the Associated Press and coaches' polls each year from 1981-89. That nine-year run is the second-longest streak of Top 10 finishes in history, exceeded only by UCLA's 13-year string from 1967 to 1979.
- ullet The Tar Heels were ranked among the nation's final Top 15 teams in 28 of his last 31 seasons, missing only in 1970, 1990 and 1996, and were among the Top 10 on 23 occasions during that period. Smith's teams

finished the season ranked No. 1 in at least one of the two major polls four times (1982, 1984, 1993 and 1994).

- Smith's teams were also the dominant force in the ACC. The Tar Heels under Smith had a record of 364-136 in ACC regular-season play, a winning percentage of .728.
- The Tar Heels finished at least third in the ACC regular-season standings for 33 successive seasons. In that span, Carolina finished first 17 times, second 11 times and third five times.
- Smith's teams finished in the ACC upper division all but one time. That was in 1964, when Carolina was fifth and had its only losing record in ACC regular-season play under Smith at 6-8.
 - Carolina won 13 ACC Tournaments under Smith.
- His teams played in 11 Final Fours, second in number only to Wooden, who reached 12.
- Smith's teams made 23 consecutive appearances in the NCAA Tournament.
- \bullet In his last 31 seasons, Smith led the Tar Heels into the NCAA Tournament 27 times.
- Carolina reached the Sweet 16 of NCAA play each season from 1981-93. That 13-year streak is the second-longest in Tournament history to a 14-year stretch by UCLA from 1967 to 1980.

The awards and accolades continue to be given to Smith, even after he stepped down as Carolina's head coach on October 9, 1997. Smith was named Sportsman of the Year by Sports Illustrated, Honorary Coach of the Year by the United States Olympic Committee, received the Arthur Ashe Award for Courage at the annual ESPY Awards, and was honored with special awards for contributions to basketball by the Atlanta Tipoff Club and New York Athletic Club. He was inducted into the FIBA Hall of Fame in 2007.

In 2006, he was named to the inaugural class of the National Collegiate Basketball Hall of Fame (along with James Naismith, John Wooden, Oscar Robertson and Bill Russell).

	Overall		ACC	ACC Regular	ACC Tournament	AP	Coaches' Poll	Post-Season
Year	W-L	Pct.	W-L	Season Finish	Finish	Ranking	Ranking	Finish
1961-62	8-9	.471	7-7	Tied 4th	Quarterfinalist			
962-63	15-6	.714	10-4	3rd	Semifinalist			
.963-64	12-12	.500	6-8	5th	Semifinalist			
964-65	15-9	.625	10-4	Tied 2nd	Quarterfinalist			
965-66	16-11	.593	8-6	Tied 3rd	Semifinalist			
966-67	26-6	.813	12-2	1st	Champion	4th	3rd	NCAA 4th Place
967-68	28-4	.875	12-2	1st	Champion	4th	4th	NCAA Finalist
968-69	27-5	.844	12-2	1st	Champion	4th	2nd	NCAA 4th Place
969-70	18-9	.667	9-5	Tied 2nd	Quarterfinalist			NIT Final 16
970-71	26-6	.813	11-3	1st	Finalist	13th	13th	NIT Champion
.971-72	26-5	.839	9-3	1st	Champion	2nd	2nd	NCAA 3rd Place
.972-73	25-8	.758	8-4	2nd	Quarterfinalist	11th	12th	NIT 3rd Place
973-74	22-6	.786	9-3	Tied 2nd	Semifinalist	12th	8th	NIT Final 16
974-75	23-8	.742	8-4	Tied 2nd	Champion	9th	10th	NCAA Final 16
.975-76	25-4	.862	11-1	1st	Finalist	8th	6th	NCAA Final 32
976-77	28-5	.848	9-3	1st	Champion	5th	3rd	NCAA Finalist
977-78	23-8	.742	9-3	1st	Semifinalist	16th	10th	NCAA Final 32
978-79	23-6	.793	9-3	Tied 1st	Champion	9th	3rd	NCAA Final 32
979-80	21-8	.724	9-5	Tied 2nd	Semifinalist	15th	15th	NCAA Final 32
980-81	29-8	.784	10-4	2nd	Champion	6th	6th	NCAA Finalist
981-82	32-2	.941	12-2	Tied 1st	Champion	1st	1st	NCAA Champion
982-83	28-8	.778	12-2	Tied 1st	Semifinalist	8th	8th	NCAA Final 8
983-84	28-3	.903	14-0	1st	Semifinalist	1st	1st	NCAA Final 16
984-85	27-9	.750	9-5	Tied 1st	Finalist	7th	7th	NCAA Final 8
985-86	28-6	.824	10-4	3rd	Quarterfinalist	8th	8th	NCAA Final 16
.986-87	32-4	.889	14-0	1st	Finalist	2nd	3rd	NCAA Final 8
987-88	27-7	.794	11-3	1st	Finalist	7th	8th	NCAA Final 8
988-89	29-8	.784	9-5	Tied 2nd	Champion	5th	4th	NCAA Final 16
989-90	21-13	.618	8-6	Tied 3rd	Quarterfinalist			NCAA Final 16
.990-91	29-6	.829	10-4	2nd	Champion	4th	4th	NCAA Final 4
991-92	23-10	.697	9-7	3rd	Finalist	18th	12th	NCAA Final 16
992-93	34-4	.895	14-2	1st	Finalist	4th	1st	NCAA Champion
993-94	28-7	.800	11-5	2nd	Champion	1st	9th	NCAA Final 32
994-95	28-6	.823	12-4	Tied 1st	Finalist	4th	3rd	NCAA Final 4
995-96	21-11	.656	10-6	3rd	Quarterfinalist	25th	24th	NCAA Final 32
996-97	28-7	.800	11-5	Tied 2nd	Champion	4th	4th	NCAA Final 4
36 Years	879-254	.776	364-136	13 ACC titles				2 NCAA titles
	3.0 20 .		(72.8)					11 Final Fours

Smith also became the first recipient of the Mentor Award for Lifetime Achievement, given by the University of North Carolina Committee on Teaching Awards for "a broader range of teaching beyond the classroom."

In 2013, Smith's wife, Linnea, accepted the Presidential Medal of Freedom from President Barack Obama on the coach's behalf. The medal is the nation's highest civilian honor, presented to those who have "made especially meritorious contributions to the security or national interests of the United States, to world peace, or to cultural or other significant public or private endeavors."

Smith was one of 16 Medal of Freedom recipients in 2013, along with President Bill Clinton, Chicago Cub Hall of Famer Ernie Banks, Washington Post editor Ben Bradlee, Senators Daniel Inouye and Richard Lugar, entertainers Loretta Lynn and Oprah Winfrey and astronaut Sally Ride.

Smith is recognized throughout the sports world for his character, his innovations to the game and his ability to have established Carolina's program as one of the greatest in college basketball. Smith's players consistently produce on the floor, in the classroom and in life.

When Smith broke Rupp's record in 1997, his coaching peers had this to say.

UCLA coach John Wooden: "What's more impressive to me about Dean than the record is how good he is as a teacher of basketball. I've always said he's a better teacher of basketball than anyone else. I couldn't begin to teach players the things Dean has taught them. I've admired him because there's more to him than just wins."

Indiana coach Bob Knight: "Let me say some things that he won't say. He's going to say an awful lot about teams and that's the way it should be. But let me put it in perspective. His being able to do that and do it at a single institution, do it through all the years without ever having a problem with any kind of recruiting violation or probation, is a very singular accomplishment in college basketball. I think it's a great achievement, indicative of a guy who really knows how to coach and has decided from day one that things are going to be done the absolute right way. He's not going to tell you, but just take my word for it. That's a great, great accomplishment for a coach."

Duke coach Mike Krzyzewski: "It's singularly such a tremendous accomplishment. Whatever is written about him in a positive sense he justly deserves. I know he'll give credit, as we all would, to the players who have played for him, but in this situation the praise for him should rise well above that for the players who played for him."

Carolina and Kansas head coach and Smith assistant Roy Williams: "He has a basketball program, he doesn't have a team. And when you have a program, you're concerned about the kids' entire lives, their entire existence ... and what they're

going to do after they leave you and what kind of effect you can have on them as they mature."

Wake Forest coach Dave Odom: "What boggles the mind about him, at least to me, are the numbers of nights he's gone into the arena and been ready to compete on every single possession. I've not done it anywhere close to half as often and there are nights when it seems the season will never end. And yet, he's there, ready to go, always figuring out a way to beat you. Whenever I think about it, I shake my head in wonder."

Virginia coach Terry Holland: "He has been a target for all of us who coached in the ACC to shoot for. It is not always the most pleasant position to be in. The Carolina program was the measuring stick to everybody who came into the league. He has been willing to be the measuring stick. He helped create national exposure not only for North Carolina, but also for the other ACC teams as well and made us all improve our programs."

Perhaps his greatest form of praise on a worldwide level came when a group of his peers, including Hall of Fame coaches Henry Iba, Pete Newell and Auerbach, chose Smith to coach the U.S. Olympic basketball team in the 1976 Montreal Games. The Americans finished a controversial second to the Soviet Union at Munich in 1972. Smith was given the challenge of trying to develop a team to regain the Gold Medal against a group of improving international teams.

He named his long-time assistant, Bill Guthridge, and Georgetown's John Thompson, to be his assistants on the Olympic Team staff. Smith's teaching skills were put to one of their toughest tests.

36 Seasons 879-254

EDUCATION

B.S., Education Kansas '53

Smith retired with more wins (879) than any other coach in NCAA Division I history

In 36 years, Smith coached Carolina to 11 Final Fours, two national titles and 13 ACC Tournament Championships.


More than 96 percent of Smith's lettermen graduated

From 1981 to 1989, Carolina was ranked in the final Top 10 of both the Associated Press and coaches' poll each year.

Smith was named the second-best coach in college basketball history (behind John Wooden) by the NABC in 2000.

Smith was inducted into the Naismith Memorial Basketball Hall of Fame in Springfield, Mass., in 1983. He was also inducted into the North Carolina Hall of Fame in 1981. In 2006, he was named to the inaugural class of the National Collegiate Basketball Hall of Fame (along with James Naismith, John Wooden, Oscar Robertson and Bill Russell). He was inducted into the FIBA Hall of Fame in 2007

Smith was voted ACC Coach of the Year eight times - in 1967, 1968, 1971, 1976, 1977, 1979, 1988 and 1993.



Smith molded a group of college all-stars into a cohesive unit during a few short weeks in that summer of 1976 and led them to the gold medal, sweeping through the Games undefeated and beating Yugoslavia in the championship game. Emphasizing a tough pressure defense and a fast-breaking, attacking style on offense, the Americans returned to the top of the international game.

Just as Smith used his talents to develop that 1976 all-star team into an Olympic champion, he has prepared a host of players for successful careers in the NBA.

"UNC is a plus-four school," Orlando Magic Vice President of Basketball Operations-Player Personnel John Gabriel said about Smith's teams, "meaning that if I rate a player as the 10th-best player in the NBA Draft, being a Tar Heel automatically jumps him to number six. The plus-four rating is based upon the success of former Tar Heels in the NBA."

The Miami Heat's Pat Riley, who coached former Tar Heel standout James Worthy to three world titles with the Los Angeles Lakers, is another believer in Smith's program.

"We always look for players from North Carolina," said Riley. "If we could draft players every year from North Carolina, we'd do it. You know they know how to play. The players are so full of character like James and Michael Jordan. I have a lot of respect for Coach Smith. I'm the beneficiary of a man who has taught all these guys how to play the game. When they come to the pros, they're refined. They're ready to step right in."

During his last 31 seasons, since Smith's Tar Heels won their first ACC title in 1967, the Tar Heels had a record of 813-207, winning 79.7 percent of their games.

In 23 of those 31 seasons, Carolina won either the ACC regular-season, tournament or both. Most schools are happy just to win 20 games in a season. At Carolina, it became a habit. No school in the country won more total games in that 31-year period than Carolina. UCLA was second with 751. The Tar Heels also had the most wins over his last 20 seasons with 539, and over his last 10 years with 268.

For Smith and his players, the word "class" applied to the team's exemplary sportsmanship on the court, to its excellent academic performance and to Smith's belief that basketball involves many complexities that must be learned over the course of time — that coaching and playing the game is a classroom situation in its own right.

Smith's teams have won championships at every level. There were NCAA titles in 1982 and 1993 and the NIT in 1971. His gold medal-winning team at the 1976 Summer Olympic Games makes Smith one of only three men in history to coach teams to an NCAA title, NIT championship and Olympic

victory. The others are Pete Newell and Knight.

Smith's coaching skills and dedication to playing with class are the reasons he was inducted into the Naismith Memorial Basketball Hall of Fame in Springfield, Mass., in 1983. He was also inducted into the North Carolina Sports Hall of Fame in 1981.

A key to Smith's success was his ability to change Carolina's style to fit his personnel. He favored an offense which used the fast break whenever possible and featured a quick passing attack. But, he was also comfortable in a more disciplined style of play. He liked to play

multiple defenses to confuse opponents. However, his preference was a pressure, man-to-man to speed up the action.

The fast-breaking attack, great teamwork in a set offense and steals produced by the defense resulted in a number of easy baskets. Along with good shot selection, those things have helped Carolina annually rank among the best shooting teams in the nation. Carolina failed to hit at least 50 percent from the field just four time in his last 27 years. Even in those four seasons, Carolina topped the ACC in field goal shooting each year.

Among Smith's many innovations were the Four Corners offense, crediting the passer, the run-and-jump defense, the scramble defense out of man-to-man pressure, the point zone, team huddles at the foul line, double-teaming the screen-and-roll, the freelance passing game and multiple screens against zone defenses.

Born February 28, 1931, in Emporia, Kan., Dean Edwards Smith grew up as the son of public school teachers. He graduated from Topeka High School in 1949 and went to the University of Kansas on an academic scholarship. He played varsity basketball and baseball and freshman football for the Jayhawks. He was a member of Jayhawk basketball teams that won the NCAA title in 1952 and finished second in 1953.

Smith was an assistant coach at Kansas to Phog Allen and Dick Harp, then served in the U.S. Air Force as a lieutenant. While in the service, he played and coached basketball in Germany. Smith served for three years as an assistant basketball coach under Bob Spear, recognized by his peers as one of the outstanding coaches in the history of the game, and one year each as head baseball and head golf coach at the United States Air Force Academy. In 1958, the late Frank McGuire asked him to join his staff at Carolina as an assistant coach. Smith served as an assistant under McGuire for three years before McGuire resigned to become head coach of the NBA's Philadelphia Warriors in the summer of 1961. At that time, Carolina Chancellor William Aycock tapped the 30-year-old Smith to become UNC's head coach.

Smith shared his knowledge of the game with a talented group of assistants. Many of his assistants went on to head coaching jobs, including Larry Brown, Roy Williams, John Lotz, Kenny Rosemond, Eddie Fogler, Randy Wiel and Bill Guthridge.

Smith's talents do not lie solely in tutoring quality college coaches, as is evidenced by the number of outstanding players who have gone on to professional careers after their days in Chapel Hill. In Smith's 36-year tenure, more than 50 of his players went on to play pro basketball in the NBA or ABA and more played in other professional leagues both in the U.S. and overseas.

Six of Smith's players won rookie of the year awards in either the NBA or ABA, including Charlie Scott, Robert McAdoo, Walter Davis, Phil Ford, Michael Jordan and Vince Carter.



ACC REGULAR-SEASON TITLES WON BY COACH									
Name, School(s)	Titles	Years in ACC							
Dean Smith (North Carolina)	17	36							
Mike Krzyzewski (Duke)	12	40							
Roy Williams (North Carolina)	9	17							
Frank McGuire (UNC, South Carolina)	6	15							
Vic Bubas (Duke)	4	10							
ACC TOURNAMENT TITLES WON BY COACH									
Name, School	Titles	Years in ACC							
Mike Krzyzewski (Duke)	15	40							
Dean Smith (North Carolina)	13	36							
Vic Bubas (Duke)	4	10							
Everett Case (NC State)	4	11							

"Coach taught me the game, when to apply speed, how to use your quickness, when to use that first step, or how to apply certain skills in certain situations," says Jordan. "Dean Smith gave me the knowledge to score 37 points a game and that's something people don't understand."

Smith coached players who went on to become doctors, lawyers and businessmen. Better than 95 percent of his lettermen earned their degrees.

NBA head coach and former UNC guard George Karl: "I don't think any of the lettermen

can really express the family atmosphere that he's built, the tradition that he's built of loyalty and camaraderie. It's a fraternity that's very much admired by basketball people in the world."

Tar Heel guard and Hall of Famer Michael Jordan: "The camaraderie that he has with his players goes a long way. He's taught a lot of us similar traits and we've accepted that and we've moved on as players and people. That's something we treasure more so than maybe our basketball experience — the things that we learned away from the game.

"He's like a second father to me. When I first left school I was unsure, nervous, scared, going into a situation I wasn't really comfortable with and I didn't know if I was ready for it. He calmed me down with a fatherly attitude, taking me under his wing and teaching me a lot of things about being an adult."

Phil Ford, played for and coached with Smith: "My first impression of Coach Smith was honesty. He didn't

promise me playing time. In fact, he told me I might have to play on the junior varsity my first year. That kind of set me back. But my mom really liked that because she said, 'Phil, if he's not out here promising you that you will start, that means you go there and work hard and do the best that you can do, then he won't be out promising your job to another high school player.' And if you think about it, that made a lot of sense."

Hall of Famer Larry Brown played for Smith and served as an assistant under Smith: "Nobody's done it better over a longer period of time than he has. He won in the '60s, '70s, '80s and '90s and if you look at his teams, they've always been innovative, he hasn't been lost or left behind. He's always stayed ahead. He's kept young. He's learned to deal with all kinds of athletes and the changes we've all faced."

Smith retired as the winningest coach in the history of the NCAA Tournament with 65 victories (currently third). In 36 ACC Tournaments, he had a coaching record of 58-23, a winning percentage of .716, and was the first to win 13 titles.

Smith, who played for the legendary Phog Allen at Kansas in the early 1950s, and Knight are the only two men to both play on and coach an NCAA championship team. Smith was a member of the Jayhawk squad that won college basketball's top prize in 1952. He then coached the Tar Heels to national titles in 1982 and 1993.

After taking Carolina to the NCAA championship game in 1977, Smith was named National Coach of the Year by the NABC. He received similar honors from the U.S. Basketball Writers Association and Basketball Weekly in 1979 and from Medalist in 1982. He was named the Naismith National Coach of the Year in 1993 after leading the Tar Heels to the national crown.

In 1993, the Atlantic Coast Sportswriters Association named Smith the ACC Coach of the Year, an honor he received on seven previous occasions as well—1967, 1968, 1971, 1976, 1977, 1979 and 1988.



ROY WILLIAMS Head Coach 2003-21



Roy Williams retired on April 1, 2021, with the third-most wins by a Division I head coach and the sixth-highest winning percentage in college basketball history.

Inducted into the Naismith Memorial Basketball Hall of Fame in 2007, Williams was a college head coach for 33 seasons at two of the three winningest programs in the sport's history. He won 418 games in 15 seasons at Kansas from 1988-2003 and 485 games in 18 seasons at UNC, his alma mater, from 2003-21. He is the second-winningest coach all-time at Carolina and is now third at KU. He is the only coach in college basketball history to win 400 games at two schools.

Williams is one of 11 Tar Heels enshrined in the Naismith Basketball Hall of Fame, joining a group that includes Dean Smith, Michael Jordan, James Worthy, Larry Brown, Billy Cunningham, Bob McAdoo, Charlie Scott and Bobby Jones.

ESPN, Sports Illustrated, Sporting News and Fox Sports named Williams the Coach of the Decade for 2000-09, a 10-year span during which he won 33 NCAA Tournament games, including two national titles among five Final Four appearances, at KU and Carolina.

The Asheville, N.C., native won his 900th game when the Tar Heels beat Florida State on February 27, 2021, reaching 900 wins in fewer games and fewer seasons than any other coach in history. His 903rd and final win came against Virginia Tech in the quarterfinals of the Atlantic Coast Conference Tournament on March 11, 2021. He finished his career with a 903-264 record. The 903 wins rank third behind only Mike Krzyzewski and Jim Boeheim and his winning percentage of .774 is sixth all-time, third highest in the last 45 seasons and the highest in his 33 seasons among Power 5 conference coaches.

Williams grew up in the Biltmore neighborhood in Asheville. He attended Roberson High, where he played for Coach Buddy Baldwin. He played on Carolina's freshman team in 1968-69, earned a bachelor's degree in education in 1972 and a master's degree in teaching in 1973. After five seasons

Overall: 903-264, 33 seasons (.774)
Record at UNC: 485-163, 18 seasons (.748)
NCAA Championships (3): 2005, 2009, 2017 at UNC
Final Fours (9): 1991, 1993, 2002, 2003 at Kansas; 2005, 2008, 2009, 2016,
2017 at UNC
NCAA Tournament: 79-27 (.745)
NCAA Tournament at UNC: 45-13 (.776)
NCAA Finals: 3-3
NCAA Finals at UNC: 3-1
National Championship Games (6): 1991, 2003 at Kansas; 2005, 2009, 2016,
<u>2</u> 017 at UNC
National Semifinals: 6-3
National Semifinals at UNC: 4-1
NCAA Elite 8s (13): 1991, 1993, 1996, 2002, 2003 at Kansas; 2005, 2007,
2008, 2009, 2011, 2012, 2016, 2017 at UNC
NCAA Elite 8: 9-4 (5-3 at UNC)
NCAA Sweet 16s (19): 1991, 1993, 1994, 1995, 1996, 1997, 2001, 2002 and
2003 at Kansas; 2005, 2007, 2008, 2009, 2011, 2012, 2015, 2016, 2017
and 2019 at UNC
NCAA Sweet 16: 13-6 (8-2 at UNC)
NCAA 2nd Round: 19-10 (10-5 at UNC)
NCAA 1st Round: 29-1 (15-1 at UNC)
Conference Regular-Season Titles (18): 1991, 1992, 1993, 1995, 1996, 1997,
1998, 2002, 2003 at Kansas; 2005, 2007, 2008, 2009, 2011, 2012, 2016,
2017, 2019 at UNC
ACC Regular-Season: 212-94 (.693)
ACC Home: 119-33 (.783) ACC Road: 93-61 (.604)
ACC Tournament: 29-15 (.659)
ACC Tournament Titles (3): 2007, 2008, 2016
Conference Tournaments Titles (7): 1992, 1997, 1998, 1999 at Kansas; 2007,
2008, 2016 at UNC
Conference Tournaments (ACC and Big 8/12): 52-25
Home: 444-57 (.886)
Home UNC Record: 243-41 (.856)
Smith Center UNC Record: 241-40 (.858)
Away UNC Record: 123-77 (.615)
Against Ranked Teams (AP poll): 164-134 (most recent vs. Florida State, 3/12/21)
Against No. 1-Ranked Teams: 8-8
Overtime: 22-21

.764 Mike Krzyzewski Duke .745 Roy Williams Kansas, UNC .734 John Calipari UMass, Memphis, Kentucky	
10	
Adolph Rupp	72-73-75)
3	
3 Bob Knight Indiana (1976-81-87) 3 Jim Calhoun Connecticut (1999-2004-2011) **MOST NCAA FINAL FOURS** 12 John Wooden – UCLA 12 Mike Krzyzewski – Duke 11 Dean Smith – North Carolina 9 Roy Williams – Kansas, North Carolina 10 John Wooden – UCLA 9 Mike Krzyzewski – Duke 6 Roy Williams – Kansas, North Carolina 1 Dean Smith – North Carolina 1 Dean Smith – North Carolina 2 Dean Smith – North Carolina 3 Roy Williams – Kansas, North Carolina 4 Most North Carolina 5 Dean Smith – North Carolina 6 Dean Smith – North Carolina 7 Mike Krzyzewski – Duke 9 Roy Williams – Kansas, North Carolina 9 Adolph Rupp – Kentucky 8 Dean Smith – North Carolina 9 Adolph Rupp – Kentucky 8 Dean Smith – North Carolina 9 Adolph Rupp – Kentucky 8 Dean Smith – North Carolina 10 John Wooden – UCLA 11 Mike Krzyzewski – Duke 12 John Wooden – UCLA 13 Roy Williams Kansas, North Carolina 14 Mike Krzyzewski – Duke 9 Roy Williams Kansas, North Carolina 16 Most NCAA TOURNAMENT WINNING PERCENTAGE (min. 50 games) 17 John Calipari UMass, Memphis, Kentucky 17 John Calipari UMass, Memphis, Kentucky 18 Dean Smith North Carolina 19 Dean Smith North Carolina 10 North Carolina 11 Lute Olson lowa, Arizona 12 Mike Krzyzewski Duke 12 Dean Smith North Carolina 13 Roy Williams Kansas, North Carolina 14 Mike Krzyzewski Duke 15 Jim Boeheim Syracuse 16 Roy Williams Kansas, North Carolina 17 Lute Olson lowa, Arizona 18 Dean Smith North Carolina 19 Dean Smith North Carolina 19 Dean Smith North Carolina 20 Dean Smith North Carolina 21 Lute Olson Arizona 22 Dean Smith North Carolina 23 Dean Smith North Carolina 24 Dean Smith North Carolina 25 Jim Galhoun Connecticut 26 Lute Olson Arizona 27 Lute Olson Arizona 28 Dohn Thompson Georgetown	
MOST NCAA FINAL FOURS John Wooden – UCLA Mike Krzyzewski – Duke Dean Smith – North Carolina Roy Williams – Kansas, North Carolina MOST CHAMPIONSHIP GAMES John Wooden – UCLA Mike Krzyzewski – Duke MOST CHAMPIONSHIP GAMES John Wooden – UCLA Mike Krzyzewski – Duke Roy Williams – Kansas, North Carolina Dean Smith – North Carolina Dean Smith – North Carolina MOST NCAA TOURNAMENT WINS Mike Krzyzewski – Duke Roy Williams – Kansas, North Carolina Dean Smith – North Carolina MOST FINAL FOUR WINS Jim Boeheim – Syracuse Tom Izzo – Michigan State MOST FINAL FOUR WINS John Wooden – UCLA Mike Krzyzewski – Duke Roy Williams – Kansas, North Carolina Adolph Rupp – Kentucky MOST FINAL FOUR WINS John Wooden – UCLA Mike Krzyzewski – Duke Roy Williams – Kansas, North Carolina HIGHEST NCAA TOURNAMENT WINNING PERCENTAGE (min. 50 games) LUCLA Adolph Rupp – Kentucky Dean Smith – North Carolina HIGHEST NCAA TOURNAMENT WINNING PERCENTAGE (min. 50 games) MUCLA Adolph Rupp – Kentucky Boen Smith – North Carolina HIGHEST NCAA TOURNAMENT WINNING PERCENTAGE (min. 50 games) MOST NCAA TOURNAMENT APPEARANCES MIKE Krzyzewski Duke MOST NCAA TOURNAMENT APPEARANCES Jim Boeheim Syracuse MOST NCAA TOURNAMENT APPEARANCES Jim Boeheim Syracuse MOST NCAA TOURNAMENT GAMES Lute Olson lowa, Arizona MOST NCAA TOURNAMENT GAMES Mike Krzyzewski Duke MOST NCAA TOURNAMENT GAMES Duke Mansas, North Carolina MOST NCAA TOURNAMENT GAMES Duke Most NCAA TOURNAMENT GAMES Mike Krzyzewski Duke MOST NCAA TOURNAMENT GAMES Mike Krzyzewski Duke MOST NCAA TOURNAMENT GAMES Mike Krzyzewski Duke MOST NCAA TOURNAMENT GAMES Mike Krzyzewski Duke MOST NCAA TOURNAMENT GAMES Mike Krzyzewski Duke MOST NCAA TOURNAMENT GAMES Jim Boeheim Syracuse MOST NCAA TOURNAMENT GAMES Jim Boeheim Syracuse MOST NCAA TOURNAMENT GAMES Daen Smith North Carolina Bill Self Tulsa, Illinois, Kansas Dean Smith North Carolina Georgetown	
MOST NCAA FINAL FOURS	
12	
Mike Krzyzewski – Duke	
11 Dean Smith – North Carolina 9 Roy Williams – Kansas, North Carolina 10 John Wooden – UCLA 9 Mike Krzyzewski – Duke 6 Roy Williams – Kansas, North Carolina 5 Dean Smith – North Carolina 5 Dean Smith – North Carolina 6 Roy Williams – Kansas, North Carolina 6 Roy Williams – Kansas, North Carolina 7 Mike Krzyzewski – Duke 7 Roy Williams – Kansas, North Carolina 8 Jim Boeheim – Syracuse 8 Jim Boeheim – Syracuse 8 Roy Williams – Kansas, North Carolina 9 Roy Williams – Kansas, North Carolina 14 Mike Krzyzewski – Duke 9 Roy Williams – Kansas, North Carolina 9 Adolph Rupp – Kentucky 8 Dean Smith – North Carolina 9 Adolph Rupp – Kentucky 8 Dean Smith – North Carolina 9 Adolph Rupp – Kentucky 8 Dean Smith – North Carolina 16 John Wooden – UCLA 17 Mike Krzyzewski – Duke 18 Dean Smith – North Carolina 19 Adolph Rupp – Kentucky 10 John Wooden – UCLA 10 Mike Krzyzewski – Duke 11 John Wooden – UCLA 12 John Wooden – UCLA 13 John Calipari – Wichigan State 14 Mike Krzyzewski – Duke 15 John Wooden – UCLA 16 Mike Krzyzewski – Uke 17 John Calipari – UMass, Memphis, Kentucky – Dean Smith – North Carolina 18 Dean Smith – North Carolina 19 Jim Boeheim – Syracuse 10 Roy Williams – Kansas, North Carolina 10 Roy Williams – Kansas, North Carolina 10 Roy Williams – Kansas, North Carolina 10 Dean Smith – North Carolina 10 Jim Boeheim – Syracuse 11 North Carolina 12 Mike Krzyzewski – Duke 12 Mike Krzyzewski – Duke 13 Roy Williams – Kansas, North Carolina 14 Mike Krzyzewski – Duke 15 Jim Boeheim – Syracuse 16 Roy Williams – Kansas, North Carolina 17 Lute Olson – Jowa, Arizona 18 Dean Smith – North Carolina 19 Jim Boeheim – Syracuse 10 Jim Boeheim – Syracuse 11 Jim Calhoun – Connecticut 12 Lute Olson – Arizona 13 Roy Williams – Kansas, North Carolina 14 Mike Krzyzewski – Duke 15 John Thompson – Georgetown	
MOST CHAMPIONSHIP GAMES John Wooden – UCLA Mike Krzyzewski – Duke Roy Williams – Kansas, North Carolina Dean Smith – North Carolina Adolph Rupp – Kentucky MOST NCAA TOURNAMENT WINS Roy Williams – Kansas, North Carolina Dean Smith – North Carolina Dean Smith – North Carolina Dean Smith – North Carolina Jim Boeheim – Syracuse Tom Izzo – Michigan State MOST FINAL FOUR WINS John Wooden – UCLA Mike Krzyzewski – Duke Roy Williams – Kansas, North Carolina HIGHEST NCAA TOURNAMENT WINNING PERCENTAGE (min. 50 games) John Wooden – UCLA Adolph Rupp – Kentucky Dean Smith – North Carolina HIGHEST NCAA TOURNAMENT WINNING PERCENTAGE (min. 50 games) John Wooden – UCLA Adolph Rupp – Kentucky Dean Smith – North Carolina Williams – Kansas, Williams – Kansas, UNC Tom Izzo – Michigan State MOST NCAA TOURNAMENT APPEARANCES Jim Boeheim Syracuse MOST NCAA TOURNAMENT APPEARANCES Mike Krzyzewski – Duke MOST NCAA TOURNAMENT GAMES Lute Olson – Iowa, Arizona MOST NCAA TOURNAMENT GAMES Mike Krzyzewski – Duke MOST NCAA TOURNAMENT GAMES Lute Olson – Iowa, Arizona MOST NCAA TOURNAMENT GAMES Mike Krzyzewski – Duke MOST NCAA TOURNAMENT GAMES Jim Boeheim Syracuse MOST NCAA TOURNAMENT GAMES Jim Boeheim Syracuse MOST NCAA TOURNAMENT GAMES Mike Krzyzewski – Duke MOST NCAA TOURNAMENT GAMES Jim Boeheim Syracuse MOST NCAA TOURNAMENT GAMES Mike Krzyzewski – Duke MOST NCAA TOURNAMENT GAMES Jim Boeheim Syracuse MOST NCAA TOURNAMENT NO. 1 SEEDS Mike Krzyzewski – Duke MOST NCAA TOURNAMENT NO. 1 SEEDS Mike Krzyzewski – Duke MOST NCAA TOURNAMENT NO. 1 SEEDS Mike Krzyzewski – Duke MOST NCAA TOURNAMENT NO. 1 SEEDS Mike Krzyzewski – Duke MOST NCAA TOURNAMENT NO. 1 SEEDS Jim Calhoun – Connecticut Jim Calhoun – Connecticut Jim Calhoun – Connecticut John Thompson – Georgetown	
MOST CHAMPIONSHIP GAMES 10 John Wooden – UCLA 9 Mike Krzyzewski – Duke 6 Roy Williams – Kansas, North Carolina 5 Dean Smith – North Carolina 6 Most NCAA TOURNAMENT WINS 97 Mike Krzyzewski – Duke 9 Roy Williams – Kansas, North Carolina 5 Dean Smith – North Carolina 5 Dean Smith – North Carolina 5 Dean Smith – North Carolina 5 John Wooden – UCLA 14 Mike Krzyzewski – Duke 9 Roy Williams – Kansas, North Carolina 9 Adolph Rupp – Kentucky 8 Dean Smith – North Carolina 14 Mike Krzyzewski – Duke 9 Roy Williams – Kansas, North Carolina 9 Adolph Rupp – Kentucky 8 Dean Smith – North Carolina 16 Mike Krzyzewski – Duke 17 John Wooden – UCLA 18 Mike Krzyzewski – Duke 19 Roy Williams – Kansas, North Carolina 19 Adolph Rupp – Kentucky 10 Dean Smith – North Carolina 10 CLA 11 Mike Krzyzewski – Duke 11 John Calipari – UMass, Memphis, Kentucky 12 John Calipari – UMass, Memphis, Kentucky 13 John Calipari – UMass, Memphis, Kentucky 14 John Calipari – UMass, Memphis, Kentucky 15 Mike Krzyzewski – Duke 16 Noy Williams – Kansas, North Carolina 17 Lute Olson – Iowa, Arizona 18 Dean Smith – North Carolina 19 Jim Boeheim – Syracuse 10 Roy Williams – Kansas, North Carolina 10 Roy Williams – Kansas, North Carolina 11 North Carolina 12 Dean Smith – North Carolina 13 Roy Williams – Kansas, North Carolina 14 Mike Krzyzewski – Duke 15 North Carolina 16 Roy Williams – Kansas, North Carolina 17 Lute Olson – Jim Boeheim – Syracuse 18 Dean Smith – North Carolina 19 Jim Boeheim – Syracuse 19 Dean Smith – North Carolina 20 Jim Boeheim – Syracuse 21 Dean Smith – North Carolina 22 Dean Smith – North Carolina 23 Roy Williams – Kansas, North Carolina 24 Tom Izzo – Michigan State	
10 John Wooden – UCLA 9 Mike Krzyzewski – Duke 6 Roy Williams – Kansas, North Carolina 5 Dean Smith – North Carolina 6 Roy Williams – Kansas, North Carolina 5 Adolph Rupp – Kentucky MOST NCAA TOURNAMENT WINS 97 Mike Krzyzewski – Duke 79 Roy Williams – Kansas, North Carolina 65 Dean Smith – North Carolina 65 Dean Smith – North Carolina 66 Dean Smith – North Carolina 67 John Wooden – UCLA 68 Jim Boeheim – Syracuse 69 Roy Williams – Kansas, North Carolina 9 Adolph Rupp – Kentucky 8 Dean Smith – North Carolina 9 Adolph Rupp – Kentucky 8 Dean Smith – North Carolina 9 HIGHEST NCAA TOURNAMENT WINNING PERCENTAGE (min. 50 games) 10 John Wooden – UCLA 11 John Wooden – UCLA 12 John Wooden – UCLA 13 John Calipari – UMass, UNC 14 Mike Krzyzewski – Duke 15 John Calipari – UMass, Memphis, Kentucky 1703 Tom Izzo – Michigan State 18 MOST NCAA TOURNAMENT APPEARANCES 18 Jim Boeheim – Syracuse 19 Mike Krzyzewski – Duke 10 Jim Boeheim – Syracuse 10 Roy Williams – Kansas, North Carolina 11 John Calipari – Lute Olson – Iowa, Arizona 12 Lute Olson – Iowa, Arizona 13 Roy Williams – Kansas, North Carolina 14 Mike Krzyzewski – Duke 16 Roy Williams – Kansas, North Carolina 17 Lute Olson – Iowa, Arizona 18 Dean Smith – North Carolina 19 Jim Boeheim – Syracuse 10 Roy Williams – Kansas, North Carolina 10 Jim Boeheim – Syracuse 11 Tom Izzo – Michigan State 12 Mike Krzyzewski – Duke 13 Roy Williams – Kansas, North Carolina 14 Mike Krzyzewski – Duke 15 Jim Calhoun – Connecticut 16 Jim Calhoun – Connecticut 17 John Calolina – Connecticut 18 John Thompson – Georgetown	
10 John Wooden – UCLA 9 Mike Krzyzewski – Duke 6 Roy Williams – Kansas, North Carolina 5 Dean Smith – North Carolina 6 Roy Williams – Kansas, North Carolina 5 Adolph Rupp – Kentucky MOST NCAA TOURNAMENT WINS 97 Mike Krzyzewski – Duke 79 Roy Williams – Kansas, North Carolina 65 Dean Smith – North Carolina 65 Dean Smith – North Carolina 66 Dean Smith – North Carolina 67 John Wooden – UCLA 68 Jim Boeheim – Syracuse 69 Roy Williams – Kansas, North Carolina 9 Adolph Rupp – Kentucky 8 Dean Smith – North Carolina 9 Adolph Rupp – Kentucky 8 Dean Smith – North Carolina 9 HIGHEST NCAA TOURNAMENT WINNING PERCENTAGE (min. 50 games) 10 John Wooden – UCLA 11 John Wooden – UCLA 12 John Wooden – UCLA 13 John Calipari – UMass, UNC 14 Mike Krzyzewski – Duke 15 John Calipari – UMass, Memphis, Kentucky 1703 Tom Izzo – Michigan State 18 MOST NCAA TOURNAMENT APPEARANCES 18 Jim Boeheim – Syracuse 19 Mike Krzyzewski – Duke 10 Jim Boeheim – Syracuse 10 Roy Williams – Kansas, North Carolina 11 John Calipari – Lute Olson – Iowa, Arizona 12 Lute Olson – Iowa, Arizona 13 Roy Williams – Kansas, North Carolina 14 Mike Krzyzewski – Duke 16 Roy Williams – Kansas, North Carolina 17 Lute Olson – Iowa, Arizona 18 Dean Smith – North Carolina 19 Jim Boeheim – Syracuse 10 Roy Williams – Kansas, North Carolina 10 Jim Boeheim – Syracuse 11 Tom Izzo – Michigan State 12 Mike Krzyzewski – Duke 13 Roy Williams – Kansas, North Carolina 14 Mike Krzyzewski – Duke 15 Jim Calhoun – Connecticut 16 Jim Calhoun – Connecticut 17 John Calolina – Connecticut 18 John Thompson – Georgetown	
6 Roy Williams – Kansas, North Carolina 5 Dean Smith – North Carolina 5 Adolph Rupp – Kentucky MOST NCAA TOURNAMENT WINS 97 Mike Krzyzewski – Duke 79 Roy Williams – Kansas, North Carolina 65 Dean Smith – North Carolina 65 Dean Smith – North Carolina 65 Dean Smith – North Carolina 66 Dean Smith – North Carolina 67 Tom Izzo – Michigan State MOST FINAL FOUR WINS 21 John Wooden – UCLA 22 Mike Krzyzewski – Duke 23 Roy Williams – Kansas, North Carolina 24 Mike Krzyzewski – Duke 25 Pann Wooden – UCLA 26 Mike Krzyzewski – Duke 27 Dean Smith – North Carolina 28 HIGHEST NCAA TOURNAMENT WINNING PERCENTAGE (min. 50 games) 29 John Wooden – UCLA – CAROLINA (min. 50 games) 20 John Wooden – UCLA – CAROLINA (min. 50 games) 21 John Calipari – UMass, Memphis, Kentucky – CAROLINA (min. 50 games) 22 John Wooden – UCLA – CAROLINA (min. 50 games) 23 John Calipari – UMass, Memphis, Kentucky – CAROLINA (min. 50 games) 24 John Calipari – UMass, Memphis, Kentucky – CAROLINA (min. 50 games) 25 Jim Boeheim – Syracuse 26 Mike Krzyzewski – Duke 27 Dean Smith – North Carolina 28 Bob Knight – Indiana, Texas Tech 28 Bob Knight – Indiana, Texas Tech 29 Dean Smith – North Carolina 20 Dean Smith – North Carolina 21 Lute Olson – Iowa, Arizona 22 Dean Smith – North Carolina 23 Roy Williams – Kansas, North Carolina 24 Tom Izzo – Michigan State 25 Mike Krzyzewski – Duke 26 Mike Krzyzewski – Duke 27 Michigan State 28 Most NCAA TOURNAMENT NO. 1 SEEDS 29 Dean Smith – North Carolina 30 Roy Williams – Kansas, North Carolina 31 Roy Williams – Kansas, North Carolina 32 Dean Smith – North Carolina 33 Roy Williams – Kansas, North Carolina 34 Duke 35 Jim Calhoun – Connecticut 36 Jim Calhoun – Connecticut 37 Lute Olson – Arizona 38 Dean Smith – North Carolina 39 Bill Self – Tulsa, Illinois, Kansas 40 Dean Smith – North Carolina 51 John Thompson – Georgetown	
Dean Smith — North Carolina	
MOST NCAA TOURNAMENT WINS 97 Mike Krzyzewski – Duke 79 Roy Williams – Kansas, North Carolina 55 Dean Smith – North Carolina 56 Dean Smith – North Carolina 57 Mike Krzyzewski – Duke 9 Roy Williams – Kansas, North Carolina 9 Adolph Rupp – Kentucky 8 Dean Smith – North Carolina 9 HIGHEST NCAA TOURNAMENT WINNING PERCENTAGE (min. 50 games) 825 John Wooden UCLA 14 Mike Krzyzewski – Duke 9 Roy Williams – Kansas, North Carolina 9 Adolph Rupp – Kentucky 18 Dean Smith – North Carolina 19 HIGHEST NCAA TOURNAMENT WINNING PERCENTAGE (min. 50 games) 10 John Calipari UMass, Memphis, Kentucky 1703 Tom Izzo Michigan State 1704 Mike Krzyzewski Duke 1705 Mike Krzyzewski Duke 1805 Mike Krzyzewski Duke 1906 Roy Williams Kansas, North Carolina 28 Bob Knight Indiana, Texas Tech 27 Dean Smith North Carolina 28 Bob Knight Indiana, Texas Tech 29 Dean Smith North Carolina 20 Dean Smith North Carolina 21 Lute Olson Iowa, Arizona 106 Roy Williams Kansas, North Carolina 27 Lute Olson Iowa, Arizona 107 MOST NCAA TOURNAMENT GAMES 108 Roy Williams Kansas, North Carolina 90 Jim Boeheim Syracuse 71 Tom Izzo Michigan State 10 MOST NCAA TOURNAMENT GAMES 11 Tom Izzo Michigan State 12 Mike Krzyzewski Duke 13 Roy Williams Kansas, North Carolina 90 Jim Boeheim Syracuse 71 Tom Izzo Michigan State	
MOST NCAA TOURNAMENT WINS 97 Mike Krzyzewski – Duke 79 Roy Williams – Kansas, North Carolina 65 Dean Smith – North Carolina 66 Dean Smith – North Carolina 67 Most FINAL FOUR WINS 68 Dean Smith – North Carolina 79 Adolph Rupp – Kentucky 80 Dean Smith – North Carolina 70 Adolph Rupp – Kentucky 81 Dean Smith – North Carolina 82 John Wooden UCLA 83 John Wooden UCLA 84 Mike Krzyzewski Duke 85 John Wooden UCLA 86 Mike Krzyzewski Duke 86 Most NCAA TOURNAMENT WINNING PERCENTAGE (min. 50 games) 87 Mike Krzyzewski Duke 87 Most NCAA TOURNAMENT APPEARANCES 88 Jim Boeheim Syracuse 88 Jim Boeheim Syracuse 89 Mike Krzyzewski Duke 80 Roy Williams Kansas, North Carolina 80 Roy Williams Kansas, North Carolina 81 Dean Smith North Carolina 82 Dean Smith North Carolina 83 Mike Krzyzewski Duke 84 Most NCAA TOURNAMENT GAMES 85 Mike Krzyzewski Duke 86 Roy Williams Kansas, North Carolina 87 Lute Olson lowa, Arizona 88 Dean Smith North Carolina 89 Dean Smith North Carolina 90 Jim Boeheim Syracuse 91 Most NCAA TOURNAMENT GAMES 92 Dean Smith North Carolina 93 Dean Smith North Carolina 94 Tom Izzo Michigan State 95 Most NCAA TOURNAMENT NO. 1 SEEDS 96 Mike Krzyzewski Duke 97 Tom Izzo Michigan State 98 Dean Smith North Carolina 99 Bill Self Tulsa, Illinois, Kansas 90 Jim Boeheim Syracuse 91 Jim Calhoun Connecticut 91 Lute Olson Arizona 92 Dean Smith North Carolina 93 Bill Self Tulsa, Illinois, Kansas	
97 Mike Krzyzewski – Duke 79 Roy Williams – Kansas, North Carolina 55 Dean Smith – North Carolina 56 Dean Smith – North Carolina 57 Jim Boeheim – Syracuse 50 Tom Izzo – Michigan State MOST FINAL FOUR WINS 21 John Wooden – UCLA 24 Mike Krzyzewski – Duke 9 Roy Williams – Kansas, North Carolina 9 Adolph Rupp – Kentucky 8 Dean Smith – North Carolina HIGHEST NCAA TOURNAMENT WINNING PERCENTAGE (min. 50 games) MIKE Krzyzewski Duke 745 Roy Williams Kansas, UNC 745 Roy Williams Kansas, UNC 746 Mike Krzyzewski Duke MOST NCAA TOURNAMENT APPEARANCES 35 Jim Boeheim Syracuse 35 Jim Boeheim Syracuse 36 Roy Williams Kansas, North Carolina 28 Bob Knight Indiana, Texas Tech 27 Dean Smith North Carolina 28 Bob Knight Indiana, Texas Tech 27 Dean Smith North Carolina 28 Bob Knight Indiana, Texas Tech 29 Dean Smith North Carolina 106 Roy Williams Kansas, North Carolina 107 Lute Olson Iowa, Arizona MOST NCAA TOURNAMENT GAMES 127 Mike Krzyzewski Duke 108 Roy Williams Kansas, North Carolina 90 Jim Boeheim Syracuse 74 Tom Izzo Michigan State MOST NCAA TOURNAMENT NO. 1 SEEDS 14 Mike Krzyzewski Duke 18 Roy Williams Kansas, North Carolina 9 Dean Smith North Carolina 9 Dean Smith North Carolina 9 Dean Smith North Carolina 19 Bill Self Tulsa, Illinois, Kansas 10 Dean Smith North Carolina 11 Roy Williams Kansas, North Carolina 12 Dean Smith North Carolina 13 Roy Williams Kansas, North Carolina 14 Mike Krzyzewski Duke 15 Jim Calhoun Connecticut 5 Lute Olson Arizona 5 John Thompson Georgetown	
79 Roy Williams – Kansas, North Carolina 65 Dean Smith – North Carolina 58 Jim Boeheim – Syracuse 52 Tom Izzo – Michigan State MOST FINAL FOUR WINS 21 John Wooden – UCLA 14 Mike Krzyzewski – Duke 9 Roy Williams – Kansas, North Carolina 9 Adolph Rupp – Kentucky 8 Dean Smith – North Carolina HIGHEST NCAA TOURNAMENT WINNING PERCENTAGE (min. 50 games) ### Williams Kansas, UNC ### John Wooden UCLA ### John Calipari UMass, Memphis, Kentucky ### John Calipari UMass, Memphis, Kentucky ### MOST NCAA TOURNAMENT APPEARANCES ### Jim Boeheim Syracuse ### Syracuse ### 35 Mike Krzyzewski Duke ### 36 Roy Williams Kansas, North Carolina ### Bob Knight Indiana, Texas Tech ### Dean Smith North Carolina ### Under Arizona ### MOST NCAA TOURNAMENT GAMES ### 127 Dean Smith North Carolina ### 108 Dean Smith North Carolina ### 109 Jim Boeheim Syracuse ### 100 Mike Krzyzewski Duke ### 100 Most NCAA TOURNAMENT GAMES ### 127 Mike Krzyzewski Duke ### 100 Jim Boeheim Syracuse ### 100 Mike Krzyzewski Duke ### 100 Mike Krzyzewski Duke ### 100 Jim Boeheim Syracuse #	
Dean Smith - North Carolina	
Jim Boeheim — Syracuse	
MOST FINAL FOUR WINS	
MOST FINAL FOUR WINS 21	
21	
14 Mike Krzyzewski – Duke 9 Roy Williams – Kansas, North Carolina 9 Adolph Rupp – Kentucky 8 Dean Smith – North Carolina HIGHEST NCAA TOURNAMENT WINNING PERCENTAGE (min. 50 games) 825 John Wooden UCLA 764 Mike Krzyzewski Duke 9 Adolph Roy Williams Kansas, UNC 734 John Calipari UMass, Memphis, Kentucky 703 Tom Izzo Michigan State MOST NCAA TOURNAMENT APPEARANCES 35 Jim Boeheim Syracuse 35 Mike Krzyzewski Duke 30 Roy Williams Kansas, North Carolina 28 Bob Knight Indiana, Texas Tech 27 Dean Smith North Carolina 28 Bob Knight Indiana, Texas Tech 27 Lute Olson Iowa, Arizona MOST NCAA TOURNAMENT GAMES 127 Mike Krzyzewski Duke 106 Roy Williams Kansas, North Carolina 92 Dean Smith North Carolina 93 Jim Boeheim Syracuse 74 Tom Izzo Michigan State MOST NCAA TOURNAMENT NO. 1 SEEDS 14 Mike Krzyzewski Duke 15 Dean Smith North Carolina 9 Bill Self Tulsa, Illinois, Kansas 18 Dean Smith North Carolina 19 Bill Self Tulsa, Illinois, Kansas 10 Jim Calhoun Connecticut 11 Lute Olson Arizona 12 John Thompson Georgetown	
9 Roy Williams - Kansas, North Carolina 9 Adolph Rupp - Kentucky 8 Dean Smith - North Carolina HIGHEST NCAA TOURNAMENT WINNING PERCENTAGE (min. 50 games) John Wooden UCLA 764 Mike Krzyzewski Duke 745 Roy Williams Kansas, UNC 734 John Calipari UMass, Memphis, Kentucky 703 Tom Izzo Michigan State MOST NCAA TOURNAMENT APPEARANCES 35 Jim Boeheim Syracuse 35 Mike Krzyzewski Duke 30 Roy Williams Kansas, North Carolina 28 Bob Knight Indiana, Texas Tech 27 Dean Smith North Carolina 28 Lute Olson lowa, Arizona MOST NCAA TOURNAMENT GAMES 127 Mike Krzyzewski Duke 106 Roy Williams Kansas, North Carolina 92 Dean Smith North Carolina 92 Dean Smith North Carolina 93 Jim Boeheim Syracuse 74 Tom Izzo Michigan State MOST NCAA TOURNAMENT OF CAROLINA 94 Tom Izzo Michigan State MOST NCAA TOURNAMENT NO. 1 SEEDS 14 Mike Krzyzewski Duke 15 North Carolina 9 Bill Self Tulsa, Illinois, Kansas 18 Dean Smith North Carolina 19 Bill Self Tulsa, Illinois, Kansas 15 Lute Olson Arizona 16 Lute Olson Arizona 17 Georgetown	
9 Adolph Rupp – Kentucky 8 Dean Smith – North Carolina HIGHEST NCAA TOURNAMENT WINNING PERCENTAGE (min. 50 games) John Wooden UCLA 764 Mike Krzyzewski Duke 7745 Roy Williams Kansas, UNC 734 John Calipari UMass, Memphis, Kentucky 703 Tom Izzo Michigan State MOST NCAA TOURNAMENT APPEARANCES 35 Jim Boeheim Syracuse 35 Mike Krzyzewski Duke 30 Roy Williams Kansas, North Carolina 28 Bob Knight Indiana, Texas Tech 27 Dean Smith North Carolina 27 Lute Olson Iowa, Arizona MOST NCAA TOURNAMENT GAMES 127 Mike Krzyzewski Duke 106 Roy Williams Kansas, North Carolina 92 Dean Smith North Carolina 92 Dean Smith North Carolina 93 Jim Boeheim Syracuse 74 Tom Izzo Michigan State MOST NCAA TOURNAMENT NO. 1 SEEDS 14 Mike Krzyzewski Duke 13 Roy Williams Kansas, North Carolina 9 Bill Self Tulsa, Illinois, Kansas 8 Dean Smith North Carolina 15 Jim Calhoun Connecticut 15 Lute Olson Arizona 15 John Thompson Georgetown	
HIGHEST NCAA TOURNAMENT WINNING PERCENTAGE (min. 50 games) 825 John Wooden UCLA 764 Mike Krzyzewski Duke 7745 Roy Williams Kansas, UNC 7734 John Calipari UMass, Memphis, Kentucky 7703 Tom Izzo Michigan State MOST NCAA TOURNAMENT APPEARANCES 35 Jim Boeheim Syracuse 35 Mike Krzyzewski Duke 30 Roy Williams Kansas, North Carolina 28 Bob Knight Indiana, Texas Tech 27 Dean Smith North Carolina 28 Bob Knight Indiana, Texas Tech 29 Lute Olson Iowa, Arizona MOST NCAA TOURNAMENT GAMES 127 Mike Krzyzewski Duke 106 Roy Williams Kansas, North Carolina 90 Jim Boeheim Syracuse 74 Tom Izzo Michigan State MOST NCAA TOURNAMENT NO. 1 SEEDS 14 Mike Krzyzewski Duke 15 Roy Williams Kansas, North Carolina 9 Bill Self Tulsa, Illinois, Kansas 9 Bill Self Tulsa, Illinois, Kansas 15 Jim Calhoun Connecticut 15 Lute Olson Arizona 16 Georgetown	
HIGHEST NCAA TOURNAMENT WINNING PERCENTAGE (min. 50 games) John Wooden UCLA 764 Mike Krzyzewski Duke 734 John Calipari UMass, Memphis, Kentucky 703 Tom Izzo Michigan State MOST NCAA TOURNAMENT APPEARANCES 35 Jim Boeheim Syracuse 35 Mike Krzyzewski Duke 30 Roy Williams Kansas, North Carolina 28 Bob Knight Indiana, Texas Tech 27 Dean Smith North Carolina 27 Lute Olson Iowa, Arizona MOST NCAA TOURNAMENT GAMES 127 Mike Krzyzewski Duke 106 Roy Williams Kansas, North Carolina 92 Dean Smith North Carolina 93 Jim Boeheim Syracuse MOST NCAA TOURNAMENT GAMES 127 Mike Krzyzewski Duke 106 Roy Williams Kansas, North Carolina 90 Jim Boeheim Syracuse 74 Tom Izzo Michigan State MOST NCAA TOURNAMENT NO. 1 SEEDS 14 Mike Krzyzewski Duke 13 Roy Williams Kansas, North Carolina 9 Bill Self Tulsa, Illinois, Kansas 8 Dean Smith North Carolina 5 Jim Calhoun Connecticut 5 Lute Olson Arizona 5 John Thompson Georgetown	
Mike Krzyzewski Duke Mike Krzyzewski Mike Krzyzewski Mike Krzyzewski Duke Mike Krzyzewski Duke Mike Krzyzewski Duke Mike Krzyzewski Duke Mike Krzyzewski Mike Krzyzewski Duke Mike Krzyzewski Duke Mike Krzyzewski Duke Mike Krzyzewski Duke Mike Krzyzewski Mike Krzy	
.825 John Wooden UCLA .764 Mike Krzyzewski Duke .745 Roy Williams Kansas, UNC .734 John Calipari UMass, Memphis, Kentucky .703 Tom Izzo Michigan State .703 Most NCAA TOURNAMENT APPEARANCES .704 Mike Krzyzewski Duke .705 Roy Williams Kansas, North Carolina .706 Roy Williams Kansas, North Carolina .707 Dean Smith North Carolina .708 Most NCAA TOURNAMENT GAMES .709 Mike Krzyzewski Duke .710 Dean Smith North Carolina .720 Mike Krzyzewski Duke .731 Mike Krzyzewski Duke .732 Mike Krzyzewski Duke .733 Mike Krzyzewski Duke .74 Mike Krzyzewski Duke .75 Mim Boeheim Syracuse .76 Mim Izzo Michigan State .77 Mike Krzyzewski Duke .78 Mike Krzyzewski Duke .79 Jim Boeheim Syracuse .70 Michigan State .70 Mike Krzyzewski Duke .71 Mike Krzyzewski Duke .72 Michigan State .73 Mike Krzyzewski Duke .74 Mike Krzyzewski Duke .75 Michigan State .76 Mike Krzyzewski Duke .77 Mike Krzyzewski Duke .78 Michigan State .79 Michigan State .70 Michigan State .70 Michigan State .70 Michigan State .70 Michigan State .71 Mike Krzyzewski Duke .72 Michigan State .73 Michigan State .74 Mike Krzyzewski Duke .75 Michigan State .76 Michigan State .77 Michigan State .78 Michigan State .78 Michigan State .79 Michigan State .70 Michigan State .70 Michigan State .70 Michigan State .70 Michigan State .71 Michigan State .72 Michigan State .73 Michigan State .74 Mike Michigan State .75 Michigan State .75 Michigan State .76 Michigan State .77 Michigan State .78 Michigan State .78 Michigan State .79 Michigan State .70 Mic	
.764 Mike Krzyzewski Duke .745 Roy Williams Kansas, UNC .734 John Calipari UMass, Memphis, Kentucky .703 Tom Izzo Michigan State MOST NCAA TOURNAMENT APPEARANCES 35 Jim Boeheim Syracuse 35 Mike Krzyzewski Duke 30 Roy Williams Kansas, North Carolina 28 Bob Knight Indiana, Texas Tech 27 Dean Smith North Carolina 27 Lute Olson Iowa, Arizona MOST NCAA TOURNAMENT GAMES 127 Mike Krzyzewski Duke 106 Roy Williams Kansas, North Carolina 92 Dean Smith North Carolina 93 Jim Boeheim Syracuse 74 Tom Izzo Michigan State MOST NCAA TOURNAMENT NO. 1 SEEDS 14 Mike Krzyzewski Duke 13 Roy Williams Kansas, North Carolina 9 Bill Self Tulsa, Illinois, Kansas 8 Dean Smith North Carolina 5 Jim Calhoun Connecticut 5 Lute Olson Arizona 5 John Thompson Georgetown	
Type	47-10
.734 John Calipari UMass, Memphis, Kentucky .703 Tom Izzo Michigan State MOST NCAA TOURNAMENT APPEARANCES 35 Jim Boeheim Syracuse 35 Mike Krzyzewski Duke 30 Roy Williams Kansas, North Carolina 28 Bob Knight Indiana, Texas Tech 27 Dean Smith North Carolina 27 Lute Olson Iowa, Arizona MOST NCAA TOURNAMENT GAMES 127 Mike Krzyzewski Duke 106 Roy Williams Kansas, North Carolina 92 Dean Smith North Carolina 92 Dean Smith North Carolina 93 Jim Boeheim Syracuse 74 Tom Izzo Michigan State MOST NCAA TOURNAMENT NO. 1 SEEDS 14 Mike Krzyzewski Duke 13 Roy Williams Kansas, North Carolina 9 Bill Self Tulsa, Illinois, Kansas 8 Dean Smith North Carolina 5 Jim Calhoun Connecticut 5 Lute Olson Arizona 5 John Thompson Georgetown	97-30
MOST NCAA TOURNAMENT APPEARANCES Jim Boeheim Syracuse Mike Krzyzewski Duke Roy Williams Kansas, North Carolina Bob Knight Indiana, Texas Tech Dean Smith North Carolina Lute Olson Iowa, Arizona MOST NCAA TOURNAMENT GAMES Lute Olson Villiams Kansas, North Carolina Puke MOST NCAA TOURNAMENT GAMES Lute Olson Villiams Kansas, North Carolina Jim Boeheim Syracuse MOST NCAA TOURNAMENT GAMES Mike Krzyzewski Duke MOST NCAA TOURNAMENT NO. 1 SEEDS Mike Krzyzewski Duke Roy Williams Kansas, North Carolina MOST NCAA TOURNAMENT NO. 1 SEEDS Mike Krzyzewski Duke Roy Williams Kansas, North Carolina Bill Self Tulsa, Illinois, Kansas Dean Smith North Carolina Jim Calhoun Connecticut Lute Olson Arizona John Thompson Georgetown	79-27
MOST NCAA TOURNAMENT APPEARANCES 35	47-17 52-22
35	JZ-ZZ
35 Mike Krzyzewski Duke 30 Roy Williams Kansas, North Carolina 28 Bob Knight Indiana, Texas Tech 27 Dean Smith North Carolina 27 Lute Olson Iowa, Arizona MOST NCAA TOURNAMENT GAMES 127 Mike Krzyzewski Duke 106 Roy Williams Kansas, North Carolina 92 Dean Smith North Carolina 90 Jim Boeheim Syracuse 74 Tom Izzo Michigan State MOST NCAA TOURNAMENT NO. 1 SEEDS 14 Mike Krzyzewski Duke 13 Roy Williams Kansas, North Carolina 9 Bill Self Tulsa, Illinois, Kansas 8 Dean Smith North Carolina 5 Jim Calhoun Connecticut 5 Lute Olson Arizona 5 John Thompson Georgetown	
30 Roy Williams Kansas, North Carolina	
28 Bob Knight Indiana, Texas Tech 27 Dean Smith North Carolina 27 Lute Olson Iowa, Arizona MOST NCAA TOURNAMENT GAMES 127 Mike Krzyzewski Duke 106 Roy Williams Kansas, North Carolina 92 Dean Smith North Carolina 90 Jim Boeheim Syracuse 74 Tom Izzo Michigan State MOST NCAA TOURNAMENT NO. 1 SEEDS 14 Mike Krzyzewski Duke 13 Roy Williams Kansas, North Carolina 9 Bill Self Tulsa, Illinois, Kansas 8 Dean Smith North Carolina 5 Jim Calhoun Connecticut 5 Lute Olson Arizona 5 John Thompson Georgetown	
27 Dean Smith North Carolina 27 Lute Olson lowa, Arizona MOST NCAA TOURNAMENT GAMES 127 Mike Krzyzewski Duke 106 Roy Williams Kansas, North Carolina 92 Dean Smith North Carolina 90 Jim Boeheim Syracuse 74 Tom Izzo Michigan State MOST NCAA TOURNAMENT NO. 1 SEEDS 14 Mike Krzyzewski Duke 13 Roy Williams Kansas, North Carolina 9 Bill Self Tulsa, Illinois, Kansas 8 Dean Smith North Carolina 5 Jim Calhoun Connecticut 5 Lute Olson Arizona 5 John Thompson Georgetown	
MOST NCAA TOURNAMENT GAMES 127 Mike Krzyzewski Duke 106 Roy Williams Kansas, North Carolina 92 Dean Smith North Carolina 90 Jim Boeheim Syracuse 74 Tom Izzo Michigan State MOST NCAA TOURNAMENT NO. 1 SEEDS 14 Mike Krzyzewski Duke 13 Roy Williams Kansas, North Carolina 9 Bill Self Tulsa, Illinois, Kansas 8 Dean Smith North Carolina 5 Jim Calhoun Connecticut 5 Lute Olson Arizona 5 John Thompson Georgetown	
MOST NCAA TOURNAMENT GAMES 127 Mike Krzyzewski Duke 106 Roy Williams Kansas, North Carolina 92 Dean Smith North Carolina 90 Jim Boeheim Syracuse 74 Tom Izzo Michigan State MOST NCAA TOURNAMENT NO. 1 SEEDS 14 Mike Krzyzewski Duke 13 Roy Williams Kansas, North Carolina 9 Bill Self Tulsa, Illinois, Kansas 8 Dean Smith North Carolina 5 Jim Calhoun Connecticut 5 Lute Olson Arizona 5 John Thompson Georgetown	
127 Mike Krzyzewski Duke 106 Roy Williams Kansas, North Carolina 92 Dean Smith North Carolina 90 Jim Boeheim Syracuse 74 Tom Izzo Michigan State MOST NCAA TOURNAMENT NO. 1 SEEDS 14 Mike Krzyzewski Duke 13 Roy Williams Kansas, North Carolina 9 Bill Self Tulsa, Illinois, Kansas 8 Dean Smith North Carolina 5 Jim Calhoun Connecticut 5 Lute Olson Arizona 5 John Thompson Georgetown	
127 Mike Krzyzewski Duke 106 Roy Williams Kansas, North Carolina 92 Dean Smith North Carolina 90 Jim Boeheim Syracuse 74 Tom Izzo Michigan State MOST NCAA TOURNAMENT NO. 1 SEEDS 14 Mike Krzyzewski Duke 13 Roy Williams Kansas, North Carolina 9 Bill Self Tulsa, Illinois, Kansas 8 Dean Smith North Carolina 5 Jim Calhoun Connecticut 5 Lute Olson Arizona 5 John Thompson Georgetown	
92 Dean Smith North Carolina 90 Jim Boeheim Syracuse 74 Tom Izzo Michigan State MOST NCAA TOURNAMENT NO. 1 SEEDS 14 Mike Krzyzewski Duke 13 Roy Williams Kansas, North Carolina 9 Bill Self Tulsa, Illinois, Kansas 8 Dean Smith North Carolina 5 Jim Calhoun Connecticut 5 Lute Olson Arizona 5 John Thompson Georgetown	
90 Jim Boeheim Syracuse 74 Tom Izzo Michigan State MOST NCAA TOURNAMENT NO. 1 SEEDS 14 Mike Krzyzewski Duke 13 Roy Williams Kansas, North Carolina 9 Bill Self Tulsa, Illinois, Kansas 8 Dean Smith North Carolina 5 Jim Calhoun Connecticut 5 Lute Olson Arizona 5 John Thompson Georgetown	
74 Tom Izzo Michigan State MOST NCAA TOURNAMENT NO. 1 SEEDS 14 Mike Krzyzewski Duke 13 Roy Williams Kansas, North Carolina 9 Bill Self Tulsa, Illinois, Kansas 8 Dean Smith North Carolina 5 Jim Calhoun Connecticut 5 Lute Olson Arizona 5 John Thompson Georgetown	
MOST NCAA TOURNAMENT NO. 1 SEEDS 14 Mike Krzyzewski Duke 13 Roy Williams Kansas, North Carolina 9 Bill Self Tulsa, Illinois, Kansas 8 Dean Smith North Carolina 5 Jim Calhoun Connecticut 5 Lute Olson Arizona 5 John Thompson Georgetown	
14 Mike Krzyzewski Duke 13 Roy Williams Kansas, North Carolina 9 Bill Self Tulsa, Illinois, Kansas 8 Dean Smith North Carolina 5 Jim Calhoun Connecticut 5 Lute Olson Arizona 5 John Thompson Georgetown	
13 Roy Williams Kansas, North Carolina 9 Bill Self Tulsa, Illinois, Kansas 8 Dean Smith North Carolina 5 Jim Calhoun Connecticut 5 Lute Olson Arizona 5 John Thompson Georgetown	
9 Bill Self Tulsa, Illinois, Kansas 8 Dean Smith North Carolina 5 Jim Calhoun Connecticut 5 Lute Olson Arizona 5 John Thompson Georgetown	
5 John Thompson Georgetown	
5 John Thompson Georgetown	
5 John Thompson Georgetown	
5 John Thompson Georgetown	
,	
MOST SEASONS WITH AN NCAA TOURNAMENT WIN BEFORE A FIRST-GAME	
	LOSS
29 Roy Williams, Kansas (14), North Carolina (15)	
13 Adolph Rupp, Kentucky	
Tom Davis, Boston College (2), Iowa (9)	
11 Lefty Driesell, Davidson (3), Maryland (8)	
9 Bob Knight, Indiana	
9 Rick Majerus, Ball State (1), Utah (8)	
9 Rollie Massimino, Villanova	

		Overall			Big 8/1	2	Big 8/12	Big 8/12	NCAA	AP	Coaches
Year	School	W	L	Pct.	W	Ĺ	Finish	Tournament	Tournament	Poll	Poll
988-89	Kansas	19	12	.613	6	8	6th	0-1. 1st Round	_	_	_
989-90	Kansas	30	5	.857	11	3	T-2nd	1-1, Semifinals	1-1. 2nd Round	5	5
990-91	Kansas	27	8	.771	10	4	T-1st	1-1, Semifinals	5-1, Final Four, 2nd	12	12
1991-92	Kansas	27	5	.844	11	3	1st	3-0, Champions	1-1, 2nd Round	2	2
1992-93	Kansas	29	7	.806	11	3	1st	1-1, Semifinals	4-1, Final Four, T-3rd	9	8
1993-94	Kansas	27	8	.771	9	5	3rd	1-1. Semifinals	2-1, Sweet 16	13	12
1994-95	Kansas	25	6	.808	11	3	1st	1-1, Semifinals	2-1, Sweet 16	5	10
1995-96	Kansas	29	5	.853	12	2	1st	2-1, Finals	3-1, Final Eight	4	5
1996-97	Kansas	34	2	.944	15	1	1st	3-0, Champions	2-1, Sweet 16	1	5
1997-98	Kansas	35	4	.897	15	1	1st	3-0, Champions	1-1, 2nd Round	2	8
1998-99	Kansas	23	10	.697	11	5	T-2nd	3-0, Champions	1-1, 2nd Round	22	23
1999-00	Kansas	24	10	.706	11	5	5th	1-1, Semifinals	1-1, 2nd Round	_	_
2000-01	Kansas	26	7	.788	12	4	T-2nd	1-1, Semifinals	2-1, Sweet 16	12	7
2001-02	Kansas	33	4	.892	16	0	1st	2-1, Finals	4-1, Final Four, T-3rd	2	2
2002-03	Kansas	30	8	.789	14	2	1st	1-1, Semifinals	5-1, Final Four, 2nd	6	2
nt Kansas	15 years	418	101	.805	175	49	9 1sts	24-11, 4 titles	34-14	9 Top 10s	10 Top 10s
		Overall			ACC		ACC	ACC	NCAA	AP	Coaches
'ear	School	W	L	Pct.	W	L	Finish	Tournament	Tournament	Poll	Poll
2003-04	UNC	19	11	.633	8	8	5th	0-1, Quarterfinals	1-1, 2nd Round	18	22
2004-05	UNC	33	4	.892	14	2	1st	1-1, Semifinals	6-0, Champions	2	1
2005-06	UNC	23	8	.742	12	4	2nd	1-1, Semifinals	1-1, 2nd Round	10	14
2006-07	UNC	31	7	.816	11	5	T-1st	3-0, Champions	3-1, Final Eight	4	T-5
2007-08	UNC	36	3	.923	14	2	1st	3-0, Champions	4-1, Final Four, T-3rd	1	3
2008-09	UNC	34	4	.895	13	3	1st	1-1, Semifinals	6-0, Champions	2	1
2009-10	UNC	20	17	.541	5	11	T-9th	0-1, First Round	4-1, (NIT finalists)	_	_
2010-11	UNC	29	8	.784	14	2	1st	2-1, Finals	3-1, Final Eight	7	8
2011-12	UNC	32	6	.842	14	2	1st	2-1, Finals	3-1, Final Eight	4	6
2012-13	UNC	25	11	.694	12	6	3rd	2-1, Finals	1-1, 2nd Round	_	_
2013-14	UNC	24	10	.706	13	5	T-3rd	0-1, Quarterfinals	1-1, 2nd Round	19	21
2014-15	UNC	26	12	.684	11	7	5th	3-1, Finals	2-1, Sweet 16	15	12
2015-16	UNC	33	7	.825	14	4	1st	3-0, Champions	5-1, Final Four, 2nd	3	2
2016-17	UNC	33	7	.825	14	4	1st	1-1, Semifinals	6-0, Champions	6	1
2017-18	UNC	26	11	.703	11	7	T-3rd	3-1, Finals	1-1, 2nd Round	10	14
2018-19	UNC	29	7	.806	16	2	T-1st	1-1, Semifinals	2-1, Sweet 16	3	9
2019-20	UNC	14	19	.424	6	14	T-13th	1-1, Second Round	_	_	_
	UNC	18	11	.621	10	6	T-5th	2-1, Semifinals	0-1, 1st Round	_	_
2020-21	18 years	485	163	.748 .774	212	94	9 1sts	29-15, 3 titles	45-13, 3 titles	11 Top 10s	9 Top 10s
2020-21 It UNC Career	33 years	903	264		387	143	18 1sts	53-26, 7 titles	30 years, 79-27 (.745)	20 Top 10s	19 Top 10s



as the head coach at Owen High School in Black Mountain, N.C., Williams joined Dean Smith's UNC staff, where he served as an assistant coach from 1978-88.

Williams led UNC to NCAA championships as a head coach in 2005, 2009 and 2017 and was an assistant when the Tar Heels won the title in 1982. He is the only head coach to win three national championships at his alma mater and one of six – with John Wooden, Krzyzewski, Adolph Rupp, Bob Knight and Jim Calhoun – to win at least three titles.

In 2018, the University of North Carolina officially named the playing floor at the Dean E. Smith Center, home of the Tar Heels, Roy Williams Court.

Williams is second all-time in college basketball in 30-win sea-

sons (12) and fourth in 20-win seasons (29), has the most wins over No. 1-ranked teams in the AP poll (8) and averaged more wins per season (27.4) than any coach with 800 or more wins. His teams won 18 regular-season conference championships, tied for the fifth most all-time.

He won national coach-of-the-year honors nine times (1990, 1991, 1992, 1997, 2005, 2006, 2009, 2017, 2019) and was the conference coach of the year nine times (1990, 1992, 1995, 1996, 1997, 2002, 2003, 2006, 2011). His teams were ranked in 84.4 percent of the AP polls, including 61.5 percent of the polls in the top 10 and 29 weeks at No. 1. In 13 seasons his teams earned a No. 1 ranking and in 18 seasons were ranked at least second in the nation.

Williams won 100, 200, 300, 400, 500, 600, 700, 800 and 900 games in fewer seasons than any coach in college basketball history.

Williams ranks with Smith and Krzyzewski as the most accomplished

coaches in ACC history, ranking third in wins (485), third in ACC regular-season and Tournament wins (241), third in regular-season ACC titles (9), third in road wins (93), fourth in road winning percentage in league play (.621) and fifth in regular-season winning percentage (.693).

His teams defined success in NCAA Tournament play, where he is second in wins (79), games (106) and No. 1 seeds (13); third in appearances (30), winning percentage (.745), Final Four wins (9) and championship game appearances (6); and fourth in titles (3) and Final Fours (9). Over his last 20 years, Williams' teams won 54 NCAA Tournament games, more than any other coach in the nation. Carolina's 45 NCAA Tournament wins in the Williams era were more than any other school in those 18 seasons. Carolina was a No. 1 seed in 2016, 2017 and 2019 and a No. 2 in 2018, the best four-year stretch of seeding in school history.

Only Kentucky, UNC, Duke, UCLA and Kansas have more NCAA Tournament wins than Williams. His teams went 29-1 in the first round, 19-10 in the second, 13-6 in the Sweet 16, 9-4 in the Elite 8, 6-3 in the national semifinals and 3-3 in the championship game.

Carolina went 45-13 in the NCAA Tournament under Williams, a winning percentage of .776 that is the highest in ACC history. The 45 wins under Williams are more than 13 current or former ACC schools have won in their NCAA Tournament histories. He is the only coach to win an NCAA Tournament game in 20 consecutive seasons (1990-2009) and the only coach to win 29 straight first-round games.

In 2005, Carolina went 33-4 and won the NCAA title in Williams' second year as head coach, just two years removed from back-to-back seasons when the Tar Heels failed to make the NCAA Tournament field.

The 2009 squad is considered one of the most dominant championship teams, becoming the first NCAA champion to win all six games by a dozen or more points. Carolina won by an average of 20.2 points, the highest margin in 13 years, trailed in the second half just once and led Michigan State by a record 21 points at halftime in the national championship game.

Williams led the Tar Heels to back-to-back national championship games in 2016 and 2017. UNC lost the title to Villanova on a last-second three-pointer in '16, but beat top-seed Gonzaga, 71-65, to win the 2017 title. It marked the fourth time in NCAA history a school won the championship a year after losing in the finals.

Under Williams, Carolina earned 10 No. 1 or No. 2 seeds, won three ACC

	MOST V	VINS AS DIVISION I HEAD COACH
1170	Mike Krzyzewski	Army, Duke
982	Jim Boeheim	Syracuse
903	Roy Williams	Kansas, North Carolina
902	Bob Knight	Army, Indiana, Texas Tech North Carolina
879	Dean Smith	North Carolina
MOS	T WINS PER SEASON, C	DACHES WITH 900 WINS AS DIVISION 1 HEAD COACH
27.4	Roy Williams	Kansas, North Carolina
25.4		Army, Duke
21.8 21.5	Jim Boeheim Bob Knight	Syracuse Army, Indiana, Texas Tech
21.5	Ü	TO 900 DIVISION I WINS (GAMES)
Roy Wil		1,061 games
	rzyzewski	1,183 games
Jim Boo		1,251 games 1,269 games
Bob Kn	lignt	1,269 games
	MOST WINS AFTER	33 SEASONS AS A DIVISION I HEAD COACH
903	Roy Williams	Kansas, North Carolina
803	Mike Krzyzewski	Army, Duke
802	Dean Smith	North Carolina
761 757	Lute Olson Jim Boeheim	Long Beach State, Iowa, Arizona Syracuse
/3/	Jiii Doellellil	Syracuse
		WINNING PERCENTAGE, ALL-TIME easons as a Division I head coach)
.834	Mark Few	Gonzaga 630-125 (22 yr
.824	Clair Bee	Rider, LIU Brooklyn 412-88 (21 yrs)
.822	Adolph Rupp	Kentucky 876-190 (41 yr
.804	John Wooden	Indiana State, UCLA 664-162 (29 yr
.797	John Kresse	College of Charleston 560-143 (23 yr
.774	Roy Williams	Kansas, North Carolina 903-264 (33 yrs
		MOST 30-WIN SEASONS
15	Mike Krzyzewski	Army, Duke
12	Roy Williams	Kansas, North Carolina
10	Bill Self John Calipari	Tulsa, Illinois, Kansas Massachusetts, Memphis, Kentucky
8	Jim Calhoun	Connecticut
Ü	om camean	0011110011001
		MOST 20-WIN SEASONS
36	Mike Krzyzewski	Army, Duke
34	Jim Boeheim Dean Smith	Syracuse North Corolina
30 29	Roy Williams	North Carolina Kansas. North Carolina
29	Bob Knight	Army, Indiana, Texas Tech
23	DOD KINGIIL	7tilly, ilidiana, Texas Teen
		OVER NO.1 RANKED TEAM (AP POLL)
Wins	Coach	# 0 - E - 0 K)
8 7		rth Carolina, 3 Kansas)
6	Dean Smith (North	Maryland, 1 Ohio State)
6	Mike Krzyzewski (
6	Digger Phelps (No	
6 6 5 5		assachusetts, 3 Kentucky)
5	Jim Boeheim (Syra	acuse)
5		(4 Stanford, 1 California)
5	Rick Pitino (3 Lou	isville, 2 Kentucky)
	MOST REGULAR	-SEASON CONFERENCE CHAMPIONSHIPS
Wins	Coach	
28	Adolph Rupp	Kentucky
24	Phog Allen	Kansas
	Mark Few	Gonzaga
20	Bill Self	Tulsa, Kansas
20 19		Kansas, North Carolina Massachusetts, Memphis, Kentucky
20 19 18	Roy Williams	massachusetts, mempins, rentucky
20 19 18 18	John Calipari	North Carolina
20 19 18 18 17	John Calipari Dean Smith	North Carolina Long Beach, UNLY, Fresno State
20 19 18 18	John Calipari	North Carolina Long Beach, UNLV, Fresno State
20 19 18 18 17	John Calipari Dean Smith	

IN THE UNC RECORD BOOK NCAA CHAMPIONSHIPS 3 Roy Williams 2005, 2009, 2017	
No. 21 Chamber 1	
3 Roy Williams 2005, 2009, 2017 2 Dean Smith 1982, 1993 1 Frank McGuire 1957	
1 Frank McGuire 1957	
NCAA FINAL FOURS	
11 Dean Smith 1967, 1968, 1969, 1972, 1977, 1981,	
1982, 1991, 1993, 1995, 1997	
5 Roy Williams 2005, 2008, 2009, 2016, 2017	
2 Bill Guthridge 1998, 2000	
1 Ben Carnevale 1946	
1 Frank McGuire 1957	
MOST WINS	
879 Dean Smith 1961-97	
485 Roy Williams 2003-21 164 Frank McGuire 1952-61	
100 Tom Scott 1947-52	
85 Bill Lange 1940-44	
OD BIII Lalige 1940-44	
MOST ACC REGULAR-SEASON WINS	
364 Dean Smith 1961-97	
212 Roy Williams 2003-21	
89 Frank McGuire 1953-61	
32 Bill Guthridge 1997-2000	
23 Matt Doherty 2000-03	
MOST WINS AGAINST OPPONENT (AS UNC HEAD COACH)	
_33 NC State 33-5	
21 Florida State 21-9	
18 Duke 18-22	

		ACC RANKINGS
	MOST WINS	AS ACC HEAD COACH, ALL GAMES
1097	Mike Krzyzewski	Duke
879	Dean Smith	North Carolina
485	Roy Williams	North Carolina
461	Gary Williams	Maryland
378	Leonard Hamilton	Florida State
		JLAR-SEASON & TOURNAMENT WINS
517	Mike Krzyzewski	Duke (450 and 67)
422	Dean Smith	North Carolina (364 and 58)
241	Roy Williams	North Carolina (212 and 29)
210	Gary Williams	Maryland (192 and 18)
179	Leonard Hamilton	Florida State (165 and 14)
	7100 11200	LAR-SEASON CHAMPIONSHIPS
17	Dean Smith	North Carolina
12	Mike Krzyzewski	Duke North Constitution
9	Roy Williams	North Carolina
5	Frank McGuire Tony Bennett	North Carolina, South Carolina Virginia
.768	ACC REGULAR-SEASO Vic Bubas	N WINNING PERCENTAGE (Min. 100 wins) Duke (106-32)
.728	Dean Smith	North Carolina (364-136)
.704	Mike Krzyzewski	Duke (450-189)
703	Tony Bennett	Virginia (147-62)
.693	Roy Williams	North Carolina (212-94)
.693	Frank McGuire	UNC, South Carolina (142-63)
	ACC RO	DAD WINNING PERCENTAGE
.667	Vic Bubas	Duke (46-23)
.618	Frank McGuire	UNC, South Carolina (55-34)
.613	Tony Bennett	Virginia (65-41)
.604	Roy Williams	North Carolina (93-61)
.604	Mike Krzyzewski	Duke (192-126)
	N	IOST ACC ROAD WINS
	Mike Krzyzewski	Duke
133	Dean Smith	North Carolina
192 133 93 75		

NBA PLAYERS								
North Carolina	Year	Draft	Years in NBA					
Marvin Williams	2005	1st round	15					
Raymond Felton	2005	1st round	14					
Sean May	2005	1st round	4					
Rashad McCants	2005	1st round	4					
Jawad Williams	2005	UFA	3					
David Noel	2006	2nd round	1					
Brandan Wright	2007	1st round	10					
Revshawn Terry*	2007	2nd round						
Alex Stepheson	2008	UFA	1					
Tyler Hansbrough	2009	1st round	7					
Ty Lawson	2009	1st round	9					
Wayne Ellington	2009	1st round	12					
Danny Green	2009	2nd round	12					
Ed Davis	2010	1st round	11					
David Wear	2010	UFA	1					
Travis Wear	2010	UFA	2					
Larry Drew II	2011	UFA	1					
Harrison Barnes	2012	1st round	9					
Kendall Marshall	2012	1st round	4					
	2012		8					
John Henson Tyler Zeller		1st round	<u> </u>					
	2012	1st round						
Reggie Bullock	2013	1st round	8					
P.J. Hairston	2014	1st round	2					
James M McAdoo	2014	UFA	3					
J.P. Tokoto*	2015	2nd round						
Brice Johnson	2016	1st round	2					
Marcus Paige	2016	2nd round	1					
Justin Jackson	2017	1st round	4					
Tony Bradley	2017	1st round	4					
Isaiah Hicks	2017	UFA	2					
Theo Pinson	2018	UFA	3					
Coby White	2019	1st round	2					
Cameron Johnson	2019	1st round	2					
Nassir Little	2019	1st round	2					
Cole Anthony	2020	1st round	1_					
Day'Ron Sharpe	2021	1st round	Rookie					
Kansas	Year	Draft	Years in NBA					
Rick Calloway	1990	UFA	1					
Kevin Pritchard	1990	2nd round	4					
Mark Randall	1991	1st round	4					
Adonis Jordan	1993	2nd round	2					
Rex Walters	1993	1st round	7					
Darrin Hancock	1994	2nd round	3					
Greg Ostertag	1995	1st round	11					
Scot Pollard	1997	1st round	11					
Jacque Vaughn	1997	1st round	12					
Raef LaFrentz	1998	1st round	10					
Paul Pierce	1998	1st round	19					
Ryan Robertson	1999	2nd round	19					
Eric Chenowith*	2001	2nd round						
Drew Gooden	2002	1st round	14					
Nick Collison	2002	1st round	14					
Kirk Hinrich	2003	1st round	13					
Wayne Simien	2003	1st round	2					
Keith Langford	2003	UFA	1					
Aaron Miles	2003	UFA LIFA	1					

Played at least one game in the NBA or were drafted by an NBA team

UFA

2003

Aaron Miles

IN THE ASSOCIATED PRESS POLL

WEEKS RANKED IN THE TOP 25

at Carolina: 270 at Kansas: 243

Total: 513 of 599 (85.6 percent)

End of Season Top 25s: 27 (13 at Kansas, 14 at UNC)

WEEKS RANKED IN THE TOP 10

at Carolina: 183 at Kansas: 196

Total: 379 of 599 (63.3 percent)

End of Season Top 10s: 20 (9 at Kansas, 11 at UNC)

WEEKS RANKED IN THE TOP 5

at Carolina: 105 at Kansas: 143

Total: 248 of 599 (41.4 percent)

End of Season Top 5s: 14 (7 at Kansas, 7 at UNC)

WEEKS RANKED NO. 1

at Carolina: 29 (1 in 2006-07, 14 in 2007-08, 9 in 2008-09, 3 in

2011-12, 2 in 2015-16)

at Kansas: 30 (4 in 1989-90, 2 in 1992-93, 1 in 1993-94, 1 in 1994-

95, 3 in 1995-96, 15 in 1996-97, 4 in 2001-02)

Total: 59

End of Season No. 1: 2 (1997 at Kansas, 2008 at UNC)



Tournament championships and averaged 26.9 wins and 11.8 regular-season ACC wins per season. Carolina had 11 top-10 finishes in the Associated Press poll, and produced 21 All-Americas, 17 first-team All-ACC selections, 23 first-round NBA Draft picks, six ACC scholar-athletes of the year and seven Academic All-Americas. Five times multiple Tar Heels were selected in the first round of the NBA Draft, including four players in 2005 and 2012 and three in 2009 and 2019.

Williams set UNC records for most wins in one year (36 in 2007-08), two years (70 in 2008-09), three years (101 from 2007-09), four years (124 from 2006-09), five years (157 from 2005-09), six years (177 from 2005-10), seven years (206 from 2005-12), eight years (228, 2011-18 and 2012-19), nine years (263 from 2005-13), 10 years (292 from 2008-17) and 15 years (434 from 2004-19).

His teams dominated at home, posting a record of 444-57 (.886). He led the Jayhawks to a 201-17 record (.922) in Allen Fieldhouse, at one point winning 62 consecutive games. The Tar Heels went 243-41 at home under Williams (including 241-40 at the Smith Center) and set the UNC record for consecutive home wins with 31.

In 10 seasons at Kansas, the Jayhawks averaged 27.9 wins, including 35 in 1997-98. He also won 30 in 1989-90, 34 in 1996-97, 33 in 2001-02 and 30 in 2002-03. The Jayhawks reached the Sweet 16 nine times and the Final Eight on five occasions. In seven years of Big 12 Conference play, his teams went 94-18, capturing the regular-season title in 1997, 1998, 2002 and 2003 and the postseason tournament crown in 1997, 1998 and 1999. In 2001-02, KU became the first Big 12 team to go 16-0 in league

[&]quot;Year "is the last season the player listed played for Williams

^{*} drafted but did not play in the NBA

play. From 1995-98, Kansas was a combined 123-17 – an average of 30.8 wins per season.

Williams' players won numerous awards:


- four National Players of the Year Drew Gooden (2002), Nick Collison (2003), Sean May (2005) and Tyler Hansbrough (2008);
- 17 first-team All-Americas, including 10 consensus first-team All-America honors KU's Raef LaFrentz (1997 and 1998), Paul Pierce (1998), Gooden (2002) and Collison (2003); UNC's Hansbrough (2007, 2008, 2009), Brice Johnson (2016) and Justin Jackson (2017);
- nine conference player or athletes of the year, including five Tar Heels May (2005), Hansbrough (2008), Ty Lawson (2009), Tyler Zeller (2012) and Jackson (2017);
- three Bob Cousy Award winners Raymond Felton (2005), Lawson (2009) and Kendall Marshall (2012);
 - 34 first-team all-conference players;
- seven first-team Academic All-Americas, including Marcus Paige, who became UNC's first three-time Academic All-America;
 - 33 NBA first-round draft picks 22 at Carolina and 11 at Kansas;
 - 46 academic all-conference selections;
- and he is the only coach with two Academic All-Americas of the Year (Jacque Vaughn at Kansas, Tyler Zeller at UNC).

His players have earned nearly \$1.3 billion in NBA salary. Paul Pierce was the 2008 NBA Finals MVP after leading the Boston Celtics to the title; Danny Green set the NBA Finals record with 27 three-pointers in 2013 and has won three NBA titles; Harrison Barnes won a title with Golden State in 2015 and was a starter with the Warriors when they set the NBA single-season record with 73 wins in 2016.

Tyler Hansbrough became the most decorated player in Carolina Basketball history and set the all-time ACC scoring mark with 2,872 points. He is the only player in ACC history to earn first-team All-America and first-team All-ACC honors in each of his four seasons. He also became Carolina's all-time leading rebounder, set the NCAA record for free throws made, won an NCAA title and National Player of the Year honors and earned his degree.

Carolina ranked in the top four nationally in scoring seven times and his teams averaged 80 points or more 23 times. Overall, his teams finished in the top 10 nationally in scoring 13 times, in scoring margin 18 times, in field goal percentage 12 times, in win-loss percentage 13 times and in field goal defense four times. Also, his teams finished in the top seven nationally in assists in 14 of the last 20 years and in the top 10 nationally in rebounding margin in 18 of the last 25 years. The Tar Heels led the nation in rebounds and rebound margin in three of his last five seasons.

In 43 seasons on the bench as a college head and assistant coach, Williams was part of 1,178 wins in 1,503 games, a win percentage of .784.






ROY WILLIAMS' RECORD VS. OPPONENTS

	.,	.,	IIIIO	uno	
Opponent	Kansas Wins	Kansas Losses	UNC Wins	UNC Losses	Totals
орронени	WIII3	LUSSES	Wills	LUSSES	Iotais
Air Force			1	0	1-0
Akron			1	0	1-0
Alabama			1	0	1-0
UAB	1	0	3	11	4-1
Albany			1	0	1-0
Alaska Anchorage	1	0			1-0
Appalachian State	1		2	0	2-0
Arkansas-Little Rock	2	0	4	0	5-0 2-0
	4	2	2	0	6-2
Arizona State	3	1		U	3-1
Auburn			0	1	0-1
Aubum				-	01
Ball State	1	1			1-1
Baylor	6	1			6-1
Belmont			0	1	0-1
Boise State	1	0			1-0
Boston College			16	5	16-5
BYU	1	0	2	0	3-0
Brown	2	0			2-0
Bucknell			1	0	1-0
Butler			1	2	1-2
0.116	_	0			F 0
California	5	0			5-0
UC Santa Barbara	1		3	0	3-0
Cal-State Northridge	2	0			1-0 2-0
Central Missouri State Chaminade		- 0	3	0	3-0
Chattanooga	1	0	1	0	2-0
Cincinnati	1	0	1		1-0
Clemson			21	5	21-5
Cleveland State			3	0	3-0
Coastal Carolina			1	0	1-0
Colgate	1	0			1-0
College of Charleston			3	1	3-1
Colorado	33	2			33-2
Connecticut	2	0	2	0	4-0
Coppin State	1	0			1-0
Cornell	1	0			1-0
Creighton			1	0	1-0
Davidson				0	0.0
Davidson			9	0	9-0
Dayton	5	0	1	1	1-1 5-0
<u>DePaul</u> Duke	<u>5</u> 1	<u>0</u> 3	18	22	19-25
Duke	1	3	10	22	19-23
East Carolina			2	0	2-0
Eastern Kentucky			1	0	1-0
East Tennessee State	3	0	1	0	4-0
Elizabeth City State	1	0			1-0
Elon			3	0	3-0
Emporia State	3	0			3-0
Evansville	1	0	3	0	4-0
		_			
<u>Fairfield</u>	1	0	1	0	2-0
Florida	2	1	1	0	3-1
Florida Atlantic			2	0	2-0
Florida Gulf Coast			1 1	0	1-0
Florida International Florida State	1	0	21	<u> </u>	1-0 22-9
Fort Hays State	2	0	21	<u> </u>	2-9
Furman	1	0			1-0
	-	J			
Gardner Webb			5	0	5-0
George Mason			1	1	1-1
Georgetown			0	1	0-1
George Washington	1	0			1-0

	Kansas	Kansas	UNC	UNC	
Opponent	Wins	Losses	Wins	Losses	Totals
Coorgia	3	0			3-0
Georgia Georgia Tech	1	0	15	11	16-11
Gonzaga	1	0	3	2	4-2
Harvard			2	0	2-0
Hawai'i	1	1	1	0	2-1
Hawaii Loa	1	0	1	0	1-0
High Point Hofstra			1	0	1-0 1-0
Holy Cross	2	0	1	0	3-0
Houston	1	0		0	1-0
Howard	1	0			1-0
Idaho	1	0	-		1-0
Illinois Illinois State	2	0	2	2	<u>4-4</u> 1-0
Indiana	5	1	2	2	7-3
Iona	1	0	2	0	3-0
lowa	0	2	1	2	1-4
Iowa State	24	11	1	1	25-12
Jackson State	2	0			2-0
Kansas			0	3	0-3
Kansas State	35	4	1	0	36-4
Kent State			1	0	1-0
Kentucky	1	3	9	7	10-10
Lipscomb	-	-	2	0	2-0
Long Beach State	11	1	1	0	5-1 1-0
Long Island LSU	2	0	1	0	3-0
Louisville	1	1	9	4	10-5
Loyola (III.)	1	0	1	0	2-0
-					
Marquette	3	0	1	1	4-1
Marshall	0		1 15	<u> </u>	1-0
Maryland UMBC	3	0	13	3	15-7 3-0
Massachusetts	3	1			3-1
McNeese State			1	0	1-0
Miami (Fla.)	2	1	20	7	22-8
Michigan	0	1	1	2	1-3
Michigan State	0	1	7	11	7-2
Middle Tennessee State Minnesota	<u>3</u>	0	0	1	3-0 1-1
Mississippi State		U	2	0	2-0
Mississippi Valley State	1	0	1	0	2-0
Missouri	19	13			19-13
Missouri Kansas City	3	0	_		3-0
Monmouth			2	0	2-0
Mt. St. Mary's Murray State			1	0	1-0 1-0
Williay State			1	U	1-0
Nebraska	25	8			25-8
Nevada			3	0	3-0
UNLV	3	0	2	1	5-1
New Orleans	1	0			1-0
Niagara Niaballa	1	0	2		1-0
Nicholls North Carolina	1	2	2	0	2-0 1-2
NC Central			3	0	3-0
UNC Asheville	3	0	6	0	9-0
UNCG	1	0	3	0	4-0
NC State	5	0	33	5	38-5
UNCW North Dakota	2	^	5	0	5-0
North Dakota	2	0	I		2-0



	Kansas	Kansas	UNC	UNC	
Opponent	Wins	Losses	Wins	Losses	Totals
Northeastern			1	0	1-0
Northern Arizona	2	0			2-0
Northern Iowa			2	1	2-1
Northern Kentucky			1	0	1-0
Notre Dame			12	4	12-4
Northwestern			1	0	1-0
Oakland (Mich.)			2	0	2-0
Ohio			1	0	1-0
Ohio State	3	0	5	1	8-1
Oklahoma	17	11	1	0	18-11
Oklahoma State	20	8	1	0	21-8
Old Dominion			2	0	2-0
Oral Roberts	1	0	1	0	2-0
Oregon	1	1	3	0	4-1
Pacific Lutheran	1	0			1-0
Penn	3	0	3	0	6-0
Pepperdine	6	0			6-0
Pittsburgh	1	0	8	4	9-4
Pittsburg State	3	0			3-0
Portland			1	0	1-0
Prarie View A&M	1	0			1-0
Presbyterian			1	0	1-0
Princeton	2	0			2-0
Providence			2	0	2-0
Purdue	1	1			1-1
Radford			2	0	2-0
Rhode Island	1	1	1	0	2-1
Richmond			1	0	1-0
Rice	3	0			3-0
Rider	1	0			1-0
Robert Morris	1	0	1	0	2-0
Rollins	1	0			1-0
Rutgers			5	0	5-0
_					

	Kansas	Kansas	UNC	UNC	
Opponent	Wins	Losses	Wins	Losses	Totals
Sacred Heart			1	0	1-0
Saint Francis (Pa.)	1	1	2	0	2-0
Saint Louis St. John's	1 2	0	2	0	3-1 2-0
St. Peter's	1	0			1-0
San Diego	3	0			3-0
Santa Clara	4	0	1	1	5-1
Seattle	1	0			1-0
Seattle Pacific	1	0			1-0
Seton Hall	1	1			1-1
South Carolina			1	0	1-0
South Carolina State	2	0	1	0	3-0
Southern California	<u>2</u> 8	0	2	1	4-1
SMU Southern Mississippi	1	0			8-0 1-0
SW Missouri State	2	0			2-0
Stanford	2	0	3	0	5-0
Syracuse	1	2	10	4	11-6
,					
Temple Temple	2	2	1	0	3-2
Tennessee Martin	1	0	4	0	4-0
Tennessee-Martin Tennessee State	1	U	1	0	1-0 1-0
Tennessee Tech			1	0	1-0
Texas	6	1	1	8	7-9
Texas A&M	7	0	0	1	7-1
TCU	1	0			1-0
UTEP	0	1			0-1
Texas Pan American	1	0			1-0
Texas San Antonio	1	0			1-0
Texas Southern			1	0	1-0
Texas Tech	8	1		0	8-1
<u>Tulane</u> Tulsa	3	0	3	0	3-0 3-0
Tuisa	3	U			3-0
UCLA	4	2	4	0	8-2
Utah	1	0			1-0
Utah State	1	0			1-0
Valparaiso	1	0	3	0	4-0
Vanderbilt	1	0	0	1	1-1
Vermont			2	0	2-0
Villanova			3	1	3-1
Virginia	2	1	16	14	18-15
Virginia Tech			17	5	17-5
Wake Forest	2	1	17	6	19-7
Washburn	3	0			3-0
Washington			2	0	2-0
Washington State			1	0	1-0
Western Carolina	2	0	1	0	1-0
Western Kentucky Western Michigan	2 1	0			2-0 1-0
Wichita State	5	0			5-0
William & Mary			4	0	4-0
Winthrop	1	0	1	0	2-0
Wisconsin			3	2	3-2
Wofford			2	2	2-2
Wyoming	1	0			1-0
Yale			1	0	1-0
Xavier	1	0			1-0
Totals	KU W's 418	KU L's 101	UNC W's 485	UNC L's 163	Total 903-264



ROY WILLIAMS' NCAA TOURNAMENT GAME-BY-GAME RESULTS

NCAA T	OURNAMENT (30 app	earances, 7	9-27)			
at Kansa Year	as (14 appearances, i Opponent	34-14) Rd	Seeds	W/L	Score	Site
1990	Robert Morris	1	2-15	W	79-71	Atlanta
1990	UCLA	2	2-7	L	70-71	Atlanta
1991	New Orleans	1	3-14	W	55-49	Louisville
1991	Pitt	2	3-6	W	77-66	Louisville
1991	Indiana	Sweet 16	3-2	W	83-65	Charlotte
1991	Arkansas	Final 8	3-1	W	93-81	Charlotte
1991 1991	North Carolina Duke	FF-SF FF-CH	3-1 3-2	W	79-73 65-72	Indianapolis Indianapolis
1991	Howard	1	1-16	W	100-67	Dayton
1992	UTEP	2	1-9	Ľ	60-66	Dayton
1993	Ball State	1	2-15	W	94-72	Rosemont, III.
1993	BYU	2	2-7	W	90-76	Rosemont, III.
1993	California	Sweet 16	2-6	W	93-76	St. Louis
1993	Indiana	Final 8	2-1	W	83-77	St. Louis
1993 1994	North Carolina	FF-SF 1	2-1 4-13	L W	68-78 102-73	New Orleans
1994	Chattanooga Wake Forest	2	4-13 4-5	W	69-58	Lexington Lexington
1994	Purdue	Sweet 16		L	78-83	Knoxville
1995	Colgate	1	1-16	W	82-68	Dayton
1995	Western Kentucky	2	1-8	W	75-70	Dayton
1995	Virginia	Sweet 16	1-4	L	58-67	Kansas City
1996	South Carolina Sta	te 1	2-15	W	92-54	Tempe
1996	Santa Clara	2	2-10	W	76-51	Tempe
1996	Arizona	Sweet 16	2-3	W	83-80	Denver
1996 1997	Syracuse Jackson State	Final 8	2-4 1-16	L W	57-60 78-64	Denver Memphis
1997	Purdue	2	1-16	W	75-61	Memphis
1997	Arizona	Sweet 16		L	82-85	Birmingham
1998	Prairie View	1	1-16	W	110-52	Oklahoma City
1998	Rhode Island	2	1-8	L	75-80	Oklahoma City
1999	Evansville	1	6-11	W	95-74	New Orleans
1999	Kentucky	2	6-3	L	88-92 (OT)	New Orleans
2000	DePaul	1	8-9	W	81-77 (OT)	Winston-Salem
2000	Duke	2	8-1	L	64-69	Winston-Salem
2001 2001	Cal St Northridge Syracuse	1 2	4-13 4-5	W	99-75 87-58	Dayton Dayton
2001	Illinois	Sweet 16		L VV	64-80	San Antonio
2002	Holy Cross	1	1-16	W	70-59	St. Louis
2002	Stanford	2	1-8	W	86-63	St. Louis
2002	Illinois	Sweet 16	1-4	W	73-69	Madison
2002	Oregon	Final 8	1-2	W	104-86	Madison
2002	Maryland	FF-SF	1-1	L	88-97	Atlanta
2003	Utah State	1	2-15	W	64-61	Oklahoma City
2003 2003	Arizona State Duke	2 Sweet 16	2-10 2-3	W	108-76 69-65	Oklahoma City Anaheim
2003	Arizona	Final 8	2-3 2-1	W	78-75	Anaheim
2003	Marquette	FF-SF	2-3	W	94-61	New Orleans
2003	Syracuse	FF-CH	2-3	Ë	78-81	New Orleans
	-,					
at North	Carolina (15 appear	ances, 45-1	2)			
Year	Opponent	Rd	Seeds	W/L	Score	Site
2004	Air Force	1	6-11	W	63-52	Denver
2004 2005	Texas Oakland	2 1	6-3 1-16	L W	75-78 96-68	Denver Charlotte
2005	lowa State	2	1-16	W	92-65	Charlotte
2005	Villanova	Sweet 16	1-5	w	67-66	Syracuse
2005	Wisconsin	Final 8	1-6	W	88-82	Syracuse
2005	Michigan State	FF-SF	1-5	W	87-71	St. Louis
2005	Illinois	FF-CH	1-1	W	75-70	St. Louis
2006	Murray State	1	3-14	W	69-65	Dayton
2006	George Mason	2	3-11	L	60-65	Dayton
2007	Eastern Kentucky	1 2	1-16 1-9	W	86-65	Winston-Salem Winston-Salem
2007 2007	Michigan State USC	Sweet 16	1-9	W	81-67 74-64	East Rutherford
2007	Georgetown	Final 8	1-3	L VV	84-96 (OT)	East Rutherford
2007	Mt. St. Mary's	1	1-16	W	113-74	Raleigh
2008	Arkansas	2	1-9	W	108-77	Raleigh
2008	Washington State	Sweet 16	1-4	W	68-47	Charlotte
2008	Louisville	Final 8	1-3	W	83-73	Charlotte
2008	Kansas	FF-SF	1-1	L	66-84	San Antonio
2009	Radford	1	1-16	W	101-58	Greensboro
2009 2009	LSU Gonzaga	2 Sweet 16	1-8 1-4	W W	84-70 98-77	Greensboro Memphis
2009	Oklahoma	Final 8	1-2	W	72-60	Memphis
2009	Villanova	FF-SF	1-3	w	83-69	Detroit
2009	Michigan State	FF-CH	1-2	W	89-72	Detroit

VEAD	ODDONENT		05500	14/7	00005	OUTE
YEAR	OPPONENT	RD	SEEDS	W/L	SCORE	SITE
2011	Long Island	1 2	2-15	W	102-87	Charlotte
2011	Washington	_	2-7	W	86-83	Charlotte
2011	Marquette	Sweet 16	2-11	W	81-63	Newark
2011	Kentucky	Final 8	2-1	L	69-76	Newark
2012	Vermont	1	1-16	W	77-58	Greensboro
2012	Creighton	2	1-8	W	87-73	Greensboro
2012	Ohio	Sweet 16	1-13	W	73-65 (ot)	St. Louis
2012	Kansas	Final 8	1-2	L	67-80	St. Louis
2013	Villanova	1	8-9	W	78-71	Kansas City
2013	Kansas	2	8-1	L	58-70	Kansas City
2014	Providence	1	6-11	W	79-77	San Antonio
2014	Iowa State	2	6-3	L	83-85	San Antonio
2015	Harvard	1	4-13	W	67-65	Jacksonville
2015	Arkansas	2	4-5	W	87-78	Jacksonville
2015	Wisconsin	Sweet 16	4-1	L	72-79	Los Angeles
2016	Florida Gulf Coast	1	1-16	W	83-67	Raleigh
2016	Providence	2	1-9	W	85-66	Raleigh
2016	Indiana	Sweet 16	1-5	W	101-86	Philadelphia
2016	Notre Dame	Final 8	1-6	W	88-74	Philadelphia Philadelphia
2016	Syracuse	FF-SF	1-10	W	83-66	Houston
2016	Villanova	FF-CH	1-2	L	74-77	Houston
2017	Texas Southern	1	1-16	W	103-64	Greenville, S.C.
2017	Arkansas	2	1-8	W	72-65	Greenville, S.C.
2017	Butler	Sweet 16	1-4	W	92-80	Memphis
2017	Kentucky	Final 8	1-2	W	75-73	Memphis
2017	Oregon	FF-SF	1-3	W	77-76	Phoenix
2017	Gonzaga	FF-CH	1-1	W	71-65	Phoenix
2018	Lipscomb	1	2-15	W	84-66	Charlotte
2018	Texas A&M	2	2-7	L	65-86	Charlotte
2019	Iona	1	1-16	W	88-73	Columbus, Ohio
2019	Washington	2	1-9	W	81-59	Columbus, Ohio
2019	Auburn	Sweet 16	1-5	L	80-97	Kansas City
2021	Wisconsin	1	8-9	L	62-85	W. Lafayette, Ind.





ROY WILLIAMS ERA Team Single-Game Highs and Lows, 2003-present

CAROLINA	HIGH	LOW
Field Goals	48 vs. Chaminade, 11/24/08	15 vs. Michigan State, 11/26/17
Field Goal Attempts	90 vs. Wake Forest, 12/20/03	45 at NC State, 2/29/04, Wisconsin 11/30/11
G Percentage G Percentage in a Half	.709 (39x55) vs. Old Dominion, 11/23/07 .781, 2nd half (25x32) at NC State, 2/10/18	.246 (15x61) vs. Michigan State, 11/26/17 .200 (5x25) 2nd half at Georgia Tech, 1/16/11
B-Point Field Goals	16 vs. Maryland, 2/3/09; vs. Western Carolina, 12/6/17;	1 on 23 occasions (last: vs. Texas, 12/2/20)
-i onit ricia adais	16 vs. Virginia Tech, 1/21/19; at Wake Forest, 2/16/19	1 011 25 occasions (last. vs. lexas, 12/2/20)
-Point Attempts	34 vs. Virginia Tech, 1/21/19	4 vs. Gardner-Webb, 11/23/09
-Point Percentage	.733 (11x15) vs. Wake Forest, 2/22/14 (min. 10 made)	.056 (1x18) vs. Michigan State, 11/26/17
	.727 (16x22) vs. Western Carolina, 12/6/17 (min. 20 attempts)	
ree Throws Made	37 vs. Clemson, 3/11/05*	2 vs. Clemson, 3/2/04
ree Throw Attempts	50 vs. Maryland, 2/15/04	4 vs. Clemson, 3/2/04; vs. George Mason, 3/19/06^
T Pct. (min. 10 att.) ffensive Rebounds	1.000 (13x13) vs. Duke, 3/7/15 31 vs. Nicholls, 12/19/11	.273 (3x11) at Wake Forest, 2/16/19 1 vs. Pitt, 2/14/16
efensive Rebounds	42 vs. Oregon, 11/25/08; vs. LIU, 3/18/11^	13 vs. Duke, 3/9/13
otal Rebounds	72 vs. Nicholls, 12/19/11	20 at Duke, 3/8/14
ebound Margin	+38 vs. Gardner-Webb, 11/19/06	-19 (41-60) vs. Texas, 12/19/09
ssists	32 vs. Tennessee State, 11/22/11	5 at Maryland, 2/21/09
	32 vs. Miami, 1/25/20	
urnovers	26 vs. Tennessee, 11/9/09; vs. FIU, 11/9/09; at Clemson, 1/13/10	2 vs. Duke, 2/8/2018
locked Shots teals	15 at Duke, 3/8/08; vs. Northern Kentucky, 12/27/13	0 on 17 occasions (last: at Clemson 2/2/21)
oints	20 vs. UNC Asheville, 12/28/05 116 vs. UNC Asheville, 11/30/08; at Elon 11/09/18	0 vs. Syracuse, 3/11/20* 43 at Virginia, 2/27/17
oints oints in a Half	68, 2nd half vs. George Mason, 12/7/03	18, 1st half vs. Butler, 11/20/12; 1st half vs. NC State, 2/24/15
onito in a rian	oo, zha han vs. deoige mason, 12/7/05	18, 1st half at Virginia, 12/8/19
coring Margin	+68 (116-48) vs. UNC Asheville, 11/30/08	-33 (57-90) at Florida State, 1/14/12
5 5		
PPONENTS	HIGH	LOW
ield Goals	46 by Wake Forest, 12/20/03	14 by Virginia Tech, 2/16/08; by NC Central, 11/11/09;
	00	by Boston College, 2/19/11
eld Goal Attempts	90 by Wake Forest, 12/20/03	39 by Air Force, 3/18/04^ .255 (14x55) by NC Central, 11/11/09
G Percentage G Percentage in a Half	.649 (37x57) at Pitt, 2/14/15 .765 (13x17), 2nd half at NC State, 2/3/07	.161 (5x31), 2nd half at Elon, 11/09/18
-Point Field Goals	17 by Auburn, 3/29/19^; at Iowa, 12/8/20	1 eight times (last: by Louisville, 2/20/21)
-Point Attempts	43 by William and Mary, 3/16/10~	9 at Maryland, 1/14/04; by NC Central, 11/11/09
-Point Percentage	.846 (11x13) at Clemson, 1/31/04	.043 (1x23) at Arizona, 1/27/07
ree Throws Made	33 by Duke, 3/10/17*	0 by Winthrop, 11/15/06
ree Throw Attempts	44 at Louisville, 1/31/15	1 by Winthrop, 11/15/06
F Pct. min. 10 att.	1.000 (32x32) at Wake Forest, 1/15/05	.263 (5x19) at Clemson, 1/17/07
ffensive Rebounds	29 by Texas, 12/19/09; by Butler, 11/26/14	1 at Gonzaga, 12/18/19; by Yale, 12/30/19 10 by Eastern Kentucky, 3/15/07; by Notre Dame, 3/27/1
efensive Rebounds otal Rebounds	38 by Michigan State, 11/26/17 60 by Texas, 12/19/09	15 by Notre Dame, 3/27/16 [^]
ssists	30 at Pitt, 2/14/15	5 six times (last: by Oklahoma State, 11/22/16)
urnovers	32 by South Carolina State, 11/20/07	2 at Notre Dame, 2/6/16
locked Shots	16 at Connecticut, 2/13/05	O several times (last: by Northeastern, 2/17/21)
teals	20 at Clemson, 1/17/07	1 four times (last: by UNCG, 12/28/15)
oints	119 by Wake Forest, 12/20/03	41 by Virginia, 2/18/17
oints in a Half	61, 2nd half by East Carolina, 12/15/12	12, 1st half by East Tennessee State, 12/8/12
	NODELL CARCUMA	appaulium.
NDIVIDUAL HIGHS	NORTH CAROLINA 40 by Tyler Hansbrough vs. Georgia Tech, 2/15/06	OPPONENTS
oints	40 by Harrison Barnes vs. Clemson, 3/12/11*	47 by Malik Monk, Kentucky, 12/17/16
eld Goals	15 by Luke Maye at NC State, 2/10/18	18 by Malik Monk, Kentucky, 12/17/16
ield Goal Attempts	24 by Luke Maye at Duke, 2/20/19	28 by Grayson Allen at Duke, 3/5/16
,	24 by Cole Anthony vs. Notre Dame, 11/6/19, at UNCW, 11/8/19	28 by Malik Monk, Kentucky, 12/17/16
ield Goal Percentage (min. 10 att.)	.917 (11x12) by Kennedy Meeks at Florida State, 2/17/14	.909 (10x11) by Randolph Morris, Kentucky, 12/2/06
	.917 (11x12) by Brice Johnson vs. UCLA, 12/19/15	
-Point Field Goals	8 by Rashad McCants vs. Clemson, 3/2/04	10 by Kyle McAlarney, Notre Dame, 11/26/08
-Field Goal Attempts	14 by Rashad McCants at Florida State, 1/22/04	18 by Kyle McAlarney, Notre Dame, 11/26/08 1.000 (7x7) by Allerik Freeman, NC State, 1/27/18
-Point Field Goal Pct (min. 5 made)	1.000 (5x5) by Marcus Paige at NC State, 1/14/15 1.000 (5x5) by Joel Berry II vs. Duke, 3/4/17	1.000 (7x7) by Allerik Freeman, NC State, 1/27/18
ree Throws Made	20 by Tyler Zeller vs. Maryland. 2/29/12	17 by Zabian Dowdell, Virginia Tech, 2/13/07
ree Throw Attempts	23 by Tyler Zeller vs. Maryland, 2/29/12	19 by Zabian Dowdell, Virginia Tech, 2/13/07
ree Throw Percentage (min. 10 made)	1.000 (14x14) by Tyler Hansbrough vs. NC State, 1/7/06	1.000 (12x12) by Sean Singletary, Virginia, 3/10/06*
3	1.000 (14x14) by Cole Anthony vs. Boston College, 2/1/20	1.000 (12x12) by Tyus Jones, Duke, 3/7/15
		1.000 (12x12) by Tyler Dorsey, Oregon, 4/1/17^
fensive Rebounds	12 by Sean May vs. Duke, 3/6/05	12 by Dexter Pittman, Texas, 12/19/09
	12 by Brice Johnson at Duke, 3/5/16	
efensive Rebounds	17 by Tyler Hansbrough at Florida State, 2/3/08	16 by John Mooney, Notre Dame, 1/15/19
otal Rebounds	24 by Sean May vs. Duke, 3/6/05	21 by Talib Zanna, Pittsburgh, 3/14/14*
ssists urnovers	18 by Raymond Felton vs. George Mason, 12/7/04 8 by Raymond Felton vs. Georgia Tech 1/12/05; at Duke 2/9/05	13 by Luke Loucks, Florida State, 3/11/12* 10 by Evan Turner, Ohio State, 11/19/09
u11107613	8 by Sean May vs. Virginia 2/16/05	10 by Evan Turner, Offic State, 11/19/09
	8 by Tyler Hansbrough at Maryland 2/2/06	
	8 by Larry Drew II at Georgia Tech 2/16/10	
	8 by Marcus Paige at Maryland, 3/6/13	
locked Shots	9 by John Henson vs. Michigan State, 11/11/11	6 seven times (last: by BeeJay Anya, NC State, 2/24/15
teals	8 by Tyler Hansbrough vs. UNC Asheville 12/28/05	8 by Ashton Hagans, Kentucky, 12/22/18
	8 by Ty Lawson vs. Michigan State 4/6/09	
Minutes Played	50 by Jawad Williams vs. Wake Forest 12/20/03 (3 OT)	49 by Jamaal Levy, Wake Forest, 12/20/03 (3 OT)

^{*} ACC Tournament, ^ NCAA Tournament, ~ NIT



ROY WILLIAMS ERA Carolina's Top 5 Individual Single-Game Performances

POINTS

- *40 Harrison Barnes vs. Clemson, March 12, 2011 in Greensboro (OT)
- 40 Tyler Hansbrough vs. Georgia Tech, Feb. 15, 2006
- 39 Brice Johnson at Florida State, Jan. 4, 2016
- 39 Tyler Hansbrough vs. Clemson, Feb. 10, 2008 (2 OT)
- 36 Wayne Ellington at Clemson, Jan. 6, 2008 (OT)

FIELD GOALS

- 15 Luke Maye at NC State, Feb. 10, 2018
- 14 Luke Maye at Duke, Feb. 20, 2019
- 14 Brice Johnson at Florida State, Jan. 4, 2016
- 13 Luke Maye vs. Boston College, Jan. 9, 2018
- 13 Brice Johnson vs. Duke, Feb. 17, 2016
- 13 Tyler Hansbrough vs. Notre Dame, Nov. 26, 2008 in Maui
- 13 Sean May vs. Florida State, March 3, 2005
- 13 Tyler Hansbrough vs. Georgia Tech, Feb. 15, 2006
- ^13 Sean May vs. Wisconsin, March 27, 2005 in Syracuse, N.Y.

THREE-POINT FIELD GOALS

- 8 Rashad McCants vs. Clemson, March 2, 2004
- 7 Cole Anthony at Syracuse, Feb. 29, 2020
- 7 Cameron Johnson at Wake Forest, Feb. 16, 2019
- 7 Coby White vs. Miami, Feb. 9, 2019
- 7 Coby White vs. Texas, Nov. 22, 2018 in Las Vegas
- 7 Joel Berry II at Clemson, Jan. 3, 2017
- 7 Rashad McCants at Georgia Tech, Feb. 10, 2004
- 7 Justin Jackson vs. Davidson, Dec. 7, 2016
- 7 Marcus Paige at NC State, Feb. 26, 2014 (OT)
- ~7 Will Graves vs. Dayton, April 1, 2010 in New York
- 7 Wayne Ellington vs. Maryland, Feb. 3, 2009
- 7 Wayne Ellington vs. Miami, Jan. 17, 2009

FREE THROWS

- 20 Tyler Zeller vs. Maryland, Feb. 29, 2012
- 17 Garrison Brooks vs. Georgia Tech, Jan. 4, 2020
- 17 Tyler Hansbrough vs. Clemson, Feb. 10, 2008 (2 0T)
- ^15 Ty Lawson vs. Michigan State, April 6, 2009 in Detroit
- 15 Tyler Hansbrough at Virginia, Jan. 15, 2009
- 15 Tyler Hansbrough at Miami, Jan. 23, 2008



JOHN HENSON swatted a career-high nine shots against Michigan State on the aircraft carrier USS Carl Vinson on Veterans Day 2011.

OFFENSIVE REBOUNDS

- 12 Sean May vs. Duke, March 6, 2005
- 12 Brice Johnson at Duke, March 5, 2016
- 10 Kennedy Meeks at Clemson, Jan. 3, 2017
- 10 Sean May vs. Akron, Dec. 14, 2003
- 9 Garrison Brooks at Duke, March 7, 2020
- 9 James Michael McAdoo vs. Miami, Jan. 8, 2014
- 9 Tyler Zeller at Wake Forest, Jan. 31, 2012
- 9 Tyler Zeller vs. Elon, Dec. 29, 2011
- 9 Tyler Hansbrough vs. Duke, March 4, 2007
- 9 Tyler Hansbrough vs. UC Santa Barbara, Nov. 25, 2005
- 9 Rashad McCants at Cleveland State, Nov. 29, 2003

REBOUNDS

- 24 Sean May vs. Duke, March 6, 2005
- 23 Brice Johnson at Florida State, Jan. 4, 2016
- ^22 Tyler Zeller vs. Ohio, March. 23, 2012 in St. Louis, Mo. (OT)
- 21 Brice Johnson at Duke, March 5, 2016
- 21 Tyler Hansbrough at Florida State, Feb. 3, 2008 (OT)
- 21 Sean May vs. Duke, Feb. 5, 2004
- 21 Sean May vs. Akron, Dec. 14, 2003

ASSISTS

- 18 Raymond Felton vs. George Mason, Dec. 7, 2003
- 16 Kendall Marshall at Maryland, Feb. 4, 2012
- 16 Kendall Marshall vs. Long Beach State, Dec. 10, 2011
- 16 Kendall Marshall vs. Florida State, Feb. 6, 2011
- 15 Kendall Marshall vs. Tennessee State, Nov. 22, 2011
- 15 Kendall Marshall at UNC Asheville, Nov. 13, 2011

BLOCKED SHOTS

- 9 John Henson vs. Michigan State, Nov. 11, 2011 on the USS Carl Vinson in San Diego, Calif.
- *8 Walker Kessler vs. Notre Dame, March 10, 2021 in Greensboro
- ^8 Brice Johnson vs. Florida Gulf Coast, March 17, 2016 in Raleigh
- 7 John Henson vs. Nicholls, Dec. 19, 2011
- 7 John Henson vs. Maryland, Feb. 27, 2011
- 7 John Henson vs. NC State, Jan. 29, 2011
- 7 John Henson vs. Lipscomb, Nov. 12, 2010
- 7 Danny Green at Duke, March 8, 2008

STEALS

- ^8 Ty Lawson vs. Michigan State, April 6, 2009 in Detroit
- 8 Tyler Hansbrough vs. UNC Asheville, Dec. 28, 2005
- 7 Ty Lawson vs. Michigan State, Dec. 3, 2008 in Detroit
- 6 Marcus Paige at Georgia Tech, March 3, 2015
- 6 James Michael McAdoo at Texas, Dec. 19, 2012
- 6 Dexter Strickland vs. Mississippi State, Nov. 19, 2012 in Maui
- 6 Kendall Marshall vs. South Carolina, Nov. 25, 2011 in Las Vegas
- 6 Danny Green at Florida State, Jan. 28, 2009
- * ACC Tournament
- ^ NCAA Tournament
- ~ NIT

ROY WILLIAMS ERA

Carolina's Best and Worst Single-Game Team Performances

MOST POINTS

116 vs. UNC Asheville, Nov. 30, 2008

116 at Elon, Nov. 9, 2018

115 vs. Chaminade, Nov. 24, 2008 in Lahaina, Maui

115 vs. George Mason, Dec. 7, 2003

114 vs. Wake Forest, Dec. 20, 2003 (3 OT)

FEWEST POINTS

43 at Virginia, Feb. 27, 2017

45 vs. Michigan State, Nov. 26, 2017 in Portland, Ore.

45 at Syracuse, Jan. 11, 2014

46 vs. NC State, Feb. 24, 2015

47 at Virginia, Dec. 8, 2019

LARGEST MARGIN OF VICTORY

68 vs. UNC Asheville, Nov. 23, 2008 (116-48)

57 vs. Cleveland State, Nov. 22, 2005 (112-55)

53 vs. Florida Atlantic, Dec. 19, 2006 (105-52)

53 vs. Gardner-Webb, Nov. 19, 2006 (103-50)

51 vs. NC State, Jan. 8, 2017 (107-56)

LARGEST MARGIN OF DEFEAT

33 at Florida State, Jan. 14, 2012 (57-90)

32 at Duke, March 6, 2010 (50-82)

*28 vs. Syracuse, March 11, 2020 (53-81) in Greensboro

26 at Miami, Feb. 9, 2013 (61-87)

25 vs. Ohio State, Dec. 4, 2019 (49-74)

MOST FIELD GOALS

48 vs. Chaminade, Nov. 24, 2008 in Lahaina, Maui

45 at Elon, Nov. 9, 2018

45 vs. East Carolina, Dec. 7, 2014

44 vs. UNC Asheville, Nov. 30, 2008

44 vs. Wake Forest, Dec. 20, 2003 (3 OT)

^44 vs. Arkansas, March 23, 2008 in Raleigh

44 vs. UC Santa Barbara, Dec. 22, 2007

FEWEST FIELD GOALS

15 vs. Michigan State, Nov. 26, 2017 in Portland, Ore.

16 at Virginia, Jan. 6, 2018

16 at Georgia Tech, Jan. 16, 2011

16 at Duke, March 6, 2010

17 in five games

HIGHEST FIELD GOAL PERCENTAGE

 $.709 \ (39 \ of \ 55)$ vs. Old Dominion, Nov. 23, 2007 in Las Vegas

^.677 (44 of 65) vs. Arkansas, March 23, 2008 in Raleigh

.661 (37 of 56) vs. Florida Atlantic, Dec. 19, 2006

.655 (38 of 58) vs. Tulane, Dec. 3, 2017

^.649 (37 of 57) vs. Eastern Kentucky, March 15, 2007 in Winston-Salem

LOWEST FIELD GOAL PERCENTAGE

.246 (15 of 61) vs. Michigan State, Nov. 26, 2017 in Portland, Ore.

.274 (17 of 62) vs. Ohio State, Dec. 4, 2019

.276 (16 of 58) at Georgia Tech, Jan. 16, 2011

.279 (19 of 68) vs. lowa, Dec. 3, 2014

.296 (16 of 54) at Virginia, Jan. 6, 2018

HIGHEST FIELD GOAL PERCENTAGE IN A HALF

.781 (25 of 32), 2nd half at NC State, Feb. 10, 2018

.742 (23 of 41), 1st half vs. Oakland, Nov. 8, 2013

.741 (20 of 27), 1st half at Wake Forest, Feb. 16, 2019

.741 (20 of 27), 1st half vs. Florida Atlantic, Dec. 16, 2006

^.735 (25 of 34), 2nd half vs. Arkansas, March 23, 2008 in Raleigh

LOWEST FIELD GOAL PERCENTAGE IN A HALF

.200 (5 of 25), 2nd half at Georgia Tech, Jan. 16, 2011

.207 (6 of 29), 1st half at Miami, Jan. 28, 2017

^.226 (7 of 31), 2nd half vs. Kansas, March 25, 2012 in St. Louis, Mo.

.226 (7 of 31), 1st half at Georgia Tech, Feb. 16, 2010

.233 (7of 30), 1st half vs. Michigan State, Nov. 26, 2017 in Portland, Ore.

MOST THREE-POINT FIELD GOALS

16 at Wake Forest, Feb. 16, 2019

16 vs. Virginia Tech, Jan. 21, 2019

16 vs. Western Carolina, Dec. 6, 2017

16 vs. Maryland, Feb. 3, 2009

15 vs. Clemson, Jan. 16, 2018

15 vs. Mississippi State, Nov. 19, 2012 in Lahaina, Maui

FEWEST THREE-POINT FIELD GOALS

1 in 23 games

MOST THREE-POINTERS ATTEMPTED

34 vs. Virginia Tech, Jan. 21, 2019

33 at Clemson, March 2, 2019

33 vs. Duke, Feb. 8, 2018

32 vs. Mississippi State, Nov. 19, 2012 in Lahaina, Maui

31 in four games

FEWEST THREE-POINTERS ATTEMPTED

4 vs. Gardner-Webb, Nov. 23, 2009

5 at Duke, March 6, 2010

5 at Boston College, Feb. 7, 2015

6 in six games

HIGHEST THREE-POINT PERCENTAGE

.733 (11 of 15) vs. Wake Forest, Feb. 22, 2014

.727 (16 of 22) vs. Western Carolina, Dec. 6, 2017

^.714 (5 of 7) vs. Harvard, March 19, 2015 in Jacksonville, Fla.

.706 (12 of 17) vs. Hofstra, Nov. 18, 2010 in San Juan, P.R.

.692 (9 of 13) vs. Maryland, Dec. 1, 2015

LOWEST THREE-POINT PERCENTAGE

.056 (1 of 18) vs. Michigan State, Nov. 26, 2017 in Portland, Ore.

.063 (1 of 16) at Wake Forest, Feb. 11, 2020

.071 (1 of 14) at Virginia, Dec. 8, 2019

.071 (1 of 14) vs. Duke, March 9, 2013

.077 (1 of 13) vs. Duke, Feb. 17, 2016

MOST FREE THROWS

*37 vs. Clemson, March 11, 2005 in Washington, D.C.

36 vs. Maryland, Feb. 15, 2004

34 vs. Syracuse, Feb. 26, 2019

34 vs. Davidson, Dec. 21, 2013

33 vs. Monmouth, Dec. 28, 2016

33 vs. Iona, Nov. 18, 2007

FEWEST FREE THROWS

2 vs. Clemson, March 2, 2004

3 at Wake Forest, Feb. 16, 2019

3 at Syracuse, Jan. 11, 2014

4 in six games

MOST FREE THROWS ATTEMPTED

50 vs. Maryland, Feb. 15, 2004

48 vs. Belmont, Nov. 17, 2013

47 vs. Davidson, Dec. 21, 2013 47 vs. Texas, Dec. 18, 2013

*47 vs. Clemson, March 11, 2005 in Washington, D.C.

FEWEST FREE THROWS ATTEMPTED

^4 vs. George Mason, March 19, 2006 in Dayton, Ohio

4 vs. Clemson, March 2, 2004

5 at Duke, March 3, 2018

5 at Virginia Tech, Jan. 22, 2018

6 at Miami, Feb. 9, 2013

HIGHEST FREE THOW PERCENTAGE

^1.000 (7 of 7) vs. Texas A&M, March 18, 2018 in Charlotte

1.000 ($5\ \text{of}\ 5)$ at Virginia Tech, Jan. 22, 2018

1.000 (9 of 9) vs. Boston College, Jan. 9, 2018

1.000 (12 of 12) vs. Wisconsin, Nov. 23, 2016 in Lahaina, Maui

1.000 (13 of 13) vs. Duke, March 7, 2015

 $^{\wedge}1.000$ (4 of 4) vs. George Mason, March 19, 2006 in Dayton, Ohio

*.958 (23 of 24) vs. NC State, March 11, 2007 in Tampa, Fla.

.952 (20 of 21) vs. Oregon, Nov. 29, 2019 in The Bahamas

^.938 (15 of 16) s. Oklahoma, March 29, 2009 in Memphis, Tenn.

LOWEST FREE THOW PERCENTAGE

(min. 10 attempts)

.273 (3 of 11) at Wake Forest, Feb. 16, 2019

.364 (4 of 11) at UAB, Dec. 1, 2013

.389 (7 of 18) vs. Louisville, Feb. 20, 2021

.412 (7 of 17) vs. Virginia Tech, Jan. 13, 2011

.417 (5 of 12) at Virginia, Jan. 20, 2014

.417 (10 of 24) at Georgia Tech, Feb. 16, 2010

MOST OFFENSIVE REBOUNDS

31 vs. Nicholls, Dec. 19, 2011

30 vs. Mississippi Valley State, Nov. 20, 2011

28 vs. Boston College, Jan. 4, 2009

27 at Duke, March 5, 2016

~27 vs. Rhode Island, March 30, 2010 in New York City (OT)

FEWEST OFFENSIVE REBOUNDS

1 vs. Pittsburgh, Feb. 14, 2016

4 at Texas, Dec. 12, 2015

5 vs. Kentucky, Dec. 22, 2018 in Chicago

5 vs. Clemson, Jan. 16, 2018

*5 vs. Virginia, March 12, 2016 in Washington, D.C.

MOST DEFENSIVE REBOUNDS

^42 vs. Long Island, March 18, 2011 in Charlotte

42 vs. Oregon, Nov. 25, 2008 in Lahaina, Maui

^41 vs. Ohio, March 23, 2012 in St. Louis (OT)

41 vs. Nicholls, Dec. 19, 2011

41 vs. Evansville, Dec. 6, 2011

FEWEST DEFENSIVE REBOUNDS

13 at Kentucky, Dec. 13, 2014

13 vs. Duke, March 9, 2013

14 at Duke, March 8, 2014

14 at NC State, Feb. 2, 2007

*14 vs. Boston College, March 11, 2006 in Greensboro

MOST REBOUNDS

72 vs. Nicholls, Dec. 19, 2011

64 at Duke, March 5, 2016

64 vs. Elon, Dec. 29, 2011

^63 vs. Ohio, March 23, 2012 in St. Louis (OT)

62 vs. Evansville, Dec. 6, 2011

62 vs. Mississippi Valley State, Nov. 20, 2011

FEWEST REBOUNDS

20 at Duke, March 8, 2014

 $24\ vs.$ Old Dominion, Nov. 23, 2007 in Las Vegas

*24 vs. NC State, March 11, 2007 in Tampa, Fla.

25 at NC State, Feb. 2, 2007

27 at Texas, Dec. 12, 2015

^27 vs. Oklahoma, March 29, 2009 in Memphis, Tenn.

27 at Clemson, Jan. 31, 2004

MOST ASSISTS

32 vs. Miami, Jan. 25, 2020

32 vs. Tennessee State, Nov. 22, 2011

31 vs. Western Carolina, Dec. 6, 2017

30 vs. Tulane, Dec. 16, 2015

30 vs. East Tennessee State, Dec. 8, 2012

30 vs. UNC Asheville, Nov. 30, 2008

FEWEST ASSISTS

5 at Maryland, Feb. 21, 2009 (OT)

6 at Virginia, Dec. 8, 2019

6 vs. Texas, Dec. 2, 2020 in Asheville, N.C.

7 in seven games

MOST TURNOVERS

26 at Clemson, Jan. 13, 2010

26 vs. Florida International, Nov. 9, 2009

26 vs. Tennessee, Nov. 24, 2006 in New York City

25 at Virginia Tech, Jan. 10, 2006

25 at Southern Cal, Dec. 21, 2005

FEWEST TURNOVERS

2 vs. Duke, Feb. 8, 2018

^4 vs. Gonzaga, April 3, 2017 in Phoenix

^4 vs. Wisconsin, March 26, 2015 in Los Angeles

4 at Pittsburgh, Feb. 14, 2015

5 at Duke, Feb. 9, 2017

5 vs. Northern Iowa, Dec. 21, 2016

5 vs. Florida State, Jan. 24, 2015

MOST BLOCKED SHOTS

15 vs. Northern Kentucky, Dec. 27, 2013

15 at Duke, March 8, 2008

13 vs. Nicholls, Dec. 19, 2011

12 in five games

FEWEST BLOCKED SHOTS

0 in 17 games

MOST STEALS

20 vs. UNC Asheville, Dec. 28, 2005

19 vs. Cleveland State, Dec. 30, 2004

19 vs. Coastal Carolina, Dec. 30, 2003

17 vs. NC State, Jan. 8, 2017

17 vs. UNC Asheville, Nov. 30, 2008

FEWEST STEALS

*0 vs. Syracuse, March 11, 2020 in Greensboro 1 in six games

* ACC Tournament

^ NCAA Tournament ~ NIT

332



ROY WILLIAMS ERA Carolina's Record When...

	2003-04	2004-05	2005-06	2006-07	2007-08	2008-09	2009-10	2010-11	2011-12	2012-13	
Home	12-2	15-0	13-4	16-1	14-2	14-1	14-5	15-0	17-1	14-2	
Away	4-7	8-2	8-2	6-4	13-0	8-2	4-8	7-3	8-2	6-6	
Neutral	3-2	10-2	2-2	9-2	9-1	12-1	2-4	7-5	7-3	5-3	
Overtime	0-3	0-0	0-0	0-2	3-0	0-1	1-1	1-0	1-0	1-0	
Leads at Half	15-5	26-0	14-4	27-3	30-0	32-2	17-3	21-2	26-3	23-4	
Trails at Half	4-5	5-4	8-3	4-4	5-3	2-1	1-14	7-6	6-2	1-7	
Tied at Half	0-1	2-0	1-1	0-0	1-0	0-1	2-0	1-0	0-1	1-0	
UNC shoots 50% or better FG	8-0	20-0	15-0	22-0	19-0	19-0	9-0	7-0	10-0	6-0	
UNC shoots 40-49.9% FG	9-8	12-2	8-5	6-5	16-1	13-0	10-5	17-5	17-4	16-4	
UNC shoots under 40% FG	2-3	1-2	0-3	3-2	1-2	2-4	1-12	5-3	5-2	3-7	
Opponents shoot 50% or better FG	1-4	1-1	4-2	3-6	4-1	1-0	0-4	2-2	0-1	1-3	
Opponents shoot 40-49.9% FG	12-6	14-1	9-3	11-0	20-2	21-4	10-11	8-6	11-5	12-8	
Opponents shoot under 40% FG	6-1	18-2	10-3	17-1	12-0	12-0	10-2	19-0	21-0	12-0	
UNC has more rebounds	13-4	28-1	22-5	28-3	33-2	23-3	18-8	25-3	27-2	15-4	
Opponents have more rebounds	6-5	5-3	1-3	1-4	2-1	10-1	1-9	3-4	4-4	9-7	
UNC has more offensive rebounds	12-6	18-3	13-6	16-4	26-3	19-4	13-11	17-6	22-2	12-7	
Opponents have more offensive rebs	6-2	13-1	8-2	12-3	9-0	14-0	7-5	9-1	7-4	10-4	
UNC has more turnovers	4-3	12-3	10-6	8-1	10-1	5-2	11-12	8-6	9-3	6-4	
Opponents have more turnovers	15-6	17-1	8-2	19-6	26-1	22-2	8-5	19-2	21-3	18-7	
UNC scores 80 or more points	11-5	27-1	16-2	20-4	29-1	28-2	11-2	15-0	20-3	10-1	
UNC scores less than 80 points	8-6	6-3	7-6	11-3	7-2	6-2	9-15	14-8	12-3	15-10	
UNC scores 90 or more points	7-1	15-0	3-0	11-0	18-0	16-0	3-1	6-0	9-0	6-0	
UNC scores 100 or more points	3-1	6-0	1-0	7-0	8-0	9-0	1-0	4-0	4-0	2-0	
Opponents score 80 or more points	5-7	5-1	2-4	4-7	8-3	5-3	1-7	4-0	2-5	3-6	
Opponents score less than 80 points	14-4	28-3	21-4	27-0	28-0	29-1	19-10	25-8	30-1	22-5	
Opponents score 90 or more points	0-3	1-1	0-2	1-0	1-1	0-2		1-0	0-2	0-1	
Opponents score 100 or more points	0-1	0-0	0-0	0-0	0-0	0-0	0-1	0-0	0-2	0-0	
FINAL RECORD	19-11	33-4	23-8	31-7	36-3	34-4	20-17	29-8	32-6	25-11	

	2013-14	2014-15	2015-16	2016-17	2017-18	2018-19	2019-20	2020-21	TOTALS	
Home	15-3	10-5	15-1	16-0	12-3	14-2	7-8	10-1	243-41+	
Away	6-5	8-4	6-5	7-5	7-5	11-1	3-9	3-7	123-77	
Neutral	3-2	8-3	12-1	10-2	7-3	4-4	4-2	5-3	119-45	
Overtime	2-0	0-2	0-0	1-0	0-1	1-0	0-3	0-0	11-13	
Leads at Half	18-0	22-5	26-5	30-2	23-2	23-0	12-5	11-1	396-46	
Trails at Half	3-10	2-7	3-2	3-5	3-9	5-6	2-13	6-10	70-111	
Tied at Half	3-0	2-0	4-0	0-0	0-0	1-1	0-1	1-0	19-6	
UNC shoots 50% or better FG	7-1	12-1	22-1	13-2	12-2	10-0	3-2	6-0	220-9	
UNC shoots 40-49.9% FG	16-5	14-7	7-5	14-1	11-4	18-3	9-8	7-6	220-78	
UNC shoots under 40% FG	1-4	0-4	4-1	6-4	3-5	1-4	2-9	5-5	45-76	
Opponents shoot 50% or better FG	1-2	0-5	2-1	3-3	1-2	2-5	0-2	1-3	27-47	
Opponents shoot 40-49.9% FG	13-6	8-3	22-5	15-3	12-8	12-2	6-13	8-7	224-93	
Opponents shoot under 40% FG	10-2	18-4	9-1	15-1	13-1	15-0	8-4	9-1	234-23	
UNC has more rebounds	20-5	23-7	28-5	31-3	24-7	26-5	12-14	17-9	413-89	
Opponents have more rebounds	3-5	2-4	5-2	1-3	2-4	1-2	2-4	1-2	59-67	
UNC has more offensive rebounds	16-5	16-7	23-4	30-4	22-7	21-5	13-12	15-11	323-108	
Opponents have more offensive rebs	7-5	7-5	7-2	2-2	4-2	6-2	2-4	1-0	130-44	
UNC has more turnovers	7-3	12-5	8-6	11-3	11-7	10-3	9-11	8-9	159-88	
Opponents have more turnovers	16-6	12-5	23-1	20-4	12-3	16-2	4-7	9-2	285-65	
UNC scores 80 or more points	13-4	13-2	25-1	24-2	20-3	21-2	4-3	9-1	316-39	
UNC scores less than 80 points	11-6	13-10	8-6	9-5	6-8	8-5	10-16	9-10	169-124	
UNC scores 90 or more points	3-0	4-1	9-0	16-1	9-1	12-0	3-1	4-0	154-6	
UNC scores 100 or more points	1-0	2-0	2-0	5-1	2-0	6-0	0-0	1-0	64-2	
Opponents score 80 or more points	3-5	1-5	3-2	6-3	2-6	6-5	1-5	1-4	63-78	
Opponents score less than 80 points	21-5	25-7	30-5	27-4	24-5	23-2	13-14	17-7	422-85	
Opponents score 90 or more points	0-1	0-2	1-0	0-1	0-2	2-1	0-2	0-1	7-22	
Opponents score 100 or more points	0-0	0-0	0-0	0-1	0-0	0-0	0-0	0-0	0-3	
FINAL RECORD										

⁺ home UNC record included 2-1 at other venues designated at home courts: a 2009-10 win over William & Mary in Carmichael Arena, a 2016-17 win over Notre Dame in the Greensboro Coliseum and a 2019-20 loss to Wofford in Carmichael



18 SEASONS OF EXCELLENCE: ROY WILLIAMS AT CAROLINA, 2003-21

D. J	F07
Duke North Carolina	507 485
Louisville	451
Syracuse	434
Pitt	392
Virginia	390
Florida State	386
Notre Dame	382
NC State	353
Miami	343
Clemson	337
Virginia Tech	323
Georgia Tech	300
Boston College	282
Wake Forest	276
ACC REGULAR-SEASON WINS	
Duke	224
North Carolina	212
Virginia	186
Florida State	171
Clemson	144
NC State	140
Miami (2004-05 to present)	134
Virginia Tech (2004-05 to present)	127
Georgia Tech	119
Wake Forest	107
Boston College (2005-06 to present)	91
Syracuse (2013-14 to present)	79
Louisville (2014-15 to present)	78
Notre Dame (2013-14 to present)	71
Pitt (2013-14 to present)	47
acc road wins (conference games only) Duke	94
North Carolina	93
Virginia	74
Florida State	60
NC State	57
Miami (2004-05 to present)	47
Virginia Tech (2004-05 to present)	45
	- 10
Clemson	44
Georgia Tech	44 37
Georgia Tech Syracuse (2013-14 to present)	44 37 32
Georgia Tech Syracuse (2013-14 to present) Louisville (2014-15 to present)	44 37 32 32
Georgia Tech Syracuse (2013-14 to present) Louisville (2014-15 to present) Boston College (2005-06 to present)	37 32 32 30
Georgia Tech Syracuse (2013-14 to present) Louisville (2014-15 to present) Boston College (2005-06 to present) Notre Dame (2013-14 to present)	44 37 32 32 30 28
Georgia Tech Syracuse (2013-14 to present) Louisville (2014-15 to present) Boston College (2005-06 to present) Notre Dame (2013-14 to present) Wake Forest	44 37 32 32 30 28 26
Georgia Tech Syracuse (2013-14 to present) Louisville (2014-15 to present) Boston College (2005-06 to present) Notre Dame (2013-14 to present) Wake Forest Pitt (2013-14 to present)	44 37 32 32 30 28
Georgia Tech Syracuse (2013-14 to present) Louisville (2014-15 to present) Boston College (2005-06 to present) Notre Dame (2013-14 to present) Wake Forest Pitt (2013-14 to present) SEASONS WITH WINNING ACC ROAD RECORD North Carolina	44 37 32 32 30 28 26 17
Georgia Tech Syracuse (2013-14 to present) Louisville (2014-15 to present) Boston College (2005-06 to present) Notre Dame (2013-14 to present) Wake Forest Pitt (2013-14 to present) SEASONS WITH WINNING ACC ROAD RECORD North Carolina Duke	44 37 32 32 30 28 26 17
Georgia Tech Syracuse (2013-14 to present) Louisville (2014-15 to present) Boston College (2005-06 to present) Notre Dame (2013-14 to present) Wake Forest Pitt (2013-14 to present) SEASONS WITH WINNING ACC ROAD RECORD North Carolina Duke Virginia	44 37 32 32 30 28 26 17 12 12
Georgia Tech Syracuse (2013-14 to present) Louisville (2014-15 to present) Boston College (2005-06 to present) Notre Dame (2013-14 to present) Wake Forest Pitt (2013-14 to present) SEASONS WITH WINNING ACC ROAD RECORD North Carolina Duke Virginia Florida State	44 37 32 32 30 28 26 17 12 12 7
Georgia Tech Syracuse (2013-14 to present) Louisville (2014-15 to present) Boston College (2005-06 to present) Notre Dame (2013-14 to present) Wake Forest Pitt (2013-14 to present) SEASONS WITH WINNING ACC ROAD RECORD North Carolina Duke Virginia Florida State NC State	44 37 32 32 30 28 26 17 12 12 7 5 4
Georgia Tech Syracuse (2013-14 to present) Louisville (2014-15 to present) Boston College (2005-06 to present) Notre Dame (2013-14 to present) Wake Forest Pitt (2013-14 to present) SEASONS WITH WINNING ACC ROAD RECORD North Carolina Duke Virginia Florida State NC State Miami	44 37 32 30 28 26 17 12 7 5 4
Georgia Tech Syracuse (2013-14 to present) Louisville (2014-15 to present) Boston College (2005-06 to present) Notre Dame (2013-14 to present) Wake Forest Pitt (2013-14 to present) SEASONS WITH WINNING ACC ROAD RECORD North Carolina Duke Virginia Florida State NC State Miami Louisville	44 37 32 30 28 26 17 12 7 5 4 3 3
Georgia Tech Syracuse (2013-14 to present) Louisville (2014-15 to present) Boston College (2005-06 to present) Notre Dame (2013-14 to present) Wake Forest Pitt (2013-14 to present) SEASONS WITH WINNING ACC ROAD RECORD North Carolina Duke Virginia Florida State NC State Miami Louisville Syracuse	44 37 32 30 28 26 17 12 7 5 4 3 3 3
Georgia Tech Syracuse (2013-14 to present) Louisville (2014-15 to present) Boston College (2005-06 to present) Notre Dame (2013-14 to present) Wake Forest Pitt (2013-14 to present) SEASONS WITH WINNING ACC ROAD RECORD North Carolina Duke Virginia Florida State NC State Miami Louisville Syracuse Notre Dame	44 37 32 30 28 26 17 12 7 5 4 3 3 3 3
Georgia Tech Syracuse (2013-14 to present) Louisville (2014-15 to present) Boston College (2005-06 to present) Notre Dame (2013-14 to present) Wake Forest Pitt (2013-14 to present) SEASONS WITH WINNING ACC ROAD RECORD North Carolina Duke Virginia Florida State NC State Miami Louisville Syracuse Notre Dame Virginia Tech	44 37 32 30 28 26 17 12 7 5 4 4 3 3 3 3 2 2 2 2 2 2 3 3 3 3 3 3 3 3 3 3 3 3 3
Georgia Tech Syracuse (2013-14 to present) Louisville (2014-15 to present) Boston College (2005-06 to present) Notre Dame (2013-14 to present) Wake Forest Pitt (2013-14 to present) SEASONS WITH WINNING ACC ROAD RECORD North Carolina Duke Virginia Florida State NC State Miami Louisville Syracuse Notre Dame Virginia Tech Boston College	44 37 32 30 28 26 17 12 7 5 4 4 3 3 3 2 2 1
Georgia Tech Syracuse (2013-14 to present) Louisville (2014-15 to present) Boston College (2005-06 to present) Notre Dame (2013-14 to present) Wake Forest Pitt (2013-14 to present) SEASONS WITH WINNING ACC ROAD RECORD North Carolina Duke Virginia Florida State NC State Miami Louisville Syracuse Notre Dame Virginia Tech Boston College Pittsburgh	44 37 32 30 28 26 17 12 7 5 4 3 3 3 2 2 1 1
Georgia Tech Syracuse (2013-14 to present) Louisville (2014-15 to present) Boston College (2005-06 to present) Notre Dame (2013-14 to present) Wake Forest Pitt (2013-14 to present) SEASONS WITH WINNING ACC ROAD RECORD North Carolina Duke Virginia Florida State NC State Miami Louisville Syracuse Notre Dame Virginia Tech Boston College Pittsburgh Clemson	44 37 32 30 28 26 17 12 7 5 4 3 3 3 2 2 1
Georgia Tech Syracuse (2013-14 to present) Louisville (2014-15 to present) Boston College (2005-06 to present) Notre Dame (2013-14 to present) Wake Forest Pitt (2013-14 to present) SEASONS WITH WINNING ACC ROAD RECORD North Carolina Duke Virginia Florida State NC State Miami Louisville Syracuse Notre Dame Virginia Tech Boston College Pittsburgh Clemson Georgia Tech	44 37 32 30 28 26 17 12 12 5 4 3 3 3 3 2 2 1 1 0
Georgia Tech Syracuse (2013-14 to present) Louisville (2014-15 to present) Boston College (2005-06 to present) Notre Dame (2013-14 to present) Wake Forest Pitt (2013-14 to present) SEASONS WITH WINNING ACC ROAD RECORD North Carolina Duke Virginia Florida State NC State Miami Louisville Syracuse Notre Dame Virginia Tech Boston College Pittsburgh Clemson Georgia Tech ACC REGULAR-SEASON CHAMPIONSHIPS	44 37 32 30 28 26 17 12 12 5 4 3 3 3 3 2 2 1 1 0
Georgia Tech Syracuse (2013-14 to present) Louisville (2014-15 to present) Boston College (2005-06 to present) Notre Dame (2013-14 to present) Wake Forest Pitt (2013-14 to present) SEASONS WITH WINNING ACC ROAD RECORD North Carolina Duke Virginia Florida State NC State Miami Louisville Syracuse Notre Dame Virginia Tech Boston College Pittsburgh Clemson Georgia Tech ACC REGULAR-SEASON CHAMPIONSHIPS UNC (2005-07-08-09-11-12-16-17-19)	44 37 32 30 28 26 17 12 7 5 4 3 3 3 2 2 1 1 0 0
Georgia Tech Syracuse (2013-14 to present) Louisville (2014-15 to present) Boston College (2005-06 to present) Notre Dame (2013-14 to present) Wake Forest Pitt (2013-14 to present) SEASONS WITH WINNING ACC ROAD RECORD North Carolina Duke Virginia Florida State NC State Miami Louisville Syracuse Notre Dame Virginia Tech Boston College Pittsburgh Clemson Georgia Tech ACC REGULAR-SEASON CHAMPIONSHIPS UNC (2005-07-08-09-11-12-16-17-19) Virginia (2007-14-15-18-19-21)	44 37 32 30 28 26 17 12 7 5 4 4 3 3 3 3 2 2 1 1 0 0 0 0 0 0 0 0 0 0 0 0 0
Georgia Tech Syracuse (2013-14 to present) Louisville (2014-15 to present) Boston College (2005-06 to present) Notre Dame (2013-14 to present) Wake Forest Pitt (2013-14 to present) SEASONS WITH WINNING ACC ROAD RECORD North Carolina Duke Virginia Florida State NC State Miami Louisville Syracuse Notre Dame Virginia Tech Boston College Pittsburgh Clemson Georgia Tech ACC REGULAR-SEASON CHAMPIONSHIPS UNC (2005-07-08-09-11-12-16-17-19)	44 37 32 30 28 26 17 12 7 5 4 4 3 3 3 2 2 1 1 0 0
Georgia Tech Syracuse (2013-14 to present) Louisville (2014-15 to present) Boston College (2005-06 to present) Notre Dame (2013-14 to present) Wake Forest Pitt (2013-14 to present) SEASONS WITH WINNING ACC ROAD RECORD North Carolina Duke Virginia Florida State NC State Miami Louisville Syracuse Notre Dame Virginia Tech Boston College Pittsburgh Clemson Georgia Tech ACC REGULAR-SEASON CHAMPIONSHIPS UNC (2005-07-08-09-11-12-16-17-19) Virginia (2007-14-15-18-19-21) Duke (2004-06-10)	44 37 32 30 28 26 17 12 7 5 4 4 3 3 3 2 2 1 0 0 9 6 3


AGG TOURNAMENT OUTABARIONOUIRG	
ACC TOURNAMENT CHAMPIONSHIPS	_
Duke (2005-06-09-10-11-17-19)	7
North Carolina (2007-08-16)	3
Virginia (2014-18)	2
Maryland (2004)	1
Florida State (2012)	1
Georgia Tech (2021)	1
Miami (2013)	1
Notre Dame (2015)	1
ACC TOURNAMENT CHAMPIONSHIP GAME	
APPEARANCES	
Duke (2004-05-06-09-10-11-14-17-19)	9
UNC (2007-08-11-12-13-15-16-18)	<u></u>
Florida State (2009-12-19-21)	4
	3
Virginia (2014-16-18)	
Georgia Tech (2005-10-21)	3
Notre Dame (2015-17)	2
Maryland (2004)	1
Boston College (2006)	1
NC State (2007)	1
Clemson (2008)	1
Miami (2013)	1
ACC TOURNAMENT WINS	
Duke	33
North Carolina	29
Miami (2004-05 to present)	17
NC State	17
Virginia	16
Florida State	14
Georgia Tech	12
Notre Dame (2013-14 to present)	11
Boston College (2005-06 to present)	10
Virginia Tech (2004-05 to present)	10
Clemson	8
Pitt (2013-14 to present)	6
Wake Forest	5
Syracuse (2013-14 to present)	4
NCAA TOURNAMENT APPEARANCES	
North Carolina	16
Duke	16
Louisville	13
Syracuse	13
Pitt	11
	9
Notre Dame	
Virginia	9
NC State	8
Florida State	8
Clemson	6
Boston College	5
Miami	5
Georgia Tech	5
Virginia Tech	5
Wake Forest	5
NCAA CHAMPIONSHIPS	
North Carolina (2005-09-17)	3
Duke (2010-15)	2
Louisville (2013)	1
Virginia (2019)	1
*118111d (2013)	-
NCAA FINAL FOURS	
North Carolina (2005-08-09-16-17)	5
Duke (2004-10-15)	3
Louisville (2005-12-13)	3
Syracuse (2013-16)	2
-	
Georgia Tech (2004)	1
Virginia (2019)	1

NCAA TOURNAMENT WINS	
North Carolina	45
Ouke	37
ouisville	27
gyracuse	23
/irginia	14
Pitt	12
Florida State	11
NC State	9
Notre Dame	9
	<u>9</u> 7
Georgia Tech	
Boston College	5_
Miami	5
Wake Forest	4
Clemson	3
/irginia Tech	3
NCAA SWEET 16s	
Duke (2004-05-06-09-10-11-13-15-16-18-19)	11
JNC (2005-07-08-09-11-12-15-16-17-19)	10
Syracuse (2004-09-10-11-12-13-14-16-18-21)	10
ouisville (2005-08-09-12-13-14-15)	7
Florida State (2011-18-19-21)	4
NC State (2005-12-15)	3
Pitt (2004-07-09)	3
Viami (2013-16)	2
Notre Dame (2015-16)	2
/irginia (2014-16-19)	3
Clemson (2018)	1
Georgia Tech (2004)	1
/irginia Tech (2004)	1
Vake Forest (2004)	1
	_
NBA DRAFT PICKS Duke	35
North Carolina	28
Florida State	17
Syracuse	17
Louisville	13
/irginia	10
Miami	8
Georgia Tech	7
Boston College	6
NC State	6
Pitt	6_
Wake Forest	5
Clemson	3
Notre Dame	3
/irginia Tech	3
	25
Duke	
Duke	23
Duke North Carolina	23
Ouke North Carolina Syracuse	
Duke North Carolina Syracuse Florida State	11
Duke North Carolina Syracuse Florida State Georgia Tech	11 8
Ouke North Carolina Syracuse Florida State Georgia Tech Louisville	11 8 6
Ouke North Carolina Syracuse Florida State Georgia Tech Louisville NC State	11 8 6 6 5
Ouke North Carolina Syracuse Florida State Georgia Tech Louisville NC State Wake Forest	11 8 6 6 5 5
Ouke North Carolina Syracuse Florida State Georgia Tech Louisville NC State Wake Forest Boston College	11 8 6 6 5 5 4
Ouke North Carolina Syracuse Florida State Georgia Tech Louisville NC State Wake Forest Boston College Virginia	11 8 6 6 5 5 4 4
Ouke North Carolina Syracuse Florida State Georgia Tech Louisville NC State Wake Forest Boston College Virginia Miami	11 8 6 5 5 4 4 2
Ouke North Carolina Syracuse Florida State Georgia Tech Louisville NC State Wake Forest Boston College Virginia Miami Clemson	11 8 6 6 5 5 4 4 2
NBA FIRST-ROUND DRAFT PICKS Duke North Carolina Syracuse Florida State Georgia Tech Louisville NC State Nake Forest Boston College //irginia Miami Clemson Notre Dame	11 8 6 6 5 5 4 4 2 1
Ouke North Carolina Syracuse Florida State Georgia Tech Louisville NAC State Nake Forest Boston College Virginia Miami Clemson	11 8 6 6 5 5 4 4 2

due to Covid-19 the 2020 ACC Tournament was limited to five first- and second-round games and the NCAA Tournament was not held



FRANK MCGUIRE: Head Coach 1952-61 BILL GUTHRIDGE: Head Coach 1997-2000



Frank McGuire came to Chapel Hill prior to the 1952-53 season after five seasons at St. John's. His 1952 team had reached the NCAA championship game before losing to Kansas.

His nine-year record was 164-58. Carolina finished first or tied for first place in the Atlantic Coast Conference standings five times in this period.

With his many contacts among New York high school coaches, he developed a pipeline of top talent for Carolina. This "underground railroad" brought players like Lennie Rosenbluth, Tommy Kearns, Pete Brennan, Joe Quigg and Bob Cunningham to Chapel Hill. They were the starters on McGuire's greatest

team — the 1957 squad that went 32-0 and swept the NCAA title. McGuire also brought New York-area stars like York Larese, Doug Moe, Donnie Walsh, Larry Brown and Billy Cunningham to Carolina.

The highlight of McGuire's Tar Heel career was the 1957 season. Rosenbluth was one of the national scoring leaders, averaging 28.0 points a game. Of Carolina's 32 victories, 13 were by 10 points or less.

The 1957 Final Four in Kansas City is regarded as one of the most exciting ever played. Carolina topped Michigan State, 74-40, in a triple-overtime semifinal game. The next game the Tar Heels had to go three overtimes again before outlasting Kansas, featuring Wilt Chamberlain, 54-53.

McGuire hired Dean Smith to be his top assistant prior to the 1958-59 season. Smith replaced McGuire when he moved to the NBA in 1961.

As coach of the Philadelphia Warriors, he led his team to a 49-31 record. The Warriors—with Hall of Famers Paul Arizin, Tom Gola and Chamberlain—lost to the Boston Celtics in the Eastern Conference finals

McGuire returned to the college ranks for the 1964-65 season at South Carolina. He compiled a 283-142 record in 16 seasons with the Gamecocks. That gave him a career record of 549-236 in 30 years. He led South Carolina to its only ACC regular-season title in 1970 and only ACC Tournament championship in 1971.

McGuire, a member of the Naismith Hall of Fame, was the first coach in history to win 100 games at three schools and also to take two schools to the NCAA championship game. He remains the only man in history to win ACC titles at two schools.

He was named national coach of the year three times—in 1952 at St. John's, 1957 at Carolina and 1970 at South Carolina.

Bill Guthridge led the Tar Heels to two Final Fours in three years as head coach and was consensus National Coach of the Year in 1998. He won more games than any college head coach in history after two seasons and tied Everett Case for most coaching victories after three years. He played or coached in 14 Final Fours, more than any person in NCAA history. That includes two as a head coach at Carolina, 10 as a Tar Heel assistant coach, and one each as a player and assistant coach at his alma mater. Kansas State.

Guthridge was Dean Smith's assistant for 30 years. He joined the UNC staff in 1967 after five years as assistant to Tex Winter at Kansas State. In his 33 seasons at Carolina, the Tar Heels won two NCAA championships (1982 and 1993), played in 12 Final Fours, won the ACC Tournament championship 13 times and played in the ACC Tournament championship game a total of 22 times. The Tar Heels finished first or tied for first in the ACC regular season 16 times, finished second or tied for second in the ACC regular season 11 times, and finished third or tied for third in the ACC regular season six times.

He was a part of 867 wins in 33 seasons at Carolina and 960 college coaching victories overall, including 93 wins on the staff at Kansas State. He was on the sidelines for a record 73 NCAA Tournament victories, including 71 at Carolina and two at Kansas State.

The Parsons, Kan., native posted an 80-28 record in three seasons as Carolina's head coach. Guthridge led the 1998 and 2000 UNC teams to the Final Four. He joined Ohio State's Fred Taylor as just the second man in history to lead teams to two Final Fours in his first three seasons as a head coach. He was named National Coach of the Year in 1997-98 by the National Association of Basketball Coaches, the Atlanta Tipoff Club (Naismith Award), CBS/Chevrolet, the Columbus (Ohio) Touchdown Club and The Sporting News. That year, UNC went 34-4 and Guthridge set the NCAA record for wins by a first-year head

coach with 34. He directed UNC to the 1998 Atlantic Coast Conference Tournament championship and was named the ACC Coach of the Year.

He coached 1997-98
National Player of the Year
Antawn Jamison and 1998-99
NBA Rookie of the Year Vince
Carter, both of whom entered
the NBA Draft after their
junior seasons. In his tenure
at UNC, he coached five
National Players of the Year,
six ACC Players of the Year,
five ACC Rookies of the Year
and 28 first-team All-ACC
players. He also coached 66
players who were selected in
the NBA and/or ABA Drafts.

Guthridge was an assistant coach along with Hall of Famer John Thompson under Dean Smith in 1976 when the United States won the Olympic gold medal in Montreal.

He was inducted into the North Carolina Sports Hall of Fame in 2013. In 2021, he was inducted posthumously in the STEP UP Assistant Coaches Hall of Fame.



ASSISTANT COACHES, STAFF

COACH/STAFF	SEASONS AT CAROLINA
Azar, John	1984-85
Bell, Mickey	1975-76
Brown, Larry	1965-67
Carnevale, Ben	1943-44
Cason, David	2000-03
Davis, Hubert	2012-21
Devin, Billy	1927-28
Duckett, Rick	1979-80
Fogler, Eddie	1971-86
Ford, Phil	1988-00
Frederick, Brad	2013-17 (staff),
	2017- (asst. coach)
Freeman, Buck	1952-58
Grimaldi, Vince	1956-57
Guthridge, Bill	1967-97
Haase, Jerod	2003-12
Hanners, Dave	1976-78, 1989-2000
Harp, Dick	1986-89
Hite, Ray	1974-75
Holladay, Joe	2003 to 2013
Hoots, Eric	2004- (staff)
Huband, Kim	1973-74
Lebo, Jeff	2021-
Lotz, John	1965-72
MacKinnon, Bob	2000-03
Manuel, Jackie	2021- (staff)
Marshall, Kendall	2018-21
May, Sean	2015-21 (staff)
,	2021- (assistant coach)
McGrath, C.B.	2003 to 2017
Mullis, Pete	1939-52
O'Donnell, John	1975-76
Quartlebaum, Fred	2000-03
Quigg, Joe	1958-59
Rainey, Richard	1984-85
Robinson, Steve	2003-21
Rosemond, Ken	1957-58, 1959-64
Shaffer, Charlie	1964-67
Shepard, G.E. "Bo"	1930-31, 1936-38
Skidmore, Walter	1934-35
Smith, Dean	1958-61
Sullivan, Pat	1995-2000 (asst. coach)
	2021- (staff)
Truax, Terry	1970-71
Vanstory, Bill	1928-30
Walsh, Donnie	1962-65
Wiel, Randy	1985-93
Williams, Roy	1978-88
Wojcik, Doug	2000-03
Woodard, Bill	1980-81

This list of Carolina's all-time assistant coaches and staff was compiled from available records.

includes full-time assistants, directors of operations, administrative assistants, graduate assistants, freshman and junior varsity coaches.



2017 national championship coaches and basketball staff: Jonas Sahratian, Eric Hoots, Steve Robinson, Sean May, Roy Williams, Hubert Davis, C.B. McGrath, Brad Frederick and Doug Halverson.



Head Coach DEAN SMITH (center) with assistant coaches BILL GUTHRIDGE (left) and JOHN LOTZ.



NCAA TOURNAMENT HISTORY

NCAA CHAMPIONSHIPS	
UCLA (1964-65-67-68-69-70-71-72-73-75-95)	11
Kentucky (1948-49-51-58-78-96-98-2012)	8
North Carolina (1957-82-93-2005-09-17) Indiana (1940-53-76-81-87)	6 5
Duke (1991-92-2001-10-15)	5
Connecticut (1999-2004-11-14)	4
Kansas (1952-88-2008)	3
Louisville (1980-86-2013)	3
Villanova (1985-2016-18) Cincinnati (1961-62)	3 2
Florida (2006-07)	2
Michigan State (1979-2000)	2
Oklahoma State (1945-46)	2
NC State (1974-83)	2
San Francisco (1955-56)	2
FINAL FOURS	
North Carolina	20
UCLA	18
Kentucky Duke	17 16
Kansas	15
aeae	
APPEARANCES Team	No.
Kentucky	58
North Carolina	51
Kansas	49
UCLA	48
Duke	43
TOURNAMENT GAMES	
Team	No.
,	181 174
	157
	152
UCLA	146
TOURNAMENT WINS	
Team	No.
Kentucky	129
North Carolina	126
	114
	109 105
TOURNAMENT WIN PERCENTAGE Team	No.
	750
	724
UCLA (105-41)	719
	713
Florida (45-19)	703

CAROLINA V IN NCAA T	S. OPPONEN OURNAMEN				
Opponent	Record	Last Time	Opponent	Record	Last Time
Air Force	1-0	2004	Missouri	1-0	2000
Alabama-Birmingham	1-0	1986	Mount St. Mary's	1-0	2008
Alabama	2-1	1992	Murray State	2-0	2006
Arizona	0-2	1997			
Arkansas	4-2	2017	Navy	1-1	1998
Auburn	1-1	2019	New Mexico State	1-0	1975
			New Orleans	1-0	1996
Boston College	2-1	1994	New York	1-0	1946
Butler	1-0	2017	North Texas	1-0	1988
			Northeastern	1-0	1991
California	1-0	1997	Notre Dame	4-0	2016
Canisius	1-0	1957			
Charlotte	1-0	1998	Oakland	1-0	2005
Cincinnati	1-0	1993	Ohio	1-0	2012
Colorado	1-0	1997	Ohio State	3-1	1992
Connecticut	1-0	1998	Oklahoma	2-0	2009
Creighton	1-0	2012	Oklahoma A&M	0-1	1946
_			Oregon	1-0	2017
Dartmouth	0-1	1941			
Davidson	2-0	1969	Pennsylvania	2-1	1987
Dayton	0-1	1967	Penn State	0-1	2001
Drake	0-1	1969	Pittsburgh	1-1	1981
Dusquene	1-0	1969	Princeton	2-0	2001
			Providence	2-0	2016
East Carolina	1-0	1993	Purdue	1-1	1977
Eastern Kentucky	1-0	2007			
Eastern Michigan	1-0	1991	Radford	1-0	2009
, and the second second			Rhode Island	1-0	1993
Fairfield	1-0	1997	San Francisco	0-1	1978
Florida	0-1	2000	South Carolina	1-0	1972
Florida Gulf Coast	1-0	2016	Southern	1-0	1989
Florida State	0-1	1972	St. Bonaventure	1-0	1968
			SW Missouri St.	1-0	1990
George Mason	0-1	2006	Stanford	1-0	2000
Georgetown	2-1	2007	Syracuse	2-2	2016
Georgia	0-1	1983			
Gonzaga	2-0	2017	Temple	2-0	1991
			Tennessee	1-0	2000
Harvard	1-0	2015	Texas	0-1	2004
Houston	1-1	1992	Texas A&M	0-2	2018
			Texas Southern	1-0	2017
Illinois	1-0	2005	Texas Tech	0-1	1996
Indiana	1-2	2016	Tulsa	1-0	2000
Iona	1-0	2019			
Iowa State	2-1	2014	UCLA	1-1	1989
			UNLV	1-0	1977
James Madison	2-0	1983	USC	1-0	2007
			Utah	2-1	1998
Kansas	2-4	2013			
Kansas State	1-0	1981	Vermont	1-0	2012
Kentucky	3-1	2017	Villanova	5-2	2016
			Virginia	1-0	1981
Liberty	1-0	1994			
Lipscomb	1-0	2018	Washington	2-0	2019
Long Island	1-0	2011	Washington State	1-0	2008
LSU	1-0	2009	Weber State	0-1	1999
Louisville	3-1	2008	Wisconsin	1-2	2021
Loyola Marymount	1-0	1988			
			Yale	1-0	1957
Marquette	1-1	2011	Total	126-48	
Miami (Ohio)	1-0	1992		(.724)	
Michigan	3-1	1993			
Michigan State	5-0	2009			
Middle Tennessee St	1-0	1985			



NCAA TOURNAMENT HISTORY

NCAA Tournaments (51)

1941, 1946, 1957, 1959, 1967, 1968, 1969,	
1972, 1975, 1976, 1977, 1978, 1979, 1980,	
1981, 1982, 1983, 1984, 1985, 1986, 1987,	
1988, 1989, 1990, 1991, 1992, 1993, 1994,	
1995, 1996, 1997, 1998, 1999, 2000, 2001,	
2004, 2005, 2006, 2007, 2008, 2009, 2011,	
2012, 2013, 2014, 2015, 2016, 2017, 2018,	
2019, 2021	

NCAA Championships (6)

1957, 1982, 1993, 2005, 2009, 2017

NCAA Championship Games (11)

1946, 1957, 1968, 1977, 1981, 1982, 1993, 2005, 2009, 2016, 2017

NCAA Final Fours (20)

1946, 1957, 1967, 1968, 1969, 1972, 1977, 1981, 1982, 1991, 1993, 1995, 1997, 1998, 2000, 2005, 2008, 2009, 2016, 2017

NCAA Regional Final or Final Eights (28 years)

1941,	1946,	1957,	1967,	1968,	1969,	1972,
1977,	1981,	1982,	1983,	1985,	1987,	1988,
1991,	1993,	1995,	1997,	1998,	2000,	2005,
2007,	2008,	2009,	2011,	2012,	2016,	2017

(NCAA designated as Elite 8 beginning in 1951)

NCAA Regional Semifinal or Final 16 (36 years)

1941, 1946, 1957, 1967, 1968, 1969, 1972, 1975, 1977, 1981, 1982, 1983, 1984, 1985, 1986, 1987, 1988, 1989, 1990, 1991, 1992, 1993, 1995, 1997, 1998, 2000, 2005, 2007, 2008, 2009, 2011, 2012, 2015, 2016, 2017, 2019

(first game in 1941 was a regional semifinal, but there were only two regions, so it was also a final 8 game)

(NCAA designated regional semifinal games as the Sweet 16 beginning in 1975)

UNC RECORD BY SEED

Seed	W-L	Year(s)
1	63-12	1979, 1982, 1984, 1987,
		1991, 1993, 1994, 1997,
		1998, 2005, 2007, 2008,
		2009, 2012, 2016, 2017,
		2019
2	23-9	1981, 1983, 1985, 1988,
		1989, 1995, 2001, 2011,
		2018
3	3-4	1980, 1986, 1999, 2006
4	4-2	1992, 2015
6	3-3	1996, 2004, 2014
8	6-3	1990, 2000, 2021

UNC VS. SEED	S	
Seed	W-L	Last Faced (opponent)
1	8-5	2017 (Gonzaga)
2	6-7	2017 (Kentucky)
3	7-6	2017 (Oregon)
4	7-5	2017 (Butler)
5	8-2	2019 (Auburn)
6	6-1	2016 (Notre Dame)
7	5-2	2018 (Texas A&M)
8	8-1	2017 (Arkansas)
9	11-3	2021 (Wisconsin)
10	5-0	2016 (Syracuse)
11	5-1	2014 (Providence)
12	1-0	1991 (Eastern Michigan)
13	3-0	2015 (Harvard)
14	2-1	2006 (Murray State)
15	7-0	2018 (Lipscomb)
16	14-0	2019 (Iona)

UNC'S Won-Loss Record at NCAA Tournament Sites

Site	Record	Last
Atlanta, Ga.	3-2	1989
Austin, Texas	4-0	2000
Birmingham, Ala.	5-1	2000
Charlotte, N.C.	12-1	2018
Cincinnati, Ohio	2-0	1992
College Park, Md.	6-0	1977
Columbus, Ohio	2-0	2019
Dallas, Texas	0-1	1990
Dayton, Ohio	1-2	2006
Denton, Texas	0-1	1980
Denver, Colo.	1-1	2004
Detroit, Mich.	2-0	2009
East Rutherford, N.J.	6-2	2007
El Paso, Texas	1-0	1981
Greensboro, N.C.	7-0	2012
Greenville, S.C.	2-0	2017
Hartford, Conn.	2-0	1998
Houston, Texas	1-2	2016
Indianapolis, Ind.	0-3	2000
Jacksonville, Fla.	1-0	2015
Kansas City, Mo.	3-2	2019
Landover, Md.	1-1	1994
Lexington, Ky.	0-2	1992
Los Angeles, Calif.	2-3	2015
Louisville, Ky.	0-4	1969
Madison, Wis.	0-2	1941
Memphis, Tenn.	4-0	2017
Morgantown, W.Va.	2-0	1972
Newark, N.J	1-1	2011
New Orleans, La.	5-1	2001
New York, N.Y.	3-2	1959
Ogden, Utah	2-0	1986
Philadelphia, Pa.	5-1	2016
Phoenix, Ariz.	2-0	2017
Providence, R.I.	1-1	1975
Raleigh, N.C.	9-1	2016
Richmond, Va.	1-1	1996
St. Louis, Mo.	3-1	2012
Salt Lake City, Utah	4-0	1988
San Antonio, Texas	1-3	2014
Seattle, Wash.	1-3	1999
South Bend, Ind.	2-0	1985
Syracuse, N.Y.	7-1	2005
	2-0	1995
Tallahassee, Fla.	0-1	1995
Tempe, Ariz.	0-1	2021
West Lafayette, Ind.		
Winston Salem, N.C.	6-0 126-48	2007
Totals	1∠0-4ŏ	

MOST NO. 1 SEEDS IN NCAA HISTORY

- The Tar Heels have earned more No. 1 seeds (17) than any team in NCAA Tournament history (Duke and Kansas are second with 14).
- Carolina was seeded No. 1 eight times under head coach Roy Williams.
- UNC has earned a No. 1 seed in 1979, 1982, 1984, 1987, 1991, 1993, 1994, 1997, 1998, 2005, 2007, 2008, 2009, 2012, 2016, 2017 and 2019.
- The Tar Heels have advanced to the Final Four 10 times as a top seed 1982, 1991, 1993, 1997, 1998, 2005, 2008, 2009, 2016 and 2017.
- The Tar Heels have won the national championship as a No. 1 seed in 1982, 1993, 2005, 2009 and 2017.
- Roy Williams led his teams at KU and UNC to No. 1 seeds 13 times in 32 years as a head coach, the second-most of any coach. Duke's Mike Krzyzewski is first with 14.

Most No. 1 Seeds, School

	,
17	North Carolina
14	Duke
14	Kansas
12	Kentucky
7	Virginia

Most No. 1 Seeds, Head Coach

MIOSE	no. I occus, iicau ocacii
14	Mike Krzyzewski, Duke
13	Roy Williams, UNC & Kansas
9	Bill Self, Kansas & Illinois
Q	Dean Smith LINC

UNC's No. 1 Seeds

Dean Smith (8): 1979, 1982, 1984, 1987, 1991, 1993, 1994, 1997

Bill Guthridge (1): 1998

Roy Williams (8): 2005, 2007, 2008, 2009, 2012, 2016, 2017, 2019

TAR HEELS WHO PLAYED IN THREE FINAL FOURS

Joe Brown – 1967, 1968, 1969 Bill Bunting – 1967, 1968, 1969 Rusty Clark – 1967, 1968, 1969 Gerald Tuttle – 1967, 1968, 1969 Pat Sullivan – 1991, 1993, 1995 Shammond Williams – 1995, 1997, 1998 Ed Cota – 1997, 1998, 2000

On the roster for three teams that played in Final Fours

Dick Grubar – played in 1967 and 1968; was injured in 1969

Serge Zwikker – red-shirted in 1993; played in 1995, 1997

Terrence Newby – rostered but did not play in 1997, 1998 semifinals; played in 2000



NCAA TOURNAMENT TAR HEEL TRIVIA

Carolina ranks where in all-time NCAA Tourney wins and Final Fours?

Second with 126, three behind Kentucky. UNC has played in a record 20 Final Fours.

Which Tar Heel played in the most NCAA Tournament wins?

Pat Sullivan - 16 wins in 1991 (4), 1992 (2), 1993 (6) and 1995 (4).

Which Tar Heels have won NCAA championships and NBA championships as players? James Worthy, Michael Jordan, Danny Green and Justin Jackson.

Which coaches rank second and third, respectively in all-time NCAA Tournament wins? Roy Williams is second with 79 and Dean Smith is third with 65.

Which two teams hold the NCAA record for wins in a season without a loss? 1957 North Carolina and 1976 Indiana both went 32-0.

In which cities has Carolina won NCAA championships? New Orleans twice (1982, 1993), Detroit, Mich. (2009), Glendale, Ariz. (2017), Kansas City, Mo. (1957) and St. Louis, Mo. (2005).

In which city has Carolina won more NCAA Tournament games than any other city? Charlotte. UNC is 11-1 in NCAA games in Charlotte and 33-2 in the state of North Carolina

What school has been a No. 1 seed the most times since the NCAA began seeding the field in 1979? Carolina - 17 times. Duke and Kansas are second with 14, Kentucky is fourth with 12 and Virginia is fifth with seven.

How many coaches have been a No. 1 seed at least 10 times? Two. Duke's Mike Krzyzewski (14) and Roy Williams (13 – five times at KU, eight at UNC).

Which teams are the only ones in ACC history to win the ACC regular season outright, the ACC Tournament and advance to the Final Four in three consecutive seasons?

The 1967, 1968 and 1969 Tar Heels.

Which Tar Heels started in three Final Fours? Bill Bunting and Rusty Clark in 1967, 1968 and 1969 and Ed Cota in 1997, 1998 and 2000.

Which six Tar Heels started in two national championship games?
Jimmy Black, Sam Perkins and James Worthy in 1981 and 1982;
Joel Berry II, Justin Jackson and Kennedy Meeks in 2016 and 2017

Which Tar Heels have won ACC Player of the Year honors and a national championship in the same season? Lennie Rosenbluth in 1957, Ty Lawson in 2009 and Justin Jackson in 2017.

Who made the winning free throws in the 1957 NCAA title game against Kansas? Joe Quigg with six seconds to play in triple overtime.

Which Tar Heel made the game-winning shot in the 1982 national championship game vs. Georgetown? Michael Jordan.

Who scored the winning basket in the 2005 national final vs. Illinois?

Marvin Williams on a tip-in with 1:26 left to break a 70-all tie in a 75-70 UNC win.

Joel Berry II is one of seven players to score 20 points in consecutive national championship games. Five of the other six are Naismith Memorial Basketball Hall of Famers — Bob Kurland, Oklahoma State; Bill Russell, San Francisco; Gail Goodrich, UCLA; Lew Alcindor, UCLA; Bill Walton, UCLA.

Which Tar Heels are the only players to earn All-NCAA Regional honors three times?

J.R. Reid (1987, 1988 and 1989), Ed Cota (1997, 1998 and 2000) and Tyler Hansbrough (2007, 2008 and 2009)

Who is the only Tar Heel to be named NCAA Regional MVP as a non-starter? Luke Maye, 2017 NCAA South Regional

Who is the only Tar Heel to earn All-Final Four team honors twice? Joel Berry II in 2016 and 2017

Which player scored the most points in NCAA Tournament history by a Tar Heel? Tyler Hansbrough, 325 from 2006-09. The 2008 National Player of the Year is fourth in NCAA history in scoring in NCAA Tournament games.

Which Tar Heel scored the most points in any NCAA Tournament? Lennie Rosenbluth, 142 in five games (28.4 per) in 1957.

Which Final Four MVP scored a UNC-record 134 points in a six-game NCAA Tournament? Sean May averaged 22.3 points in six wins en route to the title in 2005.

Who is the last Tar Heel to score 30 or more points in an NCAA Tournament game? Tyler Zeller scored 32 against LIU in the 2011 first round in Charlotte.

Which Tar Heel is the most recent player to score 25 or more points in both the national semifinal and national championship games? Donald Williams – 25 vs. Kansas and 25 vs. Michigan in New Orleans in 1993.

Who holds the Final Four record for most points in a national semifinal? Al Wood -39 against Virginia in 1981.

Which Tar Heel set the freshman scoring record in 1977 for a Final Four game? Mike O'Koren with 31 points in the semifinals vs. UNLV (since broken by Mark Aguirre of DePaul in 1979 and Carmelo Anthony of Syracuse in 2003).

What national championship game scoring records did the Tar Heels set in the first half against Michigan State in 2009? UNC scored 55 points and led by 21 points, both records for the title game. Final Four MOP Wayne Ellington scored 17 points in that first half.

Which Tar Heels had two of the five-highest single-game field goal percentages in Final Four history? Sean May vs. Illinois in the 2005 national championship (made 10 of 11, .909) and Kennedy Meeks vs. Oregon in the 2017 semifinals (made 11 of 13, .846).

Who is the last Tar Heel to grab 20 rebounds in an NCAA Tournament game?
Tyler Zeller had 22 boards against Ohio in the 2012 Sweet 16 in St. Louis.

Which Tar Heel has the school record for most double-doubles in NCAA Tournament history? Antawn Jamison with eight, all in points and rebounds.

Which player is the only Tar Heel with double-doubles in the Sweet 16, Final 8, national semifinal and national championship game in one season? George Lynch vs. Arkansas, Cincinnati, Kansas and Michigan en route to an NCAA title in 1993.

Which Tar Heel has the school record for most points-assists double-doubles in NCAA Tournament history? Kendall Marshall with three.

Who is the last non-starter to have a double-double in the NCAA Tournament? Luke Maye had 16 points and 12 rebounds vs. Butler in the 2017 Sweet 16 in Memphis.

Which Tar Heel non-starter scored the most points in an NCAA Tournament game?
Ranzino Smith scored 27 points vs. Loyola Marymount in the 1988 second round

Which Tar Heel holds the school record and is ninth in NCAA Tournament history in most three-pointers in a game without a miss? Hubert Davis was 5 for 5 against Eastern Michigan in 1991.

Which Tar Heels held the record (since broken) for the highest three-point percentage in a Final Four game? Donald Williams and Wayne Ellington. Williams was 5 for 7 (.714) against both Kansas and Michigan in 1993; Ellington was 5 for 7 against Villanova in 2009.

Marcus Paige's game-tying three-pointer against Villanova in the 2016 national champion-ship game set what title-game record? Paige's double-clutch three with 4.1 seconds to play made UNC 11 for 17 from three-point range, a percentage of .647 that is the highest in the national championship game.

How many points did Carolina allow in its two Final Four wins in the 2005, 2009 and 2017 national championship seasons? 141 by Michigan State and Illinois in 2005, 141 by Villanova and Michigan State in 2009 and 141 by Oregon and Gonzaga in 2017.

Which game did Carolina set the single-game NCAA Tournament scoring record (since broken)? 1988 West second round vs. Loyola Marymount. The Tar Heels scored 123 points and shot 79.0 percent from the floor. Both were NCAA Tournament records that have since been surpassed. The points are now fourth most and the FG percentage is second highest.

Which Tar Heel set an NCAA finals record with eight steals in 2009 vs. Michigan State? Ty Lawson.

Carolina has played in which three championship games that are among the five largest attendances in NCAA Finals history? 2017 in Phoenix (76,168, second largest), 2016 in Houston (74,340, third largest) and 2009 in Detroit (72,922, fifth largest)

What schools have Carolina played the most in the NCAA Tournament? Villanova (seven times, the second-most played matchup in NCAA Tournament history) and Arkansas and Kansas (six times apiece, tied for the fourth most common matchup).



NCAA TOURNAMENT RESULTS



YEAR	DATE	ROUND (NCAA Tournament Record at UNC- 0-2)	OPPONENT (Seeds)	W/L	SCORE	SITE	ARENA
1941	March 21	East Semifinal (Final 8)	Pittsburgh	L	20-26	Madison, Wis.	Wisconsin Field House
1941	March 22	East Consolation	Dartmouth	Ĺ	59-60	Madison, Wis.	Wisconsin Field House
13-1	Walch ZZ	Last Consolution	Dartinoath	_	33 00	Madison, Wis.	Wisconsiii i icid riodac
Head Co	nach: Ren Carne	vale (NCAA Tournament Record at UNC-	2-1)				
1946	March 21	East Semifinal (Final 8)	NYU	W	57-49	New York, N.Y.	Madison Square Garden
1946	March 23	FF- East Final (Final 4)	Ohio State	W (OT)		New York, N.Y.	Madison Square Garden
1946	March 26	FF- National Championship	Oklahoma A&M (State)	L	40-43	New York, N.Y.	Madison Square Garden
1340	Walch 20	11 National Ghampionship	Oklahoma / Gint (State)	_	40 45	New York, 14.1.	Waaison oquare aaracii
Head Co	oach: Frank McG	uire (NCAA Tournament record at UNC-5	5-1)				
1957	March 12	East First	Yale	W	90-74	New York, N.Y.	Madison Square Garden
1957	March 15	East Semifinal	Canisius	W	87-75	Philadelphia, Pa.	Palestra
1957	March 16	East Final	Syracuse	W	67-58	Philadelphia, Pa.	Palestra
1957	March 22	FF- National Semifinal	Michigan State	W (3 OT)		Kansas City, Mo.	Municipal Auditorium
1957	March 23	FF- National Championship	Kansas	W (3 OT)		Kansas City, Mo.	Municipal Auditorium
1959	March 10	East First Round	Navy	L	63-76	New York, N.Y.	Madison Square Garden
			,			,	
Head Co	oach: Dean Smit	1 (NCAA Tournament Record at UNC- 65-	27)				
1967	March 17	East Semifinal	Princeton	W (OT)	78-70	College Park, Md.	Cole Field House
1967	March 18	East Final	Boston College	W	96-80	College Park, Md.	Cole Field House
1967	March 24	FF- National Semifinal	Dayton	L	62-76	Louisville, Ky.	Freedom Hall
1967	March 25	FF- National Consolation	Houston	L	62-84	Louisville, Ky.	Freedom Hall
1968	March 15	East Semifinal	St. Bonaventure	W	91-72	Raleigh, N.C.	Reynolds Coliseum
1968	March 16	East Final	Davidson	W	70-66	Raleigh, N.C.	Reynolds Coliseum
1968	March 22	FF- National Semifinal	Ohio State	W	80-66	Los Angeles, Calif.	Sports Arena
1968	March 23	FF- National Championship	UCLA	L	55-78	Los Angeles, Calif.	Sports Arena
1969	March 13	East Semifinal	Duquesne	W	79-78	College Park, Md.	Cole Field House
1969	March 15	East Final	Davidson	W	87-85	College Park, Md.	Cole Field House
1969	March 20	FF- National Semifinal	Purdue	L	65-92	Louisville, Ky.	Freedom Hall
1969	March 22	FF- National Consolation	Drake	L	84-104	Louisville, Ky.	Freedom Hall
1972	March 16	East Semifinal	South Carolina	W	92-69	Morgantown, W. Va.	WVU Coliseum
1972	March 18	East Final	Penn	W	73-59	Morgantown, W. Va.	WVU Coliseum
1972	March 23	FF- National Semifinal	Florida State	L	75-79	Los Angeles, Calif.	Sports Arena
1972	March 25	FF- National Consolation	Louisville	W	105-91	Los Angeles, Calif.	Sports Arena
1975	March 15	East First	New Mexico State	W	93-69	Charlotte, N.C.	Charlotte Coliseum
1975	March 20	East Semifinal	Syracuse	L	76-78	Providence, R.I.	Providence Civic Center
1975	March 22	East Consolation	Boston College	W	110-90	Providence, R.I.	Providence Civic Center
1976	March 13	Mideast First	Alabama	L	64-79	Dayton, Ohio	Univ. of Dayton Arena
1977	March 12	East First	Purdue	W	69-66	Raleigh, N.C.	Reynolds Coliseum
1977	March 17	East Semifinal	Notre Dame	W	79-77	College Park, Md.	Cole Field House
1977	March 19	East Final	Kentucky	W	79-72	College Park, Md.	Cole Field House
1977	March 26	FF- National Semifinal	UNLV	W	84-83	Atlanta, Ga.	Omni
1977	March 28	FF- National Championship	Marquette	L	59-67	Atlanta, Ga.	Omni
1978	March 11	West First	San Francisco	L	64-68	Tempe, Ariz.	Univ. Activities Center
1979	March 11	East Second	Penn (1/9)	L	71-72	Raleigh, N.C.	Reynolds Coliseum
1980	March 9	Midwest Second	Texas A&M (3/6)	L (2 OT)		Denton, Texas	NTSU Coliseum
1981	March 15	West Second	Pittsburgh (2/10)	W	74-57	El Paso, Texas	Special Events Center
1981	March 19	West Semifinal	Utah (2/3)	W	61-56	Salt Lake City, Utah	Special Events Center
1981	March 21	West Final	Kansas State (2/8)	W	82-68	Salt Lake City, Utah	Special Events Center
1981	March 28	FF- National Semifinal	Virginia (2/1)	W	78-65	Philadelphia, Pa.	Spectrum
1981	March 30	FF- National Championship	Indiana (2/3)	L	50-63	Philadelphia, Pa.	Spectrum

YEAR	DATE Marrah 12	ROUND	OPPONENT (Seeds)	W/L	SCORE	SITE	ARENA
1982	March 13	East Second	James Madison (1/9)	W	52-50	Charlotte, N.C.	Charlotte Coliseum
1982 1982	March 19 March 21	East Semifinal East Final	Alabama (1/4) Villanova (1/3)	W W	74-69 70-60	Raleigh, N.C. Raleigh, N.C.	Reynolds Coliseum Reynolds Coliseum
1982	March 27	FF- National Semifinal	Houston (1/6)	W	68-63	New Orleans, La.	Superdome
1982	March 29	FF- National Championship	Georgetown (1/1)	W	63-62	New Orleans, La.	Superdome
1983	March 19	East Second	James Madison (2/10)	W	68-49	Greensboro, N.C.	Greensboro Coliseum
1983	March 25	East Semifinal	Ohio State (2/3)	W	64-51	Syracuse, N.Y.	Carrier Dome
1983	March 27	East Final	Georgia (2/4)	L	77-82	Syracuse, N.Y.	Carrier Dome
1984	March 17	East Second	Temple (1/8)	W	77-66	Charlotte, N.C.	Charlotte Coliseum
1984	March 22	East Semifinal	Indiana (1/4)	L	68-72	Atlanta, Ga.	Omni
1985	March 14	Southeast First	Middle Tennessee State (2/15)	W	76-57	South Bend, Ind.	Joyce Athletic Center
1985	March 16	Southeast Second	Notre Dame (2/7)	W	60-58	South Bend, Ind.	Joyce Athletic Center
1985	March 22	Southeast Semifinal	Auburn (2/11)	W	62-56	Birmingham, Ala.	Jefferson Coliseum
1985 1986	March 24 March 13	Southeast Final West First	Villanova (2/8) Utah (3/14)	W	44-56 84-72	Birmingham, Ala. Ogden, Utah	Jefferson Coliseum Dee Events Center
1986	March 15	West First West Second	Alabama-Birmingham (3/6)	W	77-59	Ogden, Utah	Dee Events Center Dee Events Center
1986	March 20	West Semifinal	Louisville (3/2)	Ë	79-94	Houston, Texas	Summit
1987	March 12	East First	Penn (1/16)	W	113-82	Charlotte, N.C.	Charlotte Coliseum
1987	March 14	East Second	Michigan (1/9)	W	109-97	Charlotte, N.C.	Charlotte Coliseum
1987	March 19	East Semifinal	Notre Dame (1/5)	W	74-68	East Rutherford, N.J.	Meadowlands
1987	March 21	East Final	Syracuse (1/2)	L	75-79	East Rutherford, N.J.	Meadowlands
1988	March 17	West First	North Texas State (2/15)	W	83-65	Salt Lake City, Utah	Huntsman Center
1988	March 19	West Second	Loyola Marymount (2/10)	W	123-97	Salt Lake City, Utah	Huntsman Center
1988	March 25	West Semifinal	Michigan (2/3)	W	78-69	Seattle, Wash.	Kingdome
1988 1989	March 27 March 17	West Final	Arizona (2/1)	W	52-70 93-79	Seattle, Wash. Atlanta, Ga.	Kingdome
1989	March 19	Southeast First Southeast Second	Southern (2/15) UCLA (2/7)	W	93-79 88-81	Atlanta, Ga.	Omni Omni
1989	March 23	Southeast Semifinal	Michigan (2/3)	I	87-92	Lexington, Ky.	Rupp Arena
1990	March 15	Midwest First	SW Missouri State (8/9)	W	83-70	Austin, Texas	Erwin Center
1990	March 17	Midwest Second	Oklahoma (8/1)	W	79-77	Austin, Texas	Erwin Center
1990	March 22	Midwest Semifinal	Arkansas (8/4)	L	73-96	Dallas, Texas	Reunion Arena
1991	March 15	East First	Northeastern (1/16)	W	101-66	Syracuse, N.Y.	Carrier Dome
1991	March 17	East Second	Villanova (1/9)	W	84-69	Syracuse, N.Y.	Carrier Dome
1991	March 22	East Semifinal	Eastern Michigan (1/12)	W	93-67	East Rutherford, N.J.	Meadowlands
1991	March 24	East Final	Temple (1/10)	W	75-72	East Rutherford, N.J.	Meadowlands
1991	March 30	FF- National Semifinal	Kansas (1/3)	L	73-79	Indianapolis, Ind.	Hoosier Dome
1992 1992	March 19 March 21	Southeast First Southeast Second	Miami (Ohio) (4/13) Alabama (4/5)	W W	68-63 64-55	Cincinnati, Ohio Cincinnati, Ohio	Riverfront Coliseum Riverfront Coliseum
				٧v		Lexington, Ky.	Rupp Arena
1997		Southeast Semitinal		- 1			
1992 1993	March 18	Southeast Semifinal Fast First	Ohio State (4/1) East Carolina (1/16)	W	73-80 85-65		
1992 1993 1993	March 18 March 20	East First East Second	East Carolina (1/16) Rhode Island (1/8)	W W	85-65 112-67	Winston-Salem, N.C.	Joel Coliseum Joel Coliseum
1993	March 18	East First	East Carolina (1/16)		85-65		Joel Coliseum
1993 1993 1993 1993	March 18 March 20	East First East Second East Semifinal East Final	East Carolina (1/16) Rhode Island (1/8)	W	85-65 112-67 80-74 75-68	Winston-Salem, N.C. Winston-Salem, N.C. East Rutherford, N.J. East Rutherford, N.J.	Joel Coliseum Joel Coliseum
1993 1993 1993 1993 1993	March 18 March 20 March 26 March 28 April 3	East First East Second East Semifinal East Final FF- National Semifinal	East Carolina (1/16) Rhode Island (1/8) Arkansas (1/4) Cincinnati (1/2) Kansas (1/2)	W W W (OT) W	85-65 112-67 80-74 75-68 78-68	Winston-Salem, N.C. Winston-Salem, N.C. East Rutherford, N.J. East Rutherford, N.J. New Orleans, La.	Joel Coliseum Joel Coliseum Meadowlands Meadowlands Superdome
1993 1993 1993 1993 1993 1993	March 18 March 20 March 26 March 28 April 3 April 5	East First East Second East Semifinal East Final FF- National Semifinal FF- National Championship	East Carolina (1/16) Rhode Island (1/8) Arkansas (1/4) Cincinnati (1/2) Kansas (1/2) Michigan (1/1)	W W W (OT) W	85-65 112-67 80-74 75-68 78-68 77-71	Winston-Salem, N.C. Winston-Salem, N.C. East Rutherford, N.J. East Rutherford, N.J. New Orleans, La. New Orleans, La.	Joel Coliseum Joel Coliseum Meadowlands Meadowlands Superdome Superdome
1993 1993 1993 1993 1993 1994	March 18 March 20 March 26 March 28 April 3 April 5 March 18	East First East Second East Semifinal East Final FF- National Semifinal FF- National Championship East First	East Carolina (1/16) Rhode Island (1/8) Arkansas (1/4) Cincinnati (1/2) Kansas (1/2) Michigan (1/1) Liberty (1/16)	W W W (OT) W W	85-65 112-67 80-74 75-68 78-68 77-71	Winston-Salem, N.C. Winston-Salem, N.C. East Rutherford, N.J. East Rutherford, N.J. New Orleans, La. New Orleans, La. Landover, Md.	Joel Coliseum Joel Coliseum Meadowlands Meadowlands Superdome US Air Arena
1993 1993 1993 1993 1993 1994 1994	March 18 March 20 March 26 March 28 April 3 April 5 March 18 March 20	East First East Second East Semifinal East Final FF- National Semifinal FF- National Championship East First East Second	East Carolina (1/16) Rhode Island (1/8) Arkansas (1/4) Cincinnati (1/2) Kansas (1/2) Michigan (1/1) Liberty (1/16) Boston College (1/9)	W W W (OT) W W L	85-65 112-67 80-74 75-68 78-68 77-71 71-51 72-75	Winston-Salem, N.C. Winston-Salem, N.C. East Rutherford, N.J. East Rutherford, N.J. New Orleans, La. New Orleans, La. Landover, Md. Landover, Md.	Joel Coliseum Joel Coliseum Meadowlands Meadowlands Superdome US Air Arena US Air Arena
1993 1993 1993 1993 1993 1994 1994 1995	March 18 March 20 March 26 March 28 April 3 April 5 March 18 March 20 March 17	East First East Second East Semifinal East Final FF- National Semifinal FF- National Championship East First East Second Southeast First	East Carolina (1/16) Rhode Island (1/8) Arkansas (1/4) Cincinnati (1/2) Kansas (1/2) Michigan (1/1) Liberty (1/16) Boston College (1/9) Murray State (2/15)	W W W (0T) W W W L	85-65 112-67 80-74 75-68 78-68 77-71 71-51 72-75 80-70	Winston-Salem, N.C. Winston-Salem, N.C. East Rutherford, N.J. East Rutherford, N.J. New Orleans, La. New Orleans, La. Landover, Md. Landover, Md. Tallahassee, Fla.	Joel Coliseum Joel Coliseum Meadowlands Meadowlands Superdome US Air Arena US Air Arena Leon County CC
1993 1993 1993 1993 1993 1994 1994 1995 1995	March 18 March 20 March 26 March 28 April 3 April 5 March 18 March 20	East First East Second East Semifinal East Final FF- National Semifinal FF- National Championship East First East Second Southeast First Southeast Second	East Carolina (1/16) Rhode Island (1/8) Arkansas (1/4) Cincinnati (1/2) Kansas (1/2) Michigan (1/1) Liberty (1/16) Boston College (1/9) Murray State (2/15) lowa State (2/7)	W W W (OT) W W L	85-65 112-67 80-74 75-68 78-68 77-71 71-51 72-75 80-70 73-51	Winston-Salem, N.C. Winston-Salem, N.C. East Rutherford, N.J. East Rutherford, N.J. New Orleans, La. New Orleans, La. Landover, Md. Landover, Md. Tallahassee, Fla. Tallahassee, Fla.	Joel Coliseum Joel Coliseum Meadowlands Meadowlands Superdome Superdome US Air Arena US Air Arena Leon County CC Leon County CC
1993 1993 1993 1993 1993 1994 1994 1995	March 18 March 20 March 26 March 28 April 3 April 5 March 18 March 20 March 17 March 19	East First East Second East Semifinal East Final FF- National Semifinal FF- National Championship East First East Second Southeast First	East Carolina (1/16) Rhode Island (1/8) Arkansas (1/4) Cincinnati (1/2) Kansas (1/2) Michigan (1/1) Liberty (1/16) Boston College (1/9) Murray State (2/15)	W W W (0T) W W U L W	85-65 112-67 80-74 75-68 78-68 77-71 71-51 72-75 80-70	Winston-Salem, N.C. Winston-Salem, N.C. East Rutherford, N.J. East Rutherford, N.J. New Orleans, La. New Orleans, La. Landover, Md. Landover, Md. Tallahassee, Fla.	Joel Coliseum Joel Coliseum Meadowlands Meadowlands Superdome US Air Arena US Air Arena Leon County CC
1993 1993 1993 1993 1993 1994 1994 1995 1995 1995 1995	March 18 March 20 March 26 March 28 April 3 April 5 March 18 March 20 March 17 March 19 March 23 March 25 April 1	East First East Second East Semifinal East Final FF- National Semifinal FF- National Championship East First East Second Southeast First Southeast Second Southeast Second	East Carolina (1/16) Rhode Island (1/8) Arkansas (1/4) Cincinnati (1/2) Kansas (1/2) Michigan (1/1) Liberty (1/16) Boston College (1/9) Murray State (2/15) Iowa State (2/7) Georgetown (2/6) Kentucky (2/1) Arkansas (2/2)	W W W (0T) W W U L W W	85-65 112-67 80-74 75-68 78-68 77-71 71-51 72-75 80-70 73-51 74-64 74-61 68-75	Winston-Salem, N.C. Winston-Salem, N.C. East Rutherford, N.J. East Rutherford, N.J. New Orleans, La. New Orleans, La. Landover, Md. Landover, Md. Tallahassee, Fla. Tallahassee, Fla. Birmingham, Ala. Birmingham, Ala. Seattle, Wash.	Joel Coliseum Joel Coliseum Meadowlands Meadowlands Superdome US Air Arena US Air Arena Leon County CC Leon County CC Jefferson Civic Center Jefferson Civic Center Kingdome
1993 1993 1993 1993 1993 1993 1994 1994	March 18 March 20 March 26 March 28 April 3 April 5 March 18 March 20 March 17 March 19 March 23 March 25 April 1 March 15	East First East Second East Semifinal East Final FF- National Semifinal FF- National Championship East First East Second Southeast First Southeast Second Southeast Semifinal Southeast Final FF- National Semifinal East First	East Carolina (1/16) Rhode Island (1/8) Arkansas (1/4) Cincinnati (1/2) Kansas (1/2) Michigan (1/1) Liberty (1/16) Boston College (1/9) Murray State (2/15) Iowa State (2/7) Georgetown (2/6) Kentucky (2/1) Arkansas (2/2) New Orleans (6/11)	W W W (0T) W W L W W W W W W	85-65 112-67 80-74 75-68 78-68 77-71 71-51 72-75 80-70 73-51 74-64 74-61 68-75 83-62	Winston-Salem, N.C. Winston-Salem, N.C. East Rutherford, N.J. East Rutherford, N.J. New Orleans, La. New Orleans, La. Landover, Md. Landover, Md. Tallahassee, Fla. Tallahassee, Fla. Birmingham, Ala. Birmingham, Ala. Seattle, Wash. Richmond, Va.	Joel Coliseum Joel Coliseum Meadowlands Meadowlands Superdome US Air Arena US Air Arena Leon County CC Leon County CC Jefferson Civic Center Jefferson Civic Center Kingdome Richmond Coliseum
1993 1993 1993 1993 1993 1994 1994 1995 1995 1995 1995 1996 1996	March 18 March 20 March 26 March 28 April 3 April 5 March 18 March 17 March 19 March 23 March 25 April 1 March 15 March 15 March 17	East First East Second East Semifinal East Final FF- National Semifinal FF- National Championship East First East Second Southeast First Southeast Second Southeast Second Southeast Final FF- National Semifinal East First East Second	East Carolina (1/16) Rhode Island (1/8) Arkansas (1/4) Cincinnati (1/2) Kansas (1/2) Michigan (1/1) Liberty (1/16) Boston College (1/9) Murray State (2/15) Iowa State (2/7) Georgetown (2/6) Kentucky (2/1) Arkansas (2/2) New Orleans (6/11) Texas Tech (6/3)	W W (0T) W W W U L W W W W U L	85-65 112-67 80-74 75-68 78-68 77-71 71-51 72-75 80-70 73-51 74-64 74-61 68-75 83-62 73-92	Winston-Salem, N.C. Winston-Salem, N.C. East Rutherford, N.J. East Rutherford, N.J. New Orleans, La. New Orleans, La. Landover, Md. Landover, Md. Tallahassee, Fla. Tallahassee, Fla. Birmingham, Ala. Birmingham, Ala. Bertle, Wash. Richmond, Va.	Joel Coliseum Joel Coliseum Meadowlands Meadowlands Superdome US Air Arena US Air Arena Leon County CC Leon County CC Jefferson Civic Center Jefferson Civic Center Kingdome Richmond Coliseum Richmond Coliseum
1993 1993 1993 1993 1993 1994 1994 1995 1995 1995 1995 1995 1996 1996	March 18 March 20 March 26 March 28 April 3 April 5 March 18 March 20 March 17 March 19 March 23 March 25 April 1 March 15 March 17 March 17	East First East Second East Semifinal East Final FF- National Semifinal FF- National Championship East First East Second Southeast First Southeast Second Southeast Semifinal Southeast Final FF- National Semifinal East First East Second East First	East Carolina (1/16) Rhode Island (1/8) Arkansas (1/4) Cincinnati (1/2) Kansas (1/2) Michigan (1/1) Liberty (1/16) Boston College (1/9) Murray State (2/15) lowa State (2/7) Georgetown (2/6) Kentucky (2/1) Arkansas (2/2) New Orleans (6/11) Texas Tech (6/3) Fairfield (1/16)	W W (0T) W W U L W W W W L L W	85-65 112-67 80-74 75-68 78-68 77-71 71-51 72-75 80-70 73-51 74-64 74-61 68-75 83-62 73-92 82-74	Winston-Salem, N.C. Winston-Salem, N.C. East Rutherford, N.J. East Rutherford, N.J. New Orleans, La. New Orleans, La. Landover, Md. Landover, Md. Tallahassee, Fla. Tallahassee, Fla. Birmingham, Ala. Birmingham, Ala. Seattle, Wash. Richmond, Va. Richmond, Va. Winston-Salem, N.C.	Joel Coliseum Joel Coliseum Meadowlands Meadowlands Superdome US Air Arena US Air Arena Leon County CC Leon County CC Jefferson Civic Center Jefferson Civic Center Kingdome Richmond Coliseum Richmond Coliseum Joel Coliseum
1993 1993 1993 1993 1993 1994 1994 1995 1995 1995 1995 1996 1996 1997	March 18 March 20 March 26 March 28 April 3 April 5 March 18 March 17 March 19 March 23 March 25 April 1 March 15 March 17 March 15 March 17	East First East Second East Semifinal East Final FF- National Semifinal FF- National Championship East First East Second Southeast First Southeast Second Southeast Semifinal Southeast Final FF- National Semifinal East First East Second East First East Second East First East Second	East Carolina (1/16) Rhode Island (1/8) Arkansas (1/4) Cincinnati (1/2) Kansas (1/2) Michigan (1/1) Liberty (1/16) Boston College (1/9) Murray State (2/15) lowa State (2/7) Georgetown (2/6) Kentucky (2/1) Arkansas (2/2) New Orleans (6/11) Texas Tech (6/3) Fairfield (1/16) Colorado (1/9)	W W (0T) W W L L W L L W L W W W L W W W L W W W L W	85-65 112-67 80-74 75-68 78-68 77-71 71-51 72-75 80-70 73-51 74-64 74-61 68-75 83-62 73-92 82-74 73-56	Winston-Salem, N.C. Winston-Salem, N.C. East Rutherford, N.J. East Rutherford, N.J. New Orleans, La. New Orleans, La. Landover, Md. Landover, Md. Tallahassee, Fla. Tallahassee, Fla. Birmingham, Ala. Birmingham, Ala. Seattle, Wash. Richmond, Va. Richmond, Va. Winston-Salem, N.C. Winston-Salem, N.C.	Joel Coliseum Joel Coliseum Meadowlands Meadowlands Superdome US Air Arena US Air Arena Leon County CC Leon County CC Jefferson Civic Center Jefferson Civic Center Kingdome Richmond Coliseum Richmond Coliseum Joel Coliseum
1993 1993 1993 1993 1993 1994 1994 1995 1995 1995 1995 1996 1996 1997 1997	March 18 March 20 March 26 March 28 April 3 April 5 March 18 March 17 March 17 March 19 March 23 March 25 April 1 March 15 March 15 March 13 March 13 March 13 March 15 March 21	East First East Second East Semifinal East Final FF- National Semifinal FF- National Championship East First East Second Southeast First Southeast Second Southeast Semifinal Southeast Final FF- National Semifinal East First East Second East First East Second East First East Second East First East Second East First	East Carolina (1/16) Rhode Island (1/8) Arkansas (1/4) Cincinnati (1/2) Kansas (1/2) Michigan (1/1) Liberty (1/16) Boston College (1/9) Murray State (2/15) Iowa State (2/7) Georgetown (2/6) Kentucky (2/1) Arkansas (2/2) New Orleans (6/11) Texas Tech (6/3) Fairfield (1/16) Colorado (1/9) California (1/5)	W W (0T) W W W L W W W U L W	85-65 112-67 80-74 75-68 78-68 77-71 71-51 72-75 80-70 73-51 74-64 74-61 68-75 83-62 73-92 82-74 73-56 63-57	Winston-Salem, N.C. Winston-Salem, N.C. East Rutherford, N.J. East Rutherford, N.J. New Orleans, La. New Orleans, La. Landover, Md. Landover, Md. Tallahassee, Fla. Tallahassee, Fla. Birmingham, Ala. Birmingham, Ala. Seattle, Wash. Richmond, Va. Richmond, Va. Winston-Salem, N.C. Winston-Salem, N.C. Syracuse, N.Y.	Joel Coliseum Joel Coliseum Meadowlands Meadowlands Superdome US Air Arena US Air Arena Leon County CC Leon County CC Jefferson Civic Center Jefferson Civic Center Kingdome Richmond Coliseum Richmond Coliseum Joel Coliseum Carrier Dome
1993 1993 1993 1993 1993 1994 1994 1995 1995 1995 1995 1996 1996 1997 1997 1997	March 18 March 20 March 26 March 28 April 3 April 5 March 18 March 20 March 17 March 19 March 23 March 25 April 1 March 15 March 17 March 13 March 13 March 13 March 21 March 23	East First East Second East Semifinal East Final FF- National Semifinal FF- National Championship East First East Second Southeast First Southeast Second Southeast Semifinal Southeast Final FF- National Semifinal East First East Second East First East Semifinal East Final	East Carolina (1/16) Rhode Island (1/8) Arkansas (1/4) Cincinnati (1/2) Kansas (1/2) Michigan (1/1) Liberty (1/16) Boston College (1/9) Murray State (2/15) Iowa State (2/7) Georgetown (2/6) Kentucky (2/1) Arkansas (2/2) New Orleans (6/11) Texas Tech (6/3) Fairfield (1/16) Colorado (1/9) California (1/5) Louisville (1/6)	W W (0T) W W W L W W U L W U U	85-65 112-67 80-74 75-68 78-68 77-71 71-51 72-75 80-70 73-51 74-64 74-61 68-75 83-62 73-92 82-74 73-56 63-57 97-74	Winston-Salem, N.C. Winston-Salem, N.C. East Rutherford, N.J. East Rutherford, N.J. New Orleans, La. New Orleans, La. Landover, Md. Landover, Md. Tallahassee, Fla. Tallahassee, Fla. Birmingham, Ala. Birmingham, Ala. Seattle, Wash. Richmond, Va. Richmond, Va. Winston-Salem, N.C. Winston-Salem, N.C. Syracuse, N.Y. Syracuse, N.Y.	Joel Coliseum Joel Coliseum Meadowlands Meadowlands Superdome Superdome US Air Arena US Air Arena Leon County CC Leon County CC Jefferson Civic Center Jefferson Civic Center Kingdome Richmond Coliseum Richmond Coliseum Joel Coliseum Joel Coliseum Carrier Dome Carrier Dome
1993 1993 1993 1993 1993 1994 1994 1995 1995 1995 1995 1996 1996 1997 1997	March 18 March 20 March 26 March 28 April 3 April 5 March 18 March 17 March 17 March 19 March 23 March 25 April 1 March 15 March 15 March 13 March 13 March 13 March 15 March 21	East First East Second East Semifinal East Final FF- National Semifinal FF- National Championship East First East Second Southeast First Southeast Second Southeast Semifinal Southeast Final FF- National Semifinal East First East Second East First East Second East First East Second East First East Second East First	East Carolina (1/16) Rhode Island (1/8) Arkansas (1/4) Cincinnati (1/2) Kansas (1/2) Michigan (1/1) Liberty (1/16) Boston College (1/9) Murray State (2/15) Iowa State (2/7) Georgetown (2/6) Kentucky (2/1) Arkansas (2/2) New Orleans (6/11) Texas Tech (6/3) Fairfield (1/16) Colorado (1/9) California (1/5)	W W (0T) W W W L W W W U L W	85-65 112-67 80-74 75-68 78-68 77-71 71-51 72-75 80-70 73-51 74-64 74-61 68-75 83-62 73-92 82-74 73-56 63-57	Winston-Salem, N.C. Winston-Salem, N.C. East Rutherford, N.J. East Rutherford, N.J. New Orleans, La. New Orleans, La. Landover, Md. Landover, Md. Tallahassee, Fla. Tallahassee, Fla. Birmingham, Ala. Birmingham, Ala. Seattle, Wash. Richmond, Va. Richmond, Va. Winston-Salem, N.C. Winston-Salem, N.C. Syracuse, N.Y.	Joel Coliseum Joel Coliseum Meadowlands Meadowlands Superdome US Air Arena US Air Arena Leon County CC Leon County CC Jefferson Civic Center Jefferson Civic Center Kingdome Richmond Coliseum Richmond Coliseum Joel Coliseum Carrier Dome
1993 1993 1993 1993 1993 1994 1994 1995 1995 1995 1995 1995 1996 1996 1997 1997 1997	March 18 March 20 March 26 March 28 April 3 April 5 March 18 March 20 March 17 March 19 March 23 March 25 April 1 March 15 March 17 March 13 March 15 March 21 March 23 March 25 April 20 March 25 April 20 March 25 April 20 March 25 April 20 March 25 March 27 March 27 March 28 March 29	East First East Second East Semifinal East Final FF- National Semifinal FF- National Championship East First East Second Southeast First Southeast Second Southeast Semifinal Southeast Final FF- National Semifinal East First East Second East Semifinal East Final FF- National Semifinal	East Carolina (1/16) Rhode Island (1/8) Arkansas (1/4) Cincinnati (1/2) Kansas (1/2) Michigan (1/1) Liberty (1/16) Boston College (1/9) Murray State (2/15) lowa State (2/7) Georgetown (2/6) Kentucky (2/1) Arkansas (2/2) New Orleans (6/11) Texas Tech (6/3) Fairfield (1/16) Colorado (1/9) California (1/5) Louisville (1/6) Arizona (1/4)	W W (0T) W W W L W W U L W U U	85-65 112-67 80-74 75-68 78-68 77-71 71-51 72-75 80-70 73-51 74-64 74-61 68-75 83-62 73-92 82-74 73-56 63-57 97-74	Winston-Salem, N.C. Winston-Salem, N.C. East Rutherford, N.J. East Rutherford, N.J. New Orleans, La. New Orleans, La. Landover, Md. Landover, Md. Tallahassee, Fla. Tallahassee, Fla. Birmingham, Ala. Birmingham, Ala. Seattle, Wash. Richmond, Va. Richmond, Va. Winston-Salem, N.C. Winston-Salem, N.C. Syracuse, N.Y.	Joel Coliseum Joel Coliseum Meadowlands Meadowlands Superdome Superdome US Air Arena US Air Arena Leon County CC Leon County CC Jefferson Civic Center Jefferson Civic Center Kingdome Richmond Coliseum Richmond Coliseum Joel Coliseum Joel Coliseum Carrier Dome Carrier Dome
1993 1993 1993 1993 1993 1994 1994 1995 1995 1995 1995 1995 1996 1996 1997 1997 1997	March 18 March 20 March 26 March 28 April 3 April 5 March 18 March 20 March 17 March 19 March 23 March 25 April 1 March 15 March 17 March 13 March 15 March 21 March 23 March 25 April 20 March 25 April 20 March 25 April 20 March 25 April 20 March 25 March 27 March 27 March 28 March 29	East First East Second East Semifinal East Final FF- National Semifinal FF- National Championship East First East Second Southeast First Southeast Second Southeast Semifinal Southeast Final FF- National Semifinal East First East Second East First East Semifinal East Final	East Carolina (1/16) Rhode Island (1/8) Arkansas (1/4) Cincinnati (1/2) Kansas (1/2) Michigan (1/1) Liberty (1/16) Boston College (1/9) Murray State (2/15) lowa State (2/7) Georgetown (2/6) Kentucky (2/1) Arkansas (2/2) New Orleans (6/11) Texas Tech (6/3) Fairfield (1/16) Colorado (1/9) California (1/5) Louisville (1/6) Arizona (1/4)	W W (0T) W W W L W W U L W U U	85-65 112-67 80-74 75-68 78-68 77-71 71-51 72-75 80-70 73-51 74-64 74-61 68-75 83-62 73-92 82-74 73-56 63-57 97-74	Winston-Salem, N.C. Winston-Salem, N.C. East Rutherford, N.J. East Rutherford, N.J. New Orleans, La. New Orleans, La. Landover, Md. Landover, Md. Tallahassee, Fla. Tallahassee, Fla. Birmingham, Ala. Birmingham, Ala. Seattle, Wash. Richmond, Va. Richmond, Va. Winston-Salem, N.C. Winston-Salem, N.C. Syracuse, N.Y.	Joel Coliseum Joel Coliseum Meadowlands Meadowlands Superdome Superdome US Air Arena US Air Arena Leon County CC Leon County CC Jefferson Civic Center Jefferson Civic Center Kingdome Richmond Coliseum Richmond Coliseum Joel Coliseum Joel Coliseum Carrier Dome Carrier Dome
1993 1993 1993 1993 1993 1994 1994 1995 1995 1995 1995 1996 1997 1997 1997	March 18 March 20 March 26 March 28 April 3 April 5 March 18 March 20 March 17 March 19 March 23 March 25 April 1 March 15 March 17 March 15 March 17 March 12 March 23 March 25 April 1 March 25 April 20 March 20 March 20 March 21 March 21 March 23 March 29 Dach: Bill Guthri	East First East Second East Semifinal East Final FF- National Semifinal FF- National Championship East First East Second Southeast First Southeast Second Southeast Semifinal Southeast First East Second East Semifinal East Final FF- National Semifinal	East Carolina (1/16) Rhode Island (1/8) Arkansas (1/4) Cincinnati (1/2) Kansas (1/2) Michigan (1/1) Liberty (1/16) Boston College (1/9) Murray State (2/15) Iowa State (2/7) Georgetown (2/6) Kentucky (2/1) Arkansas (2/2) New Orleans (6/11) Texas Tech (6/3) Fairfield (1/16) Colorado (1/9) California (1/5) Louisville (1/6) Arizona (1/4)	W W (0T) W W U L W W U L W W U L	85-65 112-67 80-74 75-68 78-68 77-71 71-51 72-75 80-70 73-51 74-64 74-61 68-75 83-62 73-92 82-74 73-56 63-57 97-74 58-66	Winston-Salem, N.C. Winston-Salem, N.C. East Rutherford, N.J. East Rutherford, N.J. New Orleans, La. New Orleans, La. Landover, Md. Landover, Md. Tallahassee, Fla. Tallahassee, Fla. Birmingham, Ala. Birmingham, Ala. Seattle, Wash. Richmond, Va. Richmond, Va. Winston-Salem, N.C. Winston-Salem, N.C. Syracuse, N.Y. Syracuse, N.Y. Indianapolis, Ind.	Joel Coliseum Joel Coliseum Meadowlands Meadowlands Superdome US Air Arena US Air Arena Leon County CC Leon County CC Jefferson Civic Center Jefferson Civic Center Kingdome Richmond Coliseum Richmond Coliseum Joel Coliseum Joel Coliseum Carrier Dome Carrier Dome RCA Dome
1993 1993 1993 1993 1993 1994 1995 1995 1995 1995 1996 1997 1997 1997 1997 1997 1997	March 18 March 20 March 26 March 28 April 3 April 5 March 18 March 17 March 17 March 19 March 23 March 25 April 1 March 15 March 15 March 17 March 13 March 21 March 23 March 25 April 1 March 15 March 20 March 15 March 16 March 17 March 18 March 19	East First East Second East Semifinal East Final FF- National Semifinal FF- National Championship East First East Second Southeast First Southeast Second Southeast Semifinal Southeast Final FF- National Semifinal East First East Second East First East First East First	East Carolina (1/16) Rhode Island (1/8) Arkansas (1/4) Cincinnati (1/2) Kansas (1/2) Michigan (1/1) Liberty (1/16) Boston College (1/9) Murray State (2/15) Iowa State (2/7) Georgetown (2/6) Kentucky (2/1) Arkansas (2/2) New Orleans (6/11) Texas Tech (6/3) Fairfield (1/16) Colorado (1/9) California (1/5) Louisville (1/6) Arizona (1/4) 2- 8-3) Navy (1/16)	W W (0T) W W U L W W U L W W W U L W W W W U L W W W W	85-65 112-67 80-74 75-68 78-68 77-71 71-51 72-75 80-70 73-51 74-64 74-61 68-75 83-62 73-92 82-74 73-56 63-57 97-74 58-66	Winston-Salem, N.C. Winston-Salem, N.C. East Rutherford, N.J. East Rutherford, N.J. New Orleans, La. New Orleans, La. Landover, Md. Landover, Md. Tallahassee, Fla. Tallahassee, Fla. Birmingham, Ala. Birmingham, Ala. Seattle, Wash. Richmond, Va. Richmond, Va. Winston-Salem, N.C. Winston-Salem, N.C. Syracuse, N.Y. Syracuse, N.Y. Indianapolis, Ind.	Joel Coliseum Joel Coliseum Meadowlands Meadowlands Superdome US Air Arena US Air Arena Leon County CC Leon County CC Jefferson Civic Center Jefferson Civic Center Kingdome Richmond Coliseum Richmond Coliseum Joel Coliseum Carrier Dome Carrier Dome RCA Dome
1993 1993 1993 1993 1993 1994 1994 1995 1995 1995 1995 1996 1997 1997 1997 1997 1997 1997 1997	March 18 March 20 March 26 March 28 April 3 April 5 March 18 March 20 March 17 March 19 March 23 March 25 April 1 March 15 March 17 March 17 March 18 March 19 March 19 March 19 March 19 March 19 March 19 March 21 March 29 Dach: Bill Guthri March 19 March 19 March 19 March 21	East First East Second East Semifinal East Final FF- National Semifinal FF- National Championship East First East Second Southeast First Southeast Second Southeast Semifinal Southeast Final FF- National Semifinal East First East Second East Final FF- National Semifinal East First East Second East First	East Carolina (1/16) Rhode Island (1/8) Arkansas (1/4) Cincinnati (1/2) Kansas (1/2) Michigan (1/1) Liberty (1/16) Boston College (1/9) Murray State (2/15) Iowa State (2/7) Georgetown (2/6) Kentucky (2/1) Arkansas (2/2) New Orleans (6/11) Texas Tech (6/3) Fairfield (1/16) Colorado (1/9) California (1/5) Louisville (1/6) Arizona (1/4) C-8-3) Navy (1/16) UNC Charlotte (1/8) Michigan State (1/4) Connecticut (1/2)	W W (0T) W W U U U W W W W W U U W U W U W W U W	85-65 112-67 80-74 75-68 78-68 77-71 71-51 72-75 80-70 73-51 74-64 74-61 68-75 83-62 73-92 82-74 73-56 63-57 97-74 58-66	Winston-Salem, N.C. Winston-Salem, N.C. East Rutherford, N.J. East Rutherford, N.J. New Orleans, La. New Orleans, La. Landover, Md. Landover, Md. Tallahassee, Fla. Tallahassee, Fla. Birmingham, Ala. Birmingham, Ala. Birmingham, Ala. Richmond, Va. Richmond, Va. Winston-Salem, N.C. Winston-Salem, N.C. Syracuse, N.Y. Syracuse, N.Y. Indianapolis, Ind. Hartford, Conn. Hartford, Conn. Greensboro, N.C. Greensboro, N.C.	Joel Coliseum Joel Coliseum Meadowlands Meadowlands Superdome Superdome US Air Arena Leon County CC Leon County CC Jefferson Civic Center Jefferson Civic Center Kingdome Richmond Coliseum Richmond Coliseum Joel Coliseum Carrier Dome Carrier Dome RCA Dome Hartford Civic Center Hartford Civic Center Greensboro Coliseum Greensboro Coliseum
1993 1993 1993 1993 1993 1994 1994 1995 1995 1995 1995 1996 1997 1997 1997 1997 1997 1998 1998 1998	March 18 March 20 March 26 March 28 April 3 April 5 March 18 March 20 March 17 March 19 March 23 March 25 April 1 March 15 March 17 March 15 March 17 March 12 March 21 March 23 March 21 March 21 March 21 March 12 March 12 March 12 March 14 March 14 March 19 March 21 March 21 March 21 March 12 March 14 March 19 March 21 March 21 March 28	East First East Second East Semifinal East Final FF- National Semifinal FF- National Championship East First East Second Southeast First Southeast Second Southeast Semifinal Southeast Final FF- National Semifinal East First East Second East Final FF- National Semifinal East Final FF- National Semifinal East First East Second East First	East Carolina (1/16) Rhode Island (1/8) Arkansas (1/4) Cincinnati (1/2) Kansas (1/2) Michigan (1/1) Liberty (1/16) Boston College (1/9) Murray State (2/15) Iowa State (2/7) Georgetown (2/6) Kentucky (2/1) Arkansas (2/2) New Orleans (6/11) Texas Tech (6/3) Fairfield (1/16) Colorado (1/9) California (1/5) Louisville (1/6) Arizona (1/4) C-8-3) Navy (1/16) UNC Charlotte (1/8) Michigan State (1/4) Connecticut (1/2) Utah (1/2)	W W (OT) W W U L W W W L W W W L W W W U L W W W W	85-65 112-67 80-74 75-68 78-68 77-71 71-51 72-75 80-70 73-51 74-64 74-61 68-75 83-62 73-92 82-74 73-56 63-57 97-74 58-66	Winston-Salem, N.C. Winston-Salem, N.C. East Rutherford, N.J. East Rutherford, N.J. New Orleans, La. New Orleans, La. Landover, Md. Landover, Md. Tallahassee, Fla. Tallahassee, Fla. Birmingham, Ala. Birmingham, Ala. Birmingham, Ala. Seattle, Wash. Richmond, Va. Richmond, Va. Winston-Salem, N.C. Winston-Salem, N.C. Syracuse, N.Y. Syracuse, N.Y. Indianapolis, Ind. Hartford, Conn. Hartford, Conn. Greensboro, N.C. Greensboro, N.C. San Antonio, Texas	Joel Coliseum Joel Coliseum Meadowlands Meadowlands Superdome Superdome US Air Arena Leon County CC Leon County CC Jefferson Civic Center Jefferson Civic Center Kingdome Richmond Coliseum Richmond Coliseum Joel Coliseum Carrier Dome Carrier Dome RCA Dome Hartford Civic Center Hartford Civic Center Hartford Civic Center Greensboro Coliseum Greensboro Coliseum Alamodome
1993 1993 1993 1993 1993 1994 1994 1995 1995 1995 1995 1996 1997 1997 1997 1997 1997 1998 1998 1998	March 18 March 20 March 26 March 28 April 3 April 5 March 17 March 19 March 23 March 25 April 1 March 15 March 17 March 16 March 17 March 17 March 18 March 19 March 19 March 19 March 19 March 19 March 21 March 21 March 29 Dach: Bill Guthri March 19 March 19 March 19 March 28 March 28 March 11	East First East Second East Semifinal East Final FF- National Semifinal FF- National Championship East First East Second Southeast First Southeast Second Southeast Semifinal Southeast Final FF- National Semifinal East First East Second East First East Second East First East Second East First East Second East First East Semifinal East Final FF- National Semifinal East Final FF- National Semifinal East Final FF- National Semifinal East First East Second East Semifinal East First East Second East Semifinal East Final FF- National Semifinal West First	East Carolina (1/16) Rhode Island (1/8) Arkansas (1/4) Cincinnati (1/2) Kansas (1/2) Michigan (1/1) Liberty (1/16) Boston College (1/9) Murray State (2/15) Iowa State (2/7) Georgetown (2/6) Kentucky (2/1) Arkansas (2/2) New Orleans (6/11) Texas Tech (6/3) Fairfield (1/16) Colorado (1/9) California (1/5) Louisville (1/6) Arizona (1/4) C-8-3) Navy (1/16) UNC Charlotte (1/8) Michigan State (1/4) Connecticut (1/2) Utah (1/2) Weber State (3/14)	W W (0T) W W U L W W W U L W W W U L W W W W U U W W W W U L W W W (OT)	85-65 112-67 80-74 75-68 78-68 78-68 77-71 71-51 72-75 80-70 73-51 74-64 74-61 68-75 83-62 73-92 82-74 73-56 63-57 97-74 58-66	Winston-Salem, N.C. Winston-Salem, N.C. East Rutherford, N.J. East Rutherford, N.J. New Orleans, La. New Orleans, La. Landover, Md. Landover, Md. Tallahassee, Fla. Birmingham, Ala. Birmingham, Ala. Birmingham, Ala. Richmond, Va. Richmond, Va. Winston-Salem, N.C. Winston-Salem, N.C. Syracuse, N.Y. Indianapolis, Ind. Hartford, Conn. Hartford, Conn. Greensboro, N.C. San Antonio, Texas Seattle, Wash.	Joel Coliseum Joel Coliseum Meadowlands Meadowlands Superdome Superdome US Air Arena US Air Arena Leon County CC Leon County CC Jefferson Civic Center Jefferson Civic Center Kingdome Richmond Coliseum Richmond Coliseum Joel Coliseum Joel Coliseum Carrier Dome Carrier Dome RCA Dome Hartford Civic Center Hartford Civic Center Greensboro Coliseum Greensboro Coliseum Alamodome Key Arena
1993 1993 1993 1993 1993 1994 1995 1995 1995 1995 1995 1996 1997 1997 1997 1997 1997 1997 1998 1998	March 18 March 20 March 26 March 28 April 3 April 5 March 18 March 20 March 17 March 19 March 23 March 25 April 1 March 15 March 17 March 15 March 15 March 21 March 23 March 29 Dach: Bill Guthri March 14 March 19 March 19 March 21 March 11 March 11 March 12 March 12 March 14 March 19 March 19 March 21 March 21 March 11 March 11 March 11 March 11 March 11 March 11	East First East Second East Semifinal East Final FF- National Semifinal FF- National Championship East First East Second Southeast First Southeast Second Southeast Second Southeast Semifinal Southeast Final FF- National Semifinal East First East Second East Final FF- National Semifinal idge (NCAA Tournament Record at UNC East First East Second East First South First	East Carolina (1/16) Rhode Island (1/8) Arkansas (1/4) Cincinnati (1/2) Kansas (1/2) Michigan (1/1) Liberty (1/16) Boston College (1/9) Murray State (2/15) Iowa State (2/15) Iowa State (2/7) Georgetown (2/6) Kentucky (2/1) Arkansas (2/2) New Orleans (6/11) Texas Tech (6/3) Fairfield (1/16) Colorado (1/9) California (1/5) Louisville (1/6) Arizona (1/4) C-8-3) Navy (1/16) UNC Charlotte (1/8) Michigan State (1/4) Connecticut (1/2) Utah (1/2) Weber State (3/14) Missouri (8/9)	W W (0T) W W U L W W W W U L W W W U W W W U U W W W U U W W W W U U W W W W U U W W W W U U W W W W U U W W W W U U W W W W U U W W W W W U U W W W W W U U W W W W W U U W W W W W U U W W W W W U U W W W W W U U W W W W W U U W W W W W W U U W W W W W U U W W W W W W U U U W W W W W W W U U U W W W W W W U U U W W W W W W U U U U W W W W W W U U U U W W W W W W W U U U U U W W W W W W W W U U U U U U W W W W W W U	85-65 112-67 80-74 75-68 78-68 77-71 71-51 72-75 80-70 73-51 74-64 74-61 68-75 83-62 73-92 82-74 73-56 63-57 97-74 58-66 88-52 93-83 73-58 75-64 59-66 74-76 84-70	Winston-Salem, N.C. Winston-Salem, N.C. East Rutherford, N.J. East Rutherford, N.J. New Orleans, La. New Orleans, La. Landover, Md. Landover, Md. Tallahassee, Fla. Birmingham, Ala. Birmingham, Ala. Bertle, Wash. Richmond, Va. Richmond, Va. Winston-Salem, N.C. Winston-Salem, N.C. Syracuse, N.Y. Syracuse, N.Y. Indianapolis, Ind. Hartford, Conn. Hartford, Conn. Greensboro, N.C. Greensboro, N.C. San Antonio, Texas Seattle, Wash. Birmingham, Ala.	Joel Coliseum Joel Coliseum Meadowlands Meadowlands Superdome US Air Arena US Air Arena Leon County CC Leon County CC Jefferson Civic Center Jefferson Civic Center Jefferson Civic Center Jefferson Civic Center Kingdome Richmond Coliseum Richmond Coliseum Carrier Dome Carrier Dome RCA Dome Hartford Civic Center Hartford Civic Center Greensboro Coliseum Greensboro Coliseum Alamodome Key Arena Jefferson Civic Center
1993 1993 1993 1993 1993 1994 1995 1995 1995 1995 1995 1996 1997 1997 1997 1997 1997 1997 1997	March 18 March 20 March 26 March 28 April 3 April 5 March 18 March 20 March 17 March 19 March 23 March 25 April 1 March 15 March 15 March 15 March 21 March 23 March 29 Dach: Bill Guthri March 19	East First East Second East Semifinal East Semifinal FF- National Semifinal FF- National Championship East First East Second Southeast First Southeast Second Southeast Semifinal Southeast Final FF- National Semifinal East First East Second East Semifinal FF- National Semifinal idge (NCAA Tournament Record at UNC East First East Second East First East Second East First South Semifinal West First South First South Second	East Carolina (1/16) Rhode Island (1/8) Arkansas (1/4) Cincinnati (1/2) Kansas (1/2) Michigan (1/1) Liberty (1/16) Boston College (1/9) Murray State (2/15) Iowa State (2/7) Georgetown (2/6) Kentucky (2/1) Arkansas (2/2) New Orleans (6/11) Texas Tech (6/3) Fairfield (1/16) Colorado (1/9) California (1/5) Louisville (1/6) Arizona (1/4) C-8-3) Navy (1/16) UNC Charlotte (1/8) Michigan State (1/4) Connecticut (1/2) Utah (1/2) Weber State (3/14) Missouri (8/9) Stanford (8/1)	W W W (OT) W W U L W W W U L W W W U L W W W U L U W W W U L U W W W U L U W W W U L U W W W W	85-65 112-67 80-74 75-68 78-68 77-71 71-51 72-75 80-70 73-51 74-64 74-61 68-75 83-62 73-92 82-74 73-56 63-57 97-74 58-66 88-52 93-83 73-58 75-64 59-66 74-76 84-70 60-53	Winston-Salem, N.C. Winston-Salem, N.C. East Rutherford, N.J. East Rutherford, N.J. New Orleans, La. New Orleans, La. Landover, Md. Landover, Md. Landover, Md. Tallahassee, Fla. Birmingham, Ala. Birmingham, Ala. Birmingham, Ala. Beattle, Wash. Richmond, Va. Winston-Salem, N.C. Winston-Salem, N.C. Syracuse, N.Y. Syracuse, N.Y. Indianapolis, Ind. Hartford, Conn. Hartford, Conn. Greensboro, N.C. San Antonio, Texas Seattle, Wash. Birmingham, Ala. Birmingham, Ala. Birmingham, Ala.	Joel Coliseum Joel Coliseum Meadowlands Meadowlands Superdome Superdome US Air Arena US Air Arena Leon County CC Leon County CC Jefferson Civic Center Jefferson Civic Center Kingdome Richmond Coliseum Richmond Coliseum Joel Coliseum Carrier Dome Carrier Dome RCA Dome Hartford Civic Center Hartford Civic Center Greensboro Coliseum Greensboro Coliseum Alamodome Key Arena Jefferson Civic Center Jefferson Civic Center
1993 1993 1993 1993 1993 1994 1994 1995 1995 1995 1995 1996 1997 1997 1997 1997 1997 1997 1998 1998	March 18 March 20 March 26 March 28 April 3 April 5 March 18 March 20 March 17 March 19 March 23 March 25 April 1 March 15 March 17 March 15 March 15 March 21 March 22 March 29 Dach: Bill Guthri March 19 March 19 March 19 March 21 March 19 March 19 March 21 March 19 March 21 March 21 March 19 March 21 March 21 March 19 March 21 March 19 March 19 March 19 March 19 March 19 March 19 March 24	East First East Second East Semifinal East Final FF- National Semifinal FF- National Championship East First East Second Southeast First Southeast Second Southeast Semifinal Southeast Final FF- National Semifinal East First East Second East Final FF- National Semifinal East Final FF- National Semifinal East First East Second East Second East Second East Second East Semifinal East Final FF- National Semifinal East Final FS- National Semifinal East Final FS- National Semifinal East Final FS- National Semifinal West First South First South Second South Second	East Carolina (1/16) Rhode Island (1/8) Arkansas (1/4) Cincinnati (1/2) Kansas (1/2) Michigan (1/1) Liberty (1/16) Boston College (1/9) Murray State (2/15) Iowa State (2/7) Georgetown (2/6) Kentucky (2/1) Arkansas (2/2) New Orleans (6/11) Texas Tech (6/3) Fairfield (1/16) Colorado (1/9) California (1/5) Louisville (1/6) Arizona (1/4) 2- 8-3) Navy (1/16) UNC Charlotte (1/8) Michigan State (1/4) Connecticut (1/2) Utah (1/2) Weber State (3/14) Missouri (8/9) Stanford (8/1) Tennessee (8/4)	W W (OT) W W L L W W (OT) W W L L L W W W L L L W W W L L L W W W W L L L W	85-65 112-67 80-74 75-68 78-68 77-71 71-51 72-75 80-70 73-51 74-64 74-61 68-75 83-62 73-92 82-74 73-56 63-57 97-74 58-66 88-52 93-83 73-58 75-64 59-66 74-76 84-70 60-53 74-69	Winston-Salem, N.C. Winston-Salem, N.C. East Rutherford, N.J. East Rutherford, N.J. New Orleans, La. New Orleans, La. Landover, Md. Landover, Md. Tallahassee, Fla. Tallahassee, Fla. Birmingham, Ala. Birmingham, Ala. Birmingham, Ala. Seattle, Wash. Richmond, Va. Winston-Salem, N.C. Winston-Salem, N.C. Syracuse, N.Y. Syracuse, N.Y. Indianapolis, Ind. Hartford, Conn. Greensboro, N.C. Greensboro, N.C. San Antonio, Texas Seattle, Wash. Birmingham, Ala. Birmingham, Ala. Birmingham, Ala. Austin, Texas	Joel Coliseum Joel Coliseum Meadowlands Meadowlands Superdome Superdome US Air Arena Leon County CC Leon County CC Jefferson Civic Center Jefferson Civic Center Kingdome Richmond Coliseum Richmond Coliseum Joel Coliseum Carrier Dome Carrier Dome Carrier Dome RCA Dome Hartford Civic Center Hartford Civic Center Greensboro Coliseum Greensboro Coliseum Alamodome Key Arena Jefferson Civic Center Letter Lett
1993 1993 1993 1993 1993 1994 1994 1995 1995 1995 1995 1996 1997 1997 1997 1997 1997 1998 1998 1998	March 18 March 20 March 26 March 28 April 3 April 5 March 18 March 20 March 17 March 19 March 23 March 25 April 1 March 15 March 17 March 15 March 17 March 12 March 21 March 29 Dach: Bill Guthri March 19 March 19 March 19 March 21 March 21 March 19 March 19 March 21 March 21 March 21 March 19 March 24 March 26	East First East Second East Semifinal East Final FF- National Semifinal FF- National Championship East First East Second Southeast First Southeast Second Southeast Semifinal Southeast Final FF- National Semifinal East First East Second East Final FF- National Semifinal East Final FF- National Semifinal East First East Second East First South Semifinal East First South First South First South Second South Second South Semifinal South First	East Carolina (1/16) Rhode Island (1/8) Arkansas (1/4) Cincinnati (1/2) Kansas (1/2) Michigan (1/1) Liberty (1/16) Boston College (1/9) Murray State (2/15) Iowa State (2/7) Georgetown (2/6) Kentucky (2/1) Arkansas (2/2) New Orleans (6/11) Texas Tech (6/3) Fairfield (1/16) Colorado (1/9) California (1/5) Louisville (1/6) Arizona (1/4) C-8-3) Navy (1/16) UNC Charlotte (1/8) Michigan State (1/4) Connecticut (1/2) Utah (1/2) Weber State (3/14) Missouri (8/9) Stanford (8/1) Tennessee (8/4) Tulsa (8/7)	W W W (OT) W W W L W W W L W W W L W W U L W W W U L W W W W	85-65 112-67 80-74 75-68 78-68 77-71 71-51 72-75 80-70 73-51 74-64 74-61 68-75 83-62 73-92 82-74 73-56 63-57 97-74 58-66 88-52 93-83 73-58 75-64 59-66 74-76 84-70 60-53 74-69 59-55	Winston-Salem, N.C. Winston-Salem, N.C. East Rutherford, N.J. East Rutherford, N.J. New Orleans, La. New Orleans, La. Landover, Md. Landover, Md. Tallahassee, Fla. Tallahassee, Fla. Birmingham, Ala. Birmingham, Ala. Seattle, Wash. Richmond, Va. Richmond, Va. Winston-Salem, N.C. Winston-Salem, N.C. Syracuse, N.Y. Syracuse, N.Y. Indianapolis, Ind. Hartford, Conn. Hartford, Conn. Greensboro, N.C. Greensboro, N.C. San Antonio, Texas Seattle, Wash. Birmingham, Ala. Birmingham, Ala. Austin, Texas Austin, Texas	Joel Coliseum Joel Coliseum Meadowlands Meadowlands Superdome US Air Arena US Air Arena Leon County CC Leon County CC Jefferson Civic Center Jefferson Civic Center Kingdome Richmond Coliseum Richmond Coliseum Joel Coliseum Carrier Dome Carrier Dome RCA Dome Hartford Civic Center Hartford Civic Center Greensboro Coliseum Greensboro Coliseum Alamodome Key Arena Jefferson Civic Center Lerwin Center Erwin Center Erwin Center
1993 1993 1993 1993 1993 1994 1994 1995 1995 1995 1995 1996 1997 1997 1997 1997 1997 1997 1998 1998	March 18 March 20 March 26 March 28 April 3 April 5 March 18 March 20 March 17 March 19 March 23 March 25 April 1 March 15 March 17 March 15 March 15 March 21 March 22 March 29 Dach: Bill Guthri March 19 March 19 March 19 March 21 March 19 March 19 March 21 March 19 March 21 March 21 March 19 March 21 March 21 March 19 March 21 March 19 March 19 March 19 March 19 March 19 March 19 March 24	East First East Second East Semifinal East Final FF- National Semifinal FF- National Championship East First East Second Southeast First Southeast Second Southeast Semifinal Southeast Final FF- National Semifinal East First East Second East Final FF- National Semifinal East Final FF- National Semifinal East First East Second East Second East Second East Second East Semifinal East Final FF- National Semifinal East Final FS- National Semifinal East Final FS- National Semifinal East Final FS- National Semifinal West First South First South Second South Second	East Carolina (1/16) Rhode Island (1/8) Arkansas (1/4) Cincinnati (1/2) Kansas (1/2) Michigan (1/1) Liberty (1/16) Boston College (1/9) Murray State (2/15) Iowa State (2/7) Georgetown (2/6) Kentucky (2/1) Arkansas (2/2) New Orleans (6/11) Texas Tech (6/3) Fairfield (1/16) Colorado (1/9) California (1/5) Louisville (1/6) Arizona (1/4) 2- 8-3) Navy (1/16) UNC Charlotte (1/8) Michigan State (1/4) Connecticut (1/2) Utah (1/2) Weber State (3/14) Missouri (8/9) Stanford (8/1) Tennessee (8/4)	W W (OT) W W L L W W (OT) W W L L L W W W L L L W W W L L L W W W W L L L W	85-65 112-67 80-74 75-68 78-68 77-71 71-51 72-75 80-70 73-51 74-64 74-61 68-75 83-62 73-92 82-74 73-56 63-57 97-74 58-66 88-52 93-83 73-58 75-64 59-66 74-76 84-70 60-53 74-69	Winston-Salem, N.C. Winston-Salem, N.C. East Rutherford, N.J. East Rutherford, N.J. New Orleans, La. New Orleans, La. Landover, Md. Landover, Md. Landover, Md. Tallahassee, Fla. Birmingham, Ala. Birmingham, Ala. Birmingham, Ala. Seattle, Wash. Richmond, Va. Winston-Salem, N.C. Winston-Salem, N.C. Syracuse, N.Y. Syracuse, N.Y. Indianapolis, Ind. Hartford, Conn. Hartford, Conn. Greensboro, N.C. San Antonio, Texas Seattle, Wash. Birmingham, Ala. Birmingham, Ala. Birmingham, Ala. Birmingham, Ala. Austin, Texas	Joel Coliseum Joel Coliseum Meadowlands Meadowlands Superdome Superdome US Air Arena Leon County CC Leon County CC Jefferson Civic Center Jefferson Civic Center Kingdome Richmond Coliseum Richmond Coliseum Joel Coliseum Carrier Dome Carrier Dome Carrier Dome RCA Dome Hartford Civic Center Hartford Civic Center Greensboro Coliseum Greensboro Coliseum Alamodome Key Arena Jefferson Civic Center Letter Lett
1993 1993 1993 1993 1993 1993 1994 1995 1995 1995 1995 1996 1997 1997 1997 1997 1997 1997 1998 1998	March 18 March 20 March 26 March 28 April 3 April 5 March 18 March 20 March 17 March 19 March 23 March 25 April 1 March 15 March 15 March 15 March 15 March 12 March 23 March 29 Dach: Bill Guthri March 14 March 19 March 21 March 21 March 24 March 21 March 24 March 21 March 24 March 21 March 24 March 28 March 17 March 19 March 24 March 24 March 24 March 24 April 3	East First East Second East Semifinal East Final FF- National Semifinal FF- National Championship East First East Second Southeast First Southeast Second Southeast Second Southeast Final FF- National Semifinal East First East Second East Final FF- National Semifinal idge (NCAA Tournament Record at UNC East First East Second East Semifinal East Final FF- National Semifinal West First South Second South Semifinal South First South Second South Semifinal South First South Semifinal South Final FF- National Semifinal	East Carolina (1/16) Rhode Island (1/8) Arkansas (1/4) Cincinnati (1/2) Kansas (1/2) Michigan (1/1) Liberty (1/16) Boston College (1/9) Murray State (2/15) Iowa State (2/7) Georgetown (2/6) Kentucky (2/1) Arkansas (2/2) New Orleans (6/11) Texas Tech (6/3) Fairfield (1/16) Colorado (1/9) California (1/5) Louisville (1/6) Arizona (1/4) C-8-3) Navy (1/16) UNC Charlotte (1/8) Michigan State (1/4) Connecticut (1/2) Utah (1/2) Weber State (3/14) Missouri (8/9) Stanford (8/1) Tennessee (8/4) Tulsa (8/7) Florida (8/5)	W W W (OT) W W W L W W W L W W W L W W U L W W W U L W W W W	85-65 112-67 80-74 75-68 78-68 77-71 71-51 72-75 80-70 73-51 74-64 74-61 68-75 83-62 73-92 82-74 73-56 63-57 97-74 58-66 88-52 93-83 73-58 75-64 59-66 74-76 84-70 60-53 74-69 59-55	Winston-Salem, N.C. Winston-Salem, N.C. East Rutherford, N.J. East Rutherford, N.J. New Orleans, La. New Orleans, La. Landover, Md. Landover, Md. Tallahassee, Fla. Tallahassee, Fla. Birmingham, Ala. Birmingham, Ala. Seattle, Wash. Richmond, Va. Richmond, Va. Winston-Salem, N.C. Winston-Salem, N.C. Syracuse, N.Y. Syracuse, N.Y. Indianapolis, Ind. Hartford, Conn. Hartford, Conn. Greensboro, N.C. Greensboro, N.C. San Antonio, Texas Seattle, Wash. Birmingham, Ala. Birmingham, Ala. Austin, Texas Austin, Texas	Joel Coliseum Joel Coliseum Meadowlands Meadowlands Superdome US Air Arena US Air Arena Leon County CC Leon County CC Jefferson Civic Center Jefferson Civic Center Kingdome Richmond Coliseum Richmond Coliseum Joel Coliseum Carrier Dome Carrier Dome RCA Dome Hartford Civic Center Hartford Civic Center Greensboro Coliseum Greensboro Coliseum Alamodome Key Arena Jefferson Civic Center Lerwin Center Erwin Center Erwin Center
1993 1993 1993 1993 1993 1993 1994 1995 1995 1995 1995 1996 1997 1997 1997 1997 1997 1997 1998 1998	March 18 March 20 March 26 March 28 April 3 April 5 March 18 March 20 March 17 March 19 March 23 March 25 April 1 March 15 March 15 March 15 March 15 March 12 March 23 March 29 Dach: Bill Guthri March 14 March 19 March 21 March 21 March 24 March 21 March 24 March 21 March 24 March 21 March 24 March 28 March 17 March 19 March 24 March 24 March 24 March 24 April 3	East First East Second East Semifinal East Final FF- National Semifinal FF- National Championship East First East Second Southeast First Southeast Second Southeast Semifinal Southeast Final FF- National Semifinal East First East Second East Final FF- National Semifinal East Final FF- National Semifinal East First East Second East First South Semifinal East First South First South First South Second South Second South Semifinal South First	East Carolina (1/16) Rhode Island (1/8) Arkansas (1/4) Cincinnati (1/2) Kansas (1/2) Michigan (1/1) Liberty (1/16) Boston College (1/9) Murray State (2/15) Iowa State (2/7) Georgetown (2/6) Kentucky (2/1) Arkansas (2/2) New Orleans (6/11) Texas Tech (6/3) Fairfield (1/16) Colorado (1/9) California (1/5) Louisville (1/6) Arizona (1/4) C-8-3) Navy (1/16) UNC Charlotte (1/8) Michigan State (1/4) Connecticut (1/2) Utah (1/2) Weber State (3/14) Missouri (8/9) Stanford (8/1) Tennessee (8/4) Tulsa (8/7) Florida (8/5)	W W W (OT) W W W L W W W L W W W L W W U L W W W U L W W W W	85-65 112-67 80-74 75-68 78-68 77-71 71-51 72-75 80-70 73-51 74-64 74-61 68-75 83-62 73-92 82-74 73-56 63-57 97-74 58-66 88-52 93-83 73-58 75-64 59-66 74-76 84-70 60-53 74-69 59-55	Winston-Salem, N.C. Winston-Salem, N.C. East Rutherford, N.J. East Rutherford, N.J. New Orleans, La. New Orleans, La. Landover, Md. Landover, Md. Tallahassee, Fla. Tallahassee, Fla. Birmingham, Ala. Birmingham, Ala. Seattle, Wash. Richmond, Va. Richmond, Va. Winston-Salem, N.C. Winston-Salem, N.C. Syracuse, N.Y. Syracuse, N.Y. Indianapolis, Ind. Hartford, Conn. Hartford, Conn. Greensboro, N.C. Greensboro, N.C. San Antonio, Texas Seattle, Wash. Birmingham, Ala. Birmingham, Ala. Austin, Texas Austin, Texas	Joel Coliseum Joel Coliseum Meadowlands Meadowlands Superdome US Air Arena US Air Arena Leon County CC Leon County CC Jefferson Civic Center Jefferson Civic Center Kingdome Richmond Coliseum Richmond Coliseum Joel Coliseum Carrier Dome Carrier Dome RCA Dome Hartford Civic Center Hartford Civic Center Greensboro Coliseum Greensboro Coliseum Alamodome Key Arena Jefferson Civic Center Lerwin Center Erwin Center Erwin Center
1993 1993 1993 1993 1993 1994 1995 1995 1995 1995 1995 1996 1997 1997 1997 1997 1997 1997 1997	March 18 March 20 March 26 March 28 April 3 April 5 March 18 March 20 March 17 March 19 March 23 March 25 April 1 March 15 March 15 March 15 March 15 March 21 March 14 March 19 March 19 March 19 March 19 March 19 March 21 March 28 March 17 March 19 March 24 March 19 March 26 April 3	East First East Second East Semifinal East Final FF- National Semifinal FF- National Championship East First East Second Southeast First Southeast Second Southeast Second Southeast Final FF- National Semifinal East First East Second East Semifinal East Final FF- National Semifinal West First South Second East Semifinal East First South First South First South Second South Semifinal South First South Second South Semifinal South First South Second South Semifinal South Final FF- National Semifinal	East Carolina (1/16) Rhode Island (1/8) Arkansas (1/4) Cincinnati (1/2) Kansas (1/2) Michigan (1/1) Liberty (1/16) Boston College (1/9) Murray State (2/15) Iowa State (2/7) Georgetown (2/6) Kentucky (2/1) Arkansas (2/2) New Orleans (6/11) Texas Tech (6/3) Fairfield (1/16) Colorado (1/9) California (1/5) Louisville (1/6) Arizona (1/4) C-8-3) Navy (1/16) UNC Charlotte (1/8) Michigan State (1/4) Connecticut (1/2) Utah (1/2) Weber State (3/14) Missouri (8/9) Stanford (8/1) Tennessee (8/4) Tulsa (8/7) Florida (8/5)	W W (OT) W W U L W W W L W W L W W L W W L W W L W W U L W W W U L W W W U L U W W (OT)	85-65 112-67 80-74 75-68 78-68 77-71 71-51 72-75 80-70 73-51 74-64 74-61 68-75 83-62 73-92 82-74 73-56 63-57 97-74 58-66 88-52 93-83 73-58 75-64 59-66 74-76 84-70 60-53 74-69 59-55 59-71	Winston-Salem, N.C. Winston-Salem, N.C. East Rutherford, N.J. East Rutherford, N.J. New Orleans, La. New Orleans, La. Landover, Md. Landover, Md. Landover, Md. Tallahassee, Fla. Birmingham, Ala. Birmingham, Ala. Birmingham, Ala. Richmond, Va. Winston-Salem, N.C. Winston-Salem, N.C. Syracuse, N.Y. Syracuse, N.Y. Indianapolis, Ind. Hartford, Conn. Greensboro, N.C. Greensboro, N.C. San Antonio, Texas Seattle, Wash. Birmingham, Ala. Birmingham, Ala. Birmingham, Ala. Birmingham, Ala. Austin, Texas Indianapolis, Ind.	Joel Coliseum Joel Coliseum Meadowlands Meadowlands Superdome US Air Arena US Air Arena Leon County CC Leon County CC Jefferson Civic Center Jefferson Civic Center Kingdome Richmond Coliseum Richmond Coliseum Joel Coliseum Carrier Dome Carrier Dome RCA Dome Hartford Civic Center Hartford Civic Center Greensboro Coliseum Greensboro Coliseum Jefferson Civic Center Greensboro Coliseum Alamodome Key Arena Jefferson Civic Center Jefferson Civic Center Erwin Center Erwin Center Erwin Center Erwin Center Erwin Center RCA Dome

YEAR	DATE	ROUND	OPPONENT (Seeds)	W/L	SCORE	SITE	ARENA
		ams (NCAA Tournament Record at UN					
2004	March 18	South First	Air Force (6/11)	W	63-52	Denver, Colo.	Pepsi Center
2004	March 20	South Second	Texas (6/3)	L	75-78	Denver, Colo.	Pepsi Center
2005	March 18	East First	Oakland (Mich.) (1/16)	W	96-68	Charlotte, N.C.	Charlotte Coliseum
2005	March 20	East Second	Iowa State (1/8)	W	92-65	Charlotte, N.C.	Charlotte Coliseum
2005	March 25	East Semifinal	Villanova (1/5)	W	67-66	Syracuse, N.Y.	Carrier Dome
2005	March 27	East Final	Wisconsin (1/6)	W	88-82	Syracuse, N.Y.	Carrier Dome
2005	April 2	FF- National Semifinal	Michigan State (1/5)	W	87-71	St. Louis, Mo.	Edward Jones Dome
2005	April 4	FF- National Championship	Illinois (1/1)	W	75-70	St. Louis, Mo.	Edward Jones Dome
2006	March 17	East First	Murray State (3/14)	W L	69-65	Dayton, Ohio	Univ. of Dayton Arena
2006 2007	March 19	East Second	George Mason (3/11)	W	60-65	Dayton, Ohio	Univ. of Dayton Arena
	March 15	East First	Eastern Kentucky (1/16)	W	86-65	Winston-Salem, N.C.	Joel Coliseum
2007 2007	March 17	East Second	Michigan State (1/9)		81-67 74-64	Winston-Salem, N.C.	Joel Coliseum
2007	March 23 March 25	East Semifinal	Southern California (1/5)	W L (OT)	74-64 84-96	East Rutherford, N.J.	Meadowlands
2007	March 21	East Final East First	Georgetown (1/2)	W (01)	113-74	East Rutherford, N.J.	Meadowlands RBC Center
2008	March 23	East Second	Mount St. Mary's (1/16)	W	113-74	Raleigh, N.C. Raleigh, N.C.	RBC Center
			Arkansas (1/9)	W			
2008 2008	March 27 March 29	East Semifinal East Final	Washington State (1/4)	W	68-47 83-73	Charlotte, N.C.	Bobcats Arena
2008		FF- National Semifinal	Louisville (1/3)	VV	66-84	Charlotte, N.C.	Bobcats Arena
2008	April 5 March 19	South First	Kansas (1/1) Radford (1/16)	W	101-58	San Antonio, Texas Greensboro, N.C.	Alamaodome Greensboro Coliseum
2009	March 21	South Second	LSU (1/8)	W	84-70	Greensboro, N.C.	Greensboro Coliseum
2009	March 27	South Second South Semifinal	Gonzaga (1/4)	W	98-77	Memphis, Tenn.	FedExForum
2009	March 29	South Final	Oklahoma (1/2)	W	72-60	Memphis, Tenn.	FedExForum
2009	April 4	FF- National Semifinal	Villanova (1/3)	W	83-69	Detroit, Mich.	Ford Field
2009	April 6	FF-National Championship	Michigan State (1/2)	w	89-72	Detroit, Mich.	Ford Field
2011	March 18	East First	Long Island University (2/15)	W	102-87	Charlotte, N.C.	Time Warner Cable Arena
2011	March 20	East Second	Washington (2/7)	W	86-83	Charlotte, N.C.	Time Warner Cable Arena
2011	March 25	East Semifinal	Marquette (2/11)	W	81-63	Newark, N.J.	Prudential Center
2011	March 27	East Final	Kentucky (2/4)	Ë	69-76	Newark, N.J.	Prudential Center
2012	March 16	Midwest First	Vermont (1/16)	W	77-58	Greensboro, N.C.	Greensboro Coliseum
2012	March 18	Midwest Second	Creighton (1/8)	W	87-73	Greensboro, N.C.	Greensboro Coliseum
2012	March 23	Midwest Semifinal	Ohio (1/13)	W (OT)	73-65	St. Louis, Mo.	Edward Jones Dome
2012	March 25	Midwest Final	Kansas (1/2)	L (2.7	67-80	St. Louis, Mo.	Edward Jones Dome
2013	March 22	South First	Villanova (8/9)	W	78-71	Kansas City, Mo.	Sprint Center
2013	March 24	South Second	Kansas (8/1)	L	58-70	Kansas City, Mo.	Sprint Center
2014	March 21	East First	Providence (6/11)	W	79-77	San Antonio, Texas	AT&T Center
2014	March 23	East Second	Iowa State (6/3)	L	83-85	San Antonio, Texas	AT&T Center
2015	March 19	West First	Harvard (4/13)	W	67-65	Jacksonville, Fla.	Veterans Memorial Arena
2015	March 21	West Second	Arkansas (4/5)	W	87-78	Jacksonville, Fla.	Veterans Memorial Arena
2015	March 26	West Semifinal	Wisconsin (4/1)	L	72-79	Los Angeles, Calif.	STAPLES Center
2016	March 17	East First	Florida Gulf Coast (1/16)	W	83-67	Raleigh, N.C.	PNC Arena
2016	March 19	East Second	Providence (1/9)	W	85-66	Raleigh, N.C.	PNC Arena
2016	March 25	East Semifinal	Indiana (1/5)	W	101-86	Philadelphia, Pa.	Wells Fargo Center
2016	March 27	East Final	Notre Dame (1/6)	W	88-74	Philadelphia, Pa.	Wells Fargo Center
2016	April 2	FF - National Semifinal	Syracuse (1/10)	W	83-66	Houston, Texas	NRG Stadium
2016	April 4	FF - National Championship	Villanova (1/2)	L	74-77	Houston, Texas	NRG Stadium
2017	March 17	South First	Texas Southern (1/16)	W	103-64	Greenville, S.C.	Bon Secours Wellness Arena
2017		South Second	Arkansas (1/8)	W	72-65	Greenville, S.C.	Bon Secours Wellness Arena
	March 19		Alkalisas (1/0)				
2017	March 24	South Semifinal	Butler (1/4)	W	92-80	Memphis, Tenn.	FedExForum
2017	March 24 March 26	South Semifinal South Final	Butler (1/4) Kentucky (1/2)	W	75-73	Memphis, Tenn.	FedExForum
2017 2017	March 24 March 26 April 1	South Semifinal South Final FF - National Semifinal	Butler (1/4) Kentucky (1/2) Oregon (1/3)	W W	75-73 77-76	Memphis, Tenn. Phoenix, Ariz.	FedExForum University of Phoenix Stadium
2017 2017 2017	March 24 March 26 April 1 April 3	South Semifinal South Final FF - National Semifinal FF - National Championship	Butler (1/4) Kentucky (1/2) Oregon (1/3) Gonzaga (1/2)	W W W	75-73 77-76 71-65	Memphis, Tenn. Phoenix, Ariz. Phoenix, Ariz.	FedExForum University of Phoenix Stadium University of Phoenix Stadium
2017 2017 2017 2018	March 24 March 26 April 1 April 3 March 16	South Semifinal South Final FF - National Semifinal FF - National Championship West First	Butler (1/4) Kentucky (1/2) Oregon (1/3) Gonzaga (1/2) Lipscomb (2/15)	W W W	75-73 77-76 71-65 84-66	Memphis, Tenn. Phoenix, Ariz. Phoenix, Ariz. Charlotte, N.C.	FedExForum University of Phoenix Stadium University of Phoenix Stadium Spectrum Center
2017 2017 2017 2018 2018	March 24 March 26 April 1 April 3 March 16 March 18	South Semifinal South Final FF - National Semifinal FF - National Championship West First West Second	Butler (1/4) Kentucky (1/2) Oregon (1/3) Gonzaga (1/2) Lipscomb (2/15) Texas A&M (2/7)	W W W W L	75-73 77-76 71-65 84-66 65-86	Memphis, Tenn. Phoenix, Ariz. Phoenix, Ariz. Charlotte, N.C. Charlotte, N.C.	FedExForum University of Phoenix Stadium University of Phoenix Stadium Spectrum Center Spectrum Center
2017 2017 2017 2018 2018 2019	March 24 March 26 April 1 April 3 March 16 March 18 March 22	South Semifinal South Final FF - National Semifinal FF - National Championship West First West Second Midwest First	Butler (1/4) Kentucky (1/2) Oregon (1/3) Gonzaga (1/2) Lipscomb (2/15) Texas A&M (2/7) Iona (1/16)	W W W W L	75-73 77-76 71-65 84-66 65-86 88-73	Memphis, Tenn. Phoenix, Ariz. Phoenix, Ariz. Charlotte, N.C. Charlotte, N.C. Columbus, Ohio	FedExForum University of Phoenix Stadium University of Phoenix Stadium Spectrum Center Spectrum Center Nationwide Arena
2017 2017 2017 2018 2018 2019 2019	March 24 March 26 April 1 April 3 March 16 March 18 March 22 March 24	South Semifinal South Final FF - National Semifinal FF - National Championship West First West Second Midwest First Midwest Second	Butler (1/4) Kentucky (1/2) Oregon (1/3) Gonzaga (1/2) Lipscomb (2/15) Texas A&M (2/7) Iona (1/16) Washington (1/9)	W W W W L W	75-73 77-76 71-65 84-66 65-86 88-73 81-59	Memphis, Tenn. Phoenix, Ariz. Phoenix, Ariz. Charlotte, N.C. Columbus, Ohio Columbus, Ohio	FedExForum University of Phoenix Stadium University of Phoenix Stadium Spectrum Center Spectrum Center Nationwide Arena Nationwide Arena
2017 2017 2017 2018 2018 2019	March 24 March 26 April 1 April 3 March 16 March 18 March 22	South Semifinal South Final FF - National Semifinal FF - National Championship West First West Second Midwest First	Butler (1/4) Kentucky (1/2) Oregon (1/3) Gonzaga (1/2) Lipscomb (2/15) Texas A&M (2/7) Iona (1/16)	W W W W L	75-73 77-76 71-65 84-66 65-86 88-73	Memphis, Tenn. Phoenix, Ariz. Phoenix, Ariz. Charlotte, N.C. Charlotte, N.C. Columbus, Ohio	FedExForum University of Phoenix Stadium University of Phoenix Stadium Spectrum Center Spectrum Center Nationwide Arena





ROUND OF 64 (31-2) YEAR DATE

ROUND

ROUND BY ROUND RESULTS

W/L SCORE

SITE

OPPONENT (Seeds)

ARENA

1985	March 14	Southeast First	Middle Tennessee State (2/15)		76-57	South Bend, Ind.	Joyce Athletic Center
1986	March 13	West First	Utah (3/14)		84-72	Ogden, Utah	Dee Events Center
1987	March 12	East First	Penn (1/16)		113-82	Charlotte, N.C.	Charlotte Coliseum
1988	March 17	West First	North Texas State (2/15)		83-65	Salt Lake City, Utah	Huntsman Center
1989	March 17	Southeast First	Southern (2/15)		93-79	Atlanta, Ga.	Omni
1990			SW Missouri State (8/9)		83-70		Erwin Center
	March 15	Midwest First			101-66	Austin, Texas Syracuse, N.Y.	Carrier Dome
1991 1992	March 15	East First	Northeastern (1/16)				
	March 19	Southeast First	Miami (Ohio) (4/13)		68-63	Cincinnati, Ohio	Riverfront Coliseum
1993	March 18	East First	East Carolina (1/16)		85-65	Winston-Salem, N.C.	Joel Coliseum
1994	March 18	East First	Liberty (1/16)		71-51	Landover, Md.	US Air Arena
1995	March 17	Southeast First	Murray State (2/15)		80-70	Tallahassee, Fla.	Leon County CC
1996	March 15	East First	New Orleans (6/11)		83-62	Richmond, Va.	Richmond Coliseum
1997	March 13	East First	Fairfield (1/16)	W	82-74	Winston-Salem, N.C.	Joel Coliseum
1998	March 12	East First	Navy (1/16)		88-52	Hartford, Conn.	Hartford Civic Center
1999	March 11	West First	Weber State (3/14)	L	74-76	Seattle, Wash.	Key Arena
2000	March 17	South First	Missouri (8/9)	W	84-70	Birmingham, Ala.	Jefferson Civic Center
2001	March 16	South First	Princeton (2/15)	W	70-48	New Orleans, La.	Superdome
2004	March 18	South First	Air Force (6/11)	W	63-52	Denver, Colo.	Pepsi Center
2005	March 18	East First	Oakland (Mich.) (1/16)	W	96-68	Charlotte, N.C.	Charlotte Coliseum
2006	March 17	East First	Murray State (3/14)	W	69-65	Dayton, Ohio	Univ. of Dayton Arena
2007	March 15	East First	Eastern Kentucky (1/16)		86-65	Winston-Salem, N.C.	Joel Coliseum
2008	March 21	East First	Mount St. Mary's (1/16)		113-74	Raleigh, N.C.	RBC Center
2009	March 19	South First	Radford (1/16)		101-58	Greensboro, N.C.	Greensboro Coliseum
2011	March 18	East First	Long Island University (2/15)		102-87	Charlotte, N.C.	Time Warner Cable Arena
2012	March 16	Midwest First	Vermont (1/16)		77-58	Greensboro, N.C.	Greensboro Coliseum
2013	March 22	South First	Villanova (8/9)		78-71	Kansas City, Mo.	Sprint Center
2014	March 21	East First	Providence (6/11)		79-77	San Antonio, Texas	AT&T Center
2015	March 19	West First	Harvard (4/13)		67-65	Jacksonville, Fla.	Veterans Memorial Arena
2016	March 17	East First	Florida Gulf Coast (1/16)		83-67	Raleigh, N.C.	PNC Arena
2017	March 17	South First	Texas Southern (1/16)		103-64	Greenville, S.C.	Bon Secours Wellness Arena
2018	March 16	West First	Lipscomb (2/15)		84-66	Charlotte, N.C.	Spectrum Center
2019	March 22	Midwest First	Iona (1/16)		88-73	Columbus, Ohio	Nationwide Arena
2021	March 19	Midwest First	Wisconsin (8/9)	L	62-85	West Lafayette, Ind.	Mackey Arena
ROUND	OF 32 (23-8 sin	ce field expanded to at least 64 teams in	1985)				
YEAR	DATE	ROUND	OPPONENT (Seeds)	W/L	SCORE	SITE	ARENA
1957	March 12	East First* (only 23 teams in field)	Yale	W	90-74	New York, N.Y.	Madison Square Garden
1959	March 10	East First* (23 teams)	Navy	L	63-76	New York, N.Y.	Madison Square Garden
1975	March 15		NI M ' OLI				
		East First" (32 teams)	New Mexico State	W	93-69	Charlotte, N.C.	Charlotte Coliseum
		East First* (32 teams) Mideast First* (32 teams)	New Mexico State Alabama		93-69	Charlotte, N.C.	Charlotte Coliseum Univ. of Dayton Arena
1976	March 13	Mideast First* (32 teams)	Alabama	L	64-79	Dayton, Ohio	Univ. of Dayton Arena
1976 1977	March 13 March 12	Mideast First* (32 teams) East First* (32 teams)	Alabama Purdue	L W	64-79 69-66	Dayton, Ohio Raleigh, N.C.	Univ. of Dayton Arena Reynolds Coliseum
1976 1977 1978	March 13 March 12 March 11	Mideast First* (32 teams) East First* (32 teams) West First* (32 teams)	Alabama Purdue San Francisco	L W L	64-79 69-66 64-68	Dayton, Ohio Raleigh, N.C. Tempe, Ariz.	Univ. of Dayton Arena Reynolds Coliseum Univ. Activities Center
1976 1977 1978 1979	March 13 March 12 March 11 March 11	Mideast First* (32 teams) East First* (32 teams) West First* (32 teams) East Second (40 teams)	Alabama Purdue San Francisco Penn (1/9)	L W L	64-79 69-66 64-68 71-72	Dayton, Ohio Raleigh, N.C. Tempe, Ariz. Raleigh, N.C.	Univ. of Dayton Arena Reynolds Coliseum Univ. Activities Center Reynolds Coliseum
1976 1977 1978 1979 1980	March 13 March 12 March 11 March 11 March 9	Mideast First* (32 teams) East First* (32 teams) West First* (32 teams) East Second (40 teams) Midwest Second (48 teams)	Alabama Purdue San Francisco Penn (1/9) Texas A&M (3/6)	L W L L L (2 OT)	64-79 69-66 64-68 71-72 61-78	Dayton, Ohio Raleigh, N.C. Tempe, Ariz. Raleigh, N.C. Denton, Texas	Univ. of Dayton Arena Reynolds Coliseum Univ. Activities Center Reynolds Coliseum NTSU Coliseum
1976 1977 1978 1979 1980 1981	March 13 March 12 March 11 March 11 March 9 March 15	Mideast First* (32 teams) East First* (32 teams) West First* (32 teams) East Second (40 teams) Midwest Second (48 teams) West Second (48 teams)	Alabama Purdue San Francisco Penn (1/9) Texas A&M (3/6) Pittsburgh (2/10)	L W L L L (2 OT)	64-79 69-66 64-68 71-72 61-78 74-57	Dayton, Ohio Raleigh, N.C. Tempe, Ariz. Raleigh, N.C. Denton, Texas El Paso, Texas	Univ. of Dayton Arena Reynolds Coliseum Univ. Activities Center Reynolds Coliseum NTSU Coliseum Special Events Center
1976 1977 1978 1979 1980 1981 1982	March 13 March 12 March 11 March 11 March 9 March 15 March 13	Mideast First* (32 teams) East First* (32 teams) West First* (32 teams) East Second (40 teams) Midwest Second (48 teams) West Second (48 teams) East Second (48 teams)	Alabama Purdue San Francisco Penn (1/9) Texas A&M (3/6) Pittsburgh (2/10) James Madison (1/9)	L W L L L (2 OT) W	64-79 69-66 64-68 71-72 61-78 74-57 52-50	Dayton, Ohio Raleigh, N.C. Tempe, Ariz. Raleigh, N.C. Denton, Texas El Paso, Texas Charlotte, N.C.	Univ. of Dayton Arena Reynolds Coliseum Univ. Activities Center Reynolds Coliseum NTSU Coliseum Special Events Center Charlotte Coliseum
1976 1977 1978 1979 1980 1981 1982 1983	March 13 March 12 March 11 March 11 March 9 March 15 March 13 March 19	Mideast First* (32 teams) East First* (32 teams) West First* (32 teams) East Second (40 teams) Midwest Second (48 teams) West Second (48 teams) East Second (48 teams) East Second (48 teams)	Alabama Purdue San Francisco Penn (1/9) Texas A&M (3/6) Pittsburgh (2/10) James Madison (1/9) James Madison (2/10)	L W L L (2 OT) W W W	64-79 69-66 64-68 71-72 61-78 74-57 52-50 68-49	Dayton, Ohio Raleigh, N.C. Tempe, Ariz. Raleigh, N.C. Denton, Texas El Paso, Texas Charlotte, N.C. Greensboro, N.C.	Univ. of Dayton Arena Reynolds Coliseum Univ. Activities Center Reynolds Coliseum NTSU Coliseum Special Events Center Charlotte Coliseum Greensboro Coliseum
1976 1977 1978 1979 1980 1981 1982 1983 1984	March 13 March 12 March 11 March 11 March 9 March 15 March 13 March 19 March 17	Mideast First* (32 teams) East First* (32 teams) West First* (32 teams) East Second (40 teams) Midwest Second (48 teams) West Second (48 teams) East Second (48 teams) East Second (48 teams) East Second (48 teams)	Alabama Purdue San Francisco Penn (1/9) Texas A&M (3/6) Pittsburgh (2/10) James Madison (1/9) James Madison (2/10) Temple (1/8)	L W L L (2 OT) W W W	64-79 69-66 64-68 71-72 61-78 74-57 52-50 68-49 77-66	Dayton, Ohio Raleigh, N.C. Tempe, Ariz. Raleigh, N.C. Denton, Texas El Paso, Texas Charlotte, N.C. Greensboro, N.C. Charlotte, N.C.	Univ. of Dayton Arena Reynolds Coliseum Univ. Activities Center Reynolds Coliseum NTSU Coliseum Special Events Center Charlotte Coliseum Greensboro Coliseum Charlotte Coliseum
1976 1977 1978 1979 1980 1981 1982 1983 1984 1985	March 13 March 12 March 11 March 11 March 9 March 15 March 13 March 19 March 17 March 16	Mideast First* (32 teams) East First* (32 teams) West First* (32 teams) East Second (40 teams) Midwest Second (48 teams) West Second (48 teams) East Second (48 teams) East Second (48 teams) East Second (48 teams) Southeast Second (64 teams)	Alabama Purdue San Francisco Penn (1/9) Texas A&M (3/6) Pittsburgh (2/10) James Madison (1/9) James Madison (2/10) Temple (1/8) Notre Dame (2/7)	L W L L (2 OT) W W W W	64-79 69-66 64-68 71-72 61-78 74-57 52-50 68-49 77-66 60-58	Dayton, Ohio Raleigh, N.C. Tempe, Ariz. Raleigh, N.C. Denton, Texas El Paso, Texas Charlotte, N.C. Greensboro, N.C. Charlotte, N.C. South Bend, Ind.	Univ. of Dayton Arena Reynolds Coliseum Univ. Activities Center Reynolds Coliseum NTSU Coliseum Special Events Center Charlotte Coliseum Greensboro Coliseum Charlotte Coliseum Joyce Athletic Center
1976 1977 1978 1979 1980 1981 1982 1983 1984 1985 1986	March 13 March 12 March 11 March 11 March 9 March 15 March 13 March 19 March 17 March 16 March 15	Mideast First* (32 teams) East First* (32 teams) West First* (32 teams) East Second (40 teams) Midwest Second (48 teams) West Second (48 teams) East Second (48 teams) East Second (48 teams) East Second (48 teams) East Second (48 teams) West Second (64 teams) West Second (64 teams)	Alabama Purdue San Francisco Penn (1/9) Texas A&M (3/6) Pittsburgh (2/10) James Madison (1/9) James Madison (2/10) Temple (1/8) Notre Dame (2/7) Alabama-Birmingham (3/6)	L W L L (2 OT) W W W W W	64-79 69-66 64-68 71-72 61-78 74-57 52-50 68-49 77-66 60-58 77-59	Dayton, Ohio Raleigh, N.C. Tempe, Ariz. Raleigh, N.C. Denton, Texas El Paso, Texas Charlotte, N.C. Greensboro, N.C. Charlotte, N.C. South Bend, Ind. Ogden, Utah	Univ. of Dayton Arena Reynolds Coliseum Univ. Activities Center Reynolds Coliseum NTSU Coliseum Special Events Center Charlotte Coliseum Greensboro Coliseum Charlotte Coliseum Joyce Athletic Center Dee Events Center
1976 1977 1978 1979 1980 1981 1982 1983 1984 1985 1986 1987	March 13 March 12 March 11 March 11 March 11 March 9 March 15 March 13 March 19 March 17 March 16 March 15 March 16	Mideast First* (32 teams) East First* (32 teams) West First* (32 teams) East Second (40 teams) Midwest Second (48 teams) West Second (48 teams) East Second (64 teams) West Second (64 teams) West Second (64 teams) East Second (64 teams)	Alabama Purdue San Francisco Penn (1/9) Texas A&M (3/6) Pittsburgh (2/10) James Madison (1/9) James Madison (2/10) Temple (1/8) Notre Dame (2/7) Alabama-Birmingham (3/6) Michigan (1/9)	L W L L L (2 OT) W W W W W	64-79 69-66 64-68 71-72 61-78 74-57 52-50 68-49 77-66 60-58 77-59 109-97	Dayton, Ohio Raleigh, N.C. Tempe, Ariz. Raleigh, N.C. Denton, Texas El Paso, Texas Charlotte, N.C. Greensboro, N.C. Charlotte, N.C. South Bend, Ind. Ogden, Utah Charlotte, N.C.	Univ. of Dayton Arena Reynolds Coliseum Univ. Activities Center Reynolds Coliseum NTSU Coliseum Special Events Center Charlotte Coliseum Greensboro Coliseum Charlotte Coliseum Joyce Athletic Center Dee Events Center Charlotte Coliseum
1976 1977 1978 1979 1980 1981 1982 1983 1984 1985 1986 1987 1988	March 13 March 12 March 11 March 11 March 15 March 15 March 17 March 17 March 17 March 16 March 15 March 14 March 19	Mideast First* (32 teams) East First* (32 teams) West First* (32 teams) East Second (40 teams) Midwest Second (48 teams) West Second (48 teams) East Second (48 teams) East Second (48 teams) East Second (48 teams) Southeast Second (64 teams) West Second (64 teams) East Second (64 teams) West Second (64 teams) West Second (64 teams)	Alabama Purdue San Francisco Penn (1/9) Texas A&M (3/6) Pittsburgh (2/10) James Madison (1/9) James Madison (2/10) Temple (1/8) Notre Dame (2/7) Alabama-Birmingham (3/6) Michigan (1/9) Loyola Marymount (2/10)	L W L L (2 OT) W W W W W W W	64-79 69-66 64-68 71-72 61-78 74-57 52-50 68-49 77-66 60-58 77-59 109-97 123-97	Dayton, Ohio Raleigh, N.C. Tempe, Ariz. Raleigh, N.C. Denton, Texas El Paso, Texas Charlotte, N.C. Greensboro, N.C. Charlotte, N.C. South Bend, Ind. Ogden, Utah Charlotte, N.C. Salt Lake City, Utah	Univ. of Dayton Arena Reynolds Coliseum Univ. Activities Center Reynolds Coliseum NTSU Coliseum Special Events Center Charlotte Coliseum Greensboro Coliseum Charlotte Coliseum Joyce Athletic Center Dee Events Center Charlotte Coliseum Huntsman Center
1976 1977 1978 1979 1980 1981 1982 1983 1984 1985 1986 1987 1988	March 13 March 12 March 11 March 11 March 15 March 15 March 19 March 16 March 16 March 16 March 19 March 19 March 19 March 19 March 19	Mideast First* (32 teams) East First* (32 teams) West First* (32 teams) East Second (40 teams) Midwest Second (48 teams) West Second (48 teams) East Second (48 teams) East Second (48 teams) East Second (48 teams) Southeast Second (64 teams) West Second (64 teams) West Second (64 teams) West Second (64 teams) West Second (64 teams) Southeast Second (64 teams)	Alabama Purdue San Francisco Penn (1/9) Texas A&M (3/6) Pittsburgh (2/10) James Madison (1/9) James Madison (2/10) Temple (1/8) Notre Dame (2/7) Alabama-Birmingham (3/6) Michigan (1/9) Loyola Marymount (2/10) UCLA (2/7)	L W L L L (2 OT) W W W W W W W W W W W W W W W W W W W	64-79 69-66 64-68 71-72 61-78 74-57 52-50 68-49 77-66 60-58 77-59 109-97 123-97 88-81	Dayton, Ohio Raleigh, N.C. Tempe, Ariz. Raleigh, N.C. Denton, Texas El Paso, Texas Charlotte, N.C. Greensboro, N.C. Charlotte, N.C. South Bend, Ind. Ogden, Utah Charlotte, N.C. Salt Lake City, Utah Atlanta, Ga.	Univ. of Dayton Arena Reynolds Coliseum Univ. Activities Center Reynolds Coliseum NTSU Coliseum Special Events Center Charlotte Coliseum Greensboro Coliseum Charlotte Coliseum Joyce Athletic Center Dee Events Center Charlotte Coliseum Huntsman Center Omni
1976 1977 1978 1979 1980 1981 1982 1983 1984 1985 1986 1987 1988	March 13 March 12 March 11 March 11 March 15 March 15 March 17 March 17 March 17 March 16 March 15 March 14 March 19	Mideast First* (32 teams) East First* (32 teams) West First* (32 teams) East Second (40 teams) Midwest Second (48 teams) West Second (48 teams) East Second (48 teams) East Second (48 teams) East Second (48 teams) Southeast Second (64 teams) West Second (64 teams) East Second (64 teams) West Second (64 teams) West Second (64 teams)	Alabama Purdue San Francisco Penn (1/9) Texas A&M (3/6) Pittsburgh (2/10) James Madison (1/9) James Madison (2/10) Temple (1/8) Notre Dame (2/7) Alabama-Birmingham (3/6) Michigan (1/9) Loyola Marymount (2/10)	L W L L U C OT) W W W W W W W W W W W W W W W W W W W	64-79 69-66 64-68 71-72 61-78 74-57 52-50 68-49 77-66 60-58 77-59 109-97 123-97	Dayton, Ohio Raleigh, N.C. Tempe, Ariz. Raleigh, N.C. Denton, Texas El Paso, Texas Charlotte, N.C. Greensboro, N.C. Charlotte, N.C. South Bend, Ind. Ogden, Utah Charlotte, N.C. Salt Lake City, Utah	Univ. of Dayton Arena Reynolds Coliseum Univ. Activities Center Reynolds Coliseum NTSU Coliseum Special Events Center Charlotte Coliseum Greensboro Coliseum Charlotte Coliseum Joyce Athletic Center Dee Events Center Charlotte Coliseum Huntsman Center
1976 1977 1978 1979 1980 1981 1982 1983 1984 1985 1986 1987 1988 1989 1990	March 13 March 12 March 11 March 11 March 11 March 15 March 15 March 17 March 16 March 16 March 14 March 19 March 14 March 19 March 17 March 19 March 17 March 19 March 17	Mideast First* (32 teams) East First* (32 teams) West First* (32 teams) East Second (40 teams) Midwest Second (48 teams) East Second (64 teams) West Second (64 teams) West Second (64 teams) West Second (64 teams) Midwest Second (64 teams) Midwest Second (64 teams) Midwest Second (64 teams) East Second (64 teams)	Alabama Purdue San Francisco Penn (1/9) Texas A&M (3/6) Pittsburgh (2/10) James Madison (1/9) James Madison (2/10) Temple (1/8) Notre Dame (2/7) Alabama-Birmingham (3/6) Michigan (1/9) Loyola Marymount (2/10) UCLA (2/7) Oklahoma (8/1) Villanova (1/9)	L W L L (2 OT) W W W W W W W W W W W W W W W W W W W	64-79 69-66 64-68 71-72 61-78 74-57 52-50 68-49 77-66 60-58 77-59 109-97 123-97 88-81 79-77	Dayton, Ohio Raleigh, N.C. Tempe, Ariz. Raleigh, N.C. Denton, Texas El Paso, Texas Charlotte, N.C. Greensboro, N.C. Charlotte, N.C. South Bend, Ind. Ogden, Utah Charlotte, N.C. Salt Lake City, Utah Atlanta, Ga. Austin, Texas Syracuse, N.Y.	Univ. of Dayton Arena Reynolds Coliseum Univ. Activities Center Reynolds Coliseum NTSU Coliseum Special Events Center Charlotte Coliseum Greensboro Coliseum Charlotte Coliseum Joyce Athletic Center Dee Events Center Charlotte Coliseum Huntsman Center Omni Erwin Center Carrier Dome
1976 1977 1978 1979 1980 1981 1982 1983 1984 1985 1986 1987 1988 1989 1990 1991	March 13 March 12 March 11 March 11 March 19 March 15 March 19 March 17 March 16 March 15 March 16 March 15 March 11 March 15 March 17 March 19 March 19 March 19 March 19 March 17 March 17 March 17 March 17	Mideast First* (32 teams) East First* (32 teams) West First* (32 teams) East Second (40 teams) Midwest Second (48 teams) East Second (64 teams) West Second (64 teams) West Second (64 teams) West Second (64 teams) Midwest Second (64 teams) Midwest Second (64 teams) Southeast Second (64 teams) East Second (64 teams) Southeast Second (64 teams) Southeast Second (64 teams)	Alabama Purdue San Francisco Penn (1/9) Texas A&M (3/6) Pittsburgh (2/10) James Madison (1/9) James Madison (2/10) Temple (1/8) Notre Dame (2/7) Alabama-Birmingham (3/6) Michigan (1/9) Loyola Marymount (2/10) UCLA (2/7) Oklahoma (8/1) Villanova (1/9) Alabama (4/5)	L W L L (2 OT) W W W W W W W W W W W W W W W W W W W	64-79 69-66 64-68 71-72 61-78 74-57 52-50 68-49 77-66 60-58 77-59 109-97 123-97 88-81 79-77 84-69 64-55	Dayton, Ohio Raleigh, N.C. Tempe, Ariz. Raleigh, N.C. Denton, Texas El Paso, Texas Charlotte, N.C. Greensboro, N.C. Charlotte, N.C. South Bend, Ind. Ogden, Utah Charlotte, N.C. Salt Lake City, Utah Atlanta, Ga. Austin, Texas Syracuse, N.Y. Cincinnati, Ohio	Univ. of Dayton Arena Reynolds Coliseum Univ. Activities Center Reynolds Coliseum NTSU Coliseum Special Events Center Charlotte Coliseum Greensboro Coliseum Charlotte Coliseum Joyce Athletic Center Dee Events Center Charlotte Coliseum Jerensboro Coliseum Joyce Athletic Center Dee Events Center Charlotte Coliseum Huntsman Center Omni Erwin Center Carrier Dome Riverfront Coliseum
1976 1977 1978 1979 1980 1981 1982 1983 1984 1985 1986 1987 1988 1989 1990	March 13 March 12 March 11 March 11 March 11 March 15 March 15 March 17 March 16 March 16 March 14 March 19 March 14 March 19 March 17 March 19 March 17 March 19 March 17	Mideast First* (32 teams) East First* (32 teams) West First* (32 teams) East Second (40 teams) Midwest Second (48 teams) East Second (64 teams) West Second (64 teams) West Second (64 teams) West Second (64 teams) Midwest Second (64 teams) Midwest Second (64 teams) Midwest Second (64 teams) East Second (64 teams)	Alabama Purdue San Francisco Penn (1/9) Texas A&M (3/6) Pittsburgh (2/10) James Madison (1/9) James Madison (2/10) Temple (1/8) Notre Dame (2/7) Alabama-Birmingham (3/6) Michigan (1/9) Loyola Marymount (2/10) UCLA (2/7) Oklahoma (8/1) Villanova (1/9)	L W L L (2 OT) W W W W W W W W W W W W W W W W W W W	64-79 69-66 64-68 71-72 61-78 74-57 52-50 68-49 77-66 60-58 77-59 109-97 123-97 88-81 79-77	Dayton, Ohio Raleigh, N.C. Tempe, Ariz. Raleigh, N.C. Denton, Texas El Paso, Texas Charlotte, N.C. Greensboro, N.C. Charlotte, N.C. South Bend, Ind. Ogden, Utah Charlotte, N.C. Salt Lake City, Utah Atlanta, Ga. Austin, Texas Syracuse, N.Y.	Univ. of Dayton Arena Reynolds Coliseum Univ. Activities Center Reynolds Coliseum NTSU Coliseum Special Events Center Charlotte Coliseum Greensboro Coliseum Charlotte Coliseum Joyce Athletic Center Dee Events Center Charlotte Coliseum Huntsman Center Omni Erwin Center Carrier Dome
1976 1977 1978 1979 1980 1981 1982 1983 1984 1985 1986 1987 1988 1989 1990 1991	March 13 March 12 March 11 March 11 March 19 March 15 March 19 March 17 March 16 March 15 March 16 March 15 March 11 March 15 March 17 March 19 March 19 March 19 March 19 March 17 March 17 March 17 March 17	Mideast First* (32 teams) East First* (32 teams) West First* (32 teams) East Second (40 teams) Midwest Second (48 teams) East Second (64 teams) West Second (64 teams) West Second (64 teams) West Second (64 teams) Midwest Second (64 teams) Midwest Second (64 teams) Southeast Second (64 teams) East Second (64 teams) Southeast Second (64 teams) Southeast Second (64 teams)	Alabama Purdue San Francisco Penn (1/9) Texas A&M (3/6) Pittsburgh (2/10) James Madison (1/9) James Madison (2/10) Temple (1/8) Notre Dame (2/7) Alabama-Birmingham (3/6) Michigan (1/9) Loyola Marymount (2/10) UCLA (2/7) Oklahoma (8/1) Villanova (1/9) Alabama (4/5)	L W L L (2 OT) W W W W W W W W W W W W W W W W W W W	64-79 69-66 64-68 71-72 61-78 74-57 52-50 68-49 77-66 60-58 77-59 109-97 123-97 88-81 79-77 84-69 64-55	Dayton, Ohio Raleigh, N.C. Tempe, Ariz. Raleigh, N.C. Denton, Texas El Paso, Texas Charlotte, N.C. Greensboro, N.C. Charlotte, N.C. South Bend, Ind. Ogden, Utah Charlotte, N.C. Salt Lake City, Utah Atlanta, Ga. Austin, Texas Syracuse, N.Y. Cincinnati, Ohio	Univ. of Dayton Arena Reynolds Coliseum Univ. Activities Center Reynolds Coliseum NTSU Coliseum Special Events Center Charlotte Coliseum Greensboro Coliseum Charlotte Coliseum Joyce Athletic Center Dee Events Center Charlotte Coliseum Jerensboro Coliseum Joyce Athletic Center Dee Events Center Charlotte Coliseum Huntsman Center Omni Erwin Center Carrier Dome Riverfront Coliseum
1976 1977 1978 1979 1980 1981 1982 1983 1984 1985 1986 1987 1988 1989 1990 1991 1992 1993	March 13 March 12 March 11 March 11 March 15 March 15 March 13 March 19 March 17 March 16 March 15 March 16 March 15 March 11 March 19 March 17 March 19 March 19 March 19 March 17 March 17 March 21 March 20	Mideast First* (32 teams) East First* (32 teams) West First* (32 teams) East Second (40 teams) Midwest Second (48 teams) East Second (64 teams) West Second (64 teams) West Second (64 teams) West Second (64 teams) Midwest Second (64 teams) Midwest Second (64 teams) Southeast Second (64 teams) East Second (64 teams) Southeast Second (64 teams) Southeast Second (64 teams) East Second (64 teams) Southeast Second (64 teams)	Alabama Purdue San Francisco Penn (1/9) Texas A&M (3/6) Pittsburgh (2/10) James Madison (1/9) James Madison (2/10) Temple (1/8) Notre Dame (2/7) Alabama-Birmingham (3/6) Michigan (1/9) Loyola Marymount (2/10) UCLA (2/7) Oklahoma (8/1) Villanova (1/9) Alabama (4/5) Rhode Island (1/8)	L W L L (2 OT) W W W W W W W W W W W W W W W W W W U W	64-79 69-66 64-68 71-72 61-78 74-57 52-50 68-49 77-66 60-58 77-59 109-97 123-97 88-81 79-77 84-69 64-55 112-67	Dayton, Ohio Raleigh, N.C. Tempe, Ariz. Raleigh, N.C. Denton, Texas El Paso, Texas Charlotte, N.C. Greensboro, N.C. Charlotte, N.C. South Bend, Ind. Ogden, Utah Charlotte, N.C. Salt Lake City, Utah Atlanta, Ga. Austin, Texas Syracuse, N.Y. Cincinnati, Ohio Winston-Salem, N.C.	Univ. of Dayton Arena Reynolds Coliseum Univ. Activities Center Reynolds Coliseum NTSU Coliseum Special Events Center Charlotte Coliseum Greensboro Coliseum Charlotte Coliseum Joyce Athletic Center Dee Events Center Charlotte Coliseum Jerenter Charlotte Coliseum Huntsman Center Comni Erwin Center Carrier Dome Riverfront Coliseum Joel Coliseum
1976 1977 1978 1979 1980 1981 1982 1983 1984 1985 1986 1987 1988 1989 1990 1991 1992 1993 1994	March 13 March 12 March 11 March 11 March 9 March 15 March 13 March 17 March 16 March 16 March 15 March 16 March 15 March 17 March 19 March 19 March 19 March 17 March 17 March 20 March 20	Mideast First* (32 teams) East First* (32 teams) West First* (32 teams) East Second (40 teams) Midwest Second (48 teams) East Second (48 teams) East Second (48 teams) East Second (48 teams) East Second (48 teams) Southeast Second (64 teams) West Second (64 teams) East Second (64 teams) Southeast Second (64 teams) Mest Second (64 teams) Southeast Second (64 teams) Midwest Second (64 teams) East Second (64 teams) East Second (64 teams) East Second (64 teams) Southeast Second (64 teams) East Second (64 teams) East Second (64 teams) East Second (64 teams) East Second (64 teams)	Alabama Purdue San Francisco Penn (1/9) Texas A&M (3/6) Pittsburgh (2/10) James Madison (1/9) James Madison (2/10) Temple (1/8) Notre Dame (2/7) Alabama-Birmingham (3/6) Michigan (1/9) Loyola Marymount (2/10) UCLA (2/7) Oklahoma (8/1) Villanova (1/9) Alabama (4/5) Rhode Island (1/8) Boston College (1/9)	L W L L (2 OT) W W W W W W W W W W W W W W W W W W U W	64-79 69-66 64-68 71-72 61-78 74-57 52-50 68-49 77-66 60-58 77-59 109-97 123-97 88-81 79-77 84-69 64-55 112-67	Dayton, Ohio Raleigh, N.C. Tempe, Ariz. Raleigh, N.C. Denton, Texas El Paso, Texas Charlotte, N.C. Greensboro, N.C. Charlotte, N.C. South Bend, Ind. Ogden, Utah Charlotte, N.C. Salt Lake City, Utah Atlanta, Ga. Austin, Texas Syracuse, N.Y. Cincinnati, Ohio Winston-Salem, N.C. Landover, Md.	Univ. of Dayton Arena Reynolds Coliseum Univ. Activities Center Reynolds Coliseum NTSU Coliseum Special Events Center Charlotte Coliseum Greensboro Coliseum Joyce Athletic Center Dee Events Center Charlotte Coliseum Jorde Coliseum Jorde Coliseum Events Center Charlotte Coliseum Huntsman Center Omni Erwin Center Carrier Dome Riverfront Coliseum Joel Coliseum US Air Arena
1976 1977 1978 1979 1980 1981 1982 1983 1984 1985 1986 1987 1988 1989 1990 1991 1992 1993 1994 1995 1996	March 13 March 12 March 11 March 11 March 11 March 15 March 15 March 19 March 17 March 16 March 15 March 16 March 15 March 14 March 19 March 17 March 19 March 17 March 20 March 20 March 19 March 19 March 19 March 17	Mideast First* (32 teams) East First* (32 teams) West First* (32 teams) East Second (40 teams) Midwest Second (48 teams) East Second (64 teams) West Second (64 teams) West Second (64 teams) West Second (64 teams) Mudwest Second (64 teams) East Second (64 teams)	Alabama Purdue San Francisco Penn (1/9) Texas A&M (3/6) Pittsburgh (2/10) James Madison (1/9) James Madison (2/10) Temple (1/8) Notre Dame (2/7) Alabama-Birmingham (3/6) Michigan (1/9) Loyola Marymount (2/10) UCLA (2/7) Oklahoma (8/1) Villanova (1/9) Alabama (4/5) Rhode Island (1/8) Boston College (1/9) Iowa State (2/7) Texas Tech (6/3)	L W L L (2 OT) W W W W W W W W W W W W W W U W W W W	64-79 69-66 64-68 71-72 61-78 74-57 52-50 68-49 77-66 60-58 77-59 109-97 123-97 88-81 79-77 84-69 64-55 112-67 72-75 73-51 73-92	Dayton, Ohio Raleigh, N.C. Tempe, Ariz. Raleigh, N.C. Denton, Texas El Paso, Texas Charlotte, N.C. Greensboro, N.C. Charlotte, N.C. South Bend, Ind. Ogden, Utah Charlotte, N.C. Salt Lake City, Utah Atlanta, Ga. Austin, Texas Syracuse, N.Y. Cincinnati, Ohio Winston-Salem, N.C. Landover, Md. Tallahassee, Fla.	Univ. of Dayton Arena Reynolds Coliseum Univ. Activities Center Reynolds Coliseum NTSU Coliseum Special Events Center Charlotte Coliseum Greensboro Coliseum Joyce Athletic Center Charlotte Coliseum Joyce Athletic Center Dee Events Center Charlotte Coliseum Huntsman Center Omni Erwin Center Carrier Dome Riverfront Coliseum Joel Coliseum US Air Arena Leon County CC
1976 1977 1978 1979 1980 1981 1982 1983 1984 1985 1986 1987 1988 1989 1990 1991 1992 1993 1994 1995 1996 1997	March 13 March 12 March 11 March 11 March 19 March 15 March 19 March 17 March 16 March 15 March 16 March 15 March 11 March 10 March 11 March 11 March 11 March 12 March 17 March 17 March 17 March 21 March 20 March 20 March 20 March 19 March 19 March 19 March 19 March 10 March 10 March 11	Mideast First* (32 teams) East First* (32 teams) West First* (32 teams) East Second (40 teams) Midwest Second (48 teams) East Second (64 teams) West Second (64 teams) West Second (64 teams) Must Second (64 teams) Southeast Second (64 teams) East Second (64 teams) Southeast Second (64 teams) Southeast Second (64 teams) Southeast Second (64 teams) East Second (64 teams) Southeast Second (64 teams) East Second (64 teams)	Alabama Purdue San Francisco Penn (1/9) Texas A&M (3/6) Pittsburgh (2/10) James Madison (1/9) James Madison (2/10) Temple (1/8) Notre Dame (2/7) Alabama-Birmingham (3/6) Michigan (1/9) Loyola Marymount (2/10) UCLA (2/7) Oklahoma (8/1) Villanova (1/9) Alabama (4/5) Rhode Island (1/8) Boston College (1/9) Iowa State (2/7) Texas Tech (6/3) Colorado (1/9)	L W L L L (2 OT) W W W W W W W W W W W W W W W W W W	64-79 69-66 64-68 71-72 61-78 74-57 52-50 68-49 77-66 60-58 77-59 109-97 123-97 88-81 79-77 84-69 64-55 112-67 72-75 73-92 73-56	Dayton, Ohio Raleigh, N.C. Tempe, Ariz. Raleigh, N.C. Denton, Texas El Paso, Texas Charlotte, N.C. Greensboro, N.C. Charlotte, N.C. South Bend, Ind. Ogden, Utah Charlotte, N.C. Salt Lake City, Utah Atlanta, Ga. Austin, Texas Syracuse, N.Y. Cincinnati, Ohio Winston-Salem, N.C. Landover, Md. Tallahassee, Fla. Richmond, Va. Winston-Salem, N.C.	Univ. of Dayton Arena Reynolds Coliseum Univ. Activities Center Reynolds Coliseum NTSU Coliseum Special Events Center Charlotte Coliseum Greensboro Coliseum Charlotte Coliseum Joyce Athletic Center Dee Events Center Charlotte Coliseum Huntsman Center Omni Erwin Center Carrier Dome Riverfront Coliseum Joel Coliseum US Air Arena Leon County CC Richmond Coliseum Joel Coliseum
1976 1977 1978 1979 1980 1981 1982 1983 1984 1985 1986 1987 1991 1992 1993 1994 1995 1996 1997 1998	March 13 March 12 March 11 March 11 March 11 March 15 March 15 March 19 March 17 March 16 March 15 March 14 March 19 March 17 March 19 March 17 March 18 March 19 March 19 March 19 March 19 March 19 March 17	Mideast First* (32 teams) East First* (32 teams) West First* (32 teams) East Second (40 teams) Midwest Second (48 teams) East Second (64 teams) West Second (64 teams) West Second (64 teams) West Second (64 teams) Southeast Second (64 teams) Midwest Second (64 teams) Southeast Second (64 teams) Southeast Second (64 teams) East Second (64 teams) Southeast Second (64 teams) East Second (64 teams)	Alabama Purdue San Francisco Penn (1/9) Texas A&M (3/6) Pittsburgh (2/10) James Madison (1/9) James Madison (2/10) Temple (1/8) Notre Dame (2/7) Alabama-Birmingham (3/6) Michigan (1/9) Loyola Marymount (2/10) UCLA (2/7) Oklahoma (8/1) Villanova (1/9) Alabama (4/5) Rhode Island (1/8) Boston College (1/9) Iowa State (2/7) Texas Tech (6/3) Colorado (1/9) UNC Charlotte (1/8)	L W L L (2 OT) W W W W W W W W W W W W W W W W W W W	64-79 69-66 64-68 71-72 61-78 74-57 52-50 68-49 77-66 60-58 77-59 109-97 123-97 88-81 79-77 84-69 64-55 112-67 72-75 73-51 73-92 73-56 93-83	Dayton, Ohio Raleigh, N.C. Tempe, Ariz. Raleigh, N.C. Denton, Texas El Paso, Texas Charlotte, N.C. Greensboro, N.C. Charlotte, N.C. South Bend, Ind. Ogden, Utah Charlotte, N.C. Salt Lake City, Utah Atlanta, Ga. Austin, Texas Syracuse, N.Y. Cincinnati, Ohio Winston-Salem, N.C. Landover, Md. Tallahassee, Fla. Richmond, Va. Winston-Salem, N.C. Hartford, Conn.	Univ. of Dayton Arena Reynolds Coliseum Univ. Activities Center Reynolds Coliseum NTSU Coliseum Special Events Center Charlotte Coliseum Greensboro Coliseum Joyce Athletic Center Charlotte Coliseum Joyce Athletic Center Charlotte Coliseum Huntsman Center Carrier Dome Riverfront Coliseum Joel Coliseum US Air Arena Leon County CC Richmond Coliseum Joel Coliseum Hartford Civic Center
1976 1977 1978 1979 1980 1981 1982 1983 1984 1985 1986 1987 1990 1991 1992 1993 1994 1995 1996 1997 1998 2000	March 13 March 12 March 11 March 11 March 15 March 13 March 13 March 17 March 16 March 15 March 16 March 15 March 17 March 19 March 17 March 19 March 19 March 17 March 20 March 20 March 17 March 19 March 19 March 17	Mideast First* (32 teams) East First* (32 teams) West First* (32 teams) East Second (40 teams) Midwest Second (48 teams) East Second (48 teams) Southeast Second (64 teams) West Second (64 teams) East Second (64 teams) Midwest Second (64 teams) Southeast Second (64 teams) Midwest Second (64 teams) East Second (64 teams) East Second (64 teams) Southeast Second (64 teams) East Second (64 teams) Southeast Second (64 teams) East Second (64 teams)	Alabama Purdue San Francisco Penn (1/9) Texas A&M (3/6) Pittsburgh (2/10) James Madison (1/9) James Madison (2/10) Temple (1/8) Notre Dame (2/7) Alabama-Birmingham (3/6) Michigan (1/9) Loyola Marymount (2/10) UCLA (2/7) Oklahoma (8/1) Villanova (1/9) Alabama (4/5) Rhode Island (1/8) Boston College (1/9) Iowa State (2/7) Texas Tech (6/3) Colorado (1/9) UNC Charlotte (1/8) Stanford (8/1)	L W L L L (2 OT) W W W W W W W W W W W W W W W W W W W	64-79 69-66 64-68 71-72 61-78 74-57 52-50 68-49 77-66 60-58 77-59 109-97 123-97 88-81 79-77 84-69 64-55 112-67 72-75 73-51 73-92 73-56 93-83 60-53	Dayton, Ohio Raleigh, N.C. Tempe, Ariz. Raleigh, N.C. Denton, Texas El Paso, Texas Charlotte, N.C. Greensboro, N.C. Charlotte, N.C. South Bend, Ind. Ogden, Utah Charlotte, N.C. Salt Lake City, Utah Atlanta, Ga. Austin, Texas Syracuse, N.Y. Cincinnati, Ohio Winston-Salem, N.C. Landover, Md. Tallahassee, Fla. Richmond, Va. Winston-Salem, N.C. Hartford, Conn. Birmingham, Ala.	Univ. of Dayton Arena Reynolds Coliseum Univ. Activities Center Reynolds Coliseum NTSU Coliseum Special Events Center Charlotte Coliseum Greensboro Coliseum Joyce Athletic Center Charlotte Coliseum Joyce Athletic Center Dee Events Center Charlotte Coliseum Huntsman Center Comni Erwin Center Carrier Dome Riverfront Coliseum US Air Arena Leon County CC Richmond Coliseum Joel Coliseum
1976 1977 1978 1979 1980 1981 1982 1983 1984 1985 1986 1987 1989 1990 1991 1992 1993 1994 1995 1996 1997 1998	March 13 March 12 March 11 March 11 March 11 March 15 March 15 March 13 March 17 March 16 March 15 March 16 March 17 March 14 March 19 March 17 March 19 March 17 March 21 March 20 March 20 March 19 March 20 March 20 March 19 March 19 March 19 March 19 March 11 March 19 March 15 March 18	Mideast First* (32 teams) East First* (32 teams) West First* (32 teams) East Second (40 teams) Midwest Second (48 teams) East Second (48 teams) East Second (48 teams) East Second (48 teams) East Second (48 teams) Southeast Second (64 teams) West Second (64 teams) West Second (64 teams) Mest Second (64 teams) East Second (64 teams) Southeast Second (64 teams) Midwest Second (64 teams) East Second (64 teams) Southeast Second (64 teams) East Second (64 teams) Southeast Second (64 teams) East Second (64 teams)	Alabama Purdue San Francisco Penn (1/9) Texas A&M (3/6) Pittsburgh (2/10) James Madison (1/9) James Madison (2/10) Temple (1/8) Notre Dame (2/7) Alabama-Birmingham (3/6) Michigan (1/9) Loyola Marymount (2/10) UCLA (2/7) Oklahoma (8/1) Villanova (1/9) Alabama (4/5) Rhode Island (1/8) Boston College (1/9) Iowa State (2/7) Texas Tech (6/3) Colorado (1/9) UNC Charlotte (1/8) Stanford (8/1) Penn State (2/7)	L W L L L (2 OT) W W W W W W W W W W W W W W W W W W W	64-79 69-66 64-68 71-72 61-78 74-57 52-50 68-49 77-66 60-58 77-59 109-97 123-97 88-81 79-77 84-69 64-55 112-67 72-75 73-51 73-92 73-56 93-83 60-53 74-82	Dayton, Ohio Raleigh, N.C. Tempe, Ariz. Raleigh, N.C. Denton, Texas El Paso, Texas Charlotte, N.C. Greensboro, N.C. Charlotte, N.C. South Bend, Ind. Ogden, Utah Charlotte, N.C. Salt Lake City, Utah Atlanta, Ga. Austin, Texas Syracuse, N.Y. Cincinnati, Ohio Winston-Salem, N.C. Landover, Md. Tallahassee, Fla. Richmond, Va. Winston-Salem, N.C. Hartford, Conn. Birmingham, Ala. New Orleans, La.	Univ. of Dayton Arena Reynolds Coliseum Univ. Activities Center Reynolds Coliseum NTSU Coliseum Special Events Center Charlotte Coliseum Greensboro Coliseum Charlotte Coliseum Joyce Athletic Center Dee Events Center Charlotte Coliseum Huntsman Center Omni Erwin Center Carrier Dome Riverfront Coliseum Joel Coliseum Joel Coliseum US Air Arena Leon County CC Richmond Coliseum Hartford Civic Center Jefferson Civic Center Superdome
1976 1977 1978 1979 1980 1981 1982 1983 1984 1985 1986 1987 1988 1990 1991 1992 1993 1994 1995 1996 1997 1998 2000 2001 2004	March 13 March 12 March 11 March 11 March 11 March 15 March 15 March 15 March 17 March 16 March 15 March 16 March 17 March 10 March 17 March 19 March 17 March 19 March 17 March 17 March 17 March 17 March 21 March 20 March 20 March 19 March 11 March 15 March 14 March 19 March 18 March 20	Mideast First* (32 teams) East First* (32 teams) West First* (32 teams) East Second (40 teams) Midwest Second (48 teams) East Second (64 teams) West Second (64 teams) West Second (64 teams) West Second (64 teams) Southeast Second (64 teams) West Second (64 teams) Southeast Second (64 teams) East Second (64 teams) Southeast Second (64 teams) East Second (64 teams) Southeast Second (64 teams) Southeast Second (64 teams) East Second (64 teams) East Second (65 teams) South Second (65 teams) South Second (65 teams)	Alabama Purdue San Francisco Penn (1/9) Texas A&M (3/6) Pittsburgh (2/10) James Madison (2/10) Temple (1/8) Notre Dame (2/7) Alabama-Birmingham (3/6) Michigan (1/9) Loyola Marymount (2/10) UCLA (2/7) Oklahoma (8/1) Villanova (1/9) Alabama (4/5) Rhode Island (1/8) Boston College (1/9) lowa State (2/7) Texas Tech (6/3) Colorado (1/9) UNC Charlotte (1/8) Stanford (8/1) Penn State (2/7) Texas (6/3)	L W L L L (2 OT) W W W W W W W W W W W W W W W W W W W	64-79 69-66 64-68 71-72 61-78 74-57 52-50 68-49 77-66 60-58 77-59 109-97 123-97 88-81 79-77 84-69 64-55 112-67 73-51 73-92 73-56 93-83 60-53 74-82 75-78	Dayton, Ohio Raleigh, N.C. Tempe, Ariz. Raleigh, N.C. Denton, Texas El Paso, Texas Charlotte, N.C. Greensboro, N.C. Charlotte, N.C. South Bend, Ind. Ogden, Utah Charlotte, N.C. Salt Lake City, Utah Atlanta, Ga. Austin, Texas Syracuse, N.Y. Cincinnati, Ohio Winston-Salem, N.C. Landover, Md. Tallahassee, Fla. Richmond, Va. Winston-Salem, N.C. Hartford, Conn. Birmingham, Ala. New Orleans, La. Denver, Colo.	Univ. of Dayton Arena Reynolds Coliseum Univ. Activities Center Reynolds Coliseum NTSU Coliseum Special Events Center Charlotte Coliseum Greensboro Coliseum Charlotte Coliseum Joyce Athletic Center Dee Events Center Charlotte Coliseum Huntsman Center Omni Erwin Center Carrier Dome Riverfront Coliseum Joel Coliseum US Air Arena Leon County CC Richmond Coliseum Hartford Civic Center Jefferson Civic Center Superdome Pepsi Center
1976 1977 1978 1979 1980 1981 1982 1983 1984 1985 1986 1987 1988 1990 1991 1992 1993 1994 1995 1996 1997 1998 2000 2001 2004 2005	March 13 March 12 March 11 March 11 March 11 March 15 March 15 March 19 March 16 March 15 March 16 March 15 March 17 March 10 March 17 March 19 March 17 March 18 March 19 March 19 March 19 March 19 March 10 March 10 March 11 March 11 March 11 March 11 March 11 March 11 March 12 March 14 March 19 March 18 March 20 March 20 March 20	Mideast First* (32 teams) East First* (32 teams) West First* (32 teams) East Second (40 teams) Midwest Second (48 teams) East Second (64 teams) West Second (64 teams) West Second (64 teams) West Second (64 teams) Southeast Second (64 teams) Midwest Second (64 teams) East Second (64 teams) Southeast Second (64 teams) East Second (64 teams) Southeast Second (64 teams) East Second (64 teams) East Second (64 teams) South Second (65 teams) East Second (65 teams) East Second (65 teams)	Alabama Purdue San Francisco Penn (1/9) Texas A&M (3/6) Pittsburgh (2/10) James Madison (1/9) James Madison (2/10) Temple (1/8) Notre Dame (2/7) Alabama-Birmingham (3/6) Michigan (1/9) Loyola Marymount (2/10) UCLA (2/7) Oklahoma (8/1) Villanova (1/9) Alabama (4/5) Rhode Island (1/8) Boston College (1/9) lowa State (2/7) Texas Tech (6/3) Colorado (1/9) UNC Charlotte (1/8) Stanford (8/1) Penn State (2/7) Texas (6/3) lowa State (1/8)	L W L L (2 OT) W W W W W W W W W W W W W W W W W W W	64-79 69-66 64-68 71-72 61-78 74-57 52-50 68-49 77-66 60-58 77-59 109-97 123-97 88-81 79-77 84-69 64-55 112-67 72-75 73-51 73-92 73-56 93-83 60-53 74-82 75-78 92-65	Dayton, Ohio Raleigh, N.C. Tempe, Ariz. Raleigh, N.C. Denton, Texas El Paso, Texas Charlotte, N.C. Greensboro, N.C. Charlotte, N.C. South Bend, Ind. Ogden, Utah Charlotte, N.C. Salt Lake City, Utah Atlanta, Ga. Austin, Texas Syracuse, N.Y. Cincinnati, Ohio Winston-Salem, N.C. Landover, Md. Tallahassee, Fla. Richmond, Va. Winston-Salem, N.C. Hartford, Conn. Birmingham, Ala. New Orleans, La. Denver, Colo. Charlotte, N.C.	Univ. of Dayton Arena Reynolds Coliseum Univ. Activities Center Reynolds Coliseum NTSU Coliseum Special Events Center Charlotte Coliseum Greensboro Coliseum Joyce Athletic Center Charlotte Coliseum Huntsman Center Charlotte Coliseum Huntsman Center Omni Erwin Center Carrier Dome Riverfront Coliseum Joel Coliseum US Air Arena Leon County CC Richmond Coliseum Hartford Civic Center Jefferson Civic Center Superdome Pepsi Center Charlotte Coliseum
1976 1977 1978 1979 1980 1981 1982 1983 1984 1985 1986 1987 1990 1991 1992 1993 1994 1995 1996 1997 1998 2000 2001 2005 2006	March 13 March 12 March 11 March 11 March 19 March 15 March 13 March 17 March 16 March 15 March 16 March 15 March 17 March 16 March 17 March 19 March 19 March 17 March 20 March 20 March 19 March 17 March 17 March 19 March 19 March 19 March 19 March 19 March 20 March 20 March 19 March 10 March 11 March 12 March 14 March 15 March 14 March 19 March 18 March 20 March 20 March 20 March 20 March 20 March 19	Mideast First* (32 teams) East First* (32 teams) West First* (32 teams) East Second (40 teams) Midwest Second (48 teams) East Second (64 teams) West Second (64 teams) West Second (64 teams) West Second (64 teams) Southeast Second (64 teams) Southeast Second (64 teams) Southeast Second (64 teams) Southeast Second (64 teams) East Second (64 teams) Southeast Second (64 teams) East Second (64 teams) East Second (64 teams) East Second (64 teams) East Second (64 teams) Southeast Second (64 teams) Southeast Second (64 teams) Southeast Second (64 teams) East Second (64 teams) East Second (65 teams) South Second (65 teams) East Second (65 teams) East Second (65 teams) East Second (65 teams) East Second (65 teams)	Alabama Purdue San Francisco Penn (1/9) Texas A&M (3/6) Pittsburgh (2/10) James Madison (1/9) James Madison (2/10) Temple (1/8) Notre Dame (2/7) Alabama-Birmingham (3/6) Michigan (1/9) Loyola Marymount (2/10) UCLA (2/7) Oklahoma (8/1) Villanova (1/9) Alabama (4/5) Rhode Island (1/8) Boston College (1/9) lowa State (2/7) Texas Tech (6/3) Colorado (1/9) UNC Charlotte (1/8) Stanford (8/1) Penn State (2/7) Texas (6/3) lowa State (1/8) George Mason (3/11)	L W L L (2 OT) W W W W W W W W W W W W W W W W U	64-79 69-66 64-68 71-72 61-78 74-57 52-50 68-49 77-66 60-58 77-59 109-97 123-97 88-81 79-77 84-69 64-55 112-67 72-75 73-51 73-92 73-56 93-83 60-53 74-82 77-8 92-65 60-65	Dayton, Ohio Raleigh, N.C. Tempe, Ariz. Raleigh, N.C. Denton, Texas El Paso, Texas Charlotte, N.C. Greensboro, N.C. Charlotte, N.C. South Bend, Ind. Ogden, Utah Charlotte, N.C. Salt Lake City, Utah Atlanta, Ga. Austin, Texas Syracuse, N.Y. Cincinnati, Ohio Winston-Salem, N.C. Landover, Md. Tallahassee, Fla. Richmond, Va. Winston-Salem, N.C. Hartford, Conn. Birmingham, Ala. New Orleans, La. Denver, Colo. Charlotte, N.C. Dayton, Ohio	Univ. of Dayton Arena Reynolds Coliseum Univ. Activities Center Reynolds Coliseum NTSU Coliseum Special Events Center Charlotte Coliseum Greensboro Coliseum Charlotte Coliseum Joyce Athletic Center Charlotte Coliseum Huntsman Center Charlotte Coliseum Huntsman Center Omni Erwin Center Carrier Dome Riverfront Coliseum Joel Coliseum US Air Arena Leon County CC Richmond Coliseum Jelferson Civic Center Jefferson Civic Center Superdome Pepsi Center Charlotte Coliseum
1976 1977 1978 1979 1980 1981 1982 1983 1984 1985 1986 1987 1988 1990 1991 1992 1993 1994 1995 1996 1997 1998 2000 2001 2004 2005 2006 2007	March 13 March 12 March 11 March 11 March 11 March 15 March 13 March 13 March 17 March 16 March 15 March 14 March 19 March 17 March 19 March 17 March 20 March 20 March 17 March 17 March 18 March 19 March 17 March 19 March 17 March 20 March 20 March 20 March 19 March 17 March 18 March 19 March 20 March 20 March 20 March 20 March 19	Mideast First* (32 teams) East First* (32 teams) West First* (32 teams) East Second (40 teams) Midwest Second (48 teams) East Second (48 teams) Southeast Second (64 teams) West Second (64 teams) West Second (64 teams) West Second (64 teams) Midwest Second (64 teams) Southeast Second (64 teams) East Second (64 teams) Southeast Second (64 teams) East Second (64 teams) Southeast Second (64 teams) East Second (64 teams) East Second (64 teams) East Second (64 teams) Southeast Second (64 teams) East Second (64 teams) Southeast Second (64 teams) East Second (64 teams) East Second (64 teams) East Second (65 teams) South Second (65 teams) East Second (65 teams) East Second (65 teams) East Second (65 teams) East Second (65 teams)	Alabama Purdue San Francisco Penn (1/9) Texas A&M (3/6) Pittsburgh (2/10) James Madison (1/9) James Madison (2/10) Temple (1/8) Notre Dame (2/7) Alabama-Birmingham (3/6) Michigan (1/9) Loyola Marymount (2/10) UCLA (2/7) Oklahoma (8/1) Villanova (1/9) Alabama (4/5) Rhode Island (1/8) Boston College (1/9) Iowa State (2/7) Texas Tech (6/3) Colorado (1/9) UNC Charlotte (1/8) Stanford (8/1) Penn State (2/7) Texas (6/3) Iowa State (1/8) George Mason (3/11) Michigan State (1/9)	L W L L L (2 OT) W W W W W W W W W W W W W U U U U U U	64-79 69-66 64-68 71-72 61-78 74-57 52-50 68-49 77-66 60-58 77-59 109-97 123-97 88-81 79-77 84-69 64-55 112-67 72-75 73-51 73-92 73-56 60-53 74-82 75-78 92-65 60-65 81-67	Dayton, Ohio Raleigh, N.C. Tempe, Ariz. Raleigh, N.C. Denton, Texas El Paso, Texas Charlotte, N.C. Greensboro, N.C. Charlotte, N.C. South Bend, Ind. Ogden, Utah Charlotte, N.C. Salt Lake City, Utah Atlanta, Ga. Austin, Texas Syracuse, N.Y. Cincinnati, Ohio Winston-Salem, N.C. Landover, Md. Tallahassee, Fla. Richmond, Va. Winston-Salem, N.C. Hartford, Conn. Birmingham, Ala. New Orleans, La. Denver, Colo. Charlotte, N.C. Dayton, Ohio Winston-Salem, N.C.	Univ. of Dayton Arena Reynolds Coliseum Univ. Activities Center Reynolds Coliseum NTSU Coliseum Special Events Center Charlotte Coliseum Greensboro Coliseum Joyce Athletic Center Charlotte Coliseum Huntsman Center Carrier Dome Riverfront Coliseum Joel Coliseum US Air Arena Leon County CC Richmond Coliseum Joel Coliseum Joel Coliseum Joel Coliseum US Air Arena Leon County CC Richmond Coliseum Joel Coliseum Hartford Civic Center Superdome Pepsi Center Charlotte Coliseum Univ. of Dayton Arena Joel Coliseum
1976 1977 1978 1979 1980 1981 1982 1983 1984 1985 1986 1987 1989 1990 1991 1992 1993 1994 1995 1996 1997 1998 2000 2001 2004 2005 2006 2007 2008	March 13 March 12 March 11 March 11 March 11 March 15 March 15 March 13 March 17 March 16 March 15 March 16 March 17 March 14 March 19 March 17 March 19 March 17 March 21 March 20 March 20 March 19 March 17 March 18 March 19 March 17 March 20 March 20 March 19 March 17 March 19 March 17 March 19 March 17 March 19 March 20 March 20 March 20 March 20 March 20 March 20 March 19 March 17 March 17	Mideast First* (32 teams) East First* (32 teams) West First* (32 teams) East Second (40 teams) Midwest Second (48 teams) East Second (48 teams) Southeast Second (64 teams) West Second (64 teams) West Second (64 teams) Midwest Second (64 teams) Midwest Second (64 teams) East Second (64 teams) East Second (64 teams) Southeast Second (64 teams) East Second (64 teams) East Second (64 teams) East Second (64 teams) East Second (64 teams) Southeast Second (64 teams) East Second (64 teams) Southeast Second (64 teams) Southeast Second (64 teams) Southeast Second (64 teams) South Second (65 teams) South Second (65 teams) East Second (65 teams)	Alabama Purdue San Francisco Penn (1/9) Texas A&M (3/6) Pittsburgh (2/10) James Madison (1/9) James Madison (2/10) Temple (1/8) Notre Dame (2/7) Alabama-Birmingham (3/6) Michigan (1/9) Loyola Marymount (2/10) UCLA (2/7) Oklahoma (8/1) Villanova (1/9) Alabama (4/5) Rhode Island (1/8) Boston College (1/9) lowa State (2/7) Texas Tech (6/3) Colorado (1/9) UNC Charlotte (1/8) Stanford (8/1) Penn State (2/7) Texas (6/3) lowa State (1/8) George Mason (3/11) Michigan State (1/9) Arkansas (1/9)	L W L L L (2 OT) W W W W W W W W W W W W W U U U U U U	64-79 69-66 64-68 71-72 61-78 74-57 52-50 68-49 77-66 60-58 77-59 109-97 123-97 88-81 79-77 84-69 64-55 112-67 72-75 73-56 93-83 74-82 75-78 92-65 60-53 74-82 75-78 92-65 60-65 81-67 108-77	Dayton, Ohio Raleigh, N.C. Tempe, Ariz. Raleigh, N.C. Denton, Texas El Paso, Texas Charlotte, N.C. Greensboro, N.C. Charlotte, N.C. South Bend, Ind. Ogden, Utah Charlotte, N.C. Salt Lake City, Utah Atlanta, Ga. Austin, Texas Syracuse, N.Y. Cincinnati, Ohio Winston-Salem, N.C. Landover, Md. Tallahassee, Fla. Richmond, Va. Winston-Salem, N.C. Hartford, Conn. Birmingham, Ala. New Orleans, La. Denver, Colo. Charlotte, N.C. Dayton, Ohio Winston-Salem, N.C. Raleigh, N.C. Raleigh, N.C.	Univ. of Dayton Arena Reynolds Coliseum Univ. Activities Center Reynolds Coliseum NTSU Coliseum Special Events Center Charlotte Coliseum Greensboro Coliseum Charlotte Coliseum Joyce Athletic Center Dee Events Center Charlotte Coliseum Huntsman Center Omni Erwin Center Carrier Dome Riverfront Coliseum Joel Coliseum Joel Coliseum Hartford Civic Center Superdome Pepsi Center Canter Canter Carrier Dome Riverfront Coliseum Joel Coliseum County CC Richmond Coliseum Joel Coliseum Hartford Civic Center Superdome Pepsi Center Charlotte Coliseum Univ. of Dayton Arena Joel Coliseum RBC Center
1976 1977 1978 1979 1980 1981 1982 1983 1984 1985 1986 1987 1988 1990 1991 1992 1993 1994 1995 1996 1997 1998 2000 2001 2004 2005 2006 2007 2008 2009	March 13 March 12 March 11 March 11 March 11 March 15 March 15 March 15 March 17 March 16 March 15 March 16 March 17 March 10 March 17 March 10 March 19 March 17 March 21 March 20 March 19 March 19 March 10 March 11 March 12 March 15 March 10 March 11 March 12 March 15 March 10 March 11 March 12 March 12 March 13 March 14 March 19 March 18 March 20 March 19 March 10 March 10 March 11 March 12 March 12 March 12 March 13 March 14 March 19 March 18 March 20 March 19 March 17 March 23 March 21	Mideast First* (32 teams) East First* (32 teams) West First* (32 teams) East Second (40 teams) Midwest Second (48 teams) East Second (64 teams) West Second (64 teams) West Second (64 teams) West Second (64 teams) Southeast Second (64 teams) West Second (64 teams) East Second (64 teams) Southeast Second (64 teams) East Second (64 teams) East Second (65 teams) South Second (65 teams) East Second (65 teams)	Alabama Purdue San Francisco Penn (1/9) Texas A&M (3/6) Pittsburgh (2/10) James Madison (2/10) Temple (1/8) Notre Dame (2/7) Alabama-Birmingham (3/6) Michigan (1/9) Loyola Marymount (2/10) UCLA (2/7) Oklahoma (8/1) Villanova (1/9) Alabama (4/5) Rhode Island (1/8) Boston College (1/9) lowa State (2/7) Texas Tech (6/3) Colorado (1/9) UNC Charlotte (1/8) Stanford (8/1) Penn State (2/7) Texas (6/3) lowa State (1/8) George Mason (3/11) Michigan State (1/9) Arkansas (1/9) LSU (1/8)	L W L L (2 OT) W W W W W W W W W W W W W W U U U U U	64-79 69-66 64-68 71-72 61-78 74-57 52-50 68-49 77-66 60-58 77-59 109-97 123-97 88-81 79-77 84-69 64-55 112-67 73-51 73-92 73-56 93-83 60-53 74-82 75-78 92-65 60-65 81-67 108-77 84-70	Dayton, Ohio Raleigh, N.C. Tempe, Ariz. Raleigh, N.C. Denton, Texas El Paso, Texas Charlotte, N.C. Greensboro, N.C. Charlotte, N.C. South Bend, Ind. Ogden, Utah Charlotte, N.C. Salt Lake City, Utah Atlanta, Ga. Austin, Texas Syracuse, N.Y. Cincinnati, Ohio Winston-Salem, N.C. Landover, Md. Tallahassee, Fla. Richmond, Va. Winston-Salem, N.C. Hartford, Conn. Birmingham, Ala. New Orleans, La. Denver, Colo. Charlotte, N.C. Dayton, Ohio Winston-Salem, N.C. Raleigh, N.C. Raleigh, N.C. Raleigh, N.C. Greensboro, N.C.	Univ. of Dayton Arena Reynolds Coliseum Univ. Activities Center Reynolds Coliseum NTSU Coliseum Special Events Center Charlotte Coliseum Greensboro Coliseum Charlotte Coliseum Joyce Athletic Center Dee Events Center Charlotte Coliseum Huntsman Center Charlotte Coliseum Huntsman Center Carrier Dome Riverfront Coliseum Joel Coliseum US Air Arena Leon County CC Richmond Coliseum Hartford Civic Center Jefferson Civic Center Superdome Pepsi Center Charlotte Coliseum Univ. of Dayton Arena Joel Coliseum Univ. of Dayton Arena Joel Coliseum RBC Center Greensboro Coliseum
1976 1977 1978 1979 1980 1981 1982 1983 1984 1985 1986 1987 1988 1990 1991 1992 1993 1994 1995 1996 1997 1998 2000 2001 2004 2005 2006 2007 2008 2009 2011	March 13 March 12 March 11 March 11 March 11 March 15 March 15 March 19 March 16 March 15 March 16 March 17 March 10 March 17 March 18 March 19 March 19 March 19 March 10 March 10 March 10 March 11 March 11 March 12 March 14 March 19 March 14 March 19 March 20 March 20 March 20 March 20 March 21 March 21 March 21 March 21	Mideast First* (32 teams) East First* (32 teams) West First* (32 teams) East Second (40 teams) Midwest Second (48 teams) East Second (64 teams) West Second (64 teams) West Second (64 teams) West Second (64 teams) Southeast Second (64 teams) Midwest Second (64 teams) East Second (64 teams) Southeast Second (64 teams) East Second (64 teams) East Second (64 teams) East Second (65 teams)	Alabama Purdue San Francisco Penn (1/9) Texas A&M (3/6) Pittsburgh (2/10) James Madison (1/9) James Madison (2/10) Temple (1/8) Notre Dame (2/7) Alabama-Birmingham (3/6) Michigan (1/9) Loyola Marymount (2/10) UCLA (2/7) Oklahoma (8/1) Villanova (1/9) Alabama (4/5) Rhode Island (1/8) Boston College (1/9) lowa State (2/7) Texas Tech (6/3) Colorado (1/9) UNC Charlotte (1/8) Stanford (8/1) Penn State (2/7) Texas (6/3) lowa State (1/8) George Mason (3/11) Michigan State (1/9) Arkansas (1/9) LSU (1/8) Washington (2/7)	L W L L (2 OT) W W W W W W W W W W W W W W W W W U U U U U U W W U U U W	64-79 69-66 64-68 71-72 61-78 74-57 52-50 68-49 77-59 109-97 123-97 88-81 79-77 84-69 64-55 112-67 72-75 73-51 73-92 73-56 93-83 60-53 74-82 75-78 92-65 60-65 81-67 108-77 84-70 86-83	Dayton, Ohio Raleigh, N.C. Tempe, Ariz. Raleigh, N.C. Denton, Texas El Paso, Texas Charlotte, N.C. Greensboro, N.C. Charlotte, N.C. South Bend, Ind. Ogden, Utah Charlotte, N.C. Salt Lake City, Utah Atlanta, Ga. Austin, Texas Syracuse, N.Y. Cincinnati, Ohio Winston-Salem, N.C. Landover, Md. Tallahassee, Fla. Richmond, Va. Winston-Salem, N.C. Hartford, Conn. Birmingham, Ala. New Orleans, La. Denver, Colo. Charlotte, N.C. Dayton, Ohio Winston-Salem, N.C. Raleigh, N.C. Greensboro, N.C. Charlotte, N.C. Charlotte, N.C. Charlotte, N.C. Charlotte, N.C. Charlotte, N.C.	Univ. of Dayton Arena Reynolds Coliseum Univ. Activities Center Reynolds Coliseum NTSU Coliseum Special Events Center Charlotte Coliseum Greensboro Coliseum Joyce Athletic Center Charlotte Coliseum Huntsman Center Omni Erwin Center Carrier Dome Riverfront Coliseum Joel Coliseum US Air Arena Leon County CC Richmond Coliseum Hartford Civic Center Jefferson Civic Center Superdome Pepsi Center Charlotte Coliseum Carrier Dome Riverfront Coliseum US Air Arena Leon County CC Richmond Coliseum Joel Coliseum Hartford Civic Center Jefferson Civic Center Charlotte Coliseum Univ. of Dayton Arena Joel Coliseum RBC Center Greensboro Coliseum Time Warner Cable Arena
1976 1977 1978 1979 1980 1981 1982 1983 1984 1985 1986 1987 1990 1991 1992 1993 1994 1995 1996 1997 2001 2001 2004 2005 2006 2007 2008 2009 2011 2012	March 13 March 12 March 11 March 11 March 11 March 15 March 15 March 15 March 17 March 16 March 15 March 16 March 17 March 10 March 17 March 10 March 19 March 17 March 21 March 20 March 19 March 19 March 19 March 19 March 10 March 10 March 10 March 11 March 12 March 12 March 13 March 14 March 19 March 18 March 20 March 19 March 19 March 10 March 10 March 11 March 12 March 12 March 20 March 19 March 23 March 21	Mideast First* (32 teams) East First* (32 teams) West First* (32 teams) East Second (40 teams) Midwest Second (48 teams) East Second (64 teams) West Second (64 teams) West Second (64 teams) West Second (64 teams) Southeast Second (64 teams) West Second (64 teams) East Second (64 teams) Southeast Second (64 teams) East Second (64 teams) East Second (65 teams) South Second (65 teams) East Second (65 teams)	Alabama Purdue San Francisco Penn (1/9) Texas A&M (3/6) Pittsburgh (2/10) James Madison (2/10) Temple (1/8) Notre Dame (2/7) Alabama-Birmingham (3/6) Michigan (1/9) Loyola Marymount (2/10) UCLA (2/7) Oklahoma (8/1) Villanova (1/9) Alabama (4/5) Rhode Island (1/8) Boston College (1/9) lowa State (2/7) Texas Tech (6/3) Colorado (1/9) UNC Charlotte (1/8) Stanford (8/1) Penn State (2/7) Texas (6/3) lowa State (1/8) George Mason (3/11) Michigan State (1/9) Arkansas (1/9) LSU (1/8)	L W L L (2 OT) W W W W W W W W W W W W W W W W W U U U U U U W W U U U W	64-79 69-66 64-68 71-72 61-78 74-57 52-50 68-49 77-66 60-58 77-59 109-97 123-97 88-81 79-77 84-69 64-55 112-67 72-75 73-51 73-92 73-56 93-83 60-53 74-82 75-78 92-65 60-65 81-67 108-77 84-70 86-83 87-73	Dayton, Ohio Raleigh, N.C. Tempe, Ariz. Raleigh, N.C. Denton, Texas El Paso, Texas Charlotte, N.C. Greensboro, N.C. Charlotte, N.C. South Bend, Ind. Ogden, Utah Charlotte, N.C. Salt Lake City, Utah Atlanta, Ga. Austin, Texas Syracuse, N.Y. Cincinnati, Ohio Winston-Salem, N.C. Landover, Md. Tallahassee, Fla. Richmond, Va. Winston-Salem, N.C. Hartford, Conn. Birmingham, Ala. New Orleans, La. Denver, Colo. Charlotte, N.C. Dayton, Ohio Winston-Salem, N.C. Raleigh, N.C. Raleigh, N.C. Greensboro, N.C. Charlotte, N.C. Charlotte, N.C. Charlotte, N.C. Charlotte, N.C. Careensboro, N.C. Charlotte, N.C. Charlotte, N.C. Charlotte, N.C. Charlotte, N.C. Charlotte, N.C. Creensboro, N.C. Charlotte, N.C. Creensboro, N.C.	Univ. of Dayton Arena Reynolds Coliseum Univ. Activities Center Reynolds Coliseum NTSU Coliseum Special Events Center Charlotte Coliseum Greensboro Coliseum Charlotte Coliseum Joyce Athletic Center Dee Events Center Charlotte Coliseum Huntsman Center Charlotte Coliseum Huntsman Center Carrier Dome Riverfront Coliseum Joel Coliseum US Air Arena Leon County CC Richmond Coliseum Hartford Civic Center Jefferson Civic Center Superdome Pepsi Center Charlotte Coliseum Univ. of Dayton Arena Joel Coliseum Univ. of Dayton Arena Joel Coliseum RBC Center Greensboro Coliseum
1976 1977 1978 1979 1980 1981 1982 1983 1984 1985 1986 1987 1988 1990 1991 1992 1993 1994 1995 1996 1997 1998 2000 2001 2004 2005 2006 2007 2008 2009 2011	March 13 March 12 March 11 March 11 March 11 March 15 March 15 March 19 March 16 March 15 March 16 March 17 March 10 March 17 March 18 March 19 March 19 March 19 March 10 March 10 March 10 March 11 March 11 March 12 March 14 March 19 March 14 March 19 March 20 March 20 March 20 March 20 March 21 March 21 March 21 March 21	Mideast First* (32 teams) East First* (32 teams) West First* (32 teams) East Second (40 teams) Midwest Second (48 teams) East Second (64 teams) West Second (64 teams) West Second (64 teams) West Second (64 teams) Southeast Second (64 teams) Midwest Second (64 teams) East Second (64 teams) Southeast Second (64 teams) East Second (64 teams) East Second (64 teams) East Second (65 teams)	Alabama Purdue San Francisco Penn (1/9) Texas A&M (3/6) Pittsburgh (2/10) James Madison (1/9) James Madison (2/10) Temple (1/8) Notre Dame (2/7) Alabama-Birmingham (3/6) Michigan (1/9) Loyola Marymount (2/10) UCLA (2/7) Oklahoma (8/1) Villanova (1/9) Alabama (4/5) Rhode Island (1/8) Boston College (1/9) lowa State (2/7) Texas Tech (6/3) Colorado (1/9) UNC Charlotte (1/8) Stanford (8/1) Penn State (2/7) Texas (6/3) lowa State (1/8) George Mason (3/11) Michigan State (1/9) Arkansas (1/9) LSU (1/8) Washington (2/7)	L W L L (2 OT) W W W W W W W W W W W W W W W W W U U U U U U W W U U U W	64-79 69-66 64-68 71-72 61-78 74-57 52-50 68-49 77-59 109-97 123-97 88-81 79-77 84-69 64-55 112-67 72-75 73-51 73-92 73-56 93-83 60-53 74-82 75-78 92-65 60-65 81-67 108-77 84-70 86-83	Dayton, Ohio Raleigh, N.C. Tempe, Ariz. Raleigh, N.C. Denton, Texas El Paso, Texas Charlotte, N.C. Greensboro, N.C. Charlotte, N.C. South Bend, Ind. Ogden, Utah Charlotte, N.C. Salt Lake City, Utah Atlanta, Ga. Austin, Texas Syracuse, N.Y. Cincinnati, Ohio Winston-Salem, N.C. Landover, Md. Tallahassee, Fla. Richmond, Va. Winston-Salem, N.C. Hartford, Conn. Birmingham, Ala. New Orleans, La. Denver, Colo. Charlotte, N.C. Dayton, Ohio Winston-Salem, N.C. Raleigh, N.C. Greensboro, N.C. Charlotte, N.C. Charlotte, N.C. Charlotte, N.C. Charlotte, N.C. Charlotte, N.C.	Univ. of Dayton Arena Reynolds Coliseum Univ. Activities Center Reynolds Coliseum NTSU Coliseum Special Events Center Charlotte Coliseum Greensboro Coliseum Joyce Athletic Center Charlotte Coliseum Huntsman Center Omni Erwin Center Carrier Dome Riverfront Coliseum Joel Coliseum US Air Arena Leon County CC Richmond Coliseum Hartford Civic Center Jefferson Civic Center Superdome Pepsi Center Charlotte Coliseum Carrier Dome Riverfront Coliseum US Air Arena Leon County CC Richmond Coliseum Joel Coliseum Hartford Civic Center Jefferson Civic Center Charlotte Coliseum Univ. of Dayton Arena Joel Coliseum RBC Center Greensboro Coliseum Time Warner Cable Arena
1976 1977 1978 1979 1980 1981 1982 1983 1984 1985 1986 1987 1990 1991 1992 1993 1994 1995 1996 1997 2001 2001 2004 2005 2006 2007 2008 2009 2011 2012	March 13 March 12 March 11 March 11 March 19 March 15 March 13 March 17 March 16 March 15 March 16 March 15 March 17 March 16 March 17 March 19 March 19 March 17 March 20 March 20 March 20 March 19 March 17 March 17 March 17 March 17 March 20 March 20 March 19 March 19 March 17 March 17 March 17 March 19 March 19 March 19 March 10 March 11 March 19 March 11 March 12 March 13 March 20 March 19 March 10 March 11 March 20 March 12 March 20 March 13 March 20 March 14 March 20 March 17 March 20 March 17 March 20 March 18	Mideast First* (32 teams) East First* (32 teams) West First* (32 teams) Bast Second (40 teams) Midwest Second (48 teams) East Second (48 teams) Southeast Second (64 teams) West Second (64 teams) East Second (64 teams) Southeast Second (64 teams) Midwest Second (64 teams) Southeast Second (64 teams) Southeast Second (64 teams) East Second (64 teams) Southeast Second (64 teams) East Second (64 teams) Southeast Second (64 teams) East Second (64 teams) East Second (64 teams) Southeast Second (64 teams) Southeast Second (64 teams) East Second (65 teams) South Second (65 teams) South Second (65 teams) East Second (68 teams) Midwest Second (68 teams)	Alabama Purdue San Francisco Penn (1/9) Texas A&M (3/6) Pittsburgh (2/10) James Madison (1/9) James Madison (2/10) Temple (1/8) Notre Dame (2/7) Alabama-Birmingham (3/6) Michigan (1/9) Loyola Marymount (2/10) UCLA (2/7) Oklahoma (8/1) Villanova (1/9) Alabama (4/5) Rhode Island (1/8) Boston College (1/9) Iowa State (2/7) Texas Tech (6/3) Colorado (1/9) UNC Charlotte (1/8) Stanford (8/1) Penn State (2/7) Texas (6/3) Iowa State (1/8) George Mason (3/11) Michigan State (1/9) LSU (1/8) Washington (2/7) Creighton (1/8)	L W L L L (2 OT) W W W W W W W W W W W W W U L W U L W W W W	64-79 69-66 64-68 71-72 61-78 74-57 52-50 68-49 77-66 60-58 77-59 109-97 123-97 88-81 79-77 84-69 64-55 112-67 72-75 73-51 73-92 73-56 93-83 60-53 74-82 75-78 92-65 60-65 81-67 108-77 84-70 86-83 87-73	Dayton, Ohio Raleigh, N.C. Tempe, Ariz. Raleigh, N.C. Denton, Texas El Paso, Texas Charlotte, N.C. Greensboro, N.C. Charlotte, N.C. South Bend, Ind. Ogden, Utah Charlotte, N.C. Salt Lake City, Utah Atlanta, Ga. Austin, Texas Syracuse, N.Y. Cincinnati, Ohio Winston-Salem, N.C. Landover, Md. Tallahassee, Fla. Richmond, Va. Winston-Salem, N.C. Hartford, Conn. Birmingham, Ala. New Orleans, La. Denver, Colo. Charlotte, N.C. Dayton, Ohio Winston-Salem, N.C. Raleigh, N.C. Raleigh, N.C. Greensboro, N.C. Charlotte, N.C. Charlotte, N.C. Charlotte, N.C. Charlotte, N.C. Careensboro, N.C. Charlotte, N.C. Charlotte, N.C. Charlotte, N.C. Charlotte, N.C. Charlotte, N.C. Creensboro, N.C. Charlotte, N.C. Creensboro, N.C.	Univ. of Dayton Arena Reynolds Coliseum Univ. Activities Center Reynolds Coliseum NTSU Coliseum Special Events Center Charlotte Coliseum Greensboro Coliseum Joyce Athletic Center Charlotte Coliseum Huntsman Center Charlotte Coliseum Huntsman Center Carrier Dome Riverfront Coliseum US Air Arena Leon County CC Richmond Coliseum Hartford Civic Center Jefferson Civic Center Superdome Pepsi Center Charlotte Coliseum Joel Coliseum US Air Arena Leon County CC Richmond Coliseum Hartford Civic Center Jefferson Civic Center Superdome Pepsi Center Charlotte Coliseum Univ. of Dayton Arena Joel Coliseum RBC Center Greensboro Coliseum Time Warner Cable Arena Greensboro Coliseum
1976 1977 1978 1979 1980 1981 1982 1983 1984 1985 1986 1987 1988 1990 1991 1992 1993 1994 1995 1996 1997 2000 2001 2004 2005 2006 2007 2008 2009 2011 2012 2013	March 13 March 12 March 11 March 11 March 11 March 15 March 15 March 13 March 17 March 16 March 15 March 16 March 17 March 16 March 17 March 19 March 17 March 19 March 17 March 20 March 20 March 19 March 17 March 19 March 17 March 17 March 17 March 19 March 17 March 19 March 19 March 19 March 19 March 19 March 19 March 20 March 19 March 17 March 23 March 21 March 20 March 20 March 19 March 17 March 23 March 21 March 20 March 18 March 20 March 18	Mideast First* (32 teams) East First* (32 teams) West First* (32 teams) Bast Second (40 teams) Midwest Second (48 teams) East Second (48 teams) Southeast Second (64 teams) West Second (64 teams) West Second (64 teams) West Second (64 teams) Southeast Second (64 teams) Midwest Second (64 teams) East Second (64 teams) Southeast Second (64 teams) East Second (64 teams) Southeast Second (64 teams) East Second (64 teams) East Second (64 teams) East Second (64 teams) Southeast Second (64 teams) East Second (64 teams) Southeast Second (64 teams) East Second (64 teams) East Second (64 teams) East Second (65 teams) South Second (65 teams) East Second (68 teams) Midwest Second (68 teams) Midwest Second (68 teams) South Second (68 teams)	Alabama Purdue San Francisco Penn (1/9) Texas A&M (3/6) Pittsburgh (2/10) James Madison (1/9) James Madison (2/10) Temple (1/8) Notre Dame (2/7) Alabama-Birmingham (3/6) Michigan (1/9) Loyola Marymount (2/10) UCLA (2/7) Oklahoma (8/1) Villanova (1/9) Alabama (4/5) Rhode Island (1/8) Boston College (1/9) lowa State (2/7) Texas Tech (6/3) Colorado (1/9) UNC Charlotte (1/8) Stanford (8/1) Penn State (2/7) Texas (6/3) lowa State (1/8) George Mason (3/11) Michigan State (1/9) LSU (1/8) Washington (2/7) Creighton (1/8) Kansas (8/1)	L W L L L (2 OT) W W W W W W W W W W W W W W U U U U U	64-79 69-66 64-68 71-72 61-78 74-57 52-50 68-49 77-66 60-58 77-59 109-97 123-97 88-81 79-77 84-69 64-55 112-67 72-75 73-51 73-92 73-56 93-83 60-53 74-82 75-78 92-65 60-65 81-67 108-77 84-70 88-83 87-73 58-70	Dayton, Ohio Raleigh, N.C. Tempe, Ariz. Raleigh, N.C. Denton, Texas El Paso, Texas Charlotte, N.C. Greensboro, N.C. Charlotte, N.C. South Bend, Ind. Ogden, Utah Charlotte, N.C. Salt Lake City, Utah Atlanta, Ga. Austin, Texas Syracuse, N.Y. Cincinnati, Ohio Winston-Salem, N.C. Landover, Md. Tallahassee, Fla. Richmond, Va. Winston-Salem, N.C. Hartford, Conn. Birmingham, Ala. New Orleans, La. Denver, Colo. Charlotte, N.C. Dayton, Ohio Winston-Salem, N.C. Raleigh, N.C. Greensboro, N.C. Charlotte, N.C. Greensboro, N.C. Charlotte, N.C. Greensboro, N.C. Charlotte, N.C. Greensboro, N.C. Kansas City, Mo.	Univ. of Dayton Arena Reynolds Coliseum Univ. Activities Center Reynolds Coliseum NTSU Coliseum Special Events Center Charlotte Coliseum Greensboro Coliseum Joyce Athletic Center Charlotte Coliseum Huntsman Center Carrier Dome Riverfront Coliseum Joel Coliseum Joel Coliseum Huntsman Center Carrier Dome Riverfront Coliseum Joel Coliseum US Air Arena Leon County CC Richmond Coliseum Joel Coliseum Hartford Civic Center Superdome Pepsi Center Charlotte Coliseum Univ. of Dayton Arena Joel Coliseum RBC Center Greensboro Coliseum Time Warner Cable Arena Greensboro Coliseum Sprint Center
1976 1977 1978 1979 1980 1981 1982 1983 1984 1985 1986 1987 1989 1990 1991 1992 1993 1994 1995 1996 1997 1998 2000 2001 2004 2005 2006 2007 2008 2009 2011 2013 2013 2014	March 13 March 12 March 11 March 11 March 11 March 15 March 15 March 13 March 19 March 16 March 16 March 15 March 16 March 17 March 16 March 17 March 19 March 17 March 19 March 17 March 19 March 17 March 21 March 20 March 20 March 19 March 17 March 15 March 15 March 17 March 15 March 17 March 17 March 19 March 17 March 19 March 10 March 10 March 10 March 11 March 20 March 20 March 20 March 20 March 21 March 21 March 22 March 20 March 20 March 20 March 21 March 20 March 21 March 22 March 23	Mideast First* (32 teams) East First* (32 teams) West First* (32 teams) East Second (40 teams) Midwest Second (48 teams) East Second (48 teams) Southeast Second (64 teams) West Second (64 teams) West Second (64 teams) East Second (64 teams) Midwest Second (64 teams) East Second (64 teams) Southeast Second (64 teams) East Second (64 teams) Southeast Second (64 teams) East Second (64 teams) East Second (64 teams) East Second (64 teams) East Second (64 teams) Southeast Second (64 teams) East Second (64 teams) Southeast Second (64 teams) Southeast Second (64 teams) East Second (64 teams) East Second (65 teams) South Second (65 teams) East Second (68 teams) South Second (68 teams) South Second (68 teams) East Second (68 teams) Midwest Second (68 teams) East Second (68 teams) East Second (68 teams)	Alabama Purdue San Francisco Penn (1/9) Texas A&M (3/6) Pittsburgh (2/10) James Madison (1/9) James Madison (2/10) Temple (1/8) Notre Dame (2/7) Alabama-Birmingham (3/6) Michigan (1/9) Loyola Marymount (2/10) UCLA (2/7) Oklahoma (8/1) Villanova (1/9) Alabama (4/5) Rhode Island (1/8) Boston College (1/9) lowa State (2/7) Texas Tech (6/3) Colorado (1/9) UNC Charlotte (1/8) Stanford (8/1) Penn State (2/7) Texas (6/3) lowa State (1/8) George Mason (3/11) Michigan State (1/9) LSU (1/8) Washington (2/7) Creighton (1/8) Kansas (8/1) lowa State (6/3)	L W L L (2 OT) W W W W W W W W W W W W W W W U L W W U L W W U L W W U L W W W U L W W W W	64-79 69-66 64-68 71-72 61-78 74-57 52-50 68-49 77-66 60-58 77-59 109-97 123-97 88-81 79-77 84-69 64-55 112-67 72-75 73-51 73-92 73-56 93-83 74-82 75-78 92-65 60-65 81-67 108-77 84-70 86-83 87-73 85-870 83-85	Dayton, Ohio Raleigh, N.C. Tempe, Ariz. Raleigh, N.C. Denton, Texas El Paso, Texas Charlotte, N.C. Greensboro, N.C. Charlotte, N.C. South Bend, Ind. Ogden, Utah Charlotte, N.C. Salt Lake City, Utah Atlanta, Ga. Austin, Texas Syracuse, N.Y. Cincinnati, Ohio Winston-Salem, N.C. Landover, Md. Tallahassee, Fla. Richmond, Va. Winston-Salem, N.C. Hartford, Conn. Birmingham, Ala. New Orleans, La. Denver, Colo. Charlotte, N.C. Dayton, Ohio Winston-Salem, N.C. Raleigh, N.C. Greensboro, N.C. Charlotte, N.C. Greensboro, N.C. Charlotte, N.C. Greensboro, N.C. Charlotte, N.C. Greensboro, N.C. Kansas City, Mo. San Antonio, Texas	Univ. of Dayton Arena Reynolds Coliseum Univ. Activities Center Reynolds Coliseum NTSU Coliseum Special Events Center Charlotte Coliseum Greensboro Coliseum Charlotte Coliseum Joyce Athletic Center Dee Events Center Charlotte Coliseum Huntsman Center Omni Erwin Center Carrier Dome Riverfront Coliseum Joel Coliseum US Air Arena Leon County CC Richmond Coliseum Hartford Civic Center Superdome Pepsi Center Charlotte Coliseum Us Air Arena Leon County CC Richmond Coliseum Joel Coliseum Hartford Civic Center Superdome Pepsi Center Charlotte Coliseum Univ. of Dayton Arena Joel Coliseum RBC Center Greensboro Coliseum Time Warner Cable Arena Greensboro Coliseum Sprint Center
1976 1977 1978 1979 1980 1981 1982 1983 1984 1985 1986 1987 1988 1999 1990 1991 1992 1993 1994 1995 1996 1997 1998 2000 2001 2004 2005 2006 2007 2008 2009 2011 2012 2013 2014 2015 2016	March 13 March 12 March 11 March 11 March 11 March 15 March 15 March 19 March 16 March 15 March 16 March 15 March 17 March 16 March 17 March 17 March 19 March 17 March 20 March 20 March 20 March 19 March 17 March 15 March 14 March 19 March 17 March 18 March 20 March 19 March 20 March 20 March 20 March 20 March 19 March 19 March 17 March 23 March 21 March 24 March 24 March 24 March 23 March 21 March 19	Mideast First* (32 teams) East First* (32 teams) West First* (32 teams) East Second (40 teams) Midwest Second (48 teams) East Second (64 teams) West Second (64 teams) West Second (64 teams) West Second (64 teams) Southeast Second (64 teams) Midwest Second (64 teams) East Second (65 teams) East Second (66 teams) East Second (68 teams) Midwest Second (68 teams) East Second (68 teams)	Alabama Purdue San Francisco Penn (1/9) Texas A&M (3/6) Pittsburgh (2/10) James Madison (1/9) James Madison (2/10) Temple (1/8) Notre Dame (2/7) Alabama-Birmingham (3/6) Michigan (1/9) Loyola Marymount (2/10) UCLA (2/7) Oklahoma (8/1) Villanova (1/9) Alabama (4/5) Rhode Island (1/8) Boston College (1/9) lowa State (2/7) Texas Tech (6/3) Colorado (1/9) UNC Charlotte (1/8) Stanford (8/1) Penn State (2/7) Texas (6/3) lowa State (1/8) George Mason (3/11) Michigan State (1/9) Arkansas (1/9) LSU (1/8) Washington (2/7) Creighton (1/8) Kansas (8/1) lowa State (6/3) Providence (1/9)	L W L L L (2 OT) W W W W W W W W W W W W W W W W W W W	64-79 69-66 64-68 71-72 61-78 74-57 52-50 68-49 77-59 109-97 123-97 88-81 79-77 84-69 64-55 112-67 72-75 73-51 73-92 73-56 93-83 60-53 74-82 75-78 92-65 60-65 81-67 108-77 84-70 86-83 87-73 88-78 88-66	Dayton, Ohio Raleigh, N.C. Tempe, Ariz. Raleigh, N.C. Denton, Texas El Paso, Texas Charlotte, N.C. Greensboro, N.C. Charlotte, N.C. South Bend, Ind. Ogden, Utah Charlotte, N.C. Salt Lake City, Utah Atlanta, Ga. Austin, Texas Syracuse, N.Y. Cincinnati, Ohio Winston-Salem, N.C. Landover, Md. Tallahassee, Fla. Richmond, Va. Winston-Salem, N.C. Hartford, Conn. Birmingham, Ala. New Orleans, La. Denver, Colo. Charlotte, N.C. Dayton, Ohio Winston-Salem, N.C. Raleigh, N.C. Greensboro, N.C. Charlotte, N.C. Careensboro, N.C. Kansas City, Mo. San Antonio, Texas Jacksonville, Fla. Raleigh, N.C.	Univ. of Dayton Arena Reynolds Coliseum Univ. Activities Center Reynolds Coliseum NTSU Coliseum Special Events Center Charlotte Coliseum Greensboro Coliseum Joyce Athletic Center Charlotte Coliseum Huntsman Center Omni Erwin Center Carrier Dome Riverfront Coliseum Joel Coliseum US Air Arena Leon County CC Richmond Coliseum Hartford Civic Center Jefferson Civic Center Superdome Pepsi Center Charlotte Coliseum Univ. of Dayton Arena Joel Coliseum Time Warner Cable Arena Greensboro Coliseum Univ. Coliseum Univ. Coliseum Univ. of Dayton Arena Joel Coliseum RBC Center Greensboro Coliseum Time Warner Cable Arena Greensboro Coliseum Sprint Center Veterans Memorial Arena PNC Arena
1976 1977 1978 1979 1980 1981 1982 1983 1984 1985 1986 1987 1990 1991 1992 1993 1994 1995 1996 1997 2001 2004 2005 2007 2008 2007 2008 2007 2012 2013 2014 2015 2016 2017	March 13 March 12 March 12 March 11 March 9 March 15 March 13 March 17 March 16 March 15 March 16 March 17 March 19 March 17 March 19 March 17 March 19 March 17 March 10 March 10 March 11 March 11 March 12 March 12 March 14 March 19 March 17 March 18 March 10 March 11 March 20 March 20 March 11 March 20 March 21 March 23 March 21 March 23 March 21 March 23 March 21 March 19 March 19 March 19 March 19	Mideast First* (32 teams) East First* (32 teams) West First* (32 teams) East Second (40 teams) Midwest Second (48 teams) East Second (48 teams) Southeast Second (64 teams) West Second (64 teams) East Second (64 teams) Southeast Second (64 teams) Midwest Second (64 teams) Southeast Second (64 teams) Southeast Second (64 teams) East Second (64 teams) Southeast Second (64 teams) Southeast Second (64 teams) East Second (64 teams) Southeast Second (64 teams) East Second (64 teams) East Second (64 teams) Southeast Second (64 teams) East Second (64 teams) East Second (65 teams) South Second (65 teams) South Second (65 teams) East Second (65 teams) East Second (65 teams) East Second (65 teams) East Second (68 teams) East Second (68 teams) South Second (68 teams) East Second (68 teams) South Second (68 teams) East Second (68 teams) South Second (68 teams) East Second (68 teams)	Alabama Purdue San Francisco Penn (1/9) Texas A&M (3/6) Pittsburgh (2/10) James Madison (1/9) James Madison (2/10) Temple (1/8) Notre Dame (2/7) Alabama-Birmingham (3/6) Michigan (1/9) Loyola Marymount (2/10) UCLA (2/7) Oklahoma (8/1) Villanova (1/9) Alabama (4/5) Rhode Island (1/8) Boston College (1/9) lowa State (2/7) Texas Tech (6/3) Colorado (1/9) UNC Charlotte (1/8) Stanford (8/1) Penn State (2/7) Texas (6/3) lowa State (1/8) George Mason (3/11) Michigan State (1/9) LSU (1/8) Washington (2/7) Creighton (1/8) Kansas (8/1) lowa State (6/3) Arkansas (4/5) Providence (1/9) Arkansas (1/9) Arkansas (1/8)	L W L L L (2 OT) W W W W W W W W W W W W W W W W U L W U L W W U L W U L W W U L W W W W	64-79 69-66 64-68 71-72 61-78 74-57 52-50 68-49 77-66 60-58 77-59 109-97 129-97 88-81 79-77 84-69 64-55 112-67 72-75 73-51 73-92 73-56 93-83 60-53 74-82 75-78 92-65 60-65 81-67 108-77 84-70 84-83 87-73 88-83 87-73 88-78 85-66 72-65	Dayton, Ohio Raleigh, N.C. Tempe, Ariz. Raleigh, N.C. Denton, Texas El Paso, Texas Charlotte, N.C. Greensboro, N.C. Charlotte, N.C. South Bend, Ind. Ogden, Utah Charlotte, N.C. Salt Lake City, Utah Atlanta, Ga. Austin, Texas Syracuse, N.Y. Cincinnati, Ohio Winston-Salem, N.C. Landover, Md. Tallahassee, Fla. Richmond, Va. Winston-Salem, N.C. Hartford, Conn. Birmingham, Ala. New Orleans, La. Denver, Colo. Charlotte, N.C. Dayton, Ohio Winston-Salem, N.C. Raleigh, N.C. Greensboro, N.C. Charlotte, N.C. Greensboro, N.C. Kansas City, Mo. San Antonio, Texas Jacksonville, Fla. Raleigh, N.C. Greenville, Fla. Raleigh, N.C. Greenville, Fla. Raleigh, N.C.	Univ. of Dayton Arena Reynolds Coliseum Univ. Activities Center Reynolds Coliseum NTSU Coliseum Special Events Center Charlotte Coliseum Greensboro Coliseum Joyce Athletic Center Charlotte Coliseum Huntsman Center Charlotte Coliseum Huntsman Center Carrier Dome Riverfront Coliseum Joel Coliseum US Air Arena Leon County CC Richmond Coliseum Joel Coliseum Hartford Civic Center Superdome Pepsi Center Charlotte Coliseum US Air Arena Leon County CC Richmond Coliseum Joel Coliseum Hartford Civic Center Jefferson Civic Center Superdome Repsi Center Charlotte Coliseum Univ. of Dayton Arena Joel Coliseum RBC Center Greensboro Coliseum Time Warner Cable Arena Greensboro Coliseum Sprint Center AT&T Center Veterans Memorial Arena PNC Arena Bon Secours Wellness Arena
1976 1977 1978 1979 1980 1981 1982 1983 1984 1985 1986 1987 1988 1999 1990 1991 1992 1993 1994 1995 1996 1997 1998 2000 2001 2004 2005 2006 2007 2008 2009 2011 2012 2013 2014 2015 2016	March 13 March 12 March 11 March 11 March 11 March 15 March 15 March 19 March 16 March 15 March 16 March 15 March 17 March 16 March 17 March 17 March 19 March 17 March 20 March 20 March 20 March 19 March 17 March 15 March 14 March 19 March 17 March 18 March 20 March 19 March 20 March 20 March 20 March 20 March 19 March 19 March 17 March 23 March 21 March 24 March 24 March 24 March 23 March 21 March 19	Mideast First* (32 teams) East First* (32 teams) West First* (32 teams) East Second (40 teams) Midwest Second (48 teams) East Second (64 teams) West Second (64 teams) West Second (64 teams) West Second (64 teams) Southeast Second (64 teams) Midwest Second (64 teams) East Second (65 teams) East Second (66 teams) East Second (68 teams) Midwest Second (68 teams) East Second (68 teams)	Alabama Purdue San Francisco Penn (1/9) Texas A&M (3/6) Pittsburgh (2/10) James Madison (1/9) James Madison (2/10) Temple (1/8) Notre Dame (2/7) Alabama-Birmingham (3/6) Michigan (1/9) Loyola Marymount (2/10) UCLA (2/7) Oklahoma (8/1) Villanova (1/9) Alabama (4/5) Rhode Island (1/8) Boston College (1/9) lowa State (2/7) Texas Tech (6/3) Colorado (1/9) UNC Charlotte (1/8) Stanford (8/1) Penn State (2/7) Texas (6/3) lowa State (1/8) George Mason (3/11) Michigan State (1/9) Arkansas (1/9) LSU (1/8) Washington (2/7) Creighton (1/8) Kansas (8/1) lowa State (6/3) Providence (1/9)	L W L L L (2 OT) W W W W W W W W W W W W W W W W U L W W L W U L W W U L W W W W	64-79 69-66 64-68 71-72 61-78 74-57 52-50 68-49 77-59 109-97 123-97 88-81 79-77 84-69 64-55 112-67 72-75 73-51 73-92 73-56 93-83 60-53 74-82 75-78 92-65 60-65 81-67 108-77 84-70 86-83 87-73 88-78 88-66	Dayton, Ohio Raleigh, N.C. Tempe, Ariz. Raleigh, N.C. Denton, Texas El Paso, Texas Charlotte, N.C. Greensboro, N.C. Charlotte, N.C. South Bend, Ind. Ogden, Utah Charlotte, N.C. Salt Lake City, Utah Atlanta, Ga. Austin, Texas Syracuse, N.Y. Cincinnati, Ohio Winston-Salem, N.C. Landover, Md. Tallahassee, Fla. Richmond, Va. Winston-Salem, N.C. Hartford, Conn. Birmingham, Ala. New Orleans, La. Denver, Colo. Charlotte, N.C. Dayton, Ohio Winston-Salem, N.C. Raleigh, N.C. Greensboro, N.C. Charlotte, N.C. Careensboro, N.C. Kansas City, Mo. San Antonio, Texas Jacksonville, Fla. Raleigh, N.C.	Univ. of Dayton Arena Reynolds Coliseum Univ. Activities Center Reynolds Coliseum NTSU Coliseum Special Events Center Charlotte Coliseum Greensboro Coliseum Joyce Athletic Center Charlotte Coliseum Huntsman Center Omni Erwin Center Carrier Dome Riverfront Coliseum Joel Coliseum US Air Arena Leon County CC Richmond Coliseum Hartford Civic Center Jefferson Civic Center Superdome Pepsi Center Charlotte Coliseum Univ. of Dayton Arena Joel Coliseum Time Warner Cable Arena Greensboro Coliseum Univ. Coliseum Univ. Coliseum Univ. of Dayton Arena Joel Coliseum RBC Center Greensboro Coliseum Time Warner Cable Arena Greensboro Coliseum Sprint Center Veterans Memorial Arena PNC Arena

		27-9 in regional semifinals, including 2		W/I	CCODE	CITE	ADENA
YEAR	DATE	ROUND	OPPONENT (Seeds)	W/L	SCORE	SITE Madiana Win	ARENA
1941	March 21	East Semifinal* (round of eight)	Pittsburgh	L	20-26	Madison, Wis.	Wisconsin Field House
946	March 21	East Semifinal* (round of eight)	NYU	W	57-49	New York, N.Y.	Madison Square Garden
957	March 15	East Semifinal (round of 16)	Canisius	W	87-75	Philadelphia, Pa.	Palestra
967	March 17	East Semifinal (round of 16)	Princeton	W (OT)	78-70	College Park, Md.	Cole Field House
968	March 15	East Semifinal (round of 16)	St. Bonaventure	W	91-72	Raleigh, N.C.	Reynolds Coliseum
969	March 13	East Semifinal (round of 16)	Duquesne	W	79-78	College Park, Md.	Cole Field House
972	March 16	East Semifinal (round of 16)	South Carolina	W	92-69	Morgantown, W. Va.	WVU Coliseum
975	March 20	East Semifinal (Sweet 16)	Syracuse	L	76-78	Providence, R.I.	Providence Civic Center
977	March 17	East Semifinal (Sweet 16)	Notre Dame	W	79-77	College Park, Md.	Cole Field House
981	March 19	West Semifinal (Sweet 16)	Utah (2/3)	W	61-56	Salt Lake City, Utah	Special Events Center
982	March 19	East Semifinal (Sweet 16)	Alabama (1/4)	W	74-69	Raleigh, N.C.	Reynolds Coliseum
983	March 25	East Semifinal (Sweet 16)	Ohio State (2/3)	W	64-51	Syracuse, N.Y.	Carrier Dome
984	March 22	East Semifinal (Sweet 16)	Indiana (1/4)	L	68-72	Atlanta, Ga.	Omni
985	March 22	Southeast Semifinal (Sweet 16)	Auburn (2/11)	W	62-56	Birmingham, Ala.	Jefferson Coliseum
986	March 20	West Semifinal (Sweet 16)	Louisville (3/2)	L	79-94	Houston, Texas	Summit
987	March 19	East Semifinal (Sweet 16)	Notre Dame (1/5)	W	74-68	East Rutherford, N.J.	Meadowlands
988	March 25	West Semifinal (Sweet 16)	Michigan (2/3)	W	78-69	Seattle, Wash.	Kingdome
989	March 23	Southeast Semifinal (Sweet 16)	Michigan (2/3)	L	87-92	Lexington, Ky.	Rupp Arena
990	March 22	Midwest Semifinal (Sweet 16)	Arkansas (8/4)	L	73-96	Dallas, Texas	Reunion Arena
991	March 22	East Semifinal (Sweet 16)	Eastern Michigan (1/12)	W	93-67	East Rutherford, N.J.	Meadowlands
992	March 27	Southeast Semifinal (Sweet 16)	Ohio State (4/1)	L	73-80	Lexington, Ky.	Rupp Arena
993	March 26	East Semifinal (Sweet 16)	Arkansas (1/4)	W	80-74	East Rutherford, N.J.	Meadowlands
995	March 23	Southeast Semifinal (Sweet 16)	Georgetown (2/6)	W	74-64	Birmingham, Ala.	Jefferson Civic Center
997	March 21	East Semifinal (Sweet 16)	California (1/5)	W	63-57	Syracuse, N.Y.	Carrier Dome
998	March 19	East Semifinal (Sweet 16)	Michigan State (1/4)	W	73-58	Greensboro, N.C.	Greensboro Coliseum
000	March 24	South Semifinal (Sweet 16)	Tennessee (8/4)	W	74-69	Austin, Texas	Erwin Center
005	March 25	East Semifinal (Sweet 16)	Villanova (1/5)	W	67-66	Syracuse, N.Y.	Carrier Dome
007	March 23	East Semifinal (Sweet 16)	Southern California (1/5)	W	74-64	East Rutherford, N.J.	Meadowlands
008	March 27	East Semifinal (Sweet 16)	Washington State (1/4)	W	68-47	Charlotte, N.C.	Bobcats Arena
009	March 27	South Semifinal (Sweet 16)	Gonzaga (1/4)	W	98-77	Memphis, Tenn.	FedExForum
011	March 25	East Semifinal (Sweet 16)	Marquette (2/11)	W	81-63	Newark, N.J.	Prudential Center
012	March 23	Midwest Semifinal (Sweet 16)	Ohio (1/13)	W (OT)	73-65	St. Louis, Mo.	Edward Jones Dome
015	March 26	West Semifinal (Sweet 16)	Wisconsin (1/4)	¥¥ (O1)	72-79	Los Angeles, Calif.	STAPLES Center
015	March 25	East Semifinal (Sweet 16)		W	101-86		
016			Indiana (1/5)			Philadelphia, Pa.	Wells Fargo Center
	March 24	South Semifinal (Sweet 16)	Butler (1/4)	W	92-80	Memphis, Tenn.	FedExForum
019	March 29	Midwest Semifinal (Sweet 16)	Auburn (1/5)	L	80-97	Kansas City, Mo.	Sprint Center

 $^{^{\}star}$ the 1941 and 1946 East semifinals were round of eight games and are also listed there

REGION	REGIONAL FINAL/ELITE EIGHT (20-7 in regional finals, 20-8 in the round of eight) /EAR DATE ROUND OPPONENT (Seeds) W/L SCORE SITE ARENA													
YEAR	DATE	ROUND	OPPONENT (Seeds)	W/L	SCORE	SITE	ARENA							
1941	March 21	East Semifinal* (round of eight)	Pittsburgh	L	20-26	Madison, Wis.	Wisconsin Field House							
1946	March 21	East Semifinal* (round of eight)	NYU	W	57-49	New York, N.Y.	Madison Square Garden							
1946	March 23	East Final** (Final 4)	Ohio State	W (OT)	60-57	New York, N.Y.	Madison Square Garden							
1957	March 16	East Final (Elite 8)	Syracuse	W	67-58	Philadelphia, Pa.	Palestra							
1967	March 18	East Final (Elite 8)	Boston College	W	96-80	College Park, Md.	Cole Field House							
1968	March 16	East Final (Elite 8)	Davidson	W	70-66	Raleigh, N.C.	Reynolds Coliseum							
1969	March 15	East Final (Elite 8)	Davidson	W	87-85	College Park, Md.	Cole Field House							
1972	March 18	East Final (Elite 8)	Penn	W	73-59	Morgantown, W. Va.	WVU Coliseum							
1977	March 19	East Final (Elite 8)	Kentucky	W	79-72	College Park, Md.	Cole Field House							
1981	March 21	West Final (Elite 8)	Kansas State (2/8)	W	82-68	Salt Lake City, Utah	Special Events Center							
1982	March 21	East Final (Elite 8)	Villanova (1/3)	W	70-60	Raleigh, N.C.	Reynolds Coliseum							
1983	March 27	East Final (Elite 8)	Georgia (2/4)	L	77-82	Syracuse, N.Y.	Carrier Dome							
1985	March 24	Southeast Final (Elite 8)	Villanova (2/8)	L	44-56	Birmingham, Ala.	Jefferson Coliseum							
1987	March 21	East Final (Elite 8)	Syracuse (1/2)	L	75-79	East Rutherford, N.J.	Meadowlands							
1988	March 27	West Final (Elite 8)	Arizona (2/1)	L	52-70	Seattle, Wash.	Kingdome							
1991	March 24	East Final (Elite 8)	Temple (1/10)	W	75-72	East Rutherford, N.J.	Meadowlands							
1993	March 28	East Final (Elite 8)	Cincinnati (1/2)	W (OT)	75-68	East Rutherford, N.J.	Meadowlands							
1995	March 25	Southeast Final (Elite 8)	Kentucky (2/1)	W	74-61	Birmingham, Ala.	Jefferson Civic Center							
1997	March 23	East Final (Elite 8)	Louisville (1/6)	W	97-74	Syracuse, N.Y.	Carrier Dome							
1998	March 21	East Final (Elite 8)	Connecticut (1/2)	W	75-64	Greensboro, N.C.	Greensboro Coliseum							
2000	March 26	South Final (Elite 8)	Tulsa (8/7)	W	59-55	Austin, Texas	Erwin Center							
2005	March 27	East Final (Elite 8)	Wisconsin (1/6)	W	88-82	Syracuse, N.Y.	Carrier Dome							
2007	March 25	East Final (Elite 8)	Georgetown (1/2)	L (OT)	84-96	East Rutherford, N.J.	Meadowlands							
2008	March 29	East Final (Elite 8)	Louisville (1/3)	W	83-73	Charlotte, N.C.	Bobcats Arena							
2009	March 29	South Final (Elite 8)	Oklahoma (1/2)	W	72-60	Memphis, Tenn.	FedExForum							
2011	March 27	East Final (Elite 8)	Kentucky (2/4)	L	69-76	Newark, N.J.	Prudential Center							
2012	March 25	Midwest Final (Elite 8)	Kansas (1/2)	L	67-80	St. Louis, Mo.	Edward Jones Dome							
2016	March 27	East Final (Elite 8)	Notre Dame (1/6)	W	88-74	Philadelphia, Pa.	Wells Fargo Center							
2017	March 26	South Final (Elite 8)	Kentucky (1/2)	W	75-73	Memphis, Tenn.	FedExForum							

^{*} the 1941 and 1946 round of eight games were also regional semifinals and are listed there
**the 1946 regional final was the national semifinal and is also listed with the other national semifinal games that are listed as Final Four games

FINAL F	FINAL FOUR – NATIONAL SEMIFINAL (11-9) YEAR DATE ROUND OPPONENT (Seeds) W/J SCORE SITE ARENA													
YEAR	DATE	ROUND	OPPONENT (Seeds)	W/L	SCORE	SITE	ARENA							
1946	March 23	East Final*/National Semifinal	Ohio State	W (OT)	60-57	New York, N.Y.	Madison Square Garden							
1957	March 22	FF- National Semifinal	Michigan State	W (3 OT)	74-70	Kansas City, Mo.	Municipal Auditorium							
1967	March 24	FF- National Semifinal	Dayton	L	62-76	Louisville, Ky.	Freedom Hall							
1968	March 22	FF- National Semifinal	Ohio State	W	80-66	Los Angeles, Calif.	Sports Arena							
1969	March 20	FF- National Semifinal	Purdue	L	65-92	Louisville, Ky.	Freedom Hall							
1972	March 23	FF- National Semifinal	Florida State	L	75-79	Los Angeles, Calif.	Sports Arena							
1977	March 26	FF- National Semifinal	UNLV	W	84-83	Atlanta, Ga.	Omni							
1981	March 28	FF- National Semifinal	Virginia (2/1)	W	78-65	Philadelphia, Pa.	Spectrum							
1982	March 27	FF- National Semifinal	Houston (1/6)	W	68-63	New Orleans, La.	Superdome							
1991	March 30	FF- National Semifinal	Kansas (1/3)	L	73-79	Indianapolis, Ind.	Hoosier Dome							
1993	April 3	FF- National Semifinal	Kansas (1/2)	W	78-68	New Orleans, La.	Superdome							
1995	April 1	FF- National Semifinal	Arkansas (2/2)	L	68-75	Seattle, Wash.	Kingdome							
1997	March 29	FF- National Semifinal	Arizona (1/4)	L	58-66	Indianapolis, Ind.	RCA Dome							
1998	March 28	FF- National Semifinal	Utah (1/2)	L	59-66	San Antonio, Texas	Alamodome							
2000	April 3	FF- National Semifinal	Florida (8/5)	L	59-71	Indianapolis, Ind.	RCA Dome							
2005	April 2	FF- National Semifinal	Michigan State (1/5)	W	87-71	St. Louis, Mo.	Edward Jones Dome							
2008	April 5	FF- National Semifinal	Kansas (1/1)	L	66-84	San Antonio, Texas	Alamaodome							
2009	April 4	FF- National Semifinal	Villanova (1/3)	W	83-69	Detroit, Mich.	Ford Field							
2016	April 2	FF- National Semifinal	Syracuse (1/10)	W	83-66	Houston, Texas	NRG Stadium							
2017	April 1	FF- National Semifinal	Oregon (1/3)	W	77-76	Phoenix, Ariz.	University of Phoenix Stadium							

^{*}the 1946 regional final was the national semifinal (round of four)

FINAL F	FINAL FOUR - NATIONAL CHAMPIONSHIP GAME (6-5) VEAR DATE POLIND OPPONENT (Souds) W/L SCORE SITE APENA													
YEAR	DATE	ROUND	OPPONENT (Seeds)	W/L	SCORE	SITE	ARENA							
1946	March 26	FF- National Championship	Oklahoma A&M	L	40-43	New York, N.Y.	Madison Square Garden							
1957	March 23	FF- National Championship	Kansas	W (3 OT) 54-53	Kansas City, Mo.	Municipal Auditorium							
1968	March 23	FF- National Championship	UCLA	L	55-78	Los Angeles, Calif.	Sports Arena							
1977	March 28	FF- National Championship	Marquette	L	59-67	Atlanta, Ga.	Omni							
1981	March 30	FF- National Championship	Indiana (2/3)	L	50-63	Philadelphia, Pa.	Spectrum							
1982	March 29	FF- National Championship	Georgetown (1/1)	W	63-62	New Orleans, La.	Superdome							
1993	April 5	FF- National Championship	Michigan (1/1)	W	77-71	New Orleans, La.	Superdome							
2005	April 4	FF- National Championship	Illinois (1/1)	W	75-70	St. Louis, Mo.	Edward Jones Dome							
2009	April 6	FF- National Championship	Michigan State (1/2)	W	89-72	Detroit, Mich.	Ford Field							
2016	April 4	FF- National Championship	Villanova (1/2)	L	74-77	Houston, Texas	NRG Stadium							
2017	April 3	FF- National Championship	Gonzaga (1/1)	W	71-65	Phoenix, Ariz.	University of Phoenix Stadium							
CONSOL	ATION GAMES ((3-2)												
YEAR	DATE	ROUND	OPPONENT (Seeds)	W/L	SCORE	SITE	ARENA							
1941	March 22	East Consolation	Dartmouth	L	59-60	Madison, Wis.	Wisconsin Field House							
1967	March 25	FF- National Consolation	Houston	L	62-84	Louisville, Ky.	Freedom Hall							
1969	March 22	FF- National Consolation	Drake	L	84-104	Louisville, Ky.	Freedom Hall							
1972	March 25	FF- National Consolation	Louisville	W	105-91	Los Angeles, Calif.	Sports Arena							
1975	March 22	East Consolation	Boston College	W	110-90	Providence, R.I.	Providence Civic Center							







NCAA TOURNAMENT North Carolina Game-by-Game Statistics


DATE	OPPONENT	RD	UNC	UNC	FG	FG%	1st	2nd	3FG	3FG%	FT	FT%	O-D-REB	PF	Α	T0	В	ST
			W/L	PTS			FG%	FG%										
	ch: Bill Lange (NCAA Tournam		rd at UNC		0						0.0	050		0				
3-21-41 3-22-41	Pittsburgh Dartmouth	E-sf E-con	L	20 59	9 23						2-8 13-17	.250 .765		9 12				
J-22-41	Dartinoutii	L-COII	_	33	23						13-17	.703		12				
Head Coa	ch: Ben Carnevale (NCAA Tour	nament R	Record at	UNC- 2	2-1)													
3-21-46	NYU	E-sf	W	57	24-52	.462					9-18	.500		23				
3-23-46	Ohio State		W (OT)		23-91	.253					14-29	.483						
3-26-46	Oklahoma A&M	FF-nc	L	40	13						14-21	.667						
Head Coa	ch: Frank McGuire (NCAA Toui	rnament r	ocord at	IINC 5	-1)													
3-12-57	Yale	E-1	W	90	31-58	.534					28-40	.700	43	18				
3-15-57	Canisius	E-sf	W	87	30-60	.500					27-37	.730	45	19				
3-16-57	Syracuse	E-f	W	67	17-47	.362					33-45	.733	47	16				
3-22-57	Michigan State		W (3 OT)		28-89	.315					18-26	.692	54	22				
3-23-57	Kansas		W (3 OT)		21-45	.467					12-22	.545	36	21				
3-10-59	Navy	E-1	L	63	23-70	.329					17-23	.739	44	25				
Head Coa	ch: Dean Smith (NCAA Tourna	ment Rec	ord at UN	IC- 65-2	27)													
3-17-67	Princeton		W (OT)	78	23-64	.359					32-43	.744	64	17	10	13		
3-18-67	Boston College	E-f	W	96	35-63	.556					26-32	.813	41	16	22	10		
3-24-67	Dayton	FF-sf	L	62	26-72	.361	.281	.425			10-12	.833	43	22	7	13		
3-25-67	Houston	FF-con		62	24-85	.282	.244	.318			14-25	.560	52	19	10	15		
3-15-68 3-16-68	St. Bonaventure Davidson	E-sf E-f	W	91 70	37-71 27-62	.521 .435	.514 .393	.527 .482			17-26 16-23	.654 .696	53 38	22 16	14 12	21 14		
3-22-68	Ohio State	FF-sf	W	80	33-71	.465	.000	.+02			14-20	.700	53	14	14	1-7		
3-23-68	UCLA	FF-nc	Ĺ	55	22-63	.349					11-19	.579	35	17	11	23		
3-13-69	Duquesne	E-sf	W	79	28-61	.459	.486	.423			23-33	.697	37	15	14	20		
3-15-69	Davidson	E-f	W	87	35-65	.538	.571	.500			17-22	.773	32	18	16	16		
3-20-69	Purdue	FF-sf	L	65	25-62	.403					15-25	.600	13-24-37	18	15	26		
3-22-69 3-16-72	Drake South Carolina	FF-con E-sf	W L	84 92	32-68 31-65	.471 .477					20-31 30-40	.645 .750	24-23-47 52	17 23	12 19	36 18		
3-10-72	Penn	E-f	W	73	25-48	.521					23-29	.793	35	18	16	17		
3-23-72	Florida State	FF-sf	Ľ	75	29-70	.414	.444	.395			17-25	.680	51	27	20	26		
3-25-72	Louisville	FF-con	W	105	36-59	.610	.645	.571			33-44	.750	46	24	25	30		
3-15-75	New Mexico State	E-1	W	93	37-61	.607	.615	.600			19-24	.792	26	17	25	18	5	15
3-20-75	Syracuse	E-sf	L	76	32-49	.653	.667	.636			12-15	.800	27	18	23	22	4	2
3-22-75 3-13-76	Boston College Alabama	E-con ME-1	W	110 64	44-77 27-73	.571 .370	.600	.548			22-28 10-12	.786 .833	52 36	18 21	36 21	23 17	2	2 16
3-13-76	Purdue	E-1	W	69	28-59	.475	.462	.500			13-19	.684	33	17	17	13	4	5
3-17-77	Notre Dame	E-sf	W	79	31-70	.443	.417	.471			17-19	.895	27	21	26	8	i	10
3-19-77	Kentucky	E-f	W	79	23-38	.605	.643	.500			33-36	.917	26	22	18	8	6	5
3-26-77	UNLV	FF-sf	W	84	33-56	.589	.528	.700			18-28	.643	41	11	19	27	1	8
3-28-77	Marquette	FF-nc	<u>L</u>	59	24-51	.471	.414	.545			11-16	.688	28	24	16	14	1	6
3-11-78 3-11-79	San Francisco Penn (1/9)	W-1 E-2	<u>L</u> L	64 71	30-71 29-59	.423	.441 .542	.405			4-6 13-18	.667 .722	27 33	17 23	15 15	7 18	2	12 6
3-9-80	Texas A&M (3/6)	MW-2		61	23-64	.492	.423	.457 .316			15-16	.625	42	36	4	16	2	6
3-15-81	Pittsburgh (2/10)	W-2	W	74	27-46	.587	.120	.010			20-27	.741	22-13-35	19	12	20	4	5
3-19-81	Utah (2/3)	W-sf	W	61	23-43	.535	.423	.706			15-24	.625	34	17	16	18	7	3
3-21-81	Kansas State (2/8)	W-f	W	82	33-61	.541	.576	.500			16-19	.842	40	16	20	8	2	6
3-28-81	Virginia (2/1)	FF-sf	W	78	25-47	.532	.381	.654			28-37	.757	31	16	11	11	3	5
3-30-81 3-13-82	Indiana (2/3) James Madison (1/9)	FF-nc E-2	W	50 52	20-47 20-38	.426 .526	.500 .591	.360 . 438			10-16 12-23	.625	29 20	23 15	12 10	19 12	2 2	9 5
3-13-82	Alabama (1/4)	E-sf	W	74	24-43	.558	.535	.600			26-31	.522 .839	25	14	17	12	0	3
3-21-82	Villanova (1/3)	E-f	W	70	25-44	.568	.417	.750			20-24	.833	20	12	21	13	5	5
3-27-82	Houston (1/6)	FF-sf	W	68	26-44	.591	.481	.765			16-19	.842	26	14	15	15	2	5
3-29-82	Georgetown (1/1)	FF-nc	W	63	25-47	.532	.483	.611			13-22	.591	30	11	14	13	1	
3-19-83	James Madison (2/10)	E-2	W	68	25-38	.658	.600	.722			18-28	.643	27	13	20	17	7	9
3-25-83 3-27-83	Ohio State (2/3) Georgia (2/4)	E-sf E-f	W L	64 77	21-45 31-63	.467 .492	.523 .592	.417 417			22-25 15-17	.880 .882	8-18-26 13-19-32	17 26	11 13	10 10	2 5	3 4
3-17-84	Temple (1/8)	E-2	W	77	30-54	.556	.485	.667			17-24	.708	43	16	15	19	10	4
3-22-84	Indiana (1/4)	E-sf	Ĺ	68	26-62	.419	.407	.428			16-23	.696	37	27	15	13	2	5
3-14-85	Middle Tenn St (2/15)	SE-1	W	76	28-53	.528	.462	.593			20-27	.741	41	12	12	16	10	3
3-16-85	Notre Dame (2/7)	SE-2	W	60	26-47	.553	.552	.556			8-12	.667	30	18	13	14	3	4
3-22-85	Auburn (2/11)	SE-sf	W	62	25-49	.510	.519	.500			12-18	.667	32	12	16	8	3	2
3-24-85 3-13-86	Villanova (2/8) Utah (3/14)	SE-f W-1	L W	44 84	20-44 31-54	.455 .574	.435 .600	.476 .552			4-7 22-29	.571 .759	29 29	16 14	11 21	19 11	7	4
3-15-86	UAB (3/6)	W-1 W-2	W	77	26-57	.456	.467	.444			25-34	.735	53	25	18	16	4	2
3-20-86	Louisville (3/2)	W-sf	L	79	34-69	.493	.514	.471			11-18	.611	40	26	25	18	1	2
3-12-87	Penn (1/16)	E-1	W	113	36-65	.554	.588	.516	8-20		33-45	.733	19-28-47	21	30	10	4	6
3-14-87	Michigan (1/9)	E-2	W	109	36-65	.554	.606	.500	10-17		27-36	.750	16-26-42	16	18	11	0	6
3-19-87	Notre Dame (1/5)	E-sf	W	74 75	34-52	.654	.593	.720	1-7	.143	5-9	.556	6-15-21	15	17	10	3	5
3-21-87 3-17-88	Syracuse (1/2) North Texas State (2/15)	E-f W-1	L W	75 83	31-64 30-57	.484 .526	.371 .454	.556 .625	8-20 5-11	.400	5-8 18-23	.625 .783	12-20-32 11-30-41	23 15	18 20	14 17	<u>3</u>	<u>4</u> 11
3-17-88	Loyola Marymount (2/10)	W-2	W	123	49-62	.790	.781	.800	6-9		19-27	.704	9-47-56	23	36	26	4	1
3-25-88	Michigan (2/3)	W-sf	W	78	26-52	.500	.321	.708	5-15		21-30	.700	11-20-31	14	17	11	2	6
3-27-88	Arizona (2/1)	W-f	L	52	20-56	.357	.407	.310	6-19	.316	6-8	.750	10-17-27	22	12	12	1	4
3-17-89	Southern (2/15)	SE-1	W	93	40-69	.580	.553	.613	4-11	.364	9-14	.643	15-34-49	14	25	20	3	5
3-19-89	UCLA (2/7)	SE-2	W	88 97	30-58	.517	.472	.591	7-23		21-30	.700	9-28-37	21	22	7	2	4
3-23-89	Michigan (2/3)	SE-sf	L	87	35-66	.530	.606	.455	7-16	.438	10-15	.667	7-24-31	14	24	14	1	11

DATE	OPPONENT	RD	UNC W/L	PTS	FG	FG%	1st FG%	2nd FG%	3FG	3FG%	FT	FT%	O-D-REB	PF	Α	T0	В	ST
3-15-90	SW Missouri State (8/9)	MW-1	W	83	36-64	.562	.571	.552	2-6	.333	9-17	.529	16-21-37	20	16	10	4	8
3-17-90	Oklahoma (8/1)	MW-2	W	79	29-54	.537	.565	.516	7-10	.700	14-19	.736	8-24-32	20	18	17	5	10
3-22-90	Arkansas (8/4)	MW-sf	Ĺ	73	26-62	.419	.462	.389	5-17		16-25	.640	40	17	12	19	2	5
3-15-91	Northeastern (1/16)	E-1	W	101	39-67	.582	.625	.543	3-7	.429	20-29	.690	15-32-47	12	25	20	7	9
3-17-91	Villanova (1/9)	E-2	W	84	32-61	.525	.515	.536	6-13	.462	14-21	.667	12-23-35	12	27	16	3	13
3-22-91	Eastern Michigan (1/12)	E-sf	W	93	35-66	.530	.514	.548	6-9		17-23	.739	16-24-40	14	16	12	8	9
3-24-91	Temple (1/10)	E-f	W	75	28-61	.459	.400	.516	7-17	.412	12-14	.857	11-29-40	12	15	7	6	2
3-30-91	Kansas (1/3)	FF-sf	L	73	28-73	.384	.371	.395	3-18	.167	14-23	.609	19-23-42	27	16	15	4	11
3-19-92	Miami (Ohio) (4/13)	SE-1	W	68	22-56	.393	.452	.320	2-8	.250	22-30	.733	17-17-34	13	9	12	4	11
3-21-92	Alabama (4/5)	SE-2	W	64	25-52	.481	.467	.500	0-6	.000	14-21	.667	14-35-49	15	14	23	6	5
3-27-92	Ohio State (4/1)	SE-sf	L	73	27-57	.474	.583	.394	1-8	.125	18-20	.900	13-26-39	17	12	16	5	3
3-18-93	East Carolina (1/16)	E-1	W	85	29-53	.547	.581	.500	5-16	.313	22-27	.815	11-23-34	9	15	8	4	7
3-20-93	Rhode Island (1/8)	E-2	W	112	42-74	.568	.576	.561	6-14	.429	22-30	.733	15-35-50	15	28	11	6	9
3-26-93	Arkansas (1/4)	E-sf	W	80	30-62	.484	.531	.433	4-12	.333	16-26	.615	21-24-45	13	19	12	3	5
3-28-93	Cincinnati (1/2)	E-f	W (0T)	75	27-58	.466	.520	.424	3-8	.375	18-25	.720	16-27-43	15	14	18	5	11
4-3-93	Kansas (1/2)	FF-sf	W	78	28-52	.538	.531	.550	5-7	.714	17-24	.708	14-21-35	13	17	16	1	8
4-5-93	Michigan (1/1)	FF-nc	W	77	27-55	.491	.412	.619	5-11	.455	18-23	.783	10-19-29	10	13	10	4	7
3-18-94	Liberty (1/16)	E-1	W	71	25-57	.439	.357	.517	1-6	.167	20-24	.833	15-34-49	8	12	16	7	9
3-20-94	Boston College (1/9)	E-2	L	72	25-63	.397	.433	.364	4-17	.235	18-23	.783	21-27-48	13	8	14	5	4
3-17-95	Murray State (2/15)	SE-1	W	80	27-51	.529	.516	.550	6-18	.333	20-24	.833	10-28-38	11	12	18	4	5
3-19-95	Iowa State (2/7)	SE-2	W	73	29-56	.518	.500	.529	9-19	.474	6-9	.667	11-24-35	11	9	15	3	6
3-23-95	Georgetown (2/6)	SE-sf	W	74	27-59	.458	.419	.500	7-24		13-21	.619	16-25-41	18	13	12	11	3
3-25-95	Kentucky (2/1)	SE-f	W	74	24-49	.490	.455	.519	4-15	.267	22-28	.786	6-37-43	12	12	20	3	5
4-1-95	Arkansas (2/2)	FF-sf	L	68	21-56	.375	.469	.250	10-28	.357	16-24	.667	12-31-43	13	15	15	5	3
3-15-96	New Orleans (6/11)	E-1	W	83	31-66	.470	.405	.552	10-22	.455	11-15	.733	17-29-46	9	19	8	4	5
3-17-96	Texas Tech (6/3)	E-2	L	73	27-65	.415	.444	.395	7-26	.269	12-18	.667	16-17-33	22	13	10	2	5
3-13-97	Fairfield (1/16)	E-1	W	82	33-64	.516	.379	.629	6-18	.333	10-14	.714	13-15-28	12	22	2	6	6
3-15-97	Colorado (1/9)	E-2	W	73	26-65	.400	.368	.444	5-14	.357	16-24	.667	20-32-52	13	12	15	1	3
3-21-97	California (1/5)	E-sf	W	63	22-49	.449	.458	.440	8-14		11-17	.647	6-28-34	14	14	14	2	6
3-23-97	Louisville (1/6)	E-f	W	97	33-59	.559	.625	.481	6-12	.500	25-30	.833	13-26-39	15	22	12	1	12
3-29-97	Arizona (1/4)	FF-sf	L	58	23-74	.311	.343	.282	4-21	.190	8-10	.800	22-30-52	20	14	17	2	11
	ch: Bill Guthridge (NCAA Touri	nament Re	ecord at l															
3-12-98	Navy (1/16)	E-1	W	88	32-63	.508	.500	.514	7-14	.500	17-28	.607	15-42-57	11	18	17	8	6
3-14-98	UNC Charlotte (1/8)	E-2	W (OT)	93	31-64	.484	.448	.481	10-20	.500	21-26	.808	14-20-34	11	17	9	3	6
3-19-98	Michigan State (1/4)	E-sf	W	73	26-59	.441	.471	.400	2-10	.200	19-27	.704	21-30-51	13	11	11	4	1
3-21-98	Connecticut (1/2)	E-f	W	75	31-63	.492	.471	.517	4-14	.286	9-11	.818	14-25-39	10	17	8	5	4
3-28-98	Utah (1/2)	FF-sf	L	59	27-69	.391	.306	.485	3-23	.130	2-7	.286	15-27-42	19	14	8	5	5
3-11-99	Weber State (3/14)	W-1	L	74	28-68	.412	.433	.395	9-21	.429	9-13	.692	15-24-39	16	15	12	4	5
3-17-00	Missouri (8/9)	S-1	W	84	32-71	.451	.459	.441	3-12	.250	17-26	.654	26-29-55	12	16	15	5	5
3-19-00	Stanford (8/1)	S-2	W	60	22-50	.440	.462	.417	4-7	.571	12-19	.632	8-24-32	13	15	8	8	4
3-24-00	Tennessee (8/4)	S-sf	W	74	29-58	.500	.469	.538	4-9		12-17	.706	10-24-34	19	12	14	9	6
3-26-00	Tulsa (8/7)	S-f	W	59	22-50	.440	.542	.346	2-12	.167	13-19	.684	10-30-40	11	11	15	3	8
4-3-00	Florida (8/5)	FF-sf	<u>L</u>	59	20-57	.351	.370	.333	5-22	.227	14-23	.609	14-28-42	22	13	17	5	3
Head Coa	ch: Matt Doherty (NCAA Tourn	ament Re	cord at U	NC- 1-1	1)													
3-16-01	Princeton (2/15)	S-1	W	70	26-47	.553	.600	.500	3-11	.273	15-18	.833	8-30-38	10	17	16	4	11
3-18-01	Penn State (2/7)	S-2	L	74	30-64	.469	.563	.375	3-17	.176	11-14	.786	16-28-44	17	17	22	5	5

DATE	OPPONENT	RD	UNC W/L	PTS	FG	FG%	1st FG%	2nd FG%	3FG	3FG%	FT	FT%	O-D-REB	PF	Α	T0	В	ST
Head Coa	ch: Roy Williams (NCAA Tourn	ament Re		NC- 45	i-12)		1470	14/0										
3-18-04	Air Force (6/11)	S-1	W	63	22-53	.415	.323	.545	4-13		15-18	.833	14-21-35	15	12	13	1	10
3-20-04	Texas (6/3)	S-2	L	75	25-65	.385	.400	.367	9-28	.321	16-19	.842	16-20-36	21	14	11	1	6
3-18-05 3-20-05	Oakland (1/16) Iowa State (1/8)	E-1 E-2	W W	96 92	37-58 31-65	.638 .477	.733 .432	.536 .536	12-19 8-25	.632 .320	10-19 22-37	.526 .595	15-24-39 15-36-50	13 18	27 20	15 13	3 4	9 14
3-25-05	Villanova (1/5)	E-sf	W	67	20-48	.417	.379	.474	8-19	.421	19-24	.792	12-30-42	24	11	17	3	3
3-27-05	Wisconsin (1/6)	E-f	w	88	34-64	.531	.594	.469	5-16	.313	15-18	.833	12-21-33	15	19	9	5	5
4-2-05	Michigan State (1/5)	FF-sf	W	87	35-71	.493	.417	.571	6-20	.300	11-17	.647	13-38-51	17	18	13	6	5
4-4-05	Illinois (1/1)	FF-nc	W	75	27-52	.519	.552	.478	9-16	.563	12-19	.632	8-26-34	13	12	10	2	4
3-17-06	Murray State (3/14)	E-1	W	69	22-48	.458	.391	.520	5-18	.278	20-25	.800	12-25-37	12	15	17	3	10
3-19-06 3-15-07	George Mason (3/11) Eastern Kentucky (1/16)	E-2 E-1	L W	60 86	23-64 37-57	.359 .649	.343 .667	.379 .630	10-30 6-13	.333	<u>4-4</u> 6-11	1.000 .545	13-27-40 11-27-38	15 8	16 24	13 22	10	<u>3</u> 7
3-13-07	Michigan State (1/9)	E-2	W	81	25-52	.481	.469	.500	6-16	.375	25-34	.735	14-26-40	17	12	10	3	6
3-17-07	Southern California (1/5)	E-sf	W	74	30-77	.390	.375	.405	2-14	.143	12-17	.706	20-26-46	14	11	9	4	6
3-25-07	Georgetown (1/2)	E-f	L (OT)	84	25-71	.352	.484	.333	5-20	.250	29-34	.853	21-22-43	19	15	9	4	5
3-21-08	Mount St. Mary's (1/16)	E-1	W	113	43-71	.606	.579	.636	7-16	.438	20-25	.800	18-30-48	16	25	9	4	11
3-23-08	Arkansas (1/9)	E-2	W	108	44-65	.677	.613	.735	8-16	.500	12-17	.706	11-21-32	18	28	7	5	3
3-27-08	Washington State (1/4)	E-sf	W	68	25-58	.431	.481	.387	5-15	.333		.684	14-32-46	16	11	13	5	5
3-29-08 4-5-08	Louisville (1/3)	E-f FF-sf	W	83 66	31-58 24-67	.534 .358	.581 .290	.481 .417	13-27 5-24	.273	18-21 13-15	.857 .867	15-18-33 13-20-33	17 14	16 7	14 18	0	9 7
3-19-09	Kansas (1/1) Radford (1/16)	S-1	W L	101	38-84	.336 .452	.500	.405	5-24	.208	20-24	.833	20-39-59	13	17	12	 	11
3-21-09	LSU (1/8)	S-2	w	84	32-59	.542	.516	.571	6-13	.462	14-18	.778	11-21-32	9	13	10	5	11
3-27-09	Gonzaga (1/4)	S-sf	W	98	36-68	.529	.594	.472	11-19	.579	15-27	.556	11-31-42	17	23	9	4	8
3-29-09	Oklahoma (1/2)	S-f	W	72	26-51	.510	.433	.619	5-14	.357	15-16	.938	6-21-27	19	13	12	2	9
4-4-09	Villanova (1/3)	FF-sf	W	83	25-62	.403	.485	.310	11-22	.500	22-37	.595	14-34-48	20	16	12	6	6
4-6-09 3-18-11	Michigan State (1/2)	FF-nc E-1	W	89	28-61 34-67	.459 .507	. 529 .528	. 370 .484	5-12 3-17	. 417 .176	28-40 31-42	. 700	11-24-35 12-42-54	22 19	13 21	7 18	0	9 3
3-10-11	Long Island (2/15) Washington (2/7)	E-2	W	86	31-66	.470	.444	.500	6-12	.500	18-23	.783	12-42-34	9	18	9	5	3 7
3-25-11	Marguette (2/11)	E-sf	W	81	31-74	.419	.450	.382	5-16		14-21	.667	22-26-48	16	15	7	8	11
3-27-11	Kentucky (2/4)	E-f	L	69	27-62	.435	.367	.500	3-16	.188	12-15	.800	11-25-36	17	13	13	5	9
3-16-12	Vermont (1/16)	MW-1	W	77	27-65	.415	.414	.416	5-18	.278	18-24	.750	15-22-37	10	14	11	6	14
3-18-12	Creighton (1/8)	MW-2	W	87	33-65	.508	.545	.469	8-16	.500	13-19	.684	11-33-44	8	16	9	9	4
3-23-12	Ohio (1/13)	MW-sf	W (OT)	73	26-65	.400	.400	.387	7-22	.318		.583	22-41-63	13	18	24	8	4
3-25-12 3-22-13	Kansas (1/2) Villanova (8/9)	MW-f S-1	W	67 78	28-64 24-49	.438	.636 .500	.226	2-17 11-21	.118	9-12 19-27	.750 .704	8-27-35 6-22-28	17 14	18 18	10 17	<u>6</u> 2	5 10
3-24-13	Kansas (8/1)	S-2	Ľ	58	22-73	.301	.262	.355	6-21	.286	8-10	.800	16-20-36	19	10	11	1	15
3-21-14	Providence (6/11)	E-1	W	79	33-71	.465	.447	.485	4-15	.267	9-13	.692	21-19-40	19	15	9	4	7
3-23-14	Iowa State (6/3)	E-2	L	83	33-70	.471	.400	.543	8-20	.400	9-15	.600	12-26-38	21	10	12	4	8
3-19-15	Harvard (4/13)	W-1	W	67	27-49	.551	.560	.542	5-7	.714	8-13	.615	12-23-35	18	14	17	2	2
3-21-15	Arkansas (4/5)	W-2	W	87	27-60	.450	.400	.550	4-10	.400	29-37	.784	17-25-42	25	14	16	3	13
3-26-15 3-17-16	Wisconsin (4/1) Florida Gulf Coast (1/16)	W-sf E-1	L W	72 83	26-56 31-73	.464	.500 .412	.429	8-13 7-21	.615	12-18 14-19	.667 .737	9-19-28 18-23-41	20 19	12	<u>4</u> 7	10	<u>3</u> 8
3-17-16	Providence (1/9)	E-2	W	85	31-73	.525	.412	.607	4-14	.286	19-21	.905	13-29-42	19	12	15	4	5
3-25-16	Indiana (1/5)	E-sf	W	101	32-62	.516	.621	.424	11-20	.550	26-33	.788	15-22-37	22	20	9	5	7
3-27-16	Notre Dame (1/6)	E-f	W	88	32-52	.615	.640	.593	4-13	.308	20-24	.833	13-19-32	17	17	6	1	4
4-2-16	Syracuse (1/10)	FF-sf	W	83	35-65	.538	.486	.600	4-17	.235	9-11	.818	16-27-43	12	18	12	5	6
4-4-16	Villanova (1/2)	FF-f	L	74	27-63	.429	.536	.343	11-17	.647	9-13	.692	16-20-36	20	16	11	3	5
3-17-17	Texas Southern (1/16)	S-1	W	103	38-75	.507	.462	.556	8-22	.364	19-26	.731	20-34-54	13	18	10	4	6
3-19-17 3-24-17	Arkansas (1/8) Butler (1/4)	S-2 S-sf	W	72 92	24-63 31-57	.381 .544	.333 .529	.458 .565	5-17 9-24	.294 .375	19-25 21-33	.760 .636	18-27-45 10-28-38	10 21	15 22	17 10	4 1	13 7
3-24-17	Kentucky (1/2)	S-f	w	75	27-58	.466	.500	.429	3-15	.200	18-26	.692	13-31-44	18	17	16	9	7
4-1-17	Oregon (1/3)	FF-sf	w	77	25-68	.368	.400	.333	8-21	.381	19-27	.704	17-26-43	22	16	11	3	7
4-3-17	Gonzaga (1/1)	FF-f	W	71	26-73	.356	.306	.405	4-27	.148	15-26	.577	15-31-46	22	15	4	8	7
3-16-18	Lipscomb (2/15)	W-1	W	84	31-60	.517	.548	.483	9-22	.409	13-18	.722	10-37-47	17	19	18	2	8
3-18-18	Texas A&M (2/7)	W-2	L	65	26-78	.333	.333	.333	6-31	.194	7-7	1.000	9-27-36	20	17	6	0	7
3-22-19	Iona (1/16)	MW-1	W	88	35-75	.467	.325	.629	7-22 9-21	.318	11-15	.733	20-32-52	16	16	12 15	0	3 5
3-24-19 3-29-19	Washington (1/9) Auburn (1/5)	MW-2 MW-sf	W L	81 80	32-63 28-65	.508 .431	.516 .438	.500 .424	9-21 7-28	.429 .250	8-10 17-22	.800 .773	15-33-48 14-26-40	13 16	18 16	15 14	1 2	5 7
3-19-21	Wisconsin (8/9)	MW-1	L	62	25-65	.385	.310	.444	5-13	.385	7-10	.700	12-22-34	14	10	10	5	2
1		2	-		00				- 10	.500	. 10	50	'				-	_









NCAA TOURNAMENT SINGLE-GAME HIGHS/LOWS

MOST POINTS

123 vs. Loyola Marymount, 1988 West 2nd

113 vs. Mount St. Mary's, 2008 East 1st

113 vs. Pennsylvania, 1987 East 1st

112 vs. Rhode Island, 1993 East 2nd

110 vs. Boston College, 1975 East 3rd Place

FEWEST POINTS

20 vs. Pittsburgh, 1941 East Semifinal

40 vs. Oklahoma A&M, 1946 NCAA Final

44 vs. Villanova, 1985 Southeast Final

50 vs. Indiana, 1981 NCAA Final

52 vs. Arizona, 1988 West Final

52 vs. James Madison, 1982 East 2nd

MOST POINTS IN A HALF

65 vs. Loyola Marymount (1st), 1988 West 2nd

62 vs. Rhode Island (2nd), 1993 East 2nd

60 vs. Mount St. Mary's (1st), 2008 East 1st

60 vs. Michigan (1st), 1987 East 1st

59 vs. Oakland (1st), 2005 East 1st

FEWEST POINTS IN A HALF

8 vs. Pittsburgh (2nd half), 1941 East Semifinal

12 vs. Pittsburgh (1st half), 1941 East Semifinal

17 vs. Kansas (2nd), 1957 NCAA Final (3 OT)

17 vs. Oklahoma A&M (1st). 1946 NCAA Final

19 vs. Ohio State (1st), 1946 East Final (OT)

LARGEST WINNING MARGIN

45 vs. Rhode Island (112-67), 1993 East 2nd

43 vs. Radford (101-58), 2009 South 1st

39 vs. Texas Southern (103-64), 2017 South 1st

39 vs. Mount St. Mary's (113-74), 2008 East 1st

36 vs. Navy (88-52), 1998 East 1st

LARGEST MARGIN IN A LOSS

27 vs. Purdue (65-92), 1969 NCAA Semifinal

23 vs. Wisconsin (62-85), 2021 Midwest 1st

23 vs. Arkansas (73-96), 1990 Midwest Semifinal 23 vs. UCLA (55-78), 1968 NCAA Final

22 vs. Houston (62-84), 1967 NCAA 3rd Place

MOST POINTS, BOTH TEAMS COMBINED

220 - UNC 123, Loyola Marymount 97, 1988 West 2nd

206 - UNC 109, Michigan 97, 1987 East 2nd

200 - UNC 110, Boston College 90, 1975 East 3rd Place

196 - UNC 105, Louisville 91, 1972 NCAA 3rd Place

195 - UNC 113, Penn 82, 1987 East 1st

FEWEST POINTS, BOTH TEAMS COMBINED

46 - Pittsburgh 26, UNC 20, 1941 East Semifinal

83 - Oklahoma A&M 43, UNC 40, 1946 NCAA Final

100 – Villanova 56, UNC 44, 1985 Southeast Final 102 – UNC 52, James Madison 50, 1982 East 2nd

106 – UNC 57, NYU 49, 1946 East Semifinal

100 010 37, 1110 43, 1340 1

MOST FIELD GOALS

49 vs. Loyola Marymount, 1988 West 2nd

44 vs. Arkansas, 2008 East 2nd

44 vs. Boston College, 1975 East 3rd Place

43 vs. Mount St. Mary's, 2008 East 1st

42 vs. Rhode Island, 1993 East 2nd

FEWEST FIELD GOALS

13 vs. Oklahoma A&M, 1946 NCAA Final

17 vs. Syracuse, 1957 East Final

20 vs. Villanova, 2005 East Semifinal 20 vs. Arizona, 1988 West Final

20 vs. Villanova, 1985 Southeast Final

20 vs. James Madison, 1982 East 2nd

20 vs. Indiana, 1981 NCAA Final

MOST FIELD GOALS ATTEMPTED

91 vs. Ohio State, 1946 East Final (OT)

88 vs. Michigan State, 1957 NCAA Semifinal (3 OT)

85 vs. Houston, 1967 NCAA 3rd Place

84 vs. Radford, 2009 South $1^{\rm st}$

78 vs. Texas A&M, 2018 West 2nd

FEWEST FIELD GOALS ATTEMPTED

38 vs. James Madison, 1983 East 2nd

38 vs. James Madison, 1982 East 2nd

38 vs. Kentucky, 1977 East Final

43 vs. Alabama, 1982 East Semifinal

43 vs. Utah, 1981 West Semifinal

HIGHEST FIELD GOAL PERCENTAGE

.790 vs. Loyola Marymount (49-62), 1988 West 2nd

.677 vs. Arkansas (44-65), 2008 East 2nd

.658 vs. James Madison (25-38), 1983 East 2nd .654 vs. Notre Dame (34-52), 1987 East Semifinal

.653 vs. Syracuse (32-49), 1975 East Semifinal

LOWEST FIELD GOAL PERCENTAGE

.253 vs. Ohio State (23-91), 1946 East Final (OT)

.282 vs. Houston (24-85), 1967 NCAA 3rd Place

.301 vs. Kansas (22-73), 2013 South 2nd

.311 vs. Arizona (23-74), 1997 NCAA Semifinal

.318 vs. Michigan State (28-88), 1957 NCAA Semifinal

HIGHEST FIELD GOAL PERCENTAGE IN A HALF (70 percent or higher)

.800 vs. Loyola Marymount, 2nd half (24-30), 1988 West 2nd

.781 vs. Loyola Marymount, 1st half (25-32),

1988 West 1st .765 vs. Houston, 2nd half (13-17),

1982 NCAA Semifinal

.750 vs. Villanova, 2nd half (15-20), 1982 East Final

.735 vs. Arkansas, 2nd half (25-34), 2008 East 2nd .733 vs. Oakland. 1st half (22-30), 2005 East 1st

.722 vs. James Madison, 2nd half (13-18).

1983 East 2nd

.720 vs. Notre Dame, 2nd half, 1987 East Semifinal

.706 vs. Utah, 2nd half, 1981 West Semifinal .700 vs. UNLV, 2nd half, 1977 NCAA Semifinal

LOWEST FIELD GOAL PERCENTAGE IN A HALF

.226 vs. Kansas, 2nd half (7 of 31), 2012 Midwest Final

.244 vs. Houston, 1st half (10 of 41), 1967 NCAA 3rd Place .250 vs. Arkansas, 2nd half (6 of 24), 1995 NCAA Semifinal

.262 vs. Kansas, 1st half (11 of 42), 2013 South 2nd

.281 vs. Dayton, 1st half (9 of 32), 1967 NCAA Semifinal

MOST THREE-POINT FIELD GOALS MADE

12 vs. Oakland, 2005 Syracuse 1st

11 vs. Villanova, 2016 NCAA Final

11 vs. Indiana, 2016 East Semifinal

11 vs. Villanova, 2013 South 2nd 11 vs. Villanova, 2009 NCAA Semifinal

11 vs. Gonzaga, 2009 South Semifinal

10 vs. George Mason, 2006 East 2nd

10 vs. UNC Charlotte, 1998 (OT)

 $10\ \text{vs.}$ New Orleans, $1996\ \text{East}\ 1\text{st}$

10 vs. Arkansas, 1995 NCAA Semifinal

10 vs. Michigan, 1987 East 2nd

FEWEST THREE-POINT FIELD GOALS MADE

0 vs. Alabama, 1992 Southeast 2nd (0 for 6)

1 vs. Liberty, 1994 East 1st

1 vs. Ohio State, 1992 Southeast Semifinal

1 vs. Notre Dame, 1987 East Semifinal

2 vs. Kansas, 2012 Midwest Final 2 vs. Southern California, 2007 East Semifinal

2 vs. Tulsa, 2000 South Final

2 vs. Michigan State, 1998 East Semifinal 2 vs. Miami (Ohio), 1992 Southeast 1st

MOST THREE-POINT FIELD GOAL ATTEMPTS

31 vs. Texas A&M, 2018 West 2nd

30 vs. George Mason, 2006 East 2nd

28 vs. Auburn, 2019 Midwest Semifinal 28 vs. Texas, 2004 South 2nd

28 vs. Arkansas, 1995 NCAA Semifinal

FEWEST THREE-POINT FIELD GOAL ATTEMPTS

6 vs. Liberty, 1994 East 1st

6 vs. Alabama, 1992 Southeast 2nd

6 vs. SW Missouri State, 1990 Midwest 1st

7 vs. Harvard, 2015 West 1st

7 vs. Stanford, 2000 South 2nd

7 vs. Kansas, 1993 NCAA Semifinal 7 vs. Northeastern, 1991 East 1st

7 vs. Notre Dame, 1987 East Semifinal

HIGHEST THREE-POINT FG PERCENTAGE (min. 10 made)

.647 vs. Villanova (11-17), 2016 NCAA Final

.632 vs. Oakland (12-19), 2005 East 1st

.588 vs. Michigan (10-17), 1987 East 2nd

.579 vs. Gonzaga (11-19), 2009 South Semifinal

.550 vs. Indiana (11-20), 2016 East Semifinal

HIGHEST THREE-POINT FG PERCENTAGE (min. 7 attempts)

.714 vs. Harvard (5-7), 2015 West 1st

.714 vs. Kansas (5-7), 1993 NCAA Semifinal

.700 vs. Oklahoma (7-10), 1990 Midwest 2nd

.667 vs. Eastern Michigan (6-9), 1991 East Semifinal

.667 vs. Loyola Marymount (6-9), 1991 East Semifin .667 vs. Loyola Marymount (6-9), 1988 West 2nd

LOWEST THREE-POINT FG PERCENTAGE (min. 10 attempts)

.118 vs. Kansas (2-17), 2012 Midwest Final

.130 vs. Utah (3-23), 1998 NCAA Semifinal

.143 vs. Southern California (2-14), 2007 East Semifinal .148 vs. Gonzaga (4-27), 2017 NCAA Final

.146 vs. Guizaga (4-27), 2017 NCAA Final .167 vs. Tulsa (2-12), 2000 South Final

.167 vs. Kansas (3-18), 1991 NCAA Semifinal

MOST FREE THROWS MADE

33 vs. Pennsylvania, 1987 East 1st

33 vs. Kentucky, 1977 East Final

33 vs. Louisville, 1972 NCAA 3rd Place

33 vs. Syracuse, 1957 East Final 32 vs. Princeton, 1967 East Semifinal

FEWEST FREE THROWS MADE

2 vs. Utah, 1998 NCAA Semifinal 4 vs. George Mason, 2006 East 2nd

4 vs. Villanova, 1985 Southeast Final

4 vs. San Francisco, 1978 West 1st 5 vs. Syracuse, 1987 East Final

5 vs. Notre Dame, 1987 East Semifinal

MOST FREE THROWS ATTEMPTED

45 vs. Pennsylvania, 1987 East 1st

45 vs. Syracuse, 1957 East Final 44 vs. Louisville, 1972 NCAA 3rd Place

43 vs. Princeton, 1967 East Semifinal (OT)

42 vs. Long Island, 2011 East 1st

FEWEST FREE THROWS ATTEMPTED

4 vs. George Mason, 2006 East 2nd 6 vs. San Francisco, 1978 West 2nd

7 vs. Texas A&M, 2018 West 2nd 7 vs. Utah, 1998 NCAA Semifinal

7 vs. Villanova, 1985 Southeast Final

HIGHEST FREE THROW PERCENTAGE (min. 10 attempts)

.938 vs. Oklahoma (15-16), 2009 South Final .917 vs. Kentucky (33-36), 1977 East Final

.905 vs. Providence (19-21), 2016 East 2nd .900 vs. Ohio State (18-20), 1992 Southeast Semifinal

.895 vs. Notre Dame (17-19), 1977 East Semifinal

LOWEST FREE THROW PERCENTAGE (min. 10 attempts) .483 vs. Ohio State (14-29), 1946 East Final (OT)

.522 vs. James Madison (12-23), 1982 East 2nd

.529 vs. UCLA (11-19), 1968 NCAA Final

.526 vs. Oakland (10-19), 2005 East 1st .529 vs. SW Missouri State (9-17), 1990 Midwest 1st

LOWEST FREE THROW PERCENTAGE (min. 30 attempts)

.595 vs. Villanova (22-37), 2009 NCAA Semifinal .595 vs. Iowa State (22-37), 1995 Southeast 2nd

MOST REBOLINDS

- 64 vs. Princeton, 1967 East Semifinal (OT)
- 63 vs. Ohio, 2012 Midwest Semfinal (OT)
- 59 vs. Radford, 2009 South 1st
- 57 vs. Navy, 1998 East 1st
- 56 vs. Loyola Marymount, 1988 West 2nd

FEWEST REBOUNDS

- 20 vs. James Madison, 1982 East 2nd
- 21 vs. Notre Dame, 1987 East Semifinal
- 25 vs. Alabama, 1982 East Semifinal
- 26 vs. Ohio State, 1983 East Semifinal
- 26 vs. Houston, 1982 NCAA Semifinal
- 26 vs. Kentucky, 1977 East Semifinal
- 26 vs. New Mexico State, 1975 East 1st

LARGEST REBOUND MARGIN

- 33 vs. Ohio (63-30), 2012 Midwest Semifinal (OT)
- 27 vs. Texas Southern (54-27), 2017 South 1st
- 26 vs. Iona (52-26), 2019 Midwest 1st
- 26 vs. Mount St. Mary's (48-22), 2008 East 1st
- 25 vs. Missouri (55-30), 2000 South 1st

MOST PERSONAL FOULS

- 36 vs. Texas A&M, 1980 Midwest 2nd (2 OT)
- 27 vs. Kansas, 1991 NCAA Semifinal
- 27 vs. Indiana. 1984 East Semifinal
- 27 vs. Florida State, 1972 NCAA Semifinal
- 26 vs. Louisville, 1986 West Semifinal
- 26 vs. Georgia, 1983 East Final

FEWEST PERSONAL FOULS

- 8 vs. Creighton, 2012 Midwest 2nd
- 9 vs. Washington, 2011 East 2nd
- 10 vs. Arkansas, 2017 South 1st
- 10 vs. Vermont, 2012 Midwest 1st
- 12 vs. Syracuse, 2016 NCAA Semifinal
- 12 vs. Villanova, 2013 South 2nd
- 12 vs. Louisville, 1997 East Final
- 12 vs. San Francisco, 1978 West 1st

MOST ASSISTS

- 36 vs. Loyola Marymount, 1988 West 2nd
- 36 vs. Boston College, 1975 East 3rd Place
- 30 vs. Penn, 1987 East 1st
- 28 vs. Arkansas, 2008 East 2nd
- 28 vs. Rhode Island, 1993 East 2nd

FEWEST ASSISTS

- 4 vs. Texas A&M, 1980 Midwest 2nd (2 OT) 7 vs. Kansas, 2008 NCAA Semifinal
- 7 vs. Dayton, 1967 NCAA Semifinal
- 8 vs. Boston College, 1994 East 2nd
- 9 vs. Iowa State, 1995 Southeast 2nd
- 9 vs. Miami (Ohio), 1992 Southeast 1st

MOST TURNOVERS

- 36 vs. Drake, 1969 NCAA 3rd Place
- 30 vs. Louisville, 1972 NCAA 3rd Place
- 27 vs. UNLV, 1977 NCAA Semifinal
- 26 vs. Loyola Marymount, 1988 West 2nd
- 26 vs. Florida State, 1972 NCAA Semifinal
- 26 vs. Purdue, 1969 NCAA Semifinal

FEWEST TURNOVERS

- 2 vs. Fairfield, 1997 East 2nd
- 4 vs. Gonzaga, 2017 NCAA Final
- 4 vs. Wisconsin, 2015 West Semifinal
- 6 vs. Texas A&M, 2018 West 2nd
- 6 vs. Notre Dame, 2016 East Final

MOST BLOCKED SHOTS

- 11 vs. Georgetown, 1995 Southeast Semifinal
- 10 vs. Florida Gulf Coast, 2016 East 1st
- 10 vs. Long Island, 2011 East 1st
- 10 vs. George Mason, 2006 East 2nd
- 10 vs. Middle Tennessee State, 1985 Southeast 1st
- 10 vs. Temple, 1984 East 2nd

FEWEST BLOCKED SHOTS

0 seven times (last: vs. Iona, 2019 Midwest 1st)

MOST STEALS

- 16 vs. Alabama, 1976 Mideast 1st
- 15 vs. Kansas, 2013 South 2nd
- 15 vs. New Mexico State, 1975 East 1st
- 14 vs. Vermont, 2012 Midwest 1st
- 14 vs. Iowa State, 1995 Southeast 2nd

FEWEST STEALS

- 1 vs. Michigan State, 1998 East Semifinal
- 1 vs. Loyola Marymount, 1988 West 2nd

MOST OVERTIMES PLAYED

- 3 vs. Kansas, 1957 NCAA Final (UNC won, 54-53)
- 3 vs. Michigan State,
 - 1957 NCAA Semifinal (UNC won, 74-70)
- 2 vs. Texas A&M,
 - 1980 Midwest 2nd (Texas A&M won, 61-78)

LARGEST HALFTIME LEAD

- 29 vs. Rhode Island, 1993 East 2nd (UNC led 50-21, won 112-67)
- 26 vs. Oakland, 2005 East 1st
- (UNC led 59-33, won 96-68) 25 vs. Texas Southern, 2017 South 1st
- (UNC 52, TSU 27, won 103-64) 25 vs. Marquette, 2011 East Semifinal (UNC led 40-15, won 81-63)
- 25 vs. Arkansas, 2008 East 2nd
- (UNC led 51-26, won 108-77)
- 25 vs. Loyola Marymount, 1988 West 2nd (UNC led 65-40, won, 123-97)

LARGEST HALFTIME DEFICIT

- 19 vs. Houston, 1967 NCAA 3rd Place (UNC trailed 23-42, lost 62-84)
- 17 vs. Kansas, 2008 NCAA Semifinal
- (UNC trailed 27-44, lost 66-84) 16 vs. Wisconsin, 2021 Midwest 1st
- (UNC trailed 24-40, lost 62-85)
- 14 vs. Texas A&M, 2018 West 2nd (UNC trailed 28-42, lost 65-86)
- 13 vs. Utah, 1998 NCAA Semifinal (UNC trailed 22-35, lost 59-65)
- 13 vs. Florida State, 1972 NCAA 3rd Place (UNC trailed 32-45, lost 75-79)

LARGEST HALFTIME DEFICIT IN A CAROLINA WIN

- 10 vs. Notre Dame, 1977 East Semifinal (ND led 30-40, UNC won 79-77)
- 9 vs. Southern California, 2007 East Semifinal (USC led 33-42, UNC won 74-64)
- 8 vs. UCLA, 1989 Southeast Semifinal (UCLA led 44-52, UNC won 88-81)
- 7 vs. Fairfield, 1997 East 1st (Fairfield led 28-35, UNC won 82-74)
- 6 vs. Davidson, 1968 East Final (Davidson led 28-34, UNC won 70-66)

LARGEST HALFTIME LEAD IN A CAROLINA LOSS

- 9 vs. Kansas, 2013 South 3rd (UNC led 30-21, Kansas won 58-70)
- 7 vs. George Mason, 2006 East 2nd
- (UNC led 27-20, GMU won 60-65)
- 6 vs. Georgetown, 2007 East Final (UNC led 50-44, Georgetown won 84-96)
- 5 vs. Villanova, 2016 NCAA Final (UNC led 39-34, Villanova won 74-77)
- 5 vs. Ohio State, 1992 Southeast Semifinal (UNC led 37-32, OSU won 73-80)
- 5 vs. Villanova, 1985 Southeast Final (UNC led 22-17, Villanova won 44-56)

TAR HEEL PLAYER SINGLE-GAME BESTS POINTS (30 or more)

- 39 Al Wood vs. Virginia, 1981 NCAA Semifinal
- 39 Lennie Rosenbluth vs. Canisius, 1957 East Semifinal
- 36 Mitch Kupchak vs. Boston College, 1975 East 3rd Place
- 35 Charlie Scott vs. Drake, 1969 NCAA 3rd Place
- 33 Tyler Hansbrough vs. Michigan State, 2007 East 2nd 32 – Tyler Zeller vs. Long Island, 2011 East 1st
- 32 Shammond Williams vs. UNC Charlotte, 1998 East 2nd (OT)
- 32 Charlie Scott vs. Davidson, 1969 East Final
- 31 J.R. Reid vs. Notre Dame, 1987 East Semifinal

- 31 Mike O'Koren vs. UNLV, 1977 NCAA Semifinal
- 31 Bobby Lewis vs. Boston College, 1967 East Final
- 31 Lennie Rosenbluth vs. Michigan State,
- 1957 NCAA Semifinal (3 OT)
- George Glamack vs. Dartmouth, 1941 East Consolation
- 30 Robert McAdoo vs. Louisville, 1972 NCAA 3rd Place

FIELD GOALS MADE

- 16 Charlie Scott vs. Drake, 1969 NCAA 3rd Place (16 of 26)
- 15 J.R. Reid vs. Notre Dame, 1987 East Semifinal (15 of 18)
- Lennie Rosenbluth vs. Canisius, 1957 East 1st (15 of 30)
- 14 Al Wood vs. Virginia, 1981 NCAA Semifinal (14 of 19)
- 14 Mike O'Koren vs. UNLV. 1977 NCAA Semifinal (14 of 19)
- 14 Mitch Kupchak vs. Boston College, 1975 East 3rd Place (14 of 18) 14 - Charlie Scott vs. Davidson, 1969 East Final (14 of 21)

FIELD GOALS ATTEMPTED

- 43 Lennie Rosenbluth vs. Michigan State, 1957 NCAA Semifinal (12 of 43) (3 OT)
- 30 Lennie Rosenbluth vs. Canisius, 1957 East 1st
- 26 Charlie Scott vs. Drake, 1969 NCAA 3rd Place
- 23 Rashad McCants vs. Texas, 2004 South 2nd
- 23 Michael Jordan vs. Georgia, 1983 East Final
- 23 Bobby Lewis vs. Houston, 1969 NCAA 3rd Place 23 - Larry Miller vs. Ohio State, 1968 NCAA Semifinal

THREE-POINT FIELD GOALS MADE

- 6 Marcus Paige vs. Indiana,
- 2016 East Semifinal (6 of 9) 6 - Shammond Williams vs. UNC Charlotte,
- 1998 East 2nd (6 of 9) (OT) 5 – Justin Jackson vs. Texas Southern,
- 2017 South 1st (5 of 8) 5 - P.J. Hairston vs. Villanova, 2013 South 1st (5 of 8)
- 5 Reggie Bullock vs. Ohio, 2012 Midwest Semifinal (5 of 10) (OT)
- 5 Wayne Ellington vs. Villanova, 2009 NCAA Semifinal (5 of 7)
- 5 Rashad McCants vs. Texas, 2004 South 2nd (5 of 12) 5 - Ademola Okulaja vs. Weber State,
- 1999 West 1st (5 of 12)
- 5 Jeff McInnis vs. New Orleans, 1996 East 1st (5 of 9) 5 - Donald Williams vs. Arkansas, 1995 NCAA Semifinal
- (5 of 12) 5 - Donald Williams vs. Michigan,
- 1993 NCAA Final (5 of 7) 5 - Donald Williams vs. Kansas,
- 1993 NCAA Semifinal (5 of 7) 5 - Hubert Davis vs. Eastern Michigan,
- 1991 East Semifinal (5 of 5)
- 5 Rick Fox vs. Oklahoma, 1990 Midwest 2nd (5 of 7)
- 5 Jeff Lebo vs. Michigan, 1989 Southeast 2nd (5 of 9) 5 – Kenny Smith vs. Michigan, 1987 East 2nd (5 of 8)

- THREE-POINT FIELD GOALS ATTEMPTED
- 13 Joel Berry II vs. Gonzaga, 2017 NCAA Final 12 - Rashad McCants vs. Texas, 2004 South 2nd
- 12 Ademola Okulaja vs. Weber State, 1999 West 1st
- 12 Donald Williams vs. Arkansas, 1995 NCAA Semifinal 11 - Kenny Smith vs. Syracuse, 1987 East Final
- 10 Marcus Paige vs. Iowa State, 2014 East 2nd 10 - Reggie Bullock vs. Ohio, 2012 Midwest Semifinal (OT)
- 10 Harrison Barnes vs. Long Island, 2011 East 1st
- 10 Danny Green vs. Villanova, 2009 NCAA Semifinal 10 - Joseph Forte vs. Florida, 2000 NCAA Semifinal 10 - Ranzino Smith vs. Arizona, 1988 West Final

HIGHEST THREE-POINT PERCENTAGE (Min. 5 Made)

- 1.000 Hubert Davis vs. Eastern Michigan, 1991 East Semifinal (5 of 5)
- .714 Wayne Ellington vs. Villanova, 2009 NCAA Semifinal (5 of 7) .714 - Donald Williams vs. Michigan,
- 1993 NCAA Final (5 of 7) .714 - Donald Williams vs. Kansas.
- 1993 NCAA Semifinal (5 of 7) .714 - Rick Fox vs. Oklahoma, 1990 Midwest 2nd (5 of 7)



KENDALL MARSHALL, shown here shooting over Washington's Isaiah Thomas, had 14 assists against the Huskies in the second round of the 2011 NCAA Tournament in Charlotte.

FREE THROWS MADE

- 15 Ty Lawson vs. Michigan State, 2009 NCAA Final (15 of 18)
- 14 Tyler Zeller vs. Long Island, 2011 East 1st (14 of 19)
- 14 Tyler Hansbrough vs. Georgetown, 2007 East Final (14 of 16) (OT)
- 14 Tommy Kearns vs. Syracuse, 1957 East Final (14 of 19)
- 13 Tyler Hansbrough vs. Michigan State, 2007 East 2nd (13 of 17)
- 13 John Kuester vs. Kentucky, 1977 East Final (13 of 14)

FREE THROW ATTEMPTS

- 19 Tyler Zeller vs. Long Island, 2011 East 1st
- 19 Tommy Kearns vs. Syracuse, 1957 East Final
- 18 Ty Lawson vs. Michigan State, 2009 NCAA Final
- 17 Ty Lawson vs. Villanova, 2009 NCAA Semifinal
- 17 Tyler Hansbrough vs. Michigan State, 2007 East 2nd

HIGHEST FREE THROW PERCENTAGE (Min. 10 Made)

- 1.000 Tyler Hansbrough vs. Radford, 2009 1st (12 of 12)
- 1.000 Hubert Davis vs. Miami (Ohio), 1992 Southeast 1st (11 of 11)
- 1.000 Phil Ford vs. Syracuse, 1975 East Semifinal (10 of 10)

REBOUNDS

- 22 Tyler Zeller vs. Ohio, 2012 Midwest Semifinal (OT)
- 19 Robert McAdoo vs. Louisville, 1972 NCAA 3rd Place
- 19 Lennie Rosenbluth vs. Yale, 1957 East 1st
- 18 Mike O'Koren vs. Texas A&M, 1980 Midwest 2nd (2 OT)
- 18 Rusty Clark vs. Boston College, 1967 East Semifinal
- 17 Kennedy Meeks vs. Kentucky, 2017 South Final
- 17 Sean May vs. Iowa State, 2005 East 2nd
- 17 Al Wood vs. Kansas State, 1981 West Final
- 17 Rusty Clark vs. Davidson, 1968 East Final
- 17 Pete Brennan vs. Michigan State. 1957 NCAA Semifinal (3 OT)

ASSISTS

- 14 Kendall Marshall vs. Washington, 2011 East 2nd
- 12 Kenny Smith vs. Notre Dame, 1987 East Semifinal
- 11 Theo Pinson vs. Texas A&M, 2018 West 2nd
- 11 Kendall Marshall vs. Creighton, 2012 Midwest 2nd 11 – Jeff McInnis vs. New Orleans, 1996 East 1st
- 11 Steve Bucknall vs. UCLA, 1989 Southeast 2nd
- 11 Kenny Smith vs. Pennsylvania, 1987 East 1st
- 10 Joel Berry II vs. Syracuse, 2016 NCAA Semifinal
- 10 Kendall Marshall vs. Vermont, 2012 Midwest 1st
- 10 Kendall Marshall vs. Long Island, 2011 East 1st
- 10 Ed Cota vs. Stanford, 2000 South 2nd
- 10 Ed Cota vs. Missouri, 2000 South 1st
- 10 Ed Cota vs. Weber State, 1999 West 1st
- 10 Ed Cota vs. Fairfield, 1997 East 1st 10 - Steve Bucknall vs. Michigan,
- 1989 Southeast Semifinal
- 10 Jimmy Black vs. Villanova, 1982 East Final
- 10 Phil Ford vs. UNLV, 1977 NCAA Semifinal

- 11 Eddie Fogler vs. Drake, 1969 NCAA 3rd Place
- 9 Phil Ford vs. UNLV, 1977 NCAA Semifinal
- 9 Lee Dedmon vs. Drake, 1969 NCAA 3rd Place
- 7 Ed Cota vs. Tulsa, 2000 South Final
- 7 Jerry Stackhouse vs. Iowa State, 1995 Southeast 2nd
- 7 George Lynch vs. Alabama, 1992 Southeast 2nd
- 7 King Rice vs. Oklahoma, 1990 Midwest 2nd
- 7 Jimmy Black vs. Pittsburgh, 1981 West 2nd
- 7 Phil Ford vs. Boston College, 1975 East 3rd Place 7 - Phil Ford vs. New Mexico State, 1975 East 1st
- 7 Dennis Wuycik vs. Louisville, 1972 NCAA 3rd Place
- 7 Gerald Tuttle vs. Purdue, 1969 NCAA Semifinal
- 7 Larry Miller vs. UCLA, 1968 NCAA Final
- 7 Charlie Scott vs. UCLA, 1968 NCAA Final

BLOCKED SHOTS

- 8 Brice Johnson vs. Florida Gulf Coast, 2016 East 1st
- 6 John Henson vs. Long Island, 2011 East 1st
- 6 Rasheed Wallace vs. Georgetown,
- 1995 Southeast Semifinal
- 6 Warren Martin vs. Middle Tennessee State, 1985 Southeast 1st
- 5 John Henson vs. Marquette, 2011 East Semifinal
- 5 Brandan Wright vs. Eastern Kentucky, 2007 East 1st
- 4 Kennedy Meeks vs. Kentucky, 2017 South Final
- 4 Brice Johnson vs. Providence, 2014 East 1st 4 - Tyler Zeller vs. Kansas, 2012 Midwest Final
- 4 Tyler Zeller vs. Ohio, 2012 Midwest Semifinal (OT)
- 4 John Henson vs. Creighton, 2012 Midwest 2nd
- 4 Tyler Zeller vs. Vermont, 2012 Midwest 1st
- 4 Tyler Zeller vs. Kentucky, 2011 East Final
- 4 John Henson vs. Washington, 2011 East 2nd
- 4 Ed Davis vs. Radford, 2009 South 1st
- 4 David Noel vs. George Mason, 2006 East 2nd
- 4 Brendan Haywood vs. Penn State, 2001 South 2nd 4 - Brendan Haywood vs. Tennessee, 2000 South
- Semifinal
- 4 Brendan Haywood vs. Stanford, 2000 South 2nd
- 4 Serge Zwikker vs. Fairfield, 1997 East 1st
- 4 Rasheed Wallace vs. Arkansas, 1995 NCAA Semifinal
- 4 Joe Wolf vs. Utah, 1986 West 1st
- 4 Sam Perkins vs. Temple, 1984 East 2nd
- 4 Sam Perkins vs. Utah, 1981 West Semifinal

- 8 Ty Lawson vs. Michigan State, 2009 NCAA Final
- 6 George Lynch vs. Cincinnati, 1993 East Final (OT)
- 5 Justin Jackson vs. Arkansas, 2017 South 2nd
- 5 Marcus Paige vs. Arkansas, 2015 West 2nd
- 5 Marcus Paige vs. Kansas, 2013 South 2nd
- 5 Dave Hanners vs. Alabama, 1976 Mideast 1st
- 4 James Michael McAdoo vs. Kansas, 2013 South 2nd
- 4 James Michael McAdoo vs. Vermont, 2012 Midwest 1st
- 4 Kendall Marshall vs. Kentucky, 2011 East Final
- 4 Dexter Strickland vs. Marquette, 2011 East Semifinal
- 4 Tyler Hansbrough vs. Villanova, 2009 NCAA Semifinal
- 4 Danny Green vs. Gonzaga, 2009 South Semifinal
- 4 Tyler Hansbrough vs. Radford, 2009 South 1st 4 - Ty Lawson vs. Mount St. Mary's, 2008 East 1st
- 4 Makhtar Ndiaye vs. Navy, 1998 East 1st
- 4 Vince Carter vs. Arizona, 1997 NCAA Semifinal
- 4 George Lynch vs. Miami (Ohio), 1992 Southeast 1st
- 4 Rick Fox vs. Northeastern, 1991 East 1st
- 4 Rick Fox vs. Southern, 1989 Southeast 1st

- 4 Jimmy Black vs. Indiana, 1981 NCAA Final
- 4 Phil Ford vs. San Francisco, 1978 West 1st
- 4 John Kuester vs. Alabama, 1976 Mideast 1st

MOST POINTS BY A NON-STARTER

- 27 Ranzino Smith vs. Loyola Marymount, 1988 West 2nd
- 26 J.R. Reid vs. Michigan, 1989 Southeast Semifinal

DOUBLE-DOUBLES, POINTS AND REBOUNDS, CAREER

- 8 Antawn Jamison
- 6 Rusty Clark, Tyler Hansbrough, Sam Perkins
- 5 Brad Daugherty, John Henson, George Lynch
- 4 Pete Brennan, Sean May, Larry Miller, Rasheed Wallace
- 3 Brendan Haywood, Brice Johnson, Luke Maye, Robert McAdoo, Kennedy Meeks, Eric Montross, Mike O'Koren, J.R. Reid, Joe Wolf, Tyler Zeller
- 2 Bobby Lewis, Luke Maye, Lennie Rosenbluth, Jerry Stackhouse, Scott Williams, Al Wood
- 1 Harrison Barnes, Garrison Brooks, Reggie Bullock, Bill Bunting, Jason Capel, Vince Carter, Pete Chilcutt, Bob Cunningham, Lee Dedmon, Vasco Evtimov, Raymond Felton, Joseph Forte, Danny Green, Mitch Kupchak, Tommy LaGarde, James Michael McAdoo, Ademola Okulaja, Julius Peppers, Theo Pinson, Marvin Williams, James Worthy, Serge Zwikker

DOUBLE-DOUBLES, POINTS AND REBOUNDS, ONE TOURNAMENT

- Antawn Jamison (1998 vs. Navy, UNC Charlotte, Michigan State, Connecticut and Utah)
- 4 Sean May (2005 vs. Iowa State, Villanova, Wisconsin and Illinois)
- 4 George Lynch (1993 vs. Arkansas, Cincinnati, Kansas and Michigan)
- 4 Pete Brennan (1957 vs. Yale, Canisius, Michigan State and Kansas)
- $3-Brice\ Johnson\ (2016\ vs.\ Providence,\ Indiana\ and$ Notre Dame)
- 3 John Henson (2011 vs. Long Island, Washington and Marquette)
- 3 Brad Daugherty (1985 vs. Middle Tennessee State,
- Notre Dame and Villanova) 3 - Larry Miller (1967 vs. Princeton, Dayton and Houston)
- 3 Rusty Clark (1968 vs. St. Bonaventure, Davidson and Ohio State)
- 3 Robert McAdoo (1972 vs. South Carolina, Florida State and Louisville)

- DOUBLE-DOUBLES, POINTS AND ASSISTS, CAREER 3 - Kendall Marshall (vs. Washington in 2011, in consecutive games vs. Vermont and Creighton in
- 2012) 2 - Steve Bucknall (consecutive games vs. UCLA and
- Michigan, 1989)
- 1 Jeff McInnis
- 1 Ed Cota 1 - Kenny Smith
- 1 Jimmy Black 1 – Phil Ford



NCAA TOURNAMENT SINGLE-GAME HIGHS By Rounds

ROUND OF 64/FIRST ROUND

Points: 32 by Tyler Zeller vs. Long Island, 2011 Field Goals: 12 by Brad Daugherty vs. Utah, 1986

Three-Pointers: 5 by Jeff McInnis vs. New Orleans, 1996; Ademola Okulaja vs. Weber State, 1999; P.J. Hairston vs. Villanova, 2013; Justin Jackson vs. Texas Southern, 2017

Free Throws: 14 by Tyler Zeller vs. Long Island, 2011 Rebounds: 16 by Harrison Barnes vs. Long Island, 2011

Assists: 11 by Kenny Smith vs. Penn, 1987; Jeff McInnis vs. New Orleans, 1996 Turnovers: 6 by J.R. Reid vs. Southern, 1989; Rice vs. Northeastern, 1991; Derrick Phelps vs. Miami (Ohio), 1992; Reyshawn Terry vs. Eastern Kentucky, 2007

Blocks: 8 by Brice Johnson vs. Florida Gulf Coast, 2016

Steals: 4 by Rick Fox vs. Southern, 1989; Fox vs. Northeastern, 1991; George Lynch vs. Miami (Ohio), 1992; Makhtar Ndiaye vs. Navy, 1998; Ty Lawson vs. Mt. St. Mary's, 2008; Tyler Hansbrough vs. Radford, 2009; James Michael McAdoo vs. Vermont, 2012

UNC Points: 113 vs. Penn, 1987; vs. Mt. St. Mary's, 2008 UNC Field Goal Percentage: .649 vs. Eastern Kentucky, 2007 (37x57)

UNC 3-Point Percentage: .632 vs. Oakland, 2005 (12x19) **UNC Free Throw Percentage:** .833 vs. Liberty, 1994 (20x24); Murray State,1995 (20x24); Princeton, 2001 (15x18); Air Force, 2004 (15x18); Radford, 2009 (20x24)

Opponent Points: 87 by Long Island University, 2011

Opponent Field Goal Percentage: .528 by Providence, 2014 (28x53)
Opponent Three-Point Percentage: .538 by Weber State, 1999 (14x26)
Opponent Free Throw Percentage: .900 by Harvard, 2015 (18x20)

ROUND OF 32/SECOND ROUND

Points: 33 by Tyler Hansbrough vs. Michigan State, 2007

Field Goals: 11 by Lennie Rosenbluth vs. Yale, 1957; Michael Jordan vs. Temple, 1984; Ranzino Smith vs. Loyola-Marymount, 1988; Rashad McCants vs. Texas, 2004 Three-Pointers: 6 by Shammond Williams vs. UNC Charlotte, 1998 (OT)

Free Throws: 13 by Tyler Hansbrough vs. Michigan State, 2007

Rebounds: 19 by Lennie Rosenbluth vs. Yale, 1957 **Assists:** 14 by Kendall Marshall vs. Washington, 2011

Turnovers: 7 by Phil Ford vs. New Mexico State, 1975; Jimmy Black vs. Pittsburgh, 1981;

King Rice vs. Oklahoma, 1990; Jerry Stackhouse vs. Iowa State, 1995

Blocks: 4 by Sam Perkins vs. Temple, 1984; Brendan Haywood vs. Stanford, 2000; Haywood vs. Penn State, 2001; David Noel vs. George Mason, 2006; John Henson vs.

Washington, 2011; Henson vs. Creighton, 2012

Steals: 5 by Dave Hanners vs. Alabama, 1976; Marcus Paige vs. Kansas, 2013; Paige vs.

Arkansas, 2015; Justin Jackson vs. Arkansas, 2017

UNC Points: 123 vs. Loyola-Marymount, 1988

UNC Field Goal Percentage: .790 vs. Loyola-Marymount, 1988 (49x62) UNC 3-Point Percentage: .588 vs. Michigan, 1987 (10x17) UNC Free Throw Percentage: .905 vs. Provience, 2016 (19x21)

Opponent Points: 97 by Michigan, 1987; Loyola-Marymount, 1988 Opponent Field Goal Percentage: .588 by Texas Tech, 1996 (30x51) Opponent Three-Point Percentage: .526 by Washington, 2011 (10x19)

Opponent Free Throw Percentage: 1.000 by Villanova, 1991 (12x12); Washington, 2011

(7x7)

SWEET 16/REGIONAL SEMIFINAL

Points: 39 by Lennie Rosenbluth vs. Canisius, 1957

Field Goals: 15 by Lennie Rosenbluth vs. Canisius, 1957; J.R. Reid vs. Notre Dame, 1987

Three-Pointers: 6 by Marcus Paige vs. Indiana, 2016 Free Throws: 12 by Dick Grubar vs. Princeton, 1967 Rebounds: 22 by Tyler Zeller vs. Ohio, 2012 (OT) Assists: 12 by Kenny Smith vs. Notre Dame, 1987

Turnovers: 6 by Raymond Felton vs. Villanova, 2005; Tyler Zeller vs. Ohio, 2012 (OT)

Blocks: 6 by Rasheed Wallace vs. Georgetown, 1995

Steals: 4 by Danny Green vs. Gonzaga, 2009; Dexter Strickland vs. Marquette, 2011

UNC Points: 106 vs. Indiana, 2016

UNC Field Goal Percentage: .654 vs. Notre Dame, 1987 (43x52) UNC 3-Point Percentage: .579 vs. Gonzaga, 2009 (11x19) UNC Free Throw Percentage: .900 vs. Ohio State, 1992 (18x20)

Opponent Points: 97 by Auburn, 2019

Opponent Field Goal Percentage: .649 by Indiana, 1984 (24x37)
Opponent Three-Point Percentage: .542 by Michigan, 1989 (13x24)
Opponent Free Throw Percentage: .885 by Indiana, 2016 (23x26)

ELITE EIGHT/REGIONAL FINAL

Points: 32 by Charlie Scott vs. Davidson, 1969 Field Goals: 14 by Charlie Scott vs Davidson, 1969

Three-Pointers: 4 by Kenny Smith vs. Syracuse, 1987; Shammond Williams vs. Louisville,

1997

Free Throws: 14 by Tommy Kearns vs. Syracuse, 1957; Tyler Hansbrough vs. Georgetown,

2007 (OT)

Rebounds: 18 by Rusty Clark vs. Boston College, 1967 **Assists:** 10 by Jimmy Black vs. Villanova, 1982

Turnovers: 7 by Ed Cota vs. Tulsa, 2000

Blocks: 4 by Tyler Zeller vs. Kentucky, 2011; Zeller vs. Kansas, 2012; Kennedy Meeks vs.

Kentucky, 2017

Steals: 6 by George Lynch vs. Cincinnati, 1993 (OT)

UNC Points: 97 vs. Louisville, 1997

UNC Field Goal Percentage: .615 vs. Notre Dame, 2016 (32x52) UNC 3-Point Percentage: .500 vs. Louisville, 1997 (6x12) UNC Free Throw Percentage: .938 vs. Oklahoma, 2009 (15x16)

Opponent Points: 96 by Georgetown, 2007 (OT)

Opponent Field Goal Percentage: .576 by Georgetown, 2007 (38x66) (OT) Opponent Three-Point Percentage: .571 by Georgetown, 2007 (8x14) (OT) Opponent Free Throw Percentage: .909 by Davidson, 1968 (20x22)

NATIONAL SEMIFINAL

Points: 39 by Al Wood vs. Virginia, 1981

Field Goals: 14 by Mike O'Koren vs. UNLV, 1977; Al Wood vs. Virginia, 1981

Three-Pointers: 5 by Donald Williams vs. Kansas, 1993; Wayne Ellington vs. Villanova,

Free Throws: 11 by Al Wood vs. Virginia, 1981

Rebounds: 17 by Pete Brennan vs. Michigan State, 1957 (3 OT)

Assists: 10 by Phil Ford vs. UNLV, 1977; Joel Berry II vs. Syracuse, 2016

Turnovers: 9 by Phil Ford vs. UNLV, 1977

Blocks: 4 by Rasheed Wallace vs. Arkansas, 1995 **Steals:** 4 by Vince Carter vs. Arizona, 1997; Tyler Hansbrough vs. Villanova, 2009

UNC Points: 87 vs. Michigan State, 2005

UNC Field Goal Percentage: .591 vs. Houston, 1982

UNC 3-Point Percentage: .714 vs. Kansas, 1993 (5x7); .500 vs. Villanova, 2009 (11x22)

UNC Free Throw Percentage: .867 vs. Kansas, 2008 (13x15)

Opponent Points: 92 by Purdue, 1969

Opponent Field Goal Percentage: .600 by Florida State,1972 (25x55)
Opponent Three-Point Percentage: .550 by Kansas, 1993 (11x20)

Opponent Free Throw Percentage: 1.000 by Kansas, 1993 (7x7); .867 by Virginia, 1981

(13x15)

NATIONAL CHAMPIONSHIP

Points: 28 by James Worthy vs. Georgetown, 1982 Field Goals: 13 by James Worthy vs. Georgetown, 1982

Field Goal Percentage: .909 by Sean May (10x11) vs. Illinois, 2005

Three-Pointers: 5 by Donald Williams vs. Michigan, 1993 **Free Throws:** 15 by Ty Lawson vs. Michigan State, 2009

Rebounds: 11 by Pete Brennan vs. Kansas, 1957 (3 OT); Mike O'Koren vs. Marquette,

1977

Assists: 7 by Jimmy Black vs. Georgetown, 1982; Raymond Felton vs. Illinois, 2009

Turnovers: 7 by Larry Miller and Charlie Scott vs. UCLA, 1968

Blocks: 2 by George Lynch vs. Michigan, 1993; Isaiah Hicks, Justin Jackson and Kennedy

Meeks vs. Gonzaga, 2017

Steals: 8 by Ty Lawson vs. Michigan State, 2009

UNC Points: 89 vs. Michigan State, 2009

UNC Field Goal Percentage: .532 vs. Georgetown, 1982 (25x47) UNC 3-Point Percentage: .647 vs. Villanova, 2016 (11x17) UNC Free Throw Percentage: .783 vs. Michigan, 1993 (18x23)

Opponent Points: 78 by UCLA, 1968

Opponent Field Goal Percentage: .583 by Villanova, 2016 (28x48)
Opponent Three-Point Percentage: .571 by Villanova, 2016 (8x14)
Opponent Free Throw Percentage: .920 by Marquette, 1977 (23x25)



NCAA TOURNAMENT CAREER RECORDS

MOST GAMES

19 - Pat Sullivan (5 in 1991, 3 in 1992, 6 in 1993 and 5 in 1995)

17 - Joel Berry II (2015-18)

17 - Theo Pinson (2015-18)

17 - Nate Britt (2014-17)

17 - Isaiah Hicks (2014-17)

17 - Kennedy Meeks (2014-17)

17 - Danny Green (2006-09)

17 - Tyler Hansbrough (2006-09)

17 - Quentin Thomas (2005-08)

17 - George Lynch (1990-93)

17 - Henrik Rödl (1990-93)

MOST WINS

16 - Pat Sullivan (4 in 1991, 2 in 1992, 6 in 1993 and 4 in 1995)

14 - Joel Berry II (2015-18)

14 - Theo Pinson (2015-18)

14 – Nate Britt (2014-17)

14 - Isaiah Hicks (2014-17)

14 - Kennedy Meeks (2014-17)

14 - Danny Green (2006-09)

14 – Tyler Hansbrough (2006-09)

14 - Quentin Thomas (2005-08)

14 - George Lynch (1990-93)

MOST POINTS (top 30)

325 - Tyler Hansbrough (2006-09)

239 - Justin Jackson (2015-17)

237 - Sam Perkins (1981-84)

229 - Wayne Ellington (2007-09)

222 - Eric Montross (1991-94)

219 - Joel Berry II (2015-18)

218 - Donald Williams (1992-95)

217 - Ty Lawson (2007-09)

208 - George Lynch (1990-93)

204 - Antawn Jamison (1996-98)

204 - J.R. Reid (1987-89)

197 - Marcus Paige (2013-16)

187 - Vince Carter (1996-98)

186 - Rusty Clark (1967-69)



TYLER HANSBROUGH scores two of his game-high 28 points against Louisville in the 2008 East Regional final. Hansbrough is UNC's all-time scoring leader in NCAA Tournament play with 325 points.



JOEL BERRY II led Carolina to the 2017 national championship and a second-place finish in 2016. His 14 wins and 17 games are both tied for the second most in NCAA Tournament play by a Tar Heel.

179 - Rick Fox (1988-91)

174 - Tyler Zeller (2009-12)

174 – Kenny Smith (1984-87)

173 – Kennedy Meeks (2014-17)

172 – Shammond Williams (1995-98) 170 – Brad Daugherty (1983-86)

169 – Charlie Scott (1968-69)

169 - Michael Jordan (1982-84)

165 - Brice Johnson (2013-16)

163 - Hubert Davis (1989-92)

161 - Al Wood (1978-81)

159 - Sean May (2004-05)

156 - Danny Green (2006-09)

155 – Jeff Lebo (1986-89)

153 – James Worthy (1980-82) 147 – Scott Williams (1987-90)

147 – Phil Ford (1975-78)

HIGHEST SCORING AVERAGE (min. 10 games)

20.4 - J.R. Reid, 204 points in 10 games (1987-89)

19.1 – Tyler Hansbrough, 325 points in 17 games (2006-09)

17.0 - Antawn Jamison, 204 points in 12 games (1996-98)

16.5 – Michael Jordan, 165 points in 10 games (1982-84)

15.9 - Justin Jackson, 239 points in 15 games (2015-17)

15.8 – Sam Perkins, 237 points in 15 games (1981-84)

15.6 – Vince Carter, 187 points in 12 games (1996-98)

15.5 - Ty Lawson, 217 points in 14 games (2007-09)

15.5 – Rusty Clark, 186 points in 12 games (1967-69)

15.3 - Wayne Ellington, 229 points in 15 games (2007-09)

15.3 – James Worthy, 153 points in 10 games (1980-82)

HIGHEST SCORING AVERAGE (min. 5 games)28.4 – Lennie Rosenbluth, 142 points in 5 games (1957)

21.1 - Charlie Scott, 169 points in 8 games (1968-69)

20.4 – J.R. Reid, 204 points in 10 games (1987-89)

20.1 - Al Wood, 161 points in 8 games (1978-81)

19.9 - Sean May, 159 points in 8 games (2004-05)

19.1 – Tyler Hansbrough, 325 points in 17 games (2006-09)

17.5 - Harrison Barnes, 140 points in 8 games (2011-12)

17.5 - Larry Miller, 140 points in 8 games (1967-68)

17.3 - Rashad McCants, 138 points in 8 games (2004-05)

17.0 - Antawn Jamison, 204 points in 12 games (1996-98)

MOST FIELD GOALS

- 110 Tyler Hansbrough (2006-09)
- 88 Wayne Ellington (2007-09)
- 87 Eric Montross (1991-94)
- 86 Sam Perkins (1981-84)
- 85 Justin Jackson (2015-17)
- 84 George Lynch (1990-93)
- 83 Antawn Jamison (1996-98)
- 82 J.R. Reid (1987-89)
- 77 Donald Williams (1992-95)
- 75 Joel Berry II (2015-18)
- 75 Rick Fox (1988-91

MOST FIELD GOAL ATTEMPTS

- 216 Tyler Hansbrough (2006-09)
- 189 Wayne Ellington (2007-09)
- 188 Joel Berry II (2015-18)
- 185 Justin Jackson (2015-17)
- 179 Antawn Jamison (1996-98)

HIGHEST FIELD GOAL PERCENTAGE (50 or more attempts)

- .680 Brad Daugherty, 70 of 103 (1983-86)
- .649 Eric Montross, 87 of 134 (1991-94)
- .627 Kevin Madden, 47 of 75 (1986, 1988-90)
- .627 Mitch Kupchak, 32 of 51 (1975-76)
- .617 J.R. Reid, 82 of 133 (1987-89)
- .606 Sean May, 60 of 99 (2004-05)
- .569 Tyler Zeller, 62 of 109 (2009-12)
- .569 Brice Johnson, 62 of 109 (2013-16)
- .567 Kennedy Meeks, 68 of 120 (20-14-17)
- .566 Joe Wolf, 56 of 99 (1984-87)

HIGHEST FIELD GOAL PERCENTAGE (100 or more attempts)

- .680 Brad Daugherty, 70 of 103 (1983-86)
- .649 Eric Montross, 87 of 134 (1991-94)
- .617 J.R. Reid, 82 of 133 (1987-89)
- .569 Tyler Zeller, 62 of 109 (2009-12)
- .569 Brice Johnson, 62 of 109 (2013-16)
- .567 Kennedy Meeks, 68 of 120 (2014-17)
- .564 George Lynch, 84 of 149 (1990-93)
- .559 Rusty Clark, 71 of 127 (1967-69)
- .554 Vince Carter, 72 of 130 (1996-98)
- .548 Sam Perkins, 86 of 157 (1981-84)

MOST THREE-POINT FIELD GOALS

- 39 Marcus Paige (2013-16)
- 38 Donald Williams (1992-95)
- 29 Justin Jackson (2015-17)
- 28 Wayne Ellington (2007-09)
- 27 Joel Berry II (2015-18)
- 26 Shammond Williams (1995-98)
- 25 Danny Green (2006-09)
- 22 Ty Lawson (2007-09)
- 22 Jeff Lebo (1986-89)
- 21 Rashad McCants (2004-05)

MOST THREE-POINT FIELD GOAL ATTEMPTS

- 96 Joel Berry II (2015-18)
- 90 Donald Williams (1992-95)
- 85 Marcus Paige (2013-16)
- 79 Shammond Williams (1995-98)
- 73 Wayne Ellington (2007-09)

HIGHEST THREE-POINT PERCENTAGE (25 or more attempts)

- .533 Ranzino Smith, 16 of 30 (1985-88)
- .468 Ty Lawson, 22 of 47 (2007-09)
- .459 Marcus Paige, 39 of 85 (2013-16)
- .447 Rashad McCants, 21 of 47 (2004-05)
- .444 Raymond Felton, 20 of 45 (2004-05)
- .422 Donald Williams, 38 of 90 (1992-95) .417 - Reggie Bullock, 15 of 36 (2011-13)
- .408 Justin Jackson, 29 of 71 (2015-17)
- .400 Kenny Smith, 12 of 30 (1984-87)
- .384 Wayne Ellington, 28 of 73 (2007-09)

MOST FREE THROWS MADE

- 105 Tyler Hansbrough (2006-09)
- 65 Ty Lawson (2007-09)
- 65 Sam Perkins (1981-84)
- 50 Tyler Zeller (2009-2012)
- 49 Matt Doherty (1981-84)
- 48 Eric Montross (1991-94)
- 44 Rusty Clark (1967-69)
- 42 Joel Berry II (2015-18)
- 41 Brice Johnson (2013-16)
- 40 Justin Jackson (2015-17)
- 40 J.R. Reid (1987-89)
- 40 George Lynch (1990-93)

MOST FREE THROW ATTEMPTS

- 138 Tyler Hansbrough (2006-09)
- 86 Sam Perkins (1981-84)
- 82 Ty Lawson (2007-09)
- 68 Eric Montross (1991-94)
- 67 Antawn Jamison (1996-98)

HIGHEST FREE THROW PERCENTAGE (10 or more attempts)

- 1.000 Nate Britt, 15 of 15 (2014-17)
- 1.000 Ed Stahl, 12 of 12 (1975)

- HIGHEST FREE THROW PERCENTAGE (25 or more attempts) .949 - Phil Ford, 37 of 39 (1975-78)
- .907 Hubert Davis, 39 of 43 (1989-92)
- .867 John Kuester, 26 of 30 (1975-77)
- .864 Shammond Williams, 38 of 44 (1995-98)
- .838 Jeff Lebo, 31 of 37 (1986-89)
- .833 Marcus Paige, 30 of 36 (2013-16)
- .813 Donald Williams, 26 of 32 (1992-95)
- .813 Steve Bucknall, 26 of 32 (1986-89)
- .813 Dick Grubar, 26 of 32 (1967-68)
- .810 Kenny Smith, 34 of 42 (1984-87)

HIGHEST FREE THROW PERCENTAGE (50 or more attempts)


- .806 Tyler Zeller, 50 of 62 (2009-12)
- .804 Brice Johnson, 41 of 51 (2013-16)
- .793 Ty Lawson, 65 of 82 (2007-09)
- .790 Matt Doherty, 49 of 62 (1981-84)
- .761 Tyler Hansbrough, 105 of 138 (2006-09)
- .756 Sam Perkins, 65 of 86 (1981-84)
- .755 Justin Jackson, 40 of 53 (2015-17)
- .750 Sean May, 39 of 52 (2004-05)
- .745 Jerry Stackhouse, 38 of 51 (1994-95) .724 - Joel Berry II, 42 of 58 (2015-18)

MOST REBOUNDS

- 146 Tyler Hansbrough (2006-09)
- 139 Kennedy Meeks (2014-17)
- 138 George Lynch (1990-94)
- 129 Sam Perkins (1981-84)
- 129 Rusty Clark (1967-79)
- 126 Antawn Jamison (1996-98) 111 - Eric Montross (1991-94)
- 105 Brad Daugherty (1983-86)
- 98 Tyler Zeller (2009-12) 97 - Joe Wolf (1984-87)

HIGHEST REBOUND AVERAGE (min. 10 games)

- 10.8 Rusty Clark, 129 in 12 games (1967-69)
- 10.5 Antawn Jamsion, 126 in 12 games (1996-98)
- 8.8 Brad Daugherty, 105 in 12 games (1983-86)
- 8.6 Tyler Hansbrough 146 in 17 games (2006-09)
- 8.6 Sam Perkins, 129 in 15 games (1981-84)
- 8.5 J.R. Reid, 85 in 10 games (1987-89) 8.2 - Kennedy Meeks, 139 in 17 games (2014-17)
- 8.1 George Lynch, 138 in 17 games (1990-93) 7.5 - Joe Wolf, 97 in 13 games (1984-87)
- 7.1 Brice Johnson, 92 in 13 games (2013-16)



ED COTA played point guard in the 1997, 1998 and 2000 Final Fours and holds the record for most assists by a Tar Heel in NCAA play with 118. That's 32 more than any other Tar Heel in history.

HIGHEST REBOUND AVERAGE (min. 5 games)

- 13.4 Pete Brennan, 67 in 5 games (1957)
- 10.8 Rusty Clark, 129 in 12 games (1967-69)
- 10.5 Antawn Jamsion, 126 in 12 games (1996-98)
- 9.9 Sean May, 79 in 8 games (2004-05)
- 9.4 John Henson, 66 in 7 games (2011-12)
- 9.2 Lennie Rosenbluth, 46 in 5 games (1957)
- 9.1 Larry Miller, 73 in 8 games (1967-68)
- 8.8 Brad Daugherty, 105 in 12 games (1983-86)
- 8.6 Mike O'Koren, 69 in 8 games (1977-80)
- 8.6 Sam Perkins, 129 in 15 games (1981-84)

MOST ASSISTS

- 118 Ed Cota (1997-2000)
- 86 Kenny Smith (1984-87)
- 81 Ty Lawson (2007-09)
- 70 King Rice (1988-91)
- 66 Jeff Lebo (1986-89)
- 63 Phil Ford (1975-78)
- 60 Kendall Marshall (2011-12)
- 60 Derrick Phelps (1991-94)
- 59 Jimmy Black (1979-82)
- 58 Joel Berry II (2015-18)

HIGHEST ASSIST AVERAGE (min.10 games)

- 7.4 Ed Cota, 118 in 16 games (1997-2000)
- 6.6 Kenny Smith, 86 in 13 games 1984-87)
- 6.3 Phil Ford, 63 in 10 games (1975-78)
- 5.8 Ty Lawson, 81 in 14 games (2007-09)
- 4.9 Jimmy Black, 59 in 12 games (1979-82)
- 4.7 King Rice, 70 in 15 games (1988-91)
- 4.7 Jeff Lebo, 66 in 14 games (1986-89)
- 3.8 Derrick Phelps, 60 in 16 games (1991-94)
- 3.4 Joel Berry II, 58 in 17 games (2015-18)
- 3.4 Marcus Paige, 44 in 13 games (2013-16)

HIGHEST ASSIST AVERAGE (min. 5 games)

- 10.0 Kendall Marshall, 60 in 6 games (2011-12)
- 7.4 Ed Cota, 118 in 16 games (1997-2000)
- 6.6 Kenny Smith, 86 in 13 games (1984-87)
- 6.5 Raymond Felton, 52 in 8 games (2004-05)
- 6.3 Phil Ford, 63 in 10 games (1975-78)
- 5.8 Ty Lawson, 81 in 14 games (2007-09)
- 4.9 Jimmy Black, 59 in 12 games (1979-82)
- 4.7 King Rice, 70 in 15 games (1988-91)
- 4.7 Jeff Lebo, 66 in 14 games (1986-89) 4.1 - Walter Davis, 33 in 8 games (1975-77)

MOST TURNOVERS

- 52 Ed Cota (1997-2000)
- 45 Kenny Smith (1984-87)
- 43 George Lynch (1990-93)
- 42 Phil Ford (1975-78)
- 39 King Rice (1988-91)
- 39 Tyler Hansbrough (2006-09)

MOST BLOCKS

- 25 Eric Montross (1991-94)
- 24 Brice Johnson (2013-16)
- 24 Brendan Haywood (1998-2001)
- 24 Sam Perkins (1981-84)
- 22 John Henson (2010-2012)
- 22 Tyler Zeller (2009-12)
- 17 Kennedy Meeks (2014-17)
- 17 Kevin Salvadori (1991-94)
- 16 Scott Williams (1987-90)
- 15 Rasheed Wallace (1994-95)

MOST STEALS

- 27 Ty Lawson (2007-09)
- 26 Tyler Hansbrough (2006-09)
- 25 George Lynch (1990-93)
- 24 Marcus Paige (2013-16)
- 24 Derrick Phelps (1991-94)
- 23 Ed Cota (1997-2000)
- 22 Danny Green (2006-09) 22 - Rick Fox (1988-91)
- 20 Joel Berry II (2015-18)
- 17 James Michael McAdoo (2012-14)

years listed in career stats are years the NCAA Tournament was played



NCAA TOURNAMENT RECORDS Best Multi-Game, One Season Averages

SIX-GAMES IN ONE TOURNAMENT (1993, 2005, 2009, 2016 and 2017)

MOST POINTS/HIGHEST AVERAGE

134 - Sean May, 2005 (22.3 ppg)

119 - Donald Williams, 1993 (19.8)

117 - Justin Jackson, 2017 (19.5)

115 - Wayne Ellington, 2009 (19.2)

114 - Brice Johnson, 2016 (19.0)

MOST REBOUNDS/HIGHEST AVERAGE

69 - Kennedy Meeks, 2017 (11.5 rpg)

64 - Sean May, 2005 (10.7)

59 - George Lynch, 1993 (9.8)

56 - Brice Johnson, 2016 (9.3)

47 – Tyler Hansbrough, 2009 (7.8)

MOST ASSISTS/HIGHEST AVERAGE

41 - Raymond Felton, 2005 (6.8 apg)

30 - Joel Berry II, 2016 (5.0)

28 - Derrick Phelps, 1993 (4.7)

27 - Brian Reese, 1993 (4.5)

24 - Marcus Paige, 2016 (4.0)

MOST THREE-POINT FIELD GOALS

20 - Marcus Paige, 2016

19 - Donald Williams, 1993

17 - Wayne Ellington, 2009

15 – Justin Jackson, 2017

15 - Raymond Felton, 2005

15 - Rashad McCants, 2005

FIVE-GAMES IN ONE TOURNAMENT

(1957, 1977, 1981, 1982, 1991, 1995, 1997, 1998, 2000 and 2008)

MOST POINTS/HIGHEST AVERAGE

144 - Lennie Rosenbluth, 1957 (28.8 ppg)

109 - Al Wood, 1981 (21.8)

104 - Ty Lawson, 2009% (20.8)

101 - Tyler Hansbrough, 2008 (20.2)

96 – Hubert Davis, 1991 (19.2)

MOST REBOUNDS/HIGHEST AVERAGE

67 - Pete Brennan, 1957 (13.4 rpg)

63 – Antawn Jamison, 1998 (12.6)

48 – Al Wood, 1981 (9.6)

48 - Brendan Haywood, 2000 (9.6)

47 - Tyler Hansbrough, 2008 (9.4)

MOST ASSISTS/HIGHEST AVERAGE

37 - Ed Cota, 2000 (7.4 apg)

36 - Ed Cota, 1997 (7.2)

35 – Ed Cota, 1998 (7.0) 34 – Phil Ford, 1977 (6.8)

34 – Ty Lawson, 2009* (6.8)

MOST THREE-POINT FIELD GOALS

15 - Donald Williams, 1995

13 - Hubert Davis, 1991

13 - Shammond Williams, 1997

11 - Shammond Williams, 1998

9 - Joseph Forte, 2000

9 - Danny Green, 2008

% Lawson missed one game due to injury in 2009



SEAN MAY was the Most Outstanding Player in the 2005 Final Four. He averaged 22.3 points in the 2005 NCAA Tournament, the highest average by a Tar Heel in a six-game NCAA series.

FOUR-GAMES IN ONE TOURNAMENT

(1967, 1968, 1969, 1972, 1985, 1987, 1988, 2007, 2011 and 2012)

MOST POINTS/HIGHEST AVERAGE

105 - Charlie Scott, 1969 (26.3 ppg)

103 - Tyler Zeller, 2011 (25.8)

85 - Tyler Hansbrough, 2007 (21.3)

84 - J.R. Reid, 1987 (21.0)

84 - Harrison Barnes, 2011 (21.0)

MOST REBOUNDS/HIGHEST AVERAGE

56 - Robert McAdoo, 1972 (14.0 rpg)

49 - Tyler Zeller, 2012 (12.3)

48 - Rusty Clark, 1967 (12.0)

46 - Rusty Clark, 1968 (11.5)

43 - Brad Daugherty, 1985 (10.8)

MOST ASSISTS/HIGHEST AVERAGE

39 - Kendall Marshall, 2011 (9.8 apg)

36 – Kenny Smith, 1987 (9.0)

25 – Ty Lawson, 2007 (6.3)

23 - Steve Previs, 1972 (5.8)

23 - Kenny Smith, 1985 (5.8)

MOST THREE-POINT FIELD GOALS

12 - Kenny Smith, 1987

11 - Reggie Bullock, 2012

11 – Harrison Barnes, 2011 10 – Ranzino Smith, 1988

8 - Jeff Lebo, 1988



MARCUS PAIGE made 20 three-pointers in six games in the 2016 NCAA Tournament, none more memorable or bittersweet than this off-balance, game-tying shot with 4.7 seconds to play against Villanova in the national championship game.

THREE-GAMES IN ONE TOURNAMENT (1946, 1975, 1983, 1986, 1989, 1990, 1992, 2015 and 2019)

MOST POINTS/HIGHEST AVERAGE

- 66 Mitch Kupchak, 1975 (22.0 ppg)
- 59 Michael Jordan, 1983 (19.7)
- 59 Brad Daugherty, 1986 (19.7)
- 55 Phil Ford, 1975 (18.3)
- 54 Kevin Madden, 1989 (18.0)

MOST REBOUNDS/HIGHEST AVERAGE

- 33 Brad Daugherty, 1986 (11.0 rpg)
- 31 Eric Montross, 1992 (10.3)
- 30 Luke Maye, 2019 (10.0)
- 29 Mitch Kupchak, 1975 (9.7)
- 27 Joe Wolf, 1986 (9.0)

MOST ASSISTS/HIGHEST AVERAGE

- 28 Steve Bucknall, 1989 (9.3)
- 23 Phil Ford, 1975 (7.7)
- 19 Walter Davis, 1975 (6.3)
- 19 King Rice, 1990 (6.3)
- 17 Jim Braddock, 1983 (5.7)

MOST THREE-POINT FIELD GOALS

- 9 Cameron Johnson, 2019
- 8 Marcus Paige, 2015
- 8 Rick Fox, 1990
- 8 Jeff Lebo, 1989
- 7 Steve Bucknall, 1989

TWO-GAMES IN ONE TOURNAMENT

(1941, 1984, 1994, 1996, 2001, 2004, 2006, 2013, 2014 and 2018)

MOST POINTS/HIGHEST AVERAGE

- 44 Jeff McInnis, 1996 (22.0 ppg)
- 40 Michael Jordan, 1984 (20.0)
- 40 George Glamack, 1941 (20.0)
- 38 Marcus Paige, 2014 (19.0)
- 38 P.J. Hairston, 2013 (19.0)
- 38 Sam Perkins, 1984 (19.0)

MOST REBOUNDS/HIGHEST AVERAGE

- 23 Sam Perkins, 1984 (11.5 rpg)
- 23 Rasheed Wallace, 1994 (11.5)
- 20 Luke Maye, 2018 (10.0)
- 19 Reyshawn Terry, 2006 (9.5)
- 18 Kennedy Meeks, 2014 (9.5)
- 18 Tyler Hansbrough, 2006 (9.0)
- 18 Antawn Jamison, 1996 (9.0)

MOST ASSISTS/HIGHEST AVERAGE

- 21 Kendall Marshall, 2012%% (10.5 apg)
- 18 Theo Pinson, 2018 (9.0)
- 13 Jeff McInnis, 1996 (6.5 apg)
- 12 Jason Capel, 2001 (6.0)
- 11 Kenny Smith, 1984 (5.5)

MOST THREE-POINT FIELD GOALS

- 8 P.J. Hairston, 2013
- 8 Jeff McInnis, 1996
- 7 Marcus Paige, 2014
- 6 Rashad McCants, 2004
- 5 Kenny Williams, 2018
- 5 Leslie McDonald, 2014 5 – Raymond Felton, 2004
- 5 David Noel, 2006
- %% Marshall missed two games due to injury in 2012



LAST TIME IT HAPPENED ... IN NCAA TOURNAMENT PLAY by North Carolina

Scored 30 points: Tyler Zeller (32) vs. Long Island, 2011 East 1st Scored 35 points: Al Wood (39) vs. Virginia, 1981 NCAA Semifinal

Scored 20 points/half: Marcus Paige (20), 2nd half vs. Arkansas, 2015 West 2nd Two players scored 25 points: Tyler Zeller (32) and John Henson (28) vs. Long Island, 2011 East 1st

Non-starter scored 20 points: 20 by Nassir Little vs. Washington, 2019 Midwest 2nd Non-starter led UNC in scoring: 20 by Nassir Little vs. Washington, 2019 Midwest 2nd (shared team scoring honors with Luke Maye)

Scored 20 or more points in four consecutive games: Tyler Zeller (32 vs. LIU, 23 vs. Washington, 27 vs. Marquette and 21 vs. Kentucky) 2011 East Final

Scored 20 or more points in his first three games: Harrison Barnes (24 vs. LIU, 22 vs. Washington, 20 vs. Marquette), 2011, East Final

Scored 25 or more points in his first game: John Henson (28) vs. Long Island, 2011

Six players in double figures: Justin Jackson (21), Isaiah Hicks (17), Kennedy Meeks (13), Tony Bradley (12), Nate Britt (19) and Luke Maye (10) vs. Texas Southern, 2017 South 1st

One player in double figures: Joseph Forte (28) vs. Tulsa, 2000 South Final UNC scored 50 points/both halves: 52 (1st) and 51 (2nd) vs. Texas Southern, 2017 South 1st

UNC scored 60 points/half: 60 vs. Mount St. Mary's (1st), 2008 East 1st

UNC scored 100 points: 103 vs. Texas Southern, 2017 South 1st

UNC scored 100 points/consecutive games: 113 vs. Mount St. Mary's (2008 East 1st) and 108 vs. Arkansas (2008 East 2nd)

UNC scored less than 20 points/half: 17 vs. Kansas (2nd half), 1957 NCAA Final (3 OT) UNC scored less than 25 points/half: 24 vs. Wisconsin (1st half), 2021 Midwest 1st

UNC scored less than 50 pts/game: 44 vs. Villanova, 1985 Southeast Final

UNC shot 60 percent/half: .629 (22x35) 2nd half vs. Washington, 2019 Midwest 2nd UNC shot 60 percent/consecutive halves: .607 (17x28) 2nd half vs. Providence, 2016 East 2nd and .621 (18x29) 1st half vs. Indiana, 2016 East SF

UNC shot 70 percent/half: .735 (25x34) 2nd half vs. Arkansas, 2008 East 2nd UNC shot 60 percent/both halves: .613 (19x31) and .735 (25x34) vs. Arkansas, 2008

UNC shot 60 percent/game: .615 (32x52) vs. Notre Dame, 2016 East Final UNC shot 60 percent/consecutive games: .606 (43x71) vs. Mount St. Mary's, 2008 East 1st, and .677 (44x65) vs. Arkansas, 2008 East 2nd

UNC shot 70 percent/game: .790 (49x62) vs. Loyola Marymount, 1988 West 2nd UNC shot under 25 percent/half: .226 (7x31) 2nd vs. Kansas, 2012 Midwest Final UNC shot under 30 percent/game: .282 (24x85) vs. Houston, 1967 NCAA 3rd Place UNC shot under 40 percent/game and won: .356 (26x73) vs. Gonzaga, 2017 NCAA Final

Made 5 three-pointers: by Justin Jackson vs. Texas Southern, 2017 South 1st Made 6 three-pointers: by Marcus Paige vs. Indiana, 2016 East SF Attempted 10 three-pointers: 13 by Joel Berry II vs. Gonzaga, 2017 NCAA Final UNC made 10 three-pointers: 11 vs. Villanova, 2016 NCAA Final UNC did not make a three-pointer: 0 vs. Alabama, 1992 Southeast 2nd UNC attempted 30 three-pointers: 31 vs. Texas A&M, 2018 West 2nd UNC shot 70 percent (min. 10 att.): .700 (7x10) vs. Oklahoma, 1990 Midwest 2nd UNC shot less than 15 percent (min. 10 att.): .148 vs. Gonzaga (4x27), 2017 NCAA Final

UNC shot less than 20 percent (min. 10 att.): .194 vs. Texas A&M (6x31), 2018 West 2nd

CAROLINA FREE THROWS

Made 10 for 10 or better: 12x12 by Tyler Hansbrough vs. Radford, 2009 South 1st Made 15 free throws: 15 by Ty Lawson vs. Michigan State, 2009 NCAA Final Attempted 15 free throws: 19 by Tyler Zeller vs. Long Island, 2011 East 1st UNC shot 90 percent: (min. 10 att): .905 (19x21) vs. Providence, 2016 East 2nd **UNC shot under 50 percent: .**483 (14x29) vs. Ohio State, 1946 East Final (OT) UNC made 30 free throws: 31 vs. Long Island, 2011 East 1st UNC made less than five FTs: 4 vs. George Mason, 2006 East 2nd UNC attempted 40 free throws: 42 vs. Long Island, 2011 East 1st UNC attempted less than five FTs: 4 vs. George Mason, 2006 East 2nd

Had 20 rebounds: 22 by Tyler Zeller vs. Ohio, 2012 Midwest Semifinal (OT) Had 15 rebounds: 17 by Kennedy Meeks vs. Kentucky, 2017 South Final Two players had 15 or more rebounds: 17 by Sean May and 15 by Marvin Williams vs. Iowa State, 2005 East 2nd

Three players had double-figure rebounds: 22 by Tyler Zeller, 10 by John Henson and 10 by Reggie Bullock vs. Ohio, 2012 Midwest Semifinal (OT) UNC had 20 offensive rebounds: 20 vs. Iona, 2019 Midwest 2nd

UNC had 60 rebounds: 63 vs. Ohio, 2012 Midwest Semifinal (OT)

Double-double in points and rebounds and 5 or more assists: Theo Pinson vs. Lipscomb, 2018 West 1st (15 points/10 rebounds/7 assists)

Double-double in points and assists and 5 or more rebounds: Steve Bucknall vs. Michigan, 1989 South Semifinal (10 points/7 rebounds/10 assists)

Double-double by a non-starter: Luke Maye (16 points/12 rebounds) vs. Butler, 2017 South Semifinal

Three players had double-doubles: Tyler Zeller (20 pts/22 reb), Reggie Bullock (17 pts/10 reb) and John Henson (14 pts/10 reb) vs. Ohio, 2012 Midwest Semifinal (OT) Points & rebounds in 5 consecutive games: Antawn Jamison vs. Navy, UNC Charlotte (OT), Michigan State, Connecticut and Utah, 1998

Points & assists: Kendall Marshall (18 points/11 assists) vs. Creighton, 2012 Midwest

Points & assists/consecutive games: Kendall Marshall (11 points/10 assists) vs. Vermont, 2012 Midwest 1st, and (18 points/11 assists) vs. Creighton, 2012 Midwest 2nd

Points & rebounds by a guard: Reggie Bullock (17 pts/10 reb) vs. Ohio, 2012 Midwest Semifinal (OT)

ASSISTS

Had 10 assists: 11 by Theo Pinson vs. Texas A&M, 2018 West 2nd Had 10 assists in two consecutive games: Kendall Marshall – 10 vs. Vermont, 2012 Midwest 1st; and 11 vs. Creighton, 2012 Midwest 2nd

Had 10 assists in three consecutive games: Ed Cota in three consecutive - 10 vs. Weber State, 1999 West 1st; 10 vs. Missouri, 2000 South 1st; and 10 vs. Stanford, 2000 South 2nd

UNC had 30 assists: 36 vs. Loyola Marymount, 1988 West 2nd UNC had less than 10 assists: 7 vs. Kansas, 2008 NCAA Semifinal UNC had 5 or fewer assists: 4 vs. Texas A&M, 1980 Midwest 2nd (2 OT)

Had more than 5: 6 by Reyshawn Terry vs. Eastern Kentucky, 2007 East 1st UNC committed 20 or more and won: 24 vs. Ohio, 2012 Midwest Semifinal (OT) UNC committed 25 or more: 26 vs. Loyola Marymount, 1988 West 2nd UNC committed less than 5: 4 vs. Gonzaga, 2017 NCAA Final UNC committed less than 10 in consecutive games: 9 vs. Indiana and 6 vs. Notre Dame, 2016 East

BLOCKED SHOTS

Blocked 5 or more shots: 8 by Brice Johnson vs. Florida Gulf Coast, 2016 East 1st UNC blocked O shots: 0 vs. Iona, 2019 Midwest 1st UNC blocked 10 shots: 10 vs. Florida Gulf Coast, 2016 East 1st

Had 5 or more steals: 5 by Justin Jackson vs. Arkansas, 2017 South 2nd UNC had 10 or more steals: 13 vs vs. Arkansas, 2017 South 2nd

MISCELLANEOUS

Led UNC in points, rebounds and assists: Jerry Stackhouse (18 points, 12 rebounds and six assists) vs. Kentucky, 1995 Southeast Final

Led UNC in points, rebounds, blocks and steals: Kennedy Meeks vs. Oregon, 2017 NCAA Semifinal (25 points, 14 rebounds, 1 block, 3 steals)

Played every minute: Jason Capel and Ed Cota (40 minutes) vs. Tulsa, 2000 South

Carolina rallied from 10 points down in the second half to win: trailed Southern California by 16 points (33-49) with 17:42 to play and won, 74-64, 2007 East Semifinal Carolina trailed by five or more points in the final four minutes and won: trailed Arkansas 60-65 with 2:57 to play, won 72-65), 2017 South 2nd

Led at the half and lost: 2016 NCAA Final (led Villanova 39-34, lost 74-77) Led by 10 or more points in the second half and lost: 2007 East Final vs. Georgetown (led 69-58 with 12:22 to play in regulation, lost 84-96 in overtime)

Led by 20 or more points at halftime: 25 - Carolina 52, Texas Southern 27, 2017 South

Scored 15 or more consecutive points: 19-0 run vs. Marguette, 2011 East Semifinal Hit a last-second shot to win: Luke Maye with 0.3 seconds left to beat Kentucky, 75-73, 2017 South Final

OVERTIME

Played an overtime game: 2012 Midwest Semifinal vs. Ohio (won, 73-65) Lost an overtime game: 2007 East final vs. Georgetown (lost, 84-96) Played two overtimes: 1980 Midwest 2nd vs. Texas A&M (lost, 61-78) Played three overtimes: 1957 NCAA Final vs. Kansas (won, 54-43)

SCORING MARGIN

Won by 30 or more points: 39 - UNC 103, Texas Southern 64, 2017 South 2nd Won by 40 or more points: 43 - UNC 101, Radford 58, 2009 South 1st Lost by 20 or more points: 23 - Wisconsin 85, UNC 62, 2021 Midwest 1st



NCAA TOURNAMENT Game-by-Game Statistics — Opponent

																		_
DATE	OPPONENT	RD	(UNC	OPP	FG	FG%	1st	2nd	3FG	3FG%	FT	FT%	O-D-REB	PF	Α	TO	В	ST
2 01 41	D'III I	F . (W/L)	PTS	0		FG%	FG%			0.10	615		0				
3-21-41	Pittsburgh	E-sf	L	26	9						8-13 10-17	.615		9 11				
3-22-41 3-21-46	Dartmouth NYU	E-con E-sf	W	60 49	25 16						17-25	.588 .680		18				
3-23-46	Ohio State	E-f	W (OT)	57	19-89	.213					19-30	.633		25				
3-26-46	Oklahoma A&M	FF-nc	L	43	16	.210					11-22	.500		18				
3-12-57	Yale	E-1	W	74	28-67	.418					18-27	.667	38	28				
3-15-57	Canisius	E-sf	W	75	25-62	.403					25-34	.735	34	22				
3-16-57	Syracuse	E-f	W	58	24-75	.320					10-23	.435	57	27				
3-22-57	Michigan State		W (3 OT)	70	23-80	.288					24-36	.667	65	18				
3-23-57	Kansas	FF-nc	W (3 OT)	53	15-47	.319					23-33	.697	28	14				
3-10-59	Navy	E-1	L	76	25-51	.490					26-40	.650	43	14		10		
3-17-67	Princeton	E-sf	W (OT)	70	30-85	.353					10-21	.476	52	28	9	10		
3-18-67	Boston College	E-f	W	80 76	33-82 28-56	.402 .500	400	615			14-20 20-31	.700 .645	41 39	16 13	22	10 13		
3-24-67 3-25-67	Dayton Houston	FF-sf FF-con	L	84	33-78	.423	.400 .422	.615 .424			18-29	.621	76	19	12 6	18		
3-15-68	St. Bonaventure	E-sf	W	72	28-72	.389	.382	.395			16-25	.640	43	21	12	24		
3-16-68	Davidson	E-f	W	66	23-65	.354	.419	.294			20-22	.909	48	16	5	19		
3-22-68	Ohio State	FF-sf	W	66	28-79	.354	.413	.234			10-18	.556	49	10	5	13		
3-23-68	UCLA	FF-nc	Ĺ	78	31-60	.517					16-21	.762	48	16	19	26		
3-13-69	Duquesne	E-sf	W	78	35-69	.507	.357	.457			8-17	.471	37	20	16	15		
3-15-69	Davidson	E-f	W	85	33-79	.418	.308	.459			19-25	.760	39	21	14	14		
3-20-69	Purdue	FF-sf	L	92	38-78	.487					16-22	.727	19-32-51	20	17	15		
3-22-69	Drake	FF-con	L	104	45-80	.563					14-18	.778	14-23-37	22	16	23		
3-16-72	South Carolina	E-sf	W	69	23-68	.338					23-30	.767	44	26	5	19		
3-18-72	Penn	E-f	W	59	21-56	.375					17-23	.739	35	23	10	15		
3-23-72	Florida State	FF-sf	L	79	25-55	.600	.600	.280			29-43	.674	35	20	16	27		
3-25-72	Louisville	FF-con	W	91	32-78	.410	.324	.488			27-37	.730	38	31	17	22	1	
3-15-75	New Mexico State	E-1	W	69	31-65	.477	.692	.333			7-9	.778	38	22	19	28	1	2
3-20-75 3-22-75	Syracuse Roston College	E-sf E-con	L W	78 90	35-60 37-78	.583 .474	.563 .441	.607 .500			8-14 16-19	.571 .842	24 31	20 23	9 17	21 19	2	4 8
3-13-76	Boston College Alabama	ME-1	L	79	33-62	.532	.576	.483			13-21	.619	49	17	16	21	4	6
3-13-70	Purdue	E-1	W	66	26-53	.491	.500	.478			14-15	.933	29	19	7	16	3	3
3-17-77	Notre Dame	E-sf	W	77	30-45	.667	.600	.750			17-22	.773	31	19	8	21	0	6
3-19-77	Kentucky	E-f	W	72	28-61	.459	.432	.500			16-18	.889	27	26	13	11	1	4
3-26-77	UNLV	FF-sf	W	83	41-80	.513	.545	.472			1-5	.200	29	22	11	16	3	11
3-28-77	Marquette	FF-nc	L	67	22-47	.468	.533	.353			23-25	.920	29	13	8	11	3	5
3-11-78	San Francisco	W-1	L	68	28-54	.519	.481	.556			12-15	.800	39	14	23	19	5	4
3-11-79	Penn (1/9)	E-2	L	72	29-56	.518	.412	.662			14-21	.667	28	23	17	17	1	12
3-9-80	Texas A&M (3/6)	MW-2	L (2 OT)	78	24-55	.436	.500	.370			30-48	.625	48	20	6	12	2	7
3-15-81	Pittsburgh (2/10)	W-2	W	57	22-59	.373	.409				13-17	.765	26	25	4	11	2	12
3-19-81	Utah (2/3)	W-sf	W	56	23-58	.397	.370	.565			10-13	.769	32	21	17	13	2	6
3-21-81 3-28-81	Kansas State (2/8)	W-f	W	68	29-69	.420 .426	.407 .500	.429 .378			10-13 13-15	.769 .867	30 34	19 27	17 14	8 14	3	4 7
3-20-61	Virginia (2/1) Indiana (2/3)	FF-sf FF-nc	W	65 63	26-61 23-48	.426	.379	.632			17-22	.773	33	17	14	14	3 1	8
3-13-82	James Madison (1/9)	E-2	w	50	21-37	.568	.611	.526			8-11	.727	22	22	12	15	Ò	4
3-19-82	Alabama (1/4)	E-sf	w	69	29-53	.547	.600	.500			11-16	.688	21	27	11	10	2	2
3-21-82	Villanova (1/3)	E-f	w	60	27-55	.491	.370	.607			6-9	.667	23	22	12	13	ī	3
3-27-82	Houston (1/6)	FF-sf	W	63	27-64	.422	.500	.368			9-14	.643	33	19	9	12	4	10
3-29-82	Georgetown (1/1)	FF-nc	W	62	27-51	.529	.536	.522			8-9	.889	22	20	16	12	2	11
3-19-83	James Madison (2/10)	E-2	W	49	22-49	.449	.368	.500			5-8	.625	21	23	19	19	0	9
3-25-83	Ohio State (2/3)	E-sf	W	51	20-45	.444	.523	.375			11-17	.588	10-18-28	23	9	15	2	6
3-27-83	Georgia (2/4)	E-f	L	82	32-57	.561	.515	.625			18-28	.643	15-22-37	17	16	10	2	5
3-17-84	Temple (1/8)	E-2	W	66	31-76	.408	.361	.450			4-11	.364	38	23	9	11	0	10
3-22-84	Indiana (1/4)	E-sf	L	72	24-37	.649	.619	.688			24-35	.686	28	19	13	17	1	6
3-14-85	Middle Tenn St (2/15)	SE-1	W	57	27-70	.386	.455	.324			3-7	.429	32	21	7	12	2	8
3-16-85 3-22-85	Notre Dame (2/7)	SE-2 SE-sf	W W	58 56	22-45 25-59	.489 .424	.538 .333	.421 .500			14-26 6-12	.538 .500	23 33	18 18	10 9	9 5	2	8 4
3-24-85	Auburn (2/11) Villanova (2/8)	SE-si	L	56	22-47	.468	.231	.762			12-17	.706	26	11	13	10	2	13
3-13-86	Utah (3/14)	W-1	W	72	32-67	.478	.546	.412			8-10	.800	31	26	15	15	5	8
3-15-86	UAB (3/6)	W-1 W-2	W	59	22-73	.301	.353	.256			15-27	.556	45	26	14	9	3	5
3-20-86	Louisville (3/2)	W-sf	Ë	94	33-65	.508	.533	.486			28-33	.849	33	17	22	12	5	6
3-12-87	Penn (1/16)	E-1	W	82	32-64	.500	.576	.419	3-4	.750	15-25	.600	15-17-32	29	10	21	1	5
3-14-87	Michigan (1/9)	E-2	W	97	40-83	.482	.381	.683	6-14	.429	11-14	.786	16-22-38	29	21	11	1	3
3-19-87	Notre Dame (1/5)	E-sf	W	68	27-56	.481	.409	.529	3-7	.429	11-13	.846	14-15-29	14	9	11	1	5
3-21-87	Syracuse (1/2)	E-f	L	79	31-60	.517	.486	.560	2-6	.333	15-29	.517	18-24-42	16	17	13	5	7
3-17-88	North Texas State (2/15)	W-1	W	65	22-66	.333	.294	.375	6-19	.316	15-20	.750	18-21-39	20	9	15	0	11
3-19-88	Loyola Marymount (2/10)	W-2	W	97 60	33-103	.321	.255	.385	13-39	.333	18-32	.563	28-13-41	24	17	6	1 4	11
3-25-88 3-27-88	Michigan (2/3) Arizona (2/1)	W-sf W-f	W L	69 70	27-55 21-39	.491 .538	.458 .467	.516 .583	6-16 5-11	.375 .455	9-13 23-28	.692 .821	7-24-31 2-26-28	24 16	15 10	13 10	4	3 4
3-27-89	Southern (2/15)	SE-1	W	79	32-79	.405	.316	.488	10-28	.357	5-12	.417	15-18-33	16	14	9	2	11
3-17-89	UCLA (2/7)	SE-2	W	81	29-58	.500	.643	.367	8-19	.421	15-27	.556	9-24-33	24	19	9	1	3
3-23-89	Michigan (2/3)	SE-sf	Ľ	92	36-66	.545	.588	.500	13-24	.542	7-12	.583	9-25-34	18	20	19	4	6
3-15-90	SW Missouri State (8/9)	MW-1	W	70	26-55	.472	.531	.391	6-19	.315	12-19	.631	13-19-32	19	13	13	1	4
3-17-90	Oklahoma (8/1)	MW-2	W	77	28-58	.483	.424	.560	7-19	.368	14-18	.778	9-19-28	18	21	17	2	10
3-22-90	Arkansas (8/4)	MW-sf	L	96	37-72	.514	.457	.568	8-18	.444	14-17	.824	36	21	20	12	1	10
3-15-91	Northeastern (1/16)	E-1	W	66	27-72	.375	.309	.467	3-15	.200	9-12	.750	12-30-32	25	17	21	3	13
3-17-91	Villanova (1/9)	E-2	W	69	24-58	.414	.400	.424	9-21	.429		1.000	10-24-34	21	11	22	3 5 6	8 7
3-22-91	Eastern Michigan (1/12)	E-sf	W	67	27-61	.443	.586	.313	7-20	.350	6-10	.600	12-18-30	16	18	16		
3-24-91	Temple (1/10)	E-f	W	72	28-65	.431	.333	.514	9-24	.375	7-12	.583	12-23-35	16	12	6	7	3
3-30-91	Kansas (1/3)	FF-sf	L W	79 63	27-66	.409	.421	.393	4-14 11-27	.286	21-36	.583	21-30-51	20	17 9	18	2	5
3-19-92 3-21-92	Miami (Ohio) (4/13) Alabama (4/5)	SE-1 SE-2	W	55	23-54 20-69	.426 .290	.407 .290	.444	7-28	.407 .250	6-9 8-10	.667 .800	13-22-35 13-18-31	20 19	5	21 10	3	2
3-21-92	Ohio State (4/1)	SE-2 SE-sf	۷V	80	32-75	.427	.290	.500	7-28 7-22	.250	9-13	.692	20-16-36	19	17	7	2	8
3-27-92	East Carolina (1/16)	E-1	w	65	23-75	.427	.406	.417	9-21	.429	10-15	.667	14-17-31	20	12	11	1	5
3-10-33	Rhode Island (1/8)	E-2	w	67	23-30	.319	.229	.405	7-21	.333	14-22	.636	14-20-34	26	8	15	3	8
3-26-93	Arkansas (1/4)	E-sf	w	74	27-61	.443	.444	.440	11-24	.458	9-13	.692	13-18-31	20	21	12	6	6
3-28-93	Cincinnati (1/2)	E-f	W (0T)	68	26-70	.371	.417	.324	9-24	.375	7-9	.778	19-20-39	21	19	18	6	11
4-3-93	Kansas (1/2)	FF-sf	W	68	25-57	.439	.481	.400	11-20	.550	7-7	1.000	10-14-24	20	15	16	4	5
4-5-93	Michigan (1/1)	FF-nc	W	71	30-62	.484	.448	.515	5-15	.333	6-7	.857	13-20-33	18	17	14	4	4
3-18-94	Liberty (1/16)	E-1	W	51	18-62	.290	.321	.265	10-34	.294	5-6	.833	11-20-31	18	14	15	5	9
3-20-94	Boston College (1/9)	E-2	L	75	27-70	.386	.410	.355	12-31	.387	9-13	.692	19-20-39	19	16	9	0	/

DATE	OPPONENT	RD	(UNC W/L)	PTS	FG	FG%	1st FG%	2nd FG%	3FG	3FG%	FT	FT%	O-D-REB	PF	A	то	В	ST
3-17-95	Murray State (2/15)	SE-1	W	70	26-73	.356	.457	.263	7-24	.292	11-13	.846	18-17-35	22	6	9		11
3-19-95 3-23-95	Iowa State (2/7)	SE-2 SE-sf	W	51 64	21-54 23-69	.389 .333	.423 .270	.357 .406	5-23 3-12	.217 .250	4-6 15-22	.667 .682	9-16-25 23-22-45	13 18	12 9	15 9	0 4	8 6
3-25-95	Georgetown (2/6) Kentucky (2/1)	SE-si	W	61	21-75	.280	.265	.293	7-36	.194	12-16	.750	19-19-38	23	19	12		13
4-1-95	Arkansas (2/2)	FF-sf	L	75	28-74	.378	.300	.471	12-34	.353	7-9	.778	16-26-42	17	22	9	1	9
3-15-96 3-17-96	New Orleans (6/11) Texas Tech (6/3)	E-1 E-2	W	62 92	25-60 30-51	.417 .588	.357 .548	.469 .650	6-18 12-26	.333 .462	6-9 20-30	.667 .667	8-19-27 8-25-33	17 19	13 22	7 11	0 2	6 5
3-17-90	Fairfield (1/16)	E-1	W	74	25-51	.490	.560	.423	12-24	.500	12-15	.800	12-22-34	14	17	11	1	0
3-15-97	Colorado (1/9)	E-2	W	56	25-62	.403	.452	.355	3-18	.167	3-10	.300	8-23-31	22	11	10	2	7
3-21-97 3-23-97	California (1/5) Louisville (1/6)	E-sf E-f	W	57 74	21-55 26-69	.382 .377	.385 .313	.379 .432	8-23 11-34	.348 .324	7-14 11-16	.500 .688	12-25-37 21-16-37	16 26	16 17	16 16	4 1	7 5
3-23-97	Arizona (1/4)	FF-sf	L	66	22-66	.333	.344	.324	11-34	.379	11-16	.688	17-31-48	13	15	16	8	8
3-12-98	Navy (1/16)	E-1	W	52	20-74	.270	.314	.231	6-20	.300	6-10	.600	12-21-33	19	9	12	0	7
3-14-98 3-19-98	UNC Charlotte (1/8) Michigan State (1/4)	E-2 E-sf	W (OT) W	83 58	31-73 21-68	.425 .309	.417 .345	.419 .282	9-26 6-25	.346 .240	12-16 10-12	.750 .833	23-20-43 16-17-33	21 22	18 10	11 5	0 3	3 4
3-13-38	Connecticut (1/2)	E-si	W	64	23-58	.309	.353	.458	8-24	.333	10-12	.667	12-18-30	14	11	12	1	4
3-28-98	Utah (1/2)	FF-sf	L	66	24-54	.444	.483	.400	5-17	.294	12-22	.545	8-31-39	15	14	9	3	5
3-11-99 3-17-00	Weber State (3/14) Missouri (8/9)	W-1 S-1	W	76 70	26-55 27-66	.473 .409	.433 .469	.520 .353	14-26 8-31	.538 .258	10-12 8-11	.833 .727	5-22-27 11-19-30	15 22	15 16	13 13	4 0	6
3-17-00	Stanford (8/1)	S-2	W	53	20-58	.345	.345	.345	6-22	.273	7-8	.875	14-24-38	18	11	11	3	6
3-24-00	Tennessee (8/4)	S-sf	W	69	21-59	.356	.406	.296	6-21	.286	21-24	.875	15-23-38	17	11	14	4	9
3-26-00 4-3-00	Tulsa (8/7) Florida (8/5)	S-f FF-sf	W	55 71	22-59 25-64	.373 .391	.444 .394	.313 .387	5-20 7-28	.250 .250	6-9 14-23	.667 .609	9-20-29 14-29-43	19 23	9 13	12 10	4 2	9 9
3-16-01	Princeton (2/15)	S-1	W	48	20-53	.377	.292	.448	7-28	.241	1-2	.500	3-16-19	17	17	13	2	11
3-18-01	Penn State (2/7)	S-2	L	82	31-71	.437	.432	.441	7-26	.269	13-15	.867	13-20-33	17	17	11	1	18
3-18-04 3-20-04	Air Force (6/11) Texas (6/3)	S-1 S-2	W	52 78	17-39 27-55	.436 .491	.500 .600	.381 .360	8-25 5-13	.320 .385	10-13 19-23	.769 .826	2-19-21 9-26-35	15 19	15 10	16 11	2	7 6
3-18-05	Oakland (1/16)	E-1	w	68	25-58	.431	.448	.414	6-15	.400	12-18	.667	11-11-22	16	12	10	0	9
3-20-05	Iowa State (1/8)	E-2	W	65	27-76	.355	.429	.293	4-13	.308	7-17	.412	20-27-47	23	20	17	2	8
3-25-05 3-27-05	Villanova (1/5) Wisconsin (1/6)	E-sf E-f	W W	66 82	23-61 30-61	.377 .492	.375 .500	.379 .481	8-28 11-24	.286 .458	12-19 11-13	.632 .846	14-19-33 10-19-29	21 17	7 17	9 12	5 0	5 5
4-2-05	Michigan State (1/5)	FF-sf	w	71	25-74	.338	.375	.294	7-23	.304	14-18	.778	15-27-42	19	15	12	4	10
4-4-05	Illinois (1/1)	FF-nc	W	70	27-70	.386	.270	.515	12-40	.300	4-6	.667	17-22-39	18	18	8	1	8
3-17-06 3-19-06	Murray State (3/14)	E-1 E-2	W	65 65	25-65 23-58	.385 .397	.324 .281	.464 .538	7-27 4-16	.259 .250	8-12 15-19	.667 .789	17-16-33 11-27-38	19 8	5 14	13 8	2	9
3-15-00	George Mason (3/11) Eastern Kentucky (1/16)	E-1	W	65	28-59	.475	.483	.467	6-22	.273	3-6	.500	6-10-16	13	14	16	1	12
3-17-07	Michigan State (1/9)	E-2	W	67	22-59	.373	.414	.333	8-20	.400	15-17	.882	11-18-29	27	15	10	0	5
3-23-07 3-25-07	Southern California (1/5) Georgetown (1/2)	E-sf E-f	W L (OT)	64 96	26-61 38-66	.426 .576	.500 .594	.333 .556	5-18 8-14	.278 .571	7-9 12-18	.778 .667	10-29-39 11-27-38	19 18	13 26	18 10	7 11	5 4
3-21-08	Mount St. Mary's (1/16)	E-1	W	74	28-65	.431	.486	.367	7-22	.318	11-14	.786	9-13-22	18	16	15	1	7
3-23-08	Arkansas (1/9)	E-2	W	77	28-59	.475	.357	.581	5-18	.278	16-23	.696	14-13-27	13	11	9	3	5
3-27-08 3-29-08	Washington State (1/4) Louisville (1/3)	E-sf E-f	W	47 73	18-57 29-55	.316 .527	.346 .519	.290 .536	2-16 6-19	.125 .316	9-15 9-16	.600 .563	9-23-32 13-14-27	18 19	9 15	10 19	5 5	6 7
4-5-08	Kansas (1/1)	FF-sf	Ľ	84	34-64	.531	.545	.516	5-15	.333	11-14	.786	11-31-42	21	17	19		10
3-19-09	Radford (1/16)	S-1	W	58	22-80	.275	.395	.167	5-17	.294	9-14	.643	20-28-48	17	9	18	6	9
3-21-09 3-27-09	LSU (1/8) Gonzaga (1/4)	S-2 S-sf	W W	70 77	29-64 27-58	.453 .486	.400 .485	.500 .440	9-22 7-23	.409 .304	3-6 16-23	.500 .696	16-17-43 4-27-31	16 19	12 10	15 12	4 5	5 6
3-29-09	Oklahoma (1/2)	S-f	w	60	24-54	.444	.364	.500	2-19	.105	10-16	.625	12-19-31	20	9	16	Ŏ	6
4-4-09	Villanova (1/3)	FF-sf	W	69	26-79	.329	.390	.263	5-27	.185	12-16	.750	22-31-53	26	8	12	3	7
4-6-09 3-18-11	Michigan State (1/2) Long Island (2/15)	FF-nc E-1	W	72 87	22-55 31-85	. 400 .365	. 444 .390	.357 .341	7-23 8-31	. 304 .258	21-29 17-25	. 724 .680	13-29-42 16-23-39	28 28	13 19	21 14	5	11
3-20-11	Washington (2/7)	E-2	W	83	33-72	.458	.450	.469	10-19	.526	7-7	1.000	14-26-40	20	17	13	2	6
3-25-11 3-27-11	Marquette (2/11)	E-sf E-f	W	63 76	23-63 27-56	.365 .482	.200 .467	.515 .500	2-16 12-22	.125 .545	15-20 10-16	.750 .625	18-24-42 9-25-34	17 13	8 16	18 14	8 5	4 10
3-16-12	Kentucky (2/4) Vermont (1/16)	MW-1	W	58	25-63	.397	.379	.412	3-18	.167	5-8	.625	16-26-42	19	8	20	2	6
3-18-12	Creighton (1/8)	MW-2	W	73	28-68	.412	.375	.464	8-20	.400	9-12	.750	9-26-35	18	11	9	3	7
3-23-12 3-25-12	Ohio (1/13) Kansas (1/2)	MW-sf MW-f	W (OT)	65 80	23-71 29-63	.324 .460	229 .563	.500 .355	12-32 4-14	.375 .286	7-8 18-24	.875 .750	7-23-30 11-30-41	22 16	17 14	13 8	3	13 9
3-23-12	Villanova (8/9)	S-1	W	71	27-61	.443	.500	.405	4-14	.190	13-19	.684	15-22-37	22	6	16	2	9
3-24-13	Kansas (8/1)	S-2	L	70	24-55	.436	.250	.630	5-14	.357	17-21	.810	15-35-50	12	11	22	5	7
3-21-14 3-23-14	Providence (6/11) Iowa State (6/3)	E-1 E-2	W	77 85	28-53 29-66	.528 .439	.520 .343	.536 .548	4-16 12-26	.250 .462	17-21 15-21	.810 .714	9-17-26 11-26-37	14 17	12 16	10 14	8 1	4 6
3-19-15	Harvard (4/13)	W-1	W	65	21-55	.382	.286	.481	5-13	.385	18-20	.900	12-14-26	16	9	7	2	9
3-21-15	Arkansas (4/5)	W-2	W	78	24-65	.369	.308	.462	8-25	.320	22-27	.815	20-19-39	23	17	21	3	9
3-26-15 3-17-16	Wisconsin (4/1) Florida Gulf Coast (1/16)	W-sf E-1	L W	79 67	26-56 25-58	.464 .431	.367 .600	.577 .303	7-21 2-11	.333	20-23 15-24	.870 .625	12-23-35 15-28-43	18 19	13 10	5 14	<u>0</u> 5	<u>3</u>
3-17-16	Providence (1/9)	E-2	W	66	23-57	.404	.379	.429	12-28	.261	14-23	.609	9-15-24	20	8	11	1	5
3-25-16	Indiana (1/5)	E-sf	W	86	25-61	.410	.406	.414	13-31	.419	23-26	.885	15-17-32	27	13	12	1	2
3-27-16 4-2-16	Notre Dame (1/6) Syracuse (1/10)	E-f FF-sf	W W	74 66	27-49 27-66	.551 .409	.583 .355	.520 .457	9-18 8-25	.500 .320	11-14 4-13	.786 .308	5-10-15 16-15-31	18 15	9 5	7 10	1 4	3 8
4-2-16	Villanova (1/2)	FF-f	L VV	77	28-48	.583	.583	.583	8-14	.571	13-17	.765	2-21-23	16	6	10	5	5
3-17-17	Texas Southern (1/16)	S-1	W	64	22-60	.367	.300	.433	7-27	.259	13-16	.813	6-21-27	17	9	13	3	6
3-19-17 3-24-17	Arkansas (1/8) Butler (1/4)	S-2 S-sf	W W	65 80	26-60 27-62	.433 .435	.419 .433	.448 .438	8-21 8-28	.381 .286	5-8 18-21	.625 .857	8-24-32 8-18-26	20 23	9 13	19 9	4 1	10 5
3-24-17	Kentucky (1/2)	3-51 S-f	W	73	27-62	.435	.375	.455	7-19	.632	12-19	.632	11-23-34	19	16	9	2	7
4-1-17	Oregon (1/3)	FF-sf	W	76	22-58	.379	.458	.324	7-26	.269	25-28	.893	12-31-43	20	7	16	7	5
4-3-17 3-16-18	Gonzaga (1/1) Lipscomb (2/15)	FF-f W-1	W	65	20-59 23-64	. 339 .359	. 400 .359	. 276 .360	8-19 7-28	. 421 .250	17-26 13-15	.654 .867	12-37-49 6-23-29	22 18	11 14	14 13	5	2
3-16-18	Texas A&M (2/7)	W-1 W-2	L	86	31-60	.517	.500	.538	10-24	.417	14-21	.667	7-43-50	13	17	14	8	5
3-22-19	Iona (1/16)	MW-1	W	88	35-75	.467	.325	.629	7-22	.318	11-15	.733	20-32-52	16	16	12	0	3
3-24-19	Washington (1/9)	MW-2	W	81	32-63	.508	.516	500	9-21	.429	8-10	.800	15-33-48	13	18	15	1	5
3-29-19	Auburn (1/5)	MW-sf		80	28-65	.431	.438	.424	7-28	.250	17-22	.773	14-26-40	16	16	14	2	7
3-19-21	Wisconsin (8/9)	MW-1	L	85	31-61	.508	.452	.567	13-27	.481	10-12	.833	9-28-37	11	15	7	8	5



NCAA TOURNAMENT SINGLE-GAME HIGHS/LOWS Opponents

MOST POINTS

104 by Drake, 1969 NCAA 3rd Place

97 by Auburn, 2019 Midwest Semifinal

97 by Loyola Marymount, 1988 West 2nd

97 by Michigan, 1987 East 2nd

96 by Georgetown, 2007 East Final (OT)

96 by Arkansas, 1990 Midwest Semifinal

FEWEST POINTS

26 by Pittsburgh, 1941 East Semifinal

43 by Oklahoma A&M, 1946 NCAA Final

47 by Washington State, 2008 East Semifinal

48 by Princeton, 2001 South 1st

49 by James Madison, 1983 East 2nd

49 by NYU, 1946 East Semifinal

MOST POINTS IN A HALF

57 by Arkansas, 2nd half, 1990 Midwest Semifinal 57 by Loyola Marymount, 2nd half, 1988 West 2nd

57 by Louisville, 2nd half, 1972 NCAA 3rd Place

56 by Auburn, 2nd half, 2019 Midwest Semifinal

54 by Michigan, 2nd half, 1987 East 2nd

54 by Drake, 2nd half, 1969 NCAA 3rd Place

MOST POINTS IN FIRST HALF

53 by Penn, 1987 East 1st

FEWEST POINTS IN A HALF

8 by Pittsburgh, 1st half, 1941 East Semifinal

15 by Marquette, 1st half, 2011 East Semifinal

16 by Princeton, 1st half, 2001 South 1st

17 by Villanova, 1st half, 1985 Southeast Final 17 by James Madison, 1st half, 1983 East 2nd

MOST FIELD GOALS 45 by Drake, 1969 NCAA 3rd Place

41 by UNLV, 1977 NCAA Semifinal

40 by Michigan, 1987 East 2nd

38 by Georgetown, 2007 East Final (OT)

38 by Purdue, 1969 NCAA Semifinal

FEWEST FIELD GOALS

15 by Kansas, 1957 Final (3 OT)

16 by Oklahoma A&M, 1946 NCAA Final

17 by Air Force, 2004 South 1st

18 by Washington State, 2008 East Semifinal

18 by Liberty, 1994 East 1st

MOST FIELD GOALS ATTEMPTED

103 by Loyola Marymount, 1988 West 2nd

89 by Ohio State, 1946 East Final (OT)

85 by Long Island, 2011 East 1st

85 by Princeton, 1967 East Semifinal (OT)

83 by Michigan, 1987 East 2nd

FEWEST FIELD GOALS ATTEMPTED

37 by Indiana, 1984 East Semifinal

37 by James Madison, 1982 East 2nd

39 by Air Force, 2004 South 1st

39 by Arizona, 1988 West Final

45 by Notre Dame, 1985 Southeast 2nd

45 by Ohio State, 1983 East Semfinal

45 by Notre Dame, 1977 East Semifinal

HIGHEST FIELD GOAL PERCENTAGE

.667 by Notre Dame (30-45), 1977 East Semifinal

.649 by Indiana (24-37), 1984 East Semifinal

.600 by Florida State (25-55), 1972 NCAA Semifinal

.588 by Texas Tech (30-51), 1996 East 2nd .583 by Villanova (28-48), 2016 NCAA Final

.583 by Syracuse (35-50), 1975 East Semifinal

LOWEST FIELD GOAL PERCENTAGE

.213 by Ohio State (19-89), 1946 East Final (OT)

.270 by Navy (20-74), 1998 East 1st

.275 by Radford (22-80), 2009 South 1st

.280 by Kentucky (21-75), 1995 Southeast Final

.290 by Liberty (18-62), 1994 East 1st

.290 by Alabama (20-69), 1992 Southeast 2nd

HIGHEST FIELD GOAL PERCENTAGE IN A HALF

.762 by Villanova, 2nd half (16 of 21),

1985 Southeast Final

.750 by Notre Dame, 2nd half (15-20),

1977 East Semifinal

.692 by New Mexico State, 1st half (18-26),

1975 East 1st

.688 by Indiana, 2nd half (11-16), 1984 East Semifinal

.683 by Michigan, 2nd half (24-41), 1987 East 2nd

LOWEST FIELD GOAL PERCENTAGE IN A HALF

.167 by Radford, 2nd half (7-42), 2009 South 1st

.200 by Marquette, 1st half (6-30), 2011 East Semifinal .229 by Ohio, 1st half (8-35), 2012 Midwest

Semifinal (OT)

.229 by Rhode Island, 1st half (8-35), 1993 East 2nd

.231 by Navy, 2nd half (9-39), 1998 East 1st

.231 by Villanova, 1st half (6-26), 1985 Southeast Final

MOST THREE-POINT FIELD GOALS MADE

17 by Auburn, 2019 Midwest Semifinal

15 by Iona, 2019 Midwest 1st

14 by Weber State, 1999 West 1st

13 by Wisconsin, 2021 Midwest 1st

13 by Indiana, 2016 East Semifinal

13 by Michigan, 1989 Southeast Semifinal

13 by Loyola Marymount, 1988 West 2nd

FEWEST THREE-POINT FIELD GOALS MADE

2 by Florida Gulf Coast, 2016 East 1st

2 by Marquette, 2011 East Semifinal

2 by Oklahoma, 2009 South Final

2 by Washington State, 2008 East Semifinal

2 by Syracuse, 1987 East Final

MOST THREE-POINT FIELD GOAL ATTEMPTS

41 by Iona, 2019 Midwest 1st

40 by Illinois, 2005 NCAA Final

39 by Loyola Marymount, 1988 West 2nd

37 by Auburn, 2019 Midwest Semifinal

36 by Kentucky, 1995 Southeast Final

FEWEST THREE-POINT FIELD GOAL ATTEMPTS

4 by Penn, 1987 East 1st

6 by Syracuse, 1987 East Final

7 by Notre Dame, 1987 East Semifinal

11 by Florida Gulf Coast, 2016 East 1st

11 by Arizona, 1988 West Final

HIGHEST THREE-POINT FG PERCENTAGE (min. 10 attempts)

.571 by Villanova (8-14), 2016 NCAA Final

.571 by Georgetown (8-14), 2007 East Final (OT)

.550 by Kansas (11-20), 1993 NCAA Semifinal

.545 by Kentucky (12-22), 2011 East Final .542 by Michigan (13-24), 1989 Southeast Semifinal

LOWEST THREE-POINT FG PERCENTAGE (min. 10 attempts)

.105 by Oklahoma (5-27), 2009 South Final

.125 by Marquette (2-16), 2011 East Semifinal .125 by Washington State (2-16), 2008 East Semifinal

.167 by Vermont (3-18), 2012 Midwest 1st

.167 by Colorado (3-18), 1997 East 2nd

MOST FREE THROWS MADE

30 by Texas A&M, 1980 Midwest 2nd (2 OT)

29 by Florida State, 1972 NCAA Semifinal

28 by Louisville, 1986 West Semifinal

27 by Louisville, 1972 NCAA 3rd Place

26 by Navy, 1959 East 1st

FEWEST FREE THROWS MADE

1 by Princeton, 2001 South 1st

1 by UNLV, 1977 NCAA Semifinal

3 by LSU, 2009 South 2nd

3 by Eastern Kentucky, 2007 East 1st

3 by Colorado, 1997 East 2nd

3 by Middle Tennesese State, 1985 Southeast 1st

MOST FREE THROWS ATTEMPTED

48 by Texas A&M, 1980 Midwest 2nd (2 OT)

43 by Florida State, 1972 NCAA Semifinal

40 by Navy, 1959 East 1st

37 by Louisville, 1972 NCAA 3rd Place

36 by Kansas, 1991 NCAA Semifinal

36 by Michigan State, 1957 Semifinal (3 OT)

FEWEST FREE THROWS ATTEMPTED

2 by Princeton, 2001 South

5 by UNLV, 1977 NCAA Semifinal

6 by LSU, 2009 South 2nd

6 by Eastern Kentucky, 2007 East 1st

6 by Illinois, 2005 NCAA Final

6 by Iowa State, 1995 Southeast 2nd 6 by Liberty, 1994 East 1st

HIGHEST FREE THROW PERCENTAGE (min. 10 attempts) 100.0 by Villanova (12-12), 1991 East 2nd

.933 by Iona (14-15), 2019 Midwest 1st

.933 by Purdue (14-15), 1977 East 1st

.920 by Marquette (23-25), 1977 NCAA Final .909 by Davidson (20-22), 1968 East Final

LOWEST FREE THROW PERCENTAGE (min. 10 attempts)

.300 by Colorado (3-10), 1997 East 2nd .308 by Syracuse (4-13), 2016 NCAA Semifinal

.364 by Temple (4-11), 1984 East 2nd

.400 by Washington (4-10), 2019 Midwest 2nd .412 by Iowa State (7-17), 2005 East 2nd

MOST REBOUNDS

76 by Houston, 1967 NCAA 3rd Place

65 by Michigan State, 1957 NCAA Semifinal (3 OT)

57 by Syracuse, 1957 East Final

53 by Villanova, 2009 NCAA Semifinal 52 by Princeton, 1967 East Semifinal (OT)

FEWEST REBOUNDS 15 by Notre Dame, 2016 East Final

16 by Eastern Kentucky, 2007 East 1st

19 by Princeton, 2001 South 1st

21 by Air Force, 2004 South 1st 21 by James Madison, 1983 East 2nd

HIGHEST REBOUND MARGIN

24 by Houston (52-76), 1967 NCAA 3rd Place

14 by Texas A&M (36-50), 2018 West 2nd 14 by Kansas (36-50), 2013 South 3rd

14 by Purdue (37-51), 1969 NCAA Semifinal 13 by Alabama (36-49), 1976 Mideast 1st 13 by UCLA (35-48), 1968 NCAA Final

361

MOST PERSONAL FOULS

- 31 by Louisville, 1972 NCAA 3rd Place
- 29 by Michigan, 1987 East 2nd
- 29 by Penn, 1987 East 1st
- 28 by Long Island, 2011 East 1st
- 28 by Michigan State, 2009 NCAA Final
- 28 by Princeton, 1967 East Semifinal (OT)
- 28 by Yale, 1957 East 1st

FEWEST PERSONAL FOULS

- 8 by George Mason, 2006 East 2nd
- 10 by Washington, 2019 Midwest 2nd
- 11 by Wisconsin, 2021 Midwest 1st
- 11 by Villanova, 1985 Southeast Final
- 12 by Kansas, 2013 South 2nd

MOST ASSISTS

- 26 by Georgetown, 2007 East Final (OT)
- 23 by San Francisco, 1978 West 1st
- 22 by Texas Tech, 1996 East 2nd
- 22 by Arkansas, 1995 NCAA Semifinal
- 22 by Louisville, 1986 West Semifinal
- 22 by Boston College, 1967 East Final

FEWEST ASSISTS

- 4 by Pittsburgh, 1981 West 2nd
- 5 by Syracuse, 2016 NCAA Semifinal
- 5 by Murray State, 2006 East 1st
- 5 by Alabama, 1992 Southeast 2nd
- 5 by South Carolina, 1972 East Semifinal
- 5 by Davidson, 1968 East Final

MOST TURNOVERS

- 28 by New Mexico State, 1975 East 1st
- 27 by Florida State, 1972 NCAA Semifinal
- 26 by UCLA, 1968 NCAA Final
- 24 by St. Bonaventure, 1968 East Semifinal
- 23 by Drake, 1969 NCAA 3rd Place

FEWEST TURNOVERS

- 5 by Wisconsin, 2015 West Semifinal
- 5 by Michigan State, 1998 East Semifinal
- 5 by Auburn, 1985 Southeast Semifinal
- 6 by Temple, 1991 East Final
- 6 by Loyola Marymount, 1988 West 2nd

MOST BLOCKED SHOTS

- 11 by Georgetown, 2007 East Final (OT)
- 9 by Kansas, 2008 NCAA Semifinal
- 8 by Wisconsin, 2021 Midwest 1st
- 8 by Texas A&M, 2018 West 2nd
- 8 by Providence, 2014 East 1st
- 8 by Marquette, 2011 East Semifinal
- 8 by Arizona, 1997 NCAA Semifinal

FEWEST BLOCKED SHOTS

0 many times (last by Wisconsin, 2015 West Semifinal)

MOST STEALS

- 18 by Penn State, 2001 South 2nd
- 13 by Ohio, 2012 Midwest Semifinal (OT)
- 13 by Kentucky, 1995 Southeast Final
- 13 by Northeastern, 1991 East 1st
- 13 by Villanova, 1985 Southeast Final

FEWEST STEALS

- 0 by Fairfield, 1997 East 1st
- 1 by Michigan State, 2009 NCAA Final
- 2 by Gonzaga, 2017 NCAA Final
- 2 by Indiana, 2016 East Semifinal
- 2 by Miami (Ohio), 1992 Southeast 1st
- 2 by Alabama, 1982 East Semifinal
- 2 by New Mexico State, 1975 East 1st

INDIVIDUAL LEADERS

MOST POINTS (30 or more)

- 36 Bryce Cotton, Providence, 2014 East 1st 36 Harold Arceneaux, Weber State, 1999 West 1st 36 Rick Mount, Purdue, 1969 NCAA Semifinal
- 35 Leon Douglas, Alabama, 1976 Mideast 1st
- 34 Glen Rice, Michigan, 1989 Southeast Semifinal
- 34 Lew Alcindor, UCLA, 1968 NCAA Final
- 34 Don May, Dayton, 1969 NCAA Semifinal 31 Mark Macon, Temple, 1991 East Final

MOST FIELD GOALS MADE

- 16 Leon Douglas, Alabama, 1976 Mideast 1st (16 for 23)
- 16 Don May, Dayton, 1967 NCAA Semifinal (16 for 22) 15 – Lew Alcindor, UCLA, 1968 NCAA Final (15 for 21)
- 14 Harold Arceneaux, Weber State, 1999 West 1st (14 for 26)
- 14 Rick Mount, Purdue, 1969 NCAA Semifinal (14 for 28)

MOST FIELD GOAL ATTEMPTS

- 28 Rick Mount, Purdue, 1969 NCAA Semifinal
- 27 Drew Neitzel, Michigan State, 2007 East 2nd
- 26 Harold Arceneaux, Weber State, 1999 West 1st
- 25 Chuck Person, Auburn, 1985 Southeast Semifinal
- 24 five players; latest– Sean Colson, UNC Charlotte, 1998 East 2nd (OT)

MOST 3-POINT FIELD GOALS MADE

- 8 Greg Francis, Fairfield, 1997 East 1st (8 of 12)
- 8 Jamie Mercurio, Miami (Ohio),
- 1992 Southeast 1st (8 of 14) 8 - Glen Rice, Michigan,
- 1989 Southeast Semifinal (8 of 12) Rickey McGill Iona, 2019 Midwest 1st (7 of 9)
- 7 Jeff Fryer, Loyola Marymount, 1988 West 2nd (7 of 14)

MOST 3-POINT FIELD GOAL ATTEMPTS

- 17 Drew Neitzel, Michigan State, 2007 East 2nd
- 16 Luther Head, Illinois, 2005 NCAA Final
- 16 Carlos Sample, Southern, 1989 Southeast 1st
- 15 Clarence Gilbert, Missouri, 2000 South 1st 14 Tony Delk, Kentucky, 1995 Southeast Final 14 - Jamie Mercurio, Miami (Ohio), 1992 Southeast 1st
- 14 Jeff Fryer, Loyola Marymount, 1988 West 2nd

MOST FREE THROWS MADE

- 12 Tyler Dorsey, Oregon,
 - 2017 NCAA Semifinal (12 of 12)
- 11 Sean Elliott, Arizona,
- 1988 West Final (11 for 14)
- 11 Wilt Chamberlain, Kansas, 1957 NCAA Final (11 for 16) (3 OT)
- 10 Michael Qualls, Arkansas, 2015 West 2nd (10 for 11)
- 10 Raymar Morgan, Michigan State, 2007 East 2nd (10 for 11)
- 10 Maurice Ager, Michigan State, 2005 NCAA Semifinal (10 for 10)
- 10 Herbert Crook, Louisville,
- 1986 West Semifinal (10 for 10) 10 - Ron King, Florida State, 1972 NCAA Semifinal (10 for 10)

MOST FREE THROW ATTEMPTS

- 16 Wilt Chamberlain, Kansas, 1957 NCAA Final (3 OT)
- 15 Trevor Wilson, UCLA, 1989 Southeast 2nd
- 14 Sean Elliott, Arizona, 1988 West Final
- 13 Adonis Jordan, Kansas, 1991 NCAA Semifinal
- 12 Tyler Dorsey, Oregon, 2017 NCAA Semifinal
- 12 Hank Nowak, Canisius, 1957 East 1st 12 - Bruce Lefkowitz, Penn, 1987 First

HIGHEST FREE THROW PERCENTAGE

1.000 – Tyler Dorsey, Oregon, 2017 NCAA Semifinal (12 of 12)

MOST REBOUNDS (15 or more)

- 20 Jared Homan, Iowa State, 2005 East 2nd
- 19 Ronnie Morgan, North Texas State, 1988 West 1st
- 19 John Green, Michigan State, 1957 NCAA Semifinal (3 OT)
- 17 Leon Douglas, Alabama, 1976 Mideast 1st
- 17 Leary Lentz, Houston, 1967 NCAA 3rd Place
- 16 Jordan Bell, Oregon, 2017 NCAA Semifinal
- 16 Jeff Withey, Kansas, 2013 South 2nd
- 16 Blake Griffin, Oklahoma, 2009 South Final
- 16 Lew Alcindor, UCLA, 1968 NCAA Final
- 16 Elvin Hayes, Houston, 1967 NCAA 3rd Place 15 - Paul Davis, Michigan State, 2005 NCAA 3rd Place
- Larry Hedden, Michigan State, 1957 NCAA Semifinal (3 OT)

MOST ASSISTS

- 13 Rumeal Robinson, Michigan, 1989 Southeast Semifinal
- 11 Jared Harper, Auburn, 2019 Midwest Semifinal
- 11 Willie McCarter, Drake, 1969 NCAA 3rd Place
- 10 Sean Colson, UNC Charlotte, 1998 East 2nd (OT)
- 10 Jason Martin, Texas Tech, 1996 East 2nd
- 10 Corey Beck, Arkansas, 1995 NCAA Semifinal
- 10 Corey Gaines, Loyola Marymount, 1988 West 2nd 10 - Gary Grant, Michigan, 1987 East 2nd*
- * Grant had 24 points, 10 rebounds and 10 assists the only triple-double by a Tar Heel opponent in an NCAA Tournament game

MOST TURNOVERS

- 10 Henry Bacon, Louisville, 1972 NCAA 3rd Place
- 9 Dexter Hawkins, New Mexico State, 1975 East 1st 7 - 10 players; latest- DeAndre Kane, Iowa State, 2014 East 2nd

- MOST BLOCKED SHOTS
- 6 Roy Hibbert, Georgetown, 2007 East 2nd (OT) 5 Jeff Withey, Kansas, 2013 South 2nd
- 4 Nate Reuvers, Wisconsin, 2021 Midwest 1st
- 4 Jordan Bell, Oregon, 2017 NCAA Semifinal
- 4 Austin Daye, Gonzaga, 2009 South Semifinal 4 Chris Johnson, LSU, 2009 South 2nd
- 4 Darrell Arthur, Kansas, 2008 NCAA Semifinal
- 4 Cole Aldrich, Kansas, 2008 NCAA Semifinal
- 4 Taj Gibson, Southern California, 2007 East Semifinal 4 - A.J. Bramlett, Arizona, 1997 NCAA Semifinal

- MOST STEALS
- 6 Vincent Rainey, Murray State, 1995 Southeast 1st
- 5 Bobby Portis, Arkansas, 2015 West 2nd 5 - Tyshawn Taylor, Kansas, 2012 Midwest Final
- 5 Gabe Pruitt, Southern California, 2007 East Semifinal 5 Titus Ivory, Penn State, 2001 South 2nd
- 5 Nick Van Exel, Cincinnati, 1993 East Final (OT)
- 5 Andre Samuel, Rhode Island, 1993 East 2nd
- 5 Lance Miller, Villanova, 1991 East 2nd 5 – Joe Faulkjner, Southern, 1989 Southeast 1st 5 – Sam Clancy, Pittsburgh, 1981 West 1st



LAST TIME IT HAPPENED ... IN NCAA TOURNAMENT PLAY by Opponents

Scored 25 points: 29 by Brad Davison, Wisconsin, 2021 Midwest 1st Scored 30 points: 36 by Bryce Cotton, Providence, 2014 East 1st

Three players scored 20 points: Gary Grant (24), Glen Rice (22) and Antoine Joubert (20), Michigan, 1987 East 2nd

One player in double figures: 16 by Ed Persia, Princeton, 2001 South 1st

No starters in double figures: Arkansas, 2017 South 2nd Six players in double figures: Chuma Okeke (20), Malik Dunbar (13), Bryce Brown (12), Danjel Purifoy (12), Samir Doughty (10) and J'Von McCormick (10), Auburn, 2019 Midwest Semifinal

Scored 50 points/half: 56 by Auburn (2nd half), 2019 Midwest Semifinal

Scored 100 points: 104 by Drake, 1969 NCAA 3rd Place

Scored less than 20 points/half: 15 by Marquette (1st half), 2011 East Semifinal Scored less than 50 pts/game: 47 by Washington State, 2008 East Semifinal

Shot 60 percent/half: .600 (15x25) by Florida Gulf Coast, 2016 East 1st Shot 65 percent/half: .650 (13x20) by Texas Tech, 2nd half, 1996 East 2nd Shot 70 percent/half: .762 (16x21) by Villanova, 2nd half, 1985 Southeast Final Shot 50 percent/both halves: .500 (17x34) and .538 (14x26) by Texas A&M, 2018

Shot 60 percent/both halves: .619 (13x21) and .688 (11x16) by Indiana, 1984 East Semifinal

Shot 60 percent/game: .649 (24x37) by Indiana, 1984 East Semifinal Shot under 20 percent/half: .167 (7x42) by Radford, 2nd half, 2009 South 1st Shot under 30 percent/half: .290 (9x31) by Washington, 2nd half, 2019 Midwest 2nd Shot under 30 percent/game: .275 (22x80) by Radford, 2009 South 1st

Shot under 40 percent/game and won: .397 by George Mason (23x58), 2006 East 2nd Shot over 50 percent and lost: .551 (27x49) by Notre Dame, 2016 East Final

Made 7 three-pointers: 7 by Rickey McGill, Iona, 2019 Midwest 1st Attempted 10 three-pointers: 10 by Asante Gist, Iona, 2019 Midwest 1st Made more than 10 three-pointers: 13 by Wisconsin, 2021 Midwest 1st Made more than 15 three-pointers: 17 by Auburn, 2019 Midwest Semifinal Made less than five three-pointers: 2 by Florida Gulf Coast, 2016 East 1st Attempted 30 three-pointers: 37 by Auburn, 2019 Midwest Semifinal Attempted 40 three-pointers: 41 by Iona, 2019 Midwest 1st Shot 50 percent 3FG (min. 10 att.): .571 (8-14) by Villanova, 2016 NCAA Final

Made 10 for 10 or better: 12x12 by Tyler Dorsey, Oregon, 2017 NCAA Semifinal Made 10 or more: 12 by Tyler Dorsey, Oregon, 2017 NCAA Semifinal Shot 100 percent: (min. 10 att): 100.0 (12x12) by Villanova, 1991 East 2nd Shot under 50 percent: .471 (8x17) by Auburn, 2019 Midwest Semifinal Shot under 40 percent: .308 (4x13) by Syracuse, 2016 NCAA Semifinal Made 25 free throws: 25 by Oregon, 2017 NCAA Semifinal Made less than five FTs: 4 by Syracuse, 2016 NCAA Semifinal Attempted 30 free throws: 30 by Texas Tech, 1996 East 2nd Attempted less than five FTs: 2 by Princeton, 2001 South 1st

REBOUNDS

Had 15 rebounds: 16 by Jordan Bell, Oregon, 2017 NCAA Semifinal Three players had double-figure rebounds: Joey Lynch-Flohr (11), Artsiom Parakhouski (10) and Eric Hall (10), Radford, 2009 South 1st Had 20 offensive rebounds: 20 by Arkansas, 2015 West 3rd Had 50 rebounds: 50 by Texas A&M, 2018 West 2nd

DOUBLE-DOUBLES

Two players had double-doubles: Michael Qualls (27 pts, 10 reb) and Bobby Portis (18 pts, 14 reb), Arkansas, 2015 West 2nd

Three players had double-doubles: Hank Gathers (17 points and 12 rebounds), Mike Yoest (10 points and 12 rebounds) and Corey Gaines (16 points and 10 assists), Loyola Marymount, 1988 West 2nd

Points & assists: Sean Colson, UNC Charlotte (21 points and 10 assists), 1998 East 2nd (OT)

TRIPLE-DOUBLE

Player had a triple double: Gary Grant, Michigan (24 points, 10 rebounds, 10 assists), 1987 East 2nd

ASSISTS

Player had 10 assists: 11 by Jared Harper, Auburn, 2019 Midwest Semifinal Had 20 assists: 21 by Auburn, 2019 Midwest Semifinal Had 25 assists: 26 by Georgetown, 2007 East Final (OT) Had 5 or fewer assists: 5 by Syracuse, 2016 NCAA Semifinal

Player had more than 5: 6 by Dusty Hannahs, Arkansas, 2017 South 2nd

Committed 20 or more: 21 by Arkansas, 2015 2nd Committed 25 or more: 28 by New Mexico, 1975 East 1st Committed 20 or more and won: 22 by Kansas, 2013 South 2nd Committed 5 or less: 5 by Wisconsin, 2015 West Semifinal

BLOCKED SHOTS

Player blocked 5 or more shots: 5 by Jeff Withey, Kansas, 2013 South 2nd

Blocked O shots: 0 by Wisconsin, 2015 West Semifinal Blocked 10 shots: 11 by Georgetown, 2007 East Final (OT)

STEALS

Player had 5 or more steals: 5 by Bobby Portis, Arkansas, 2015 West 2nd Had 15 steals: 18 by Penn State, 2001 South 2nd

MISCELLANEOUS

Led team in points, rebounds and assists: Nigel Williams-Goss, Gonzaga (15 points, nine rebounds, six assists), 2017 NCAA Final

Played every minute: 40 by Asante Gist, Iona, 2019 Midwest 1st

Hit a last-second shot to win: Three-pointer by Kris Jenkins, Villanova, 2016 NCAA

Led Carolina by 10 or points at halftime: Wisconsin led by 16 (24-40), 2021 Midwest

Led Carolina by 20 or more points: Wisconsin led and won by 23 (62-85), 2021 Mid-



North Carolina's march toward the NCAA championship in the 1957 Final Four provided legendary head coach Frank McGuire with the defining moment of his career and the Tar Heel faithful with more than a few tense moments.

Battle-torn and weary, the Tar Heels faced a seemingly insurmountable challenge as they headed into the third overtime period against Kansas in the national championship game.

Having already taken three overtime periods to defeat Michigan State in the semifinals, the Tar Heels found themselves without national player of the year Lennie Rosenbluth, who had fouled out in the waning moments of regulation. They were playing a Kansas team led by Hall of Famer Wilt Chamberlain in the not so friendly confines of Kansas City, Mo

The Tar Heels fought on without Rosenbluth and found themselves behind by one point in the final seconds of the third overtime. After a missed shot, the ball landed in the hands of junior center Joe Quigg near the top of the key. All that stood between him and the national title was Chamberlain.

Quigg drove the lane, drawing a foul from Chamberlain with six seconds remaining. After a Carolina time out, Quigg, a 72 percent free throw shooter, calmly stepped to the line and drained both shots, securing a 54-53 victory and Carolina's second national championship. Carolina finished the season a perfect 32-0 en route to the Tar Heels' first NCAA championship.

Rosenbluth had 20 points and five rebounds in the championship game and Quigg scored 10 points and garnered nine rebounds.

Carolina had its fair share of overtime experience entering the Final Four, securing an overtime victory over South Carolina and a double overtime victory over Maryland in the regular season.

That experience may have been the difference as the Tar Heels continually came through with clutch plays throughout the Final Four. In the semifinal, neither team was able to open more than a six-point lead as Michigan State tested Carolina's mettle throughout the game.

Junior forward Pete Brennan kept Carolina's championship hopes alive when he nailed a baseline jumper with three seconds remaining in the first overtime to extend the game to another period. Both teams struggled in the second overtime, scoring only one bucket each. Carolina finally pulled away in the third overtime period scoring the first six points and holding on to a 74-70 victory.

Rosenbluth was the star of the 1957 squad. His 27 points and 8.6 rebounds a game in regular season play led the Tar Heels to the ACC championship and the NCAA tournament berth. Four of the victories came over fellow Big Four and ACC team Wake Forest, with whom Carolina had developed an intense rivalry.

At the end of his senior season, Rosenbluth held on to every major Carolina basketball record except for free-throw percentage and total rebounds in a season.

The championship season was Carolina's only trip to the Final Four under the tutelage of Frank McGuire, who left in 1961 to coach in the NBA. He later went on to coach at South Carolina. In nine years, McGuire led the Tar Heels to three Top 10 finishes and six Top 20 finishes.

1956-57 STATISTICAL LEADERS									
Player	PPG	RPG							
Lennie Rosenbluth	28.0	8.8							
Pete Brennan	14.7	10.4							
Tommy Kearns	12.8	3.1							
Joe Quigg	10.3	8.6							
Bob Cunningham	7.2	6.7							



LENNIE ROSENBLUTH defends Wilt Chamberlain in the 1957 NCAA championship game. The Tar Heels defeated the Jayhawks in triple overtime behind 20 points from Rosenbluth.

1957 NCAA CHAMPIONSHIP GAME NORTH CAROLINA 54, KANSAS 53 (30T)

March 23, 1957 Municipal Auditorium, Kansas City, Mo. (7,778)

Kansas	FG	FT	REB	PF	TP
King	3-12	5-6	4	4	11
Elstun	4-12	3-6	4	2	11
Chamberlain	6-13	11-16	14	3	23
Parker	2-4	0-0	0	0	4
Loneski	0-5	2-3	3	2	2
Billings	0-0	0-0	0	2	0
Johnson	0-1	2-2	0	1	2
Totals	15-47 .319	23-33 .697	28	14	53

North Carolina	FG	FT	REB	PF	TP
Rosenbluth	8-15	4-4	5	5	20
Cunningham	0-3	0-1	5	4	0
Brennan	4-8	3-7	11	3	11
Kearns	4-8	3-7	1	4	11
Quigg	4-10	2-3	9	4	10
Lotz	0-0	0-0	2	0	0
Young	1-1	0-0	3	1	2
Totals	21-45	12-22	42	21	54

 Kansas
 22
 24
 2
 0
 5
 53

 North Carolina
 29
 17
 2
 0
 6
 54

Rebounds: Kansas 28, North Carolina 42 Officials: Conway, Anderson

364



Every Carolina Basketball fan remembers "The Shot." It is the most famous play in Tar Heel history and one of the most famous in college athletics. It won Dean Smith his first national championship and launched Michael Jordan as the greatest player in the sport's history.

Eric "Sleepy" Floyd had just hit a jumper in the lane to give Georgetown a 62-61 lead as 61,612 fans looked on at the New Orleans Superdome. Carolina called a timeout with 32 seconds remaining. Smith instructed point guard Jimmy Black to draw the Hoya zone defense to one side of the court and look to get the ball inside to James Worthy. But Black couldn't get the ball to Worthy. Smith had designed the play so that if that happened, Black could swing the ball to an open man on the far side of the court. Black found that open man, freshman Michael lordan

Jordan stood 16 feet to the left of the basket. Catch-jump-shoot. No hesitation. The ball found the bottom of the net. Carolina 63, Georgetown 62. Fifteen seconds remained on the clock.

Georgetown's Fred Brown got the ball near mid-court and looked for an open teammate. He passed the ball in Floyd's direction, but instead found Worthy, who raced downcourt with the ball to seal the victory. It was appropriate that Worthy clinched the win, since he had already muscled and finessed his way through the Hoya defense en route to five dunks and 28 points.

Worthy was not intimidated by the tenacious defense of Hoya freshman center Patrick Ewing, who logged two blocked shots and three steals to go with his 23 points and 11 rebounds. Throughout the game, Worthy challenged the Hoyas frontline and hit 13 of his 17 field goal attempts.

Carolina advanced to the title game with a 68-63 semifinal victory over Houston. Sam Perkins had 25 points and 10 rebounds.

UNC began and finished the year ranked No. 1 in the country in the Associated Press poll. In fact, Carolina held the No. 1 ranking for all but five weeks in 1981-82.

The Tar Heels posted a 32-2 record, losing only to Wake Forest at home when Perkins was sick and did not play and at Virginia. Carolina did beat the Cavaliers, 47-45, in the ACC Tournament championship game in Greensboro. Worthy had 16 points and Matt Doherty had 11 points and four assists. Carolina led 34-31 at the half, but the game is most remembered for the Tar Heels using a delay game in the second half. Leading 44-43 with 7:34 to play, Carolina held the ball. Doherty

A PF BS ST TP

1982 NCAA CHAMPIONSHIP GAME NORTH CAROLINA 63, GEORGETOWN 62

March 29, 1982 Superdome, New Orleans, La. (61,612) own FG FT REB A PF B

Georgetown

Smith, E.	6-8	2-2	3	5	5	0	0	14
Hancock	0-2	0-0	0	0	1	0	0	0
Ewing	10-15	3-3	11	1	4	2	3	23
Brown	1-2	2-2	2	5	4	0	2	4
Floyd	9-17	0-0	3	5	2	0	4	18
Spriggs	0-2	1-2	1	0	2	0	2	1
Jones	1-3	0-0	0	0	0	0	0	0
Martin	0-2	0-0	0	0	1	0	0	0
Smith, G.	0-0	0-0	0	0	1	0	0	0
Totals	27-51	8-9	22	16	20	2	11	62
	.529	.889						
LINIO		F.T.	DED		DE			
UNC	FG	FT	REB	Α	PF	BS	ST	TP
Doherty	1-3	2-3	3	A	0	0	0	4
Doherty Worthy			3	1 0	0	0		
Doherty	1-3	2-3	3	1 0 1	3 2	0	0	4
Doherty Worthy Perkins Black	1-3 13-17 3-7 1-4	2-3 2-7 4-6 2-2	3 4 7 3	1 0 1 7	0 3 2 2	0 0 1 0	0 3 0	4 28 10 4
Doherty Worthy Perkins	1-3 13-17 3-7	2-3 2-7 4-6	3 4 7	1 0 1 7 2	3 2	0 0 1	0 3 0 1 2	4 28 10
Doherty Worthy Perkins Black	1-3 13-17 3-7 1-4	2-3 2-7 4-6 2-2	3 4 7 3	1 0 1 7	0 3 2 2	0 0 1 0	0 3 0	4 28 10 4 16 0
Doherty Worthy Perkins Black Jordan	1-3 13-17 3-7 1-4 7-13	2-3 2-7 4-6 2-2 2-2	3 4 7 3 9	1 0 1 7 2	0 3 2 2 2	0 0 1 0	0 3 0 1 2	4 28 10 4 16 0
Doherty Worthy Perkins Black Jordan Peterson	1-3 13-17 3-7 1-4 7-13 0-3	2-3 2-7 4-6 2-2 2-2 0-0	3 4 7 3 9	1 0 1 7 2 1 1	0 3 2 2 2 2 0 1	0 0 1 0 0 0	0 3 0 1 2 1 0	4 28 10 4 16 0 0
Doherty Worthy Perkins Black Jordan Peterson Braddock	1-3 13-17 3-7 1-4 7-13 0-3 0-0 0-0 25-47	2-3 2-7 4-6 2-2 2-2 0-0 0-0 1-2 13-22	3 4 7 3 9 1	1 0 1 7 2 1	0 3 2 2 2 2 0	0 0 1 0 0 0	0 3 0 1 2 1	4 28 10 4 16 0
Doherty Worthy Perkins Black Jordan Peterson Braddock Brust	1-3 13-17 3-7 1-4 7-13 0-3 0-0 0-0	2-3 2-7 4-6 2-2 2-2 0-0 0-0 1-2	3 4 7 3 9 1 0	1 0 1 7 2 1 1	0 3 2 2 2 2 0 1	0 0 1 0 0 0	0 3 0 1 2 1 0	4 28 10 4 16 0 0
Doherty Worthy Perkins Black Jordan Peterson Braddock Brust	1-3 13-17 3-7 1-4 7-13 0-3 0-0 0-0 25-47	2-3 2-7 4-6 2-2 2-2 0-0 0-0 1-2 13-22	3 4 7 3 9 1 0	1 0 1 7 2 1 1	0 3 2 2 2 2 0 1	0 0 1 0 0 0	0 3 0 1 2 1 0	4 28 10 4 16 0 0

Turnovers: Georgetown 12 (Brown 4); North Carolina 13 (Doherty, Worthy, Jordan 3)

Officials: Dabrow, Dibbler, Nichols

North Carolina

hit three free throws in the last 28 seconds to win the game.

Top-ranked top-seeded Carolina then survived a scare from James Madison in the first round of the NCAA Tournament, beating the Dukes, 52-50, in Charlotte. A 74-69 win over Alabama and a 70-60 triumph over Villanova in Raleigh's Reynolds Coliseum sent the Tar Heels to New Orleans for the Final Four.

Senior guard Jimmy Black was one of five starters in double figures in the regional final win over Villanova. Black had 11 points and 10 assists.

1981-82 STATISTICAL LEADERS										
Player	PPG	RPG								
James Worthy	15.6	6.3								
Sam Perkins	14.3	7.8								
Michael Jordan	13.5	4.4								
Matt Doherty	9.3	3.0								
Jimmy Black	7.6	1.7								
Assist leader: Jimmy Black, 213										


DEAN SMITH:

"We had three starters back from the year before, plus Matt Doherty, who I counted as a co-starter in 1981. Two of our best games all year were in New Orleans against Houston and Georgetown. Jordan had his best game as a freshman in the final, but Worthy was the obvious MVP. His play gets overshadowed because of Michael's shot. And Perkins was a true hero for his play against Olajuwon in the semifinals. He was sensational.

"The play was No. 1 to post up Worthy, then have Perkins come in behind him. Or you could go crosscourt to the wing for Michael and he was wide open from 17-18 feet. It looked good, I was right in line with him. Then we we put on our scramble defense. Worthy was out of position, but Jordan stopped the pass that made Fred Brown throw it away."



MICHAEL JORDAN'S shot with 17 seconds to play lifted UNC past Georgetown. SAM PERKINS and Final 4 MVP JAMES WORTHY celebrate with the trophy (below). Worthy scored 28 in the championship game.





Dean Smith had been there before. The last time his Tar Heels walked on the Superdome floor, they walked off as NCAA champions.

Now, after a grueling ACC season that included five other Top 25 teams; after a tough road through the East Regional bracket that required an overtime victory to escape the final; after defeating a Roy Williams-coached Kansas squad that had beaten the Tar Heels just two years prior in the national semifinal—Carolina was back on the Superdome floor playing for the national championship.

The 1993 Tar Heels were ready. Center Eric Montross and senior forward George Lynch anchored the team and shooting guard Donald Williams provided the spark from the outside. Point guard Derrick Phelps ran the offense and a handful of role players brought everything together in typical Dean Smith fashion.

Michigan was ready too, though. The raucous Wolverines, led by vocal center Chris Webber and the rest of the "Fab Five," had lost the championship game in 1992 and were hungry to redeem themselves. They won a hard-fought overtime battle against Jamal Mashburn and the Kentucky Wildcats in the national semifinal, 81-78, and were confident they would return to Ann Arbor with a championship.

The styles of the two teams couldn't have been any further apart. The Tar Heels were a traditional Dean Smith team — talented, disciplined and focused. The Wolverines had brought a brash, new feel to the game, famous for their black shoes, baggy shorts and playground style of play.

The teams battled back and forth throughout the game. Michigan led by 10 in the first half, but Carolina rallied for a 42-36 lead at intermission. The Wolverines built a 67-63 lead with 4:30 left to play, but the Tar Heels scored nine unanswered points to take a 72-67 lead with 1:03 to play.

Trailing by four, Williams began the 9-0 run with a three-pointer, then Phelps hit a fastbreak layup to give UNC the lead with 3:07 to play. Baskets by Lynch and Montross upped the lead to five with a minute to go.

Michigan responded with a Ray Jackson jump shot and a Chris Webber put-back to bring the Wolverines back to within 72-71 with 36 seconds to play.

Carolina junior forward Pat Sullivan was fouled with 20 seconds left and went to the line for a one-and-one. Sullivan connected on the first, but missed the second and Webber got the rebound with the Wolverines trailing 73-71.

Webber stumbled and appeared to travel, but the officials made no call. He then dribbled past halfcourt and found himself surrounded by the Tar Heels and called a timeout. However, Michigan did not have any timeouts remaining and the officials called a technical foul on the Michigan bench.

North Carolina EG 3EG

Williams hit two free throws and Carolina marched on to a 77-71 victory. It was only appropriate that Williams stood at the line at the end of the game, as he dominated the Final Four en route to Most Outstanding Player honors. Williams made five of seven three pointers and scored 25 points in both the national semifinal and championship games.

The Tar Heels finished the season 34-4, winning 18 consecutive games at one point. Carolina had even faced Michigan early on in the season at the Rainbow Classic and lost, 79-78, courtesy a last-second shot from Wolverine point guard Jalen Rose.

The 18-game win streak was snapped by a 77-75 loss to Georgia Tech in the ACC Tournament championship game. The Tar Heels played that game without Phelps, who injured his back when he was fouled from behind on a layup attempt in the ACC semifinal against Virginia.

1992-93 STATISTICAL LEADERS									
Player	PPG	RPG							
Eric Montross	15.8	7.6							
George Lynch	14.7	9.6							
Donald Williams	14.3	1.9							
Brian Reese	11.4	3.6							
Derrick Phelps	8.1	4.4							
Assist leader: Derrick Phelps, 196									

Despite the loss to the Yellow Jackets, Carolina was No. 1 in the East Regional. Wins over East Carolina, Rhode Island and Arkansas set up a regional championship against Cincinnati in the Meadowlands. The Bearcats had played in the Final Four in 1992.

Nick Van Exel hit six three-pointers in the first half and the Bearcats built a 29-14 lead with 7:08 left in the opening half, but the Tar Heels rallied to pull within one at halftime.

In the second half, Phelps clamped down on Van Exel, limiting him to just one field goal.

Carolina led late in regulation, but Tarrance Gibson's driving layup with 35 seconds to play tied the game. The Tar Heels had a a chance to win at the buzzer, but Brian Reese's dunk attempt after an out-of-bounds play with 0.8 seconds left ricocheted off the back iron.

Williams starred in overtime, hitting back-to-back three-pointers and the Tar Heels hung on for a 75-68 win.

Lynch was the heart and soul of the team and recorded double-doubles in each of the last four NCAA Tournament victories.

DEAN SMITH:

"We had a such great leader in George Lynch and our team had a lot of confidence. We were very poised. I know I had a lot of confidence in Derrick Phelps and Lynch. The last four games all were close games. Arkansas went down to the wire, Cincinnati we should have won in regulation, but won in overtime. Michigan was a great game with Donald Williams hitting key shots. So many of those games could have gone either way."

1993 NCAA CHAMPIONSHIP GAME NORTH CAROLINA 77, MICHIGAN 71

Monday, April 5, 1993 Superdome, New Orleans, La. (64,151)


North Carolina	FG	3FG	FT	REB	Α	PF	BS	ST	TP
Reese	2-7	0-1	4-4	5	3	1	0	0	8
Lynch	6-12	0-0	0-0	10	1	3	2	1	12
Montross	5-11	0-0	6-9	5	0	2	1	0	16
Phelps	4-6	0-1	1-2	3	6	0	0	3	9
Williams	8-12	5-7	4-4	1	1	1	0	1	25
Sullivan	1-2	0-0	1-2	1	1	2	0	0	3
Salvadori	0-0	0-0	2-2	4	1	1	1	0	2
Rodl	1-4	0-2	0-0	0	0	0	0	2	2
Calabria	0-0	0-0	0-0	0	0	0	0	0	0
Wenstrom	0-1	0-0	0-0	0	0	0	0	0	0
Cherry	0-0	0-0	0-0	0	0	0	0	0	0
Totals	27-55	5-11	18-23	29	13	10	4	7	77
	.491	.455	.783						

Michigan	FG	3FG	FT	REB	Α	PF	BS	ST	TP
Webber	11-18	0-1	1-2	11	1	2	3	1	23
Jackson	2-3	0-0	2-2	1	1	5	0	1	6
Howard	3-8	0-0	1-1	7	3	3	0	0	7
Rose	5-12	2-6	0-0	1	4	3	0	0	12
King	6-13	1-5	2-2	6	4	2	0	1	15
Riley	1-3	0-0	0-0	3	1	1	1	1	2
Pelinka	2-4	2-3	0-0	2	1	1	0	0	6
Talley	0-0	0-0	0-0	0	1	1	0	0	0
Voskuil	0-1	0-0	0-0	0	1	0	0	0	0
Totals	30-62	5-15	6-7	33	17	18	4	4	71

 North Carolina
 42
 35
 77

 Michigan
 36
 35
 71

Turnovers: North Carolina 10 (Phelps 5); Michigan 14 (Rose 6) Officials: Hightower, Harrington, Stupin



Final 4 MVP DONALD WILLIAMS scored 25 points in the semifinal vs. Kansas and 25 in the championship game vs. Michigan.



It began with an upset loss to Santa Clara and ended by beating No. 1 ranked Illinois in St. Louis. Along the way, the Tar Heels went 33-4, won the ACC regular-season title with a 14-2 record and defied the experts who said they were too selfish to win a national title.

Instead, led by seniors Jawad Williams, Jackie Manuel and Melvin Scott, and under the tutelage of second-year head coach Roy Williams, the Tar Heels became the best team in the nation. Carolina led the country in scoring and assists and held the opposition to 40 percent shooting.

Center Sean May arguably became the finest player in the country, racking up eight straight double-doubles and averaging 17.5 points and 10.7 rebounds.

Point guard Raymond Felton joined May on the AII-ACC first team and won the Bob Cousy Award as the best point guard in the country. He led the ACC in assists and hit 44 percent from three-point range.

Carolina lost at Wake Forest and Duke, but clinched its first outright conference title since 1993 with a 75-73 win over the Blue Devils in the regular-season finale. May had 26 points and 24 rebounds and Marvin Williams capped a rally from nine points behind with a three-point play with 17 seconds remaining.

UNC survived a first round scare in the ACC Tournament from Clemson in large part thanks to Felton's career-high 29 points. But Georgia Tech bounced the Tar Heels from in the semifinals behind Will Bynum's 35 points.

Carolina earned a No. 1 seed and opened NCAA play against Oakland in front of a raucous crowd in Charlotte. UNC took out any lingering frustrations from the ACC Tournament in the first half, shooting 73 percent from the floor en route to a 59-33 advantage. Marvin Williams and Sean May combined for 39 points and 16 rebounds and Carolina opened its title run with a 96-68 win.

lowa State was next in round two. Leading 36-33, UNC closed the first half with nine unanswered points. Iowa State never came within single digits in the second half. May had 24 points and 17 rebounds and Marvin Williams added 20 points and 15 boards.

Fifth-seeded Villanova gave Carolina a stern test in Syracuse in the Sweet 16. The Wildcats went to a four-guard offense and built a 21-9 lead midway through the first half behind Randy Foye's hot shooting. May scored 12 of UNC's 29 points as the Tar Heels clawed to within four

at the break. UNC took the lead for good on a McCants three with 7:20 to play and extended its lead to 10 points with 3:45 remaining.


But Felton fouled out with 2:13 to play and the Wildcats pulled to within 64-62 with 40 seconds left. Scott, who took over the point, canned two free throws for a four-point lead. Villanova made one free throw and had a chance to tie, but Allen Ray was whistled for a travel with nine seconds to play.

May dominated the regional final against Wisconsin with 29 points and 12 rebounds. The game was tied at 44 at halftime, but UNC went on a 14-0 run early in the second half. McCants had a key block and three-pointer in the final three minutes to secure the win.

Michigan State led UNC by five at halftime in the national semifinals, but UNC outscored the Spartans, 54-33, in the second half to post an 87-71 win. May scored 22 and Jawad Williams had 20. The Tar Heels held Michigan State to 34 percent shooting.

No. 2-ranked Carolina squared off against top-ranked Illinois in the championship. The Illini had been ranked No. 1 since Dec. 6th. But the Tar Heels built a 40-27 halftime lead behind 14 points from McCants and eight points and six assists from Felton.

2004-05 STATISTICAL LEADERS									
Player	PPG	RPG							
Sean May	17.5	10.7							
Rashad McCants	16.0	3.0							
Jawad Williams	13.1	4.0							
Raymond Felton	12.9	4.3							
Marvin Williams	11.3	6.6							
Assist leader: Raymond Felton, 249									



2005 NCAA CHAMPIONSHIP GAME NORTH CAROLINA 75, ILLINOIS 70

Monday, April 4, 2005 Edward Jones Dome, St. Louis, Mo. (47,262)

UNC		FG	3FG	FT	Reb.					
	MP	M-A	M-A	M-A	O-D-T	Α	В	S	Pts.	
J. Williams*	22	3-6	3-4	0-0	1-4-5	0	1	1	9	
McCants*	31	6-15	2-5	0-0	1-1-2	1	0	1	14	
May*	34	10-11	0-0	6-8	2-8-10	2	1	0	26	
Felton*	35	4-9	4-5	5-6	0-3-3	7	0	2	17	
Manuel*	18	0-1	0-0	0-2	0-3-3	2	0	0	0	
Scott	13	0-2	0-1	0-0	0-2-2	0	0	0	0	
Terry	2	0-0	0-0	0-0	0-0-0	0	0	0	0	
Thomas	1	0-0	0-0	0-0	0-1-1	0	0	0	0	
M. Williams	24	4-8	0-1	0-1	3-2-5	0	0	0	8	
Noel	20	0-0	0-0	1-2	1-2-3	0	0	0	1	
		27-52	9-16	12-19	8-26-34	12	2	4	75	
		.519	.563	.632						

UI		FG	3FG	FT	Reb.					
	MP	M-A	M-A	M-A	O-D-T	Α	В	S	Pts.	
Augustine*	9	0-3	0-0	0-0	1-1-2	0	0	0	0	
Powell*	38	4-10	1-2	0-0	8-6-14	1	0	1	9	
Head*	37	8-21	5-16	0-0	1-4-5	3	1	2	21	
Williams*	40	7-16	3-10	0-2	0-4-4	7	0	1	17	_
Brown*	38	4-10	2-8	2-2	0-4-4	7	0	3	12	
McBride	2	0-0	0-0	0-0	0-0-0	0	0	0	0	_
Carter	5	0-1	0-1	0-0	1-0-1	0	0	1	0	_
Smith	1	0-0	0-0	0-0	0-0-0	0	0	0	0	
Ingram	30	4-9	1-3	2-2	5-2-7	0	0	0	11	_
Team					1-1-2					_
		27-70	12-40	4-6	17-22-39	18	1	8	70	
		.386	.300	.667						

Turnovers: UNC 10 (four with 2); UI 8 (Head 4) Officials: Ed Corbett, John Cahill, Verne Harris

UNC 40 35 - 75 UI 27 43 - 70 The Illini made 5 of 19 threes in the first half, but got hot and tied the game at 65-65 with 5:34 to play. Felton knocked home a long three moments later, but the game was tied again at 70 with 2:40 to play.

The Tar Heels took the lead for good with 1:27 to play as Marvin Williams tipped in a missed shot. Illinois missed a pair of three-pointers; then Felton stole a pass. Felton hit three free throws in the final seconds to give Carolina a 75-70 win and Roy Williams his first NCAA title. May, the Final Four MVP, had 26 points and 10 rebounds.

ROY WILLIAMS:

"I had watched One Shining Moment for so many years, and I had always wanted to watch it from the arena, from the floor, when it was about my team. It was a moment where I reached up to wipe a tear away because as a coach, that is the moment. That's what you dream about."





The Tar Heels began 2008-09 with lofty expectations as five starters returned from a team that won a school-record 36 games and a trip to the Final Four the previous year. Carolina was an unprecedented unanimous No. 1 pick in both the media and coaches' polls.

Injuries took an early toll on the championship hopes, however, as

2008 National Player of the Year Tyler Hansbrough, senior Marcus Ginyard and freshman Tyler Zeller all saw time on the injured list early in the season. Hansbrough would miss four games with a stress reaction in his leg and ankle sprain, Ginyard would play in only three games all year because of a stress fracture in his foot, and Zeller suffered a broken wrist in the second game that sidelined him for 23 contests.

The Tar Heels retained their top ranking through early January by winning their first 13 games, routing Kentucky and Michigan State and winning the Maui Invitational along the way. On December 18th, Hansbrough set the UNC scoring record, surpassing Phil Ford's mark against Evansville.

Carolina lost its first two games in ACC play to Boston College and Wake Forest.

The Tar Heels then won 13 of their next 14 games to capture the ACC regular-season crown with a 13-3 record. Ty Lawson knocked off Florida State with a buzzer-beating three-pointer, scored 21 second-half points in a 101-87 win at Duke, hit numerous clutch three-pointers in a close win at Miami and earned ACC Player of the Year honors. Lawson also earned first-team All-America accolades and won the Cousy Award as the top point guard in the country. He became the first point guard to be ACC Player of the Year in 31 years.

Lawson severely injured a toe two days before UNC's Senior Day win over Duke. He played in that game but was unable to play in the ACC Tournament as Florida State

2008-09 STATISTICAL LEADERS									
Player	PPG	RPG							
Tyler Hansbrough	20.7	8.1							
Ty Lawson	16.6	3.0							
Wayne Ellington	15.8	4.9							
Danny Green	13.1	4.7							
Deon Thompson	10.6	5.7							
Assist leader: Ty Lawson, 230									

knocked the Tar Heels out in the semifinals.

Carolina was a No. 1 seed in the NCAA Tournament South Regional. Wayne Ellington began his stellar NCAA Tournament with 25 points and Carolina held Radford under 28 percent shooting from the floor as the Tar Heels overwhelmed the Highlanders 101-58 in the opening round. In the first half, Hansbrough set the ACC career scoring record, breaking the mark held by Duke's J.J. Redick.

LSU in the second round proved to be the most challenging test en route to the title. Carolina led by nine at the half, but the Tigers surged ahead by five points early in the second period. Lawson, who did not play against Radford and was a gametime decision to play against LSU, was spectacular. He scored 21 second-half points, leading Carolina to an 84-70 win. Lawson and Ellington scored 23 points apiece and Danny Green hit a key three-pointer to help UNC advance.

The Tar Heels dominated both games in the regional in Memphis, beating Gonzaga in the Sweet 16 98-77 behind Hansbrough's 24 points and 10 rebounds. In the regional final, UNC never trailed, toppling Player of the Year Blake Griffin and Oklahoma 72-60. Lawson earned regional MVP honors as Carolina shot 61.9 percent from the field in the

second half against the Sooners.

The Tar Heels beat Villanova in the national semifinals, in which UNC was appearing for the third time in five years. Lawson had 22 points and eight assists and Hansbrough added his 47th career double-double with 18 points and 11 rebounds. The Tar Heels led 49-40 at the half, but the Wildcats closed to within five early in the second. That would prove to be the closest any opponent got to UNC in the second half of the last four NCAA Tournament games. Green hit a three, Lawson scored on a fast break layup and the lead shot back to double figures. That win setup a rematch with Michigan State, whom the Tar Heels beat 98-63 in December.

The championship game was all Carolina. Played in front of nearly 73,000 fans, most of whom wore Michigan State green, the Tar Heels scored 55 first-half points and led by 21 at the break, both NCAA records. Ellington scored 17 points in the opening stanza and earned Most Outstanding Player honors. Hansbrough added 18 points and Lawson dominated on both ends of the floor with 21 points, six assists and a championship game record eight steals. The game was never closer than 13 points in the second half as Carolina won, 89-72.

2009 NCAA CHAMPIONSHIP GAME NORTH CAROLINA 89, MICHIGAN STATE 72

Monday, April 6, 2009 Ford Field, Detroit, Mich. (72,922)

MSU		FG	3FG	FT	Reb.					
	MP	M-A	M-A	M-A	O-D-T	Α	В	S	Pts.	
Morgan*	19	1-2	0-0	2-2	1-0-1	0	0	0	4	
Roe*	17	1-1	0-0	0-1	2-6-8	0	1	0	2	_
Suton*	31	7-10	3-4	0-0	3-8-11	0	2	0	17	_
Lucas*	35	4-12	0-1	6-8	0-0-0	7	0	0	14	_
Walton*	24	0-2	0-0	2-2	0-1-1	3	0	0	2	_
lbok	1	0-0	0-0	0-0	0-1-1	0	0	0	0	_
Allen	17	0-8	0-7	3-5	1-0-1	1	0	0	3	_
Thornton	3	0-1	0-0	2-2	0-3-3	0	0	0	2	_
Summers	21	4-10	2-6	3-4	2-3-5	2	1	0	13	_
Dahlman	1	1-1	0-0	0-0	1-0-1	0	0	0	2	_
Green	12	2-2	0-0	3-5	2-5-7	0	0	1	7	_
Crandell	1	0-0	0-0	0-0	0-0-0	0	0	0	0	_
Lucious	14	2-5	2-5	0-0	0-0-0	0	0	0	6	_
Herzog	1	0-0	0-0	0-0	0-0-0	0	1	0	0	_
Gray	3	0-1	0-0	0-0	1-0-1	0	0	0	0	_
Team					0-2-2					_
		22-55	7-23	21-29	13-29-42	13	5	1	72	_
		.400	.304	.724						

UNC		FG	3FG	FT	Reb.					
	MP	M-A	M-A	M-A	O-D-T	Α	В	S	Pts.	
Thompson*	23	3-8	0-0	3-4	0-3-3	0	0	0	9	
Hansbrough	า*34	6-14	0-2	6-10	1-6-7	2	0	0	18	
Lawson*	37	3-10	0-3	15-18	0-4-4	6	0	8	21	
Green*	24	2-4	2-3	0-0	2-1-3	4	0	1	6	
Ellington*	35	7-12	3-3	2-2	2-2-4	0	0	0	19	
Campbell	1	0-1	0-0	0-0	0-1-1	0	0	0	0	
Frasor	23	1-2	0-1	0-0	1-0-1	1	0	0	2	
Drew II	4	0-1	0-0	0-0	0-0-0	0	0	0	0	
Tanner	1	0-0	0-0	0-0	0-0-0	0	0	0	0	
Watts	1	1-2	0-0	0-0	1-0-1	0	0	0	2	
Davis	14	5-7	0-0	1-4	2-6-8	0	0	0	11	
Moody	1	0-0	0-0	0-0	0-0-0	0	0	0	0	
Copeland	1	0-0	0-0	0-0	0-0-0	0	0	0	0	
Zeller	1	0-0	0-0	1-2	0-1-1	0	0	0	1	
Team					2-0-2					
		28-61 .459	5-12 .417	28-40 .700	11-24-35	13	0	9	89	

Turnovers: MSU 21 (Lucas 6); UNC 7 (three with 2) Officials: Tom O'Neill, Curtis Shaw, Tony Greene

MSU 34 38 - 72 UNC 55 34 - 89

ROY WILLIAMS:

"My hats are off to the guys in our locker room, because they took me on one fantastic ride, and it's something I'll never forget."





JOEL BERRY II scored a game-high 22 points as Carolina beat Gonzaga in Phoenix for the 2017 NCAA title.

Three starters – point guard Joel Berry II and forwards Justin Jackson and Kennedy Meeks – returned from the 2016 team that came within seconds of winning a national championship.

The Tar Heels began the year ranked sixth in the nation and opened with seven straight wins, including a win over Wisconsin to win the Maui Jim Invitational.

Non-conference losses to Indiana and Kentucky (103-100 in Las Vegas in which Jackson scored a career-high 34 points) and a stunning ACC opening defeat at Georgia Tech dropped UNC out of the Top 10 heading into the new year.

Carolina went 8-1 in ACC play in January, highlighted by an overtime win at Clemson,

a 107-56 trouncing of NC State and a 96-83 win over ninth-ranked Florida State.

The Tar Heels had four wins over Top-20 teams in their final eight regular-season games, including a 90-83 win over Duke in the regular-season finale when Berry went 5 for 5 from three-point range and scored 28 points. UNC went 14-4 in league play to win the ACC regular-season for the eighth time in the last 13 years.

UNC earned a No. 1 seed in the NCAA South Regional and beat Texas Southern by 39 points in the first round. In the second round, UNC trailed Arkansas, 65-60, but out-scored the Razorbacks 12-0 over the final three minutes to win by seven. It was the largest come-from-behind win that late in a game by UNC in its NCAA Tournament history.

Berry and Jackson combined for 50 points and Luke Maye had 16 points and 12 rebounds in a 92-80 win over Butler in the Sweet 16 to set up a 1 vs. 2 seed matchup against Kentucky for the right to advance to the Final Four.

Jackson led all scorers in the regional final with 19 points, and Meeks grabbed a careerhigh 17 rebounds, but it was Maye, a sophomore who averaged about 13 minutes a game off the bench, who hit the winning shot and earned South Regional MVP honors.

Carolina led by five at the half, but the Cats pulled ahead by five with less than five minutes to play. The Tar Heels surged ahead by seven, but Kentucky's Malik Monk tied the game with just over seven seconds to play on a three-pointer.

Meeks quickly in-bounded the ball to Theo Pinson, who raced upcourt and pitched the ball to Maye, who sank a 19-footer with 0.3 seconds to play for a 75-73 victory. Maye finished with a career-high 17 points.

Carolina became the first team to play in 20 Final Fours. In the semifinals, the Tar Heels held on for a 77-76 win over Oregon behind 25 points and 14 rebounds by Meeks and 22 points by Jackson. UNC led the entire second half, but needed a pair of offensive

2016-17 STATISTICAL LEADERS											
Player	PPG	RPG									
Justin Jackson	18.3	4.7									
Joel Berry II	14.7	3.1									
Kennedy Meeks	12.5	9.5									
Isaiah Hicks	11.8	5.5									
Tony Bradley	7.1	5.1									
Assist leader: Joel Berry II, 138											

rebounds by Pinson and Meeks in the last five seconds after missed free throws to secure the win.

In the championship game, UNC played second-ranked Gonzaga, which came into the contest 37-1 on the season.

Berry had a game-high 22 points and six assists, Isaiah Hicks hit a key basket with 26 seconds to play and Meeks had an offensive rebound, block and steal in the final minute to lead UNC to the title. Carolina finished the season number one in the nation in rebounding, offensive rebounding and rebound margin, so it was appropriate that Hicks' basket came after an offensive rebound by Meeks. That basket gave UNC 20 second-chance points in the title game; the Tar Heels were 17-0 for the season when scoring 20 or more second-chance points.

The Tar Heels held their six opponents in the NCAA Tournament to 39.6 percent shooting from the floor.

Jackson earned consensus first-team All-America honors and was the ACC Player of the Year. He led the team in scoring at 18.3 points per game and set a single-season UNC record with 105 three-point field goals. Berry became the first player to score 20 or more points in consecutive national championship games (he had 20 against Villanova in 2016) since Hall of Famer Bill Walton for UCLA in 1972-73,

Jackson and freshman Tony Bradley were selected in the first round of the 2017 NBA Draft; Jackson was the 15th pick and Bradley the 28th.

Head coach Roy Williams became the first to win three national championships at his alma mater and joined John Wooden, Mike Krzyzewski, Bob Knight, Adolph Rupp and Jim Calhoun with three national titles.

2017 NCAA CHAMPIONSHIP GAME NORTH CAROLINA 71, GONZAGA 65

Monday, April 3, 2017 University of Phoenix Stadium, Glendale, Ariz. (76,168)

GONZAGA		FG	3FG	FT	Reb.					
	MP	M-A	M-A	M-A	O-D-T	Α	В	s	Pts.	
Williams*	23	4-7	1-3	0-0	0-5-5	0	0	0	9	
Karnowski*	29	1-8	0-0	7-9	2-7-9	0	1	0	9	_
Mathews*	32	2-7	2-5	0-1	0-3-3	1	0	1	6	_
Williams-										
Goss*	39	5-17	1-3	4-8	2-7-9	6	0	0	15	
Perkins*	35	3-8	3-6	4-5	0-2-2	3	0	0	13	_
Melson	14	1-3	1-2	0-0	0-0-0	0	0	0	3	
Jones	0+	0-0	0-0	0-0	0-0-0	0	0	0	0	_
Collins	14	4-6	0-0	1-1	3-4-7	0	3	1	9	_
Tillie	14	0-3	0-0	1-2	2-7-9	1	1	0	1	
Team					3-2-5					_
		20-59	8-19	17-26	12-37-49	11	- 5	2	65	_

20-59 8-19 17-26 12-37-49 11 5 2 6 .339 .421 .654

UNC		FG	3FG	FT	Reb.					
	MP	M-A	M-A	M-A	O-D-T	Α	В	s	Pts.	
Meeks*	22	3-5	0-0	1-4	4-6-10	0	2	2	7	
Hicks*	30	5-9	0-0	3-5	3-6-9	1	2	1	13	
Jackson*	37	6-19	0-0	4-5	3-1-4	3	2	1	16	
Pinson*	30	2-9	0-4	2-2	1-8-9	2	1	1	6	
Berry II*	37	7-19	4-13	4-8	0-3-3	6	1	2	22	
Britt	13	1-3	0-1	0-0	1-1-2	2	0	0	2	
Bradley	18	2-8	0-0	1-2	2-5-7	1	0	0	5	
Woods	3	0-0	0-0	0-0	0-0-0	0	0	0	0	
Maye	10	0-1	0-0	0-0	1-1-2	0	0	0	0	
Team					0-0-0					_
		26-73	4-27	15-26	15-31-46	15	8	7	71	_

Turnovers: Gonzaga 14 (Collins, Karnowksi 4); UNC 4 (four players with one) **Officials:** Michael Stephens, Verne Harris, Mike Eades

.356 .148 .577

GONZ 35 30 - 65

JNC 32 39 - 71

ROY WILLIAMS:

"One of the neatest things was how our players reacted after we had pretty much clinched the championship game victory over Gonzaga. It was a stunning moment. They had invested so much sweat, attention to detail, and love for each other that you could see the enormity of winning the championship just one year after losing in the last second, and it was overwhelming to them."



FINAL FOURS

1946-New York, Madison Square Garden

Head Coach: Ben Carnevale

lost to Oklahoma A&M, 40-43, in the national championship game won East Regional in New York (beat Ohio State)

NCAA CHAMPIONS

1957—Kansas City, Mo., Municipal Auditorium

Head Coach: Frank McGuire

beat Kansas, 54-53, in triple overtime in the national championship game

All-Final Four: Pete Brennan, Lennie Rosenbluth

won NCAA East Regional in Philadelphia, Pa. (beat Syracuse)

Regional MVP: Lennie Rosenbluth

1967—Louisville, Ky., Freedom Hall

Head Coach: Dean Smith

lost to Dayton, 62-76, in a national semifinal

won East Regional in College Park, Md. (beat Boston College)

Regional MVP: Bobby Lewis

All-Regional: Rusty Clark, Bobby Lewis, Larry Miller

1968—Los Angeles, Calif., Sports Arena

Head Coach: Dean Smith

lost to UCLA, 55-78, in the national championship game

All-Final Four: Larry Miller

won East Regional in Raleigh, N.C. (beat Davidson)

Regional MVP: Rusty Clark

All-Regional: Rusty Clark, Larry Miller, Charles Scott

1969—Louisville, Ky., Freedom Hall

Head Coach: Dean Smith

lost to Purdue, 65-92, in a national semifinal

All-Final Four: Charles Scott

won East Regional in College Park, Md. (beat Davidson)

Regional MVP: Charles Scott

All-Regional: Bill Bunting, Charles Scott

1972—Los Angeles, Calif., Sports Arena

Head Coach: Dean Smith

lost to Florida State, 75-79, in a national semifinal

All-Final Four: Robert McAdoo

won East Regional in Morgantown, W. Va. (beat Penn)

Regional MVP: Dennis Wuycik

All-Regional: George Karl, Robert McAdoo, Dennis Wuycik

1977—Atlanta, Ga., Omni

Head Coach: Dean Smith

lost to Marquette, 59-67, in the national championship game

All-Final Four: Mike O'Koren

won East Regional in College Park, Md. (beat Kentucky)

Regional MVP: John Kuester

All-Regional: Walter Davis, John Kuester

1981—Philadelphia, Pa., Spectrum

Head Coach: Dean Smith

lost to Indiana, 50-63, in the national championship game

All-Final Four: Al Wood

won West Regional in Salt Lake City, Utah (beat Kansas State)

Regional MVP: Al Wood

All-Regional: Sam Perkins, Al Wood, James Worthy

NCAA CHAMPIONS

1982—New Orleans, La., Superdome

Head Coach: Dean Smith

beat Georgetown, 63-62, in the national championship game

Final Four MVP: James Worthy

All-Final Four: Michael Jordan, Sam Perkins, James Worthy

won East Regional in Raleigh, N.C. (beat Villanova)

Regional MVP: James Worthy

All-Regional: Jimmy Black, Sam Perkins, James Worthy

1991—Indianapolis, Ind., Hoosier Dome

Head Coach: Dean Smith

lost to Kansas, 73-79, in a national semifinal

won East Regional in East Rutherford, N.J. (beat Temple)

All-Regional: Hubert Davis, Rick Fox

NCAA CHAMPIONS

1993-New Orleans, La., Superdome

Head Coach: Dean Smith

beat Michigan, 77-71, in the national championship game

Final Four MVP: Donald Williams

All-Final Four: George Lynch, Eric Montross, Donald Williams won East Regional in East Rutherford, N.J. (beat Cincinnati)

Regional MVP: George Lynch

All-Regional: George Lynch, Eric Montross, Donald Williams

1995-Seattle, Wash., Kingdome

Head Coach: Dean Smith

lost to Arkansas, 68-75, in a national semifinal

won South Regional in Birmingham, Ala. (beat Kentucky)

Regional MVP: Jerry Stackhouse

All-Regional: Jerry Stackhouse, Rasheee Wallace, Donald Williams

1997—Indianapolis, Ind., RCA Dome

Head Coach: Dean Smith

lost to Arizona, 58-66, in a national semifinal won East Regional in Syracuse, N.Y. (beat Louisville)

Regional MVP: Shammond Williams

All-Regional: Vince Carter, Ed Cota, Antawn Jamison, Shammond Williams

1998—San Antonio, Texas, Alamodome

Head Coach: Bill Guthridge

lost to Utah, 59-66, in a national semifinal

won East Regional in Greensboro, N.C. (beat Conecticut)

Regional MVP: Antawn Jamison

All-Regional: Vince Carter, Ed Cota, Antawn Jamison, Shammond Williams

2000—Indianapolis, Ind., RCA Dome

Head Coach: Bill Guthridge

lost to Florida, 59-71, in a national semifinal won South Regional in Austin, Texas (beat Tulsa)

Regional MVP: Joseph Forte

All-Regional: Jason Capel, Ed Cota, Joseph Forte

NCAA CHAMPIONS

2005—St. Louis, Mo., Edward Jones Dome

Head Coach: Roy Williams

beat Illinois, 75-70, in the national championship game

Final Four MVP: Sean May

All-Final Four: Raymond Felton, Sean May, Rashad McCants won East Regional in Syracuse, N.Y. (beat Wisconsin)

Regional MVP: Sean May

All-Regional: Sean May, Rashad McCants

2008—San Antonio, Texas, Alamodome

Head Coach: Roy Williams

lost to Kansas, 66-84, in national semifinal

won East Regional in Charlotte, N.C. (beat Louisville)

Regional MVP: Tyler Hansbrough

All-Regional: Wayne Ellington, Tyler Hansbrough, Ty Lawson

NCAA CHAMPIONS

2009-Detroit, Mich., Ford Field

Head Coach: Roy Williams

beat Michigan State, 89-72, in the national championship game

Final Four MVP: Wayne Ellington

All-Final Four: Wayne Ellington, Tyler Hansbrough, Ty Lawson won South Regional in Memphis, Tenn. (beat Oklahoma)

Regional MVP: Ty Lawson

All-Regional: Danny Green, Tyler Hansbrough, Ty Lawson

2016-Houston, Texas, NRG Stadium

Head Coach: Roy Williams

lost to Villanova, 74-77, in the national championship game

All-Final Four: Joel Berry II, Brice Johnson

won East Regional in Philadelphia (beat Notre Dame)

Regional MVP: Brice Johnson

All-Regional: Brice Johnson, Marcus Paige

NCAA CHAMPIONS

2017—Glendale, Ariz., University of Phoenix Stadium

Head Coach: Roy Williams

beat Gonzaga, 71-65, in the national championship game

Final Four MVP: Joel Berry II

All-Final Four: Joel Berry II, Justin Jackson, Kennedy Meeks won South Regional in Memphis, Tenn. (beat Kentucky)

Regional MVP: Luke Maye

All-Regional: Joel Berry II, Justin Jackson, Luke Maye

(non-national championship season summaries listed below)

1946

Carolina finished first in Southern Conference play with a 13-1 record, but was beaten by Wake Forest in the SoCon Tournament semifinals. Duke won the postseason title, but the NCAA Committee selected Carolina to represent District 3 in the NCAA Tournament at New York's Madison Square Garden.

NYU was favored to beat UNC in the East Regional semifinal, but 27-year-old Bones McKinney scored 11 points to lead Carolina to a 57-49 win. McKinney originally played at NC State, but enrolled at Carolina in January 1946 after being discharged from the U.S. Army.

John "Hook" Dillon, a sophomore from Georgia and Carolina's leading scorer with 12.9 points per game, and Bob Paxton led Carolina past Ohio State in the East Regional final. The Buckeyes led by five with less than three minutes to play, but Paxton sent the game into overtime with a jump shot with under 20 seconds to play. Dillon scored the key shot in overtime as UNC held on for a 60-57 win.

Defending national champion Oklahoma A&M beat Carolina, 43-40, in the championship game, despite Dillon's 16 points. Seven-foot center Bob Kurland had 23 points to lead the Aggies.

1967

Junior forward Larry Miller, the ACC Player of the Year, and five heralded sophomores led the Tar Heels to a 22-6 record, an ACC title and first Final Four under head coach Dean Smith.

Carolina reached the Final Four with a 96-80 victory over Boston College in the Eastern Regional final. Senior forward Bob Lewis earned regional MVP honors after scoring 31 points in the championship game. Miller added 22 points and center Rusty Clark posted a double-double with 18 points and 18 rebounds.

The Tar Heels lost to Dayton, 76-62, in the national semifinals in Louisville, Ky. Flyer forward Don May scored 34 points and grabbed 15 rebounds. Clark had 19 points and 11 rebounds and Miller scored 13 points and grabbed 13 rebounds.

"The big thing is we had to win the ACC Tournament before we could even go to the NCAA Tournament," says Coach Smith. "I was concerned about how we would do in the NCAAs in overcoming the excitement of winning the ACC Tournament. We did go to the Final Four with three sophomore starters that year. That was a thrilling time."

1968

Carolina beat Ohio State, 80-66, to advance to the national championship game. Junior forward Bill Bunting had 17 points and 12 rebounds and Miller logged 20 points and six rebounds. Miller had earned All-America honors and was the MVP at the ACC Tournament for the second year in a row.

Carolina played defending champion UCLA for the championship in the Los Angeles Sports Arena. National Player of the Year Lew Alcindor scored 34 points and pulled down 16 rebounds to lead the Bruins to a 78-55 win, their fourth title in five years. Miller led the Tar Heels with 14 points and six rebounds.

"We were ready this time for the NCAAs, based on the year before," says Coach Smith. "We were great against undefeated St. Bonaventure with Bob Lanier in the opening round. The field was not seeded in those days. We faced Lew Alcindor and UCLA in the championship game. I do think that was the best college team I had ever seen to that date."

1969

First-team All-America Charles Scott led Carolina with 22.3 points and 7.1 rebounds per game. Carolina advanced to the NCAA Tournament with a stellar comeback victory over Duke in the ACC finals. Led by Scott, who scored 40 points and nabbed five rebounds, the Tar Heels rallied from a nine-point halftime deficit to defeat the Blue Devils, 85-74.

Scott had 22 points, nine rebounds and six assists against Duquesne and 32 points, six rebounds and four assists against Davidson in the regional final. He hit the game-winner as time expired to give the Tar Heels the 87-85 win over Lefty Driesell's Wildcats to send Carolina to the Final Four.

The Boilermakers' Rick Mount scored 36 and Bill Keller added 20 to lead Purdue to a 92-65 victory in the national semifinals.

1972

The Tar Heels earned an NCAA bid with a 73-64 victory over Maryland in the ACC Championship, avenging an earlier 79-77 overtime loss to the Terps.

George Karl had 18 points and Dennis Wuycik added 16 to lead UNC to a 92-69 rout of South Carolina in the opening round of the NCAA Tournament. Wuycik (18), Robert McAdoo (17) and Karl (16) led UNC to a 73-59 win over Penn in the regional final.

Carolina lost to Florida State, 79-75, in the Final Four. McAdoo had 24 points and 15 rebounds, but his teammates made 19 of 51 shots from the floor, and the Tar Heels could not overcome a 13-point halftime deficit. Ron King led Florida State with 22 points.

"This was one of our great teams," says Coach Smith. "We played extremely well to get to the Final Four, paying back South Carolina for beating us in the ACC Tournament the year before. We beat a very good Penn team. We were ranked No. 2 in the nation and UCLA was No.1. I think we looked past Florida State ahead to UCLA. McAdoo fouled out with 13 minutes to play."

1977

Injuries dominated the storylines in the incredible run to the championship game.

In the second round, Phil Ford scored 27 points to lead the Tar Heels, playing without an injured Walter Davis, to a 69-66 win over Purdue. On St. Patrick's Day, the Tar Heels trailed Notre Dame by 14 in the second half, but John Kuester had 14 points, eight assists and seven steals and Ford scored 29 points, including two free throws with two seconds remaining, to earn a 79-77 win.

Davis, despite a broken finger, scored 21 points as the Tar Heels beat Kentucky, 79-72, in the East Regional final.

The Tar Heels trailed UNLV, 49-43, at the half, in the national semifinals, but the Tar Heels prevailed, 84-83, behind freshman Mike O'Koren's 31 points and eight rebounds. Davis made all seven of his field goal attempts and finished with 19 points.

In the championship, Al McGuire's Warriors built a 39-27 lead, but Carolina surged ahead in the second half. However, Butch Lee (19), Bo Ellis and Jim Boylan (14 apiece) led Marquette to the title.

"Coach Guthridge called that our most amazing year," says Coach Smith. "We had more huggers that year – that means when the game is over we are all hugging in the dressing room. We lost our All-America center Tom LaGarde in February; then we had a great run. Walter couldn't shoot against Notre Dame, but Phil happened to make free throws even with his hyperextended elbow. We held the ball against Kentucky in the second half to go to the Final Four. Then O'Koren came on and was great against UNLV. We lost to a really good Marquette team. Jimmy Boylan was terrific against us in the final – he once called wanting to transfer to Carolina, but I suggested he call Coach McGuire instead."

The Tar Heels swept through the West Regional with little trouble, beating Pittsburgh, Utah and Kansas State. Sam Perkins had 15 points, 11 rebounds and four blocks in the regional semifinals and 16 points and 11 boards in the regional final against Kansas State. Wood was outstanding against the Wildcats, scoring 21 points and pulling down 17 rebounds.

The national semifinal was a clash between the ACC regular season champion Virginia and ACC Tournament champion UNC.

This time, the Tar Heels kept Ralph Sampson in check. Sampson scored only 11 points and Virginia could not find an answer for Wood, who scored 39 points and added 10 rebounds. The game was tied at 27 at halftime, but Carolina outscored Virginia, 51-38, in the second half to earn a 78-65 victory.

Bob Knight's Indiana Hoosiers beat the Tar Heels 63-50 in the national championship game. The game was played only hours after an assassination attempt on President Ronald Reagan. Isiah Thomas led the Hoosiers with 23 points. Wood and Perkins combined for 29 points for UNC.

1991

Toronto-born and Bahamas-raised Rick Fox was joined in the starting lineup by seniors Pete Chilcutt (center) and King Rice (point guard), junior guard Hubert Davis and sophomore forward George Lynch.

Carolina cruised to the East Regional final, beating Northeastern, Villanova and Eastern Michigan, all by double-digits, then beat Temple, 75-72, in the New Jersey Meadowlands to return to the Final Four for the first time since 1982. Davis and Fox each scored 19 points and Rice added 12 points and seven assists to get by the Owls. Temple guard Mark Macon scored 31 points, but missed a 30-footer at the buzzer that would have sent the game into overtime.

Kansas, coached by former UNC assistant Roy Williams, beat the Tar Heels, 79-73, in the national semifinals in the Hoosier Dome in Indianapolis. Davis led all scorers with 25 points, but Carolina shot just 38.4 percent for the game. Adonis Jordan led the Jayhawks with 16 points and seven assists.

"We were glad to get back to the Final Four in 1991," says Coach Smith. "We had great leadership with King Rice, Rick Fox and Pete Chilcutt. We didn't play well in Indianapolis against Kansas. We hadn't been to the Final Four in a while and I think we went back to being happy to be there."

1995

UNC earned the No. 2 seed in the Southeast Region after losing in overtime to Randolph Childress, Tim Duncan and Wake Forest in the ACC championship game. Carolina trailed Murray State by a point at halftime in the first round, but won 80-70 behind Jerry Stackhouse's 25 points, 11 rebounds and five assists. Wins over Iowa State and Allen Iverson-led Georgetown set up a regional final between No. 2 UNC and No. 1 Kentucky in Birmingham, Ala., the heart of SEC country.

Stackhouse was brilliant with 18 points, 12 boards and six assists as Carolina won, 74-61. Donald Williams had 18 points, Rasheed Wallace added 12 and the Tar Heels held Kentucky to 28 percent shooting from the floor (7 of 36 from three-point range).

Defending NCAA champion Arkansas beat the Tar Heels, 75-68, in the national semifinals in Seattle. Stackhouse scored 18 points, but could only play 28 minutes due to a deep thigh bruise, an injury he suffered 12 seconds into the game.

"That was a special year," says Coach Smith. "We lost five seniors and were not deep, but Stackhouse and Wallace were a year older and very talented. Before the regional final, we told the team Kentucky had their celebration party scheduled, and Stackhouse held up his hand and said, 'Yeah, I'm going to go to it and celebrate.' He was so fired up. What a great competitor. Kentucky was very good. It was tough winning in Birmingham. But I was really worried about stopping Allen Iverson and beating Georgetown. You never know what would have happened if Stackhouse had not gotten hurt against Arkansas."

1997

Carolina began ACC play with three consecutive losses for the first time ever. The second of those losses was a Smith Center debacle in which Carolina led Maryland by 22 in the second half but lost by 10.

However, the Tar Heels ran off an improbable 16-game win streak, won the ACC Tournament and earned another trip to the Final Four.

After sneaking by Fairfield in the first round, the Tar Heels beat Colorado, 73-56, in Winston-Salem to give Smith his 877th win, breaking Adolph Rupp's all-time record.

All-America forward Antawn Jamison scored 21 points and grabbed eight



JERRY STACKHOUSE was the MVP of the 1995 South Regional after leading UNC to wins over Georgetown and Kentucky.

rebounds in the East Region semifinal against California. Shammond Williams scored 22 points and Vince Carter notched 18 points and seven rebounds against Louisville in the East Regional final.

Carolina shot poorly in Indianapolis in the Final Four, connecting on a season-low 31.1 percent from the floor, and was beaten by Arizona, 66-58. Carter had 21 points and Jamison had 18 points and 11 rebounds. Arizona guards Miles Simon and Mike Bibby scored 24 and 20, respectively.

"Fairfield was a remarkable game," says Smith. "That was probably our best offensive game since Loyola Marymount (1988), but they kept making threes. There was too much going on about the number of wins and the record. I thought it could affect us against Colorado. Then I was really impressed with our team against Louisville. We had a big lead and they cut it to six and I took a timeout. I said, 'We could let them have it, we've had a pretty good year,' and Ademola Okulaja spoke up and said 'What do you mean?' And we went on to beat them pretty badly."

<u> 1998</u>

Most of the players from the 1997 Final Four squad returned, including All-America candidates Jamison, Carter and Williams and ACC assist leader Ed Cota.

Although the players were the same, Bill Guthridge was in his rookie season as head coach. Dean Smith resigned in October and turned over the reins to Guthridge, who was an assistant under Smith for the previous 30 years.

Jamison averaged 22.9 points and 10.2 rebounds to win ACC and National Player of the Year honors. Carolina was No. 1 in the country for eight weeks and regained the top spot in the final poll after an 83-68 win over Duke in the ACC Tournament championship game.

Carolina beat UNC Charlotte in overtime in the second round behind Williams' 32 points, then toppled rising powers Michigan State and Connecticut in Greensboro by double-digit margins.

Utah built a 13-point halftime lead in the national semifinal and Carolina could never pull even, despite Carter's 21 points. The Tar Heels shot just 39.1 percent in the game, and Jamison was held to 14 points in his final collegiate contest.

2000

The Tar Heels entered NCAA Tournament play as a No. 8 seed after a disappointing season that included a four-game losing streak and a first-round exit in the ACC Tournament. The No. 8 seed equaled the lowest in UNC history.

Center Brendan Haywood scored a career high 28 points and grabbed 15 rebounds to lead the Tar Heels to an 84-70 victory over Missouri in the first round.

Carolina, led by forward Jason Capel, stymied third-ranked and No. 1 seed Stanford in the second round, holding the Cardinal to 34 percent shooting. Freshman Joseph Forte led all scorers with 17 points.

Forte scored 22 points and Carolina overcame a seven-point deficit with Haywood on the bench to beat Tennessee, 74-69, in Austin, Texas, in the regional semifinal. Cota scored key late baskets and Carolina got stellar post play off the bench from Julius Peppers.

Forte had 28 points, eight rebounds in the regional final to beat Tulsa.

Carolina lost to Florida in the national semifinals in Indianapolis despite Haywood's 20 points and 12 rebounds. The Tar Heels overcame a 15-point deficit to take the lead in the second half, but fell behind after Cota went to the bench with four fouls.

2008

The Tar Heels were the No. 1 overall seed in the NCAA Tournament and East Regional in 2008. Carolina was a No. 1 seed for an NCAA-record 12th time and the third time in four years (2005-07-08).

Carolina opened the NCAA Tournament by reaching the 100-point mark in consecutive games. The Tar Heels trounced Mount St. Mary's 113-74 and Arkansas 108-77 at the RBC Center in Raleigh. Danny Green's 12 first-half points keyed a 68-47 win over Washington State in Charlotte in the Sweet 16. Tyler Hansbrough was sensational in the 83-73 win over Louisville in the East Regional final. Hansbrough, who earned regional MVP honors, had 28 points and 13 rebounds against the Cardinals. He scored 20 second-half points, including a pair of jump shots in the final minutes that sealed the victory.

Kansas jumped out to a 40-12 lead over the Tar Heels in the national semifinals in San Antonio. UNC staged a dramatic comeback to pull within 54-50 with 11:15 to play before the Jayhaks pulled away for an 84-66 win.

2016

The Tar Heels were the No. 1 seed in the East after defeating Pitt, Notre Dame and fourth-ranked Virginia to win the ACC Tournament. Carolina opened with wins in Raleigh over Florida Gulf Coast (behind Brice Johnson's eight blocks and a 20-0 edge in fastbreak points) and Providence (Johnson had 21 points and 10 rebounds and UNC shot 61 percent from the floor in the second half).

Marcus Paige sparked the 101-86 Sweet 16 win over Indiana with 21 points and six assists, hitting four of his six three-pointers before the first TV timeout. Johnson added 20/10 and three blocks and UNC limited the sharp-shooting Hoosiers to 41 percent from the floor. Johnson (regional MVP) became the first Tar Heel ever with three straight 20/10 games in the NCAA Tournament as he had 25 points and 12 boards in the regional final against Notre Dame. The Tar Heels shot 64 percent from the floor in the first half and 61.5 percent for the game, their highest ever in 26 regional finals.

Carolina beat Syracuse in the national semifinal in Houston in front of 75,505, largest crowd ever to see a UNC game. UNC led by 17 with 12 minutes to play before the Orange closed to within seven. Paige hit three 3FGs in the final 10 minutes and UNC pulled away to win by 17.

The Tar Heels set a national championship game record by making 11 of 17 three-pointers (.647), but a Kris Jenkins' three-pointer as time expired gave Villanova a 77-74 win and the title.

Paige led both teams with 21 points and six assists and Joel Berry II was 4 for 4 in three-pointers and had 20 points. UNC led 39-34 at the half, but fell behind 67-57 wth 5:29 to play. Paige scored eight points in the final 1:33, including an off-balance, double-clutch three with 4.7 seconds to play that tied the game at 74.

The Wildcats shot 58.3 percent from the floor, highest against UNC all season, and made 8 of 14 from behind the arc.



First-team All-America BRICE JOHNSON was the MVP of the 2016 East Regional and led UNC past Syracuse in the national semifinal in Houston.



2021 1st Rd. vs. Wisconsin 2019 1st Rd. vs. Iona 2019 2nd Rd. vs. Washington 2019 Sweet 16 vs. Auburn

2019

Wisconsin vs North Carolina 03/19/21 7:10 pm at West Lafayette, IN

2021

Deadball

Wisconsin 85 • 18-12,10-10 Big	

		. 1	Total	3-Ptr		Rel	bour	ıds .							
##	Player	FC	S-FGA	FG-FGA	FT-FTA	Off	Def	Tot	PF	TP	Α	TO	Blk	StI	Min
02	Aleem Ford	- 4	1-10	1-5	0-0	2	3	5	3	9	2	1	0	1	23
05	Tyler Wahl		0-1	0-0	1-2	0	0	0	0	1	0	0	0	1	17
35	Nate Reuvers	-	2-8	1-3	2-2	2	3	5	2	7	1	1	4	0	26
00			3-15	3-8	2-2	0	5	5	0	21	3	2	0	0	36
34	Brad Davison	1	0-15	5-7	4-4	0	6	6	1	29	1	1	0	0	37
01	Jonathan Davis		3-4	0-1	0-0	0	6	6	2	6	3	1	1	1	23
04	Carter Higginbottom		0-0	0-0	0-0	0	0	0	0	0	0	0	0	1	1
11	Micah Potter		3-6	2-2	1-2	1	3	4	3	9	3	0	3	0	24
12	Trevor Anderson		0-0	0-0	0-0	0	1	1	0	0	1	0	0	1	5
13	Justin Taphorn		0-0	0-0	0-0	0	0	0	0	0	0	0	0	0	1
14	Carter Gilmore		0-0	0-0	0-0	0	0	0	0	0	0	0	0	0	1
20	Ben Carlson		0-0	0-0	0-0	0	0	0	0	0	0	0	0	0	1
22	Steven Crowl		0-1	0-0	0-0	2	0	2	0	0	1	0	0	0	3
24	Jordan Davis		1-1	1-1	0-0	0	0	0	0	3	0	0	0	0	1
32	Joe Hedstrom		0-0	0-0	0-0	0	0	0	0	0	0	0	0	0	1
	Team					2	1	3				1			
	Totals	3	1-61	13-27	10-12	9	28	37	11	85	15	7	8	5	200

FG % 1st Half: 14-31 45.2% 2nd half: 17-30 56.7% Game: 31-61 50.8% 3FG % 1st Half: 6-14 42.9% 2nd half: 7-13 53.8% Game: 13-27 48.1% Game: 15-27 48.1% Game: 10-12 83.3%

North Carolina 62 • 18-11,10-6 ACC

	Total	3-Ptr		. Rel	oun	us .							
Player	FG-FGA	FG-FGA	FT-FTA	Off	Def	Tot	PF	TP	Α	TO	Blk	Stl	Min
Armando Bacot	6-9	0-0	3-3	2	2	4	1	15	1	1	0	2	24
Garrison Brooks	4-12	0-0			5	10	0	10	1	2	2	0	22
		0-1			3	3	3	2	0	1	0	0	22
	4-13			0	1	1	2	10	3	0	0	0	28
	2-4			0	1	1	2	8	1	0	0	0	26
Anthony Harris					0	0	1		0	0		0	12
				0	2	2	1	0	0	1	0	0	7
				1	3	4	2	5	2	0	1	0	22
				1	2	3	2	4	1	3	1	0	19
				0	1	1	0	2	1	1	0	0	13
				1		1	0		0	0	1	0	1
							0			1		0	1
						0	0		0			0	1
						0	0	0	0			0	1
	0-0	0-0	0-0	0	0	0	0	0	0	0	0	0	1
				2	2	4							
Totals	25-65	5-13	7-10	12	22	34	14	62	10	10	5	2	200
	Armando Bacot Garrison Brooks Leaky Black	Player FG-FGA	Player FG-FGA F	Player	Player FG-FGA FG-FGA FT-FTA Off Armando Bacot G-9 0-0 3-3 2 2 3 2 4 12 0 0 2 4 2 2 2 2 2 3 2 2 3 2 3 2 3 2 3 2 3 3	Player FG-FGA FG-FGA FT-FTA Off Def	Player FG-FGA FG-FGA FT-FTA Off Def Tot	Player	Player	Player	Player	Player	Player

FG % 1st Half: 9-29 31.0% 2nd half: 16-36 44.4% Game: 25-65 38.5% 3FG % 1st Half: 3-8 37.5% 2nd half: 2-5 40.0% Game: 5-13 38.5% FT% 1st Half: 3-5 60.0% 2nd half: 4-5 80.0% Game: 7-10 70.0% Deadhall Rebounds 2

Officials: Mike Reed, Jeff Clark, Terry Oglesby Technical fouls: Wisconsin-None. North Carolina-None. Attendance: First Round 2020-21 Men's Basketball. Round: 2. North Carolina vs Wisconsin. Played at Mac

Score by periods	1st	2nd	Total
Wisconsin	40	45	85
North Carolina	1 24	38	62

Auburn vs North Carolina 03/29/19 6:29 pm at

Au	burn 97 ● 29-9														
			Total	3-Ptr		Rel	boun	ds							
##	Player		FG-FGA	FG-FGA	FT-FTA	Off	Def	Tot	PF	TP	Α	TO	Blk	Stl	Min
05	Chuma Okeke	f	8-11	3-5	1-3	4	7	11	0	20	2	2	1	2	25
24	Anfernee McLemore	f	1-3	1-3	0-0	0	4	4	2	3	0	0	1	0	19
01	Jared Harper	g	3-8	1-5	2-2	0	1	1	4	9	11	2	0	0	25
02	Bryce Brown	g	3-7	2-6	4-5	0	4	4	0	12	2	1	0	2	32
04	Malik Dunbar	g	5-10	3-7	0-0	2	2	4	1	13	1	1	0	0	23
00	Horace Spencer		2-3	0-0	0-2	0	2	2	3	4	0	0	3	1	14
03	Danjel Purifoy		4-6	4-6	0-0	1	1	2	1	12	1	0	0	0	12
10	Samir Doughty		4-6	2-3	0-0	0	1	1	1	10	2	2	0	1	20
12	J'Von McCormick		5-11	0-1	0-1	1	1	2	2	10	2	1	0	2	21
20	Myles Parker		1-1	1-1	0-0	0	0	0	0	3	0	0	0	0	1
22	Will Macoy		0-0	0-0	0-0	0	0	0	0	0	0	0	0	0	1
41	Cole Blackstock		0-0	0-0	0-0	0	0	0	2	0	0	0	0	0	1
50	Austin Wiley		0-0	0-0	1-4	2	3	5	1	1	0	0	1	0	6
	Team					0	0	0				2			
	Totals		36-66	17-37	8-17	10	26	36	17	97	21	11	6	8	200

FG % 1st Half: 18-38 47.4% 2nd half: 18-28 64.3% Game: 36-66 54.5% 3FG % 1st Half: 5-19 26.3% 2nd half: 12-18 66.7% Game: 17-37 45.9% FT % 1st Half: 0-3 0.0% 2nd half: 8-14 57.1% Game: 8-17 47.1% Deadball Rebounds 3,1

North Carolina 80 • 29-7

		Total	3-Ptr		Rel	ooun	ıds							
##	Player	FG-FGA	FG-FGA	FT-FTA	Off	Def	Tot	PF	TP	Α	TO	Blk	Stl	Min
15	Garrison Brooks	2-2	0-0	2-2	2	2	4	3	6	1	0	1	0	28
32	Luke Maye	6-14	1-4	0-1	3	4	7	2	13	3	3	0	1	28
02	Coby White	4-15	0-7	7-8	1	2	3	2	15	4	2	0	2	31
13	Cameron Johnson	4-11	2-7	5-5	0	5	5	2	15	0	1	1	3	29
24	Kenny Williams	4-6	2-3	0-0	2	3	5	1	10	3	4	0	1	34
00	Seventh Woods	1-1	0-0	0-0	0	2	2	1	2	1	2	0	0	8
01	Leaky Black	0-1	0-1	0-0	0	3	3	2	0	1	0	0	0	8
03	Andrew Platek	0-0	0-0	1-2	1	0	1	1	1	0	0	0	0	3
04	Brandon Robinson	3-6	2-4	1-2	3	1	4	1	9	3	0	0	0	16
05	Nassir Little	2-7	0-2	0-1	1	2	3	1	4	0	2	0	0	13
21	Sterling Manley	2-2	0-0	1-1	0	0	0	0	5	0	0	0	0	1
30	K.J. Smith	0-0	0-0	0-0	1	0	1	0	0	0	0	0	0	1
	Team				0	2	2							
	Totals	28-65	7-28	17-22	14	26	40	16	80	16	14	2	7	200

FG % 1st Half: 14-32 43.8% 2nd half: 14-33 42.4% Game: 28-65 43.1% 3FG % 1st Half: 5-15 33.3% 2nd half: 2-13 15.4% Game: 7-28 25.0% FT % 1st Half: 6-10 60.0% 2nd half: 11-12 91.7% Game: 17-22 77.3%

Officials: Gerry Pollard,Mike Reed,Michael Stephens Technical fouls: Auburn-None. North Carolina-None. Attendance: 17385 2018-19 Men's Basketball. Round: 0. Auburn vs North Carolina. Played at .

Score by periods	1st	2nd	Total
Auburn	41	56	97
North Carolina	39	41	80

Washington vs North Carolina 03/24/19 2:40 pm at

Washington 59 ● 27-9

04 Matisse Thybulle f 1-8 0-5 0-0 0 2 2 1 2 4 2 2 4 3 3 0 0 0 17 18 18 1-5 1-0 0 0 2 2 1 2 4 2 2 4 3 0 0 0 17 17 17 18 18 18 1 0 0 17 18 19 12 2 1 2 2 1 2 2 1 2 2 1 2 2 1 2 2 1 2 2 1 2 2 1 2 2 1 2 2 2 2 0 0 0 0 1 2 1 2 2 2 2 0 0 0 0 0 0 0 0 0 0 0 0			Total	3-Ptr		Reb	oun	ds							
13 Hameir Wright f 1-5 1-4 0-0 0 3 3 2 3 0 0 0 1 7 15 Noah Dickerson f 4-7 0-0 2-5 1 5 6 2 3 0 0 0 1 2 2 1 27 90 Jaylen Nowell g 6-11 0-2 0-0 0 0 0 1 2 1 2 1 3 0 1 3 0 1 3 0 1 2 1 2 1 2 2 1 2 0 0 0 0 1 1 3 0 1 2 1 1 3 4 0 1 2 1 1 0 0 1 1 0 0 1 1 3 0 0 0 0 0 0 0 0	##	Player	FG-FGA	FG-FGA	FT-FTA	Off	Def	Tot	PF	TP	Α	TO	Blk	Stl	Min
15 Noah Dickerson f 4-7 0-0 2-5 1 5 6 2 10 1 2 2 1 27 01 David Crisp g 2-9 2-6 2-3 0 0 0 3 8 1 3 0 1 29 9 Jaylen Nowell g 6-11 0-2 0-0 1 3 4 0 12 1 2 0 1 2 0 1 3 4 0 12 1 2 0 1 3 4 0 12 1 2 0 1 0 <td>04</td> <td>Matisse Thybulle f</td> <td>1-8</td> <td>0-5</td> <td>0-0</td> <td>0</td> <td>2</td> <td></td> <td>1</td> <td>2</td> <td>4</td> <td>2</td> <td>2</td> <td>4</td> <td>36</td>	04	Matisse Thybulle f	1-8	0-5	0-0	0	2		1	2	4	2	2	4	36
01 David Crisp g 2-9 2-6 2-3 0 0 0 3 8 1 3 0 1 29 05 Jaylen Nowell g 6-11 0-2 0-0 0 0 0 1 2 1 2 0 1 0 0 1 2 1 2 0 0 0 0 1 6 0 1 3 0 0 0 0 1 1 0 0 1 1 0 0 1 1 0 0 1 1 0 0 1 1 0	13	Hameir Wright f	1-5	1-4	0-0	0	3	3	2	3	0	0	0	0	17
05 Jaylen Nowell 9 6-11 0-2 0-0 1 3 4 0 12 1 2 0 1 34 0 12 1 2 0 1 3 4 0 12 1 2 0 1 3 4 0 12 1 2 0 1 0 0 1 0 0 1 0 0 1 0 0 1 0 0 1 0 </td <td>15</td> <td>Noah Dickerson f</td> <td>4-7</td> <td>0-0</td> <td>2-5</td> <td>1</td> <td>5</td> <td>6</td> <td>2</td> <td>10</td> <td>1</td> <td>2</td> <td>2</td> <td>1</td> <td>27</td>	15	Noah Dickerson f	4-7	0-0	2-5	1	5	6	2	10	1	2	2	1	27
00 Jamal Bey 2-2 2-2 0-0 0 0 0 0 0 1 0	01	David Crisp q	2-9	2-6	2-3	0	0	0	3	8	1	3	0	1	29
10 Elijah Hardy 1-2 1-2 0-0 0 0 0 3 0	05	Jaylen Nowell q	6-11	0-2	0-0	1	3	4	0	12	1	2	0	1	34
11 Nahziah Carter 4-11 2-4 0-0 2 0 2 0 10 1 0 0 0 0 0 1 1 1 2 Jason Crandall 12 Jason Crandall 0-0 0-0 0-0 0-0 0 0 0 0 0 0 0 0 0 0 0 0	00	Jamal Bey	2-2	2-2	0-0	0	0	0	1	6	0	1	0	0	12
12 Jason Crandall 0-0 0-0 0-0 <	10	Elijah Hardy	1-2	1-2	0-0	0	0	0	0	3	0	0	0	0	1
20 Quin Barnard 0-0 0-0 0-0 0 0 0 0 0 0 0 0 0 0 0 0 0 0 1 22 Dominic Green 1-4 1-4 0-0 0 0 0 1 0 0 0 0 1 0 0 0 1 0 18 30 Travis Rice 0-0 0-0 0-0 0 0 0 0 0 0 0 0 0 0 0 0 0 0 0 0 0 0 0 0 0 0 0 0 0 0 0 0 0 33 Sam Timmins 1-1 0-0 0-2 1 1 1 2 0 2 2 0 0 0 0 0 7 0 0 0 0 0 0 7 0 0 0 0 0 0 0 0 0 0 0 0 0 0 0 0 0 0 0 0 0 0 0 0 0 0 0 0 0 0 0 0 0 0 0 0 0 0 0 0 0 0 0 0 0 0 0 0	11	Nahziah Carter	4-11	2-4	0-0	2	0	2	0	10	1	0	0	0	16
22 Dominic Green 1-4 1-4 0-0 0 0 0 1 3 0 0 1 0 18 30 Travis Rice 0-0 0-0 0-0 <	12	Jason Crandall	0-0	0-0	0-0	0	0	0	0		0	0	0	0	1
30 Travis Rice 0-0 0-0 0-0 0-0 0 0 0 0 0 0 0 0 0 0 1 33 Sam Timmins 1-1 0-0 0-2 1 1 1 2 0 2 0 0 0 0 7 Team	20	Quin Barnard	0-0	0-0	0-0	0	0	0	0	0	0	0	0	0	1
33 Sam Timmins 1-1 0-0 0-2 1 1 2 0 2 0 0 0 0 7 Team 3 2 5 2	22	Dominic Green	1-4	1-4	0-0	0	0	0	1		0	0	1	0	18
Team 3 2 5 2	30	Travis Rice	0-0	0-0	0-0	0	0	0	0	0	0	0	0	0	1
	33	Sam Timmins	1-1	0-0	0-2	1	1	2	0	2	0	0	0	0	7
Totals 23-60 9-29 4-10 8 16 24 10 59 8 12 5 7 200		Team				3	2	5				2			
		Totals	23-60	9-29	4-10	8	16	24	10	59	8	12	5	7	200

FG % 1st Half: 14-29 48.3% 2nd half: 9-31 29.0% Game: 23-60 38.3% 3FG % 1st Half: 3-13 23.1% 2nd half: 6-16 37.5% Game: 9-29 31.0% FT % 1st Half: 2-6 33.3% 2nd half: 2-4 50.0% Game: 4-10 40.0%

Total 3-Ptr

7 200

North Carolina 81 • 29-6

## Player FG-FGA FG-FGA FT-TA Off Def Tot PF TP A TO Blk St																
122 Luke Maye f 8-19 1-2 3-3 4 10 14 2 2 0	##	Player		FG-FGA	FG-FGA	FT-FTA	Off	Def	Tot	PF	TP	Α	TO	Blk	Stl	Min
02 Coby White 9 6-11 4-7 1-2 0 6 6 6 2 17 2 2 0 0 1 3 Garan Dahnson 9 5-10 3-8 0-0 1 2 3 4 13 7 0 0 0 0 2 4 Kenny Williams 9 1-3 0-2 0-0 1 2 3 4 0 2 3 4 0 3 3 0 5 Seventh Woods 0-0 0-0 0-0 0 0 0 2 0 0 1 1 0 0 0 1 Leaky Black 0-0 0-0 0-0 0 0 2 2 0 0 1 1 0 0 0 3 Andrew Platek 1-1 0-0 0-0 0 0 2 2 0 0 0 1 1 0 0 0 3 Andrew Platek 1-1 0-0 0-0 0 2 2 1 2 2 0 0 0 0 0 0 3 Fandon Robinson 1-2 0-1 0-0 0 2 2 1 2 2 0 0 0 3 1 0 0 5 Nassir Little 8-11 1-1 3-3 3 4 7 0 20 0 3 1 0 0 5 Nassir Little 8-11 1-1 3-3 3 3 4 7 0 20 0 3 1 0 0 5 Nassir Little 8-11 1-1 3-3 3 3 4 7 0 20 0 0 0 0 0 5 Nassir Little 8-11 1-1 0-0 0-0 0 0 0 0 0 0 0 0 0 0 0 0	15	Garrison Brooks	f	2-4	0-0	1-2	3	2	5	0	5	3	1	0	1	21
13 Cameron Johnson 9 5-10 3-8 0-0 1 2 3 4 13 7 0 0 0 0 0 0 0 0 0 0 0 0 0 0 0 0 0 0	32	Luke Maye	f	8-19	1-2	3-3	4	10	14	2	20	0	3	0	0	33
24 Kenny Williams 9 1-3 0-2 0-0 1 3 4 0 2 3 4 0 3 00 Seventh Woods 0-0 0-0 0-0 0-0 0 0 0 2 0 0 1 0 0 01 Leaky Black 0-0 0-0 0-0 0 0 0 2 2 0 0 1 1 0 0 04 Brandon Robinson 1-2 0-1 0-0 0 0 2 2 1 2 0	02	Coby White	g	6-11	4-7	1-2	0	6	6	2	17	2	2	0	1	35
00 Seventh Woods 0-0 <t< td=""><td>13</td><td>Cameron Johnson</td><td>g</td><td>5-10</td><td>3-8</td><td>0-0</td><td>1</td><td>2</td><td>3</td><td>4</td><td>13</td><td>7</td><td>0</td><td>0</td><td>0</td><td>34</td></t<>	13	Cameron Johnson	g	5-10	3-8	0-0	1	2	3	4	13	7	0	0	0	34
01 Leaky Black 0-0 0-0 0-0 0 2 2 0 0 1 1 0 0 03 Andrew Platek 1-1 0-0 0-0 0 0 0 0 2 2 0	24	Kenny Williams	g	1-3	0-2	0-0	1	3	4	0	2	3	4	0	3	27
03 Andrew Platek 1-1 0-0 0-0 0 0 0 2 2 0	00	Seventh Woods		0-0	0-0	0-0	0	0	0	2	0	0	1	0	0	4
04 Brandon Robinson 1-2 0-1 0-0 0 2 2 1 2 2 0 0 0 0 5 Nassir Little 8-11 1-1 3-3 3 4 7 0 20 0 3 1 0 0 5 Nassir Little 9-1 0-0 0-0 0-0 0 0 0 2 2 0 0 0 0 0 0 0 2 1 5 Sterling Manley 0-0 0-0 0-0 0 0 0 0 0 2 0 0 0 0 0 0 0 0	01	Leaky Black		0-0	0-0	0-0	0	2	2	0		1	1	0	0	3
05 Nassir Little 8-11 1 -1 3-3 3 4 7 0 20 0 3 1 0 21 Sterling Manley 0-0 0-0 0-0 0	03	Andrew Platek		1-1	0-0	0-0	0	0	0	0	2	0	0	0	0	1
21 Sterling Manley 0-0 0-0 0-0 0 0 0 0 2 0 0 0 0 0 0 22 Walker Miller 0-1 0-0 0-0 0 0 0 0 0 0 0 0 0 0 0 0 0 0 25 Caleb Ellis 0-0 0-0 0-0 0 0 0 0 0 0 0 0 0 0 0 0 0 0	04	Brandon Robinson		1-2	0-1	0-0	0	2	2	1	2	2	0	0	0	15
22 Walker Miller 0-1 0-0 0-0 0 <t< td=""><td>05</td><td>Nassir Little</td><td></td><td>8-11</td><td>1-1</td><td>3-3</td><td>3</td><td>4</td><td>7</td><td>0</td><td>20</td><td>0</td><td>3</td><td>1</td><td>0</td><td>21</td></t<>	05	Nassir Little		8-11	1-1	3-3	3	4	7	0	20	0	3	1	0	21
25 Caleb Ellis 0-0 0-0 0-0 0 0 0 0 0 0 0 0 0 0 0 0 0	21	Sterling Manley		0-0	0-0	0-0	0	0	0	2	0	0	0	0	0	2
30 K.J. Smith 0-0 0-0 0-0 0 0 0 0 0 0 0 0 0 0 0 0 0	22	Walker Miller		0-1	0-0	0-0	0	0	0	0	0	0	0	0	0	1
42 Brandon Huffman 0-1 0-0 0-0 1 0 1 0 0 0 0 0 0 0 Team	25	Caleb Ellis		0-0	0-0	0-0	0	0	0	0	0	0	0	0	0	1
Team 2 2 4	30	K.J. Smith		0-0	0-0	0-0	0	0	0	0	0	0	0	0	0	1
	42	Brandon Huffman		0-1	0-0	0-0	1	0	1	0	0	0	0	0	0	1
Totals 32-63 9-21 8-10 15 33 48 13 81 18 15 1 5		Team					2	2	4							
		Totals		32-63	9-21	8-10	15	33	48	13	81	18	15	1	5	200

Rebounds

FG % 1st Half: 16-31 51.6% 2nd half: 16-32 50.0% Game: 32-63 50.8% 3FG % 1st Half: 5-13 38.5% 2nd half: 4-8 50.0% Game: 9-21 42.9% FT% 1st Half: 4-4 100.0 2nd half: 4-6 66.7% Game: 8-10 80.0%

Officials: Michael Irving,Ron Groover,John Higgins Technical fouls: Washington-None. North Carolina-None. Attendance: 19610 2018-19 Men's Basketball. Round: 0. North Carolina vs Washington. Played at .

Score by periods	1st	2nd	Total
Washington	33	26	59
North Carolina	41	40	81

Iona vs North Carolina 03/22/19 9:20 pm at

Tona 73 • 17-16

TOI	1a /3 ● 1/-16													ш	9L
			Total	3-Ptr		Reb	ooun	ıds į						-	
##	Player		FG-FGA	FG-FGA	FT-FTA	Off	Def	Tot	PF	TP	Α	TO	Blk	Stl	Min
12	Tajuan Agee	f	3-7	1-3	2-2	0	5	5	5	9	0	2	0	1	17
00	Rickey McGill	g	8-12	7-9	3-3	0	2	2	3	26	1	3	1	4	38
02	E.J. Crawford	g	3-10	1-7	3-4	0	4	4	1	10	2	4	0	0	37
03	Asante Gist	g	4-12	3-10	6-6	0	3	3	2	17	5	3	0	0	40
05	Ben Perez	g	0-3	0-3	0-0	0	3	3	2	0	2	0	0	1	31
10	Andrija Ristanovic		4-11	3-9	0-0	1	5	6	1	11	1	0	0	0	27
13	Jahnathan Maxwell		0-0	0-0	0-0	0	0	0	0	0	0	0	0	0	8
24	Malik Rhem		0-0	0-0	0-0	0	0	0	0	0	0	0	0	0	1
32	Payton Hudson		0-0	0-0	0-0	0	0	0	0	0	0	0	0	0	1
	Team					1	2	3							
	Totals		22-55	15-41	14-15	2	24	26	14	73	11	12	1	6	200

North Carolina 88 • 28-6

		Total	3-Ptr		Reb	ooun	ıds .							
##	Player	FG-FGA	FG-FGA	FT-FTA	Off	Def	Tot	PF	TP	Α	TO	Blk	Stl	Min
15	Garrison Brooks	4-8	0-0	2-2	3	5	8	4	10	0	0	0	1	27
32	Luke Maye f	6-16	0-3	4-4	4	5	9	4	16	2	2	0	0	29
02	Coby White	4-14	2-8	0-2	0	6	6	2	10	4	1	0	2	31
13	Cameron Johnson	7-13	4-8	3-3	1	6	7	0	21	4	1	0	0	32
24	Kenny Williams	3-8	1-3	1-2	4	4	8	2	8	3	1	0	0	34
00	Seventh Woods	0-1	0-0	0-0	0	0	0	0	0	2	2	0	0	8
01	Leaky Black	0-0	0-0	0-0	1	2	3	1	0	0	1	0	0	6
03	Andrew Platek	0-0	0-0	0-0	0	0	0	0	0	1	0	0	0	2
04	Brandon Robinson	0-0	0-0	0-0	0	1	1	0	0	0	1	0	0	11
05	Nassir Little	9-13	0-0	1-1	3	1	4	2	19	0	2	0	0	17
11	Shea Rush	0-0	0-0	0-1	0	0	0	0	0	0	0	0	0	0+
21	Sterling Manley	1-1	0-0	0-0	0	0	0	0	2	0	0	0	0	2
22	Walker Miller	0-0	0-0	0-0	0	0	0	0	0	0	0	0	0	0+
30	K.J. Smith	0-0	0-0	0-0	0	0	0	1	0	0	0	0	0	1
42	Brandon Huffman	1-1	0-0	0-0	1	1	2	0	2	0	0	0	0	0+
	Team				3	1	4				1			
	Totals	35-75	7-22	11-15	20	32	52	16	88	16	12	0	3	200

FG % 1st Half: 13-40 32.5% 2nd half: 22-35 62.9% Game: 35-75 46.7% 3FG % 1st Half: 3-13 23.1% 2nd half: 4-9 44.4% Game: 7-22 31.8% FT % 1st Half: 4-5 80.0% 2nd half: 7-10 7.0% Game: 11-15 73.3%

Officials: Jose Carrion, Todd Austin, Don Daily Technical fouls: Iona-None, North Carolina-None,

Attendance: 19426 2018-19 Men's Basketball. Round: 0. Iona vs North Carolina. Played at .

Score by periods 1st 2nd Total 38 35 **73** 33 55 **88**



2018 2nd Round vs. Texas A&M 2018 1st Round vs. Lipscomb

2017 National Championship vs. Gonzaga 2017 National Semifinal vs. Oregon

Texas A&M vs North Carolina 03/18/18 5:20 p.m. at Charlotte, N.C. (Spectrum Center)

Texas A&M 86 • 22-12

		Total	3-Ptr		Rel	boun	ds							
##	Player	FG-FGA	FG-FGA	FT-FTA	Off	Def	Tot	PF	TP	Α	то	Blk	Stl	Min
01	Hogg,DJ f	5-11	3-7	1-2	2	6	8	3	14	4	2	1	2	29
44	Williams,Robert f	3-3	0-0	2-2	1	12	13	3	8	1	2	2	0	20
34	Davis,Tyler c	7-9	0-0	4-7	3	6	9	2	18	1	3	3	1	32
02	Starks,TJ g	7-15	2-6	5-8	0	3	3	1	21	5	5	0	0	32
03	Gilder,Admon g	5-11	2-3	0-0	0	4	4	2	12	2	1	0	1	33
00	Chandler, Jay Jay	1-2	1-1	0-0	0	3	3	1	3	2	0	0	0	15
05	Flagg,Savion	1-2	1-2	0-0	0	2	2	0	3	0	0	0	1	11
10	Trocha-Morelos, Tonny	2-6	1-4	2-2	1	2	3	1	7	2	1	1	0	25
11	French,Mark	0-0	0-0	0-0	0	0	0	0	0	0	0	0	0	1
12	Collins,Chris	0-1	0-1	0-0	0	1	1	0	0	0	0	0	0	1
15	Jasey,Isiah	0-0	0-0	0-0	0	1	1	0	0	0	0	1	0	1
	Team				0	3	3							
	Totals	31-60	10-24	14-21	7	43	50	13	86	17	14	8	5	200

FG % 1st Half: 17-34 50.0% 2nd half: 14-26 53.8% Game: 31-60 51.7% 3FG % 1st Half: 5-11 45.5% 2nd half: 5-13 38.5% Game: 10-24 41.7% FT % 1st Half: 3-5 60.0% 2nd half: 11-16 68.8% Game: 14-21 6.7% Game: 14-21 6

2018

North Carolina 65 • 26-11 Total 3-Ptr

		Total	3-Ptr		Rei	oour	ias .							
##	Player	FG-FGA	FG-FGA	FT-FTA	Off	Def	Tot	PF	TP	Α	TO	Blk	Stl	Min
24	Williams, Kenny f	2-8	1-5	0-0	2	2	4	2	5	0	0	0	0	31
32	Maye,Luke f	6-16	1-4	0-0	4	7	11	3	13	2	1	0	1	29
01	Pinson,Theo g	2-7	0-2	0-0	1	6	7	2	4	11	2	0	1	35
02	Berry II, Joel g	7-17	2-10	5-5	0	5	5	3	21	2	3	0	2	35
13	Johnson, Cameron g	3-11	1-7	0-0	0	3	3	1	7	2	0	0	3	26
00	Woods,Seventh	1-3	0-1	0-0	0	0	0	4	2	0	0	0	0	6
03	Platek,Andrew	1-1	1-1	0-0	0	0	0	1	3	0	0	0	0	3
04	Robinson, Brandon	0-2	0-1	0-0	0	1	1	1	0	0	0	0	0	6
11	Rush,Shea	0-2	0-0	0-0	0	0	0	0	0	0	0	0	0	1
14	Ma,Kane	0-0	0-0	0-0	0	0	0	0	0	0	0	0	0	1
15	Brooks, Garrison	1-6	0-0	1-1	1	1	2	2	3	0	0	0	0	14
21	Manley,Sterling	2-4	0-0	1-1	0	1	1	1	5	0	0	0	0	10
22	Miller,Walker	0-0	0-0	0-0	0	0	0	0	0	0	0	0	0	1
25	Rohlman, Aaron	0-0	0-0	0-0	0	1	1	0	0	0	0	0	0	1
42	Huffman, Brandon	1-1	0-0	0-0	1	0	1	0	2	0	0	0	0	1
	Team				0	0	0							
	Totals	26-78	6-31	7-7	9	27	36	20	65	17	6	0	7	200

FG % 1st Half: 12-36 33.3% 2nd half: 14-42 33.3% Game: 26-78 33.3% 3F6 % 1st Half: 1-13 7.7% 2nd half: 5-18 27.8% Game: 6-31 19.4% FT% 1st Half: 3-3 10.00 2nd half: 4-4 10.00 Game: 7-7 100.0

Deadball Rebounds 0

2017

Officials: Pat Driscoll, Michael Irving, Eric Curry Technical fouls: Texas A&M-None. North Carolina-None.

Score by periods	1st	2nd	Total
Texas A&M	42	44	86
North Carolina	28	37	65

Last FG - TAMU 2nd-02:03, NC 2nd-00:04. Largest lead - TAMU by 24 2nd-13:17, NC by 7 1st-11:37. TAMU led for 31:01. NC led for 08:35. Game was tied for 00:24.

	In	Off	2nd	Fast	
Points	Paint	T/O	Chance	Break	Bench
TAMU	38	7	9	13	13
NC	34	7	6	8	15

Score tied - 0 times. Lead changed - 6 times.

Lipscomb vs North Carolina 03/16/18 2:57 p.m. at Charlotte,N.C. (Spectrum Center)

Lipscomb 66 ● 23-10

	3001110 00 4 23 10															0
			Total	3-Ptr		Ret	ooun	ds								1
##	Player		FG-FGA	FG-FGA	FT-FTA	Off	Def	Tot	PF	TP	Α	ТО	Blk	Stl	Min	
00	Marberry,Rob	f	5-12	0-1	3-4	4	3	7	4	13	1	3	1	2	26	
22	Pepper,Éli	f	2-6	1-3	0-0	0	7	7	4	5	2	2	1	1	28	
03	Buckland, Michael	g	2-7	1-5	2-2	0	2	2	0	7	4	2	0	1	35	
21	Cooper,Kenny	g	5-10	3-4	1-2	0	2	2	4	14	2	3	0	1	29	
24	Mathews, Garrison	g	3-14	1-7	1-1	1	2	3	2	8	4	1	0	3	29	
01	Jones, Greg		0-0	0-0	0-0	0	0	0	0	0	0	0	0	0	5	
12	Rose, Matt		2-8	0-5	0-0	0	1	1	2	4	0	0	0	0	16	
13	Flener, Zach		0-0	0-0	0-0	0	0	0	0	0	1	0	0	0	1	
15	Fleming, Andrew		2-2	1-1	4-4	0	2	2	0	9	0	0	0	0	4	
20	Merritt, John Matt		0-0	0-0	0-0	0	0	0	0	0	0	0	0	0	1	
23	Korn, Aaron		1-3	0-2	2-2	0	3	3	0	4	0	2	0	0	19	
55	Brammeier, George		1-2	0-0	0-0	1	0	1	2	2	0	0	0	1	7	
	Team					0	1	1								
	Totals		23-64	7-28	13-15	6	23	29	18	66	14	13	2	9	200	

FG % 1st Half: 14-39 35.9% 2nd half: 9-25 36.0% Game: 23-64 35.9% 3FG % 1st Half: 4-17 23.5% 2nd half: 3-11 27.3% Game: 7-28 25.0% FT % 1st Half: 2-3 66.7% 2nd half: 11-12 91.7% Game: 13-15 86.7%

Total 3-Ptr

North Carolina 84 • 26-10

						, o a .									
##	Player	FG-FGA	FG-FGA	FT-FTA	Off	Def	Tot	PF	TP	Α	TO	Blk	Stl	Min	
01	Pinson,Theo f	6-8	0-1	3-4	3	7	10	3	15	7	3	1	1	35	
32	Maye,Luke f	2-9	1-3	5-7	3	6	9	4	10	2	2	0	0	23	
02	Berry II, Joel g	6-15	2-9	0-0	0	2	2	1	14	3	3	0	3	37	
13	Johnson, Cameron g	5-8	2-3	0-1	3	4	7	1	12	2	5	0	0	30	
24	Williams, Kenny g	6-8	4-5	2-2	0	3	3	2	18	1	2	0	1	28	
00	Woods,Seventh	0-0	0-0	0-0	0	1	1	1	0	0	1	0	0	2	
03	Platek,Andrew	0-0	0-0	0-0	0	2	2	0	0	1	1	0	0	7	
04	Robinson, Brandon	0-1	0-1	0-0	0	0	0	2	0	0	0	0	1	7	
11	Rush,Shea	1-1	0-0	0-0	0	0	0	0	2	0	0	0	1	1	
14	Ma,Kane	0-1	0-0	0-0	0	0	0	0	0	0	0	0	0	1	
15	Brooks,Garrison	2-3	0-0	3-4	0	1	1	2	7	3	1	0	1	16	
21	Manley,Sterling	3-4	0-0	0-0	0	10	10	0	6	0	0	1	0	10	
22	Miller,Walker	0-1	0-0	0-0	0	0	0	0	0	0	0	0	0	1	
25	Rohlman, Aaron	0-0	0-0	0-0	0	0	0	1	0	0	0	0	0	1	
42	Huffman,Brandon	0-1	0-0	0-0	1	0	1	0	0	0	0	0	0	1	
	Team				0	1	1								
	Totals	31-60	9-22	13-18	10	37	47	17	84	19	18	2	8	200	

FG % 1st Half: 17-31 54.8% 2nd half: 14-29 48.3% Game: 31-60 51.7% 3FG % 1st Half: 5-11 45.5% 2nd half: 4-11 36.4% Game: 9-22 40.9% FT % 1st Half: 4-9 44.4% 2nd half: 9-9 100.0 Game: 13-18 72.2%

Rebounds

Officials: Lamont Simpson, Tony Henderson, Bill McCarthy Technical fouls: Lipscomb-None. North Carolina-None. Attendance: 18489

Score by periods	1st	2nd	Total
Lipscomb	34	32	66
North Carolina	43	41	84

OREGON vs NORTH CAROLINA

Last FG - LIP 2nd-00:33, NC 2nd-00:43. Largest lead - LIP by 6 1st-13:02, NC by 23 2nd-00:43. LIP led for 08:38. NC led for 29:08. Game was tied for 02:14.

4/1/17 6:05PM at Univ of Phoenix Stadium, Glendale, AZ

Score tied - 3 times. Lead changed - 8 times.

GONZAGA vs NORTH CAROLINA 4/3/17 6:20PM at Univ of Phoenix Stadium, Glendale, AZ

GONZAGA 65 • 37-2

			Total	3-Ptr		Rei	oour	ıds							
##	Player		FG-FGA	FG-FGA	FT-FTA	Off	Def	Tot	PF	TP	Α	TO	Blk	Stl	Min
03	WILLIAMS, Johnathan	f	4-7	1-3	0-0	0	5	5	4	9	0	0	0	0	23
24	KARNOWSKI, Przemek	С	1-8	0-0	7-9	2	7	9	4	9	0	4	1	0	29
04	MATHEWS, Jordan	g	2-7	2-5	0-1	0	3	3	1	6	1	1	0	1	32
05	WILLIAMS-GOSS, Nigel	g	5-17	1-3	4-8	2	7	9	3	15	6	2	0	0	39
13	PERKINS, Josh	g	3-8	3-6	4-5	0	2	2	3	13	3	2	0	0	35
00	MELSON, Silas		1-3	1-2	0-0	0	0	0	0	3	0	0	0	0	14
22	JONES, Jeremy		0-0	0-0	0-0	0	0	0	0	0	0	0	0	0	0+
32	COLLINS, Zach		4-6	0-0	1-1	3	4	7	5	9	0	4	3	1	14
33	TILLIE, Killian		0-3	0-0	1-2	2	7	9	2	1	1	1	1	0	14
	Team					3	2	5							
	Totals		20-59	8-19	17-26	12	37	49	22	65	11	14	5	2	200

Dala

OREGON 76 • 33-6

			Total	3-Ptr		Rel	bour	ıds ˌ							
##	Player		FG-FGA	FG-FGA	FT-FTA	Off	Def	Tot	PF	TP	Α	TO	Blk	Stl	Min
01	BELL, Jordan	f	5-7	0-0	3-5	4	12	16	2	13	1	4	4	1	35
24	BROOKS, Dillon	f	2-11	0-3	6-6	1	5	6	5	10	1	5	1	2	33
03	PRITCHARD, Payton	g	2-6	1-5	0-0	2	2	4	4	5	1	1	0	0	23
05	DORSEY, Tyler	g	3-11	3-7	12-12	1	3	4	4	21	0	1	0	0	38
31	ENNIS, Dylan	g	7-19	2-9	2-2	0	6	6	2	18	3	3	1	1	37
02	BENSON, Casey		1-2	1-2	2-3	1	2	3	1	5	1	2	0	1	21
11	SMITH, Keith		2-2	0-0	0-0	1	1	2	1	4	0	0	0	0	3
35	BIGBY-WILLIAMS, K.		0-0	0-0	0-0	1	0	1	1	0	0	0	1	0	10
	Team					1	0	1							
	Totals		22-58	7-26	25-28	12	31	43	20	76	7	16	7	5	200

FG % 1st Half: 11-24 45.8% 2nd half: 11-34 32.4% Game: 22-58 37.9% 3FG % 1st Half: 4-8 50.0% 2nd half: 3-18 16.7% Game: 7-26 26.9% FT% 1st Half: 10-12 83.3% 2nd half: 15-16 93.8% Game: 25-28 89.3%

NORTH CAROLINA 71 • 33-7

		Total	3-Ptr		Rel	oour	ıds							
##	Player	FG-FGA	FG-FGA	FT-FTA	Off	Def	Tot	PF	TP	Α	TO	Blk	Stl	Min
03	MEEKS, Kennedy f	3-5	0-0	1-4	4	6	10	4	7	0	0	2	2	22
04	HICKS, Isaiah f	5-9	0-0	3-5	3	6	9	4	13	1	1	2	1	30
44	JACKSON, Justin f	6-19	0-9	4-5	3	1	4	2	16	3	1	2	1	37
01	PINSON, Theo	2-9	0-4	2-2	1	8	9	2	6	2	1	1	1	30
02	BERRY II, Joel	7-19	4-13	4-8	0	3	3	3	22	6	1	1	2	37
00	BRITT, Nate	1-3	0-1	0-0	1	1	2	2	2	2	0	0	0	13
05	BRADLEY, Tony	2-8	0-0	1-2	2	5	7	2	5	1	0	0	0	18
21	WOODS, Seventh	0-0	0-0	0-0	0	0	0	0	0	0	0	0	0	3
32	MAYE, Luke	0-1	0-0	0-0	1	1	2	3	0	0	0	0	0	10
	Team				0	0	0							
	Totals	26-73	4-27	15-26	15	31	46	22	71	15	4	8	7	200

Officials: Michael Stephens, Verne Harris, Mike Eades Technical fouls: GONZAGA-None. NORTH CAROLINA-None. Attendance: 76168 2017 NCAA National Championship Game

Score by periods	1st	2nd	Total
GONZAGA	35	30	65
NORTH CAROLINA	32	39	71

Last FG - GON 2nd-01:53, UNC 2nd-00:12. Largest lead - GON by 7 1st-10:13, UNC by 6 2nd-00:07. GON led for 19:41. UNC led for 16:54. Game was tied for 03:25.

Score tied - 11 times. Lead changed - 12 times.

NORTH CAROLINA 77 • 32-7

			Total	3-Ptr		Rel	boun	ıds							
##	Player		FG-FGA	FG-FGA	FT-FTA	Off	Def	Tot	PF	TP	Α	TO	Blk	Stl	Min
03	MEEKS, Kennedy	f	11-13	0-0	3-6	8	6	14	4	25	1	0	1	3	30
04	HICKS, Isaiah	f	1-12	0-0	0-0	0	3	3	2	2	1	2	0	1	20
44	JACKSON, Justin	f	6-13	4-9	6-6	1	1	2	1	22	2	4	1	2	38
01	PINSON, Theo	g	2-8	1-2	3-4	4	4	8	3	8	5	1	1	0	28
02	BERRY II, Joel	g	2-14	2-8	5-9	1	2	3	2	11	2	2	0	1	35
00	BRITT, Nate		2-3	1-1	0-0	0	2	2	4	5	3	0	0	0	22
05	BRADLEY, Tony		1-2	0-0	0-0	2	4	6	2	2	0	2	0	0	10
21	WOODS, Seventh		0-0	0-0	0-0	0	1	1	1	0	0	0	0	0	3
30	WHITE, Stilman		0-0	0-0	0-0	0	0	0	0	0	0	0	0	0	1
32	MAYE, Luke		0-3	0-1	2-2	0	3	3	3	2	2	0	0	0	13
	Team					1	0	1							
	Totals		25-68	8-21	19-27	17	26	43	22	77	16	11	3	7	200

FG % 1st Half: 14-35 40.0% 2nd half: 11-33 33.3% Game: 25-68 36.8% 3FG % 1st Half: 3-10 30.0% 2nd half: 5-11 45.5% Game: 8-21 38.1% FT % 1st Half: 8-8 10.00 2nd half: 11-19 57-96 Game: 9-19-27 70.4%

Officials: Tony Padilla, Ted Valentine, Ron Groover Technical fouls: OREGON-None. NORTH CAROLINA-None. Attendance: 77612 2017 NCAA National Semifinal #2

 1st
 2nd
 Total

 36
 40
 76

 39
 38
 77
 Score by periods OREGON NORTH CAROLINA

Last FG - ORE 2nd-00:07, UNC 2nd-05:53. Largest lead - ORE by 8 1st-04:08, UNC by 10 2nd-08:31. ORE led for 09:37. UNC led for 24:40. Game was tied for 05:40.

Score tied - 5 times. Lead changed - 4 times.



2017 Elite 8 vs. Kentucky 2017 Sweet 16 vs. Memphis 2017 2nd Round vs. Arkansas 2017 1st Round vs. Texas Southern

2017

Kentucky vs North Carolina 3/26/17 4:13 PM at Memphis, Tenn.

2017 E-8

Kentucky 73 • 32-6

			Total	3-Ptr		Re	bound	ls							
##	Player		FG-FGA	FG-FGA	FT-FTA	Off	Def	Tot	PF	TP	Α	TO	Blk	Stl	Min
03	Adebayo, Edrice	f	4-10	0-0	5-6	3	4	7	2	13	2	2	1	1	34
35	Willis, Derek	f	3-6	0-3	0-0	0	6	6	4	6	2	- 1	0	0	21
00	Fox, De'Aaron	g	5-14	2-4	1-2	1	3	4	4	13	3	- 1	0	2	28
05	Monk, Malik	g	4-10	3-6	1-2	1	1	2	4	12	0	- 1	- 1	0	30
13	Briscoe, Isaiah	g	3-7	0-0	1-4	1	3	4	1	7	8	3	0	3	34
11	Mulder, Mychal		0-5	0-3	0-0	0	1	- 1	0	0	0	0	0	0	6
15	Humphries, Isaac		5-8	0-0	2-2	2	3	5	1	12	1	0	0	1	21
25	Hawkins, Dominique		3-5	2-3	2-3	1	2	3	2	10	0	- 1	0	0	22
32	Gabriel, Wenyen		0-0	0-0	0-0	1	0	- 1	1	0	0	0	0	0	4
	Team					1	0	- 1							
	Totals		27-65	7-19	12-19	11	23	34	19	73	16	9	2	7	200
	FG % 1st Half: 12-32 3FG % 1st Half: 4-11 FT % 1st Half: 5-11	36.4%	2nd half: 3	3-8 37	.5% Ga	me:	27-65 7-19 12-19	3	41.5% 36.8% 63.2%						Deadball Rebounds 2,1

North Carolina 75 • 31-7

			Total	3-Ptr	1 1 1 1 1 1										
##	Player		FG-FGA	FG-FGA	FT-FTA	Off	Def	Tot	PF	TP	Α	TO	Blk	Stl	Min
03	Kennedy Meeks	f	2-4	0-0	3-4	5	12	17	2	7	2	2	4	1	32
04	Isaiah Hicks	f	2-5	0-0	0-2	0	0	0	3	4	2	- 1	3	0	20
44	Justin Jackson	f	7-17	1-5	4-7	3	2	5	1	19	4	- 1	0	1	38
01	Theo Pinson	g	2-4	0-1	5-6	0	4	4	2	9	3	3	1	1	30
02	Joel Berry II	g	4-12	0-5	3-4	0	4	4	3	11	3	4	0	2	33
00	Nate Britt		0-3	0-1	0-0	0	2	2	2	0	0	2	0	0	13
05	Tony Bradley		3-3	0-0	0-0	0	1	- 1	2	6	0	- 1	1	1	8
21	Seventh Woods		0-0	0-0	0-0	0	0	0	2	0	- 1	0	0	0	1
30	Stilman White		1-1	0-0	0-0	- 1	1	2	1	2	0	- 1	0	0	5
32	Luke Maye		6-9	2-3	3-3	0	3	3	0	17	2	0	0	1	20
	Team					4	2	6				- 1			
	Totals		27-58	3-15	18-26	13	31	44	18	75	17	16	9	7	200
							27-58		16.6%						Deadball
						ime:	3-15		20.0%					F	Rebounds
	FT % 1st Half: 7-13 53.	.8% 2	2nd half: 11	1-13 84	.6% Ga	ime:	18-26	6	39.2%						2,1

Officials: John Higgins, Keith Kimble, Mike Reed Technical fouls: Kentucky-None. North Carolina-None. Attendance: 16412

Score by periods	1st	2nd	Total
Kentucky	33	40	73
North Courter	20	27	75

Butler vs North Carolina 3/24/17 6:10 PM at Memphis, Tenn.

Butler 80 • 25-9

			Total	3-Ptr		Rel	ooun	ds							
##	Player		FG-FGA	FG-FGA	FT-FTA	Off	Def	Tot	PF	TP	Α	TO	Blk	StI	Min
00	Woodson, Avery	*	3-11	2-8	0-0	0	0	0	4	8	0	1	0	2	28
03	Baldwin,Kamar	*	5-9	1-4	3-4	1	4	5	3	14	1	3	0	2	29
04	Wideman, Tyler	*	1-2	0-0	0-0	1	2	3	4	2	1	2	0	0	22
11	Savage,Kethan	*	2-5	1-2	3-4	0	2	2	2	8	2	0	1	0	24
45	Chrabascz, Andrew	*	7-14	2-4	5-5	2	5	7	4	21	4	1	0	0	35
01	Lewis,Tyler		4-8	0-1	0-0	2	0	2	1	8	4	0	0	1	22
10	Pettus,Trey		0-0	0-0	1-2	0	0	0	0	1	0	0	0	0	1
20	Baddley, Henry		0-0	0-0	0-0	0	0	0	0	0	0	0	0	0	1
22	McDermott,Sean		0-0	0-0	2-2	1	0	1	0	2	0	0	0	0	1
25	Bennett,Steven		0-0	0-0	0-0	0	0	0	0	0	0	0	0	0	1
30	Martin,Kelan		5-12	2-8	4-4	1	4	5	2	16	1	2	0	0	28
51	Fowler, Nate		0-1	0-1	0-0	0	0	0	3	0	0	0	0	0	8
	Team					0	1	1							
	Totals		27-62	8-28	18-21	8	18	26	23	80	13	9	1	5	200

FG % 1st Half: 13-30 43.3% 2nd half: 14-32 43.8% Game: 27-62 43.5% Geoball 3FG % 1st Half: 4-13 30.8% 2nd half: 4-15 26.7% Game: 8-28 28.6% Rebound: FT% 1st Half: 6-7 85.7% 2nd half: 12-14 85.7% Game: 18-21 85.7% 2,2

North Carolina 92 • 30-7

		IUtai	J-FU		IVE:	Journ	us .							
##	Player	FG-FGA	FG-FGA	FT-FTA	Off	Def	Tot	PF	TP	Α	TO	Blk	Stl	Min
01	Pinson,Theo *	1-4	0-2	3-4	2	0	2	3	5	4	3	0	1	25
02	Berry, Joel *	8-13	3-7	7-9	0	1	1	2	26	2	2	0	1	35
03	Meeks,Kennedy *	1-3	0-0	3-4	1	10	11	3	5	0	0	1	1	27
04	Hicks,Isaiah *	4-5	0-0	1-5	0	1	1	5	9	3	1	0	0	17
44	Jackson, Justin *	9-18	2-8	4-6	3	2	5	1	24	5	1	0	0	34
00	Britt, Nate	1-2	1-2	2-2	0	2	2	2	5	5	2	0	2	22
05	Bradley,Tony	1-2	0-0	0-1	0	1	1	2	2	0	0	0	0	6
11	Rush,Shea	0-0	0-0	0-0	0	0	0	0	0	0	0	0	0	1
13	Coker,Kanler	0-0	0-0	0-0	0	0	0	1	0	0	0	0	0	1
14	Robinson,Brandon	0-0	0-0	0-0	0	0	0	0	0	0	0	0	0	1
21	Woods,Seventh	0-0	0-0	0-0	0	1	1	0	0	1	1	0	1	4
25	Rohlman, Aaron	0-0	0-0	0-0	0	0	0	0	0	0	0	0	0	1
30	White,Stilman	0-0	0-0	0-0	0	0	0	1	0	0	0	0	0	1
32	Maye,Luke	6-10	3-5	1-2	3	9	12	1	16	2	0	0	1	25
	Team				1	1	2							
	Totals	31-57	9-24	21-33	10	28	38	21	92	22	10	1	7	200

FG % 1st Half: 18-34 52.9% 2nd half: 13-23 56.5% Game: 31-57 54.4% Deadba 3FG % 1st Half: 8-17 47.1% 2nd half: 1-7 14.3% Game: 9-24 37.5% Rebount FT% 1st Half: 8-11 72.7% 2nd half: 13-22 59.1% Game: 21-23 63.6%

Officials: Doug Shows, LaMar Simpson, Joe Lindsay Technical fouls: Butler-None. North Carolina-None. Attendance:

Score by periods	1st	2nd	Total
Butler	36	44	80
North Carolina	52	40	92

| In Off 2nd Fast | Points Paint T/O Chance Break Bench | BU 26 13 15 4 27 | UNC 42 13 15 10 23

Last FG - BU 2nd-00:48, UNC 2nd-02:19. Largest lead - BU by 1 1st-18:35, UNC by 20 1st-02:05. BU led for 00:34. UNC led for 38:53. Game was tied for 00:33. Score tied - 1 time. Lead changed - 4 times.

North Carolina vs Arkansas 11/24/17 12:30 PM at Portland, Ore. (Memorial Coliseum)

North Carolina 87 ● 5-0

			Total	3-Ptr		Rel	ooun	ds						_	
##	Player		FG-FGA	FG-FGA	FT-FTA	Off	Def	Tot	PF	TP	Α	TO	Blk	Stl	Min
15	Garrison Brooks	f	2-6	0-0	0-0	1	2	3	0	4	0	0	1	0	19
32	Luke Maye	f	11-16	4-5	2-4	5	11	16	2	28	5	5	1	0	34
01	Theo Pinson	g	3-6	0-1	3-4	1	3	4	3	9	2	5	3	0	33
02	Joel Berry II	g	3-12	0-1	7-8	0	2	2	2	13	4	0	0	1	34
24	Kenny Williams	g	7-12	3-5	2-2	0	8	8	3	19	1	2	1	1	35
00	Seventh Woods		0-2	0-1	0-0	0	1	1	1	0	1	0	0	0	6
03	Andrew Platek		1-2	0-1	0-0	0	0	0	0	2	2	0	1	0	7
04	Brandon Robinson		2-4	0-0	1-1	2	4	6	2	5	0	0	0	0	15
05	Jalek Felton		1-2	1-2	0-0	0	0	0	0	3	1	0	0	0	6
21	Sterling Manley		1-1	0-0	2-2	0	2	2	0	4	0	2	0	0	8
42	Brandon Huffman		0-0	0-0	0-0	0	0	0	0	0	0	0	0	0	3
	Team					2	2	4							
	Totals		31-63	8-16	17-21	11	35	46	13	87	16	14	7	2	200

FG % 1st Half: 13-27 48.1% 2nd half: 18-36 50.0% Game: 31-63 49.2% 3FG % 1st Half: 4-8 50.0% 2nd half: 4-8 50.0% Game: 31-63 49.2% Game: 15-60.0% FT% 1st Half: 7-11 63.6% 2nd half: 10-10 10.00 Game: 17-21 81.0%

Arkansas 68 • 4-1

		Total	3-Ptr		Ret	ooun	ds							
##	Player	FG-FGA	FG-FGA	FT-FTA	Off	Def	Tot	PF	TP	Α	TO	Blk	Stl	Min
01	Trey Thompson f	2-3	0-0	0-2	1	1	2	2	4	2	0	1	1	26
02	Adrio Bailey f	2-5	0-0	0-0	1	3	4	1	4	0	0	5	0	18
00	Jaylen Barford g	9-17	2-6	1-1	0	3	3	4	21	2	3	1	2	27
04	Daryl Macon g	2-11	1-5	2-2	0	1	1	0	7	2	1	0	1	23
31	Anton Beard g	4-15	2-6	0-0	0	3	3	3	10	4	3	0	1	38
10	Daniel Gafford	2-4	0-0	1-2	2	4	6	4	5	0	0	2	1	15
13	Dustin Thomas	1-4	0-0	0-0	2	2	4	3	2	0	2	0	1	22
20	Darious Hall	1-2	0-0	1-1	1	0	1	1	3	0	0	0	0	5
23	C.J. Jones	4-11	4-10	0-0	0	2	2	1	12	0	0	0	1	26
	Team				2	2	4							
	Totals	27-72	9-27	5-8	9	21	30	19	68	10	9	9	8	200

FG % 1st Half: 10-31 32.3% 2nd half: 17-41 41.5% Game: 27-72 37.5% Deadbal 3FG % 1st Half: 4-11 36.4% 2nd half: 5-16 31.3% Game: 9-27 33.3% Rebound FT % 1st Half: 2-4 50.0% 2nd half: 3-4 75.0% Game: 5-8 62.5% 2

Officials: Roger Ayers, Randy McCall, A.J. DeSai Technical fouls: North Carolina-None. Arkansas-None.

Score by periods	1st	2nd	Total
North Carolina	37	50	87
Arkansas	26	42	68

Last FG - NC 2nd-00:44, AR 2nd-03:32. Largest lead - NC by 19 2nd-00:24, AR by 6 1st-15:05. NC led for 31:21. AR led for 07:25. Game was tied for 01:14. Score tied - 1 time. Lead changed - 1 time.

SIT

Official Basketball Box Score – Game Totals – Final Statistics Texas Southern vs North Carolina 3/17/17 4:08 PM ET at Bon Secours Wellness Arena, Greenville SC



Texas Southern 64 · 23-12

			Lotal	3-Ptr		He	boun	as .							
**	Player		FG-FGA	FG-FGA	FT-FTA	Off	Def	Tot	PF	TP	Α	TO	Blk	StI	Min
24	Marvin Jones	,	3-5	0-0	0-0	- 1	4	5	3	6	0	2	2	1	25
)1	Jalan McCloud	,	0-3	0-3	0-0	0	0	0	3	0	- 1	0	0	0	8
)2	Zach Lofton	,	2-11	0-3	5-6	- 1	3	4	1	9	2	1	0	- 1	31
13	Demontrae Jefferson	,	6-15	1-7	0-0	0	0	0	2	13	2	4	0	1	34
)4	Kevin Scott g	,	6-14	4-8	3-4	- 1	4	5	3	19	3	1	0	- 1	33
05	Tyree Bynum	-	1-1	1-1	0-0	0	0	0	0	3	0	2	0	0	4
11	Dulani Robinson	-	2-4	1-3	2-2	0	1	- 1	1	7	1	2	0	0	18
14	Lamont Walker	-	2-6	0-2	2-2	2	4	6	2	6	0	1	0	1	19
15	Stephan Bennett	-	0-1	0-0	0-0	- 1	2	3	2	0	0	0	1	- 1	25
14	Eric Washington	-	0-0	0-0	1-2	0	0	0	0	- 1	0	0	0	0	3
	Team					0	3	3							
	Totals	1	22-60	7-27	13-16	6	21	27	17	64	9	13	3	6	200
	EC 9/ 1 at Holf: 0.20 20.09/ /	٠.	d holfs 13	. 20 42			າາ ເດ	2	C 70/						

North Carolina 103 · 28-7

						_									
			Total	3-Ptr			boun								
**	Player		FG-FGA	FG-FGA	FT-FTA	Off	Def	Tot	PF	TP	Α	TO	Blk	StI	Min
03	Kennedy Meeks	f	3-4	0-0	7-10	2	4	6	0	13	0	0	2	- 1	17
04	Isaiah Hicks	f	8-12	0-0	1-3	2	4	6	2	17	0	2	1	0	17
44	Justin Jackson	f	8-13	5-8	0-0	2	5	7	1	21	3	1	0	0	24
01	Theo Pinson	g	1-2	0-1	1-2	- 1	4	5	1	3	0	2	0	1	22
02	Joel Berry II	g	1-8	1-6	0-0	0	1	1	0	3	3	0	0	0	22
00	Nate Britt		3-6	2-4	2-2	0	3	3	2	10	5	0	0	0	18
05	Tony Bradley		6-8	0-0	0-0	5	1	6	1	12	1	0	0	0	19
11	Shea Rush		0-0	0-0	0-0	0	0	0	1	0	0	0	0	0	4
13	Kanler Coker		1-1	0-0	2-2	1	0	1	1	4	0	0	0	0	3
14	Brandon Robinson		1-1	0-0	0-0	0	- 1	- 1	2	2	2	- 1	0	0	7
21	Seventh Woods		0-2	0-1	2-2	0	1	- 1	1	2	2	1	0	- 1	15
25	Aaron Rohlman		0-1	0-0	0-0	0	- 1	- 1	0	0	0	- 1	0	1	4
30	Stilman White		2-6	0-0	2-2	2	1	3	0	6	- 1	0	0	2	9
32	Luke Maye		4-11	0-2	2-3	4	5	9	1	10	- 1	2	1	0	19
	Team					- 1	3	4							
	Totals		38-75	8-22	19-26	20	34	54	13	103	18	10	4	6	200

Officials: Mike Reed, Les Jones, Paul Faia Technical fouls: Texas Southern-None. North Carolina-None. Attendance: 14179

Score by periods	1st	2nd	Total
Texas Southern	27	37	64
North Carolina	52	51	103

Last FG - TSU 2nd-00:38, NC 2nd-00:49. Largest lead - TSU by 2 1st-16:47, NC by 42 2nd-00:49. TSU led for 00:44. NC led for 38:25. Game was tied for 00:51. | In Off 2nd Fast | Points Paint T/O Chance Break Bench | TSU 28 10 8 4 17 | NC 52 15 29 6 46

Score tied - 1 time.

Deadball Rebounds 4,2



2016 National Championship vs. Villanova 2016 National Semifinal vs. Syracuse

2016 Elite 8 vs. Notre Dame

2016 Sweet 16 vs. Indiana

VILLANOVA vs NORTH CAROLINA 4/4/16 8:19PM at NRG Stadium, Houston, TX

2016 3 3

VILLANOVA 77 • 35-5

		· I Ottai				Journ	us.							
##	Player	FG-FGA	FG-FGA	FT-FTA	Off	Def	Tot	PF	TP	Α	TO	Blk	Stl	Min
02	Kris Jenkins f	6-11	2-4	0-1	0	2	2	4	14	1	3	0	2	21
23	Daniel Ochefu f	4-5	0-0	1-2	1	5	6	2	9	2	2	2	0	32
01	Jalen Brunson g	1-4	1-2	1-2	0	1	1	0	4	0	0	0	0	22
03	Josh Hart g	4-9	1-3	3-4	1	7	8	3	12	1	2	1	1	38
15	Ryan Arcidiacono g	6-9	2-3	2-2	0	2	2	2	16	2	2	0	1	37
05	Phil Booth	6-7	2-2	6-6	0	2	2	0	20	0	1	1	1	25
25	Mikal Bridges	1-1	0-0	0-0	0	2	2	4	2	0	0	1	0	15
45	Darryl Reynolds	0-2	0-0	0-0	0	0	0	1	0	0	0	0	0	10
	Team				0	0	0							
	Totals	28-48	8-14	13-17	2	21	23	16	77	6	10	5	5	200

FG % 1st Half: 14-24 58.3% 2nd half: 14-24 58.3% Game: 28-48 58.3% 3FG % 1st Half: 3-7 42.9% 2nd half: 5-7 71.4% Game: 8-14 57.5% FT % 1st Half: 3-4 75.5% Cand half: 10-13 76.9% Game: 13-17 76.5%

Deadball Rebounds

NORTH CAROLINA 74 • 33-7

	MIII CANOLINA 74 0 5	_	•												
			Total	3-Ptr		Rel	ooun	ds							
##	Player		FG-FGA	FG-FGA	FT-FTA	Off	Def	Tot	PF	TP	Α	TO	Blk	Stl	Min
03	Kennedy Meeks	f	1-8	0-0	2-2	6	1	7	3	4	0	2	0	1	21
11	Brice Johnson	f	6-10	0-0	2-3	1	7	8	2	14	1	1	1	0	31
44	Justin Jackson	f	3-8	3-4	0-2	2	2	4	2	9	2	2	1	1	34
02	Joel Berry II	g	7-12	4-4	2-2	0	3	3	2	20	4	3	0	0	37
05	Marcus Paige	g	7-17	4-7	3-4	2	3	5	3	21	6	1	0	1	34
00	Nate Britt		1-4	0-2	0-0	1	0	1	1	2	0	1	0	0	9
01	Theo Pinson		0-0	0-0	0-0	0	0	0	2	0	3	0	0	0	12
04	Isaiah Hicks		2-4	0-0	0-0	2	2	4	4	4	0	1	1	2	20
42	Joel James		0-0	0-0	0-0	0	1	1	1	0	0	0	0	0	2
	Team					2	1	3							
	Totals		27-63	11-17	9-13	16	20	36	20	74	16	11	3	5	200

FG % 1st Half: 15-28 53.6% 2nd half: 12-35 34.3% Game: 27-63 42.9% 3FG % 1st Half: 7-9 77.8% 2nd half: 4-8 50.0% Game: 11-17 64.7% FT % 1st Half: 2-3 66.7% 2nd half: 7-10 70.0% Game: 9-13 69.2%

Officials: Michael Stephens, John Higgins, Terry Wymer Technical fouls: VILLANOVA-None. NORTH CAROLINA-None. Attendance: 74340 2016 National Championship Game

Score by periods	1st	2nd	Total
VILLANOVA	34	43	77
NORTH CAROLINA	39	35	74

Last FG - VU 2nd-00:00, NC 2nd-00:05. Largest lead - VU by 10 2nd-05:29, NC by 7 1st-00:38. VU led for 18:54. NC led for 14:03. Game was tied for 07:03.

	In	Off	2nd	Fast	
Points	Paint	T/O	Chance	Break	Bench
VU	32	7	2	0	22
NIC	20	1.4	4.4	^	-

Score tied - 9 times. Lead changed - 9 times.

SYRACUSE vs NORTH CAROLINA 4/2/16 7:55PM at NRG Stadium, Houston, TX

2016

SYRACUSE 66 • 23-14

			Total	3-Ptr		Ret	oun	ds .							
##	Player		FG-FGA	FG-FGA	FT-FTA	Off	Def	Tot	PF	TP	Α	TO	Blk	Stl	Min
00	Michael Gbinije	f	5-18	0-5	2-3	0	3	3	5	12	2	4	0	0	37
21	Tyler Roberson	f	1-3	0-0	0-2	6	3	9	1	2	0	1	0	0	33
23	Malachi Richardson	f	7-14	2-5	1-3	2	3	5	4	17	1	2	0	1	37
32	DaJuan Coleman	с	2-2	0-0	1-2	4	0	4	1	5	1	0	2	1	19
10	Trevor Cooney	g	9-18	4-8	0-0	2	3	5	0	22	1	1	0	3	39
01	Franklin Howard		0-2	0-1	0-2	0	0	0	1	0	0	1	0	0	5
20	Tyler Lydon		3-9	2-6	0-1	2	3	5	3	8	0	1	2	3	30
	Team					0	0	0							
	Totals		27-66	8-25	4-13	16	15	31	15	66	5	10	4	8	200

FG % 1st Half: 11-31 35.5% 2nd half: 16-35 45.7% Game: 27-66 40.9% 3FG % 1st Half: 3-10 30.0% 2nd half: 5-15 33.3% Game: 8-25 32.0% FT% 1st Half: 3-10 30.0% 2nd half: 1-3 33.3% Game: 4-13 30.8%

NORTH CAROLINA 83 • 33-6 Total 3-Ptr

		lotai	3-Ptr		. Kei	oour	ias .							
##	Player	FG-FGA	FG-FGA	FT-FTA	Off	Def	Tot	PF	TP	Α	TO	Blk	Stl	Min
03	Kennedy Meeks f	7-9	0-0	1-1	5	3	8	1	15	1	2	2	2	27
11	Brice Johnson f	6-11	0-0	4-6	4	5	9	2	16	1	1	1	0	28
44	Justin Jackson f	6-12	0-2	4-4	0	3	3	0	16	2	1	0	1	28
02	Joel Berry II g	4-9	0-4	0-0	1	6	7	1	8	10	1	0	1	34
05	Marcus Paige g	5-11	3-7	0-0	0	2	2	0	13	3	3	1	1	34
00	Nate Britt	0-2	0-2	0-0	1	1	2	0	0	0	0	0	0	9
01	Theo Pinson	2-4	1-2	0-0	2	3	5	4	5	1	2	0	0	13
04	Isaiah Hicks	3-4	0-0	0-0	1	3	4	4	6	0	1	1	1	16
13	Kanler Coker	0-0	0-0	0-0	0	0	0	0	0	0	0	0	0	1
24	Kenny Williams	0-0	0-0	0-0	0	0	0	0	0	0	0	0	0	1
30	Stilman White	0-0	0-0	0-0	0	0	0	0	0	0	1	0	0	1
32	Luke Maye	0-0	0-0	0-0	0	0	0	0	0	0	0	0	0	0+
34	Toby Egbuna	0-0	0-0	0-0	0	0	0	0	0	0	0	0	0	1
42	Joel James	2-3	0-0	0-0	2	1	3	0	4	0	0	0	0	6
43	Spenser Dalton	0-0	0-0	0-0	0	0	0	0	0	0	0	0	0	1
	Team				0	0	0							
	Totals	35-65	4-17	9-11	16	27	43	12	83	18	12	5	6	200

FG % 1st Half: 17-35 48.6% 2nd half: 18-30 60.0% Game: 35-65 53.8% 3FG % 1st Half: 0-10 0.0% 2nd half: 4-7 57.1% Game: 4-17 23.5% FT% 1st Half: 5-7 17.4% 2nd half: 4-4 100.0 Game 9-11 81.6%

Officials: Mike Eades, Roger Ayers, Jeff Clark Technical fouls: SYRACUSE-None. NORTH CAROLINA-None. Attendance: 75505 2016 NCAA National Semi-Final

Score by periods	1st	2nd	Total
SYRACUSE	28	38	66
NORTH CAROLINA	39	44	83
Last FG - SU 2nd-00:17, NC 2nd-0. Largest lead - SU by 3 1st-14:53, N SU led for 05:17. NC led for 30:25.	NC by		

Score tied - 7 times. Lead changed - 8 times.



Official Basketball Box Score -- Game Totals -- Final Statistics Notre Dame vs North Carolina 3/27/16 8:49 PM at Wells Fargo Center (Philadelphia, Pa.)



Notre Dame 74 ● 24-12

			Total	3-Ptr		Re	bour	ıds							
##	Player		FG-FGA	FG-FGA	FT-FTA	Off	Def	Tot	PF	TP	Α	TO	Blk	Stl	Min
03	Beachem, V.J.	f	6-9	3-5	3-5	0	1	1	4	18	0	0	1	1	39
30	Auguste, Zach	f	2-3	0-0	1-1	1	2	3	4	5	0	0	0	0	21
05	Farrell, Matt	g	2-3	2-2	0-0	0	0	0	1	6	3	0	0	0	26
11	Jackson, Demetrius	g	10-16	3-7	3-4	0	2	2	2	26	4	3	0	1	39
32	Vasturia, Steve	g	4-10	1-4	2-2	2	1	3	3	11	2	2	0	0	39
00	Pflueger, Rex		0-0	0-0	0-0	0	0	0	0	0	0	0	0	0	5
04	Ryan, Matt		0-0	0-0	0-0	0	0	0	0	0	0	0	0	0	2
35	Colson, Bonzie		3-8	0-0	2-2	2	3	5	4	8	0	1	0	1	29
	Team					0	1	1				1			
	Totals		27-49	9-18	11-14	5	10	15	18	74	9	7	1	3	200

FG % 1st Half: 14-24 58.3% 2nd half: 13-25 52.0% Game: 27-49 55.1% 3FG % 1st Half: 6-10 60.0% 2nd half: 3-8 37.5% Game: 9-18 50.0% 2nd half: 7-9 77.8% Game: 11-14 78.6%

Rebounds

North Carolina 88 • 32-6

			Total	3-Ptr		Rel	boun	ids							
##	Player		FG-FGA	FG-FGA	FT-FTA	Off	Def	Tot	PF	TP	Α	ТО	Blk	Stl	Min
03	Meeks, Kennedy	f	4-4	0-0	2-2	2	1	3	2	10	0	2	0	0	15
11	Johnson, Brice	f	10-15	0-0	5-5	3	9	12	3	25	1	2	1	1	32
44	Jackson, Justin	f	4-6	1-2	2-3	3	2	5	1	11	2	0	0	0	28
02	Berry II, Joel	g	4-8	1-4	2-2	1	0	1	2	11	8	0	0	1	34
05	Paige, Marcus	g	3-8	2-6	5-5	0	2	2	1	13	2	1	0	1	34
00	Britt, Nate		2-3	0-1	0-0	0	2	2	1	4	0	0	0	0	13
01	Pinson, Theo		2-2	0-0	2-5	2	0	2	3	6	4	0	0	1	23
04	Hicks, Isaiah		3-4	0-0	0-0	1	2	3	3	6	0	1	0	0	17
42	James, Joel		0-2	0-0	2-2	0	1	1	1	2	0	0	0	0	4
	Team					1	0	1							
	Totals		32-52	4-13	20-24	13	19	32	17	88	17	6	1	4	200
	lotais		32-52	4-13	20-24	13	19	32	1/	88	1/	О	1	4	200

FG % 1st Half: 16-25 64.0% 2nd half: 16-27 59.3% Game: 32-52 61.5% 3FG % 1st Half: 4-6 66.7% 2nd half: 0-7 0.0% Game: 4-13 30.8% FT % 1st Half: 7-7 100.0 2nd half: 13-17 76.5% Game: 20-24 83.3%

Deadball Rebounds 1

Officials: Michael Stephens, Ed Corbett, Tom Eades Technical fouls: Notre Dame-None. North Carolina-Johnson, Brice. Attendance: 20743 MEN'S BASKETBALL CHAMPIONSHIP - EAST REGION - ELITE 8

 Score by periods
 1st
 2nd
 Total

 Notre Dame
 38
 36
 74

 North Carolina
 43
 45
 88
 Notre Dame North Carolina

Score tied - 8 times. Lead changed - 8 times.

Official Basketball Box Score -- Game Totals -- Final Statistics Indiana vs North Carolina 3/25/16 9:57 PM at Wells Fargo Center (Philadelphia, Pa.)

Indiana 86 • 27-8

		Total	3-Ptr		Ret	ooun	ıds							
##	Player	FG-FGA	FG-FGA	FT-FTA	Off	Def	Tot	PF	TP	Α	TO	Blk	Stl	Min
05	Williams, Troy f	6-14	5-8	4-5	1	1	2	4	21	3	3	0	1	31
30	Hartman, Collin f	3-6	1-4	0-0	3	1	4	5	7	2	1	0	0	27
31	Bryant, Thomas c	4-8	0-1	4-5	1	7	8	3	12	2	2	1	1	30
02	Zeisloft, Nick g	0-3	0-3	0-0	1	1	2	0	0	0	1	0	0	18
11	Ferrell, Kevin Yogi g	6-14	4-9	9-10	0	3	3	3	25	4	2	0	0	36
00	Bielfeldt, Max	5-10	3-5	2-2	2	1	3	4	15	0	1	0	0	22
03	Anunoby, OG	1-4	0-0	0-0	2	1	3	4	2	1	2	0	0	17
10	Burton, Ryan	0-0	0-0	0-0	0	0	0	2	0	1	0	0	0	2
13	Morgan, Juwan	0-2	0-1	4-4	2	1	3	2	4	0	0	0	0	13
15	Niego, Harrison	0-0	0-0	0-0	0	0	0	0	0	0	0	0	0	2
24	Tharp, Jackson	0-0	0-0	0-0	0	0	0	0	0	0	0	0	0	1
35	Priller, Tim	0-0	0-0	0-0	0	0	0	0	0	0	0	0	0	1
	Team				3	1	4							
	Totals	25-61	13-31	23-26	15	17	32	27	86	13	12	1	2	200

FG % 1st Half: 13-32 40.6% 2nd half: 12-29 41.4% Game: 25-61 41.9% 3FG % 1st Half: 4-12 33.3% 2nd half: 9-19 47.4% Game: 13-31 41.9% FT % 1st Half: 11-12 91.7% 2nd half: 12-14 85.7% Game: 23-26 88.5%

North Carolina 101 • 31-6

		Total	3-Ptr		Ret	ooun	ds .							
##	Player	FG-FGA	FG-FGA	FT-FTA	Off	Def	Tot	PF	TP	Α	TO	Blk	Stl	Min
03	Meeks, Kennedy f	5-9	0-0	5-7	4	5	9	3	15	1	2	0	0	29
11	Johnson, Brice f	5-11	0-0	10-12	2	8	10	1	20	1	2	3	1	37
44	Jackson, Justin f	3-9	2-5	6-8	4	1	5	1	14	3	1	2	2	29
02	Berry II, Joel g	5-8	2-3	2-2	0	2	2	4	14	5	1	0	2	31
05	Paige, Marcus g	7-12	6-9	1-2	0	1	1	3	21	6	0	0	0	27
00	Britt, Nate	3-5	1-2	0-0	1	3	4	3	7	2	1	0	0	18
01	Pinson, Theo	2-4	0-1	0-0	1	1	2	1	4	2	1	0	2	14
04	Hicks, Isaiah	1-3	0-0	2-2	1	1	2	5	4	0	1	0	0	7
13	Coker, Kanler	0-0	0-0	0-0	0	0	0	0	0	0	0	0	0	1
24	Williams, Kenny	0-0	0-0	0-0	0	0	0	1	0	0	0	0	0	1
30	White, Stilman	0-0	0-0	0-0	0	0	0	0	0	0	0	0	0	1
31	Coleman, Justin	0-0	0-0	0-0	0	0	0	0	0	0	0	0	0	1
32	Maye, Luke	0-0	0-0	0-0	0	0	0	0	0	0	0	0	0	1
42	James, Joel	1-1	0-0	0-0	0	0	0	0	2	0	0	0	0	2
43	Dalton, Spenser	0-0	0-0	0-0	0	0	0	0	0	0	0	0	0	1
	Team				2	0	2							
	Totals	32-62	11-20	26-33	15	22	37	22	101	20	9	5	7	200

FG % 1st Half: 18-29 62.1% 2nd half: 14-33 42.4% Game: 32-62 51.6% 3FG % 1st Half: 7-8 87.5% 2nd half: 4-12 33.3% Game: 11-20 55.0% FT % 1st Half: 9-10 90.0% 2nd half: 17-23 73.9% Game: 26-33 78.8%

Officials: Pat Adams, Joe DeRosa, Lee Cassell Technical fouls: Indiana-None. North Carolina-None.

Attendance: 20686 MEN'S BASKETBALL CHAMPIONSHIP - EAST REGIONAL - SWEET 16

Score by periods	1st	2nd	Total
Indiana	41	45	86
North Carolina	52	49	101

Last FG - IND 2nd-00:29, NC 2nd-00:33.

Last FG - ND 2nd-00:26, NC 2nd-02:45. Largest lead - ND by 4 1st-17:04, NC by 17 2nd-00:34. ND led for 08:42. NC led for 26:50. Game was tied for 04:28.



2016 2nd Round vs. Providence 2016 1st Round vs. Florida Gulf Coast

2015 Sweet 16 vs. Wisconsin 2015 2nd Round vs. Arkansas

Providence vs North Carolina 3/19/16 9:40 p.m. at Raleigh, NC

2016 2nd

Providence 66 • 24-11

		Total	3-Ptr		Rei	boun	as						_	
##	Player	FG-FGA	FG-FGA	FT-FTA	Off	Def	Tot	PF	TP	Α	TO	Blk	Stl	Min
00	Bentil, Ben	7-17	3-8	4-6	2	1	3	5	21	1	1	0	2	32
03	Dunn, Kris	10-16	3-5	6-8	0	3	3	4	29	3	4	0	2	26
05	Bullock, Rodney	0-7	0-4	2-4	0	3	3	3	2	0	4	1	1	37
21	Lindsey, Jalen	1-5	0-4	0-0	0	4	4	2	2	0	0	0	0	35
32	Lomomba, Junior	0-0	0-0	0-0	0	2	2	1	0	1	2	0	0	16
10	Smith, Quadree	0-0	0-0	1-2	1	0	1	2	1	0	0	0	0	3
12	Woodring, Casey	0-1	0-1	0-0	0	0	0	0	0	0	0	0	0	1
14	Chambers, Tyree	1-1	0-0	0-0	0	0	0	0	2	0	0	0	0	4
22	Council, Ricky	0-1	0-1	0-0	0	0	0	0	0	0	0	0	0	2
24	Cartwright, Kyron	3-8	0-0	1-3	1	2	3	0	7	1	0	0	0	26
25	Edwards, Drew	1-1	0-0	0-0	1	0	1	3	2	2	0	0	0	17
34	Planek, Tom	0-0	0-0	0-0	0	0	0	0	0	0	0	0	0	1
	Team				4	0	4							
	Totals	23-57	6-23	14-23	9	15	24	20	66	8	11	1	5	200

FG % 1st Half: 11-29 37.9% 2nd half: 12-28 42.9% Game: 23-57 40.4% 3FG % 1st Half: 2-11 18.2% 2nd half: 4-12 33.3% Game: 6-23 26.1% FT % 1st Half: 6-8 75.0% 2nd half: 8-15 53.3% Game: 14-23 60.9%

North Carolina 85 • 30-6

		Total	3-Ptr		Reb	oun	ıds							
##	Player	FG-FGA	FG-FGA	FT-FTA	Off	Def	Tot	PF	TP	Α	TO	Blk	Stl	Min
02	Berry II, Joel *	6-13	1-5	2-2	1	4	5	2	15	2	2	0	1	35
03	Meeks,Kennedy *	1-3	0-0	0-0	2	1	3	2	2	0	1	0	0	10
05	Paige,Marcus *	4-10	2-5	2-2	1	2	3	2	12	1	2	0	2	29
11	Johnson,Brice *	7-9	0-0	7-7	2	8	10	4	21	0	3	2	1	32
44	Jackson, Justin *	6-13	1-3	2-2	0	3	3	1	15	3	2	0	0	31
00	Britt,Nate	0-3	0-1	2-2	0	1	1	2	2	1	1	0	1	14
01	Pinson,Theo	1-2	0-0	0-0	1	4	5	1	2	2	1	0	0	20
04	Hicks,Isaiah	5-5	0-0	3-3	2	5	7	4	13	3	3	2	0	22
24	Williams,Kenny	0-0	0-0	0-0	0	0	0	0	0	0	0	0	0	1
30	White,Stilman	0-0	0-0	0-0	0	0	0	0	0	0	0	0	0	1
31	Coleman, Justin	0-0	0-0	0-0	0	0	0	1	0	0	0	0	0	1
32	Maye,Luke	0-0	0-0	1-2	0	0	0	0	1	0	0	0	0	1
34	Egbuna,Toby	0-0	0-0	0-0	0	0	0	0	0	0	0	0	0	1
42	James,Joel	1-1	0-0	0-1	0	0	0	0	2	0	0	0	0	1
43	Dalton,Spenser	0-0	0-0	0-0	0	0	0	0	0	0	0	0	0	1
	Team				4	1	5							
	Totals	31-59	4-14	19-21	13	29	42	19	85	12	15	4	5	200

Officials: Doug Sirmons, John Gaffney, Eric Curry Technical fouls: Providence-None. North Carolina-None. Attendance: 19433 Fouled Out: Providence: #0 Bentil, B. @ 7:23 in 2nd half

Score by periods	1st	2nd	Total
Providence	30	36	66
North Carolina	34	51	85

Last FG - PC 2nd-01:03, NC 2nd-01:26. Largest lead - PC by 3 1st-05:50, NC by 22 2nd-04:09. PC led for 04:34. NC led for 30:09. Game was tied for 05:17.

Score tied - 7 times. Lead changed - 7 times.

Florida Gulf Coast vs North Carolina 3/17/16 7:20 at Raleigh, NC

Florida Gulf Coast 67 • 21-14

			Total	3-Ptr		Reb	ooun	ds							
##	Player		FG-FGA	FG-FGA	FT-FTA	Off	Def	Tot	PF	TP	Α	TO	Blk	Stl	Min
03	DeBose, Julian	*	3-7	0-3	1-2	1	4	5	1	7	0	0	1	1	35
05	Johnson, Zach	*	3-12	0-4	3-5	0	1	1	2	9	2	4	2	0	36
11	Terrell, Christian	*	4-10	1-2	6-8	2	5	7	0	15	7	1	0	2	34
21	Morant, Demetris	*	0-2	0-0	1-2	1	0	1	4	1	0	0	0	0	13
25	Norelia, Marc-Eddy	*	5-12	0-0	0-1	3	8	11	2	10	1	4	0	0	35
01	Reid, Reggie		0-1	0-0	0-0	0	1	1	1	0	0	0	0	0	4
04	Bleecher, Maxx		0-0	0-0	0-0	0	0	0	1	0	0	0	0	0	1
10	Mickle, Kevin		2-3	0-0	2-2	1	1	2	3	6	0	2	0	1	16
14	Greene, Brian		2-2	1-1	0-0	0	0	0	0	5	0	0	0	0	1
15	Cvieticanin, Filip		0-1	0-1	0-0	0	0	0	0	0	0	1	0	1	6
24	Tucker, Rayjon		0-0	0-0	0-0	0	0	0	1	0	0	0	0	0	4
32	Simmons, Antravious		6-8	0-0	2-4	3	5	8	4	14	0	2	2	1	14
33	Mahoney, Dolan		0-0	0-0	0-0	0	0	0	0	0	0	0	0	0	1
	Team					4	3	7							
	Totals		25-58	2-11	15-24	15	28	43	19	67	10	14	5	6	200

FG % 1st Half: 15-25 60.0% 2nd half: 10-33 30.3% Game: 25-58 43.1% 3FG % 1st Half: 1-3 33.3% 2nd half: 1-8 12.5% Game: 2-11 18.2% FT% 1st Half: 9-13 69.2% 2nd half: 6-11 54.5% Game: 15-24 62.5%

North Carolina 83 • 29-6

		Total	3-Ptr		Reb	oun	ıds .							
##	Player	FG-FGA	FG-FGA	FT-FTA	Off	Def	Tot	PF	TP	Α	TO	Blk	Stl	Min
02	Berry II, Joel *	6-14	1-7	1-2	3	3	6	2	14	1	1	0	2	27
03	Meeks,Kennedy *	2-9	0-0	0-0	3	3	6	3	4	1	1	0	0	11
05	Paige,Marcus *	3-11	3-7	1-2	0	4	4	0	10	6	1	0	1	32
11	Johnson,Brice *	7-11	0-0	4-6	4	3	7	3	18	3	0	8	1	32
44	Jackson, Justin *	5-11	2-3	0-0	2	2	4	2	12	1	0	0	0	23
00	Britt,Nate	2-5	1-4	0-0	0	3	3	1	5	1	2	0	2	18
01	Pinson,Theo	2-4	0-0	1-1	1	0	1	3	5	0	1	0	2	19
04	Hicks,Isaiah	4-7	0-0	4-4	2	2	4	4	12	0	1	1	0	21
24	Williams, Kenny	0-0	0-0	2-2	1	1	2	0	2	0	0	0	0	5
30	White,Stilman	0-0	0-0	1-2	0	0	0	0	1	0	0	0	0	1
31	Coleman, Justin	0-0	0-0	0-0	0	0	0	0	0	0	0	0	0	1
32	Maye,Luke	0-0	0-0	0-0	0	0	0	0	0	0	0	0	0	1
34	Egbuna, Toby	0-0	0-0	0-0	0	0	0	0	0	0	0	0	0	1
42	James, Joel	0-1	0-0	0-0	0	0	0	1	0	0	0	1	0	7
43	Dalton,Spenser	0-0	0-0	0-0	0	0	0	0	0	0	0	0	0	1
	Team				2	2	4							
	Totals	31-73	7-21	14-19	18	23	41	19	83	13	7	10	8	200

FG % 1st Half: 14-34 41.2% 2nd half: 17-39 43.6% Game: 31-73 42.5% 3FG % 1st Half: 4-10 40.0% 2nd half: 3-11 27.3% Game: 7-21 33.3% FT % 1st Half: 9-13 69.2% 2nd half: 5-6 83.3% Game: 14-19 73.7%

Officials: Jeff Vlark, Michael Greenstein, Donnie Eppley Technical fouls: Florida Gulf Coast-None. North Carolina-None. Attendance:

Score by periods	1st	2nd	Total
Florida Gulf Coast	40	27	67
North Carolina	// 1	12	63

Last FG - FGCU 2nd-00:04, NC 2nd-00:58. Largest lead - FGCU by 4 1st-16:55, NC by 23 2nd-08:44. FGCU led for 03:47. NC led for 35:07. Game was tied for 01:06.

Score tied - 2 times. Lead changed - 1 time

North Carolina vs Wisconsin 03/26/15 4:47 pm at Los Angeles, CA (Staples Center)

2015 16

North Carolina 72	• 26-12
-------------------	---------

			Total	3-Ptr		Re	bound	s .			
##	Player		FG-FGA	FG-FGA	FT-FTA	Off	Def	Tot	PF	TP	Α
03	Kennedy Meeks	f	1-4	0-0	2-2	1	3	4	3	4	0
11	Brice Johnson	f	7-9	0-0	1-2	1	3	4	4	15	0
44	Justin Jackson	f	6-11	3-3	0-0	1	1	2	2	15	3
05	Marcus Paige	g	4-11	3-5	1-2	1	1	2	2	12	3
13	J.P. Tokoto	g	2-6	0-0	0-0	1	3	4	1	4	3
00	Nate Britt		1-4	0-1	2-2	0	2	2	2	4	0
01	Theo Pinson		0-1	0-1	1-2	0	0	0	0	1	0
02	Joel Berry II		2-3	2-3	3-4	0	1	1	2	9	3
22	Isaiah Hicks		2-5	0-0	2-4	3	3	6	3	6	0
42	Joel James		1-2	0-0	0-0	0	1	1	1	2	0
	Team					1	1	2			
	Totals	T	26-56	8-13	12-18	9	19	28	20	72	12

FG % 1st Half:	14-28	50.0%	2nd half:	12-28	42.9%	Game:	26-56	46.4%
3FG % 1st Half:	4-7	57.1%	2nd half:	4-6	66.7%	Game:	8-13	61.5%
FT % 1st Half:	1-2	50.0%	2nd half:	11-16	68.8%	Game:	12-18	66.7%

Wisconsin 79 • 34-3

			lotal	. 3-Ptr		. Re	bound	ls .			
##	Player		FG-FGA	FG-FGA	FT-FTA	Off	Def	Tot	PF	TP	Α
10	Hayes, Nigel	f	3-11	0-4	6-7	3	3	6	3	12	0
15	Dekker, Sam	f	10-15	1-5	2-2	3	7	10	0	23	1
44	Kaminsky, Frank	f	5-11	1-1	8-8	2	6	8	2	19	2
21	Gasser, Josh	g	2-4	2-3	0-0	2	2	4	3	6	4
24	Koenig, Bronson	g	2-9	2-6	3-4	1	2	3	5	9	4
03	Showalter, Zak		3-3	0-0	0-0	0	1	1	3	6	1
12	Jackson, Traevon		1-3	1-2	1-2	0	1	1	0	4	1
13	Dukan, Duje		0-0	0-0	0-0	0	0	0	2	0	0
	Team					1	1	2			
	Totals		26-56	7-21	20-23	12	23	35	18	79	13
	FG % 1st Half: 11-30 36.7% 3FG % 1st Half: 3-10 30.0% FT % 1st Half: 6-8 75.0%	2	2nd half: 4	-11 36	.4% Ga	me:	26-56 7-21 20-23	;	16.4% 33.3% 37.0%		

6-8 Officials: Randall McCall, LaMar Simpson, Brian O'Connell Technical fouls: North Carolina-None. Wisconsin-None. Attendance: 18809

Arkansas vs North Carolina 03/21/15 8:40 pm at Jacksonville, Fla.

Ark	ansas 78 • 27-9															41	
				Total	3-Ptr			Re	bound	ls							
##	Player			FG-FGA	FG-FGA	FT-F1	TA	Off	Def	Tot	PF	TP	Α	TO	Blk	Stl	Min
02	Harris, Alandise		f	0-3	0-0	0-0)	1	1	2	4	0	0	4	1	1	13
10	Portis, Bobby		f	5-15	1-2	7-9)	7	7	14	2	18	3	4	0	5	34
00	Madden, Rashad		g	5-8	2-5	1-2	2	1	1	2	3	13	5	3	1	1	30
24	Qualls, Michael		g	8-19	1-6	10-1	1	4	6	10	1	27	3	3	0	1	35
31	Beard, Anton		g	0-3	0-2	0-0)	1	0	1	1	0	1	1	0	0	13
04	Durham, Jabril			1-4	1-4	2-2		0	0	0	3	5	3	- 1	0	0	16
05	Bell, Anthlon			4-8	3-6	0-0)	0	0	0	3	11	- 1	4	1	0	22
21	Watkins, Manuale			0-1	0-0	0-0)	1	0	- 1	2	0	0	0	0	0	5
22	Williams, Jacorey			0-2	0-0	0-0)	2	1	3	2	0	- 1	0	0	0	18
33	Kingsley, Moses			1-2	0-0	2-3	.	2	3	5	2	4	0	1	0	1	14
	Team							1	0	1							
	Totals			24-65	8-25	22-2	7	20	19	39	23	78	17	21	3	9	200
	FG % 1st Half: 12-39	30.8%	2	nd half: 1	2-26	46.2%	Gar	ne:	24-65	3	36.9%						Deadball
	3FG % 1st Half: 4-11	36.4%				28.6%	Gar		8-25		32.0%					F	Rebounds
	FT % 1st Half: 8-9	88.9%	- 2	nd half: 1	4-18	77.8%	Gar	ne:	22-27	8	31.5%						1

North Carolina 87 • 26-11

					Total	3-Ptr			Re	bound	ls							
##	Player				FG-FGA	FG-FG/	A FT-	FTA	Off	Def	Tot	PF	TP	Α	TO	Blk	Stl	Min
03	Kennedy Meek	s		f	4-5	0-0	1	-2	3	1	4	4	9	0	4	0	0	15
13	J.P. Tokoto			f	4-9	0-0	5	-7	2	3	5	3	13	8	0	0	2	34
44	Justin Jackson			f	6-13	0-2	4	-6	2	1	3	2	16	1	3	0	2	26
05	Marcus Paige			g	5-14	3-6	9	-9	0	6	6	0	22	0	3	0	5	37
11	Brice Johnson			g	2-8	0-0	3	-4	4	9	13	5	7	3	- 1	2	2	29
00	Nate Britt				2-4	1-2	5	-5	2	2	4	3	10	- 1	- 1	0	1	23
01	Theo Pinson				0-0	0-0	0	-0	0	1	1	0	0	- 1	0	1	0	4
02	Joel Berry II				2-5	0-0	2	-2	0	0	0	3	6	0	3	0	0	11
22	Isaiah Hicks				1-1	0-0	0	-0	1	1	2	5	2	0	0	0	0	12
42	Joel James				1-1	0-0	0	-2	1	0	- 1	0	2	0	1	0	1	9
	Team								2	1	3							
	Totals				27-60	4-10	29	-37	17	25	42	25	87	14	16	3	13	200
	FG % 1st Half:	16-40	40.0%				55.0%			27-60		45.0%						Deadball
	3FG % 1st Half:	1-6	16.7%				75.0%		me:	4-10		40.0%						Rebounds 5
	FT % 1st Half:	6-7	85.7%	- 2	2nd half: 2	3-30	76.7%	Ga	ime:	29-37		78.4%						

Officials: David Hall, Mike Roberts, Bert Smith, Chris Beaver Technical fouls: Arkansas-None. North Carolina-None. Attendance: 13687 Anthr Carolina: Brics Johnson (11) fouled out with 2:09 second half. North Carolina: Isaiah Hicks (22) fouled out with 1:13 second half.

Score by periods	1st	2nd	Total
Arkansas	36	42	78
North Carolina	39	48	87



2015 1st Round vs. Harvard 2014 2nd Round vs. Iowa State 2014 1st Round vs. Providence 2013 2nd Round vs. Kansas

Rebounds

2014

2nd

Harvard vs North Carolina 03/19/15 7:20 p.m. at Jacksonville (Veterans Memorial Arena)

2015 1st

Harvard 65 ● 22-8

			lotai	3-Ptr		. Kei	ooun	ias ,							
##	Player		FG-FGA	FG-FGA	FT-FTA	Off	Def	Tot	PF	TP	Α	TO	Blk	Stl	Mir
14	Moundou-Missi, Steve	f	2-6	0-0	2-2	2	3	5	3	6	0	2	0	3	38
35	Okolie, Agunwa	f	1-3	0-0	0-0	0	3	3	0	2	1	0	0	1	17
04	Edosomwan, Zena	С	2-4	0-0	0-0	1	0	1	2	4	0	1	0	0	{
01	Chambers, Siyani	g	5-13	2-6	1-1	1	2	3	3	13	3	1	0	1	38
23	Saunders, Wesley	g	8-14	2-3	8-9	2	2	4	2	26	5	2	0	2	4(
15	Miller, Corbin		1-6	1-4	2-2	0	1	1	0	5	0	0	0	1	2!
24	Travis, Jonah		0-5	0-0	3-4	3	2	5	5	3	0	1	0	1	16
25	Smith, Kenyatta		2-4	0-0	2-2	1	1	2	1	6	0	0	2	0	18
	Team					2	0	2							
	Totals		21-55	5-13	18-20	12	14	26	16	65	9	7	2	9	200

FG % 1st Half: 8-28 28.6% 2nd half: 13-27 48.1% Game: 21-55 38.2% 3FG % 1st Half: 2-5 40.0% 2nd half: 3-8 37.5% Game: 5-13 38.5% FT % 1st Half: 7-9 77.8% 2nd half: 11-11 100.0 Game: 18-20 90.0%

North Carolina 67 • 25-11

		Total	3-Ptr		Rel	boun	ıds ˌ							
##	Player	FG-FGA	FG-FGA	FT-FTA	Off	Def	Tot	PF	TP	Α	TO	Blk	Stl	Mir
03	Kennedy Meeks	4-8	0-0	2-4	2	6	8	2	10	1	5	0	0	29
13	J.P. Tokoto	3-4	1-1	0-0	2	5	7	3	7	4	2	0	1	32
44	Justin Jackson	5-8	2-2	2-2	2	1	3	2	14	2	4	0	0	3(
05	Marcus Paige	5-10	2-4	0-0	0	1	1	2	12	6	1	0	1	39
11	Brice Johnson	2-7	0-0	3-4	2	5	7	4	7	0	3	1	0	2;
00	Nate Britt	0-0	0-0	0-0	0	0	0	0	0	0	0	0	0	:
01	Theo Pinson	0-1	0-0	0-0	0	0	0	1	0	0	0	0	0	ŧ
02	Joel Berry II	2-5	0-0	0-0	1	1	2	0	4	1	0	0	0	10
21	Jackson Simmons	0-0	0-0	0-0	0	0	0	0	0	0	0	0	0	:
22	Isaiah Hicks	4-4	0-0	1-3	1	2	3	2	9	0	0	1	0	18
42	Joel James	2-2	0-0	0-0	1	2	3	2	4	0	2	0	0	(
	Team				1	0	1							
	Totals	27-49	5-7	8-13	12	23	35	18	67	14	17	2	2	200

FG % 1st Half: 14-25 56.0% 2nd half: 13-24 54.2% Game: 27-49 55.1% 3FG % 1st Half: 3-5 60.0% 2nd half: 2-2 100.0 Game: 5-7 71.4% FT % 1st Half: 5-8 62.5% 2nd half: 3-5 60.0% Game: 8-13 61.5%

Officials: Don Dailey, Lee Cassell, Mike Sanzere, Jamie Luckie Technical fouls: Harvard-None. North Carolina-None.

Attendance: Harvard: Jonah Travis (24) fouled out with 11.8 seconds on second half.

Score by periods	1st	2nd	Total		In	Off	2nd	Fast	
Harvard	25	40	65	Points HARV	Paint	T/0 29	Chance	Break	
North Carolina	36	31	67	NC NC	36	6	16	10	14 17

Last FG - HARV 2nd-01:15, NC 2nd-00:24. Largest lead - HARV by 2 2nd-01:15, NC by 16 2nd-16:34.

Joel James

North Carolina vs Iowa State

North Carolina 83 • 24-10

3/23/14 4:21 pm at San Antonio, Texas (AT&T Center)

Total 3-Ptr

Player FG-FGA FG-FGA FT-FTA Off Def Tot Kennedy Meeks 0-0 6-11 5-8 5-14 13 J.P. Tokoto 1-2 4-7 28 31 James M McAdoo 7-15 7-16 1-2 0-0 1-2 0-0 30 37 25 02 Leslie McDonald 4-9 Marcus Paige Nate Britt 4-10 0-0 Brice Johnson Desmond Hubert 1-2 0-0 0-0 0-0 Jackson Simmons 0-0 0-0 0 Isaiah Hicks 1-1 0-0 0-0 0 0 Team Totals 33-70 83 10 200 FG % 1st Half: 14-35 3FG % 1st Half: 4-12 FT % 1st Half: 5-9

lowa State 85 • 28-7

			Total	3-Ptr		Re	ebound	İs							
##	Player		FG-FGA	FG-FGA	FT-FTA	Off	Def	Tot	PF	TP	Α	TO	Blk	StI	Min
03	Ejim, Melvin	f	8-16	2-6	1-3	2	2	4	3	19	2	2	1	2	33
22	Hogue, Dustin	f	3-7	1-2	7-9	4	3	7	5	14	3	2	0	1	35
42	Edozie, Daniel	f	0-2	0-0	0-0	2	2	4	2	0	0	0	0	0	16
11	Morris, Monte	g	4-11	3-4	2-2	0	3	3	2	13	2	1	0	1	32
50	Kane, DeAndre	g	9-18	1-4	5-7	1	9	10	3	24	7	7	0	0	39
04	Dorsey-Walker, S.		0-0	0-0	0-0	0	0	0	0	0	0	0	0	0	1
15	Long, Naz		4-8	4-8	0-0	0	1	1	0	12	1	1	0	1	26
21	Thomas, Matt		1-4	1-2	0-0	0	2	2	2	3	- 1	- 1	0	1	16
24	Gibson, Percy		0-0	0-0	0-0	0	1	1	0	0	0	0	0	0	2
	Team					2	3	5							
	Totals		29-66	12-26	15-21	11	26	37	17	85	16	14	1	6	200
	FG % 1st Half: 12-35 3FG % 1st Half: 7-15					ame:	29-66 12-26		43.9% 46.2%						Deadball Rebounds
	ET % 1et Half: 0-11	81.8%	and half F	-10 60	0% G	me.	15.21		71 /1%						4.1

Officials: Tony Greene, Chris Rastatter, Bo Boroski Technical fouls: North Carolina-None. Iowa State-None. ndance: 13431

2014 NCAA Division I Men's Basketball Championship - East Region Third Round No:

core by periods	1st	2nd	Total		In	Off	2nd
orth Carolina	37	46	83	Points NC	Paint 40	T/O 16	Chance
wa State	40	45	85	I ISU	32	15	16 9

Last FG - NC 2nd-00:56, ISU 2nd-00:01. Largest lead - NC by 8 2nd-06:27, ISU by 9 1st-05:20.

Providence vs North Carolina 3/21/14 6:27 pm at San Antonio, Texas (AT&T Center)

2014 1st

Score tied - 1 time. Lead changed - 2 times.

Deadt Reboui

		Total	3-Ptr		Re	bound	s					
##	Player	FG-FGA	FG-FGA	FT-FTA	Off	Def	Tot	PF	TP	Α	TO	Blk
10	Batts, Kadeem f	3-3	0-0	2-3	0	1	1	3	8	2	2	1
23	Henton, Ladontae f	5-12	0-3	6-7	5	6	11	0	16	1	0	0
25	Harris, Tyler f	5-8	1-1	2-3	3	0	3	2	13	1	1	3
04	Fortune, Josh g	1-5	0-3	0-0	0	0	0	1	2	0	2	2
11	Cotton, Bryce g	13-23	3-9	7-7	0	5	5	3	36	8	3	0
22	Bancroft, Ted	0-0	0-0	0-0	0	0	0	0	0	0	0	0
33	Desrosiers, Carson	1-2	0-0	0-1	1	3	4	5	2	0	2	2
	Team				0	2	2					
	Totals	28-53	4-16	17-21	9	17	26	14	77	12	10	8
						28-53		2.8%				
	3FG % 1st Half: 1-7 14.3%	2nd half: 3	3-9 33	.3% G	ame:	4-16	2	25.0%				

FT % 1st Half: North Carolina 79 • 24-9

9-12

75.0%

2nd half:

Providence 77 • 23-12

			Total	3-Ptr	1 1 1 1 1 1 1 1 1 1 1 1 1 1 1 1 1 1 1 1								
##	Player		FG-FGA	FG-FGA	FT-FTA	Off	Def	Tot	PF	TP	Α	TO	Blk
03	Kennedy Meeks	f	6-8	0-0	0-0	4	1	5	1	12	0	0	0
13	J.P. Tokoto	f	4-6	0-1	2-3	1	3	4	1	10	6	2	0
43	James M McAdoo	f	7-15	0-0	2-4	5	5	10	4	16	3	1	0
02	Leslie McDonald	g	2-8	1-5	1-2	0	2	2	3	6	1	1	0
05	Marcus Paige	g	7-16	3-9	2-2	1	0	1	3	19	4	1	0
00	Nate Britt		0-4	0-0	0-0	0	1	1	1	0	0	0	0
11	Brice Johnson		7-11	0-0	2-2	4	4	8	3	16	1	2	4
14	Desmond Hubert		0-1	0-0	0-0	1	2	3	2	0	0	1	0
21	Jackson Simmons		0-1	0-0	0-0	0	0	0	0	0	0	0	0
22	Isaiah Hicks		0-0	0-0	0-0	0	0	0	0	0	0	1	0
42	Joel James		0-1	0-0	0-0	1	0	1	1	0	0	0	0
	Team					4	1	5					
	Totals		33-71	4-15	9-13	21	19	40	19	79	15	9	4
	FG % 1st Half: 17-38 44.7	% :	2nd half: 16	5-33 48	.5% G	ame:	33-71		46.5%				
	3FG % 1st Half: 2-7 28.6					ame:	4-15		26.7%				
	FT % 1st Half: 3-4 75.0	% :	2nd half: 6	66 66	.7% G	ame:	9-13	6	69.2%				

Officials: Chris Rastatter Bo Boroski Kevin Brill Technical fouls: Providence-None. North Carolina-None Attendance: 11690

2014 NCAA Division I Men's Basketball Championship - East Region Second Round

Score by periods	1st	2nd	Total
Providence	36	41	77
North Carolina	39	40	79

North Carolina vs Kansas 3/24/13 4:25 PM CT at Sprint Center, Kansas City, Missouri

N - - - th O - - - 11 - - 50 - 05 44

Nor	th Carolina 58 • 25-11												-	71	Ų.
			Total	3-Ptr		Re	bound	ls .							
##	Player		FG-FGA	FG-FGA	FT-FTA	Off	Def	Tot	PF	TP	Α	TO	Blk	Stl	Min
43	James M McAdoo	f	5-19	0-0	1-2	4	2	6	3	11	0	2	1	4	32
01	Dexter Strickland	g	3-9	0-1	3-3	2	1	3	2	9	4	- 1	0	1	33
05	Marcus Paige	g	3-10	2-6	1-2	0	1	1	2	9	3	4	0	5	35
15	P.J. Hairston	g	6-17	3-9	0-0	4	5	9	2	15	1	0	0	2	32
35	Reggie Bullock	g	1-7	1-4	2-2	1	5	6	4	5	- 1	3	0	1	32
00	Joel James		0-0	0-0	0-0	0	0	0	0	0	0	0	0	0	1
02	Leslie McDonald		1-3	0-1	1-1	0	2	2	1	3	- 1	0	0	1	17
04	Luke Davis		0-0	0-0	0-0	0	0	0	0	0	0	0	0	0	1
11	Brice Johnson		1-3	0-0	0-0	0	1	1	2	2	0	0	0	0	6
14	Desmond Hubert		0-0	0-0	0-0	0	0	0	1	0	0	0	0	0	2
21	Jackson Simmons		1-1	0-0	0-0	1	0	1	1	2	0	0	0	0	4
25	J.P. Tokoto		1-4	0-0	0-0	1	0	1	1	2	0	- 1	0	1	5
	Team					3	3	6							
	Totals		22-73	6-21	8-10	16	20	36	19	58	10	11	1	15	200
	FG % 1st Half: 11-42 3FG % 1st Half: 3-11					ame:	22-73 6-21		80.1% 28.6%						Deadball Rebounds

Kansas 70 • 31-5

itui	1343 10 01-0																	
					Total	3-Ptr			Re	bound	ls							
##	Player				FG-FGA	FG-FG	A FT-F1	A	Off	Def	Tot	PF	TP	Α	TO	Blk	Stl	Min
40	Young, Kevin			f	4-7	0-0	2-3		4	5	9	1	10	- 1	5	0	0	34
05	Withey, Jeff			С	6-11	0-0	4-4		4	12	16	2	16	2	6	5	- 1	36
15	Johnson, Elijah			g	1-6	1-3	2-2		0	4	4	2	5	4	2	0	1	28
23	McLemore, Ben			g	0-9	0-6	2-2		1	4	5	1	2	2	2	0	0	24
24	Releford, Travis			g	9-13	1-1	3-5		3	5	8	2	22	0	2	0	3	38
01	Tharpe, Naadir				3-6	3-4	3-4		0	3	3	2	12	2	3	0	- 1	27
02	Adams, Rio				0-0	0-0	0-0		0	0	0	2	0	0	1	0	0	1
03	White III, Andrev	v			0-0	0-0	0-0		0	0	0	0	0	0	0	0	0	1
10	Manning, Evan				0-0	0-0	0-0		0	0	0	0	0	0	1	0	0	1
11	Self, Tyler				0-0	0-0	0-0		0	0	0	0	0	0	0	0	0	0+
20	Roberts, Niko				0-0	0-0	0-0		0	0	0	0	0	0	0	0	1	1
21	Garrett, Christia	n			0-0	0-0	0-0		0	0	0	0	0	0	0	0	0	0+
31	Traylor, Jamari				0-0	0-0	0-0		0	0	0	0	0	0	0	0	0	1
34	Ellis, Perry				1-3	0-0	1-1		2	0	2	0	3	0	0	0	0	8
_	Team								1	2	3							
	Totals				24-55	5-14	17-2	1	15	35	50	12	70	11	22	5	7	200
	FG % 1st Half: 3FG % 1st Half: FT % 1st Half:	7-28 0-6 7-8	25.0% 0.0% 87.5%	2	2nd half:	5-8	63.0% 62.5% 76.9%	Game Game	ie:	24-55 5-14 17-21	3	13.6% 35.7% 31.0%						Deadball Rebounds 0

Score by periods	1st	2nd	Total
North Carolina	30	28	58
Kansas	21	49	70



2013 1st Round vs. Villanova 2012 E-8 vs. Kansas 2012 Sweet 16 vs. Ohio 2012 2nd Round vs. Creighton

2012

Villanova vs North Carolina 3/22/13 6:20 PM CT at Sprint Center, Kansas City, Missouri

2013 1st

Villanova 71 • 20-14

			Total	3-Ptr		Re	bound	ls							
##	Player		FG-FGA	FG-FGA	FT-FTA	Off	Def	Tot	PF	TP	Α	TO	Blk	StI	Min
22	PINKSTON, JayVaughn	f	8-15	0-1	4-6	5	3	8	3	20	0	4	0	1	34
32	BELL, James	f	1-6	1-6	1-2	1	4	5	4	4	1	1	0	0	30
13	YAROU, Mouphtaou	С	7-11	0-0	3-4	5	3	8	4	17	0	2	1	1	36
04	HILLIARD, Darrun	g	8-15	2-6	0-0	1	5	6	3	18	2	1	- 1	2	36
15	ARCIDIACONO, Ryan	g	2-11	1-8	5-6	1	2	3	4	10	3	4	0	3	33
05	CHENNAULT, Tony		1-3	0-0	0-1	0	3	3	2	2	0	2	0	2	21
23	OCHEFU, Daniel		0-0	0-0	0-0	- 1	- 1	2	2	0	0	1	0	0	10
25	SUTTON, Maurice		0-0	0-0	0-0	0	0	0	0	0	0	0	0	0	0+
	Team					1	1	2				1			
	Totals		27-61	4-21	13-19	15	22	37	22	71	6	16	2	9	200
	FG % 1st Half: 12-24 50.0% 3FG % 1st Half: 0-6 0.0%	. :	2nd half: 4	-15 26	.7% Ga	ame:	27-61 4-21		14.3% 19.0%						Deadball Rebounds

North Carolina 78 • 25-10

			Total 3-Ptr Rebounds												
##	Player		FG-FGA	FG-FGA	FT-FTA	Off	Def	Tot	PF	TP	Α	TO	Blk	Stl	Min
43	James M McAdoo	f	6-12	0-0	5-7	2	2	4	2	17	2	5	0	2	35
01	Dexter Strickland	g	1-3	0-0	0-0	0	0	0	2	2	3	3	0	1	25
05	Marcus Paige	g	4-6	2-4	4-4	0	3	3	2	14	4	3	0	3	32
15	P.J. Hairston	g	7-11	5-8	4-5	1	4	5	2	23	3	1	1	3	30
35	Reggie Bullock	g	4-8	3-6	4-5	0	3	3	1	15	4	3	0	1	36
02	Leslie McDonald		1-5	1-3	1-2	1	- 1	2	2	4	1	0	0	0	14
04	Luke Davis		0-0	0-0	0-0	0	- 1	1	0	0	0	0	0	0	2
11	Brice Johnson		1-2	0-0	0-0	0	- 1	1	0	2	0	1	0	0	4
14	Desmond Hubert		0-1	0-0	0-0	1	0	1	- 1	0	0	0	0	0	7
21	Jackson Simmons		0-1	0-0	1-4	1	2	3	2	1	0	0	0	0	11
25	J.P. Tokoto		0-0	0-0	0-0	0	0	0	0	0	1	1	1	0	4
	Team					0	5	5							
	Totals		24-49	11-21	19-27	6	22	28	14	78	18	17	2	10	200
	FG % 1st Half: 12-24 50	0.0% 2	2nd half: 12	2-25 48	.0% G	ame:	24-49		49.0%						Deadball
						ame:	11-21		52.4%					F	Rebounds
	FT % 1st Half: 8-10 80	1.0% 2	2nd half: 1	1-17 64	.7% G	ame:	19-27		70.4%						5

Officials: Pat Adams, Mike Greenstein, and Deron White Technical fouls: Villanova-None. North Carolina-None.

Ohio 65 • 29-8

Score by periods	1st	2nd	Total
Villanova	29	42	71
North Carolina	37	//1	78

03/25/12 4:05 p.m. at St. Louis, Mo. - Edward Jones Dome

Kansas 80 • 31-6

			Total	3-Ptr		Re	bound	ls					
##	Player		FG-FGA	FG-FGA	FT-FTA	Off	Def	Tot	PF	TP	Α	TO	Blk
00	Thomas Robinson	f	6-16	1-1	5-5	1	8	9	3	18	1	1	0
05	Jeff Withey	C	5-5	0-0	5-6	2	6	8	4	15	0	0	3
10	Tyshawn Taylor	g	10-19	0-5	2-4	0	6	6	2	22	5	3	0
15	Elijah Johnson	g	3-11	2-5	2-3	1	3	4	2	10	5	2	0
24	Travis Releford	g	4-6	1-2	2-4	1	2	3	1	11	0	1	0
02	Conner Teahan		0-1	0-1	0-0	0	1	1	1	0	1	0	0
04	Justin Wesley		1-1	0-0	0-0	1	0	1	0	2	0	0	0
40	Kevin Young		0-4	0-0	2-2	4	4	8	3	2	2	1	0
	Team					1	0	1					
	Totals		29-63	4-14	18-24	11	30	41	16	80	14	8	3
	FG % 1st Half: 18-32 3FG % 1st Half: 3-8 FT % 1st Half: 8-11	56.3% 37.5% 72.7%	2nd half:	1-6 16	.7% Ga	ame: ame: ame:	29-63 4-14 18-24	:	46.0% 28.6% 75.0%				

North Carolina 67 • 32-6

			Total	3-Ptr		Re	bound	ls					
##	Player		FG-FGA	FG-FGA	FT-FTA	Off	Def	Tot	PF	TP	Α	TO	Blk
31	John Henson	f	5-12	0-0	0-0	1	3	4	2	10	0	1	1
40	Harrison Barnes	f	5-14	0-5	3-5	1	3	4	4	13	4	3	0
44	Tyler Zeller	f	6-11	0-0	0-0	2	4	6	2	12	1	2	4
11	Stilman White	g	1-5	0-3	2-2	0	2	2	3	4	7	0	0
35	Reggie Bullock	g	2-6	1-5	0-0	1	6	7	2	5	2	2	0
15	P.J. Hairston		1-5	0-2	1-2	1	2	3	1	3	2	1	0
24	Justin Watts		2-3	1-2	0-0	0	0	0	2	5	2	1	0
43	James M McAdoo		6-8	0-0	3-3	1	3	4	1	15	0	0	1
	Team					1	4	5					
	Totals		28-64	2-17	9-12	8	27	35	17	67	18	10	6
	FG % 1st Half: 21-33	63.6%	2nd half: 7	7-31 22	.6% G	ame:	28-64		43.8%				
	3FG % 1st Half: 2-7					ame:	2-17		11.8%				
	FT % 1st Half: 3-5	60.0%	2nd half:	6-7 85	.7% G	ame:	9-12		75.0%				

Officials: Tony Greene, Doug Shows, James Breeding Technical fouls: Kansas-None. North Carolina-None. Attendance: 24107
2012 NCAA Tournament

Midwest Regional Final

Score by periods	1st	2nd	Total
Kansas	47	33	80
North Carolina	47	20	67

Ohio vs North Carolina 03/23/12 6:47 p.m. at St. Louis, Mo. - Edward Jones Dome

		Total	3-Ptr		Rel	oour	ıds							
##	Player	FG-FGA	FG-FGA	FT-FTA	Off	Def	Tot	PF	TP	Α	TO	Blk	Stl	Min
21	Jon Smith f	0-2	0-0	0-0	2	2	4	3	0	1	2	1	1	18
23	Ivo Baltic f	2-10	0-1	0-0	1	4	5	4	4	3	1	1	4	32
03	Walter Offutt g	10-18	6-10	0-1	0	4	4	5	26	2	1	1	1	40-
05	D.J. Cooper	3-20	1-10	3-3	2	0	2	3	10	6	4	0	2	42
15	Nick Kellogg	4-5	4-5	2-2	0	8	8	1	14	2	1	0	3	38
13	T.J. Hall	2-7	1-4	0-0	1	0	1	4	5	1	0	0	0	18
20	Ricardo Johnson	0-1	0-1	0-0	0	0	0	0	0	1	0	0	2	10
22	Stevie Taylor	0-1	0-1	0-0	0	0	0	0	0	0	1	0	0	3
30	Reggie Keely	2-7	0-0	2-2	0	2	2	2	6	1	3	0	0	24
	Team				1	3	4							
	Totals	23-71	12-32	7-8	7	23	30	22	65	17	13	3	13	225

FG % 1st Half: 8-35 22.9% 2nd half: 15-30 50.0% OT: 0-6 0.0% Game: 23-71 32.4% Padaball 3FG % 1st Half: 4-15 26.7% 2nd half: 8-13 61.5% OT: 0-4 0.0% Game: 12-32 37.5% Rebound: T% 1st Half: 2-2 100.0 2nd half: 3-4 75.0% OT: 2-2 100.0 Game: 7-8 87.5% 0 North Carolina 73 ● 32-5

			Total	3-Ptr		D =1	bour								
##	Player		FG-FGA	FG-FGA	FT-FTA	Off	Def	Tot	PF	TP	Α	TO	Blk	Stl	Min
31	John Henson	f	6-12	0-0	2-6	3	7	10	0	14	1	3	2	0	38
40	Harrison Barnes	f	3-16	2-9	4-6	1	6	7	2	12	4	5	0	0	40
44	Tyler Zeller	f	8-14	0-0	4-7	8	14	22	4	20	0	6	4	0	40-
11	Stilman White	g	0-4	0-1	2-2	0	0	0	3	2	6	0	0	1	32
35	Reggie Bullock	g	6-13	5-10	0-0	3	7	10	1	17	5	2	1	1	41
15	P.J. Hairston		1-4	0-2	0-0	1	0	1	2	2	0	2	0	1	8
24	Justin Watts		0-0	0-0	0-0	1	3	4	1	0	1	3	1	0	15
43	James Michael McAdoo		2-2	0-0	2-3	0	2	2	0	6	1	3	0	1	11
	Team					5	2	7							
	Totals		26-65	7-22	14-24	22	41	63	13	73	18	24	8	4	225

FG % 1st Half: 12-30 40.0% 2nd half: 12-31 38.7% OT: 2-4 50.0% Game: 26-65 40.0% Deadball 3FG % 1st Half: 2-8 25.0% 2nd half: 4-12 33.3% OT: 1-2 50.0% Game: 7-22 31.8% Rebound: FT % 1st Half: 3-5 60.0% 2nd half: 6-13 46.2% OT: 5-6 83.3% Game: 14-24 58.3% 4.1

Officials: Tom Eades, Don Dailey, Kelly Self Technical fouls: Ohio-None. North Carolina-None. Attendance: 2012 NCAA Tournament Midwest Regional Semifinal Offutt (Ohio) fouls out at 0:38 of OT.

Score by periods	1st	2nd	ОТ	Total
Ohio	22	41	2	65
North Carolina	29	34	10	73

Creighton vs North Carolina 03/18/12 5:30 pm at Greensboro Coliseum, Greensboro. NC

Cre	eighton 73 • 29-6													<u>41</u>	C
			Total	3-Ptr		Re	ebound	ds .							
##	Player		FG-FGA	FG-FGA	FT-FTA	Off	Def	Tot	PF	TP	Α	TO	Blk	Stl	Min
03	McDermott, Doug	f	8-19	1-4	3-4	4	5	9	3	20	1	3	0	1	35
00	Echenique, Gregory	С	6-9	0-0	0-1	3	3	6	2	12	0	- 1	2	0	27
10	Gibbs, Grant	g	0-4	0-0	2-2	0	10	10	2	2	4	1	1	2	32
12	Manigat, Jahenns	g	2-4	2-4	2-2	1	0	1	3	8	1	0	0	1	23
30	Young, Antoine	g	4-12	0-0	2-3	0	1	1	2	10	4	2	0	2	31
01	Chatman, Austin		0-2	0-0	0-0	0	0	0	2	0	1	1	0	0	12
02	Stormberg, Taylor		0-0	0-0	0-0	0	0	0	0	0	0	0	0	0	1
05	Jones, Josh		4-8	2-3	0-0	1	1	2	2	10	0	0	0	0	16
13	Ferrarini, Ross		0-0	0-0	0-0	0	0	0	0	0	0	0	0	0	1
20	Dorwart, Matthew		0-0	0-0	0-0	0	0	0	0	0	0	0	0	0	1
22	Dingman, Avery		1-2	0-1	0-0	0	2	2	0	2	0	0	0	1	5
31	Artino, Will		0-0	0-0	0-0	0	1	1	0	0	0	0	0	0	1
34	Wragge, Ethan		3-8	3-8	0-0	0	2	2	2	9	0	1	0	0	15
	Team					0	1	1							
	Totals		28-68	8-20	9-12	9	26	35	18	73	11	9	3	7	200
	FG % 1st Half: 15-40		2nd half: 13			ame:	28-68		11.2%						Deadba
	3FG % 1st Half: 2-8					ame:	8-20		10.0%					- 1	Rebound
	FT % 1st Half: 3-6	50.0%	2nd half: (6-6 100	.0% G	ame:	9-12	- 7	75.0%						- 1

North	Carolina	87	• 31-5

			Total	3-Ptr		Re	bound	İs							
##	Player		FG-FGA	FG-FGA	FT-FTA	Off	Def	Tot	PF	TP	Α	TO	Blk	Stl	Min
31	John Henson	f	5-13	0-0	3-3	1	9	10	1	13	2	1	4	1	28
40	Harrison Barnes	f	7-19	3-6	0-0	3	2	5	1	17	0	- 1	0	1	31
44	Tyler Zeller	f	4-7	0-0	3-3	0	6	6	3	11	0	0	1	0	25
05	Kendall Marshall	g	7-8	1-2	3-6	2	2	4	1	18	11	4	1	0	36
35	Reggie Bullock	g	5-7	3-5	0-2	1	7	8	1	13	2	1	0	0	32
11	Stilman White		0-0	0-0	2-2	0	0	0	0	2	1	- 1	0	0	5
14	Desmond Hubert		0-0	0-0	0-0	1	0	1	0	0	0	1	0	0	1
15	P.J. Hairston		1-3	1-3	1-2	1	3	4	0	4	0	0	0	0	16
21	Jackson Simmons		0-0	0-0	0-0	0	0	0	0	0	0	0	0	0	0+
24	Justin Watts		0-0	0-0	0-0	0	1	1	0	0	0	0	0	0	2
30	Patrick Crouch		0-0	0-0	0-0	0	0	0	0	0	0	0	0	0	0+
43	James M McAdoo		4-8	0-0	1-1	2	2	4	1	9	0	0	3	2	24
	Team					0	1	1							
	Totals		33-65	8-16	13-19	11	33	44	8	87	16	9	9	4	200
	FG % 1st Half: 18-33 54.5%	:	2nd half: 1	5-32 46	.9% Ga	ame:	33-65		60.8%						Deadball
	3FG % 1st Half: 4-9 44.4%					ame:	8-16		60.0%					F	Rebounds
	ET 9/ 1 at Half- 2 4 75 09/		2nd half 1	115 66	70/ 0	mo:	12 10		10 / 02						

Officials: Patrick Driscoll, Michael Stuart, Thomas O'Neill Technical fouls: Creighton-None. North Carolina-John Henson. Attendance: 18722

2012 NCAA Men's Basketball Championship - Third Round

ı	Score by periods	1st	2nd	Total
Ī	Creighton	35	38	73
ſ	North Carolina	43	44	87



2012 1st Round vs. Vermont

2011 Elite 8 vs. Kentucky

2011 Sweet 16 vs. Marquette 2011 2nd Round vs. Washington

#16 Vermont vs North Carolina 03/16/12 4:10 pm at Greensboro Coliseum, Greensboro, NC

2012 1st

						_									
			Total	3-Ptr		. Re	ebound	is .							
##	Player		FG-FGA	FG-FGA	FT-FTA	Off	Def	Tot	PF	TP	Α	TO	Blk	Stl	Min
02	Apfeld, Luke	f	2-6	1-1	0-0	4	4	8	2	5	0	1	0	1	17
23	Voelkel, Brian	f	0-3	0-1	0-0	0	6	6	3	0	1	3	0	2	33
34	Glass, Matt	f	5-10	0-4	0-0	0	3	3	3	10	0	1	0	0	22
12	Carissimo, Sandro	q	5-10	1-3	0-0	0	3	3	2	11	1	3	0	1	32
20	Bald, Brendan	g	1-5	0-2	0-0	0	- 1	- 1	3	2	0	2	1	- 1	20
04	McGlynn, Four		2-13	0-6	2-2	1	3	4	2	6	2	5	0	0	24
14	Elbaum, Josh		1-3	0-0	0-0	2	2	4	0	2	3	1	0	0	10
24	Santo, Chris		0-0	0-0	2-2	0	0	0	0	2	0	0	0	0	2
30	Bergmann, Pat		4-7	0-0	0-2	3	0	3	0	8	0	0	1	0	15
31	Rugg, Clancy		3-3	1-1	0-0	2	3	5	1	7	1	- 1	0	- 1	16
40	McKeaney, Ryan		1-1	0-0	0-0	0	0	0	0	2	0	0	0	0	2
42	Crenca, Ben		1-2	0-0	1-2	2	- 1	3	3	3	0	2	0	0	7
	Team					2	0	2				1			
	Totals		25-63	3-18	5-8	16	26	42	19	58	8	20	2	6	200
	FG % 1st Half: 11-29	37.9%	2nd half: 1	4-34 41	.2%	Same:	25-63	;	39.7%						Deadball
	3FG % 1st Half: 1-9	11.1%			.2%	Same:	3-18		16.7%					F	Rebounds
	FT % 1st Half: 2-2	100.0%	2nd half:	3-6 50	.0%	Game:	5-8		32.5%						3

North Carolina 77 • 30-5

	• • • • • •														
			Total	3-Ptr		Re	ebound	ds							
##	Player		FG-FGA	FG-FGA	FT-FTA	Off	Def	Tot	PF	TP	Α	TO	Blk	Stl	Min
40	Harrison Barnes	f	5-12	1-3	3-3	1	5	6	2	14	0	2	1	3	33
43	James M McAdoo	f	6-14	0-0	5-6	5	- 1	6	0	17	1	2	0	4	23
44	Tyler Zeller	f	4-9	0-0	9-10	6	9	15	1	17	2	3	4	- 1	29
05	Kendall Marshall	g	5-7	1-1	0-1	0	2	2	1	11	10	3	0	1	31
35	Reggie Bullock	9	2-9	2-6	1-2	0	3	3	2	7	0	0	1	3	28
11	Stilman White		0-0	0-0	0-0	0	0	0	1	0	0	0	0	0	8
14	Desmond Hubert		0-1	0-0	0-0	0	0	0	2	0	0	0	0	0	9
15	P.J. Hairston		3-9	1-6	0-0	0	0	0	0	7	0	0	0	- 1	15
21	Jackson Simmons		1-1	0-0	0-0	0	0	0	0	2	0	0	0	0	3
22	David Dupont		0-0	0-0	0-0	0	0	0	1	0	1	0	0	0	2
24	Justin Watts		1-2	0-1	0-2	3	1	4	0	2	0	1	0	1	15
30	Patrick Crouch		0-1	0-1	0-0	0	0	0	0	0	0	0	0	0	2
34	Stewart Cooper		0-0	0-0	0-0	0	0	0	0	0	0	0	0	0	2
	Team					0	1	1							
	Totals		27-65	5-18	18-24	15	22	37	10	77	14	11	6	14	200
	FG % 1st Half: 12-29	41.4%	2nd half: 1	5-36 41	.7% G	ame:	27-65		11.5%						Deadball
	3FG % 1st Half: 2-6					ame:	5-18		27.8%						Rebounds
	FT % 1st Half: 11-15	73.3%	2nd half:	7-9 77	'.8% G	ame:	18-24		75.0%						3

Officials: David Hall, Bill McCarthy, Lee Cassell Technical fouls: #16 Vermont-None. North Carolina-None. 2012 NCAA Men's Basketball Championship - Second Round

Score by periods	1st	2nd	Total
#16 Vermont	25	33	58
North Carolina	37	40	77

Kentucky vs North Carolina 3/27/11 5:05 p.m. at Prudential Center - Newark, N.J.

Kentucky 76 • 29-8

I.C	11tucky 70 4 25-0														
			Total	3-Ptr		Re	boun	ds .							_
##	Player		FG-FGA	FG-FGA	FT-FTA	Off	Def	Tot	PF	TP	Α	TO	Blk	Stl	ו∟
03	Jones, Terrence	f	5-9	1-2	0-1	0	7	7	2	11	1	4	2	1	
55	Harrellson, Josh	f	4-6	0-0	4-7	3	5	8	1	12	4	1	1	2	
01	Miller, Darius	9	4-7	2-3	1-1	2	1	3	3	11	2	1	1	1	
12	Knight, Brandon	9	7-18	5-11	3-5	2	5	7	1	22	4	3	0	3	
34	Liggins, DeAndre	9	4-11	2-4	2-2	0	2	2	2	12	4	3	1	3	
04	Hood, Jon		0-0	0-0	0-0	0	0	0	0	0	0	0	0	0	
20	Lamb, Doron		3-5	2-2	0-0	0	2	2	3	8	1	2	0	0	
30	Vargas, Eloy		0-0	0-0	0-0	0	1	1	1	0	0	0	0	0	
	Team					2	2	4							
	Totals		27-56	12-22	10-16	9	25	34	13	76	16	14	5	10	2

FG % 1st Half: 14-30 46.7% 2nd half: 13-26 50.0% Game: 27-56 48.2% 3FG % 1st Half: 6-11 54.5% 2nd half: 6-11 54.5% Game: 12-22 54.5% FT % 1st Half: 4-7 57.1% 2nd half: 6-9 66.7% Game: 10-16 62.5%

North Carolina 69 • 29-8

			Total	3-Ptr		Rel	ooun	ds							
##	Player		FG-FGA	FG-FGA	FT-FTA	Off	Def	Tot	PF	TP	Α	TO	Blk	Stl	_1
31	John Henson	f	2-4	0-0	0-0	1	8	9	5	4	0	2	0	1	
40	Harrison Barnes	f	7-19	2-9	2-3	1	5	6	3	18	2	4	1	1	
44	Tyler Zeller	f	9-12	0-0	3-3	2	7	9	2	21	1	2	4	0	
01	Dexter Strickland	g	4-9	0-0	3-3	3	1	4	2	11	2	0	0	3	
05	Kendall Marshall	g	2-10	1-5	2-2	0	3	3	1	7	8	3	0	4	
02	Leslie McDonald		1-4	0-2	0-0	1	0	1	3	2	0	1	0	0	
24	Justin Watts		0-0	0-0	0-0	0	0	0	0	0	0	0	0	0	
25	Justin Knox		2-4	0-0	2-4	3	0	3	1	6	0	1	0	0	
	Team					0	1	1							
	Totals		27-62	3-16	12-15	11	25	36	17	69	13	13	5	9	2

FG % 1st Half: 11-30 36.7% 2nd half: 16-32 50.0% Game: 27-62 43.5% 3FG % 1st Half: 2-7 28.6% 2nd half: 1-9 11.1% Game: 3-16 18.8% FT % 1st Half: 6-8 75.0% 2nd half: 6-7 85.7% Game: 12-15 80.0%

Officials: Pat Driscoll Randy McCall Verne Harris Officials: Pat Driscoli, Randy McCali, Verne Harris Technical fouls: Kentucky-None. North Carolina-None. Attendance: 18278 NCAA East Regional Final

Score by periods	1st	2nd	Total
Kentucky	38	38	76
North Carolina	30	39	69

Marquette vs North Carolina 3/25/11 7:15 p.m. at Prudential Center - Newark, N.J.

Marguette 63 • 22-15

			lotal	3-Ptr		Ret	ooun	ds .							
##	Player		FG-FGA	FG-FGA	FT-FTA	Off	Def	Tot	PF	TP	Α	TO	Blk	Stl	Min
12	WILLIAMS, Erik	f	0-0	0-0	0-0	0	0	0	1	0	0	1	0	0	6
33	BUTLER, Jimmy	f	6-12	0-3	2-4	3	3	6	1	14	2	0	1	1	36
42	OTULE, Chris	С	0-4	0-0	0-0	4	4	8	1	0	0	1	2	0	20
01	JOHNSON-ODOM, Darius	q	2-9	0-3	3-5	1	3	4	3	7	0	4	0	0	25
23	BUYCKS, Dwight	q	0-2	0-1	0-0	0	2	2	1	0	0	3	0	0	21
02	BLUE, Vander		0-2	0-0	2-2	0	0	0	1	2	1	1	0	1	16
05	CADOUGAN, Junior		3-8	0-1	4-4	0	2	2	2	10	5	1	0	0	20
21	FULCE, Joseph		0-2	0-2	0-0	0	1	1	0	0	0	0	2	0	8
22	JONES, Jamail		0-2	0-1	0-0	0	1	1	0	0	0	1	0	0	2
32	CROWDER, Jae		5-12	1-4	0-0	4	4	8	4	11	0	4	3	1	27
45	FROZENA, Robert		1-1	1-1	0-0	0	0	0	0	3	0	0	0	0	1
54	GARDNER, Davante		6-9	0-0	4-5	4	2	6	3	16	0	2	0	1	18
	Team					2	2	4							
	Totals		23-63	2-16	15-20	18	24	42	17	63	8	18	8	4	200

FG % 1st Half: 6-30 20.0% 2nd half: 17-33 51.5% Game: 23-63 36.5% 3F6 % 1st Half: 0-8 0.0% 2nd half: 2-18 25.0% Game: 2-16 12.5% FT % 1st Half: 3-6 50.0% 2nd half: 12-14 85.7% Game: 15-20 75.0%

North Carolina 81 • 29-7

		Total	3-PLF		Ret	Journ	ius .							
##	Player	FG-FGA	FG-FGA	FT-FTA	Off	Def	Tot	PF	TP	Α	TO	Blk	Stl	Min
31	John Henson f	7-16	0-1	0-3	3	9	12	1	14	0	0	5	1	32
40	Harrison Barnes f	7-18	3-7	3-4	7	2	9	4	20	1	0	2	1	30
44	Tyler Zeller f	9-19	0-0	9-10	7	5	12	3	27	4	1	0	3	27
01	Dexter Strickland g	3-4	0-0	2-2	0	1	1	1	8	3	0	0	4	34
05	Kendall Marshall g	3-5	1-2	0-0	0	4	4	3	7	7	2	1	2	35
02	Leslie McDonald	2-8	1-3	0-0	2	2	4	1	5	0	1	0	0	21
03	Daniel Bolick	0-0	0-0	0-0	0	0	0	0	0	0	0	0	0	1
13	Van Hatchell	0-1	0-1	0-0	0	1	1	0	0	0	1	0	0	1
15	Stewart Cooper	0-0	0-0	0-0	0	0	0	1	0	0	0	0	0	1
22	David Dupont	0-0	0-0	0-0	0	0	0	0	0	0	0	0	0	1
24	Justin Watts	0-0	0-0	0-0	0	0	0	0	0	0	0	0	0	1
25	Justin Knox	0-1	0-0	0-2	0	1	1	2	0	0	2	0	0	14
30	Patrick Crouch	0-1	0-1	0-0	0	0	0	0	0	0	0	0	0	1
32	D.J. Johnston	0-1	0-1	0-0	0	0	0	0	0	0	0	0	0	1
	Team				3	1	4							
	Totals	31-74	5-16	14-21	22	26	48	16	81	15	7	8	11	200

FG % 1st Half: 18-40 45.0% 2nd half: 13-34 38.2% Game: 31-74 41.9% 3FG % 1st Half: 2-6 33.3% 2nd half: 3-10 30.0% Game: 5-16 31.3% FT% 1st Half: 2-7 28.6% 2nd half: 12-14 85.7% Game: 14-21 67.3%

Officials: Mark Whitehead, Joe DeRosa, Tony Padilla Technical fouls: Marquette-CROWDER, Jae. North Carolina-None. Attendance: NCAA East Regional Semifinal

 1st
 2nd
 Total

 15
 48
 63

 40
 41
 81
 Score by periods Marquette North Carolina

Washington vs North Carolina 3/20/11 12:15 p.m. at Charlotte, N.C.(Time Warner Cable Arena)

Washington 83 • 24-11

2011

16

			Total	3-Ptr		Rel	oour	ıds					_		
##	Player		FG-FGA	FG-FGA	FT-FTA	Off	Def	Tot	PF	TP	Α	TO	Blk	Stl	Min
11	Bryan-Amaning, Matt	f	7-14	0-0	0-0	3	5	8	3	14	1	2	1	2	29
22	Holiday, Justin	f	2-6	0-0	0-0	1	0	1	1	4	1	3	0	0	23
05	N'Diaye, Aziz	С	2-3	0-0	0-0	5	6	11	4	4	1	0	0	0	20
02	Thomas, Isaiah	g	5-15	0-2	2-2	1	1	2	2	12	8	3	0	2	33
15	Suggs, Scott	g	3-6	2-4	0-0	0	2	2	3	8	0	1	0	0	17
01	Overton, Venoy		1-3	0-0	3-3	0	1	1	2	5	2	1	0	1	12
23	Wilcox, C.J.		4-9	3-5	0-0	0	1	1	0	11	2	0	0	0	19
31	Ross, Terrence		7-10	3-5	2-2	1	5	6	2	19	0	3	1	1	24
44	Gant, Darnell		2-6	2-3	0-0	2	4	6	3	6	2	0	0	0	23
	Team					1	1	2							
	Totals		33-72	10-19	7-7	14	26	40	20	83	17	13	2	6	200

FG % 1st Half: 18-40 45.0% 2nd half: 15-32 46.9% Game: 33-72 45.8% 3FG % 1st Half: 6-13 46.2% 2nd half: 4-6 66.7% Game: 10-19 52.6% FT % 1st Half: 3-3 100.0 2nd half: 4-4 100.0 Game: 7-7 100.0

Deadball Rebounds 2

North Carolina 86 • 28-7

		TOLAI	3=PU		. Rei	bouil	ius							
##	Player	FG-FGA	FG-FGA	FT-FTA	Off	Def	Tot	PF	TP	Α	TO	Blk	Stl	Min
31	John Henson	4-12	0-0	2-5	4	6	10	1	10	0	1	4	2	36
40	Harrison Barnes	9-19	4-7	0-0	0	2	2	2	22	2	3	0	3	36
44	Tyler Zeller	8-14	0-0	7-7	3	2	5	3	23	0	1	1	2	33
01	Dexter Strickland	5-8	0-0	3-4	1	5	6	2	13	1	0	0	0	29
05	Kendall Marshall	3-6	1-2	6-7	1	4	5	0	13	14	4	0	0	37
02	Leslie McDonald	2-5	1-3	0-0	2	1	3	1	5	1	0	0	0	16
24	Justin Watts	0-1	0-0	0-0	1	0	1	0	0	0	0	0	0	4
25	Justin Knox	0-1	0-0	0-0	0	1	1	0	0	0	0	0	0	9
	Team				0	4	4							
	Totals	31-66	6-12	18-23	12	25	37	9	86	18	9	- 5	7	200

FG % 1st Half: 16-36 44.4% 2nd half: 15-30 50.0% Game: 31-66 47.0% 3FG % 1st Half: 3-8 37.5% 2nd half: 3-4 75.0% Game: 6-12 50.0% FT % 1st Half: 9-13 6)-2% 2nd half: 9-19 90.0% Game: 18-23 78.3%

Officials: Doug C. Shows, Steve Olson, Don Daily Technical fouls: Washington-None. North Carolina-None. Attendance: 18329 3rd Round, 2011 NCAA Tournament - East Region

Score by periods	19	t	2nd	Total
Washington	4.	5	38	83
North Coulling	1	1	42	06

Deadball Rebounds



2011 1st Round vs. LIU 2009 National Championship vs. Michigan State 2009 National Semifinal vs. Villanova 2009 Elite Eight vs. Oklahoma

Long Island vs North Carolina 3/18/11 7:15 p.m. at Charlotte, N.C.(Time Warner Cable Arena) 2011 1st

Long Island 87 • 27-6

			Total	3-Ptr		Rel	ooun	ds							
##	Player		FG-FGA	FG-FGA	FT-FTA	Off	Def	Tot	PF	TP	Α	TO	Blk	Stl	Min
01	OLASEWERE, Jamal	f	7-17	0-4	1-4	0	5	5	5	15	3	2	0	1	22
42	BOYD, Julian	f	7-15	2-3	2-3	3	9	12	1	18	3	2	0	2	28
00	JOHNSON, Kyle	g	1-9	0-5	6-6	1	3	4	4	8	1	1	0	1	20
12	GARNER, C.J.	g	7-13	0-0	2-2	0	2	2	1	16	3	1	0	1	28
24	HICKS, David	g	2-8	2-6	0-0	1	1	2	5	6	0	3	0	2	25
11	BRICKMAN, Jason		1-8	1-7	0-0	2	2	4	2	3	8	3	0	2	24
21	MAYORGA, Arnold		1-5	1-2	1-2	4	0	4	3	4	0	1	0	0	8
23	CULPO, Michael		2-6	2-4	3-4	2	0	2	2	9	1	1	0	1	24
32	ONYECHI, Kenny		3-4	0-0	2-4	0	1	1	5	8	0	0	1	1	21
	Team					3	0	3							i
	Totals		31-85	8-31	17-25	16	23	39	28	87	19	14	1	11	200

FG % 1st Half: 16-41 39.0% 2nd half: 15-44 34.1% Game: 31-85 36.5% 3FG % 1st Half: 4-14 28.6% 2nd half: 4-17 23.5% Game: 8-31 25.8% FT % 1st Half: 6-9 66.7% 2nd half: 11-16 68.8% Game: 17-25 6.0.2%

North Carolina 102 • 27-7

			Total	3-Ptr		Rel	oour	ds							
##	Player	F	FG-FGA	FG-FGA	FT-FTA	Off	Def	Tot	PF	TP	Α	TO	Blk	Stl	Min
31	John Henson	f	10-16	0-0	8-10	4	7	11	3	28	1	3	6	0	28
40	Harrison Barnes	f	9-19	2-10	4-6	3	13	16	2	24	3	4	0	2	35
44	Tyler Zeller	f	9-14	0-0	14-19	3	6	9	3	32	1	2	3	0	34
01	Dexter Strickland	9	3-6	0-0	3-5	1	1	2	1	9	4	4	0	1	30
05	Kendall Marshall	9	1-2	1-1	0-0	0	2	2	3	3	10	2	0	0	31
02	Leslie McDonald		0-7	0-5	2-2	0	4	4	3	2	2	1	1	0	21
03	Daniel Bolick		0-0	0-0	0-0	0	1	1	0	0	0	0	0	0	1
13	Van Hatchell		0-0	0-0	0-0	0	1	1	0	0	0	0	0	0	1
22	David Dupont		0-1	0-1	0-0	0	0	0	0	0	0	0	0	0	1
24	Justin Watts		1-1	0-0	0-0	1	2	3	0	2	0	1	0	0	7
25	Justin Knox		1-1	0-0	0-0	0	3	3	4	2	0	1	0	0	10
32	D.J. Johnston		0-0	0-0	0-0	0	0	0	0	0	0	0	0	0	1
	Team					0	2	2							
	Totals	Т	34-67	3-17	31-42	12	42	54	19	102	21	18	10	3	200

FG % 1st Half: 19-36 52.8% 2nd half: 15-31 48.4% Game: 34-67 50.7% 3FG % 1st Half: 1-6 16.7% 2nd half: 2-11 18.2% Game: 3-17 17.6% FT % 1st Half: 14-16 87.5% 2nd half: 17-26 65.4% Game: 31-42 73.8%

Deadball Rebounds 7,1

Officials: Doug C. Shows, Ed E. Hightower, Lamont Simpson Technical fouls: Long Island-OLASEWERE, Jamal. North Carolina-None. Attendance: 16852 2nd Round, 2011 NCAA Tournament - East Region

Score by periods	1st	2nd	Total
Long Island	42	45	87
North Carolina	53	49	102

Michigan State vs North Carolina 4/6/09 9:21PM at Ford Field, Detroit, MI

Michigan State 72 • 31-7

	•		Total	. 3-Ptr		Re	boun	ds .							
##	Player		FG-FGA	FG-FGA	FT-FTA	Off	Def	Tot	PF	TP	Α	TO	Blk	Stl	Min
02	Morgan, Raymar	f	1-2	0-0	2-2	1	0	1	5	4	0	1	0	0	19
10	Roe, Delvon	f	1-1	0-0	0-1	2	6	8	3	2	0	- 1	- 1	0	17
14	Suton, Goran	С	7-10	3-4	0-0	3	8	11	3	17	0	3	2	0	31
01	Lucas, Kalin	g	4-12	0-1	6-8	0	0	0	2	14	7	6	0	0	35
05	Walton, Travis	g	0-2	0-0	2-2	0	1	1	3	2	3	4	0	0	24
00	lbok, Idong		0-0	0-0	0-0	0	1	1	0	0	0	0	0	0	1
03	Allen, Chris		0-8	0-7	3-5	1	0	1	2	3	1	0	0	0	17
13	Thornton, Austin		0-1	0-0	2-2	0	3	3	1	2	0	0	0	0	3
15	Summers, Durrell		4-10	2-6	3-4	2	3	5	1	13	2	2	- 1	0	21
22	Dahlman, Isaiah		1-1	0-0	0-0	1	0	1	0	2	0	0	0	0	1
23	Green, Draymond		2-2	0-0	3-5	2	5	7	3	7	0	2	0	1	12
25	Crandell, Jon		0-0	0-0	0-0	0	0	0	0	0	0	0	0	0	1
34	Lucious, Korie		2-5	2-5	0-0	0	0	0	3	6	0	2	0	0	14
40	Herzog, Tom		0-0	0-0	0-0	0	0	0	0	0	0	0	1	0	1
41	Gray, Marquise		0-1	0-0	0-0	1	0	1	2	0	0	0	0	0	3
	Team					0	2	2							
	Totals		22-55	7-23	21-29	13	29	42	28	72	13	21	5	-1	200
	FG % 1st Half: 12-27	44.4% 2r	nd half: 10)-28 35.	7% Ga	me:	22-55	4	0.0%						Deadball

40.0% 2nd half: 3-13 23.1% 66.7% 2nd half: 15-20 75.0%

3-Ptr

2009

North Caroli	na 89 • 34-4
--------------	--------------

##	Player		FG-FGA	FG-FGA	FT-FTA	Off	Def	Tot	PF	TP	Α	TO	Blk	StI	Min
21	Deon Thompson	f	3-8	0-0	3-4	0	3	3	4	9	0	2	0	0	23
50	Tyler Hansbrough	f	6-14	0-2	6-10	1	6	7	3	18	2	2	0	0	34
05	LÁWSON, Ty	g	3-10	0-3	15-18	0	4	4	0	21	6	1	0	8	37
14	Danny Green	g	2-4	2-3	0-0	2	1	3	5	6	4	2	0	1	24
22	Wayne Ellington	g	7-12	3-3	2-2	2	2	4	2	19	0	0	0	0	35
02	CAMPBELL, Marc		0-1	0-0	0-0	0	1	1	0	0	0	0	0	0	1
04	FRASOR, Bobby		1-2	0-1	0-0	1	0	1	3	2	1	0	0	0	23
11	Larry Drew II		0-1	0-0	0-0	0	0	0	0	0	0	0	0	0	4
15	J.B. Tanner		0-0	0-0	0-0	0	0	0	0	0	0	0	0	0	1
24	Justin Watts		1-2	0-0	0-0	1	0	1	0	2	0	0	0	0	1
32	Ed Davis		5-7	0-0	1-4	2	6	8	4	11	0	0	0	0	14
35	Patrick Moody		0-0	0-0	0-0	0	0	0	0	0	0	0	0	0	1
40	Mike Copeland		0-0	0-0	0-0	0	0	0	0	0	0	0	0	0	1
44	Tyler Zeller		0-0	0-0	1-2	0	1	1	1	1	0	0	0	0	1
	Team					2	0	2							
	Totals		28-61	5-12	28-40	11	24	35	22	89	13	7	0	9	200
	FG % 1st Half: 18-34 52.9%	2r	nd half: 10	-27 37)% Gai	me: 2	8-61	4	5.9%					Г	Deadhall

Rehounds

FG % 1st Half: 4-9 44.4% 2nd half: 1-3 33.3% Game: 28-01 45.7% FT % 1st Half: 15-19 78.9% 2nd half: 13-21 61.9% Game: 28-04 70.0%

Officials: Tom O'Neill, Curtis Shaw, Tony Greene Technical fouls: Michigan State-None. North Carolina-None. Attendance: 72922 Two day attendance total: 145,378 Ty Lawson - 8 steals most ever in championship game

Score by periods	1st	2nd	Total
Michigan State	34	38	72
North Carolina	55	34	89

Villanova vs North Carolina 4/4/09 9:21PM at Ford Field, Detroit, MI

FG % 1st Half: 16-41 39.0%

Team

Totals



##	Player	FG-FGA	FG-FGA	FT-FTA	Off	Def	Tot	PF	TP	Α	TO	Blk	Stl
20	CLARK, Shane f	3-4	0-0	0-0	1	5	6	4	6	0	0	1	1
22	ANDERSON, Dwayne f	2-12	0-6	2-2	4	7	11	5	6	0	2	0	3
33	CUNNINGHAM, Dante f	5-13	0-0	2-2	7	5	12	5	12	1	3	0	1
01	REYNOLDS, Scottie g	6-18	3-11	2-3	1	3	4	3	17	5	1	0	1
15	REDDING, Reggie g	5-9	2-3	3-3	3	1	4	3	15	0	4	1	0
00	PENA, Antonio	0-1	0-0	0-0	1	2	3	2	0	0	0	1	0
10	FISHER, Corey	5-19	0-4	3-6	2	5	7	2	13	2	2	0	0
24	STOKES, Corey	0-3	0-3	0-0	0	3	3	2	0	0	0	0	1
	Team				3	0	3						
	Totals	26-79	5-27	12-16	22	31	53	26	69	8	12	3	7

2nd half: 10-38 3FG % 1st Half: 2-12 FT % 1st Half: 6-9 North Carolina 83 • 33-4

ı	то.	DIL	ابت

D R€

North Strong St. Co.														
			Total	3-Ptr										
##	Player		FG-FGA	FG-FGA	FT-FTA	Off	Def	Tot	PF	TP	Α	TO	Blk	Stl
21	Deon Thompson	f	2-6	0-0	2-3	1	3	4	4	6	0	1	2	0
50	Tyler Hansbrough	f	5-13	0-1	8-12	3	8	11	4	18	1	2	0	4
05	LAWSON, Ty	g	5-11	2-4	10-17	1	6	7	3	22	8	4	0	2
14	Danny Green	g	4-11	4-10	0-0	1	2	3	4	12	1	1	3	0
22	Wayne Ellington	g	7-14	5-7	1-2	2	7	9	0	20	4	2	0	0
04	FRASOR, Bobby		0-1	0-0	0-0	5	2	7	2	0	1	1	0	0
11	Larry Drew II		0-0	0-0	0-0	0	0	0	0	0	1	0	0	0
32	Ed Davis		2-5	0-0	1-3	1	4	5	2	5	0	0	1	0
44	Tyler Zeller		0-1	0-0	0-0	0	0	0	1	0	0	1	0	0

11-22 22-37

48 20

14 34

83 16 12

25-62 FG % 1st Half: 16-33 48.5% 3FG % 1st Half: 6-11 54.5% FT % 1st Half: 11-15 73.3% 2nd half: 9-29 2nd half: 5-11 2nd half: 11-22 45.5% Game: 50.0%

Officials: Karl Hess, Scott Thomley, Patrick Driscoll Technical fouls: Villanova-None. North Carolina-None. Attendance: 72456

Score by periods	1st	2nd	Total
Villanova	40	29	69
North Carolina	49	34	83

Oklahoma vs North Carolina 3/29/09 4:05 p.m. at Memphis, Tenn. (FedExForum)

Oklahoma 60 • 30-6

			Total	3-Ptr		Re	boun	ds .							
##	Player		FG-FGA	FG-FGA	FT-FTA	Off	Def	Tot	PF	TP	Α	TO	Blk	Stl	Min
23	Griffin, Blake	f	9-12	0-0	5-8	6	10	16	4	23	1	3	0	0	38
32	Griffin, Taylor	f	2-6	0-1	0-0	1	1	2	5	4	0	3	0	0	37
05	Crocker, Tony	g	2-8	0-5	0-0	0	1	1	3	4	1	1	0	3	25
13	Warren, Willie	g	6-16	2-9	4-4	0	1	1	1	18	3	4	0	1	36
20	Johnson, Austin	g	1-5	0-2	0-0	0	1	1	4	2	3	2	0	1	29
11	Leary, Omar		0-1	0-1	0-0	0	0	0	1	0	1	0	0	0	5
12	Pattillo, Juan		4-5	0-0	1-4	3	3	6	1	9	0	2	0	1	24
21	Allen, Orlando		0-0	0-0	0-0	0	0	0	0	0	0	0	0	0	2
34	Davis, Cade		0-1	0-1	0-0	0	0	0	1	0	0	0	0	0	4
	Team					2	2	4				1			
	Totals		24-54	2-19	10-16	12	19	31	20	60	9	16	0	6	200

Game: 24-54 Game: 2-19 Game: 10-16 FG % 1st Half: 8-22 3FG % 1st Half: 0-9 FT % 1st Half: 7-11

> Total 3-Ptr

North Carolina 72 • 32-4

		IUlai	. J-F ti		. 1/6	Douil	us .							
##	Player	FG-FGA	FG-FGA	FT-FTA	Off	Def	Tot	PF	TP	Α	TO	Blk	Stl	Min
21	Deon Thompson	5-9	0-0	0-0	0	1	1	3	10	2	2	0	1	26
50	Tyler Hansbrough	2-4	0-0	4-4	0	6	6	2	8	3	2	0	2	26
05	Ty Lawson	6-13	2-4	5-6	0	5	5	2	19	5	1	1	3	36
14		6-9	2-4	4-4	2	1	3	2	18	1	0	1	1	32
22	Wayne Ellington	3-9	1-5	2-2	0	3	3	0	9	1	3	0	0	34
02	Marc Campbell	0-0	0-0	0-0	0	0	0	0	0	0	1	0	0	2
04	Bobby Frasor	0-0	0-0	0-0	1	2	3	4	0	0	1	0	0	13
11	Larry Drew II	1-2	0-1	0-0	1	0	1	0	2	0	0	0	0	2
15	J.B. Tanner	0-0	0-0	0-0	0	0	0	0	0	0	0	0	0	1
24	Justin Watts	0-0	0-0	0-0	0	0	0	0	0	0	0	0	0	4
32	Ed Davis	2-4	0-0	0-0	1	2	3	4	4	0	1	0	2	16
35	Patrick Moody	0-0	0-0	0-0	0	0	0	0	0	0	0	0	0	1
40	Mike Copeland	0-0	0-0	0-0	0	0	0	0	0	0	0	0	0	1
44	Tyler Zeller	1-1	0-0	0-0	1	1	2	2	2	1	1	0	0	6
_	Team				0	0	0							
	Totals	26-51	5-14	15-16	6	21	27	19	72	13	12	2	9	200

FG % 1st Half: 13-30 43.3% 2nd half: 13-21 61.9% 3FG % 1st Half: 2-7 28.6% 2nd half: 3-7 42.9% FT % 1st Half: 4-4 100.0% 2nd half: 11-12 91.7% Game: 26-51 51.0% Game: 5-14 35.7% Game: 15-16 93.8%

Officials: Tom Eades, Verne Harris, John Huges Technical fouls: Oklahoma-None. North Carolina-None. Attendance: 17025 NCAA South Regional Championship

Score by periods 1st 2nd Total 23 37 60 32 40 North Carolina



2009 Sweet 16 vs. Gonzaga 2009 2nd Round vs. LSU 2009 1st Round vs. Radford 2008 National Semifinal vs. Kansas

Gonzaga vs North Carolina 3/27/09 9 p.m. at Memphis, Tenn. (FedExForum)

2009 16

Gonzaga 77 • 28-6

			Total	3-Ptr									_	-	
##	Player		FG-FGA	FG-FGA	FT-FTA	Off	Def	Tot	PF	TP	Α	TO	Blk	StI	Min
05	DAYE, Austin	f	3-8	2-3	2-2	0	11	11	4	10	2	3	4	0	32
42	HEYTVELT, Josh	f	5-9	0-1	4-8	0	0	0	4	14	0	3	0	0	29
02	PARGO, Jeremy	g	6-10	1-3	3-4	1	2	3	4	16	2	3	0	1	29
15	BOULDIN, Matt	g	3-10	0-5	1-1	0	4	4	1	7	0	2	0	1	30
22	DOWNS, Micah	g	5-7	2-4	0-0	1	3	4	3	12	2	1	1	3	28
03	GOODSON, Demetri		1-3	0-0	1-2	1	1	2	3	3	1	0	0	0	19
11	SORENSON, Andrew		0-1	0-1	1-2	0	0	0	0	1	0	0	0	0	2
32	GRAY, Steven		3-9	1-5	0-0	0	1	1	0	7	3	0	0	1	26
45	FOSTER, Will		0-0	0-0	0-0	0	0	0	0	0	0	0	0	0	1
50	BROWN, Ira		1-1	1-1	4-4	0	3	3	0	7	0	0	0	0	4
	Team					1	2	3							
	Totals	٦	27-58	7-23	16-23	4	27	31	19	77	10	12	5	6	200

FG % 1st Half: 16-33 48.5% 2nd half: 11-25 44.0% Game: 27-58 46.6% 3FG % 1st Half: 6-13 46.2% 2nd half: 1-10 10.0% Game: 7-23 30.4% FT % 1st Half: 4-6 66.7% 2nd half: 12-17 70.6% Game: 16-23 69.6%

North Carolina 98 • 31-4

		Total	3-Ptr		Re	boun	as							
Player		FG-FGA	FG-FGA	FT-FTA	Off	Def	Tot	PF	TP	Α	TO	Blk	StI	Min
Deon Thompson	f	2-8	0-0	1-4	0	3	3	2	5	0	1	0	0	18
Tyler Hansbrough	f	8-10	0-0	8-9	3	7	10	2	24	0	2	0	2	34
Ty Lawson	g	7-9	3-4	2-3	0	4	4	3	19	9	1	0	1	27
Danny Green	g	5-11	3-6	0-0	0	3	3	4	13	7	2	2	4	28
Wayne Ellington	g	7-13	2-6	3-4	0	7	7	2	19	4	3	0	0	30
Marc Campbell		0-0	0-0	0-0	0	0	0	0	0	0	0	0	0	1
Bobby Frasor		2-2	2-2	0-0	0	3	3	1	6	1	0	1	0	20
Larry Drew II		1-2	1-1	0-3	0	0	0	1	3	0	0	0	0	8
J.B. Tanner		0-1	0-0	0-0	0	0	0	1	0	1	0	0	0	2
Justin Watts		0-0	0-0	0-0	0	1	1	0	0	0	0	0	0	3
Jack Wooten		0-0	0-0	0-0	0	0	0	0	0	0	0	0	0	2
Ed Davis		2-6	0-0	1-4	3	2	5	0	5	1	0	1	1	20
Mike Copeland		0-2	0-0	0-0	1	1	2	1	0	0	0	0	0	2
Tyler Zeller		2-4	0-0	0-0	2	0	2	0	4	0	0	0	0	5
Team					2	0	2							
Totals		36-68	11-19	15-27	11	31	42	17	98	23	9	4	8	200
	Deon Thompson Tyler Hansbrough Ty Lawson Danny Green Wayne Ellington Marc Campbell Bobby Frasor Larry Drew II J.B. Tanner Justin Watts Jack Wooten Ed Davis Mike Copeland Tyler Zeller Team	Deon Thompson f Tyler Hansbrough f Tyle Hansbrough f Tyl Lawson g Danny Green g Wayne Ellington g Marc Campbell Bobby Frasor Larry Drew II J.B. Tanner Justin Watts Jack Wooten Ed Davis Mike Copeland Tyler Zeller Team	Player FG-FGA Deon Thompson f 2-8 Tyler Hansbrough f 8-10 Tyler Hansbrough g 8-10 Tyler Hansbrough g 7-9 Danny Green g 5-11 Wayne Ellington g 7-13 Marc Campbell 0-0 0-0 Bobby Frasor 2-2 Larry Drew II 1-2 J.B. Tanner 0-1 Justin Watts 0-0 Jack Wooten 0-0 2e Ed Davis 2-6 Mike Copeland 0-2 Tyler Zeller 2-4 Team	Player FG-FGA FG-FGA Deon Thompson f 2-8 0-0 Tyler Hansbrough f 8-10 0-0 Tyle Hansbrough g 8-11 3-6 Danny Green g 5-11 3-6 Wayne Ellington g 7-13 2-6 Marc Campbell 0-0 0-0 0-0 Bobby Frasor 2-2 2-2 2-2 Larry Drew II 1-2 1-1 Justin Watts 0-1 0-0 Jack Wooten 0-0 0-0 Ed Davis 2-6 0-0 Mike Copeland 0-2 0-0 Tyler Zeller 2-4 0-0	Player FG-FGA FG-FGA FT-FTA Deon Thompson f 2-8 0-0 1-4 Tyler Hansbrough f 8-10 0-0 8-9 Tyle Hansbrough g 8-10 0-0 8-9 Tyle Jawson g 7-13 3-6 0-0 Danny Green g 7-13 2-6 3-4 Marc Campbell 0-0 0-0 0-0 0-0 Bobby Frasor 2-2 2-2 2-0 0-0 Larry Drew II 1-2 1-1 0-3 Justin Watts 0-0 0-0 0-0 Justin Watts 0-0 0-0 0-0 Jack Wooten 0-0 0-0 0-0 Ed Davis 2-6 0-0 1-4 Mike Copeland 0-2 0-0 0-0 Tyler Zeller 2-4 0-0 0-0	Player FG-FGA FG-FGA FT-FTA Off Deon Thompson f 2-8 0-0 1-4 0 Tyler Hansbrough f 8-10 0-0 8-9 3 Ty Lawson g 7-9 3-4 2-3 0 Danny Green g 5-11 3-6 0-0 0 Wayne Ellington g 7-13 2-6 3-4 0 Marc Campbell 0-0 0-0 0-0 0 0 Bobby Frasor 2-2 2-2 2-0 0 0 Larry Drew II 1-2 1-1 0-3 0 Justin Watts 0-0 0-0 0-0 0 Justin Watts 0-0 0-0 0-0 0 Ed Davis 2-6 0-0 0-0 0 Ed Davis 2-6 0-0 1-1 All Mike Copeland 0-2 0-0 0-0 0 Team 0-0 0-0	Player FG-FGA FG-FGA FT-FTA Off Def Deon Thompson f 2-8 0-0 1-4 0 3 Tyler Hansbrough f 8-10 0-0 8-9 3 7 Ty Lawson g 7-9 3-4 2-3 0 4 Danny Green g 5-11 3-6 0-0 0 3 Wayne Ellington g 7-13 2-6 3-4 0 0 Marc Campbell 0-0 0-0 0-0 0 0 0 0 Bobby Frasor 2-2 2-2 2-0 0 0 0 0 Justin Watts 0-1 0-0 0-0 0 0 0 0 Jack Wooten 0-0 0-0 0-0 0 0 0 0 Ed Davis 2-6 0-0 1-1 4 3 2 Both Copeland 0-2 0-0 0-0 0 1	Player FG-FGA FG-FGA FT-FTA Off Det Tot Deon Thompson f 2-8 0-0 1-4 0 3 3 7 10 Tyler Hansbrough f 8-10 0-0 8-9 3 7 10 Tyle wson g 7-9 3-4 2-3 0 4 4 Danny Green g 5-11 3-6 0-0 0 3 3 7 7 7 Marc Campbell 0-0 0-0 0-0 0	Player FG-FGA FG-FGA FT-FTA Off Det Tot PF Deon Thompson f 2-8 0-0 1-4 0 3 3 2 Tyler Hansbrough f 8-10 0-0 8-9 3 7 10 2 Ty Lawson g 7-9 3-4 2-3 0 4 4 3 3 4 Wayne Ellington g 7-13 2-6 3-4 0 7 7 2 Marc Campbell 0-0 0-0 0-0 0<	Player	Player	Player FG-FGA FG-FGA FT-FTA Off Def Tot PF TP A TO	Player FG-FGA FG-FGA FT-FTA Off Def Tot PF TP A TO Blk	Player

FG % 1st Half: 19-32 59.4% 2nd half: 17-36 3FG % 1st Half: 6-9 66.7% 2nd half: 5-10 FT % 1st Half: 9-18 50.0% 2nd half: 6-9

Officials: Scott Thornley, John Higgins, Mark Whitehead Technical fouls: Gonzaga-None. North Carolina-None. Attendance: 17103 NCAA South Regional – Semifinal Game 2

Score by periods	1st	2nd	Total
Gonzaga	42	35	77
North Carolina	53	45	98

LSU vs North Carolina 03/21/09 5:45 p.m. at Greensboro, N.C. - Greensboro Coliseum

LS															41
			Total	3-Ptr		Re	boun	ds						Щ.	
##	Player		FG-FGA	FG-FGA	FT-FTA	Off	Def	Tot	PF	TP	Α	TO	Blk	StI	Min
01	Mitchell, Tasmin	f	8-14	0-0	2-2	2	4	6	3	18	4	3	0	1	31
21	Johnson, Chris	С	4-6	0-0	0-0	1	5	6	4	8	0	5	4	0	31
05	Thornton, Marcus	g	10-22	5-11	0-0	4	2	6	4	25	1	3	0	1	35
11	Spencer,Bo	g	3-9	2-6	0-0	1	2	3	1	8	2	2	0	0	34
14	Temple,Garrett	g	2-8	1-3	1-2	4	3	7	3	6	4	2	0	2	38
02	Graham, Delwan		0-0	0-0	0-0	0	0	0	0	0	0	0	0	0	1
04	Bass,Chris		0-0	0-0	0-0	0	0	0	0	0	0	0	0	0	3
13	Martin, Terry		1-3	1-2	0-0	0	0	0	0	3	1	0	0	0	11
20	Kinsley,Zach		0-0	0-0	0-0	0	0	0	0	0	0	0	0	1	1
24	Warren,Storm		0-1	0-0	0-0	0	0	0	0	0	0	0	0	0	1
30	Farrer, Alex		0-0	0-0	0-0	0	0	0	0	0	0	0	0	0	1
32	Thornton, Quintin		1-1	0-0	0-2	2	1	3	1	2	0	0	0	0	13
	Team					2	0	2							
	Totals		29-64	9-22	3-6	16	17	33	16	70	12	15	4	5	200

North Carolina 84 • 30-4

		lotai	3-Ptr											
##	Player	FG-FGA	FG-FGA	FT-FTA	Off	Def	Tot	PF	TP	Α	TO	Blk	StI	Min
14	Danny Green f	3-10	1-4	1-1	2	4	6	1	8	2	1	2	2	32
21	Deon Thompson f	3-3	0-0	0-0	1	0	1	2	6	0	1	0	0	15
50	Tyler Hansbrough f	6-11	0-0	3-6	3	5	8	3	15	1	3	0	2	34
05	Lawson,Ty g	7-13	2-3	7-7	1	0	1	0	23	6	0	0	2	31
22	Wayne Ellington g	9-16	3-6	2-2	1	2	3	0	23	4	2	1	2	37
04	Frasor,Bobby	0-0	0-0	0-0	0	2	2	2	0	0	1	0	3	17
11	Larry Drew II	0-0	0-0	0-0	0	0	0	0	0	0	0	0	0	3
24	Justin Watts	0-0	0-0	0-0	0	0	0	0	0	0	1	0	0	1
32	Ed Davis	4-6	0-0	1-2	1	6	7	1	9	0	1	2	0	25
40	Mike Copeland	0-0	0-0	0-0	0	0	0	0	0	0	0	0	0	1
44	Tyler Zeller	0-0	0-0	0-0	0	1	1	0	0	0	0	0	0	4
	Team				2	1	3							
	Totals	32-59	6-13	14-18	11	21	32	9	84	13	10	5	11	200

FG % 1st Half: 16-31 51.6% 2nd half: 16-28 57.1% 3FG % 1st Half: 1-4 25.0% 2nd half: 5-9 55.6% FT % 1st Half: 5-7 71.4% 2nd half: 9-11 81.8%

Officials: Karl Hess, Pat Driscoll, Doug Sirmons Technical fouls: LSU-None. North Carolina-None Attendance: 22479

Score by periods 1st 2nd Total 29 41 **70** 38 46 **84**

Radford vs North Carolina 03/19/09 3:01 p.m. at Greensboro Coliseum - Greensboro, N.C.

Radford 58 • 21-12

		Total	3-Ptr		Re	boun	ds							
##	Player	FG-FGA	FG-FGA	FT-FTA	Off	Def	Tot	PF	TP	Α	TO	Blk	Stl	Min
30	Martin,Phillip f	0-2	0-0	0-0	0	0	0	4	0	2	3	0	1	15
40	Lynch-Flohr, Joey f	5-17	0-0	2-2	7	4	11	3	12	2	1	0	0	28
45	Parakhouski,Artsiom c	3-15	0-0	4-6	5	5	10	3	10	0	2	2	2	31
11	Johnson,Amir g	5-14	2-5	0-0	0	2	2	2	12	3	5	0	3	38
24	Thomas, Kenny g	4-14	2-6	1-2	0	7	7	2	11	1	6	0	1	36
01	McEachin, Chris	3-9	1-3	0-0	1	3	4	1	7	1	0	1	1	27
10	Wilder,Cole	0-0	0-0	0-0	0	0	0	0	0	0	0	0	0	2
15	Mitchell, Daniel	0-1	0-1	0-0	0	2	2	0	0	0	0	0	0	2
23	Jenkins,Jamar	0-3	0-2	0-0	0	0	0	0	0	0	0	0	0	3
33	Hall,Eric	2-5	0-0	2-4	5	5	10	2	6	0	1	3	1	18
	Team				2	0	2							
	Totals	22-80	5-17	9-14	20	28	48	17	58	9	18	6	9	200

FG % 1st Half: 15-38 3FG % 1st Half: 4-7 FT % 1st Half: 0-2 39.5% 57.1% 0.0%

North Carolina 101 • 29-4

		Total	3-Ptr		Rel	boun	ds							
##	Player	FG-FGA	FG-FGA	FT-FTA	Off	Def	Tot	PF	TP	Α	TO	Blk	Stl	Min
14	Danny Green f	6-14	1-3	2-2	5	5	10	0	15	1	0	0	3	29
21	Deon Thompson f	3-9	0-0	0-0	3	5	8	2	6	2	0	2	2	21
50	Tyler Hansbrough f	5-16	0-1	12-12	3	2	5	1	22	- 1	3	0	4	20
04	Frasor,Bobby g	3-4	1-1	0-0	0	2	2	0	7	3	1	0	2	24
22	Wayne Ellington g	11-16	3-5	0-1	3	5	8	1	25	3	3	1	0	30
11	Larry Drew II	1-3	0-2	0-0	0	3	3	4	2	5	1	0	0	19
15	J.B. Tanner	0-2	0-2	0-0	0	0	0	0	0	0	0	0	0	5
24	Justin Watts	0-1	0-0	0-0	0	2	2	0	0	2	2	0	0	9
30	Jack Wooten	0-1	0-0	0-0	0	1	1	0	0	0	1	0	0	2
32	Ed Davis	5-7	0-0	5-7	2	3	5	3	15	0	0	4	0	19
35	Patrick Moody	0-1	0-0	0-0	1	2	3	0	0	0	1	0	0	2
40	Mike Copeland	2-7	0-0	1-1	1	1	2	0	5	0	0	0	0	7
44	Tyler Zeller	2-3	0-0	0-1	1	7	8	2	4	0	0	1	0	13
	Team				1	1	2							
	Totals	38-84	5-14	20-24	20	39	59	13	101	17	12	8	11	200

FG % 1st Half: 21-42 50.0% 2nd half: 17-42 40.5% 3FG % 1st Half: 2-7 28.6% 2nd half: 3-7 42.9% FT % 1st Half: 9-10 90.0% 2nd half: 11-14 78.6%

Officials: Pat Driscoll, Doug Sirmons, Jeff Anderson Technical fouls: Radford-None. North Carolina-None. Attendance: 20226

Score by periods	1st	2nd	Total
Radford	34	24	58
North Carolina	53	48	101

KANSAS vs North Carolina 4/5/08 7:58pm at ALAMODOME, SAN ANTONIO, TX

KANSAS 84 • 36-3

2009

1st

N/	NSAS 84 • 36-3															
				Total	3-Ptr		Re	boun	ds						_	
##	Player			FG-FGA	FG-FGA	FT-FTA	Off	Def	Tot	PF	TP	Α	то	Blk	Stl	Min
00	ARTHUR, Darrell		f	3-9	0-0	0-0	0	9	9	2	6	2	3	4	0	32
32	JACKSON, Darnell		f	5-6	0-0	2-2	1	3	4	3	12	2	0	0	2	17
03	ROBINSON, Russell		g	2-5	1-4	2-2	0	4	4	2	7	4	1	0	3	30
15	CHALMERS, Mario		g	5-10	1-3	0-2	0	4	4	3	11	3	2	0	3	31
25	RUSH, Brandon		g	11-17	2-7	1-2	3	4	7	2	25	2	3	1	0	32
02	TEAHAN, Conner			0-0	0-0	0-0	0	0	0	0	0	0	0	0	0	0+
04	COLLINS, Sherron			4-9	1-1	2-2	1	3	4	4	11	4	7	0	1	30
10	CASE, Jeremy			0-0	0-0	0-0	0	0	0	1	0	0	0	0	0	1
14	REED, Tyrel			0-0	0-0	0-0	0	0	0	0	0	0	0	0	0	0+
24	KAUN, Sasha			2-4	0-0	0-0	0	0	0	3	4	0	1	0	0	10
45	ALDRICH, Cole			2-4	0-0	4-4	4	3	7	1	8	0	2	4	1	17
54	KLEINMANN, Matt			0-0	0-0	0-0	0	0	0	0	0	0	0	0	0	0+
	Team						2	1	3							
	Totals			34-64	5-15	11-14	11	31	42	21	84	17	19	9	10	200
3	FG % 1st Half: 18-33 FG % 1st Half: 4-6 FT % 1st Half: 4-6	54.5% 66.7% 66.7%	2r	d half: 1	3-31 51.6 1-9 11.1 7-8 87.5	1% Gai	me:	34-64 5-15 11-14	3	3.1% 3.3% 8.6%						Deadball ebounds 2

2008

North Carolina 66 • 36-3

			Total	3-Ptr		Re	boun	ds							
##	Player		FG-FGA	FG-FGA	FT-FTA	Off	Def	Tot	PF	TP	Α	TO	Blk	Stl	Min
21	Deon Thompson	f	2-4	0-0	3-4	0	4	4	2	7	0	1	0	0	25
50	Tyler Hansbrough	f	6-13	0-1	5-6	6	3	9	3	17	1	3	0	2	36
01	GINYARD, Marcus	g	0-3	0-2	0-0	1	2	3	1	0	2	1	0	0	32
05	LAWSON, Ty	g	2-8	1-2	4-4	1	2	3	1	9	2	2	0	0	28
22	Wayne Ellington	g	8-21	1-9	1-1	2	4	6	3	18	0	3	1	3	33
02	CAMPBELL, Marc		0-0	0-0	0-0	0	0	0	0	0	0	0	0	0	0+
11	Quentin Thomas		0-2	0-0	0-0	0	1	1	1	0	2	1	0	1	14
13	Will Graves		0-2	0-1	0-0	1	0	1	0	0	0	1	0	0	3
14	Danny Green		6-13	3-9	0-0	1	4	5	3	15	0	5	1	1	21
15	J.B. Tanner		0-0	0-0	0-0	0	0	0	0	0	0	0	0	0	0+
24	Surry Wood		0-0	0-0	0-0	0	0	0	0	0	0	0	0	0	0+
30	Jack Wooten		0-0	0-0	0-0	0	0	0	0	0	0	0	0	0	0+
32	Alex Stepheson		0-1	0-0	0-0	0	0	0	0	0	0	1	1	0	7
40	Mike Copeland		0-0	0-0	0-0	0	0	0	0	0	0	0	0	0	1
	Team					1	0	1							
	Totals		24-67	5-24	13-15	13	20	33	14	66	7	18	3	7	200

FG % 1st Half: 9-31 29.0% 2nd half: 15-36 41.7% Game: 24-67 35.8% 3FG % 1st Half: 2-9 22.2% 2nd half: 3-15 20.0% Game: 5-24 20.8% FT % 1st Half: 7-7 10.0% 2nd half: 6-8 75.0% Game: 13-15 86.7%

Officials: Tony Greene, Tom Eades, Verne Harris Technical fouls: KANSAS-None. North Carolina-None. Attendance: 43718 National Semifinal #2

L	Score by periods	1st	2nd	Total
ĺ	KANSAS	44	40	84
ſ	North Carolina	27	39	66



2008 Elite 8 vs. Louisville 2008 Sweet 16 vs. Washington State 2008 2nd Round vs. Arkansas 2008 1st Round vs. Mount St. Mary's

2008

Louisville Cardinals vs North Carolina 03-29-08 9:05 p.m. at Charlotte, N.C. (Bobcats Arena)

2008 E-8

2008

Louisville Cardinals 73 • 27-9

			Total	3-Ptr		Re	boun	ds							
##	Player		FG-FGA	FG-FGA	FT-FTA	Off	Def	Tot	PF	TP	Α	TO	Blk	Stl	Min
01	WILLIAMS, Terrence	f	6-12	1-3	1-1	1	3	4	3	14	3	4	1	1	35
03	PALACIOS, Juan	f	0-2	0-2	0-0	0	0	0	0	0	1	2	0	0	11
04	PADGETT, David	С	1-5	0-0	4-4	5	3	8	3	6	6	3	2	2	34
33	McGEE, Andre	g	1-3	1-3	1-2	0	1	1	1	4	1	0	0	3	25
34	SMITH, Jerry	g	7-12	3-7	0-1	1	0	1	2	17	1	1	0	1	32
02	KNOWLES, Preston		3-4	0-1	0-1	0	0	0	2	6	0	0	1	0	13
05	CLARK, Earl		5-7	0-0	2-4	4	5	9	1	12	1	7	1	0	29
10	SOSA, Edgar		5-7	1-3	1-1	0	0	0	5	12	2	1	0	0	15
32	CARACTER, Derrick		1-3	0-0	0-2	2	1	3	2	2	0	1	0	0	5
43	FARLEY, Terrance		0-0	0-0	0-0	0	0	0	0	0	0	0	0	0	1
	Team					0	1	1							
	Totals		29-55	6-19	9-16	13	14	27	19	73	15	19	5	7	200
	FG % 1st Half: 14-27 51.9% FG % 1st Half: 2-8 25.0% FT % 1st Half: 2-5 40.0%	2n	d half: 4-	-28 53.6 -11 36.4 -11 63.6	1% Gai	ne:	29-55 6-19 9-16	3	2.7% 1.6% 6.3%						Deadball ebounds 2

North Carolina 83 • 36-2

NO	itii Carolilla 63 • 36-2														
			Total	3-Ptr		Re	boun	ds .							
##	Player		FG-FGA	FG-FGA	FT-FTA	Off	Def	Tot	PF	TP	Α	TO	Blk	Stl	Min
01	Ginyard, Marcus	f	3-5	0-0	0-2	2	5	7	3	6	2	0	0	2	35
21	Deon Thompson	f	5-9	0-0	0-0	1	1	2	4	10	1	1	0	1	18
50	Tyler Hansbrough	f	12-17	0-0	4-5	7	6	13	3	28	1	5	0	2	38
05	Lawson, Ty	g	2-5	1-3	6-6	0	2	2	0	11	9	4	0	1	31
22	Wayne Ellington	g	5-14	1-4	2-2	2	3	5	1	13	0	2	0	1	36
11	Quentin Thomas		0-0	0-0	0-0	0	0	0	1	0	2	1	0	0	10
14	Danny Green		2-6	1-4	6-6	1	1	2	4	11	1	1	0	2	23
32	Alex Stepheson		2-2	0-0	0-0	0	0	0	1	4	0	0	0	0	9
	Team					2	0	2							
	Totals		31-58	3-11	18-21	15	18	33	17	83	16	14	0	9	200

FG % 1st Half: 18-31 58.1% 2nd half: 13-27 48.1% Game: 31-58 53.4% 3FG % 1st Half: 2-6 33.3% 2nd half: 1-5 20.9% Game: 3-11 27.5% FT% 1st Half: 6-8 75.0% 2nd half: 12-13 92.3% Game: 18-21 87.5%

Officials: Edward Corbett, Scott Thornley, Terry Wymer Technical fouls: Louisville Cardinals-None. North Carolina-None. Attendance: 19092 2008 NCAA Division I Men's Basketball Tournament East Regional Final

Score by periods	1st	2nd	Total
Louisville Cardinals	32	41	73
North Carolina	44	39	83

Washington State vs North Carolina 03-27-08 7:27 p.m. at Charlotte Bobcats Arena (Charlotte, NC)

Washington State 47 • 26-9

			Total	3-Ptr		Re	boun	ds							
##	Player		FG-FGA	FG-FGA	FT-FTA	Off	Def	Tot	PF	TP	Α	то	Blk	Stl	Min
34	Cowgill, Robbie	f	1-7	0-0	0-0	2	6	8	5	2	0	0	0	1	31
11	Baynes, Aron	С	6-8	0-0	2-4	3	5	8	5	14	0	1	0	2	27
02	Low, Derrick	g	6-16	2-9	0-0	0	0	0	2	14	1	2	0	0	37
10	Rochestie, Taylor	g	1-8	0-1	0-0	1	0	1	2	2	2	- 1	0	2	38
25	Weaver, Kyle	g	3-13	0-3	4-8	0	7	7	2	10	5	4	3	1	37
04	Koprivica, Nikola		0-0	0-0	0-0	1	0	1	- 1	0	1	- 1	0	0	4
21	Cross, Jeremy		0-0	0-0	0-0	0	0	0	0	0	0	0	0	0	1
32	Harmeling, Daven		0-2	0-2	3-3	0	3	3	0	3	0	- 1	0	0	12
42	Henry, Chris		1-2	0-0	0-0	0	0	0	0	2	0	0	0	0	1
52	Forrest, Caleb		0-1	0-1	0-0	0	0	0	1	0	0	0	2	0	12
	Team					2	2	4							
	Totals		18-57	2-16	9-15	9	23	32	18	47	9	10	5	6	200
	FG % 1st Half: 9-26 34.6 FG % 1st Half: 1-5 20.0 FT % 1st Half: 2-4 50.0	0% 2r	nd half: 1	-31 29.0 -11 9.1 -11 63.0	1% Gai	me:	18-57 2-16 9-15	1:	1.6% 2.5% 0.0%						Deadball ebounds 3

North Carolina 68 • 35-2

			Total	3-Ptr		Re	boun	ds							
##	Player		FG-FGA	FG-FGA	FT-FTA	Off	Def	Tot	PF	TP	Α	TO	Blk	StI	Min
01	Ginyard, Marcus	f	0-1	0-0	0-0	1	1	2	2	0	4	0	0	0	27
21	Deon Thompson	f	3-5	0-0	0-0	2	6	8	4	6	- 1	3	0	0	19
50	Tyler Hansbrough	f	6-15	0-1	6-10	3	6	9	3	18	- 1	3	1	1	36
05	Lawson, Ty	g	5-11	1-3	1-2	0	5	5	- 1	12	0	2	0	0	26
22	Wayne Ellington	g	4-13	1-4	4-4	2	6	8	3	13	0	3	0	1	31
02	Campbell, Marc		0-1	0-1	0-0	0	0	0	0	0	0	0	0	0	1
11	Quentin Thomas		0-1	0-1	0-0	0	0	0	- 1	0	4	0	0	0	13
13	Will Graves		0-0	0-0	0-0	0	0	0	0	0	0	0	0	0	1
14	Danny Green		6-10	3-5	0-0	2	3	5	- 1	15	1	2	1	3	23
15	J.B. Tanner		0-0	0-0	0-0	0	0	0	0	0	0	0	0	0	1
24	Surry Wood		0-0	0-0	0-0	0	0	0	0	0	0	0	0	0	1
30	Jack Wooten		0-0	0-0	0-0	0	0	0	0	0	0	0	0	0	1
32	Alex Stepheson		1-1	0-0	2-3	1	4	5	1	4	0	0	3	0	18
35	Patrick Moody		0-0	0-0	0-0	0	0	0	0	0	0	0	0	0	1
40	Mike Copeland		0-0	0-0	0-0	0	0	0	0	0	0	0	0	0	1
	Team					3	1	4							
	Totals		25-58	5-15	13-19	14	32	46	16	68	11	13	5	5	200
	FG % 1st Half: 13-27 48.1	% 2n	d half: 12	-31 38.7	7% Gai	me:	25-58	4	3.1%						Deadball
	FG % 1st Half: 4-6 66.7			-9 11.			5-15		3.3%					F	ebounds
	FT % 1st Half: 5-8 62.5	5% 2n	d half: 8-	11 72.	7% Gai	me:	13-19	6	8.4%						2,1

Officials: Timothy Higgins, John Hughes, Raymond Perone Technical fouls: Washington State-None. North Carolina-None. Attendance: 19092 First Semifinal of NCAA East Regional in Charlotte, N.C.

Score by periods	1st	2nd	Total
Washington State	21	26	47
North Carolina	35	33	68

Arkansas vs North Carolina 3/23/08 5:20pm at RBC Cen				
Arkansas 77 • 23-12				
Dieves	Total 3-	Ptr	Rebounds	

			lotai	3-Ptr		Re	boun	as .					_		
##	Player		FG-FGA	FG-FGA	FT-FTA	Off	Def	Tot	PF	TP	Α	TO	Blk	StI	Min
13	WEEMS, Sonny	f	8-20	1-6	2-2	1	0	1	2	19	3	4	0	1	36
33	HUNTER, Vincent	f	0-2	0-1	0-0	1	0	1	0	0	0	2	1	0	8
05	TOWNES, Darian	С	5-8	0-0	5-10	5	4	9	1	15	0	1	2	0	28
00	ERVIN, Gary	g	2-8	1-3	4-5	1	2	3	3	9	4	0	0	1	30
21	BEVERLEY, Patrick	g	6-8	1-3	1-2	0	4	4	3	14	3	1	0	0	33
03	THOMAS, Charles		3-4	1-1	2-2	0	0	0	1	9	1	0	0	1	16
12	BRITT, Marcus		1-2	1-2	2-2	0	0	0	1	5	0	0	0	0	12
14	WELSH, Stefan		0-1	0-1	0-0	0	0	0	0	0	0	0	0	0	4
15	WASHINGTON, Michael		2-5	0-1	0-0	3	1	4	1	4	0	1	0	1	13
22	RAKESTRAW, Nate		0-0	0-0	0-0	0	0	0	0	0	0	0	0	0	2
23	PATSATSIA, Levan		0-0	0-0	0-0	0	1	1	0	0	0	0	0	0	2
25	COX, Stephen		1-1	0-0	0-0	1	0	1	0	2	0	0	0	1	1
51	HILL, Steven		0-0	0-0	0-0	0	0	0	1	0	0	0	0	0	15
	Team					2	1	3							
	Totals		28-59	5-18	16-23	14	13	27	13	77	11	9	3	5	200

FG % 1st Half: 10-28 35.7% 2nd half: 18-31 58.1% Game: 28-59 47.5% 3FG % 1st Half: 1-9 11.1% 2nd half: 4-9 44.4% Game: 5-18 27.8% FT % 1st Half: 5-10 50.0% 2nd half: 11-13 84.6% Game: 16-23 69.6%

North Carolina 108 • 34-2

			Total	3-Ptr		Re	boun	ds							
##	Player		FG-FGA	FG-FGA	FT-FTA	Off	Def	Tot	PF	TP	Α	TO	Blk	StI	Min
01	GINYARD, Marcus	f	2-3	0-1	0-0	1	2	3	2	4	6	3	0	0	28
21	Deon Thompson	f	8-8	0-0	0-0	0	- 1	1	4	16	3	2	3	0	21
50	Tyler Hansbrough	f	6-14	0-0	5-7	4	6	10	3	17	1	- 1	0	1	31
05	LAWSON, Ty	g	6-9	2-4	5-5	0	4	4	2	19	7	0	0	0	24
22	Wayne Ellington	g	8-12	2-4	2-4	1	2	3	0	20	1	0	0	0	25
02	CAMPBELL, Marc		1-1	1-1	0-0	0	0	0	1	3	1	0	0	0	2
11	Quentin Thomas		3-3	0-0	0-0	0	0	0	1	6	4	0	0	2	13
13	Will Graves		1-1	1-1	0-0	0	- 1	1	1	3	0	0	0	0	6
14	Danny Green		3-7	2-5	0-0	2	0	2	1	8	4	0	0	0	20
15	J.B. Tanner		0-0	0-0	0-0	0	0	0	0	0	0	0	0	0	2
24	Surry Wood		0-0	0-0	0-0	0	0	0	0	0	0	- 1	0	0	2
30	Jack Wooten		0-0	0-0	0-0	0	0	0	0	0	1	0	0	0	2
32	Alex Stepheson		5-5	0-0	0-1	2	3	5	3	10	0	0	2	0	20
35	Patrick Moody		0-1	0-0	0-0	0	0	0	0	0	0	0	0	0	2
40	Mike Copeland		1-1	0-0	0-0	0	- 1	1	0	2	0	0	0	0	2
	Team					1	- 1	2							
	Totals		44-65	8-16	12-17	11	21	32	18	108	28	7	5	3	200
	FG % 1st Half: 19-31 61.3% FG % 1st Half: 4-9 44.4%			-34 73. -7 57.			44-65 8-16		7.7%						Deadball tebounds
	FT % 1st Half: 9-12 75.0%			-5 60.0			12-17		0.6%						2

Officials: Ed Corbett, Verne Harris, Dwayne Gladden Technical fouls: Arkansas-None. North Carolina-None. Attendance: 19477

Score by periods	1st	2nd	Total
Arkansas	26	51	77
North Carolina	51	57	108

Mount St. Mary's vs North Carolina
3/21/08 7:10pm at RBC Center, Raleigh NC

			Total	3-Ptr		Re	ooun	ds							
##	Player		FG-FGA	FG-FGA	FT-FTA	Off	Def	Tot	PF	TP	Α	TO	Blk	StI	Min
40	ATUPEM, Sam	f	2-7	0-0	0-0	2	1	3	2	4	1	1	0	1	20
45	MITCHELL, Markus	f	3-4	0-0	1-2	0	4	4	4	7	2	2	0	0	27
01	GOODE, Jeremy	g	4-12	2-5	5-6	2	0	2	2	15	5	2	0	0	33
02	VANN, Chris	g	7-14	1-6	1-1	0	0	0	1	16	1	0	0	0	28
11	HOLLAND, Will	g	1-5	1-3	0-0	1	0	1	3	3	0	3	0	1	11
00	CAJOU, Jean		4-10	2-5	3-3	1	0	1	0	13	1	0	0	3	26
03	BEIDLER, Kelly		4-7	1-2	1-2	0	3	3	2	10	4	3	0	1	26
05	BROWN, Pierre		1-1	0-0	0-0	0	1	1	0	2	1	0	0	0	2
10	ATUPEM, Shawn		1-2	0-0	0-0	0	1	1	2	2	0	2	0	0	14
12	ASHCROFT, Matt		1-2	0-1	0-0	0	0	0	0	2	0	1	0	1	2
20	JONES, Kevin		0-0	0-0	0-0	0	0	0	0	0	1	1	0	0	2 2 2 5
30	KENNY, Ed		0-0	0-0	0-0	0	0	0	0	0	0	0	0	0	2
34	JACKSON, Tayvon		0-0	0-0	0-0	0	0	0	1	0	0	0	0	0	2
50	LOUGHRY, Jason		0-1	0-0	0-0	0	0	0	1	0	0	0	1	0	5
	Team					3	3	6							
	Totals		28-65	7-22	11-14	9	13	22	18	74	16	15	1	7	200
	FG % 1st Half: 17-35 48.6% FG % 1st Half: 4-11 36.4%	2r	d half: 3	-30 36.1 -11 27.3	3% Gai	me:	28-65 7-22	3	3.1% 1.8%						Deadbal
	FT % 1st Half: 3-4 75.0%	2r	d half 8	-10 80 (0% Gai	me: '	11-14	7	8.6%						- 1

North Carolina 113 • 33-2

			Total	3-Ptr		Rel	boun	ds							
##	Player		FG-FGA	FG-FGA	FT-FTA	Off	Def	Tot	PF	TP	Α	то	Blk	Stl	Min
01	GINYARD, Marcus	f	1-4	0-0	1-2	2	2	4	3	3	- 1	0	0	1	14
21	Deon Thompson	f	6-8	0-0	3-4	4	4	8	2	15	0	0	- 1	1	19
50	Tyler Hansbrough	f	9-13	0-0	3-5	3	3	6	0	21	2	- 1	2	2	26
05	LAWSON, Ty	g	7-9	2-3	5-6	0	1	1	1	21	4	0	0	4	18
22	Wayne Ellington	g	6-10	2-4	2-2	1	5	6	2	16	3	2	0	0	22
02	CAMPBELL, Marc		0-0	0-0	0-0	0	0	0	0	0	3	2	0	1	5
11	Quentin Thomas		1-1	0-0	0-0	0	0	0	- 1	2	6	0	0	1	17
13	Will Graves		2-6	1-3	2-2	2	4	6	1	7	2	1	0	1	13
14	Danny Green		1-7	0-3	0-0	1	5	6	0	2	3	2	0	0	21
15	J.B. Tanner		1-3	1-2	0-0	0	0	0	0	3	0	0	0	0	5
24	Surry Wood		1-1	0-0	0-0	0	0	0	1	2	0	0	0	0	5
30	Jack Wooten		2-2	1-1	0-0	0	0	0	1	5	1	0	1	0	5
32	Alex Stepheson		5-6	0-0	2-2	4	4	8	1	12	0	0	0	0	18
35	Patrick Moody		0-0	0-0	2-2	0	1	1	1	2	0	0	0	0	5
40	Mike Copeland		1-1	0-0	0-0	0	0	0	2	2	0	1	0	0	7
	Team					1	1	2							
	Totals		43-71	7-16	20-25	18	30	48	16	113	25	9	4	11	200
3	FG % 1st Half: 22-38 FG % 1st Half: 3-8 FT % 1st Half: 13-16	37.5% 2r	nd half: 4	-33 63.4 i-8 50.4 '-9 77.4	0% Gar	ne:	43-71 7-16 20-25	4	0.6% 3.8% 0.0%						Deadball Rebounds 2

Officials: Paul Jenssen, Fred Davis, Gary Prager Technical fouls: Mount St. Mary's-None. North Carolina-None. Attendance: 19477

Score by periods	1st	2nd	Total
Mount St. Mary's	41	33	74
North Carolina	60	53	113



2007 Elite 8 vs. Georgetown 2007 Sweet 16 vs. USC 2007 2nd Round vs. Michigan State 2007 1st Round vs. Eastern Kentucky

## Player Name																3U-6	TORS: Georgetown 30-
03 SUMMERS, DaJuan f 7-10 2-3 4-4 0 6 6 1 20 0 3 2 1 35 32 GREEN, Jeff f 10-17 1-1 1-3 0 9 9 1 22 3 1 1 2 42 2 55 HIBBERT, Roy c 6-10 0-0 1-1 5 6 11 4 13 4 1 6 1 31 2 42 2 2 1 3 7 1 1 9 7 1 0 0 38 2 1 38 6 1 2 38 6 1 1 2 3 1 1 9 7 1 0 0 38 2 1 38 6 1 1 3 1 2 3 1 1 9 7 1 0 0 38 2 1 38 6 1 1 3 1 2 3 1 3 1 1 9 7 1 0 0 38 2 1 38 6 1 1 3 1 2 3 1 1 9 7 1 0 0 38 2 1 38 6 1 1 3 1 2 3 1 1 9 7 1 0 0 38 2 1 3 1 3 1 2 3 1 1 9 7 1 0 0 38 2 1 3 1 3 1 2 3 1 1 9 7 1 0 0 38 2 1 3 1 3 1 2 3 1 3 1 1 9 7 1 0 0 38 2 1 3 1 3 1 1 9 7 1 0 0 38 2 1 3 1 3 1 1 9 7 1 0 0 38 2 1 3 1 3 1 1 9 7 1 0 0 38 2 1 3 1 3 1 1 9 7 1 0 0 38 2 1 3 1 1 1 1 1 1 1 1 1 1 1 1 1 1 1 1 1										NDS	BOU	RE		3-PT	TOT-FG		-
12 12 13 14 15 15 15 15 15 15 15	## 1		MIN	s		TO	A	TP	PF	TOT	DE	A OF	FT-FT		FG-FGA F		Player Name
15 HIBBERT, Roy	01		35	1	2	3	0	20	1				4-4	2-3	7-10	. f	UMMERS, DaJuan
12 WALLACE, Jonathan. g	22 (42	2	1	1	3	22	1						10-17	. f	REEN, Jeff
21 SAPP, Jessie	03														6-10	. с	IIBBERT, Roy
10 MACKLIN, Vernon	13 1		38	0	0	1	7	19	1	3	1	2	2-2	3-4			
DS RIVERS, Jezemiah 0-1 0-0 1-2 0 1 1 1 1 2 2 1 0 17 33 EWING, Patrick 2-5 0-2 0-0 0 2 2 4 4 2 0 1 0 17 TEAM 38-66 8-14 12-18 11 27 38 18 96 26 10 11 4 225 TOTAL FG4 1st Half: 19-32 59.4% 2nd Half: 15-27 55.6% 0T: 4-7 57.1% Game: 57.6% DEADS 39-F. FG4 1st Half: 19-32 59.4% 2nd Half: 15-27 55.6% 0T: 4-7 57.1% Game: 57.6% DEADS 57 FT THOW % 1st Half: 2-5 40.0% 2nd Half: 3-4 75.0% 0T: 7-9 77.8% Game: 66.7% 1 TOTAL FG4 1st Half: 19-32 59.4% 2nd Half: 3-4 75.0% 0T: 7-9 77.8% Game: 57.1% REBS F Throw % 1st Half: 2-5 40.0% 2nd Half: 3-4 75.0% 0T: 7-9 77.8% Game: 66.7% 1 TOTAL FG4 1st Half: 2-5 40.0% 2nd Half: 3-4 75.0% 0T: 7-9 77.8% Game: 57.1% REBS F Throw % 1st Half: 2-5 40.0% 2nd Half: 3-4 75.0% 0T: 7-9 77.8% Game: 66.7% 1 TOTAL FG4 1st Half: 2-5 40.0% 2nd Half: 3-4 75.0% 0T: 7-9 77.8% Game: 67.6% DEADS FG-FGA FG-FGA FT-FTA OF DE TOT PF TP A TO BLK S MIN MARCH MARC	34 1																
33 EWING, Patrick 2-5 0-2 0-0 0 2 2 4 4 2 0 1 0 17 TEAM	15																
TEAM	21 1																
TOTAL FG% 1st Half: 19-32 59.4% 2nd Half: 15-27 55.6% OT: 4-7 57.1% Game: 57.6% DEADB 3-9t. FG% 1st Half: 4-6 66.7% 2nd Half: 4-7 57.1% OT: 0-1 0.0% Game: 57.1% REBS F Throw % 1st Half: 2-5 40.0% 2nd Half: 3-4 75.0% OT: 7-9 77.8% Game: 66.7% 1	23 t		17	0	1	0	2	4	4		2		0-0	0-2	2-5		
3-Pt. FG 1st Half: 4-6 66.7% 2nd Half: 4-7 57.1% OT: 0-1 0.0% Game: 57.1% REBS F Throw % 1st Half: 2-5 40.0% 2nd Half: 3-4 75.0% OT: 7-9 77.8% Game: 57.1% REBS F Throw % 1st Half: 2-5 40.0% 2nd Half: 3-4 75.0% OT: 7-9 77.8% Game: 66.7% 1 HOME TEAM: North Carolina 31-7 TOT-FG 3-PT REBOUNDS H## Player Name FG-FGA FG-FGA FT-FTA OF DE TOT FF TP A TO BLK S MIN 54 Wright, Brandan f 4-8 0-0 6-6 3 3 3 6 4 14 0 0 1 0 26 50 Hansbrough, Tyler f 6-15 0-0 14-16 6 5 11 4 26 3 1 0 0 32 01 GINYABO, Marcus g 0-0 0-0 2-2 0 3 3 0 2 2 1 0 0 1 8 02 ELLINGTON, Wayne g 2-91 1-4 0-0 0 0 0 3 3 5 6 5 0 1 40 0 24 05 5 LAMSON, Ty g 2-9 1-4 0-0 0 0 0 0 3 5 6 5 0 1 40 0 24 05 5 1 5 1 5 1 5 1 5 1 5 1 5 1 5 1 5 1			225	4	11	10	26	96	18	38	27	11	12-18	8-14	38-66	• •	otals
## Flayer Name	TOT																
## Player Name	3-P																
## Player Name	F T				1	18	66.	ame:	b	11.8	1-9	JT:	/5.0%	3-4	Znd Half:	1.0%	OW % 1ST Half: 2-5 40.0
## Player Name	HOM	-															
34 Wright, Brandan f 4-8 0-0 6-6 3 3 6 4 14 0 0 0 1 0 26 50 Hansbrough, Tyler f 6-15 0-0 14-16 6 5 11 4 26 3 1 0 0 32 51 51 51 51 51 51 51 51 51 51 51 51 51	HOM									NDS.	BOUL	RE		3-PT	TOT-FG		
50 Hansbrough, Tyler. f 6-15 0-0 14-16 6 5 11 4 26 3 1 0 0 32 0 11 GINYABO, Marcus g 0-0 0-0 2-2 0 3 3 0 2 2 1 0 0 0 18 0 12 ELLINGTON, Wayne g 2-11 1-6 0-0 1 1 1 2 2 5 0 1 0 0 24 0 15 LAMSON, Ty g 2-9 1-4 0-0 0 0 0 3 5 6 5 0 1 40 12 0 15 LAMSON, Ty g 2-9 1-4 0-0 0 0 0 0 1 5 0 0 1 2 9 0 14 FASOR, Bobby 0-0 0-0 0-0 0 0 0 0 0 1 0 0 0 2 1 1 0 0 0 2 1 1 1 1	шш.		MIN	s	BLK	TO	A	TP	PF	TOT	DE	A OF	FT-FT	G-FGA	FG-FGA F		Player Name
01 GINYARD Marcus.	## 1 34 1		26	0	1	0	0	14	4	6	3	3	6-6	0-0	4-8	. f	right, Brandan
02 ELLINGTON, Wayne.	50 1		32	0	0	1	3	26	4	11	5	6	14-16	0-0	6-15	. f	Mansbrough, Tyler
05 LAMSON, Ty	01		18	0	0	1	2	2	0	3	3	0	2-2	0-0	0-0	. g	GINYARD, Marcus
03 TERRY, Reyshawn 4-13 2-5 0-0 2 4 6 2 10 0 0 0 1 29 04 FRASOR, Bobby 0-0 0-0 0-0 0 0 0 0 0 0 1 29 11 Thomas, Quentin 0-0 0-0 0-0 0 0 0 0 0 0 2 0 0 0 2 14 Green, Danny 0-6 0-4 3-4 1 0 1 2 3 0 0 1 2 9 12 Thompson, Deon 6-7 0-0 2-2 4 2 6 1 14 0 1 2 1 21 12 Miller, Wes 1-1 1-1 0-0 0 0 0 0 0 3 1 0 0 0 14 13 Stepheson, Alex 0-1 0-0 2-4 3 3 6 1 2 0 0 0 0 8 TEAM 1 1 2	02 1													1-6	2-11	. g	LLINGTON, Wayne
04 FRASOR, Bobby 0-0 0-0 0-0 0 0 0 0 0 1 0 0 0 2 1 1 Thomas, Quentin. 0-0 0-0 0-0 0 0 0 0 0 2 0 0 0 2 2 0 0 0 2 1 4 Green, Danny 0-6 0-4 3-4 1 0 1 2 3 0 0 1 2 9 2 1 Thompson, Deon 6-7 0-0 2-2 4 2 6 1 14 0 1 2 1 21 22 Miller, Wes 1-1 1-1 0-0 0 0 0 0 3 1 0 0 1 4 32 Stepheson, Alex 0-1 0-0 2-4 3 3 6 1 2 0 0 0 0 8 TEAM 1 1 2	05		40	1	0	5	6	5	3	0	0	0	0-0	1-4			
11 Thomas, Quentin 0-0 0-0 0-0 0 0 0 0 0 2 0 0 0 2 2 4 Green, Danny 0-6 0-4 3-4 1 0 1 2 3 0 0 1 2 9 2 1 Thompson, Deon 6-7 0-0 2-2 4 2 6 1 14 0 1 2 1 2 1 2 2 Miller, Wes 1-1 1-1 0-0 0 0 0 0 0 3 1 0 0 0 14 3 2 Stepheson, Alex 0-1 0-0 2-4 3 3 6 1 2 0 0 0 0 8 TEAM 1 1 2	03 !		29	1	0	0	0	10	2	6	4	2	0-0	2-5	4-13		
14 Green, Danny 0-6 0-4 3-4 1 0 1 2 3 0 0 1 2 9 21 Thompson, Deon 6-7 0-0 2-2 4 2 6 1 14 0 1 2 1 21 22 Miller, Wes 1-1 1-1 0-0 0 0 0 0 3 1 0 0 0 14 33 Stepheson, Alex 0-1 0-0 2-4 3 3 6 1 2 0 0 0 0 8 TEAM 1 1 2	04																
21 Thompson, Deon 6-7 0-0 2-2 4 2 6 1 14 0 1 2 1 21 22 Miller, Wes 1-1 1-1 0-0 0 0 0 0 3 1 0 0 0 14 32 Stepheson, Alex 0-1 0-0 2-4 3 3 6 1 2 0 0 0 0 8 TEAM 1 1 2	11 :																
22 Miller, Wes 1-1 1-1 0-0 0 0 0 0 3 1 0 0 0 14 32 Stepheson, Alex 0-1 0-0 2-4 3 3 6 1 2 0 0 0 0 8 TEAM 1 1 2	14 (9	2	1	0	0				0	1	3-4	0-4	0-6		reen, Danny
32 Stepheson, Alex 0-1 0-0 2-4 3 3 6 1 2 0 0 0 0 8 TEAM 1 1 2	21 !			_													
TEAM 1 1 2	22 1		14	0	0	0			0				0-0	1-1	1-1		filler, Wes
	32 :		8	0	0	0	0	2	1				2-4	0-0	0-1		
Totals 25-71 5-20 29-34 21 22 43 19 84 15 9 4 5 225																	
			225	5	4	9	15	84	19	43	22	21	29-34	5-20	25-71	•	otals
TOTAL FG% 1st Half: 15-31 48.4% 2nd Half: 9-27 33.3% OT: 1-13 7.7% Game: 35.2% DEADB	TOT																
3-Pt. FG% 1st Half: 3-4 75.0% 2nd Half: 1-8 12.5% OT: 1-8 12.5% Game: 25.0% REBS	3-P																
F Throw % 1st Half: 17-20 85.0% 2nd Half: 12-12 100 % OT: 0-2 0.0% Game: 85.3% 3	F				3	8	85.3	Game:	8	0.0	0-2	T:	100 %	12-12	2nd Half:	5.0%	ow % 1st Half: 17-20 85.0
Officials: Curtis Shaw, Mike Scyphers, John Higgins Technical fouls: Georgetown-TEAM. North Carolina-None.	Off Tec	-									ns	iggi	John H	ners,	ike Scyph	ø, M:	cials: Curtis Shaw,
Attendance: 19557	Att															,	
Score by Periods 1st 2nd OT Total	Sco									L	ota:	т	TO E	st 2n	1:		
Georgetown	Sou																
North Carolina	Nor																
ID-535505	NCA										3-						

VISITORS: Southern Califor		-12											F
	TOT-FG	3-PT		RE	BOUN	IDS							
## Player Name	FG-FGA											s	MI
01 YOUNG, Nick f			2-2		6		4	15	0	6	0	0	3
22 GIBSON, Taj f				3	9	12	5	16				0	3
03 STEWART, Lodrick g	6-15	3-7	0-0	0	4	4	1	15	2	2	1	0	3
13 HACKETT, Daniel g	2-4	0-0	1-2	0	1	1	1	5	3	3	0	0	2
34 PRUITT, Gabe g	5-15	1-6	2-2 0-0	2	2	4	3	13	7	2	1	5	3
15 LEWIS, Dwight							1	0	1	1	0	0	1
21 N'DIAYE, Abdoulaye	0-0	0-0	0-0	0	0	0	0	0	0	0	0	0	(
23 WILKINSON, Keith	0-0	0-0	0-0								1		1
42 CROMWELL, Rousean	0-0	0-0	0-0		0		2	0	0	0	0	0	
TEAM					5								
Totals	26-61	5-18	7-9	10	29	39	19	64	13	18	7	5	20
TOTAL FG% 1st Half: 17-34	50.0%	2nd H	alf:	9-27	33.	3%	Ga	me:	42	. 6%	DE	ADE	3
3-Pt. FG% 1st Half: 3-7	42.9%	2nd H	alf:	2-11	18.	2%	Ga	me:	27	. 8%	R	EBS	3
F Throw % 1st Half: 5-7	71.4%	2nd H	alf:	2-2	100	8	Ga	me:	77	. 8%	0	,1	
HOME TEAM: North Carolina													
	TOT-FG				BOUN								
## Player Name	FG-FGA												
34 Wright, Brandan f			3-4				0			2		-	3
50 Hansbrough, Tyler f			3-4				3						2
01 GINYARD, Marcus g 02 ELLINGTON, Wayne g	3-9	0-1	4-5	4	5	9	2	10					2
02 ELLINGTON, wayne g	6-16	0-2	0-0	2	- 2	4		12			0		
03 MMDDV Db	2-10	1 0	0-1	2	2	,	~				0		
05 LAWSON, Ty g 03 TERRY, Reyshawn 04 FRASOR, Bobby	0-0	0-0	0-0	0	1	1	1		0				
11 Thomas, Quentin	0-0	0-0	0-0	0	_	, T	, T	0				0	
		0-0	3-3	9	-	۰						-	
21 Thompson Doop	1-4	0-2	0-0	1	1	2	2						
22 Miller Wee	1-4	1_4	0-0	, T	1	1	1						
32 Stepheson Alex	0-0	0-0	0-0	ň	'n	'n	'n						
TEAM	0 0	0 0	0 0	1	٠	1	٠	٠	٠			۰	
Totals	30-77	2-14	12-17				14	74	11			6	20
TOTAL FG% 1st Half: 15-40	37.5%	2nd H	alf: 1	5-37	40.	5%	Ga	me:	39	. 0%	DE	ADE	3
3-Pt. FG% 1st Half: 2-12	16.7%	2nd H	alf:	0-2	0.	0%	Ga	me:	14	. 3%	R	EBS	3
F Throw % 1st Half: 1-3												,1	
14 Green, Danny. 21 Thompson, Deon 22 Miller, Wes 32 Stepheson, Alex TEAM Totals TOTAL FG% 1st Half: 15-40 3-pt. FG% 1st Half: 2-12	3-7 1-4 1-4 0-0 30-77 37.5% 16.7% 33.3%	0-2 0-0 1-4 0-0 2-14 2nd H. 2nd H.	2-2 0-0 0-0 0-0 12-17 alf: 1 alf: 1	3 1 0 0 1 20 5-37 0-2 1-14	5 1 0 26 40. 78.	8 2 1 0 1 46 5% 6%	2 2 1 0 14 Ga Ga	8 2 3 0 74 me: me:	4 0 0 11 39 14 70	1 0 0 1 9 .0%	1 1 0 0 4 DE R 2	1 0 0 0 6 AD: EB:	E



Carolina ston-Sal	Em, N.C. T GA FT-FTA 0-0 0-0 2-2	REE OF 2	OUN	DS TOT	PF	TP		то		1	0 st
1-12 I-FG 3-P5 -FGA FG-F6 -8 0-1 -9 1-1 -12 2-8 -13 3-8 -8 0-2 -0 0-0	T GA FT-FTA 0-0 0-0 2-2	REE OF 2	BOUN	DS TOT	PF			то	DIV	1	st
-FGA FG-FG -8 0-1 -9 1-1 -12 2-8 -13 3-8 -8 0-2 -0 0-0	GA FT-FTA 0-0 0-0 2-2	OF 2		TOT				то	DIV		
-8 0-1 -9 1-1 -12 2-8 -13 3-8 -8 0-2 -0 0-0	0-0 0-0 2-2	2	DE					TO	DIT		
-9 1-1 -12 2-8 -13 3-8 -8 0-2 -0 0-0	0-0 2-2					-			рги	S	MIN
-12 2-8 -13 3-8 -8 0-2 -0 0-0	2-2		2	4	1	U	3	3	0	1	29
-13 3-8 -8 0-2 -0 0-0		1	3	4	2	17	2	1	1	1	27
-8 0-2 -0 0-0		0	2	2	1	14	1	4	0	3	35
-0 0-0	0-0	1	0	1	1	13	2	1	0	2	34
	0-0	0	1	1	3	12	2	2	0	2	29
-4 0-0	0-0	0	0	0	0	0	1	0	0	0	2
. 00	0-0	1	1	2	2	0	0	2	0	0	14
-1 0-0		-	0	-	1	1	0	0	0	1	6
-2 0-2	0-0	0	0	0	0	0	1	1	0	0	11
-2 0-0	0-0	1	1	2	2	2	2	2	0	2	13
-59 6-22	2 3-6	6	10	16	13	65	14	16	1	12	200
.3% 2nd	Half: 14	-30	46.	7%	Gan	ne:	47.	5%	DE	ADF	3
									1	. 1	
 -6											
r-FG 3-P	T	REE	OUN	DS							
-FGA FG-F	GA FT-FTA	OF	DE	TOT	PF	TP	А	TO	BLK	s	MIN
-9 2-3	0-0	0	5	5	1	18	1	6	0	0	24
-11 0-0	1-2	3	3	6	1	13	1	2	5	3	33
-11 0-0	3-5	4	6	10	0	21	3	2	1	Λ	35
-8 2-5	2-2	2	4	_							
-9 2-2	0-1	_		6	4	12	5	2	0	1	24
-2 0-0		0	4	6 4	4	12 12	5	2	0	-	24 23
	0-0	1	4	4	-		-	_	-	1	
-2 0-1	0-0 0-0	-		4	2	12	7	2	0	1	23
-2 0-1 -0 0-0		1	2	4	2	12 2	7	2	0	1 2	23 14
	0-0 0-0	1	0	4 3 0	0	12 2 2	7 4 1	2 1 2	0	1 1 2 0	23 14 8
-0 0-0	0-0 0-0	0 0	0	4 3 0 0	2 0 0	12 2 2 0	7 4 1 2	2 1 2 1	0 0 0	1 1 2 0	23 14 8 9
-0 0-0 -2 0-1	0-0 0-0 0-1	1 0 0	0 0	4 3 0 0	2 0 0 0	12 2 2 0 2	7 4 1 2 0	2 1 2 1 2	0 0 0	1 1 2 0 0	23 14 8 9
-0 0-0 -2 0-1 -1 0-1	0-0 0-0 0-1 0-0	1 0 0 0	0 0 0	4 3 0 0 0	2 0 0 0 0	12 2 2 0 2 0	7 4 1 2 0	2 1 2 1 2 0	0 0 0 0 0	1 1 2 0 0 0	23 14 8 9 9
-0 0-0 -2 0-1 -1 0-1 -2 0-0	0-0 0-0 0-1 0-0 0-0	1 0 0 0 0	0 0 0 0	4 3 0 0 0 0	2 0 0 0 0 0 0 0	12 2 2 0 2 0 4	7 4 1 2 0 0	2 1 2 1 2 0	0 0 0 0 0 0	1 1 2 0 0 0 0	23 14 8 9 9
-0 0-0 -2 0-1 -1 0-1 -2 0-0 -0 0-0	0-0 0-0 0-1 0-0 0-0	1 0 0 0 0 0	2 0 0 0 0 0 0 0	4 3 0 0 0 0 0	2 0 0 0 0 0 0 0 0 0	12 2 2 0 2 0 4 0	7 4 1 2 0 0 0	1 2 1 2 0 0	0 0 0 0 0 0	1 1 2 0 0 0 0 0	23 14 8 9 9 1 5
-0 0-0 -2 0-1 -1 0-1 -2 0-0 -0 0-0	0-0 0-0 0-1 0-0 0-0 0-0 0-0	1 0 0 0 0 0	2 0 0 0 0 0 0	4 3 0 0 0 0 0 0 0	2 0 0 0 0 0 0 0 0 0	12 2 0 2 0 4 0	7 4 1 2 0 0 0 0	2 1 2 1 2 0 0 1	0 0 0 0 0 0 0 0	1 1 2 0 0 0 0 0 0	23 14 8 9 9 1 5 7
-0 0-0 -2 0-1 -1 0-1 -2 0-0 -0 0-0 -0 0-0	0-0 0-0 0-1 0-0 0-0 0-0 0-0 0-0	1 0 0 0 0 0 0	2 0 0 0 0 0 0 1	4 3 0 0 0 0 0 0 0 2 1	2 0 0 0 0 0 0 0 0 0 0 0	12 2 0 2 0 4 0 0	7 4 1 2 0 0 0 0 0	2 1 2 1 2 0 0 1 1	0 0 0 0 0 0 0 0	1 1 2 0 0 0 0 0 0 0	23 14 8 9 1 5 7
-0 0-0 -2 0-1 -1 0-1 -2 0-0 -0 0-0 -0 0-0	0-0 0-0 0-1 0-0 0-0 0-0 0-0 0-0	1 0 0 0 0 0 0 0	2 0 0 0 0 0 0 1 1	4 3 0 0 0 0 0 0 0 2 1	2 0 0 0 0 0 0 0 0 0 0 0	12 2 0 2 0 4 0 0 0	7 4 1 2 0 0 0 0 0	2 1 2 1 2 0 0 1 1 0	0 0 0 0 0 0 0 0	1 1 2 0 0 0 0 0 0 0 0 0 0	23 14 8 9 1 5 7
-0 0-0 -2 0-1 -1 0-1 -2 0-0 -0 0-0 -0 0-0 -0 0-0 -0 0-0 -57 6-13	0-0 0-0 0-1 0-0 0-0 0-0 0-0 0-0	1 0 0 0 0 0 0 0 1 0 0	2 0 0 0 0 0 0 1 1 0 1 27	4 3 0 0 0 0 0 0 0 2 1 0 1 38	2 0 0 0 0 0 0 0 0 0 0 0 0 8	12 2 0 2 0 4 0 0 0	7 4 1 2 0 0 0 0 0 0 0	2 1 2 1 2 0 0 1 1 0 0	0 0 0 0 0 0 0 0 0 0	1 1 2 0 0 0 0 0 0 0 0 0 0	23 14 8 9 9 1 5 7 1 6 1
-0 0-0 -2 0-1 -1 0-1 -2 0-0 -0 0-0 -0 0-0 -0 0-0 -57 6-1	0-0 0-0 0-1 0-0 0-0 0-0 0-0 0-0 0-0 3 6-11	1 0 0 0 0 0 0 0 1 0 0	2 0 0 0 0 0 0 1 1 0 1 27	4 3 0 0 0 0 0 0 0 2 1 38	2 0 0 0 0 0 0 0 0 0 0	12 2 0 2 0 4 0 0 0	7 4 1 2 0 0 0 0 0 0 0 0	2 1 2 1 2 0 0 1 1 0 0 0	0 0 0 0 0 0 0 0	1 1 2 0 0 0 0 0 0 0 0 0 7	23 14 8 9 9 1 5 7 1 6 1
	59 6-2: 3% 2nd 8% 2nd 0% 2nd 6 r-FG 3-P* FGA FG-F* -9 2-3 -11 0-0 -8 2-5	-59 6-22 3-6 3% 2nd Half: 14 8% 2nd Half: 2 .0% 2nd Half: 0	-59 6-22 3-6 6 .3% 2nd Half: 14-30 .8% 2nd Half: 2-9 .0% 2nd Half: 0-0 6 6. 7-FG 3-PT REFFGA FG-FGA FT-FTA OF .9 2-3 0-0 0 .11 0-0 1-2 3 .11 0-0 3-5 4	-59 6-22 3-6 6 10 3% 2nd Half: 14-30 46. 8% 2nd Half: 2-9 22. 0% 2nd Half: 0-0 0.	-59 6-22 3-6 6 10 16 .3% 2nd Half: 14-30 46.7% .8% 2nd Half: 2-9 22.2% .0% 2nd Half: 0-0 0.0%	-59 6-22 3-6 6 10 16 13 .3% 2nd Half: 14-30 46.7% Gar .8% 2nd Half: 2-9 22.2% Gar .0% 2nd Half: 0-0 0.0% Gar	-59 6-22 3-6 6 10 16 13 65 3% 2nd Half: 14-30 46.7% Game: 8% 2nd Half: 2-9 22.2% Game: 0% 2nd Half: 0-0 0.0% Game:	-59 6-22 3-6 6 10 16 13 65 14 .3% 2nd Half: 14-30 46.7% Game: 47. .8% 2nd Half: 2-9 22.2% Game: 27. .0% 2nd Half: 0-0 0.0% Game: 50.	-59 6-22 3-6 6 10 16 13 65 14 16 3% 2nd Half: 14-30 46.7% Game: 47.5% 8% 2nd Half: 2-9 22.2% Game: 27.3% 0% 2nd Half: 0-0 0.0% Game: 50.0%	-59 6-22 3-6 6 10 16 13 65 14 16 1 .3% 2nd Half: 14-30 46.7% Game: 47.5% DE 8% 2nd Half: 2-9 22.2% Game: 27.3% F 0% 2nd Half: 0-0 0.0% Game: 50.0% 1	-59 6-22 3-6 6 10 16 13 65 14 16 1 12 3% 2nd Half: 14-30 46.7% Game: 47.5% DEADE 8% 2nd Half: 2-9 22.2% Game: 27.3% REBS 0% 2nd Half: 0-0 0.0% Game: 50.0% 1,1



2006 2nd Round vs. George Mason 2006 1st Round vs. Murray State 2005 National Championship vs. Illinois 2005 National Semifinal vs. Michigan State

## Player Name 34 Thomas, Will	TOT-FG												
34 Thomas, Will 1 55 Lewis, Jai 1	FG-FGA	3-PT		RE	BOUL	IDS					-	-	Ċ
55 Lewis, Jai 1		FG-FGA	FT-FTA	OF	DE	TOT	PF	TP	A	то	BLK	s	MIN
	4-7	0-0	0-0	1	5	6	0	8	1	0	0	1	37
5 Norwood, Gabe	4-15	0-1	1-4	3		8	2	9	2	5	0	4	35
	1-2	0-0	0-0	1	3	4	1	2	4	0	2	0	27
22 Butler, Lamar q	6-12	2-8	4-4	0	1	1	0	18	0	0	0	1	34
2 Campbell, Folarin	4-8	1-3	6-6 3-4	0	7	7	3	15	4	3	0	1	35
01 Skinn, Tony	2-9	1-4	3-4	1	1	2	2	8	2	0	0	0	25
10 Fleming, Chris	0-0	0-0	0-0	0	0	0	0	0	0	0	0	0	1
0 Hernandez, Sammy	2-5	0-0	1-1	2		5	0	5	1	0	0	0	6
TEAM				3	2	5							
Totals	23-58	4-16	15-19	11	27	38	8	65	14	8	2	7	200
OTAL FG% 1st Half: 9-32	28.1%	2nd H	alf: 14	-26	53.	88	Ga	me:	39	. 7%	DE	ADE	3
-Pt. FG% 1st Half: 1-10	10.0%	2nd H	alf: 3	-6	50	0%	Ga	me:	25	.0%	R	EBS	3
Throw % 1st Half: 1-1	100 %	2nd H	alf: 14	-18	77.	88	Ga	me:	78	. 9%	1	,1	
# Player Name	TOT-FG				BOUL	IDS							
			FT-FTA					TP			BLK		
Reyshawn Terry	2-12	1-5	4-4	2	8	10	2	9	1	1	2	0	27
Reyshawn Terry 1 4 David Noel	2-12 9-15	1-5	4-4	2	8	10	2	9 22	1 4	1 6	2 4	0	27 38
B Reyshawn Terry 184 David Noel 1850 B4 David Noel 1850 B50 Tyler Hansbrough 18	2-12 9-15 5-13	1-5 4-9 0-1	4-4 0-0 0-0	2 1 4	8 6 5	10 7 9	2 3 4	9 22 10	1 4 2	1 6 3	2 4 0	0 1 0	27 38 33
Reyshawn Terry	2-12 9-15 5-13 3-9	1-5 4-9 0-1	4-4 0-0 0-0	2 1 4	8 6 5 2	10 7 9 4	2 3 4 3	9 22 10 9	1 4 2 2	1 6 3 0	2 4 0 0	0 1 0 1	27 38 33 27
Reyshawn Terry	2-12 9-15 5-13 3-9 1-5	1-5 4-9 0-1 3-9 1-3	4-4 0-0 0-0 0-0 0-0	2 1 4 2	8 6 5 2	10 7 9 4 2	2 3 4 3 1	9 22 10 9 3	1 2 2 3	1 6 3 0 1	2 4 0 0	0 1 0 1	27 38 33 27 30
Reyshawn Terry	2-12 9-15 5-13 3-9 1-5 1-5	1-5 4-9 0-1 3-9 1-3 0-1	4-4 0-0 0-0 0-0 0-0 0-0	2 1 4 2 1	8 6 5 2 1	10 7 9 4 2 2	2 3 4 3 1 0	9 22 10 9 3 2	1 4 2 2 3 1	1 6 3 0 1 2	2 4 0 0 0	0 1 0 1 0	27 38 33 27 30 13
Reyshawn Terry	2-12 5 9-15 5 5-13 7 3-9 7 1-5 1-5 0-1	1-5 4-9 0-1 3-9 1-3 0-1 0-0	4-4 0-0 0-0 0-0 0-0 0-0 0-0	2 4 2 1 1	8 6 5 2 1 0	10 7 9 4 2 2	2 3 4 3 1 0	9 22 10 9 3 2 0	1 4 2 2 3 1 2	1 6 3 0 1 2	2 4 0 0 0 0	0 1 0 1 0	27 38 33 27 30
Reyshawn Terry. 40 David Noel	2-12 9-15 5-13 3-9 1-5 1-5 0-1 2-3	1-5 4-9 0-1 3-9 1-3 0-1 0-0 1-2	4-4 0-0 0-0 0-0 0-0 0-0 0-0	2 1 4 2 1	8 6 5 2 1 1 0 2	10 7 9 4 2 2 1	2 3 4 3 1 0	9 22 10 9 3 2	1 4 2 2 3 1	1 6 3 0 1 2	2 4 0 0 0	0 1 0 1 0 0	21 38 33 21 30 13
Reyshawn Terry 4 David Noel	2-12 5 9-15 5 5-13 7 3-9 7 1-5 1-5 0-1	1-5 4-9 0-1 3-9 1-3 0-1 0-0 1-2 0-0	4-4 0-0 0-0 0-0 0-0 0-0 0-0	2 1 4 2 1 1 0	8 6 5 2 1 1 0 2	10 7 9 4 2 2 1 2 3	2 3 4 3 1 0 0	9 22 10 9 3 2 0 5	1 4 2 2 3 1 2	1 6 3 0 1 2 0 0	2 4 0 0 0 0 0 2 2	0 1 0 1 0 0 0	25 38 35 25 30 13 10
Reyshawn Terry 4 4 David Noel 1 0 Tyler Hansbrough 2 Wes Miller 6 Bobby Frasor 6 Marcus Ginyard 1 Quentin Thomas 4 4 Danny Green 1 1 Byron Sanders 7 Totals 1	2-12 9-15 5-13 3-9 1-5 1-5 0-1 2-3 0-1 23-64	1-5 4-9 0-1 3-9 1-3 0-1 0-0 1-2 0-0 10-30	4-4 0-0 0-0 0-0 0-0 0-0 0-0 0-0	2 1 4 2 1 1 0 1	8 6 5 2 1 0 2 2 27	10 7 9 4 2 2 1 2 3 40	2 3 4 3 1 0 0 1 1 15	9 22 10 9 3 2 0 5 0	1 4 2 3 1 2 1 0 16	1 6 3 0 1 2 0 0 0 13	2 4 0 0 0 0 0 2 2	0 1 0 1 0 0 0 1 0 3	2° 30 3° 3° 1° 1° 200
Reyshawn Terry 44 David Noel 51 10 Tyler Hansbrough 52 10 Tyler Hansbrough 52 10 Tyler Hansbrough 53 10 Tyler Hansbrough 54 10 Tyler Hansbrough 55 10 Tyler Hans	2-12 9-15 5-13 3-9 1-5 1-5 0-1 2-3 0-1 23-64	1-5 4-9 0-1 3-9 1-3 0-1 0-0 1-2 0-0 10-30	4-4 0-0 0-0 0-0 0-0 0-0 0-0 0-0 0-0 4-4	2 1 4 2 1 1 1 1 13	8 6 5 2 1 0 2 2 27	10 7 9 4 2 2 1 2 3 40	2 3 4 3 1 0 0 1 1 15	9 22 10 9 3 2 0 5 0	1 4 2 2 3 1 2 1 0 16	1 6 3 0 1 2 0 0 0 13	2 4 0 0 0 0 2 2 10	0 1 0 1 0 0 0 1 0 3	2° 30 3° 1° 10 1° 200

3-17-06 9:43 PM at Univer											20	Ŀ	
VISITORS: MURRAY STATE 24					BOUN						1	S	t
## Player Name		FG-FGA	FT-FTA				PF	TP	А	TO	BLK	S	M
22 Witherspoon, Shawn f			0-0		1		-0	- 5		-0	0	1	
25 Orr, Justin f		2-5		_	2	-	2	10	-	-	Ö	_	3
14 Griffith Pearson c	3-6	0-0	0-1	4	2	6	4		ō		1		
44 Griffith, Pearson c 10 Jenifer, Keith g 14 Hopkins, Darnell g 00 Pearson, Trey 02 Wright, Marqise	1_2	0-1	1_2	_	2	2	3		2		ō		
14 Honkine Darnell a	2-10	0-5	3-4	1	1	2	3	7			0		
O Desman Mmer	7-13	4-9	0-0	_		2	1				0		
70 Fearson, Hey	0-1	0-1	0-0	0	2	2	ō	-0			0		
04 Holloway, Tyler	0-2	0-1	0-0	٥	ñ	ñ	1				0		
)5 McCoy, Mike	0-2 0-0 1-1	0-1	0-0	0	0	0	0		0		0		
33 Kennedy, Rob	1-1	0-0	0-0	1	0	1	2				0		
10 Redding, Issian	4-10	0-3	4-5	,	1	4	2				1		
		0-0			2			2				0	
Johnson, Charles	1-4	0-0	0-0	1		1	1	2	U	U	U	U	
TEAM	05 65	7 07	0 10				10	C E	-	10	_	9	_
Totals		7-27	8-12	1,	10	33	19	65	5	13	2	9	2
OTAL FG% 1st Half: 12-37			alf: 13					me:				ADI	В
B-Pt. FG% 1st Half: 4-17												EBS	S
Throw % 1st Half: 3-3	100 %	2nd H	alf: 5	-9	55.	.6%	Ga	me:	66	.7%	2	,1	
	TOT-FG	3-PT		RE	BOUN	IDS							
## Player Name		3-PT FG-FGA	FT-FTA				PF	TP	A	то	BLK	s	м
	FG-FGA	FG-FGA		OF		TOT	PF 1	TP 9		TO 5		: s	
Reyshawn Terry f	FG-FGA 3-8	FG-FGA 1-5	2-2	OF 2	DE 7	TOT 9	1	9	2	5		1	
Reyshawn Terry f A David Noel f O Tyler Hansbrough f	FG-FGA 3-8 2-5 8-14	FG-FGA 1-5 1-2 0-0	2-2 1-2 8-10	OF 2 3 4	DE 7 4 5	TOT 9 7 9	1 1 3	9 6	2	5	2	1	
Reyshawn Terry f A David Noel f O Tyler Hansbrough f	FG-FGA 3-8 2-5 8-14	FG-FGA 1-5 1-2 0-0	2-2 1-2 8-10	OF 2 3 4	DE 7 4 5	TOT 9 7 9	1 1 3	9 6 24 0	2 2 2 0	5 0 4 0	2 0 0	1 2 3 2	
Reyshawn Terry f 4 David Noel f 50 Tyler Hansbrough f 22 Wes Miller g	FG-FGA 3-8 2-5 8-14 0-3 3-5	FG-FGA 1-5 1-2 0-0 0-3 1-2	2-2 1-2 8-10 0-1 2-2	OF 2 3 4 0	DE 7 4 5 1	TOT 9 7 9 1	1 1 3 1	9 6 24 0 9	2 2 2 0 2	5 0 4 0 2	2 0 0 0	1 2 3 2	
Reyshawn Terry f 4 David Noel f 50 Tyler Hansbrough f 22 Wes Miller g	FG-FGA 3-8 2-5 8-14 0-3 3-5	FG-FGA 1-5 1-2 0-0 0-3 1-2	2-2 1-2 8-10 0-1 2-2	OF 2 3 4 0	DE 7 4 5 1	TOT 9 7 9 1	1 1 3 1	9 6 24 0 9	2 2 2 0 2	5 0 4 0 2	2 0 0 0	1 2 3 2	
Reyshawn Terry f 4 David Noel f 50 Tyler Hansbrough f 22 Wes Miller g	FG-FGA 3-8 2-5 8-14 0-3 3-5	FG-FGA 1-5 1-2 0-0 0-3 1-2	2-2 1-2 8-10 0-1 2-2	OF 2 3 4 0	DE 7 4 5 1	TOT 9 7 9 1	1 1 3 1	9 6 24 0 9	2 2 2 0 2	5 0 4 0 2	2 0 0 0	1 2 3 2	
Reyshawn Terry . f 4 David Noel	FG-FGA 3-8 2-5 8-14 0-3 3-5 0-3 0-1 5-8	FG-FGA 1-5 1-2 0-0 0-3 1-2 0-1 0-1 2-4	2-2 1-2 8-10 0-1 2-2 4-4 0-0 3-4	OF 2 3 4 0 0 1 0 0 0	DE 7 4 5 1 3 0 1 1	TOT 9 7 9 1 3 1	1 3 1 0 1 3	9 6 24 0 9 4 0	2 2 0 2 3 2	5 0 4 0 2 2 1 3	2 0 0 0 0 0	1 2 3 2 0 1 0	
Reyshawn Terry . f 4 David Noel	FG-FGA 3-8 2-5 8-14 0-3 3-5 0-3 0-1 5-8	FG-FGA 1-5 1-2 0-0 0-3 1-2	2-2 1-2 8-10 0-1 2-2 4-4 0-0 3-4	OF 2 3 4 0 0 1 0 0 0	DE 7 4 5 1	TOT 9 7 9 1 3 1	1 1 3 1	9 6 24 0 9	2 2 0 2 3 2	5 0 4 0 2 2 1 3	2 0 0 0 0 0	1 2 3 2	
Reyshawn Terry . f 4 David Noel	FG-FGA 3-8 2-5 8-14 0-3 3-5 0-3 0-1 5-8	FG-FGA 1-5 1-2 0-0 0-3 1-2 0-1 0-1 2-4	2-2 1-2 8-10 0-1 2-2 4-4 0-0 3-4	OF 2 3 4 0 0 1 0 0 1	DE 7 4 5 1 3 0 1 1	TOT 9 7 9 1 3 1 1 1 2	1 3 1 0 1 3	9 6 24 0 9 4 0	2 2 0 2 3 2	5 0 4 0 2 2 1 3	2 0 0 0 0 0	1 2 3 2 0 1 0	
Reyshawn Terry f f David Noel . f 6 David Noel . f 6 Tyler Hansbrough f 2 Wes Miller g Bobby Frasor g Marcus Ginyard . f 10 Quentin Thomas . f 2 Danny Green . 1 Byron Sanders .	FG-FGA 3-8 2-5 8-14 0-3 3-5 0-3 0-1 5-8 1-1	FG-FGA 1-5 1-2 0-0 0-3 1-2 0-1 0-1 2-4	2-2 1-2 8-10 0-1 2-2 4-4 0-0 3-4 0-0	OF 2 3 4 0 0 1 0 0 1 1	DE 7 4 5 1 3 0 1 1 1 2	TOT 9 7 9 1 3 1 1 1 2 3	1 3 1 0 1 3 1	9 6 24 0 9 4 0 15 2	2 2 0 2 3 2 1	5 0 4 0 2 2 1 3	2 0 0 0 0 0	1 2 3 2 0 1 0 1	
Reyshawn Terry . f f 4 David Noel . f f 60 Tyler Hansbrough . f f 12 Wes Miller . g Bobby Frasor . g Marcus Ginyard	FG-FGA 3-8 2-5 8-14 0-3 3-5 0-3 0-1 5-8 1-1 22-48 39.1%	FG-FGA 1-5 1-2 0-0 0-3 1-2 0-1 0-1 2-4 0-0 5-18	2-2 1-2 8-10 0-1 2-2 4-4 0-0 3-4 0-0	OF 2 3 4 0 0 1 0 1 1 12	DE 7 4 5 1 3 0 1 1 1 2 2 5	TOT 9 7 9 1 3 1 1 2 3 37	1 3 1 1 0 1 3 1	9 6 24 0 9 4 0 15 2	2 2 0 2 3 2 1 1	5 0 4 0 2 2 1 3 0	2 0 0 0 0 0 0 1	1 2 3 2 0 1 0 1	2
Reyshawn Terry . f f 4 David Noel . f f 60 Tyler Hansbrough . f f 12 Wes Miller . g Bobby Frasor . g Marcus Ginyard	FG-FGA 3-8 2-5 8-14 0-3 3-5 0-3 0-1 5-8 1-1	FG-FGA 1-5 1-2 0-0 0-3 1-2 0-1 0-1 2-4 0-0 5-18	2-2 1-2 8-10 0-1 2-2 4-4 0-0 3-4 0-0 20-25 alf: 13 alf: 2	OF 2 3 4 0 0 1 1 12 -25	DE 7 4 5 1 3 0 1 1 1 2 2 5 5 2 2 8 .	TOT 9 7 9 1 3 1 1 2 3 37 0% 6%	1 1 3 1 0 1 3 1 1 12 Ga Ga	9 6 24 0 9 4 0 15 2 69 me:	2 2 0 2 3 2 1 1 15 45 27	5 0 4 0 2 2 1 3 0 17 .8%	2 0 0 0 0 0 0 1 3	1 2 3 2 0 1 0 1	2
Reyshawn Terry	FG-FGA 3-8 2-5 8-14 0-3 3-5 0-3 0-1 5-8 1-1 22-48 39.1% 27.3%	FG-FGA 1-5 1-2 0-0 0-3 1-2 0-1 0-1 2-4 0-0 5-18	2-2 1-2 8-10 0-1 2-2 4-4 0-0 3-4 0-0 20-25	OF 2 3 4 0 0 1 1 12 -25	DE 7 4 5 1 3 0 1 1 1 2 2 5 5 2 2 8 .	TOT 9 7 9 1 3 1 1 2 3 37 0% 6%	1 1 3 1 0 1 3 1 1 12 Ga Ga	9 6 24 0 9 4 0 15 2 69 me:	2 2 0 2 3 2 1 1 15 45 27	5 0 4 0 2 2 1 3 0 17 .8%	2 0 0 0 0 0 0 1 3	1 2 3 2 0 1 0 1 0	2
Reyshawn Terry f 4 David Noel f 5	FG-FGA 3-8 2-5 8-14 0-3 3-5 0-3 0-1 5-8 1-1 22-48 39.1% 27.3% 69.2%	FG-FGA 1-5 1-2 0-0 0-3 1-2 0-1 0-1 2-4 0-0 5-18 2nd H. 2nd H.	2-2 1-2 8-10 0-1 2-2 4-4 0-0 3-4 0-0 20-25 alf: 13 alf: 2 alf: 11	OF 2 3 4 0 0 1 1 1 12 -25 -7 -12	DE 7 4 5 1 3 0 1 1 2 2 5 5 2 . 2 8 . 9 1 .	TOT 9 7 9 1 3 1 1 2 3 37 0%	1 1 3 1 0 1 3 1 12 Ga Ga	9 6 24 0 9 4 0 15 2 69 me: me:	2 2 2 0 2 3 2 1 1 15 45 27 80	5 0 4 0 2 2 1 3 0 17 .8% .8%	2 0 0 0 0 0 0 1 3	1 2 3 2 0 1 0 1 0 10 EBS	2 3 5
Reyshawn Terry	FG-FGA 3-8 2-5 8-14 0-3 3-5 0-3 0-1 5-8 1-1 22-48 39.1% 27.3% 69.2%	FG-FGA 1-5 1-2 0-0 0-3 1-2 0-1 0-1 2-4 0-0 5-18 2nd H- 2nd H-	2-2 1-2 8-10 0-1 2-2 4-4 0-0 3-4 0-0 20-25 alf: 13 alf: 2 alf: 11	OF 2 3 4 0 0 0 1 1 1 1 2 - 2 5 - 7 - 1 2 1 2	DE 7 4 5 1 3 0 1 1 1 2 25 52 8 91 .	TOT 9 7 9 1 3 1 1 2 3 37 0% 6% 7%	1 3 1 0 1 3 1 1 12 Ga Ga	9 6 24 0 9 4 0 15 2 69 me: me:	2 2 2 0 2 3 2 1 1 15 45 27 80	5 0 4 0 2 2 1 3 0 17 .8% .0%	2 0 0 0 0 0 0 1 3	1 2 3 2 0 1 0 1 0 10 EBS	2 3 5
Reyshawn Terry	FG-FGA 3-8 2-5 8-14 0-3 3-5 0-3 0-1 5-8 1-1 22-48 39.1% 27.3% 69.2%	FG-FGA 1-5 1-2 0-0 0-3 1-2 0-1 0-1 2-4 0-0 5-18 2nd H. 2nd H.	2-2 1-2 8-10 0-1 2-2 4-4 0-0 3-4 0-0 20-25 alf: 13 alf: 2 alf: 11	OF 2 3 4 0 0 0 1 1 1 1 2 - 25 - 7 - 12 Vince	DE 7 4 5 1 3 0 1 1 1 2 25 52 8 91	TOT 9 7 9 1 3 1 1 2 3 3 7 0 % 6 % 7 %	1 3 1 0 1 3 1 1 12 Ga Ga	9 6 24 0 9 4 0 15 2 69 me: me:	2 2 2 0 2 3 2 1 1 15 45 27 80	5 0 4 0 2 2 1 3 0 17 .8% .0%	2 0 0 0 0 0 0 1 3	1 2 3 2 0 1 0 1 0 10 EBS	2 3 5
3 Reyshawn Terry f 4 David Noel. f 54 David Noel. f 55 Tyler Hansbrough. f 52 Wes Miller. g 6 Bobby Frasor. g 6 Marcus Ginyard. 1 Quentin Thomas . 14 Danny Green. 14 Byron Sanders. TEAM. Totals. COTAL FG% 1st Half: 9-13 Tyler FG% 1st Half: 9-13 Deficials: Tom O'Neill, Mirchical fouls: MURRAY Statemdance 12945	FG-FGA 3-8 2-5 8-14 0-3 3-5 0-3 0-1 5-8 1-1 22-48 39.1% 27.3% 69.2%	FG-FGA 1-5 1-2 0-0 0-3 1-2 0-1 0-1 2-4 0-0 5-18 2nd H. 2nd H. 2nd H.	2-2 1-2 8-10 0-1 2-2 4-4 0-0 3-4 0-0 20-25 alf: 13 alf: 2 alf: 11	OF 2 3 4 0 0 0 1 1 1 1 2 -25 -7 -12 Uinc	DE 7 4 5 1 3 0 1 1 1 2 25 52 8 91	TOT 9 7 9 1 3 1 1 2 3 3 7 0 % 6 % 7 %	1 3 1 0 1 3 1 1 12 Ga Ga	9 6 24 0 9 4 0 15 2 69 me: me:	2 2 2 0 2 3 2 1 1 15 45 27 80	5 0 4 0 2 2 1 3 0 17 .8% .0%	2 0 0 0 0 0 0 1 3	1 2 3 2 0 1 0 1 0 10 EBS	2 3 5
Totals POTAL FG% 1st Half: 9-23 -Pt. FG% 1st Half: 3-11 F Throw % 1st Half: 9-13	FG-FGA 3-8 2-5 8-14 0-3 3-5 0-3 0-1 5-8 1-1 22-48 39.1% 27.3% 69.2%	FG-FGA 1-5 1-2 0-0 0-3 1-2 0-1 0-1 2-4 0-0 5-18 2nd H. 2nd H.	2-2 1-2 8-10 0-1 2-2 4-4 0-0 3-4 0-0 20-25 alf: 13 alf: 11 	OF 2 3 4 0 0 0 1 1 1 1 2 -25 -7 -12 Vincal	DE 7 4 5 1 3 0 1 1 1 2 25 52 8 91	TOT 9 7 9 1 3 1 1 2 3 3 7 0 % 6 % 7 %	1 3 1 0 1 3 1 1 12 Ga Ga	9 6 24 0 9 4 0 15 2 69 me: me:	2 2 2 0 2 3 2 1 1 15 45 27 80	5 0 4 0 2 2 1 3 0 17 .8% .0%	2 0 0 0 0 0 0 1 3	1 2 3 2 0 1 0 1 0 10 EBS	2 3 5
3 Reyshawn Terry f 4 David Noel	FG-FGA 3-8 2-5 8-14 0-3 3-5 0-1 5-8 1-1 22-48 39.1% 27.3% 69.2%	FG-FGA 1-5 1-2 0-0 0-3 1-2 0-1 0-1 2-4 0-0 5-18 2nd H 2nd H 2nd H copphers ne. NOR:	2-2 1-2 8-10 0-1 2-2 4-4 0-0 3-4 0-0 20-25 alf: 13 alf: 2 alf: 11	OF 2 3 4 0 0 0 1 1 1 1 2 -25 -7 -12 ULING	DE 7 4 5 1 3 0 1 1 1 2 25 52 8 91	TOT 9 7 9 1 3 1 1 2 3 3 7 0 % 6 % 7 %	1 3 1 0 1 3 1 1 12 Ga Ga	9 6 24 0 9 4 0 15 2 69 me: me:	2 2 2 0 2 3 2 1 1 15 45 27 80	5 0 4 0 2 2 1 3 0 17 .8% .0%	2 0 0 0 0 0 0 1 3	1 2 3 2 0 1 0 1 0 10 EBS	2 3 5
Reyshawn Terry. f # 4 David Noel. f # 50 Tyler Hansbrough. g # 50 Marcus Ginyard. f	FG-FGA 3-8 2-5 8-14 0-3 3-5 0-3 0-1 5-8 1-1 22-48 39.1% 27.3% 69.2% TATE-No:	FG-FGA 1-5 1-2 0-0 0-3 1-2 0-1 0-1 2-4 0-0 5-18 2nd H 2nd H 2nd H 2nd H 2nd H	2-2 1-2 8-10 0-1 2-2 4-4 0-0 3-4 0-0 20-25 alf: 13 alf: 2 alf: 11	OF 2 3 4 0 0 0 1 1 1 1 2 -25 -7 -12 Vincal	DE 7 4 5 1 3 0 1 1 1 2 25 52 8 91	TOT 9 7 9 1 3 1 1 2 3 3 7 0 % 6 % 7 %	1 3 1 0 1 3 1 1 12 Ga Ga	9 6 24 0 9 4 0 15 2 69 me: me:	2 2 2 0 2 3 2 1 1 15 45 27 80	5 0 4 0 2 2 1 3 0 17 .8% .0%	2 0 0 0 0 0 0 1 3	1 2 3 2 0 1 0 1 0 10 EBS	2 3 5

VISITORS: North Carolina 3												3	
	TOT-FG				BOU							ч	
## Player Name	FG-FGA	FG-FG	A FT-FTA				PF	TP	A	TO	BLK	S	MIN
21 Williams, Jawad f		3-4	0-0		4		1	9			1	1	22
32 McCants, Rashad f					1			14				1	
42 May, Sean c			6-8	2	8	10		26				0	
02 Felton, Raymond g	4-9	4-5	5-6	0			4				0		
05 Manuel, Jackie g	0-1	0-0	0-2	0	3	3	4	0	2	2	0	0	18
01 Scott, Melvin	0-2	0-1	0-0 0-0	0	2	2	0	0	0	0	0	0	13
03 Terry, Reyshawn	0-0	0-0		0	0	0	0	0	0	0	0	0	2
11 Thomas, Quentin	0-0	0-0	0-0			1		0					
24 Williams, Marvin	4-8	0-1	0-1										24
	0-0	0-0	1-2	1	2	3	0	1	0	0	0	0	20
TEAM	07 50	0 10	10 10		20	24	10	75	10	10	_		200
Totals	27-52	9-16	12-19	8	26	34	13	75	12	Τ0	2	4	200
TOTAL FG% 1st Half: 16-29													
3-Pt. FG% 1st Half: 6-11													3
F Throw % 1st Half: 2-2	100 %	2nd I	Half: 10	-17	58.	. 88	Ga	me:	63.	. 2%	2	,1	
	TOT-FG	3-PT		REI	BOU	NDS							
HOME TEAM: Illinois 37-2 ## Player Name	TOT-FG FG-FGA	3-PT FG-FG	A FT-FTA	REI	BOUN DE	IDS TOT		TP	A	то	BLK		MIN
HOME TEAM: Illinois 37-2 ## Player Name 40 AUGUSTINE, James f	TOT-FG FG-FGA 0-3	3-PT FG-FG2 0-0	A FT-FTA 0-0	REI OF	BOUN DE 1	IDS TOT 2	PF 5	TP 0	A 0	TO 1	BLK 0	0	9
HOME TEAM: Illinois 37-2 ## Player Name 40 AUGUSTINE, James f 43 POWELL JR, Roger f	TOT-FG FG-FGA 0-3 4-10	3-PT FG-FG# 0-0 1-2	A FT-FTA 0-0 0-0	REI OF 1 8	BOUN DE 1 6	IDS TOT 2 14	PF 5 2	TP 0 9	A 0 1	TO 1 2	BLK 0 0	0 1	9 38
HOME TEAM: Illinois 37-2 ## Player Name 40 AUGUSTINE, James f 47 FOWELL JR, Roger f 48 HEAD, Luther g	TOT-FG FG-FGA 0-3 4-10 8-21	3-PT FG-FGE 0-0 1-2 5-16	A FT-FTA 0-0 0-0	REI OF 1 8	BOUR DE 1 6	IDS TOT 2 14	PF 5 2	TP 0 9	A 0 1	TO 1 2	BLK 0 0	0 1	9 38
## Player Name 40 AUGUSTINE, James f 43 POWELL JR, Roger f 04 HEAD, Luther g 05 WILLIAMS, Deron g	TOT-FG FG-FGA 0-3 4-10 8-21 7-16	3-PT FG-FGZ 0-0 1-2 5-16 3-10	A FT-FTA 0-0 0-0 0-0 0-2	REI OF 1 8 1	DE 1 6 4	TOT 2 14 5 4	PF 5 2 1 4	TP 0 9 21 17	A 0 1 3 7	TO 1 2 4 1	BLK 0 0 1	0 1 2 1	9 38 37 40
## Player Name 40 AUGUSTINE, James f 43 POWELL JR, Roger f 64 HEAD, Luther g 61 HEAD, Luther g 61 BROWN, Deec g	TOT-FG FG-FGA 0-3 4-10 8-21 7-16 4-10	3-PT FG-FGE 0-0 1-2 5-16 3-10 2-8	A FT-FTA 0-0 0-0 0-0 0-2 2-2	REI OF 1 8 1 0	DE 1 6 4 4	TOT 2 14 5 4	PF 5 2 1 4	TP 0 9 21 17	A 0 1 3 7	TO 1 2 4 1	BLK 0 0 1 0	0 1 2 1 3	9 38 37 40 38
## Player Name 40 AUGUSTINE, James f 43 POWELL JR, Roger f 04 HEAD, Luther g 05 WILLIAMS, Deron g 11 BROWN, Dee g 33 MCBRIDE, Richard	TOT-FG FG-FGA 0-3 4-10 8-21 7-16 4-10	3-PT FG-FGE 0-0 1-2 5-16 3-10 2-8	A FT-FTA 0-0 0-0 0-0 0-2 2-2	REI OF 1 8 1 0	DE 1 6 4 4	TOT 2 14 5 4	PF 5 2 1 4	TP 0 9 21 17 12 0	A 0 1 3 7 7	TO 1 2 4 1 0	BLK 0 0 1 0 0	0 1 2 1 3	9 38 37 40 38 2
## Player Name 40 AUGUSTINE, James f 43 POWELL JR, Roger f 64 HEAD, Luther g 65 WILLIAMS, Deron g 11 BROWN, Dee g 33 MCBRIDE, Richard	TOT-FG FG-FGA 0-3 4-10 8-21 7-16 4-10	3-PT FG-FGE 0-0 1-2 5-16 3-10 2-8	A FT-FTA 0-0 0-0 0-0 0-2 2-2	REI OF 1 8 1 0 0	DE 1 6 4 4 4 0	TOT 2 14 5 4 4 0	PF 5 2 1 4 1 0 1	TP 0 9 21 17 12 0	A 0 1 3 7 0 0	TO 1 2 4 1 0 0	BLK 0 0 1 0 0 0	0 1 2 1 3 0	9 38 37 40 38 2 5
## Player Name 40 AUGUSTINE, James f 43 POWELL JR, Roger f 64 HeAD, Luther g 65 WILLIAMS, Deron g 71 BROWN, Dee g 33 MCBRIDE, Richard 41 CARTER, Warren 45 SMITH, Nick	TOT-FG FG-FGA 0-3 4-10 8-21 7-16 4-10 0-0 0-1	3-PT FG-FGF 0-0 1-2 5-16 3-10 2-8 0-0 0-1 0-0	A FT-FTA 0-0 0-0 0-0 0-2 2-2 0-0 0-0	REI OF 1 8 1 0 0	DE 1 6 4 4 4 0 0	TOT 2 14 5 4 4 0 1	PF 5 2 1 4 1 0 1 0	TP 0 9 21 17 12 0 0	A 0 1 3 7 7 0 0	TO 1 2 4 1 0 0	BLK 0 0 1 0 0 0	0 1 2 1 3 0 1	9 38 37 40 38 2 5
## Player Name 40 AUGUSTINE, James f 43 POWELL JR, Roger f 64 HEAD, Luther g 65 WILLIAMS, Deron g 71 BROWN, Dee g 73 MCBRIDE, Richard 41 CARTER, Warren 45 SMITH, Nick	TOT-FG FG-FGA 0-3 4-10 8-21 7-16 4-10 0-0 0-1	3-PT FG-FGF 0-0 1-2 5-16 3-10 2-8 0-0 0-1 0-0	A FT-FTA 0-0 0-0 0-0 0-2 2-2 0-0 0-0	REI OF 1 8 1 0 0 0 1	DE 1 6 4 4 0 0 0	NDS TOT 2 14 5 4 4 0 1 0 7	PF 5 2 1 4 1 0 1 0	TP 0 9 21 17 12 0 0	A 0 1 3 7 7 0 0	TO 1 2 4 1 0 0	BLK 0 0 1 0 0 0	0 1 2 1 3 0 1	9 38 37 40 38 2 5
## Player Name 40 AUGUSTINE, James f 43 POWELL JR, Roger f 64 HEAD, Luther g 05 WILLIAMS, Deron g 11 BROWN, Dee g 33 MCGRIDE, Richard 41 CARTER, Warren.	TOT-FG FG-FGA 0-3 4-10 8-21 7-16 4-10 0-0 0-1 0-0 4-9	3-PT FG-FGF 0-0 1-2 5-16 3-10 2-8 0-0 0-1 0-0 1-3	A FT-FTA 0-0 0-0 0-0 0-2 2-2 0-0 0-0	REI OF 1 8 1 0 0 1 0 5	DE 1 6 4 4 4 0 0 0 2	NDS TOT 2 14 5 4 4 0 1 0 7	PF 5 2 1 4 1 0 1 0 4	TP 0 9 21 17 12 0 0	A 0 1 3 7 0 0 0	TO 1 2 4 1 0 0 0	BLK 0 0 1 0 0 0 0	0 1 2 1 3 0 1 0	9 38 37 40 38 2 5
## Player Name 40 AUGUSTINE, James f 43 POWELL JR, Roger f 64 HeAD, Luther g 65 WILLIAMS, Deron g 61 BROWN, Dee g 63 MCBRIDE, Richard 41 CARTER, Warren 45 SMITH, Nick 50 INGRAM, Jack TEAM Totals	TOT-FG FG-FGA 0-3 4-10 8-21 7-16 4-10 0-0 0-1 0-0 4-9	3-PT FG-FGF 0-0 1-2 5-16 3-10 2-8 0-0 0-1 0-0 1-3	A FT-FTA 0-0 0-0 0-0 0-2 2-2 0-0 0-0 2-2 4-6	REI OF 1 8 1 0 0 0 1 0 5 1	DE 1 6 4 4 4 0 0 0 2 1 22	TOT 2 14 5 4 4 0 1 0 7 2 39	PF 5 2 1 4 1 0 1 0 4 18	TP 0 9 21 17 12 0 0 11	A 0 1 3 7 0 0 0 0	TO 1 2 4 1 0 0 0 0	BLK 0 0 1 0 0 0 0 0	0 1 2 1 3 0 1 0 0	9 38 37 40 38 2 5 1 30
## Player Name 40 AUGUSTINE, James f 43 POWELL JR, Roger f 64 HeAD, Luther g 65 WILLIAMS, Deron g 71 BROWN, Dee g 73 MCRRIDE, Richard 41 CARTER, Warren 45 SMITH, Nick 50 INGRAM, Jack TEAM Totals TOTAL FG% 1st Half: 10-37	TOT-FG FG-FGA 0-3 4-10 8-21 7-16 4-10 0-0 0-1 0-0 4-9 27-70	3-PT FG-FGZ 0-0 1-2 5-16 3-10 2-8 0-0 0-1 0-0 1-3 12-40	A FT-FTA 0-0 0-0 0-0 0-2 2-2 0-0 0-0 2-2 4-6	REI OF 1 8 1 0 0 1 0 5 1 17	DE 1 6 4 4 4 0 0 0 2 1 22	NDS TOT 2 14 5 4 4 0 1 0 7 2 39	PF 5 2 1 4 1 0 1 0 4 18 Gar	TP 0 9 21 17 12 0 0 11 70	A 0 1 3 7 7 0 0 0 0 18 38 38	TO 1 2 4 1 0 0 0 0 8	BLK 0 0 1 0 0 0 0 0	0 1 2 1 3 0 1 0 8	9 38 37 40 38 2 5 1 30
## Player Name 40 AUGUSTINE, James f 43 POWELL JR, Roger f 64 HeAD, Luther g 65 WILLIAMS, Deron. g 61 BROWN, Dee g 63 MCBRIDE, Richard 41 CARTER, Warren 45 SMITH, Nick 50 INGRAM, Jack Team Totals TOTAL FG% 1st Half: 10-37 3-pt. FG% 1st Half: 5-19	TOT-FG FG-FGA 0-3 4-10 8-21 7-16 4-10 0-0 0-1 0-0 4-9 27-70 27.0% 26.3%	3-PT FG-FG/ 0-0 1-2 5-16 3-10 2-8 0-0 0-1 0-0 1-3 12-40 2nd F	A FT-FTA 0-0 0-0 0-0 0-2 2-2 0-0 0-0 2-2 4-6 Half: 17	REI OF 1 8 1 0 0 0 1 1 0 5 1 17	DE 1 6 4 4 4 4 0 0 0 2 1 22 51 33	NDS TOT 2 14 5 4 4 0 1 0 7 2 39 .5% 3%	PF 5 2 1 4 1 0 1 0 4 18 Ga. Ga.	TP 0 9 21 17 12 0 0 11 70	A 0 1 3 7 7 0 0 0 0 18 38 30 3	TO 1 2 4 1 0 0 0 0 0 8 8 6% 0%	BLK 0 0 1 0 0 0 0 1 T DE	0 1 2 1 3 0 1 0 0 8 ADE	9 38 37 40 38 2 5 1 30
## Player Name 40 AUGUSTINE, James f 43 POWELL JR, Roger f 64 HEAD, Luther g 65 WILLIAMS, Deron g 61 BROWN, Dee g 63 MCBRIDE, Richard g 64 CARTER, Warren 65 SMITH, Nick 65 INGRAM, Jack 65 TEAM.	TOT-FG FG-FGA 0-3 4-10 8-21 7-16 4-10 0-0 0-1 0-0 4-9 27-70 27.0% 26.3%	3-PT FG-FG/ 0-0 1-2 5-16 3-10 2-8 0-0 0-1 0-0 1-3 12-40 2nd F	A FT-FTA 0-0 0-0 0-0 0-2 2-2 0-0 0-0 2-2 4-6 Half: 17	REI OF 1 8 1 0 0 0 1 1 0 5 1 17	DE 1 6 4 4 4 4 0 0 0 2 1 22 51 33	NDS TOT 2 14 5 4 4 0 1 0 7 2 39 .5% 3%	PF 5 2 1 4 1 0 1 0 4 18 Ga. Ga.	TP 0 9 21 17 12 0 0 11 70	A 0 1 3 7 7 0 0 0 0 18 38 30 3	TO 1 2 4 1 0 0 0 0 0 8 8 6% 0%	BLK 0 0 1 0 0 0 0 1 T DE	0 1 2 1 3 0 1 0 0 8 ADE	9 38 37 40 38 2 5 1 30
## Player Name 40 AUGUSTINE, James f 43 POWELL JR, Roger f 64 HeAD, Luther g 65 WILLIAMS, Deron g 71 BROWN, Dee g 73 MCRRIDE, Richard 41 CARTER, Warren 45 SMITH, Nick 50 INGRAM, Jack TOTAL FG% 1st Half: 10-37 3-Pt. FG% 1st Half: 5-19 F Throw % 1st Half: 2-4	TOT-FG FG-FGA 0-3 4-10 8-21 7-16 4-10 0-0 0-1 0-0 4-9 27-70 27.0% 26.3% 50.0%	3-PT FG-FGJ 0-0 1-2 5-16 3-10 2-8 0-0 0-1 0-0 1-3 12-40 2nd I 2nd I 2nd I	A FT-FTA 0-0 0-0 0-0 0-2 2-2 0-0 0-0 2-2 4-6 Half: 17 Half: 7	REI OF 1 8 1 0 0 0 1 0 5 1 17 -33 -21 -2	DE 1 6 4 4 4 0 0 0 2 1 1 22 51 33 100	NDS TOT 2 14 5 4 4 0 1 0 7 2 39	PF 5 2 1 4 1 0 1 0 4 18 Gaa Gaa Gaa	TP 0 9 21 17 12 0 0 11 70 me: me:	A 0 1 3 7 7 0 0 0 0 0 18 38 30 66 6	TO 1 2 4 1 0 0 0 0 0 0 8	BLK 0 0 1 0 0 0 0 0 0 1 T D E R	0 1 2 1 3 0 1 0 0 8 ADE	9 38 37 40 38 2 5 1 30
## Player Name 40 AUGUSTINE, James f 43 FOWELL JR, Roger f 60 HEAD, Luther g 61 BROWN, Dee g 71 BROWN, Dee g 73 MCREIDE, Richard 41 CARTER, Warren 45 SMITH, Nick 50 INGRAM, Jack Totals TOTAL FG% 1st Half: 10-37 3-Pt. FG% 1st Half: 5-19 F Throw % 1st Half: 2-4	TOT-FG TG-FGA 0-3 4-10 8-21 7-16 4-10 0-0 0-1 0-0 27-70 27-70 27.0% 26.3%	3-PT FG-FGJ 0-0 1-2 5-16 3-10 2-8 0-0 0-1 1-3 12-40 2nd F 2nd F 2nd F	A FT-FTA 0-0 0-0 0-2 2-2 0-0 0-0 2-2 4-6 Half: 7 Half: 7	REI OF 1 8 1 0 0 0 1 1 7 7 7 3 3 -21 -2	DE 1 6 4 4 4 4 0 0 0 2 1 22 51. 33. 100	NDS TOT 2 14 5 4 4 0 1 0 7 2 39	PF 5 2 1 4 1 0 1 0 4 18 Gaa Gaa Gaa	TP 0 9 21 17 12 0 0 11 70 me: me:	A 0 1 3 7 7 0 0 0 0 0 18 38 30 66 6	TO 1 2 4 1 0 0 0 0 0 0 8	BLK 0 0 1 0 0 0 0 0 0 1 T D E R	0 1 2 1 3 0 1 0 0 8 ADE	9 38 37 40 38 2 5 1 30
## Player Name 40 AUGUSTINE, James f 43 FOWELL JR, Roger f 64 HEAD, Luther g 65 WILLIAMS, Deron g 71 BROWN, Dee g 73 MCBRIDE, Richard 41 CARTER, Warren 45 SMITH, Nick 50 INGRAM, Jack TEAM TOTAL FG% 1st Half: 10-37 3-Pt. FG% 1st Half: 5-19 F Throw % 1st Half: 5-4 Officials: Ed Corbett, Jof Technical fouls: North Car Attendance: 47262	TOT-FG FG-FGA 0-3 4-10 8-21 7-16 4-10 0-0 0-1 0-0 4-9 27-70 27.0% 26.3% 50.0%	3-PT FG-FGJ 0-0 1-2 5-16 3-10 2-8 0-0 0-1 0-0 1-3 12-40 2nd F 2nd F 2nd F	A FT-FTA 0-0 0-0 0-2 2-2 0-0 0-0 2-2 4-6 Half: 7 Half: 7 Half: 7	REI OF 1 8 1 0 0 0 1 1 0 5 1 1 7 - 2 1 - 2 is - Nor	DE 1 6 4 4 4 4 0 0 0 2 1 22 51. 33. 100	NDS TOT 2 14 5 4 4 0 1 0 7 2 39	PF 5 2 1 4 1 0 1 0 4 18 Gaa Gaa Gaa	TP 0 9 21 17 12 0 0 11 70 me: me:	A 0 1 3 7 7 0 0 0 0 0 18 38 30 66 6	TO 1 2 4 1 0 0 0 0 0 0 8	BLK 0 0 1 0 0 0 0 0 0 1 T D E R	0 1 2 1 3 0 1 0 0 8 ADE	9 38 37 40 38 2 5 1 30
## Player Name 40 AUGUSTINE, James f 43 POWELL JR, Roger f 64 HeAD, Luther g 05 WILLIAMS, Deron g 11 BROWN, Dee g 33 MCREIDE, Richard 41 CARTER, Warren 45 SMITH, Nick 50 INGRAM, Jack Totals TOTAL FG% 1st Half: 10-37 3-Pt. FG% 1st Half: 5-19 F Throw % 1st Half: 2-4	TOT-FG FG-FGA 0-3 4-10 8-21 7-16 4-10 0-0 0-1 0-0 4-9 27-70 27.0% 26.3% 50.0%	3-PT FG-FG2 0-0 1-2 5-16 3-10 2-8 0-0 0-1 0-0 1-3 12-40 2nd F 2nd F 2nd I 2nd I 1, Ver	A FT-FTA 0-0 0-0 0-0 0-2 2-2 0-0 0-0 2-2 4-6 Half: 17 Half: 7 Half: 2	REI OF 1 8 1 0 0 0 1 1 0 5 1 1 7 - 2 1 - 2 is - Nor	DE 1 6 4 4 4 4 0 0 0 2 1 22 51. 33. 100	NDS TOT 2 14 5 4 4 0 1 0 7 2 39	PF 5 2 1 4 1 0 1 0 4 18 Gaa Gaa Gaa	TP 0 9 21 17 12 0 0 11 70 me: me:	A 0 1 3 7 7 0 0 0 0 0 18 38 30 66 6	TO 1 2 4 1 0 0 0 0 0 0 8	BLK 0 0 1 0 0 0 0 0 0 1 T D E R	0 1 2 1 3 0 1 0 0 8 ADE	9 38 37 40 38 2 5 1 30

ISITORS: Michigan State 2												5	F
	TOT-FG	3-PT		REI	BOUI	NDS						н.	-
# Player Name			FT-FTA					TP					MIN
5 ANDERSON, Alan f		0-0	0-0	1	_		3	0	0	1	0	1	20
0 DAVIS, Paul c		0-1	2-4		10		3	14	1			3	
3 BROWN, Shannon g	6-14	3-6	0-0		1		2	15	1			1	
2 NEITZEL, Drew g		0-1	0-1			3	2	2		1		0	
3 AGER, Maurice g			10-10		2		1	24	1			0	
4 NAYMICK, Drew *	0-1	0-0	0-0		2			0	1			0	
5 HILL, Chris	1-6	1-5	0-0		1		2						
0 TRANNON, Matt	1-1	0-0	2-2		2		3	4				1	
2 HAMO, Anthony	0-0	0-0	0-0	2	0		0		0		0		
3 TORBERT, Kelvin	4-11		0-0					9		0			
0 BOGRAKOS, Tim 3 HARVEY, Andy	0-0 0-0	0-0 0-0	0-1 0-0	0	0		1	0	0	0	0		
0 ROWLEY, Delco	0-0	0-0	0-0	0	0	0	0	0	0	0	0	0	1
TEAM	0-0	0-0	0-0	1	U	1	U	U	U	1	U	U	-
Totals	25-74	7-23	14-18		27	42	10	71	1 =	12		10	200
TOTALS	25-74	7-23	14-10	13	21	42	19	/1	13	12	*	10	200
OTAL FG% 1st Half: 15-40	37 59	254 1	alf: 10	-34	20	12	Ca	me:	33	88	DE	EAD	
-Pt. FG% 1st Half: 13-8			alf: 4				Ga					REB	
Throw % 1st Half: 5-8			alf: 9									0	
OME TEAM: North Carolina													
	TOT-FG	3-PT		REI	BOUI	NDS							
# Player Name	FG-FGA	FG-FGA	FT-FTA	OF	DE	TOT	PF	TP	A	TO	BLF	c s	MIL
1 Williams, Jawad f	9-13	2-5	0-0	1	7	8	1	20	0	0	1	0	23
2 McCants, Rashad f	7-11	2-3	1-2		4		1	17	4	3	1	1	28
2 May, Sean c		0-0	4-6		5		2	22	3			1	
2 Felton, Raymond g		2-6	2-2		7		2	16		5	0	1	
5 Manuel, Jackie g		0-0	0-0		1		5	0	0			1	
0 Holley, Jesse	0-1	0-1	0-0		1		0	0		0		0	
1 Scott, Melvin	0-2	0-2	4-4	0				4	0				
3 Terry, Reyshawn	1-2	0-1	0-0		0		0	2	0	-	-	0	_
1 Thomas, Quentin	0-0	0-0	0-0	-	1	_	0	0	1	-	0	-	_
5 Everett, Charlie	0-0	0-0	0-0		0		0	0	0			0	
2 Miller, Wes	0-0	0-0	0-0		0	0	0	0		0		0	
4 Williams, Marvin	1-6	0-1	0-0	1			3	2				0	
4 Noel, David	2-5	0-1	0-3	3		4	2	_	2		0	1	21
5 Hooker, C.J TEAM	0-0	0-0	0-0	0	2	0	0	0	0	0	U	U	1
Totals	35-71	6-20	11-17				17	87	18	13	6	5	200
OTAL FG% 1st Half: 15-36	41 7%	2nd =	alf: 20	-35	57	1%	G-	me:	40	38	ם ח	יחבי	B
-Pt. FG% 1st Half: 13-36			alf: 20					me:				REB	
	0.0%		alf: 11					me:				2	_
	Reggie												
							a .						
fficials: Robert Donato,		None. N	orth Ca	LOT:	TIId.	14011							
fficials: Robert Donato, echnical fouls: Michigan		None. N	orth Ca	ro1:	IIIa	14011							
echnical fouls: Michigan ttendance: 47754 core by Periods	State-1	None. N Lst 2n			IIIa	NOIN							



2005 Elite 8 vs. Wisconsin 2005 Sweet 16 vs. Villanova 2005 2nd Round vs. Iowa State 2005 1st Round vs. Oakland

# Player Name	mom mo												
	TOT-FG				BOU								
1 CHAMBITSS Sharif		FG-FGA	FT-FTA	OF				TP			BLK		
I diminibility discretion.	3-7	3-6	0-0	0	3	3	2	9	4	2	0	0	26
4 NIXON, Ray	1-2	0-0	0-0	1	0	1	2	2	0	1	0	0	6
3 HANSON, Clayton	5-8	5-8	0-0	2	0	2	0	15	1	1	0	1	32
1 HELMIGK, Andreas	0-1	0-0	0-0	0			0	0	1	0	0	0	4
2 FLOWERS, Michael	0-1	0-1	0-0		1		0	0		0		0	5
23 TAYLOR, Kammron	6-12	2-3	4-4			3		18				0	
32 BUTCH, Brian	0-0	0-0	0-0		1			0		0		0	4
34 STIEMSMA, Greg	1-1	0-0	0-0	0	0	0	0 4	2			0	0	3
2 TUCKER, Alando	9-17	0-4	7-9	1	1	2	4	25	2	0	0	1	33
14 MORLEY, Zach	0-1	0-0	0-0		3		3	0			0		
4 WILKINSON, Mike	5-11	1-2	0-0		4		4	11	5	3	0	2	39
TEAM				2		4				1			
Totals	30-61	11-24	11-13	10	19	29	17	82	17	12	0	5	200
OTAL FG% 1st Half: 17-3	4 50.0%	2nd H	alf: 13	-27	48	.1%	Gau	me:	49	. 2%	DE.	ADE	3
							_						
-Pt. FG% 1st Half: 7-1	5 46.7%	2nd H	alf: 4	-9	44	. 4%	Gau	me:	45	. 8%	R	EBS	3
Throw % 1st Half: 3-4	75.0% North C	2nd H arolina 3-PT	alf: 8	-9 REI	88 	. 9% 	Gar	me:	84	. 6%		2	
	75.0% North C	2nd H arolina 3-PT	alf: 8	-9 REI	88 	. 9% 	Gar	me:	84	. 6%		2	
F Throw % 1st Half: 3-4	75.0% North C TOT-FG FG-FGA	2nd H arolina 3-PT	alf: 8	-9 REI OF	88 SOUT DE	. 9% 	Gar	me:	84	. 6% 	BLK	2	MIN
Throw % 1st Half: 3-4 HOME TEAM: University of ## Player Name 21 Williams, Jawad	75.0% North C TOT-FG FG-FGA E 3-6	2nd H arolina 3-PT FG-FGA 0-3	alf: 8 (31-4) FT-FTA 0-0	REI OF	BOUI DE 2	9% IDS TOT 2	Gai	me:	84 A 1	TO 0	BLK 1	2 	MIN 21
F Throw % 1st Half: 3-4 COME TEAM: University of ## Player Name 21 Williams, Jawad 22 McCants, Rashad	75.0% North C TOT-FG FG-FGA E 3-6 E 8-17	2nd H arolina 3-PT FG-FGA 0-3	alf: 8 (31-4) FT-FTA 0-0	REI OF	BOUI DE 2	9% IDS TOT 2	Gai	TP 6 21	84 A 1 4	TO 0	BLK 1	2 s 0	MIN 21 31
F Throw % 1st Half: 3-4 SOME TEAM: University of ## Player Name 21 Williams, Jawad 22 McCants, Rashad 22 May, Sean	75.0% North C TOT-FG FG-FGA E 3-6 E 8-17 C 13-19	2nd H arolina 3-PT FG-FGA 0-3	(31-4) FT-FTA 0-0 2-4 3-4 6-6	-9 REI OF 0 2 5	88	.9% NDS TOT 2 4 12	PF 0 2 2 2 2	TP 6 21 29	A 1 4 2	TO 0	BLK 1 1	2 s 0 0	MIN 21 31 34
Throw % 1st Half: 3-4 IOME TEAM: University of ## Player Name 12 Williams, Jawad 12 McCants, Rashad 12 May, Sean 12 Felton, Raymond 15 Manuel, Jackie	75.0% North C TOT-FG FG-FGA E 3-6 E 8-17 13-19 G 5-11 G 2-2	2nd H arolina 3-PT FG-FGA 0-3 3-6 0-0 1-5 0-0	(31-4) FT-FTA 0-0 2-4 3-4 6-6	-9 REI OF 0 2 5	88	.9% NDS TOT 2 4 12	PF 0 2 2 2 2	TP 6 21 29 17 4	A 1 4 2 7 1	TO 0 1 3 1	BLK 1 1 2 1	s 0 0 0 0 3	MIN 21 31 34 33 27
Throw % 1st Half: 3-4 IOME TEAM: University of ## Flayer Name 21 Williams, Jawad 22 McCants, Rashad 22 May, Sean 22 Felton, Raymond 25 Manuel, Jackie 21 Scott, Melvin	75.0% North C TOT-FG FG-FGA E 3-6 E 8-17 C 13-19 J 5-11 J 2-2 1-1	2nd H arolina 3-PT FG-FGA 0-3 3-6 0-0 1-5 0-0 1-1	alf: 8 (31-4) FT-FTA 0-0 2-4 3-4 6-6 0-0 0-0	REI OF 0 2 5 1 2	88 DE 2 2 7 4 0	.9% NDS TOT 2 4 12 5 2	PF 0 2 2 2 3 1	TP 6 21 29 17 4 3	A 1 4 2 7 1	TO 0 1 3 1 2	BLK 1 1 2 1 0	s 0 0 0 0 3	MIN 21 31 34 33 27
Throw % 1st Half: 3-4 Throw % 1st Half: 3-4 Throw % 1st Half: 3-4 Throw % 1st Half: 3-4 Throw % 1st Half: 3-4 Throw % 1st Half: 3-4 Throw % 1st Half: 3-4 Throw % 1st Half: 3-4 Throw % 1st Half: 3-4 Throw % 1st Half: 3-4 Throw % 1st Half: 3-4 Throw % 1st Half: 3-4 Throw % 1st Half: 3-4 Throw % 1st Half: 3-4 Throw % 1st Half: 3-4 Throw % 1st Half: 3-4 Throw % 1st Half: 3-4 Throw % 1st Half: 3-4 Throw % 1st Half: 3-4 Throw % 1st Half: 3-4	75.0% North C TOT-FG FG-FGA E 3-6 E 8-17 13-19 15-11 11 12-2 1-1 0-0	2nd H arolina 3-PT FG-FGA 0-3 3-6 0-0 1-5 0-0 1-1 0-0	31-4) FT-FTA 0-0 2-4 3-4 6-6 0-0 0-0 0-0	REI OF 0 2 5 1 2 0	88 DE 2 2 7 4 0 0	NDS TOT 2 4 12 5 2 0	PF 0 2 2 2 3 1 0	TP 6 21 29 17 4 3 0	A 1 4 2 7 1 1	TO 0 0 1 3 1 2 0	BLK 1 1 2 1 0 0	s 0 0 0 3 0	MIN 21 31 34 33 27 15
Throw % 1st Half: 3-4 IOME TEAM: University of ## Player Name 21 Williams, Jawad 22 McCants, Rashad 22 May, Sean 25 Felton, Raymond 25 Manuel, Jackie 31 Scott, Melvin 31 Thomas, Quentin 44 Williams, Marvin	75.0% North C TOT-FG FG-FGA E 3-6 E 3-7 13-19 5-11 J 2-2 1-1 0-0 1-6	2nd H arolina 3-PT FG-FGA 0-3 3-6 0-0 1-5 0-0 1-1 0-0 0-1	alf: 8 (31-4) FT-FTA 0-0 2-4 3-4 6-6 0-0 0-0 0-0 4-4	REI OF 0 2 5 1 2 0	88 DE 2 2 7 4 0 0	NDS TOT 2 4 12 5 2 0 0 3	PF 0 2 2 2 3 1 0 2	TP 6 21 29 17 4 3 0 6	A 1 4 2 7 1 1 1	TO 0 0 1 3 1 2 0 1	BLK 1 1 2 1 0 0	s 0 0 0 0 3 0 0 2	MIN 21 31 34 33 27 15 2
Throw % 1st Half: 3-4 GOME TEAM: University of ## Player Name 22 Williams, Jawad 32 McCants, Rashad 12 May, Sean 25 Felton, Raymond 55 Manuel, Jackie 15 Scott, Melvin 11 Thomas, Quentin 24 Williams, Marvin 34 Noel, David	75.0% North C TOT-FG FG-FGA E 3-6 E 8-17 13-19 15-11 15-2-2 1-1 0-0 1-6	2nd H arolina 3-PT FG-FGA 0-3 3-6 0-0 1-5 0-0 1-1 0-0 0-1	alf: 8 (31-4) FT-FTA 0-0 2-4 3-4 6-6 0-0 0-0 0-0 4-4	REI OF 0 2 5 1 2 0 0	88 DE 2 2 7 4 0 0 0 3 2	NDS TOT 2 4 12 5 2 0 0 3 3	PF 0 2 2 2 3 1 0 2	TP 6 21 29 17 4 3 0	A 1 4 2 7 1 1 1	TO 0 0 1 3 1 2 0	BLK 1 1 2 1 0 0	s 0 0 0 3 0	MIN 21 31 34 33 27 15
Throw % 1st Half: 3-4 OME TEAM: University of # Player Name 1 Williams, Jawad 2 McCants, Rashad 2 May, Sean 2 Felton, Raymond. 15 Manuel, Jackie 15 Scott, Melvin 1 Thomas, Quentin 4 Williams, Marvin 4 Noel, David 15AA	75.0% North C TOT-FG FG-FGA F 3-6 F 8-17 13-19 F 5-11 F 2-2 F 1-1 F 1-2	2nd H arolina 3-PT FG-FGA 0-3 3-6 0-0 1-5 0-0 1-1 0-0 0-1	alf: 8 (31-4) FT-FTA 0-0 2-4 3-4 6-6 0-0 0-0 0-0 4-4 0-0	REI OF 0 2 5 1 2 0 0	88 DE 2 2 7 4 0 0 0 3 2 1	NDS TOT 2 4 12 5 2 0 0 3 3 2	PF 0 2 2 3 1 0 2 3	TP 6 21 29 17 4 3 0 6 2	A 1 4 2 7 1 1 1	TO 0 0 1 3 1 2 0 1 1	BLK 1 1 2 1 0 0 0	s 0 0 0 3 0 0 2	MIN 21 31 34 33 27 15 2 21
Throw % 1st Half: 3-4 OME TEAM: University of # Player Name 1 Williams, Jawad 2 McCants, Rashad 2 Mgy Sean 5 Felton, Raymond 5 Manuel, Jackie 1 Scott, Melvin 1 Thomas, Quentin 4 Williams, Marvin 4 Noel, David	75.0% North C TOT-FG FG-FGA E 3-6 E 3-7 13-19 5-11 J 2-2 1-1 0-0 1-6	2nd H arolina 3-PT FG-FGA 0-3 3-6 0-0 1-5 0-0 1-1 0-0 0-1	alf: 8 (31-4) FT-FTA 0-0 2-4 3-4 6-6 0-0 0-0 0-0 4-4	REI OF 0 2 5 1 2 0 0	88 DE 2 2 7 4 0 0 0 3 2 1	NDS TOT 2 4 12 5 2 0 0 3 3	PF 0 2 2 2 3 1 0 2	TP 6 21 29 17 4 3 0 6	A 1 4 2 7 1 1 1	TO 0 0 1 3 1 2 0 1	BLK 1 1 2 1 0 0 0	s 0 0 0 3 0 0 2	MIN 21 31 34 33 27 15 2 21
Throw % 1st Half: 3-4 Throw % 1st Half: 3-4	75.0% North C TOT-FG FG-FGA E 3-6 E 3-7 13-19 J 5-11 J 2-2 1-1 0-0 1-6 1-2 34-64	2nd H arolina 3-PT FG-FGA 0-3 3-6 0-0 1-5 0-0 1-1 0-0 5-16	alf: 8 (31-4) FT-FTA 0-0 2-4 3-4 6-6 0-0 0-0 0-0 4-4 0-0	REI OF 0 2 5 1 2 0 0 0 1 1 1 1 2	88 DE 2 2 7 4 0 0 0 3 2 1 21	NDS TOT 2 4 12 5 2 0 0 3 3 2 33	PF 0 2 2 3 1 0 2 3 15	TP 6 21 29 17 4 3 0 6 2 88	A 1 4 2 7 1 1 1 1 1 1 9	TO 0 0 1 3 1 2 0 1 1 9	BLK 1 1 2 1 0 0 0	s 0 0 0 0 3 0 0 2 0	MIN 21 31 34 33 27 15 22 21 16
Throw % 1st Half: 3-4 Throw % 1st Half: 3-4 Throw % 1st Half: 3-4 Throw % 1st Half: 3-4 Throw % 1st Half: 3-4 Throw % 1st Half: 3-4 Throw % 1st Half: 19-3	75.0% North C TOT-FG FG-FGA E 3-6 E 3-7 13-19 J 5-11 J 2-2 1-1 0-0 1-6 1-2 34-64	2nd H arolina 3-PT FG-FGA 0-3 3-6 0-0 1-5 0-0 1-1 0-0 0-1 0-0 5-16	alf: 8 (31-4) FT-FTA 0-0 2-4 3-4 6-6 0-0 0-0 0-0 4-4 0-0 15-18	-9 REI OF 0 2 5 1 2 0 0 1 1 12 -32	88 BOUNDE 2 2 7 4 4 0 0 0 3 2 1 21 46	.9% NDS TOT 2 4 12 5 2 0 0 3 3 2 33	PF 0 2 2 3 1 0 2 3 15 Gas	TP 6 21 29 17 4 3 0 6 2 88	A 1 4 2 7 1 1 1 1 1 9 53	TO 0 0 1 1 2 2 0 1 1 1 9 .1%	BLK 1 1 2 1 0 0 0 0 0	s 0 0 0 0 3 0 0 2 0	MIN 21 31 34 33 27 15 2 21 16 2000 3

## Player Name FG-FGA FG-FGA FT-FTA OF DE TOT FF TP A TO BLK 8	ORS: Villanova 24-8											2	7	
## Player Name		OT-FG	3-PT		REI	BOUN	DS						Ŀ	2
12 FOYE, Randy								PF	TP	А	TO	BLK	S	МΙ
12 NARDI, Mike													2	3
	DDT Mike	2-8	1-4	1-2	0	1	1	5	6	1	1	0	0	-
TEAM	WRY Kule	7-10	1-2	3-5	3	4	7	2	18	3	1	1	2	2
TEAM	Y. Allen	2-14	1-10	2-2	ō	3	3	2	7	1	1	ō	ō	3
TEAM	ASER Jason	1-4	0-0	1-3	3	3	6	3	3	0	1	2	1	2
TEAM	ARLES Chris	0-0	0-0	0-0	n	n	n	n	n	n	ñ	0	ñ	-
TEAM	NI FAVY Baker	0-0	0-0	0-0	ň	ň	ň	ň	ň	ň	ň	ň	ň	ì
TEAM	STIN Marque	0_1	0-0	0-0	3	1	4	1	ň	ň	ň	ň	ň	`
TEAM	PDTDAN Will	2-3	0-0	0-0	1	7	5	3	4	٥	1	2	'n	-
Totals	AM	2 3	0.0	0.0	7	2	4	3	*	U	_	2	J	•
COTAL FG% 1st Half: 12-32 37.5% 2nd Half: 11-29 37.9% Game: 37.7% DEAL STATE OF THE PROPERTY OF STATE OF S		3-61	8-28	12-10				21	66	7	۵	5	5	21
3-Pt. FG% 1st Half: 5-16 31.3% 2nd Half: 3-12 25.0% Game: 28.6% REF F Throw % 1st Half: 4-7 57.1% 2nd Half: 8-12 66.7% Game: 63.2% 1 ToT-FG 3-PT REBOUNDS ## Flayer Name FG-FGA FG-FGA FT-FTA OF DE TOT PF TP A TO BLK S 21 Williams, Javad f 1-4 0-2 0-0 1 1 2 0 2 1 1 0 0 22 MCCants, Rashad f 3-9 2-5 9-10 2 1 3 3 17 1 2 0 0 2 2 MCCants, Rashad f 3-9 2-5 9-10 2 1 3 3 17 1 2 0 0 0 2 MCCants, Rashad f 3-9 2-5 9-10 2 1 3 3 17 1 2 0 0 0 0 0 0 0 0 0 0 0 0 0 0 0 0 0 0	Lais	3-01	0-28	12-19	14	19	33	21	99	,	9	3	3	20
## Player Name														
													EBS	
## Player Name FG-FGA FG-FGA FT-FTA OF DE TOT PF TP A TO BLK ST MILLIAMS, Jawad f 1-4 0-2 0-0 1 1 2 0 2 1 1 0 0 2 MC2ants, Rashad f 3-9 2-5 9-10 2 1 3 3 17 1 2 0 0 1 2 MC2ants, Rashad f 3-9 2-5 9-10 2 1 3 3 17 1 2 0 0 0 1 2 MC2ants, Rashad f 3-9 2-5 9-10 2 1 3 3 17 1 2 0 0 0 1 2 MC2ants, Rashad f 3-9 2-5 9-10 2 1 3 3 17 1 2 0 0 0 1 2 MC2ants, Rashad f 3-9 2-5 9-10 2 1 3 8 11 5 11 5 16 0 0 0 1 1 M 1 1 1 1 1 1 1 1 1 1 1 1 1 1	ow % 1st Half: 4-7 5	7.1%	2nd H	alf: 8	-12	66.	7%	Ga	me:	63.	. 2 %	:	L	
15 Manuel, Jackie g 1-4 0-1 0-0 0 3 3 3 2 0 1 2 0 1 2 0 1 Scott, Melvin 1-1 1-1 2-2 0 2 2 4 5 2 0 0 0 1 Scott, Melvin 1-1 1-1 2-2 0 2 2 4 5 2 0 0 0 1 1 Thomas, Quentin 0-0 0-0 0-0 0-0 0 0 1 0 0 1 0 0 1 0 0 1 0 0 1 0 0 1 1 1 1 1 1 1 1 1 1 1 1 1 1 1 1 1 1 1 1	T	OT-FG	3-PT									D	_	
15 Manuel, Jackie g 1-4 0-1 0-0 0 3 3 3 2 0 1 2 0 1 2 0 1 Scott, Melvin 1-1 1-1 2-2 0 2 2 4 5 2 0 0 0 1 Scott, Melvin 1-1 1-1 2-2 0 2 2 4 5 2 0 0 0 1 1 Thomas, Quentin 0-0 0-0 0-0 0-0 0 0 1 0 0 1 0 0 1 0 0 1 0 0 1 0 0 1 1 1 1 1 1 1 1 1 1 1 1 1 1 1 1 1 1 1 1	ayer Name F	OT-FG G-FGA	3-PT FG-FGA	FT-FTA	OF	DE	TOT	PF	TP					
15 Manuel, Jackie g 1-4 0-1 0-0 0 3 3 3 2 0 1 2 0 1 2 0 1 Scott, Melvin 1-1 1-1 2-2 0 2 2 4 5 2 0 0 0 1 Scott, Melvin 1-1 1-1 2-2 0 2 2 4 5 2 0 0 0 1 1 Thomas, Quentin 0-0 0-0 0-0 0-0 0 0 1 0 0 1 0 0 1 0 0 1 0 0 1 0 0 1 1 1 1 1 1 1 1 1 1 1 1 1 1 1 1 1 1 1 1	ayer Name F	OT-FG G-FGA	3-PT FG-FGA	FT-FTA	OF	DE	TOT	PF 0	TP 2					
15 Manuel, Jackie g 1-4 0-1 0-0 0 3 3 3 2 0 1 2 0 1 2 0 1 Scott, Melvin 1-1 1-1 2-2 0 2 2 4 5 2 0 0 0 1 Scott, Melvin 1-1 1-1 2-2 0 2 2 4 5 2 0 0 0 1 1 Thomas, Quentin 0-0 0-0 0-0 0-0 0 0 1 0 0 1 0 0 1 0 0 1 0 0 1 0 0 1 1 1 1 1 1 1 1 1 1 1 1 1 1 1 1 1 1 1 1	ayer Name F	OT-FG G-FGA	3-PT FG-FGA	FT-FTA	OF	DE	TOT	PF 0 3	TP 2 17					
11 Thomas, Quentin 0-0 0-0 0-0 0 0 1 0 0 1 0 0 1 0 2 4 Williams, Marvin 4-9 2-3 6-6 2 3 5 3 16 0 1 0 1 34 Noel, David 0-0 0-0 0-1 0 2 2 1 0 1 1 1 1 TEAM 2 2 4 2 2 4 6 7 11 17 3 3 TOTAL FG% 1st Half: 11-29 37.9% 2nd Half: 9-19 47.4% Game: 41.7% DEAM 3-Pt. FG% 1st Half: 3-11 27.3% 2nd Half: 5-8 62.5% Game: 42.1% REF 7 Throw % 1st Half: 4-8 50.0% 2nd Half: 15-16 93.8% Game: 79.2% 2 2 1 1 1 27.3% 2nd Half: 15-16 93.8% Game: 79.2% 2 1 2 1 2 1 2 1 2 1 2 1 2 1 2 1 2 1 2	ayer Name F	OT-FG G-FGA	3-PT FG-FGA	FT-FTA	OF	DE	TOT	PF 0 3 4	TP 2 17 14					
11 Thomas, Quentin 0-0 0-0 0-0 0 0 1 0 0 1 0 0 1 0 2 4 Williams, Marvin 4-9 2-3 6-6 2 3 5 3 16 0 1 0 1 34 Noel, David 0-0 0-0 0-1 0 2 2 1 0 1 1 1 1 TEAM 2 2 4 2 2 4 6 7 11 17 3 3 TOTAL FG% 1st Half: 11-29 37.9% 2nd Half: 9-19 47.4% Game: 41.7% DEAM 3-Pt. FG% 1st Half: 3-11 27.3% 2nd Half: 5-8 62.5% Game: 42.1% REF 7 Throw % 1st Half: 4-8 50.0% 2nd Half: 15-16 93.8% Game: 79.2% 2 2 1 1 1 27.3% 2nd Half: 15-16 93.8% Game: 79.2% 2 1 2 1 2 1 2 1 2 1 2 1 2 1 2 1 2 1 2	ayer Name Iliams, Jawadf Cants, Rashadf y, Sean	COT-FG CG-FGA 1-4 3-9 6-9 4-12	3-PT FG-FGA 0-2 2-5 0-0 3-7	FT-FTA 0-0 9-10 2-3 0-2	OF 1 2 2 3	DE 1 1 8 8	TOT 2 3 10	0 3 4 5	2 17 14 11	1 1 1 5	1 2 4 6	0 0 0	0 0 1 0	3 3 3
34 Noel, David 0-0 0-0 0-1 0 2 2 1 0 1 1 1 1 1 TEAM	ayer Name Iliams, Jawadf Cants, Rashadf y, Sean	COT-FG CG-FGA 1-4 3-9 6-9 4-12	3-PT FG-FGA 0-2 2-5 0-0 3-7	FT-FTA 0-0 9-10 2-3 0-2	OF 1 2 2 3	DE 1 1 8 8	TOT 2 3 10	0 3 4 5	2 17 14 11	1 1 1 5	1 2 4 6	0 0 0	0 0 1 0	3 3 3
34 Noel, David 0-0 0-0 0-1 0 2 2 1 0 1 1 1 1 1 TEAM	ayer Name Trians, Jawad f Cants, Rashad f Cants, Rashad c lton, Raymond g nuel, Jackie g ott, Melvin	COT-FG CG-FGA 1-4 3-9 6-9 4-12 1-4 1-1	3-PT FG-FGA 0-2 2-5 0-0 3-7 0-1 1-1	FT-FTA 0-0 9-10 2-3 0-2 0-0 2-2	OF 1 2 2 3 0	DE 1 1 8 8 3 2	TOT 2 3 10 11 3 2	0 3 4 5 3 4	2 17 14 11 2 5	1 1 5 0 2	1 2 4 6 1	0 0 0 0 2	0 0 1 0 0	3 3 3
TEAM	ayer Name Trians, Jawad f Cants, Rashad f Cants, Rashad c lton, Raymond g nuel, Jackie g ott, Melvin	COT-FG CG-FGA 1-4 3-9 6-9 4-12 1-4 1-1	3-PT FG-FGA 0-2 2-5 0-0 3-7 0-1 1-1	FT-FTA 0-0 9-10 2-3 0-2 0-0 2-2	OF 1 2 2 3 0	DE 1 1 8 8 3 2	TOT 2 3 10 11 3 2	0 3 4 5 3 4	2 17 14 11 2 5 0	1 1 5 0 2	1 2 4 6 1 0	0 0 0 0 2 0	0 0 1 0 0 0	3 3 3 3
Totals	ayer Name Iliams, Jawad	COT-FG CG-FGA 1-4 3-9 6-9 4-12 1-4 1-1 0-0 4-9	3-PT FG-FGA 0-2 2-5 0-0 3-7 0-1 1-1 0-0 2-3	FT-FTA 0-0 9-10 2-3 0-2 0-0 2-2 0-0 6-6	OF 1 2 2 3 0 0 0	DE 1 8 8 3 2 0 3	TOT 2 3 10 11 3 2 0 5	0 3 4 5 3 4 1 3	2 17 14 11 2 5 0	1 1 5 0 2 0	1 2 4 6 1 0 1	0 0 0 0 2 0 0	0 0 1 0 0 0 0	3 3 3 3 3 3
3-Pt. FG% 1st Half: 3-11 27.3% 2nd Half: 5-8 62.5% Game: 42.1% REF 7 Throw % 1st Half: 4-8 50.0% 2nd Half: 15-16 93.8% Game: 79.2% 2	ayer Name Tiliams, Jawad. f Cants, Rashad. f Cy, Sean	COT-FG CG-FGA 1-4 3-9 6-9 4-12 1-4 1-1 0-0 4-9	3-PT FG-FGA 0-2 2-5 0-0 3-7 0-1 1-1 0-0 2-3	FT-FTA 0-0 9-10 2-3 0-2 0-0 2-2 0-0 6-6	OF 1 2 2 3 0 0 0 2	DE 1 8 8 3 2 0 3 2	TOT 2 3 10 11 3 2 0 5 2	0 3 4 5 3 4 1 3	2 17 14 11 2 5 0	1 1 5 0 2 0	1 2 4 6 1 0 1	0 0 0 0 2 0 0	0 0 1 0 0 0 0	3 3 3 3 3 3
I-Pt. FG% lst Half: 3-11 27.3% 2nd Half: 5-8 62.5% Game: 42.1% REF Throw % lst Half: 4-8 50.0% 2nd Half: 15-16 93.8% Game: 79.2% 2	ayer Name Tiliams, Jawad. f Cants, Rashad. f Cants, Rashad. c Iton, Raymond. g nuel, Jackie. g ott, Melvin. omas, Quentin. Iliams, Marvin. el, David AM.	**CT-FG** CG-FGA** 1-4 3-9 6-9 4-12 1-4 1-1 0-0 4-9 0-0	3-PT FG-FGA 0-2 2-5 0-0 3-7 0-1 1-1 0-0 2-3 0-0	FT-FTA 0-0 9-10 2-3 0-2 0-0 2-2 0-0 6-6 0-1	OF 1 2 2 3 0 0 0 2 0 2	DE 1 8 8 3 2 0 3 2 2	TOT 2 3 10 11 3 2 0 5 2 4	0 3 4 5 3 4 1 3	2 17 14 11 2 5 0 16 0	1 1 5 0 2 0 1	1 2 4 6 1 0 1 1	0 0 0 0 2 0 0 0	0 0 1 0 0 0 0 1	2 3 3 3 1 0 2 1
F Throw % 1st Half: 4-8 50.0% 2nd Half: 15-16 93.8% Game: 79.2% 2	ayer Name Iliams, Jawad. f Cants, Rashad. f Cants, Rashad. c Iton, Raymond. g nuel, Jackie. g ott, Melvin. omas, Quentin. Iliams, Marvin. el, David AM tals. 2	COT-FG CG-FGA 1-4 3-9 6-9 4-12 1-4 1-1 0-0 4-9 0-0	3-PT FG-FGA 0-2 2-5 0-0 3-7 0-1 1-1 0-0 2-3 0-0	FT-FTA 0-0 9-10 2-3 0-2 0-0 2-2 0-0 6-6 0-1	OF 1 2 3 0 0 0 2 0 2	DE 1 8 8 3 2 0 3 2 2 30	TOT 2 3 10 11 3 2 0 5 2 4 42	0 3 4 5 3 4 1 3 1	2 17 14 11 2 5 0 16 0	1 1 5 0 2 0 1	1 2 4 6 1 0 1 1 1	0 0 0 0 2 0 0 0	0 0 1 0 0 0 1 1 3	20
Officials: Tom O'Neill, Dave Hall, Gerry Pollard	ayer Name Tiliams, Jawad. f Cants, Rashad. f y, Sean c lton, Raymond. g nuel, Jackie. g ott, Melvin omas, Quentin lliams, Marvin el, David AM tals 2: FG% lst Half: 11-29 3'	COT-FG CG-FGA 1-4 3-9 6-9 4-12 1-4 1-1 0-0 4-9 0-0	3-PT FG-FGA 0-2 2-5 0-0 3-7 0-1 1-1 0-0 2-3 0-0 8-19 2nd H	FT-FTA 0-0 9-10 2-3 0-2 0-0 2-2 0-0 6-6 0-1 19-24 alf: 9	OF 1 2 3 0 0 0 2 0 2 12	DE 1 8 8 3 2 0 3 2 2 30	TOT 2 3 10 11 3 2 0 5 2 4 4 2 4%	0 3 4 5 3 4 1 3 1	2 17 14 11 2 5 0 16 0	1 1 5 0 2 0 0 1	1 2 4 6 1 0 1 1 1 17	0 0 0 0 2 0 0 0 1 3	0 0 1 0 0 0 0 1 1 3	200
Officials: Tom O'Neill, Dave Hall, Gerry Pollard	ayer Name Iliams, Jawad. f Cants, Rashad. f Cants, Rashad. f Cants, Rashad. g Cants, Raymond. g Iton, Raymond. g ott, Melvin. oo omas, Quentin. Iliams, Marvin. el, David	COT-FG CG-FGA 1-4 3-9 4-12 1-4 1-1 0-0 0-0 0-48 47.9%	3-PT FG-FGA 0-2 2-5 0-0 3-7 0-1 1-1 0-0 2-3 0-0 8-19	FT-FTA 0-0 9-10 2-3 0-2 0-0 2-2 0-0 6-6 0-1 19-24 alf: 9	OF 1 2 3 0 0 0 2 12 -19 -8	DE 1 8 8 3 2 0 3 2 2 30 47.	TOT 2 3 10 11 3 2 0 5 2 4 4 2 4% 5%	0 3 4 5 3 4 1 3 1 24 Ga	2 17 14 11 2 5 0 16 0 67 me:	1 1 5 0 2 0 0 1 11 41	1 2 4 6 1 0 1 1 1 7 7 8	0 0 0 0 2 0 0 0 1 3	0 0 1 0 0 0 0 1 1 3	2 3 3 3 1 0 2 2 3
	ayer Name Iliams, Jawad. f Cants, Rashad. f Cants, Rashad. f Cants, Rashad. g Cants, Raymond. g Iton, Raymond. g Ott, Melvin. omas, Quentin. Iliams, Marvin. el, David	COT-FG CG-FGA 1-4 3-9 4-12 1-4 1-1 0-0 0-0 0-48 47.9%	3-PT FG-FGA 0-2 2-5 0-0 3-7 0-1 1-1 0-0 2-3 0-0 8-19	FT-FTA 0-0 9-10 2-3 0-2 0-0 2-2 0-0 6-6 0-1 19-24 alf: 9	OF 1 2 3 0 0 0 2 12 -19 -8	DE 1 8 8 3 2 0 3 2 2 30 47.	TOT 2 3 10 11 3 2 0 5 2 4 4 2 4% 5%	0 3 4 5 3 4 1 3 1 24 Ga	2 17 14 11 2 5 0 16 0 67 me:	1 1 5 0 2 0 0 1 11 41	1 2 4 6 1 0 1 1 1 7 7 8	0 0 0 0 2 0 0 0 1 3	0 0 1 0 0 0 0 1 1 3	2 3 3 3 1 0 2 2 3
Technical fouls: Villanova-None. University of North Carolina-None.	ayer Name Iliams, Jawad. f Cants, Rashad. f Cants, Rashad. f Cants, Rashad. f Iton, Raymond. g Iton, Raymond. g Ott, Melvin. omas, Quentin. Iliams, Marvin. e el, David. AM. AM	COT-FG CG-FGA 1-4 3-9 66-9 4-12 1-4 1-1 0-0 4-9 0-0 20-48 37.9% 60.0%	3-PT FG-FGA 0-2 2-5 0-0 3-7 0-1 1-1 0-0 2-3 0-0 8-19 2nd H 2nd H	FT-FTA 0-0 9-10 2-3 0-2 0-0 2-2 0-0 6-6 0-1 19-24 alf: 9 alf: 5	OF 1 2 2 3 0 0 0 2 2 12 -19 -8 -16	DE 1 8 8 3 2 0 3 2 2 30 47. 62. 93.	TOT 2 3 10 11 3 2 0 5 2 4 42 4% 5% 8%	0 3 4 5 3 4 1 3 1 24 Ga	2 17 14 11 2 5 0 16 0 67 me: me:	1 1 5 0 2 0 0 1 11 41 42 79	1 2 4 6 1 0 1 1 1 7 8 .18 .28	0 0 0 0 2 0 0 0 1 3	0 0 1 0 0 0 0 1 1 3 ADE	20
	ayer Name Trilliams, Jawad. ff Cants, Rashad. ff y, Sean	**COT-FG ***COT-FGA** 1-4 3-9 6-9 4-12 1-4 1-1 0-0 4-9 0-0 **COT-FGA** 17.9% 17.3% 10.0%	3-PT FG-FGA 0-2 2-5 0-0 3-7 0-1 1-1 0-0 2-3 0-0 8-19 2nd H 2nd H	FT-FTA 0-0 9-10 2-3 0-2 0-0 2-2 0-0 6-6 0-1 19-24 alf: 9 alf: 5 alf: 15	OF 1 2 2 3 0 0 0 2 2 12 -19 -8 -16	DE 1 8 8 3 2 0 3 2 2 30 47. 62. 93.	TOT 2 3 10 11 3 2 0 5 2 4 42 4% 5% 8%	0 3 4 5 3 4 1 3 1 24 Ga	2 17 14 11 2 5 0 16 0 67 me: me:	1 1 5 0 2 0 0 1 11 41 42 79	1 2 4 6 1 0 1 1 1 7 8 .18 .28	0 0 0 0 2 0 0 0 1 3 DEZ	0 0 1 0 0 0 0 1 1 3 ADE	20
Attendance: 30916	ayer Name Iliams, Jawad	**COT-FG	3-PT FG-FGA 0-2 2-5 0-0 3-7 0-1 1-1 0-0 2-3 0-0 8-19 2nd H 2nd H 2nd H	FT-FTA 0-0 9-10 2-3 0-2 0-0 2-2 0-0 6-6 0-1 19-24 alf: 5 alf: 15	OF 1 2 2 3 0 0 0 2 2 12 -19 -8 -16	DE 1 1 8 8 3 2 0 3 2 2 3 0 47 . 62 . 93 .	TOT 2 3 10 11 3 2 0 5 2 4 4 2 4 % 5 % 8 %	0 3 4 5 3 1 3 1 24 Ga Ga	2 17 14 11 2 5 0 16 0 67 me: me:	1 1 5 0 2 0 0 1 11 41 42 79	1 2 4 6 1 0 1 1 1 1 .7% .1% .2%	0 0 0 0 2 0 0 0 1 3 DEZ	0 0 1 0 0 0 0 1 1 3 ADE	20
Score by Periods 1st 2nd Total	ayer Name Iliams, Jawad	**COT-FG	3-PT FG-FGA 0-2 2-5 0-0 3-7 0-1 1-1 0-0 2-3 0-0 8-19 2nd H 2nd H 2nd H	FT-FTA 0-0 9-10 2-3 0-2 0-0 2-2 0-0 6-6 0-1 19-24 alf: 5 alf: 15	OF 1 2 2 3 0 0 0 2 2 12 -19 -8 -16	DE 1 1 8 8 3 2 0 3 2 2 3 0 47 . 62 . 93 .	TOT 2 3 10 11 3 2 0 5 2 4 4 2 4 % 5 % 8 %	0 3 4 5 3 1 3 1 24 Ga Ga	2 17 14 11 2 5 0 16 0 67 me: me:	1 1 5 0 2 0 0 1 11 41 42 79	1 2 4 6 1 0 1 1 1 1 .7% .1% .2%	0 0 0 0 2 0 0 0 1 3 DEZ	0 0 1 0 0 0 0 1 1 3 ADE	20
7illanova	ayer Name The state of the stat	COT-FG GG-FGA 1-4 3-9 6-9 6-9 1-4 1-1 1-1 0-0 4-9 0-0 80-48 87.3% 60.0%	3-PT FG-FGA 0-2 2-5 0-0 3-7 0-1 1-1 0-0 2-3 0-0 8-19 2nd H 2nd H 2nd H	FT-FTA 0-0 9-10 2-3 0-2 0-0 6-6 0-1 19-24 alf: 5 alf: 15	OF 1 2 2 3 0 0 0 2 12 -19 -8 -16 No:	DE 1 1 8 8 3 2 0 3 2 2 3 0 47 . 62 . 93 .	TOT 2 3 10 11 3 2 0 5 2 4 4 2 4 % 5 % 8 %	0 3 4 5 3 1 3 1 24 Ga Ga	2 17 14 11 2 5 0 16 0 67 me: me:	1 1 5 0 2 0 0 1 11 41 42 79	1 2 4 6 1 0 1 1 1 1 .7% .1% .2%	0 0 0 0 2 0 0 0 1 3 DEZ	0 0 1 0 0 0 0 1 1 3 ADE	20

13 6 19 14 5 0 8 0 0 0 0 0 65 2 ame: 3 ame: 4	1 1 1 1 1 2 7 4 6 6 0 1 4 2 0 0 0 0 0 0 0 0 0 0 0 0 0 0 0 0 0 0	0 0 1 0 0 31 0 0 1 0 0 1 0 1 1 0 0 1 2 8 200 DEADB REBS
13 6 19 14 5 0 8 0 0 0 0 0 65 2 ame: 3 ame: 4	1 1 1 1 2 7 4 6 6 0 1 4 2 0 0 0 0 0 0 0 0 0 0 0 0 0 0 0 0 0 0	0 1 24 0 0 27 2 1 38 0 4 38 0 1 37 0 0 1 0 0 1 0 0 1 0 0 1 2 8 200 DEADB REBS
6 19 14 5 0 8 0 0 0 0 0 65 2 ame: 3 ame: 4	1 1 2 7 4 6 6 0 1 4 2 0 0 0 0 0 0 0 0 0 0 0 0 0 0 0 0 0 0	0 0 27 2 1 38 0 4 38 0 1 37 0 0 1 0 0 31 0 0 1 1 1 1 0 1 1 2 8 200 DEADB REBS
19 14 5 0 8 0 0 0 0 0 65 2 ame: 3 ame: 4	1 2 7 4 6 6 0 1 4 2 0 0 0 0 0 0 0 0 20 17 35.5% 30.8%	2 1 38 0 4 38 0 1 37 0 0 1 0 0 31 0 0 1 0 0 1 0 0 1 2 8 200 DEADB REBS
14 5 0 8 0 0 0 0 65 2 ame: 3 ame: 4	7 4 6 6 0 1 4 2 0 0 0 0 0 0 0 0 20 17 35.5% 30.8%	0 4 38 0 1 37 0 0 1 0 0 31 0 0 1 0 0 1 0 0 1 2 8 200 DEADB REBS
5 0 8 0 0 0 0 65 2 ame: 3 ame: 4	6 6 0 1 4 2 0 0 0 0 0 0 0 0 0 0 0 0 0 0 0 0 0 0	0 1 37 0 0 1 0 0 31 0 0 1 0 0 1 0 0 1 2 8 200 DEADB REBS
0 8 0 0 0 0 65 2 ame: 3 ame: 4	0 1 4 2 0 0 0 0 0 0 0 0 20 17 35.5% 30.8%	0 0 1 0 0 31 0 0 1 0 0 1 0 1 1 0 0 1 2 8 200 DEADB REBS
8 0 0 0 0 65 2 ame: 3 ame: 4	4 2 0 0 0 0 0 0 0 0 20 17 35.5% 30.8%	0 0 31 0 0 1 0 0 1 0 1 1 0 0 1 2 8 200 DEADB REBS
0 0 0 0 65 2 ame: 3 ame: 4	0 0 0 0 0 0 0 0 20 17 35.5% 30.8%	0 0 1 0 0 1 0 1 1 0 0 1 2 8 200 DEADB REBS
0 0 0 65 2 ame: 3 ame: 4	0 0 0 0 0 0 20 17 35.5% 30.8%	0 0 1 0 1 1 0 0 1 2 8 200 DEADB REBS
0 0 65 2 ame: 3 ame: 4	0 0 0 0 20 17 35.5% 30.8%	0 1 1 0 0 1 2 8 200 DEADB REBS
65 2 ame: 3 ame: 4	20 17 35.5% 30.8%	2 8 200 DEADB REBS
ame: 3 ame: 4	35.5% 30.8%	DEADB REBS
ame: 3 ame: 4	35.5% 30.8%	DEADB REBS
ame: 3	30.8%	REBS
ame: 3	30.8%	
	41.2%	
		4
TP		DTW 0 WTW
	1 2	BLK S MIN 0 2 21
1 17	4 3	0 2 21
		1 3 30
15	8 0	1 3 37
		0 1 24
		0 1 1
		0 0 15
		0 0 1
0	1 0	0 0 3
1	0 1	0 0 1
1	0 0	0 0 1
20	0 0	1 2 26
0	1 0	0 1 13
0	0 0	0 0 1
0	0 0	1 0 1
92 2	20 13	4 14 200
		DEADB
		REBS
	59.5%	7
	6 2 5 0 0 1 1 20 0 0 0 0	6 0 5 2 0 0 5 3 0 0 0 0 0 1 0 1 0 1 1 0 0 20 0 0 0 1 0 0 0 0

3-Pt FG% 1st Half: 5-8 62.5% 2nd Half: 1-7 14.3% Game: 40.0% F Throw % 1st Half: 2-4 50.0% 2nd Half: 10-14 71.4% Game: 66.7% 4 2 2 2 4 3 2 2 2 2 2 2 2 2 3 4 3 2 3 2														
## Player Name 101 Marshall, Rawle														A
## Player Name FG-FGA FC-FGA FT-FTA OF DE TOT PF TP A TO BLD	VISITORS: Cartana 15 19	TOT-FC	3 - DT		DEI	OTT	me						E	יי
101 Marshall, Rawle f 5-17 0-3 6-10 3 2 5 3 16 0 4 0 4 McCloskey, Patrick. f 3-3 0-0 1-2 2 1 3 3 7 0 0 0 0 2 2 5 2 5 5 5 6 1 5 1 5 1 6 6 8 1 2 1 0 1 0 1 0 1 1 1 1 0 0 0 0 1 1 1 1	## Dlawan Nama			Em-Emy				DE	mp.		ШΟ	DIV	_	MTN
44 McCloskey, Patrick. f 3-3 0-0 1-2 2 1 3 3 7 0 0 0 0 2 Scott, Cortney c 8-16 0-0 5-6 3 6 2 21 4 1 0 0 3 Dukes, Pierre g 0-0 0-0 0-0 1 2 3 1 0 0 0 0 0 10 Ishmeal, DeMarcus g 0-0 0-0 0-0 1 2 3 1 0 0 0 0 0 0 10 Ishmeal, DeMarcus g 2-6 2-3 0-0 0 0 0 0 2 6 7 3 0 0 12 Coleman, Derrick 0-0 0-0 0-0 0-0 0 0 0 0 0 0 0 0 0 0													2	40
22 Scott, Cortney c 8-16 0-0 5-6 3 3 6 2 21 4 1 0 0 3 Dukes, Pierre g 0-0 0-0 0-0 1 2 3 1 0 0 0 0 0 0 1 2 1 0 1 0 0 0 0 1 0 1 0														
13 Dukes, Pierre					_	_	-	-	-				_	
12 Cassise, Brandon 5-10 4-8 0-0 0 1 1 1 1 14 0 2 0 0 140 Ritzema, David 2-5 0-1 0-0 0 0 0 3 4 1 0 0 15 Ritzema, David 0-1 0-0 0-0 0 1 1 1 0 0 0 0 16 Ritzema, David 0-1 0-0 0-0 0 1 1 1 0 0 0 0 17 EAM 25-58 6-15 12-18 11 11 22 16 68 12 10 0 17 CTAL FG% 1st Half: 13-29 44.8% 2nd Half: 12-29 41.4% Game: 43.1% DB 18 Pt. FG% 1st Half: 5-8 62.5% 2nd Half: 1-7 14.3% Game: 40.0% FF 18 Throw % 1st Half: 2-4 50.0% 2nd Half: 1-7 14.3% Game: 40.0% FF 19 Throw % 1st Half: 2-4 50.0% 2nd Half: 10-14 71.4% Game: 66.7% 4 10 ME TEAM: North Carolina 28-4 10 WILLIAMS, Jawad f 4-6 1-1 0-0 2 0 2 2 9 1 1 1 12 May Sean c 6-12 0-0 7-9 5 3 8 2 19 1 2 0 12 Felton, Raymond g 2-5 2-5 0-0 0 4 4 2 6 7 2 0 15 Manuel, Jackie g 5-6 0-0 0-3 3 0 3 0 10 4 1 0 10 Holley, Jesse 0-1 0-0 0-0 1 2 3 1 0 1 0 1 0 10 Holley, Jesse 0-1 0-0 0-0 1 2 3 1 0 1 0 0 10 Scott, Melvin 2-2 2-2 0-0 1 1 2 0 6 3 0 0 10 Terry, Reyshawn 2-2 1-1 0-1 0 0 0 1 5 0 1 0 11 Thomas, Quentin 0-0 0-0 0-0 0 2 2 0 0 0 0 0 12 Miller, Wes 1-2 1-2 0-0 0 0 0 0 3 1 0 0 14 Williams, Marvin 8-11 1-2 3-4 0 8 8 3 20 1 1 2 14 Williams, Marvin 8-11 1-2 3-4 0 8 8 3 20 1 1 2 15 Hooker, C.J 0-0 0-0 0-2 2 2 1 0 0 0 0 15 Hooker, C.J 0-0 0-0 0-2 2 0 0 0 0 0 0 0 15 Hooker, C.J 0-0 0-0 0-2 2 0 0 0 0 0 0 15 Hooker, C.J 0-0 0-0 0-2 2 0 0 0 0 0 0 0 15 Hooker, C.J 0-0 0-0 0-2 2 0 0 0 0 0 0 0 15 Hooker, C.J 0-0 0-0 0-2 2 0 0 0 0 0 0 0 16 Shocker, C.J 0-0 0-0 0-0 0-2 2 0 0 0 0 0 0 0 17 TEAM 1-2 1-2 0-0 0-0 1 5 0 2 0 0 18 Sanders, Byron 1-2 0-0 0-0 15 2 4 39 13 96 27 15 3 10 TALF FG% 1st Half: 22-30 73.3% 2nd Half: 15-28 53.6% Game: 63.8% DI 17 Throw 1st Half: 8-11 72.7% 2nd Half: 15-28 53.6% Game: 63.8% DI 17 Throw 1st Half: 8-11 72.7% 2nd Half: 15-8 53.6% Game: 63.8% DI 17 Throw 1st Half: 8-11 72.7% 2nd Half: 15-8 53.6% Game: 63.8% DI 17 Throw 1st Half: 8-11 72.7% 2nd Half: 15-8 53.6% Game: 63.8% DI 17 Throw 1st Half: 8-11 72.7% 2nd Half: 15-8 53.6% Game: 63.8% DI 18 Throw 1st Half: 8-11 72.7% 2nd Half: 15-8 53.6% Game: 63.8% DI 1			0-0	5-6	3	3								
12 Cassise, Brandon 5-10 4-8 0-0 0 1 1 1 1 14 0 2 0 0 10 Ritzema, David 2-5 0-1 0-0 0 0 0 3 4 1 0 0 0 10 Ritzema, David 2-5 0-1 0-0 0 0 1 1 1 0 0 0 0 0 TEAM			0-0	0-0		2	3							
12 Cassise, Brandon 5-10 4-8 0-0 0 1 1 1 1 14 0 2 0 0 10 Ritzema, David 2-5 0-1 0-0 0 0 0 3 4 1 0 0 0 10 Ritzema, David 2-5 0-1 0-0 0 0 1 1 1 0 0 0 0 0 TEAM			2-3	0-0	0	0	0							
## Carson, David			0-0	0-0	0	0	0							
0. Ritzema, David														
TERM													-	
Totals		0-1	0-0	0-0				1	0	0	0	0	0	5
OTAL FG% lst Half: 13-29 44.8% 2nd Half: 12-29 41.4% Game: 43.1% DI-Pt. FG% lst Half: 5-8 62.5% 2nd Half: 1-7 14.3% Game: 40.0% In Throw % lst Half: 2-4 50.0% 2nd Half: 10-14 71.4% Game: 66.7% And the state of the														
-pt. FG% 1st Half: 5-8 62.5% 2nd Half: 1-7 14.3% Game: 40.0% IN Throw % 1st Half: 2-4 50.0% 2nd Half: 10-14 71.4% Game: 66.7% A CAME	Totals	25-58	6-15	12-18	11	11	22	16	68	12	10	0	9	200
Throw % 1st Half: 2-4 50.0% 2nd Half: 10-14 71.4% Game: 66.7% A OME TEAM: North Carolina 28-4 TOT-FG 3-PT REBOUNDS # Player Name FG-FGA FT-FTA OF DE TOT PF TP A TO BLI 1 Williams, Jawad f 4-6 1-1 0-0 2 0 2 2 9 1 1 1 2 McCants, Rashad c 6-12 0-0 7-9 5 3 8 2 19 1 2 0 2 May, Sean c 6-12 0-0 7-9 5 3 8 2 19 1 2 0 2 Felton, Raymond g 2-5 2-5 0-0 0 4 4 2 6 7 2 0 5 Manuel, Jackie g 5-6 0-0 0-3 3 0 3 0 10 4 1 0 0 Holley, Jesse 0-1 0-0 0-0 1 2 3 1 0 0 1 0 0 1 Scott, Melvin 2-2 2-2 0-0 1 1 2 0 6 3 0 0 3 Terry, Reyshawn 2-2 1-1 0-1 0 0 0 1 5 0 1 0 0 3 Terry, Reyshawn 2-2 1-1 0-1 0 0 0 1 5 0 1 0 5 Everett, Charlie 0-0 0-0 0-0 0 2 2 0 0 4 3 0 5 Everett, Charlie 0-0 0-0 0-0 0 0 1 0 0 0 0 5 Everett, Charlie 0-0 0-0 0-0 0 0 0 1 0 0 0 0 6 Holley, Wes 1-2 1-2 0-0 0 0 0 3 1 0 0 6 Holley, Wes 1-2 1-2 0-0 0 0 0 0 2 2 1 0 0 0 6 Holley, Coll 0-0 0-0 0-0 0 0 0 0 0 0 0 0 0 7 Holley, Wes 1-2 1-2 0-0 0 0 0 0 0 0 0 0 0 7 Holley, Wes 1-2 1-2 0-0 0 0 0 0 0 0 0 0 0 7 Holley, Wes 1-2 1-2 0-0 0 0 0 0 0 0 0 0 0 7 Holley, Bayron 8-11 1-2 3-4 0 8 8 3 20 1 1 2 8 Holley, Bayron 1-2 1-2 0-0 0 0 0 0 0 0 0 0 0 7 Holley, Bayron 1-2 0-0 0 0 0 0 0 0 0 0 0 0 7 Holley, Bayron 1-2 0-0 0 0 0 0 0 0 0 0 0 0 7 Holley, Bayron 1-2 0-0 0 0 0 0 0 0 0 0 0 0 7 Holley, Bayron 1-2 0-0 0 0 0 0 0 0 0 0 0 0 7 Holley, Bayron 1-2 0-0 0 0 0 0 0 0 0 0 0 0 7 Holley, Bayron 1-2 0-0 0 0 0 0 0 0 0 0 0 0 7 Holley, Bayron 1-2 0-0 0 0 0 0 0 0 0 0 0 0 8 Holley, Bayron 1-2 0-0 0 0 0 0 0 0 0 0 0 0 8 Holley, Bayron 1-2 0-0 0 0 0 0 0 0 0 0 0 0 8 Holley, Bayron 1-2 0-0 0 0 0 0 0 0 0 0 0 0 8 Holley, Bayron 1-2 0-0 0 0 0 0 0 0 0 0 0 0 8 Holley, Bayron 1-2 0-0 0 0 0 0 0 0 0 0 0 0 8 Holley, Bayron 1-2 0-0 0 0 0 0 0 0 0 0 0 0 8 Holley, Bayron 1-2 0-0 0 0 0 0 0 0 0 0 0 0 8 Holley, Bayron 1-2 0-0 0 0 0 0 0 0 0 0 0 0 0 8 Holley, Bayron 1-2 0-0 0 0 0 0 0 0 0 0 0 0 0 8 Holley, Bayron 1-2 0-0 0 0 0 0 0 0 0 0 0 0 0 0 0 0 0 0 0	OTAL FG% 1st Half: 13-29	44.8%	2nd H	alf: 12	-29	41	.4%	Ga	me:	43	. 1%	DE	ADI	3
Throw % 1st Half: 2-4 50.0% 2nd Half: 10-14 71.4% Game: 66.7% A ***Common TEAM: North Carolina** ***TOT-FG** 3-PT REBOUNDS** ***Player Name FG-FGA FT-FTA OF DE TOT PF TP A TO BLI Nilliams, Jawad	-Pt. FG% 1st Half: 5-8	62.5%	2nd H	alf: 1	-7	14.	. 3%	Ga	me:	40	. 0%	R	EBS	3
OME TEAM: North Carolina 28-4 TOT-FG 3-PT REBOUNDS # Player Name FG-FGA FG-FGA FT-FTA OF DE TOT PF TP A TO BLI Williams, Jawad f 4-6 1-1 0-0 2 0 2 2 9 1 1 1 2 McCants, Rashad f 6-9 4-6 0-0 2 0 2 2 9 1 1 1 2 McCants, Rashad f 6-9 4-6 0-0 2 0 2 0 16 2 3 0 2 May, Sean 6-12 0-0 7-9 5 3 8 2 19 1 2 0 2 Felton, Raymond g 2-5 2-5 0-0 0 4 4 2 6 7 2 0 5 Manuel, Jackie g 5-6 0-0 0-3 3 0 3 0 10 4 1 0 0 Holley, Jesse 0-1 0-0 0-0 1 2 3 1 0 1 0 0 1 Scott, Melvin 2-2 2-2 0-0 1 1 2 0 6 3 0 0 1 Scott, Melvin 2-2 2-2 1-1 0-1 0 0 0 1 5 0 1 0 1 Thomas, Quentin 0-0 0-0 0-0 0 2 2 0 0 4 3 0 2 Miller, Wes 1-2 1-2 0-0 0 0 0 3 1 0 0 0 2 Miller, Wes 1-2 1-2 0-0 0 0 0 0 3 1 0 0 2 Miller, Wes 1-2 1-2 0-0 0 0 0 0 0 3 1 0 0 2 Miller, Coll 0-0 0-0 0-0 0 2 2 1 0 0 0 0 3 Tardy, Sean 8-11 1-2 3-4 0 8 8 3 20 11 2 4 Noel, David 0-0 0-0 0-0 0 2 2 1 0 0 0 0 0 1 Sanders, Byron 1-2 0-0 0 0 0 0 0 0 0 0 0 0 1 Sanders, Byron 1-2 0-0 0-0 1 0 0 0 0 0 0 1 Sanders, Byron 1-2 0-0 0-0 0-0 0 0 0 0 0 0 0 0 1 Sanders, Byron 1-2 0-0 0-0 0 0 0 0 0 0 0 0 0 1 TEAM 1 2 3-4 0 8 8 3 20 1 1 2 1 Totals 37-58 12-19 10-19 15 24 39 13 96 27 15 3 OTAL FG% 1st Half: 22-30 73.3% 2nd Half: 15-28 53.6% Game: 63.8% DI Throw % 1st Half: 8-11 72.7% 2nd Half: 15-28 53.6% Game: 63.8% DI Throw % 1st Half: 7-11 63.6% 2nd Half: 3-8 37.5% Game: 52.6%	Throw % 1st Half: 2-4	50.0%	2nd H	alf: 10	-14	71	4%	Ga	me:	66	. 7%	4	.1	
OME TEAM: North Carolina 28-4 # Player Name														
# Player Name														
# Player Name	OME TEAM: North Carolina													
1 Williams, Jawad f 4-6 1-1 0-0 2 0 2 2 9 1 1 1 2 2 McCants, Rashad f 6-9 4-6 0-0 2 0 2 0 2 2 9 1 1 2 3 0 2 May, Sean c 6-12 0-0 7-9 5 3 8 2 19 1 2 0 0 2 Felton, Raymond g 2-5 2-5 0-0 0 4 4 2 6 7 2 0 1 6 2 3 0 0 Holley, Jackie g 5-6 0-0 0-3 3 0 3 0 10 4 1 0 0 0 Holley, Jesse 0-1 0-0 0-0 1 2 3 1 0 1 0 1 0 0 1 Scott, Melvin 2-2 2-2 2-0 0 1 1 2 0 6 3 0 0 3 Terry, Reyshawn 2-2 1-1 0-1 0 0 0 1 5 0 1 5 0 1 0 5 Everett, Charlie 0-0 0-0 0-0 0 0 2 2 0 0 4 3 0 5 Everett, Charlie 0-0 0-0 0-0 0 0 0 1 5 0 1 0 0 5 Everett, Charlie 0-0 0-0 0-0 0 0 0 0 1 0 0 0 0 5 Everett, Charlie 0-0 0-0 0-0 0 0 0 0 1 0 0 0 1 1 2 0 6 3 0 0 1 4 0 0 0 1 1 0 0 0 0 1 1 0 0 0 0 1 1 0 0 0 1 1 0 0 0 0 1 1 0 0 0 1 1 0 0 0 1 1 0 0 0 0 1 1 0 0 0 0 1 1 0 0 0 0 1 1 0 0 0 0 0 1 1 0 0 0 0 1 1 0 0 0 0 1 1 0 0 0 0 1 1 0 0 0 0 1 1 0 0 0 0 0 1 1 0 0 0 0 0 1 1 0 0 0 0 0 1 1 0 0 0 0 0 1 1 0 0 0 0 0 1 1 0 0 0 0 0 1 1 0 0 0 0 0 1 1 0 0 0 0 0 1 1 0 0 0 0 0 1 1 0 0 0 0 0 1 1 0 0 0 0 0 1 1 0 0 0 0 0 1 1 0 0 0 0 0 1 1 0 0 0 0 0 0 1 0 0 0 0 0 1 1 0														
2 McCants, Rashad f 6-9 4-6 0-0 2 0 2 0 16 2 3 0 2 May, Sean c 6-12 0-0 7-9 5 3 8 2 19 1 2 0 2 Felton, Raymond g 2-5 2-5 0-0 0 4 4 2 2 6 7 2 0 5 0 10 Manuel, Jackie g 5-6 0-0 0-3 3 0 3 0 10 4 1 0 0 1 1 0 0 0 1 1 0 0 0 1 1 0 0 0 1 1 0 0 0 1 1 0 0 0 1 1 0 0 0 1 1 0 0 0 1 1 0 0 0 1 1 0 0 0 1 1 0 0 0 1 1 0 0 0 1 1 0 0 0 1 1 0 0 0 1 0 0 0 1 1 0 0 0 0 0 1 1 0 0 0 0 0 1 0 0 0 1 1 0 0 0 0 0 1 0 0 0 0 1 0 0 0 0 1 0 0 0 0 1 0														
5 Manuel, Jackie				0-0	2	0	2							19
5 Manuel, Jackie	2 McCants, Rashad f	6-9	4-6	0-0	2	0	2	0	16	2	3	0	1	22
5 Manuel, Jackie			0-0	7-9	5	3	8	2	19	1	2	0	0	29
O Holley, Jesse	2 Felton, Raymond g	2-5	2-5	0-0	0	4	4	2	6	7	2	0	1	24
1 Scott, Melvin 2-2 2-2 0-0 1 1 2 0 6 3 0 0 3 Terry, Reyshawn 2-2 1-1 0-1 0 1 0 0 0 1 5 0 1 0 1 1 Thomas, Quentin 0-0 0-0 0-0 0-0 2 2 0 0 0 4 3 0 0 5 Everett, Charlie 0-0 0-0 0-0 0 0 2 2 0 0 0 4 3 0 0 2 Miller, Wes 1-2 1-2 0-0 0 0 0 0 0 1 0 0 3 1 0 0 0 2 Miller, Wes 8-11 1-2 3-4 0 8 8 3 20 1 1 2 4 Noel, David 0-0 0-0 0-0 0 2 2 1 0 0 2 0 0 1 2 4 Noel, David 0-0 0-0 0-0 0 2 2 1 0 0 2 0 0 1 2 0 0 1 5 Hooker, C.J 0-0 0-0 0-0 0 2 2 1 0 0 2 0 0 0 1 S Hooker, C.J 0-0 0-0 0-0 0 2 2 1 0 0 2 0 0 0 1 S Hooker, Byron 1-2 0-0 0-0 0 0 0 0 0 2 0 0 0 0 1 S Hooker, C.J 37-58 12-19 10-19 15 24 39 13 96 27 15 3 0 TAL FG% 1st Half: 22-30 73.3% 2nd Half: 15-28 53.6% Game: 63.8% DI Throw % 1st Half: 8-11 72.7% 2nd Half: 4-8 50.0% Game: 63.8% DI Throw % 1st Half: 8-11 72.7% 2nd Half: 3-8 37.5% Game: 52.6% Efficials: Ted Hillary, Michael Nance, Jim Stupin	5 Manuel, Jackie g	5-6	0-0	0-3	3	0	3	0	10	4	1	0	1	18
3 Terry, Reyshawn 2-2 1-1 0-1 0 0 0 1 5 0 1 0 1 Thomas, Quentin 0-0 0-0 0-0 0 2 2 0 0 4 3 0 5 Everett, Charlie 0-0 0-0 0-0 0 0 0 2 2 0 0 4 3 0 5 Everett, Charlie 0-1 0-0 0-0 0-0 0 0 0 0 1 0 0 0 0 0 0 0	0 Holley, Jesse	0-1	0-0	0-0	1	2	3	1	0	1	0	0	0	2
1 Thomas, Quentin 0-0 0-0 0-0 0 2 2 0 0 4 3 0 0 5 Everett, Charlie 0-0 0-0 0-0 0 0 0 1 0 0 0 0 0 0 2 Miller, Wes 1-2 1-2 0-0 0 0 0 0 1 0 0 3 1 0 0 0 4 Williams, Marvin 8-11 1-2 3-4 0 8 8 3 20 1 1 2 4 Noel, David 0-0 0-0 0-0 0 2 2 1 0 2 0 0 5 Hooker, C.J 0-0 0-0 0-0 0-2 0 0 0 0 0 0 0 0 0 0 0 5 Hooker, C.J 0-0 0-0 0-2 0 0 0 0 0 0 0 0 0 0 0 0 5 Hooker, C.J 1-2 0-0 0-0 0 0 0 0 0 0 0 0 0 0 0 0 0 0 0	1 Scott, Melvin	2-2	2-2	0-0	1	1	2	0	6	3	0	0	1	18
5 Everett, Charlie 0-0 0-0 0-0 0 0 0 1 0 0 0 0 0 0 1 0 0 0 0	3 Terry, Reyshawn	2-2	1-1	0-1	0	0	0	1	5	0	1	0	2	3
5 Everett, Charlie 0-0 0-0 0-0 0 0 0 1 0 0 0 0 0 0 2 Miller, Wes 1-2 1-2 0-0 0 0 0 0 0 3 1 0 0 0 4 Williams, Marvin 8-11 1-2 3-4 0 8 8 3 20 1 1 2 4 Noel, David 0-0 0-0 0-0 0 2 2 1 0 2 0 0 0 1 5 Hooker, C.J 0-0 0-0 0-0 0 2 2 1 0 2 0 0 0 1 Sanders, Byron 1-2 0-0 0-0 0 0 0 0 0 2 2 0 0 0 0 1 Sanders, Byron 1-2 0-0 0-0 1 2 3 1 1 2 3 1 1 Totals 37-58 12-19 10-19 15 24 39 13 96 27 15 3 OTAL FG% 1st Half: 22-30 73.3% 2nd Half: 15-28 53.6% Game: 63.8% DIPLET, FG% 1st Half: 8-11 72.7% 2nd Half: 15-28 53.6% Game: 63.2% INTROW % 1st Half: 7-11 63.6% 2nd Half: 3-8 37.5% Game: 52.6% INTROW % 1st Half: 7-11 63.6% 2nd Half: 3-8 37.5% Game: 52.6%	1 Thomas, Ouentin	0-0	0-0	0-0	0	2	2	0	0	4	3	0	0	9
2 Miller, Wes		0-0	0-0	0-0	o	0	0						0	3
4 Williams, Marvin 8-11 1-2 3-4 0 8 8 3 20 1 1 2 4 Noel, David 0-0 0-0 0-0 0-0 0 2 2 1 0 2 0 0 5 Hooker, C.J 0-0 0-0 0-0 0-2 0 0 0 0 0 0 0 0 0 0 1 Sanders, Byron 1-2 0-0 0-0 0 0 0 0 0 0 2 0 0 0 0 1 TEAM 1-2 0-0 0-0 1 2 3 9 13 96 27 15 3 TOTAL FG% 1St Half: 22-30 73.3% 2nd Half: 15-28 53.6% Game: 63.8% DIFERMENT STATE ST		1-2	1-2	0-0	0	0	0	0	3	1	0	0	0	3
4 Noel, David 0-0 0-0 0-0 0 2 2 1 0 2 0 0 1 5 Hooker, C.J 0-0 0-0 0-2 0 0 0 0 0 0 0 0 0 0 0 1 Sanders, Byron 1-2 0-0 0-0 0 0 0 0 0 2 0 0 0 0 1 Sanders, Byron 1-2 0-0 0-1 0 0 0 0 0 2 0 0 0 0 1 TEAM 1 2 3 1 1 Totals 37-58 12-19 10-19 15 24 39 13 96 27 15 3 OTAL FG% 1st Half: 8-11 72.7% 2nd Half: 15-28 53.6% Game: 63.8% DIAL FG% 1st Half: 7-11 63.6% 2nd Half: 4-8 50.0% Game: 63.2% FAROW % 1st Half: 7-11 63.6% 2nd Half: 3-8 37.5% Game: 52.6% Same: 63.2% FAROW % 1st Half: 7-11 63.6% 2nd Half: 3-8 37.5% Game: 52.6% Same: 63.2% FAROW % 1st Half: 7-11 63.6% 2nd Half: 3-8 37.5% Game: 52.6% Same: 63.2% FAROW % 1st Half: 7-11 63.6% 2nd Half: 3-8 50.0% Game: 52.6% Same:														23
5 Hooker, C.J														
1 Sanders, Byron 1-2 0-0 0-0 0 0 0 2 0 0 0 0 TEAM														
TEAM		1-2	0-0										ő	3
Totals			0	5 0				٠	-	٠		3	٠	-
-Pt. FG% 1st Half: 8-11 72.7% 2nd Half: 4-8 50.0% Game: 63.2% I Throw % 1st Half: 7-11 63.6% 2nd Half: 3-8 37.5% Game: 52.6%		37-58	12-19	10-19	_	_	-	13	96	27	_	3	9	200
-Pt. FG% 1st Half: 8-11 72.7% 2nd Half: 4-8 50.0% Game: 63.2% I Throw % 1st Half: 7-11 63.6% 2nd Half: 3-8 37.5% Game: 52.6%														
Throw % 1st Half: 7-11 63.6% 2nd Half: 3-8 37.5% Game: 52.6% fficials: Ted Hillary, Michael Nance, Jim Stupin echnical fouls: Oakland-None. North Carolina-None.														
fficials: Ted Hillary, Michael Nance, Jim Stupin echnical fouls: Oakland-None. North Carolina-None.														5
fficials: Ted Hillary, Michael Nance, Jim Stupin echnical fouls: Oakland-None. North Carolina-None.	Throw % 1st Half: 7-11	63.6%	2nd H	all: 3	-8	37.	.5%	Ga	me:	52	. 6%		3	
fficials: Ted Hillary, Michael Nance, Jim Stupin echnical fouls: Oakland-None. North Carolina-None.														
echnical fouls: Oakland-None. North Carolina-None.														
ttendance: 23207						e .								
core by Periods 1st 2nd Total	core by Periods		1st 2n	d Tot	al									
ekland														



2004 2nd Round vs. Texas 2004 1st Round vs. Air Force 2001 2nd Round vs. Penn State 2001 1st Round vs. Princeton

	FICIAL NCAA® E FOR (Indicate starter							_			_	_			ter Denv	er	7	V
	Team North Caroli		Tot	al FG		oint	_			Rebound	s	_	i –	_	=		~	nc
<u>No.</u> 21	Jawad Williams	na *	FG 5	FGA 11	FG 0	FGA	FT 7	FTA 7	Off 2	Def 4	Tot 6	F 2	TP 17	A 0	TO 0	BLI	0	31
32	Rashad McCants	*	11	23	5	12	0	0	2	1	3	3	27	1	1	1	3	37
<u>32</u> 42		*	2	10	0	0	7	10	4	5	9	5	11	1	2	0	<u>3</u>	25
2		*	4	10	3	7	0	0	0	3	3	4	11	6	5	0	2	37
5	Raymond Felton Jackie Manuel	*	1	4	0	1	0	0	3	1	4	5	2	0	2	0	0	23
1	Melvin Scott		1	4	1	4	0	0	0	1	1	2	3	6	1	0	0	20
3	Reyshawn Terry		0	0	0	0	2	2	0	0	0	0	2	0	0	0	0	1
24	Jesse Holley		0	0	0	0	0	0	0	0	0	0	0	0	0	0	0	3
34	David Noel		1	3	0	1	0	0	2	1	3	0	2	0	0	0	0	21
34 41	Byron Sanders		0	0	0	0	0	0	0	1	1	0	0	0	0	0	0	2
41	byron sanders		0	0	0	0	0	0	0	-	-	U	0	-	0	U	U	-
			\vdash			-	\vdash							\vdash				
														\vdash				
	Team (Included in	n Totala		_			_		3	3	6							
	North Carolina	n rotais	25	65	9	28	16	19	16	20	36	21	75	14	11	1	6	200
ОТ	AL FG%: 1st half	14- 35		_	-			30 (.	_	_	me		65 (.:	_		eadba		200
	. FG%: 1st half	4- 10			2nd			18 (.2			me –		8 (.3			eboun		1
то.	: 1st half		(.77		2nd	half -		10 (.9		_ Gs	me -		19 (.		_		_	
1 9%		1 3	(0					,00,	_ 0	e _	10-	19 (.	042)	_			
	E (Indicate starters b		n or w	ith an i		_			,00)	_ 0	- III	16-	15 (542)	*:	** FI	NAL	***
NOF	-		n or w		asteris	_	FT	FTA		Rebound		F	TP	A	- *:	** FI	NAL STL	*** MIN
NOF	E (Indicate starters b		or w	ith an a	asteris	k)				Rebound	-							
HOM No.	E (Indicate starters b	y position	or w	ith an	asteris 3-p FG	k) oint FGA	FT	FTA	Off	Rebound Def	s Tot	F	TP	Α	TO	BLK	STL	MIN
HOM No.	E (Indicate starters b Team W-L #12 Texas Byron Mouton	y position	or w	ith an a	asteris 3-p FG	k) oint FGA	FT 3	FTA 4	Off O	Rebound Def	Tot	F 3	TP 12	A 1	T0	BLK 0	STL 2	MIN 30
HOM No. 3	E (Indicate starters b W-L #12 Texas Byron Mouton Brad Buckman	y position *	or w	ith an and FG FGA 12	asteris 3-p FG 1	k) oint FGA 2	FT 3	FTA 4 2	0 0	Rebound Def 1	Tot 1	F 3	TP 12 2	A 1 0	T0 2 0	BLK 0	STL 2	MIN 30 11
HON No. 3 22 21	Team #12 Texas Byron Mouton Brad Buckman Jason Klontz	y position	or w	ith an sal FG FGA 12 2	3-p FG 1 0	k) oint FGA 2 0	FT 3 2 0	FTA 4 2 0	0 0 0	Rebound Def 1 4	Tot 1 4 5	F 3 3	TP 12 2 10	A 1 0	T0 2 0 3	BLK 0 1	STL 2 3 0	MIN 30 11 25
No. 3 22 21 12	Team #12 Texas Byron Mouton Brad Buckman Jason Klontz Kenton Paulino	y position * * *	or w FG 4 0 5	ith an :	3-p FG 1 0	k) oint FGA 2 0 1	FT 3 2 0 0	FTA 4 2 0 0	0 0 0 2	Rebound Def 1 4 3	Tot 1 4 5 0	F 3 3 0	TP 12 2 10 3	A 1 0 1 0	TO 2 0 3 1	BLK 0 1 0	STL 2 3 0	MIN 30 11 25
No. 3 22 21 12	E (Indicate starters b Team #12 Texas Byron Mouton Brad Buckman Jason Klontz Kenton Paulino Royal Ivey	y position * * *	0 5 1 4	ith an : al FG FGA 12 2 7	3-p FG 1 0 0	k) oint FGA 2 0 1	FT 3 2 0 0 9	FTA 4 2 0 0 10	0ff 0 0 2 0	Rebound	Tot 1 4 5 0 5	F 3 3 0 2	TP 12 2 10 3	A 1 0 1 0 4	TO 2 0 3 1 1	BLK 0 1 0 0	STL 2 3 0 0	MIN 30 11 25 9 35
No. 3 22 21 12 24	E (Indicate starters b Team #12 Texas Byron Mouton Brad Buckman Jason Klontz Kenton Paulino Royal Ivey James Thomas	y position * * *	or w FG 4 0 5 1 4	12 2 7 1 8 4	3-p FG 1 0 0 1 0 0 0	k) oint FGA 2 0 0 1 0	FT 3 2 0 0 9 1	FTA 4 2 0 0 10 2	Off 0 0 2 0 0	Rebound	Tot 1 4 5 0 5 5	F 3 3 3 0 2	TP 12 2 10 3 17 7	A 1 0 1 0 4	TO 2 0 3 1 1 1 1	BLK 0 1 0 0	STL 2 3 0 0 0	MIN 30 11 25 9 35 12
HON No. 3 22 21 12 24 00 2	E (Indicate starters by Team #12 Texas Byron Mouton Brad Buckman Jason Klontz Kenton Paulino Royal Ivey James Thomas P.J. Tucker	y position * * *	or w FG 4 0 5 1 4	ith an : al FG FGA 12 2 7 1 8 4 6	3-p FG 1 0 0 1 0	k) oint FGA 2 0 1 0 0	FT 3 2 0 0 9 1 2	FTA 4 2 0 0 10 2 3	0 0 0 2 0 0 2	Rebound Def 1 4 3 0 5 3 4	Tot 1 4 5 0 5 5 6	F 3 3 3 0 2 3	TP 12 2 10 3 17 7	A 1 0 1 0 4 1	TO 2 0 3 1 1 1 0 0	BLK 0 1 0 0 0	STL 2 3 0 0 0 0	MIN 30 11 25 9 35 12 25
No. 3 22 21 12 24 00 2	E (Indicate starters between the control of the con	y position * * *	or w Tot FG 4 0 5 1 4 3 4	ith an : al FG FGA 12 2 7 1 8 4 6 1	3-p FG 1 0 0 1 0	k) oint FGA 2 0 0 1 0 0 0	FT 3 2 0 0 9 1 2 0	FTA 4 2 0 0 10 2 3 0	0 0 2 0 0 2 2 2	Rebound Def 1 4 3 0 5 3 4	5 Tot 1 4 5 0 5 5 6 1 1	F 3 3 0 2 3 2 0	TP 12 2 10 3 17 7 10 2	A 1 0 1 0 4 1 0 2	TO 2 0 3 1 1 1 0 0 0	BLK 0 1 0 0 0 0	STL 2 3 0 0 0 0 1	MIN 30 11 25 9 35 12 25
HOM No. 3 22 21 12 24 00 2 4 10	E (Indicate starters b Town #12 Texas Byron Mouton Brad Buckman Jason Klontz Kenton Paulino Royal Ivey James Thomas P.J. Tucker Edgar Moreno Kenny Taylor	y position * * *	or w Tot FG 4 0 5 1 4 3 4 1 3	ith an : al FG FGA 12 2 7 1 8 4 6 1 7	3-pG 1 0 0 0 0 0 0 1 1 0 0 0 1 1 0 0 0 0 1 1 0	k) oint FGA 2 0 0 1 0 0 4	FT 3 2 0 0 9 1 2 0 0	FTA 4 2 0 0 10 2 3 0 0	0 0 0 2 0 0 0 2 2 0 0 0 0	Rebound Def 1 4 3 0 5 3 4 1 0	5 0 5 5 6 1	F 3 3 0 2 3 2 0	TP 12 2 10 3 17 7 10 2	A 1 0 1 0 4 1 0 2	TO 2 0 3 1 1 1 0 0 0 1 1	BLK 0 1 0 0 0 0 0	STL 2 3 0 0 0 0 1 0	MIN 30 11 25 9 35 12 25 8
HOM No. 3 22 21 12 24 00 2 4	E (Indicate starters b Team #1 2 Texas Byron Mouton Brad Buckman Jason Klontz Kenton Paulino Royal Ivey James Thomas P.J. Tucker Edgar Moreno Kenny Taylor Sydmill Harris	y position * * *	0 5 1 4 3 4 1 3 1	ith an : al FG FGA 12 2 7 1 8 4 6 1 7 2	3-pG 1 0 0 0 0 0 1 1 1	k) oint FGA 2 0 0 1 0 0 4 2	FT 3 2 0 0 0 9 1 2 0 0 0 0	FTA 4 2 0 0 10 2 3 0 0 0 0	0 0 0 2 0 0 2 2 2 0	Rebound Def 1 4 3 0 5 3 4 1 0 0	5 0 5 5 6 1 0 0	F 3 3 0 2 3 2 0 0	TP 12 2 10 3 17 7 10 2 7	A 1 0 1 0 4 1 0 2 0	TO 2 0 3 1 1 1 0 0 0 1 0 0	BLK 0 1 0 0 0 0 0	STL 2 3 0 0 0 0 1 0 0	MIN 30 11 25 9 35 12 25 8 17
HOM No. 3 22 21 12 24 00 2 4 10	E (Indicate starters b Team #1 2 Texas Byron Mouton Brad Buckman Jason Klontz Kenton Paulino Royal Ivey James Thomas P.J. Tucker Edgar Moreno Kenny Taylor Sydmill Harris	y position * * *	0 5 1 4 3 4 1 3 1	ith an : al FG FGA 12 2 7 1 8 4 6 1 7 2	3-pG 1 0 0 0 0 0 1 1 1	k) oint FGA 2 0 0 1 0 0 4 2	FT 3 2 0 0 0 9 1 2 0 0 0 0	FTA 4 2 0 0 10 2 3 0 0 0 0	0 0 0 2 0 0 2 2 2 0	Rebound Def 1 4 3 0 5 3 4 1 0 0	5 0 5 5 6 1 0 0	F 3 3 0 2 3 2 0 0	TP 12 2 10 3 17 7 10 2 7	A 1 0 1 0 4 1 0 2 0	TO 2 0 3 1 1 1 0 0 0 1 0 0	BLK 0 1 0 0 0 0 0	STL 2 3 0 0 0 0 1 0 0	MIN 30 11 25 9 35 12 25 8 17
HOM No. 3 22 21 12 24 00 2 4 10	E (Indicate starters b Team #1 2 Texas Byron Mouton Brad Buckman Jason Klontz Kenton Paulino Royal Ivey James Thomas P.J. Tucker Edgar Moreno Kenny Taylor Sydmill Harris	y position * * *	0 5 1 4 3 4 1 3 1	ith an : al FG FGA 12 2 7 1 8 4 6 1 7 2	3-pG 1 0 0 0 0 0 1 1 1	k) oint FGA 2 0 0 1 0 0 4 2	FT 3 2 0 0 0 9 1 2 0 0 0 0	FTA 4 2 0 0 10 2 3 0 0 0 0	0 0 0 2 0 0 2 2 2 0	Rebound Def 1 4 3 0 5 3 4 1 0 0	5 0 5 5 6 1 0 0	F 3 3 0 2 3 2 0 0	TP 12 2 10 3 17 7 10 2 7	A 1 0 1 0 4 1 0 2 0	TO 2 0 3 1 1 1 0 0 0 1 0 0	BLK 0 1 0 0 0 0 0	STL 2 3 0 0 0 0 1 0 0	MIN 30 11 25 9 35 12 25 8 17
HOM No. 3 22 21 12 24 00 2 4 10	E (Indicate starters b Team #1 2 Texas Byron Mouton Brad Buckman Jason Klontz Kenton Paulino Royal Ivey James Thomas P.J. Tucker Edgar Moreno Kenny Taylor Sydmill Harris	* * * *	1 or w Toto W 4 0 5 1 4 4 1 3 4 1 1 1 1 1 1 1 1 1 1 1 1 1 1	ith an : al FG FGA 12 2 7 1 8 4 6 1 7 2	3-pG 1 0 0 0 0 0 1 1 1	k) oint FGA 2 0 0 1 0 0 4 2	FT 3 2 0 0 0 9 1 2 0 0 0 0	FTA 4 2 0 0 10 2 3 0 0 0 0	0 0 0 2 0 0 2 2 2 0	Rebound Def 1 4 3 0 5 3 4 1 0 0	5 0 5 5 6 1 0 0	F 3 3 0 2 3 2 0 0	TP 12 2 10 3 17 7 10 2 7	A 1 0 1 0 4 1 0 2 0	TO 2 0 3 1 1 1 0 0 0 1 0 0	BLK 0 1 0 0 0 0 0	STL 2 3 0 0 0 0 1 0 0	MIN 30 11 25 9 35 12 25 8 17
HOM No. 3 22 21 12 24 00 2 4 10	E (Indicate starters b Fam. #12 Texas Byron Mouton Brad Buckman Jason Klontz Kenton Paulino Royal Ivey James Thomas P.J. Tucker Edgar Moreno Kenny Taylor Sydmill Harris Brian Boddicker	* * * *	1 or w Toto W 4 0 5 1 4 4 1 3 4 1 1 1 1 1 1 1 1 1 1 1 1 1 1	ith an : al FG FGA 12 2 7 1 8 4 6 1 7 2	3-pG 1 0 0 0 0 0 1 1 1	k) oint FGA 2 0 0 1 0 0 4 2	FT 3 2 0 0 0 9 1 2 0 0 0 0	FTA 4 2 0 0 10 2 3 0 0 0 0	0 0 0 0 0 2 2 0 0 0 0 2 2 0 0 0 0 2 2 0	Rebound Def 1 4 3 0 5 3 4 1 0 0 3	5 Tot 1 4 5 0 5 5 6 1 0 0 5 5	F 3 3 0 2 3 2 0 0	TP 12 2 10 3 17 7 10 2 7	A 1 0 1 0 4 1 0 2 0	TO 2 0 3 1 1 1 0 0 0 1 1 0 1	BLK 0 1 0 0 0 0 0	STL 2 3 0 0 0 0 1 0 0	MIN 30 111 25 9 35 12 25 8 17 3 25
HOM No. 3 22 21 12 24 00 2 4 10 13 33	E (indicate starters b Fam. #12 Texas Byron Mouton Brad Buckman Jason Klontz Kenton Paulino Royal Ivey James Thomas P.J. Tucker Edgar Moreno Kenny Taylor Sydmill Harris Brian Boddicker Team (Included in	* * * *	10 or w 10 or	ith an a rad FG FGA 12 2 7 1 8 4 6 6 1 7 2 5 5	3-p-p- 6	k) k) cint FGA 2 0 0 1 0 0 4 2 4	FT 3 2 0 0 0 9 1 2 0 0 0 2	FTA 4 2 0 0 10 2 3 0 0 0 2	0 0 0 2 0 0 2 2 0 0 0 2 2 2 0 0 0 2 2	Rebound Def 1 4 3 0 5 3 4 1 0 3 2 2 26	5 Tot 1 1 4 5 0 5 5 6 1 0 0 5 5 5 6 3 3	F 3 3 3 3 0 0 2 3 3 2 0 0 0 3 3	TP 12 2 10 3 17 7 10 2 7 3 5	A 1 0 1 0 4 1 0 2 0 0 1	TO 2 0 3 1 1 1 0 0 1 1 1 1 1 1 1 1 1 1 1 1 1	BLK 0 1 0 0 0 0 0 0 0 0	STL 2 3 0 0 0 0 0 0 0 0 0 0 0 0 0 0 0 0 0 0	MIN 30 111 25 9 35 12 25 8 17 3 25
HOM No. 3 22 21 12 24 00 2 4 10 13 33	E (indicate starters b rem. #12 Texas Byron Mouton Brad Buckman Jason Klontz Kenton Paulino Royal Ivey James Thomas P.J. Tucker Edgar Moreno Kenny Taylor Sydmill Harris Brian Boddicker Team (Included it #12 Texas L FG%: 1st half FG%: 1st half	* * * * * * * * * * * * * * * * * * *	10 or w 10 or	S S S S S S S S S S	3-p FG 1 0 0 0 0 0 0 1 1 1 1 1 1 5 2 nd 2 nd 2 nd 2 nd 2 nd 3 - p FG 1 - p FG 1 1 1 1 1 1 1 1 1 1 1 1 1 1 1 1 1 1	K) Digital FGA 2 0 0 0 0 0 0 0 0 0	FT 3 2 0 0 0 9 1 1 2 0 0 0 0 2 1 1 9 9 - 2 1 1 -	FTA 4 2 0 0 10 2 3 0 0 0 2 2 23 25 (.33 3 (.33	0 0 0 2 0 0 2 2 0 0 0 2 2 2 0 0 2 2 2 0	Rebound Def 1 1 4 3 0 0 5 3 4 1 1 0 0 3 3	5 Tot 1 4 5 0 5 5 6 1 1 0 0 5 5 3 3 5 meemee	F 3 3 3 0 2 3 2 0 0 0 0 3 3 1 9 1 9 1 9 1 9 1 9 1 9 1 9 1 9 1 9	TP 12 2 10 3 17 7 10 2 7 3 5 7 8 555 (78	A 1 0 1 0 4 1 0 2 0 0 1 1 1 0 1 1 1 1 1 1 1 1 1 1 1	TO 2 0 3 1 1 1 0 0 0 1 1 0 1 1 1 1 1 1 1 1 D	BLK 0 1 0 0 0 0 0 0 0 0 0	STL 2 3 0 0 0 0 0 0 0 0 0 0 0 0 0 0 0 0 0 0	MIN 30 111 25 9 35 12 25 8 17 3 25
HOM No. 3 22 21 12 24 00 2 4 10 13 33	E (indicate starters b Feem #12 Texas Byron Mouton Brad Buckman Jason Klontz Kenton Paulino Kenton Paulino Jason Klontz Kenton Paulino Kenny Taylor Sydmill Harris Brian Boddicker Team (Included ii #12 Texas AL FG%: 1st half	* * * * * * * * * * * * * * * * * * *	Tor w 1 Tor	S S S S S S S S S S	3-p- F6	K) Digital FGA 2 0 0 0 0 0 0 0 0 0	FT 3 2 0 0 0 9 1 1 2 0 0 0 0 2 1 1 9 9 - 2 1 1 -	FTA 4 2 0 0 0 10 2 3 0 0 0 2 2 2 23 25 (0 0 0 2 0 0 2 2 0 0 0 2 2 2 0 0 2 2 2 0	Rebound Def 1 1 4 3 0 0 5 3 4 1 1 0 0 3 3	5 Tot 1 4 5 0 5 5 6 1 1 0 0 5 5 3 3 5 meemee	F 3 3 3 0 2 3 2 0 0 0 0 3 3	TP 12 2 10 3 17 7 10 2 7 3 5 7 8 555 (78	A 1 0 1 0 4 1 0 2 0 0 1 1 1 0 1 1 1 1 1 1 1 1 1 1 1	TO 2 0 3 1 1 1 0 0 0 1 1 0 1 1 1 1 1 1 1 1 D	BLK 0 1 0 0 0 0 0 0 0 0 0 0 0 0 0 0 0 0 0	STL 2 3 0 0 0 0 0 0 0 0 0 0 0 0 0 0 0 0 0 0	MIN 30 111 25 9 35 12 25 8 177 3 25 200
No. 3 22 21 12 24 00 2 4 10 13 33	E (indicate starters b Fam. #12 Texas Byron Mouton Brad Buckman Jason Klontz Kenton Paulino Kenton Paulino Jason Klontz Kenton Paulino Kenny Taylor Sydmill Harris Brian Boddicker Team (Included ii #12 Texas AL FG%: 1st half FG%: 1st half	* * * * * * * * * * * * * * * * * * *	10 or w 10 or	S S S S S S S S S S	3-p FG 1 0 0 0 0 0 0 1 1 1 1 1 1 5 2 nd 2 nd 2 nd 2 nd 2 nd 3 - p FG 1 - p FG 1 1 1 1 1 1 1 1 1 1 1 1 1 1 1 1 1 1	K) Digital FGA 2 0 0 0 0 0 0 0 0 0	FT 3 2 0 0 0 9 1 1 2 0 0 0 0 2 1 1 9 9 - 2 1 1 -	FTA 4 2 0 0 10 2 3 3 0 0 0 2 2 23 325 (.33 3 (.33 19 ()	Off 0 0 0 2 0 0 0 0 0 0 0 0 0 0 0 0 0 0 0	Def 1	5 Tot 1 4 5 0 5 5 6 1 1 0 0 5 5 3 3 5 meemee	F 3 3 3 3 0 2 3 3 2 0 0 0 3 3 19 27 5 1 19 19 19 19 19 19 19 19 19 19 19 19 1	TP 12 2 10 3 17 7 10 2 7 3 5 78 555(33(3323(3323))	A 1 0 1 0 4 1 0 0 0 1 1 1 1 1 1 1 1 1 1 1	TO 2 0 3 1 1 1 0 0 0 1 1 0 1 1 1 1 1 1 1 1 1	BLK 0 1 0 0 0 0 0 0 0 0 0 0 0 0 0 0 0 0 0	STL 2 3 0 0 0 0 0 0 0 0 0 0 0 0 0 0 0 0 0 0	MIN 30 111 25 9 35 12 25 8 177 3 25 200 3
HOM No. 3 22 21 12 24 00 2 4 10 13 33 -Pt	E (indicate starters b rem. #12 Texas Byron Mouton Brad Buckman Jason Klontz Kenton Paulino Royal Ivey James Thomas P.J. Tucker Edgar Moreno Kenny Taylor Sydmill Harris Brian Boddicker Team (Included it #12 Texas L FG%: 1st half FG%: 1st half	* * * * * * * * * * * * * * * * * * *	10 or w 10 or	S S S S S S S S S S	3-p FG 1 0 0 0 0 0 0 1 1 1 1 1 1 5 2 nd 2 nd 2 nd 2 nd 2 nd 3 - p FG 1 - p FG 1 1 1 1 1 1 1 1 1 1 1 1 1 1 1 1 1 1	K) Digital FGA 2 0 0 0 0 0 0 0 0 0	FT 3 2 0 0 0 9 1 1 2 0 0 0 0 2 1 1 9 9 - 2 1 1 -	FTA 4 2 0 0 10 2 3 0 0 0 2 2 23 25 (.3 3 (.3 3 19 (.	0 0 0 2 0 0 2 2 0 0 0 2 2 2 0 0 2 2 2 0	Rebound Def 1	5 Tot 1 4 5 0 5 5 6 1 0 0 5 5 5 6 1 3 3 5 5 6 6 1 1 0 0 5 5 6 6 1 1 0 0 5 5 6 6 1 1 0 0 5 5 6 6 1 1 0 0 1 0 1 0 1 0 1 0 1 0 1 0 1 0	F 3 3 3 0 2 3 2 0 0 0 3 3 19 27 - 1 19 19 19 19 19	TP 12 2 10 3 17 7 10 2 7 3 5 78 5555 (33 (.3.323 ()	A 1 0 1 0 4 1 0 0 0 1 1 1 1 1 1 1 1 1 1 1	TO 2 0 3 1 1 1 0 0 0 1 1 0 1 1 1 1 1 1 1 1 D	BLK 0 1 0 0 0 0 0 0 0 0 0 0 0 0 0 0 0 0 0	STL 2 3 0 0 0 0 0 0 0 0 0 0 0 0 0 0 0 0 0 0	MIN 30 111 25 9 35 12 25 8 177 3 25 200 3

	TOR (Indicate starters							9 .										
No.	W-L Air Force (NC	CAA)	FG Tot	FGA	3-p	oint FGA	FT	FTA	Off	Rebound Def	Tot	F	TP	А	то	BLK		E
10	A.J. Kuhle	*	2	3	1	2	5	6	0	6	6	1	10	3	3	0		4
33	Joel Gerlach	*	1	2	1	2	2	3	0	0	0	3	5	0	2	0	0	
45	Nick Welch	*	6	13	2	7	3	4	1	3	4	3	17	1	6	1	3	4
11	Tim Keller	*	1	6	0	5	0	0	0	3	3	3	2	7	1	1	0	
15	Antoine Hood	*	6	12	3	6	0	0	0	4	4	2	15	1	3	0	2	
21	Jacob Burtschi		1	3	1	3	0	0	0	2	2	3	3	3	0	0	1	1
34	Dan Nwaelele		0	0	0	0	0	0	0	0	0	0	0	0	1	0	0	
																		T
	Team (Included in	Totals)						1	1	2							
	Air Force (NCAA))	17	39	8	25	10	13	2	19	21	15	52	15	16	2	7	21
3-Pt	AL FG%: 1st half _ . FG%: 1st half _ : 1st half _	9- 18 5- 13 5- 6	(.38	35)	2nd	half half half	3-	21 (.: 12 (.: 7 (.7	250)	Ga	ame _ ame _ ame _	8- 2	25 (.3	320)		eboun		í
	_					_					_				*	** [INAL	*
ном	F (Indicate starters by	v nosition	or w	ith an	asterio	(k)										- 11	IIIML	-
	E (Indicate starters by		Tot	tal FG	3-p	oint	СТ	ΕΤΛ		Rebound	ls	-	тр		_	_	_	_
No.	Team W-L North Caroli		FG FG	FGA	3-p FG	oint	FT 4	FTA		Rebound Def		F 2	TP	A 1	ТО	BLK	STL	М
No. 21	Team North Carolin Jawad Williams	na	FG 3	FGA 8	3-g FG	FGA 0	4	5	5	4	9	2	10	1	TO 1	BLK 0	STL 0	М
No. 21 32	Team W-L North Carolii Jawad Williams Rashad McCants	na *	FG 3	FGA 8	3-r FG 0	FGA 0	4	5 0	5 1		9	1	10 9	1	TO 1 4	BLK 0	STL 0	М
No. 21 32 42	Team W-L North Carolin Jawad Williams Rashad McCants Sean May	na *	Tot FG 3 4	8 13	3-g FG 0	FGA 0	4 0 2	5	5	4 7 4	9 8 6	2 1 0	10 9 14	1 3 0	TO 1 4 0	BLK 0	STL 0 2	М
No. 21 32 42 2	Team North Carolin Jawad Williams Rashad McCants Sean May Raymond Felton	na * *	Tot FG 3 4 6	8 13 11 8	3-g FG 0 1 0	0 5 0 4	4 0 2 6	5 0 3 7	5 1 2 0	4 7 4 3	9 8 6 3	2 1 0 2	10 9 14 12	1 3 0 5	TO 1 4 0 3	BLK 0 1 0	STL 0 2 2	М
No. 21 32 42 2 5	Team North Carolin Jawad Williams Rashad McCants Sean May Raymond Felton Jackie Manuel	na *	Tot FG 3 4 6 2	13 11 8 8 8	3-r FG 0 1 0 2	0 5 0 4 0	4 0 2 6	5 0 3 7 0	5 1 2 0 5	4 7 4 3 2	9 8 6 3 7	2 1 0 2 3	10 9 14 12 10	1 3 0 5	TO 1 4 0 3	BLK 0 1 0 0	STL 0 2 2 3	М
No. 21 32 42 2 5	Team North Carolin Jawad Williams Rashad McCants Sean May Raymond Felton Jackie Manuel Melvin Scott	* * * * *	Tot FG 3 4 6 2 5	13 11 8 8 2	3-r FG 0 1 0 2 0	0 5 0 4 0 2	4 0 2 6 0 2	5 0 3 7 0 2	5 1 2 0 5 0	4 7 4 3 2 0	9 8 6 3 7 0	2 1 0 2 3 2	10 9 14 12 10 5	1 3 0 5 1	TO 1 4 0 3 2 0	BLK 0 1 0 0 0	STL 0 2 2 3 2 0	М
No. 21 32 42 2 5 1	Team North Carolin Jawad Williams Rashad McCants Sean May Raymond Felton Jackie Manuel Melvin Scott Reyshawn Terry	* * * * *	Tot FG 3 4 6 2 5	8 13 11 8 8 2 1	3-r FG 0 1 1 0 2 0 1	oint FGA 0 5 0 4 0 2 1	4 0 2 6 0 2	5 0 3 7 0 2	5 1 2 0 5 0	4 7 4 3 2 0	9 8 6 3 7 0	2 1 0 2 3 2 0	10 9 14 12 10 5	1 3 0 5 1 1 0	TO 1 4 0 3 2 0	BLK 0 1 0 0 0	STL 0 2 2 3 2 0	М
No. 21 32 42 2 5 1 3 24	Team With Carolin Jawad Williams Rashad McCants Sean May Raymond Felton Jackie Manuel Melvin Scott Reyshawn Terry Jesse Holley	* * * * *	Tot FG 3 4 6 2 5 1 0	8 13 11 8 8 2 1 0	3-g FG 0 1 0 2 0 1 0	0 5 0 4 0 2 1 0	4 0 2 6 0 2 0	5 0 3 7 0 2 0	5 1 2 0 5 0 0	4 7 4 3 2 0 0	9 8 6 3 7 0 0	2 1 0 2 3 2 0	10 9 14 12 10 5 0	1 3 0 5 1 1 0	TO 1 4 0 3 2 0 0	BLK 0 1 0 0 0	STL 0 2 2 3 2 0 0	M
No. 21 32 42 2 5 1 3 24 34	Team North Carolin Jawad Williams Rashad McCants Sean May Raymond Felton Jackie Manuel Melvin Scott Reyshawn Terry	* * * * *	Tot FG 3 4 6 2 5	8 13 11 8 8 2 1	3-r FG 0 1 1 0 2 0 1	oint FGA 0 5 0 4 0 2 1	4 0 2 6 0 2	5 0 3 7 0 2	5 1 2 0 5 0	4 7 4 3 2 0	9 8 6 3 7 0	2 1 0 2 3 2 0	10 9 14 12 10 5	1 3 0 5 1 1 0	TO 1 4 0 3 2 0	BLK 0 1 0 0 0 0	STL 0 2 2 3 2 0 0	M
No. 21 32 42 2 5 1 3 24 34	Teem North Carolii Jawad Williams Rashad McCants Sean May Raymond Felton Jackie Manuel Melvin Scott Reyshawn Terry Jesse Holley David Noel Byron Sanders	* * * * *	Tot FG 3 4 6 2 5 1 0 0 0 1 0 0	8 13 11 8 8 2 1 0 2	3-F FG 0 1 0 2 0 1 0 0 0	0 5 0 4 0 2 1 0 1	4 0 2 6 0 2 0 0	5 0 3 7 0 2 0 0	5 1 2 0 5 0 0 0 0	4 7 4 3 2 0 0 0 1 0	9 8 6 3 7 0 0 0 1	2 1 0 2 3 2 0 1 4	10 9 14 12 10 5 0 0	1 3 0 5 1 1 0 0	TO 1 4 0 3 2 0 0 0 0 3	BLK 0 1 0 0 0 0 0 0	STL 0 2 2 3 2 0 0 0 1	M
No. 21 32 42 2 5 1 3 24 34 41	Team (Included in	na * * * * *	Tot FG 3 4 6 2 5 1 0 0 0 1 0 0	13	3-9-FG 0 1 1 0 0 1 1 0 0 0 0 0 0 0 0 0 0 0 0	0 5 0 4 0 2 1 0 0 1 0 0 0 0 0 0 0 0 0 0 0 0 0 0	4 0 2 6 0 2 0 0 1	5 0 3 7 0 2 0 0 1	5 1 2 0 5 0 0 0 0	4 7 4 3 2 0 0 0 1 0	9 8 6 3 7 0 0 0 1	2 1 0 2 3 2 0 1 4	10 9 14 12 10 5 0 0 3 0	1 3 0 5 1 1 0 0 0	TO 1 4 4 0 0 3 3 2 0 0 0 0 0 3 3 0 0	BLK 0 1 0 0 0 0 0 0 0 0 0	STL 0 2 2 3 3 2 0 0 0 0 1 1 0 0	M
No. 21 32 42 2 5 1 3 24 34 41	Teem (Included ir North Carolin	* * * * * * Totals	Tot FG 3 4 6 2 5 1 0 0 0 1 0 0 0 0 0 0 0 0 0 0 0 0 0 0	tal FG FGA 8 13 11 8 8 2 1 0 0 2 0 53	3-9-FG 0 1 0 0 0 0 0 0 0 0 0 0	FGA	4 0 2 6 0 2 0 0 1 0	5 0 3 7 0 2 0 0 1 0	5 1 2 0 5 0 0 0 0 0 0	4 7 4 3 2 0 0 0 1 0 0	9 8 6 3 7 0 0 0 1 0	2 1 0 2 3 2 0 1 4 0	10 9 14 12 10 5 0 0 3 0	1 3 0 5 1 1 0 0 1 0	TO 1 4 0 0 3 3 2 0 0 0 0 0 0 3 3 0 0 0 0 0 1 3 1 3	BLK 0 1 0 0 0 0 0 0 0 0 0 1 1 0 0 0 0 0 0 0 0 0 0 0 0 0	STL 0 2 2 2 3 3 2 0 0 0 0 0 1 1 0 0 1 1 0 0 1 1 0 1 0 1	M
No. 21 32 42 2 5 1 3 24 34 41 TOTA 3-Pt	Team (Included in	* * * * * * Totals	Tod FG 3 4 6 2 5 1 0 0 1 1 0 0 1 1 0 0 1 1 0 1 1 1 0 1	tal FG FGA 8 8 13 11 8 8 2 1 0 0 2 0 53 23) 5)	3-p-FG 0 0 1 0 0 0 0 0 0 0 0 0 0 0 0 0 0 0 0	FGA	4 0 2 6 0 2 0 0 1 0 0	5 0 3 7 0 2 0 0 1 0	5 1 2 0 5 0 0 0 0 0 0 0 0 1 14 545) 000	4 7 4 3 2 0 0 0 0 1 0 0 0 0 0 0 2 1 0 0 0 1 0 0 1 0 0 0 0	9 8 6 3 7 0 0 0 1	2 1 0 2 3 2 0 1 4 0	10 9 14 12 10 5 0 0 3 0	1 3 0 5 1 1 0 0 1 0	TO 1 4 4 0 0 3 3 2 0 0 0 0 0 0 3 3 0 0 0 0 0 0 0	BLK 0 1 0 0 0 0 0 0 0 0 0	STL 0 0 2 2 3 3 2 0 0 0 0 0 1 1 0 0 1 1 1 0 1 1 1 1 1 1	20
No. 21 32 42 2 5 1 3 24 34 41 TOT/3-Pt FT%:	Team (Included ir North Carolina AL F6%: 1st half -F6%: 1st half -	* * * * * * * * * * * * * * * * * * *	Tod FG 3 4 6 2 5 1 0 0 1 1 0 0 1 1 0 0 1 1 0 1 1 1 0 1	tal FG FGA 8 8 13 11 8 8 2 1 0 0 2 0 53 23) 5)	3-p-FG 0 0 1 0 0 0 0 0 0 0 0 0 0 0 0 0 0 0 0	oint FGA 0 0 5 0 0 4 0 0 2 1 0 0 0 1 1 3 half half half 1 0 0 1 1 0 1 1 0 1 1 0 1 1 0 1 1 0 1 1 0 1 1 1 0 1	4 0 2 6 0 2 0 0 1 0 0	5 0 3 7 0 2 0 0 1 0 0	5 1 2 0 5 0 0 0 0 0 0 0 0 1 14 545) 000	4 7 4 3 2 0 0 0 1 0 0 1 0 0 2 1 0 0 2 1 6 6 6 6 6 6 6 6 6 6 6 6 6 6 6 6 6 6	9 8 6 3 7 0 0 0 1 0 1 0	2 1 0 2 3 2 0 1 4 0	10 9 14 12 10 5 0 0 3 0	1 3 0 5 1 1 0 0 1 0 1 0 1 0 1 0 1 1 0 1 1 1 1	TO 1 4 4 0 0 3 3 2 0 0 0 0 0 0 0 0 0 0 0 0 0 0 0	BLK 0 1 1 0 0 0 0 0 0 0 0 0 0 0 0 0 0 0 0	STL 0 2 2 3 3 2 0 0 0 0 1 1 0 0 1 1 0 all dds	20
No. 21 32 42 2 5 1 3 24 34 41 TOTA 3-Pt FT%:	Team (Included ir North Carolia Jawad Williams Rashad McCants Sean May Raymond Felton Jackie Manuel Melvin Scott Reyshawn Terry Jesse Holley David Noel Byron Sanders Team (Included ir North Carolina AL F0%: 1st half F.6%: 1st half	* * * * * * * * * * * * * * * * * * *	Tod FG 3 4 6 2 5 1 0 0 1 1 0 0 1 1 0 0 1 1 0 1 1 1 0 1	tal FG FGA 8 8 13 11 8 8 2 1 0 0 2 0 53 23) 5)	3-p-FG 0 0 1 0 0 0 0 0 0 0 0 0 0 0 0 0 0 0 0	oint FGA 0 0 5 0 0 4 0 0 2 1 0 0 0 1 1 3 half half half 1 0 0 1 1 0 1 1 0 1 1 0 1 1 0 1 1 0 1 1 0 1 1 1 0 1	4 0 2 6 0 2 0 0 1 0 0	5 0 3 7 0 2 0 0 1 0 1 0 1 8 22(s)	5 1 2 0 5 0 0 0 0 0 0 0 1 14 5 5 9 9 9 9 9 9 9 9 9 9 9 9 9 9 9 9 9	4 7 4 3 2 0 0 0 1 0 0 1 0 0 2 1 0 0 2 1 6 6 6 6 6 6 6 6 6 6 6 6 6 6 6 6 6 6	9 8 6 3 7 0 0 0 1 0	2 1 0 2 3 2 0 1 4 0	10 9 14 12 10 5 0 0 3 0 63 53 (.3 18 (.	1 3 0 0 5 1 1 0 0 0 1 0 0 0 1 0 0 0 1 0 0 0 1 0 0 0 1 0 0 0 1 0 0 0 1 0 0 0 1 0 0 0 1 0 0 0 1 0 0 0 1 0 0 0 1 0 0 0 1 0 0 0 1 0 0 0 1 0 0 0 0 1 0 0 0 0 1 0	TO 1 4 4 0 0 3 3 2 0 0 0 0 0 0 0 0 0 0 0 0 0 0 0	BLK 0 1 0 0 0 0 0 0 0 0 0 0 0 0 0 0 0 0 0	STL 0 2 2 3 3 2 0 0 0 0 1 1 0 0 1 1 0 all dds	20

2001
OFFICIAL BASKETBALL BOX SCORE G A M E T O T A L S F7 Penn State vs #2 North Carolina 03/18/01 3:54 at Louisiana Superdome, New Orleans, La.
/It_fORS: #7 Penn State 21-11
TOT-FG 3-PT REBOUNDS TOT-FG T
OT-FG 1stH: 16-37 43.2% 2ndH: 15-34 44.1% OT: 0-0 00.0% Game: 43.7% Deadbl ipt-FG 1stH: 4-13 30.8% 2ndH: 3-13 23.1% OT: 0-0 00.0% Game: 26.9% Rebs "Throw 1stH: 3-4 75.0% 2ndH: 10-11 90.9% OT: 0-0 00.0% Game: 86.7% 1
HOME TEAM: #2 North Carolina 26-7
N A M E FG-FGA FG-FGA FT-FTA OF DE TOT PF TP A TO BLK S MIN S
VT-FG 1stH: 18-32 56.3\$ 2ndH: 12-32 37.5\$ OT: 0-0 00.0\$ Game: 46.9\$ Deadble pt-FG 1stH: pt-FG 1stH: 2-6 33.3\$ 2ndH: 1-11 09.1\$ OT: 0-0 00.0\$ Game: 17.6\$ Rebs Throw 1stH: 2-2 100.\$ 2ndH: 9-12 75.0\$ OT: 0-0 00.0\$ Game: 78.6\$ 1
OFFICIALS: Gerald Boudreaux, Reggie Greenwood, Rick Randall ECHNICAL FOULS:
C South Regional Second Round e State advances to the South Region Semitfinal in Atlanta, Ga.

			Ó	the	in						2	00
FFICIAL BASKETBALL 15 Princeton vs #2 3/16/01 at Louis:	North	a Carol: Superdo	na Nes	M E T	ns, L	ALS	3				1	st
ISITORS: #15 Prince	eton 1	6-11	100									
ISITORS: #15 Prince . N A M E 3 Wente, Kyle 0 Logan, Andre 3 Walton, Nate 0 Persia, Ed 5 El-Nokali, Ahmed 2 Hegseth, Pete 2 Chapman, C.J. 3 Bechtold, Mike 2 Neu, Conor 4 Wysocki, Konrad 5 Rozier-Byrd, Tere 5 Jones, Heath 2771	i i	TOT-FO FG-FG! 3-5 4-8 4-8 6-11	3 3-P3 A FG-F0 0-2 0-3 1-1 4-8	T GA FT-F 0-0 0-0 0-0	TA OF 0 0	DE T	OT PF 1 2 1 3 6 1 2 2	TP 6 8 9	A 1 2 7 3	TO B	LK S	MIN 30 27 33 27
2 Hegseth, Pete 2 Chapman, C.J. 3 Bechtold, Mike 2 Neu, Conor	2	0-1 0-3 3-7 0-0	0-1 0-3 2-6 0-0	0-0 0-0 0-0	0	0 2 1 0	0 0 2 1 1 3 0 0	0 8 0	0 0 0	0 1 1 0	0 0 0 0 0 0	1 15 9
Rozier-Byrd, Tere	nce	0-1	0-0	0-0	0	0	0 0	0	0	0	0 0	1
SAM DTALS		20-53	7-29	1-2	. 1	16 1	9 17	48	17	13	2 11	200
OT-FG 1stH: 7-24 2 ot-FG 1stH: 2-13 1 Throw 1stH: 0-0 0	5.4%	2ndH:	5-16	31.3%	OT:	0-0	00.0%	Gam	ie:	24.1	R	ebs
OME TEAM: #2 North	Carol	ina 26-	6 3-P1	r	RE	ROUND	s					
ME TEAM: #2 North Capel, Jason Peppers, Julius Haywood, Brendan Curry, Romald Forte, Joseph Morrison, Brian Brooker, Michael Holmes, Jonathan Owens, Max Boone, Ada, Orntando Everett, Jim Lang, Kris Lang, Kris Jahnson, Will Jahnson, Will Jahnson, Will Jahnson, Will	£	FG-FGA 5-10 5-6	FG-FG	GA FT-F 1-1 2-2	TA OF 0 2	DE T	OT PF 7 2 5 3	TP 12 12	A ' 8 1	2 : 3 :	LKS L0 L3	MIN 34 33
Haywood, Brendan Curry, Ronald	g	7-8 2-3	0-0	1-2	0	5	1 2 5 1	15	3	0 3	2 1	24 34
Morrison, Brian Brooker, Michael	g	0-0 0-1	0-0 0-1	0-0 0-0	0	0 0	0 0	0	0	2 0) 1	35 4 2
Holmes, Jonathan Owens, Max		0-0	0-0	0-0 2-2	0	0	0 0	0	0	0 0	0	2 9
Melendez, Orlando Everett, Jim		0-0	0-0	0-0	0	1	1 0	0	0	0 0	0 0	1
Lang, Kris Johnson, Will		2-3	0-0	3-4	1 0	1	2 1 0 0	7	0	0 (0 0	13
M		0-0 26-47	0-0	0-0	. 2	1	0 0	0	0	0 (0	200
111111111111111111111111111111111111111		20-47	3-11	13-1	0	30 3	0 10	, 40	1,			200
?-FG 1stH: 15-25 6 :-FG 1stH: 3-9 3 row 1stH: 3-4 7	3.3%	2ndH:	0-2	00.0%	OT:	0-0	00.0%	Gam	e: :	27.38	R	ebs
ICIALS: Mark Re	ischl	ing, Ke	n Ditt	y, Ola	ndis I	Poole						
HNICAL FOULS: Princeton North Carolina		-	none Owens,	Max(1)							
ENDANCE: 12,107 RE BY PERIODS:			lst	2nd 32			OT3 (TO			
Princeton										48		



Attendance: 43,116
COMMENTS: POINTS OFF TURNOVERS
NORTH CAROLINA 10 FLORIDA

NCAA TOURNAMENT BOX SCORES

2000 National Semifinal vs. Florida 2000 Elite 8 vs. Tulsa 2000 Sweet 16 vs. Tennessee 2000 2nd Round vs. Stanford

2000

E-8

20 NORTH CAROLINA 13 FLORIDA

OFFICIAL BASKETBALL BOX SCORE -- G A M E T O T A L S North Carolina vs Tulsa 3/ 700 1:40 p.m. at Austin, Texas (Erwin Center) VISITORS: North Carolina 22-13 AZ 22-13

TOT-FG 3-PT

FG FGA FG FGA FT FTA OF DE TOT PF

f 2 7 1 4 3 4 1 5 6 0

f 2 6 0 0 0 1 2 1 3 0

c 4 10 0 0 0 2 2 6 8 3

g 2 6 0 1 1 2 0 2 2 1

g 10 17 1 7 7 8 2 6 8 2

0 0 0 0 0 0 0 0 0 0 1

2 4 0 0 0 2 2 1 7 8 3 No. N A M E 25 Capel, Jason 42 Lang, Kris 00 Haywood, Brendan 05 Cota, Ed 40 Forte, Joseph 24 Owens, Max 45 Peppers, Julius TEAM 8 4 8 5 28 0 6 40 18 32 40 39 1 30 2 3 5 22 50 2 12 13 19 10 30 40 11 59 TOT-FG 1stH: 13-24 54.2% 2ndH: 9-26 34.6% OT: 0-0 00.0% Game: 44.0% Deadbl 3pt-FG 1stH: 2-6 33.3% 2ndH: 0-6 00.0% OT: 0-0 00.0% Game: 16.7% Rebs FThrow 1stH: 2-3 66.7% 2ndH: 11-16 68.8% OT: 0-0 00.0% Game: 68.4% 4 HOME TEAM: Tulsa 32-5 NAME NO. N A M E
11. Coley, Bric
31. Hill, Marcus
13. Hill, Marcus
13. Kurtz, Brandon
10 arrington, Greg
32. eeard, Tony
02. Davis, Charlie
12. Swanson, Dante
33. Shelton, David
34. Johnson, Kevin
55. McDaniel, DeAngelo 0 15 2 0 0 19
 TOT-FG 1stH: 12-27 44.4%
 2ndH: 10-32 31.3%
 OT: 0-0 00.0%
 Game: 37.3%
 Deadbl 3pt-FG 1stH: 2-8 25.0%

 3pt-FG 1stH: 2-8 25.0%
 2ndH: 3-12 25.0%
 OT: 0-0 00.0%
 Game: 25.0%
 Rebs

 FThrow 1stH: 5-7 71.4%
 2ndH: 1-2 50.0%
 OT: 0-0 00.0%
 Game: 66.7%
 1
 OFFICIALS: Andre Patillo, Tom O'Neill, Sr., Tom Eades TECHNICAL FOULS: North Carolina - none - none - none South Regional Final

/					
OFFICIAL BASKETBALL BOX S	GODE G A M	E			2000
North Carolina vs Tenness 3/24/00 9:37 p.m. at Aust	see in. Texas (Erw	in Center)			16
V TORS: North Carolina	21-13				
No. N A M E 25 Capel, Jason 42 Lang, Kris 60 Haywood, Brendan 605 Cota, Ed 40 Forte, Joseph 21 Newby, Terrence 24 Owens, Max 45 Peppers, Julius TEAM	TOT-FG 3-PT FG FGA FG FGA 3 9 1 2 5 5 12 0 0 5 5 10 0 0 6 4 9 0 1 7 8 13 2 5 0 0 0 0 2 2 2 1 1 2 3 0 0	FT FTA OF 2 2 1 0 0 3 1 4 1 3 5 1 4 4 1 0 0 0 0 0 0 0 2 2 3 0	BOUNDS DE TOT PF 4 5 1 0 3 3 4 5 5 6 7 4 4 5 2 0 0 0 0 0 0 0 3 6 4 3 3	TP A TO BL 9 5 2 0 10 0 2 2 2 11 0 3 4 11 5 2 0 22 2 3 1 0 0 0 0 0 5 0 1 0 6 0 1 2	K S MIN 2 38 1 28 0 26 1 39 1 36 0 1 1 12 0 20
TOTALS	29 58 4 9	12 17 10	24 34 19	74 12 14 9	6 200
TOT-FG 1stH: 15-32 46.9% 3pt-FG 1stH: 3-7 42.9% FThrow 1stH: 3-4 75.0%	2ndH: 1-2 5 2ndH: 9-13 6	0.0% OT: 9.2% OT:	0-0 00.0% 0-0 00.0%	Game: 44.4% Game: 70.6%	Rebs 1, 1
HOME TEAM: Tennessee 26-7					
No. NAME 22 Yarbrough, Vincent f 44 Victor, Islah f 43 Black, C.J. 41 Harris, Tony 42 iggins, Jon 55 Walker, Harris 35 Slay, Ron 55 Hathaway, Charles FEAM		FT FTA OF 4 4 2 4 6 1 1 2 2 0 0 1 2 2 1 4 4 2 2 2 3 2	DE TOT PF 1 3 3 3 4 2 4 5 4 2 4 3 3 4 1 2 3 0 5 7 1 1 4 3 2 4	TP A TO BLI 13 3 2 0 11 1 5 2 17 0 1 1 4 4 2 0 8 0 0 0 2 1 0 0 12 1 3 1 2 1 1 4 4	K S MIN 1 38 3 21 1 21 0 32 0 35 1 17 2 24 1 12
POT-FG 1stH: 13-32 40.6% 3pt-FG 1stH: 4-10 40.0% PThrow 1stH: 9-10 90.0%	2ndH: 2-11 1	8.2% OT:	0-0 00.0%	Game: 28.6%	Rebs
PFICIALS: David Hall, TECHNICAL FOULS: OUTD TO THE PROVINCE TITENDANCE: 16,731 CORE BY PERIODS: OUTD TO THE PAINT: North TS OFF TURNOVERS: North AND CHANCE POINTS: North ND CHANCE POINTS: North OF REGIONAL Semifi	Bob Donato, Mi - none - none - st 36 39 Carolina - 36 Carolina - 20 Carolina - 06 Carolina - 00	2nd OT1 38 30 Tennessee Tennessee	OT2 OT3 (

FICIAL NCAA BASKETBALL B th Carolina Tarheels vs Stanford	OX S	CORE				/2000 1 Final Bo									uth Re		2
io. North Carolina Tarheels		al FG		oint	FT	FTA	R	ebound	is	F	TP		А	то	BLK	STI	MIN
	FG	FGA	FG	FGA			Off	Def	Tot								
25 Jason Capel (F)	2	- 5	2	3	2	2	0	4	4	2	8		3	2	0	0	36:59
12 Kris Lang (F)	5	9	0	0	0	0	1	3	4	4	10		0	1	1	0	24:25
0 * Brendan Haywood (C)	5	10	0	0	2	5	2	- 6	8	3	12		_1_	1_	4	1_	34:41
5 ,* Ed Cota (G)	_2	7	0	-0	3	5	2	5	7	0	7		10	4	0	1	40:00
10 - * Joseph Forte (G)	6	14	2	4 .	3	4	0	5	5	0	17		1	0	0	0	38:24
15 Julius Peppers	2	4	0	. 0	2	3	2	1	3	3	6		0	0	3	2	23:55
11 Michael Brooker	0	0	0	0	0	0	0	0	0	0	0		0	0	0	0	DNP
14 Jonathan Holmes	0	. 0	0	0	0	0	0	0	0	0	0		0	0	0	0	DNP
21 Terrence Newby	0	0	0	0	0	0	0		0	0	0		0	0	0	0	DNP
24 Max Owens	0	1	0	0	0	0	0	0	0	. 1	0		0	0	0	0	1:36
32 Orlando Melendez	-	- 0	0	0	0	0	0	0	0	0	0		0	0	0	0	DNP
35 Jim Everett	0	0	0	0	0	0	-0	0	0	0	0		0	0	. 0	0	DNP .
14 Will Johnson	0	0	0	0	0	0	0	0	0	0	0		0	0	. 0	0	DNP
15 Kenny White	_	. 0	-	0	0	0	0	0	0	0	0	41	0	0	0	0	DNP
43 Matt Laczkowski	0	0	0	0	0	0	0	0	0	0	0		0	0	0	0	DNP
Team (Included in Totals)						1	0	1			2.75		0			
Totals	22	50	4	7	12	19	8	24	32	13	60		15	8	8	4	200
Total FG%: 3Pt FG%: FT%:	1st h		4 (50.) 3 (66.)	3%)	2nd	haif 10 haif 2 haif 10	3 (66. - 16 (6	7%)	Gam	e 4-	- 50 (44 7 (57.1° - 19 (63	%)	Dead rebou 2				
io. Stanford Cardinal	FG	FGA	FG	FGA	FT	FTA	Off	Def	Tot	F	TP		. A	то	BLK	STL	MIN
23 * Casey Jacobsen (F)	2	12	1	8	0	0	1	0	1	2	5		2	1	. 0	0	35:02
45 * Mark Madsen (F)	2	. 7	0	. 0	1	2	2	6	8	4	5		0	1	3	1	33:22
31 * Jarron Collins (C)	3	10	0	. 0	2	2		6	7	3	- 8		1	. 2		. 0	30:47
Januar Commis (C)							1		,					, 2	0	, 0	30:47
4 * Michael McDonald (G)	1	3	0	2	0	0	0	1	1	3	2		<u> </u>	3		. 0	28:34
	1	3 18	3	9	2			-			_		<u> </u>			_	
4 * Michael McDonald (G)			_		_	0	0	. 1	1	3	2		6	3	0	0	28:34
4 * Michael McDonald (G) 21 * David Moseley (G)	6	18	3	9	2	0	0	1 4	1 8	3	17		6	3	0	0	28:34 29:49
4 *Michael McDonald (G) 21 *David Moseley (G) 0 Joe Kirchofer 20 Alex Gelbard 24 Julius Barnes	6	18	3	9	2	0 2 0	0 4 0	4 0	8 0	1 0	17		6 0 0	2	0	3	28:34 29:49 DNP
4 * Michael McDonald (G) 21 * David Moseley (G) 0 * Joe Kirchofer 20 * Alex Gelbard 24 * Julius Barnes 25 * Tony Giovacchini	6 0 0	18 0 0	3 0	9 0 0	0	0 2 0	0 4 0	1 4 0 0	1 8 0 0	3 1 0	17 0		6 0 0	3 2 0	0 0	3 0	28:34 29:49 DNP DNP
4 * Michael McDonald (G) 21 * David Moseley (G) 0 * Joe Kirchofer 20 Aex Gelbard 24 * Julius Barnes 25 * Tony Glovacchini 32 * Ryan Mendez	6 0 0	18 0 0	3 0 0	9 0 0	0 0	0 2 0 0 0	0 4 0 0	1 4 0 0	1 8 0 0	3 1 0 0	17 0 0		6 0 0 0	3 2 0 0	0 0 0	0 3 0 0 0	28:34 29:49 DNP DNP
4 * Michael McDonald (G) 21 * David Moseley (G) 0 * Joe Kirchofer 20 * Alex Gelbard 24 * Julius Barnes 25 * Tony Giovacchini	6 0 0 0	18 0 0 0	3 0 0 0	9 0 0 0	0 0 0	0 2 0 0 0	0 4 0 0 0	1 4 0 0 0 0 0 0 0 0	1 8 0 0 0	3 1 0 0 0 0	17 0 0 0		6 0 0 0 0	3 2 0 0	0 0 0	0 3 0 0 0 0	28:34 29:49 DNP DNP DNP 11:07
4 * Michael McDonald (G) 21 * David Moseley (G) 0 * Joe Kirchofer 20 Aex Gelbard 24 * Julius Barnes 25 * Tony Glovacchini 32 * Ryan Mendez	6 0 0 0 0 4 2	18 0 0 0 1 4	3 0 0 0 0	9 0 0 0 1	0 0 0 0 0	0 2 0 0 0	0 4 0 0 0 0 1 1 3	0 0 0 0 4	1 8 0 0 0 1	3 1 0 0 0 0	17 0 0 0 0		6 0 0 0 0	3 2 0 0 0 0 0 2	0 0 0 0 0 0 0 0 0 0	0 3 0 0 0 0 1	28:34 29:49 DNP DNP DNP 11:07
* Michael McDonald (G) * David Moseley (G) doe Kirchofer doe Kirchofer doe Koelbard dulus Barnes Tony Giovacchini Ryan Mendez Jason Collins	6 0 0 0 0 4 2	18 0 0 0 1 4	3 0 0 0 0	9 0 0 0 1	0 0 0 0 0	0 2 0 0 0	0 4 0 0 0 1 3	0 0 0 4 3	1 8 0 0 0 1 7	3 1 0 0 0 0	17 0 0 0 0		6 0 0 0 0	3 2 0 0 0 0	0 0 0 0 0 0 0 0 0 0	0 3 0 0 0 0 1	28:34 29:49 DNP DNP DNP 11:07
* Michael McDonaid (G) *David Moseley (G) *Joe Kirchofer *Aex Gelibard *Julius Barnes *Tory Giovacchini *Ryan Mendez *Jason Collins *Toam (Included in Totals	6 0 0 0 4 2 s) 20 %:1st1	18 0 0 0 1 4 3	3 0 0 0 2 0 - 0 - 0	9 0 0 1 2 0 1 2 2 34.5%)	2 0 0 0 0 2 2 0	0 2 0 0 0 0	0 0 0 0 1 3 0 2 14 0 - 29 (1 - 13 (1	1 4 0 0 0 0 4 3 0 24 34.5%)	1 8 0 0 0 1 7 3 2 38 Garr Gan	3 1 0 0 0 2 2 3 18 ne 20 ne 6-	17 0 0 0 12 14	3%)	6 0 0 0 0 1 1	0 0 0 0 0 0 0 11 11 Shall	0 0 0 0 0 0	0 3 0 0 0 1 1 1 0	28:34 29:49 DNP DNP DNP 11:07 16:02 15:17
4 * Michael McDonald (G) 21 * David Moseley (G) 3 - Joe Kirchofer 20 - Joe Kirchofer 21 Alex Gelbard 22 Alex Gelbard 23 Inny Glovacchini 24 Julius Barnes 25 Tony Glovacchini 26 Ryan Mendez 27 Team (Included in Totals) 27 Totals 28 Total FGS 3PH FGS6	6 0 0 0 4 2 8) 20 8:1st i	18 0 0 0 1 4 3 : 58 half 10 half 4 -	3 0 0 0 2 0 - 0 - 0	9 0 0 1 2 0 1 2 2 34.5%)	2 0 0 0 0 2 2 0	0 2 0 0 0 0 2 0 0 0 0 0 0 0 0 0 0 0 0 0	0 0 0 0 1 3 0 2 14 0 - 29 (- 13 (1) - 4 (10	1 4 0 0 0 0 4 3 0 24 24 34.5%) 5.4%) 0%)	1 8 0 0 0 1 7 3 2 38 Garr Garr	3 0 0 0 0 0 0 1 3 18 ne 20 ne 6 - ne 7 -	2 17 0 0 0 12 14 53 -58 (34 22 (27, 8 (87.5	3%) %)	6 0 0 0 1 1 1 0 Dead rebox 2	3 2 0 0 0 0 0 11 dball ands	0 0 0 0 0 0 0 0 0 0 0 0 0 0 0 0 0 0 0 0	0 3 0 0 0 1 1 1 0	28:34 29:49 DNP DNP DNP 11:07 16:02 15:17
4 *Michael McDonald (G) 2 Joe Kinchole 2 Joe Kincho	6 0 0 0 4 2 5) 20 %:1st1 1st1	18 0 0 0 1 4 3 : 58 half 10 half 4 -	3 0 0 0 2 0 - 0 - 0	9 0 0 1 2 0 1 2 2 34.5%)	2 0 0 0 0 2 2 0	0 2 0 0 0 0 0 2 2 0 0 8 half 10 half 2 half 4	0 0 0 0 1 3 0 2 14 0 - 29 (- 13 (1) - 4 (10	1 4 0 0 0 0 4 3 0 24 24 34.5%) 5.4%) 0%)	1 8 0 0 0 1 7 3 2 38 Garn Gan Gan Gan	3 0 0 0 0 0 0 1 3 18 ne 20 ne 6 - ne 7 -	2 17 0 0 0 12 4 53 -58 (34 22 (27	3%) %)	6 0 0 0 1 1 1 0 Dead rebox 2	3 2 0 0 0 0 0 0 0 0 0 0 0 0 0 0 0 0 0 0	0 0 0 0 0 0	0 3 0 0 0 1 1 1 0	28:34 29:49 DNP DNP DNP 11:07 16:02 15:17
4 * Michael McDonald (G) 21 * David Moseley (G) Joe Kirchofer O Joe Krichofer O Joe Korchofer	6 0 0 0 0 0 4 2 s) 20 %:1st i 1st i 1st i 1st ii 1s	18 0 0 0 1 4 3 : 58 half 10 half 4 - half 3 -	3 0 0 0 2 2 0 6 - 29 (3 9 (44, 4 (75, 5)	9 0 0 1 2 0 24.5%) 4%) 0%)	2 0 0 0 0 2 0 7 2nd 2nd 2nd	0 2 0 0 0 0 2 2 0 0 8 half 10 half 2 half 4	0 0 0 0 1 3 0 2 14 10-29 (-13 (11-4 (10)	1 4 0 0 0 0 0 4 3 3 0 24 24 5%) y Periordinal ma Tarh	1 8 0 0 0 1 1 7 3 3 2 38 Garr Gan Gan dd 1 1	3 0 0 0 0 2 2 3 18 18 18 ne 20 19 ne 6-ne 7-	17 0 0 0 12 14 53 -58 (34 22 (27, 8 (87, 5)	3%) %) Final	6 0 0 0 0 1 1 1 0 Descrebox 2	3 2 0 0 0 0 0 1 2 0 0 1 1 1 1 1 1 1 1 1 1	0 0 0 0 0 0 0 0 3	0 3 0 0 0 1 1	28:34 29:49 DNP DNP 11:07 16:02 15:17
4 *Michael McDonald (G) 21 *David Moseley (G) 3 *Joe Kirchofer 30 *Joe Kirchofer 40 *Joe Kerschofer 40 *Joe Kerschofer 50 *Joe Korchofer 51 *Joe Kerschofer 52 *Tony Glovacchini 53 *Josen Collins 54 *Jason Collins 54 *Joe Kerschofe 55 *Total FG* 57 *Joe Kerschofe 57 *Joe Kerschofe 58 *Joe Kerschofe 5	6 0 0 0 0 0 4 2 5) 20 %:1st i 1st i 1st i 1st i 1st i Card	18 0 0 0 1 4 3 58 haif 10 haif 4 - haif 3 -	3 0 0 0 2 2 0 6 - 29 (3 9 (44, 4 (75, 5)	9 0 0 1 2 0 24.5%) 4%) 0%)	2 0 0 0 0 2 2 0 2 2 2 2 2 2 2 2 2 2 2 2	0 2 0 0 0 0 2 2 0 0 8 half 10 half 2 half 4	0 0 0 0 1 3 0 2 14 1-29 (1-13 (11 4 (10)	0 0 0 0 4 3 0 0 24 24 24 25%) c Períor rdinal rarr	1 8 0 0 0 0 1 1 7 3 2 2 38 Garr Garr Gard Gard 1 1	3 0 0 0 0 2 2 3 18 18 18 ne 20 19 ne 6-ne 7-	17 0 0 0 0 12 4 53 -58 (34 22 (27.7.8 (87.5	3%) %) Final 53	6 0 0 0 0 1 1 1 0 Deacreboo 2 Card	2 0 0 0 0 0 1 1 1 1 1 1 1 1 1 1 1 1 1 1	0 0 0 0 0 0 0	0 3 0 0 0 1 1	28:34 29:49 DNP DNP 11:07 16:02 15:17



2000 1st Round vs. Missouri 1999 1st Round vs. Weber State 1998 National Semifinal vs. Utah 1998 Elite 8 vs. Connecticut

	IAL NCAA BASKETBALL E ri Tigers vs North Carolina T	arhee	ls			03/17	7/2000 Final B	6:55pm ox Sco	re							uth Reg		0
No.	Missouri Tigers		I FG		oint	FT	FTA	-	eboun	_	F	TP		А	то	BLK		Ц
		FG	FGA	FG	FGA			Off	Def	Tot		1					_	
21	* Kareem Rush (F)	4	10	2	5	0	: 0	0	4	4	2	10		4	5	0	1_	34
	* Jeff Hafer (F)	0	0	0	0	0	. 0	2	1	3	2	0		1	1	0	1_	17
	* Tajudeen Soyoye (C)	2	4	0	0	1	: 1	2	2	4	4	5		1	: 1	0	0	19
4	* Clarence Gilbert (G)	5	19	4	15	2	2	: 0	2	2	1	16		5	0	0	1	31
_	* Keyon Dooling (G)	6	17	1	7	0	: 0	0	2	2	0	13			3	0	0	30
3_	Kenge Stevenson	1	1	0	0	0	0	0	0	0	1	2	į	0	0	0	0	5:
11	Mark Wampler	0	0	0	0	0	0	0	0	0	0	0		0	0	0	0	D
12	Brian Grawer	1	2	1	2	0	0	0	1	1	1	3		2	1	0	1	14
15	Josh Kroenke	0	0	0	0	0	, 0	0	0	0	0	. 0		0	0	0	0	8:
31	Johnnie Parker	3	7	0	1	0	. 0	3	3	6	5	6		0	1	0	0	13
41	Justin Gage	2	3	0	1	4	7	2	2	4	4	8		0	0	0	0	16
54	Pat Schumacher	3	3	0	0	1	. 1	: 0	0	0	2	7		0	1	0	0	7:
	Team (Included in Totals)						2	2	4					0	1		
	Totals	27	66	8	31	8	11	11	19	30	22	70		16	13	0	4	2
	Total FG9 3Pt FG%: FT%:	1st h	ialf 15 ialf 6 - ialf 5 -	14 (42	.9%)	2nd	half 2	2 - 34 (; - 17 (1; - 4 (75.	1.8%)	Gam	e 8-	- 66 (40 31 (25. 11 (72.	8%)	Dead rebou 2				
No.	North Carolina Tarheels		I FG		oint	FT	FTA		eboun		·F	TP		A	то	BLK	STL	м
		FG	FGA	FG	FGA			Off	Def	Tot		:						-
25	* Jason Capel (F)	4	12	1	7	5	7	4	7	11	1	14	i	1	2	2	2	37
42	. * Kris Lang (F)	5	7	0	0	1	2	4	3	7	4	11		2	- 1	0	0	31
0	* Brendan Haywood (C)	11	15	0	0	6	. 9	9	6	15	3	28		1	- 4	1	0	31
5	* Ed Cota (G)	3	13	0	1	0	0	2	4	6	0	6		10	2	0	0	40
40	* Joseph Forte (G)	6	19	1	3	0	. 0	5	3	8	3	. 13		2	1	: 1	3	38
45	Julius Peppers	2	3	0	0	5	8	1	3	4	1	9		0	3	; 0	0	14
11	Michael Brooker	0	0	0	0	0	. 0	0	0	0	0	: 0		0	. 0	: 0	0	; D
14	Jonathan Holmes	0	0	0	0	0	. 0	: 0	0	0	0	. 0		0	0	0	0	D
21	Terrence Newby	0	0	0	0	0	. 0	0	0	0	0	0	-	0	0	. 0	0	: D
24	Max Owens	1	2	1	1	0	. 0	0	- 0	0	0	3		0	1	. 1	0	: 6:
32	Orlando Melendez	0	0	0	. 0	0	. 0	. 0	0	0	0	: 0		. 0	0	1 0	0	: D
35	Jim Everett	-0	0	0	0	0	0	0	0	0		0		0	0	. 0	0	. D
44	Will Johnson	-0	0	0	0	0	0	0	0	. 0	0	0	-	0	0	0	. 0	. D
15	Kenny White	0	0	0	-	_	_	_		_			1	_		-	_	! D
43	Matt Laczkowski	0	. 0	0	0	0	0	0	0	0	0	: 0	-	_	0	0	0	_
43			. 0	0	0	0	: 0	_	0	0	0	. 0		0	. 0	: 0	0	D
_	Team (Included in Totals							1	3	4					1			
	Totals		71	3	12	17	26	26	29	55	12	. 84	!	16	: 15	5	5	2
	Total FG% 3Pt FG%: FT%:	1st h		7 (28.	6%)	2nd	half 1	5 - 34 (- 5 (20 - 18 (5	.0%)	Gam	e 3-	- 71 (4: 12 (25. - 26 (6:	0%)	Dead rebou 4				
	Technical Fouls: N	lone					Scon	by Pe	riod	1st H	2nd	H Fir	al R	cord	Overa	II Conf		
	Attendance: Unkn	own				No		rolina T			40				19-13			
	Officials: John Cal	hill,Wil	liam Bu	sh,To	m Clark	M	issouri	Tigers		41	29	7	0 iTiç	gers	18-13			
	Points off Turnover Points in the Paint Largest Lead	ns 1	eels T 8 6 12	15 32	17 pts)	3 Po	int Poi		nts	heels 1 25 9 3	10	Bench Free T Numb	hrow i	s Points	12 17 2	ols Tige 26 8		

TOTO-FG 3-PT REBOUNDS No. N A M E FG FGA FG FGA FT FTA OF DE TOT PF TP A TO BLK S M. 10 Lawson, Marc f 3 5 2 4 4 0 0 1 2 3 3 8 4 0 1 1 . 21 Arceneaux, Harold f 14 26 5 7 3 3 0 3 3 1 36 1 3 1 1 22 Arceneaux, Harold f 14 26 5 7 3 3 0 3 3 1 36 1 3 1 1 24 Gill, Eddie g 4 12 3 9 5 5 0 5 5 1 1 6 2 2 0 2 2 20 Jackson, Noel g 2 4 1 1 2 4 1 5 6 2 7 5 2 0 0 0 00 Ketcham, Eric 2 3 2 3 0 0 0 1 1 2 1 6 0 2 1 1 1 20 Baskerville, Damien 1 3 1 2 0 0 0 4 4 3 3 3 1 1 0 0 2 33 Del Vecchio, Dan 0 0 0 0 0 0 0 1 1 0 1 0 0 0 0 0 55 Haws, Joey TOTALS 10 TOTALS 10 TOTALS 10 TOTAL FG 1 1 Half: 13-30 .433 2nd Half: 13-25 .520 Game: .473 DEADBAl 3-Pt. FG 1 1 Half: 13 - 10 . 10 Ketcham, Eric 2 1 .000 2nd Half: 8-10 .800 Game: .833	03/11/99 7:24 p.m. at																
F Throw % 1st Half: 2-2 1.000 2nd Half: 8-10 .800 Game: .833 1, 4 HOME TEAM: North Carolina 24-10 No. N A M E FGEA FG FGA FT FTA OF DE TOT PF TP A TO BLK S M. 13 Okulaja, Ademola f 6 15 5 12 0 0 0 6 6 3 17 2 1 1 1 24 Lang, Kris a 11 0 2 1 1 1 2 0 0 0 0 6 6 3 17 2 1 1 1 00 Haywood, Brendan c 0 3 0 0 1 2 0 0 0 0 2 1 1 1 2 0 0 0 00 Haywood, Brendan c 0 3 0 0 1 2 0 0 0 0 2 1 1 1 2 0 0 0 00 Tota, Ed g 8 12 3 5 1 1 1 3 4 1 20 10 3 3 0 3 1 02 Owens, Max g 2 11 1 1 2 2 2 2 4 2 7 1 2 1 0 03 Evitimov, Vasco 6 10 0 0 1 2 5 5 10 2 13 0 0 0 1 02 Curry, Ronald 0 2 0 2 0 0 0 1 1 3 0 1 1 0 0 05 Game: .833 1, 4	No. N A M E 10 Lawson, Marc 11 Arceneaux, Harold 32 Jensen, Andy 4 Gill, Eddie 20 Jackson, Noel 00 Ketcham, Eric 03 Baskerville, Damie: 33 Del Vecchio, Dan 55 Haws, Joey TRAM	f f c g g	TOT-FG F 3 14 2 0 4 1 2 2 1 0 0 26 5	GA F 5 6 2 2 4 3 3 0 0 5 1	G FGA 2 4 5 7 0 0 3 9 1 1 2 3 1 2 0 0 0 0	FT 0 3 0 5 2 0 0 0 0 0 0 10	FTA 0 3 0 5 4 0 0 0	OF 1 0 1 1 0 0 0 1 5	DE 23 1 5 5 1 4 1 0 0 22	TOT 3 2 5 6 2 4 1 0 1 27	15	76	15	13	4	6	20
TOTALS 28 68 9 21 9 13 15 24 39 16 74 15 12 4 5 20 TOTAL FG% 1st Half: 13-30 .433 2nd Half: 15-38 .395 Game: .412 DEADBA	3-Pt. FG% 1st Half: F Throw % 1st Half:	7-16 2- 2	.43	8	2nd H 2nd H	alf:	: 7	-10 -10	.7	700	Ga	me: me:	. 53	38	RE	BOU 1,	NI
	HOME TEAM: North Caro No. N A M E 13 Okulaja, Ademola 42 Lang, Kris 00 Haywood, Brendan (lota, Ed 24 Owens, Max 03 Evtimov, Vasco 22 Curry, Ronald 25 Capel, Jason 50 Bersticker, Brian TEAM. TOTALS FG% lst Half: 1	f f c g g	24-1 TOT- FG F 6 1 4 0 8 1 2 1 6 1 0 2 28 6	0 FG GA F 5 8 3 2 1 0 2 1 6	3-PT G FGA 5 12 0 0 0 3 5 1 1 0 0 0 2 0 1 0 0 9 21	A FT 0 3 1 1 2 1 0 0 0 1 1 9	FTA 0 5 2 1 2 2 0 0 1	REF 0 0 2 0 1 2 5 0 1 2 2 1 5 1 5 1 5 1 5 1 5 1 5 1 5 1 5 1	BOUNDE 6 4 0 3 2 5 1 0 3 2 4	IDS TOT 6 6 0 4 4 10 1 1 5 2 3 9 5 9 5	PF 3 3 2 1 2 2 3 0 0 16	TP 17 11 20 7 13 0 0 5	A 2 0 1 10 1 0 1 0 1 1 0	TO 1 2 1 3 2 0 1 1 1 1 12	BLK 1 0 2 0 1 0 0 0 0 4	S 1 0 0 3 0 1 0 0 0 5	M:
	OFFICIALS: Rusty He TECHNICAL FOULS: Weber State North Carolina ATTENDANCE: 15.001	rring	g, Ol	andi - n - n	s Poo one one	ole,	Ste	ve 1	Welt	ner							
OFFICIALS: Rusty Herring, Olandis Poole, Steve Welmer TECHNICAL FOULS: Weber State - none North Carolina - none ATTENDANCE: 15,001 SCORE BY PERIODS: 1st 2nd OT1 OT2 OT3 OT4 TOTAL Weber State 35 41 76 North Carolina 33 41 74	Note: Sellout																

Official Boxscore *** FIN.	Date: 03-28-98 Site:Alamodome, San Antonio TX	1998 FF
NO. UTAH NOTTOLA, Hanno JENSEN, Alex DOLBAC, Michael MILLER, Andre A HANSEN, Drew O3 JACKSON, David II NCTAVISH, Jordie JOHNSEN, Britton CI GATON, Trace TEAM REBOUNDS (INCLU) TOTALS	$ \begin{array}{ c c c c c c c c c c c c c c c c c c c$	
NO. NORTH CAROLINA 33 OKULAJA, Ademols 33 JAMISON. Antewn 05 COTA, Ed 15 GARTER, Vince 03 WILLIAMS, S. 01 HAYWOOD, Brendan TEAM REBOUNDS (INCLU	3 8 1 5 0 0 2 7 9 3 7 1 0 0 0 2 7 9 3 7 1 0 0 0 0 2 4 8 12 4 14 1 1 0 0 0 0 2 1 1 2 5 0 0 7 2 2 1 1 2 5 0 0 7 2 2 2 1 1 2 5 0 0 7 2 2 2 2 2 2 2 2 2	
Technicals: None Attendance: 40,509 COMMENTS: POINTS OFF TO	y,Andre Pattillo,Don Rutledge SCORE BY PERIODS UTAH 35 30 = 65 NORTH CAROLINA 22 37 = 59 URNOVERS ORTH CAROLINA 6 UTAH SECOND CHANCE POINTS ORTH CAROLINA 6	INA 13

OFFICIAL NCAA BASKETBAL Licensed To: Wake Fores				-21-98	Gre	eensl	oro,	NC				F	1998
V TORS: Connecticut 3 NO FLAYER		GA 3	3PA	FT FT	A OF	R DR	тот	PF P	TS A	то	BLK	5	E-8
15 Vovin Erooman		21 4 3	0 0 5 14 0 0 0 2 3 7	0 0 1	0 0	3 4 3 1 2 0 1 1 2	3	1 3 0	6 1	3 2	0 0 1 0	1	38 35 30 27 35
34 Souleymane Wane 03 Rashamel Jones 30 Monquencio Hardnett 22 Antric Klaiber 23 Albert Mouring 40 E.J. Harrison 25 Craig Glazer 53 Jeff Cybart TEAM	DNP - DNP -			0 0 4 0 0		2 2 0 1 3 0 0 0	4 2 4 0 0	2 1 1 0 0	2 0 0 0 6 4 0 0 0 0	0 1 2 0 0 0	0 0 0 0	0 0 1 0 0	10 5 17 2 1
TOTALS				10 1	5 12	18	30	14	64 11	12	1	4	200
FG 1st (12/ 34) 35.3 3PT 1st (5/ 14) 35.7 FT 1st (3/ 5) 60.0	2nd (1 2nd (2nd (1/ 24 3/ 10 7/ 10	45 30 70	TO 8. TO 0. TO 0.		Gar Gar Gar	ne (2 ne (ne (1	3/ 58 8/ 24 0/ 15) 39.) 33.) 66.	3 RI	EADBA EBOUN		2
"CME: North Carolin PLAYER	a 34-3									то	BLK	S	MIN
33 Antawn Jamison	F 9 F 5 C 2 G 6 G 4	0	2	1	4 6 1 0 0 1 6 1 0 3	3	4	1 4 0	4 0 19 3	3	0 2 2 0 0	1 1	35 33 30 34 37
13 Ademola Okulaja 00 Brendan Haywood 35 Brad Frederick 50 Brian Bersticker 24 Max Owens 11 Michael Brooker 21 Terrence Newby 22 Scott Williams TEAM	5 O DNP - DNP - DNP - DNP - DNP -	8 6	3 0	0		2 5 0 0		3 0	12 2 0 0	0	1 0	0 0	29 2
TOTALS	31	63	14	9 1	1 14	25	39	10	75 17	8	5	4	200
FG 1st (16/ 34) 47.1 3PT 1st (1/ 4) 25.0 FT 1st (3/ 5) 60.0	2nd (1 2nd (2nd (5/ 29 3/ 10 6/ 6	51. 30. 100.	7 OT 0 OT 0 OT		Gan Gan Gan	ne (3 ne (ne (1/ 63 4/ 14 9/ 11) 49.) 28.) 81.	2 DE 6 RE 8	ADBA BOUN	LL DS	3
Attendance: 23,235													
UFFICIALS M. Reischling Eddie Jackson Dick Cartmill		SCORE Connec North	ticut	;	32	2 32 39	ОТ	OT 0		AL 64 75			



1998 Sweet 16 vs. Michigan State 1998 2nd Round vs. Charlotte 1998 1st Round vs. Navy 1997 National Semifinal vs. Arizona

OFFICIAL NCAA BASKETBAL Licensed To: Wake Fores		03-19-98	Greensboro, NC	FIN	1998 16
VI TORS: Michigan Stat NC _AYER	FG FGA 3P				
13 Antonio Smith 44 Jason Klein 34 Andre Hutson 12 Mateen Cleaves 14 Charlie Bell	F 0 4 0 F 2 11 2 C 2 6 0 G 7 21 2 G 5 7 2	0 4 4 8 0 0 0 0 0 9 2 3 3 1 1	2 5 7 4 0 2 2 2 1 2 3 4 2 2 4 4 3 1 4 2	4 0 0 0 0 0 6 1 0 0 0 4 1 0 1 0 8 5 2 0 2 3 2 0 0 0	
TEAM	DNY-		3 0 3 3 2 1 3 2 0 1 1 1 0 1 0 0 0 0 0 0 0 0 0 0 0 0 0		23 19 7 6 1 1
TOTALS			16 17 33 22 5	8 10 5 3 4	200
FG 1st (10/29) 34.5 3PT 1st (0/10) 0.0 FT 1st (4/5) 80.0	2nd (11/ 39) 2nd (6/ 15) 2nd (6/ 7)	28.2 OT 40.0 OT 85.7 OT	Game (21/ 68) Game (6/ 25) Game (10/ 12)	30.9 DEADBALL 24.0 REBOUNDS 83.3	2
HC North Carolin NO PLAYER	a 33-3 FG FGA 3P	3PA FT FTA	OR DR TOT PF P1	S A TO BLK S	MIN
13 Ademola Okulaja 15 Vince Carter 33 Antawn Jamison 03 Shammond Williams 05 Ed Cota	F 0 4 0 F 7 13 0 C 7 15 0 G 7 13 2 G 3 7 0	1 0 0 2 6 8 0 6 11 6 2 2 0 5 6	2 2 4 4 7 3 10 1 2 5 9 14 2 2 1 8 9 1 1 0 2 2 2 1	0 1 1 0 0 0 0 1 1 0 0 0 0 1 1 8 2 4 1 0 1 8 3 0 0	29
21 Terrence Newby 22 Scott Williams TEAM	0 1 0 0 0 0	1 0 0 0 0 0 0 0 0 0 0 0 0 0 0 0 0 0 0 0	4 3 7 3 0 0 0 0 0 0 1 1 0 2 2 4	4 0 2 1 0 0 0 0 0 0 0 0 0 0	29 2 4 1 1 1 1
TOTALS		10 19 27	21 30 51 13 7	3 11 11 4 1	200
FG lst (16/ 34) 47.1 3PT lst (1/ 6) 16.7 FT lst (5/ 5) 100.0	2nd (10/ 25) 2nd (1/ 4) 2nd (14/ 22)	40.0 OT 25.0 OT 63.6 OT	Game (26/ 59) Game (2/ 10) Game (19/ 27)	44.1 DEADBALL 20.0 REBOUNDS 70.4	4
At dance: 23,235					
OFFICIALS Tim Higgins Jim Haney R. Greenwood	SCORE Michig North	BY PERIODS an State 2 Carolina 3	1 2 0T 0T 0T 4 34 8 35	FINAL 58 73	

						1998
OFFICIAL BASKETBALL BOX SCO UNC CHARLOTTE VS NORTH CARO 3/14/98 12:10 P.M. at HARTF	LINA			т		2nd
V"AITORS: UNC CHARLOTTE 20- No. N A M E 44 Johnson DeMarco f 64 Johnson DeMarco f 62 Jerice, Kelvin c 63 Colson, Sean g 63 Hill, Dalonte 15 Thomas, Marlon 22 Guevara, Diego 25 Tolliver, Dee TEAM	OT-FG 3-PG FGA FG 1 0 2 0 4 6 0 0 8 24 3 1 2 0 4 0 0 0 2 3 1 1 0 0 0 0 0 0 0 0 0 0 0 0 0 0 0 0 0	TGA FT FTA 3 0 0 0 0 1 2 2 2 2 2 2 3 4 4 3 2 2 1 0 0 0 5 0 0 0 0 0 0 0 0 0 0 0 0 0 0 0	REBOUNDS OF DE TOT 5 2 7 0 4 4 6 0 6 1 2 3 2 4 6 3 4 7 2 0 0 2 1 1 2 0 0 0 0 3 3 6 23 20 43	PF TP 3 23 0 0 2 9 3 21 5 7 1 2 5 16 1 0 21 83	18 11	0 3 225
TOTAL FG% 1st Half: 15-36 3-Pt. FG% 1st Half: 5-12 F Throw % 1st Half: 1-2			-31 .419 -11 .273 -12 .750			
HOME TEAM: NORTH CAROLINA 3 No. N A M E 13 Okulaja, Ademola f 15 Carter, Vince f 15 Carter, Vince f 16 Vallaye, Makhtar c 17 Vince f 18 Villiams, Shammond g 18 Ot Cota, Ed 19 Ot Haywood, Brendan 33 Jamison, Antawn TEAM						
OFFICIALS: ED HIGHTOWER, TECHNICAL FOULS: UNC CHARLOTTE NORTH CAROLINA ATTENDANCE: 16,105 SCORE BY PERIODS: UNC CHARLOTTE NORTH CAROLINA	- none - none 1s		T1 OT2 O	T3 OT4	TOTAL 83 93	
1998 NCAA EAST REGIONAL SEC NO. 1 SEED NORTH CAROLINA V UNC ADVANCES TO PLAY THE THURSDAY, MARCH 19 IN GREEN UNC-Chapel Hill UNC-Charlot 3. Pts. in the Paint de 9 Pts. off Fastbreak 2 2nd Chance Pts. 2 6 Pts. off Turnovers	S. NO. 8 SE WINNER OF ISBORO, NC.	EED UNC C	HARLOTTE IGAN STATE	-PRINCET	ON GAME	ON

/ISITORS: NAVY 19-1			KD C.	IVIC	CE	NTE	R H	ARTI	ORI), C	т 				7	٥	+
	1	TO	T-FG	3.	יים.			TEG	BOUR	ms						-	ч
. NAME		FG	FGA	FG.	FGA	FT	FTA	OF	DE	TOT	PF	TP	A	TO	BLK	s	MII
5 Sladky, Matt 5 Booker, Hassan	f	1	13	1	1	0	0	0	1	1	2	. 3	2	3	0	1	1:
35 Booker, Hassan	f	5	7	0	0	0	3	2	3 5	5 8	2	10	0	0	0	1	3:
11 Williams, Josh 24 Heary, Michael		4	12	ĭ		ő	í	õ	2	2	2	9	i	3	ŏ	i	2
22 Victor, Skip 33 Hickmon, Terrell	9	î	7	0	1	2	2	3	3	6	1	4	4	3	0	1	2
3 Hickmon, Terrell		1	4	1	2	0	0	1	ō	1	0	3	0	0	0	0	
5 Skipworth, Reggi 0 Schuknecht, Seth	e	ŏ	7	0	1	1	2	0	0	0	0	1	0	0	0	0	
0 Toton, Jeremy		ĭ	2	1	2	0	0	0	0	0	0	3	0	0	Ö	0	
33 Williams, Chris		2	7	0	2	1	2	1	2	3	3	5	0	2	0	1	1
34 Height, Josh 12 Reeder, Robert		0	1374122701	0	0	0	0	0	0	0	0	0	0	0	0	0	
5 Williams, John		ŏ	ō	ŏ	ŏ	ŏ	ŏ	ŏ	ŏ	ŏ	ŏ	ŏ	ĭ	ŏ	ŏ	ŏ	
5 Williams, John 3 Lookabill, Ryan 5 Savane, Sitapha		3	9	2	5	0	Ö	Ö	2	2	3	8	0	0	0	1	1
55 Savane, Sitapha		1	4	0	0	0	0	1	0	14	2	2	0	0	0	0	1
TEAM		20	74	6	20	6	10	12	21	33	19	52	9	12	0	7	20
OTAL FG% 1st Half: 3-Pt. FG% 1st Half: 7 Throw % 1st Half:	11-35		314	21	nd H	alf	9 4	-39	:	231	Ga	me:	.27	70	DE		BAL:
Throw % 1st Half:	4- 7	:	571	21	nd H	alf	2	- 3	. ?	667	Ga	me:	.60	00	K.E.	4	JIL
HOME TEAM: NORTH CA	ROLINA	31	-3														
			T-FG		-PT				BOU			-					
No. NAME		FG	FGA	FG 1	FGA 5	FT	FTA	OF 1	DE 3	TOT	PF 0	TP 3	A 2	TO 4	BLK 0	1	MI.
13 Okulaja, Ademola 33 Jamison, Antawn 4 Ndiaye, Makhtar	` i	. 8	15	ō	ŏ	1	4	6	8	14	2	17	0	2	2	0	2
14 Ndiaye, Makhtar Williams, Shammo 5 Carter, Vince 10 Haywood, Brendar 15 Cota, Ed		: 4	7	0	0	5	8	3	6	9	3	13	1	0	3	4	3
Williams, Shammo	nd g	5	9 8	1	3	4	4	0	3	2	0	15 14	2	3	0	0	2
00 Havwood, Brendar	, ,	, ,	2	ō	ō	2	2	0	4	4	ĩ	2	ŏ	2	ĭ	ō	-
				2	3	0	0	0	3	5	0	12	7	1 2 2	1	0	2
1 Brooker, Michael			1 2	1	1	2	2	0	3 1 1	1	0	5 3	0	0	ō	0	
21 Newby, Terrence 22 Williams, Scott		0	0	0	0	ő	ŏ	ŏ	ò	ō	ĭ	0	2	ŏ	ŏ	ŏ	
24 Owens, Max		ĭ	0	ŏ	ŏ	0	0	0	1	1	0	2	0	Ö	Ö	0	
55 Frederick, Brad		0	0	0	0	0	0	0	1	1	0	0	0	0	0	0	
50 Bersticker, Bria	ın	1						0	3 6	3 8	0	2	0	2	1	0	
TOTALS		32	63		14			15	42		11	88		17	8		20
FOTAL FG% 1st Half: 3-Pt. FG% 1st Half:	2 - 6	σ.	333	2:	nd H nd H	alf alf	: 18 : 5 : 9	-35 - 8	:	514 625	Ga	me:	.5	8 00	DE RE	BO	BAL JND
Throw % 1st Half:	8-13	з.	615									me:	.6	07		6	
OFFICIALS: Tom Ha	rringt	on,	Geo	rge	Eva	ns,	Eri	с н	arm	on							
FECHNICAL FOULS: NAVY NORTH CAROLINA			-	no													
ATTENDANCE:						٥		ms	0.00			om 4		ATC			
SCORE BY PERIODS:					1st 28	2n	d 0	TI	OT	2 0	T3	OT4	T	OTA 5			
NORTH CAROLINA					38	5	ō							8			
1998 NCAA EAST REGINO. 1 SEED NORTH CANNINER ADVANCES TO O. 9 SEED ILLINOIS	ONAL I AROLINA PLAY T B-CHICA	FIRS A VE THE AGO	T RO RSUS WINN GAME	UND NO ER SA	GAM 16 OF T TURD	E SE HE :	ED N NO. AT 1	AVY 8 S 2:1	EED 0 P	UNC	CH	ARLOI	TE '	VER	sus		
Navy No	. Carol	ina															
18 Pts in Pa	int_4L	1															

official Boxscore *** FINAL ***
Date: 03-29-97 Site:RCA DOME - INDIANAPOLIS
NO. Arizona
NO. North Carolina FG FGA FC FGA F
OFFICIALS: G. Boudreaux, John Clougherty, Andre Pattillo SCORE BY PERIODS Technicals: None Arizona 34 32 = 66 North Garolina 31 27 = 58 Attendance: 47,028 SECOND CHANCE POINTS
Arizona 16 North Carolina 19 Arizona 15 North Carolina 11



1997 Elite 8 vs. Louisville 1997 Sweet 16 vs. California 1997 2nd Round vs. Colorado 1997 1st Round vs. Fairfield

RTH CAROLINA vs LOUISV /23/97 2:40 at	CARRIER DOME		199 E-8
NO. NAME: NORTH CAROLINA NO. NAME: 13 OKULAJA, ADEMOLA 33 JAMISON, ANTAWN 45 ZWIKKER, SERGE 03 WILLIAMS, SHAMMOND 15 CARTER, VINCE 05 COTA, ED 15 COTA, ED 14 SULLIYE, MARKTAR 05 COTA, ED 14 SULLIYE, MARKTAR 22 TYNDALL, WEBB 24 MCWAIRY, CHARLIE 35 FREDERICK, BRAD 54 EVITMOV, VASCO TEAM REBOUNDS.	(28-6) TOT-FG 3-PT FG FGA PG FGA FT FTA 5 7 1 1 0 0 5 5 7 1 1 0 0 6 5 9 0 0 3 3 9 6 13 4 7 6 7 9 6 10 1 1 5 6 7 9 6 10 1 1 5 6 7 0 0 0 1 5 0 0 0 0 0 0 0 0 0 0 0 0 0 0 0 0 1 1 0 1 0	REBOUNDS OF DE TOT PF TP 2 3 3 5 2 11 3 5 8 3 15 3 1 1 2 2 2 2 5 7 1 1 18 1 1 2 2 3 2 1 1 1 1 1 2 3 2 1 1 0 0 0 0 0 0 0 1 0 0 0 0 0 0 1 2 1 5 6 0 39 15 97	A TO BLK S MIN 0 0 0 2 224 1 1 0 2 35 6 2 0 2 36 5 1 1 2 36 0 0 0 0 2 2 9 4 0 0 3 2 1 0 0 0 0 1 0 0 0 0 1 0 0 0 0 1
TOTAL FG% 1st Half: 20-3: 3-Pt. FG% 1st Half: 5- F Throw % 1st Half: 9-1:	2 .625 2nd Half: 13 6 .833 2nd Half: 1 1 .818 2nd Half: 16	-27 .481 Game: -6 .167 Game: -19 .842 Game:	
N A M B 2. JOHNSON, NAME 3.0 DANYZLER, DAMION 44 SANDERS, ALEX 05 SIMS, ALVIN 32 WHEAT, DEJUAN 03 WILLIAMS, TONY 04 JOHNSON, JERRY 12 AKRIDGE, MATT 13 FLYNN, BJ 23 JOHNSON, ERIC 24 FARMER, CRAIG 33 SMITH, BEAU TEAM REBOUNDS.	S-9) TOT-FG 3-PT FG FGA FG FGA FT FTA f 3 9 0 0 6 6 f 4 7 0 1 2 3 c 8 15 3 5 1 2 g 2 11 2 11 0 0 1 7 1 5 0 0 0 0 0 0 0 0 0 0 4 8 4 8 0 0 0 2 0 0 0 0 0 0 0 0 0 0 0 0 0 0 0 0	REBOUNDS OF DE TOT PF TP 4 0 4 5 12 5 4 9 4 10 1 1 1 2 2 6 1 1 1 2 4 3 0 0 0 0 0 1 0 0 0 1 0 0 0 0 1 0 0 0 0 1 0 0 0 0 0	A TO BLK S MIN 1 0 1 0 2 30 4 3 0 1 30 2 4 0 2 37 8 3 0 1 32 0 1 0 0 1 1 0 0 0 1 0 0 0 0 5 0 0 0 0 5 17 16 1 5 200
TOTAL FG% 1st Half: 10-3 3-Pt. FG% 1st Half: 5-1 F Throw % 1st Half: 8-1	2 .313 2nd Half: 16 5 .333 2nd Half: 6 0 .800 2nd Half: 3	-37 .432 Game: -19 .316 Game: -6 .500 Game:	.377 DEADBALL .324 REBOUNDS .688 1
OFFICIALS: CURTIS SHAW TECHNICAL FOULS: NORTH CAROLINA - n LOUISVILE - n F"ENDANCE: 30,230 RE BY PERIODS: NORTH CAROLINA LOUISVILE COMMENTS: 1997 NCAA EAST	one one 1st 2nd OT1 OT2 O' 54 43 0 0 33 41 0 0		

	SKETBALL				G A	. M :	Е	T O	T	AL:	3							ſ
6/21/97 10	vs NORTH	at	CAR	RIE	R DC	ME												
Vi. TORS: (
NO. N # GRIGSBY 34 GONZALE 34 STEWART, 23 DUCK, R# 32 MCGRUDEF 14 MCQUEEN, 40 MARKS, \$54 JONES, TEAM REBOUN	M E ALFRED	£	FG 3	FGA 10	FG 0	PT FGA 0	FT 4	FTA 4	OF 4	DE :	OS FOT 7	PF 3	TP 10	A 0	TO 2	BLK 0	S	M
34 GONZALEZ 44 STEWART, 23 DUCK, RA	, TONY MICHAEL NDY	f c g	1 4 6	8 13	0	0 0 7	1	6 3 1	3	4 3	5 7 4	2 4	4 9 15	1 0 6	1 2	0 2 0	0 0	
32 MCGRUDEF 14 MCQUEEN, 40 MARKS, S	, PRENTIC ANWAR EAN	E g	0 3 4	4 9 7	0 2 3	4 8 4	0	0	1	5 2 2	6 3 2	3	0 8 11	7 2 0	1 2	1 1 0	2 4 0	
54 JONES, F TEAM REBOUN TOTALS																		
TOTAL FG% 1 3-Pt. FG% 1 F Throw % 1	st Half: st Half: st Half:	2- 9 4- 6	.2	85 22 67	2n 2n 2n	d Ha	alf: alf: alf:	6-	-29 -14 - 8	.42	19	Ga Ga	me: me: me:	.34	48 00	RE.	BOT 1	JNI
HOME TEAM:					3 -	PT			REE	BOUNI	S							
No. N A 13 OKULAJA,	M E ADEMOLA	f	FG 2	FGA 4	FG 1	FGA 2	FT 0	FTA 0	OF 1	DE T	OT 6	PF 3	TP 5	A 1	TO 3	BLK 0	S	M:
33 JAMISON, 45 ZWIKKER,	ANTAWN SERGE	f	8 :	15 8	0	0	5	8	2	7 8 1	.0	2 4	21 6	1	2	2	0	-
0 ILLIAMS 15 CARTER,	, SHAMMON VINCE	D g	5	8 10	2	7	0	0	0	2	2	2	12 14	3	0	0	1	3
NO. N A 13 OKULAJA, 33 JAMISON, 45 ZWIKKER, 0 ILLIAMS 15 CARTER, 04 NDIAYE, 05 COTA, EL TEAM REBOUN TOTALS	MAKHTAR De		1	0 4	1	0 1	2	0 5	0	2	2	1	5	8	5	0	2	3
TOTALS			22	49	8	14	11	17	6	28 3	4	14	63	14	14	2	6	20
TOTAL FG% 1 3-Pt. FG% 1 F Throw % 1	st Half:	11-24	. 4	58 00	2n 2n	d Ha	alf:	11-	-25	. 44	7	Ga Ga	me:	. 44	19	DE.	ADE	JNI
F Throw % 1	st Half:	2- 2	1.0	00	2n	d Ha	alf:	9-	-15	.60	0	Ga	me:	. 64	17		2	
OFFICIALS:	JIM BUR																	
TECHNICAL F CALIFORNIA NORTH CAROL	OULS:	- noi	ne ne															
				2nd	1 0	T1	OT2	01	r3	OT4	Т	OTA	L					
SCORE BY PE CALIFORNIA NORTH CAROL	INA		26 28	31 35	;	0	0		0	0		5 6	7					
COMMENTS: 1	997 NCAA	EAST I	REGI	ON S	EMI	-FIN	IAL											

ACAA BASKETBALL To: Wake Forest	BOX SCORE	03-15-97	Winston-Salem, NC	FINAL BO	1997
S: Colorado 22-10	FG FGA 3P	3PA FT FTA	OR DR TOT PF PTS	A TO BLK S MIN	2nd
Fred Edmonds 2 Ronnie Degray 04 Chauncey Billups	F 3 10 1 F 8 14 0 C 1 5 0 G 5 16 1 G 1 1 1	5 0 1 0 2 5 0 1 4 9 0 0 1 0 0	1 5 6 2 11	0 2 1 1 26 1 2 0 0 30 0 1 1 0 23 3 1 0 2 35 0 1 0 0 13	
05 Howard Frier 13 Charlie Melvin 45 Dennis Griffin 42 Greg Jensen 15 Rick Brownstein 21 Devon Gilchrist 12 Marlon Hughes 11 Josh Townsend TEAM	1 3 0 1 3 0 2 3 0 1 3 0 0 0 0 1 1 0 1 3 0 DNP-	0 0 0 0 0 0 0 0 0 0 0 0 0 0 0 0 1 0 0 0	0 3 3 1 2 1 1 2 3 4 1 1 2 0 2 0 0 0 0 0 0 0 0 2.	$\begin{array}{cccccccccccccccccccccccccccccccccccc$	
TOTALS	25 62 3	18 3 10	8 23 31 22 56	11 10 2 7 200	
FG lst (14/ 31) 45.2 3PT lst (3/ 12) 25.0 FT lst (0/ 0) 0.0	2nd (11/ 31) 2nd (0/ 6) 2nd (3/ 10)	35.5 OT 0.0 OT 30.0 OT	Game (3/ 18) 1	0.3 DEADBALL 6.7 REBOUNDS 3	
HOME: North Carolina NO PLAYER		3PA FT FTA	OR DR TOT PF PTS	A TO BLK S MIN	
13 Ademola Okulaja 33 Antawn Jamison 45 Serge Zwikker 03 ammond Williams 15 .nce Carter	F 3 5 2 F 7 21 0 C 2 12 0 G 6 14 1 G 1 3 0	3 4 5 0 5 8 0 2 3 8 2 4 1 0 0	4 7 11 4 6 1 0 1 1 15	4 0 0 0 36 0 3 0 1 35 0 4 1 0 35 2 2 0 0 36 1 0 0 0 9	
05 Ed Cota 04 Makhtar Ndiaye 34 Charlie McNairy 18 Ryan Sullivan 21 Terrence Newby 35 Brad Frederick 22 Webb Tyndall 54 Vasco Evtimov 11 Michael Brooker TEAM	6 7 2 1 2 0 0 0 1 0 0 0 0 0 0 0 0 0 0 0 0 0	0 0 0 0 0 0 0 1 2 0 0 0	0 0 0 0 1 2 0 0 0 0 0 0 0 0 0 0 0 1 0 1 0 1 0 0 0 0	$\begin{array}{cccccccccccccccccccccccccccccccccccc$	
TOTALS	26 65 5	14 16 24	20 32 52 13 73	12 15 1 3 200	-
FG 1st (14/38) 36.8 3PT 1st (2/8) 25.0 FT 1st (0/1) 0.0	2nd (12/ 27) 2nd (3/ 6) 2nd (16/ 23)	44.4 OT 50.0 OT 69.6 OT	Game (5/14) 3	0.0 DEADBALL 5.7 REBOUNDS 5 6.7	
Attendance: 14,368					
OFFICIALS Curtis Shaw Art McDonald Larry Lembo TECHNICAL FOULS INDIVIDUAL: Colorado (1)	Colora	BY PERIODS do Carolina	1 2 OT OT OT F 31 25 30 43	INAL 56 73	
POINTS OFF TURNOVERS: N SECOND CHANCE POINTS: N	North Carolina North Carolina	10 Colora	do 14		
This w	onout has be-		by STATMAN II(tm) 6.00 formation Systems, Inc el: (908) 530-5556 Fav	0.124.FWNSC C. All Rights Reser	rved.

A BASKETBALL BOX SCORE 03-13-97 Winston-Salem, NC 8: Wake Forest University 1997 Fairfield 11-19 1st FG FGA 3P 3PA FT FTA OR DR TOT PF PTS A TO BLK S MIN F 5 12 2 6 F 6 10 0 1 C 2 5 0 0 G 8 13 8 12 G 2 5 2 5 ohn Tice Shannon Bowman Darren Phillip 2 Greg Francis 23 Kyle Commodore 14 14 6 26 6 4 5 3 0 0 0 2 3 5 2 35 38 -18 39 31 2 2 2 0 4 2 2 2 0 00000 44 Sunday Eniojukan 42 Mike Horan 22 Brent Wall 25 Didier Boucard 57 Peter Van Rij 44 Andy Buzbee 44 Pete Williams 13 Shane Miller TEAM 2 5 0 0 0 0 0 0 0 1 0 0 0 0 0 0 0 0 0 0 DNP-DNP-DNP-3 0 2 0 0 3 4 0 0 0 1 0 1 0 0 6 0 2 0 0 50000 0 0 0 1 10 3 1 TOTALS 25 51 12 24 12 15 12 22 34 14 74 17 11 1 0 200 G lst (14/25) 56:0 2nd (11/26) 42.3 0T PT lst (6/11) 54.5 2nd (6/13) -46.2 0T T lst (1/4) 25.0 2nd (11/11) 100.0 0T Game (25/51) 49.0 DEADBALL Game (12/24) 50.0 REBOUNDS 2 Game (12/15) 80.0 3 / mola Okulaja 3 awn Jamison 5 Serge Zwikker 3 Shammond Williams 5 Vince Carter 5 Ed Cota 4 Makhtar Ndiaye I Terrence Newby 2 Webb Tyndall I Michael Brooker Charlie McNairy Brad Frederick I Ryan Sullivan Vasco Evtimov TEAM 1 4 0 0 0 0 0 1 1 0 2 10 0 0 1 29 0 0 0 0 0 0 0 1 1 0 0 0 0 0 0 1 DNP -DNP -DNP -DNP -DNP -DNP -DNP -1 1 2 0 -33 64 6 18 10 14 13 15 28 12 82 22 2 6 6 200 TOTALS i 1st (11/29) 37.9 2nd (22/35) 62.9 0T T 1st (3/9) 33.3 2nd (3/9) 33.3 0T 1st (3/4) 75.0 2nd (7/10) 70.0 0T tendance: 14,368 FICIALS Reynolds Oloon Laer SCORE BY PERIODS 1 2 OT OT OT FINAL Fairfield 35 39 74 80rth Carolina 28 54 82



1996 2nd Round vs. Texas Tech 1996 1st Round vs. New Orleans 1995 National Semifinal vs. Arkansas 1995 Elite 8 vs. Kentucky

NORTH CAROLINA vs TE 3/17/96 2:47 PM at R	CHMO	VD, VA								2
VISITORS: NORTH CARO N A M E . KULAJA, ADEMOLA 33 JAMISON, ANTAWN 45 ZWIKKER, SERGE 55 McINNIS, JEFF 24 CALABRIA, DANTE 03 WILLIAMS, SHAMMON 04 NEAL, DAVID 14 SULLIVAN, RYAN 15 CARTER, VINCE 22 TINDALL, WEBB 34 MCNAIRY, CHARLIE 40 GETH, ED 44 LYNN, CLYDE TEAM REBOUNDS TOTALS	f c g g	TOT-FG FG FGA 2 6 7 10 0 3 8 20 3 11 2 5 0 0 0 0 4 7 0 0 0 1 2 0 1	3-PT FG FG. 0 3 0 0 0 0 0 3 9 9 0 4 4 0 0 0 0 2 4 0 0 0 0 0 0 0 0 0 0 0	A FT FT FT 2 2 2 2 5 2 2 0 0 0 2 2 2 1 3 0 0 0 0 2 2 2 0 0 0 1 2 2 0 0 0 0 1 2 1 2	A OF 1 3 3 2 2 2 1 0 0 0 1 0	DE TOT 2 3 5 8 3 6 1 3 0 2 1 2 0 0 0 0 1 0 0 0 1 0 0 0	PF TP 2 6 3 16 2 2 3 19 3 8 4 7 0 0 0 0 0 4 12 0 0 0 1 1 0 2 0 0 22 73	A TO 1 1 1 2 1 0 2 1 6 4 0 1 1 0 0 0 0 0 0 0 0 0 0 0 13 10	BLK 0 2 0 0 0 0 0 0 0 0	S MIN 1 31 1 35 0 22 0 34 1 37 1 18 0 1 0 1 0 1 0 1 0 1 0 1 0 1
TOTAL FG% 1st Half: 3-Pt. FG% 1st Half: F Throw % 1st Half:										
HOME TEAM: TEXAS TEC NO. NA M E 20 HAM, DARVIN SASSER, JASON BATTIE, TONY 00 SMITH, KOY 13 MAPTIN, JASON 05 BARNES, BROCK 12 JONES, DEUCE 15 BONEWITZ, STANLEY 21 CARR, CORY 22 COAPR, GIONET 42 ROBERTS, DA'MON TEAM REBOUNDS TOTALS TOTAL FG% 1st Half: 3-Pt. FG% 1st Half: 5 Throw % 1st Half:	f f c g g g	/ERSIT TOT-FG FG FGA 7 7 7 10 13 4 7 3 8 0 2 0 1 0 0 0 1 6 12 0 0 0 0 0 1 6 12 0 0 0 0 0 1 0 0 0 0 0 1 0 0 0 0 0 0	(30-1) 3-PT FG FG 0 0 4 6 1 2 3 6 0 1 0 0 0 1 4 9 0 0 0 0 12 2 3 6 0 1	A FT FT 0 3 3 4 7 10 4 5 5 3 4 4 0 0 0 0 0 0 0 3 3 4 0 0 0 0 0 0 0	REH A OF 3 0 1 0 0 0 0 0 0 0 3 8	BOUNDS DE TOT 0 3 3 3 13 14 2 2 3 4 0 0 0 0 0 2 2 0 0 0 1 1 1 4 25 33	Game:	A TO 2 1 4 4 4 0 0 0 5 1 1 10 1 0 0 0 0 0 0 1 2 0 1 22 11	BLK 0 0 2 2 0 0 0 0 0 0 0 0 0 0 0 0 0 0 0	S MIN 0 29 0 37 1 34 1 29 0 1 1 1 0 22 0 6 0 1 5 200
OFFICIALS: TIM HIG	GINS, nor nor	FRANK ne ne 1st 2n 32 4 44 4	BOSONE d OT1 1 8 HAS WO	OT2-	MONJE	5				

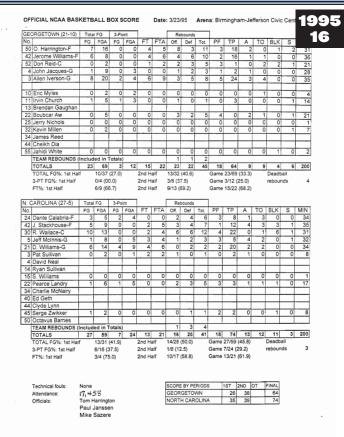
VISITORS: N. N A 0. JIMS, LET 42 DOUGLAS, 23 GARNER, 24 GRIGHT, 12 WRIGHT, 10 CHAVIS, 20 SPIVEY, 21 LONG, SE, 24 BROWN, CL 25 ZEIGLE, 25 ZEIGLE, 26 TEAM REBOUNT		(21-	-9) TOI	-FG	3-	PT			RE	BOUN	DS					١		_
0. JIMS, LE	ME		FG	FGA	FG	FGA	FT	FTA	OF	DE	TOT	PF	TP	A	TO	BLK	S	N
	NIS	f	6	14	3	5	0	0	2	5	7	2	15	1	1	0	0	
45 DOUGLAS,	JAMES	İ	6	11	0	0	3	ь	1	6	7	3	15	0	0	0	2	
23 GARNER,	SEVON	С	0	1	0	0	0	0	0	7	<u> </u>	4	17	0	1	0	1	
U3 GARRIS,	TYRONE	g	/	12	2	3	T .	1	0	2	2	2	17	3	1	0	1	
12 WRIGHT,	JASON	g	1	3	0	2	2	2	0	2	2	2	4	2	7	0	1	
10 CURVIC	TOP		7	1	0	, T	0	0	1	0	1	0	· ·	1	0	0	0	
20 CHRVID,	TERMAINE		1	4	ň	2	n	0	ń	n	Ô	n	2	Ô	2	n	1	
21 LONG SE	AN		i	3	1	2	n	ñ	1	ñ	1	1	3	n	0	0	ñ	
24 BROWN C	OREY		2	4	ñ	2	ñ	n	ñ	1	î	ī	4	3	1	Ô	1	
52 SEIGLE.	ANDY		ĩ	3	0	õ	0	0	1	ō	ī	2	2	0	1	ō	0	
TEAM REBOUN	DS								2	1	3							
TOTALS			25	60	6	18	6	9	8	19	27	17	62	13	7	0	6	2
TOTAL FG% 1: 3-Pt. FG% 1: F Throw % 1:	st Half: 1	0-28	. 3	357	2r	d H	alf:	15	-32	. 4	69	Ga	me:	. 41	17	DE.	ADI	BA
F Throw % 1:	st Half:	2- 4	.5	500	2r	id H	alf:	4	- 5	.8	100	Ga	me: me:	.66	57	RE.	1	יוט
HOME TEAM:	NORTH CARC	LINA	(21	L-9)														
	м п		TOT	-FG	3-	PT		mm =	REI	BOUN	DS	D.F.	mr		mc	D	~	,
NO. NA	M E	- 2	FG	FGA	FG	FGA	FT	FTA	OF	DE	TOT	PF	TP	A	TO	BLK	S	ľ
13 OKULAJA,	ADEMOLA	f	4	5	2	2	0	0	0	3	3	2	10	1	0	0	0	
JO JAMISON,	ANTAWN	1	4	1 5	0	0	- 2	1	0	4	10	2	10	Ţ	Ţ	7	6	
MOTNINER,	TEFF	c	0	15	5	0	1	4	5	5	5	1	13	17	0	0	2	
CALARPIA	DANTE	g	4	12	2	6	2	3	2	3	5	1	12	11	0	0	1	
03 WILLIAMS	. SHAMMOND	, 9	0	2	0	1	2	2	ő	4	4	1	2	ő	0	0	ō	
04 NEAL, DA	VID		ő	ő	ŏ	ô	0	ō	ő	ō	ó	ō	õ	o.	1	ő	ő	
14 SULLIVAN	, RYAN		0	0	0	ō	ó	Ō	ó	0	0	0	0	ó	0	0	0	
15 CARTER,	VINCE		3	10	1	4	0	0	4	4	8	0	7	2	1	1	0	
22 TINDALL,	WEBB		0	0	0	0	0	0	0	0	0	0	0	1	0	0	0	
34 McNAIRY,	CHARLIE		1	1	0	0	0	0	0	0	0	0	2	1	0	0	0	
40 GETH, ED			1	1	0	0	0	0	0	0	0	0	2	0	0	0	0	
44 LYNN, CL	/DE		0	0	0	0	0	0	0	0	0	0	0	0	0	0	0	
HOME TEAM: 13 OKULAJA, 33 JAMISON, 45 ZWIKKER, MCINNIS, 24 CALABRIA 03 WILLIAMS 04 NEAL, DATE 15 CARTER, 22 TINDALL, 34 MCNAIRY, 0 GETH, 24 LYNN, CLTEAM REBOUNI TOTALS	JS	• • • • •	31	66	10	22	11	15	17	29	2 46	9	83	19	8	4	5	2
TOTAL FG% 1:	st Half: 1	5-37	. 4	105	2r	d H	alf:	16	-29	. 5	52	Ga	me:	.47	70	DE	ADI	за
TOTAL FG% 1: 3-Pt. FG% 1:	st Half:	4-14	. 2	286	2r	nd H	alf:	6	- 8	.7	50	Ga	me:	.45	55	RE:	BOI	JN
F Throw % 1:	st Half:	4- 5	. 8	300	2r	id H	alf:	7	-10	. 7	0.0	Ga	me:	. 73	33 .		3	

Official Boxscore *** FINAL ***	995
Date: 04-01-95 Site:Kingdome, Seattle, WA VISITORS (Last Name, First)	FF I
VISITORS (Last Name, FIRSt)	
	TIME
STACKHOUSE, J. 4 7 3 3 7 10 4 2 6 2 18 2 1 0	0 28 -
1 CALABRIA, Dante 1 10 0 7 0 0 1 4 5 1 2 9 1 1	2 35 +
30 WALLACE, Rasheed 4 6 0 0 2 4 3 7 10 4 10 0 4 4	0 33 -
21 WILLIAMS, Donald 7 19 5 12 0 0 0 6 6 1 19 1 2 0	1 36 -
05 McINNIS, Jeff 3 9 2 5 5 6 1 6 7 4 13 3 2 0	0 37 +
03 SULLIVAN, Pat 1 2 0 0 2 4 0 0 0 0 4 0 0 2 0	0 13 +
45 ZWIKKER, Serge 0 1 0 0 0 0 2 2 1 0 0 0 0 0 0	0 6 +
	0 10 +
	0 2 +
TEAM REBOUNDS (INCLUDED IN TOTALS)	3 200
10781 FC 1et HAIF 15/32 /6 0% 2nd HAIF 6/2/ 25 0% GMMP 27/56 37 5% DEADRAIL	3
TOTAL FG 1st HALF 15/32 46.9% 2nd HALF 6/24 25.0% GAME 21/56 37.5% DEADBALL 3-POINT FG 1st HALF 6/12 50.0% 2nd HALF 4/16 25.0% GAME 10/28 35.7% REBOUNDS	6
FREE THROWS 1st HALF 2/ 4 50.0% 2nd HALF 14/20 70.0% GAME 16/ 24 66.7%	•
TREE TRACKS ISE MADE 2, 4 30000 ERG MEDI 19,20 70000 GEED 10, 24 00000	
HOME (Last Name, First)	
	TIME
30 THURMAN, Scotty 2 10 2 9 0 0 0 5 5 3 6 3 2 0	2 37 +
34 WILLIAMSON, C. 10 17 0 0 1 1 5 5 10 4 21 1 1 1 1	2 29 +
40 MARTIN, Elmer 1 1 1 1 0 0 1 0 3 1 1 0 0	0 5 +
12 McDANIEL, Clint 3 7 3 5 4 4 2 3 5 3 13 2 1 0	1 32 -
14 BECK, Corey 2 9 1 1 0 0 0 3 3 3 5 1 10 1 0	0 30 +
03 DILLARD, A1 0 5 0 4 0 0 0 0 0 0 0 0 0 0	0 6 +
22 RIMAC, Davor 2 8 2 6 0 0 1 0 1 1 6 2 0 0	0 17 +
15 STEWART, Dwight 6 10 3 7 0 2 3 5 8 2 15 3 2 0	2 24 +
WILSON, Lee	2 12 +
	0 8 -
	9 200
TOTALS 28 74 12 34 7 9 16 26 42 17 75 22 9 1 TOTAL FG 1st HALF 12/40 30.0% 2nd HALF 16/34 47.1% GAME 28/74 37.8% DEADBALL	9 200
3-POINT FG 1st HALF 8/22 36.4% 2nd HALF 4/12 33.3% GAME 12/34 35.3% Rebounds	0
FREE THROWS 1st HALF 2/2 100.0% 2nd HALF 5/7 71.4% GAME 7/ 9 77.8%	U
FREE INKOWS IST MALE 2/ 2 100.0% 280 MALE 3/ / /1.4% UARE // 9 //.0%	
OFFICIALS: Charles Range, Tom Harrington, Gene Monje SCORE BY PERIODS	
Technicals: None North Carolina 38 30 = 68	
Arkansas 34 41 = 75	
Attendance: 38,540	
COMMENTS: POINTS OFF TURNOVERS SECOND CHANCE POINTS	
North Carolina 12 Arkansas 19 North Carolina 12 Arkansas	13
·	

OFFICIAL NCAA B			BOX S	CORE	Ī	Date	: 3/25	/95	Aren	a: Bin	mingh	am-Je	fferso	n Civi	c C	
I. CAROLINA (28-5	5) Tota	i FG	3-Po	int			Re	bounds								
No.	FG	FGA	FG	FGA	FT	FTA	Off.	Def	Tot.	PF	TP	Α	TO	BLK	5	MIN
24 Dante Calabria			1	1	3	4	2	4	6	3	8	2	5	1	1	31
42 J. Stackhouse-			1	3	11	14	2	10	12	0	18	6	6	2	2	35
30 R. Wailace-C	5			0		2	0									
5 Jeff McInnis-G	3		0	2	0	0	0	7			6	1		0	0	34
21 D. Williams-G	7		2	8	2					0	18	2	0	0	0	33
3 Pat Sullivan	1	1	0	0	0	0	0	2	2	3	2	0	0	0	0	6
4 David Neal																
14 Ryan Sullivan																
15 S. Williams	0			0	3	4	0					0			0	
22 Pearce Landry	1	3	0	1	0	0	0	1	1	1	2	1	0	0	1	16
34 Charlie McNairy	/															
40 Ed Geth																
44 Clyde Lynn																
45 Serge Zwikker	2	3	0	0	1	2	0	4	4	0	5	0	0	0	1	16
50 Octavus Barnes																
TEAM REBOUND							1	2	3				2			
TOTALS	24		4	15	22	28	6	37	43	12	_	_	20	3	5	200
TOTAL FG%: 1st		10/22			2nd H			(51.9)			24/49			Deadt		
3-PT FG%: 1st Half FT%: 1st Half	aif	1/7 (14			2nd Hi 2nd Hi		3/8 (3 9/10 (Game	4/15 (rebour	nds	6
ENTUCKY (28-5)	FG	FGA	FG	FGA 6		FTA	Off.	Def	Tat.	PF	TO		TO	BLK	S	
12 Rodrick Rhodes 10 Walter McCarty		10	0				- 0	0			TP	A				MIN
		0			31	4	0	0	0	4	7	4	2	0	4	29
		9	2	4	2	2	1	2	3	4	7	4	2	0	4	29 24
10 Andre Riddick-C	2	5	2	4	2	2	1	2	3 5	4 4	7 14 6	4 2 1	2 3 0	0 1	1 0	29 24 20
10 Andre Riddick-C 00 Tony Delk-G	7	5 21	2 0 5	0 14	2 2 0	2 4	3	2 2	0 3 5 4	4 4 4 2	7 14 6 19	4 2 1 3	2 3 0 2	0 1 1	1 0 4	29 24 20 36
10 Andre Riddick-C 00 Tony Delk-G 15 Jeff Sheppard-G	7	5 21 9	2 0 5	4 0 14 4	2 2 0	2 4 0	1 3 2 2	2 2 3	0 3 5 4 5	4 4 4 2	7 14 6 19 4	4 2 1 3 2	2 3 0 2 1	0 1 1 1	4 1 0 4	29 24 20 36 22
10 Andre Riddick-C 00 Tony Delk-G 15 Jeff Sheppard-G 3 Chris Harrison	7	5 21	2 0 5	0 14	2 2 0	2 4	3	2 2	0 3 5 4	4 4 4 2	7 14 6 19	4 2 1 3	2 3 0 2	0 1 1	1 0 4	29 24 20 36
10 Andre Riddick-C 20 Tony Delk-G 15 Jeff Sheppard-G 3 Chris Harrison 21 Cameron Mills	7	5 21 9	2 0 5	4 0 14 4	2 2 0	2 4 0	1 3 2 2	2 2 3	0 3 5 4 5	4 4 4 2	7 14 6 19 4	4 2 1 3 2	2 3 0 2 1	0 1 1 1	4 1 0 4	29 24 20 36 22
10 Andre Riddick-C 20 Tony Delk-G 15 Jeff Sheppard-G 3 Chris Harrison 21 Cameron Mills 22 Allen Edwards	7	5 21 9	2 0 5	14 4 2	2 2 0	2 4 0	1 3 2 2	2 2 3	0 3 5 4 5	4 4 4 2	7 14 6 19 4 0	4 2 1 3 2	2 3 0 2 1	0 1 1 1	4 1 0 4	29 24 20 36 22
10 Andre Riddick-C 20 Tony Delk-G 15 Jeff Sheppard-G 3 Chris Harrison 21 Cameron Mills 22 Allen Edwards 24 Antoine Walker	2 7 3 2 0	5 21 9 3	0 5 0	4 0 14 4	2 0 0 0	2 4 0 0	1 3 2 2 0	2 2 2 3 0	0 3 5 4 5 0	4 4 2 1	7 14 6 19 4	4 2 1 3 2 0	2 3 0 2 1 0	0 1 1 1 0 0	4 1 0 4 1	29 24 20 36 22 8
10 Andre Riddick-C 20 Tony Delk-G 15 Jeff Sheppard-G 3 Chris Harrison 21 Cameron Mills 22 Allen Edwards 24 Antoine Walker 25 Anthony Epps	2 2 7 6 2 0 0 1 1 0 0	5 21 9 3	2 0 5 0 0	4 0 14 4 2	2 2 0 0 0	2 4 0 0 0 0 0 0 0 0	1 3 2 2 0	2 2 2 3 0	0 3 5 4 5 0	4 4 4 2 1 1 1	7 14 6 19 4 0	4 2 1 3 2 0	2 3 0 2 1 0 0	0 1 1 1 1 0 0 0	4 1 0 4 1 0	29 24 20 36 22 8
10 Andre Riddick-C 10 Tony Delk-G 15 Jeff Sheppard-G 3 Chris Harrison 21 Cameron Mills 22 Allen Edwards 24 Antoine Walker 25 Anthony Epps 12 Jared Prickett	2 7 3 2 0	5 21 9 3	0 5 0 0	4 0 14 4 2 2	2 0 0 0 0	2 4 0 0 0 0	1 3 2 2 2 0	2 2 2 3 0	0 3 5 4 5 0	4 4 4 2 1 1 1	7 14 6 19 4 0	4 2 1 3 2 0	2 3 0 2 1 0	0 1 1 1 1 0 0 0 0 0 0 0	4 1 0 4 1 0	29 24 20 36 22 8
10 Andre Riddick-C 10 Tony Delk-G 15 Jeff Sheppard-G 3 Chris Harrison 11 Cameron Mills 22 Allen Edwards 24 Antoine Walker 25 Anthony Epps 32 Jared Prickett 34 Scott Padgett	2 2 7 6 2 0 0 1 1 0 0	5 21 9 3	0 5 0 0	4 0 14 4 2 2	2 0 0 0 0	2 4 0 0 0 0	1 3 2 2 2 0	2 2 2 3 0	0 3 5 4 5 0	4 4 4 2 1 1 1	7 14 6 19 4 0	4 2 1 3 2 0	2 3 0 2 1 0	0 1 1 1 1 0 0 0 0 0 0 0	4 1 0 4 1 0	29 24 20 36 22 8
10 Andre Riddick-C 10 Tony Delk-G 15 Jeff Sheppard-G 3 Chris Harrison 11 Cameron Mills 22 Allen Edwards 24 Antoine Walker 25 Anthony Epps 32 Jared Prickett 34 Scott Padgett	2 2 7 8 2 0 0 1 1 0 2	5 21 9 3 5 5 6	0 5 0 0 0	4 0 14 4 2 2 3	2 2 0 0 0 0	2 4 0 0 0 0 4	1 3 2 2 0 0	2 2 2 3 0	0 3 5 4 5 0	4 4 2 1 1 1 4 1 0	7 14 6 19 4 0	4 2 1 3 2 0 0	2 3 0 2 1 0	0 1 1 1 1 0 0 0 0 0 0 0 0 0 0 0	1 0 1	29 24 20 36 22 8 9 19
10 Andre Riddick-C 10 Tony Delk-G 15 Jeff Sheppard-G 3 Chris Harrison 11 Cameron Mills 22 Allen Edwards 24 Antoine Walker 25 Anthony Epps 32 Jared Prickett 34 Scott Padgett	2 2 7 7 9 2 0 0 1 1 0 0 2 0 0 0 0 0 0 0 0 0 0 0 0	5 21 9 3 3 5 5 6	2 0 5 0 0 0	4 0 14 4 2 2 3	2 2 0 0 0 0	2 4 0 0 0 0 4	1 3 2 2 0 0	2 2 2 3 0	0 3 5 4 5 0	4 4 2 1 1 1 4 1 0	7 14 6 19 4 0	4 2 1 3 2 0 0	2 3 0 2 1 0	0 1 1 1 1 0 0 0 0 0 0 0 0 0 0 0	1 0 1	29 24 20 36 22 8 9 19 20
10 Andre Riddick-C 10 Tony Delk-G 15 Jeff Sheppard-G 3 Chris Harrison 11 Cameron Mills 22 Allen Edwards 24 Antoine Walker 25 Anthony Epps 29 Jared Prickett 24 Scott Padgett 11 Mark Pope	2 2 7 7 9 2 0 0 1 1 0 0 2 0 0 0 0 0 0 0 0 0 0 0 0	5 21 9 3 5 5 6	2 0 5 0 0 0 0	4 0 14 4 2 2 3	2 2 0 0 0 0	2 4 0 0 0 0 4 0 2	1 3 2 2 0 3 1 3 1 3	2 2 3 0 3 1 2 2	0 3 5 4 5 0 6 2 5 3 3	4 4 2 1 1 1 0 2	7 14 6 19 4 0 2 4 4 1	4 2 1 3 2 0 0 4 3	2 3 0 2 1 0	0 1 1 1 1 0 0 0 0 0 0 0 0 0 0 0	1 0 1	29 24 20 36 22 8 9 19
10 Andre Riddick-C 01 Torp Delk-G 01 Torp Delk-G 03 Chris Harrison 21 Cameron Mills 22 Allen Edwards 44 Antoine Walker 25 Anthony Epps 22 Jared Pricket 14 Scott Padgett 14 Mark Pope TEAM REBOUNC	2 2 7 6 2 0 0 0 0 0 0 0 0 0 0 0 0 0 0 0 0 0 0	5 21 9 3 5 5 6 2 2 ed in 7 75 9/34 (2	2 0 0 0 0 0 0 0 0 0 0 0 0 0 0 0 0 0 0 0	4 0 14 4 2 2 3 0	2 2 2 0 0 0 0 0 0 0 0 0 0 1 1 1 1 1 2 1 2	2 4 0 0 0 0 0 4 0 2	1 3 2 2 0 3 1 3 1 3 1 9 12/41	2 2 2 3 0 3 1 2 2 2 19 (29.3)	0 3 5 4 5 0 6 2 5 3	4 4 4 2 1 1 1 0 2 2 3 Game	7 14 6 19 4 0 2 2 4 4 1 1 21/75	4 4 2 1 1 3 3 2 0 0 0 4 4 3 0 0 0 19 (28.0)	2 3 0 0 2 1 0 0 2 1 1 0 2	0 0 1 1 1 1 1 0 0 0 0 0 0 0 0 1 1 1 1 1	4 1 0 4 1 0 1 1 1 1 1 1 3	29 24 20 36 22 8 9 19 20
10 Andre Riddick-C 01 Tony Delk-G 15 Jeff Sheppart-G 15 Jeff Sheppart-G 16 Jeff Sheppart-G 16 Jeff Sheppart-G 17 Jeff Sheppart-G 18 Jeff Sheppart-G 18 Jeff Sheppart-G 18 Jeff Sheppart-G 18 Jeff Sheppart-G 18 Jeff Sheppart-G 19 Jeff Sheppart-G 19 Jeff Sheppart-G 19 Jeff Sheppart-G 19 Jeff Sheppart-G 19 Jeff Sheppart-G 19 Jeff Sheppart-G 19 Jeff Sheppart-G 10 Jeff Sheppart-	2 2 7 6 2 0 0 0 0 0 0 0 0 0 0 0 0 0 0 0 0 0 0	5 21 9 3 5 5 6 2	2 0 0 0 0 0 0 0 0 0 0 0 0 0 0 0 0 0 0 0	4 0 0 14 4 2 2 3 3 0 0 11 1 1 1 1 1 1 1 1 1 1 1 1 1 1	2 2 2 0 0 0 0 0 0 0 0 0 0 0 0 0 0 0 0 0	2 4 4 0 0 0 0 0 0 0 0 0 0 0 0 0 0 0 0 0	1 3 2 2 0 3 1 3 1 3	2 2 2 3 0 3 1 2 2 2 19 (29.3)	0 3 5 4 5 0 6 2 5 3	4 4 4 4 4 2 1 1 1 1 0 0 2 2 Game	7 14 6 19 4 0 2 2 4 4 1 1 21/75 7/36 (**	4 2 1 3 3 2 0 0 0 4 3 3 0 0 0 1 1 1 1 0 0 0 0 0 0 0 0 0 0 0	2 3 0 0 2 1 0 0 2 1 1 0 2	0 1 1 1 0 0 0 0	4 1 0 4 1 0 1 1 1 1 1 1 3	29 24 20 36 22 8 9 19 20
10 Andre Riddick-C 10 Tony Delk-G 5 Jeff Sheppard-G 3 Chris Harrison 11 Cameron Mills 12 Alien Edwards 14 Antoine Walker 15 Anthony Elpos 12 Jared Prickett 14 Scott Padgett 14 Mark Pope 1 TEAM REBOUND TOTALS TOTAL FG%: 1st	2 2 7 7 7 7 9 2 9 9 9 9 9 9 9 9 9 9 9 9	5 21 9 3 5 5 6 2 2 ed in 7 75 9/34 (2	2 0 0 5 0 0 0 0 0 0 0 0 0 7 (56.5) 10.00	4 0 0 14 4 2 2 3 3 0 0 11 1 1 1 1 1 1 1 1 1 1 1 1 1 1	2 2 2 0 0 0 0 0 0 0 0 0 0 1 1 1 1 1 2 1 2	2 4 4 0 0 0 0 0 0 0 0 0 0 0 0 0 0 0 0 0	1 3 2 2 0 3 1 3 1 3 1 9 12/41	2 2 2 3 0 0 3 1 1 2 2 2 1 9 1 (29.3) 8.8)	0 3 5 4 5 0 6 2 5 3	4 4 4 2 1 1 1 0 2 2 3 Game	7 14 6 19 4 0 2 2 4 4 1 1 21/75 7/36 (**	4 2 1 3 3 2 0 0 0 4 3 3 0 0 0 1 1 1 1 0 0 0 0 0 0 0 0 0 0 0	2 3 0 0 2 1 0 0 2 1 1 0 2	0 0 1 1 1 1 1 0 0 0 0 0 0 0 0 1 1 1 1 1	4 1 0 4 1 0 1 1 1 1 1 1 3	29 24 20 36 22 8 9 19 20
10 Andre Riddick-C 10 Tony Delk-G 15 Jeff Sheppart-G 15 Jeff Sheppart-G 16 Jeff Sheppart-G 16 Jeff Sheppart-G 17 Cameron Mills 12 Alien Edwards 14 Antoine Walker 15 Anthony Eps 12 Jared Prickett 14 Scott Padgett 11 Mark Pope TEAM REBOUND TOTALS TOTAL F 5%: 1st H 3-PT F 6%: 1st	2 2 7 7 7 7 9 2 9 9 9 9 9 9 9 9 9 9 9 9	5 21 9 3 5 5 6 2 ed in T 75 9/34 (2 4/20 (2	2 0 0 5 0 0 0 0 0 0 0 0 0 7 (56.5) 10.00	4 0 0 14 4 2 2 3 3 0 0 11 1 1 1 1 1 1 1 1 1 1 1 1 1 1	2 2 2 0 0 0 0 0 0 0 0 0 0 0 0 0 0 0 0 0	2 4 4 0 0 0 0 0 0 0 0 0 0 0 0 0 0 0 0 0	3 2 2 0 3 1 3 1 3 1 1 2 2 0 0	2 2 2 3 0 0 3 1 1 2 2 2 1 9 1 (29.3) 8.8)	0 3 5 4 5 0 6 2 5 3	4 4 4 4 4 2 1 1 1 1 0 0 2 2 Game	7 14 6 19 4 0 2 2 4 4 1 1 21/75 7/36 (**	4 2 1 3 3 2 0 0 0 4 3 3 0 0 0 1 1 1 1 0 0 0 0 0 0 0 0 0 0 0	2 3 0 0 2 1 0 0 2 1 1 0 2	0 0 1 1 1 1 1 0 0 0 0 0 0 0 0 1 1 1 1 1	4 1 0 4 1 0 1 1 1 1 1 1 3	29 24 20 36 22 8 9 19 20
10 Andre Riddick-C 01 Tony Delk-G 15 Jeff Sheppart-G 16 Jeff Sheppart-G 16 Jeff Sheppart-G 16 Jeff Sheppart-G 17 Cameron Mills 12 Alien Edwards 12 Alien Edwards 12 Alien Edwards 12 Alien Edwards 12 Jared Prickett 14 Scott Padgett 14 Mark Pope TEAM REBOUNT TOTALS TOTAL FG%: 1st Ha	2 2 7 7 7 7 9 2 9 9 9 9 9 9 9 9 9 9 9 9	5 21 9 3 5 5 6 2 2 ed in T 75 9/34 (2 4/20 (2 9/12 (7	2 0 0 0 0 0 0 0 0 0 0 0 0 0 0 0 0 0 0 0	4 0 14 4 2 2 3 3 3 0 0 1 1 1 3 3 6	2 2 2 0 0 0 0 0 0 0 0 0 0 0 0 0 0 0 0 0	2 4 4 0 0 0 0 0 0 0 0 0 0 0 0 0 0 0 0 0	1 1 3 3 2 2 2 0 0 3 3 1 1 3 3 1 1 1 1 1 1 1 1 1 1 1 1	2 2 3 0 3 1 1 2 2 2 19 (29.3) (8.8) 6.0)	0 3 5 4 5 0 6 2 5 3 3 5 3 8 8 8 8 8 8 8 8 8 8 8 8 8 8 8	4 4 4 4 2 1 1 1 1 1 1 1 1 1 1 1 1 1 1 1	7 14 6 19 4 0 2 4 4 1 1 21/75 7/36 ('	4 2 1 1 3 2 2 0 0 4 4 3 1 0 0 1 9 (28.0) 19.4) (75.0)	2 3 0 2 1 0 0 2 1 0 2 1 1 0 1 1 1 1 1 1 1 1	0 1 1 1 1 0 0 0 0 0 0 0 1 1 4 Deadb	4 1 0 4 1 0 1 1 1 1 1 1 3	29 24 20 36 22 8 9 19 20
10 Andre Riddick-C 10 Torty Delk-C 15 Jeff Sheppard-C 3 Chris Harrison 10 Chris Harrison 11 Cameron Mills 12 Allen Edwards 12 Allen Edwards 12 Jared Protes 13 Jared Protes 14 Scott Padgett 14 Scott Padgett 15 Mark Pope 16 TEAM REBOUND 17 TOTAL F3%: 1st 18 - TY:: 1st Half	2 2 7 7 9 2 0 0 0 0 0 0 0 0 0 0 0 0 0 0 0 0 0 0	5 21 9 3 3 5 5 6 2 2 ed in T 75 9/34 (2 4/20 (2 7) 9/12 (7	2 0 0 0 0 0 0 0 0 0 0 0 0 0 0 0 0 0 0 0	4 0 14 4 2 2 3 3 3 0 0 1 1 1 1 3 3 6	2 2 2 0 0 0 0 0 0 0 0 0 0 0 0 0 0 0 0 0	2 4 4 0 0 0 0 0 0 0 0 0 0 0 0 0 0 0 0 0	1 1 3 3 2 2 2 0 0 3 3 1 1 3 3 1 1 1 1 1 1 1 1 1 1 1 1	2 2 2 3 0 3 11 2 2 2 19 (29.3) 8.8)	0 3 5 4 5 0 6 2 5 3 3 5 3 8 8 8 8 8 8 8 8 8 8 8 8 8 8 8	4 4 4 4 2 1 1 1 1 1 1 1 1 1 1 1 1 1 1 1	7 14 6 19 4 0 2 4 4 1 1 21/75 7/36 ('	4 2 1 3 3 2 0 0 4 4 3 3 0 0 19.4 (28.0) 19.4 (75.0)	2 3 0 2 1 0 0 2 1 0 2 1 1 0 1 1 1 1 1 1 1 1	0 1 1 1 0 0 0 0 0 0 1	4 1 0 4 1 0 1 1 1 1 1 1 3	29 24 20 36 22 8 9 19 20



1995 Sweet 16 vs. Georgetown 1995 2nd Round vs. Iowa State 1995 1st Round vs. Murray State 1994 2nd Round vs. Boston College



VISITORS: Iowa State 2 NO PLAYER		G FGA	3P	3PA	FT I	FTA	OR	DR	тот	PF	PTS	A	TO	BLK	S	MIN	
James Hamilton 53 Hurl Beechum 40 Loren Meyer 10 Jacy Holloway 32 Fred Hoiberg	F	4 12	3	10	ő	ŏ	ő	1	1	ő	11	3	Ô	Ö	Ō	32	
40 Loren Meyer 10 Jacy Holloway	G	b 12 1 1	0	0	0	0	0	2	2	1	15	5	1	0	1	33	
32 Fred Hoiberg	G	5 15	2	10	0	0	0	4	4	1	12	0	3	0	2	39	
03 Joe Modderman	DN	0 0	0	0	0	0	0	0	0	0	0	0	0	0			
04 Derrick Hayes 05 Jason Kimbrough		0 3	0	0	0	0	0	0	0	1	0	1	3	0	0		
13 Joe Hebert 22 Suan Jackson	DN	P- 0 0			•				0	_	0			•			
30 David Hickman	DN	о о Р-	U	U	U	U					U				0	2	
42 Julius Michalik TEAM	DN	4 9	0	2	1	2		1	1 4		9		1		2	25	
TOTALS		1 54					9	16	25	13	51	12	15	0	8	200	
FG 1st (11/26) 42.3	3 2nd	(10/	28)	35.	7 0	Т			Game	(21)	/ 54)	38	3.9	DEAD	BAL	L	
FG lst (11/26) 42.3 3PT lst (3/11) 27.3 FT lst (0/0) 0.0	2nd 2nd	(2/	12)	16. 66.	7 0	T T			Game Game	(5)	/ 23) / 6)	21 66	.7	REBO	OUND	IS 4	
HOME: North Caroli	ina 26	-5															
NO PLAYER																	
Jerry Stackhouse Dante Calabria 30 Rasheed Wallace 21 Donald Williams 05 Jeff McInnis	F	4 8	3	5	4	4	0	4	4	4	15	2	7	1	1	32	
. Dante Calabria 30 Rasheed Wallace	F	59 37	3	5 n	0	0	0	2	7	1	13	2	0	0	1	35	
21 Donald Williams	G	6 12	2	3	î	2	1	i	2	Ö	15	2	Ô	Ô	î	36	
							1	7	8	2	8	1	2	0	0	33	
03 Pat Sullivan 04 David Neal 15 Shammond Williams		4 4	0	0	0	0			4			1	1		1	15 0	
15 Shammond Williams	DN	P- 1	U	U	U	0							-	-	-	U	
22 Pearce Landry 34 Charlie McNairy		2 3	1	1	0	0	0	1	1	0	5	0	4	0	1	16 0	
22 Pearce Landry 34 Charlie McNairy 40 Ed Geth	DN	P-	٠	٠	٠						•	·	۰	۰		-	
44 Clyde Lynn 45 Serge Zwikker 50 Octavus Barnes TEAM		0 0	0	0	0	0	0	0	0	0	0	0	0	0	0	0	
50 Octavus Barnes		0 1	Ö	1	ő	Ö	ŏ	0	ő	ô	Ö	ő	0	Ö	ő	ő	
TOTALS																200	
FG 1st (11/22) 50.0 3PT 1st (3/7) 42.9 FT 1st (2/2) 100.0	2nd 2nd 2nd	(18/ (6/ (4/	34) 12) 7)	52. 50. 57.	9 01 0 01 1 01	Γ Γ Γ			Game Game Game	(29/ (9/ (6/	7 56) 7 19) 7 9)	51 47 66	.8 .4 .7	REBO	BAL UND	L S 1	
Technical Fouls: 0 Attendance: 8,740																	
											OT I						

Licensed lo: Florida St	ate													F	NAL	вох	100
VISITORS: Murray State NO PLAYER	21-9 FG	FGA	ЗР	ЗРА	FT	FTA	0R	DR	тот	PF	PTS	Α	то	BLK	s	HIN	1st
22 Vincent Rainey	F 0 F 0 G 9 G 9	21			0 0 6 2	1 0 6 2 0	4	2 1 5 4 2	5 1 6 8 4	4 1 3 5 4	0 0 26 21 14	0 2 1	1 0 2 2 1	0	6	29 17 39 35 32	~
03 Nathan Howard 04 Stacey Barry 10 Kenneth Taylor 11 Jarrod Martin 12 Greg Anderson 33 Matt Harris 41 Renardo Levine 53 Quennon Echols TEAM	0 2 0 0 1	1 0 4 0 0	0	1 0 1 0 0 0	0000000	Ò	0001002	0 0 1 0 0 1 0	0 0 0 1 2 0 0 3 5	2 0 0 0	0 0 0 4 0 0 5	0000	0 0 0	0000	0 0 0 0 0 0	0 5 14 0 7 0 0 22	
101ALS			7	24	11	13	18	17	35	22	70	6	9	0	11	200	
FG 1st (16/35) 45.7 3PT 1st (4/10) 40.0 FT 1st (6/6) 100.0	2nd (2nd (2nd (10/ 3 3/ 1 5/	38) 14) 7)	26.3 21.4 71.4	0	T T T		0	Game Game Game	(26/ (7/ (11/	73) 24) 13)	35 29 84	. 2	DEAC Rebo			
HOME: North Carolin NO PLAYER	FG	FGA														MIN	
42 Jerry Stackhouse 30 Rasheed Wallace 05 Jeff McInnis 21 Donald Williams	г о	12 5 8 10	0 0 3 2	1 0 4 6	7	9 3 0	3 2 0	8 3 2 3	11 5 2 3	0 1 3 1 3	25 6 13 10	5 1 2 1	5 1 1 0	2 1 0 0	2	38 16 36 38 39	
03 Pat Sullivan 04 David Neal 15 Shammond Williams 22 Pearce Landry 34 Charlie McNairy 40 Ed Geth	0 0 0 0 0 DNP-	0 1 1 0	0000	0 0 1 1	0 0 0 0	0 0 0 2	0	0 0 1 2 0	0 0 1 2 0	1 0 0 0 0	0 0 2 0		0 3 2	0	Ö	5 0 4 13 0	
44 Clyde Lynn 45 Serge Zwikker	0 6	8	0	ō	0 7			0 4	0 6		0 19	0			0 1	0 20	
IEAM	DNP -						1	2	3				0				
TOTALS	27	51	6	18	20	24	10	28	38	11	80	12	18	4	5	200	
FG 1st (16/31) 51.6 3PT 1st (4/13) 30.8 FT 1st (5/7) 71.4	2nd (2nd (2nd (11/ 2 2/ 15/ 1	(0) (5) (7)	55.0 40.0 88.2	0.	Ţ		G	ame ame	(27/ (6/ (20/	51) 18) 24)	52 33 83	.9 .3	DE AD REBO	BALL	2	
Technical Fouls: 0 Attendance:																	
OFFICIALS Jim Stupin Bob Barnett		Murr	ay.	y PER State aroli		42	? 2	8	OT	10	то	ΓΙΝΛ 7 8	0				
Edward Schumer																	
TECHNICAL FOULS: NONE																	
TEGINIZONE 100EGT NAME																	

ISI	TORS (Last name, first) (Indica						1	111 030			200	_	_			-		
No.	Boston College (22-1		G	FGA	FG.	FGA	FT	FTA		Def.	Tot.	PF	TP	Α	то	BLK		2n
10	EISLEY, Howard	f	4	11	3	8	0	0	3	3	6	4	11	4	6	0	2	37
24	ABRAMS, Danya	f	5	14	0	0	4	6	7	3	10	4	14	0	1	0	1	29
15	CURLEY, Bill	С	7	13	0	0	4	5	3	6	9	3	18	2	0	0	0	37
12	HUCKABY, Malcolm	g	4	17	3	11	0	0	1	2	3	1	11	4	1	0	1	40
23	ABRAM, Gerrod	g	7	14	6	11	1	2	1	3	4	1	21	6	1	0	3	38
32	MOLINSKY, Marc		0	1	0	1	0	0	0	1	1	1	0	0	0	0	0	4
40	GRANT, Paul		0	0	0	0	0	0	0	0	0	4	0	0	0	0	0	14
41	HROBOWSKI, Kevin		0	0	0	0	0	0	0	1	1	1	0	0	0	0	0	1
									١.		-		Ш		10000			Ш
	TEAM REBOUNDS (included in			170	1.0	1		1	4	1	5	-					-	haa 1
	TOTALS 16-39 .410	2	1	70	12	31	9	13	119	20	39	386	75	16	9	0	7	200
T%	FG%: 1st half 7-17 .41: :1st half 3- 4 .750 ME (Last name, first) (Indicate		s b	y posi	alf _		.6			10 _		387 692	_		ound		1	
HON No.	:1st half 3-4.750 ME (Last name, first) (Indicate North Carolina (28-7)	starter	s by	2nd h y posi FGA	tion o	6- 9 or with	an a	67 steris	Gan k)	ebour	ds Tot.	692 PF	TP	A	то	BLK	S	MIN
HON No.	:1st haif 3-4 .750 ME (Last name, first) (Indicate: North Carolina (28-7) WALLACE, Rasheed	starter	Total	2nd h y posi FGA 10	tion o	6- 9 or with	en an a	67 steris	Gan k) Off.	ne _ Def.	Tot.	PF 4	10	A 0	TO 3	BLK 2	0	29
HOM No. 30	1st half 3- 4 .750 ME (Last name, first) (Indicate North Carolina (28-7) WALLACE, Rasheed REESE, Brian	starter f	Total	2nd h y posi FGA 10	tion o	6- 9 or with	FT 4	67 steris FTA 4	Gan k) Off. 8	Def.	Tot.	PF 4 2	10	A 0 1	TO 3	BLK 2 0	0	29 17
HON No. 30 31	As thaif 3-4 .750 ME (Last name, first) (Indicate North Carolina (28-7) WALLACE, Rasheed REESE, Brian MONTROSS, Eric	starter f f	fota G 3 2	2nd h y posi FGA 10 2	alf tion (or with	FT 4 0	FTA 4 0 4	Gan k) Off. 8 0	Def 5 2 4	Tot. 13 2 7	PF 4 2 4	10 4 16	A 0 1 1	TO 3 1 4	BLK 2 0 2	0 0	29 17 27
HON No. 30 31 00	1st half 3-4.75(ME (Last name, first) (Indicate North Carolina (28-7) MALLACE, Rasheed RESSE, Brian MONTROSS, Eric PHELPS, Derrick	f f c g	Total G 3 2 6	2nd h y posi FGA 10 2 9	alf	6- 9 or with	6 an an a FT 4 0 4 0	FTA 4 0 4 0	Garrek) ROM. 8 0 3	Def. 5 2 4 2	7 2	PF 4 2 4 0	10 4 16 3	A 0 1 1 2	TO 3 1 4 2	BLK 2 0 2 0	0 0 0 3	29 17 27 14
HOM No. 30 31 00 14	1st haif 3-4.75! AE (Last name, first) (Indicate North Carolina (28-7) WALLACE, Rasheed REESE, Brian MONTROSS, Eric PHELPS, Derrick WILLIAMS, Donald	f f c g g	5 by fore G 3 2 6 1 1	2nd h y posi FGA 10 2 9 2	alf	6- 9 or with point FGA 1 0 0 2 6	.6 n an a FT 4 0 4 0 3	FTA 4 0 4 0 4	Gan k) Off. 8 0 3 0	Def. 5 2 4 2 3	7 2 4	PF 4 2 4 0 1	10 4 16 3 5	A 0 1 1 2 2 2	TO 3 1 4 2 2 2	BLK 2 0 2 0	0 0 0 3 0	29 17 27 14 30
HOM No. 30 31 00 14 21	tethalf 3-4.75t E(Last name, irrst) (Indicate North Carolina (28-7) WALLACE, Rasheed REESE, Brian MONTROSS, Eric PHELPS, Derrick WILLIAMS, Donald McINNIS, Jeff	f f c g g	Total G 3 2 6 1 1	2nd h y posi FGA 10 2 9 2 12 5	alf	6- 9 or with point FGA 1 0 2 6 4	.6 n an a FT 4 0 4 0 3 2	67 ssteris FTA 4 0 4 0 4 2	Gan k) 8 0 3 0	Def 5 2 4 2 3 1	7 2 4 1	PF 4 2 4 0 1 1	10 4 16 3 5	A 0 1 1 2 2 2 1	TO 3 1 4 2 2 0	BLK 2 0 2 0 0	0 0 0 3 0	29 17 27 14 30 24
HON No. 30 31 00 14 21	ishaif 3-4.75(AE (Last name. first) (Indicate North Carolina (28-7) WALLACE, Rasheed RESSE, Brian MONTROSS, Eric PHELPS, Derrick WILLIAMS, Donald MCINNIS, Jeff CALABRIA, Dante	f f c g g	For Total To	2nd h y posi FGA 10 2 9 2 12 5	alf	6- 9 or with point FGA 1 0 2 6 4 3	6 an a FT 4 0 4 0 3 2 1	67 ssteris FTA 4 0 4 0 4 2 2	Gan k) 8 0 3 0 1 0	Def. 5 2 4 2 3 1 4	7 2 4 1 4	PF 4 2 4 0 1 1 0	10 4 16 3 5 11	A 0 1 1 2 2 1 1 1	TO 3 1 4 2 2 0 1	BLK 2 0 2 0 0 0	0 0 0 3 0 1	29 17 27 14 30 24 18
HON No. 30 31 00 14 21 05 24 33	tathai 3-4.75 ME (Last name, first) (Indicate Morth Carolina (28-7) WALLACE, Rasheed REESE, Brian MONTROSS, Eric PHELPS, Derrick WILLIAMS, Donald McINNIS, Jeff CALABRIA, Dante SALVADORI, Kevin	f f c g g	Total G 3 2 6 1 1 3 1	2nd h y posi FGA 10 2 9 2 12 5 6	alf	6- 9 or with point FGA 1 0 0 2 6 4 3 0 0	6 an a FT 4 0 4 0 3 2 1 1 1	67_asteris FTA 4 0 4 2 2 2	Gan (k) (P) (N) (N) (N) (N) (N) (N) (N) (N) (N) (N	10 _ ecour Def. 5 2 4 2 3 1 4 2	7 2 4 1 4 5	PF 4 2 4 0 1 1 0 0	10 4 16 3 5 11 3	A 0 1 1 2 2 1 1 0	TO 3 1 4 2 2 0 1 1 1	BLK 2 0 2 0 0 0	0 0 0 3 0 1 0	29 17 27 14 30 24 18
FT%:	ishaif 3-4.75(AE (Last name. first) (Indicate North Carolina (28-7) WALLACE, Rasheed RESSE, Brian MONTROSS, Eric PHELPS, Derrick WILLIAMS, Donald MCINNIS, Jeff CALABRIA, Dante	f f c g g	For Total To	2nd h y posi FGA 10 2 9 2 12 5	alf	6- 9 or with point FGA 1 0 2 6 4 3	6 an a FT 4 0 4 0 3 2 1	67 ssteris FTA 4 0 4 0 4 2 2	Gan k) 8 0 3 0 1 0	Def. 5 2 4 2 3 1 4	7 2 4 1 4	PF 4 2 4 0 1 1 0	10 4 16 3 5 11	A 0 1 1 2 2 1 1 1	TO 3 1 4 2 2 0 1	BLK 2 0 2 0 0 0	0 0 0 3 0 1	29 17 27 14 30 24 18
HON No. 30 31 00 14 21 05 24 33	tathai 3-4.75 ME (Last name, first) (Indicate Morth Carolina (28-7) WALLACE, Rasheed REESE, Brian MONTROSS, Eric PHELPS, Derrick WILLIAMS, Donald McINNIS, Jeff CALABRIA, Dante SALVADORI, Kevin	f f c g g g	5 by Fore G 3 2 6 1 1 1 2 6 6	2nd h y posis FGA 10 2 9 2 12 5 6 12	alf	6- 9 or with 1 o o o o o o o o o o o o o o o o o o	6 PT 4 0 0 3 2 1 1 3	67 asteris FTA 4 0 4 0 4 2 2 2 5 5	Gan (k) (P) (N) (N) (N) (N) (N) (N) (N) (N) (N) (N	10 _ ecour Def. 5 2 4 2 3 1 4 2	7 2 4 1 4 5	PF 4 2 4 0 1 1 0 0	10 4 16 3 5 11 3 5 15	A 0 1 1 2 2 1 1 0	TO 3 1 4 2 2 0 0 1 1 0 0	BLK 2 0 0 0 0 0 1 0 0 0 0 0 0 0 0 0 0 0 0 0	0 0 0 0 0 0 0	29 17 27 14 30 24 18 16 25
HON No. 30 31 00 14 21 05 24 33	Tethaif 3-4.751 AGE (Last name, first) (Indicate North Carolina (28-7) WALLACE, Rasheed RESSE, Brian MONTROSS, Eric PHELPS, Derrick WILLIAMS, Donald MCINNIS, Jeff CALABRIA, Dante SALVADORI, Kevin STACKHOUSE, Jerry TEAM REBOUNDS (Included in TOTALS)	f f c c g g g	5 by Fore G 3 2 6 1 1 1 2 6 6	2nd h y posi FGA 10 2 9 2 12 5 6	alf 3-, FG 0 0 0 1 1 0 0 0 0 0 0 0 0 0 0 0 0 0 0	6- 9 or with FGA 1 0 0 0 2 6 4 3 0 1 1	.6 n an a a FT 4 0 4 0 3 2 1 1 3 3	67 ssteris FTA 4 0 4 0 4 2 2 2 5 5	Gan (k) (R) (R) (R) (R) (R) (R) (R) (R) (R) (R	Def 5 2 4 2 3 1 4 2 2 2	7 2 4 1 4 5 6 4 48	PF 4 2 4 0 1 1 1 0 0 1 1 1 1 1 1 1 1 1 1 1 1 1	10 4 16 3 5 11 3	A 0 1 1 2 2 1 1 0	TO 3 1 4 2 2 0 1 1 1	BLK 2 0 2 0 0 0	0 0 0 0 0 0 0	29 17 27 14 30 24 18
HOM No. 30 31 00 14 21 05 24 33 42	"Isthaif 3-4.75(AE (Last name, first) (Indicate North Carolina (28-7) WALLACE, Rasheed REESE, Brian WONTROSS, Eric PHELPS, Derrick WILLIAMS, Donald MCINNIS, Jeff CALABRIA, Dante SALVADORI, Kevin STACKHOUSE, Jerry TEAM REBOUNDS (Included in TOTALS) TOTALS	g g g l	5 by Fore G 3 2 6 1 1 1 2 6 6	2nd h y posis FGA 10 2 2 12 5 6 6 12 63 2nd h	alf	6- 9 or with FGA 1 0 0 2 6 4 3 0 1 1 1 1 7 2 - 3 3	.6 n an a a FT 4 0 4 0 3 2 1 1 3 3	67 ssteris FTA 4 0 4 0 4 2 2 2 5	Gam k) 8 0 3 0 1 0 0 3 4	ecouring Page	7 2 4 1 4 5 6 6 4 48	PF 4 2 4 0 1 1 1 0 0 1 1 1 3 3 9 7	10 4 16 3 5 11 3 5 15	A 0 1 1 2 2 1 1 0 0 0 8 Dec	TO 3 1 1 4 2 2 0 0 1 1 1 0 0 1 1 4 adball	BLK 2 0 0 2 0 0 0 0 0 1 1 0 0 5 5	0 0 0 3 0 0 0 0 0 0	29 17 27 14 30 24 18 16 25
FT%. HOM. No. 30 31 00 14 21 05 24 33 42 TOTA 3-Pt.	TEAM REBOUNDS (included in ToTAL A F5% is the hill 13-10 . 433 . 4 F6%: is the hill 13-10 . 4 F6%: is the hill 13-10 . 4	g g g a Totalal Total 2:	Total G 3 2 6 6 1 1 1 2 2 6 6 6 5 5 5 5 5 5 5 5 5 5 5 5 5 5 5	2nd h y position of position o	alf 3- FG 0 0 0 1 1 0 0 0 0 0 0 0 0 0 0 0 0 0 0	6- 9 with point FGA 1	.6 n an a FT 4 0 4 0 3 2 1 1 1 3 3 1 1 8 .3 .1	67 ssteris FTA 4 0 4 0 4 2 2 2 5	Gam k) 8 0 3 0 1 0 0 3 4 2 21 Gam Gam	ecouring	13 2 7 2 4 1 4 5 6	PF 4 2 4 0 0 1 1 1 0 0 1 1 1 3 3 9 7 2 3 5 5	10 4 16 3 5 11 3 5 15	A 0 1 1 2 2 1 1 0 0 0 8 Dec	TO 3 1 1 4 2 2 0 0 1 1 1 0 0	BLK 2 0 0 2 0 0 0 0 0 1 1 0 0 5 5	0 0 0 3 0 0 0 0 0 0	29 17 27 14 30 24 18 16 25
FT%. HON. No. 30 31 00 14 21 05 24 33 42 TOT/ 3-Pt. T%	TEAM REBOUNDS (included in TOTALS TEAM REBOUNDS (included in TOTALS TOTALS	g g g a Totalal Total 2:	Total G 3 2 6 6 1 1 1 2 2 6 6 6 5 5 5 5 5 5 5 5 5 5 5 5 5 5 5	2nd h y posis FGA 10 2 2 12 5 6 6 12 63 2nd h	alf 3- FG 0 0 0 1 1 0 0 0 0 0 0 0 0 0 0 0 0 0 0	6- 9 with point FGA 1	.6 n an a FT 4 0 4 0 3 2 1 1 3 3 .11 .8	67 steris FTA 4 0 0 4 4 2 2 2 5 5 5 5 5 5 5 6 6 4 6 5 5 1 3 5 6 6 4 6 5 5 1 3 5 6 6 6 7 5 6 7 5 6 7 5 6 7 5 6 7 5 6 7 5 6 7 5 7 5	Gam k) 8 0 3 0 1 0 0 3 4 2 21 Gam Gam Gam	Def. 5 2 4 2 3 1 4 2 2 2 7 1 1 1 1 1 1 1 1 1 1 1 1 1 1 1 1	13 2 7 2 4 1 4 5 6	PF 4 2 4 0 1 1 1 0 0 1 1 1 3 3 9 7	10 4 16 3 5 11 3 5 15	A 0 1 1 2 2 1 1 0 0 0 0 0 0 0 0 0 0 0 0 0	TO 3 1 1 4 2 2 0 0 1 1 1 0 0 1 1 4 adball	BLK 2 0 0 2 0 0 0 0 0 1 1 0 0 5 5	0 0 0 3 0 0 0 0 0 0	29 17 27 14 30 24 18 16 25
TOT/ 33-Pt.	TEAM REBOUNDS (included in ToTAL A F5% is the hill 13-10 . 433 . 4 F6%: is the hill 13-10 . 4 F6%: is the hill 13-10 . 4	starters of f f f c g g g g l l l l l l l l l l l l l l l	Fors by Fors 3 2 2 6 6 1 1 2 2 6 6 5 5 5 5 5 5 5 5 5 5 5 5 5 5 5 5	2nd h y position of the positi	alf	6- 9 or with the property of t	.66 n an a a FT 4 0 0 4 0 0 3 2 1 1 1 3 3 1 1 3 3 1 1 8 8 8 8 8 8 8 8 8	67 ssteris FTA 4 0 4 0 4 2 2 2 5	Gamkk) ROM. 8 0 1 0 3 0 1 Company PERMITTERS (Company PER	Def. 5 2 4 2 3 1 4 2 2 2 7 1 1 1 1 1 1 1 1 1 1 1 1 1 1 1 1	1 Tot. 13 2 7 2 4 1 1 4 5 6 6 4 4 4 8 3 3 2 7 7 7 7 7 7 7 7 7 7 7 7 7 7 7 7 7	PF 4 2 4 0 1 1 0 0 1 1 1 3 197 235 88 3	10 4 16 3 5 11 3 5 15	A 0 1 1 2 2 1 1 0 0 0 0 0 0 0 0 0 0 0 0 0	14 2 2 0 1 1 0 0 14 adball sounds	BLK 2 0 0 0 0 0 0 0 1 0 0 0 0 0 0 0 0 0 0 0	0 0 0 3 0 0 0 0 0 0	29 17 27 14 30 24 18 16 25



1994 1st Round vs. Liberty 1993 National Championship vs. Michigan 1993 National Semifinal vs. Kansas 1993 Elite 8 vs. Cincinati

ICI:	ICIAL NCAA, BASKETBA	L BO	ox s	COR	E	Dat	e _3	/18	/94	_ s	ite 上	ando	ver,	MD			Š
101	TORS (Last name, first) (Indicate					with a	an ast										
٧o.	Liberty University (18	- 176	FGA	FG FG	FGA	FT	FTA		Def.		PF	TP	Α	то	BLK	3	winx
05	WILLIAMS, Darryl f	3	11	1	5	0	0	2	4	6	2	7	5	2	0	1	37
45	CHAPMAN, Jody f	4	7	3	5	0	0	1	4	5	2	11	1	2	0	0	30
42	DIXON, Jason c	1	4	0	0	2	2	1	5	6	2	4	0	2	2	3	25
10	TOOMER, Chris g	2	10	1	6	0	0	3	0	3	3	5	3	0	0	1	30
20	HILDEBRAND, Matt q	6	16	5	13	3	4	1	0	1	2	20	5	5	0	2	36
00	ALUMNA, Peter	2	7	0	0	0	0	0	6	6	4	4	0	1	3	2	24
03	TAYLOR, Barry	0	4	0	4	0	0	0	0	0	-	0	0	0	0	0	3
04	POTHOVEN, Eric	0	2	0	0	0	0	1	0	1	3	0	0	1	0	0	8
21	ANTHONY, Brett	0	0	0	0	0	0	0	0	0	0	0	0	2	0	0	5
32	BENTON, Kevin	0	0	0	0	-	0	0	0	0	-	0	0	0	0	0	1
33	HUNTER, Darrius	0	1	-	1	0	0	0	0	0	0	0	0	0	0	0	1
	MONIEM, BULLIUS	Ť	-	۱ů	-	Ľ	-	۳	-		-	Ľ	-	-	-		1
		+-	1	├-	-	<u> </u>	-	-	-	-	-	\vdash	—	-	-	-	_
		+-	-		-	-	-	-	-		_	\vdash	-	-	-	-	\vdash
		1	1	<u> </u>				Ŀ	<u> </u>	_	_	L_					
	TEAM REBOUNDS (included in T		Т		T	_		2	1	3			_		_	_	_
	TOTALS	18	62	10	34	5	6	11	20	$\overline{}$		51	14	15	5	9	200
TOTA	AL FG%: 1st half 9-28 .321		2nd h	an	9-34	. 2		Gan	ne		290		De	adball			
	FG%: 1st half 4-17 .235	_	2nd h		6-17		53	Gan			94		rei	oound:	s	0	
176	1st half44 1.000	_	2nd h	alt	1- 2	5	00_	Gam	ne _	8	33		-				
							امتحمهم	Α									
	ME (Last name, first) (Indicate sta					_			eboun	ds		_	_	_	1	_	_
No.	North Carolina (28-6)	FG FG	FGA	3-p FG	FGA	FT	FTA	Off.	eboun Def.	Tot.	PF	TP	А	то	BLK	S	MIN
No. 30	North Carolina (28-6) WALLACE, Rasheed f	FG 7	FGA 13	FG O	FGA 0	FT 4	FTA 4	Off.	Def.	Tot.	3	18	A 0	TO 0	BLK 1	S 2	MIN 28
No. 30 31	North Carolina (28-6) WALLACE, Rasheed f REESE, Brian f	FG 7	FGA	3-; FG 0	FGA 0	FT	FTA	Off.	Det. 8 : 2	Tot.	3	-	_	-	+	-	-
No. 30 31	North Carolina (28-6) WALLACE, Rasheed f	FG 7	FGA 13	FG O	FGA 0	FT 4	FTA 4	Off.	Def.	Tot.	3	18	0	0	1	2	28
No.	North Carolina (28-6) WALLACE, Rasheed f REESE, Brian f	FG 7	FGA 13 5	3-; FG 0	FGA 0	FT 4	FTA 4 0	Off. 2	Det. 8 : 2	Tot. 0 2	3	18 2	0	0	1	2	28 14
No. 30 31	North Carolina (28-6) WALLACE, Rasheed f REESE, Brian f MONTROSS, Eric c	701 FG 7 1	FGA 13 5	3-; FG 0 0	FGA 0 1	FT 4 0 1	FTA 4 0 3	0 R	Def. 8 : 2 7 :	Tot. 0 2	3 0 2	18 2 17	0	0 0 1	1 0 3	1	28 14 31
No. 30 31 00	North Carolina (28-6) WALLACE, Rasheed f REESE, Brian f MONTROSS, Eric c PHELPS, Derrick g	7 1 8 2	FGA 13 5 12 4	3-; FG 0 0 0	FGA 0 1 0	4 0 1 4	FTA 4 0 3 5	0 R 0 OH. 2 0 3	Det. 8 2 7 2	Tot. 0 2 10 3	3 0 2 0	18 2 17 9	0 0 0	0 0 1 6	1 0 3 0	1 1 0	28 14 31 33
No. 30 31 00 14 21	North Carolina (28-6) WALLACE, Rasheed f REESE, Brian f MONTROSS, Eric c PHELPS, Derrick g WILLIAMS, Donald g	701 FG 7 1 8 2	FGA 13 5 12 4 11	5-FG 0 0 0 1 0 0	FGA 0 1 0 1 1 1	0 1 4 0	FTA 4 0 3 5 0	0 3 1	Def. 8 2 7 2 2 2	Tot. 0 2 10 3	3 0 2 0	18 2 17 9	0 0 0 4	0 0 1 6	1 0 3 0	2 1 1 0 3	28 14 31 33 28
No. 30 31 00 14 21	North Carolina (28-6) WALLACE, Rasheed f REESE, Brian f MONTROSS, Eric c PHELPS, Derrick g WILLIAMS, Donald g DAVIS, Larry	7 1 8 2 5 1	FGA 13 5 12 4 11 1	3-F FG 0 0 0 1 0 0 0 0 0 0 0 0 0 0 0 0 0 0 0	0 1 0 1 1 0 0	FT 4 0 1 4 0 0 0	FTA 4 0 3 5 0 0	0 0 3 1 1 0 0	Def. 8 : 2 : 7 : 2 : 2 : 0	Tot. 2 0 3 3	3 0 2 0 1	18 2 17 9 10 2	0 0 0 4 1	0 0 1 6 0	1 0 3 0 0	2 1 1 0 3	28 14 31 33 28
No. 30 31 00 14 21 04	North Carolina (28-6) WALLACE, Rasheed f REESE, Brian f MONTROSS, Eric c PHELPS, Derrick g WILLIAMS, Donald g DAVIS, Larry McINNIS, Jeff	7 1 8 2 5 1 0	FGA 13 5 12 4 11 1	3-; FG 0 0 0 1 0 0 0	0 1 0 1 1 0 0 0	FT 4 0 1 4 0 0 3	FTA 4 0 3 5 0 0 4	0 3 1 1 0 1	Def. 8 2 7 2 2 0 0	Tot. 2 2 3 3 0	3 0 2 0 1 0	18 2 17 9 10 2 3	0 0 4 1 0	0 0 1 6 0 0	1 0 3 0 0 0	2 1 1 0 3 0	28 14 31 33 28 1
No. 30 31 00 14 21 04 05	North Carolina (28-6) WALLACE, Rasheed f REESE, Brian f MONTROSS, Eric c PHELPS, Derrick g WILLIAMS, Donald g DAVIS, Larry WINGINIS, Jeff LANDRY, Pearce	7 1 8 2 5 1 0 0	13 5 12 4 11 1 0	3-5 FG 0 0 0 1 0 0 0	FGA 0 1 0 1 1 0 0 0 0 0	FT 4 0 1 4 0 0 3 0 0	FTA 4 0 3 5 0 0 4 0	0ff. 2 0 3 1 1 0 1	Def. 8 2 2 2 2 0 0 1	Tot. 0 2 0 3 3 0 1 1	3 0 2 0 1 0 0	18 2 17 9 10 2 3	0 0 4 1 0 4	0 0 1 6 0 0 2	1 0 3 0 0 0 0	2 1 0 3 0 1	28 14 31 33 28 1 7
No. 30 31 00 14 21 04 05 22	North Carolina (28-6) WALLACE, Rasheed f WALLACE, Rasheed f REESE, Brian f MONTROSS, Eric c PHELES, Derrick g WILLIAMS, Donald g DAVIS, LATY McINNIS, Jeff LANDRY, Pearce CALABRIA, Dante SALVADORI, Kevin	7 1 8 2 5 1 0 0 0	FGA 13 5 12 4 11 1 0 4 0	3-5 FG 0 0 0 1 0 0 0 0	FGA 0 1 0 1 1 0 0 0 0 2 0 0	FT 4 0 1 4 0 0 3 0 4 0	FTA 4 0 3 5 0 0 4 0 4 0 0	R Off. 2 0 3 1 1 0 1 0 1 1 1 1	2 7 2 2 0 0 1 3	Tot. 0 2 10 3 3 0 1 1 4 6	3 0 2 0 1 0 0 0	18 2 17 9 10 2 3 0 4	0 0 4 1 0 4 0 3	0 0 1 6 0 0 2 0 0	1 0 3 0 0 0 0 0	2 1 0 3 0 1 0	28 14 31 33 28 1 7 1 16 20
No. 30 31 000 114 21 004 005 22 24 33 34 2	North Carolina (28-6) WALLACE, Rasheed f REESE, Brian f MONTROSS, Eric c PHELPS, Derrick g WILLIAMS, Donald g DAVIS, Larry MCINNIS, Jeff LANDRY, Pearce CALABRIA, Dante SALVADORI, Kevin STACKHOUSE, Jerry	701 FG 7 1 8 2 5 1 0 0 0 0 0	FGA 13 5 12 4 11 1 0 4 0 6	5 FG 0 0 0 1 1 0 0 0 0 0 0 0 0 0 0 0 0 0 0	FGA 0 1 1 0 0 0 0 2 0 1 1	FT 4 0 1 4 0 0 3 0 4 0 4	FTA 4 0 3 5 0 0 4 0 4 0 4	R Off. 2 0 3 1 1 0 1 0 1 1	2 7 2 2 2 0 0 1 3 5	Tot. 10 2 10 3 3 0 1 1 4 6 4	3 0 2 0 1 0 0 0 0	18 2 17 9 10 2 3 0 4 0 6	0 0 0 4 1 0 4 0 3	0 0 1 6 0 0 2 0 0 1 6	1 0 3 0 0 0 0 0 0 0 3 0	2 1 0 3 0 1 0 0 0	28 14 31 33 28 1 7 1 16 20
No. 30 31 00 14 21 04 05 22 24 33	North Carolina (28-6) WALLACE, Rasheed f WALLACE, Rasheed f REESE, Brian f MONTROSS, Eric c PHELES, Derrick g WILLIAMS, Donald g DAVIS, LATY McINNIS, Jeff LANDRY, Pearce CALABRIA, Dante SALVADORI, Kevin	701 FG 7 1 8 2 5 1 0 0 0 0 0	FGA 13 5 12 4 11 1 0 4 0	3-FG 0 0 0 1 0 0 0 0 0 0 0 0 0 0 0 0 0 0 0	FGA 0 1 0 1 1 0 0 0 0 2 0 0	FT 4 0 1 4 0 0 3 0 4 0	FTA 4 0 3 5 0 0 4 0 4 0 0	R Off. 2 0 3 1 1 0 1 0 1 1 1 2	2 7 2 2 0 0 1 3	Tot. 0 2 10 3 3 0 1 1 4 6	3 0 2 0 1 0 0 0	18 2 17 9 10 2 3 0 4	0 0 4 1 0 4 0 3	0 0 1 6 0 0 2 0 0	1 0 3 0 0 0 0 0	2 1 0 3 0 1 0 0	28 14 31 33 28 1 7 1 16 20
No. 30 31 000 114 21 004 005 22 24 33 34 2	North Carolina (28-6) WALLACE, Rasheed f REESE, Brian f MONTROSS, Eric c PHELPS, Derrick g WILLIAMS, Donald g DAVIS, Larry MCINNIS, Jeff LANDRY, Pearce CALABRIA, Dante SALVADORI, Kevin STACKHOUSE, Jerry	701 FG 7 1 8 2 5 1 0 0 0 0 0	FGA 13 5 12 4 11 1 0 4 0 6	5 FG 0 0 0 1 1 0 0 0 0 0 0 0 0 0 0 0 0 0 0	FGA 0 1 1 0 0 0 0 2 0 1 1	FT 4 0 1 4 0 0 3 0 4 0 4	FTA 4 0 3 5 0 0 4 0 4 0 4	R Off. 2 0 3 1 1 0 1 0 1 1 2 2	2 7 2 2 2 0 0 1 3 5	Tot. 10 2 10 3 3 0 1 1 4 6 4	3 0 2 0 1 0 0 0 0	18 2 17 9 10 2 3 0 4 0 6	0 0 0 4 1 0 4 0 3	0 0 1 6 0 0 2 0 0 1 6	1 0 3 0 0 0 0 0 0 0 3 0	2 1 0 3 0 1 0 0 0	28 14 31 33 28 1 7 1 16 20
No. 30 31 000 114 21 004 005 22 24 33 34 2	North Carolina (28-6) WALLACE, Rasheed f WALLACE, Rasheed f REESE, Brian f MONTROSS, Eric c PHELPS, Derrick g WILLIAMS, Donald g DAVIS, Larry MCINNIS, Jeff LANDRY, Pearce CALABRIA, Dante SALVADDRI, Kevin STACKHOUSE, Jerry ZWIKKER, Serge	70 FG 7 1 8 8 2 2 5 1 0 0 0 0 1 1 0 0	FGA 13 5 12 4 11 1 0 4 0 6	5 FG 0 0 0 1 1 0 0 0 0 0 0 0 0 0 0 0 0 0 0	FGA 0 1 1 0 0 0 0 2 0 1 1	FT 4 0 1 4 0 0 3 0 4 0 4	FTA 4 0 3 5 0 0 4 0 4 0 4	2 0 3 1 1 0 1 0 1 2 0	2 7 2 2 0 0 1 3 5 2	Tot. 10 2 10 3 3 0 1 1 4 6 4 0 0	3 0 2 0 1 0 0 0 0	18 2 17 9 10 2 3 0 4 0 6	0 0 0 4 1 0 4 0 3	0 0 1 6 0 0 2 0 0 1 6	1 0 3 0 0 0 0 0 0 0 3 0	2 1 0 3 0 1 0 0 0	28 14 31 33 28 1 7 1 16 20
No. 30 31 000 114 21 004 005 22 24 33 34 2	North Carolina (28-6) WALLACE, Rasheed f REESE, Brian f MONTROSS, Eric c PHELPS, Derrick g WILLIAMS, Donald g DAVIS, Larry McINNIS, Jeff LANDEX, Pearce CALABRIA, Dante SALVADORI, Kevin STACKHOUSE, Jerry ZWIKKER, Serge	70 FG 7 1 8 8 2 2 5 1 0 0 0 0 1 1 0 0 0 0 1 1 0 0 0 1 1 0 0 1 1 0 0 1 1 1 0 1	FGA 13 5 12 4 11 1 1 0 4 0 6 0 0 0 1 1 1 1 1 1 1	3-r FG 0 0 0 0 1 0 0 0 0 0 0	0 1 1 0 0 0 0 2 0 1 1 0 0	FT 4 0 1 1 4 0 0 0 3 0 4 0 0 4 0 0	FTA 4 0 3 3 5 0 0 4 4 0 4 0 4 0 0	2 0 3 1 1 0 1 0 1 1 2 0	2 7 2 2 0 0 1 3 5 2 0 0 2 2	Tot. 10 2 10 3 3 0 1 1 4 6 4 0 5 5	3 0 2 0 1 0 0 0 0 0 0 0	18 2 17 9 10 2 3 0 4 0 6	0 0 0 4 1 0 4 0 3 0	0 0 1 6 0 0 2 0 0 1 6 6 0	1 0 3 0 0 0 0 0 0 0 0 0 0	2 1 1 0 3 0 1 0 0 0 0 1	28 14 31 33 28 1 7 1 16 20 20
No. 30 31 00 14 21 04 05 22 24 33 42 45	North Carolina (28-6) WALLACE, Rasheed f WALLACE, Rasheed f REESE, Brian f MONTROSS, Eric c PHELPS, Derrick g WILLIAMS, Donald g DAVIS, Larry HCINNIS, Jeff LANDRY, Pearce CALABRIA, Dante SALVADORI, Kevin STACKHOUSE, Jerry ZWIKKER, Serge	70 FG 7 1 8 8 2 2 5 1 0 0 0 0 1 1 0 0	FGA 13 5 12 4 11 1 0 4 0 6	3-r FG 0 0 0 0 0 1 0 0 0 0 0 0 0	FGA 0	FT 4 0 1 1 4 0 0 3 3 0 4 0 0 4 0 0 0 0 0 0 0 0 0 0	FTA 4 0 3 3 5 0 0 4 0 4 0 0 4 1 0 0	2 0 3 1 1 0 1 0 1 1 2 0	2 7 2 2 0 0 1 3 5 2	Tot. 10 2 10 3 3 0 1 1 4 6 4 0 5 49	3 0 2 0 1 0 0 0 0 0 0 2 0	18 2 17 9 10 2 3 0 4 0 6	0 0 0 4 1 0 4 0 3	0 0 1 6 0 0 2 0 0 1 6	1 0 3 0 0 0 0 0 0 0 3 0	2 1 1 0 3 0 1 0 0 0 0 1	28 14 31 33 28 1 7 1 16 20
No. 30 31 00 14 21 04 05 22 24 33 42 45	North Carolina (28-6) WALLACE, Rasheed f REESE, Brian f MONTROSS, Eric c PHELPS, Derrick g WILLIAMS, Donald g DAVIS, Larry MCINNIS, Jeff LANDRY, Pearce CALABRIA, Dante SALVADORI, Kevin STACKHOUSE, Jerry ZWIKKER, Serge TEAM REBOUNDS (included in T TOTALS L FO%: 1st half 10-28 . 357	70 FG 7 1 8 8 2 2 5 1 0 0 0 0 1 1 0 0 0 0 1 1 0 0 0 1 1 0 0 1 1 0 0 1 1 1 0 1	FGA 13 5 12 4 11 1 1 0 4 0 6 0 0 57 2nd h	3-F FG 0 0 0 0 1 1 0 0 0 0 0 0 0 0 0 0 0 0 0	0 1 1 0 0 0 0 2 0 1 1 0 0	FT 4 0 1 1 4 0 0 0 3 0 4 0 0 4 0 0 .5	FTA 4 0 3 5 0 0 0 4 0 0 4 0 0 4 17	2 0 3 1 1 0 1 1 2 0 3 1 1 5 Garr	2 7 2 2 0 0 1 3 5 2 0	Tot. 10 2 10 3 3 0 1 1 4 6 4 0 0 5 49 . 44	3 0 2 0 1 0 0 0 0 0 0 2 0	18 2 17 9 10 2 3 0 4 0 6	0 0 0 4 1 0 4 0 3 0 0	0 0 1 6 0 0 0 0 1 6 0 0	1 0 3 0 0 0 0 0 0 0 0 0 0 0 0	2 1 1 0 3 0 1 0 0 0 1 0	28 14 31 33 28 1 7 1 16 20 20
No. 30 31 00 14 21 04 05 22 4 33 42 45	North Carolina (28-6) WALLACE, Rasheed f REESE, Brian f MONTROSS, Eric c PHELES, Derrick g WILLIAMS, Donald g DAVIS, Larry McINNIS, Jeff LANDRY, Pearce CALABRIA, Dante SALVADORI, Kevin STACKHOUSE, Jerry ZWIKKER, Serge TEAM REBOUNDS (included in T TOTALS L-FG%: 1st half 0-28 .357	70 FG 7 1 8 8 2 2 5 1 0 0 0 0 1 1 0 0 0 0 1 1 0 0 0 1 1 0 0 1 1 0 0 1 1 1 0 1	FG FGA 13 5 12 4 11 1 1 0 4 0 6 0 0 57 2nd h 2nd	3-FG 0 0 0 0 1 1 0 0 0 0 0 0 0 0 0 0 0 0 0	FGA 0 1 1 0 0 1 1 1 0 0 0 0 0 0 0 0 0 0 0	FT 4 0 1 1 4 0 0 0 3 0 4 0 0 4 0 0 .5	FTA 4 0 3 3 5 0 0 0 4 0 0 4 0 0 17 17 17 17 17 17 17 17 17 17 17 17 17	2 0 3 1 1 0 1 1 2 0 Garr Garr	2 2 2 0 0 1 3 5 2 0 2 34 ne _ ne _ ne _ ne _ ne _ ne _ ne _ ne	Tot. 10 2 10 3 3 0 1 1 4 6 4 0 0 5 4 9 4 1	3 0 2 0 1 0 0 0 0 0 0 2 0	18 2 17 9 10 2 3 0 4 0 6	0 0 0 4 1 0 4 0 3 0 0	0 0 1 6 0 0 2 0 0 1 6 0 0	1 0 3 0 0 0 0 0 0 0 0 0 0 0 0	2 1 1 0 3 0 1 0 0 0 0 1	28 14 31 33 28 1 7 1 16 20 20
No. 30 31 00 14 21 04 05 22 433 42 45 TOTA	North Carolina (28-6) WALLACE, Rasheed f REESE, Brian f MONTROSS, Eric c PHELPS, Derrick g WILLIAMS, Donald g DAVIS, Larry MCINNIS, Jeff LANDRY, Pearce CALABRIA, Dante SALVADORI, Kevin STACKHOUSE, Jerry ZWIKKER, Serge TEAM REBOUNDS (included in T TOTALS LFG%: 1st half 10-28 .357 LCG%: 1st half 10-3 .000 FG%: 1st half 12-14 .857	70 FG 7 1 8 8 2 2 5 1 0 0 0 0 1 1 0 0 0 0 1 1 0 0 0 1 1 0 0 1 1 0 0 1 1 1 0 1	FGA 13 5 12 4 11 1 1 0 4 0 6 0 0 57 2nd h	3-FG 0 0 0 0 1 1 0 0 0 0 0 0 0 0 0 0 0 0 0	FGA 0 1 1 0 0 1 1 1 0 0 0 0 0 0 0 0 0 0 0	0 1 4 0 0 3 0 4 0 0 4 0 0 .55 .33 .86	FTA 4 0 3 3 5 0 0 0 4 0 0 4 0 0 17 17 17 17 17 17 17 17 17 17 17 17 17	2 0 3 1 1 0 1 1 2 0 3 1 5 Garr Garr Garr	2 2 2 0 0 1 3 5 2 0 0 2 3 4 ne _ ne _ ne _ ne _ ne _ ne _ ne _ ne	Tot. 10 2 10 3 3 0 1 1 4 6 4 0 0 5 4 9 4 1	3 0 2 0 1 0 0 0 0 0 0 2 0 0	18 2 17 9 10 2 3 0 4 0 6	0 0 0 4 1 0 4 0 3 0 0 0	0 0 1 6 0 0 0 0 1 6 0 0	1 0 3 0 0 0 0 0 0 0 0 0 0 0 0	2 1 1 0 3 0 0 0 0 0 1 0 0	28 14 31 33 28 1 7 1 16 20 20
No. 30 31 000 14 21 004 005 22 24 33 42 45 TOTA	North Carolina (28-6) WALLACE, Rasheed f REESE, Brian f MONTROSS, Eric c PHELES, Derrick g WILLIAMS, Donald g DAVIS, Larry McINNIS, Jeff LANDRY, Pearce CALABRIA, Dante SALVADORI, Kevin STACKHOUSE, Jerry ZWIKKER, Serge TEAM REBOUNDS (included in T TOTALS L-FG%: 1st half 0-28 .357	7 1 8 2 5 1 0 0 0 0 1 1 0 0 0 0 1 2 5 0 0 0 0 0 0 0 0 0 0 0 0 0 0 0 0 0 0	FGA 13 5 12 4 11 1 1 0 4 0 6 0 0 57 2nd h 2nd h	3-5 FG O O O O O O O O O O O O O O O O O O	FGA 0 1 1 0 0 1 1 1 0 0 0 0 0 0 0 0 0 0 0	0 1 4 0 0 3 0 4 0 0 4 0 0 0 0 0 0 0 0 0 0 0	FTA 4 0 3 5 0 0 0 4 0 0 4 0 0 17 33 00 0 0 0 0 0 0 0 0 0 0 0 0 0 0 0 0	Off. 2 0 3 1 1 0 1 1 2 0 3 15 Garragam Pera	2 2 0 0 1 3 5 2 0 0 2 3 4 Ne - Ne - Ne - Ne - Ne - Ne - Ne - Ne	Tot. 10 2 2 10 3 3 0 1 1 4 6 4 0 0 5 4 9 . 4 . 1 . 8	3 0 2 0 1 0 0 0 0 0 0 0 2 0 0	18 2 17 9 10 2 3 0 4 0 6 0	0 0 0 4 1 0 4 0 3 0 0 0	0 0 1 6 0 0 2 0 0 1 6 0 0	1 0 3 0 0 0 0 0 0 0 0 0 0 0 0 0 0 0	2 1 1 0 3 0 0 0 0 0 1 0 0	28 14 31 33 28 1 7 1 16 20 20 1

SI	FICIAL NCAA, BASKE TORS (Last name, first) (Inc	dicate	starte	rs by	positi	on or	with a	an as	erisk	() S	Starti	ing Ti	me	1.66	2 City	, Stat	e N.	J.,L
No.	W4 NORTH CAROLINA (34-4)	FG	FGA	FG Se	FGA	FT	FTA	On	Del	To:	PF	TP	Α	то	BLK	S	MIN
31	REESE, Brian	F	2	7	0	1	4	4	4	1	5	1	8	3	2	0	0	2
34	LYNCH, George	F	6	12			0	0	1	9	10	3	12	1	1	2	1	2
00	MONTROSS, Eric	С	5	11			6	9	2	3	5	2	16	0	0	1	0	3
14	PHELPS, Derrick	G	4	6	0	1	1	2	1	2	3	0	9	6	5	0	3	3
21	WILLIAMS, Donald	G	8	12	5	7	4	4	0	1	1	1	25	1	1	0	1	3
3	SULLIVAN, Pat		1	2			1	2	0	1	1	2	3	1	0	0	0	1
	SALVADORI, Kevin		0	0			2	2	2	2	4	1	2	1	0	1	0	1
5			1	4	0	2	0	0	0	0	0	0	2	0	1	0	2	1
24	CALABRIA, Dante		0	0			0	0	0	0	0	0	0	0	0	0	0	
55	WENSTROM, Matt		0	1			0	0	0	0	0	0	0	0	0	0	0	
11	CHERRY, Scott		0	0	_		0	0	0	0	0	0	0	0	0	0	0	
_																		
																		_
	TEAM REBOUNDS (Included	in Tot	_		-				0	0	-						_	
	TOTALS		27	55	5	11	18	23	10	19	29	10	77	13	10	4	7	20
3–Pt.	AL FG%: 1st half412 (14- .FG%: 1st half333 (2-6	5)	_	2nd ha	alf	600	(13- (3-5)	Gan	ne _	.4	91 55		_ D	eadba	ılı	3	
⊢Pt. T%: HON	. FG%: 1st half	5) -13)	ers b	2nd hi 2nd hi y pos	alf alf ition o	600 600 or with	(3-5 (6-1) an a) 0) steris	Gan Gan k)	ne _	.7	83			eadba	ill ds	3	_
HPI.	FG%: 1st half 333 (2-6; 1st half 923 (12- ME (Last name, first) (Indicat Ver MICHIGAN (31-5)	5) -13) le stan	ers b	2nd hi 2nd hi y pos	ition c	600 600 or with	(3-5 (6-1) an a) 0) steris	Gan Gan k)	ne _	.4 .7	155 183 PF	TP	- P	rbound	il is	3 S	
HP1. T%: HON No. 4	FG%: 1st half .333 (2-6 1st half .923 (12- ME (Last name, first) (Indicat Tem MICHIGAN (31-5) WEBBER, Chris	5) -13) te stan	ters b	2nd hi 2nd hi y pos rfg Fg2 18	alf alf ition o	600 600 or with	(3-5 (6-1) an a FT	steris	Gan Gan k)	ne	.4 .7	PF 2	23	A 1	TO 1	BLK	3 S 1	33
3-Pt. T%: HON No. 4	FG°s: 1st half 333 (2-6 1st half 923 (12- KE (Last name, first) (Indicat Ten MICHIGAN (31-5) WEBBER, Chris JACKSON, Ray	5) -13) le stan	ters b	2nd hi 2nd hi y pos rfa 18	ition c	600 600 or with	(3-5 (6-1) n an a FT 1	steris FTA 2	Gan Gan k)	ne ne ber 6	.4 .7	PF 2 5	23	A 1 1	TO 1	BLK 3	s 1	33
3-Pt. T%: HON No. 4 21 25	FG's. 1st half333 (2-f 1st half923 (12-f ME (Last name, first) (Indicat MEBBER, Chris JACKSON, Ray HOWARD, Juwan	F C	11 2 3	2nd ha 2nd ha y pos y fa 18 3	alf alf ition c	600 600 or with	(3-5) (6-1) n an a FT 1 2	steris FTA 2 2	Gan Gan k)	ne ne 6 1	.4 .7	PF 2 5 3	23 6 7	A 1 1 3	TO 1 2 2	BLK 3	s 1 1	33 20 34
3-Pt. -T%: HON No. 4 21 25	FG's. ist half .333 (2-f. ist half .923 (12- ME (Last name, first) (Indicate in the indicate	F C G	ters b	2nd ha 2nd ha y pos y FG 18 3 8	alf alf ition c 300 FG 0	600 600 or with	(3-5) (6-1) n an a FT 1 2 1)	Gan Gan k) 5 0 4	ne	.4 .7	PF 2 5 3 3	23 6 7 12	A 1 1 3 4	TO 1 2 2 6	BLK 3 0 0 0	s 1 1 0	33 20 34 40
3-Pt. -T%: HON No. 4 21 25 5	FG's ist half333 (2-f: ist half923 (12- EE (Last name, first) (Indicate MEBER, Chris JACKSON, Ray HOWARD, Juwan ROSE, Jalen KING, Jimmy	F C	11 2 3 5 6	2nd ha 2nd ha y pos y FG2 18 3 8 12	alf alf ition c	600 600 or with	(3-5) (6-1) n an a FT 1 2 1 0 2)	Gan (K) (K) (K) (K) (K) (K) (K) (K) (K) (K)	ne	.4 .7 11 1 7 1 6	PF 2 5 3 3 2	23 6 7 12 15	A 1 1 3 4 4	TO 1 2 2 6 1	BLK 3 0 0 0 0 0	3 1 1 0 0	33 20 34 40 34
3-Pt. -T%: HON No. 4 21 25 5 24 42	FG*s ist half .333 (2-6 Tash half .923 (12-4 ME (Last name, first) (Indicat Term MICHIGAN (31-5) WEBBER, Chris JACKSON, Ray HOWARD, Juwan ROSE, Jalen KING, Jimmy RILEY, Eric	F C G	11 2 3 5 6 1	2nd ha 2nd ha y pos y FG 18 3 8 12 13	alf	600 600 or with	(3-5) (6-1) n an a FT 1 2 1 0 2)	Gan Gan k) 5 0 4 0	ne	.4 .7 11 1 7 1 6	PF 2 5 3 3 2 1	23 6 7 12 15 2	A 1 1 3 4 4 1 1	TO 1 2 6 1 1	BLK 3 0 0 0	3 1 1 0 0	33 20 34 40 34
3-Pt. T%: HON No. 4 21 25 5 24 42 3	FG*s. ist half .333 (2-f tist half .923 (12-f E(Last name. first) (Indicat Tar MICHIGAN (31-5) WEBBER, Chris JACKSON, Ray HOWARD, Juwan ROSE, Jalen KING, Jimmy RILEY, Erric PELINKA, Rob	F C G	11 2 3 5 6 1 2	2nd ha 2nd ha y pos y FG 18 3 8 12 13 4	alf alf ition c 300 FG 0	600 600 or with	(3-5) (6-1) an an a FT 1 2 1 0 2 0) o) steris FTA 2 2 1 0 2 0 0	Gan Gan k) 5 0 4 0 1 2	ne	.4 .7 11 1 7 1 6 3	PF 2 5 3 3 2 1 1	23 6 7 12 15 2 6	A 1 1 3 4 4 1 1 1	TO 1 2 6 1 1 0	BLK 3 0 0 0 1	3 1 1 0 0 1 1	33 20 34 40 34 14
3-Pt. -T%: HON No. 4 21 25 5 24 42	FG*s ist half .333 (2-6 Tash half .923 (12-4 ME (Last name, first) (Indicat Term MICHIGAN (31-5) WEBBER, Chris JACKSON, Ray HOWARD, Juwan ROSE, Jalen KING, Jimmy RILEY, Eric	F C G	11 2 3 5 6 1	2nd ha 2nd ha y pos y FG 18 3 8 12 13	alf	600 600 or with	(3-5) (6-1) n an a FT 1 2 1 0 2)	Gan Gan k) 5 0 4 0	ne	.4 .7 11 1 7 1 6	PF 2 5 3 3 2 1	23 6 7 12 15 2	A 1 1 3 4 4 1 1	TO 1 2 6 1 1	BLK 3 0 0 0	3 1 1 0 0	33 20 34 40 34 14 17
3-Pt. -T%: HON No. 4 21 25 5 24 42 3	FG*s ist half .333 (2-f ist half .923 (12-f ist half .923 (12-f E (Last name, first) (Indicat WE MICHIGAN (31-5) WEBBER, Chris JACKSON, Ray HOWARD, Juwan ROSE, Jalen KING, Jimmy RILEY, Eric PELINKA, Rob TALLEY, Michael	F C G	11 2 3 5 6 1 2 0	2nd ha 2nd ha y pos y FG2 18 3 8 12 13 3 4	alf	600 600 or with	(3-5) (6-1) n an a FT 1 2 1 0 2 0 0) o) steris FTA 2 2 1 0 2 0 0 0 0	Gan Gan k) 5 0 4 0 1 2 1 0	ne	.4 .7 11 1 1 7 1 6 3 2	PF 2 5 3 3 2 1 1 1 1	23 6 7 12 15 2 6	A 1 1 3 4 4 1 1 1 1 1	TO 1 2 2 6 1 1 0 1	BLK 3 0 0 0 1	S 1 1 0 0 1 1 0 0 0 0	33 20 34 40 34 17 14 4
3-Pt. -T%: HON No. 4 21 25 5 24 42 3	FG*s ist half .333 (2-f ist half .923 (12-f ist half .923 (12-f E (Last name, first) (Indicat WE MICHIGAN (31-5) WEBBER, Chris JACKSON, Ray HOWARD, Juwan ROSE, Jalen KING, Jimmy RILEY, Eric PELINKA, Rob TALLEY, Michael	F F C G G	ters b 100 111 2 3 5 6 1 2 0	2nd ha 2nd ha y pos y FG2 18 3 8 12 13 3 4	alf	600 600 or with	(3-5) (6-1) n an a FT 1 2 1 0 2 0 0) o) steris FTA 2 2 1 0 2 0 0 0 0	Gan Gan k) 5 0 4 0 1 2 1 0	ne	.4 .7 11 1 1 7 1 6 3 2	PF 2 5 3 3 2 1 1 1 1	23 6 7 12 15 2 6	A 1 1 3 4 4 1 1 1 1 1	TO 1 2 2 6 1 1 0 1	BLK 3 0 0 0 1	S 1 1 0 0 1 1 0 0 0 0	33 20 34 40 34 14 17
3-Pt. -T%: HON No. 4 21 25 5 24 42 3	FG*s ist half .333 (2-f ist half .923 (12-t is	F F C G G	ters b 100 111 2 3 5 6 1 2 0	2nd ha 2nd ha y pos y FG2 18 3 8 12 13 3 4	alf	600 600 or with	(3-5) (6-1) n an a FT 1 2 1 0 2 0 0) o) steris FTA 2 2 1 0 2 0 0 0 0	Gan (Gan (k)) 5 0 0 1 1 2 1 0 0 0	ne	.4 .7 11 1 1 7 1 6 3 2 0 0	PF 2 5 3 3 2 1 1 0 0	23 6 7 12 15 2 6	A 1 1 3 4 4 1 1 1 1 1	TO 1 2 2 6 1 1 0 1	BLK 3 0 0 0 1	S 1 1 0 0 1 1 1 0 0	33 20 34 40 34 14 17
3-Pt. -T%: HON No. 4 21 25 5 24 42 3 14 32	FG*. Ist half .333 (2-6 -1st half .923 (12-6 -1st h	F F C G G G	Test Test	2nd his 2nd hi	2 2 1 2 5 5 1 1 1 1 1 1 1 1 1 1 1 1 1 1	600 600 or with 1 1 6 5 3	(3-5) (6-1) an a FT 1 2 0 0 0 0 0 0 (17-7) (0-0)) 0) steris FTA 2 2 1 0 0 0 0 0	Gam Gam Gam Gam Gam Gam Gam Gam Gam Gam	De' 6 1 3 1 5 1 1 0 0 0 0 0 0 0 0 0 0 0 0 0 0 0 0	2 0 0 0 2 333 .44 .33 .8	PF 2 5 3 3 2 1 1 0 0	23 6 7 12 15 2 6 0 0	A 1 1 1 1 1 1 1 1 1 1 1 1 1 1 1 1 1 1 1	TO 1 2 2 6 1 1 0 0 1 0	BLK 3 i 0 0 0 0 0 0 0 0 0 0 0 0 0 0 0 0 0 0	3 5 1 1 0 0 1 1 0 0 0	33 20 34 40 34 17 14 4

	FICIAL NCAA, BASKETB ITORS (Last name, first) (Indica					with a	e <u>4</u> an ast	terisk) S	tarti	rena ng T	Lou ime_4	1:42	City	, S1	П	3 3
No.	W. KANSAS (29-7)	\neg	Mai FG	FG	FGA	FT	FTA	Of	bound Det	Tot	PF	TP	Α	то	BL		Ц
32			2 5		1000	2	2	2	3		1	6	1	2	1	1	23
34	SCOTT, Richard	F	3 5	\top		2	2	1	0	1	5	8	1	2	0	1	23
51	PAULEY, Eric	c	2 5	1		1	1	2	7	9	3	5	2	1	0	0	27
23	WALTERS, Rex	G	1 15	5	9	0	0	o	0	a	2	19	5	6	0	1	32
30	JORDAN, Adonis	G	1 13	5	7	0	0	0	1	1	1	19	4	3	0	1	35
10	RAYFORD, Calvin) (T		0	0	0	0	o	0	0	0	0	0	0	5
20	WOODBERRY, Steve		2 5	0	2	0	0	1	1	2	4	4	2	2	0	0	20
12	RICHEY, Patrick		1 4			0	0	2	0	2	1	2	0	0	2	0	17
00	OSTERTAG, Greg) 2			2	2	1	1	2	3	2	0	0	1	1	12
33	GURLEY, Greg		1 2	1	1	0	0	0	0	0	0	3	0	0	0	0	5
21	PEARSON, Sean) 1	0	1	0	0	0	0	0	0	0	0	0	0	0	1
										\neg							
										\neg							
	TEAM REBOUNDS (Included in	Totals)						1	1	2							
	TOTALS	2	5 57	11	20	7	7	10	14	24	20	68	15	16	4	5	200
тот	AL FG° : 1st half .481 (13-27)		2nd	nalf .6	100 (12-3	10)	Gam						eadba	all		
-Τ%	: 1st half 1.000 (5-5)		2110	10112	000 (2-21		Gam	ne _	1.0	JU		_				
HON	ME (Last name, first) (Indicate s		by po	sition	or with	ana	_	k)				TO	-	70	DI V	•	N. A. S. S.
HON No.	ME (Last name, first) (Indicate s	4)	by po	sition 3	or with	an a	FTA	k)	bound Der	S Tor	PF	TP 7	A 6	то	BLK	_	MIN
HON No. 31	ME (Last name, first) (Indicate s "" NORTH CAROLINA (33- REESE, Brian	4) = (by po	sition	or with	en a	FTA 2	k)	Der	Tor 4	PF 0	7	6	3	0	0	23
HOM No. 31 34	ME (Last name, first) (Indicate s "" NORTH CAROLINA (33- REESE, Brian LYNCH, George	4) = F	by po	sition 3	or with	FT 1	FTA 2 6	Re- OH 3	Der 1	S Tor	PF 0 3	7	6	3	0	0	23
No. 31 34	ME (Last name, first) (Indicate s ""," NORTH CAROLINA (33- REESE, Brian LYNCH, George MONTROSS, Eric	4) - F F C	by po	sition 3	or with	en a	FTA 2	k)	Der	10	PF 0	7	6	3	0	0	23
31 34 00 14	ME (Last name, first) (Indicate s "" NORTH CAROLINA (33- REESE, Brian LYNCH, George MONTROSS, Eric PHELPS, Derrick	4) F F C	by po	sition FG	or with	FT 1 4 5 1	2 6 8 2	3 5 2	1 5 2	10 4 5	PF 0 3 4 2	7 14 23 3	6 0 1 6	3 3 3 4	0 0	2 2 2	23 34 26 30
No. 31 34 00 14 21	ME (Last name, first) (Indicate s "" NORTH CAROLINA (33- REESE, Brian LYNCH, George MONTROSS, Eric PHELPS, Derrick WILLIAMS, Donald	4) F F C G	by po FG FG B 12 D 14 D 14 D 14	sition 3	or with	1 4 5 1 6	5 6 8 2 6	3 5 2 0	1 5 2 3	10 4 5 3	PF 0 3 4 2 1	7 14 23 3 25	6 0 1 6	3 3 3 4	0 0 0	2 2 2	23 34 26 30 29
No. 31 34 00 14 21	ME (Last name. first) (Indicate s ME NORTH CAROLINA (33- REESE, Brian LYNCH, George MONTROSS, Eric PHELPS, Derrick WILLIAMS, Donald SULLIVAN, Pat	F C G G	by po	sition 3	or with	1 4 5 1 6 0	2 6 8 2 6	3 5 2 2 0	1 5 2 3	10 4 10 4 5 3	PF 0 3 4 2 1	7 14 23 3	6 0 1 6 0	3 3 3 4 1	0 0 0 0	2 2 2 1	23 34 26 30 29
No. 31 34 00 14 21 3	ME (Lastname. first) (Indicate s """ NORTH CAROLINA (33- REESE, Brian LYMCH, George MONTROSS, Eric PHELPS, Derrick WILLIAMS, Donald SULLIVAN, Pat RODL, Henrik	F F C G	by po FG FG B 12 D 14 D 14 D 14	sition 3	or with	1 4 5 1 6	5 6 8 2 6	3 5 2 0	1 5 2 3	10 4 5 3	PF 0 3 4 2 1	7 14 23 3 25 0	6 0 1 6	3 3 3 4	0 0 0	2 2 2	23 34 26 30 29
No. 31 34 00 14 21 3	ME (Last name. first) (Indicate s WT NORTH CAROLINA (33- RESSE, Brid LYNCH, George MONTROSS, Eric PHELPS, Derrick WILLIAMS, Donald SULLIVAN, Pat ROOL, Henrik SALVADORI, Kevin	F F C G G	by po ou FG FG B 5 12 9 14 1 3 7 11 0 2	sition 3	or with	FT 1 4 5 1 6 0 0	2 6 8 2 6 0	3 5 2 2 0	1 5 2 3 1 0	10 4 10 4 5 3	PF 0 3 4 2 1 1 2	7 14 23 3 25 0	6 0 1 6 0 1 2	3 3 3 4 1 0	0 0 0 0 0	2 2 2 1 1	23 34 26 30 29 17 20
HOM No. 31 34 00 14 21 3 5	ME (Last name. first) (Indicate s """ NORTH CAROLINA (33- REESE, Brian LYMCH, George MONTROSS, Eric PHELPS, Derrick WILLIAMS, Donald SULLIVAN, Pat RODL, Henrik SALVADORI, Kevin CALABRIA, Dante	F F C G G	by po our FG B 5 B 12 B 14 C 11 C 2 C 3 C 3 C 3 C 3 C 3 C 3 C 3 C 3	sition 3	or with	FT 1 4 5 1 6 0 0 0 0	2 6 8 2 6 0 0	3 5 2 2 0 0 0 1	1 5 2 3 3 1 0 2	10 4 10 4 5 3	PF 0 3 4 2 1 1 2 0	7 14 23 3 25 0 0	6 0 1 6 0 1 2	3 3 4 1 0	0 0 0 0 0 0	0 2 2 2 1 1 0	23 34 26 30 29 17 20 18
No. 31 34 00 14 21 3 5 33 24	ME (Lastname. Irist) (Indicate s """ NORTH CAROLINA (33- REESE, Brian LYNCH, George MONTROSS, Eric PHELPS, Derrick WILLIAMS, Donald SULLIVAN, Pat RODL, Henrik SALVADORI, Kevin CALABRIA, Dante CHERRY, Scott	F F C G G	by po our FG 3 5 5 12 9 14 1 3 7 11 0 2 0 0 0 0	sition 3.	or with	FT 1 4 5 1 6 0 0 0 0 0	2 6 8 2 6 0 0	3 5 2 2 0 0	1 5 2 3 3 1 0 2	5 4 10 4 5 3 1 0	PF 0 3 4 2 1 1 2 0	7 14 23 3 25 0 0 6	6 0 1 6 0 1 2 1	3 3 4 1 0 1 0	0 0 0 0 0 0 0 0	0 2 2 2 1 1 0 0	23 34 26 30 29 17 20 18 1
No. 31 34 00 14 21 3 5 33 24 11	ME (Last name. first) (Indicate s WT NORTH CAROLINA (33- RESS. BRID. LYNCH, George MONTROSS, Eric PHELPS, Derrick WILLIAMS, Donald SULLIVAN, Pat ROOL, Henrik SALVADORI, Kevin CALABRIA, Dante CHERRY, Scott DAVIS, Larry	F F C G G	by po 56 12 9 14 1 3 7 11 0 2 0 0	sition 3.	or with	5 1 6 0 0 0	2 6 8 2 6 0 0 0	3 5 2 2 0 0 0	1 5 2 3 3 1 0 2	5 4 10 4 5 3 1 0 3 0 2	PF 0 3 4 2 1 1 2 0 0 0 0	7 14 23 3 25 0 0 6 0	6 0 1 6 0 1 2 1 0	3 3 4 1 0 1 0 0	0 0 0 0 0 0 1 0 0	0 2 2 2 1 1 0 0	23 34 26 30 29 17 20 18 1 2
No. 31 34 00 14 21 3 5 33 24 11 4	ME (Last name, first) (Indicate s WT NORTH CAROLINA (33- RESSE, Brian LYMCH, George MONTROSS, Eric PHELPS, Derrick WILLIAMS, Donald SULLIVAN, Pat ROOL, Henrik SALVADORI, Kevin CALABRIA, Dante CHERRY, Scott DAVIS, Larry STEPHENSON, Travis	4) F F C G G	by po 50 FG 50 12 9 14 1 3 7 11 0 2 0 0 0 0 0 0	sition 3:	or with	1 4 5 1 6 0 0 0 0 0 0 0 0 0	6 8 2 6 0 0 0 0	8k) Re- Con Con Con Con Con Con Con Con Con Con	1 5 2 3 3 1 0 2 0	4 10 4 5 3 1 0 2 0	PF 0 3 4 2 1 1 2 0 0 0 0 0 0	7 14 23 3 25 0 0 6 0	6 0 1 6 0 1 2 1 0 0	3 3 4 1 0 1 0 0	0 0 0 0 0 0 0 1 0 0	0 2 2 2 1 1 0 0 0	23 34 26 30 29 17 20 18 1 2
No. 31 34 00 14 21 3 5 33 24 11 4 35	ME (Last name, first) (Indicate s WT NORTH CAROLINA (33- REESE, Brian LYMCH, George MONTROSS, Eric PHELPS, Derrick WILLIAMS, Donald SULLIVAN, Pat RODL, Henrik SALVADORI, Kevin CALABRIA, Dante CHERRY, Scott DAVIS, Larry STEPHENSON, Travis	4) F F C G G	by pool by poo	sition 3.	or with	1 an a a FT	6 8 2 6 0 0 0 0	Rep On On On On On On On O	1 5 2 3 1 0 2 0 2	4 10 4 5 3 1 0 2 0	PF 0 3 4 2 1 1 2 0 0 0 0 0 0 0	7 14 23 3 25 0 0 6 0 0	6 0 1 6 0 1 2 1 0 0	3 3 4 1 0 1 0 0 1	0 0 0 0 0 0 0 1 0 0	0 2 2 2 1 1 0 0 0	23 34 26 30 29 17 20 18 1 2
No. 31 34 00 14 21 3 5 33 24 11 4 35 40	ME (Lasiname, Irisi) (Indicate s """. NORTH CAROLINA (33- REESE, Brian LYNCH, George MONTRODS, Eric PHELPS, Derrick WILLIAMS, Donald SULLIVAN, Pat RODL, Henrik SALVADORI, Kevin CALABRIA, Dante CHERRY, Scott DAVIS, Larry STEPHENSON, Travis GETH, Ed	4) FF F C G G G	by pc by pc cov fg rgs gs 1 2 3 5 12 3 5 12 3 5 12 3 5 12 3 5 12 3 5 12 3 5 12 3 1 1 1 1 1 1 1 1 1 1 1 1 1 1 1 1 1	sition 3.	or with	1 an a a a FT	6 8 2 6 0 0 0 0 0 0 0 0 0 0 0 0 0 0 0 0 0 0	Rep On On On On On On On O	1 5 2 3 3 1 0 2 0 0	10 4 5 3 1 0 3 0 0 0	PF 0 3 4 2 1 1 2 0 0 0 0 0 0 0 0	7 14 23 3 25 0 0 6 0 0	6 0 1 6 0 1 2 1 0 0 0	3 3 3 4 1 0 1 0 0 1 0 0	0 0 0 0 0 0 0 1 0 0	0 2 2 2 1 1 0 0 0 0 0 0	23 34 26 30 29 17 20 18 1 2
No. 31 34 00 14 21 3 5 33 24 11 4 35 40	ME (Lasiname, first) (Indicate s WT NORTH CAROLINA (33- RESSE, Brid LYNCH, George MONTROSS, Eric PHELPS, Derrick WILLIAMS, Donald SULLIVAN, Pat ROOL, Henrik SALVADORI, Kevin CALABRIA, Dante CHERRY, Scott DAVIS, Larry STEPHENSON, Travis GETH, Ed WENSTROM, Matt	4) FF F C G G G T Totals)	by pc by pc cov fg rgs gs 1 2 3 5 12 3 5 12 3 5 12 3 5 12 3 5 12 3 5 12 3 5 12 3 1 1 1 1 1 1 1 1 1 1 1 1 1 1 1 1 1	sition 3.	or with	1 an a a a FT	6 8 2 6 0 0 0 0 0 0 0	No. No.	1 5 2 3 3 1 0 2 0 0	5 10 4 10 4 5 3 1 0 0 0 0 0 0 0 0 0 3	PF 0 3 4 2 1 1 2 0 0 0 0 0 0 0 0 0 0	7 14 23 3 25 0 0 6 0 0	6 0 1 6 0 1 2 1 0 0 0	3 3 3 4 1 0 0 0 0 0 0 0 0	0 0 0 0 0 0 0 0 0 0 0 0 0 0 0 0 0 0 0	0 2 2 2 1 1 0 0 0 0 0 0 0 0 0	23 34 26 30 29 17 20 18 1 2
No. 31 34 00 14 21 3 5 33 24 11 4 35 40 55	ME (Last name, first) (Indicate s """ NORTH CAROLINA (33- TRESSE, Brian LYMCH, George MONTROSS, Eric PHELPS, Derrick WILLIAMS, Donald SULLIVAN, Pat RODL, Henrik SALVADDRI, Kevin CALABRIA, Dante CHERRY, Scott DAVIS, Larry STEPHENSON, Travis GETH, Ed WENSTROM, Matt TOTALS AL FGS-1 stalmi .531 (17-32 FGS-1 stalmi .530 (13-32)	4) FF F C G G G G T Totals) 2	by po our FG FG FG FG FG FG FG FG FG FG FG FG FG	5 5 all	7 7 550 (667 (an a a FT	6 8 2 6 0 0 0 0 0 0 0 0 0 0 0 0 0 0 0 0 0 0	(k) Re- (con 3 3 5 2 2 0 0 0 0 0 0 0 0	1 5 2 3 3 1 0 0 0 0 0 0 0 0 0 2 2 1 we we	4 10 4 5 3 1 0 0 0 0 0 0 0 3 3 5 .5;7	PF 0 3 4 2 1 1 2 0 0 0 0 0 0 0 0 0 13 388 14	7 14 23 3 25 0 0 6 0 0 0	6 0 1 6 0 1 2 1 0 0 0 0 0	3 3 3 4 1 0 0 0 0 0 0 0 0	0 0 0 0 0 0 0 0 0 0 0 0 0 0 0 0 0 0 0	0 2 2 2 1 1 0 0 0 0 0 0 0 0 0	23 34 26 30 29 17 20 18 1 2 04
No. 31 34 00 14 21 3 5 33 24 11 4 35 40 55	ME (Last name, first) (Indicate s WE NORTH CAROLINA (33- REESE, Brian LYNCH, George MONTROSS, Eric PHELPS, Derrick WILLIAMS, Donald SULLIYAN, Pat RODL, Henrik SALVADORI, Kevin CALABRIA, Dante CHERRY, Scott DAVIS, Larry STEPHENSON, Travis GEIH, Ed WENSTROM, Matt TEAM REBOUNDS (Included in TOTALS	4) FF F C G G G G T Totals) 2	by po our FG FG FG FG FG FG FG FG FG FG FG FG FG	3. 76 5 5 5 5 5 5 5 5 5 5 5 5 5 5 5 5 5 5	7 7 550 (667 (nana FT 1 4 5 1 6 0 0 0 0 0 0 0 0 0 0	6 8 2 6 0 0 0 0 0 0 0 0 0 0 0 0 0 0 0 0 0 0	(k) Record (Control of the Control o	1 5 2 3 3 1 0 2 0 0 0 0 0 2 2 1 me	10 4 10 4 5 3 1 0 0 0 0 0 0 0 0 3 3 5 0 0 0 0 0 0 0 0 0	PF 0 3 4 2 1 1 2 0 0 0 0 0 0 0 0 0 13 388 14	7 14 23 3 25 0 0 6 0 0 0	6 0 1 6 0 1 2 1 0 0 0 0 0 0 0	3 3 3 4 4 1 1 0 0 0 1 1 0 0 0 0 0 0 0 0 0 0 0	0 0 0 0 0 0 0 0 0 0 0 0 0 0 0 0 0 0 0	0 2 2 2 1 1 0 0 0 0 0 0 0 0 0	23 34 26 30 29 17 20 18 1 2 04
No. 31 34 00 14 21 3 5 33 24 11 4 35 40 55 TOT. 3-Pt FF**	ME (Last name, first) (Indicate s ME NORTH CAROLINA (33- RESSE, Brid LYNCH, George MONTROSS, Eric PHELPS, Derrick WILLIAMS, Donald SULLIVAN, Pat ROOL, Henrik SALVADORI, Kevin CALABRIA, Dante CHERRY, Scott DAVIS, Larry STEPHENSON, Travis GETH, Ed MENSTROM, Matt TEAM REBOUNDS (Included in TOTALS AL FGS-1sthall -531 (17-36 FGS-1sthall -550 (3-4) Listhall -550 (3-4)	4) F	by po po po po po po po po po po po po po	5 5 Shall - Constant -	7 7 550 (667 (778 (nana FT 1 4 5 1 6 0 0 0 0 0 0 0 0 0 17 11-2 2-3 14-1	FTA 2 2 6 8 2 6 0 0 0 0 0 0 0 0 0 0 0 0 0 0 0 0 0 0	(k) Record (Control of the Control o	1 5 2 3 3 1 0 2 0 0 0 0 0 2 2 1 me	10 4 10 4 5 3 1 0 0 0 0 0 0 0 0 3 3 5 0 0 0 0 0 0 0 0 0	PF 0 3 4 2 1 1 2 0 0 0 0 0 0 0 0 0 13 388 14 288	7 14 23 3 25 0 0 6 0 0 0 0 0	6 0 1 6 0 1 2 1 0 0 0 0 0 0	3 3 3 4 1 0 0 0 1 1 0 0 0 0 0 0 0	0 0 0 0 0 0 0 0 0 0 0 0 0 0 0 0 0 0 0	0 2 2 2 1 1 0 0 0 0 0 0 0 0 0	23 34 26 30 29 17 20 18 1 2 04

							F	INAL I	100	2
VISITORS: Cincinnati NO PLAYER	FG FGA								E-8	
Erik Martin 33 Terry Nelson 44 Corie Blount 10 Tarrance Gibson 31 Nick Van Exel	F 6 11 F 2 3 C 3 10 G 5 11 G 8 24	0 0 0 1 0 0 3 8 6 13	4 4 0 0 2 2 0 0 1 2	2 4 4 1 3 6 0 5 2 1	6 5 1 9 4 5 3 3 1	16 2 4 2 8 2 13 6 23 5	3 2 2 1 3 0 4 1 3 1	1 1 1 2 5	38 27 38 44	
20 David Evans 21 Keith Gregor 23 LaZelle Durden 32 Mike Harris 34 Jerome Gray	DNP- 1 5 0 2 0 0 DNP-	0 0 0 2 0 0	0 1 0 0 0 0	2 0 0 0 0 1	2 2 0 0 1 0			0 0		
43 Curtis Bostic	1 3 DNP- DNP- 0 1								12	
TEAM				3 2	5		0			
TOTALS FG 1st (15/ 36) 41.7 3PT 1st (6/ 12) 50.0 FT 1st (1/ 2) 50.0	2nd (10/ 2nd (3/	25) 40. 8) 37.	0 OT (5 OT (1/ 9) 0/ 4)	11.1	Game (26	/ 70) / 24)	37.1 37.5	DEADBALL	0
HOME: North Carolin	FG FGA									
Brian Reese 34 George Lynch 00 Eric Montross 14 Derrick Phelps 21 Donald Williams	F 2 9 F 7 14 C 6 8 G 0 3 G 8 17	0 1 0 0 0 0 0 0 3 7	4 4 7 9 3 6 3 4 1 2	1 2 4 10 3 4 1 1 1 0	3 2 14 2 7 4 2 2 1 3	8 3 21 0 15 0 3 7 20 0	5 1 4 1 2 1 3 0 2 0	0 6 1 3 0	30 41 35 43 34	
03 Pat Sullivan	2 4	0 0	0 0	1 1	2 0	4 2	0 0	0	13	
05 Henrik Rodl	1 1	0 0	0 0	0 C	0 1	2 2	0 0	0	14	
03 Pat Sullivan 04 Larry Davis 05 Henrik Rod1 15 Scott Cherry 24 Dante Calabria 33 Kevin Salvadori 35 Travis Stephenson 40 Ed Geth 55 Matt Wenstrom	0 0 1 2 DNP- DNP- DNP-	0 0	0 0					0	1 14	
TEAM										
TOTALS	27 58									
FG 1st (13/ 25) 52.0 3PT 1st (0/ 3) 0.0 FT 1st (10/ 14) 71.4	2nd (11/ 2nd (1/ 2nd (7/	3) 37. 3) 33. 8) 87.	9 OT (.3 OT (.5 OT (3/ 4) 2/ 2) 1/ 3)	100.0 33.3	Game (2) Game (18	3/ 8) 3/ 25)	37.5 72.0	REBOUNDS	2
Technical Fouls: 0 Attendance: 19,761										
#1- Jody Silvester #2- Art McDonald #3- Ted Valentine	SCO Cit No:	ORE BY PR ncinnati rth Caro	ERIODS Lina	1 2 37 29 36 30	OT OT 2 9	OT FIN	AL 58 75			
TECHNIÇAL FOULS										



1993 Sweet 16 vs. Arkansas 1993 2nd Round vs. Rhode Island 1993 1st Round vs. ECU 1992 Sweet 16 vs. Ohio State

VISITORS: Arkansas																
**	FG I															
21 Darrell Hawkins 30 Scotty Thurman 15 Dwight Stewart 14 Corey Beck 20 Robert Shepherd	F 2 F 5 C 2 G 0 G 5	10 12 3 2 8	1 2 1 0 3	4 5 1 0 4	0 0 0	0 0 0	2 0 0 1 2	2 0 1 1	4 0 1 2 3	2 1 3 4 0	5 12 5 0 13	2 1 1 5 2	0 1 1 0 6	0 0 0 0	0 2 0 0	27 29 12 18 25
20 Robert Shepherd 30 Warren Linn 12 Clint McDaniel 22 Davor Rimac 23 Ken Biley 24 Ray Biggers 31 Roger Grawford 34 Corliss Williamson 35 Reggie Merritt 40 Elmer Martin	0 3 DNP- DNP-	1 12	0	1 8	0	0 4	0 4	1 2	1	0 4	0 12	0	1	0	0	6 23
24 Ray biggers 31 Roger Crawford 34 Corliss Williamson	1 7	7	1	0	1	2	1	2	1 2	1	4 16	3	1 0	0	1	14 30
40 Elmer Martin TEAM							4	**	U				1			
TOTALS	27	61	11	24	9	13	13	18	31	20	74	21	12	6	6	200
FG 1st (16/ 36) 44.4 3PT 1st (8/ 16) 50.0 FT 1st (5/ 7) 71.4		11/ 3/ 4/	25) 8) 6)	44.0 37.5 66.7	3 0	T T			Game Game Game	(27/ (11/ (9/	61) 24) 13)	45	5.8 9.2	DEAD	BALI	1
HOME: North Carolin PLAYER	FG															
31 Brian Reese 34 George Lynch 00 Eric Montross 14 Derrick Phelps 21 Donald Williams	F 5 F 9 C 6 G 2 G 7	11 13 8 5 19	0 0 0 1 3	1 0 0 1 9	3 5 3 0 5	6 7 6 1 6	5 4 2 1	3 5 4 5 0	8 10 8 7 1	1 4 2 1 3	13 23 15 5 22	2 1 7 3	1 3 1 1 2	0 0 2 0	0 1 1 2 0	31 33 37 35 30
04 Larry Davis 05 Henrik Rodl 11 Scott Cherry	DNP- 0 0	1	0	1 0	0	0	0	1	1 0	1 0	0	2 0	0	0	0	12 3
03 Pat Sullivan 04 Larry Davis 05 Henrik Rod1 11 Scott Cherry 24 Dante Calabria 33 Kevin Salvadori 35 Travis Stephenson 40 Ed Geth 55 Matt Wenstrom TEAM																
TOTALS	30	62	4	12	16	26	21	24	45	13	80	19	12	3	5	200
FG 1st (17/ 32) 53.1 3PT 1st (4/ 8) 50.0 FT 1st (7/ 12) 58.3	2nd (2nd (2nd (13/ 0/ 9/	30) 4) 14)	43. 0. 64.	3 (T T T			Game Game Game	(30/ (4/ (16/	62) 12) 26)	41 3: 6:	8.4 3.3 1.5	DEAD	BALI UND:	3
Technical Fouls: 0 :endance: 19,761																
OFFICIALS #1- Ted Hillary #2- Tom Harrington #3- Mike Sanzere		SC Ar No	ORE kans rth	BY PE as Carol	RIOI ina	S	1 45 45	2 29 35	OT	OT	OT	FIN	AL 74 80			

1SI	CIAL NCAA® BASKETE	ate starte	rs by	positi	on or	with:	an as	teris	k)	Start	ing T	ι <u>∠Α</u> ime_	· · · · · · · · ·		, Stat		*
10.	WL RHODE ISLAND	FG.	FGA	FG FG	FGA	FT	FTA	Off.	Def.	ds Tot.	PF	TP	Α	то	BLK	S	MIN
21	MIKE BROWN	5	18	4	9	1	2	3	3	6	/	15	2	0	0	1	36
23	ANDRE SAMUEL	7	16	0	2	3	4	2	6	8	/	17	0	2	1	5	30
42	RAFAEL SOLIS	/	5	0	0	3	8	3	2	5	5	5	0	0	0	0	34
11	CARLOS COFIELD	1	10	1	6	0	0	ó	0	0	2	3	3	3	0	0	26
12	CARLOS EASTERLING	- 1	/	1	1	2	2	0	ι	1	2	5	ı	2	0	0	21
30	DAMONT COLLINS	0	0	0	0	1	z	0	1	1	0	1	1	2	1	1	13
25	ABDUL FOX	5	//	0	1	0	0	0	1	ı	4	10	0	4	1	1	20
50	KYLE IVEY-JONES	3	6	1	1	0	0	3	0	3	3	7	1	0	0	0	/2
15	MATT KEEBLER	.0	1	0	1	. 0	0	0	2	2	0	0	0	0	0	0	2
44	JOHN COWIE	0	0	0	0	0	0	0	1	1	1	0	0	1	0	0	4
54	MIKE MOTEN	0	4	0	0	4	4	2	2	4	5	4	0	0	0	0	2
-																	
	TEAM REBOUNDS (Included in	Totals)			- :			1	1	2				-		-	
	TOTALS	23	72	7	21	14	2.2	14	20	34	26	67	8	15	3	8	200
%:																	
NO.	ME (Last name, first) (Indicate s	Tota	I FG	3-p	oint		_		leboury	is .	OF.	70	_	TO	DLK	_	Lan
NO.	W.L NORTH CARDLINA	FG	FGA	S-p FG	FGA	FT	FTA	OM.	Def.		PF	TP	A	то	_	S	MIN
No.	BRIAN REESE	FG 3	FGA	FG /	FGA Z	FT O	FTA 0	OH.	4	4	2	7	6	1	0	J	19
No. 31 34	BRIAN REESE GEORGE LYNCH	7 ot: FG 3	FGA 8	FG I	FGA Z	FT 0 /	FTA 0 2	0M. 0	4	7	2.	7	6	1	0	1	19 24
No. 31 34	Team North Carolina Brian Réésé George Lynch Eric Montross	Tota FG 3 4	FGA 8 7	3-p FG 1 0	FGA Z O	0 1	6 2 5	он. о 4	3	7 9	2 1 2	7 9 15	1 2	2	0	1	19 24 20
NO. 31 34 00 21	TOUTH CAROLINA BRIAN REESE GEORGE LYNCH ERIC MONTROSS DONALD WILLIAMS	Tota FG 3 4 5	FGA 8 7 7	3-p FG 1 0	FGA Z O O	0 1 5	6 2 5 0	8 0M. 0 4 3	3 6	7 9 2	2 2 0	7 9 15	1 2 0	2 0	0 0 3	1 0 3	19 24 20 19
31 34 00 21	TOWN NORSY CARDLINA BRIAN REESE GEORGE LYNCH ERIC MONTRESS DONALD MILLIAMS DERRICK PHELPS	7 Total FG 3 4 5 7 7 7	7 7 11	3-p FG 1 0 0	FGA Z O O 5	FT 0 1 5 0 0	6 2 5 0	8 OH. 0	3 6 1 2	4 7 9 2 2	2 2 0 3	7 9 15 17	1 2 0 Z	2 0 0 1	0 0 3 0 0	1 0 3 0	19 24 20 19
31 34 00 21 14	THE MORTH CARDLINA BRIAN REESE GEORGE LYNCH EELE MOOTROSS DONAL MILLIAMS DEMAICK PHELPS PAT SULLIVAN	Total FG 3 4 4 5 7 7 7 2	7 7 11 7	3-p FG 1 0 0 3 1	PGA Z O O 5 I I	FT 0 1 5 0 0 5	5 0 1 6	0 4 3 1 0 2	4 3 6 1 2 3	7 9 2 2 5	2 0 3 1	7 9 15 17 15	6 1 2 0 Z	1 2 0 1	0 0 3 0 0 0	1 0 3 0	19 24 20 19 19
34 00 21 14 03	FIRM NORTH CARDLINA BRIAN RESSE GORDE LYNCH ERIC MONTARS DENALD MILLIAMS DERACK PHELPS PAY SULLUAN HENRIK RODL	7 7 2 2 2	7 7 11 7 4	3-p FG 1 0 0 3 1 0	PGA Z O O 5 I I O O	FT 0 1 5 0 0 5 0	FTA 0 2 5 0 1 6 0	8 0H. 0 4 3 1 0 2	4 3 6 1 2 3 1	4 7 9 2 2 5	2 1 2 0 3 1	7 9 15 17 15 9 4	6 1 2 0 Z 5	1 2 0 0 1 1 2	0 0 0 0 0 1	1 0 3 0 0	19 24 20 19 19 12 16
NO. 31 34 00 21 14 03 05 33	THE NORTH CARDINA BRIAN RESSE GOODER LYNCH ERIC MONTANS DONAD WILLIAM DEBAIN PHELPS PAT SULLIVAN HELBIN ROOL KEVIN SALVADARI	7 7 2 2 4	7 7 11 7 4 2	3-p FG 1 0 0 3 1 0	PGA Z O O S I I O O O	FT 0 1 5 0 0 5 0 3	FTA 0 2 5 0 1 6 0 5	9 3 1 0 2	4 3 6 1 2 3 1 3	7 9 2 2 5 1	2 1 2 0 3 1 0	7 9 15 17 15 9 4	1 2 0 2 5 5	1 2 0 1 1 2 1	0 0 0 0 0 1 2	1 0 3 0 0 2	19 24 20 19 19 12 16
31 34 00 21 14 03 05 33	THE MARY CARDLINA BRIAN RESS. GERGE LYNCH ERIC MONTHESS BOURD MILLIAMS BELLIAMS BRITANIAMS DERRICK PHELIPS BRT SULLUAN HEARINK RODL KEYIN SALVA BRI DANTE CALLABRIA	7 7 2 2 4 0 0	7 7 11 7 4 2	3-p FG 1 0 0 3 1 0 0	FGA 2 0 0 5 1 1 0 0 1	FT 0 1 5 0 0 5 0 3 0	FTA 0 2 5 0 1 6 0 5 0	0 4 3 1 0 2 0 2 0 0	4 3 6 1 2 3 1	7 9 2 2 5 1	2 1 2 0 3 1 0 3	7 9 15 17 15 9 4 11	6 1 2 0 2 5 5	1 2 0 0 1 1 2 1 0	0 0 0 0 0 1 2 0	J 0 3 0 0 2 0	19 24 20 19 19 12 16 15
NO. 31 34 00 21 14 03 05 33 24 04	BARN CROWNA BARN KESS GORNE LYNCH ERE MONTESS DORALD MELANS DERLINE PHELPS BAT SILLUMN HENRIK RODE KEYIN SALVA BARI LARRY BANS	Tour FG 3 4 4 5 7 7 2 2 2 4 0 1	7 7 11 7 4 2 7 2 8	3-p FG 1 0 2 3 1 0 0 0	PGA 2 0 0 5 1 1 0 0 1 2	FT 0 1 5 0 0 5 0 3 0 1	FTA 0 2 5 0 1 6 0 5 0 2	0 4 3 1 0 2 2 0 1	4 3 6 1 2 3 1	7 9 2 2 5 1 5	2 1 2 0 3 1 0 3 0	7 9 15 17 15 9 4 11 0	6 1 2 0 2 5 5 1 1	1 2 0 1 1 2 1 0 1	0 0 0 0 1 2 0 0	J 0 3 0 0 2 0	19 24 20 19 19 12 16 15 11
NO. 31 34 00 21 14 03 05 33 24 04	THE MARY CARDLINGS BRIAN NESSE GERRA LYNCH EAR MONTHESS BRIAN NISLAMS BRIAN SULLIVAN HEARINK RODL KEYM SALVANAN HEARINK RODL KEYM SALVANAN LARRY BAYS SAT CHERRY	Total FG 3 4 4 5 7 7 2 2 4 4 0 1 1	7 7 11 7 4 2 7 2 8	3-pr 1 0 0 3 1 0 0 0 0 1	FGA 2 0 0 5 1 1 0 0 1 2 1	FT 0 1 5 0 0 5 0 3 0 1 3	FTA 0 2 5 0 1 6 0 5 0 2 4	0 4 3 1 0 2 0 2 0 1 0	3 1 2 3 1 1 1	7 9 2 2 5 1 5 1	2 1 2 0 3 1 0 3 0 0	7 9 15 17 15 9 4 11 0 3 6	1 2 0 2 5 6 1 1	1 2 0 1 0 1 0	0 0 0 0 0 1 2 0 0 0	J 0 3 0 0 2 0 2	19 24 20 19 19 12 16 15 11 9
10 No. 31 34 00 21 14 03 24 04 11 35	THE MARY CARDLINA BAINN NEESS GEORGE LYNCH ERIC MONTHESS BONAD MILLIAMS DERRICH PHELIPS BRY SULLIVAN HEARINK ROLL KEYIN SALVA BAIL DAMES CHALBURA LARKY DAWS SCOTT CHERKY TRANIS STREPHENSON	Total FG 3 4 5 7 7 2 2 2 4 0 0 1 0 0	7 7 11 7 4 2 7 2 8 2 1	30 FG 1 0 3 1 0 0 0 0	FGA 2 0 0 0 5 1 1 0 0 1 2 1 1	FT 0 1 5 0 0 5 0 3 0 1 3 0	FTA 0 2 5 0 1 6 0 2 7 0 2 4 0	0H 0H 0H 0H 0H 0H 0H 0H 0H 0H 0H 0H 0H 0	4 3 6 1 2 3 1 1 1	7 9 2 2 5 1 5 1 2	2 1 2 0 3 1 0 3 0 1	7 9 15 17 15 9 4 11 0 3 6	1 2 0 Z 5 5 1 1 1 3 0	1 2 0 1 0 0 0 0	0 0 0 0 0 0 0 0 0 0 0	1 0 3 0 0 2 0 0 2	19 24 20 19 19 12 16 15 11 9
10 No. 31 34 00 21 14 03 05 33 24 04 11 35 55	THE MARY CARDLINA BAINA NEESE COORE LYNCH EAR MONTERS DOMALD MALAMS DEMALK PHELPS BAT SHILLINAN HENRIK RODL KEVIN SALVA BRAI LANEY BAYS SCOTT CHERRY TRAY'S STEPHENSON PLATT WHISTROOM	70% FG 3 4 4 5 7 7 2 2 2 4 0 0 1 0 5 5	7 7 11 7 4 2 7 2 8 2 1 7	3-p-G FG I O O O O O O	0 0 0 5 1 1 0 0 0 1 2 1 1 0 0 0	FT 0 1 5 0 0 5 0 3 0 1 3 0 0 4	FTA 0 2 5 0 1 6 0 0 2 4 0 0 5 5	0 2 0 1 0 0 2 2	4 3 6 1 2 3 1 1 1 1 1	7 9 2 2 5 1 5 1 2 1 1 3	2 1 2 0 3 1 0 3 0 0 1 0	7 9 15 17 15 9 4 11 0 3 6	1 2 0 Z 5 5 1 1 1 3 0 1	1 2 0 1 1 0 0 0 2	0 0 0 0 0 0 0 0	1 0 3 0 0 2 0 0 2 0 0	19 24 20 19 19 12 16 15 11 9 13 5
10 No. 31 34 00 21 14 03 05 33 24 04 11 35 55	THE MARY CARDLINA BAINN NESSE GERGE LYNCH ERIC MONTHESS DENGEN WILLIAM DERRICK PLEUS PAT SULLIVAN HEARINK RODL KEYM SALVA BAIL DANTE CREADRIA LARRY DAVIS SOFT CHERRY TRAVIS STEPHENSON MATS NEWSTROM ES GER	700 33 44 55 77 72 22 44 00 1 1	7 7 11 7 4 2 7 2 8 2 1	30 FG 1 0 3 1 0 0 0 0	FGA 2 0 0 0 5 1 1 0 0 1 2 1 1	FT 0 1 5 0 0 5 0 3 0 1 3 0	FTA 0 2 5 0 1 6 0 2 7 0 2 4 0	0 4 3 1 0 2 0 1 0 0 0 2 0 0 2 0 0	4 3 6 1 2 3 1 1 1 1 0	7 9 2 2 5 1 5 1 2 1 1 3 0	2 1 2 0 3 1 0 3 0 1	7 9 15 17 15 9 4 11 0 3 6	1 2 0 Z 5 5 1 1 1 3 0	1 2 0 1 0 0 0 0	0 0 0 0 0 0 0 0 0 0 0	1 0 3 0 0 2 0 0 2	19 24 20 19 19 12 16 15 11 9
10 No. 31 34 00 21 14 03 05 33 24 04 11 35 55	THE MARY CARDLINA BAINA NEESE COORE LYNCH EAR MONTERS DOMALD MALAMS DEMALK PHELPS BAT SHILLINAN HENRIK RODL KEVIN SALVA BRAI LANEY BAYS SCOTT CHERRY TRAY'S STEPHENSON PLATT WHISTROOM	7 Totals)	7 7 11 7 2 8 2 1 7 1	3-p FG	FGA 2 0 0 1 1 0 0 1 1 0 0	FT 0 1 5 0 0 5 0 0 1 3 0 0 4 0 0	FTA 0 2 5 0 1 6 0 0 5 0 0 5 0 0 0 0 0 0 0 0 0 0 0 0 0	0 2 0 1 0 0 0 2 0 0 0	4 3 6 1 2 3 1 1 1 1 1 0	7 9 2 2 5 1 5 1 2 1 1 3 0 7	2 1 2 0 3 1 0 3 0 0 1 0 2	7 9 15 17 15 9 4 11 0 3 6 0	1 2 0 Z 5 5 1 1 1 3 0 1 0 0	1 2 0 0 1 1 1 2 1 0 0 0 0 1	0 0 0 0 0 0 0 0 0 0	1 0 3 0 0 2 0 0 2 0 0	19 24 20 19 19 12 16 15 11 9 13 5
10 No. 31 34 00 21 14 03 05 33 24 04 11 35 55 40	THE MARY CARDLINA BAINA NESS. BAINA NESS. BORNE LYNCH ERIC MONTERS BORNE DILLIAMS DEBAICK PHELPS BAT SILLIAMS HEARIK ROBL KETIN SALVA BAI DAMES CALABRIA LARY DAYS SOTT CHEKRY TRANTS STREHENSON MATT WENTEROM EO GET TOTALS L FOSK: tahaal 1,23: 57.6 FOSK: tahaal 3. 2: 50.57.6 TOTALS	7 Totals)	74 2 1 1 1 1 1 1 1 1 1 1 1 1 1 1 1 1 1 1	3-p FG	7 PRGA 2 0 0 0 5 1 1 0 0 1 2 1 1 0 0 0 1 1 2 1 1 1 1 1 1	FT 0 1 5 0 0 5 0 0 1 3 0 0 4 0 0 22 56./ 37.5	FTA 0 2 5 0 1 6 0 5 0 0 5 0 0 5 0 0 5 0 0 7.	0 2 0 0 0 0 0 0 0 0 0 0 0 0 0 0 0 0 0 0	4 3 6 1 2 3 1 1 1 1 0 7 35 me_me	7 9 2 2 5 1 5 1 2 1 1 3 0	2 1 2 0 3 1 0 3 0 1 0 2 0 1 5 5 6 6 6 7 9 9 9 9 9 9 9 9 9 9 9 9 9	7 9 15 17 15 9 4 11 0 3 6 0 14 2	1 2 0 Z 5 5 5 1 1 1 3 0 1 0 0 0 0 0 0 0 0 0 0 0 0 0 0	1 2 0 1 1 0 0 0 2	0 0 0 0 0 0 0 0 0	1 0 3 0 0 2 0 0 2 0 0	19 24 20 19 19 12 16 15 11 9 13 5
10 No. 31 34 00 21 14 03 05 33 24 04 11 35 55 40	THE MARY CARDLINA BRIAN RESS. BRIAN RESS. BRIAN RESS. BRIAN RESS. BRIAN SHELPS PAT SHELDAN HEARINK RODE KEIN SALVABAI DANTE CHAORITA LARRY DAYS. SOFT CHERRY TEAVIS STEPHENSON PLAT HEARING HEARING SINCHIDED TOTALS AL FOSK: ISH HAI 19-33: 57.6 FOSK: ISH HAI 19-33: 57.6 FOSK: ISH HAI 19-33: 57.6 FOSK: ISH HAI 19-33: 57.6 FOSK: ISH HAI 19-33: 57.6 FOSK: ISH HAI 19-33: 57.6 FOSK: ISH HAI 19-33: 57.6 FOSK: ISH HAI 19-33: 57.6 FOSK: ISH HAI 19-33: 57.6 FOSK: ISH HAI 19-33: 57.6 FOSK: ISH HAI 19-33: 57.6 FOSK: ISH HAI 19-33: 57.6 FOSK: ISH HAI 19-33: 57.6 FOSK: ISH HAI 19-33: 57.6 FOSK: ISH HAI 19-33: 57.6 FOSK: ISH HAI 19-33: 57.6	7 Totals)	74 2 1 1 1 1 1 1 1 1 1 1 1 1 1 1 1 1 1 1	3-p FG	7 CA 2 O O O O I I O O O O O O O O O O O O O	FT 0 1 5 0 0 5 0 0 1 3 0 0 4 0 0 0 0 0 0 0 0 0 0 0 0 0 0 0 0	FTA 0 2 5 0 1 6 0 5 0 5 0 5 0 5 0 7 1 7 1 7 1 7 1 7 1 7 1 7 1 7 1 7 1 7	0 2 0 0 0 0 15 Gar Gar Gar Gar Gar Gar Gar Gar Gar Gar	4 3 6 1 2 3 1 1 1 1 7 7 35	7 9 2 2 5 1 5 1 2 1 1 3 0 7 50	2 1 2 0 3 1 0 0 1 0 2 0 15 56.8 42.7 73.	7 9 15 17 15 9 4 11 0 3 6 0 14 2	2 0 Z 5 5 1 1 1 3 0 1 0 0 0 0 0 0 0 0 0 0 0 0 0 0	/ 2 0 0 1 / 1 2 1 0 0 0 2 0 0 1 / 1 1 0 0 0 0 0 0 0 0 0 0 0 0 0 0	0 0 3 0 0 0 1 2 0 0 0 0 0 0 0 0 0 0 0 0 0 0 0	1 0 3 0 0 2 0 0 0 0 0 0 0 0 0 0	19 24 20 19 19 12 16 15 11 9 13 5 13 5
10 No. 31 34 00 21 14 03 33 24 04 11 35 56 40	THE MARY CARDLINA BAINA NESS. BAINA NESS. BORNE LYNCH ERIC MONTERS BORNE DILLIAMS DEBAICK PHELPS BAT SILLIAMS HEARIK ROBL KETIN SALVA BAI DAMES CALABRIA LARY DAYS SOTT CHEKRY TRANTS STREHENSON MATT WENTEROM EO GET TOTALS L FOSK: tahaal 1,23: 57.6 FOSK: tahaal 3. 2: 50.57.6 TOTALS	7 Totals)	74 2 1 7 1 1 7 1 1 1 1 1 1 1 1 1 1 1 1 1 1	300 FG I O O O O O O O O O O O O O O O O O O	7 PRGA 2 0 0 0 5 1 1 0 0 1 2 1 1 0 0 0 1 1 2 1 1 1 1 1 1	FT 0 1 5 0 0 5 0 0 3 3 0 0 1 3 0 0 4 4 0 0 22 56./ 37.5 72 sco	FTA 0 2 5 0 1 6 0 5 0 0 5 0 0 5 0 0 5 0 0 7.	0 2 0 0 0 0 0 0 0 0 0 0 0 0 0 0 0 0 0 0	4 3 6 1 2 3 1 1 1 1 1 1 0 7 7 35 me_me_me_cos	7 9 2 2 5 1 5 1 2 1 1 3 0 7 50	2 1 2 0 3 1 0 3 0 1 0 2 0 1 5 5 6 6 6 7 9 9 9 9 9 9 9 9 9 9 9 9 9	7 9 15 17 15 9 4 11 0 3 6 0 14 2	1 2 0 Z 5 5 1 1 1 3 0 1 0 0 0 0 0 0 0 0 0 0 0 0 0 0	/ 2 0 0 1 / 1 2 1 0 0 0 0 0 0 1 / 1 l eadba	0 0 0 0 0 0 0 0 0	1 0 3 0 0 2 0 0 2 0 0 0 0 0 0 0	19 24 20 19 19 12 16 15 11 9 13 5

٠.	FICIAL NCAA, BASKETBAI		0 v 0		0=	Dot	e _3	la l				1 4		4	٠. ١	h/	
	FICIAL NUAA, BASKE I BAI ITORS (Last name, first) (Indicate												WREN		y, Sta		w.
	Team EAST CAROLINA (13-17)	To	FGA		point	FT	FTA		i de la constantina		PF	TP	A		BLK		MIN
	CURLEY YOUNG	5	13	PG O	4	0	0	<u>on</u>	Det.	Tot.	2	10	r ,	1	0	0	-
	ANTON GILL	3	10	6	2	0	1	3	2		2	6	1	6	6	6	28
	IKE COPELAND	0	2	6	0	1	2	<u> </u>	5	7	4	1	2	1	0	2	32
	LESTER LYONS	8	11	5	6	6	6	0	2	2	4	27	4	1	1	1	37
	KAREEM RICHARDSON	4	9	2	4	0	0	0	-	1	4	10	3	4	0	0	27
	RONNELL PETERSON	· Z	5	2	4	0	0	1	,	2	7	6	1	2	0	0	18
	JAMES LENIS	1	3	0	Δ.	Z	4	2		5	2	4	0	1	0	1	22
	WILBURT HUNTER	0	3	0	1	1	2	0	1	1	7	7	0	0	0	1	10
	GREG JAMES		-	-	-	<u></u>	-	_	÷	Ė	-	-	_	-	-	<u> </u>	1
	KEVIN ARMSTRONG	-	+-	-	-	_	-	-	-	-	-	-	-	-	-	-	-
	SIMPSON TOLIVER		É	-	-	-	_	-	-		-	-	=	-	1	-	-
	DON DOUGLAS	-	-	-	-	-	_	-	-	-	_	-	-	-		-	-
	T. J. LONG	-	-	-	_	_	_	-	-	-	-	-	=	-	-	-	=
-	1. J. LONG	-		-	-	_	-	-	F		-	-	-	-	-	-	-
_	TEAM REBOUNDS (Included in Tot	tals)					-	2	2	4	-	<u> </u>	AM	-	_	_	_
_	TOTALS	23	56	9	21	10	15	_	_	31	20	45	_	11	1	5	240
_	AL FG%: 1st half /3-32 = 40.6%		2nd ha					Gar			11.1			eadba	_		240
Pt T% ION	FG%: 1st half <u>5-/0: 56.0%</u> : 1st half <u>3-6: 50.0%</u> AE (Last name, first) (Indicate star	ters b	2nd ha 2nd ha y posi	alf _4 alf _7 ition o	/- // : - 9 : or with	36. 77.	49. 8%		ne _		12.9 14.7	7.	_ ^	eboun		-/	
-Pt T% ION	FG%: 1st half <u>5-/0:50.0%</u> : 1st half <u>3-6:50.0%</u>	ters b	2nd ha 2nd ha y posi	alf 4	/- // : - 9 : or with	77. an a	47. 82 steris	Gar k)	ne _			72 TP	_ n	TO		S	MIN
-Pt T% ION Io.	FG%: 1st half <u>5-/0: 56.0%</u> : 1st half <u>3-6: 50.0%</u> AE (Last name, first) (Indicate star	ters b	2nd ha 2nd ha y posi	alf _4 alf _7 ition o	/- // : - 9 : or with	77. an a	47. 82 steris	Gar k)	ne _ ne _ boun		4.7	7.	_		ds	S	MIN 26
Pt T% ION Io.	FG%: 1st half 5-10: 50.0%. 1st half 3-6: 50.0%. ME (Last name, first) (Indicate star Team NORTH CAROLINA (29-4)	ters b	2nd ha 2nd ha y posi i FG FGA	alf 4 alf 7 ition o	- //: - 9: or with	77. an a	8% steris	Gar k) Pr	ne _ ne _ boun	ts Tot.	4.7	72 TP	A	то	ds	-	
-Pt T% ION Io. 31	FG%: 1st half 5-10: 50.0%. 1st half 3-6: 50.0%. AE (Last name, first) (Indicate star) Taum MORTH CAROLINA (29-4) BRIAN REESS	ters b	2nd ha 2nd ha y posi FG FGA	alf _4 alf _7 ition o	r with	34. 77. an a FT	8% steris FTA	Gar k) Pi Off.	ne _ ne _ bount Det.	Tot.	PF 1	TP //	A 5	то	BLK	1	26
Pt T% 10N No. 31 34 20	FG9s: 1st half 5-10: 50.0%: 1st half 3-6: 50.0%: 1st half 3-6: 50.0%: 1st half 3-6: 50.0%: 1st half 3-6: 50.0%: 1st half 3-6: 50.0%: 1st half 5-10: 50.0%:	ters b	2nd ha 2nd ha y posi i FG 7	alf 4	- //: - 9: or with	77. an a FT 5	87 steris FTA 6	Gar k) Off.	ne _ ne _ bour	Tot.	PF 1	TP 11 15	A 5 2	то У 2	BLK	0	26 30
Pt T% 10N No. 31 34 00 21	F. F. St half 5-10: 50.0%. Ist half 3-16: 50.0%. ME (Last name, first) (Indicate star The MOSTAL CARCLINA (29-4) BRIAN REESS BRIAN REESS BOTHER HYDER ELL MONTROSS BOTHER HYDER HEMRIK ROOL	ters b	2nd ha 2nd ha y posi FGA 7 9	alf 4 alf 7	7- 11: - 9: or with one FGA 2 0	77. an a FT 5	97. 87. sterisi FTA 6 2	Gark) Pi Off. 1 3	ne _ ne _ bount Det. 1	Tot. 2 8 9	PF 1 0 2	TP 11 15	A 5 2 2	TO 4 2 1	BLK	0 2	26 30 33
Pt T% HOM No. 31 00 00 03	FOSIC: Ist half _5-10: 56.0%. Ist half _3-1: 50.0%. IE (Last name, first) (Indicate star law. NORTH CREATING (29-4)) Brian RESSE CERKE LYNCH EALE MIONTRES DAMES NILLMAN HERRIN ROPL Pay SULLIVAN	ters b	2nd ha 2nd ha 2nd ha y posi FGA 7 9	alf 4 alf 7	7- 11: - 9: or with own: FGA 2 0 0	34.0 77. an a FT 5 1 5	steris FTA 6 2 7	Gark) Off. 1 3	ne _ ne _ bet. 7	Tot. 2 8 9 2	PF 1 0 2 0	TP 11 15 17	A 5 2 2 0	TO 4 2 2 0	BLK 1 2 0	0 2	26 30 33 24
Pt T% HON No. 31 34 00 21 05 03 24	FOSIC: 14 half 5-10: 56.0 %. E(Last name, first) (Indicate star JAME (Last name, first) (Indicate star JAME (Last name, first) E(Last Name, first) Herker, Kool Pat Sullivan Danne Chilabaia	ters b	2nd ha 2nd ha y posi i FGA 7 9 9	alf 4 alf 7	7- 11: - 9: or with one FGA 2 0 0 9	36.0 77. an a FT 5 1 5 0 3	97. 82. sterisi FTA 6 2 7 0 3	Gark) Ri Off. 1 3 0	ne bount Det. 1	7 Tot. 2 8 9 2 0 1 0	PF 1 0 2 0 2 2 2	TP 11 15 17 9 /0 4 0	A 5 2 2 0 4	TO 4 2 1 0 0	BLK 1 2 0	0 2 1	26 30 33 24 25
Pt T% HOM No. 31 34 00 21 05 03 24 33	FOSIC: 1st half 5-10: 56.0 ft. Ist half 3-5: 56.0 ft. IE (Last name, first) (Indicate star """" MORTH CARGLINA (29-4) BERNAN RESSE GENERE LYHEN EFLL PÜGNYASS HEMBUR KODL PLY DULLYAM DANTE CALGRAIA KÖNN ÖRLNA BOEL	Total 3 3 0 0 0 2	2nd hs 2nd hs 2nd hs y posi y posi FGA 7 9 9 9 5 0 1	alf _4 alf _7 al	7- 11: - 9: or with out FGA 2 0 0 9 2 0 1 0 0	36.4 77. an a FT 5 1 5 0 3	97. 82. sterisi FTA 6 2 7 0 3	Gar k) 0E. 1 1 3 0 0	ne _ ne _ ne _ ne _ ne _ ne _ ne _ ne _	Tot. 2 8 9 2 0 1	PF 1 0 2 0 2 0 2 0	TP 11 15 17 9 10 4 0 8	A 5 2 2 0 4 1	TO 4 2 1 0 0 1	BLK 1 2 0 0	1 0 2 1 0 1	26 30 33 24 25 14 12 13
Pt T% HOM No. 31 34 00 21 05 03 24 14	FOSIC: Lat half 5-10: 56.0 %. Is thalf 3-1: 56.0 %. IE (Last name, lirst) (Indicate star law. Mosty. Caselina (29-4)) Berna Reser Correct Lyrica (2000) George Lyrica (2000) Berna Reser Lyrica (2000) Berna Reser Lyrica (2000) Berna Reser Lyrica (2000) Berna Reser Lyrica (2000) Berna Reser Lyrica (2000) Berna Reser Lyrica (2000) Berna Reser Lyrica (2000) Berna Reser Lyrica (2000) Berna Reser Lyrica (2000) Berna Calabaia (2000) Berna Calabaia (2000) Berna Calabaia (2000) Berna Calabaia (2000) Berna Calabaia (2000) Berna Calabaia (2000) Berna Calabaia (2000) Berna Calabaia (2000) Berna Calabaia (2000) Berna Calabaia (2000) Berna Calabaia (2000) Berna Calabaia (2000) Berna Calabaia (2000) Berna Reser (2000) Bern	Ters b Total Fa 3 7 6 3 0 0 2 3	2nd ha 2nd ha 2nd ha y posi FGA 7 9 9	alf _4 alf _7 alf _7 alf _7 alf _7 alf _9 al	7- 11 = 9 = or with one FGA 2 0 0 9 2 1	34.0 77. an a FT 5 0 3 4	97. 87. sterisl FTA 6 2 7 0 3 4	Gar k) Ri OR. 1 1 3 0 0 0	ne _ ne _ ne _ ne _ ne _ ne _ ne _ ne _	7 Tot. 2 8 9 2 0 1 0	PF 1 0 2 0 2 0 2	TP 11 15 17 9 /0 4 0 8	A 5 2 2 0 4 1 1	TO 4 2 1 0 0 1 0	BLK 1 2 0 0 0	1 0 2 1 0	26 30 33 24 25 14 12 13
Pt T% HON No. 31 34 00 21 05 03 24 33 14 04	FOSIC: Is half 5-10: 56.0%. Is that 3-5: 56.0%. IE (Last name, first) (Indicate star miss. Mosty). RE (Last name, first) (Indicate star miss. Mosty). REIL MINISTER (1994). REIL M	Total 3 3 0 0 0 2	2nd hs 2nd hs 2nd hs y posi y posi FGA 7 9 9 9 5 0 1	alf _4 alf _7 alf _7 alf _7 alf _7 alf _9 al	7- 11: - 9: or with out FGA 2 0 0 9 2 0 1 0 0	34.0 77. an a FT 5 0 3 4 0 4	97. 82. sterisi FTA 6 2 7 0 3 4 0	Gar k) 0E. 1 1 3 0 0	ne _ ne _ ne _ ne _ ne _ ne _ ne _ ne _	58 Tot. 2 8 9 2 0 1	PF 1 0 2 0 2 0 2 1	TP 11 15 17 9 /0 4 0 8 6 3	A 5 2 2 0 4 1	TO 4 2 1 0 0 1 0 0	BLK 1 2 0 0 0	1 0 2 1 0 1	26 30 33 24 25 14 12 13
Pt T% HON No. 31 34 00 21 05 03 224 04 11	FOSIC: Is half 5-10: 56.0 %. Is that 3-5: 56.0 %. IE (Last name, first) (Indicate star INDICATED ARRELINA (29-4) BERNAN RESSE GERKEE LYHEN EALL PHOWNESS DAMALO WHULMANS HEMUK ROOL PAT SULLYMAN DANTE CALBRIAN RESWA SALVABERI RESWA SALVABERI RESWA SALVABERI RESWAS SALVABERI RESWAS SALVABERI RESWAS FRETS LARAY DAVIS SOFT CHEERY	Ters b Total Fa 3 7 6 3 0 0 2 3	2nd ha 2nd ha 2nd ha y posi y posi FGA 7 9 9 9 5 0 1	alf _4 alf _7 alf _7 alf _7 alf _7 alf _9 al	7- 11 = 7 = 9 = 10	77. an a FT 5 0 3 4 0 4	97. 82 sterisi FTA 6 2 7 0 3 4 0 4	Gar k) Ri OR. 1 1 3 0 0 0	ne	2 8 9 2 0 1	PF 1 0 2 0 2 0 2 1 1	TP 11 15 17 9 /0 4 0 8	A 5 2 2 0 4 1 1 0 0	TO 4 2 1 0 0 1 0 0 0	BLK 1 2 0 0 0 0	1 0 2 1 0 1 0	26 30 33 24 25 14 12 13 14 1
Ph T% HON No. 31 34 05 03 24 03 14 11 35	FOSIC: Lat half 5-10: 56.0 %. It half 3-6: 56.0 %. IE (Last name, first) (Indicate star Ins. MOSSH CARRIMA (29-4)) BERIAN RESS GERKEE LYMON EAL MICHAELS LAGRAN LAND DATE CALABRIA KEVIN TALVAROR DATE CALABRIA KEVIN TALVAROR DATE CALABRIA KEVIN TALVAROR DATE CALABRIA KEVIN TALVAROR DATE CALABRIA KEVIN TALVAROR DATE TALVAROR TAL	ters b Tool Fg 3 7 6 3 0 0 2 3	2nd ha 2n	alf _4 alf _7 alf _7 alf _7 alf _7 alf _9 al	- = - = - = = =	34. 77. an a a FT 5 0 3 4 0 0 0 0 0	970 872 sterisi FTA 6 2 7 0 3 4 0 4 1	Gar k) 0E. 1 3 0 0 0 1 2	ne _ ne _ ne _ ne _ ne _ ne _ ne _ ne _	7 Tot. 2 8 9 2 0 1 0 4 2 0	PF 1 0 2 0 2 0 2 1 1 0 0	TP 11 15 17 9 /0 4 0 8 6 3	A 5 2 2 0 4 1 1 0 0 0 0	TO 4 2 2 0 0 0 0 0 0 0 0	BLK 1 2 0 0 0 0 0 0 0 0 0	1 0 2 1 0 1 0 2	26 30 33 24 25 14 12 13
Ph T% HON No. 31 34 05 03 24 03 14 11 35	FOSIC: Is half 5-10: 56.0 %. Is that 3-5: 56.0 %. IE (Last name, first) (Indicate star INDICATED ARRELINA (29-4) BERNAN RESSE GERKEE LYHEN EALL PHOWNESS DAMALO WHULMANS HEMUK ROOL PAT SULLYMAN DANTE CALBRIAN RESWA SALVABERI RESWA SALVABERI RESWA SALVABERI RESWAS SALVABERI RESWAS SALVABERI RESWAS FRETS LARAY DAVIS SOFT CHEERY	1 ters b 1 for far far far far far far far far far fa	2nd hs 2nd hs 2nd hs 2nd hs 3nd Main	- - - - - - - -	34. · · 77. an a a FT 5 1 5 0 3 4 0 0 0 0 0 0	\(\frac{47.}{82}\) steris FTA \(\frac{6}{2}\) 7 0 3 4 0 4 1 0 0	Gar (k) 08. 1 1 3 0 0 0 0 1 2	ne _ ne _ ne _ ne _ ne _ ne _ ne _ ne _	Tot. 2 8 9 2 0 1 0 4 2 0 0 0	PF 1 0 2 0 2 1 1 0 0 0	TP 11 15 17 9 /0 4 0 8 6 3 2	A 5 2 2 2 0 4 1 1 0 0 0 0 0 0	TO	BLK 1 1 2 0 0 0 0 0 0 0 0 0 0 0 0 0 0 0 0 0	1 0 2 1 0 1 0 0 2	26 30 33 24 25 14 12 13 14 1	
Ph T% HON No. 31 34 05 03 24 03 14 11 35	FOSIC IS THAT 5-10: 56.0 °T. IS THAT 3-5: 56.0 °T. HE (Last name, first) (Indicate star """ MORTH CARGLINA (29-4) BERIAN RESSE GENERE LYHEN EFLE MICHTENS HEMINK ROOL PAT SULLYAN DANTE CALABRIA KEVIN SALVA BOAL PERLES LARAY DAVIS KOTT (HEREY TRATIS STEPHENSON MATT WESTROON PLATS STEPHENSON MATT WESTROON	7 ters b 7 t	2nd ha 2n	Main	- - - - - - - -	34.· 77. an a FT 5 0 3 4 0 0 0 0	17. 82. steris FTA 6. 2. 7. 0. 3. 4. 0. 4. 1. 0. 0. 0. 0. 0.	Gar k) n or. l l 3 0 0 0 0	The	Tot. 2 8 9 2 0 1 0 4 2 0 0 0 1	PF 1 0 2 0 2 1 1 0 0 0 0 0	TP 11 15 17 9 10 4 0 8 6 3 2 0	A 5 2 2 0 4 1 1 0 0	TO 4 2 1 0 0 0 0 0 0 0 0 0 0 0 0 0 0 0 0 0 0	BLK 1 2 0 0 0 0 0 0	1 0 2 1 0 1 0 0 2 0 0	26 30 33 24 25 4 12 13 14 1 3
Ph T% HON No. 31 34 05 03 24 03 14 11 35	FOSIC: Lat half 5-10: 56.0 %. Ish half 3-6: 56.0 %. E (Last name, first) (Indicate star) III. Norther Cappina (29-4) BERIAN RESS GERGE LYNCH GANLO MILLIANS HAGINER RODE DATE CALABRIA KEVIN TALVAN DATE CALABRIA KEVIN TALVAN DATE (CHARRIA LARA) DAVIS SOTT (BERKY THATIS STEPHORSON MATT WESSTAM MATT WESSTAM TEAM REBOUNDS (Included in Total TEAM REBOUNDS (Included	7 ters b 7 t	2nd ha 2n	Main	- - - - - - - -	34.· 77. an a FT 5 0 3 4 0 0 0 0	17. 82. steris FTA 6. 2. 7. 0. 3. 4. 0. 4. 1. 0. 0. 0. 0. 0.	Gar (k) 0H. 1 1 3 0 0 0 1 2 0	ne _ ne _ ne _ ne _ ne _ ne _ ne _ ne _	2 8 9 2 0 1 0 4 2 0 0 0 0	PF 1 0 2 0 2 1 1 0 0 0 0 0	TP 11 15 17 9 10 4 0 8 6 3 2 0 0 0	A 5 2 2 0 4 1 1 0 0	TO 4 2 1 0 0 0 0 0 0 0 0 0 0 0 0 0 0 0 0 0 0	BLK 1 2 0 0 0 0 0 0	1 0 2 1 0 1 0 0 2 0 0	26 30 33 24 25 4 12 13 14 1 3
T% HON No. 31 34 00 21 05 03 24 04 11 35 55	FOSIC: Is half 5-10: 56.0%. Is that 3-5: 56.0%. E (Last name, first) (Indicate stan image) for the first of	ters b Tool 7 3 7 6 3 0 0 2 3 1 0 0 2 3 1 2 9	2nd ha 2n	1	- - - - - - - -	36.1 77. an a FT 5 1 5 0 3 4 0 0 0 0 0	47. 82. sterisi FTA 6. 2. 7. 0. 3. 4. 0. 0. 0. 0. 0. 0. 0. 0. 0. 0. 0. 0. 0.	Gar k) n or. l l 3 0 0 0 0	The	2 8 9 2 0 1 0 4 2 0 0 0 1 5 34	PF 1 0 2 0 2 1 1 0 0 0 0 0 0 0 9	TP 11 15 17 9 10 4 0 8 6 3 2 0 0 0	A 5 2 2 0 4 1 1 0 0	TO	BLK 1 2 0 0 0 0 0 0	1 0 2 1 0 1 0 0 2 0 0	26 30 33 24 25 4 12 13 14 1 3
T% 10N 10N 10N 10N 10N 10N 10N 10N 10N 10N	FOSIC IS THAT 5-10: 56.0%. FOSIC IS THAT 3-10: 56.0%. ELLAST LARGE INTS. ((Indicate station) in the state of the state o	ters b Tool 760 760 760 760 760 760 760 760 760 760	2nd ha 2n	1 1 1 1 1 1 1 1 1 1	- - - - - - - -	36.0 77. an a FT 5 1 5 0 3 4 0 0 0 0 0 0 0	47. 82 steris FTA 6 2 7 0 3 4 0 4 1 0 0 0 0 0 0 0 0 0 0 0 0 0 0 0 0	Gar (k)	The	2 8 9 2 0 1 0 4 2 0 0 0 1 5 34 5	PF 1 0 2 0 2 1 1 0 0 0 0 0 0 0 0 0 0 0 0 0	TP 11 15 17 9 10 4 0 8 6 3 2 2 0 0 0	A 5 2 2 2 0 4 1 1 0 0 0 0 0 0 0 0 0 0 0 0 0 0 0 0	TO	BLK 1 1 2 0 0 0 0 0 0 0 0 0 0 0 0 0 0 0 0 0	1 0 2 1 0 1 0 0 2 0 0 0	26 30 33 24 25 14 12 3 14 1 3
T% 10N 10N 10N 10N 10N 10N 10N 10N 10N 10N	FOSIC IS THAT 5-10: 56.0%. FOSIC IS THAT 3-5.00.7%. E (LAST NAME, FIRST) (INDICATE STATE ME (MASTH CARSHIMA (29-4)) REIM RESS GEORGE LYMCH EFLU MIDDYROSS GEORGE LYMCH EFLU MIDDYROSS MASTE CHILLIAM DATE CALABRIA KSYM SALVARORI KSYM SALVARORI FERRE PHETS LARAY DAVS SCOTT CREEN TEAM REBOUNDS (INDICATED IN TOTALS UL GONG IST HAM (5-3): 58.17. TOTALS UL GONG IST HAM (5-3): 58.17.	ters b Total T	2nd he 2n	1	- - - - - - - -	36.1 77. an a FT 5 1 5 0 3 4 0 0 0 0 0 0 0	47. 82 steris FTA 6 2 7 0 3 4 0 4 1 0 0 0 0 0 0 0 0 0 0 0 0 0 0 0 0	Garres Ga	The	2 8 9 2 0 1 0 0 0 1 5 34 5 3	PF 1 0 2 0 2 1 1 0 0 0 0 0 0 0 0 0 0 0 0 0	TP 11 15 17 9 /0 8 6 3 2 0 0 0	A 5 2 2 2 0 4 1 1 0 0 0 0 0 0 0 0 0 0 0 0 0 0 0 0	TO 4 2 1 0 0 0 0 0 0 0 0 0 0 0 0 0 0 0 0 0 0	BLK 1 1 2 0 0 0 0 0 0 0 0 0 0 0 0 0 0 0 0 0	1 0 2 1 0 1 0 0 2 0 0 0	26 30 33 24 25 14 12 3 14 1 3
Pt T% 100 No. 31 34 00 21 05 03 14 04 11 35 55 00 T/-Pt. T%:	FOSIC 18 half \$\frac{5}{2} \cdot 0.76. Is that 3 = \frac{5}{2} \cdot 0.76. IE (Last name, first) (Indicate star 18.56) IE (Last name, first) (Indicate star 18.56) IE (Last name, first) (Indicate star 18.56) IE (Last name, first) (Indicate star 18.56) IE (Last name, first) (Indicate star 18.56) IE (Last name, first) (Indicate star 18.56) IE (Last name, first) ters b Total T	2nd ha 2n	1	- - - - - - - -	36.1 77. an a FT 5 1 5 0 3 4 0 0 0 0 0 0 0 0 0 22 50.0 50.0 77.	47. 82 steris FTA 6 2 7 0 3 4 0 4 1 0 0 0 0 0 0 0 0 0 0 0 0 0 0 0 0	Garr Garr Garr Garr	7 6 2 0 1 0 0 0 0 1 2 2 2 2 3 1 1 1 1 1 1 1 1 1 1 1 1 1 1	2 8 9 2 0 1 0 0 0 1 5 34 5 3	PF 1 0 2 0 2 1 1 0 0 0 0 0 0 0 0 0 0 0 0 0	TP 11 15 17 9 /0 8 6 3 2 0 0 0	A 5 2 2 2 0 4 1 1 0 0 0 0 0 0 0 0 0 0 0 0 0 0 0 0	TO	BLK 1 1 2 0 0 0 0 0 0 0 0 0 0 0 0 0 0 0 0 0	1 0 2 1 0 0 0 0 0 0	26 30 33 24 25 14 12 3 14 1 3	
Pt Pt Pt Pt Pt Pt Pt Pt Pt Pt Pt Pt Pt P	FOSIC 18 half \$\frac{\sigma}{5} \cdot 0.7 \text{ (2.5 to 0.7)}\$ #E (Last name, lints) (Indicate star) ***********************************	ters b b Foot Fra 3 3 7 6 3 3 0 0 2 3 1 1 0 0 0 2 3 2 9 2 9 2 9 3 1 1 0 0 0 1 1 1 1 1 1 1 1 1 1 1 1 1 1	2nd ha 2nd ha 2nd ha in Po Foa 7 9 9 1 4 6 1 1 0 1 2nd ha 2nd ha 2nd ha 2nd ha 2nd ha	1	- - - - - - - -	36 77. an a FT 5 0 3 4 0 0 0 0 0 0 0 0 0 0 0 0 0 0 0 0 0	47. 82 steris FTA 6 2 7 0 3 4 0 4 1 0 0 0 0 0 0 0 0 0 0 0 0 0 0 0 0	Garr Garr Garr Garr Garr Garr Garr Garr	Det Det	2 8 9 2 0 1 0 4 2 0 0 0 1 5 34 5 3 3 5 5	PF 1 0 2 0 2 1 1 0 0 0 0 0 0 0 0 0 0 0 0 0	TP 11 15 17 9 /0 4 0 8 6 3 2 0 0	A 5 2 2 2 0 4 1 1 0 0 0 0 0 0 0 0 0 0 0 0 0 0 0 0	TO	BLK 1 1 2 0 0 0 0 0 0 0 0 0 0 0 0 0 0 0 0 0	1 0 2 1 0 0 0 0 0 0 0 0 0 0 0 0 0 0 0 0	26 30 33 24 25 14 12 3 14 2 200

TORS (Last Name, Fire	Tot			OINT		-		ebou				П	1	1		_	
NORTH CAROLINA	FG	FGA	FG	FGA	FT	FTA	OFF			PF	TP	1 1	A	TO	BLK	s	TIM
Reese, Brian	2	6	0	0	4	4		3	3	4	8	П	1	3	0	0	24:
Lynch, George	3	6	0	0	3	4	4	6	10	4	9	П	3	1	0	1	34:
Montross, Eric	8	11	0	0	5		5	7	12	3	21	П	0	0	2	0	32:
Davis, Hubert	9	20		5	2	2	0	2	2	1	21	П	0	1	0	0	39:
Phelps, Derrick	2	9	0		- 2	2	2	2	4	3	6	П	5	5	0	1	37:
Rodl, Henrik	2	4	0	1	0	0	1	2	3	2	4	П	2	2	0	1	17:
Salvadori, Kevin	0	0	0	0	2	2	0	4	4	0	2	П	0	1	3	0	8:
Sullivan, Pat	1	1	0	0	0	0	1	0	1	0	2	П	1	3	0	0	4:
Williams, Donald	0	0	0	0	0	0	0	0	0	0	0	П	0	0	0	0	0:
Wenstrom, Matt	0	0	0	0	0	0	0	0	0	0	0		0	0	0	0	0:
TEAM REBOUNDS (INCLU																	
					18	20	13	26	39	17	73	П	12	16	5	3	20
L FG 1st HALF 14/2																	
INT FG 1st HALF 0/	2	0.0%	2nd	HAL	P 1	/ 6	16.7	1% G/	AME	-	1/ 8	12	.5%	REB	OUNDS	. 1	l
INT FG 1st HALF 0/ THROWS 1st HALF 9/1	0 9	0.0%	2nd	HALL	F 9	/10	90.0)% GI	ME	18	3/ 20	90	.0%				
OHIO STATE	FG	FGA	FG	OINT FGA	FT		OFF		TOT		TP	П	A	TO		s	
(Last Name, First) OHIO STATE Jent, Chris Brown, Jamaal Funderburke, L. Jackson, Jim Baker, Mark Robinson, Bill Davis, Alex Skelton, Jamie Dudley, Rickey			FG 3 1 0 0 0 0 0 2	FGA 7 3 0 5 0 0 2	FT 2 3 3 1 0 0 0 0 0 0 0	2 4 4 2 1 0 0		DEF 3 2 2 2 1 0 2 2 0		PF 1 3 2 3 1 1 1 1 1 1 1 1	TP 15 6 21 18 6 0 0 14		A 0 1 5 8 0 2 0	TO 0 1 1 0 0 1 1 2 0 0 0 0 0 0 0 0 0 0 0 0	0	S 0 1 2 2 1 0 1	30: 20: 35: 36: 33: 6: 6:
OHIO STATE Jent, Chris Brown, Jamaal Frunderburke, L. Jackson, Jim Baker, Mark Robinson, Bill Davis, Alex Skelton, Jamie Dudley, Rickey TEAM REBOUNDS (INCLU	FG 5 1 9 8 3 0 0 6 0 DED DED	16 5 14 17 10 1 2 10 0	FG 3 1 0 0 0 0 0 0 0 0 0 0 0 0 0 0 0 0 0 0	FGA 7 3 0 5 0 0 2 5 0	2 3 3 1 0 0 0	2 4 4 2 1 0 0	OFF 3 2 5 5 0 1 1 1	DEF 3 2 2 2 1 0 2 2 0 2	7 7 1 1 3 3 3 1 3	1 3 2 3 1 1 1 1	15 6 21 18 6 0 0		0 1 1 5 8 0 2	0 1 0 2 1 0 1 2	0 0 1 1 0 0	0 1 2 2 1 0 1	30: 20: 35: 36: 33: 6: 6: 19:
OHIO STATE Jent, Chris Brown, Jamaal Funderburke, L. Jackson, Jim Baker, Mark Robinson, Bill Davis, Alex Skelton, Jamie Dudley, Rickey TRAM REBOUNDS (INCLU TOTALS	FG 5 1 9 8 3 0 0 6 0 DED 32	16 5 14 17 10 1 2 10 0 10 0 10 75	FG 3 1 0 0 0 0 0 0 0 0 0 0 0 0 0 0 0 0 0 0	FGA 7 3 0 5 0 0 2 5 0	FT 2 3 3 1 1 0 0 0 0 0 0 0 0 0 0 0 0 0 0 0 0	2 4 4 2 1 0 0 0	OFF 3 2 5 5 0 1 1 1 1 20	DEF 3 2 2 2 1 0 2 2 0 2 16	77 7 7 1 1 3 3 3 1 3	1 3 2 3 1 1 1 1	15 6 21 18 6 0 0 14 0		0 1 1 5 8 0 2 0	0 1 0 2 1 0 1 2 0	0 0 1 1 0 0 0	0 1 2 2 1 0 1 1 0	30: 20: 35: 36: 33: 6: 6: 19:
OHIO STATE Jent, Chris Brown, Jamaal Frunderburke, L. Jackson, Jim Baker, Mark Robinson, Bill Davis, Alex Skelton, Jamie Dudley, Rickey TEAM REBOUNDS (INCLU TOTALS L FG 1st HALF 14/3	FG 5 1 9 8 3 0 0 6 0 DED 32 9 35	FGA 16 5 14 17 10 1 2 10 0 8N TO 75	FG 3 1 0 0 0 0 0 0 0 0 0 0 0 0 0 0 0 0 0 0	FGA 7 3 0 5 0 2 5 0 8 1 HALI	FT 2 3 3 1 1 0 0 0 0 0 0 0 0 0 0 0 0 0 0 0 0	2 4 4 2 1 0 0 0 0	OFF 3 2 5 0 1 1 1 20 50.0	DEF 3 2 2 2 1 0 2 2 0 2 16	TOT 6 4 7 7 1 1 3 3 1 3 3 4 1 3	1 3 2 3 1 1 1 1 1 1 1 1 1 1	15 6 21 18 6 0 0 14 0	42	0 1 1 5 8 0 2 0 0	0 1 0 2 1 0 1 2 0	0 0 1 1 0 0 0 0	0 1 2 2 1 0 1 1 0	30: 20: 35: 36: 33: 6: 19: 11:
OHIO STATE Jent, Chris Brown, Jamaal Frunderburke, L. Jackson, Jim Baker, Mark Robinson, Bill Davis, Alex Skelton, Jamie Dudley, Rickey TEAM REBOUNDS (INCLU TOTALS L FG 1st HALF 14/3 INT FG 1st HALF 14/3	FG 5 1 9 8 3 0 0 6 0 0 DED 32 9 35 1 18	FGA 16 5 14 17 10 1 2 10 0 8 10 75 3.2%	7 2nd 2nd	FGA 7 3 0 5 0 2 5 0 8) 22 HALL	FT 2 3 3 1 1 0 0 0 0 0 0 0 0 0 0 0 0 0 0 0 0	2 4 4 2 1 0 0 0 0 0 736 /11	OFF 3 2 5 0 1 1 1 20 50.0 45.5	DEF 3 2 2 2 1 0 2 2 0 2 16	77 7 7 1 1 3 3 1 3 36 ME	1 3 2 3 1 1 1 1 1 1 1 1 1 1	15 6 21 18 6 0 0 14 0 80 2/ 75 2/ 22	42 31	0 1 1 5 8 0 2 0 0	0 1 0 2 1 0 1 2 0	0 0 1 1 0 0 0 0	0 1 2 2 1 0 1 1 0	30: 20: 35: 36: 33: 6: 19: 11:
OHIO STATE Jent, Chris Brown, Jamaal Funderburke, L. Jackson, Jim Baker, Mark Robinson, Bill Davis, Alex Skelton, Jamie Dudley, Rickey TEAM REBOUNDS (INCLU TOTALS L FG 1st HALF 14/3 INT FG 1st HALF 14/3	FG 5 1 9 8 3 0 0 6 0 0 DED 32 9 35 1 18	FGA 16 5 14 17 10 1 2 10 0 8 10 75 3.2%	7 2nd 2nd	FGA 7 3 0 5 0 2 5 0 8) 22 HALL	FT 2 3 3 1 1 0 0 0 0 0 0 0 0 0 0 0 0 0 0 0 0	2 4 4 2 1 0 0 0 0 0 736 /11	OFF 3 2 5 0 1 1 1 20 50.0 45.5	DEF 3 2 2 2 1 0 2 2 0 2 16	77 7 7 1 1 3 3 1 3 36 ME	1 3 2 3 1 1 1 1 1 1 1 1 1 1	15 6 21 18 6 0 0 14 0	42 31	0 1 1 5 8 0 2 0 0	0 1 0 2 1 0 1 2 0	0 0 1 1 0 0 0 0	0 1 2 2 1 0 1 1 0	30: 20: 35: 36: 33: 6: 6: 19: 11:
OHIO STATE Jent, Chris Brown, Jamaal Frunderburke, L. Jackson, Jim Baker, Mark Robinson, Bill Davis, Alex Skelton, Jamie Dudley, Rickey TEAM REBOUNDS (INCLU TOTALS L FG 1st HALF 14/3 INT FG 1st HALF 2/1 THROWS 1st HALF 2/	FG 5 1 9 9 8 3 0 0 0 6 0 0 DED 32 9 35 1 18 2 100	FGA 16 5 14 17 10 1 2 10 0 8 10 75 5 9 %	FG 3 1 0 1 0 0 0 0 2 0 0 TAL 7 2nd 2nd 2nd	FGA 77 3 0 0 5 0 2 5 0 8) 22 HALI HALI	FT 2 3 3 1 1 0 0 0 0 0 0 0 0 0 0 0 0 0 0 0 0	2 4 2 1 0 0 0 0 0 736 /11	OFF 3 2 5 5 0 1 1 1 20 50.0 45.5 63.6	DEF 3 2 2 2 1 0 2 2 0 2 16	77 7 1 1 3 3 3 1 3 3 6 ME ME	1 3 2 3 1 1 1 1 1 1 1 1 1 2 9	15 6 21 18 6 0 0 14 0 80 87 75 7/22 7/13	42 31 69	0 1 1 5 8 0 2 0 0 17 .7% .8%	0 1 0 2 1 0 1 2 0	0 0 1 1 0 0 0 0	0 1 2 2 1 0 1 1 0	30: 20: 35: 36: 33: 6: 19: 11:
OHIO STATE Jent, Chris Brown, Jameal Frunderburke, L. Jackson, Jim Baker, Mark Robinson, Bill Davis, Alex Skelton, Jamie Dudley, Rickey TEAM REBOUNDS (INCLU TOTALS L FG 1st HALF 14/3 INT FG 1st HALF 2/1 THROWS 1st HALF 2/1 THROWS 1st HALF 2/2 CIALS: Don Rutledge, B	FG 5 1 9 9 8 3 0 0 0 6 0 0 DED 32 9 35 1 18 2 100	FGA 16 5 14 17 10 1 2 10 0 8 10 75 5 9 %	FG 3 1 0 1 0 0 0 0 2 0 0 TAL 7 2nd 2nd 2nd	FGA 77 3 0 0 5 0 2 5 0 8) 22 HALI HALI	FT 2 3 3 1 1 0 0 0 0 0 0 0 0 0 0 0 0 0 0 0 0	2 4 2 1 0 0 0 0 0 736 /11	OFF 3 2 5 0 1 1 1 20 50.0 45.5 63.6	DEF 3 2 2 2 1 0 2 2 0 2 16 8 GA	TOT 6 4 7 7 1 1 3 3 3 1 3 3 6 ME ME	1 3 2 3 1 1 1 1 1 1 1 1 2 3 3 7 9	15 6 21 18 6 0 0 14 0 80 2/ 75 2/ 22 2/ 13	42 31 69 ERIO	0 1 1 5 8 0 2 0 0 0	0 2 1 0 1 2 0 1 2 0 DEAL	0 0 1 1 0 0 0 0	0 1 2 2 1 0 1 1 0	30: 20: 35: 36: 33: 6: 19: 11:
OHIO STATE Jent, Chris Brown, Jamaal Frunderburke, L. Jackson, Jim Baker, Mark Robinson, Bill Davis, Alex Skelton, Jamie Dudley, Rickey TEAM REBOUNDS (INCLU TOTALS L FG 1st HALF 14/3 INT FG 1st HALF 2/1 THROWS 1st HALF 2/	FG 5 1 9 9 8 3 0 0 0 6 0 0 DED 32 9 35 1 18 2 100	FGA 16 5 14 17 10 1 2 10 0 8 10 75 5 9 %	FG 3 1 0 1 0 0 0 0 2 0 0 TAL 7 2nd 2nd 2nd	FGA 77 3 0 0 5 0 2 5 0 8) 22 HALI HALI	FT 2 3 3 1 1 0 0 0 0 0 0 0 0 0 0 0 0 0 0 0 0	2 4 2 1 0 0 0 0 0 736 /11	OFF 3 2 5 0 1 1 1 20 50.0 45.5 63.6	DEF 3 2 2 2 2 1 0 0 2 2 16 % GA	TOT 6 4 7 7 7 1 1 3 3 3 1 3 3 6 MME MME SCOROLL	1 3 2 3 1 1 1 1 1 1 1 1 1 2 3 7 9	15 6 21 18 6 0 0 14 0 2/ 75 2/ 75 2/ 13 BY PI 37	42 31 69 ERIO 36	0 1 1 5 8 0 2 0 0 0	0 1 0 2 1 0 1 2 0 DEAI Rebo	0 0 1 1 0 0 0 0	0 1 2 2 1 0 1 1 0	30: 20: 35: 36: 33: 6: 19: 11:
OHIO STATE Jent, Chris Jent, Chris Brown, Jameal Funderburke, L. Jackson, Jim Baker, Mark Robinson, Bill Davis, Alex Skelton, Jamie Dudley, Rickey TEAM REBOUNDS (INCLU TOTALS L FG 1st HALF 14/3 INT FG 1st HALF 2/1 THROWS 1st HALF 2/1 THROWS 1st HALF 2/2 CIALS: Don Rutledge, Benicals: None	FG 5 1 9 9 8 3 0 0 0 6 0 0 DED 32 9 35 1 18 2 100	FGA 16 5 14 17 10 1 2 10 0 8 10 75 5 9 %	FG 3 1 0 1 0 0 0 0 2 0 0 TAL 7 2nd 2nd 2nd	FGA 77 3 0 0 5 0 2 5 0 8) 22 HALI HALI	FT 2 3 3 1 1 0 0 0 0 0 0 0 0 0 0 0 0 0 0 0 0	2 4 2 1 0 0 0 0 0 736 /11	OFF 3 2 5 0 1 1 1 20 50.0 45.5 63.6	DEF 3 2 2 2 2 1 0 0 2 2 16 % GA	TOT 6 4 7 7 7 1 1 3 3 3 1 3 3 6 MME MME SCOROLL	1 3 2 3 1 1 1 1 1 1 1 1 2 3 3 7 9	15 6 21 18 6 0 0 14 0 2/ 75 2/ 22 2/ 13 BY PI 37	42 31 69 ERIO 36	0 1 1 5 8 0 2 0 0 0	0 1 0 2 1 0 1 2 0 DEAI Rebo	0 0 1 1 0 0 0 0	0 1 2 2 1 0 1 1 0	30: 20: 35: 36: 33: 6: 19: 11:
OHIO STATE Jent, Chris Brown, Jameal Frunderburke, L. Jackson, Jim Baker, Mark Robinson, Bill Davis, Alex Skelton, Jamie Dudley, Rickey TEAM REBOUNDS (INCLU TOTALS L FG 1st HALF 14/3 INT FG 1st HALF 2/1 THROWS 1st HALF 2/ CTIALS: Don Rutledge, Benicals: None	FG 5 1 1 9 0 6 0 0 0 0 0 0 0 0 0 0 0 0 0 0 0 0 0	FGA 16 5 14 17 10 1 2 10 0 IN TO 75 5.9% 3.2% Dibl	FG 3 1 0 1 1 0 0 0 0 2 0 0 0 0 0 2 2 nd 2 nd 4 1 1 1 1 1 1 1 1 1 1 1 1 1 1 1 1 1 1	FGA 77 3 0 0 5 0 2 5 0 8) 22 HALI HALI	FT 2 3 3 1 1 0 0 0 0 0 0 0 0 0 0 0 0 0 0 0 0	2 4 2 1 0 0 0 0 0 736 /11	OFF 3 2 5 0 1 1 1 20 50.0 45.5 63.6	DEF 3 2 2 2 2 1 0 0 2 2 16 % GA	TOT 6 4 7 7 7 1 1 1 3 3 3 1 1 3 3 6 MME MME MME SCIROLLI STA	1 3 2 3 3 1 1 1 1 1 1 1 1 1 1 1 1 1 1 1	15 6 21 18 6 0 0 14 0 80 2/ 75 2/ 22 0/ 13 BY P1 37 32	42 31 69 ERIO 36 48	0 1 1 5 8 0 2 0 0 17 .7% .8% .2%	0 11 0 2 1 1 2 0 0 7 DEAR	0 0 1 1 0 0 0 0	0 1 2 2 1 0 1 1 0	30: 20: 35: 36: 33: 6: 19: 11:
OHIO STATE Jent, Chris Jent, Chris Brown, Jamaal Funderburke, L. Jackson, Jim Baker, Mark Robinson, Bill Davis, Alex Skelton, Jamie Dudley, Rickey TEAM REBOUNDS (INCLU TOTALS L FG 1st HALF 14/3 INT FG 1st HALF 2/1 THROWS 1st HALF 2/2 CIALS: Don Rutledge, Benicals: None ndance: 23,124	FG 5 1 1 9 0 6 0 0 0 0 0 0 0 0 0 0 0 0 0 0 0 0 0	FGA 16 5 14 17 10 10 10 10 10 10 10 10 10 10 10 10 10	FG 3 1 0 0 0 0 0 0 2 0 0 0 2 2 0 2 2 2 2 2 2	FGA 77 3 0 0 5 0 2 5 0 8) 22 HALI HALI	FT 2 3 3 3 1 0 0 0 0 0 0 0 0 0 0 0 0 0 0 0 0	2 4 4 2 1 0 0 0 0 0 736 /11 /11	OFF 3 2 5 0 1 1 1 20 50.0 45.5 63.6	DEF 3 2 2 2 2 1 1 0 0 2 2 1 6 % GJP	77 7 1 1 3 3 3 1 1 3 3 3 6 MME MME SCIROLINE STA	1 3 2 2 3 1 1 1 1 1 1 1 1 1 1 1 1 1 1 1	15 6 21 18 6 0 0 14 0 2/ 75 2/ 22 2/ 13 BY PI 37 32 D CH	42 31 69 ERIO 36 48	0 1 1 5 8 0 2 0 0 17 .7% .8% .2%	0 1 1 0 0 2 1 1 0 0 0 0 0 0 0 0 0 0 0 0	0 0 1 1 0 0 0 0	0 1 2 2 1 0 1 1 0	30: 20: 35: 36: 33: 6: 19: 11:



1992 2nd Round vs. Alabama 1992 1st Round vs. Miami (Ohio) 1991 National Semifinal vs. Kansas 1991 Elite 8 vs. Temple

	FICIAL NCAA, BASKETBA TORS (Last name, first) (Indicate					with a	n aste		92		hear	+ 5-	hana	Rouse	d	1	2) T
_	ALABAMA	Tota	II FG	3.0	oint	FT	FTA	Pe	bound	3	PF	TP	A	то	BLK		1
_		FG.	FGA 15	FG 1	FGA 6	1	2	Off. 5	Det.	$\overline{}$		-		-		- 0	
	HORRY, Robert	2	15	1	6	_	0	2	5	8 7	4	14	0	4	3	3	38
	SPREWELL, Latrel MOORE, Cedric	0	5	0	0	7	8	3	1	4	2	5 7	2	0	0	1	38
		1	3	1	3	÷	_	1	_	_	3	_	0	1	0	0	29
	WASHINGTON, E111	9	23	4	13	0	0		1	2	5	3	0	1	0	0	25
	ROBINSON, James	2	7	_	_	-	0	0	3 5	- 4 - 5	3	22	1	2	0	3	40
	CAFFEY, Jason		_	0	0	0	0	-	-	_	1	4	0	0	0	1	20
	RICH, Darby	0	1	0	0	0	0	1	0	1	1	0	2	2	0	0	9
04	RICE, Kenneth	0	0	_0	0	0	0	0	0	0	0	0	0	0	0	0	1
		+											E				
_		+		\vdash		\vdash		\vdash			_						_
_						\vdash		Н			_						_
_	TEAM REBOUNDS (included in	Totale)	_	_		_		0	0	0	_		_	_		_	_
	TOTALS	20	69	7	28	8	10	-	18	_	10	55	5	10	3	9	200
						4	50	Gam	0 /	1/2	8	.250	re	bound	s _ 2		
Т%	FG%: 1st half 2/8 .250 : 1st half 5/6 .833 ME (Last name, rirst) (Indicate sta	arters b	2nd h y posi	tion o	/4 or with	.7	50		e _{	3/1	0	.250 .800		bound	s2		
T% 101	: 1st half 5/ 6 .833	arters b	2nd h	alf _3 tion o	/4	.7	50 sterisi	Gam ()	e _{	3/1	PF			TO	BLK	s	MIN
T% ION No.	: 1st half 5/ 6 .833 ME (Last name, rirst) (Indicate sta	arters b	2nd h y posi	tion o	/4 or with	.7 an a	50 sterisi	Gam	e _{	3/1	0	.800		_		_	MIN 26
T% HOM No. 31	: 1st half 5/ 6 .833 ME (Last name, Tirst) (Indicate statement of the control of the cont	for	2nd h y posi FGA	tion o	r with	an a	50 sterisi	Gam () O#	bound Def.	Tot.	PF	.800 TP	A	то	BLK	s	-
10h No. 31	tst half 5/6 .833 ME (Last name, tirst) (Indicate statement of the CAROLINA REESE, Brian	FG 4 5	2nd h y posi FGA 7 8	alf 3 tion o	r with	.7 an a FT 5 0	sterisi FTA 7 0	Gam () Off. 2 3	6	7 9	0 0 4 4	.800 TP	A 2	то	BLK 1	s 0	26
10h No. 31 34	: 1st half 5/6 833 ME (Last name, rirst) (Indicate str. NORTH CAROLINA REESE, Brian LYNCH, George	FG 4	2nd h y posi FGA 7 8	tion o	y with	an a	sterisl FTA 7	Gam () Off. 2	Def 5	Tot. 7 9 6	0 4	.800 TP 13	A 2 2	TO 1 7	BLK 1 2	S 0 2	26 29
10N No. 31 34 00	State Alf 5/6 833 ME (Last name, rirst) (Indicate struck CAROLINA REESE, Brian LYNCH, George MONTROSS, Eric	FG 4 5	2nd h y posi FGA 7 8	alf 3 tion o	y with	.7 an a FT 5 0	sterisi FTA 7 0	Gam () Off. 2 3	6	Tot. 7 9 6 8 7	0 0 4 4	TP 13 10 12	A 2 2 0	TO 1 7 3	BLK 1 2 0	S 0 2	26 29 27
10h No. 31 34 00 14	1st half 5/6 .832 ME (Last name, rrst) (Indicate str.) NORTH CAROLINA REESE, Brian LYNCH, George MONTROSS, Bric PHELPS, Derrick	5 5 2	2nd h y posi FGA 7 8 8	alf _3 tion c FG 0 0	r with	.7 an a FT 5 0 2	sterisi FTA 7 0 2 4	Gam () Re Off. 2 3 1 1 0	5 6 5 7 4 2	Tot. 7 9 6	0 9 0 4 4	.800 TP 13 10 12 6 16 4	A 2 2 0 6	TO 1 7 3 5	BLK 1 2 0	S 0 2 0	26 29 27 40
10N No. 31 34 00 14 40	isthalf 5/ 6 .832 WE (Last name, urst) (Indicate st. NORTH CAROLINA REESE, Brian LYNCH, George MONTROSS, Eric FHELPS, Derrick DAVIS, Hubert RODL, Henrik	5 2 6	2nd h y posi FGA 7 8 8 9 15 2	0 0 0 0	0 0 0 6 0 0	.7 an a FT 5 0 2 2 4 0 0	50 sterisi 7 0 2 4 6 0	Gam () Re Off. 2 3 1 1 2 2 2 2 2 2	Def 5 6 5 7 4 2 3	7 9 6 8 7 2 5	PF 0 4 1 0 2 1	.800 TP 13 10 12 6 16 4 2	A 2 2 0 6 0	TO 1 7 3 5 1	BLK 1 2 0 1 0 0 0 0	S 0 2 0 1 2 0	26 29 27 40 32 21
10 No. 31 34 00 14 40 05 03 33	isthalf 5/ 6 .832 ME (Last name, irist) (Indicate structure) NORTH CAROLINA REESE, Brian LYNCH, George NONTROSS, Eric PHELPS, Derrick DAVIS, Hubert RODL, Henrik SULLIVAN, Pat SALVADORI, Kevin	5 5 2 6 2 1	2nd h y posi FGA 7 8 8 9 15 2	0 0 0 0 0	0 0 0 0 0 0 0 0 0 0 0 0 0 0 0 0 0 0 0	.7 an a FT 5 0 2 2 4 0 0	50 sterisi 7 0 2 4 6 0	Gam () Re Off. 2 3 1 1 3 0 2	bound Def 5 6 5 7 4 2 3 1	5 Tot. 7 9 6 8 7 2 5 2	PF 0 4 1 0 2 1 3	TP 13 10 12 6 16 4 2 0	A 2 2 0 6 0 1 3 0	TO 1 7 3 5 1 5 0 1	1 2 0 1 0 0 0	S 0 2 0 1 2 0 0 0	26 29 27 40 32 21 10
10 No. 31 34 00 14 40 05 03 33	1st half 5/6 .832 ME (Last name, 1rst) (Indicate str.) NORTH CAROLINA REESE, Brian LYNCH, George MONTROSS, Eric PHELPS, Derrick DAVIS, Hubert RODL, Henrik SULLIVAN, Pat	5 2 6	2nd h y posi FGA 7 8 8 9 15 2	0 0 0 0	0 0 0 6 0 0	.7 an a FT 5 0 2 2 4 0 0	50 sterisi 7 0 2 4 6 0	Gam () Re Off. 2 3 1 1 2 2 2 2 2 2	Def 5 6 5 7 4 2 3	7 9 6 8 7 2 5	PF 0 4 1 0 2 1	.800 TP 13 10 12 6 16 4 2	A 2 2 0 6 0 1 3	TO 1 7 3 5 1 5 0	BLK 1 2 0 1 0 0 0 0	S 0 2 0 1 2 0	26 29 27 40 32 21
10 No. 31 34 00 14 40 05 03 33	isthalf 5/ 6 .832 ME (Last name, irist) (Indicate structure) NORTH CAROLINA REESE, Brian LYNCH, George NONTROSS, Eric PHELPS, Derrick DAVIS, Hubert RODL, Henrik SULLIVAN, Pat SALVADORI, Kevin	5 5 2 6 2 1	2nd h y posi FGA 7 8 8 9 15 2	0 0 0 0 0	0 0 0 0 0 0 0 0 0 0 0 0 0 0 0 0 0 0 0	.7 an a FT 5 0 2 2 4 0 0	50 sterisi 7 0 2 4 6 0	Gam () Re Off. 2 3 1 1 3 0 2	bound Def 5 6 5 7 4 2 3 1	5 Tot. 7 9 6 8 7 2 5 2	PF 0 4 1 0 2 1 3	TP 13 10 12 6 16 4 2 0	A 2 2 0 6 0 1 3 0	TO 1 7 3 5 1 5 0 1	1 2 0 1 0 0 0	S 0 2 0 1 2 0 0 0	26 29 27 40 32 21 10
10 No. 31 34 00 14 40 05 03 33	isthalf 5/ 6 .832 ME (Last name, irist) (Indicate structure) NORTH CAROLINA REESE, Brian LYNCH, George NONTROSS, Eric PHELPS, Derrick DAVIS, Hubert RODL, Henrik SULLIVAN, Pat SALVADORI, Kevin	5 5 2 6 2 1 0 0	2nd h y posi FGA 7 8 8 9 15 2	0 0 0 0 0	0 0 0 0 0 0 0 0 0 0 0 0 0 0 0 0 0 0 0	.7 an a FT 5 0 2 2 4 0 0	50 sterisi 7 0 2 4 6 0	Gam () Re Off. 2 3 1 1 3 0 2	bound Def 5 6 5 7 4 2 3 1	5 Tot. 7 9 6 8 7 2 5 2	PF 0 4 1 0 2 1 3	TP 13 10 12 6 16 4 2 0	A 2 2 0 6 0 1 3 0	TO 1 7 3 5 1 5 0 1	1 2 0 1 0 0 0	S 0 2 0 1 2 0 0 0	26 29 27 40 32 21 10
10 No. 31 34 00 14 40 05 03 33	isthalf 5/ 6 .832 #E (Last name, irist) (Indicate structure) NORTH CAROLINA REESE, Brian LYNCH, George MONTROSS, Eric PHELPS, Derrick DAVIS, Hubert RODL, Henrik SULLIVAN, Pat SALVADORI, Kevin WENSTROM, Matt	5 5 2 6 2 1 0 0	2nd h y posi FGA 7 8 8 9 15 2	0 0 0 0 0	0 0 0 0 0 0 0 0 0 0 0 0 0 0 0 0 0 0 0	.7 an a FT 5 0 2 2 4 0 0	50 sterisi 7 0 2 4 6 0	Gam () () () () () () () () () () () () ()	Def 5 6 5 7 4 2 3 1 0	7 9 6 8 7 2 5 2 1	PF 0 4 4 1 0 2 1 3 0	TP 13 10 12 6 16 4 2 0	A 2 2 0 6 0 1 3 0	TO 1 7 3 5 1 5 0 1	1 2 0 1 0 0 0	S 0 2 0 1 2 0 0 0 0	26 29 27 40 32 21 10
10N No. 31 34 00 14 40 05 03 33 55	List half 5/ 6 .832 ME (Last name, urst) (Indicate structure) NORTH CAROLINA REESE, Brian LYNCH, George MONTROSS, Eric PHELPS, Derrick DAVIS, Hubert RODL, Henrik SULLIVAN, Pat SALVADORI, Kevin WENSTROM, Matt TEAM REBOUNDS (included in total) TOTALS AL FG%: 1st half 14/30 .465 FG%: 1st half 14/30 .465 FG%: 1st half 14/30 .465 FG%: 1st half 14/30 .465 FG%: 1st half 14/30 .465 FG%: 1st half 14/30 .465	Foundation	2nd h y posi y posi FGA 7 8 8 9 15 2 0	aif 3 tion c FG 0 0 0 0 0 0 0 0 0 0 0 0 0	/4 or with ount FGA 0 0 0 0 0 0 6 0 0 0 //22 // 3	.7 an a FT 5 0 2 2 4 0 0 1 1 14 .55 .06	50 sterisi 7 0 2 4 6 0 0 0 2	Gam () () () () () () () () () () () () ()	Def 5 6 5 7 4 2 3 1 0 0 0 0 0 0 0 0 0 0 0 0 0 0 0 0 0 0	8 Tot. 7 9 6 8 7 2 5 2 1 1 2 4 9 9 5 / 5 0 /	PF 0 4 4 1 0 2 1 3 0 0 15 2 2 6 6	TP 13 10 12 6 16 4 2 0 1	A 2 2 0 6 0 0 1 3 0 0 0 0 0 0 0 0 0 0 0 0 0 0 0 0	TO 1 7 3 5 1 5 0 1 0	BLK 1 2 0 1 1 0 0 0 2 0 0	S 0 2 0 1 2 0 0 0 0 0 0 5 3	26 29 27 40 32 21 10 12 3
10 No. 31 34 40 05 03 33 55 5 5 5 5 5 5 6 6 6 6 6 6 6 6 6 6	"Ist half 5/ 6 .832 ME (Last name, irist) (Indicate structure) NORTH CAROLINA REESE, Brian LYNCH, George NONTROSS, Eric PHELPS, Derrick DAVIS, Hubert RODL, Henrik SULLIVAN, Pat SALVADORI, Kevin WENSTROM, Matt TEAM REBOUNDS (Included in TOTALS AL FG%: 1st half 14/30 .467 FG%: 1st half 2/30 .467 FG%: 1st half 0/3 .000	Foundation Fou	2nd h y posi FGA 7 8 8 9 15 2 1 2 0 52 2nd h 2nd h 2nd h 2nd h 2nd h 2nd h	aif 3 tion c FG 0 0 0 0 0 0 0 0 0 0 0 0 0	/4 pr with figure 1	.7 an a FT 5 0 2 2 4 0 0 0 1 1 1 4 .5 0 .66 \$4	50 sterisi FTA 7 0 2 4 6 0 0 2 2 21 00 00 47	Gam () () () () () () () () () () () () ()	Def 5 6 5 7 4 2 3 1 0 0 0 0 0 0 0 0 0 0 0 0 0 0 0 0 0 0	8 Tot. 7 9 6 8 7 2 5 2 1 1 2 4 9 9 5 / 5 0 /	PF 0 4 4 1 0 2 1 3 0 15 2 2 2 6 1 1	TP 13 10 12 6 16 4 2 0 1 1 64 .481	A 2 2 0 6 6 0 1 3 0 0 0 0 1 1 4 4 H	70 1 7 3 5 1 5 0 1 0	BLK 1 2 0 1 0 0 0 2 0 0	S 0 2 0 1 2 0 0 0 0 0 0 5 3	26 29 27 40 32 21 10 12 3

	FICIAL NCAA, BASKETBAL TORS (Last name, first) (Indicate s					Date	3/	30/	91	_ S	ite _	Indi	anap	olis,	Ind	ia	16
No.		Tota	ı FĞ	3-p	gint	FT	FTA	Re	boun	is	PF	ТР	Α	то	BLK	s	
24	1,27-2,7	FG 4	FGA	FG O	FGA 0	1	3	Off.	_	Tot.	4	9	2	2	1	0	0.5
32	Jamison, Alonzo F Maddox, Mike F	4	10	0	0	2	2	2	2	4	3	10	2	3	0	1	25
42	Randall, Mark C	6	11	0	0	4	6	4	7	11	1	16	4	1	0	0	34
03	Brown, Terry G	1	10	1	6	0	0	0	4	4	2	3	1	1	0	1	24
30	Jordan, Adonis G	4	11	2	6	6	13	2	2	4	2	16	7	5	ō	2	36
12	Richey, Patrick	1	1	0	0	2	2	0	1	1	2	4-	0	2	0	0	10
20	Woodbery, Steve	0	0	0	0	2	2	1	0	1	1	2	0	0	0	0	6
22	Tunstall, Sean	1	5	1	2	2	5	1	1	2	2	5	1	2	Ö	1	20
31	Wagner, Kirk	0	1	0	0	0	0	0	1	1	0	0	0	0	0	0	2
34	Scott, Richard	6	9	0	0	2	3	3	3	6	3	14	0	2	0	0	16
54	Johanning, David	0	0	0	0	0	0	0	1	1	0	0	0	0	0	0	0
												П					
	TEAM REBOUNDS (included in To	tals)						5	0	5							
	TOTALS	27	66	4	14	21	36	21	30	51	20	79	17	18	1	5	200
OTA	L FG%: 1st half1638/.421	_	2nd hi	alf _		8/.3		Gam	e _		66/.		_ De	adball			
-Pt.	FG%: 1st half 38/.375		2nd h			/.16	7-	Gam			14/.		_ rel	bounds	·	10	
T%:	1st half 8-13/.615	_	2nd ha	alf	132	3/.5	55	Gam	e _	21	36/.	583	-				
ON	IE (Last name, first) (Indicate start		ith an		isk)			0.	bouni				_				
١o.	N. CAROLINA TAR HEELS		FGA		FGA	FT	FTA		Def.		PF	TP	Α	то	BLK	s	MIN
34	Lynch, George (29-6)	5	8	0	0	3	6	0	5	5	5	13	2	4	0	2	30
44	Fox, Rick	5	22	0	7	3	3	5	4	9	5	13	7	4	0	0	29
32			8	0	1				5	11			1 1				
	Chilcutt, Pete	2	0	U	1	0	0	6	_ >		3	4	1	0	2	2	27
21	Chilcutt, Pete Rice, King	1	6	0	3	3	4	0	0	0	2	5	3	3	0	0	30
		-	-	-	_	_	_		_		_	-		_		_	
40	Rice, King	1	6	0	3	3	4	0	0	0	2	5	3	3	0	0	30
40 00 3	Rice, King Davis, Hubert Montross, Eric Sullivan, Pat	1 9 3	6 16 4 0	0 2 0	3 4 0	3 5 0	4 5 1	0 4 0	0 1 3	0 5 3	2 0 4 3	5 25 6 0	3 1 1 0	3 2 0	0 0 1	0 1 1	30 31 19 0
40 00	Rice, King Davis, Hubert Montross, Eric	9	6 16 4	0 2 0	3 4 0	3 5	5	0 4	0 1 3	0 5 3	2 0 4 3	5 25 6	3 1	3 2 0	0 0	0	30 31 19
40 00 3	Rice, King Davis, Hubert Montross, Eric Sullivan, Pat	1 9 3	6 16 4 0	0 2 0	3 4 0	3 5 0	4 5 1	0 4 0	0 1 3	0 5 3	2 0 4 3	5 25 6 0	3 1 1 0	3 2 0	0 0 1	0 1 1	30 31 19 0
40 00 3 4 5	Rice, King Davis, Hubert Montross, Eric Sullivan, Pat Harris, Kenny	1 9 3 0 0	6 16 4 0 2 1	0 2 0 0	3 4 0 0	3 5 0 0	4 5 1 0	0 4 0 0	0 1 3 0 0 1	0 5 3 0 0 2	2 0 4 3 0	5 25 6 0	3 1 1 0 0	3 2 0 0 0 2	0 0 1 0	0 1 1 1	30 31 19 0 2
40 00 3 4 5	Rice, King Davis, Hubert Montross, Eric Sullivan, Pat Harris, Kenny Rodl, Henrik	1 9 3 0 0	6 16 4 0 2	0 2 0 0 0	3 4 0 0 2	3 5 0 0 0	4 5 1 0 0	0 4 0 0 0	0 1 3 0	0 5 3 0	2 0 4 3 0	5 25 6 0 0	3 1 1 0	3 2 0 0 0	0 0 1 0 0	0 1 1 1	30 31 19 0 2
40 00 3 4 5 14 31	Rice, King Davis, Hubert Montross, Eric Sullivan, Pat Harris, Kenny Rodl, Henrik Phelps, Derrick	1 9 3 0 0	6 16 4 0 2 1	0 2 0 0 0	3 4 0 0 2 0	3 5 0 0 0	4 5 1 0 0 0	0 4 0 0 0	0 1 3 0 0 1	0 5 3 0 0 2	2 0 4 3 0 1	5 25 6 0 0 0	3 1 1 0 0	3 2 0 0 0 2	0 0 1 0 0	0 1 1 1 1 1	30 31 19 0 2 8
40 00 3 4 5 14 31 45 11	Rice, King Davis, Hubert Montross, Eric Sullivan, Pat Harris, Kenny Rodl, Henrik Phelps, Derrick Reese, Brian Rozier, Clifford Cherry, Scott	1 9 3 0 0 0 1 2 0	6 16 4 0 2 1 1 5 0	0 2 0 0 0 0	3 4 0 0 2 0 0	3 5 0 0 0 0 0	4 5 1 0 0 0 1 3 0	0 4 0 0 0 1	0 1 3 0 0 1 1 1 0	0 5 3 0 0 2 1 2	2 0 4 3 0 1 4 0	5 25 6 0 0 0 2 5	3 1 0 0 0	3 2 0 0 0 2 0	0 0 1 0 0 1 0	0 1 1 1 1 1 1	30 31 19 0 2 8 10
40 00 3 4 5 14 31 45	Rice, King Davis, Hubert Montross, Eric Sullivan, Pat Harris, Kenny Rodl, Henrik Phelps, Derrick Reese, Brian Rozier, Clifford Cherry, Scott	1 9 3 0 0 0 1 2	6 16 4 0 2 1 1 5	0 2 0 0 0 0 0	3 4 0 0 2 0 0	3 5 0 0 0 0	4 5 1 0 0 0 1 3	0 4 0 0 1 0 1	0 1 3 0 0 1 1 1	0 5 3 0 0 2 1 2	2 0 4 3 0 1 4 0	5 25 6 0 0 0 2 5	3 1 0 0 0 1 0	3 2 0 0 0 2 0 0	0 0 1 0 0 1 0 0	0 1 1 1 1 1 1 1 0	30 31 19 0 2 8 10 11
40 00 3 4 5 14 31 45	Rice, King Davis, Hubert Montross, Eric Sullivan, Pat Harris, Kenny Rodl, Henrik Phelps, Derrick Reese, Brian Rozier, Clifford Cherry, Scott	1 9 3 0 0 0 1 2 0 0	6 16 4 0 2 1 1 5 0	0 2 0 0 0 0 0 1	3 4 0 0 2 0 0 1 0	3 5 0 0 0 0 0	4 5 1 0 0 0 1 3 0	0 4 0 0 1 0 1	0 1 3 0 0 1 1 1 0	0 5 3 0 0 2 1 2	2 0 4 3 0 1 4 0 0	5 25 6 0 0 0 2 5 0	3 1 0 0 0 1 0 0	3 2 0 0 0 2 0 0 0	0 0 1 0 0 1 0 0	0 1 1 1 1 1 1 0 0	30 31 19 0 2 8 10 11 3
40 00 3 4 5 14 31 45	Rice, King Davis, Hubert Montross, Eric Sullivan, Pat Harris, Kenny Rodl, Henrik Phelps, Derrick Reese, Brian Rozier, Clifford Cherry, Scott Salvadori, Kevin wenstori, Matt	1 9 3 0 0 0 1 2 0 0	6 16 4 0 2 1 1 5 0	0 2 0 0 0 0 0 1	3 4 0 0 2 0 0 1 0	3 5 0 0 0 0 0	4 5 1 0 0 0 1 3 0 0	0 4 0 0 0 1 0 0 2 19	0 1 3 0 0 1 1 1 0 0 2 23	0 5 3 0 0 2 1 2 0 0 0	2 0 4 3 0 1 4 0 0	5 25 6 0 0 0 2 5 0 0	3 1 0 0 0 1 0 0	3 2 0 0 0 2 0 0 0	0 0 1 0 0 1 0 0	0 1 1 1 1 1 1 0 0	30 31 19 0 2 8 10 11 3
4 5 14 31 45 11 33 35	Rice, King Davis, Hubert Montross, Eric Sullivan, Pat Harris, Kenny Rodl, Henrik Phelps, Derrick Reese, Brian Rozier, Clifford Cherry, Scott Salvadori, Keyin Wenstorm, Maty TEAM REBOUNDS (included in To TOTALS	1 9 3 0 0 0 1 2 0 0 0 tais)	6 16 4 0 2 1 1 5 0 0 0 0 0 0 0 0 0 0 0 0 0 0 0 0 0	0 2 0 0 0 0 0 1 0 0 0 0 0 3	3 4 0 0 2 0 0 1 0 0 0 1 0 0 8	3 5 0 0 0 0 0 0 0 0 0 0 4	4 5 1 0 0 0 1 3 0 0 0 0 8	0 4 0 0 0 1 0 0 2 19	0 1 3 0 0 1 1 1 1 0 0 0 2 23 e 2	0 5 3 0 0 2 1 2 0 0 4 42 8-7	2 0 4 3 0 1 4 0 0 0 0 8	5 25 6 0 0 0 2 5 0 0 0 0 0 0 0 0 0 0 0 0 0 0 0	3 1 0 0 0 0 0 0 0	3 2 0 0 0 2 0 0 0	0 0 1 0 0 1 0 0 0 0	0 1 1 1 1 1 1 0 0	30 31 19 0 2 8 10 11 3 0
40 00 3 4 5 14 31 45 11 33 55	Rice, King Davis, Hubert Montross, Eric Sullivan, Pat Harris, Kenny Rodl, Henrik Phelps, Derrick Reese, Brian Rozier, Clifford Cherry, Scott Salvadori, Kevin Weinstoff, Matt TEAM REBOUNS (included in To TOTALS L. FG%. 1st haff 13-35/.371	1 9 3 0 0 0 1 2 0 0 0 0 tats)	6 16 4 0 2 1 1 5 0 0 0 8 73 2nd hi 2nd hi	0 2 0 0 0 0 0 1 0 0 0 0 3 3 3 3 4 4 1 1 1 1 1 1 1 1 1 1 1 1 1 1	3 4 0 0 2 0 0 1 0 0 8	3 5 0 0 0 0 0 0 0 0 0 4 14 /.39	4 5 1 0 0 0 1 3 0 0 0 0 0 0 0 0 0 0 0 0 0 0	0 4 0 0 0 1 0 0 2 19	0 1 3 0 0 1 1 1 0 0 2 23 e 2	0 5 3 0 0 2 1 2 0 0 4 42 8-7 3-1	2 0 4 3 0 1 4 0 0 0 0 27 3/.3 8/.1	5 25 6 0 0 0 2 5 0 0 0	3 1 0 0 0 0 0 0 0	3 2 0 0 0 2 0 0 0 0	0 0 1 0 0 1 0 0 0	0 1 1 1 1 1 1 0 0	30 31 19 0 2 8 10 11 3 0
3 4 5 11 33 55 COTAL	Rice, King Davis, Hubert Montross, Eric Sullivan, Pat Harris, Kenny Rodl, Henrik Phelps, Derrick Reese, Brian Rozier, Clifford Cherry, Scott Salvadori, Meyin TEAM REBOUNDS (included in To TOTALS L FGW. 1st half 12-35/.371 FGW. 1st half 16-10/.600	1 9 3 0 0 0 1 2 0 0 0 0 tats)	6 16 4 0 2 1 1 5 0 0 0 8 73 2nd hi 2nd hi	0 2 0 0 0 0 0 1 0 0 0 0 3 3 3 3 4 4 1 1 1 1 1 1 1 1 1 1 1 1 1 1	3 4 0 0 2 0 0 1 0 0 8	3 5 0 0 0 0 0 0 0 0 0 0 0 0 0 0 0 0 0 0	4 5 1 0 0 0 1 3 0 0 8	0 4 0 0 0 1 0 0 1 0 0 2 19 Gam Gam	0 1 3 0 0 1 1 1 0 0 2 23 e 2 e —	0 5 3 0 0 2 1 2 0 0 4 42 8-7 3-1	2 0 4 3 0 1 4 0 0 0 8 3/.3 8/.1 23/.	5 25 6 0 0 0 2 5 0 0 0 8 4 67 609	3 1 1 0 0 0 0 0 0 0 0 0 0 0 0 0 0 0 0 0	3 2 0 0 0 0 2 0 0 0 0 0 0 0 0 0 0 0 0 0	0 0 1 0 0 0 0 0 0	0 1 1 1 1 1 1 0 0 8	30 31 19 0 2 8 10 11 3 0
3 4 5 11 33 55 COTAL	Rice, King Davis, Hubert Montross, Eric Sullivan, Pat Harris, Kenny Rodl, Henrik Phelps, Derrick Reese, Brian Rozier, Clifford Cherry, Scott Salvadori, Meyin TEAM REBOUNDS (included in To TOTALS L FGW. 1st half 12-35/.371 FGW. 1st half 16-10/.600	1 9 3 0 0 0 1 2 0 0 0 0 tats)	6 16 4 0 2 1 1 5 0 0 0 8	0 2 0 0 0 0 0 1 0 0 0 0 3 3 3 3 4 4 1 1 1 1 1 1 1 1 1 1 1 1 1 1	3 4 0 0 2 0 0 1 0 0 8	3 5 0 0 0 0 0 0 0 0 0 0 0 0 0 0 0 0 0 0	4 5 1 0 0 0 1 3 0 0 0 8	0 4 0 0 0 1 0 0 1 0 0 2 19 Gam Gam	0 1 3 0 0 1 1 1 0 0 2 23 e 2 e —	0 5 3 0 0 2 1 2 0 0 4 42 8-7 3-1	2 0 4 3 0 1 4 0 0 0 0 27 3/.3 8/.1	5 25 6 0 0 0 2 5 0 0 0	3 1 0 0 0 0 0 0	3 2 0 0 0 2 0 0 0 0 0	0 0 1 0 0 1 0 0 0	0 1 1 1 1 1 1 0 0 8	30 31 19 0 2 8 10 11 3 0
31 45 11 33 33 35 11 45 11 33 35 70 70 70 70 70 70 70 70 70 70 70 70 70	Rice, King Davis, Hubert Montross, Eric Sullivan, Pat Harris, Kenny Rodl, Henrik Phelps, Derrick Reese, Brian Rozier, Clifford Cherry, Scott Salvadori, Meth Henstori, Meth TEAM REBOUNDS (included in To TOTALS LFG%, 1st haff 65%, 1st haff 6-107.600	1 9 3 0 0 0 1 2 0 0 0 tais) 28	6 16 4 0 2 1 1 5 0 0 0 8	0 2 0 0 0 0 1 0 0 0 0 0 0 0 0 0 0 0 0 0	3 4 0 0 2 0 0 1 0 0 8	3 5 0 0 0 0 0 0 0 0 0 0 0 0 0 0 0 0 0 0	4 5 1 0 0 0 1 3 0 0 0 8	0 0 0 0 1 0 0 1 0 2 19 Gam Gam	0 1 3 0 0 1 1 1 0 0 2 2 23 e = oos	0 5 3 0 0 0 2 1 2 0 0 4 42 8-7 3-1 14-	2 0 4 3 0 1 4 0 0 0 0 8 1 27 3/.3 8/.1 123/.	5 25 6 0 0 0 2 5 0 0 0 8	3 1 1 0 0 0 0 0 0 0 0 0 0	3 2 0 0 0 0 2 0 0 0 0 0 0 0 0 0 0 0 0 0	0 0 1 0 0 0 0 0 0	0 1 1 1 1 1 1 0 0 8	30 31 19 0 2 8 10 11 3 0

								erisk									
No.	MIAMI, (OH)		FGA		FGA	FT	FTA		Def		PF	TP	Α	то	BLK		15
-2	MICHAELIS, Craig	1	3	1	3	0	0	0	1	1	0	3	0	1	0	1	23
41	KRAMER, Matt	0	3	0	3	0	0	1	2	3	2	0	0	2	1	0	26
45	McKENNA, John	0	1	0	0	0	0	0	1	1	1	0	0	1	0	0	12
15	MERCURIO, Jamie	8	15	8	14	0	0	1	1	2	3	24	1	6	0	0	23
	BELYEU, Scott	4	. 7	0	1	2	2	2	4	6	4	10	3	1	0	0	29
24	VANLEER, Cedric	0	1	0	0	0	0	0	0	0	1	0	o	2	0	0	9
50	WILLIAMS, Lamarr	0	3	0	0	0	0	4	5	9	4	0	2	1	0	0	25
40	Scott,David	5	15	2	6	3	5	2	2	4	1	15	2	3	0	0	25
29	WILLIAMS,Mike	4	5	0	0	1	2	2	3	5	3	9	0	2	1	0	14
03	CROSS, Derrick	1	1	0	0	0	0	0	0	0	1	2	1	1	0	1	11
04	MAHAFFEY, Jamie	0	0	0	0	0	0	0	0	0	0	0	0	1	0	0	3
		\neg		\vdash		\vdash								-		_	1
_								Т				\neg		$\overline{}$			
								\vdash						-			\vdash
	TEAM REBOUNDS (included in	Totals)		_				1	3	4					_	_	
-	TOTALS	23	54	11	27	6	9	13	12	35	20	63	9	21	2	2	200
-Pt. -T%:	i ot iidii	75 00	2nd ha 2nd ha 2nd ha	alf	5/1 5/7	1 .	433 71H	Gan	ne i	3/5 1/2 /9	/	.426 .407 .667		adball bound:			
Pt. T%: ION	FG%: 1st half 0/10 3 :1st half 1/2 5 ME (Last name, first) (Indicate s	75 00 tarters b	2nd ha 2nd ha y posi	alf alf tion o	5/1 5/7 or with	an a	714	Gan Gan	ne 1	1/2 /9	_	.407 .667	ret	bound	s <u>4</u>		MIN
Pt. T%: ON No.	FG%: 1st half 0/10 .5 1st half 1/2 .5 ME (Last name, first) (Indicate s	75 00 tarters b	2nd ha 2nd ha y posi FGA	alf alf tion o	5/1 5/7 or with	an a	Sterisl	Gan Gan ()	ne 6	/9 ds	PF	.407 .667	ret	bound	BLK	-	_
I-Pt. -T%: -ION No. 34	FG%: 1st half 0/16 .3 1st half 1/2 .5 AE (Last name, first) (Indicate s' NORTH CAROLINA LYNCH, George	75 00 tarters b	2nd ha 2nd ha y posi FGA 7	alf alf tion o	5/1 5/7 or with	an a	sterisl FTA	Gan Gan ()	ne de de de de de de de de de de de de de	/9 ds Tot.	PF 2	.407 .667 TP	A 1	TO 1	BLK	4	32
I-Pt. T%: ION No. 34	FG%: 1st half 0/10 .5 1st half 1/2 .5 ME (Last name, first) (Indicate s NORTH CAROLINA LYNCH, George RODL, Henrik	tarters by FG 2	2nd ha 2nd ha y posi FGA 7	alf alf tion o	5/1 5/7 or with omt FGA 0	an a	sterisl FTA	Gam Gam Off.	ne de de de de de de de de de de de de de	79 Tot. 4	PF 2 2	. 407 . 667 TP 7 5	A 1 2	TO 1 2	BLK 0 1	4	32 27
I-Pt. T%: ON No. 34 05	FG%: ist half 0/16 .5 Ist half 1/2 .5 IE (Last name, first) (Indicate s NORTH CAROLINA LYNCH, George RODL, Henrik MDBTROSS, Eric	75 00 tarters b	2nd ha 2nd ha y posi FGA 7 4	alf alf tion o	5/1 5/7 or with ort FGA 0 1	an a	sterisl FTA 6 1	Gam Gam () 3 1	ne 1 6 6 6 6 6 6 6 6 6 6 6 6 6 6 6 6 6 6	79 ds Tot. 4 2 13	PF 2 2 2 2	TP 7 5 22	A 1 2 0	TO 1 2 02	BLK 0 1	4 0 1	32 27 30
Pt. T%: ON No. 34 05 00 40	FG%: 1st half 0/16 .5 Ist half 1/2 .5 AE (Last name, first) (Indicate s NORTH CAROLINA LYNCH,George RODL,Henrik MODTROSS,Eric DAVIS,Hubert	75 00 tarters b Tou FG 2 2 11	2nd ha 2nd ha y posi FGA 7	alfalf alf tion o	5/1 5/7 or with out FGA 0 1 0	an a FT 3 0 11	FTA 6 1 0 11	Gan Gan OH 3 1 8	Der 1 5 5	79 ds Tot. 4 2 13 7	PF 2 2 2 2 2	TP 7 5 22 15	A 1 2 0 2	TO 1 2 02 2	BLK 0 1 1	4 0 1	32 27 30 37
Pt. T%: ON No. 34 05 00 40	FG%: stataif 0/10 .3 :stataif 1/2 .5 ### (Last name, first) (Indicate s NORTH CAROLINA LYNCH, George RODL, Henrik MOBTROSS, Eric DAVIS, Hubert PHELPS, Derrick	75 00 tarters b Ton FG 2 2 2 11	2nd ha 2nd ha y posi FGA 7 4 13	alf	5/1 5/7 or with ort FGA 0 1	an a	7 LH sterisl FTA 6 1 0 11	Gan Gan Off 3 1 8 2	ne 1 6 6 6 6 6 6 6 6 6 6 6 6 6 6 6 6 6 6	1/2 /9 Tot. 4 2 13 7	PF 2 2 2 2 2 0	TP 7 5 22 15 10	A 1 2 0 2 3	TO 1 2 02 2 0	BLK 0 1 0 0	4 0 1 1 3	32 27 30 37 39
Pt. 10M No. 34 05 00 40 14 31	FG%: stanif 0710 .3 stanif 172 .5 E (Last name, first) (Indicate s NORTH CAROLINA LYNCH, George RODI, Henrik MOBTROSS, Eric DAVIS, Hubert PHELPS, Derrick REESE, Brian	75 00 tarters b ton FG 2 2 11 2	2nd ha 2nd ha y posi FGA 7 4 13 17 9	alf	5/1 5/7 or with ount FGA 0 1 0 3 2	an a FT 3 0 11 4 0	FTA 6 1 0 11 8 0	Gam Gam Off. 3 1 8 2 0	Def 1 5 5 2 3	7 2 4	PF 2 2 2 2 0 0	TP 7 5 22 15 10 2	A 1 2 0 2 3 1	TO 1 2 02 2 0 2	BLK 0 1 0 0	4 0 1 1 3 0	27 30 37 39 16
PPL T%: OM No. 34 05 00 40 14 31 33	FO%: tshalf 0710 .3 Ish half 1/2 .5 AE (Last name, first) (Indicate s NORTH CAROLINA LYNCH, George RODL, Henrik MB@TROSS, Eric DAVIS, Hubert PHELPS, Derrick REESE, Brian SALVADORI, Kevin	75 000 tarters by four FG 2 2 2 11 2 3	2nd ha 2nd ha y posi i FG 7 4 13 17 9 4	alf	5/1 5/7 or with ont FGA 0 1 0 3 2 1	an a FT 3 0 0 11 4 0 2	7 L i	Garris Garris () 8 2 0 1 0	Def 1 1 5 5 2 3 0	79 ds Tot. 4 2 13 7 2 4 0	PF 2 2 2 2 0 0 4	TP 7 5 22 15 10 2 2	A 1 2 0 2 3 1 0	TO 1 2 02 2 0 2 1	BLK 0 1 1 0 0	4 0 1 1 3 0	32 27 30 37 39 16
PPL T%: ON No. 34 05 00 40 14 31 33	FG%: stahaff 0/10 .3 :stahaff 1/2 .5 AE (Last name, first) (Indicate s NORTH CAROLINA LYNCH, George RODL, Henrik MMBTROSS, Eric DAVIS, Hubert PHELPS, Derrick REESE, Brian SALVADORI, Kevin SULLIVAN, Pat	75 000 tarters b tarters b FG 2 2 11 2 3 1 0	2nd ha 2nd ha y posi FGA 7 4 13 17 9	alf	5/1 5/7 or with ount FGA 0 1 0 3 2	an a FT 3 0 11 4 0	FTA 6 1 0 11 8 0	Gam Gam Off. 3 1 8 2 0	Def 1 5 5 2 3	7 2 4	PF 2 2 2 2 0 0	TP 7 5 22 15 10 2 2 2	A 1 2 0 2 3 1	TO 1 2 02 2 0 2	BLK 0 1 0 0	4 0 1 1 3 0 0	32 27 30 37 39 16 10 8
PPL T%: ON No. 34 05 00 40 14 31 33	FO%: tshalf 0710 .3 Ish half 1/2 .5 AE (Last name, first) (Indicate s NORTH CAROLINA LYNCH, George RODL, Henrik MB@TROSS, Eric DAVIS, Hubert PHELPS, Derrick REESE, Brian SALVADORI, Kevin	75 000 tarters b four FG 2 2 11 2 3 1 0	2nd ha 2nd ha y posi FGA 7 4 13 17 9 4	alf	5/1 5/7 or with out FGA 0 1 0 3 2 1 0	an a FT 3 0 11 4 0 2 2	714 sterisl FTA 6 1 0 11 8 0 2	Gam Gam Gam 3 1 8 2 0 1 0 0	Def 1 1 5 5 2 3 0 0	ds ds Tot 4 2 13 7 2 4 0 0	PF 2 2 2 2 0 0 4 1	TP 7 5 22 15 10 2 2	A 1 2 0 2 3 1 0 0	TO 1 2 02 2 0 2 1 1	BLK 0 1 0 0 1 0 1	4 0 1 1 3 0	32 27 30 37 39 16
PPL T%: ON No. 34 05 00 40 14 31 33	FG%: stahaff 0/10 .3 :stahaff 1/2 .5 AE (Last name, first) (Indicate s NORTH CAROLINA LYNCH, George RODL, Henrik MMBTROSS, Eric DAVIS, Hubert PHELPS, Derrick REESE, Brian SALVADORI, Kevin SULLIVAN, Pat	75 000 tarters b four FG 2 2 11 2 3 1 0	2nd ha 2nd ha y posi FGA 7 4 13 17 9 4	alf	5/1 5/7 or with out FGA 0 1 0 3 2 1 0	an a FT 3 0 11 4 0 2 2	714 sterisl FTA 6 1 0 11 8 0 2	Gam Gam Gam 3 1 8 2 0 1 0 0	Def 1 1 5 5 2 3 0 0	ds ds Tot 4 2 13 7 2 4 0 0	PF 2 2 2 2 0 0 4 1	TP 7 5 22 15 10 2 2 2	A 1 2 0 2 3 1 0 0	TO 1 2 02 2 0 2 1 1	BLK 0 1 0 0 1 0 1	4 0 1 1 3 0 0	32 27 30 37 39 16 10 8
PPL T%: ON No. 34 05 00 40 14 31 33	FG%: stahaff 0/10 .3 :stahaff 1/2 .5 AE (Last name, first) (Indicate s NORTH CAROLINA LYNCH, George RODL, Henrik MMBTROSS, Eric DAVIS, Hubert PHELPS, Derrick REESE, Brian SALVADORI, Kevin SULLIVAN, Pat	75 000 tarters b four FG 2 2 11 2 3 1 0	2nd ha 2nd ha y posi FGA 7 4 13 17 9 4	alf	5/1 5/7 or with out FGA 0 1 0 3 2 1 0	an a FT 3 0 11 4 0 2 2	714 sterisl FTA 6 1 0 11 8 0 2	Gam Gam Gam 3 1 8 2 0 1 0 0	Def 1 1 5 5 2 3 0 0	ds ds Tot 4 2 13 7 2 4 0 0	PF 2 2 2 2 0 0 4 1	TP 7 5 22 15 10 2 2 2	A 1 2 0 2 3 1 0 0	TO 1 2 02 2 0 2 1 1	BLK 0 1 0 0 1 0 1	4 0 1 1 3 0 0	32 27 30 37 39 16 10 8
PPL T%: ON No. 34 05 00 40 14 31 33	FG%: stahaff 0/10 .3 :stahaff 1/2 .5 AE (Last name, first) (Indicate s NORTH CAROLINA LYNCH, George RODL, Henrik MMBTROSS, Eric DAVIS, Hubert PHELPS, Derrick REESE, Brian SALVADORI, Kevin SULLIVAN, Pat	75 00 tarters b tarters b frG 2 2 11 2 3 1 0 0 1	2nd ha 2nd ha y posi FGA 7 4 13 17 9 4	alf	5/1 5/7 or with out FGA 0 1 0 3 2 1 0	an a FT 3 0 11 4 0 2 2	714 sterisl FTA 6 1 0 11 8 0 2	Gam Gam Gam 3 1 8 2 0 1 0 0	Def 1 1 5 5 2 3 0 0	ds ds Tot 4 2 13 7 2 4 0 0	PF 2 2 2 2 0 0 4 1	TP 7 5 22 15 10 2 2 2	A 1 2 0 2 3 1 0 0	TO 1 2 02 2 0 2 1 1	BLK 0 1 0 0 1 0 1	4 0 1 1 3 0 0	32 27 30 37 39 16 10 8
PPL T%: ON No. 34 05 00 40 14 31 33	FOW: tshalf 0710 .3 Ish half 172 .5 E (Last name, first) (Indicate s NORTH CAROLINA LLYNCH, George RODL, Henrik MBOTROSS, Eric DAVIS, Hubert PHELPS, Derrick REESE, Brian SALVADORI, Kevin SULLIVAN, Pat WILLIAMS, Donald TEAM REBOUNDS (Included in TOTALS	75 00 tarters b tarters b FG 2 2 11 2 3 1 0 0 1 Totals) 22	2nd ha 2nd ha y posi FGA 7 4 13 17 9 4	all all all all all all all all all all	5/1 5/7 or with ont FGA 0 1 0 3 2 1 0 0 1	an a FT 3 0 0 111 4 0 2 2 0 0	#30 #30 #30 #30 #30 #30 #30 #30	Gam Gam OH 3 1 8 2 0 1 0 0 1 1 1 1 1 1 1 1 1 1 1 1 1 1 1	Def 1 1 5 5 2 3 0 0 0 6 1 1 1 1 1 1 1 1	79 ds	PF 2 2 2 2 0 0 4 1 0 0 13 4 1 1 3 4 1 1 1 1 1 1 1 1 1 1 1 1 1	.407 .667 TP 7 5 22 15 10 2 2 2 3	A 1 2 0 2 3 1 0 0	TO 1 2 02 2 0 2 1 1	BLK 0 1 0 0 1 0 1	4 0 1 1 3 0 0 1 1	32 27 30 37 39 16 10 8
Pt. T%: 10N No. 34 05 00 40 14 31 33 03 21	FO%: stahaf 1/2 .5 Ist half 1/2 .5 E (Last name, first) (Indicate s NORTH CAROLINA LINCH, George RODL, Henrik MOBTROSS, Eric DAVIS, Hubert PRELPS, Derrick REESE, Britan SALVADORI, Kevin SULLIVAN, Pat WILLIAMS, Donald TEAM REBOUNDS (included in TOTALS AL FG%: stahaf 1/4/31 .FG% stahaf 1/4/31 .	75 00 tarters b tarters b fr 2 2 11 2 3 1 0 0 1 Totals)	2nd hi 2nd hi y posi ii F6 7 4 13 17 9 4 1 1	1	5/1 5/77 with 5/77 or with 5/7 0 1 0 3 2 1 0 1 1 1 1 1 1 1 1	an a FT 3 0 11 4 0 2 2	#330 #714 #10 #714 #10 #11 #11 #10 #11 #10 #10 #10 #10 #10	Gam Gam Off. 3 1 8 2 0 1 0 0 1 7 7 7 7 7 7 7 7 7 7 7 7 7 7 7	Def 1	79 ds Tot 4 2 13 7 2 4 0 0 0	PF 2 2 2 2 2 0 0 0 4 1 0 0 1 1 3 4 6 6	.407 .667 TP 7 5 22 15 10 2 2 2 3	A 1 2 0 2 3 1 0 0 0 0 0 0	TO 1 2 02 2 0 0 2 1 1 0 0	BLK 0 1 1 0 0 1 0 0 1 0 0 1 0 0 1 0 0 0 0	4 0 1 1 3 0 0 1 1 1	32 27 30 37 39 16 10 8

Sanfillipo	ш поре	o, K	ICII		_	NO	RTH C	ARO	LINA	. 3	16	32				68	3
• • • NCAA EAST REG	GIONAL	FINA	AL .				-									-7	a 0
OFFICIAL NCAA BASKE		_ BO	x scc	DRE	_		un. a 4 Mar.					wland Ruthe				Ц	-
VISITORS (Last Name, First)	-		otal FG			ate =			-5116			Kucne	1101	u ,	٠. ٠		-61
No. TEMPLE		FG	FGA	FG	FGA	FT	FTA	Off	Def		PF	TP	A	T	о ви		
24 Mik Kilgore	f	17	15	3	6	1/	5	1	4	-	4	18	4	2	- 3	0	40
30 Mark Strickland	f	3	1	₩	-	12	2	3		6	2	8	1	1	3	0	37
35 Donald Hodge	c_	3	1		_	1	2	2	4	6	1	7	C	1	1	0	39
3 Vic Carstarphen	g	3	//	12	9	0	0	0	_	3	3	8	5	1	0	1	35
12 Mark Macon	g	12	23	4	9	3	3	4	5	9	3	31	1	0	10	, 2	38
4 Michael Harden		0	0			10	\mathcal{O}	10	1	1	/	0	1	1	0	0	5
21 Shoun Randolph				_		<u>∟</u>		1			<u> </u>						
22 Johnnie Conic				<u> </u>		<u> </u>											
25 Chris Lovelace														П		T	\top
34 James Spears		0	2			0	0	0	1	1	0	0	0	0	0	0	1.3
44 Jan Post				l I				T						\vdash		+-	1
								T						\vdash	1	-	$\overline{}$
															+	\top	_
		-						_						\vdash	+	+	-
TEAM PEBOUNDS (inclu	uded in "	Totals1	_			_	-	12	2	u		_				_	_
TOTALS		28	15	0	2.0	7	12	111	12	35	16	7)_	1/2	17	7	3	2.00
TOTAL FG %: 1st Half	.333		60	nd Ha	77	514	10	Ga	,	<u>دد</u>	, 0		Dead	_		_3_	ω
FT %: 1st Half OME (Last Name, First)	.857		2	nd Ha	air	00	_	Gai	me	.58	3						
o. NORTH CAROLINA		FG	FGA	FQ	FGA	FT	FTA		ebound: Def		PF	TP	A	тс	BLE	s	MIN
34 George Lynch	f	5	9			0	0	3	5	8	3	10	0	7	17	0	30
44 Rick Fox	f	8	16	2	7	1	7	2	5	7	3	19	5	1	1	0	32
32 Pete Chilcutt	С	3	10	-	i	1	-									+~	32
21 King Rice			11/2				1	4	5	9	1	7	_	Z	12	1 /	
40 Hubert Davis	a i	2	10	2	2	6	6	4	5	9	1	7	0	2	2	+	32-
00 Eric Montross	g		4	2	2	63	63	o	2	2	0	7 12 19	0 7	1	0	1	32
3 Pat Sullivan	g	7	4	2	6	63	1632	00	5 2 3 2	9232	Ĭ	7 12 19	0 7 2	100	002	1 0	30
3 Lar Surrivan		7	13 3	2	2		3	000	2 3 2	2	Ĭ 3	7 12 19	0 7 2 0	0	0	0	30 15
		7	4 13	2	6		3	00	2	2	Ĭ	1	0 7 2	1000	-	_	30
4 Kenny Harris 5 Henrik Rödl		7 0 0	13 3 0	2 2	6	3 / 0	3 2 0	0000	2 3 2 0	2	Ĭ 3	0	0 7 2 0 0	00	020	0	30 15
4 Kenny Harris 5 Henrik Rödl		7	13 3	2 2	26		3	000	2 3 2	2	Ĭ 3	1	0 7 2 0	0	0	0	30 15 3
4 Kenny Harris 5 Henrik Rödl 11 Scott Cherry		2 7 0 0	13 3 0 3	2 2	26	3/0	3 2 0	0000	2 3 2 0	2	3 0	5	0 7 2 0 0	00	020	0	30 15 3
4 Kenny Harris 5 Henrik Rödl 11 Scott Cherry 14 Derrick Phelps		7 0 0	13 3 0	1	2 6	3 / 0	3 2 0	0000	2 3 2 0	2	1 3 0 1	0	07200	000	0200	0 0	30 15 3 7 8
4 Kenny Harris 5 Henrik RÖdl 11 Scott Cherry 14 Derrick Phelps 31 Brian Reese		2 7 0 0	13 3 0 3	1	2 6	3/0	3 2 0	0000	2 3 2 0	2	3 0	5	0 7 2 0 0	00	020	0	30 15 3
4 Kenny Harris 5 Henrik Rödl 11 Scott Cherry 14 Derrick Phelps 31 Brian Reese 33 Kevin Salvadori		2 7 0 0	13 3 0 3	1	1	3 / 0	3 2 0	0000	2 3 2 0 0 1 2	2 0 0 2 2	1 3 0 1	5	07200	000	0200	0 0	30 15 3 7 8
4 Kenny Harris 5 Henrik Rödl 11 Scott Cherry 14 Derrick Phelps 13 Brian Reese 13 Kevin Salvadori 15 Clifford Rozier 25 Matt Wenstrom	g	270002	13 3 0 3	1	2 6	3/0000	3 2 0 0 0 0	0000	2 3 2 0 0 1 2	2	1 3 0 1	5	07200	000	0200	0 0	30 15 3 7 8
4 Kenny Harris 5 Henrik Rödl 11 Scott Cherry 14 Derrick Phelps 31 Brian Reese 33 Kevin Salvadori 5 Clifford Rogier 5 Matt Wenstrom TEAM REBOUNDS (inclu	g	270002	13 3 0 3	1	1	3/0000	3 2 0 0 0 0	0000	2 3 2 0 0 1 2	2 0 0 2 2	1 3 0 1	5	07200	000	0200	0 0	30 15 3 7 8 10
4 Kenny Harris 5 Henrik Rödl 11 Scott Cherry 14 Derrick Phelps 13 Brian Reese 13 Kevin Salvadori 15 Clifford Rozier 25 Matt Wenstrom	g	2 7 0 0 1 0 otals)	3 0 3 1 1	1	1	3/00000	3 2 0 0 0 0		2 3 2 0 0 1 2 0 4 19	232000000000000000000000000000000000000	1 00 0	5	0720000000	0 0 1 1 0	0200	0 0	30 15 3 7 8
4 Kenny Harris 5 Henrik Rödl 1 Scott Cherry 14 Derrick Phelps 31 Brian Reese 31 Kevin Salvadori 5 Clifford Norier 5 Matr Menstrom TEAM REBOUNDS (Inclu TOTALS TOTAL FG %: 1st Half	g uded in T	7 0 0 1 0 1 solis)	3 0 3 1 1	7 nd Ha		3 1 0 0 0 0 0 0 12 516	3 2 0 0 0 0	0 0 0 0 1 0	2 3 2 0 1 2 0 4 29	23200022	1301	5	0 7 2 0 0 0	0 0 1 1	0 0 0 0	0 0	30 15 3 7 8 10
4 Kenny Harris 5 Henrik Rödl 11 Scott Cherry 14 Derrick Phelps 31 Brian Reese 33 Kevin Salvadori 55 Clifford Rozier 55 Matt Wenstrom TEAM REBOUNDS (inclu TOTALS TOTAL FG %: 1st Haif 3-Pt. FG %: 1st Haif	g ided in T	2 7 0 0 1 0 1 solis)	3 0 3 1 1 - 2 2	nd Ha	alfe	3 / 0 0 0 0 0	3 2 0 0 0 0	O O O O O O O O O O O O O O O O O O O	2 3 2 0 1 2 0 4 29	23200022	1301	5	0720000000	0 0 1 1	0 0 0 0	0 0	30 15 3 7 8 10
4 Kenny Harris 5 Henrik Rödl 11 Scott Cherry 14 Derrick Phelps 31 Brian Reese 31 Brian Reese 31 Brian Reese 15 Clifford Norier 5 Clifford Norier 5 Clifford Norier 5 Matt Wenström TEAM REBOUNDS (Inclu TOTALS TOTAL FG %: 1st Half 3-Pt. FG %: 1st Half FT %: 1st Half	g ided in T	2 7 0 0 1	1 1 3 0 3 1 1 1	nd Ha nd Ha	alfe alf/_d	3 1 0 0 0 0 0 0 0 0 0 0 0 0 0	3 2 0 0 0 0 0 0 0 0	O O O O O O O O O O O O O O O O O O O	2 3 2 0 1 2 0 4 29	23 20 0 22 20 0 5 90 90 90 90 90 90 90 90 90 90 90 90 90	1 3 0 1	5	0 7 2 0 0 0	0 0 1 1	0 0 0 0	0 0 0 0 0	30 15 3 7 8 10 1
4 Kenny Harris 5 Henrik Rödl 11 Scott Cherry 14 Derrick Phelps 31 Brian Reese 33 Kevin Salvadori 55 Clifford Rozier 55 Matt Wenstrom TEAM REBOUNDS (inclu TOTALS TOTAL FG %: 1st Haif 3-Pt. FG %: 1st Haif	g uded in T	2 7 0 0 1	1 1 3 0 3 1 1 1	nd Ha nd Ha	alfe alf/_d	3 1 0 0 0 0 0 0 0 0 0 0 0 0 0	3 2 0 0 0 0 0 0 0 0 0 0 0 0 0 0 0 0 0 0	O O O O O O O O O O O O O O O O O O O	2 3 2 0 1 2 0 4 29	23 20 0 22 20 0 5 90 90 90 90 90 90 90 90 90 90 90 90 90	1 3 0 1	7 0 5 0 2 0 75	0 7 2 0 0 0	0 0 1 1	0 2 0 0 0 0	0 0 0 0 0	30 15 3 7 8 10



Technical Fouls:

NCAA TOURNAMENT BOX SCORES

1991 Sweet 16 vs. Eastern Michigan 1991 2nd Round vs. Villanova

1991 1st Round vs. Northeastern 1990 Sweet 16 vs. Arkansas

1991 . . NCAA EAST REGIONAL SEMIFINAL . 16 OFFICIAL NCAA BASKETBALL BOX SCORE Fri., Meadowlands Arena,
Date 22 Mar 1991 Site East Rutherford, N ISITORS (Last Name, First) A TO BLK S MIN 2 3 2 / 33 No. EASTERN MICHIGAN 31 Carl Tho 2 3 1 33 2 2 0 1 37 1 2 3 1 37 5 4 0 1 33 6 2 1 3 37 7 0 0 0 0 1 1 0 0 0 0 1 32 Kory Hallas 54 Marcus Kennedy 23 Charles Thomas 10 Kahlil Felder 35 Joe Frasor 41 Roger Lewis 0 0 0 0 1 0 0 0 0 2 0 0 0 0 7 0 0 0 0 1 45 Fenorris Pearson 51 Mike Boykin TEAM REBOUNDS (included in Totals) 27 61 7 20 6 10 12 18 30 16 67 18 16 6 7 200 TOTALS | Same | Second | Same | Second | Same | Second | Same | Second | Same | Second | Same | Second | Same | Second | Same | Second | Same | Same | Second | Same | Same | Same | Same | Same | Same | Same | Same | Same | Same | Same | Same | Same | Same | Same | Same | Same | Same | Same | Same | Same | Same | Same | Same | Same | Same | Same | Same | Same | Same | Same | Same | Same | Same | Same | Same | Same | Same | Same | Same | Same | Same | Same | Same | Same | Same | Same | Same | Same | Same | Same | Same | Same | Same | Same | Same | Same | Same | Same | Same | Same | Same | Same | Same | Same | Same | Same | Same | Same | Same | Same | Same | Same | Same | Same | Same | Same | Same | Same | Same | Same | Same | Same | Same | Same | Same | Same | Same | Same | Same | Same | Same | Same | Same | Same | Same | Same | Same | Same | Same | Same | Same | Same | Same | Same | Same | Same | Same | Same | Same | Same | Same | Same | Same | Same | Same | Same | Same | Same | Same | Same | Same | Same | Same | Same | Same | Same | Same | Same | Same | Same | Same | Same | Same | Same | Same | Same | Same | Same | Same | Same | Same | Same | Same | Same | Same | Same | Same | Same | Same | Same | Same | Same | Same | Same | Same | Same | Same | Same | Same | Same | Same | Same | Same | Same | Same | Same | Same | Same | Same | Same | Same | Same | Same | Same | Same | Same | Same | Same | Same | Same | Same | Same | Same | Same | Same | Same | Same | Same | Same | Same | Same | Same | Same | Same | Same | Same | Same | Same | Same | Same | Same | Same | Same | Same | Same | Same | Same | Same | Same | Same | Same | Same | Same | Same | Same | Same | Same | Same | Same | Same | Same | Same | Same | Same | Same | Same | Same | Same | Same | Same | Same | Same | Same | Same | Same | Same | Same | Same | Same | Same | Same | Same | Same | Same | Same | Same | Same | Same | Same | Same | Same | Same | Same | Same | Same | Same | Same | Same | Same | Same | Same | Same | Same | Same | Same | Same | Same | Same | Same | Sam HOME (Last Name, First) NORTH CAROLINA 34 George Lynch 44 Rick Fox 32 Pete Chilcutt 21 King Rice 40 Hubert Davis 00 Eric Montross 3 Pat Sullivan 4 Kenny Harris 5 Henrik Rödl 11 Scott Cherry 14 Derrick Phelps 31 Brian Reese 33 Kevin Salvadori 45 Clifford Rozier 55 Matt Wenstrom TEAM REBOUNDS (included in Totals) TOTALS TOTAL FG %: 1st Half .5/4 2nd Half .5/8
3-Pt. FG %: 1st Half .667 2nd Half .667
FT %: 1st Half .627 2nd Half .667
OFFICIALS: Bob Dibler, David Beir, Harrell Allen SCORE BY PERIODS 1st H. 2nd H.
EAST.MICHIGAN 42 25
NO.CAROLINA 47 46 standby: Gene Monje

OFFICIAL NCAA BASKETBA	II BOY	(800	DE														9
VICITORS (Last Name, First)					te	3-17-				RRI	ER I	٥٥	m₽	_			41
. VILLANOVA	FG	FGA	FG.	FGA	FT	FTA	Off	Def	Tot	PF	TP		Α	то	BLH	s	MII
44 BAIN, ARRON	1 2	7	0	2	2	2	0	3	3	4	6		1	2	1	0	24
MILLER LANCE	16	12-	1	2	4	4	3	4	7	i	17		3	6	1	5	30
32 DOWDELL, MARC O	3	8	6	0	2	2_	4	2	6	3	8		3	D	1	0	2
24 WOODARD, GREG S	5	11	3	7	2	2	0	3	3	3	15		1	4	0	1	3
IS WALKER, CHRIS	14	9	3	b	0	D	0	1	1	3	11		1	4	0	0	2
ZI BYRD, CALVIN	1	14	0	0	0	0	1	ſ	2	I	2		0	Z	c	0	2
HI BRYSON, JAMES	0	0	0	0	0	0	0	0	0	0	0		0	1	0	0	7
4 MUMFORD, LLOYD	3	4	12	7-	2	2	0	0	0	2	10		2	Z	0	1	1
2 PELLE, ANTHONY	0	0	0	0	0	0	0	4	4	1	0		0	ĺ	2	0	1
12 MILLER DAVID	0	1	0	1	0	0	0	0	0	0	0		0	0	0	1	1
10 MASCITI CHRIS	10	1	0	0	0	0	0	1	1	0	0		O	0	0	0	,
25 VRIND PAUL	0	0	0	0	0	0	0	0	0	1	0		0	0	0	0	1
Z3 MULLER, TIM	0	1	0	1	0	0	0	_	0	0	0		6	0	5	0	1
																1	
TEAM REBOUNDS (included	in Totals	;)					2	5	7				_	_			_
TOTALS	2.4	58	9	20	12	12	10	24	34	21	69		11	22	5	18	20
TOTAL FG %: 1st Half 10-2	5 4	10 72	nd H	alf / 4	-33	42.49	7 Ga	Sam	4-5	8	41.4	7	Dead	ibali			
	To	otal FG.	1 3	ocint	l cr			lebours		05	-	1		70			1
No. NORTH CAROLINA	FG	FGA	-	FGA	FT	FTA	Off	Def	Tot	PF	TP		A Ø		BLI	-	
NO. NORTH CAROLINA	f G	FGA 1Z	2	7	0	0	Off	Def	Tot 2	3	14		8	2	BLI	2	3
NO. NORTH CAROLINA 44 FOX, RICK 34 LYNCH, GEORGE	1 6 1 8	IZ II	2	7	0	0	оп 1 4	Def 1	Tot 2-	3	14				BLI	2 2	3
NO. NORTH CAROLINA YY FOX, RICK YY LYNCH, GEORGE ZZ CHILCUTT, PETE	1 6 1 8 0 4	FGA 1Z	2	7	0	0	0 T 4	Def 1	Tot 2 10	3 1 3	14 19		8	2	1	2 2 3	3.2
NO. NORTH CAROLINA YY FOX, RICK 34 LYNCH, GEORGE 32 CHILCUTT, PETE YO DAVIS, HUBERT	1 6 1 8	17 11 10	0	7 0	3	0 4 5	оп 1 4	0ef 1 6	Tot 2-	3	14 19 11 18		8 0 1	2	BLI	2 2 3	3 2 3
NO. NORTH CAROLINA 44 FOX, RICK 34 LYWCH, GEORGE 32 CHILCUTT, PETE 40 DAVIS, HUBERT 21 RICE, KING	1 6 1 8 0 4	17 11 10	003	0 1	3 3	0 4 5 4	0r 1 4 0 2	0e1 1 6 5	10 5 3	3 1 3	14 19		8	2 2 1	110	2 2 3 1	3 2 3 2
NO. NORTH CARCLINA HY FOX, RICK HY FOX, RICK HY EXPLOYED LICKTY, PETE HYD DAVIS, HUBERT LI RICE, KING F RODL, HENRIK	1 6 1 8 0 4 1 6	17 11 10 11 8	003	7 0 1 4 1	3 3	0 4 5 4 2	0ff 1 4 0 2 2 2	0ef 1 6 5	10 5 3	3 1 3 0 1	14 19 11 18 8		8 0 1 4 9	2 2 1 2	1100	2 2 3 1 2	3 2 3 2 2
NO NORTH CAROLINA HY FOX, RICK APPLLYNCH, GEORGE 32 CHILCUTT, PETE HO DAVIS, HUBERT 21 RICE, KING 5 RODL, HENRIK CO MONTROSS, ERIC	1 6 1 8 6 4 9 3	17 11 10 11 8 1	2003	7 0 1 4 1	3 3 1	0 4 5 4 2 0	0H 4 0 Z L 0	0el 6 5 1 0	10 5 3 1	3 1 3 0 1	14 19 11 18 8 2		8 0 1 4 9 2	2 2 1 2 1	111000	2 2 3 1 2 1	3 2 3 2 2 1
NO. NORTH CAROLINA HI FOX, RICK HI FOX, RICK HI FOX, RICK HI FOX	1 6 1 8 0 4 1 6 1 6 1 7	17 10 11 8 1 3 4	2003	7 0 1 4 1 0 0	0 3 3 3 1 0 0	0 4 5 4 2 0	1 4 0 2 1 0 2	1 6 5 1 0	10 5 3 1 0 5	3 0 1 0 1	14 19 11 18 8 2 4		8 0 1 4 9 2 1	2 2 1 2 1 0	1110000	2 2 3 1 2 1 0 2	3 2 3 2 4 1 1
NO NORTH CAROLINA HY FOX, RICK 1914 LYNCH, GEORGE 32 CHILCUTT, PETE HO DAVIS, HUBERT 21 RICE, KING 5 RODL, HENRIK CO MONTROSS, ERIC HY PHELPS, DERRICK 31 REESE, BEIRN HS ROZIER, CLIFFORD	1 6 1 8 0 4 1 6 1 6 2 7 2	172 11 10 11 8 1 3	20031000	7 0 1 4 1 0 0	0 3 3 3 1 0	0 4 5 4 2 0 0	1 4 0 2 1 0 2	1 6 5 1 0 0 3 3 1	10 5 3 1 0 5 3 1	3 0 1 0 1	14 19 11 18 8 2 4 7		8 0 1 4 9 2 1 2	2 2 1 2 1 0 2	11100000	2 2 3 1 2 1 0 2	3 2 3 2 2 4 1
NO NORTH CAROLINA HY FOX, RICK HY FOX, RICK HY FOX, RICK HY FOX, RICK HO DAVIS, HUBBERT LI RICE, KING S RODL, HENRIK CO MONTROSS, ERIC HY PHELPS, DERRICK RESSE, BEIRN HS ROZIER, CLIFFORD S SULLIVAN, PAT	1 6 1 8 1 8 1 8 1 6 1 6 2 7	172 11 10 11 8 1 3	200310000	7 0 1 4 1 0 0	3 3 3 1 0 0 3	0 4 5 4 2 0 0 4 0	1 4 0 2 1 0 2 0 0	0er 1 6 5 1 0 0 3 3 1 0	10 5 3 1 0 5 3 1	3 0 1 0 1 0 2	14 19 11 18 8 2 4 7		8 0 1 4 9 2 1 2 0	2 2 1 2 1 2 1 0 2	111000000	2 3 1 2 1 0 0	3 3 2 3 2 4 1 1
NO. NORTH CAROLINA WY FOX, RICK JY LYNCH, GEORGE LCHICUTT, PETE NO DAVIS, HUBERT RODING, HUBERT RODINGOS, ERIC NEESE, BRIRN REESE, BRIRN ROZIER, CLIFFORD SULLIVAN, PAT HARRIS, KEMYY	1 6 9 6 9 5 1 L 2 2 C	17 11 10 11 8 1 3 4 0 5 5 0	2003100000	7 0 1 4 1 0 0 0 0	0 3 3 3 1 0 0 3 0	0 4 5 4 2 0 0 4 0 2	01 4 0 2 1 0 2 0 0 0 0	001 6 5 1 0 0 3 3 1 0 0	10 5 3 1 0 5 3 1 0 0 0	3 0 1 0 1 0 2 1	14 19 11 18 8 2 4 7 0 1		8 0 1 4 9 2 1 2 0 0	2 2 1 2 1 2 1 2 1 2 0 0	111000000000	2 2 3 1 2 0 0 0 0 0	3 3. 2 3 2 4 1. 1. 1. 1. 1.
NO NORTH CAROLINA WY FOX, RICK FOX, RICK FOX, RICK FOX, RICK FOX, RICK FOX, RICK FOX, RICK FOX, HUBERT LING FOX, HUBERT LING FOX HENRIK FOX HENRIK FOX HENRIK FOX HERRICK FOX HELPS, DERRICK FOX HELPS, DERRICK FOX HELPS, DERRICK FOX HELPS, LIFFORD FOX HERRICK	1 6 4 5 5 1 2 2 2 0 0 0 0	17 11 10 11 8 1 3 4 0 5 5 0	2003	701410000000000000000000000000000000000	0 3 3 3 1 0 0 3 0 1 0 0 0	0 4 5 4 2 0 0 0 0 0	0H 14 0 Z L 0 Z 0 0 0 0 0 0	00 1 6 5 1 0 0 3 3 1 0 0 0	10 53 10 53 10000	3 1 3 0 1 0 1 0 2 1 0 0 0	14 19 11 18 8 2 4 7 0		801492120000	2 2 1 2 1 2 1 2 1 2	11100000000	2 2 3 1 2 0 0 0 0 0	3. 3. 2. 3. 2. 4. 1. 1. 1. 1. 1. 1. 1.
NO NORTH CAROLINA WY FOX, RICK FOX, RICK FOX, RICK FOX, RICK FOX, RICK FOX, RICK FOX, RICK FOX, HUBERT LING FOX, HUBERT LING FOX HENRIK FOX HENRIK FOX HENRIK FOX HERRICK FOX HELPS, DERRICK FOX HELPS, DERRICK FOX HELPS, DERRICK FOX HELPS, LIFFORD FOX HERRICK	1 6 4 8 3 1 2 2 0 0 0	17 11 10 11 8 1 3 4 0 5 5 0	2 0 0 3 1 0 0 0 0 0 0	7 6 1 7 1 0 0 0 0	0 3 3 3 1 0 0 3 0 1 0 0	0 4 5 4 2 0 0 4 0 2 0 0	01 4 0 2 1 0 2 0 0 0 0	00 1 6 5 1 0 0 3 3 1 0 0 0 0 0	2 10 5 3 1 0 5 3 1 0 0 0 0 0 0 0 0 0 0 0 0 0 0 0 0 0 0	3 1 3 0 1 0 1 0 2 1 0 0 0	14 19 11 18 8 2 4 7 0 1		80149212000	2 2 1 2 1 2 1 2 1 2 0 0	111000000000	2 2 3 1 2 0 0 0 0 0	3 3 2 3 2 4 1 1 1 1
NO NORTH CAROLINA WY FOX, RICK FOX, RICK FOX, RICK FOX, RICK FOX, RICK FOX, RICK FOX, RICK FOX, HUBERT LING FOX, HUBERT LING FOX HENRIK FOX HENRIK FOX HENRIK FOX HERRICK FOX HELPS, DERRICK FOX HELPS, DERRICK FOX HELPS, DERRICK FOX HELPS, LIFFORD FOX HERRICK	1 6 4 5 1 2 2 2 0 0 0 0 0 0 0 0 0 0 0 0 0 0 0 0	172 11 10 11 8 1 3 4 0 5	2 0 0 3 1 0 0 0 0 0 0	7 6 1 7 1 0 0 0 0	0 3 3 3 1 0 0 3 0 1 0 0 0	0 4 5 4 2 0 0 0 0 0	0 1 4 0 Z L 0 Z 0 0 0 0 0 0 0 0 0 0 0 0 0 0 0	001 1 6 5 1 0 0 3 3 1 0 0 0 0 0 1 2	205310531000004	3 1 3 0 1 0 1 0 2 1 0 0 0 0 0 0	14 19 11 18 8 2 4 7 0 1		8 0 1 4 9 2 1 2 0 0 0 0 0 0 0	2 2 1 2 1 2 1 2 1 2 1 2 1 2 0 0 1 0	1 1 0 0 0 0 0 0 0 0 0 0 0 0 0 0 0 0 0 0	2 2 3 1 2 1 0 0 0 0 0 0 0 0 0 0 0 0 0 0 0 0 0	3. 3. 2. 3. 2. 4. 1. 1. 1. 1. 1. 1. 1. 1. 1. 1. 1. 1. 1.
NO. NORTH CAROLINA WY FOX, RICK TOX, RICK AND LIVEN, GEORGE 32. CHILCUTT, PETE 40. DAVIS, HUBERT 21. RICE, KING 55. RODE, HENRIK CO. MONTROSS, ERIC 14. PHELPS, DERRICK 31. REESE, BEIRN 45. ROZIER, CLIFFORD 35. SULLIVAN, PAT 44. HARRIS, KENNY 11. CHERRY, SCOTT 35. SOLLIVAN, FAT 44. HARRIS, KENNY 11. CHERRY, SCOTT TEAM REBOUNDS (Included TOTALS)	FG (4) (5) (6) (7) (7) (7) (7) (7) (7) (7) (7) (7) (7	172 11 10 11 8 1 3 4 0 5 0 0 0 0 0 0 0 0 0	2003 10000000000000000000000000000000000	1 0 0 0 0 0 0 0 0 0 0 0 0 0 0 0 0 0 0 0	033331000300000000000000000000000000000	0 4 5 4 2 0 0 4 0 0 0 0	1 4 0 Z L 0 Z 0 0 0 0 0 0 0 0 2 Z Z Z Z Z Z Z Z Z	1651003310000123	205310531000004	3 1 3 0 1 0 1 0 2 1 0 0 0 0 0 0 0 0 0 0 0 0 0	14 19 11 18 8 2 4 7 0 1 0 8		8 0 1 4 9 2 1 2 0 0 0 0 0 0 0 0 0 0 0 0 0 0 0 0 0	2 2 1 2 1 0 2 1 2 0 0 1 0	1 1 0 0 0 0 0 0 0 0 0 0 0 0 0 0 0 0 0 0	2 2 3 1 2 1 0 0 0 0 0 0 0 0 0 0 0 0 0 0 0 0 0	3. 3. 2. 3. 2. 4. 1. 1. 1. 1. 1. 1. 1. 1. 1. 1. 1. 1. 1.
NO. NORTH CAROLINA WY FOX, RICK JEN, GEORGE LINICUTT, PETE NO DAVIS, HUBERT NOLLHENRIK OO MONTROSS, ERIC HELPS, DERRICK ROZIER, CLIFFORD SULLIVAN, FAT HARRIS, KENNY LICHERY, SCOT SALVARDEL, FENNY WENTROSH TOTAL FG %: 1st Half II 3-PL, FG %: 1st Half II 3-	FG (4) (8) (9) (3) (4) (4) (4) (4) (4) (4) (4) (4) (4) (4	FGA 17 11 10 11 10 11 10 11 10 11 10 11 10 11 10 11 10	2 0 3 1 0 0 0 0 0 0 0 0 0 0 0 0 0 0 0 0 0	7 0 1 4 1 0 0 0 0 0 0 0 0 0 0	033310003000000000000000000000000000000	0 4 5 4 2 0 0 0 0 0 0 0 0 0 0 0 0 0 0 0 0 0 0	1 4 0 Z L 0 Z 0 0 0 0 0 0 0 2 Z Z 2 G G G	0 d d d d d d d d d d d d d d d d d d d	2 10 5 3 1 0 5 3 1 0 0 0 0 0 1 4 35 32 1 6 -1	3 1 3 0 1 0 2 1 0 0 0 0 0 0 0 0 0 0 0 0 0 0 0	14 19 11 18 8 2 4 7 0 1	% %	8 0 1 4 9 2 1 2 0 0 0 0	2 2 1 2 1 0 2 1 2 0 0 1 0	1 1 0 0 0 0 0 0 0 0 0 0 0 0 0 0 0 0 0 0	2 2 3 1 2 1 0 0 0 0 0 0 0 0 0 0 0 0 0 0 0 0 0	3 3. 2 3 2 4 1. 1. 1. 1. 1. 1. 1. 1. 1. 1. 1. 1. 1.
NO. NORTH CAROLINA WY FOX, RICK JY LYNCH, GEORGE LONG HORDER LONG HORDER NONTROSS, ERIC NORTROSS, ERIC NORTROSS, ERIC REESE, BEIRN REESE, BEIRN REESE, BEIRN HARRIS, KEMAY HARRIS, KEMAY HARRIS, KEMAY TOTALS TOTAL FG %: 1st Half JET X; Half JET X; Half TOX, RICK TOX, POX TEXT HAIF TOX, POX TEXT HAIF TOX, POX TEXT HAIF TOX TEXT HAIF TOX TEXT HAIF TOX TOX TEXT HAIF TOX TEXT HAIF TOX TEXT HAIF TOX TEXT HAIF TEXT HAIF TOX TOX TOX TEXT HAIF TEXT HAIF TOX TOX TOX TOX TEXT HAIF TEXT HAIF TOX TOX TOX TOX TOX TOX TOX TO	FG (4) (8) (9) (3) (4) (4) (4) (4) (4) (4) (4) (4) (4) (4	FGA 17 11 10 11 10 11 10 11 10 11 10 11 10	2 0 0 0 0 0 0 0 0 0 0 0 0 0 0 0 0 0 0 0	7 0 1 4 1 0 0 0 0 0 0 0 0 0 0 0 0 0 0 0 0	033331000300000000000000000000000000000	0 4 5 4 2 0 0 2 0 0 0 0 0 0 0 0 0 0 0 0 0	07 1 4 0 Z 2 0 0 0 0 0 0 0 0 2 Z 2 % G G G G G G G G G G G G G G G G G G	0 0 0 0 0 0 0 0 0 0 0 0 0 0 0 0 0 0 0	2 10 5 3 1 0 5 3 1 0 0 0 0 0 0 1 1 1	3 1 3 0 1 0 2 1 0 0 0 0 0 0 0 0 0 0 0 0 0 0 0	14 19 11 18 8 2 4 7 0 1 0 0 8 8 8 4 6 6 1 7	78	8 0 1 4 9 2 1 2 0 0 0 0 0	2 2 1 2 1 2 0 0 1 1 6 dball ound	1 1 0 0 0 0 0 0 0 0 0 0 0 0 0 0 0 0 0 0	2 2 3 1 2 1 0 0 0 0 0 0 0 0 0 0 0 0 0 0 0 0 0	3. 3. 2. 3. 2. 4. 1. 1. 1. 1. 1. 1. 1. 1. 1. 1. 1. 1. 1.
No. NOETH CRRCLINA WY FOX, RICK TOX,	FG (4) (8) (9) (3) (4) (4) (4) (4) (4) (4) (4) (4) (4) (4	FGA 17 11 10 11 10 11 10 11 10 11 10 11 10	2 0 0 0 0 0 0 0 0 0 0 0 0 0 0 0 0 0 0 0	7 0 1 4 1 0 0 0 0 0 0 0 0 0 0 0 0 0 0 0 0	033331000300000000000000000000000000000	0 4 5 4 2 0 0 0 0 0 0 0 0 0 0 0 0 0	07 1 4 0 Z 1 0 Z 0 0 0 0 0 0 0 0 2 Z Z % G G G G G G G G G G G G G G G G G	0 0 0 0 0 0 0 1 2 23 inne.	2 10 5 3 1 0 5 3 1 0 0 0 0 0 1 4 3 3 1 1 1 1 1 1 1 1 1 1 1 1 1 1 1 1	3 1 3 0 1 0 2 1 0 0 0 0 0 0 0 0 0 0 0 0 0 0 0	14 19 11 18 8 2 4 7 0 1 0 0 8 8 5 2 5 2 6 6 6 6 7 1 7 1 8 1 1 1 1 1 1 1 1 1 1 1 1 1 1 1	7 %	8 0 1 4 9 2 1 2 0 0 0 0 0 0 0 0 0 0 0 0 0 0 0 0 0	2 2 1 2 1 2 0 0 1 16 dball ound	1 1 0 0 0 0 0 0 0 0 0 0 0 0 0 0 0 0 0 0	2 2 3 1 2 1 0 0 0 0 0 0 0 0 0 0 0 0 0 0 0 0 0	Z
39 LYNCH, GEORGE 32 CHILCUTT, PETE 40 DAVIS, HUBERT 21 RICE, KING 5 RODL, HENRIK 60 MONTROSS, ERIC 14 PHELPS, DERRICK 31 REESE BEIRN 45 ROZIER, CLIFFORD 3 SULLIVAN, PAT 4 HARRIS, KENNY 11 CHERRY, SCOTT 32 SALVADOR, FRAT TEAMREDOUNDS (included TOTALS TOTAL FG %: 1st Half 17 3-PL. FG %: 1st Half 17	FG (4) (8) (9) (3) (4) (4) (4) (4) (4) (4) (4) (4) (4) (4	FGA 17 11 10 11 10 11 10 11 10 11 10 11 10	2 0 0 0 0 0 0 0 0 0 0 0 0 0 0 0 0 0 0 0	7 0 1 4 1 0 0 0 0 0 0 0 0 0 0 0 0 0 0 0 0	033331000300000000000000000000000000000	0 4 5 4 2 0 0 0 0 0 0 0 0 0 0 0 0 0	07 1 4 0 2 1 0 0 0 0 0 0 0 2 2 2 7 6 3 6 3 6 5 6 5 6 5 6 5 6 5 6 5 6 5 6 6 6 6	1 6 5 1 0 0 0 0 0 1 2 23 ime.	2 10 5 3 1 0 5 3 1 0 0 0 0 0 0 1 4 3 3 2 1 1 1 1 1 1 1 1 1 1 1 1 1 1 1 1 1	3 1 3 0 1 0 2 1 0 0 0 0 0 0 0 0 0 0 0 0 0 0 0	14/19/19/19/19/19/19/19/19/19/19/19/19/19/	78 78	8 0 1 4 9 2 1 2 0 0 0 0 0	2 2 1 2 1 2 0 0 1 1 6 dball ound	1 1 0 0 0 0 0 0 0 0 0 0 0 0 0 0 0 0 0 0	2 2 3 1 2 1 0 0 0 0 0 0 0 0 0 0 0 0 0 0 0 0 0	32 34 31 25 6 13 11 10 10 10 11 11 11 11 11 11 11 11 11

4151	FICIAL NCAA BASKETBALL TORS (Last Name, First)	. 60%	sco	KE	Da	te <u>3</u>	15-9	_	Site	CA	RRK	RD	0 M	E	_	L	Ŀ	4
_	NORTHEASTERN	FG	FGA	FG	FGA	FT	FTA		Def		PF	TP		Α	то		S	
w.	ANDERSON, MARCELLUS 1	3	5	0	0	3	3	Z	2		3	9	Ì	1	D			3/
	LACY, RON +	5	10	0	1	2	2	1	3	4	4	12		3	4	0	z	_
32	CARNEY STEVE C	9	19	0	0	4	4	3	6	9	2	22		2	1	1	Z	3/
31	RUBINSON, GEORGE g	0	5	0	3	0	0	1	2-	3	2	0		8	3	0	7.	24
12	JENKINS, DEXTER 9	14	15	1	7-	0	1	1	2.	3	3	9		3	5	0	3	23
30	HARLEE, BEN	0	5	0	.3	0	0	0	/	1	4	0		0	1	0	1	21
24	HODGE LEROY	2	3	0	0	0	2	0	0	0	3	4		0	2	0	0	13
23	HOJGH, LAMONT	3	9	2_	6	0	0	1	1	2	Z	á		0	3	0	1	12
20	MCBRIDE, ANTHONY	0	0	0	0	0	0	0	o	0	0	0		0	0	0	0	1
14	CALLAHAN, DAN	0	0	0	0	0	0	0	ſ	1	0	0		0	0	2	0	7
34	BRIGHTHAUPT, MAURICE	1	j	0	0	0	0	٥	(1	0	2		0	b	0	,	2
22	BATTLE, VON	0	0	0	0	0	0	0	0	0	0	0		0	Z	0	0	4
10		0	0	0	0	0	P	0	0	0	٥	9	ı	0	0	0	0	1
						l		1					П					
	TEAM REBOUNDS (included in	Totals)					3	1	4								
	TOTALS	27	72	3	15	9	12	12	20	32	25	66	1	14	21	3	13	200
	ME (Last Name, First)					-10	70				-12	75		_		_	_	
No.	NORTH CAROLINA	FG	iai FG FGA	3- 1 F3	e te I FGA	FT	FTA		etaun: Def		PF	ТР]]	А		BLK	S	-
No.	NORTH CAROLINA FOX, RICK	1 6	8	3- F3 2	-	FT 2.	FTA Z	3	Def 3	Tot	PF O	TP 16		3	4	0	4	24
No.	NORTH CAROLINA FOX, RICK ! CHILCUTT, PETE !	6	FGA	2	FGA Z	FT 2.	FTA	Off	Def 3	6	PF O	TP 16		3		0	4	21
No.	NORTH CAROLINA FOX, RICK CHILCUTT, PETE MONTROSS ERIC C	6	8 8 7	2	0	FT 2.	FTA 2	3	3 4	6 4	PF O	TP 16 12 5		3 0 2	4	0	0	21
No. 44 32 00	NORTH CAROLINA FOX, RICK i CHILCUTT, PETE i MONTROSS ERIC DAVIS, HUBERT g	6 2 5	8 8 7	0	- Z_	FT 2.	FTA 2. 0	3	Def 3	6	PF O	16 12 5		3 0 2 5	4	0 2	4	21
No. 44 32 00 46 21	NORTH CAROLINA FOX, RICK i CHILCUTT, PETE i MONTROSS ERIC c DAVIS, HUBERT g RICE, KING g	6 2 5	8 8 7 9	0 0	0 4	FT 2. 0 1 5 2	FTA 2 0 1 5 2	3	3 4	6 4	PF O	TP 16 12 5 16 18		3 0 2 5 6	4 2 1 1	0 2	0	21 21 18 21 21
No. 44 32 00 46 21	NORTH CAROLINA FOX, RICK CHICCUTT, PETE MONTROSS ERIC DAVIS, HUBERT RICE, KING LYNCH, GEORGE	5 3	8 8 7 9 5	0 0	0 0 4	FT 2 0 1 5 2 2	FTA Z. 0 1. 5 2. 2. 2.	3	3 4	5 1 1 1	PF O	TP 16 12 5 16 8 12		3 0 2 5 6	4 2 1 1 6	0 0 1 0 0	1 1 1	21 21 18 21 21 23
No. 44 32 00 46 21 34	NORTH CAROLINA FOX, RICK ! CHILCUTT, PETE ! MONTROSS ERIC C DAVIS, HUBERT G RICE, KING G LYNCH, GEORGE ROLL, HENRIK	6 2 5	8 8 7 9 5	0 0 0	0 0	FT 2 0 1 5 2 2 0	FTA 2 0 1 5 2 2 5	3	9 9 9 1 6	5 1 1 7 2	PF 0 2 1 1 1 2 1	TP 16 12 5 16 8		3 0 2 5 6 0 3	4 2 1 1	0 0 0	1 1 1 0	21 21 18 21 23 24
No. 44 32 00 46 21 34 5	NORTH CAROLINA FOX, RICK ! CHICCUTT, PETE ! MONTROSS, ERIC C DAVIS, HUBERT G RICE, KING G LYNCH, GEORGE ROW, HENRIK PHELPS, DERRICK	5 3 5	8 8 7 9 5 7 2	0 0 0 0 0	0 0 4 1 0 0 0	FT 2 0 1 5 2 2 0 0	FTA Z O L S Z Z S O O	3 0 1 1 1	3 4 9 0 1 6	5 1 1 7 2	PF 0 2 1 1 2 1 0	TP 16 12 5 16 8 12 4 2		3 0 2 5 6 0 3 5	4 2 1 1 6	0 0 0	1 1 1 0 0	24 21 21 21 22 24 14
No. 44 32 00 46 21 34 5 14	NORTH CAROLINA FOX, RICK CHILCUTT, PETE MONTROSS ERIC DAVIS, HUBERT G LYNCH, GEORGE ROD., HENRIK PHELPS, DERRICK ROZIER, CLIFFORD	5 3 5 2 1 4	8 8 7 9 5 7 2	0 0 0 0 0	2000	FT 2 0 1 2 2 0 0 2	FTA 2 0 1 5 2 2 5 0 3	3 0 1 1 1 1 1 2	0ef 3 4 9 0	5 1 1 7 2 3	PF 0 2 1 1 2 1 2 2 2	16 12 5 16 18 12 4 7		3 0 2 5 6 0 3 5	1 6 1 3 0 1	0 0 0 0 0 2	1 1 1 0 0	21 21 21 21 22 24 11 12
No. 44 32 00 46 21 34 5 14 45	NORTH CAROLINA FOX, RICK ! CHILCUTT, PETE ! MONTROSS ERIC C DAVIS, HUBERT G RICE, KING G LYNCH, GEORGE ROW, HENRIK PHELPS, DERRICK ROZER, CLIFFORD REESE, BRIAN	5 5 2 1 4 3	8 8 7 9 5 2 2	200000000000000000000000000000000000000	200410000	FT 2 0 1 5 2 2 0 0 0 2 0 0	FTA 2 0 1 5 2 2 5 0 3 1 1	3 0 1 1 1	0 1 6 1 2 3 3	5 1 1 7 2 3	PF 0 2 1 1 2 1 0 2 0	16 12 5 16 18 12 4 2 10		3 0 2 5 6 0 3 5 0	4 2 1 6 1 3 0 1	0 0 0 0 2	1 1 1 0 0 0	21 18 21 21 24 11 12 12
No. 44 32 00 46 21 34 5 14 45 31	NORTH CAROLINA FOX, RICK FOX, RICK CHILCUTT, PETE MONTROSS ERIC DAVIS, HUBERT G RICE, KING G LYNCH, GEORGE ROOL, HENRIK PHELPS, DERRICK ROZIER, CLIFFORD REESE, BRIPAU SULLIVAN, PAT	5 3 5 2 1 4 3 0	8 8 7 9 5 2 2 8	200000000000000000000000000000000000000	200000000000000000000000000000000000000	FT 2 0 1 2 2 0 0 0 0 0 0	FTA 2 0 1 5 2 2 5 0 3	3 0 1 1 1 2 0 1 1 1 2	0ef 3 4 9 0	5 1 1 7 2 3	PF 0 2 1 1 2 1 2 2 2	16 12 5 16 8 12 4 2 10		3 0 2 5 6 0 3 5 0 0	1 6 1 3 0 1 0 0	0 0 0 0 2 1 0	1 1 1 0 0 0 0	21 21 21 21 22 12 11 11 12 12 11 12
NO. 44 32 00 46 21 34 5 14 45 31 45	NORTH CAROLINA FOX, RICK FOX, RICK CHILCUTT, PETE MONTROSS ERIC DAVIS, HUBERT G LYNCH, GEORGE ROD., HENRIK PHELES, PERRICK ROZIER, CLIFFORD RESE, BRIPM SULLIVAN, PAT HARRIS, KENNY	5 3 5 2 1 4 3 0 0	8 8 7 7 5 1 2 2 8	200000000000000000000000000000000000000	200410000000000000000000000000000000000	FT 2 0 1 5 2 2 0 0 2 0 0 2	FTA 2 0 1 2 2 5 0 3 1 0 2 2	3 3 0 1 1 1 2 0 0	Cer 3 4 9 1 6 1 2 2 3 1 1 1 1 1 1 1 1 1	1 1 7 2 3 1 1 1 1 1 1 1 1 1	PF O O Z I I Z O O I I O I I I O O	16 12 5 16 18 12 4 2 10 6		3 0 2 5 6 0 3 5 0	1 1 6 1 3 0 1 0 0 0 0	0 0 0 0 2 1 0 0	1 1 1 0 0 0 0 0 0 0	24 21 23 24 12 12 12 12 12 12 12 12
NO. 44 32 00 40 21 34 5 14 45 31 41	NORTH CAROLINA FOX, RICK FOX, RICK CHILCUTT, PETE MONTROSS ERIC DANIS, HUBERT G RICE, KING LYNCH, GEREE ROD., HENRIK PHELPS, DERRICK ROZIER, CLIFFORD REESE, BRIPN SULLIVAN, PAT HARRIS, KENNY CHERRY, SCOTT	5 3 5 2 1 4 3 0	8 8 7 7 5 1 2 2 8	200000000000000000000000000000000000000	2004100000000	FT 2 0 1 2 2 0 0 0 0 0 0	FTA 2 0 1 5 2 2 5 0 3 1 0	3 0 1 1 1 2 0 1 1 1 2	2 Cer 3 4 4 0 1 6 1 2 2 3 1 1 0	5 1 1 7 2 3	PF 0 2 1 1 2 1 0 2 0	16 12 5 16 8 12 4 2 10	The state of the s	3 0 2 5 6 0 3 5 0 0 0 0	1 6 1 3 0 1 0 0	0 0 0 0 2 1 0	1 1 1 0 0 0 0 0 0 0 0 0 0 0 0 0 0 0 0 0	24 21 23 24 12 12 12 12 12 12 12 12
NO. 44 32 00 40 21 34 5 14 45 31 41	NORTH CAROLINA FOX, RICK FOX, RICK CHILCUTT, PETE MONTROSS ERIC DAVIS, HUBERT G RICE, KING LYNCH, GEORGE ROD., HENRIK PHELPS, DERRICK ROZIER, CLIFFORD REESE, BRIPN SULLIVAN, PAT HARRIS, KENNY CHERRY, SCOTT SALVADOR, KEVIN WESSTROM, MATE	5 3 2 1 4 3 0 0 0 1	8 8 7 9 5 2 2 1 1 0 2	200100000000000000000000000000000000000	2004100000000	FT 2 0 1 5 2 2 0 0 2 0 0 2	FTA 2 0 1 2 2 5 0 3 1 0 2 2	3 0 1 1 1 2 0 0 1 1 1 2 0 0 1 1 1 2 1 2 1 1 1 1	0 o o o o	1 1 7 2 3 1 1 1 1 1 1 1 1 1	PF 0 0 2 1 1 2 1 0 0 1 0 0 1 0 0	16 12 5 16 8 12 4 2 10 6 0		3 0 2 5 6 0 3 5 0 0	1 1 6 1 3 0 1 0 0 0 0	0 0 0 0 2 1 0 0	1 1 1 0 0 0 0 0 0 0 0 0	24 21 23 24 12 12 12 12 12 12 12 12
NO. 44 32 00 40 21 34 5 14 45 31 41	NORTH CAROLINA FOX, RICK FOX, RICK CHILCUTT, PETE MONTROSS ERIC DANIS, HUBERT G RICE, KING LYNCH, GEREE ROD., HENRIK PHELPS, DERRICK ROZIER, CLIFFORD REESE, BRIPN SULLIVAN, PAT HARRIS, KENNY CHERRY, SCOTT	5 3 2 1 4 3 0 0 0 1	8 8 8 7 9 5 2 2 8 1	200100000000000000000000000000000000000	2004100000000	FT 2 0 1 5 2 2 0 0 2 0 0 2	FTA Z	3 0 1 1 1 2 0 0 0 1 1 2 2 2 2 2 2 2 2	Def 3 4 4 0 1 6 1 2 2 3 1 1 0 0 0 0 4	5 1 7 2 3 1 1 1 7 2 3 1 1	PF 0 0 2 1 1 2 1 0 0 0 1 0 0 0 0 0 0 0 0 0	16 12 5 16 8 12 4 2 10 6 0		3 0 2 5 6 0 3 5 0 0 0 0 1 0	1 1 6 1 3 0 1 0 0 0 0	0 0 0 0 0 0 0 0 0 0 0 0 0 0 0 0 0 0 0 0	1 1 1 0 0 0 0 0 0 0 0 0 0 0 0 0 0 0 0 0	24 23 18 23 24 12 12 12 12 12 12 12 14 4
NO. 44 32 00 40 21 34 5 14 45 31 41	NORTH CAROLINA FOK, RICK FOK, RICK I CHILCUTT, PETE I MONTROSS ERIC ODAVIS, HUBERT G RICE, KING LYNCH, CEORGE ROOK, HEWRIK PHELPS, DERRICK RESE, CLIFFORD REESE, BLIRU SULLIVAN, PAT HARRIS, KEMNY CHERRY, SCOTT TEAM REBOUNDS (included in TOTALS	5 5 5 5 1 4 3 0 0 0 1 1 1 1 1 1 1 1 1 1 1 1 1 1 1 1	8 8 8 7 9 5 2 2 2 1 1 0 2 1 67	200000000000000000000000000000000000000	2 0 0 0 0 0 0 0 0 0 0 0 0 0 0 0 0 0 0 0	FT 2 0 1 5 2 0 0 2 0 0 2 0 0 2 0 0	FTA 2- 0	3 0 1 1 1 2 2 2 2 2 2 2	2 3 4 0 1 6 1 2 2 3 1 1 0 0 0 1 2 3 7	1 1 1 1 1 1 1 1 1 1	PF 0 0 2 1 1 0 0 1 1 0 0 1 1 7 7 7 7 7 7 7 7 7 7	TP 16 12 5 16 8 12 4 7 10 6 2 10 5 5 5 5 5 5 5 5 5	2.	3 0 2 5 6 0 3 5 0 0 0 0 1 8	2 1 6 1 3 0 1 0 0 0	0 0 0 0 0 0 0 0 0 0 0 0 0 0 0 0 0 0 0 0	1 1 1 0 0 0 0 0 0 0 0 0 0 0 0 0 0 0 0 0	24 23 18 23 24 12 12 12 12 12 12 12 14 4
NO. 44 32 00 40 21 34 5 14 45 31 41	NORTH CAROLINA FOX, RICK FOX, RICK FOX, RICK FOX, RICK MONTROSS ERIC DAVIS, HUBERT G RICE, KING LYNCH, GEORGE RODE, HENRIK PHELPS, DERRICK ROZIER, CLIFFORD RESS, BRIAN SULLIVAN, PAT HARRIS, KENNY CHERRY, SCOTT SALVADER, REVIN WESSTROM, MATE TEAM REBOUNDS (INCluded in TOTALS TOTAL FG %: 1st Hall Ze-3 3-P. FG %: 1st Hall Ze-3	5 5 5 5 1 4 3 0 0 0 1 1 1 1 1 1 1 1 1 1 1 1 1 1 1 1	8 8 8 7 9 5 2 2 2 1 1 0 2 1 67	200000000000000000000000000000000000000	2 0 0 0 0 0 0 0 0 0 0 0 0 0 0 0 0 0 0 0	FT 2 0 1 5 2 0 0 2 0 0 2 0 0 2 0 0	FTA 2- 0	3 0 1 1 1 2 2 2 2 2 2 2	2 3 4 0 1 6 1 2 2 3 1 1 0 0 0 1 2 3 7	1 1 1 1 1 1 1 1 1 1	PF 0 0 2 1 1 0 0 1 1 0 0 1 1 7 7 7 7 7 7 7 7 7 7	TP 16 12 5 16 8 12 4 7 10 6 2 10 5 5 5 5 5 5 5 5 5	2.	3 0 2 5 6 0 3 5 0 0 0 0 1 8	2 1 6 1 3 0 1 0 0 0	0 0 0 0 0 0 0 0 0 0 0 0 0 0 0 0 0 0 0 0	1 1 1 0 0 0 0 0 0 0 0 0 0 0 0 0 0 0 0 0	24 23 18 23 24 12 12 12 12 12 12 12 14 4
NO. 44 32 00 46 34 5 14 45 31 33 33 4 11 33 55	NORTH CAROLINA FOX, RICK FOX, RICK FOX, RICK FOX, RICK FOX, RICK FOX, RICK FOX, RICK FOX, RICK FOX, RICK FOX, RICK FOX, RICK FOX, FOX, RICK FOX, FOX, RICK FOX, FOX, RICK FOX, R	6 2 5 5 5 5 5 5 5 5 5	8 8 7 9 5 2. 2. 2. 8 1 1 0 2. 1 0 0 0 0 0 0 0 0 0 0 0 0 0 0 0 0 0 0	2 0 0 0 0 0 0 0 0 0 0 0 0 0 0 0 0 0 0 0	2 0 0 0 0 0 0 0 0 0 0 0 0 0 0 0 0 0 0 0	FT 2 0 1 5 2 0 0 2 0 0 2 0 0 0	FTA 2- 0 1 5 2 2 5 6 6 6 7 7 7 7 7 7 7	3 0 1 1 1 2 2 2 2 2 2 2	2 3 4 0 1 6 1 2 2 3 1 1 0 0 0 1 2 3 7	1 1 1 1 1 1 1 1 1 1	PF 0 0 2 1 1 0 0 1 1 0 0 1 1 7 7 7 7 7 7 7 7 7 7	TP 16 12 5 16 8 12 4 7 10 6 2 10 5 5 5 5 5 5 5 5 5	2.	3 0 2 5 6 0 3 5 0 0 0 0 1 8	2 1 6 1 3 0 1 0 0 0	0 0 0 0 0 0 0 0 0 0 0 0 0 0 0 0 0 0 0 0	1 1 1 0 0 0 0 0 0 0 0 0 0 0 0 0 0 0 0 0	18 21 23 14 12 12
NO. 44 32 00 46 34 5 14 45 31 33 33 4 11 33 55	NORTH CAROLINA FOX, RICK FOX, RICK FOX, RICK FOX, RICK MONTROSS ERIC DAVIS, HUBERT G RICE, KING LYNCH, GEORGE RODE, HENRIK PHELPS, DERRICK ROZIER, CLIFFORD RESS, BRIAN SULLIVAN, PAT HARRIS, KENNY CHERRY, SCOTT SALVADER, REVIN WESSTROM, MATE TEAM REBOUNDS (INCluded in TOTALS TOTAL FG %: 1st Hall Ze-3 3-P. FG %: 1st Hall Ze-3	6 2 5 5 5 5 5 5 5 5 5	8 8 7 9 5 2. 2. 2. 8 1 1 0 2. 1 0 0 0 0 0 0 0 0 0 0 0 0 0 0 0 0 0 0	2 0 0 0 0 0 0 0 0 0 0 0 0 0 0 0 0 0 0 0	2 0 0 0 0 0 0 0 0 0 0 0 0 0 0 0 0 0 0 0	FT 2 0 1 5 2 0 0 2 0 0 2 0 0 0	FTA 2 2 2 2 5 5 0 3 1 0 0 2 2 9 54.3 3 23.5 70.6	3 0 1 1 1 2 2 2 2 2 3 3 6 6 3 6 6 6 6 6	2 2 3 / / 0 0 0 0 0 0 0 0 0 0 0 0 0 0 0 0 0	1 1 2 3 4 7 3 4 7 3 3 7 7 7 7 7 7 7	PF	TP 16 12 5 16 8 12 4 7 10 6 2 10 5 5 5 5 5 5 5 5 5	7.8%	3 0 2 5 6 0 3 5 0 0 0 0 1 8	2 L 1 6 1 3 0 0 0 0 6 20 dball ound	0 0 0 0 0 0 0 0 0 0 0 0 0 0 0 0 0 0 0 0	1 1 1 0 0 0 0 0 0 0 0 0 0 0 0 0 0 0 0 0	24 23 18 23 24 12 12 12 12 12 12 12 14 4

		-FIN	AL-	-		Da		ar 2	_	Site	Du	11000					$\cdot Y$	Α.
J	N. CAROLINA (21-1		7.0	#FGA	FG	FGA	FT	FTA	OH	ebound	Tot	PF	TP	A	то		1	
2	CHILCUTT, PETE	1	5	10	1	3	0	0	3	8	11	ı	(1	3	2		Ш	
	FOX, RICK	1	4	10	i	5	0	ō	3	5	-	4	9	3	3	٥	0	33
	WILLIAMS, SCOTT	c	6	15	ò	ī	8	8	4	4		4	20	ŏ	5	2	2	29
	RODL, HENRIK	g	0	2	0	0	ō	2	ò	i	ĭ	0	٥	٥	ĭ	0	1	16
	RICE, KING	. g	3	5	ī	2	3	6	ĩ		4	4	10	5	3	0	ì	30
4	LYNCH, GEORGE		3	4	0	0	4	7	ō	3	3	2	10	1	2	0	o	15
ю	DAVIS, HUBERT		4	12	2	4	i	Ż	2	ī	3	2	11	0	0	٥	Ö	28
3	DENNY JEFF		0	3	0	2	0	0	ı	0	ι	٥	0	O	2	0	0	6
1	HARRIS, KENNY		l	ī	0	0	0	O	0	0	0	ā	2	0	(0	1	7
5	WENSTROM, MAT	Τ	Ó	0	0	0	0	0	0	0	0	0	0	0	0	0	0	2
4	GREENE, JOHN		0	0	0	0	0	٥	0	0	٥	0	0	D	0	0	0	1
	TEAM REBOUNDS (include	ded in		_	<u> </u>		_				ı					_	_	_
	TOTALS		26	62	5	17	16	25				17		12	19	2	5	Zoo
		1·5 9·14	,64	2 2	nd Ha	alf 7-	12 .3	036	Gar	ne_[6-2	5 .	419 294 640		ounds			
	3-Pt. FG %: 1st Half	1·5 9·14)	,20c	2 3 2	nd Ha	alf 7-	12 .7 11 .(333 636 FTA	Gar	ne_{ ne_{ ebouns	6-7 6-7	PF	294 640 TP	Rebo	TO	BLK	-	
	3-Pt. FG %: 1st Half FT %: 1st Half ARKANSAS (29-4)	1-5 9-14)	.20c	2 3 2 15 13	nd Ha	FGA	FT 3	533 636 FTA	Gar Gar	ne_0	6-25 6-75	PF 3	794 640 TP 18	A 3	TO Z	BLK	Z	20
4	3-Pt. FG %: 1st Half	1-5 9-14) f	.20c	2 3 2 18 18	nd Hand Ha	FOA	FT 3	FTA 4	Gar Gar	ne_(6-7: 6-7: 4	PF 3	794 640 TP 18 25	A 3	TO Z	BLK O	2	20 36
34 55	3-Pt. FG %: 1st Half	1-5 9-14) f	.20c	13 18 0	nd Hand Ha	Alt A-	FT 3	FTA 4 0 2	Gar Gar	ne_0	5-17 6-2 1 4 8	PF 3 3 4	TP 18 25 2	A 3 O	TO 2 1 0	BLK O	2	20 36 15
4 35 11	3-Pt. FG %: 1st Half FT %: 1st Half ARKANSAS (29-4) DAY, TDDD HOWEL, LENZIE CREDIT, MARIO MAYBERRY, LEE	1-5 9-14) f c g	700 64: 100 120 7	2 3 2 bi Fg FGA 13 18 0	nd Hi	Alt 4. Alt 7- FOA 6	FT 3	533 636 FTA 4 0 2 2	Gar Gar	ne_0	5-17 6-25 4 8 3	PF 3 3 4 3	794 640 18 25 2 19	A 3 0 0 7	TO 2 1 0 2	BLK 0 0	2 0 3	20 36 15 35
4 55 11 20	3-Pt. FG %: 1st Half FT %: 1st Half ARKANSAS (29-4) DAY, TODD HOWELL, LENZIE CREDIT, MARIO MAYBERRY, LEE BOWERS, ARLYN	1-5 9-14) f	700 643 643 60 12 0	2 3 2 13 18 0	nd Hand Ha	Alf 7-	FT 3 0 2 1 2	FTA 4 0 2 2 2	Gar Gar I 5 0	ne_0 ne_0 3 3 3	5-17 6-2 4 8 3 6	PF 3 3 4 3 1	TP 18 25 2 19 4	A 3 0 0 7 3	TO 2 1 0 2 1	BLK 0 0	2 0 3 2	20 36 15 35 30
35 11 20 31	3-Pt. FG %: 1st Half — FT %: 1st Half — DAY, TDDD — HOWEL, LENZIE CREDIT, MARIO MAYBERRY, LEE BOWERS, ARLYN HUERY, RON	1-5 9-14) f c g	700 643 643 66 12 00 7	2 2 2 2 2 2 2 2 2 2 2 2 2 2 2 2 2 2 2	3 l 0 4	FOA 6 1 0 7 2 0	FT 3 0 2 1 2 0	FTA 4 0 2 2 2	Gar Gar Off I 5 0	ebound Def 3 3 5 0	1-17 6-73 4 8 3 6 0 6	PF 3 3 4 3 1 3	1794 640 18 25 2 19 4	A 3 0 0 7 3 3	TO 2 1 0 2 1 2	BLK 0 0 0	2 0 3 2 1	20 36 15 35 30 20
45511203125	3-Pt. FG %: 1st Half FT %: 1st Half DAY, TDDD HOWELL, LENZIE CREDIT, MARIO MAYBERRY, LEE BOWERS, ARLYN HUERY, RON MILLER, OLIVER	1-5 9-14) f c g	700 643 643 643 12 07 1	23 2 13 18 0 14 5	3 l 0 4	FOA 6 1 0 7 2 0 0	FT 3 0 2 1 2 0 5	533 536 636 64 0 2 2 2 0 5	Gar Gar I 5 0 1 0	Der 3 3 5 0 4 4	-17 6-7 4 8 3 6 0 6 4	PF 3 3 4 3 1 3 4	194 640 18 25 2 19 4 19	A 3 0 0 7 3 3 1	TO 2 1 0 2 1 2 3	0 0 0 0	2 2 0 3 2 1 0	20 36 15 35 30 20 25
4510354	3-Pt. FG %: 1st Half	1-5 9-14) 1 c g	12 0 12 0 7 1 2	23 2 13 18 0 14 5 8 7 2	1 0 4 0 0 0 0	Fax 6 1 0 7 2 0 0 1	FT 3 0 2 1 2 0 5 0	533 536 FTA 4 0 2 2 2 0 5	Gar Gar I 5 0 1 0 2	ne (1) ne	5-17 6-2 4 8 3 6 0 4	PF 3 3 4 3 1 3 4 0	194 640 18 25 2 19 4 4 19	A 3 0 0 7 3 3 1 0	TO 2 1 0 2 1 2 3 1	BLK 0 0 0 0	2 0 3 2 1 0 0	20 36 15 35 30 20 25 4
451233542	3-Pt. FG %: 1st Half	1-5 9-14) 1 c g	12 0 12 0 12 0	23 2 18 18 0 14 5 8 7 2	3 l 0 4 0 0 0 0 0 0	FAA 6 1 0 7 2 0 0 1 0	FT 3 0 2 1 2 0 5 0 0	533 536 FTA 4 0 2 2 2 0 5 0	Gar Gar I 5 0 1 0 2 0	ebound	5-17 6-2 4 8 3 6 0 6 2	PF 3 3 4 3 1 3 4 0 0	194 640 18 25 2 19 4 4 19 0 2	A 3 0 0 7 3 3 1 0 3	TO 2 1 0 2 1 2 3 1 0	BLK 0 0 0 0 0	2 0 3 2 1 0 0 0	20 36 15 35 30 20 25 4 10
4551120312514212	3-Pt. FG %: 1st Half	1-5 9-14) 1 c g	12 0 12 0 12 0 1 1 0	23 2 FGA 13 18 0 14 5 8 7 2 2 2	3 1 0 4 0 0 0 0 0 0 0 0 0 0 0 0 0 0 0 0 0	FAA 6 1 0 7 2 0 0 1	FT 3 0 2 1 2 0 5 0 0 1	533 333 34 4 0 2 2 2 0 5 0 2	Gai Gai Off I 5 0 1 0 2 0	ne 6 me 7 me 7 me 7 me 7 me 7 me 7 me 7 m	5-17 6-2 4 8 3 6 0 6 0 2	PF 3 3 4 3 1 3 4 0 0 0	1P 18 25 2 19 4 4 19 0 2 1	A 3 0 0 7 3 3 1 0 3 0	TO 2 1 0 2 1 2 3 1 0 0	BLK 0 0 0 0 0 0	2 2 0 3 2 1 0 0 0 0	20 36 15 35 30 20 25 4 10 3
45103541173	3-P. FG %: 1st Half	1-5 9-14) 1 c g	700 1 2 7 0 1 0 1	23 2 FGA 13 18 0 14 5 8 7 2 2 1	1 1 1 1 1 1 1 1 1 1 1 1 1 1 1 1 1 1 1	A A A A A A A A A A	12	533 34 4 0 2 2 2 0 5 0 0 2	Gai Gai I 5 0 1 0 2 0 0	ne 6 0 0 0 0 0 0 0 0 0 0 0 0 0 0 0 0 0 0	6-72 4 8 3 6 0 6 0 0 0 0	PF 3 3 4 3 1 3 4 0 0 0 0	1P 18 25 2 19 4 4 19 0 2 1 2	A 3 0 0 7 3 3 1 0 3 0 0	TO 2 1 0 2 1 2 3 1 0 0 0	BLK 0 0 0 0 0 0 0 0 0	2 2 0 3 2 1 0 0 0 0	20 36 15 35 20 25 4 10 3
45103541173	3-P. FG %: 1st Half	1-5 9-14) 1 c g	12 0 12 0 12 0 1 1 0	23 2 FGA 13 18 0 14 5 8 7 2 2 2	3 1 0 4 0 0 0 0 0 0 0 0 0 0 0 0 0 0 0 0 0	FAA 6 1 0 7 2 0 0 1	FT 3 0 2 1 2 0 5 0 0 1	533 333 34 4 0 2 2 2 0 5 0 2	Gai Gai Off I 5 0 1 0 2 0	ne 6 me 7 me 7 me 7 me 7 me 7 me 7 me 7 m	5-17 6-2 4 8 3 6 0 6 0 2	PF 3 3 4 3 1 3 4 0 0 0	1P 18 25 2 19 4 4 19 0 2 1	A 3 0 0 7 3 3 1 0 3 0	TO 2 1 0 2 1 2 3 1 0 0	BLK 0 0 0 0 0 0	2 2 0 3 2 1 0 0 0 0	36 15 35 30 20 25 4 10 3
4512354223	3-P. FG %: 1st Half	1.5 9-14) 1 1 0 9	1200 1 0 1 0 0 1 0 0	2 2 1 0	1 1 1 1 1 1 1 1 1 1 1 1 1 1 1 1 1 1 1	A A A A A A A A A A	12	533 34 4 0 2 2 2 0 5 0 0 2	Gai Gai I 5 0 1 0 2 0 0	ne 6 0 0 0 0 0 0 0 0 0 0 0 0 0 0 0 0 0 0	6-72 4 8 3 6 0 6 0 0 0 0	PF 3 3 4 3 1 3 4 0 0 0 0	1P 18 25 2 19 4 4 19 0 2 1 2	A 3 0 0 7 3 3 1 0 3 0 0	TO 2 1 0 2 1 2 3 1 0 0 0	BLK 0 0 0 0 0 0 0 0 0	2 2 0 3 2 1 0 0 0 0	20 36 15 35 20 25 4 10 3
451233542	3-P. FG %: 1st Half FT %: 1st Half F	1-5 9-14	700 (A) (A) (A) (A) (A) (A) (A) (A) (A) (A)	2 2 1 0 172	3 1 0 4 0 0 0 0 0 0 0 0	A A A A A A A A A A	FT 3 0 2 1 2 0 5 0 0 1 0 0	5 0 0 0 0 0 0 0 0 0 0 0 0 0 0 0 0 0 0 0	Gal Gal Gal Gal Gal Gal Gal Gal Gal Gal	10 0 0 0 0 0 0 0 0 0 0 0 0 0 0 0 0 0 0	176-75 4 8 3 6 0 6 4 0 2 0 0 0	PF 3 3 4 3 1 3 4 0 0 0 0 0	1P 18 25 2 19 4 4 19 0 2 1 2	A 3 0 0 7 3 3 1 0 0 0	TO 2 1 0 2 1 2 3 1 0 0 0	BLK 0 0 0 0 0 0 0 0 0	2 2 0 3 2 1 0 0 0 0 0	20 36 15 35 20 25 4 10 3

Arkansas

Technical Fouls: COACH SMITH

Attendance_NA



1990 2nd Round vs. Oklahoma 1990 1st Round vs. SW Missouri State 1989 Sweet 16 vs. Michigan 1989 2nd Round vs. UCLA

	AA 2nd Round - Midwest FICIAL NCAA.BASKETB			COR			N A				s F	rurin	Cent	or	Avet	in	my
	TORS (Last name, first) (Indica	ate starte	rs with	h an a	steris	k)	e			_ 0	nte 🕾		CCIIC		-		*
	North Carolina	FG .Tot	FGA	FG FG	FGA	FT	FTA	Off.	Def.	Tot.	PF	TP	Α	то	BLK	s	MIN
J4	Chilcutt, Pete	6		0		5	5		4		1	17	12	1	12	1	34
44	Fox, Rick	9	16	5	7	0	0	I	a	3	4	23	2	T	0	3	23
42	Williams, Scott	- 1	8	0	0	0	0	0	3		5	2	2	I	0	3	17
21	Rice, King	5	8		1	1	4	0	2		2	12	7	7	Ó	3	38
22	Madden, Kevin	4	4	0	0	6	7	1	1	2	2	14	2	1	0	0	29
3	Denny, Jeff	\perp	_	_	_	L	_	╙	L		_	Ш	<u></u>	╙		_	ш
	Earris, Kenny	0	0	0	+-	0	0		0		0	0	1	0	0	0	2
	Rodl, Henrik	- 1	1	1	-	0	1	0	0	0	0	3	0	1	0	0	10
	Cherry, Scott	10	-	_	-	<u> </u>	_	1_	-		_		-	-	-	-	
	Lynch, George	-12	5	0	0	a	2		5		5	6	1	5	3	2	23
	Davis, Hubert	- 1	2	0	1	0	0	0	1	1	0	2	1	0	0	0	13
=	Greene, John	0	0	0	0	_	.0	+	┝	0	7	0	0	0	6	0	╁┼┤
55	Wenstrom, Matt	-0	0	-	0	0	.0	10	0	0	-	10	10	10	-	10	Н
-	TEAM REBOUNDS (included in	Totale)			_	_	_	12	6	8	\vdash	ш			_	_	
	TOTALS		64	7	10	144	10				20	170	18	11-7	1	1,0	200
T	IE (Last name, first) (Indicate s		il FG	5.0													
		50	Leca	60	Leon	FT	FTA	- A	eboun	ds .	PF	TP	A	то	BLK	s	MIN
-	Oklahoma Jones, Jackie	FG	FGA		FGA	-	FTA				-					s	
21	Jones, Jackie	FG G	13	3	FGA	0	FTA 2			Tot.	2	15	2	10 3 3	BLK 2	-	33
21		FG			FGA	0	2	0	0	0	242		2	3	a	-	
21	Jones, Jackie Patterson, Damon	FG G	13	3	FGA	0163	2	0	0 1 11	0	2'	15 ⁻ 3	2	3	а 0	0	33 19
21 31 44 10	Jones, Jackie Patterson, Damon Davis, William	6 1 8	13 2 14	300	G O	016	7	003	0 1 11	0 1 14	242	15 3 22	210	333	200	0 1 3	33 19 36
21 31 14 10	Jones, Jackie Patterson, Damon Davis, William McCovery, Smokey	6 1 8 4	13 2 14 8 9	300	6 0 1	01632	21742	0033	0 1 11	0 1 14 4	2423	15 3 22 13 12	21076	3331	2000	0 1 3 1 3	33 19 36 34 40
21 31 4 10 10 11 4	Jones, Jackie Patterson, Damon Davis, William McCovery, Snokev Henry, Skeeter Skurcenski, Jason Dvans, Terry	6 1 8 4	13 2 14 8	30022	6 0 1	0163	7	00322	0 1 11	0 1 14 4 4	2423	15 3 22 13	2107	3331	2000	0 1 3	33 19 36 34
21 31 4 10 10 11 4 10 10 11	Jones, Jackie Patterson, Damon Davis, William McCovery, Snokey Henry, Skeeter Skurcenski, Jason Evans, Terry Harris, Mike	6 1 8 4 4	13 2 14 8 9	30022	FGA 60 15 5	01632	21742	00322	011122	0 1 14 4 4	2423	15 3 22 13 12	21076	33315	20000	0 1 3 1 3	33 19 36 34 40
21 31 44 10 30 11 44 20	Jones, Jackie Patterson, Demon Davis, William McCovery, Snokey Henry, Skeeter Skurcenski, Jason Evans, Terry Harris, Mike Roberts, Jeff	6 1 8 4 4	13 2 14 8 9	30022	FGA 60 15 5	01632	21742	00322	011122	0 1 14 4 4	2423	15 3 22 13 12	21076	33315	20000	0 1 3 1 3	33 19 36 34 40
21 31 44 10 30 11 14 20 22	Jones, Jackie Patterson, Damon Davis, William McCovery, Snokey Henry, Skeeter Skurcenski, Jason Evans, Terry Harris, Mike	6 1 8 4 4	13 2 14 8 9	30022	FGA 60 15 5	01632	21742	00322	011122	0 1 14 4 4	2423	15 3 22 13 12	21076	33315	20000	0 1 3 1 3	33 19 36 34 40
21 31 44 10 30 11 14 20 22 24 25	Jones, Jackie Patterson, Demon Davis, William McCovery, Snokey Henry, Skeeter Skurcenski, Jason Evans, Terry Harris, Mike Roberts, Jeff Mullins, Terrence Holmes, Kermit	8 4 4 0	13 2 14 8 9 2	30022	FGA 60 15 5	01632	21742	00322	011122	0 1 14 4 4	24233	15 3 22 13 12 2	21076	33315	20000	0 1 3 1 3	33 19 36 34 40
21 31 44 10 30 11 14 20 22 24 25 60	Jones, Jackie Patterson, Demon Davis, William McCovery, Shokey Henry, Skeeter Skurcenski, Jason Evans, Terry Harris, Mike Roberts, Jeff Mullins, Terrence	8 4 4 0	13 2 14 8 9	30022	FGA (6 0 1 5 5 2	01632	21742	00322	011122	0 1 14 4 4	2423	15 3 22 13 12	21076	33315	20000	0 1 3 1 3 2	33 19 36 34 40
21 31 44 10 30 11 14 20 22 24 25 60	Jones, Jackie Fatterson, Danon Davis, William McCovery, Snokey Henry, Skeeter Skurcenski, Jason Evans, Terry Harris, Mike Roberts, Jeff Mullins, Terrence Holmes, Kennit Martin, Tony	6 1 8 4 4 0	13 2 14 8 9 2	30022	FGA (6 0 1 5 5 2	01632	21742	00322	0 1 11 2 2 0	0 1 14 4 4	24233	15 3 22 13 12 2	21076	33315	20000	0 1 3 1 3 2	33 19 36 34 40
21 331 44 10 30 11 14 220 222 24 125 60	Jones, Jackie Patterson, Demon Davis, William McCovery, Snokey Henry, Skeeter Skurcenski, Jason Drans, Terry Harris, Mike Roberts, Jeff Mullins, Terrence Holmes, Kermit Martin, Tony Ware, Roland	FG G 1 8 4 4 4 4 6 6 6 6 6 6 6 6 6 6 6 6 6 6 6	13 2 14 8 9 2	30022	600 55 2	01632	2 1 7 4 2 2	003220	0 1 11 2 2 0 0 3 19	0 1 14 4 4 0 4 8	24233	15 3 22 13 12 2 2	210764	33315	20000	0 1 3 1 3 2	33 19 36 34 40

	FICIAL NCAA, BASKETBA TORS (Last name, first) (Indicate						e	1/1	5/9	s	lite _	ran	K DI	WIII	cen	tee	
_	Southwest Missouri	To	al FG	3-4	point	FT	CTA	B	lebour	ıds	PF	TP	Α	то	BLK	s	MIN
_		FG 4	FGA 4		FGA	0	FTA				1	8	Î	0	0	<u> </u>	23
	Steange, Chris		<u> </u>	9	9	+-	1	_	0	+-	4	-	<u>-</u>	-	-	0	-
_	Ford, Jeff	8	15	-	·	5	6	6	5	11	-	25	3	1	0	0	32
	Campbell, Lee	3	7	0	0	0	1	2		8	2	0	0	3	0	0	37
10	Bernard, Arnold	3	9	1	4	0	9	0	÷	4	3	7	عا	3	0	2	35
12	Reid, Darryl	3	13	0	5	7	9	0	2	9	3	13	3	4	1	1	40
	Jones, Anthony	-	ļ.			l.	-	_	⊢	-	Ļ		_		-	_	
22	Redmond, Lovelace	2	3	L.	-	0	0	0			2	5	1	0	0	1	17
	Brewer, David	3	4	0	0	0	0	-	-	2	4	0	0	Ó	0	0	11
32	Ribble, Dale	0	0	0	0	0	0	€	0	0	0	0	0	2	0	0	5
	Marshall, J.T.	_			_	_		╙		_	_	Ш			_		Ш
45	Johnson, Fred					<u> </u>		┖	_		_				-		
55	Harville, Chris			_				L	L		_	Ш				_	Ш
		1		_				L	_			\sqcup	\vdash	_	L.	_	
				닟		L		L			L	\Box					
	TEAM REBOUNDS (included in T	otals)						3		5							
	TOTALS	26	55	6	19	12	19	13	19	32	19	70	13	13	i	4	200
3-Pt. -T%: -ION	1st half 2 - 4 5 ME (Last name, first) (Indicate sta	rters w		alf <u>((</u>	21.15	_6	L.7	Gam	ne _	12-1	9_	3i. S 63. I	ret	adball		سلم	
3-Pt. FT%:	FG%: 1st half	0.0	2nd h	alf 16	21.15	_6	L.7	Gam	ne _	12-1	9 <u> </u>		ret		s	2	
3-Pt. FT%: HON	FG%: 1st half 4-9 4 1st half 2-4 5 ME (Last name, first) (Indicate sta	rters w	2nd ha ith an	alf 10	isk)	FT	<u>L.</u> 7	Gam	eboune	12-1 ds	9_ PF		ret		BLK	s	MIN
3-Pt. FT%: HON No.	FG%: 1st half	rters w	2nd h	alf 10	isk)	_6	<u>L.</u> 7	Gam	ebound Def.	12-1 ds	9_	63	ret	ound		s O	мім
3-Pt. FT%: HON No. 3 2	FG% 1st half 4-9 4 1st half 2-4 5 ME (Last name, first) (Indicate sta North Carolina Chilcutt, Pete	rters w	2nd h	aster	isk)	6	FTA	Garri Off.	Def.	ds Tot.	9_ PF	63.	ret	TO		_	_
3-Pt. FT%: HOM No. 32	FG9k: 1st half	rters w	2nd har	aster 3-p FG	isk)	FT Q	FTA	Garri Off.	Def.	12-1 fs Tot.	PF	TP 8	A I	TO	BLK	0	28
3-Pt. FT%: HON No. 32 44 42	FG%: isthalf	rters w	2nd harith an	aster	isk) oint FGA	FT Q	FTA I	Gam Off.	Def.	12-1 Tot. 7	9_ PF 1 2	TP 8	A I	TO	BLK 1	0	28 35
3-Pt. FT%: HON No. 32 44 42	FG%: Isthalf H-9 H Z-H 5 ME (Last name, first) (Indicate sta North Carolina Chilcutt, Pete Fox, Rick Williams, Scott Rice, King	rters w	2nd hardith and FGA	aster O O	isk) FGA C	FT 0 1 0	FTA 1 3 1	Garri	Def. 4	12-1 15-1 7 7	9 PF 1 2 5	TP 8 17 18	A I 2	TO I	BLK	0	28 35 27
3-Pt. FT%: HON No. 32 44 42 21	FG%: Isthalf H-9 H Z-H 5 Isthalf Z-H 5 AE (Last name, first) (Indicate sta North Carolina Chilcutt, Pete Fox. Rick Williams, Scott Rice, King Madden, Kevin	rters w rters w 7 4 7 9	2nd hi ith an IFG ID II	aster O O O	isk) oint FGA Q U	FT 0 1 0 2	FTA 1 3 1 3	Garrion.	Def. 4	7 7 6 4	9 1 2 5	TP 8 17 18 6	A 1 2 1 7	TO I I 3	BLK 1 2 0	0 0 1 3	28 35 27 35
3-Pt. FT%: HON No. 32 44 42 21 22	FGW: tst haf 4-9 4 :sthaff 2-4 5 ME (Last name, first) (indicate sta North Carolina Chilcutt, Pete Fox. Rick Williams, Scott Rice, King Madden, Kevin Denny, Leff	rters w rters w 7 4 7 9	2nd hi ith an IFG ID II	aster O O O	isk) oint FGA Q U	FT 0 1 0 2	FTA 1 3 1 3	Garrion.	Def. 4 0 5 3 2	7 7 6 4	9 1 2 5	TP 8 17 18 6	A 1 2 1 7	TO I I 3	BLK 1 2 0	0 0 1 3	28 35 27 35 26
3-Pt. FT%: HOM No. 32 44 42 21 22 3	FGW: state 4-9 4 State 3-1 2-4 5 E(Last name, first) (indicate sta North Carolina Chilcutt, Pece Fox. Rick Williams, Scott Rice, King Madden, Kevin Denny, Jeff Harris, Kenny	rters w	2nd hi ith an IPG IPG IPG IPG IPG IPG IPG IPG IPG	aster O	isk) FGA PGA C I	FT 0 1 0 2 0	FTA 1 3 1 0	Gam off. 3 2 1	Def. 4 0 5 3 2	7 7 6 4	9 PF 1 2 5 2	TP 8 17 18 6 12	A 1 2 1 7 0	TO 1 3 3 O	BLK 1 2 0	0 0 1 3	28 35 27 35
3-Pt. FT%: HON No. 32 44 42 21 22 3 4	FGW: take 4 4 9 4 1 1 1 1 1 1 1 1 1 1 1 1 1 1 1 1	rters w	2nd hi ith an iFG ID II I4 G	aster o	isk) oint FGA C I O	FT 0 1 0 2 0	FTA 1 3 1 0 0	Gam on. 3 2 1	Def. 4 D S 3 2	7 7 6 4 2	9 1 2 5 2	TP 8 17 18 6 12	A 2	TO 1 3 3 O	BLK I O O	0 0 1 3 2	28 35 27 35 26 5
3-Pt. FT%: HON No. 32 44 42 21 22 3 4 5	FGW. tst haf 4-9 4 'st haff 2-4 5 ME (Last name, first) (Indicate sta North Carolina Chilcutt, Pete Fox. Rick Williams, Scott Rice, King Madden, Kevin Denny, Jeff Harris, Kenny Rodl, Henrik Cherry, Scott	rters w	2nd hi ith an iFG ID II I4 G	aster o	isk) oint FGA C I O	FT 0 1 0 2 0	FTA 1 3 1 0 0	Gam on. 3 2 1	Def. 3	7 7 6 4 2	9 1 2 5 2	TP 8 17 18 6 12	A 2	TO 1 3 3 O	BLK I O O	0 0 1 3 2	28 35 27 35 26 5
3-Pt. FT%: HON No. 32 44 42 21 22 3 4 5	FGW: state 4-9 4 State 3-1 2-4 5 E(Last name, first) (Indicate sta North Carolina Chilcutt, Pece Fox. Rick Williams, Scott Rice, King Madden, Kevin Denny, Jeff Harria, Kenny Rodl, Henrik Cherry, Scott Lynch, George,	7 9 2 6	2nd hi ith an iFGA ID II IY 9	alf id aster aster O	isk) oint FGA Q I	FT 0 1 0 2 0 2	FTA 1 3 0 0 5	Gam on: 3 2 1	Def. 3	12-1 3 1 Tot. 7 3 6 4 2	9 1 2 5 2 1	17 18 6 12 6	A I 2 I 7 O 3	TO 1 3 3 0	BLK I J O O	0 0 1 3 2 0 2	35 27 35 27 35 26 13
3-Pt. FT%: HON No. 32 44 42 21 22 3 4 5 11 34	FGW: take# 4-9 4 Take#	7 9 2 4 3 3	2nd hi ith an iFGA ID II II II G	aster aster O O O O	isk) isk) isk) isk) isk FGA C I O	FT 9 1 0 2 0 0 2 2 2	FTA 1 3 0 0 5 2	Gam 3 2 1 0 0 2	Def. 4 D S 3 2 1 1	12-1 15 17 17 10 10 10 10 10 10 10 10 10 10	PF 1 2 5 2 1 0 4 4	17 8 17 18 6 12 6	A	TO 1 3 3 O O O O O O O O	BLK 1 1 2 0 0 0	0 0 1 3 2 0 2	28 35 27 35 26 5 13
33-Pt. FT%: HON No. 32 44 42 21 22 3 4 5 11 34 40 54	FGW: take# 4-9 4 Take# 2-4 5 #E (Last name, first) (Indicate sta North Carolina Chilcutt, Pete Fox, Rick Williams, Scott Rice, King Madden, Kevin Denny, Jeff Harris, Kenny Rodl, Henrik Cherry, Scott Lynch, George, Davis, Hubert Greene, John	7 9 2 4 3 3	2nd hith ann info FGA IO II I I I I I I I I I I I I I I I I	aster aster O O O O	isk) isk) isk) isk) isk FGA C I O	FT 9 1 0 2 0 0 2 2 2	FTA 1 3 0 0 5 2	Gam 3 2 1 0 0 2	Def. 4 D 5 3 2 1 1 3 1	12-1 15 17 17 10 10 10 10 10 10 10 10 10 10	PF 1 2 5 2 1 0 4 4	17 8 17 18 6 12 6	A	TO 1 3 3 O O O O O O O O	BLK 1 1 2 0 0 0	0 0 1 3 2 0 2	28 35 27 35 26 5 13
33-Pt. FT%: HON No. 32 44 42 21 22 3 4 5 11 34 40 54	FGW: take# 4-9 4 Take#	rters were recovered to the recovered to	2nd hith an irro	aster of aster of o	isk) isk) FGA C I O O O	FT 0 1 0 2 0 0 2 2 2 2	FTA 1 3 1 3 0 0 5 2 2	3 2 1 0 0 0 0 0 0 0 0	Def. 4 D 5 3 2 1 1 3 1	12-1 7 7 3 6 4 2	PF 1 2 5 2 1 0 4 4 0	17 8 17 18 6 17 6 6 6 6 6 6 6 6 6 6 6 6 6 6 6 6 6	A 1 2 1 7 0 0 3 2 0	TO 1 3 3 0 O O O O O O O O O O O O O O O O O	BLK 1 1 2 0 0 0 0 0 0 0 0 0	0 0 0	28 35 27 35 26 5 13
33-Pt. FT%: HON No. 32 44 42 21 22 3 4 5 11 34 40 54	FGW: take# 4-9 4 Take# 2-4 5 #E (Last name, first) (Indicate sta North Carolina Chilcutt, Pete Fox, Rick Williams, Scott Rice, King Madden, Kevin Denny, Jeff Harris, Kenny Rodl, Henrik Cherry, Scott Lynch, George, Davis, Hubert Greene, John	7 9 2 4 3 2 0	2nd hith an irro	aster of aster of o	isk) isk) FGA C I O O O	FT 0 1 0 2 0 0 2 2 2 2	FTA 1 3 1 3 0 0 5 2 2	8 or. 3 2 1 1 0 0 2 2 5 0	Def. 1 1 3 1	12-1 15 Tot. 7 7 6 4 2 1 3	PF 1 2 5 2 1 0 4 4 0	17 8 17 18 6 17 6 6 6 6 6 6 6 6 6 6 6 6 6 6 6 6 6	A 1 2 1 7 0 0 3 2 0	TO 1 3 3 0 O O O O O O O O O O O O O O O O O	BLK 1 1 2 0 0 0 0 0 0 0 0 0	0 0 0	28 35 27 35 26 5 13
33-Pt. FT%: HON No. 32 44 42 21 22 3 4 5 11 34 40 54	FGW: taken 4 4 9 4 1 1 1 1 1 1 1 1 1 1 1 1 1 1 1 1	rters w. root FG 4 7 9 2 4 5 5 5 5 5 5 5 5 5 5 5 5 5 5 5 5 5 5	2nd hith an irro	aster 10 aster	isk) isk) FGA C I O O O	FT 0 1 0 2 0 0 2 2 2 2	FTA 1 3 1 3 0 0 5 2 2	3 2 1 0 0 0 0 0 0 0 0	Def. 2 3 2 1 1 0 0	12-1 7 7 3 6 4 2	PF 1 2 5 2 1 0 4 4 0 1	17 8 17 18 6 17 6 6 6 6 6 6 6 6 6 6 6 6 6 6 6 6 6	A	TO 1 3 3 0 O O O O O O O O O O O O O O O O O	BLK 1 1 2 0 0 0 0	0 0 1 3 3 0 0 0 0	28 35 27 35 26 5 13
3-Pt. FT%: HON No. 32 44 42 21 22 3 4 5 11 34 40 55	FGW: state 4-9 4 state 7-4 8 s	7 9 2 4 3 0 Ootals)	2nd hith an ith	aster 3-p FG O O O O O O O O O	O O O O O O O O O O O O O O O O O O O	FT Q 1 0 2 0 0 2 2 2 2 0 0	FTA 1 3 1 3 0 0 5 2 2 0 0 17	Sam on 3 2 1 1 0 0 2 5 0 0 2 14	Def. 4 0 5 3 2 1 1 1 0 2 1	12-1 45 7 7 8 4 2 1 3 8 1	9 PF 1 2 5 2 1 0 4 4 0 1	(3) TP S 17 18 (6) (7)	A 1 2 1 7 0 0 3 2 0 0	TO 1 3 3 0 0 0 0 0 0 0 0	BLK 1 1 2 0 0 0 0	0 0 1 3 3 0 0 0 0	28 35 27 35 26 5 13 19 10
3-Pt. FT%: HON No. 32 44 42 21 22 3 4 5 5 11 34 44 5 5 5	FGW: sta hair 4-9 4 1 1 1 1 1 1 1 1 1 1 1 1 1 1 1 1 1 1	Total Tota	2nd hith an air G	aster aster of the control of the co	0 0 0 0 0 0 0 0 0 0 0 0 0 0 0 0 0 0 0	FT Q 1 0 2 0 0 2 2 2 2 0 0 9 55	FTA 1 3 1 3 0 0 5 2 2 0 0 17 17 12 2 2 2 2	Gam Gam Gam Gam Gam	Def. 4 0 5 3 2 1 1 1 6 0 21 e 32	12-11 31 64 13 8 1	PF 1 2 5 2 1 0 4 4 0 1	(3) TP	A 1 2 1 7 0 0 3 2 0 0	TO 1 3 3 0 0 0 0 0 0 0 0	BLK 1 1 2 0 0 0 0 0 0 0 0 0	0 0 1 3 3 0 0 0 0	28 35 27 35 26 5 13 19 10
3-Pt. FT%: HON No. 32 44 42 21 22 3 4 5 5 11 34 440 55 5	FGW: tat haif 4-9 4 ist haif 2-4 5 Ist haif 2-4 5 IE (Last name, first) (Indicate sta North Carolina North Carolina Chilcutt, Pete Fox, Rick Williams, Scott Rice, King Madden, Kevin Denny, Jeff Harris, Kenny Redl, Henrik Cherry, Scott Lynch, George, Davis, Hubert Greene, John Wenstrom, Matt TEAM REBOUNDS (Included in TOTALS LFGW: 1st haif 2-35 5 FGW: 1st haif 0-4 0 Totals LFGW: 1st haif 0-4 0 Tat haif 1-3 33	Total Tota	2nd hith an ith	aster aster of the control of the co	0 0 0 0 0 0 0 0 0 0 0 0 0 0 0 0 0 0 0	FT 0 1 0 2 0 0 2 2 2 2 0 0 55 10 10 10 10 10 10 10 10 10 10 10 10 10	FTA 1 3 1 3 0 0 5 2 2 0 0 17 17 12 2 2 2 1 1	Gam Gam Gam Gam Gam Gam Gam	Def. 4 D 55 3 2 1 1 1 6 0 21 e 2 2 e 2 e	12-11 31 1-12 1	PF 1 2 5 2 1 0 4 4 0 1	(3) TP 8 17 18 (4) 17 (4) (5) (6) (7) (7) (7) (7) (7) (7) (7) (7) (7) (7	A 1 2 1 7 0 0 3 2 0 0 0 16 0 16 16 16 1	TO I I I I I I I I I I I I I I I I I I I	BLK 1 1 2 0 0 0 0 0 0 0 0 0 0 0 0 0 0 0 0 0	001333	28 35 27 35 26 5 13 19 10
3-Pt. FT%: HON No. 32 44 42 21 34 45 55 11 34 40 55 4 55 FT%: Fechi	FGW: sta hair 4-9 4 1 1 1 1 1 1 1 1 1 1 1 1 1 1 1 1 1 1	Total Tota	2nd hith an air G	aster aster of the control of the co	0 0 0 0 0 0 0 0 0 0 0 0 0 0 0 0 0 0 0	FT Q 1 0 2 0 0 2 2 2 2 0 0 0 55 10 10 10 10 10 10 10 10 10 10 10 10 10	FTA 1 3 1 3 0 0 5 2 2 0 0 17 17 12 2 2 2 2	Gam Gam Gam Gam Gam Gam Gam PERI	Def. 4 D S 3 2 1 1 1 1 1 1 1 1 1 1 1 1 1 1 1 1 1 1	12-11 31 64 13 8 1 2 37 1 2 37 1 1 1	9 PF 1 2 5 2 1 0 4 4 0 1 1 1 1 1 1 1 1 1 1 1 1 1 1 1	(3) TP	A 1 2 1 7 0 0 3 2 0 0 0 1 6	TO 1 3 3 0 0 0 0 0 0 0 0	BLK 1 1 2 0 0 0 0 0 0 0 0 0	001333000000000000000000000000000000000	28 35 27 35 26 5 13 19 10

-	TORS (Last Name, First)		Total	ıl FQ	3-	point			R	Sito		Í	_	Ţ.	-		(:	
0.	Michigan		FG	FGA	FG	FGA	FT	FTA	Off	Def	Tot	PF	TP	A	TC			_
	Rice Glen	f	13	_19_	8	13	٥	٥	ш	5	6		3 +	2	2	0	1	37
2	Mills, Terry	f ·	8	-11	0	0_	0	2	1	5	6	3	16		3	1	1	<u>33</u>
5	Vaught, Loy	С	1	3	0	0	2	2	0	6	-	3	4	0	3	2	1	23
0	Grittin, Mike	g	0		0	0	0	٥	1	0	긔	4	0	1	1	0	0	8
1	Robinson R.	g.	7	15	3	6	0	2	3	2	5	3	17	13	-	0	1	37
4	Higgins Sean		5	11	2	5	2	2	0	2	2	9	14	3	1	0	1	21
3	Cattip, Deme		1	4	0		0	٥	0	1	1	뷔	2	0	1	0	Ш	ચા
5	Hughes Mark		\perp	2	0	٥	3	4	3	3	6	4	ڪ	0	3	1	٥	20
4					-		1		Н	_	-	-	-	_	_	-		_
_			-		-			-			-	\rightarrow		-	1	-		
_	 				_		_	_			-	_	-	-	1	-		
					_					-		-	<u> </u>	-	-	-		-
4					_					_	-	-				-		
_											-					<u> </u>		_
	TEAM REBOUNDS (include	ed in 7	Totals)						0		1	- 1		_				
	TOTAL FG %: 1st Half			<u>70 2</u>	nd H	alf	53	12	Gar Gar	ne	341	54	92.5%		19 dball ound	•	6	200
	TOTAL FG %: 1st Half _		58.87 55.0 30.07	2 70 2 2	nd H	alf alf alf	50 53	.0%	Gar Gar Gar	ne ne		54 54	5%	Dea	dball	•	6	200
- 1	TOTAL FG %: 1st Half _ 3-Pt. FG %: 1st Half _ FT %: 1st Half _		58.87 55.01 50.07	0 2 70 2	nd Hand Hand Ha	alf alf alf	50 53 43	.0% .8% 1.9%	Gar Gar Gar	ne ne ne ebound		54 54	5% .2% .3%	Dea	dball	•	-	MII
- 1	TOTAL FG %: 1st Half 3-Pt. FG %: 1st Half FT %: 1st Half IE (Last Name, First)		58.87 55.0' 30.07	2 76 2 2 2	nd H	alf alf alf	50 53 43	.0% .8% 1.9%	Gar Gar Gar	ne ne ne		54 54 58	.5% .2% .3%	Dea	dball	sl	3	MIII 34
lo.	TOTAL FG %: 1st Half 3-Pt. FG %: 1st Half FT %: 1st Half IE (Last Name, First) North Carolina Pucknow Sieve Madden Kevin		58.87 55.01 50.07	2 7 ₆ 2 • 2	nd Hand Hand Ha	alf alf alf point FGA	50 53 43	.0% .8% 1.9%	Gar Gar Gar	ne ne ne ebound	Tot	54 54 58	5% .2% .3%	Dea Reb	dball	BLK O	-	MIII 34
lo.	TOTAL FG %: 1st Half 3-Pt. FG %: 1st Half FT %: 1st Half IE (Last Name, First) Nor Hi Carolina Bucknall Steve	f	58.87 55.07 50.07	70 2 20 2 1 FGA	nd Hand Hand Ha	alfalf alf ooint FGA	50 53 43 FT 4	.0% .8% 1.9% FTA	Gar Gar Gar	ne ne ebound	Tot	54 54 52 PF 1	5% :2% :3% TP 10	Reb A IC	TO 4	BLK	3	MIII 34
lo.	TOTAL FG %: 1st Half	f	58.87 55.0 30.07 Fa ^{Too} 2	7 12 13	nd Hand Hand Ha	alfalfooint FGA	50 53 40 FT 4	.0% .8% 1.9% FTA	Gar Gar Gar	nene	Tot 7	54 54 52 PF	5% .3% .3% .10 10	Dear Reb	TO 4	BLK	3 2 2	MIII 34 25
lo. ဝ သ	TOTAL FG %: 1st Half	f f c	58.87 55.0′ 50.0′ 70.0′ 70.0′ 2 2	2 2 2 2 1 2 1 2 1 2 1 2 1 2 1 2 1 2 1 2	nd Hand Hand Ha	alfalfopint FGA	50 53 43 FT 4	1.9% 1.9% FTA U	Gar Gar Gar	ne_ne_ne_	Tot 7 1 5 1 1 1	54 52 52 PF 1 1	5% -2% -3% -10 -10 -10 -19 -4	A IC O	TO 4	BLK	3 2 2	MIII 34 25 28 32 14
lo. ဝ သ	TOTAL FG %: 1st Half	f f c g	58.87 55.07 30.07 30.07	7 12 9	nd Hind Hind H	alf_alf_alf_alf_opint FGA 4 2 0 9	50 53 43 FT 4 0	1.9% 1.9% FTA 4 0	Gar Gar Gar	ne_ne_	Tot 7 1 5	54 52 52 PF 1 1 3 0	5% .3% .3% .10 10	A IC O	TO 4	BLK O	3 2 2 0	MIII 34 25 28 32 14
lo. ဝ သ	TOTAL FG %: 1st Half	f f c g	58.87 55.0' 30.07 2 5	7 12 9 10 3	nd Hind Hind Hind Hind Hind Hind Hind Hi	alf_alf_alf_ocint FGA	50 53 43 FT 4 0 0	1.9% 1.9% FTA U	Gar Gar Gar	ne_ne_ne_	Tot 7 1 5 1 1 1	54 52 PF 1 1 3 0 4 3	5% -2% -3% -10 -10 -10 -19 -4	A IC O O T	TO 4	BLK O	3 2 2 0 2	MIII 34 25 28 32 14 21
00001211	TOTAL FG %: 1st Half	f f c g	58.87 55.07 50.07 70.07 70.07 70.07 70.07	7 12 9 10	nd Hi	alf_alf_alf_alf_ooint FGA	FT 4 0 0 2 2 2	7 PTA	Gar Gar Gar	ne	7 1 5	54 52 52 PF 1 1 3 0	TP 10 10 8 19 4 26	Reb A IC O O 7	TO 4	BLK 0 1 0 0 0 0 0 0 0	3 3 3 0 3 0	MIII 34 25 28 32 14 21
646466	TOTAL FG %: 1st Half	f f c g	58.87 55.07 50.07 70.07 70.07 70.07 70.07	7 12 9 10 3	nd Hind Hind Hind H	alf alf alf alf FGA	FT 4 0 0 2 2 2 0	1.9% FTA 4 0 2	Gar Gar Gar	ne_ne_ne_	Tot 7 1 5 1 6 2	54 52 PF 1 1 3 0 4 3	5% .3% .3% .10 10 8 19 4 26	A ICO O T 4	TO 4 0 2 2 2 2 2	BLK 0 1 0 0 0 0 0 0 0	3 1 1 0 1 0 1	MIII 34 25 28 32 14 21
00001211	TOTAL FG %: 1st Half	f f c g	58.87 55.07 50.07 70.07 70.07 70.07 70.07	7 12 9 10 3	nd Hind Hind Hind H	alf alf alf alf FGA	FT 4 0 0 2 2 2 0	1.9% FTA 4 0 2	Gar Gar Gar	ne_ne_ne_	Tot 7 1 5 1 6 2	54 52 PF 1 1 3 0 4 3	5% .3% .3% .10 10 8 19 4 26	A ICO O T 4	TO 4 0 2 2 2 2 2	BLK 0 1 0 0 0 0 0 0 0	3 1 1 0 1 0 1	MIII 34 25 28 32 14 21
00001211	TOTAL FG %: 1st Half 3-Pt. FG %: 1st Half FT %: 1st Half IE (Last Name, First) North Carolina Poucknott Skee Madden, Kevin (A) illiams, Scott Lebo Jeff Rice, Kina Reid, JR Fox, Rick Chilcutt, Fek	f f c g	58.87 55.07 50.07 70.07 70.07 70.07 70.07	7 12 9 10 3	nd Hind Hind Hind H	alf alf alf alf FGA	FT 4 0 0 2 2 2 0	FTA 4 0 0 2 2 7 0	Gar Gar Gar	ne_ne_ne_	Tot 7 1 5 1 6 2	54 52 PF 1 1 3 0 4 3	5% .3% .3% .10 10 8 19 4 26	A ICO O T 4	TO 4 0 2 2 2 2 2	BLK 0 1 0 0 0 0 0 0 0	3 1 1 0 1 0 1	MIII 34 25 28 32 14 21
lo. ဝ သ	TOTAL FG %: 1st Half 3-Pt. FG %: 1st Half FT %: 1st Half IE (Last Name, First) North Carolina Poucknott Skee Madden, Kevin (A) illiams, Scott Lebo Jeff Rice, Kina Reid, JR Fox, Rick Chilcutt, Fek	f f c g	58.87 55.07 50.07 70.07 70.07 70.07 70.07	7 12 9 10 3	nd Hind Hind Hind H	alf alf alf alf FGA	FT 4 0 0 2 2 2 0	FTA 4 0 0 2 2 7 0	Gar Gar Gar	ne_ne_ne_	Tot 7 1 5 1 6 2	54 52 PF 1 1 3 0 4 3	5% .3% .3% .10 10 8 19 4 26	A ICO O T 4	TO 4 0 2 2 2 2 2	BLK 0 1 0 0 0 0 0 0 0	3 1 1 0 1 0 1	MIN 34 25 28 32 14 29 9
00001211	TOTAL FG %: 1st Half 3-Pt. FG %: 1st Half FT %: 1st Half IE (Last Name, First) North Carolina Poucknott Skee Madden, Kevin (A) illiams, Scott Lebo Jeff Rice, Kina Reid, JR Fox, Rick Chilcutt, Fek	f f c g	58.87 55.07 50.07 70.07 70.07 70.07 70.07	7 12 9 10 3	nd Hind Hind Hind H	alf alf alf alf FGA	FT 4 0 0 2 2 2 0	FTA 4 0 0 2 2 7 0	Gar Gar Gar	ne_ne_ne_	Tot 7 1 5 1 6 2	54 52 PF 1 1 3 0 4 3	5% .3% .3% .10 10 8 19 4 26	A ICO O T 4	TO 4 0 2 2 2 2 2	BLK 0 1 0 0 0 0 0 0 0	3 1 1 0 1 0 1	MIII 34 25 28 32 14 21
00001211	TOTAL FG %: 1st Half 3-Pt. FG %: 1st Half FT %: 1st Half IE (Last Name, First) North Carolina Poucknott Skee Madden, Kevin (A) illiams, Scott Lebo Jeff Rice, Kina Reid, JR Fox, Rick Chilcutt, Fek	f f c g	58.87 55.07 50.07 70.07 70.07 70.07 70.07	7 12 9 10 3	nd Hind Hind Hind H	alf alf alf alf FGA	FT 4 0 0 2 2 2 0	FTA 4 0 0 2 2 7 0	Gar Gar Gar	ne_ne_ne_	Tot 7 1 5 1 6 2	54 52 PF 1 1 3 0 4 3	5% .3% .3% .10 10 8 19 4 26	A ICO O T 4	TO 4 0 2 2 2 2 2	BLK 0 1 0 0 0 0 0 0 0	3 1 1 0 1 0 1	MIII 34 25 28 32 14 21
646466	TOTAL FG %: 1st Half 3-Pt. FG %: 1st Half FT %: 1st Half HE (Last Name, First) North Carolina Poucknott Steve Madden, Kevin (D) illiams, Scott Lebo Jeff Rice, Kina Reid, JR Fox, Rick Chilcutt, Fek	f f c g g	58.81 55.0′ 30.0° 30.0° 700 700 700 700 700 700 700 700 700 7	10 2 2 2 2 2 2 2 2 2 2 2 2 2 2 2 2 2 2 2	nd Hind Hind Hind H	alf alf alf alf FGA	FT 4 0 0 2 2 2 0	FTA 4 0 0 2 2 7 0	Gar Gar Gar	ne ne ne ne ne ne ne ne ne ne ne ne ne n	Tot 7 1 5 1 1 4 4 4	FF 1 1 3 0 4 2 3	5% 3% TP 10 10 8 19 4 26 8 2	A ICO O T 4	TO 4 0 2 2 2 2 2	BLK 0 1 0 0 0 0 0 0 0	3 1 1 0 1 0 1	MIII 34 25 25 32 14 20 21
00001211	TOTAL FG %: 1st Half 3-Pt. FG %: 1st Half FT %: 1st Half EE (Last Name, First) Nor'th Carolina Purknau, Skore Madden, Kevin Whitiams, Scott Lebo, Jeff Rice, King Read, JR Fox, Rick Chilcutt, Fek	f f c g g	58.81 55.0′ 30.0° 30.0° 700 700 700 700 700 700 700 700 700 7	10 2 2 2 2 2 2 2 2 2 2 2 2 2 2 2 2 2 2 2	nd Hind Hind Hind H	alf alf alf alf FGA	FT + 0 0 0 2 2 2 0 0	FTA 4 0 0 2 2 7 0	Gar Gar Gar	ne	Tot 7 1 5 1 1 4 4 4	FF 1 1 3 0 4 3 0 4 3 14 14	5% 3% TP 10 10 8 19 4 26 8 2	A ICO O T 4	TO 4 0 2 2 2 2 0	BLK 0 1 0 0 0 0 0 0 0	3 1 1 0 1 0 1	MIII 34 25 28 32 14 21

Michigan N Carolina

Technical Fouls: NoNE

MARCH 19, 1989 OMNI, ATLANTA, G	A.										
JCLA	FG	3FG	FT	REB	PF	PTS	Α	то	BLK	STL	MP
I-Trevor Wilson	6-13	0-0	9-15	1-8-9	3	21	3	2	0	0 1	40 32
2-Don MacLean 0-Kevin Walker	7-13 5-8	0-0 4-7	2-4 3-4	2-6-8 1-3-4	<u>5</u> 4	16 17	<u>3</u> 4	2	0	0	30
.5-Darrick Martin	2-6	0-2	0-0	1-1-2	3	4	3	1	0	1	25
4-Pooh Richardson	513	3-8	1-4	2-2-4	4	14	5	4	0	0	40
15-Charles Rochelin	3-4	1-2	0-0	0-3-3	4	7	1	0	0	0	19
25-Keith Owens	1-1	0-0	0-0	1-1-2	1	2	0	0	1	1	14
Team	1-1	0-0	0-0	1-0-1			U				14
OTALS	29-58	8-19	15-27		24	81	19	9	1	3	200
JCLA PCTS	1ST		2ND		TOTA	LS					
G	18-2	28 (.643	11-3	0 (.367)	29-58	3 (.500)					
FG		(.571)		(.333)	8-19	(.421)					
Т	12-1	7 (.706	3-10	(.300)	1527	(.526)					
NORTH CAROLINA	FG	3FG	FT	REB	PF	PTS	Α	TO	BLK	STL	MP
O-Steve Bucknall	5-10	2-6	7-8	1-3-4	3	19	11	11	0	1	35
4-Rick Fox	6-12	1-3	5-6	2-1-3	4	18	1	11	0	0	32
2-Scott Williams	6-7	0-0	2-3	1-7-8	4	14	1	0	2	1	29
L4-Jeff Lebo	4-9	3-8	1-3	0-3-3	3	12	4	2	0	0	33
21-King Rice	1-5	1-4	0-0	0-1-1	1	3	3	0	0	0	16
22-Kevin Madden	8-13	0-0	6-10	1-7-8	4	22	2	11	0	1	28
32-Pete Chilcutt	0-0	0-0	0-0	2-6-8	2	0	0	2	0	0	22
10-Hubert Davis	0-2	0-2	0-0	0-0-0	0	0	0	0	0	0	5
3-Jeff Denny	0-0	0-0	0-0	0-0-0	0	0	0	0	0	1	0
eam OTALS	30-58	7-23	21-30	2-0-2 9-28-37	21	88	22	7	2	4	200
J <u>nc Pcts</u> Fg BFG Ft	3-14	8 6 (.472 1 (.214) (.875)	4-9	(2 (.591) (.444) (2 (.636)	7-23	(.304) (.700)					
SCORING BY HALVES JCLA JNC	52 44	29 44	-	81 88							



POINTS OFF TURNOVERS: Southern 22, UNC 8 SECOND CHANCE POINTS: Southern 9, UNC 22 OFFICIALS: Booker Turner, Bobby Olah, Gene Monje

NCAA TOURNAMENT BOX SCORES

tendance: 22,470

1989 1st Round vs. Southern

1988 Elite 8 vs. Arizona 1988 Sweet 16 vs. Michigan 1988 2nd Round vs. Loyola Marymount

1989 NCAA SOUTH NORTH CAROLINA										198	39
MARCH 17, 1989	33, 300	IIILKIN	73							15	t
OMNI, ATLANTA, G	A.										
SOUTHERN	FG	3FG	FT	REB	PF	PTS	Α	то	BLK	STL	MP
31-Joe Faulkner	7-17	0-2	0-1	1-4-5	4	14	3	1	0	5	36
42-Daryl Battles	5-9	0-0	1-5	5-5-10	4	11	2	22	1	1	40
45-R. Youngblood	3-9	0-0	1-2	1-4-5	4		0	1	1	0	33
13-Carlos Sample	7-24	6-16	2-2	1-1-2	3	22	7	2	0	1	40
34-Bobby Phills	8-18	4-10	0-0	3-3-6	0	20	1	3	0	4	34
25-D. Anderson	2-2	0-0	1-2	2-0-2	0	5	1	0	0	0	13
50-Ryan Jones	0-0	0-0	0-0	0-0-0	1	0	0	0	0	0	4
Team				2-1-3				_	_		
TOTALS	32-79	10-28	5-12	15-18-33	16	79	14	9	2	11	200
SOUTHERN PCTS	1ST		2NE		TOTA						
FG	12-3	38 (.316		41 (.488)		9 (.405)					
3FG		(.333)		3 (.385)		8 (.357)					
FT	5-8	(.625)	0-4	(.000)	5-12	(.417)					
NORTH CAROLINA	FG	3FG	FT	REB	PF	PTS	Α	то	BLK	STL	MP
20-Steve Bucknall	4-6	3-4	2-2	0-5-5	2	13	7	4	0	0	33
34-J.R. Reid	8-12	0-0	2-2	4-6-10	2	18	2	6	1	0	29
42-Scott Williams	6-10	0-0	2-3	3-8-11	4	14	0	1	1	1	26
14-Jeff Lebo	2-7	0-4	0-0	2-3-5	3	4	5	3	0	0	24
21-King Rice	1-2	1-2	2-2	0-1-1	1	5	7	4	0	0	25
32-Pete Chilcutt	1-3	0-0	1-2	0-0-0	0	3	1	1	0	0	10
22-Kevin Madden	11-13	0-0	0-3	3-4-7	0	22	2	1	1	0	28
44-Rick Fox	6-14	0-0	0-0	1-6-7	2	12	11	0	0	4	23
31-David May	0-1	0-1	0-0	0-0-0	0	0	0	0	0	0	0_
45-Marty Hensley	1-1	0-0	0-0	1-0-1	0	2	0	0	0	0	1_
3-Jeff Denny	0-0	0-0	0-0	0-0-0	0	0	0	0	0	0	1_
Team				1-1-2							
TOTALS	40-69	4-11	9-14	15-34-49	14	93	25	20	3	5	200
UNC PCTS	1ST		2NE)	TOTA	\LS					
FG	21-3	38 (.553) 19-3	31 (.613)	40-6	9 (.580)					
3FG		(.400)	2-6	(.333)	4-11	(.364)					
3FG FT	2-5	(.400) (.000)		(.333) 3 (.692)		(.364) (.643)					
FT	2-5										
	2-5										

OFFICIAL NCAA BASKETBA	LL BOX SCORE	27 MAR 1988	KINGDOM	E SEATTLE, 198
	1988 NCAA W	EST REGIONAL FINAL		E-1
14 REID, J.R. f 10 BUCKHALL, Steve f 20 HILLIAMS, Scott c 4 LEBO, Jeff g 12 MADDEN, Kevin g 13 SMITH, Ranzino 4 FOX, Rick 1 MAY, David 2 CHILCUTT, Pete 3 DENNY, Jeff 1 HYATTI, Rodney	4-10 0 -0 2 1-1 0-0 0 5-7 0-1 3 3-9 3-8 0 1-9 0-0 0 3-12 3-10 0 0-0 0-0 0 0-1 0-0 0 0-0 0-0 0 0-0 0-0 0 0-1 0-0 0 0-0 0-0 0 0-0 0-0 0 0-0 0-0 0 0-0 0-0 0 0-0 0-0 0 0-0 0-0 0 0-0 0-0 0 0-0 0-0 0 0-0 0-0 0 0-0 0-0 0 0-0 0-0 0 0-0 0-0 0)-0 0 0 0 0 0 0 0 0 0 0 0 0 0 0 0 0 0 0	### ### #### #### ####################	BLK S NIN === == == == = == = = = = = = = = =
OTAL FG% 1st Half 11-27 -Pt. FG% 1st Half 4-10 T% 1st Half 2-3	.407 2nd Half .400 2nd Half .667 2nd Half	2- 9 .222 Ga	me 20-56 .357 me 6-19 .316 me 6-8 .750	Deadball Reb 5
O COOK, Anthony f 3 TOLBERT, TON C 5 KERR, Steve g 0 McAILLAN, Craig g 1 LOFTON, Ken 4 MUEHLEBACH, Matt 3 TURNER, Joe 5 BUECHLER, Jud 4 MASON, Harvey Team Rebs./TÜs TOTALS 3TAL FGZ 1st Half 7-15	6-11 1-3 1-1 3 6 1 1 1 1 3 6 1 1 1 1 3 6 1 1 1 1 1	1-14 0 - 5 5 5 2 - 2 1 - 3 4 6 5 6 1 - 5 6 6 6 1 - 5 6 6 6 1 - 5 6 6 6 1 - 5 6 6 6 6 1 - 5 6 6 6 1 - 5 6 6 6 6 1 - 5 6 6 6 6 1 - 5 6 6 6 6 1 - 5 6 6 6 6 1 - 5 6 6 6 6 6 6 6 6 6 6 6 6 6 6 6 6 6 6	3 24 3 3 4 2 0 1 3 21 0 2 2 14 3 1 1 9 1 2 0 0 0 1 0 0 0 0 2 0 0 1 0 0 1 0 1 0 1 0	BLK S MIN === = = === 0 0 38 0 0 29 0 0 34 0 1 37 0 2 30 0 1 8 0 0 1 8 0 0 1 13 0 0 4 0 0 0 4 1 4 200 Deadball Reb 1
ech -al Fouls 			Periods 1st H. ====== NA 28 26	

			1988 NC	AA WEST	REGIONAL	SEMI-F	INAL	GAME	#1					19	8
٥.	MICHIGAN	Р	Tot FG FG-FGA	3-pt FG-FGA	FT-FTA	Rebou 0- D	ot	PF	TP	A		BLK	s	1	6
2	dILLS, Terry	 f	6-12	0- 0	0- 0	1- 3		3	12	1	1	2		30	
1	RICE, Glen	f	7-16	4- 8	0-0	2- 5	7	2	18	ž	1	2	ŏ	39	
5	VAUGHT, Lou	ċ	1- 3	0- 0	0- 0	0- 5	5	3	2	ŏ	3	ō	ŏ	26	
5	GRANT, Gary	q	3-10	1- 5	0- 0	1- 2	3	5	7	4	5	ō	i	29	
1	ROBINSON, Rumeal		10-14	1- 3	8-11	1- 4	5	3	29	6	3	ō	2	39	
5	HUGHES, Mark	-	0- 0	0- 0	1- 2	1- 1	2	5	1	1	0	0	0	17	
4	OOSTERBAAN, J.P.		0-0	0- 0	0-0	0- 1	1	0	0	0	0	0	0	1	
0	GRIFFIN, Mike		0-0	0- 0	0- 0	1- 2	3	3	0	0	0	0	0	19	
	Team Rebs./TOs					0- 1	1				0				
	TOTALS		27 -5 5	6-16	9-13	7-24	31	24	69	15	13	4	3	200	
	FGZ 1st Half	11-24 3- 8	.458 .375	2nd Ha				Game Game	27-55 6-16	.4	91 75		Dead Reb.	ball - 2	
TZ	1st Half	5- 7	.714	2nd Ha				Game			92			-	
			Tot FG	3-pt		Rebou									
ło.	N CAROLINA	P	FG-FGA	FG-FGA	FT-FTA	0- D		PF	TP	A		BLK	S	MIN	
==				=====	******			==	===	==		0	==	32	
54	REID, J.R.	f	7-14	0- 0	4- 7	3- 5	8	3	18 7	1	2	0	1	31	
20 42	BUCKNALL, Steve	f	2- 6 5- 9	1- 2 0- 0	2- 2 9-13	0- 2 1- 6	7	3	19	i	5	2	0	28	
14	WILLIAMS, Scott LEBO, Jeff	c	2-5	1- 3	4- 4	1- 6	2	1	9	2	2	0	1	33	
22	MADDEN, Kevin	g	2- 3	0- 1	2- 2	3- 3	6	1	6	3	6	ő	1	18	
33	SMITH, Ranzino	9	3- 6	2- 5	0-1	0- 0	ő	ō	8	3	ŏ	ő	i	20	
44	OX, Rick		3- 5	1- 3	0- 0	0- 1	1	2	7	3	0	Ö	ō	12	
21	RICE, King		1- 2	0- 1	0-1	0- 1	î	ī	ź	2	2	ő	1	15	
32	CHILCUTT, Pete		î- î	0- 0	0- 0	0- 0	ō	i	2	ĩ	ō	ŏ	ō	11	
	Team Rebs./TOs					3- 1	4	-	-	-	0				
	TOTALS		26-52	5-15	21-30	11-20	31	14	78	17	11	2		200	
										-					
	L FG% 1st Half . FG% 1st Half	9-28 2- 9	.321 .222	2nd H				Game Game			33		Reb.	iball	
5-PE FT2		11-12		2nd H					21-30		00		KeD.	- 0	
	cials: John Clou							2086	21 30	• ′	,,				
		· giici v	g, buil (, 0.2 000			D D	eriods	1-1	ш	200	d H.	Tot	a 1
									======		, n.			===	
						MI	CHI	AN			0.0	:	39	6	9
								LINA			1		47	7	
	nical Fouls														
HIC	======= HIGAN: None AROLINA: None														
	ndance: TBA														
1666	mance, Iba														

	FICIAL NOAA BASKET	IBALL	. BOX	SCC	RE		_				30	- : "	HUNT	-1 1111			_	_	
VIS	TORS (Last Name, First)					Da	te 3	-19-5	38	Site		SALT	LAK	ECI	T4,	ur.		÷۲	88
_	LOYOLA-MARY MOU	_		FGA	1 50	FGA	FT	FTA		Reboun	ds	PF	TP	A	$\overline{}$	ОВ		Ξ.	
	4 PHSTRONG, MARK	f	3	7	1~	run	Ť	2	ĭ	Z	3	5	7	ī				4	1 a
-	DEST, MIKE	f	2	10	10	1	6	10	8		īZ	4	10			\rightarrow		3	32
e			7	17	۲	-	3	10	ৰি		12	4	17	c			+		28
44	GATHERS, HANK	<u>c</u>			١.,	5			-			3		10		_	-		32
	GAINES, COREY	g	5		1		5	6	17	0	1		16			_	+		
	KINBLE, BO	g	3	21	1	9	1	2	3	0	3	4	8	1			+	4	32
	LEE, MARCELLUS		0	0	_		0	0	1_	_	Н	0	0	0	0	4	-	4	
12					L	ļ.,-			-	L				<u> </u>	١.	+	-		_
2	FRYER, JEFF		9	16	1	14	2	2	2	0	2	4	27	1	+-	-	_	1	18
22	MEYER, PAT		0	0	l		0	0				0	0	C	C	2	_	_	1
23	ROSCOE, JEFF		0	0			0	0				0	0	C					
32	SIMMONS, ENOCH		4	11	4	9	0	0	2	2	4	0	12	2	C)		3	21
42			Ó	0			0	0	1	1	2	0	0	0	0		ı	T	5
	SLATER, MARCUS		0	ī	0	1	0	0	0	0		0	0	C	0	,	\neg	\neg	Ī
29	BALL, KOULI		_		Ť	·	-						Ŭ	-	Ť	$^{+}$	-	\top	_
34	TEAM REBOUNDS (inclu	dod in	Totale)		_	_			1	Т	2				_	_	_	_	
\vdash		ded in			12	39	10	32	20	12		24	97	17	6			11/	200
	TOTALS	40 -										03).			<u>ط</u> dbal			11 2	200
	TOTAL FG %: 1st Half	(13-5)	(),45	字 2	nd H	alf (80 alf (8	-32).	227	Gar	ne	13-10	39	321		ouna		7		
	3-Pt. FG %: 1st Half	(9-1		3 2	nd H	alf Co	-165	563	Gar	ne 7	18-3	2)	563	neu	oun	Ja			_
		_	27.26		nu n	an	,0,		Gai	116.7									
	E (Last Name, First) (2) NORTH CAPOLINA	6-3	Total	al FG	3-	point			1 6					_	1-	. 1.		_	
				FGA	FG	FGA	FT	FTA		Def		PF	TP	14		ΟВ	LK		MIN
20	BUCKNALL, STEVE	f	5	7	FG	FGA	3	5	0	5	5	3	13	3	0	_	LK		20
20 34	BUCKNALL, STEVE REID, J. R.	f	8	7	FG	FGA	3	5		5	5 15	3	13 19	3	6	-		(20 30
20 34 42	BUCKNALL, STEVE REID, J. R. WILLIAMS, SCOTT		8 3	7 10 3			332	562	4	5 11 7	5 5 8	MM5	13	3 5 3	62	-	i I	ı	20 30 25
20 34 42	BUCKNALL, STEVE REID, J. R.	f	8	7	FG 3	FGA	3324	5624	0	5 11 7 4	5 5 8 5	3	13 19	5 3 7	625	-		ı	20 30
20 34 42 14	BUCKNALL, STEVE REID, J. R. WILLIAMS, SCOTT	f c	8 3	7 10 3			33242	562	4	5 11 7 4	5 5 8	MM5	13	3 5 3	625	-		(20 30 25 33 27
20 34 42 14 22	Buckhall, Steve Reid, J. R. Williams, Scott Lebo, Jeff Madden, Kevw	f c g	58367	70399			3324	5624	04-1	5 11 7 4	5 5 8 5	MM5M	13 19 8 19	5 3 7	06251	1		(20 30 25 33
20 34 42 14 22 3	BUCKNALL, STEVE REID, T. R. WILLIAMS, SCOTT LEBO, JEFF MADDEN, KEVIN DENNY, JEFF	f c g	5036	703990			33242	56242	04-10	5 11 7 4 4 0	55854	MM5M	13 19 8 19 16	3 5 3 7 9	062510	1		(20 30 25 33 27
20 34 42 14 22 3	BUCKHALL, STEVE REID, J. R. WILLIAMS, SCOTT LEBO, JEFF MADDEN, KEVIN DENNY, JEFF HYATT, ROOVEY	f c g	5036701	7 10 3 9 9 0 1			3324000	5624200	040-0	51174400	55854-0	3055-0	13 9 8 9 6 0 2	3 7 9 0 0	0625100			(20 30 25 33 27 2
20 34 42 14 22 3 11 21	BUCKHALL, STEVE REID, J. R. WILLIAMS, SCOTT LEBO, JEFF MADDEN, KEVW DEMBY, JEFF HYATT, BOONEY PICE, KING	f c g	503670-1	703990-			33242002	56242002	040-00	51744001	5054-0-	3353ON	13 19 8 19 16 0 2 4	3 5 3 7 9 0 0	06251004			(20 30 25 33 27 2
20 34 42 14 22 3 11 21 24	BUCKNALL, STEVE REID, T. R. WILLIAMS, SCOTT LEBO, JEFF MADDEN, KEVIN DENNY, JEFF HYATT, ROONEY PICE, KING ELSTKIN, DOUG	f c g	583670-10	7 10 3 9 9 0 0			332420020	562420020	040-000	51174400-0	55854-0-0	3353020	13 9 8 9 6 0 2 4 0	3 5 3 7 9 0 2	062510040			(20 30 25 33 27 2
20 34 42 14 22 3 11 21 24 31	BUCKHALL, STEVE REID, T. R. WILLIAMS, SCOTT LEBO, JEFF MADDEN, KEVW DENLY, JEFF HYATT, ROOVEY RICE, KING ELSTKIN, DOUG MAY, DAVID	f c g	50367000	7 10 3 9 9 0 0 0			3324200200	5 6 2 4 2 0 0 2 0 0	040-0000	51174400-00	55854-0-00	33530200	13 9 8 9 6 0 2 4 0 0	3 3 7 9 0 0 2 0 0	0625100400		1	(20 30 25 33 27 2 1 7
20 34 42 14 22 3 11 21 24 31 32	BUCKWALL, STEVE REID, T. R. WILLIAMS, SCOTT LEBO, JEFF MADDEN, KEVIN DENNY, JEFF HYATT, RODUEY EICE, KING ELSTIN, DOUG MAY, DAVID CHILCUTT, PETE	f c g	30 3 6 7 0 0 0 N	7 10 3 9 9 0 1 - 0 0 2	3	4	3 3 3 4 5 0 0 0 0 0 0 0 0 0 0 0 0 0 0 0 0 0 0	56242002003	040-000	51174400-006	55854-0-006	3353020	39896024008	35379002	06251004001		1		20 30 25 33 27 2 1 1 1
20 34 42 14 22 3 11 21 24 31 32 33	BUCKWALL, STEVE REID, T. R. WILLIAMS, SCOTT LEBO, TEFF MADDEN, KEVW DEMNY, JEFF HYATT, RODUEY RICE, KING- ELSTKIN, DOUG- MAY, DAVID HILCHT, PETE SHITH, RANBIND	f c g	30 3 6 7 0 0 0 N	70399000214			33000000000000000000000000000000000000	562420020033	040-00000-	51174400-006	55854-0-00	33530N000-	13 19 8 19 16 02 40 05 27	3 3 7 9 0 0 2 0 0 2 0	062510040012		1		20 30 25 33 27 2 1 1 1 1 1 1 1 1 1 1 1 1 1 1 1 1 1
20 34 42 14 22 3 11 21 24 31 32 33 35	BUCKUALL, STEVE REIG, T. R. WILLIAMS, SCOTT LEBO, JEFF MAPDEN, KEVW DEMINY, JEFF HYATT, RODUEY RICE, KING ELSTEN, DOUG MAY, DAVID CHILCUTT, PETE SHITH, RANBIND JENKINS, JOE	f c g	50 36 70 00 N 11 -	703990002142	3	4	3 3 3 4 5 0 0 0 0 0 0 0 0 0 0 0 0 0 0 0 0 0 0	56242002003	040-00000-0	51174400-0063-	55854-0-0064-	33530N000-0	39896024008	35379002	06251004001		l l		20 30 25 33 27 2 1 1 1 1 1 3 1 8 3
20 34 42 14 22 3 11 21 24 33 33 35 44	BUCKUALL, STEVE REID, T. R. WILLIAMS, SCOTT LEBO, JEFF MAPDEN, KEVW DEMIN, JEFF HHATT, RODUEY RICE, KING ELSTKIN, DOUG- MAY, DAVID CHILCUTT, PETE SMITH, RANBINO JEWKINS, JOE FOX, RICEL FOX, RICEL	f c g g	5036700021-4	703990002424	3	4	33000000000000000000000000000000000000	562420020033	040-00000-00	5174400-0063-4	55054-0-0064-4	33530N000-	13 19 8 19 16 02 40 05 27	3 3 7 9 0 0 2 0 0 2 0	062510040012		l l		20 30 25 33 27 2 1 1 1 1 1 1 1 1 1 1 1 1 1 1 1 1 1
20 34 42 14 22 3 11 21 24 31 32 43 33	BUCKUALL, STEVE REIG, T. R. WILLIAMS, SCOTT LEBO, JEFF MAPDEN, KEVW DEMINY, JEFF HYATT, RODUEY RICE, KING ELSTEN, DOUG MAY, DAVID CHILCUTT, PETE SHITH, RANBIND JENKINS, JOE	f c g g	5036700021-4	703990002424	3	4	33242002001200	56242002003300	040-00000-00-	51174400-0063-4-	55854-0-0064-42	335302000-04	13 19 8 19 16 02 40 05 27 28	353790020014	0625100400122	1			20 30 25 33 27 21 7 1 1 1 3 18 3
20 34 42 14 22 3 11 21 24 31 32 43 35 44	BUCKUALL, STEVE REIG, T. R. WILLIAMS, SCOTT LEBO, JEFF MADDEN, KEVW DEMUY, JEFF HYATT, RODUEY RICE, KING- ELSTKIN, DOUG- MAY, DAVID CHILCATT, PETE SHITH, RANSIND JEUKINS, JOE FOX, RICK TEAM REBOUNDS (Inclut TOTALS	f c g g	5 8 3 6 7 0 1 1 0 0 2 11 1 4 (49)	7 10 3 9 9 0 1 1 0 0 2 14 2 4	3	4	33000000000000000000000000000000000000	56242002003300	040-00000-00-9	51174400-0063-4-47	55854-0-0064-4256	335302000-04	13 19 8 19 16 02 4 0 05 27 22 8	3 3 7 9 0 0 2 0 0 2 0	0625100400122	1			20 30 25 33 27 2 1 1 1 1 (3
20 34 42 14 22 3 11 21 24 31 32 43 33	BUCKUALL, STEVE REID, T. R. WILLIAMS, SCOTT LEBO, JEFF MADDEN, KEVIN DEMIN, JEFF HHATT, RODUEY RICE, KING ELSTKIN, DOUG- MAY, DAVID CHILCUTT, PETE SHITH, RANBINO JENKINS, JOE FOX, RICK TOTAL FOR %: 164 Half TOTAL FOR %: 164 Half	f c g g g	5 8 3 6 7 0 1 1 0 0 2 1,1 4 (odas)	7 10 3 9 9 0 1 1 0 0 2 14 2 4	3 3	5	33242002001200	5 6 2 4 2 0 0 2 0 0 3 3 0 0	040-00000-00-9	51174400-0063-4-47	55854-0-0064-4256	335302000-04 32	13 19 8 19 16 02 4 0 05 27 22 8	353790020014	0625 10004 00122 3	1			20 30 25 33 27 21 7 1 1 1 3 18 3
20 34 42 14 22 3 11 21 24 33 33 35 44	BUCKWALL, STEVE REID, T. R. WILLIAMS, SCOTT LEBO, TEFF MADDEN, KEVIN DENNY, JEFF HMATT, ROUBLY RICE, KING- ELSTKIN, DOUG- MAY, DAVID JENKINS, JOE SMITH, RANBIND JENKINS, JOE TOTALS TOTAL FG %: 1st Haif JP. FG %: 1st Haif	f c g g g ded in 1	5 8 3 6 7 0 1 1 0 0 2 1,1 4 4 2),7(1 3),4(2)	7 10 3 9 9 0 1 1 0 0 2 14 2 4	3 3 nd H	4 5 9	3324200001200	5 6 2 4 2 0 0 2 0 0 3 3 0 0 0 2 0 0 0 0 0 0 0 0	04-10-0000-00-9 Ga	5 11 7 4 4 0 0 - 0 0 6 3 - 4 - 47	55854-0-0064-4256	335302000-04 32	13 19 8 19 16 0 2 4 0 0 5 27 2 8 17 8 18 8 19 19 19 19 19 19 19 19 19 19 19 19 19	3 5 3 7 9 0 0 2 0 0 1 4	06 25 100 400 12 26	1			20 30 25 33 27 21 7 1 1 1 3 18 3
20 34 42 14 22 3 11 21 24 31 32 44	BUCKUALL, STEVE REIO, T. R. WILLIAMS, SCOTT LEBO, JEFF MAPDEN, KEVIN DENINY, JEFF HHATT, RODUEY RICE, KING ELSTKIN, DOUG MAY, DAVID CHILCUTT, PETE SMITH, RANBIND JEUKINS, JOE FOX, RICK TOTAL FG %: 1st Haif 3-PI. FG %: 1st Haif T %: 1st Haif T %: 1st Haif	f c g g g (25-3-4)	5 8 3 6 7 0 1 1 0 0 2 1,1 4 4 7 7 0 1 1 1 4 2,7 1 2,7 1 2,7 1 1 1 1 1 1 1 1 1 1 1 1 1 1 1 1 1 1 1	7 10 3 9 9 0 1 1 0 0 2 14 2 4	3 3 6 nd H nd H nd H	4 5 9 9 12 13 13 14 14 14 14 14 14 14 14 14 14 14 14 14	3324200200-200 193015	5 6 2 4 2 0 0 2 0 0 3 3 0 0 0 2 0 0 0 0 0 0 0 0	04-10-0000-00-9 Ga	5 11 7 4 4 0 0 - 0 0 6 3 - 4 - 47	55854-0-0064-4256	335302000-04 32	13 19 8 19 16 0 2 4 0 0 5 27 2 8 17 8 18 8 19 19 19 19 19 19 19 19 19 19 19 19 19	36 36 36 36 36	06 25 100 400 12 26	1			20 30 25 33 27 21 7 1 1 1 3 18 3
20 34 42 14 22 3 11 21 24 31 32 33 33 35 44	BUCKUALL, STEVE REID, T. R. WILLIAMS, SCOTT LEBO, JEFF MADDEN, KEVIN DENNY, JEFF MAY, DAVID RICE, KING ELSTRIN, DOUGY RICE, KING ELSTRIN, DOUGY MAY, DAVID CHILCALT, PETE SHITH, RANBIND JEJIKINS, JOE FOX, RICEL TOTAL FG %: 1st Half ST. RISH Half ST. SISH ST. SISH SELLO	f c g g g dded in 1 (25-5 (5-6 (10-1) (5.5) - (5-6 (10-1) (5.5) (5.5) (5.5) (5.5)	5 8 3 6 7 0 1 1 0 0 2 1,1 4 7 7 1 1 4 2,7 1 2,7 1 2,7 1 2,7 1 2,7 1 3 1 1 2,7 1 2,7 1 2,7 1 1 2,7 1 2 1 2,7 1 2 1 2 1 2 1 2 1 2 1 2 1 2 1 2 1 2 1	7 10 3 9 9 0 1 1 0 0 2 14 2 4 6 2 2 3 2 2 3 2 3 2 3 2 3 2 3 2 3 2 3 2	3 3 6 nd H nd H	4 5 9 9 12 13 13 14 14 14 14 14 14 14 14 14 14 14 14 14	3324200200-200 193015	5 6 2 4 2 0 0 2 0 0 3 3 0 0 0 2 0 0 0 0 0 0 0 0	0 4 1 0 0 0 0 0 0 0 0 1 9 Gaa Gaa	5 11 7 4 4 0 0 0 0 0 0 0 0 0 0 0 0 0 0 0 0 0	55854-0-0064-42565	335302000-04 322	13 19 8 19 16 02 4 0 05 27 2 8 123 780 780 780 780 780 780 780 780 780 780	36 36 20 20 20 20 20 20 20 20 20 20 20 20 20	6 2 5 1 0 0 0 1 2 2 3	I I			20 30 25 33 27 2 1 7 1 1 1 3 18 3 19
20 34 42 14 22 3 11 21 24 31 32 44	BUCKUALL, STEVE REIGT. R. WILLIAMS, SCOTT LEBO, JEFF MADDEN, KEVW DEMIN, JEFF HYATT, RODUEY RICE, KING- ELSTKIN, DOUG- MAY, DAVID CHILCUTT, PETE SMITH, RANBIND JENKINS, JOE FOX, RICK, TOTALS TOTALS TOTALS TOTAL FG %: 1st Haif FT %: 1st Haif SALLS- LINS & FRANK.	f c g g g g g g g g g g g g g g g g g g	5 8 3 6 7 0 1 1 0 0 2 1 1 1 4 2 3 7 5 1 1 1 1 1 1 1 1 1 1 1 1 1 1 1 1 1 1	7 10 3 9 9 0 1 1 0 0 2 1 4 2 2 2 3 3 2 3 3 3 3 3 3 3 3 3 3 3 3 3	3 3 6 nd H nd H	4 5 9 9 12 13 13 14 14 14 14 14 14 14 14 14 14 14 14 14	3324200200-200 193015	5 6 2 4 2 0 0 2 0 0 3 3 0 0 0 0 0 0 0 0 0 0 0 0	0 4 1 1 0 1 0 0 0 0 0 0 0 0 0 0 0 0 0 0	5 11 7 4 0 0 0 0 0 0 0 0 3 1 4 1 47 med med med med med med med med med med	5 5 6 - 0 - 0 0 6 4 - 4 2 56 FERRIS	335302000-04 332	13 19 8 19 16 0 2 4 0 0 5 27 2 2 8 123 780 667 704	36 36 77 99 00 22 00 14 20 8ebi	6 2 5 1 0 0 0 1 2 2 3	I I		FI	20 30 225 332 227 2 1 7 1 1 1 1 3 1 8 3 1 9
20 34 42 14 22 3 11 21 24 31 32 44	BUCKUALL, STEVE REIG J. R. WILLIAMS, SCOTT LEBO, JEFF MAPDEN, KEVIN DENINY, JEFF HYATT, RODUEY RICE, KING ELSTUN, DOUG MAY, DAVID CHILCUTT, PETE SMITH, RANBIND JOHN JENKINS, JOE FOX, RICK TOTAL FG %: 1st Haif JOHN JOHN JOHN JOHN JOHN JOHN JOHN JOHN	f c g g g g g g g g g g g g g g g g g g	5 8 3 6 7 0 1 1 0 0 2 1,1 4 7 7 1 4 2,7 1 2,7 1 2,7 1 2,7 1 2,7 1 3 1 3,7 1 3 1 3 1 3 1 3 1 3 1 3 1 3 1 3 1 3 1	7 10 3 9 9 0 1 1 0 0 2 1 4 2 2 2 3 3 2 3 3 3 3 3 3 3 3 3 3 3 3 3	3 3 6 nd H nd H	4 5 9 9 12 13 13 14 14 14 14 14 14 14 14 14 14 14 14 14	3324200200-200 193015	5 6 2 4 2 0 0 2 0 0 3 3 3 0 0 0	0 4 1 1 0 0 0 0 0 0 0 0 0 0 0 0 0 0 0 0	5 11 7 4 0 0 0 0 0 0 0 0 0 0 0 0 0 0 0 0 0 0	5 5 4 - 0 - 0 0 6 4 - 4 2 56 59 FERRINGE	335302000-04 23220000-04	13 19 8 19 16 0 2 4 0 0 5 27 2 2 8 123 780 667 704	36 37 9 0 2 0 1 4 Deaws Rebi	6 2 5 1 0 0 0 1 2 2 3	I I			20 30 25 33 227 2 1 7 1 1 1 1 3 1 8 3 1 9
20 34 42 14 22 3 11 21 21 21 33 33 35 44	BUCKUALL, STEVE REIGT. R. WILLIAMS, SCOTT LEBO, JEFF MADDEN, KEVW DEMIN, JEFF HYATT, RODUEY RICE, KING- ELSTKIN, DOUG- MAY, DAVID CHILCUTT, PETE SMITH, RANBIND JENKINS, JOE FOX, RICK, TOTALS TOTALS TOTALS TOTAL FG %: 1st Haif FT %: 1st Haif SALLS- LINS & FRANK.	f c g g g g g g g g g g g g g g g g g g	5 8 3 6 7 0 1 1 0 0 0 2 1 1 1 4 4 2 1 7 1 1 2 2 1 7 1 1 2 2 1 7 1 2 2 1 7 1 2 2 1 7 1 2 2 1 7 1 2 2 1 7 1 2 2 2 1 7 1 2 2 2 1 7 1 2 2 2 2	7 10 3 9 9 0 1 1 0 0 2 14 2 4 6 2 3 2 2 3 3 2 3 3 3 3 3 3 3 3 3 3 3 3	3 3 6 nd H nd H	4 5 9 9 12 13 13 14 14 14 14 14 14 14 14 14 14 14 14 14	3324200001200	5 6 2 4 2 0 0 2 0 0 3 3 3 0 0 0	0 4 1 1 0 1 0 0 0 0 0 0 0 0 0 0 0 0 0 0	5 11 7 4 0 0 0 0 0 0 0 0 0 0 0 0 0 0 0 0 0 0	5 5 4 - 0 - 0 0 6 4 - 4 2 56 59 FERRINGE	335302000-04 23220000-04	13 19 8 19 16 0 2 4 0 0 5 27 2 2 8 123 780 667 704	36 36 77 99 00 22 00 14 20 8ebi	6 2 5 1 0 0 0 1 2 2 3	I I			20 30 225 332 227 2 1 7 1 1 1 1 3 1 8 3 3 1 9



1988 1st Round vs. North Texas State 1987 Elite 8 vs. Syracuse 1987 Sweet 16 vs. Notre Dame 1987 2nd Round vs. Michigan

OFEICIAL NOAA BASKETBAL	L BO	(SCC	RE	Da	te 3	+7-	88	Site	Ho	WTS	LAMM!	CEUTE	2- 5	بح	19	Ŀ
/ISITORS (Last Name, First)	70	ital FG	1 1	coint	_	_		Reboun		_	_		_			s
NO NORTH EXASSTATE	FG	FGA	FG		FT	FTA	Off	Def	Tot	PF		A	то	BL		
WORRELL, TONY 1	6	17	2	7	1	2	13	4	Ϋ́	4	15	2	4		1	37
MORGAN, RONNIE 1	_	9	<u> </u>	_	1	4	17	12	14	3	17		٥		2	3/
33 WILLIAMS, WENDALLO	3	4			0	0	0	1	1	5	6	0	L	_	·	19
O ROBERTSON, RICKY 9	2	8	0	3	15	6	2	0	2	2	9	0		<u> </u>	2	26
22 HUNTER, DEON 9	6	17	3	7	0	0	0		1	1	15		1	_	2	24
11 GHLEY, KEVIE	0	2			2	2		0		2	2	(2	1	1	25
2 GREENE, ROBERT	0	0	-		0	0		0		0	0		0		1 '	\Box
20 DURYEA TIM	0		0	1	0	0	Ш	0	(0	0	3			l.	6
21 CHOPLICK, ANDRIEN	0	3			0	0	Ц	0	1	0	0		0		L	4
32 SMITH, WILLIAM	2	4	Ш		4	4	12		_	2	9		2			10
34 WHITTINGTON, DAVID	0	1			2	Z	2	3	5	1	2	0	0		П	10
4 NORTHCROSS, TONY	1						L							\perp		
													-			
										- 7						
TEAM REBOUNDS (included in	Totals)					0		0							
TOTALS	22	66	16	19	lιs	20	18	21	39	20	65	9	15	0	11	20
	FG	tel FGA	3- FG	point FGA	FT	714	_	lebound Def	Tot	PF	TP	A	то	BLF	s	MI
OME (Last Name, First)				ا ونخوه				- 6					¥ 1, 1	· .		1.5
NORTHCAROLINA			FG	point FGA	FT	`FT.	Off	Def	Tot	PF	ТР			BL	s	
NORTH CAROLINA 20 BUCKNALL, STEVE 1	2	4	FG	ا ونخوه	FT 2	`Fī.、	on O	Def	Z	1	7	3	2	BL	1	28
NORTH CAROLINA 20 BUCKMALL, STEVE 1 34 RELO, J. R. 1	10	4	Ī	point FGA	FT 22	FI. 2	оп О 4	72°	Tot	14	7 29	3	2	BL	1	28 3(
NOETH CAROLINA PO BUCKNALL, STEWE 1 PREIO, J. R. 1 IZ WILLIAMS, SLOTT	10	4 16 9	FG	FGA	FT 20 0	10 1	040	2 5 11	70 2 9	144	7 29 10	3	2 2 3	ВЦ	1	28 31 23
NOUTH CAROLINA 20 BUCKNALL, STEVE 1 34 PEIO, J. R. 1 12 WILLIAMS, SLOTT 0 4 LEBO, JEFF 9	10 5	4 1/6 9 5	Ī	point FGA	FRON	10 10 2	80400	2 5 11	70 2 9 11	14	7 29 10 7	3109	2233	ВЦ	1	28 31 23
NORTH CAROLINA 20 BUCKMALL, STEVE 1 34 PELO, J. R. 1 12 WILLIAMS, SLOTT 9 14 LEBO, JEFF 9 12 MADDEN, KEVIN 9	10 5 2 3	4 16 9 5 5	Ī	FGA	FT 20000	10 10	504001	5 11 4	2 9 11 5	144	7 29 10 7	31091	22332	ВЦ	1	28 31 23 31
NORTH CARCHINA 20 BUCKMALL, STEVE 1 54 PELO, J. R. 1 22 WILLIAMS, SCOTT 0 41 LEBO, JEFF 9 22 MADDEN, KEVIN 9 3 DEWLY, JEFF	2 10 5 2 3	4169551	Ī	FGA	F 29 02 00	10 10 12 0	\$ 0400-0	25114	2 9 11 5	144	7 29 10 7 6 2	3-09-0	223320	ВЦ	1	28 31 23 31 17
NORTH CARCHINA DO BUCKMANL, STEWE 1 K PRIO, T.R. 1 LE WILLIAMS, SCOTT 0 LEBO, JEFF 9 ZZ MAODEN, KEUN 9 3 DENNY, JEFF 11 HYATT, PRODEY	2 10 5 2 3	4 16 9 5 1 1	Ī	FGA	E 800000	10 10 12 10	\$0400-00	2511410	29 11 15 10	1442	7 29 10 7 62 0	3-09-10-	2233200	BLI	1	28 31 23 31 17 3
NORTH CAROLLINA 20 BUCKHALL, STEVE 1 84 PELO, T. R. 1 4 LEBO, TEFF 9 22 MAODEN, KEVIN 9 3 DEWLY, TEFF 11 HYATT, BOOVEY 21 PUCE, KLING	2 10 5 2 3 1 0	4 16 9 5 1 1 2	Ī	FGA	F 29 0 0 0 0 0	20121010	80400-000	25114103	291115103	144	7 29 10 7 62 03	31091012	22332002	ВЦ	1	28 31 23 31 17 3
NORTH CAROLLINA ROBRICKHANL, STEVE 1 REPORT OF THE ROBRISH 1 REPORT OF THE ROB	2 10 5 2 3 1 0	4 16 9 5 5 1 1 2 0	Ī	FGA	F 20000000	201210100	80400-0000	251141030	N911151030	1442	7 29 10 7 6 2 0 3 0	310910120	223320020	BL	1 2 2	28 31 23 31 17 3 2
NORTH CAROLLINA 20 BUCKHANL, STEWE 1 24 CEGO, J.R. 1 24 LEBO, JEFF 9 25 MADDEN, KEUIN 9 3 DEMINY, JEFF 11 HYATT, ROONEY 21 RICE, KING. 25 ELSTUN, DOUG- 31 MAT, DAVID	2 10 5 2 3 1 0 1 0	4 16 9 5 5 1 1 2 0 0	Ī	FGA	E 00000000	FI. 20 - 20 - 00 0	80400-0000	25114103	10300 111510300	1442	7 29 10 7 62 03 00	3109100	2233200200	I I	1	28 31 23 31 17 3 2 16
NORTH CAROLLINA 20 BUCKHALL, STEUE 1 34 PEIG, T.R. 1 4 LEBO, JEFF 9 21 MADDEN, KEUN 9 3 DENNY, JEFF 9 21 HYATT, BRONEY 21 PICE, KING 24 ELSTHN, DUG- 31 MAY, DAVIO 9 22 CHICCUT, PETE	2 10 5 2 3 1 0 1 0	4 16 9 5 5 1 1 2 0 0 3	1	FGA Z	E 8000000000	10 - N - 0 - 0 0 0	30400-00000 2	251114103001	1ª Z9 11 1 5 1 03 0 0 3	1442	7 29 10 7 62 03 000	310912000	22332002000	BU	1 2 2	28 31 23 31 17 3 2 16 11
NORTH CAROLLINA ROBLICKANILL, STEVE 1 ROBLINAMS, SCOTT 0 LE WILLIAMS, SCOTT 0 BOUNDARY, JEST LE WILLIAMS, SCOTT 0 LE WILLIAMS,	2 10 5 2 3 1 0 1 0	4 16 9 5 5 1 1 2 0 0 3	Ī	FGA Z	FT 29 02 00 00 00 00 5	10 - N - 0 - 0 0 0 0 0 0 0 0 0 0 0 0 0 0	04001000022	251141030010	10300 111510300	1442	7 29 10 7 62 03 00 05	3-09-01-20002	223320020001	BU	1 2 2	28 31 23 31 17 3 2 16 11 12 22
NORTH CAROLLINA ROBLICK MALL, STEWE 1 RY CRIO, J.R. 1 RY WILLIAMS, SCOTT 6 4 LEBO, JEFF 9 12 MADDEN, KEUN 9 3 DEMINY, JEFF 11 HYATT, ROONEY 12 (C.E., KING- 14 HYATT, DAVID 9 15 MALL, DAVID 9 15 STITH, RAURINO 15 TENKINS, JOE 16 TENKINS, JOE	2 10 5 3 1 0 0 0 0 4	4695511200361	1	FGA Z	E 8000000000	10 - N - 0 - 0 0 0	· 0400100000221	2511410300100	2911510300321	1442	7 29 10 7 62 03 00 05 2	310912000	22332002000	BU	1	28 31 23 31 17 3 2 16 11 12 22
NORTH CAROLLINA D BLOKMANL, STEVE 1 R CPLO, T. R. 1 R CPLO, T.	2 10 5 3 1 0 0 0 0 0 4	4 16 9 5 5 - 1 20 0 3 6 - 4	1	FGA Z	FT 29 02 00 00 00 00 5	10 - N - 0 - 0 0 0 0 0 0 0 0 0 0 0 0 0 0	04001000022	25114103001002	1ª Z9 11 1 5 1 03 0 0 3	1442	7 29 10 7 62 03 00 05	3-09-01-20002	223320020001	В	1 2 2	28 31 23 31 17 3 2 16 11 12 22
NORTH CHECKINA DO BUCKHANL, STEWE 1 SE VEID, T. R. 1 LE WILLIAMS, SLOTT 0 LE LOO, JEFF 9 MADDEN KEUN 9 JOHN JEFF JOHN JEFF LI HYATT, REDOUEY LE LLIKE LE LING LE LI	2 10 5 3 1 0 1 0 4 1 1 Totals	4 16 9 5 5 1 1 2 0 0 3 6 1 4	0 - 2	Soote FGA	F 29 02 00 00 00 00 00	FI. 2 10 1 2 1 0 0 0 0 0 0 0 0 0 0 0 0 0 0	3040010000022101	2511141030010020	2911-5-030032-21	2	7 9 10 7 62 03 00 015 22	31091012000201	22332002000102	BU	1	28 31 23 31 17 3 2 16 11 12 22
20 BUCKMALL, STEVE 1 K PELO, T.R. 1 K PELO, T.R. 1 K WILLIAMS, SCOTT 6 LEBO, TEFF 9 21 MACDEN, KEUN 9 3 DENINY, JEFF 11 HYATT, BODNEY 21 PUEL, KING- 24 ELSTUN, DOUG- 25 MACH, DAVID 9 25 CHILCUTT, PETE 25 STUTN, RAUBINO 25 TENINS, TOE TEAM REBOUNDS (included in TOTALS	2 10 5 2 3 1 0 0 0 4 1 1 Totals	4 16 95 5 1 1 2 0 0 3 6 1 4	0 - 2	Solid FGA	F 29000000000000000000000000000000000000	2 10 1 2 10 0 0 0 0 0	30400-000002210-11	25114103001002030	2911510300321214	2 1	7 29 10 7 62 03 00 015 22	200000000000000000000000000000000000000	22332002000102	BLI	1	28 31 23 31 17 3 2 16 11 12 22 11
NORTH CALCUINA D RICKMANL, STEVE 1 K PELO, T. R. 1 L WILLIAMS, SLOTT 0 L LEGO, JEFF 9 DEMNY, JEFF L HYATT, RODUEY L RICK LLANG STEVEN DOUG- L MICCULT, PETE STATH, RAUPINO STEVEN REBOUNDS (Included In TOTALS TOTAL FG %: 1st Hair (3- SPI, FG %: 1st Hair (3- SFT %: 1st	2 10 5 2 3 3 1 0 0 0 0 4 1 1 1 1 1 1 1 1 1 1 1 1 1 1	4 16 9 5 5 1 1 2 0 0 3 6 1 4 5 7 5 5 4 3 3 3 5 1 5 2 1	0 1	Popular III	FT 29 02 00 00 00 00 00 00 00 00 00 00 00 00	2 10 1 2 1 0 0 0 0 0 0 0 0 0 0 0 0 0 0 0	04 00 00 00 00 00 00 00 00 00 00 00 00 0	25114103001002030	29111510300321214	2 1 1557)	7 29 10 7 6 2 0 3 0 0 0 15 2 2 2 3 5 2 6 3 7 8 3	3 1 0 9 1 2 0 0 0 1 2 0 0	2 3 3 2 0 0 2 0 0 1 0 7		1 1 3 11 0	28 3 17 3 2 16 11 12 2 2 2 1 1
NORTH CALCUINA D RICKMANL, STEVE 1 K PELO, T. R. 1 L WILLIAMS, SLOTT 0 L LEGO, JEFF 9 DEMNY, JEFF L HYATT, RODUEY L RICK LLANG STEVEN DOUG- L MICCULT, PETE STATH, RAUPINO STEVEN REBOUNDS (Included In TOTALS TOTAL FG %: 1st Hair (3- SPI, FG %: 1st Hair (3- SFT %: 1st	2 10 5 2 3 3 1 0 0 0 0 4 1 1 1 Totals 3 3 3 9 1 9 1 9 1 9 1 9 1 9 1 9 1 9 1 9	4 16 9 5 5 1 1 2 0 0 3 6 1 4	0 1	Popular III	FT 29 02 00 00 00 00 00 00 00 00 00 00 00 00	2 10 1 2 1 0 0 0 0 0 0 0 0 0 0 0 0 0 0 0	04 00 00 00 00 00 00 00 00 00 00 00 00 0	11 4 1 0 3 0 0 1 0 0 2 0 30 med med med at any at a second	29115-030032-2-4130518-	2 1 1557)	7 29 10 7 6 2 0 3 0 0 0 15 2 2 2 3 5 2 6 3 5 3 5 3 5 3 5 3 5 3 5 3 5 3 5 3 5 3	3 1 0 9 1 1 2 0 0 0 1 1 2 0 0 0 1 1 1 1 1 1 1 1	2 2 3 2 0 0 2 0 0 1 0 1 1 1 1 1 1 1 1 1 1 1 1		1 1 3 11 0	28 31 23 31 17 3 2 16 11 12 22 21
NORTH CALCUINA DO RICKMANL, STEVE 1 K PEIO, T. R. 1 2 WILLIAMS, SLOTT 4 LEBO, JEFF 9 2 MAODEN, KEUN 9 3 DEMNY, JEFF 1. HYATT, ROOVEY 24 ELSTAN, DOUG- 24 ELSTAN, DOUG- 25 CHILCUTT, PETE 3 SMITH, RANZINO 5 TEMMEDOUNDS (included in TOTALS TOTAL FG %: 1st Half (\$2- 3-PI, FG %: 1st Half (\$3- 5-PI, TR %: 1st Half (\$3- 5-PI, TR %: 1st Half (\$3- 5-PI, TR %: 1st Half (\$3- 5-PI, TR %: 1st Half (\$3- 5-PI, TR %: 1st Half (\$3- 5-PI, TR %: 1st Half (\$3- 5-PI, TR %: 1st Half (\$3- 5-PI, TR %: 1st Half (\$3- 5-PI, TR %: 1st Half (\$3- 5-PI, TR %: 1st Half (\$3- 5-PI, TR %: 1st Half (\$3- 5-PI, TR %: 1st Half (\$3- 5- FFICIAL SE GRESPLY MUTHER **CONTROL OF THE PROPERTY OF THE PRO	2 10 5 2 3 3 1 0 0 0 0 4 1 1 1 Totals 3 3 3 9 1 9 1 9 1 9 1 9 1 9 1 9 1 9 1 9	4 16 9 5 5 1 1 2 0 0 3 6 1 4 5 7 5 5 4 3 3 3 5 1 5 2 1	0 1	Popular III	FT 29 02 00 00 00 00 00 00 00 00 00 00 00 00	2 10 1 2 1 0 0 0 0 0 6 0 0 1 23 1 0 0 0 0 0 0 0 0 0 0 0 0 0 0 0 0 0 0	04 00 100 00 02 10 11 63 63 63 63	11 4 1 0 3 0 0 1 0 0 2 0 30 med med med med med med med med med med	2911-5-030032-12-14-5-18-	2 1 1 15 57	7 29 10 7 6 2 0 3 0 0 0 15 2 2 2 3 5 2 6 3 7 8 3	3 1 0 9 1 1 2 0 0 0 1 1 2 0 0 0 1 1 1 1 1 1 1 1	2 3 3 2 0 0 2 0 0 1 0 7		1 1 3	28 31 23 31 17 3 2 16 11 12 22

ISITORS (Last Name: First)	10	tai FS 1	3-com:	-	1 East	East Ruthe	-
	1:5	9	3 - 534	FT FT		pe)	A TC
14 Derrick Coleman	1 : 3		+	01	1016	16 210	311
	· K	10	-	416	1717	1412181	
4 Rony Seikaly	c //	15	-	41/	147	11 2 26	0131211
	g 3	811	13	4 4	110	1 4 12	2200
20 Sherman Douglas	9 16	1310)]	1213	121	13 3 14	9502
21 Matt Roe		1 1	-		4 1	1 1 1	
24 Joel Katz	- 1	-	+	1 1	1110	1 1 1 1	
50 Derek Brower	- 1	21	+	0 1	1110	1 2 2	0000
52 Stephen Thompson		3	-	1/3	120	1 0	0100
33 Herman Harried		0	-	1010	100	0000	0000
+1 Erik Rogers		1 6	-	1 1	1 1		
+3 Keith Hughes	!	1 1	+	1	1 1		
50 Joey Kohn	 -	1 1	-	3 1		1 1 1	
TEAM REBOUNDS (includ	led in Tetric			1	1/12	141	
TOTALS	3/	16012	17	100	1824	42 16 79	17 12 5 7
CME (Last Name, First)	To	sai FG 1	3-05:nt	FT FT	A 1 Sezay	PE TP	A TOISLK S
	73	FGA T F	FGA	FT ! FT		141	
24 Joe Wolf	115	0	- 1	1112	18	10 4 12	4 4 0 0
35 Dave Popoca 34 J. R. Reid	6:7	14	<u> </u>	1010	121	14 14 170	0 / 0 /
14 Jeff Lebo	s 0.	14	2 6	1313	- 1016	12 1 2 1 2	11130
30 Kenny Smith	g 10	1 10 1	1111	LI	0 2	12 3 125	7 6 0 2
3 Joff Denny	9 10	-17-7	-//	1/1/	- 0 1	101012	100.2
11 Rodney Hyatt		1	+	++	1 1	1 1 1	
20 Steve Bucknall	0	173	÷	00	100	0 3 0	0000
21 Michael Norwood			1	10.0	1		3 0 0 10
32 Pete Chilcutt		1 1		1 1	2 1	131	
33 Ranzino Smith	4	5 3	1 3	00	110	1 0 11	2001
42 Scott Williams	. 0			101/		01210	0000
+3 Curtis Hunter		1 3	i	I	1	1 1 1	
45 Marty Hensley	-			1		1 1 1	
TEAM REBOUNDS (include	es in Totals)			1571	161	
TOTALS	31	16418	1 20	15 8	1/2/20	32-23 75	18 14 3 4
TOTAL FG %: 1st Half .	.400	2nd	Half Half	.570	Gamo	. 625	Deadbail Rebounds_O
3-Pt. FG %: 1st Half		and	11411	.,,,,,	_ Game		-
3-Pt. FG %: 1st Half FT %: 1st Half FFICIALS: John Clougher	ty, Nola	n Fine,	Rust	y Herri	ng;	Y PERIODS 1st H	2nd H CT OT

VISITORS (Last Name, First) No. NOTRE DAME		F3	25A	1 F3	FGA.	FT	FTA	1 24	Resour Def	· 701 ·	== 17	2	A		F		_
15 Drald Royal	f	17	12			15	7	15	15	10	411	9	1			6	
4 Mark Stevenson	f	1.7	14			0	0	12	12	4!	111	4	0	1 4	0	2	4
54 Gary Voce	С	131	5			12	2	12	4	161	318	2	Ī	1	11	11	30
4 David Rivers	g	18	16	13	6	4	4	10	0	01	312	3	2	3	0	11	4
10 Scott Hicks	g	121	9	0	/	0	0	12	3	151	210	7	3	0	0	11	3
3 Joe Fredrick		i						1		!	- 3				i	1	_
II Chris Nanni	-									1	1	Ti.			i		
20 Steve Nicgorski										1 1	- I				1		
32 Michael Smith		0	0			0	0	0	0	0	010	5	0	0	0	ρİ	
33 Sean Connor		101	0			0	0	0	0	01	110	5	2	0	0	0	9
34 Tony Jackson										1 1	1				1	1	_
40 Jamere Jackson		0	0		i	0	0	0	0	010	210)	0	0	0	01	-
43 Scott Paddock		0	0			0	0	0	1	1110	510)	0	0	0	0	
				Į				<u> </u>			- 11						_
TEAM REBOUNDS (includ	ed in 7	Fotals)						3	0	31							
TOTALS		127	56	131	7	11	13	114	15	291	416	8	9	11	11	5	k
TOTAL FG %: 1st Half _	. 40	9	_ 2	nd Ha	ılf_c	529		Gar	ne.	.481			Dead	ibali	_		
3-Pt. FG %: 1st Half	.500		_ 2	nd Ha	aif	40C		Gar	ne_	.429	·		Rebo	unds	2		_
FT %: 1st Half	.875		2	nd Ha	elfe	800	_	Gar	ne_	.846							
HCME (Last Name, First)																	
	_	FG 1	F3A	3-c	FSA .	FT	FTA	E A	esour:	1 Ter 1	FIT	P	A	то	BLK	s	M
No. NORTH CAROLINA	f	F3	F3A	F3:	F3A		FTA	C+	0e1	7	F T	3	A 3	T0	BLK	s	M
No. NORTH CAROLINA	f	6	F3A 7	FG /	FSA /	0	FTA /	2 2	5 1	7		₽ 3 /		T0	1	s /	_
No. NORTH CAROLINA		5	7	FG /		0	/ / 3	12	5	71		3 /		TO	0	<i> </i>	_
No. NORTH CAROLINA 24 Joe Wolf 35 Dave Popson 34 J.R. Reid	f	6 5 15	7 7 18	/ /		0	1	12	5	7 7 1 5		3 / / /	3 /	TO	0	1 3	3 2.
No. NORTH CAROLINA 24 Joe Wolf 35 Dave Popson 34 J.R. Reid 14 Jeff Lebo	f c	6 5 15 2	7 7 18 5	<i>J</i>		1	<i>1 3</i>	12	3	7		3 / / /	3 1 0	1 0 1 2	0	<i> </i>	3 3 3
No. NORTH CAROLINA 14 JOE Wolf 35 Dave Popsen 34 J.R. Reid 14 Jeff Lebo 30 Kenny Smith	f C	15 15 2	7 7 18 5	1	2	1 / 3	/ 3 4	12	3	7 7 5 2	9	3 / / / 4	3 1 0	1 0 1 2	0	<i>1</i> 3 0	3 3 3
No. NORTH CAROLINA 14 Joe Wolf 35 Dave Popson 34 J.R. Reid 14 Jeff Lebo 30 Kenny Smith 3 Jeff Denny	f C	5 5 15 2	7 7 18 5	0	2	1 / 3	/ 3 4	12	3	7 7 1 5 2	F T 1 1 1 1 1 1 1 1 1	3 / / / 4	3 1 0	1 0 1 2	0	<i>1</i> 3 0	3 3 3
No. NORTH CAROLINA LY Joe Wolf 35 Dave Pepson 34 J.R. Reid 14 Jeff Lebo 30 Kenny Smith 3 Jeff Denny 11 Rodney Hyatt	f C	5 15 2	7 7 7 18 5	0	2	0 1 3 0	/ / 3 / 0	12000	3	1	1 1 1 3 1 1 3	3 / / / /	3 1 0	TO	0 0 1	3 0	3 3 3
NO. NORTH CAROLINA NO JOE Wolf 35 DAVE POPSON 34 J.R. Reid 14 Jeff Lebo 30 Kenny Smith 3 Jeff Denny 11 Rodney Hyatt 20 Steve Bucknall	f C	15 15 2		0	2	1 / 3	/ / 3 / 0	12 0	3	1	1 1 1 3 1 1 3	3 / / / /	3 1 0	0 1 2	0	3 0	3 3 3
No. NORTH CAROLINA 24 Joe Wolf 35 Dave Popson 34 J.R. Reid 14 Jeff Lebo 30 Kenny Smith 3 Jeff Denny 11 Rodney Hyatt 20 Steve Bucknall 21 Michael Norwood	f C	15		0	2	0 1 3 0	/ / 3 / 0	120000	3	1	1 1) 1 13 1 13 3 1	3 / / / /	3 1 0	TO / O / O / O / O O O O	0 0 1	3 0	3 3 3
No. NORTH CAROLINA DV Joe Wolf 30 Dave Propsen 34 J.R. Reid 14 Jeff Lebo 30 Kenny Smith 31 Jeff Penny 11 Rodney Hyatt 20 Steve Bucknall 11 Michael Norwand 32 Ret Chillcutt	f C	2		7 7 0	2	3 0	1 3 4 0	0 0	3 2 0	1	1 1 3 1 3 3 1 4 3 1 4 3 1 4 3 1 4 4 4 4	3 / / / /	3 0 0 12	1 2 4		0 0	3 3 3
No. NORTH CAROLINA NO. Wolf 35 Dave Popsen 35 Dave Propsen 30 JER. Reid NO. The Denny N. Rodney Hyatt 20 Steve Bucknall 21 Michael Norwanod 31-R te Chilleatt 33 Ranzino Smith	f C	15 2	3		2	0 1 3 0	1 3 4 0	120000	3 2 0	1	1 1 3 1 3 3 1 4 3 1 4 3 1 4 3 1 4 4 4 4	3 / / / /	3 0 0 12 1	1 2 4		0 0	3 3 3
No. NORTH CAROLINA NO. Joe Wolf 35 Dave Popson 34 J.R. Reid 14 Jeff Lebo 30 Kenny Smith 3 Jeff Denny 11 Rodney Hyatt 20 Steve Bucknall 21 Michael Norwood 32 Ret Chillout 41 Scott Williams	f C	2	3		2	3 0	1 3 4 0	0 0	3 2 0	1	1 1 3 1 3 3 1 4 3 1 4 3 1 4 3 1 4 4 4 4	3 / / / /	3 0 0 12	1 2 4		0 0	3 3 3
No. NORTH CAROLINA DV Joe Wolf 30 Dave Popsen 34 J.R. Reid IN Jeff Lebo 30 Kenny Smith 3 Jeff Denny II Redney Hyatt 20 Steve Bucknall 11 Michael Norwand 31 Ret Chilloutt 33 Ranzing Smith 43 Curtis Hyster 43 Curtis Hyster 43 Curtis Hyster	f C	2	3		2	0 1 3 0	1 3 4 0	0 0	3 2 0	1	1 1 3 1 3 3 1 4 3 1 4 3 1 4 3 1 4 4 4 4	3 / / / /	3 0 0 12 1	1 2 4		0 0	3 3 3
No. NORTH CAROLINA NO. Wolf 35 Dave Popsen 35 Dave Propsen 30 JER. Reid 14 Jeff Lebo 30 Kenny Smith 31 Jeff Denny 11 Rodney Hyatt 20 Steve Bucknall 21 Michael Norwapod 32 Re to Chillicatt 33 Ranzino Smith 41. Scott Williams 43 Curkis Hurter 45 Marty Hensley	f c g	0 2	1 3		2	0 1 3 0	1 3 4 0	2	3 2 0	1	1 1 3 1 3 3 1 4 3 1 4 3 1 4 3 1 4 4 4 4	3 / / / /	3 0 0 12 1	1 2 4		0 0	3 3 3
No. NORTH CAROLINA DV Joe Wolf S Dave Popson JV Jr.R. Reid H Jeff Lebo Joeff c g	O D Totais)	1 3		2	0 1 3 0	1 3 4 0	0 0	0 0		3 : 4	7 4	3 0 0 12 1				3 2 3 3	
NO. NORTH CAROLINA BY Joe Wolf 34 Dave Popsen 34 J.R. Reid 14 Jeff Lebo 30 Kenny Smith 30 Jeff Denny 11 Rodney Hyatt 20 Steve Bucknall 21 Michael Morwood 21 Ret Chillcutt 33 Ranzine Smith 43 Curlis Hutter 45 Marty Hensely TEAM RESCUNDS (includ TOTALS	f c g g	O 2	3	0	7	0 1 3 3 0 0 0 0 0	1 3 4 0	2 0 0 0 0 0 0 0 0 0 0 0 0 0 0 0 0 0 0 0	0 0	1	1 1 1 3 1 1 1 3 3 1 4 1 1 1 1 1 1 1 1 1	7 4	3 1 0 0 1 1 1	10012			2
NO. NORTH CAROLINA NO. Wolf 35 Dave Propses 35 Dave Propses 35 JER Lebo 30 Kenny Smith 33 JER Denny 11 Rodney Hyatt 20 Steve Bicknall 21 Michael Norwand 32 Re to Chilleutt 33 Ranzino Smith 41 Scott Williams 43 Curtis Hunter 45 Marty Hensley TEAM RESCUNDS (Includ TOTALS TOTALE 98: 18t Half.	f c g g g	70tais)	3	do Ind H	7 alf_	0 1 3 0 0 0 0 0 0 0 0 0 0 0 0 0 0 0 0 0	0 0	2 O O O O O O O O O O O O O O O O O O O	1 3 2 0		1 1 1 3 1 1 1 3 1 1 1 3 1 1 1 1 1 1 1 1	7 4	3 i 0 0 1/2 1/2 Dead				3 3 3 3
NO. NORTH CAROLINA BY Joe Wolf 34 Dave Popsen 34 J.R. Reid 14 Jeff Lebo 30 Kenny Smith 30 Jeff Denny 11 Rodney Hyatt 20 Steve Bucknall 21 Michael Morwood 21 Ret Chillcutt 33 Ranzine Smith 43 Curlis Hutter 45 Marty Hensely TEAM RESCUNDS (includ TOTALS	f c g g	2 0 2 34 73	3	nd H	7 7 7 1 1 1 1 1 1 1	0 1 1 3 0 0 0	0 0	2 O O O O O O O O O O O O O O O O O O O	1 3 2 0 10 10 13 15 me_me_		1 1 1 1 1 1 1 1 1 1 1 1 1 1 1 1 1 1 1	7 4	3 i 0 0 1/2 1/2 Dead	10012			3 2 3 3
NO. NORTH CAROLINA NO. Work Look St. Dave Popsen So Dave Popsen So Jerre Rodney Hyatt Do Steve Bucknall Il Michael Norwind So Rec Chilliam Soft William Soft Hunter Machy Hyatt Cost William Soft Chilliam	g g	73 XX	3	nd H	7 7 7 7 7 7 7 7 7 7	0 1 1 3 0 0 0 0 0 1 5 1 1 5 1 1 1 1 1 1 1 1 1 1	0 0	2 O O O O O O O O O O O O O O O O O O O	13 20 10 10 13 15		1 1 1 1 1 1 1 1 1 1 1 1 1 1 1 1 1 1 1	3 / / / / / / / / / / / / / / / / / / /	3 j O O JL I D Deac Rebo		0 0 1 1 1 0 0 0 0 0 0 0 0 0 0 0 0 0 0 0		3 2 3 3
No. NORTH CAROLINA PV Joe Wolf 3V Jr.R. Reid Jr. Jeff Lebo 30 Kenny Smith 3 Jeff Denny Jl. Rodney Hyatt 20 Steve Bucknall 21 Michael Morwhod 21 R te Chillcutt 33 Ranzino Smith 43 Cuchis Hunter 45 Marty Hensey TEAM RESOUNDS (inclue TOTAL FG %: 1st Haif 39-PL FG %: 1st Hai	g g g g g g g g g g g g g g g g g g g	Totais)	3	nd H	7 7 7 7 7 7 7 7 7 7	0 1 1 3 0 0 0 0 0 1 5 1 1 5 1 1 1 1 1 1 1 1 1 1	1 1 3 4 0	2 O O O O O O O O O O O O O O O O O O O	13 20 10 10 13 15		1 1 1 1 1 1 1 1 1 1 1 1 1 1 1 1 1 1 1	7 7 7 4 9 9 9 9 9 9 9 9 9 9 9 9 9 9 9 9	3 i 0 0 1/2 1/2 Dead	O O O O O O O O O	0 0 1 1 1 0 0 0 0 0 0 0 0 0 0 0 0 0 0 0		3 3 3 3

N	TORS (Last Name, First)			sco		Da	te	5/14/8	37	Site	_ a	HARL	OTTE	coi	LISE	UM	£	9	<u> </u>
	MICHIGAN		FG	FGA	FG	FGA	FT	FTA	Off	Def	Tot	PF	TP	ı	Α	то		9	-
11	ANTOINE JOUBERT	1	7	18	2	7	4	5	3	3	6	3	20	I	3	2	4	4	nc
41	ENN RICE	1	10	12	1	2	1	-	2	8	10	4	22	I	١	2	_	0	37
55	MARK HUGHES (1:4%)	C	3	4			0	0	1	2	3	©	6	1	0	0	0	•	25
25	GARY GRANT (0:33)	9	11	23		Ł	2	2	7	3	ю	6	24	I	10	2	0	1	39
50	GARDE THOMPSON	9	5	9	3	4	3	3	٥	1	1	4	16	I	6	5	0	1	38
20	MIKE GRIFFIN		0	2				0	٥	0	0	-	0	·	1	0	0	0	7
23	RON GIBAS													1					-
4.	JACK KRAMER		٥	0			-	3	1	0	1	1	1		0	0	0	0	2
2	CHUCK DEGLOPPER																		-
5	LOY VAUGHT		3	8			0	0	0	4	4	4	6		D	0	0	0	13
4	STEVE STOYKO												200						=
3	BOB TAIT																		-
4	J.P. OOSTERBAAN		1	2			0	0	2	0	2	2	2		0	٥	0	0	3
_	TEAM REBOUNDS (includ	led in 1	Totals))					a	2	2								
٦	TOTALS		40	83	6	14	ш	14	16	22	38	29	97		21	·n	1	3	200
	S-Pt. FG %: 1st Half FT %: 1st Half E (Last Name, First)	9-12			nd H nd H		2-2	1.000	Ga			29 86	_		Rebo	ounds		_	
0.	ORTH CAROLINA		Tot FG	FGA		point FGA	FT	FTA	Ė	hebourk	is .	PF	TP	ı	A	то	BLK	s	MIN
-		1	3 ·	FGA 5	I I	FGA	2	3	2	5	7	'''	9		î	,	0	0	20
5	JOE WOLF DAVE POPSON	÷	3	7	۲÷	-	-	-	-	_	·	<u> </u>	-				Ľ	-	-
_	DAVE FORSON									1 2	16	1 4	1	П	_	۱,	0	۱ ه	
44	J.R. REID		a		H	-	0	11	3	3	6	4	27		1	2	0	0	19
_	J.R. REID	c	9	16	Ļ		9	11	ī	9	10		27		2	0	0	1	38
4	JEFF LEBO	9	5	16	2	6	9	4	0	9	0	2	27		2	0	0	1	38 32
4	JEFF LEBO KENNY SMITH		5	16 10	2	6	9	4	0 2	9 0	0 2	2 2	27 16 22		2 4 6	0	0	1 2	38 32 31
4 30 3	JEFF LEBO KENNY SMITH JEFF DENNY	9	5	16	_		9 A 5	4	2 0	9	0 2	2	27		2	0	0	1	38 32 31
4 3 1	JEFF LEBO KENNY SMITH JEFF DENNY RODNEY HYATT	9	5	10	_		9 A 5 0	4	2 0	0 0	0 2 0	2 2 6	27 16 22 0		2 4 6 0 0	0 0 5	0 0	1 2 0	38 32 31
3 11 20	JEFF LEBO KENNY SMITH JEFF DENNY RODNEY HYATT STEVE BUCKNALL	9	5 6	16 10 10	_		9 A 5 0 0	4	2 0	9 0 0	0 2	2 2 6	27 16 22 0		4 6	0 0 5 0 1 0	0 0 0 0 0	1 2 0 0	38 32 31 1 25
4 3 1 20 21	JEFF LEBO KENNY SMITH JEFF DENNY RODNEY HYATT STEVE BUCKNALL MICHAEL NORWOOD	9	5 6 0 0 3 0	16 10 0 0	5		9 A 5 0	11 4 6 0 0	1 0 2 0 0	0 0 0 0 2	0 2 0 6 3	1 2 2 0 0	27 16 22 0 0 0		4 6 0 0 2 0	0 0 5 0	0 0 0	1 2 0	38 32 31 1 1 25
3 1 20 21	JEFF LEBO KENNY SMITH JEFF DENNY RODNEY HYATT STEVE BUCKNALL	9	5 6 0	16 10 10 0	_		9 A 5 0 0 4	0 0 5	1 0 2 0 0	9 0 0 0 0 2 0	0 2 0 6 3	1 2 0 0 2	27 16 22 0 0 0 0		2 4 6 0 0 2	0 0 0 1 0 0	0 0 0 0	0 0 0	38 32 31 1 25
4 0 3 .1 20 21 33 +2	JEFF LEBO KENNY SMITH JEFF DENNY RODNEY HYATT STEVE BUCKNALL MICHAEL NORMOOD RANZINO SMITH	9	5 6 0 0 3	16 10 0 0 5	5		9 A 5 0 0 4 0	11 4 0 0 5	1 0 2 0 0 1 0	9 0 0 0 2 0 3	0 2 0 6 3 0 3	1 2 2 0 0 2 0	27 16 22 0 0 0		2 4 6 0 0 2 0 0	0 0 5 0 1 0	0 0 0 0 0	0 0 0	38 32 31 1 25 1
3 11 20 21 33	JEFF LEBO KENNY SMITH JEFF DENNY RODNEY HYATT STEVE BUCKNALL MICHAEL NORMODO RANZINO SMITH SCOTT WILLIAMS	9	5 6 0 3 0 3 4	16 10 0 0 5 0	5		9 A 5 0 4 0 3	11 A O O O S O I L	1 0 2 0 0 1 0 0 5	0 0 0 2 0 3	0 2 0 3 0 3 6	1 2 2 0 0 2 0 1 3	27 16 22 0 0 0 8 11		2 4 6 0 0 2 0 0 2	0 0 5 0 1 0 0	0 0 0 0 0 0 0	0 0 0 0 0 2	38 32 31 1 25 1 14
3 11 20 21 33	JEFF LEBO KENNY SMITH JEFF DENNY RODNEY HYATT STEVE BUCKNALL MICHAEL NORMODO RANZINO SMITH SCOTT WILLIAMS	9	5 6 0 3 0 3 4	16 10 0 0 5 0	5		9 A 5 0 4 0 3	11 A O O O S O I L	1 0 2 0 0 1 0 0 5	0 0 0 2 0 3	0 2 0 3 0 3 6	1 2 2 0 0 2 0 1 3	27 16 22 0 0 0 8 11		2 4 6 0 0 2 0 0 2	0 0 5 0 1 0 0	0 0 0 0 0 0 0	0 0 0 0 0 2	38 32 31 1 25 1 14
3 3 11 20 21 33 3 42	JEFF LEBO KENNY SMITH JEFF DENNY RODNEY HYATT STEVE BUCKNALL MICHAEL NORMODO RANZINO SMITH SCOTT WILLIAMS	9	5 6 0 0 3 0 3 4 0	16 10 0 0 5 0 4	5		9 A 5 0 4 0 3	11 A O O O S O I L	1 0 2 0 0 1 0 0 5	0 0 0 2 0 3	0 3 6 0	1 2 2 0 0 2 0 1 3	27 16 22 0 0 0 8 11		2 4 6 0 0 2 0 0 2	0 0 5 0 1 0 0	0 0 0 0 0 0 0	0 0 0 0 0 2	38 32 31 1 25 1 14
3 11 20 21 33 42	JEFF LEBO KENNY SMITH JEFF DENNY ROONEY HYATT STEVE BUCKHALL MICHAEL NORWOOD RANZINO SMITH SCOTT WILLIAMS MARTY HENSLEY	9	5 6 0 3 0 3 4 0	16 10 0 0 5 0 4	2	8	9 A 5 0 4 0 3 0	11 4 6 0 0 5 5 0 1 6 0 0	0 0 0 5 0	9 0 0 0 2 0 3 1 0	10 0 2 0 8 3 0 3 6	1 2 2 0 2 0 1 3	27 16 22 0 0 0 0 8 11 0		2 4 6 0 0 2 0 0 2 0	0 0 5 0 1 0 0 0 3	0 0 0 0 0 0 0	0 0 0 0 0 2	38 32 31 1 25 1 14
4 0 3 1 20 21 53 +2	JEFF LEBO KENNY SMITH JEFF DENNY ROONEY HYATT STEVE BUCKNALL MICHAEL NORMODO RANZINO SMITH SCOTT WILLIAMS MARTY HENSLEY TEAM REBOUNDS (includ TOTALS TOTAL FG %: 1st Half å 3-PL FG %: 1st Half å	g g led in 1 20-33	5 6 0 0 3 4 0 Cotals; 36 .606 .727	16 10 0 0 5 0 4 8 0	2	8	9 4 5 0 0 3 0	11 4 6 0 0 S V V V V V V V V V V V V V V V V V	1 0 2 0 0 1 0 5 0	9 0 0 0 2 0 3 1 0	0 2 0 3 0 3 6 0 42 .5	1 2 2 0 0 2 0 1 3 0 0 16 54 8g	27 16 22 0 0 0 8 11 0		2 4 6 0 2 0 2 0	0 0 0 0 0 3 0	0 0 0 0 0 0 0 0 0 0 0 0 0 0 0 0 0 0 0 0	0 0 0 0 0 0 0 0 0 0 0 0 0 0 0 0 0 0 0 0	38 32 31 1 25 1 14 15 3
4 0 3 1 20 21 33 +2 +5	JEFF LEBO KENNY SNITH JEFF DENNY ROONEY HYATT STEVE BUCKHALL MICHAEL NORWOOD RANZINO SMITH SCOTT WILLIAMS MARTY HENSLEY TEAM REBOUNDS (Includ TOTALS TOTAL FG %: 1st Half 3-Pt, FG %: 1st Half FT %: 1st Half FT %: 1st Half	9 g led in 1 20-33 8-11 [2-16	5 6 0 3 4 0 Totals, 36 .606 .727 .750	16 10 0 0 0 0 0 0 0 0 0 0 0 0 0 0 0 0 0	2 2 10 10 10 10 10 10 10 10 10 10 10 10 10	8	9 4 5 0 0 3 0 27 2-6 5 5-2-6	36 .500	2 0 0 1 0 5 0	9 0 0 0 2 0 3 1 0	0 2 0 3 0 3 6 0 42 .5	1 2 0 0 2 0 1 3 0	27 16 22 0 0 0 0 8 11 0		2 4 6 0 2 0 2 0	0 0 5 0 1 0 0 0 3 0	0 0 0 0 0 0 0 0 0 0 0 0 0 0 0 0 0 0 0 0	0 0 0 0 0 0 0 0 0 0 0 0 0 0 0 0 0 0 0 0	38 32 31 1 25 1 14 15 3
4 0 3 1 20 21 33 +2 +5	JEFF LEBO KENNY SMITH JEFF DENNY ROONEY HYATT STEVE BUCKNALL MICHAEL NORWOOD RANZINO SMITH SCOTT WILLIAMS MARTY HENSLEY TEAM REBOUNDS (Includ TOTALS TOTAL FG %: 1st Half / 3-PL FG %: 1st Half / 3-PL FG %: 1st Half /	9 g led in 1 20-33 8-11 [2-16	5 6 0 3 4 0 Totals, 36 .606 .727 .750	16 10 0 0 0 0 0 0 0 0 0 0 0 0 0 0 0 0 0	2 2 10 10 10 10 10 10 10 10 10 10 10 10 10	8	9 4 5 0 0 3 0 27 2-6 5 5-2-6	36 .500	2 0 0 1 0 5 0	9 0 0 0 2 0 3 1 0	0 2 0 3 0 3 6 0 42 .5	1 2 2 0 0 2 0 1 3 0 0 1 54 88 50	27 16 22 0 0 0 8 11 0	. 1	2 4 6 0 2 0 2 0	0 0 5 0 1 0 0 0 3 0	0 0 0 0 0 0 0 0 0 0 0 0 0 0 0 0 0 0 0 0	0 0 0 0 0 0 0 0 0 0 0 0 0 0 0 0 0 0 0 0	38 32 31 1 25 1 14 15 3
3 11 20 21 33 +2 +5	JEFF LEBO KENNY SNITH JEFF DENNY ROONEY HYATT STEVE BUCKHALL MICHAEL NORWOOD RANZINO SMITH SCOTT WILLIAMS MARTY HENSLEY TEAM REBOUNDS (Includ TOTALS TOTAL FG %: 1st Half 3-Pt, FG %: 1st Half FT %: 1st Half FT %: 1st Half	9 g led in 1 20-33 8-11 [2-16	5 6 0 3 4 0 Totals, 36 .606 .727 .750	16 10 0 0 0 0 0 0 0 0 0 0 0 0 0 0 0 0 0	2 2 10 10 10 10 10 10 10 10 10 10 10 10 10	8	9 4 5 0 0 3 0 27 2-6 5 5-2-6	36 .500	1 0 0 0 5 0 0 1 1 6 Ga Ga Ga Ga Ga Ga Ga Ga Ga Ga Ga Ga Ga	9 0 0 0 2 0 3 1 0	0 2 0 0 3 0 3 6 0 0 5 42 S 7 PER	1 2 2 0 0 2 0 1 3 0 0 1 54 88 50	27 16 22 0 0 0 0 8 11 0	. 2	2 4 6 0 2 0 2 0	0 0 5 0 1 0 0 0 3 0	0 0 0 0 0 0 0 0 0 0 0 0 0 0 0 0 0 0 0 0	0 0 0 0 0 0 0 0 0 0 0 0 0 0 0 0 0 0 0 0	38 32 31 1 25 1 14 15 3



1987 1st Round vs. Penn 1986 Sweet 16 vs. Louisville 1986 2nd Round vs. UAB 1986 1st Round vs. Utah

Я	PENNSYLVANIA	FG	FGA	50	FGA	FT	FTA	Off	Rebour	Tot	PF	TP	A	то	ВІ	1	Z:
1	TYRONE PITTS 1	1	14			4	L	2	2	A	3	12	T	3	d	K	e
	JOHN STOVALL (2:33) 1	11	11					1	1	5	6	13	1	3	ř		
1	SRUCE LEFKOWITZ(7:56) c	12	12			8	12	Ī	Ā	0	ര്	20	0	7	6	Ť	32
١.	PERRY BROMWELL 9	1	15	3	4	0		13		1	3	19	0	1	0	1	33
3	JOHN WILSON g	1	1	1				t.			3	2	6	2	0	2	22
1	WALT FRAZIER	2	3		-	,	•	1.			ó	4	0	0	0	0	4
ì	FIKES , KEN	3	1					Ť	0	1		4	0	7	0	0	4
5	MARSHALL UZZLE	1	• ç				_	1.5	Ť	1		-		-		-	-
0	CHRIS ELZEY	0				٠,	0	١,		0	1	•	2	0	6	0	11
2	JOSE TAVAREZ	10	0		_	0	•	6		0	i	•	-	Ť	-	Ť	=
5	PETE BENTIVEGNA		0			,	0	0	0	0		•	0	0	0	0	3
2	JERRY SIMON		0		_	0		ō	0	0	3	0	0	3	0	0	15
3	ABRAHAM OKORODUDO	0	0				2	,	ĭ	i	3		0	1	6	0	7
4	KENT MILHOLLAND	2	2			2	3	0	0	•	1	6	0	0	0	0	4
1	TEAM REBOUNDS (included in	Totals)					6	6	12	_			_			
7	TOTALS	32	64	2	4	15	25	15	12	32	29	82	10	21	1	5	200
Ġ	TOTAL FG %: 1st Half _19-			nd Ha	H I			Ga	me		00		Dead	-	-		
	3-Pt. FG %: 1st Half 3 -	3 1.000	_ 2	nd Ha	lf	0-1	,000	Ga			90_		Rebo	unds		4_	0.00
	FT %: 1st Half12-1	6.750	2	nd Ha	lf	3-9	.333	Ga	me		00						
M	E (Last Name, First)								_				_	_	_		- 33
ा	E (Last Name, First) NORTH CAROLINA	FG	I FGA	8-p FG	oint FGA	FT	FTA		bef Def		PF	TP	A	то	BLK	s	MIN
			FGA	FG O	FGA	FT 2	FTA IO				PF	TP 25	A 2	TO	BLK	S	MIN 28
	NORTH CAROLINA	FG	FGA	-		_		Off	Def	Tot	-		_	_	-	_	
5.	NORTH CAROLINA JOE WOLF 1	9	FGA 14	-		2	10	2	Def 2	Tot 4	3	25	2	_	0	1	28
5	NORTH CAROLINA JOE WOLF 1 DAVE POPSON 1	9 5	14 9	-		7	10	2	2 3	Tot 4 5	3 4	25 11	2	1	0	1	28 16
5 4	NORTH CAROLINA JOE WOLF 1 DAVE POPSON 1 J.R. REID (2:02) c	9 5 2	14 9 5	0	1	7 1 7	10 1	2 2 2	2 3 5	Tot 4 5	3 4 ⑤	25 11 11	1	1 1 0	0	1	28 16 24
5 4 4 0	NORTH CAROLINA JOE WOLF f DAVE POPSON f J.R. REID (7:07) c JEFF LEBO g	FG 9 5 2 6	14 9 5	4	7	7 1 7 2	10 1 10 2	2 2 2 0	2 3 5	7 ot 4 5 7 2	3 4 ⑤ 3	25 11 11 18	2 1 1 6	1 0 2	0	1 1 0	28 16 26 29
5 4 4 0 3	NORTH CAROLINA JOE WOLF f DAVE POPSON f J.R. REID (2:02) C JEFF LEBO 9 KENNY SMITH 9	FG 9 5 2 6 4	14 9 5 9	4 3	7 7	7 1 7 2 4	10 10 2 4	2 2 2 0 2	2 3 5 2	7 t d d d d d d d d d d d d d d d d d d	3 4 5 3 0	25 11 11 18 15	2 1 6 11	1 0 2 3	0 0 0	1 1 0 2	28 16 26 29 28
5 4 4 0	NORTH CAROLINA JOE WOLF f DAVE POPSON f J.R. REID (2:07) G JEFF LEBO 9 KENNY SMITH 9 JEFF DENNY	5 2 6 4 0	14 9 5 9	4 3 0	7 7	7 1 7 2 4 0	10 10 2 4 0	2 2 2 0 2	2 3 5 2 1	7 2 3 0	3 4 5 3 0	25 11 11 18 15	2 1 6 11 0	1 0 2 3	0 0 0	1 0 2 0	28 16 24 29 28 4
0. 4 4 0 3	NORTH CAROLINA 10E WOLF 1	9 5 2 6 4 0	14 9 5 9 10	4 3 0	7 7 1	7 1 7 2 4 0 0	10 10 2 4 0	2 2 2 0 2 0	2 3 5 2 1 0	7 2 3 0	3 4 5 3 0 0	25 11 11 18 15 0	2 1 6 11 0 2	1 0 2 3 0	0 0 0	1 1 0 2 0	28 16 24 29 28 4 4
0. 2 5 4 4 60 3	NORTH CAROLINA JOE MOLF 1 DAVE POPSON f JAR. REID (7:01) c JEFF LEBO g KENNY SMITH g JEFF DENTY ROONEY HYATT STEVE BUCKNALL	9 5 2 6 4 0	14 9 5 9 10 1 0	4 3 0	7 7 1	7 1 7 2 4 0 0 2	10 10 2 4 0 0	2 2 2 0 2 0 2	2 3 5 2 1 0	7 2 3 0 0 4	3 4 5 3 0 0 0	25 11 11 18 15 0	2 1 6 11 0 2 4	1 0 2 3 0 0	0 0 0 0	1 1 0 2 0	28 16 26 29 28 4 4
10. 22 35 34 44 30 3 11 20	NORTH CAROLINA JOB WOLF 1 JAN. REID (7:07) C JEFF LEBO 9 KENNY SHITH 9 JEFF DENNY RODNEY HYATT STEVE BUCKHALL MIGHAEL NORHOOD	9 5 2 6 4 0 0	14 9 5 9 10 1 0	4 3 0	7 7 1	7 1 7 2 4 0 0 2 1	10 10 2 4 0 0 4 2	2 2 2 0 2 0 0 3	2 3 5 2 1 0	7 2 3 0 0 4 0	3 0 0 0 1	25 11 18 18 15 0 10	2 1 6 11 0 2 4	1 0 2 3 0 0	0 0 0 0 0	1 1 0 2 0 0	28 16 24 29 28 4 4 21 5
10. 22 155 14 14 150 11 11 11 13 12	NORTH CAROLINA JOE WOLF 1 DAVE POPSON 1 J.R. REID (2:01) c JEFF LEBO 9 KENNY SMITH 9 JEFF DENNY RODNEY HYATT STEVE BUCKNALL MICHAEL NORMODO RANZINO SHITH	9 9 5 2 6 4 0 0	14 9 5 9 10 1 0 5	4 3 0	7 7 1	7 1 7 2 4 0 0 2 1 4	10 10 2 4 0 0 4 2 4	2 2 2 0 2 0 0 3	Def 2 3 5 2 1 0 0 1	7 2 3 0 0 4 0 3	3 0 0 0 0 0 0 0	25 11 18 15 0 10	2 1 6 11 0 2 4 0 2	1 0 2 3 0 0 2 1	0 0 0 0	1 1 0 2 0 0	28 16 24 29 28 4 4 21 5
10. 155 14 14 150 3 11 120 121 133 122 133	NORTH CAROLINA JOE MOLF 1 DAVE POPSON 1 J.R. REID (2:07) c JEFF LEBO 9 KENNY SMITH 9 JEFF DENNY ROONEY HYATT STEVE BUCKNALL MICHAEL NORMOD RANZINO SHITH SCOTT MILLIAMS	9 9 5 2 6 4 0 0 2 1	14 9 5 9 10 1 0 5	4 3 0	7 7 1	7 1 7 2 4 0 0 2 1 4 4	10 10 2 4 0 0 4 2 4 4	2 2 2 0 2 0 0 3 0	2 3 5 2 1 0 0 1 4	7 2 3 0 0 4 0 3 5	3 0 0 1 0 4	25 11 18 15 0 10 1 9	2 1 6 11 0 2 4 0 2 0	1 0 2 3 0 0 2 1	0 0 0 0 0 0 3	1 1 0 2 0 0	28 16 24 29 28 4 4 21 5 14
2 55 54 14 30	NORTH CAROLINA JOS WOLF 1 JAR. REID (7:07) C JEFF LEBO 9 KENNY SMITH 9 JEFF DENNY RODNEY HYATT STEVE BUCKNALL MIGNAEL NORMODO RANZINO SMITH SCOTT MILLIANS CURTIS HANTER	9 5 2 6 4 0 0 4 0 2 1	14 9 5 9 10 1 0 5	4 3 0	7 7 1	7 1 7 2 4 0 0 2 1 4 4	10 10 2 4 0 0 4 2 4 6	0 2 2 0 0 3 0 2 1 1	Def 2 3 5 2 1 0 0 1 0 1 4 0	7 2 3 0 0 4 0 3 5 1	3 0 0 1 0 1 0 4 0	25 11 18 15 0 10 1 9 6 4	2 1 1 6 11 0 2 4 0 2 0 1	1 0 2 3 0 0 2 1 0	0 0 0 0 0 0 0 0 0 0 0 0 0 0 0 0 0 0 0 0	1 1 0 2 0 0 1 0 0	28 16 24 29 28 4 4 21 5 14 13 8
10. 14. 14. 10. 11. 12. 13. 12. 13. 15.	NORTH CAROLINA JOS WOLF 1 JAR. REID (7:07) C JEFF LEBO 9 KENNY SMITH 9 JEFF DENNY RODNEY HYATT STEVE BUCKNALL MIGNAEL NORMODO RANZINO SMITH SCOTT MILLIANS CURTIS HANTER	9 5 2 6 4 0 0 4 0 2 1	14 9 5 9 10 1 0 5 4 2 5	4 3 0	7 7 1	7 1 7 2 4 0 0 2 1 4 4	10 10 2 4 0 0 4 2 4 6	0 2 2 0 0 3 0 2 1 1	Def 2 3 5 2 1 0 0 1 0 1 4 0	7 2 3 0 0 4 0 3 5 1	3 0 0 1 0 1 0 4 0	25 11 18 15 0 10 1 9 6 4	2 1 1 6 11 0 2 4 0 2 0 1	1 0 2 3 0 0 2 1 0	0 0 0 0 0 0 0 0 0 0 0 0 0 0 0 0 0 0 0 0	1 1 0 2 0 0 1 0 0	28 16 24 29 28 4 4 21 5 14 13 8
0. 2 3 4 4 0 3 1 1 0 1 3 2 3	NORTH CAROLINA JOS WOLF 1 DAVE POPSON 1 J.R. REID (2:01) 0 JEFF LEBO 9 KENNY SMITH 9 JEFF DENNY ROONEY HYATT STEVE BUCKNALL MICHAEL NORMODO RANZINO SMITH SCOTT WILLIAMS CURTIS HANTER MARTY HENSLEY	9 5 2 6 4 0 0 4 0 2 1	14 9 5 9 10 1 0 5 4 2 5	4 3 0	7 7 1	7 1 7 2 4 0 0 2 1 4 4	10 10 2 4 0 0 4 2 4 6	0 2 2 0 0 0 3 0 2 1 1 2	Def 2 3 5 2 1 0 0 1 4 0 1	7 2 3 0 0 4 0 3 5 1 3	3 0 0 1 0 4 0 0	25 11 18 15 0 10 1 9 6 4	2 1 1 6 11 0 2 4 0 2 0 1	1 0 2 3 0 0 2 1 0 0	0 0 0 0 0 0 0 0 0 0 0 0 0 0 0 0 0 0 0 0	1 1 0 2 0 0 1 0 0	28 16 24 29 28 4 4 21 5 14 13 8
10. 22. 35. 35. 14. 30. 3. 11. 20. 21. 33. 42. 43.	NORTH CAROLINA JOE WOLF 1 DAVE POPSON 1 J.R. REID (2:07) c JEFF LEBO 9 KENNY SMITH 9 JEFF DENNY ROONEY HYATT STEVE BUCKNALL MICHAEL NORMODO RANZINO SMITH SCOTT WILLIAMS CURTIS HANTER MARTY HENSLEY TOTALE 6%: 1st Half 20-3	9 5 2 6 4 0 0 4 0 2 1 2 1 1 Totals 36 4 .588	14 9 9 10 10 5 0 4 2 5	4 3 0	7 7 1	7 1 7 2 4 0 0 2 1 4 4 0 1	10 10 2 4 0 0 4 2 4 6 0 2	0 2 2 0 0 0 3 0 2 1 1 2 2	Def 2 3 5 2 1 0 0 1 4 0 1 28	7 2 3 0 0 4 0 3 5 1 3	3 4 5 3 0 1 0 1 0 4 0 0 21	25 11 11 18 15 0 10 1 9 6 4 3	2 1 1 6 11 0 2 4 0 2 0 1 0	1 0 2 3 0 0 2 1 0 0 0	0 0 0 0 0 0 0 0 0 0 0 0 0 0 0 0 0 0 0 0	1 1 0 2 0 0 1 0 0	28 16 24 29 28 4 4 21 5 14 13 8
10. 14. 14. 10. 11. 12. 13. 12. 13. 15.	NORTH CAROLINA JOE WOLF 1 JAR. REID (2:07) c JEFF LEBO 9 KENNY SMITH 9 JEFF DENNY ROONEY HYATT STEVE BUCKNALL MICHAEL NORMOOD RANZING SMITH SCOTT WILLIAMS CURTIS HAITER MARTY HENSLEY TOTALS TOTALS 6: 1st Haif 20-3 3-P. FG %: 1st Haif 20-3 3-P. FG %: 1st Haif 20-3	70 1 1 1 1 1 1 1 1 1 1 1 1 1 1 1 1 1 1 1	14 9 5 9 10 10 5 0 4 2 5	4 3 0	7 7 1 1 2 2 20 last 15 5 15 15 15 15 15 15 15 15 15 15 15 1	7 1 7 2 4 0 0 2 1 4 4 0 1	10 10 2 4 0 0 4 2 4 6 0 2	Off 2 2 2 0 0 0 3 0 2 1 1 2 2 19 Ga Ga	2 3 5 2 1 0 1 4 0 1	7 2 3 0 0 4 0 3 5 1 3 5 1 3	3 4 5 3 0 0 1 0 4 0 0 21 54	25 11 11 18 15 0 10 1 9 6 4 3	2 1 6 11 0 2 4 0 2 0 1	1 0 2 3 0 0 2 1 0 0 0	0 0 0 0 0 0 0 0 0 0 0 0 0 0 0 0 0 0 0 0	1 1 0 2 0 0 1 0 0	28 16 24 29 28 4 4 21 5 14 13 8
10. 14. 14. 10. 11. 12. 13. 12. 13. 15.	NORTH CAROLINA JOE WOLF 1 DAVE POPPON 1 J.R. REID (2:07) c JEFF LEBO 9 KENNY SMITH 9 JEFF DENNY RODNEY HYATT STEVE BUCKNALL MICHAEL NORHOOD RANZINO SMITH SCOTT WILLIAMS CURTIS HANTER MARTY HENSLEY TOTAL FG %: 1st Half 20-3 3-PL FG %: 1st Half 3-7 17 %: 1st Half 3-7 17 %: 1st Half 3-7 17 %: 1st Half 3-7 17 %: 1st Half 3-7 17 %: 1st Half 3-7	FG 9 5 2 6 4 0 0 0 4 0 0 2 1 2 1 Totals 1 7 333 9 4 329 9 4 333 9 4 329	14 9 5 9 10 1 0 5 5 1 10 1 2 5 1	0 4 3 0 0 1 1 1 1 1 1 1 1 1 1 1 1 1 1 1 1 1	7 7 1 1 2 2 20 IN 1 1 1 5 IN 2	7 1 7 2 4 0 0 2 1 4 4 0 1	10 10 2 4 0 0 4 2 4 6 0 2	Off 2 2 2 0 0 0 3 0 2 1 1 2 2 19 Ga Ga	2 3 5 2 1 0 1 0 1 4 0	7 2 3 0 0 4 0 3 5 1 3	3 4 5 3 0 0 1 0 4 0 0 21 54	25 11 11 18 15 0 10 1 9 6 4 3	2 1 6 11 0 2 4 0 2 0 1 0	1 0 2 3 0 0 2 1 0 0 0	0 0 0 0 0 0 0 0 0 0 0 0 0 0 0 0 0 0 0 0	1 1 0 2 0 0 1 0 0	28 16 24 29 28 4 4 21 5 14 13 8
10. 14. 14. 10. 11. 12. 13. 12. 13. 15.	NORTH CAROLINA JOE WOLF 1 JAR. REID (2:07) c JEFF LEBO 9 KENNY SMITH 9 JEFF DENNY ROONEY HYATT STEVE BUCKNALL MICHAEL NORMOOD RANZING SMITH SCOTT WILLIAMS CURTIS HAITER MARTY HENSLEY TOTALS TOTALS 6: 1st Haif 20-3 3-P. FG %: 1st Haif 20-3 3-P. FG %: 1st Haif 20-3	FG 9 5 2 6 4 0 0 0 4 0 0 2 1 2 1 Totals 1 7 333 9 4 329 9 4 333 9 4 329	14 9 5 9 10 1 0 5 5 1 10 1 2 5 1	0 4 3 0 0 1 1 1 1 1 1 1 1 1 1 1 1 1 1 1 1 1	7 7 1 1 2 2 20 IN 1 1 1 5 IN 2	7 1 7 2 4 0 0 2 1 4 4 0 1	10 10 2 4 0 0 4 2 4 6 0 2	Off 2 2 2 0 0 0 3 0 2 1 1 2 2 19 Ga Ga	2 3 5 2 1 0 0 1 4 0 1 28 me me me	1 tot 4 5 7 2 3 0 0 4 0 3 5 1 3 5 1 3 5 1 3 5 1 7 7 7 7 7 7 7 7 7 7 7 7 7 7 7 7 7 7	3 4 5 3 0 0 1 0 4 0 21 24 24 33 3	25 11 11 18 15 0 10 1 9 6 4 3	2 1 6 11 0 2 4 0 2 0 1 0	1 0 2 3 0 0 2 1 0 0 0	0 0 0 0 0 0 0 0 0 0 0 0 0 0 0 0 0 0 0 0	1 1 0 2 0 0 0 0 0 0 0 0	28 16 24 29 28 4 4 21 5 14 13 8
10. 22. 355 34 44. 30 3. 3. 11. 12. 13. 15. 15.	NORTH CAROLINA JOE WOLF 1 DAVE POPSON 1 J.R. REID (2:07) c JEFF LEBO 9 KENNY SMITH 9 JEFF DENNY ROONEY HYATT STEVE BUCKNALL MICHAEL NORMOOD RANZINO SMITH SCOTT WILLIAMS CURTIS HANTER MARTY HENSLEY TEAM REBOUNDS (Included in TOTALS TOTALS TOTALS 1: st Haif 20-3 3-PLF 6%: 1st Haif 20-3 -FF %: 1st Haif 21-1 ALS: NORM BORUKKI, JOSE	FG 9 5 2 6 4 0 0 0 4 0 0 2 1 2 1 Totals 1 7 333 9 4 329 9 4 333 9 4 329	14 9 5 9 10 1 0 5 5 1 10 1 2 5 1	0 4 3 0 0 1 1 1 1 1 1 1 1 1 1 1 1 1 1 1 1 1	7 7 1 1 2 2 0 1 1 1 5 1 1 1 5 1 1 1 1 5 1 1 1 1 1 1	7 1 7 2 4 0 0 2 1 4 4 0 1	10 10 2 4 0 0 4 2 4 6 0 2 4 5 5 5 5 5 5 5 6 7 7 8 7 8 7 8 7 8 7 8 7 8 7 8 7 8 7 8	Off 2 2 2 0 0 0 3 0 2 1 1 2 2 19 Ga Ga Ga	2 3 5 2 1 0 0 1 4 0 1 1 2 8 mme. me. me. me.	1 tot 4 5 7 2 3 0 0 4 0 3 5 1 3 5 1 3 5 1 3 5 1 7 7 7 7 7 7 7 7 7 7 7 7 7 7 7 7 7 7	3 4 5 3 0 0 1 0 4 0 21 24 24 33 3	25 11 11 18 15 0 10 10 1 4 3	2 1 6 11 0 2 4 0 2 0 1 0	I O O O O O O O O O O O O O O O O O O O	0 0 0 0 0 0 0 0 0 0 0 0 0 0 0 0 0 0 0 0	1 1 0 2 0 0 0 0 0 0 0 0	28 16 24 29 28 4 4 21 5 14 13 8 4
10. 27. 35. 35. 14. 30. 3. 11. 20. 21. 33. 42. 43. 45.	NORTH CAROLINA JOE WOLF 1 DAVE POPPON 1 J.R. REID (2:07) c JEFF LEBO 9 KENNY SMITH 9 JEFF DENNY RODNEY HYATT STEVE BUCKNALL MICHAEL NORHOOD RANZINO SMITH SCOTT WILLIAMS CURTIS HANTER MARTY HENSLEY TOTAL FG %: 1st Half 20-3 3-PL FG %: 1st Half 3-7 17 %: 1st Half 3-7 17 %: 1st Half 3-7 17 %: 1st Half 3-7 17 %: 1st Half 3-7 17 %: 1st Half 3-7	FG 9 5 2 6 4 0 0 0 4 0 0 2 1 2 1 Totals 1 7 333 9 4 329 9 4 333 9 4 329	14 9 5 9 10 1 0 5 5 1 10 1 2 5 1	0 4 3 0 0 1 1 1 1 1 1 1 1 1 1 1 1 1 1 1 1 1	7 7 1 1 2 2 0 1 1 1 5 1 1 1 5 1 1 1 1 5 1 1 1 1 1 1	7 1 7 2 4 0 0 2 1 4 4 0 1	10 10 2 4 0 0 4 2 4 6 0 2 2 4 6 0 2 2	0 2 2 0 0 3 0 2 1 1 2 2 19 Ga Ga Ga Ga	2 3 5 2 1 0 0 1 0 1 4 0 1 1 28 me. me. me. me.	1 5 7 2 3 0 0 4 0 3 5 1 3 5 1 3 PERI	3 4 5 3 0 0 1 0 4 0 21 24 24 33 3	25 11 11 18 15 0 10 1 1 9 6 4 8	2 1 6 11 0 2 4 0 2 0 1 0 0 0 0 0 0 0 0	I O O O O O O O O O O O O O O O O O O O	0 0 0 0 0 0 0 0 0 0 0 0 0 0 0 0 0 0 0 0	1 1 0 2 0 0 0 0 0 0 0 0	28 16 24 29 28 4 4 21 5 14 13 8 4

	C Basketball Box Score ITORS (Last Name, First)				Dat	e3/2	0/86	6		Site	Th	e :	Summ	it			J.
_	NORTH CAROLINA TAR HE	ELS	fi FG	FGA	FT	FTA	FOR	_	nds I T	i PF	TP	71	A	TO	BLK	S	MIN
	Joe Wolf	1	9	15	2	3	2	2	4	4	20	11	2	2	0	0	34
42	Brad Daugherty	f	8	14	3	2	6	+	15	4	-	11	6	2	1	0	39
14		c	8	13	2	4	1	3	7	2	18	11	2	1	0	7	35
_		g	2	10	0	7	14	2	1	6	10	11	2	4	٥	0	33
	Steve Hale Kenny Smith	g	4	12	4	4	1	3	7	K	12	11	8	5	0	7	37
			0	0	0	0	0	-	o,	0	0	11	0	0	0	6	3,
20	James Daye Steve Bucknall		0	0	0	0	-	-	0	0	0	1	0	0	0	0	-
21	Michael Norwood			2		_	15	-	-	~	_	11	0		٠	_	-
			0	0	0	0	0	0	0	-	0	11	0	0	0	0	1
22 33	Kevin Madden Ranzino Smith		0	2	0	0		0	-	ĭ	0	11	0	_	0	0	1
	Dave Popson		0	0	0	0	D	-	ĭ	0	0	11	0	2	0	0	7
43			2	2	0	0			1	5	4	11	0	2	0	0	7
54	Curtis Hunter Warren Martin		-	1	0	0		2	3	3	2	11	0	0	0	0	6
-	Marren Harern		-	-	-	-	-	-	-	3	_	1	-	0	0	0	6
	TEAM REBOUNDS (Include	ed in Tota	ıls)		U		1		2_		-	11	-				
\neg	TOTALS			69	11	18	15	23	W	2/	79	11	25	10	1	2	_
	FT% 1st Half 7 x 9	77.8					Re	bou	61		-	1		ounds.		-	
N.	FT% 1st Half 7 X 9	77.8	2nd F	FGA	(9 44	• 4 _Ga	ame_ Re	DR	ınds	PF	TP	1			3 BLK	- S	MIN
N.		77.8					Re OR	bou	nds		TP 20		Reb	ounds.		S	-
N. 11	UISVILLE CARDINALS		FG	FGA	FT	FTA 10 5	Re OR	DR 6	T 9	PF	-		Reb	ounds. TO		S	34 33
-	UISVILLE CARDINALS Herbert Crook Billy Thompson	1	FG 5	FGA	FT	FTA 10	Re OR	DR 6	T 9	PF	20		Reb	TO 3	BLK	S 1 1 2	34
15	UISVILLE CARDINALS Herbert Crook Billy Thompson	f f	5 10	FGA Oq 16	10 4	FTA 10 5	Re OR 3	DR 6	r q q	PF 4	20		A 2	TO 3	BLK O	1	34 33 37
i5	UISVILLE CARDINALS Herbert Crook Billy Thompson Pervis Ellison	f f	FG 5 10 6	FGA 9 16 12	10 4 3	FTA 10 5 4	Re OR 2	DR 6	1 9 9 1	PF 4 4 3	20		A 2 5 3	10 3 1 3	BLK 0 2	1	34 33
5 3 '0	UISVILLE CARDINALS Herbert Crook Billy Thompson Pervis Ellison Milt Wagner Jeff Hall Robbie Valentine	f f c	FG 5065	FGA 9 16 12 12	10 4 3 4 2	10 5 4 4	OR 3 2 2 0	DR 6 7 4 1 3	1 9 9 1 3	PF 4 4 3	20 24 15 14 12		A 2 5 3 5	10 3 1 3 2	BLK 0 2 3	1 2 1	34 33 37 36
5 3 0 2	UISVILLE CARDINALS Herbert Crook Billy Thompson Pervis Ellison Milt Wagner Jeff Hall	f f c	50055	FGA 9 16 12	10 4 3 4 2	FTA 10 5 4 4 4 4	OR 3 2 2 0	DR 6 7 4 1 3	9 9 0 1	PF 4 3 2 1	20 24 15 14 12		A 2 5 3 5 5	10 3 1 3 2	02300	11211	34 33 37 36 37
5 3 0 2	UISVILLE CARDINALS Herbert Crook Billy Thompson Pervis Ellison Milt Wagner Jeff Hall Robbie Valentine	f f c	50055	FGA 9 16 12 12	10 4 3 4 2	FTA 10 5 4 4 2 4 2	OR 3 2 2 0 0	DR 6 7 4 1 3 0 0	1 9 9 - 3 - 0	PF 4 4 3 2 1	20 24 15 14 12 4 4		A 25 3 5 6 0	10 3 1 3 2	02300	1-20	34 33 37 36 37
5 3 0 2	UISVILLE CARDINALS Herbert Crook Billy Thompson Pervis Ellison Milt Wagner Jeff Hall Robbie Valentine Mark McSwain Kevin Walls Kenny Payne	f f c	50055	FGA 9 16 12 12	10 4 3 4 2	FTA 10 5 4 4 4 4	OR 3 2 2 0 0	DR 6 7 4 1 3 0 0	9 9 0 1	PF 4 4 3 2 1	20 24 15 14 12		A 25350	10 3 1 3 2 1 0	BLK 0 0 0 0 0 0	00	34 33 37 36 37 9
0 2	UISVILLE CARDINALS Herbert Crook Billy Thompson Pervis Ellison Milt Wagner Jeff Hall Robbie Valentine Mark McSwain Kevin Walls Kenny Payne Chris West	f f c c g g	150655 - 1-0	FGA 9 16 12 12	10 4 3 4 2	10 5 4 4 2	Re Re Re Re Re Re Re Re Re Re Re Re Re R	DR 6 7 4 1 3 0 0 0	1 9 9 6 1 3 1 0 0	4 4 3 1 1 0	20 24 15 14 12 4 4		A 253560-0	10 3 1 3 2 1 0 2	BLK 0 0 0 0 0 0	00	34 33 37 36 37 9
5 3 0 2	UISVILLE CARDINALS Herbert Crook Billy Thompson Pervis Ellison Milt Wagner Jeff Hall Robbie Valentine Mark McSwain Kevin Walls Kenny Payne	f f c c g g	100000	FGA 9 16 12 12	10 4 3 4 2	FTA 10 5 4 4 2 4 2	OR 3 2 2 0 0	DR 6 7 4 1 3 0 0	1 9 9 6 1 3 1 0 0	PF 4 4 3 2 1	20 24 15 14 12 4 4		A 253560-0	10 3 1 3 2 1 0 2	BLK 0 0 0 0 0 0	00	34 33 37 36 37 95
5 3 0 2	UISVILLE CARDINALS Herbert Crook Billy Thompson Pervis Ellison Milt Wagner Jeff Hall Robbie Valentine Mark McSwain Kevin Walls Kenny Payne Chris West	f f c c g g	150655 - 1-0	FGA 9 16 12 12	10 4 3 4 2	10 5 4 4 2	Re Re Re Re Re Re Re Re Re Re Re Re Re R	DR 6 7 4 1 3 0 0 0	1 9 9 6 1 3 1 0 0	4 4 3 1 1 0	20 24 15 14 12 4 4		A 2 5 3 5 6 0 1 0 0	10 3 1 3 2 1 0 2	BLK 0 2 0 0 0 0 0	N0000	34 33 37 36 37 95
5 3 0 2	UISVILLE CARDINALS Herbert Crook Billy Thompson Pervis Ellison Milt Wagner Jeff Hall Robbie Valentine Mark McSwain Kevin Walls Kenny Payne Chris West Wald Robinson Avery Marshall	f f c c g g	10000 · 1000	FGA 9 16 12 12 11 3 1 0	10 4 3 4 2	10 5 4 4 2	Re Re Re Re Re Re Re Re Re Re Re Re Re R	DR 6 2 4 1 3 0 0 0 0	9 9 6 1 3	1 1 0 0 2	2024		A 2 5 3 5 5 0 1 0 0	10 3 1 3 2 1 0 2	BLK 02300000000	1-20000 0	34 33 37 37 37 9 5
5 3 0 2	UISVILLE CARDINALS Herbert Crook Billy Thompson Pervis Ellison Milt Wagner Jeff Hall Robbie Valentine Mark McSwain Kevin Walls Kenny Payne Chris West David Robinson Avery Marshall Rice Abram Jenn Kinbue	f f c g g g	0 0 69900	FGA 9 16 12 12	10 4 3 4 2	10 5 4 4 2	Re Re Re Re Re Re Re Re Re Re Re Re Re R	DR 6 7 4 1 3 0 0 0	1 9 9 6 1 3 1 0 0 1	4 4 3 1 1 0	20 24 15 14 12 4 40 1		A 2 5 3 5 5 0 1 0 0	10 3 1 3 2 1 0 2	BLK 0 2 0 0 0 0 0	1-20000 0	34 33 37 37 37 9 5
5 3 0 2	WISVILLE CARDINALS Herbert Crook Billy Thompson Pervis Ellison Milt Wagner Jeff Hall Robbie Valentine Mark McSwain Kevin Walls Kenny Payne Chris West David Robinson Avery Marshall Mike Abfram Team Kimban Team Kimban Team Rebounds (Include	f f c c g g g	150 0 0 0 0 IS)	FGA	10 4 3 4 2 2 0	10 5 4 4 2 0	Re Re Re Re Re Re Re Re Re Re Re Re Re R	DR 6 7 4 1 3 0 0 0	9 6 1 3 1 0 0 1 2	PF 4 4 3 2 1 1 0 0 2	20 24 15 14 12 4 4 0 1		A 2 5 3 5 0 1 0 0 0	10 3 1 3 2 1 0 2 0	BLK 02300000000	1-20000 0 0	34 33 37 37 37 9 5
5 3 0 2	UISVILLE CARDINALS Herbert Crook Billy Thompson Pervis Ellison Milt Wagner Jeff Hall Robbie Valentine Mark McSwain Kevin Walls Kenny Payne Chris West David Robinson Avery Marshall Bike Abram Team REBOUNDS (Include TOTALS	f f c c g g g	5 5 · · · · · · · · · · · · · · · · · ·	FGA 9 16 12 12 11 3 1 0	10 4 3 4 2 2 0	10 5 4 4 2 0 2	OR S 2 2 O O O O O O O O O O O O O O O O O	DR 6 7 4 1 3 0 0 0 0	1 9 9 6 1 3 1 0 0 1 2 33	1 1 0 0 2	20 24 15 14 12 4 4 0 1		A 2 5 3 5 5 0 1 0 0	10 3 1 3 2 1 0 2 0	BLK 02300000000	1-20000 0	34 33 37 37 37 9 5
5 3 0 2	UISVILLE CARDINALS Herbert Crook Billy Thompson Pervis Ellison Milt Wagner Jeff Hall Robbie Valentine Mark McSwain Kevin Walls Kenny Payne Chris West Teny Kethen Teny Kitchen TENY Kitchen TOTALS TOTALS	f f c g g g g	5 5	FGA 9 16 12 12 11 3 1 0 1 65 Half 172	10 4 3 4 2 2 1	10 5 4 4 2 0 2	OR 3 2 2 0 0 0 1 0 0 0 1	0 0 0 0 0 0 0 0 0 0 0 0 0 0 0 0 0 0 0	1 9 9 6 1 3 1 0 0 1 2 33 6 E	PF 4 4 3 2 1 1 0 0 2 2	20 24 15 14 12 4 4 0 1		A 2 5 3 5 0 0 0 0 1 22 Dea	10 3 1 3 2 1 0 2 0	8LK 02300000000000000000000000000000000000	1-20000 0 0	34 33 37 37 37 9 5
53 0 2 00 5 13	UISVILLE CARDINALS Herbert Crook Billy Thompson Pervis Ellison Milt Wagner Jeff Hall Robbie Valentine Mark McSwain Kevin Walls Kenny Payne Chris West Tony K David Robinson Avery Marshall Misc Abrama Team Rebounds (Include TOTALS FG% 1st Half IMAX 34 T% 1st Half IMAX 34 T% 1st Half IMAX 34 T% 1st Half IMAX 34 T% 1st Half IMAX 34 T% 1st Half IMAX 34 T% 1st Half IMAX 34 T% 1st Half IMAX 34 T% 1st Half IMAX 34 T% 1st Half IMAX 34 T% 1st Half IMAX 34	f f c g g g g	5 10 6 5 5 1 1 0 0 0 1s) 33 2nd H	FGA 9 16 12 11 11 11 11 11 11 11 11 11 11 11 11	10 4 3 4 2 2 2 1	10 5 4 4 2 2 2 33 86 66	Reserved and a served a served and a served	0 0 0 0 0 0 0 0 0 0 0 0 0 0 0 0 0 0 0	1 0 0 1 2 33 0 E 34.5	PF 4 4 3 2 1 1 0 0 2 17	20 24 15 11 12 14 10 1		A 2 5 3 5 0 0 0 0 1 22 Dea Reb	TO 3 1 3 2 1 CO 2 CO CO CO CO CO CO CO CO CO CO CO CO CO	8LK 02300000000000000000000000000000000000	1-200000 0 0 0 0	34 33 37 36 37 9 5
53 0 2 00 5 1	UISVILLE CARDINALS Herbert Crook Billy Thompson Pervis Ellison Milt Wagner Jeff Hall Robbie Valentine Mark McSwain Kevin Walls Kenny Payne Chris West Teny Kethen Teny Kitchen TENY Kitchen TOTALS TOTALS	f f c g g g g	5 10 6 5 5 1 1 0 0 0 1s) 33 2nd H	FGA 9 16 12 11 11 11 11 11 11 11 11 11 11 11 11	10 4 3 4 2 2 2 1	10 5 4 4 2 2 2 33 86 Gi	Reserved and a served a served and a served	DR 6 7 4 1 3 0 0 0 0 0 0 0 0 0 0 0 0 0 0 0 0 0 0	1 2 33 0 1 1 2 1 1 2 1 1 1 1 1 1 1 1 1 1 1 1 1	PF 4 4 3 2 1 1 0 0 2 17	20 24 15 14 12 4 4 0	st 13	A 2 5 3 5 0 1 0 0 1 22 Dea Reb	TO 3 1 3 2 1 O C O O O O O O O O O O O O O O O O O	8LK 023 0000000000000000000000000000000000	1-2-1-00 0 0 0 0 0	34 33 37 37 37 9 5

J. OF ALABAMA-BIRMINGHAM	FG	FGA	FT	FTA	0ff.	EB Def.	PF	TP	MIN	A	TC	~	
	4	13	1	2.	D	5	4	9	27	0	6	4	ne
ON, ANTHONY	14	9	2	4-	4	7	4	10	19				
JOHNSON, ARCHIE	1	5	4	4	4	1	5	6	25	1	1	0	0
MITCHELL, STEVE S	3	21	1	6-	1	4	0	7	33	4	0	0	0
PONDER. JAMES 9	2	8	3	4	D	2	3	7	20	0	0	0	2-
Foster, Tracy	4	G	2	2	0	0	2	10	19	0	2	0	0
Charles, Michael	2.	3	2	3	4	7	4	6	31	8	4	0	1
Collins, Eddie	C	C	0	C	0	1	1	0	5	0	1	0	0
Turner, Reginald	1	2	0	D	1	0	C	2	3				
Howard, Dylan	i	3	0	D	0	0	0	2	2				
Evans, Cedric	0	0	0	0	0	2	3	0	10	/	i	3	0
										ļ.,			\perp
TEAM REBOUNDS (Included in Total					1		,43				_		
TOTALS FG %: 1st Half 12-34	22			27	14			59 -73 -3	200	14	9	3	5
										-			
	FG	FGA	FT	FTA	Off.	EB Def.	PF	TP	MIN	A	то	BLK	s
MUL., JOE	2	8	6	7	3 3	/3	1	10	54	4	0	1	1
HALE, STEVE	5	8	6	7	3 /	13 4	1 4	10	54 33	4	0		1
MOL., JOE HALE, STEVE DAUGHERTY, BRAD	5 4	8 10 8	6 5	7 7 8	0ff. 3 /	13 4 12	1 4	10 16 13	54 33 25	4 3 3	0 2 5	1	100
MOL., JOE MALE, STEVE DAUGHERTY, BRAD CEBO, JEFF GEORGIA	2 5 4	8 10 8 11	6 5 0	7 7 8 0	3 / /	13 4 12 4	1 4 4	10 16 13	34 33 25 32	4 3 3 3	0 2 5 3	0 1 0	1
MULE, JOE HALE, STEVE DAUGHERTY, BRAD LEBO, JEFF GMITH, KENNY	2 5 4	8 10 8	6 5	7 7 8	0ff. 3 /	13 4 12	1 4	10 16 13	34 33 25 32 35	4 3 3	0 2 5	1	100
MULE, JOE HALE, STEVE DAUGHERTY, BRAD LEBO, JEFF SMITH, KENNY Daye, James	2 5 4 4 7	8 10 8 11 12	6 6 5 0 3	7 7 8 0 5	3 1 1 1 0	13 4 12 4 2	1 4 4 4	/0 /6 /3 8 /7	34 33 25 32 35 1	4 3 3 3	0 2 5 3	0 1 0	100
MULT, JOE HALE, STEVE DAUGHERTY, BRAD CEBO, JEFF GWHITH, KENNY DAYE, James Bucknall, Steve	2 5 4	8 10 8 11	6 5 0	7 7 8 0	3 / /	13 4 12 4	1 4 4	10 16 13	34 33 25 32 35	4 3 3 3	0 2 5 3	0 1 0	100
MOL., JOE HALE, STEVE DAUGHERTY, RRAD LEBO, JEFF SHITH, KENNY SAYE, James Bucknall, Steve Norwood, Michael	2 5 4 4 7	8 10 8 11 12	6 6 5 0 3	7 7 8 0 5	3 1 1 1 0	13 4 12 4 2	1 4 4 4	/0 /6 /3 8 /7	34 33 25 32 35 1	4 3 3 4	0 2 5 3	0 0 0	1000
MULT, JOE HALE, STEVE DAUGHFRTY, BRAD LEBO, JEFF SMITH, KENNY DAYE, James Bucknall, Steve Norwood, Michael Madden, Kevin	2 5 4 4 7	8 10 8 11 12	6 6 5 0 3	7 7 8 0 5	3 1 1 1 0	13 4 12 4 2	1 4 4 4	/0 /6 /3 8 /7	54 33 25 32 35 1	4 3 3 3	0 2 5 3	0 1 0	100
MULT, JOE HALE, STEVE DAUGHFRTY, BRAD C. LEBO, JEFF G. SMITH, KENNY G. Dave, James Bucknall, Steve Norwood, Michael Madden, Kevin Smith, Ranzino	2 5 4 4 7 0	8 10 8 11 12	6 6 5 0 3	7 7 8 0 5	0ff. 3 1 1 1 0	Del. 13 4 12 4 2	1 4 4 4 4	10 16 13 8 17	34 33 25 32 35 1 1 2	4 3 3 4	0 2 5 3 4	0 0 0	0000
MULT, JOE HALE, STEVE DAUGHFRTY, BRAD CEBO, JEFF GSMITH, KENNY Dave, James Bucknall, Steve Norwood, Michael Hadden, Kevin Smith, Ranzino Popson, Dave	2 5 4 4 7 7 0	8 10 8 11 12	6 6 5 0 3 0	7 7 8 0 5 0	0n. 3 1 1 1 0	Del. 13 4 12 4 2	1 4 4 4	10 16 13 8 17	34 33 25 32 35 1 1 2 38	4 3 3 4 0	0 2 5 3	0 0 0	1000
MUL., JOE HALE, STEVE DAUGHERTY, BRAD LEBO, JEFF SMITH, KENNY Baye. James Bucknall, Steve Norwood, Michael Hadden Kevin Smith, Ranzino Popson, Dave Hunter, Curtis	2 5 4 4 7 0	8 10 8 11 12 0	6 6 5 0 3 0	7 7 8 0 5	0n. 3 1 1 0	Del. 13 4 12 4 2	1 4 4 4 4 9	10 16 13 8 17	34 33 25 32 35 1 1 2	4 3 3 4	0 2 5 3 4	0 0 0 0 2	0001
MUL., JOE HALE, STEVE DAUGHERTY, BRAD LEBO, JEFF SMITH, KENNY Baye. James Bucknall, Steve Norwood, Michael Hadden Kevin Smith, Ranzino Popson, Dave Hunter, Curtis	2 5 4 4 7 7 0	8 10 8 11 12	6 6 5 0 3 0	7 7 8 0 5 5 0	0n. 3 1 1 1 0	13 4 12 4 2 1	1 4 4 4 4	/0 //c //3 8 17 0	34 33 25 32 35 1 1 2 3 8	4 3 3 4 0	0 2 5 3 4	0 0 0 0 2	0001
HOL., JOE HALE, STEVE DANIGHERTY, BRAD C. LEBO, JEFF G. SMITH, KENNY G. Daye, James Bucknall, Steve Norwood, Michael Madden, Kevin Smith, Ranzino Popson, Dave Hunter, Curtis Martin, Warren	2 5 4 4 7 0	8 10 8 11 12 0	6 6 5 0 3 0	7 7 8 0 5 5 0	0n. 3 1 1 0	13 4 12 4 2 1	1 4 4 4 4 9	/0 //c //3 8 17 0	34 33 25 32 35 1 1 2 3 8	4 3 3 4 0	0 2 5 3 4	0 0 0 0 2	0001
MUL., JOE HALE, STEVE DAUGHERTY, BRAD C. LEBO, JEFF G. SMITH, KENNY G. Daye, James Bucknall, Steve Norwood, Michael Madden, Kevin Smith, Ranzino Popson, Dave Hunter, Curtis Hartin, Warren	2 5 4 4 7 0	8 10 8 11 12 0	6 6 5 0 3 0 0 3	7 7 8 0 5 0 5	0n. 3 1 1 0	13 4 12 4 2 1	1 4 4 4 4 9 5	/0 //c //3 8 17 0	34 33 25 32 35 1 1 2 3 8 14 12	4 3 3 4 0	0 2 5 3 4	0 0 0 0 2	0001
HULL, JOE HALE, STEVE DAUGHERTY, RRAD LEBO, JEFF SMITH, KENNY SPAYE, JAMES BUCKNAIL, Steve HORWOOD, HICHAEL HADDEN, KENNY SMITH, KENNY	2 5 4 4 7 0	8 10 8 11 12 0	6 6 5 0 3 0	7 7 8 0 5 5 0	0 0 0 0 1 7 7 YYY	Del. 13 4 12 4 2 1 1 4 4 4 4	1 4 4 4 4 7 0	/0 //c //3 8 17 0	34 33 25 32 35 1 1 2 3 8 14 12	4 3 3 3 4 0 0	0 2 5 3 4 1 0 1	0 0 0 2 0	0000
HOL., JOE HALE, STEVE DAUGHERTY, BRAD C. LEBO, JEFF SMITH, KENNY Daye, James Bucknall, Steve Norwood, Michael Hadden, Kevin Smith, Ranzino Popson, Dave Hunter, Curtis Hartin, Warren TEAM REBOUNDS (included in Tota TOTALS FG %: 1st Half 14-30 FT %: 1st Half 6-9 C	2 5 4 4 7 0 0 3 1	8 10 8 11 12 0	6 6 5 0 3 0 2 0 3	7 7 7 8 0 5 0 5 0 6 5	0 0 0 0 0 1 7 7 7 7 7 7 7 7 7 7 7 7 7 7	Del. J3 4 12 1 2 1 1 1 1 1 1	1 4 4 4 4 7 0 2 1 5 2 3 3 3 3 3 3 3 3 3 3 3 3 3 3 3 3 3 3	/0 //6 //6 //3 8 //7 0 6 5	24 33 25 32 35 1 1 2 38 14 12 19 19 19 19 19 19 19 19 19 19 19 19 19	4 3 3 3 4 0 0 1 7 Dead Rebo	0 2 5 3 4	0 0 0 0 0	00001
MULT, JOE HALE, STEVE DAUGHERTY, RRAD LEBO, JEFF SHITH, KENNY SAYE, James Bucknall, Steve Norwood, Michael Nadden, Kevin Smith, Ranzino Popson, Dave Hunter, Curtis Hartin, Warren TEAM REBOUNDS (Included in Totals FG %: 18t Half 14-30	2 5 4 4 7 0 0 3 1	8 10 8 11 12 0	6 6 5 0 3 0 2 0 3	7 7 7 8 0 5 0 5 0 6 5	0 0 0 0 0 1 7 7 7 7 7 7 7 7 7 7 7 7 7 7	Del. J3 4 12 1 2 1 1 1 1 1 1	1 4 4 4 4 4 5 5 2 5 2 5 2 5 2 5 2 5 2 5 2	77 -57	34 33 25 32 35 1 1 2 3 8 14 12 12 12 12 12 12 12 12 12 12 12 12 12	4 3 3 3 4 0 0 1 Dead Rebo	0 2 5 3 4	0 0 0 0 0	0000

1986 NCAA WEST FIR									19	98(
MARCH 13, 1986	I, UIAH /2									st
DEE EVENTS CENTER,	OGDEN, UT	АН								
JTAH_	FG	FT	REB	PF	PTS	Α	то	BLK	STL	MP
erry Stroman, f	7-16	4-5	2-3-5	2	18	_1	0	0	2	33
lbert Springs, f	2-5	0-1	3-6-9	3	4	3	3	2	1	27
Aitch Smith, c	3-6	0-0	1-1-2	5	6	3	1	1	2	27
Nanuel Hendrix, g	7-18	0-0	0-3-3	3	14	1	3	0	1	35
elvin Upshaw, g	8-13	2-2	1-5-6	4	18	5	5	0	2	38
abe Gondrezick	3-4	0-0	1-0-1	1	6	0	0	0	0	5
ommy Connor	1-1	0-0	0-0-0	0	2	0	0	0	0	2
eid Monson	0-0	0-0	0-0-0	0	0	0	0	0	0	1
ie Moore	0-0	2-2	1-0-1	1	2	1	0	0	0	4
mmy Madison	1-2	0-0	2-0-2	5	2	0	0	1	0	11
obby Adair	0-2	0-0	0-2-2	2	0	11	3	1	0	17
eam DTALS	32-67	8-10	3 11-20-34	26	72	15	15	5	8	200
ITAH PCTS	1ST	2NE)	TOTA	LS					
G	18-33 (.46)	14-3	34 (.412)	32-6	7 (.478)					
Г	2-2 (1.000)	6-8	(.750)	8-10	(.800)					
ORTH CAROLINA De Wolf, f	FG 4-8	FT 1-4	REB 2-5-7	PF 0	PTS 9	A 2	TO 3	BLK 4	STL 1	MP 25
Je WUII, I	4-0									36
hava Hala f	F 10	4 4								
	5-10	4-4	0-6-6	2	14	5	3	0	0	
rad Daugherty, c	12-14	3-5	1-4-5	3	27	2	0	1	Ō	38
rad Daugherty, c enny Smith, g	12-14 7-10	3-5 2-2	1-4-5 1-1-2	3	27 16	2	0	1 0	0	38 37
rad Daugherty, c enny Smith, g eff Lebo, g	12-14 7-10 1-6	3-5 2-2 5-6	1-4-5 1-1-2 1-6-7	3 1 1	27 16 7	2 4 7	0 1 1	1 0 0	0 0 2	38 37 32
rad Daugherty, c enny Smith, g eff Lebo, g teve Buckknall	12-14 7-10 1-6 0-0	3-5 2-2 5-6 0-0	1-4-5 1-1-2 1-6-7 0-0-0	3 1 1 0	27 16 7 0	2 4 7 0	0 1 1 1	1 0 0	0 0 2 0	38 37 32 2
rad Daugherty, c enny Smith, g eff Lebo, g teve Buckknall evin Madden	12-14 7-10 1-6 0-0 0-0	3-5 2-2 5-6 0-0 0-0	1-4-5 1-1-2 1-6-7 0-0-0 0-0-0	3 1 1 0	27 16 7 0	2 4 7 0	0 1 1 1 0	1 0 0 0	0 0 2 0	38 37 32 2 1
rad Daugherty, c enny Smith, g eff Lebo, g teve Buckknall evin Madden anzino Smith	12-14 7-10 1-6 0-0 0-0 0-0	3-5 2-2 5-6 0-0 0-0	1-4-5 1-1-2 1-6-7 0-0-0 0-0-0 0-0-0	3 1 1 0 0	27 16 7 0 0	2 4 7 0 0	0 1 1 1 0 0	1 0 0 0 0	0 0 2 0 0	38 37 32 2 1
rad Daugherty, c enny Smith, g eff Lebo, g teve Buckknall evin Madden anzino Smith ave Popson	12-14 7-10 1-6 0-0 0-0 0-0 0-0	3-5 2-2 5-6 0-0 0-0 0-0 0-0	1-4-5 1-1-2 1-6-7 0-0-0 0-0-0 0-0-0 0-0-0	3 1 1 0 0 1	27 16 7 0 0 0	2 4 7 0 0 0 1	0 1 1 1 0 0	1 0 0 0 0 0	0 0 2 0 0 0	38 37 32 2 1 1
rad Daugherty, c enny Smith, g eff Lebo, g teve Buckknall evin Madden anzino Smith ave Popson urtis Hunter	12-14 7-10 1-6 0-0 0-0 0-0 0-0 1-3	3-5 2-2 5-6 0-0 0-0 0-0 0-0 3-4	1-4-5 1-1-2 1-6-7 0-0-0 0-0-0 0-0-0 0-0-0 1-1-2	3 1 1 0 0 1 0 2	27 16 7 0 0 0 0 5	2 4 7 0 0 0 1	0 1 1 1 0 0 0	1 0 0 0 0 0 0	0 0 2 0 0 0 0	38 37 32 2 1 1 4 10
rad Daugherty, c enny Smith, g enny Smith, g enny Smith, g even Buckknall evin Madden anzino Smith ave Popson urtis Hunter /arren Martin	12-14 7-10 1-6 0-0 0-0 0-0 0-0	3-5 2-2 5-6 0-0 0-0 0-0 0-0	1-4-5 1-1-2 1-6-7 0-0-0 0-0-0 0-0-0 1-1-2 0-0-0	3 1 1 0 0 1	27 16 7 0 0 0	2 4 7 0 0 0 1	0 1 1 1 0 0	1 0 0 0 0 0	0 0 2 0 0 0	38 37 32 2 1 1
rad Daugherty, c enny Smith, g Eff Lebo, g teve Buckknall evin Madden anzino Smith ave Popson urtis Hunter Varren Martin eam	12-14 7-10 1-6 0-0 0-0 0-0 0-0 1-3 1-3	3-5 2-2 5-6 0-0 0-0 0-0 0-0 3-4	1-4-5 1-1-2 1-6-7 0-0-0 0-0-0 0-0-0 0-0-0 1-1-2	3 1 1 0 0 1 0 2	27 16 7 0 0 0 0 5	2 4 7 0 0 0 1	0 1 1 1 0 0 0	1 0 0 0 0 0 0	0 0 2 0 0 0 0	38 37 32 2 1 1 4 10
rad Daugherty, c enny Smith, g eff Lebo, g teve Buckknall evin Madden anzino Smith ave Popson urtis Hunter Varren Martin eam OTALS	12-14 7-10 1-6 0-0 0-0 0-0 1-3 1-3 31-54	3-5 2-2 5-6 0-0 0-0 0-0 0-0 3-4 4-4 22-29	1-4-5 1-1-2 1-6-7 0-0-0 0-0-0 0-0-0 0-0-0 1-1-2 0-0-0 0 6-23-29	3 1 1 0 0 1 0 2 4 14	27 16 7 0 0 0 0 5 6	2 4 7 0 0 0 1 0	0 1 1 1 0 0 0 0	0 0 0 0 0 0 0	0 0 2 0 0 0 0 0	38 37 32 2 1 1 4 10 15
teve Hale, f rard Daugherty, c enny Smith, g eff Lebo, g teve Buckknall evin Madden anazino Smith lave Popson urtis Hunter varren Martin eam OTALS INC PCTS G G	12-14 7-10 1-6 0-0 0-0 0-0 0-0 1-3 1-3	3-5 2-2 5-6 0-0 0-0 0-0 3-4 4-4 22-29 2NE	1-4-5 1-1-2 1-6-7 0-0-0 0-0-0 0-0-0 0-0-0 1-1-2 0-0-0 0 6-23-29	3 1 1 0 0 1 0 2 4 14 TOTA 31-54	27 16 7 0 0 0 0 5 6	2 4 7 0 0 0 1 0	0 1 1 1 0 0 0 0	0 0 0 0 0 0 0	0 0 2 0 0 0 0 0	38 37 32 2 1 1 4 10 15
urad Daugherty, c enny Smith, g eff Lebo, g teve Buckknall evin Madden anzino Smith abave Popson urtis Hunter Varren Martin eam OTALS INC PCTS G T CORING BY HALVES	12-14 7-10 1-6 0-0 0-0 0-0 0-0 1-3 1-3 1-54 1ST 15-25 (.600 9-10 (.900)	3-5 2-2 5-6 0-0 0-0 0-0 3-4 4-4 22-29 2NE 0) 16-2	1-4-5 1-1-2 1-6-7 0-0-0 0-0-0 0-0-0 1-1-2 0-0-0 0 6-23-29	3 1 1 0 0 1 0 2 4 14 TOTA 31-54	27 16 7 0 0 0 5 6 84	2 4 7 0 0 0 1 0	0 1 1 1 0 0 0 0	0 0 0 0 0 0 0	0 0 2 0 0 0 0 0	38 37 32 2 1 1 4 10 15
rad Daugherty, c enny Smith, g eff Lebo, g eff Lebo, g teve Buckknall evin Madden anzino Smith ave Popson urtis Hunter varren Martin eam OTALS INC PCTS G T CORING BY HALVES TAH 38	12-14 7-10 1-6 0-0 0-0 0-0 0-0 1-3 1-3 1-54 1ST 15-25 (.600 9-10 (.900)	3-5 2-2 5-6 0-0 0-0 0-0 0-0 3-4 4-4 22-29 2NI 16-2 13-2	1-4-5 1-1-2 1-6-7 0-0-0 0-0-0 0-0-0 1-1-2 0-0-0 0 6-23-29	3 1 1 0 0 1 0 2 4 14 TOTA 31-54	27 16 7 0 0 0 5 6 84	2 4 7 0 0 0 1 0	0 1 1 1 0 0 0 0	0 0 0 0 0 0 0	0 0 2 0 0 0 0 0	38 37 32 2 1 1 4 10 15
urad Daugherty, c enny Smith, g eff Lebo, g teve Buckknall evin Madden anzino Smith bave Popson urtis Hunter varren Martin eam OTALS INC PCTS G T CORING BY HALVES ITAH 38 INC 39	12-14 7-10 1-6 0-0 0-0 0-0 0-0 1-3 1-3 1-54 1ST 15-25 (.600 9-10 (.900)	3-5 2-2 5-6 0-0 0-0 0-0 3-4 4-4 22-29 2NE 13-1	1-4-5 1-1-2 1-6-7 0-0-0 0-0-0 0-0-0 1-1-2 0-0-0 6-23-29	3 1 1 0 0 1 0 2 4 14 TOTA 31-54	27 16 7 0 0 0 5 6 84	2 4 7 0 0 0 1 0	0 1 1 1 0 0 0 0	0 0 0 0 0 0 0	0 0 2 0 0 0 0 0	38 37 32 2 1 1 4 10 15
rad Daugherty, c enny Smith, g eff Lebo, g eff Lebo, g teve Buckknall evin Madden anzino Smith avave Popson urtis Hunter varren Martin eam OTALS INC PCTS G T CORING BY HALVES ITAH 38	12-14 7-10 1-6 0-0 0-0 0-0 0-0 1-3 1-3 1-54 1ST 15-25 (.600 9-10 (.900)	3-5 2-2 5-6 0-0 0-0 0-0 3-4 4-4 22-29 2NE 13-1	1-4-5 1-1-2 1-6-7 0-0-0 0-0-0 0-0-0 1-1-2 0-0-0 6-23-29	3 1 1 0 0 1 0 2 4 14 TOTA 31-54	27 16 7 0 0 0 5 6 84	2 4 7 0 0 0 1 0	0 1 1 1 0 0 0 0	0 0 0 0 0 0 0	0 0 2 0 0 0 0 0	38 37 32 2 1 1 4 10 15



1985 Elite 8 vs. Villanova 1985 Sweet 16 vs. Auburn 1985 2nd Round vs. Notre Dame 1985 1st Round vs. MTSU

SITORS (Last Name, First)	ALL BO	x scor	E D	ate_Mar	ch 24,	1985	SiteBin	ninghar	n Col	.1Se1		
Villanova (23-10)	FG	FGA	FT	FTA	REB	PF	TP	MIN	A	то		
PRESSLEY, Harold	1 7	1 13	- 1	2	3	1	15	38	1	2	0	2
XLAIN, Dwayne	1 4	11	3	3	5	3	[]	36	2	4	0	3
PINCKNEY, Ed	c 3	6	3	6	7	3	9	38	3	0	2	3
WILBUR, Dwight	g O	3	0	0	2	0	0	9	l	-1	0	Ī
MCLAIN, Gary	g 3	5	5	6	2	2	11	39	2	1	0	1
DAWSON, Veltra 0	NP											
	NP											
HARRINGTON, Brian D	NP											
PINONE, Steve D	NP							1				
PLANSKY, Mark	0	1	0	0	1	0	0	7	1	0	C	0
JENSEN, Harold	5	7	0	0	3	1	10	31	3	2	0	3
L EVERSON, Chuck	0	1	0	0	0	L	0	2	0	0	0	0
MAKER, Wyatt			i									
BROWN, Connally											-	
TEAM REBOUNDS (included in To	otals)			TEAM	3							
TOTALS	22	2 47	12	17	26	11	56	200	13	10	2	13
FG %: 1st Half 5 0: ME FT %: 1st Half 5 0:	f 26 (.2) f 9 (.5)					iame 13		.468) .706)	Dead Rebo	ball unds_	2	
								_	_			
North Carolina (27-9			FT	FTA	REB	PF	TP	MIN	Α	то	BLK	s
) F0	. 3	1	1	REB 2	0	TP	14	A D	1	0	С
OPSON, Dave		. 3	1 3	FTA 1 6	2	3	5	1	0	1	0	C
OPSON, Dave DAUGHERTY, Brad	1 7	9 6	3	6	2 12 4	0	5	14 38 34	D	1 2 3	0	0
OPSON, Dave 2 DAUGHERTY, Brad 4 WOLF, Joe	1 2 1 7 c 3	9 6	3	6 0	2 12 4 0	3	5 17 4 0	14 38 34 20	0 5 0	1 2 3	0000	0
OPSON, Dave DAUGHERTY, Brad WOLF, Joe PETERSON, Buzz	1 7	9 6	3	6	2 12 4	3	5 17 4	14 38 34	0 5	1 2 3	0	0
OPSON, Dave DAUGHERTY, Brad WOLF, Joe PETERSON, Buzz SMITH, Kenny	1 2 1 7 c 2 g 2	9 6	3	6 0	2 12 4 0	3	5 17 4 0	14 38 34 20 40	0 5 0	3 1 3	0 0 0	000
COPSON, Dave DAUGHERTY, Brad MOLF, Joe PETERSON, Buzz SMITH, Kenny DAYE, James DA	1 2 1 7 c 3 g 2 g 2	9 6 3 7	3 0 0	6 0	2 12 4 0 3	3 3 1 3	5 17 4 0 4	14 38 34 20	0 5 0	1 2 3	0000	0
_OPSON, Dave 2 DAUGHERTY, Brad 4 MOLF, Joe 2 PETERSON, Buzz 5 SMITH, Kenny 4 DAYE, James 0 MORRIS, Cliff	1 2 1 7 c 3 g 6 g 2	9 6 3 7	3 0 0	6 0 0	2 12 4 0 3	3 3 1 3	5 17 4 0 4	14 38 34 20 40	0 5 0 5	3 1 3	0 0 0	000
OPSON, Dave 2 DAUGHERTY, Brad 4 WOLF, Joe 2 PETERSON, Buzz 0 SMITH, Kenny 4 DAVE, James 0 MORRIS, Cliff 3 SMITH, Ranzino	1 2 1 7 c 3 g 2 g 2	3 9 6 3 7	3 0 0	6 0 0	2 12 4 0 3	3 1 3 0 2	5 17 4 0 4	14 38 34 20 40 2	0 0 5 0 5 0 0	1 2 3 1 3	00000	0001
OPSON, Dave 2 DAUGHERTY, Brad 4 MOIF, Joe 2 PETERSON, Buzz 0 SWITH, Renny 4 DAVE, James 0 MORRIS, Cliff 3 SWITH, Ranzino 0 MORRIS, Claff 3 HUNTER, Curtis	1 2 1 7 c 2 g 2 g 2	9 - 6 > 3 - 7	3 0 0	000000000000000000000000000000000000000	2 12 4 0 3	0 3 3 1 3 0 2	5 17 4 0 4	14 38 34 20 40 2 2	0 0 5 0 5	3 1 3	00000000	0001
OPSON, Dave 2 DAUGHERTY, Brad 4 MOIF, Joe 2 PETERSON, Buzz 0 SWITH, Renny 4 DAVE, James 0 MORRIS, Cliff 3 SWITH, Ranzino 0 MORRIS, Claff 3 HUNTER, Curtis	1 2 1 7 c 3 g 2 g 2	3 9 6 3 7	3 0 0	6000	2 12 4 0 3	3 1 3 0 2	5 17 4 0 4	14 38 34 20 40 2	0 0 5 0 5 0 0	1 2 3 1 3	00000	0001
OPSON, Dave 2 DAUGHERTY, Brad 4 MOLF, Joe 2 PETERSON, BUZZ 0 SWITH, Kenny 4 DAVE, James 0 MORRIS, Cliff 3 SWITH, Ranzino 0 MORRE, Gary 1 HAMER, Ourtis	1 2 1 7 c 3 9 2 9 2 1P C 3	9 - 6 > 3 - 7	3 0 0	000000000000000000000000000000000000000	2 12 4 0 3	0 3 3 1 3 0 2	5 17 4 0 4	14 38 34 20 40 2 2	0 0 5 0 5 0 0	3 1 3	00000000	0001
OPSON, Dave 2 DAUGHERTY, Brad 4 WOLF, Joe 2 PETERSON, Buzz 0 SMITH, Kenny 4 DAYE, Jenes 0.6 0 MORRIS, Cliff 3 SMITH, Ranzino 8 MOPER, Gary 1 HINTER, Curtis 4 MARTIN, Warren TEAM REBOUNDS (Included in Totals	1 2 1 7 C 2 2 9 6 9 2 1 P C 3 3 1 1 1 1 1 1 1 1 1 1 1 1 1 1 1 1 1	9 9 9 9 9 9 9 9 9 9 9 9 9 9 9 9 9 9 9 9	0 0 0	1 6 0 0 0 0 0 0 0 0 0 0 0 0 0 0 0 0 0 0	2 12 4 0 3 0 4 2 1	3 3 1 3 2 2 2	5 17 4 0 6 6 2	14 38 34 20 40 2 20 16 16	0 0 5 0 5 0 0 0 1	3 1 3	00000000	0001
OPSON, Dave DAUGHERITY, Brad MOLF, Joe PETERSON, BUZZ SMITH, Kenny DAVE, James DA MORRIS, Cliff SMITH, Ranzino ROPER, Gary JAHNITER, Curtis JARKIIN, Warren TEAM REBOUNDS (Included in Totals F6 %: 1st Half ALS:	1 2 1 7 C 2 9 6 6 9 2 1 P C 3 3 NP 3 1 1 1 1 1 1 1 1 1 1 1 1 1 1 1 1 1 1	3 9 6 3 7 10 4 2 35) 2nd He	0 0 0	1 6 0 0 0 0 0 0 0 0 0 0 0 0 0 0 0 0 0 0	2 12 4 0 3 0 4 2 1	0 3 1 3 1 3 2 2 2	5 17 4 0 4 6 2 ef 44 ef 7 (3	14 38 34 20 40 16 16 16 16	0 5 5 C C C I I Dead Rebo	1 2 3 1 3 C 3 4 2 2 9 ball unds -	000000000000000000000000000000000000000	0000
OPSON, Dave 2 DAUGHERTY, Brad 4 MOLF, Joe 2 PETERSON, BUZZ 2 SMITH, Kenny 4 DAVE, James DA MORRIS, Cliff 3 SMITH, Ranzino 0 ROPER, Gary 1 HANTER, Curtis 4 MARTIN, Warren TEAM REBOUNDS (Included in TI TOTALS F6 %: 1st Half 10 0 F5 %: 1st Half 10 0 F5 %: 1st Half 10 0	1 2 1 7 C 2 9 6 6 9 2 1 P C 3 3 NP 3 1 1 1 1 1 1 1 1 1 1 1 1 1 1 1 1 1 1	3 9 6 3 7 10 4 2 35) 2nd He	0 0 0	1 6 0 0 0 0 0 0 0 0 0 0 0 0 0 0 0 0 0 0	2 12 4 0 3 0 4 2 1	3 3 1 3 1 3 2 2 2 2 2 3 4 8 9 9 9 9 9 9 9 9 9 9 9 9 9 9 9 9 9 9	5 17 4 0 4 6 2 ef 44 ef 7 (3	14 38 34 20 40 16 16 16 16	O S S O S S S S S S S S S S S S S S S S	1 2 3 1 3 C 3 4 2 2 9 ball unds -	000000000000000000000000000000000000000	0001

SITORS (Last Name, First)												Ц
D. AUBURN (22-12)	FG	FGA	FT	FTA	REB	PF	TP	MIN	Α	то	BLK	
ORRIS, Chris	1 3	10	1	2	9	2.	7	38	0	0	0	1
5 PERSON, Chuck	1 8	25	0	0	12	4	16	39	3	3	ı	:
0 MOORE, Jeff	c 2	3	0	0	2	.3	4	17	- 1	0	0	(
2 WHITE, Gerald	g 2	5	0	0	t	4	4	37	2	0	0	
5 FORD, Frank	g 8	14	1	2	4	2	17	37	3	2	0	6
O HOWARD, Terrance												
1 TURNER, Rodney												Г
4 LYNN, Johnny	0	0	0	0	0	į	0	5	0	0	0	(
5 GODFREY, Gary												
QUEST, Darren	0	0	0	0	1	0	0	5	0	0	0	
3 HOLLAND, Carey	2	2_	4	8	1	2	8_	22	0	0	i	(
4 SPENCER, Howard									_			-
TEAM REBOUNDS (Included in Total	als)				3						-	
TOTALS	25	59	6	12	33	18	56	200	9	5	2	1
ME FT %: 1st Half 5 01							ct 15 (Rebo			
ORTH CAROLINA (27.8)	FG	FGA	FT	FTA	REB	PF	TP	MIN	Α	то	BLK	-
ORTH CAROLINA (27.8) POPSON, Dave	1 2	4	FT O	FTA	REB 4	PF I	TP 4	MIN 14	A 0	то	٥	0
ORTH CAROLINA (27.8) POPSON, Dave DAUGHERTY, Brad	1 Z 1 5	4 8	FT U	FTA O	REB 4	PF 1	TP 4	MIN 14 39	A 0	то О 2	0	0
ORTH CAROLINA (27.8) POPSON, Dave DALKHERIY, Brad	1 Z 1 5 c 4	4 8 6	FT υ υ υ 2	FTA	8 8	PF ا ع	10 10	MIN 14 39 35	0 3	TO 0 2	0 2	0
ORTH CAROLINA (27.8) 5 POPSON, Dave 2 DANGHERTY, Brad 4 WOLF, Joe 2 PETERSON, Buzz	1 Z 1 5 c 4 g 0	4 8 6 5	0 0 2	FTA 0 2 2 0	8 7 2	PF 1	10 10 10	MIN 14 39 35 29	A 0 3 3 2	10 0 2 1 4	0 2 0	0
ORTH CAROLINA (27.8) 5 POPSON, Dave 2 DAUGHERTY, Brad 4 WOLF, Joe 2 PETERSON, Buzz 5 STITH, Kenny	1 Z 1 5 c 4	4 8 6	FT υ υ υ 2	FTA 0 2 2 2	8 8	PF ا ع	10 10	MIN 14 39 35	0 3	TO 0 2	0 2	0
ORTH CAROLINA (27.8) POPSON, Dave 2 DAUCHERTY, Brad 4 WOLF, Joe 2 PETERSON, Buzz 5 SITTH, Kenny 4 DAYE, James	1 Z 1 5 c 4 g 0	4 8 6 5	0 0 2	FTA 0 2 2 0	8 7 2	PF ا ع	10 10 10	MIN 14 39 35 29	A 0 3 3 2	10 0 2 1 4	0 2 0	0
ORTH CAROLINA (27.8) POPSON, Dave DAVCHERTY, Brad WOLF, Joe PETTREON, Buzz SHITH, Kenny DAYE, James MORRIS, Cliff	1 Z 1 5 c 4 g 0	4 8 6 5 12	2 0 4	FTA 0 2 2 0 5	8 7 2 3	PF	TP 4 10 10 0 22	MIN 14 39 35 29 38	A 0 3 3 2	70 C 2 !	0 2 0	0
ORTH CAROLINA (27-8) FOPSON, Dave DAUGHERTY, Brad WILF, Joe PETTREON, Buzz SHITH, Kenny DAYE, James JORRES, Cliff SMITH, Ranzino	1 Z 1 5 c 4 g 0	4 8 6 5	0 0 2	FTA 0 2 2 0	8 7 2	PF ا ع	10 10 10	MIN 14 39 35 29	A 0 3 3 2	10 0 2 1 4	0 2 0	0
ORTH CAROLINA (27-8) FOPSON, Dave Z DALCHERTY, Brad WCLF, Joe Z PETERSON, Buzz Z SITTH, Kenny 4 DAYE, James D MORRIS, Cliff 3 SYITH, Ranzino D ROPER, Gary	1 Z 1 5 c 4 9 0 9 7	4 8 6 5 12	0 0 2 0 4	FTA 0 2 2 5 5 2	8 7 2 3	2 3 2 1	TP 4 10 10 0 22	MIN 14 39 35 29 38	A 0 3 3 2 6	TO C 2. 1 4 0	0 2 0 0 0	0
ORTH CAROLINA (27.8) POPSON, Dave 2 DANCHERTY, Brad 4 MOLF, Joe 2 PETERSON, Buzz 3 SHITH, Kenny 4 DAYE, James MORRIS, Cliff 3 SHITH, Ranzino ROPER, Gary 3 HUNTER, Curtis	1 2 1 5 c 4 9 0 9 9	4 8 6 5 12	2 0 4	FTA 0 2 2 5 5 2 2	REB 4 8 7 2 3	PF 1 2 3 2 1 0 0	TP 4 10 10 0 22 4 0	MIN 14 39 35 29 38	A 0 3 3 2	70 C 2 !	0 0 0 0	
ORTH CAROLINA (27.8) POPSON, Dave DANCHERTY, Brad MULT, JOe PETERSON, BUZZ SHITH, Kenny DAYE, James MORRIS, Cliff SMITH, Renzino ROPER, Gary HUNTER, Curtis	1 Z 1 5 c 4 9 0 9 7	4 8 6 5 12	0 0 2 0 4	FTA 0 2 2 5 5 2	8 7 2 3	2 3 2 1	TP 4 10 10 0 22	MIN 14 39 35 29 38	A 0 3 3 2 6	TO C 2. 1 4 0	0 2 0 0 0	0
ORTH CAROLINA (27.8) POPSON, Dave 2 DANCHERTY, Brad 4 MOLF, Joe 2 PETERSON, Buzz 3 SHITH, Kenny 4 DAYE, James MORRIS, Cliff 3 SHITH, Ranzino ROPER, Gary 3 HUNTER, Curtis	1 2 1 5 c 4 9 0 9 9	4 8 6 5 12	2 0 4	FTA 0 2 2 5 5 2 2	REB 4 8 7 2 3	PF 1 2 3 2 1 0 0	TP 4 10 10 0 22 4 0	MIN 14 39 35 29 38	A 0 3 3 2 6	TO C 2. 1 4 0	0 0 0 0	
ORTH CAROLINA (27-8) 5 POPSON, Dave 2 DANGHERTY, Brad 4 WOLF, Joe 2 PETURSON, BUZZ 5 SHITH, Kenny 4 DAYE, James 0 MORRIS, Cliff 3 SHITH, Ranzino 0 ROPER, Gary 3 HUNTER, Curtis 4 MARKIN, Warren TEAM REBOUNDS (Included in Total	f Z f S G H G G G G G G G G G G G G G G G G G	4 8 6 5 12 5	FT 0 0 2 0 4 4 2 0 4	FTA 0 2 2 5 5 2 2 5	8 7 2 3 2 (5	PF 1 2 3 2 1 0 0 3	TP 4 10 10 0 22 4 0 12	MIN 14 39 35 29 38 14 5 26	A 0 3 3 2 6 1 0 1	10 0 2 1 4 1 0 0 0 0 1 1 1 1 1 1 1 1 1 1 1 1 1	0 2 0 0 0 0 0 1	0
ORTH CAROLINA (27.8) FOPSON, Dave POPSON, D	f Z f S C 4 9 C 9 9 9 9 9 9 9 9 9 9 9 9 9 9 9 9	4 9 6 5 12 5	2 0 4 2 0 4	FTA 0 2 2 5 5 2 5	REB 4 8 7 2 3 3 4 5 6 6 6 6 6 6 6 6 6 6 6 6 6 6 6 6 6 6	PF	TP 4 10 10 0 22 4 0 12	MIN 14 39 35 29 38	A 0 3 3 2 6 1 0 1 16	70 C 2 1 4	0 0 0 0	0
ORTH CAROLINA (27-8) FOPSON, Dave DANGHERTY, Brad WOLF, Joe PETERSON, BUZZ SHITH, Kenny DAYE, James O MORRIS, Cliff SHITH, Renzino O ROPER, Gary J HUNTER, Curtis 4 MARTIN, Warren TEAM REBOUNDS (Included in Totals FG %: 1st Half 14 of FT %: 1st Half 5 of	f Z f S c 4 9 Q g 9 1 1 1 2.5 2.7 (.519) 10 (.500)	4 8 6 5 12 5 12 4 9	2 0 4 2 0 4	FTA 0 2 2 0 5 5 5 5 5 5 5 5 5 5 5 5 5 5 5 5	REB 4 8 7 2 3 1 5 1 5 6 32 5(0) G 875) G	PF 1 2 3 2 1	10 10 0 22 4 0 12 62 55449(5	Min 14 39 35 26 14 5 26	A 0 3 3 2 6 1 0 1 Dead Rebo	70 C	0 2 0 0 0 0 0 0 1	2
ORTH CAROLINA (27-8) 5 POPSON, Dave 2 DANGHERTY, Brad 4 WOLF, Joe 2 PETERSON, BUZZ 5 SITTH, Kenny 4 DAYE, James 0 MORRIS, Cliff 3 SKITH, Ranzino 0 ROPER, Gary 3 HUNTER, Curtis 4 MARTIN, Warren TEAM REBOUNDS (Included in Totals FG %: 1st Hatf 14 of FT %: 1st Hatf 15 of	f Z f S c 4 9 Q g 9 1 1 1 2.5 2.7 (.519) 10 (.500)	4 8 6 5 12 5 12 4 9	2 0 4 2 0 4	FTA 0 2 2 0 5 5 5 5 5 5 5 5 5 5 5 5 5 5 5 5	REB 4 8 7 2 3 1 5 1 5 6 32 5(0) G 875) G	PF	10 10 0 22 4 0 12	Min 14 39 35 26 14 5 26	A 0 3 3 2 6 6 1 1 0 1 6 Dead Rebo	70 C	0 2 0 0 0 0 0 0 1	0

/15	FICIAL NCAA BASKET				_				Site_ACC				19	8
ю	NOTRE DAME (21-9)	58	FG	FGA	FT	FTA	REB	PF	TP	MIN	Α	T	2	<u>10</u>
5	YAL, Donald	f	1	3	6	10	5	0	18	38	a	4	0	
5	PRICE, Joseph	f	3	5	-3	4	a	.3	9	25	1.	0	a	a
1	KEMPTON, Tim	С	1	3	a	a	4	.3	7	26	0	1	0	a
4	RIVERS, David	9	8	14	1	4	0	4	17	37	3	3	0	0
0	HICKS, Scott	g	3	9	a	a	0	١.	8	30	4	1	0	1
3	SPENCER, Barry													
1	BEEUWSAERT, Matt													
2 .	DUFF, Dan		0	0	0	0	0	0	0	3	0	0	0	0
)	PETERS, Jeff													
2	DOLAN, Jim		a	a	0	a	6	ч	4	20	0	0	Ö	1
¥	BARLOW, Ken		4	9	0	a.	.3	.3	8	27	0	0	1	1
4	VOCE, Gary													
	TEAM REBOUNDS (Included in	Totals)					3							
	TOTALS		aa	45)4	26	<i>a</i> 3	18	58	200	10	9	3	8
_	NORTH CAROLINA (26-	a) 60	FG	FGA	FT	FTA	REB	PF	538 TP	MIN	Rebo	то	BLK	s
_				FGA	FT	FTÁ	REB	PF	TP		_	то	-	-
	WOLF, Joe	a) 60 1	3	FGA	FT O	FTA	REB		ТР	38	A	το 3	0	٥
	WOLF, Joe POPSON, Dave	1	3 4	FGA 7	FT O O	FTA O	REB 6	PF 4	۳۳ ن ن	38 17	A (то	-	-
	WOLF, Joe POPSON, Dave DAUGHERTY, Brad	1	3 7 9	FGA 7 6 8	FT 0 0 6	FTA O O G	REB G Q	PF 4	ТР	38 17 31	A 0 2	3 a	0	٥
	WOLF, Joe POPSON, Dave DAUGHERTY, Brad PETERSON, Buzz	f f c	3 7 9 m	FGA 7	FT 0 0 G 1	FTA 0 0 0 0 3	REB G 2 12	PF 4 1	۳۳ ن ن	38 17 31 36	A (3 a	0 3	000
2	WOLF, Joe POPSON, Dave DAUGHERTY, Brad	f f c	3 7 9	FGA 7 6 8 5	FT 0 0 6	FTA O O G	REB G Q	PF 4 1	۳۳ ن ن	38 17 31	A 0 2	3 a 3	0 3	0047
2	WOLF, Joe POPSON, Dave DAUGHERTY, Brad PETERSON, Buzz SMITH, Kenny	f f c	3 7 9 m	FGA 7 6 8 5	FT 0 0 G 1	FTA 0 0 0 0 3	REB G 2 12	PF 4 1	۳۳ ن ن	38 17 31 36	A 0 2	3 a 3	0 3	0047
	WOLF, Joe POPSON, Dave DAUGHERTY, Brad PETERSON, Buzz SMITH, Kenny DAYE, James	f f c	3 7 9 m	FGA 7 6 8 5	FT 0 0 G 1	FTA 0 0 0 0 3	REB G 2 12	PF 4 1	۳۳ ن ن	38 17 31 36	A 0 2	3 a 3	0 3	0047
2	WOLF, Joe POPSON, Dave DAUCHERTY, Brad PETERSON, Buzz SMITH, Kenny DAYE, James MORRIS, Cliff	f f c	37979	FGA 7 6 8 5 11	FT 0 0 9 7 0	FTA 0 0 9 3 0	REB G D 12 D	PF I I I	18 -7 -12	38 31 36 40	0 2 3 5	3 a 3	0 % - 0 0	00013
2	WOLF, Joe POPSON, Dave DAUGHERTY, Brad PETERSON, Buzz SMITH, Kenny DAYE, James MORRIS, Cliff SMITH, Ranzino	f f c	37979	FGA 7 6 8 5 11	FT 0 0 9 7 0	FTA 0 0 9 3 0	REB G D 12 D	PF I I I	18 -7 -12	38 31 36 40	0 2 3 5	3 a 3	0 % - 0 0	00013
2 2 2 3 3 4	WOLF, Joe POPSON, Dave DAUGHERTY, Brad PETERSON, Buzz SMITH, Kenny DAYE, James MORRIS, Cliff SMITH, Ranzino ROPER, Gary HUNTER, Curtis	f f c	37979	FGA 7 6 8 5 11	FT 0 0 9 7 0	FTA 0 0 9 3 0	REB G D 12 D	PF 4 1 1 4 1 3 3 0	18 7 12	38 17 31 36 40	A Q Q Q Q Q Q	3 a 3 0 1	0 8 1 0 0	00013
2 2 2 3 3 3 3 3 3 3 3 3 3 3 3 3 3 3 3 3	WOLF, Joe POPSON, Dave DAUGHERTY, Brad PETERSON, BUZZ SMITH, Kenny DAYE, James MORRIS, Cliff SMITH, Ranzino ROPER, Gary HUNTER, Curtis	1 1 c 9 9	3 4 9 3 9 0	FGA 7 6 8 5 11	FT 0 0 9 7 0	FTA 0 0 6 37 0 0 0	REB G A 1A A A	PF 4 1 4 1 3 9 0 0	18 7 12	38 17 31 36 40 4	0 2 0 5	3 3 0 1	0 3 - 0 0 0	00013
	WOLF, Joe POPSON, Dave DAUGHERTY, Brad PETERSON, Buzz SMITH, Kenny DAYE, James MORRIS, Cliff SMITH, Ranzino ROPER, Gary HUNTER, Curtis MARTIN, Warren EQ. TEAM REBOUNDS (included in	f f c g g g g s s s s s s s s s s s s s s s	3 4 6 7 6 7 6	FGA 7 6 8 5 11	FT 0 0 0 1 0 0 1	FTA 0 0 6 3 0 0 0 1	REB & 2 2 2 2 2 2 2 2 2 2 2 2 2 2 2 2 2 2	PF 4 1 1 3 3 0 0 5	# 60 0 0 0 0 0 0 0 0 0 0 0 0 0 0 0 0 0 0	38 17 31 36 40 4	0 2 5	3 3 0 1	0 3 - 0 0 0	00413
	WOLF, Joe POPSON, Dave POPSON, Dave POPSON, Dave POPSON, Buzz SMITH, Kenny DAYE, James MORRIS, Cliff SMITH, Ranzino ROPER, Gary HUNTER, Curtis MARTIN, Warren E.O. TEAM REBOUNDS (Included In TOTALS FG %: 1st Half _16-2 FT %: 1st Half _16-2 ALS.	f f f c c g g g Totals)	3 4 6 3 6 6 5 5 6 6 5 5 6 6 6 6 6 6 6 6 6 6	FGA 7 6 8 5 11 3 3 5 2 47 2nd Hall	FT O O O O O O O O O O O O O O O O O O O	FTA 0 0 6 3 0 0 0 1	REB & & & & & & & & & & & & & & & & & & &	PF 4 1 3 3 0 0 5 5 3 ame 2 0	18 7 12 0 0 0 553 667	38, 17, 31, 36, 40, 4, 8, 26,	A A A A B A B A B B B B B B	3 3 3 0 1 1 0 4 1 1 ball unds	0 0 0 0 0 0 0	00013
!!!!	WOLF, Joe POPSON, Dave DAUGHERTY, Brad PETERSON, Buzz SMITH, Kenny DAYE, James MORRIS, Cliff SMITH, Ranzino ROPER, Gary HUNTER, Curtis MARTIN, Warren E.O. TEAM REBOUNDS (included in TOTALS FG %: 1st Hell 16-2 FT %: 1st Hell 16-2 FT %: 1st Hell 16-3	f f f c c g g g Totals)	3 4 6 3 6 6 5 5 6 6 5 5 6 6 6 6 6 6 6 6 6 6	FGA 7 6 8 5 11 3 3 5 2 47 2nd Hall	FT O O O O O O O O O O O O O O O O O O O	FTA 0 0 6 3 0 0 0 1	REB G A A A A A A A A A A A A A A A A A A	PF 4 1 3 3 0 0 5 5 3 ame 2 0	# 60 0 0 0 0 0 0 0 0 0 0 0 0 0 0 0 0 0 0	38, 17, 31, 36, 40, 4, 8, 26,	A Q Q D S S Dead Rebo H. (1)	3 3 3 0 1 1 0 4 1 1 ball unds	0 0 0 0 0 0 0	00013

55.50

ORS (Last Name, First) FINAL	*** FIN	AL ***	FINAL	NC	AA Tou	rnamen	: First-	Round (Came			SI
IDDLE TENNESSEE ST. 17-1	FG (T	FGA	FT	FTA	REB	PF	TP	MIN	A	то		
)MPSON, Lonnie	1 10	17	0	0	8	4	ao	37	. 3	1	0	1
HAMMONDS, Kerry	1 .3	18	.3	~	7	4	٩	40	0	.5	0	1
MILLER, Billy	C	a	0	0	a	.3	a	24	٥	1	a	0
COOKSEY, Kim	9 7	22	a	1	.5	.3	14	38	a	1	0	1
JOHNSON, James FO. N.27	8 4	6	0	۵	6	.5	8	26	0	a	0	4
HOLLAND, Al				Q	20							\Box
MURRAY, Neal	0	0		0	1	0	0	14	1	1	0	1
STEVENSON, Greg	a	.3	0	0	1	0	4	5	1	1	0	C
ISAAC, Leon				0	2							
SMITH, Russell	0	a	0	a	1	a	0	16	0	0	0	C
EAM REBOUNDS (Included in Totals	9)							_				
TOTALS	27	70	3	7	32	aı	57	200	7	12	a	8
								_	_	_		-
WORTH CAROLINA 25-8	FG FG	FGA	FT	FTA	REB	PF	TP '	MIN	A	то	BLK	s
WOLF, Joe	1 6	FGA	FT	7	REB	PF 2	тр ·	MIN 34	A O	T0	BLK 1	s C
WOLF, Joe POPSON, Dave	1 6	9 4						1		-		
WOLF, Joe POPSON, Dave DAUGHERTY, Brad	1 6	9	6	7	u		18	34	٥	4	١	c
WOLF, Joe POPSON, Dave DAUGHERTY, Brad HALE, Steve	1 6	9 4	6	7 0	1	a	18	34 9	q o	4	١	000-
WOLF, Joe POPSON, Dave DAUGHERTY, Brad HALE, Steve SMITH, Kenny	1 6	9 4 15	0 3	7 0	11 11 4	a	18	34 9 35	q o	4	١	0 0 0
WOLF, Joe POPSON, Dave DAUGHERTY, Brad HALE, Steve SMITH, Kenny DAYE, James	1 6	9 4 15	0 70 0	7070	11 4 4 20	3 1	18 a a5 a	34 9 35 32	00-n	4 3 3	a 0	000-
WOLF, Joe POPSON, Dave DAUGHERTY, Brad HALE, Steve SMITH, Kenny DAYE, James MORRIS, Cliff	1 6	9 4 15 4	0 7 0 7	7070700	11 11 11 14 19 19	3 1 1	18 a. a.5 a.5 a.	34 9 35 32 39	00-a7	4 1 3 3 5	n 0 0	000
WOLF, Joe POPSON, Dave DAUGHERTY, Brad HALE, Sceve SMITH, Kenny DAYE, James MORRIS, Cliff PETERSON, Buzz	1 6	9 4 15	0 m 0 T T	707070	11 11 4 4 90 20 20	A 1 1 0	18 a a5 a5 a	34 9 35 32 39	00-07	4 3 3	n 0 0 0	000
WOLF, Joe POPSON, Dave DAUGHERIY, Brad HALE, Steve SMITH, Kenny DAYE, James MORRIS, Cliff PETERSON, Buzz SMITH, Ranzino	1 6	9 4 15 4	0 7 0 7	NO7 07 00 7 0	11 11 4 4 20 20 2	3 1 1	18 a. a.5 a.5 a.	34 9 35 32 39	00-a7	4 1 3 3 5	n 0 0	000
WOLF, Joe POPSON, Dave DAUGHERTY, Brad HALE, Steve SMITH, Kenny DAYE, James WORRIS, Cliff PETERSON, Buzz SMITH, Kanzino ROPER, Gary		9 4 15 4 6	W O M O T T O	V020200200	1 - 1 4 4 P P P P P P P P P P P P P P P P P	3 1 1 0 0	18 a a5 a 3 3 3	34 9 35 32 39	00-27 -0	4 1 3 3 5		000
WOLF, Joe POPSON, Dave DAIGHERTY, Brad HALE, Steve SMITH, Kenny DAYE, James MORRIS, Cliff PETERSON, Buzz SMITH, Ranzino ROPER, Gary HUNTER, Ortis	1 6 1 1 1 1 1 1 1 1 1 1 1 1 1 1	9 4 15 4 6	0 m 0 T T	70707090700m	11 1 4 4 9 9 4 - 9 0	0 0 0	18 a a5 a 6 9	34 9 35 39 39 18 3	00-d7 -0	4 1 3 5 0 0	m 0 0 0 0 0	000
WOLF, Joe POPSON, Dave DAUGHERTY, Brad HALE, Steve SMITH, Kenny DAYE, James MORRIS, Cliff PETERSON, Buzz SWITH, Kanzino ROPER, Gary		9 4 15 4 6	W O M O T T O	V020200200	1 - 1 4 4 P P P P P P P P P P P P P P P P P	3 1 1 0 0	18 a a 5 a 6	34 9 35 32 39	00-27 -0	4 1 3 3 5		000
WOLF, Joe POPSON, Dave DATOGRETY, Brad HALE, Steve SMITH, Kenny DAYE, James MORRIS, Cliff PETERSON, Buzz SMITH, Ranzino ROPER, Gary HINTER, Chrtis MARTIN, Warren		9 4 15 4 6	W O M O T T O	70707090700m	11 11 4 20 20 20 7	0 0 0	18 a a5 a 6 9	34 9 35 39 39 18 3	00-d7 -0	4 1 3 5 0 0	m 0 0 0 0 0	00
WOLF, Joe POPSON, Dave DATORERTY, Brad HALE, Steve SMITH, Kenny DAYE, James MORRIS, Cliff PETERSON, Buzz SWITH, Nanzino ROPER, Gary HUNTER, Curtis MARTIN, Warren	1 6 1 1 1 1 1 1 1 1 1 1 1 1 1 1 1 1 1 1	9 4 15 4 6	0 0 7 0 7 0 - n	7070700700mu	11 11 4 4 20 20 2 1 1 0 7	4 - M - 1 - M - M	18 a.5 a.5 a.6 0 0 3 1 ¹	34 9 35 39 18 3	00-27	3 3 5	1 - 1 0 0 0 0 0 0	00011
WOLF, Joe POPSON, Dave DATORERTY, Brad HALE, Steve SMITH, Kenny DAYE, James MORRIS, Cliff PETERSON, Buzz SWITH, Nanzino ROPER, Gary HINTER, Grtis MARTIN, Warren TEAM REBOUNDS (Included in Total TOTALS	1 6 1 1 1 1 1 1 1 1 1 1 1 1 1 1 1 1 1 1	9 4 15 4 6	40 m 0 m 7 0	707070700700	11 11 4 12 22 3 1 20 7	000	18 a5 a5 G G G	34 9 35 39 39 18 3	00127	3 3 5 0 0 0	m 0 0 0 0 0	00
WOLF, Joe POPSON, Dave DATGERERY, Brad HALE, Steve SMITH, Kenny DAYE, James MORRIS, Cliff PETERSON, Buzz SWITH, Wanzino ROPER, Gary HINTER, Curtis MARTIN, Warren TEAM REBOUNDS (Included in Total TOTALS	1 6 1 1 1 1 1 1 1 1 1 1 1 1 1 1 1 1 1 1	9 4 15 4 6	40 m 0 m 7 0	707070700700	11 11 4 12 22 3 1 20 7	000	18 a5 a5 G G G	34 9 35 39 18 3	0 1 2 7 7 1 0 0 1 2 0 0 0 0 0 0 0 0 0 0 0 0 0 0 0	4 1 3 3 5	1 - 1 0 0 0 0 0 0	00011
WOLF, Joe POPSON, Dave DACKHERTY, Brad HALE, Steve SMITH, Kenny DAYE, James MORRIS, Cliff PETERSON, Buzz SMITH, Ranzino ROPER, Cary HINTER, Curtis MARTIN, Warren TEAM REBOUNDS (Included in Total TOTALS FO %: 1st Half 12-24 ALS:	1 (a) 1 (b) 1 (c) 1 (d)	9 4 15 4 6	40 m 0 m 7 0	707070700700	11 11 11 11 11 11 11 11 11 11 11 11 11	0 0 V	18 25 2 6 0 0 3 14 76 526 741	34 9 35 39 18 3 7 23	Q Q I A Q Q Q Q Q Q Q Q Q Q Q Q Q Q Q Q	4 1 3 3 5 0 0	1 - 1 0 0 0 0 0 0 0 0 0 0 0 0 0 0 0 0 0	00011
WOLF, Joe POPSON, Dave DAVED, DAVE DAUGHERTY, Brad HALE, Steve SMITH, Kenny DAYE, James MORRIS, Cliff PETERSON, Buzz SMITH, Ranzino ROPER, Gary HUNTER, Chris MARTIN, Warren TEAM REBOUNDS (Inchuded in Total TOTALS F %: 181 Half 12:142 F %: 181 Half 12:142 F %: 181 Half 12:144	1 (a) 1 (b) 1 (c) 1 (d)	9 4 15 4 6	40 m 0 m 7 0	707070700700	11 11 4 4 4 20 2 1 1 20 7 7	0 0 V	18 25 2 6 0 17 17 76 528 741	34 9 35 39 18 3 7 23	Q Q 1 A Q Q Q Q Q Q Q Q Q Q Q Q Q Q Q Q	4 1 3 3 5 0 0	1 - 7 0 0 0 0 0 0 0	00011



1984 Sweet 16 vs. Indiana 1984 2nd Round vs. Temple 1983 Elite 8 vs. Georgia 1983 Sweet 16 vs. Ohio State

No.	TORS (Last Name, First) NCAA	=	FG	FGA		FTA		ED.	PF	TP	MIN	A	то	В	1
	Indiana (DE D)	_	2	4	3	4		6		7	27		3	0	ō
41	Giomi, Mike	1	_	_	2	5	1		2		_	2	2	0	
50		6	-	7	6	8	2	1	3	16	18	_	4	1	0
33	DIAD, CHO	9	5	3	0	0	6	3	6	4	36	3	1	0	0
<u>''</u>	Dakich Dan	g Q	9	13	9	10	6	6	2	27	40	3	3	C	2
12	Alford, Steve	9	5	8	4	7	6	4	2	14	34	3	3	0	3
22	Robinson, Stew	-	0	1	0	6	1,	7		6	7	0	0	0	0
30	Meier, Told Witte, Courtney	-	0	6	0	0	6	6	0	0	1	0	0	0	0
23	Franz Chuck	\dashv	0	0	0	1	0	0	0	0	4	0	1	0	0
-,	Franz, Chuck		·				-		U		7	-	_	-	
_		-			_	_	-	-	-	-	-	_	_	-	-
-															
								22	_						
_	TEAM REBOUNDS (included in Total	is)					-	2_			-				
	TOTALS		24	37					19		200	13	17	/	6
ION	FG %: 1st Helf 13-21	1.0	000						seme		_	Deed Rebo	ball unds_	_	
No.	North Caroling (28-3)		FG	FGA	FT	FTA	8	EB _D	PF	TP	MIN	A	то	BLK	8
41	Perkins Sam	f	8	17	10	12	5	4	3	26	35	2	2	0	0
4	Doherty Matt	1	3	8	1	2	3	4	©	7	37	4	1	1	1
42	Daugherty Brad	С	1	3	1	2	3	1	2	3	23	0	2	1	/
23	Jordan Michael	9	6	14	1	2	0	1	1	13	26	1	4	0	/
30	Smith Kenny	9	3	8	2	2	0	0	2	8	32	5	2	c	0
24	Wolf, Joe		2	4	/	2	5	-	3	5-	16	/	1	0	0
25	Hale Steve		2	4	0	/	1	2	Ø	4	23	2	0	C	2
35	Popson Dave		c	0	C	0	0	0	0	0	3	0	/	0	0
	Peterson Buzz		/	4	0	0	0	0	/	2	4	0	0	0	0
22	Exum Cecil	-	0_	0	0	0	0	0	/	0	1	0	0	C,	0
22 50		\rightarrow				-	+	\vdash	_						
		_		-	_	_	-	+			1.1		_		-
		7					17	17						1	
	TEAM REBOUNDS (included in Total	ás)					1	3					<u></u>	_	
	TOTALS	Ť		62	16	23	3	7	27	68	200	15	13	2	5
50	TOTALS FG %: 1st Helf _!!- 27 FT %: 1st Helf _ 6-9	= .4	107	2nd He	1 15-	354 42	3	7	lame .	419	200	15°	bell	2	5
S _O	TOTALS FG %: 1st Helf	= .4	107 667	2nd Ha 2nd Ha	1 15-3 1 10 -	354 42	3 E 714	7 	lame	419 196		Dead	ibali unds .	/	5 FINAL
SO DEF	TOTALS FG %: 1st Helf _!!-27 FT %: 1st Helf _6-9 ICIALS: Locker Turner, Rox Spitt	= .4	107 667	2nd Ha 2nd Ha	1 15-3 1 10 -	354 42	3 6 7/4	7 	lame lame BY PERI	419	. 2nd	Dead Rebo	ibali unds .	/	
SO DEF	TOTALS FG %: 1st Helf!!-27_ FT %: 1st Helf6-9 ICIALS: LOOKE TURNER ROW Spittle	= .4 =	107 667	2nd He 2nd He Tenco	1 15-3 1 10 -	354 42	3 6 7/4 80	7 - G ORE	lame	96 008 1st H	2nd	Deed Rebo	ibali unds .	/	FINAL

¥2 30 23 25 24 35 22 50	Hale Steve Wolf Jos Popson, Dave Peterson, Buzz	5(16	-33	2nd Hai	5 5 1 0 0 0 0	(14	-24) ₆	BY PERM	77 55.6 70.3 1st H	35 35 33 14 8 2 	Dead Rebo	bali unds		01000
¥2 30 23 25 24 35 22 50	Smith, Kenny Jordan Mishau Hole Stew Libble Tew Region, Davis Peterina, Butt Exum Cecil TEXAM RESOLUTION CHORUSUS IN TOTALS FO Scitch How UP. FF Scitch How UP.	g g	300000000000000000000000000000000000000	8 50 0 0	5 5 1 0 0 0 0	24 (14	9 6 0 4 0 7	0 2 2 3 2	// 27 7 2 0 0 0 0	35 35 33 14 8 2 1	6 0 0 0 0	6 1 3 1 0 1	00000	010000
42 30 23 25 24 35	Smith, Kenny Jordon, Michael Hale Steve Unlif Jee. Person, Dave. Peterson, Bazz Exun Cool	g g	300000000000000000000000000000000000000	8 50 0 0	5 5 1 0 0 0 0	24 (14	9 6 0 4 0 7	0 2 2 3 2	// 27 7 2 0 0 0 0	35 35 33 14 8 2 1	60,0000	6 13 1 0 - 0	00000	00000
42 30 23 25 24 35	Smith, Kerny Jordon, Midrel Holf, Jee Person, Dave Peterson, Bazz Exun, Crail	g	3 // 3 // 0 0	8 5 6 8 COO	55 10000	7 2 0 0 0	9 0 0 1	0 2 2 - 0 8	// 27 7 2 0 0	35 35 33 14 8 2 1	607000	6 1 3 1 0 - 0	0 0 0 0 0 0	00000
42 30 23 25 24 35	Smith, Kerny Jordon Mishaul Hale Steve Walf Jose Repson, Dave Reteron, Buse Fewen, Cecil	g	3 // 3 / 0 0	8 5 8 8 8 9 9 0	55 1000	7 2 0 0	00400	0 8 0 0	7 2 0	35 35 33 14 8	60-000	6 1 3 1 0 1	020000	00000
42 30 23 25 24 35	Smith, Kerry Jordan Michael Holf Jac Bogson, Dave Peterson, Bazz	g	3 // 3 / 0 0	8 5 8 8 8 9 9 0	55 1000	7 2 0 0	00400	0 8 0 0	7 2 0	35 35 33 14 8	60-000	6 1 3 1 0 1	020000	00000
42 30 23 25 24 35	Smith, Kerry Jordan Michael Holf Jac Bogson, Dave Peterson, Bazz	g	3 // 3 / 0 0	8 5 8 8 8 9 9 0	55 1000	7 2 0 0	00400	0 8 0 0	7 2 0	35 35 33 14 8	60-000	6 1 3 1 0 1	020000	00000
42 30 23 25 24 35	Smith, Kerry Jordan Michael Holf Jac Bogson, Dave Peterson, Bazz	g	3 // 3 / 0 0	8 5 8 8 8 9 9 0	55 1000	7 2 0 0	00400	0 8 0 0	7 2 0	35 35 33 14 8	60-000	6 1 3 1 0 1	020000	00000
42 30 23 25 24 35	Smith, Kerry Jordan Michael Holf Jac Bogson, Dave Peterson, Bazz	g	3 // 3 / 0 0	8 5 8 8 8 9 9 0	55 1000	7 2 0 0	00400	0 8 0 0	7 2 0	35 35 33 14 8	60-000	6 1 3 1 0 1	020000	00000
42 30 23 25 24 35	Smith, Kerry Jordan Michael Holf Jac Bogson, Dave Peterson, Bazz	g	3 // 3 / 0 0	8 5 8 8 8 9 9 0	55 1000	7 2 0 0	00400	0 8 0 0	7 2 0	35 35 33 14 8	60-000	6 1 3 1 0 1	020000	00000
42 30 23 25 24 38	Smith, Kenny Jordan Michael Hole Steve Wolf Jose Regson, Dave	g	3 1 3 1 0	8 (5 c m) c	55100	7 2 0 0	0 0 0	0 2 3 -	11 27 7 2	35 35 33 14 8	60100	6 1 3 1 0	0000	0 0 0
42 30 23 25 24	Smith, Kerny Jordan Michael Hule Steve Wolf Joe	g	3 11 3 1	8 /5 6 3	5510	7 2 0	9 0 4	0 2 2 -	11 27 7 2	35 35 33 14 8	60-0	6 1 3 1	000	0000
¥2 30 23	Smith, Kenny Jordan Midned Hule Steve	g	3 // 3	8 5 5	2 5 5 1	7 2	60	0 2	11 27 7	35 35 33 14	6	6 1 3	20	0100
¥2 30 23	Smith Kerry Jordan Mithael	g	3	8 /S	2 5 5	7	4	2	27	35 35 33	6	6	2	0
¥2 30	Smith, Kerry	g	3	ક	5	7	4	0	11	<i>35</i> 35	6	6	0	9
42	Daugherty, Brod				2					35				0
<u></u>	0 1 1 0 1		1.1	-		1.1	-	Lf	10		-	3	1	_
143	Perkins, Sam	f		8	14	7	14		12	123	1	2	4	
44	THE RESERVE AND ADDRESS OF THE PARTY OF THE		ų Ļ			4	14	3	12	35	-		3	3
			¥.	G	0	O	HEB 6	1	8	35	A 5	TO Q	BLK	8
NOP	UNC		FG	FGA	FT	FTA	REB	PF	TP	[Lane]	and Marchael		Taur.	1
	F 7 1 1 1 1 1 1 1 1 1		3-6	2nd Hal		5 (/	-5)	iame	364		Dead Rabo		2	
	FG % 1st Holf 36	7 (1	3-36	2nd Hai		0 (18			40.8	الكنوا				
	TOTALS	,,,,,	31	76	Ų.	il		23	66	200	9	/1	0	13
	TEAM RESOUNDS (Included in	Totais)	Ĺ		L		3			11			L	
										-				-
	THE STREET, STREET, SAN THE STREET, ST				-		i			-		-	-	-
91	I MANUAL TELE						1-			1-	30		-	2
	Aguilar Pete				-		0	0		1	-	0	0	0
17	Poralausk Mark		5	-	0	2	2	0	0	1	0	0	0	0
ريخ زري	Bagget Scott		0	1	0	0	7	0	0	17	0	0	0	0
	Cliffon houin		0	0	0	0	1	0	0	170	-6	0	0	0
34			2	.5-	0	0	2	0	4	16	7	D	0	1
	Rayne, Charles		4	7	7	1	6	3	9	28	0	2	0	0
	Miloughlin, Jim	9	5	13	0	2	3	¥	70	39	- 		0	1
4	Che Ed	9	2	8	0	0	2	5	y	24	-2	3		1
30	Hull, Granger Mi, Nish, Colin	<u>_</u>	0	2	0	0	12	3	75	17	0	0	0	C Y
30	Stansbury, Torence		16	15	1	3	12	3	13	33	0	4	0	2
		t	12	24	2	3	4	5	26	39	8		0	-
NO.			FG	FGA	FT	FTA	REB	PF	TP	MIN	A	TO	SLK	
No.	The second secon	-											_	-
VIS	FIGIAL NCAA BASKET	BALL					ev (, '	107	ons <u>Char</u>	ione,			2 1	i

GEORGIA 82, NORTH CAROLINA 77 MARCH 27, 1983 CARRIER DOME, SYRACUSE, N.Y. GEORGIA FG FT REB PF PTS A TO BLI 25-James Banks 7-10 6-6 1-4-5 3 20 3 2 0 0 32-Lamar Heard 4-6 0-0 4-5-9 1 8 2 0 0 46-Gerald Crosby 6-12 5-8 0-3-3 3 17 2 5 0 40-Gerald Crosby 6-12 5-8 0-3-3 3 17 2 5 2 0 40-Gerald Crosby 6-16 5-8 3-5-8 3 17 5 2 0 40-U-Vern Fleming 6-16 5-8 3-5-8 3 17 5 2 0 40-U-Vern Fleming 6-16 5-8 3-5-8 3 17 5 2 0 40-Derrick Floyd 0-0 0-0 0-0-0 0 2 1 0 0 40-Derrick Floyd 0-0 0-0 0-0 0 0 1 0 0 41-Richard Corhen 3-6 1-4 2-1-3 3 7 1 1 2 42-Brad Daugherty 3-1 15-24 (625) 32-57 (561) 41-33 (.515) 15-24 (.625) 32-57 (.561) 41-33 (.750) 15-24 (.625) 18-28 (.643) NORTH CAROLINA FG FT REB PF PTS A TO BLI 23-Michael Jordan 11-23 4-5 2-4-6 5 26 0 2 1 24-Jim Braddock 5-9 0-1 2-0-2 2 1 0 7 4 0 34-Watt Doherty 3-8 4-4 1-1-2 3 10 4 1 0 24-Jim Braddock 5-9 0-1 2-0-2 2 10 7 4 0 34-Watt Doherty 1-2 0 0 0 0 0 34-Water Martin 0-0 0-0 1-1-2 0 0 0 0 0 35-Warren Martin 0-0 0-0 1-1-2 0 0 0 0 0 36-Warren Martin 0-0 0-0 1-1-2 0 0 0 0 0 36-Warren Martin 0-0 0-0 0-0 0-0 0 0 0 37-Warren Martin 0-0 0-0 0-0 0-0 0 0 0 38-Warren Martin 0-0 0-0 0-0 0-0 0 0 0 31-Water Martin 0-0 0-0 0-0 0-0 0 0 0 31-Water Martin 0-0 0-0 0-0 0-0 0 0 0 31-Water Martin 0-0 0-0 0-0 0-0 0 0 0 31-Water Martin 0-0 0-0 0-0 0-0 0 0 0 31-Water Martin 0-0 0-0 0-0 0-0 0-0 0 31-Water Martin 0-0 0-0 0-0 0-0 0 0 0 31-Water Martin 0-0 0-0 0-0 0-0 0-0 0 31-Water Martin 0-0 0-0 0-0 0-0 0-0 0 31-Water Martin 0-0 0-0 0-0 0-0 0-0 0 31-Water Martin 0-0 0-0 0-0 0-0 0-0 0 31-Water Martin 0-0 0-0 0-0 0-0 0-0 0 31-Water Martin 0-0 0-0 0-0 0-0 0-0 0-0 0 31-Water Martin 0-0 0-0 0-0 0-0 0-0 0-0 0 31-Water Martin 0-0 0-0 0-0 0-0 0-0 0-0 0 31-Water Martin 0-0 0-0 0-0 0-0 0-0 0-0 0 31-Water Martin 0-0 0-0 0-0 0-0 0-0 0-0 0 31-Water Martin 0-0 0-0 0-0 0-0 0-0 0-0 0-0 0 31-Water Martin 0-0 0-0 0-0 0-0 0-0 0-0 0-0 0 31-Water Martin 0-0 0-0 0-0 0-0 0-0 0-0 0-0 0-0 0 31-Water Martin 0-0 0-0 0-0 0-0 0-0 0-0 0-0 0-0 0 31-Water Martin 0-0 0-0 0-0 0-0 0-0 0-0 0-0 0-0 0-0 0-		8
FG		
15-James Banks 7-10 6-6 1-4-5 3 20 3 2 0 12-Lamar Heard 4-6 0-0 4-5-9 1 8 2 0 0 12-Lamar Heard 5-6 1-2 2-4-6 4 11 1 0 0 15-Gerald Crosby 6-12 5-8 0-3-3 3 17 2 5 0 16-Gerald Crosby 6-12 5-8 0-3-3 3 17 2 5 0 16-Gerald Crosby 6-12 5-8 0-3-3 3 17 2 5 0 16-Gerald Crosby 6-12 5-8 0-3-3 3 17 2 5 0 16-Gerald Crosby 6-12 5-8 0-3-3 3 17 2 5 0 16-Gerald Crosby 6-12 5-8 0-3-3 3 17 2 5 0 16-Gerald Crosby 6-12 5-8 0-3-3 3 17 2 5 0 16-Gerald Crosby 1-1 0-0 0-0-0 0 0 2 1 0 0 16-Gerald Crosby 1-1 0-0 0-0-0 0 0 0 1 0 17-Gerald Corhen 3-6 1-4 2-1-3 3 7 1 1 2 18-Gerald Corhen 3-6 1-4 2-1-3 3 7 1 1 2 18-GERGIA PCTS 18-28 15-22-37 17 82 16 10 2 18-GERGIA PCTS 15T 2ND TOTALS 17-33 (.515) 15-24 (.625) 32-57 (.561) 17-33 (.515) 15-24 (.625) 32-57 (.561) 17-33 (.515) 15-24 (.625) 18-28 (.643) 18-Sam Perkins 5-9 4-4 5-6-11 3 14 2 3 3 14-Matt Doherty 3-8 4-4 1-1-2 3 10 4 1 0 12-Brad Daugherty 6-10 3-3 2-7-9 4 15 0 0 1 13-Michael Jordan 11-23 4-5 2-4-6 5 26 0 2 1 14-Jim Braddock 5-9 0-1 2-0-2 2 10 7 4 0 13-Curris Imbred 1-3 0-0 0-0 5 2 0 0 0 14-Warren Martin 0-0 0-1-1-2 0 0 0 0 15-Steve Hale 0-1 0-0-0 0-0-0 0 0 0 16-Mart Policy 1-2 0 0 0 0 16-Mart Policy 1-2 0 0 0 0 17-Mart Policy 1-2 0 0 0 0 18-Mart Policy 1-2 0 0 0 0 18-Mart Policy 1-2 0 0 0 0 0 18-Mart Policy 1-2 0 0 0 0 0 18-Mart Policy 1-2 0 0 0 0 0 18-Mart Policy 1-2 0 0 0 0 0 18-Mart Policy 1-2 1-2 0 0 0 0 18-Mart Policy 1-2 1-2 0 0 0 0 18-Mart Policy 1		
12-Lamar Heard		M
Serry Fair 5-6 1-2 2-4-6 4 11 1 0 0 -Gerald Crosby 6-12 5-8 0-3-3 3 17 2 5 0 O-Vern Fleming 6-16 5-8 3-5-8 3 17 2 5 0 00-Donald Harty 1-1 0-0 0-0-0 0 2 1 0 0 00-Derrick Floyd 0-0 0-0-0 0 0 1 0 0 01-Richard Corhen 3-6 1-4 2-1-3 3 7 1 1 2 eam 3-0-3 3 7 1 1 2 2 OTALS 32-57 18-28 15-22-37 17 82 16 10 2 3EORGIA PCTS 1ST 2ND TOTALS 1 1 2 2 32-57 (-561) 1 2 3 3 1 1 2 3 3 4 6 10 </td <td>0</td> <td>3</td>	0	3
-Gerald Crosby 6-12 5-8 0-3-3 3 17 2 5 0 0 0-Vern Fleming 6-16 5-8 3-5-8 3 17 5 2 0 0 0-Vern Fleming 6-16 5-8 3-5-8 3 17 5 2 0 0 0-Vern Fleming 6-16 5-8 3-5-8 3 17 5 2 0 0 0 0-Vern Fleming 6-16 5-8 3-5-8 3 17 5 2 0 0 0 0 0 0 0 0 0 0 0 0 0 0 0 0 0 0	11	4
O-Vern Fleming 6-16 5-8 3-5-8 3 17 5 2 0 0-Donald Harty 1-1 0-0 0-0-0 0 2 1 0 0 0-Derrick Floyd 0-0 0-0 0-0-0 0 0 1 0 0 1-Richard Corhen 3-6 1-4 2-1-3 3 7 1 1 2 eam 3-0-3 3 3 3 16 10 2 ECORGIA PCTS 1ST 2ND TOTALS TOTALS 3 7 1 1 2 ECORGIA PCTS 1ST 2ND TOTALS TOTALS 3 1 1 2 2 2 16 10 2 2 2 16 10 2 2 2 16 10 2 3 2 7 15 2 16 10 2 2 2 16 10 2 2 2 </td <td>1</td> <td>2</td>	1	2
0-Donald Harty	<u>2</u> 1	3
0-Derrick Floyd 0-0 0-0 0-0 0 0 1 0 0 1 1-Richard Corhen 3-6 1-4 2-1-3 3 7 1 1 2 2 8 1 2 1 3 1 7 1 1 2 2 8 1 3 1 7 1 1 2 1 2 8 1 5 1 1 1 2 1 1 1 1 1 1 1 1 1 1 1 1 1 1	0	<u>5</u>
1-Richard Corhen and 3-6 1-4 2-1-3 3 7 1 1 2 2 eam 3-0-3 3-1 3-0-3 3-1 3-1 3-1 3-0-3 3-1 3-1 3-1 3-1 3-1 3-1 3-1 3-1 3-1 3	0	= 3
3-0-3 3-0-	0	1
Second S		
T-33 (.515) 15-24 (.625) 32-57 (.561)	5	20
G 17-33 (515) 15-24 (625) 32-57 (561) T 3-4 (750) 15-24 (625) 18-28 (.643) T 15-24 (.625) T 15-24 (
Second Property		
1-Sam Perkins 5-9 4-4 5-6-11 3 14 2 3 3 4-Matt Doherty 3-8 4-4 1-1-2 3 10 4 1 0 2-Brad Daugherty 6-10 3-3 2-7-9 4 15 0 0 1 3-Michael Jordan 11-23 4-5 2-4-6 5 26 0 2 1 4-Jim Braddock 5-9 0-1 2-0-2 2 10 7 4 0 3-Curtis Hunter 1-3 0-0 0-0-0 5 2 0 0 0 4-Warren Martin 0-0 0-0 1-1-2 0 0 0 0 0 6-eam 0-0 0-0 4 0 0 0 0 0		
4-Matt Doherty 3-8 4-4 1-1-2 3 10 4 1 0 2-Brad Daugherty 6-10 3-3 2-7-9 4 15 0 0 1 3-Michael Jordan 11-23 4-5 2-4-6 5 26 0 2 1 4-Jim Braddock 5-9 0-1 2-0-2 2 10 7 4 0 3-Curtis Hunter 1-3 0-0 0-0-0 5 2 0 0 0 4-Warren Martin 0-0 0-0 1-1-2 0 0 0 0 0 5-Steve Hale 0-1 0-0 0-0 4 0 0 0 0 aem 0-0 0-0 0 0 0 0 0		M
2-Brad Daugherty 6-10 3-3 2-7-9 4 15 0 0 1 3-Michael Jordan 11-23 4-5 2-4-6 5 26 0 2 1 4-Jim Braddock 5-9 0-1 2-0-2 2 10 7 4 0 3-Curtis Hunter 1-3 0-0 0-0-0 5 2 0 0 0 4-Warren Martin 0-0 0-0 1-1-2 0 0 0 0 0 0 5-Steve Hale 0-1 0-0 0-0-0 4 0 0 0 0 eam	1	3
3-Michael Jordan 11-23 4-5 2-4-6 5 26 0 2 1 4-Jim Braddock 5-9 0-1 2-0-2 2 10 7 4 0 3-Curtis Hunter 1-3 0-0 0-0-0 5 2 0 0 0 4-Warren Martin 0-0 0-0 1-1-2 0 0 0 0 0 0 5-Steve Hale 0-1 0-0 0-0 4 0 0 0 0 eam	1	3
4-Jim Braddock 5-9 0-1 2-0-2 2 10 7 4 0 3-Curtis Hunter 1-3 0-0 0-0-0 5 2 0 0 0 4-Warren Martin 0-0 0-0 0 1-1-2 0 0 0 0 5-Steve Hale 0-1 0-0 0-0-0 4 0 0 0 0 eam 0-0-0 0-0-0 0 0 0 0 0	0	2
3-Curtis Hunter 1-3 0-0 0-0-0 5 2 0 0 0 4-Warren Martin 0-0 0-0 1-1-2 0 0 0 0 0 5-Steve Hale 0-1 0-0 0-0-0 4 0 0 0 0 eam 0-0-0 0 0 0 0 0 0	1 1	3
4-Warren Martin 0-0 0-0 1-1-2 0 0 0 0 0 5-5teve Hale 0-1 0-0 0-0 4 0 0 0 0 0 eam	0	3 1
5-Steve Hale 0-1 0-0 0-0-0 4 0 0 0 0 eam 0-0-0	0	
eam 0-0-0	0	7
	4	20
JNC PCTS 1ST 2ND TOTALS		
G 16-27 (.592) 15-36 (.417) 31-63 (.492)		
T 3-3 (1.000) 12-14 (.857) 15-17 (.882)		
CORING BY HALVES		

OFFICIALS: Bobby Dibler, Tom O'Neill, James Howell **ATTENDANCE:** 22,984

1983 NCAA EAST RE									198	33
MARCH 25, 1983	54, OHIO STAT	E 51							1	
CARRIER DOME, SY	RACUSE, N.Y.									
OHIO STATE	FG	FT	REB	PF	PTS	Α	то	BLK	STL	MP
00-Tony Campbell	6-12	1-2	3-3-6	2	13	0	1	0	0	38
42-Joe Concheck	5-9	4-5	1-4-5	3	14	11	0	0	0	27
13-Granville Waiters	2-5	1-3	2-3-5	4	5	0	1	2	1	35
14-Troy Taylor	3-9	4-5	1-1-2	4	10	4	4	0	3	33
20-Larry Huggins	2-5	0-0	0-3-3	1	4	0	3	0	0	26
15-Dave Jones	0-2	0-0	1-1-2	2	0	0	0	0	1	8
43-Keith Wesson	1-1	0-0	1-1-2	2	2	0	2	0	0	8
12-Ron Stokes	1-2	0-0	0-0-0	4	2	4	3	0	0	19
50-Alan Kortokrax	0-0	0-0	0-0-0	0	0	0	0	0	0	2
22-Mitch Haas	0-0	0-0	0-0-0	0	0	0	0	0	1	2
41-Henry Grace	0-0	0-0	0-0-0	0	0	0	1	0	0	1
44-Clinton Smith	0-0	1-2	0-0-0	1	1	0	0	0	0	1
55-Derick Polk	0-0	0-0	0-0-0	0	0	0	0	0	0	1
Team			1-2-3							
TOTALS	20-45	11-17	10-18-28	3 23	51	9	15	2	6	200
OHIO STATE PCTS	1ST	2NE)	TOTA	LS					
FG	11-21 (.523	3) 9-24	4 (.375)	20-4	5 (.444)					
FT	8-11 (.727)	3-6	(.500)	11-1	7 (.588)					
NORTH CAROLINA	FG	FT	REB	PF	PTS	Α	то	BLK	STL	MP
42-Brad Daugherty	4-6	0-0	2-4-6	4	8	1	3	0	0	28
44-Matt Doherty	2-5	4-4	1-1-2	11	8	3	2	0	0	39
41-Sam Perkins	5-12	5-6	1-5-6	4	15	0	1	0	2	24
23-Michael Jordan	5-15	7-9	2-5-7	3	17	0	1	1	0	36
24-Jim Braddock	2-3	6-6	0-2-2	1	10	3	2	0	0	38
43-Curtis Hunter	1-1	0-0	0-1-1	2	22	2	0	0	0	10
54-Warren Martin	2-3	0-0	1-0-1	0	4	1	0	1	0	17
25-Steve Hale	0-0	0-0	0-0-0	1	0	1	0	0	0	2
32-John Brownlee	0-0	0-0	0-0-0	0	0	0	11	0	11	5
50-Cecil Exum	0-0	0-0	0-0-0	11	0	0	0	0	0	1
51-Timo Makkonen	0-0	0-0	0-0-0	0	0	0	0	0	0	0+
Team			1-0-1							
TOTALS	21-45	22-25	8-18-26	17	64	11	10	2	3	200
UNC PCTS	1ST	2NE)	TOTA	LS					
FG	11-21 (.523	3) 10-2	24 (.417)	21-4	5 (.467)					
FT	7-8 (.875)		17 (.882)		5 (.880)					
SCORING BY HALVES										
OHIO STATE 30	21 -	51								
UNC 29	35 –	64								

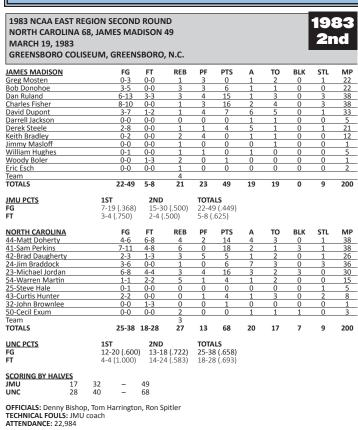
OFFICIALS: Joe Sylvester, Ron Spitler, Woody Mayfield



1983 2nd Round vs. James Madison

1982 National Championship vs. Georgetown 1982 National Semifinal vs. Houston

1982 Elite 8 vs. Villanova



7												-[9	
-	CHAMPIONSHIP	GAME -	44th A	NNUAL	NATION	AL COL	LEGIAT	E BASK	ETBALL C	HAMPI	ONSH	IP	G	
0" VL	CIAL NCAA BASKE	TBALL	вох	SCOR	E D	ate <u>Marr</u>	ch 29, 1	982	Site_ <i>SUPI</i>	RDON	1E – I	VEW C	RLE	
No.	GEORGETOWN		FG	FGA	FT	FTA	REB	PF	TP	A	то	BLK	8	•
32	SMITH ERIC :02	®1	6	8	2	2	3	(3)	14	5	2			١
-	HANCOCK, MIKE	1	0	2	0	0	0	1	0	0	1			
	EWING. PAT	c	10	15	3	3	11	4	23	1	0	2	3	•
20		9	1	2	2	2	2	4	4	5	4		2	•
21	FLOYD, ERIC	9	9	12	0	0	3	2	18	5	3		4	•
-	SPRIGGS, ED		0	2	1	2	1	2	/	0	1		2	•
11	JONES , ANTHONY		1	.3	0	0	0	0	2	0	0			
24	MARTIN, BILL		0	2	0	0	0	1	0	0	1			
	SMITH GENE		0	0	0	0	0	1	0	0	0			•
			-		-						-	-	_	
	TEAM REBOUNDS (included in	n Totale\					2							
	TOTALS		27	51	8	9	22	20	62	17	12	2	11	
No.	NORTH CAROLINA	- , 50	FG	FGA	FT	FTA	REB	PF	TP		TO	BLK	s	•
44	DOHERTY, MATT	1	1	3	2	3	3	0	4	1	3			1
	WORTHY, JAMES	f	13	17	2	7	4	3	28	0	3		3	
	PERKINS SAM	С	3	7	4	6	7	2	10	1	0	1		
21	BLACK, JIMMY	g	1	4	2	2	3	2	4	7	2		1	
23	JORDAN, MICHAEL	g	2	13	2	2	9	2	16	2	3		2	
22	PETERSON, BUZZ		0	3	0	0	1	0	0	1	2		1	
24	BRADDOCK, JIM		0	0	0	0	0	1	0	1	0			
	BRUST, CHRIS		0	0	1	2	1	1	/	1	0			1
			_											
										F	_			
	TEAM REPOLINDS (Included	o Totals)					2.							
	TEAM REBOUNDS (included in TOTAL S	n Totals)	26	מע	12	-	2		42		-		7	
OFF	TEAM REBOUNDS (Included I TOTALS FG %: 1st Half #9 Ff %: 1st Half #9 LOTE DED TOW(ICIALS BODDY DID DID	9= 4	6.0	2nd Hel	11/18	= 61	30 1 G	ame	<i>59.</i> /		Dead Rebo	unds	7 3	

No.	JRS (Last Name, First) HOUSTON	_	FG	FGA	FT	FTA	REB	PF	TP	A	то	BLK	8	MI
-	DREXLER, CLYDE	1	6	12	5	6	9	3	12	3	3	-	2	4
-	YOUNG, MICHAEL	÷	1	2	0	1	3	0	5	1	0	-	~	15
7	MICHEAUX, LARRY	÷	8	14	2	3	6	2	10	0	7	2	7	2-
0	ROSE. LYNDEN	g	10	15	0	2	2	2	20	3	3	-	3	31
	WILLIAMS, ROBERT	g	0	8	2	2	1	-	2	2	3		7	3
	INILLIAMS, BRYAN	_	0	,	-	0	1	2	0	0	1	_	5	1
	OLAJUWON, AKEEM		1	.3	0	0	6	4	2	0	-	2	7	20
\neg	DAVIS, ERIC		1	2	0	0	0	3	2	-	-	~	1	4
_	RNDERS, BENNY		0	2	0	~	0	2	0			-	-	7
		_	_		_									
4	TEAM REBOUNDS (included in To	tals)	_		_		5							_
	TOTALS FG %: 1st Half	0. O	27			2 3	33 6.80			9	/2 Dead	ball	10	20
	TOTALS FG %: 1st Half	0.0	27 FG	2nd Half	_	2 3		ame 4	2.2	9	-	ball		MI
lo.	TOTALS FG %: 1st Helf 50 FT %: 1st Helf 7.6	0.0	2	2nd Half 2nd Half	6/10	2 3	6.8 o.o.	ame 4	2.2 4.3		Dead	bell unds_	2	MII 37
10. 14	TOTALS FG %: 1st Helf 50 F 75 %: 1st Helf 75 NORTH CAROLINA	0.0	27	2nd Half 2nd Half FGA	6/10	9 3 FTA	6.8 o.o.	ame _6	72. 2 74. 3 TP		Dead Rebo	bell unds_	s	MI
10. 14	TOTALS FG %: 1st Helf 56 FT %: 1st Helf 74 NORTH CAROLINA DOHERTY, MATT WORTHY, TAMES PERKINS, SAM	1 1 0	2	2nd Hair 2nd Hair FGA	19/3 6/11 FT	9 3 FTA	REB	ame 4	2. 2 4. 3 TP	^ 6	Dead Rebo	ball unds_ BLK	s 1	37 37 3°
10. 14	TOTALS FG %: 1st Helt	0.0 6.0	2791	2nd Hair 2nd Hair FGA 7 10	FT / 0 7 4	FTA 2 7 6	REB / / / / / / / / / / / / / / / / / / /	ame 4 ame 6 PF / 3	72. 2 74. 3 TP 55	A 6 3 1 4	TO 2 5	ball unds_ BLK	s 1	MII 37 35 35 35 35 35
10. 14 12 12 13	TOTALS FG %: 1st Hall Sc FG %: 1st Hall Sc FG %: 1st Hall Sc FG %: 1st Hall Sc FG %: 1st Hall Sc FG %: 1st Hall Sc FG MATT LUORTHY, TAMES PERVINS, SAM FLACK, I, M MY LORDAN, MICHREL	1 1 0	27917	2nd Hair 2nd Hair FGA	19/3 6/11 FT	8 3 FTA 2 0	REB /	ame 4 ame 6	72.2 4.3 TP 5 14 25	^ 5 3	Dead Rebo	ball unds_ BLK	s 1	37 37 37 37 37 37 37 37
10. 14 17 17 17 17 17 17 17 17 17 17 17 17 17	TOTALS FG % 1st Hait FG % 1st Hait FG % 1st Hait JS NORTH CAROLINA DO HERTY, MATT WORTHY, JAMES PERKINS, SAM BLACK, J, MMY JORDAN, MICHAEL PETERSON, BUZZ.	0.0 6.0	2791	2nd Hait 2nd Hait 7 10 11 2	FF 1 0 7 4 4 0	FTA 2 7 6	REB / 4/3-5/	ame 4 ame 6 PF / 3	2.2 4.3 TP 5 14 25 6 18	A 6 3 1 4	TO 2 5	ball unds_ BLK	s 1	MII 37 35 35 35 35 35
10.	TOTALS FG %: 1st Helt 56 FT %: 1st Helt 74 NORTH CAROLINA OCHERTY, MATT WORTHY, TAMES PERKINS, SAM BLACK, I, mmy JOR DAN, MICHAEL PETERSON, BUZZ BRUST, OHRIS	0.0 6.0	27917	2nd Hatt 2nd Hatt FGA 7 10 11 2 1 4 0 0	FF 1 0 7 4 4 0 0	FTA 2 0 7 6 4 0 0	REB / 4 / 3 / 5 / 0	ame 4 ame 6 PF / 3	2.2 4.3 TP 5 14 25 (a) 18 0	A 6 3 1 4	TO 2 5	ball unds_ BLK	s 1	37 37 37 37 37 37 37 37
H 32 21 23 33 22 34	TOTALS FG %: 181 Hall SC FG FT %: 181 Hall SC FT FT %: 181 Hall SC FT FT %: 181 Hall SC FT FT %: 181 Hall SC FT FT %: 181 Hall SC FT FT %: 181 Hall SC FT FT %: 181 Hall SC FT FT %: 181 Hall SC FT FT %: 181 Hall SC FT FT FT %: 181 Hall SC FT FT FT FT %: 181 Hall SC FT FT FT FT FT FT FT FT FT FT FT FT FT F	0.0 6.0	27917000	2nd Hatt 2nd Hatt FGA 7 10 11 2 1 4 0 0 0 0	F 10744000	8 3 6 7 7 6	REB / 4/3-5/	ame 4 ame 6 PF / 3	2.2 43 TP 5 14 25 18 0	A 6 3 1 4	TO 2 5	ball unds_ BLK	s 1	37 37 37 37 37 37 37
10.14	TOTALS FG %: 1st Helt 56 FT %: 1st Helt 74 NORTH CAROLINA OCHERTY, MATT WORTHY, TAMES PERKINS, SAM BLACK, I, mmy JOR DAN, MICHAEL PETERSON, BUZZ BRUST, OHRIS	0.0 6.0	2791700	2nd Hatt 2nd Hatt FGA 7 10 11 2 1 4 0 0	FF 1 0 7 4 4 0 0	FTA 2 0 7 6 4 0 0	REB / 4 / 3 / 5 / 0	PF / 3 / 4 / 0 /	2.2 4.3 TP 5 14 25 (a) 18 0	A 6 3 1 4	TO 2 5	ball unds_ BLK	s 1	37 37 37 37 37 37 37
10.14	TOTALS FG %: 181 Hall SC FG FT %: 181 Hall SC FT FT %: 181 Hall SC FT FT %: 181 Hall SC FT FT %: 181 Hall SC FT FT %: 181 Hall SC FT FT %: 181 Hall SC FT FT %: 181 Hall SC FT FT %: 181 Hall SC FT FT %: 181 Hall SC FT FT FT %: 181 Hall SC FT FT FT FT %: 181 Hall SC FT FT FT FT FT FT FT FT FT FT FT FT FT F	0.0 6.0	27917000	2nd Hatt 2nd Hatt FGA 7 10 11 2 1 4 0 0 0 0	F 10744000	FTA 2 0 7 6 4 0 0	REB / 4 / 3 / 5 / 0	PF / 3 / 4 / 0 /	2.2 43 TP 5 14 25 18 0	A 6 3 1 4	TO 2 5	ball unds_ BLK	s 1	37 37 37 37 37 37 37
10.14	TOTALS FG %: 181 Hall SC FG FT %: 181 Hall SC FT FT %: 181 Hall SC FT FT %: 181 Hall SC FT FT %: 181 Hall SC FT FT %: 181 Hall SC FT FT %: 181 Hall SC FT FT %: 181 Hall SC FT FT %: 181 Hall SC FT FT %: 181 Hall SC FT FT FT %: 181 Hall SC FT FT FT FT %: 181 Hall SC FT FT FT FT FT FT FT FT FT FT FT FT FT F	1 1 c g	27917000	2nd Hatt 2nd Hatt FGA 7 10 11 2 1 4 0 0 0 0	F 10744000	FTA 2 0 7 6 4 0 0	REB / 4 / 3 / 5 / 0	PF / 3 / 4 / 0 /	2.2 43 TP 5 14 25 18 0	A 6 3 1 4	TO 2 5	ball unds_ BLK	s 1	37 37 37 37 37 37 37

SITOPS (Last Name, First) - Final-	FG	FGA	Harov	FTA	HEE.	Chape	TP	1.5	A	10	6	9	8:
ONC. Chaper Pill		-	5		HEB			- 11-			- 3	\simeq	
DONERTY, Matt 1	#	7		5	1	2	13		3	3	-4	3	-8
JORTHY, James 1	6	10	2	3	5	2	14	H	4	2	2	-	-
PERKINS, Sam C	4	8	5	5	2	4	/3		2	4	3_		38
BLACK, Jimmy 9	#	5	3	#	3	2	11	- -	10	1	0	2	18
JORDAN, Mike 9	5	9	5	2	1	2	15	11-	2	2	0	2	30
BRUST, Cheis	0	0	0	0	0	0	0	- -	0	2	0	0	1
PETERSON, Buss	1	2	0			0	2	41	0	0	-	0	8
BRADDOCK, Jim	0	0	0	0	0	0	0	1	0	٥	0	0	2
BARLOW, leb	1			0	0	0	2	- -	0	0	0	0	2
EXUM, Cocil	0	-	0	0	0	0	0	11	0	0	D	0	2
MARTIN, Warren	0	0		0	0	0		-11-	0	0	0	0	1
ROBINSON, Lynned	0	0	0	i	0	0	0	11-	0	/	0	0	1
What for her death and the Table			1			ļl		1					
TEAM REBOUNDS (Included in Totals)					2						-		
FG %: 1st Hait 16/2 U -		44			20		70		21	13	5	5	200
	-	,											
Villarova	FG	FGA	FT	FTA	REB	PF	TP][A	TO	BLK	8	MIN
YOWARD, Agron 1	3	5	0	0	0	3	6		0	0	0	0	18
PINCKNEY, Ed 1	3	5 13	2	0	10	3	18		0	3	0	2	18 39
PINCKNEY Ed 1 FINONE, John C	3 8 6	5 13 11	2 2	0 4 3	0 10 6	6	18		0 0	3 2	0	2	18 39 37
VOWARD, Agron 1 PINCKNEY, Ed 1 FINONE, John C GRANGER, Stewart	3 8 6 2	5 13 11 8	2 2	0 4 3 0	0 10 6	(G) 3(G) #	18 14 4		0 0 4	0 3 2 4	0 0	0 2 1 0	18 39 37 35
VOWARD, Agron 1 PINCKNEY, Ed 1 PINONE, John C GRANGER, Stewart9 McCLAIN, Droynes	3 8 6 2 2	531189	2 2 0	0 4 3 0 0	0 10 6 1 2	(G) 3/(G) # 3	18 14 4	The second secon	0 0 4 6 0	3 2 4	0 0 0	0 2 1 0 0	18 39 37 35 21
VOWARD, Acron 1 PINCKNEY, Ed 1 PINONE, John C GRANGER, Steward Mc CLAIN, Dwaynes ODBRS, Frank	3 8 6 2 2 1	531805	0 2 2 0 0	0 4 3 0 0 2	0 10 6 1 2 1	(G) 37 (G) 44 33 0	6 18 14 4 4	The second secon	0 0 4 6 0 1	032410	0 0 1	0 2 1 0 0	18 39 37 35 21 18
VOWARD, Acron 1 PINCKNEY, Ed 1 PINONE, John C GRANGER, Stewart9 McCLAIN, Dwaynes DOBBS, Frank McLAIN, Gary	3 8 6 2 2	5318552	0 2 2 0 0 2 0 2	0 4 3 0 0 2	0 10 5 1 2 1	(G) 3 (G) 4 3 0 0	6 18 14 4 4 4	The second secon	0 0 4 6 0 1 0	3 2 4	0 0 0 1 0 0	0 2 1 0 0 0	18 39 37 35 21 18 6
VOWARD, Agree 1 PINGKNEY, Ed 1 PINGKNEY, Ed 1 GRANGER, Stewarto Mc CLAIN, Durayme COBBS, Frank Mc LAIN, Gary MULOUN, Mike	3 8 6 2 2 1 2 1	53185522	0 2 2 0 0 2 0 0 0 0 0 0 0 0 0 0 0 0 0 0	0 4 3 0 0 2 0	0 10 6 1 2 1 0 3	3 3 4 3 0 0 2	6 18 14 4 4 4 4		0 0 4 6 0 1 0 1	03241021	0 0 0 1 0 0	0 2 1 0 0 0 0 0	18 39 37 35 21 18 6 21
VOWARD, Agree 1 PINGENEY, Ed 1 PINONE, John C GRANGER, Stevast9 MSCHAIN, Durynes DOBBS, Frank MELAIN, Gary MULDUN, MIKE SIERRY, Jeff	3 8 6 2 2 1 2 1 0	5311875220	0 2 2 0 0 2 2 0 0 0 0 0	0 4 3 0 0 2 0	0 10 6 1 2 1 0 3 0	3 3 4 3 0 0 2 0	6 18 14 4 4 4 2 0		0 0 4 6 0 1 0 1 0	0 3 2 4 1 0 2 1 0	0 0 0 0 0 0 0	0 2 1 0 0 0 0 0 0	18 39 37 35 21 18 6 21 2
VOWARD, Agree 1 PINEKMEY, Ed 1 PINONE, John C GRANGER, Stevato McCLAIN, Deryneo DOBRS, Frank McLAIN, Gary MULQUIN, Mike SIERRY, Jaff SICES, John	3 8 6 2 2 1 2 1 0 1	5318752201	0 2 2 0 0 2 0 0 0 0	0 4 3 0 0 2 0 0 0	0 10 6 1 2 1 0 3 0	3 3 9 4 3 0 0 2 0	6 18 14 4 4 2 0 2		0 0 4 6 0 1 0 1 0 0	0324102100	0 0 0 0 0 0 0 0	0 2 1 0 0 0 0 0 0 0	18 39 37 35 21 18 6 21 2
VOWARD, Agree 1 PINGKNEY, Ed 1 PINONE, John C GRANGER, Stevast9 McCLAIN, Durynes DOBBS, Frank McLAIN, Gary MULDUN, Mike SIERRY, Jaff	3 8 6 2 2 1 2 1 0	5311875220	0 2 2 0 0 2 2 0 0 0 0 0	0 4 3 0 0 2 0	0 10 6 1 2 1 0 3 0	3 3 4 3 0 0 2 0	6 18 14 4 4 4 2 0		0 0 4 6 0 1 0 1 0	0 3 2 4 1 0 2 1 0	0 0 0 0 0 0 0	0 2 1 0 0 0 0 0 0	18 39 37 35 21 18 6 21 2
VOWARD, Agree 1 PINEKMEY, Ed 1 PINONE, John C GRANGER, Stevato McCLAIN, Deryneo DOBRS, Frank McLAIN, Gary MULQUIN, Mike SIERRY, Jaff SICES, John	3 8 6 2 2 1 2 1 0 1	5318752201	0 2 2 0 0 2 0 0 0 0	0 4 3 0 0 2 0 0 0	0 10 6 1 2 1 0 3 0	3 3 9 4 3 0 0 2 0	6 18 14 4 4 2 0 2		0 0 4 6 0 1 0 1 0 0	0324102100	0 0 0 0 0 0 0 0	0 2 1 0 0 0 0 0 0 0	18 39 37 35 21 18 6 21 2
VOWARD, Agree 1 PINEKMEY, Ed 1 PINONE, John C GRANGER, Stevato McCLAIN, Deryneo DOBRS, Frank McLAIN, Gary MULQUIN, Mike SIERRY, Jaff SICES, John	3 8 6 2 2 1 2 1 0 1	5318752201	0 2 2 0 0 2 0 0 0 0	0 4 3 0 0 2 0 0 0	0 10 6 1 2 1 0 3 0	3 3 9 4 3 0 0 2 0	6 18 14 4 4 2 0 2		0 0 4 6 0 1 0 1 0 0	0324102100	0 0 0 0 0 0 0 0	0 2 1 0 0 0 0 0 0 0	18 39 37 35 21 18 6 21 2
VOWARD, Acron 1 PINCKNEY, Ed 1 PINONE, John C GRANGER, Stevasto McCLAIN, Deryneo DOBBS, Frank McLAIN, Gary MULQUIN, Mike SIERRY, Jaff SICES, John	3 8 6 2 2 1 2 1 0 1	5318752201	0 2 2 0 0 2 0 0 0 0	0 4 3 0 0 2 0 0 0	0 10 6 1 2 1 0 3 0	3 3 9 4 3 0 0 2 0	6 18 14 4 4 2 0 2		0 0 4 6 0 1 0 1 0 0	0324102100	0 0 0 0 0 0 0 0	0 2 1 0 0 0 0 0 0 0	18 39 37 35 21 18 6 21 2
VOWARD, AGOOD PINCKNEY, Ed 1 PINCONE John GRANGER, Stevant9 Mc SLAIN, Dwayne9 OBBRS, Frank MC LAIN, Gary MULOUN, MIKE SIERRY, Jaff SICES, John L UTSCHAUNIG, Martin	3 8 6 2 2 1 2 1 0 1	531187522011	0 2 2 0 0 2 0 0 0 0 0 0	0 4 3 0 0 2 0 0 0	0 10 8 1 2 1 0 3 0	3 3 9 4 3 0 0 2 0	6 18 14 4 4 4 2 0 2 2		0 0 4 6 0 1 0 1 0 0	0324102100	0 0 0 0 1 0 0 0 0 0 0 0 0	0 2 1 0 0 0 0 0 0 0 0	18 39 37 35 21 18 6 21 2
VOWARD, AGOOD 1 PINCKNEY, Ed 1 PINCONE, John 1 GRANGER, Jewart 9 Mc CLAIN, Dwayne 9 DOBBS, Frank MC LAIN, GARY MUL QUIN, MIKE SIERRY, Jake SIERRY, John L UTSCHAUMIG, Madin	3 8 6 2 2 1 2 1 0 1	5 13 11 8 7 5 2 0 1	0 2 2 0 0 2 0 0 0 0 0	0 0 0 0 0 0 0 0	0 10 6 1 2 1 0 0 0	3 3 4 3 0 0 2 0 0	6 18 14 4 4 2 0 2 2 2 2	49	0 0 0 0 0 0 0 0 0	2 3 2 4 1 0 0 0	0 0 0 0 0 0 0 0 0 0 0 0	0 2 1 0 0 0 0 0 0	18 39 37 35 21 18 6 21 2 2
VOUJARD, Agree 1 PINGENEY, Ed 1 PINONE Jehn C GRANGER, Stewart9 McCLAIN, Dwayne9 DOBRS, Frank MCLAIN, Gary MULQUIN, MIKE SIERRY, Jeff 5/CE5, Jehn LUTSCHAUMG, Medin TOTALS FG8: 18 Half 10/27	3 8 6 2 2 1 2 1 0 1 1	5 13 11 8 7 5 2 0 1 1	0 2 2 0 0 2 0 0 0 0 0	0 0 0 0 0 0 0 0	0 6 1 2 1 0 0 0 0	3 3 4 3 0 0 2 0 0	6 18 14 H H 2 D 2 2 2 D 555 - 19 - 1	49	0 0 0 0 0 0 0 0 0	2 4 1 0 0 0 0	O O O O O O O O O O O O O O O O O O O	0 2 1 0 0 0 0 0 0 0 0 0 0 0 0 0 0 0 0 0	18 39 37 35 21 18 6 21 2 2



1982 Sweet 16 vs. Alabama 1982 2nd Round vs. James Madison 1981 National Championship vs. Indiana 1981 National Semifinal vs. Virginia

DRS (Lest Name, First) - Final -	, ,	SCOR					ite Co)			MA	"2	74
W. M.C. C.M.	FG	FGA	FT	FTA	REB	PF	TP	A	τo	BUE		
DONERTY, MANY	5	9	4	4	2	2	16	9		A	0	
WORTHY James !	-	11	8	8	18	3	16	3	3	0	0	
PERKINS Sam 0	5	8	5	7	5	2	15	7	1	0	1	17
BLACK Jimmy 9	6	2	1	4	2	7	14	6	4	0	0	10
JORDAN MIKE 9	3	6	5	5	3	4	11	3	2	0	1	33
PETER SON Buzz	1	1	0	1	1	1	2	0	0	0	1	2
BARLOW, Jeh	0	0	0	0		0	0	0	0	0	0	3.
BRUST, Chale	0	1	0	0	1	1	0	0	1	0	0	5
BRAD DOCK, Jim	0	0	Q	0	0	0	0	1	0	0	0	2
MARTIN, Warren	0	0	8	0	0	0	0	0	1	0	0	1
EXUM. Coall	0	0	0	0	0	0	0	0	0	0	0	1
		-	-	-				\vdash	-	-	-	H
		-					-	-		_	_	Н
					-							
TEAM REBOUNDS (Included in Totals)					2				_		_	_
TOTALS FO %: 1st Net 1572 8	535	2nd Ha	1 9/	15-6	25	14 ame 2	4/43	-538			3	24
TOTALS FG %: 1st Half _/5/2.5-	535	2nd Ha	1 9/	15-6	25	lame 2	4/43 4/8/-	-538			3	2.6
TOTALS FG %: 1st Half _/5/28 - FT %: 1st Half _/////// A // Line A	535 91. L	2nd Ha 2nd Ha	15/	19-6	25	ame 2	4/43	53.1 83.1	Dead Rebo	bell unde_	3	2.4
TOTALS FG %: 1st Half _/5/2.5-	535 91, L FG	2nd Ha 2nd Ha FGA	9/ 15/	15-6 19-7 FTA	2.5 8.7 G	pr	4/43 4/8/-	538 83.9	Dead Rebo	bell unds_ BLK	3	2.4 9
TOTALS FG %: 1st Hall _15/2 \$ - FT %: 1st Hall _1/_/B- A la bama LUIND HAM, C 166 1	535 91. L FG 2	2nd Ha 2nd Ha FGA	9/ 15/ FT 2	15-6 13-7 FTA 2	25 20 0 8.7 0 REB	ame 2	4/8/- 1P	558 81.1 A	Dead Rebo	BLK	8	2.6 2.6 3.6
TOTALS FO %: 1st Hell 1/5/28- FT %: 1st Hell 1//B- A la be been A) NO NAM, a); (£ 1 PNILLIPS, Edd) e1	535 91.6 FG 2 7 6	2nd Ha 2nd Ha FGA #	9/ /5/ 2 2	7-6-7 7-7 FTA 2 4 0	25 8.7 G REB 2	pr	# /# 3 4/%/ - TP 6	55.1 81.1 0	Dead Rebo	BLK	8 0	4 24
TOTALS PO %: 101 Half _/5/23* FT %: 101 Half _/5/23* A]L BARDA WIND HAM _ CJIE! 1 PULLIPS _ Edd c 1 HURT _ Bobb _ Lee*	535 91. L FG 2 7	2nd Ha 2nd Ha FGA #	9/ /5/ 2 2	75-6 75-7 FTA 2 4	25 8.7 G REB 2 2	PF 2	#/#3 6/8/- 1P 6 /6 /2	A 0 0	Dead Rebo	BLK 0	8 0	4 24
TOTALS FOR SEA HAM 15/23 FOR SEA HAM 11/12 A LA BAMAA LOUIS ENTRY SEA HAM 11/12 WIND HAM, 2/166 1 WINT, BOALD, Lee WINT, BOALD, Lee WINT, EALL CA	535 91.6 FG 2 7 6	2nd Ha 2nd Ha FGA # 9 8 /3 6	9/ /5/ 2 2	7-6 7-7 FTA 2 # 0 2	25 8.7 G REB 2 2	PF 2 3 3 3 3 3	15 16 12 10 7 10	A 0 0 0 H 1 b	Dead Rebo	BLK 0 0	8 0	4 24
TOTALS FOR SITE HER 15/23 FOR SITE HER 11/18- A IN BERNAL CITE 1 PHILLIPS, Eddie 1 HURT, Bobb, Lees WHATLEY, Emply DEVIS, MIKE 9 REURROSOM, Evia NULLIPARISOM, Evia	535 91.6 2 7 6 4	2nd Ha 2nd Ha FGA 4 9 8 /3 /3 3	9/15/ FT 2 2 0 2 1 0	FTA 2 4 0 2 2	25 8.7 G REB 2 2 3 2 1	PF 2 3 3 3	15 16 12 10 7	A 0 0	Dead Rebo	BLK Ø Ø	8 0	140 Q
TOTALS PO %: 101 Half 15723 PT %: 101 Half 15723 PT %: 101 Half 11/18 A labama billo Ham, clift 1 PNIL 1185, Eddie 1 HURT, Bolb, Lee UMATLEY, Eaning DEUTS, Mike 9	535 91.6 2 7 6 4	2nd Ha 2nd Ha FGA # 9 8 /3 6	9/15/ FT 2 2 0 2	7-6 7-7 FTA 2 # 0 2	25 20 8.7 8 2 2 2 8 2	PF 2 3 3 3 3 3	15 16 12 10 7 10	A 0 0 0 H 1 b	Dead Rebo	BLK Ø Ø	8 0	140 Q
TOTALS FOR SITE HER 15/23 FOR SITE HER 11/18- A IN BERNAL CITE 1 PHILLIPS, Eddie 1 HURT, Bobb, Lees WHATLEY, Emply DEVIS, MIKE 9 REURROSOM, Evia NULLIPARISOM, Evia	535 91.6 2 7 6 4	2nd Ha 2nd Ha FGA 4 9 8 /3 /3 3	9/15/ FT 2 2 0 2 1 0	7-6 7-7 FTA 2 # 0 2	25 8.7 G REB 2 2 3 2 1	PF 2 3 3 3	15 16 12 10 7 10	A 0 0 0 H 1 b	Dead Rebo TO J J	BLK Ø Ø Ø Ø	8 0	140 Q
TOTALS FOR SITE HER 15/23 FOR SITE HER 11/18- A IN BERNAL CITE 1 PHILLIPS, Eddie 1 HURT, Bobb, Lees WHATLEY, Emply DEVIS, MIKE 9 REURROSOM, Evia NULLIPARISOM, Evia	535 91.6 2 7 6 4	2nd Ha 2nd Ha FGA 4 9 8 /3 /3 3	9/15/ FT 2 2 0 2 1 0	7-6 7-7 FTA 2 # 0 2	25 8.7 G REB 2 2 3 2 1	PF 2 3 3 3	15 16 12 10 7 10	A 0 0 0 H 1 b	Dead Rebo TO J J	BLK Ø Ø Ø Ø	8 0	140 Q
TOTALS FO SCIOLING 15/23 FO SCIOLING 15/23 FO SCIOLING 15/23 FO SCIOLING 11/18 A la bena billio Ham, cjiet 1 PHILLIPS, Eddie 1 HURT, Sobb, Leec WMATLEY, Emois DAVIS, Mike 9 RECHARDSON, Evia MILLIAMS, Teary LOCKETT, Phillip	535 91.6 2 7 6 4	2nd Ha 2nd Ha FGA 4 9 8 /3 /3 3	9/15/ FT 2 2 0 2 1 0	7-6 7-7 FTA 2 # 0 2	25 20 8.7 8 2 2 3 2 1 0 1 3	PF 2 3 3 3	15 16 12 10 7 10	A 0 0 0 H 1 b	Dead Rebo TO J J	BLK Ø Ø Ø Ø	8 0	140 Q
TOTALS FO %: 101 Hall 15/23 FT %: 101 Hall 15/23 FT %: 101 Hall 11/18 A la bama billo Hall, Eight 1 PNIL 1185, Edd 1 e 1 HURT, Bobb, Leec WMATLEY, Employ OB UIS, Mike 9 RICHARDSON, Enia WILL 1AMS, Temporal LOCKETT, Phillip TEAH REDOUNDS (Included in Totals)	535 9/16 2 7 6 4 3 5 1	2nd Ha 2nd Ha FGA FGA 73 6 7 3	9/1 157 2 2 2 2 1 0 2 1	7-4-7 17-7 FTA 2 4 0 2 0 6	25 20 8.7 6 8.2 2 3 2 1 0 1	PF 2 3 3 3 3 3 3 3	# 16 3 4/2/- TP 6 16 1/2 10 7 10 2	0000	Deading Rebo	bell unds SLK Ø O O O / O O	3 8 0 0 0 0 2 0 0 0 0 0 0	34 34 34 34 A
TOTALS FOR SEIGH HAS JOJES FOR SEIGH HAS JUJES A JA BARRA LAND HAMM, CJIEF 1 WHAT JACK Lee' WHAT JEN BARRA 9 ALENAROSOM, E JIE WILLIAMS, TERRY LOCKETT, Phillip TEAM REBOUNDS (Included in Totals) TOTALS	535 9/16 17 6 4 3 5 1	2nd Ha 2nd Ha FGA # 9 8 /3 6 7 3 3	9/1 157 157 2 2 0 2 1 0 4	15-6-17-17-17-17-17-17-17-17-17-17-17-17-17-	25 7 6 REB 2 2 1 3 3 3 3 3 3 3 3 3 3 3 3 3 3 3 3 3	PF 2 S 3 3 3 3 5 5 S	# 143 4/2/- # 6 1/2 1/0 7 1/0 2 6	0 0 0 0 H	Deading Rebo	bell unds SLK 6 0 0 0 0 / 0 0 0 0 0 0 0 0 0 0 0 0 0 0	3 8 0 0 0 0 2 0 0 0 0 0 0	34 34 34 34 A
TOTALS FO %: 101 Hall 15/23 FT %: 101 Hall 15/23 FT %: 101 Hall 11/18 A la bama billo Hall, Eight 1 PNIL 1185, Edd 1 e 1 HURT, Bobb, Leec WMATLEY, Employ OB UIS, Mike 9 RICHARDSON, Enia WILL 1AMS, Temporal LOCKETT, Phillip TEAH REDOUNDS (Included in Totals)	535 9/16 17 6 4 3 5 1	2nd Ha 2nd Ha FGA # 9 8 /3 6 7 3 3	9/1 157 157 2 2 0 2 1 0 4	15-6-17-17-17-17-17-17-17-17-17-17-17-17-17-	25 7 6 REB 2 2 1 3 3 3 3 3 3 3 3 3 3 3 3 3 3 3 3 3	PF 2 S 3 3 3 3 5 5 S	# 143 4/2/- # 6 1/2 1/0 7 1/0 2 6	0 0 0 0 H	Deading Rebo	bell unds SLK 6 0 0 0 0 / 0 0 0 0 0 0 0 0 0 0 0 0 0 0	3 8 0 0 0 0 2 0 0 0 0 0 0	34 34 34 A

	/											١.,	2	i
	ICIAL NCAA BASKE FORS (Lest Name, First)	TBALL Second						1982	Site_Char			IAL !		_
4	JAMES MADISON	DECOLLO	FG	FGA	FT	FTA	REB	2F	TP	I A	TO	BLK	s	T
22	JACKSON, Darrell	í	2	2	1	3	a	2	5	10	1	0	0	t
30	TOWNES, Linton	<u> </u>	5	10	د	2	1	4	12	3	1	0	0	t
40	RULAND, Dan	G	4	10	0	0	6	4	12	H	-	0	0	t
-	FISHER, Charles	9	5	6	2	2	0	2	12	H	3	0	4	t
14	DUPONT, David	9	2	4	0	0.	5	3	4	4		-	0	t
10	KEYS, Troy		-	-	-	-	-			1	17	Ť	-	t
20	MASLOFF, Jimmy		4								1	_	-	t
25	STEELE, Derek		0	2	2	2	2	3	2	3	4	0	0	t
32	BRADLEY, Keith		1	3	1	a	5	4	3	0	1	0	0	t
33	BOLER, Woody		0	0	0	0	0	0	0	0	1	,	0	ť
34	MOSTEN, Greg			-	-					1	+		-	t
42	DONOROE, Bob									-	+		-	t
-							0-5				_		_	t
-+							D. 16				_		_	t
-	TEAM REBOUNDS (Included	in To as)	PIS. AFI	ER TO-						_				_
7	TOTALS		21	31	8	11	22	22	50	la.	15	0	4	1
	PT W. Lat Made	6-7 .0	6.2	Ond Had				ieme		727	Dead		a	
-		6-1.6	FG	2nd Hal	FT FT		REB		8-11 .	727 A	Rebo	unds_		T
-	E FT %: 1st Haif	6-1.6				2.2	1.000 G	PF	8-11 . TP		TO	BLK	s	+
No.	1998TH Carolina		FG	FGA	FT	FTA 3	REB	PF 3	8-11 . TP 5	A	TO 3	unds_	s	I
No. 44 52	MONTH Carolina DOHERTY, Matt		FG 2	FGA (FT	g 2 FTA	REB 2	PF	8-11 . TP . 5	A 2	TO 3	BLK	S	
No. 44 52 41	DOHERTY, Matt WORTHY, James	- <u>†</u>	FG 2 4 7	FGA (FT I	FTA 3 8	REB 2 4	PF 3	8-11 . TP . 5 . 15 .	A 2 1 2	TO 3	BLK	S	
	MOSTH Carolina DOHERTY, Matt WORTHY, James PERKINS, Sam	f f c	FG 2 4	FGA (FT 1 1 3	3 8 6	REB 2	PF 3 2 2 4	8-11 . TP . 5 . 15 . 17 .	A 2	TO 3 3 4 0	BLK 0	S	
No. 44 52 41 21	499XTH Carolina DOHERTY, Matt WORTHY, James PERKINS, Sam BLACK, Jimmy	f t c g	7 4	FGA (7 13 4	FT 1 1 3 1	FTA 3 8	REB 2 4	PF 3 2 2	8-11 . TP . 5 . 15 .	A 2 1 2 4	TO 3 3 4	BLK 0 1	1 1 2	
No. 44 52 41 21 23	MOSTH Carolina DOHERTY, Matt WORTHY, James PERKINS, Sam BLACK, Jimmy JORDAY, Michael	f t c g	7 4	FGA (7 13 4	FT 1 1 3 1	3 8 6	REB 2 4 10	PF 3 2 2 4	8-11 . TP . 5 . 15 . 17 .	A 2 1 2 4	TO 3 3 4 0	BLK 0 1 0 0	1 1 2	
No. 44 52 41 21 23 4	INSTH Carolina DOHERTY, Matt WORTHY, James PERKINS, Sam BLACK, Jimmy JORDAM, Michael ROBINSON, Linwood	f t c g	FG 2 4 7 4 3	FGA (7 13 4 8	1 1 2 3 1	8 3 8 6 4 2	REB 2 4	PF 3 2 2 4 2 0	8-11 . TP . 5 . 15 . 17 . 9 .	A 2 1 2 4 0	TO 3 3 4 0 a	BLK 0 1	S 1 1 2 0	
No. 44 52 41 21 23 4 22	MORTH Carolina DOHERTY, Matt WORTHY, James PERKINS, Sam BLACK, Jimmy JORDAM, Michael ROBISSON, Linwood PETERSON, Buzz	f t c g	FG 2 4 7 4 3	FGA (7 13 4 8	FT 1 2 3 1 0 0	8 6 4 2 0	REB 2 4 10 0 1	PF 3 2 2 4 2	8-11 . TP . 5 . 15 . 17 . 9 .	A 2 1 2 4 0	TO 3 3 4 0 2 0	BLK 0 1 0 0 0	S I I 2 0	
No. 44 52 41 21 23 4 22 24	MONTH Carolina DOHERTY, Matt WORTHY, James PERKINS, Sem BLACK, Jimmy JORDA'M, Michael ROBINSON, Linwood PETERSON, Buzz BRADDOCK, Jim	f t c g	FG 2 4 7 4 3	FGA (7 13 4 8	FT 1 2 3 1 0 0	8 6 4 2 0 0	REB 2 4 10 0 1	PF 3 2 2 4 2 0	8-11 . TP . 5 . 15 . 17 . 9 .	A 2 1 2 4 0	TO 3 3 4 0 2 0	BLK 0 1 0 0 0	S I I 2 0	
No. 44 52 41 21 23 4 22 24 32	JOSETH Carolina DOHERTY, Matt MORTHY, Mames PERKINS, Sam BLACK, Jimmy JORDAN, Michael ROBIJSON, Linwood PETESON, Buzz BALDEOK, Jim BROWNLEE, John	f t c g	FG 2 4 7 4 3 3	FGA (7 13 4 8 0 0	1 1 2 3 1 0 0 0 0 0	8 3 8 6 4 2 0 0	REB 2 4 16 0 1	PF 3 2 2 4 2 0 2	8-11 . TP	A 2 1 2 4 0	70 3 3 4 0 2	BLK 0 1 0 0 0	S 1 1 1 2 0 0 0	
No. 44 52 41 21 23 4 22 24 32 43	IGENTH Carolina DOHERTY, Matt WORTHY, James PERKINS, Sem BLACK, Jimmy JORDAY, Michael ROBISSON, Linwood PETERSON, Buzz BJADDOCK, Jim BARLOW, Jeb BARLOW, Jeb	f t c g	FG 2 4 7 4 3 0 0	FGA (7 13 4 8 0 0 0	1 1 3 1 0	8 3 8 6 4 2 0 0	REB 2 4 10 0 1 0 2	PF 3 2 2 4 2 0 2 0 0	8-11 . TP	A 2 1 2 4 0 0 1 1 0 0	70 3 3 4 0 2	BLK o i o o	S 1 1 2 0 0 0 0	
No. 44 52 41 21 23 4 22 24 32 43 45	MORTH Carolina DOHERTY, Matt MORTHY, James PERKINS, Sam BLACK, Jimmy JORDAY, Michael ROBINSON, Linwood PETERSON, BLEE BAADDOCK, Jim BROMNLEE, John BARLOW, Jeb ERUST, Chris EXUM, Cecil	f t c g	FG 2 4 7 4 3 0 0	FGA (7 13 4 8 0 0 0	1 1 3 1 0	8 3 8 6 4 2 0 0	REB 2 4 10 0 1 0 2	PF 3 2 2 4 2 0 2 0 0	8-11 . TP	A 2 1 2 4 0 0 1 1 0 0	70 3 3 4 0 2	BLK o i o o	S 1 1 2 0 0 0 0	
No. 44 52 41 21 23 4 22 24 32 43 45	MORTH Carolina DOHERTY, Matt MORTHY, James PERKINS, Sam BLACK, Jimmy JORDAY, Michael ROBINSON, Linwood PETERSON, BLEE BAADDOCK, Jim BROMNLEE, John BARLOW, Jeb ERUST, Chris EXUM, Cecil	f t c g	FG 2 4 7 4 3 0 0	FGA (7 13 4 8 0 0 0	1 1 3 1 0	8 3 8 6 4 2 0 0	REB 2 4 10 0 1 0 2	PF 3 2 2 4 2 0 2 0 0	8-11 . TP	A 2 1 2 4 0 0 1 1 0 0	70 3 3 4 0 2	BLK o i o o	S 1 1 2 0 0 0 0	
No. 44 52 41 21 23 4 22 24 32 43 45 50	IMBRIE Carolina DOHERTY, Matt WORTHY, James PERKINS, Sam BLACK, Jimmy JORDAN, Michael ROBISSON, Linwood PETERSON, BEEZ BAUDDOCK, Jim BARLOW, Jeb BRUST, Chris EXUM, Oeell MAKECRIEN, Timo	f 1 c g g g	FG 2 4 7 4 3 0 0 0 0	FGA (7 13 4 8 0 0 0 0 0 0 0 0 0 0 0 0 0 0 0 0 0 0	FT 1 2 3 1 0 0 0 0 0 0 0 0 0 0 0 0 0 0 0 0 0 0	8 4 2 0 0	REB 2 4 10 0 1 0 2	PF 3 2 2 4 2 0 0 0 0	8-11 . TP	A 2 1 2 4 0 0 1 1 0 0	70 3 3 4 0 0	BLK o i o o o	S 1 1 2 0 0 0 0 0 0 0 0 0	
No. 44 52 41 21 23 4 22 24 32 43 45 50	JOSETH Carolina DOHERTY, Matt MORENTY, Mames PERKINS, Sam BLACK, Jimmy JORDAM, Michael ROBIJSON, Linwood PETERSON, Buzz BIADDOCK, Jim BROWNLEE, John BARLOW, Jeb BRUST, Chris EXUM, Geeil MARKSONEN, Timo MARKINEN, Timo MARKINEN, Timo	f 1 c g g g	FG 2 4 7 4 3 0 0 0 0 0 0 0 0 0 0 0 0 0 0 0 0 0 0	FGA (7 13 4 8 0 0 0 0 0 0 0 0 0 0 0 0 0 0 0 0 0 0	FT 1 2 3 1 0 0 0 0 0 0 0 0 0 0 0 0 0 0 0 0 0 0	8 4 2 0 0 0	REB 2 4 10 0 1 0 0 0 0 0 0 0 0 0 0 0 0 0 0 0	PF 3 2 2 4 2 0 0 0 0	8-11 . TP	A 2 1 2 4 0 0 1 1 0 0	70 3 3 4 0 0	BLK o i o o o	S 1 1 2 0 0 0 0 0 0 0 0 0	
No. 44 52 41 21 23 4 22 24 32 43 45 50	JOSETH Carolina DOHERTY, Matt MORENTY, James PERKINS, Sam BLACK, Jimmy JORDAM, Michael ROBINSON, Linwood PETENSON, Buzz BRADDOCK, Jim BROWNLEE, John BRKLDW, Jeb BRUST, Chris EXUM, Geeil MAXEGOREN, Timo HARTIN, Varrem TEAM RESPUNDS (In Jude TOTALS FG %: 1st 1 aff.	f f c g g g lin Totals) {	FG 2 4 7 4 3 3 0 0 0 0 0 0 0 0 0 0 0 0 0 0 0 0 0	FGA (7 13 4 8 0 0 0 60 7 25 2nd Hall	FT 1 2 3 1 0 0 0 0 0 0 0 0 0 0 0 0 0 0 0 0 0 0	a 2 FTA 3 8 4 2 0 0 7,0 2 23 6 4	REB 2 4 10 0 1 1 0 0 0 0 0 0 0 0 0 0 0 0 0 0	PF 3 2 2 4 2 0 0 0 0 0 0 0 0 0 0 0 0 0 0 0 0	8-11 . TP . S . 15 . 17 . 7 . 4	0 0 0	70 3 3 4 0 0 0 0 0 0 0 0 0 0 0 0 0 0 0 0	BLK o i o o o ball	0 0 0	
No. 44 52 41 21 23 4 22 24 43 45 50 51 54	JOSETH Carolina DOHERTY, Matt WORTHY, James PERKINS, Sam BLACK, Jimmy JORDAM, Michael ROBISSON, Linwood PFT.ZESON, Buzz BRADDOCK, Jim BROWLEE, John BRUST, Chris EXUN, Geeil MAXIONEN, Timo MARTIN, Jarrem TEAM REBYJUNDS (Inc. Jud TOTALS FG %: 1st] aff FT %: 1st aff FT %: 1st aff FT %: 1st aff	f t c g g g lin Totals) (13-22-5-7	FG 2 4 4 7 7 4 4 3 0 0 0 0 0 0 0 0 0 0 0 0 0 0 0 0 0	FGA (7 13 4 8 0 0 0 0 2 RR 10- 35 2nd Hall	FT 1 2 3 1 0 0 0 0 0 0 0 0 0 0 0 0 0 0 0 0 0 0	g 2 FTA 3 3 6 4 2 0 0 0 7,0/2 23 -[6,4]	REB 2 4 10 0 1 1 0 0 0 0 0 0 0 0 0 0 0 0 0 0	PF 3 2 2 4 2 0 0 0 0 0 0 0 0 0 0 0 0 0 0 0 0	8-11 . TP . 5 . 15 . 17 . 9	0 0 0	70 3 3 4 0 0 0	BLK o i o o o ball	S I I A O O O O O O O O O	
No. 44 52 41 21 23 4 22 24 43 45 50 51 54	JOSETH Carolina DOHERTY, Matt MORENTY, James PERKINS, Sam BLACK, Jimmy JORDAM, Michael ROBINSON, Linwood PETENSON, Buzz BRADDOCK, Jim BROWNLEE, John BRKLDW, Jeb BRUST, Chris EXUM, Geeil MAXEGOREN, Timo HARTIN, Varrem TEAM RESPUNDS (In Jude TOTALS FG %: 1st 1 aff.	f t c g g g lin Totals) (13-22-5-7	FG 2 4 4 7 7 4 4 3 0 0 0 0 0 0 0 0 0 0 0 0 0 0 0 0 0	FGA (7 13 4 8 0 0 0 0 2 RR 10- 35 2nd Hall	FT 1 2 3 1 0 0 0 0 0 0 0 0 0 0 0 0 0 0 0 0 0 0	g 2 FTA 3 3 6 4 2 0 0 0 7,0/2 23 -[6,4]	REB 2 4 16 0 1 1 0 2 0 0 1 1 2 0 0 1 1 2 0 0 1 1 2 0 0 1 1 2 0 0 1 1 2 1 2	PF 3 2 2 4 4 2 0 0 0 0 0 0 0 0 0 0 0 0 0 0 0	8-11 . TP . S . 15 . 17 . 7 . 4	A 2 1 2 4 0 0 0 0 0 0 0 0 0 0 0 0 0 0 0 0 0 0	70 3 3 4 0 0 0 0 0 0 0 0 0 0 0 0 0 0 0 0	BLK o i i o o o o ball	S I I A O O O O O O O O O	

C KITCHEL, TED 2 TURNER, LANDO TOLBERT, RAY 1 THOMAS, I SIAH WITTMAN, RANDY	1 0 5331 c	0	1		FTA		PF	TP					
Z TURNER, LANDO. TOLBERT, RAY I THOMAS, I SIAH WITTMAN, RANDY	N 5331			0	0	0	3	0					-
TOLBERT, RAY I THOMAS, I SIAH WITTMAN, RANDY	c	5	8	2	2	10	(5)	12	 	2		7	244
HUITTMAN, RANDY		1	4	3	6	11	0	6	1-	2	1	2	HO
WITTMAN, RANDY	g	8	17	7	8	2	4	23		3		4	40
4	g	7	/3	2	2	4	2	16		2		-	40
4 RISLEY, STEVE		-	1	3	4	4	7	5	-	,			201
D THOMAS TIM		-	4	0	0	4	5-	7	8	4		7	12/2
O THOMAS, ITM		_										_	-
			-										
TEAM REBOUNDS (Included	in Totals)				_	2							
TOTALS		23	48	17	22	33	17	63	14	14	/	8	20
o. NORTH CAROLINA	,	FG	FGA	FT /	FTA	REB	PF 4	TP	A 2 -	то	BLK	s	MIN 38
WOOD, AL WORTHY, JAMES		3	/3	9	\leq	6	(5)	19	1 4	4	,	7	28
I PERKINS, SAM	20 1	5	8	-	2	6	3	1/	1	5	+	1	39
I PEPPER MIKE	g	3-	5	3-	2	٦,	7	1/	6	2	1	$\frac{\pi}{2}$	2.7
, , , , , , , , , , , , , , , , , , , ,	:51 g	3	J.	6	6	-	(E)	1	6	4		4	36
1 BLACK, Jimmy	0 9	0	<i>'</i>		5	-	6	9	9	7	-		11
4 BUDKO PETE		-	2	0	-	4	5	2	-	1.		_	22
# DOHERTY, MATT	$\overline{}$	_	2	2	5	7	7	5	,	4			11
BRADDOCK, Jim		2	5	2	0	0	0	5		1			31/2
BRUST, CHRIS		-0	7	8	\sim	1	0	$\frac{\omega}{2}$		-			3/2
ZZNN7, ZKIC												_	
TEAM REBOUNDS (Included	in Totals)					0							
TOTALS		20	47	10	16	29	22	50	12-	19	2	9	200
FG %: 1st Half FT %: 1st Half Booker Tur Booker Tur Ken Lauder	1/22 = 4/7 = ner (PA	50.09 57.19 C 10	2nd Hall 2nd Hall	. 9/	26 =		ame	26 9	-	Dead		1	

to NORTH CAROLINA	FG	FGA	FT	FTA	REB	PF	TΡ	A	то	BLK	s	MIN
a WOOD, AL 1	14	19	//	13	10	2	39	1	0			36%
WORTHY JAMES 1	2	8	4	7	3	2	8	7	2/	2	7	40
I PERKINS, SAM 0	4	フ	3	5	9	4	11	7	3	1	7	40
1 PEPPER MIKE 9	0	4	0	0	1	2	0	<u></u>	0			11
BLACK, TIMMY 9	4	6	2	3	/	4	10	4	フノ		2	32
DOMERTY, MATT	0	1	8	9	4	1	8	3	4		7	32
H BRADDOCK, JIM	0	1	0	0	0	0	0	1	0			8
KENNY ERIC	1	1	0	0	1	0	2	0	O			1/2
											_	
TEAM REBOUNDS (included in Totals)					v							
TOTALS	25	47	28	37	31	16	18	11	11	3	5	200
to. VIRGINIA	FG	FGA	FT	FTA	REB	PF	TP	A	то	BLK	3	MIN
3 LAMPJEFF 15 1	7	18	4	7	7	6	18	40	-	-	2	39 23
TORIES. TEREY	3	40	0	0	9	3	2	100	0	3	-	36
DHIM I SUNI KHUPI	4	10	5	0	7	2	8	3	7	٥	+	7.3
IN WILSON, OTHELL 9		13	0	-	3	3	8		3	-	+	-
	5	-	1	0	3	3	4	5	,			36/2
TONES TEPE 9	~)	10	_	-	-,	11
STOKES PICKY	0	2			-	(E)	/3	,	0			25%
STOKES PICKY	5	9	3	30	5	0	13	10	0			17/2
STOKES, RICKY SPAKER, LEE 2:18	_	_	3	3	1	-	75	0				17/2
STOKES, RICKY SPAKER, LEE 2:18	5	9	3	3	2	0	2	0				11/2
TONES, TEPE 0 E STOKES, RICKY E STOKES, LEE E LATTI MORE, LEWIS	5 1	9	3 0	30	2 34	-	2-	0		3	7	200



1981 Elite 8 vs. Kansas State 1981 Sweet 16 vs. Utah 1981 2nd Round vs. Pittsburgh 1980 2nd Round vs. Texas A&M

_	ORS (Last Name, First)	NCAA W					AL BOX	_			SCORE		1 0	١.,
	KANSAS STATE		FG	FGA	FT	FTA	REB	PF	1P 4	3	· TO	BLK	s	M
_	ADAMS, Tyrone		1 2	9	0	<u> </u>	-	1			2		_	2
-	NEALY, Ed		1.6	10	12	0	7	1	12	3	2		3	2
-	REED, Randy		9 6	-	7	(5	4	1	10	2	1		12
+	JANKOVICH, Tim		g /	6	2	4	0	3	4	17	4		<u> </u>	2
-	BLACKMAN, Rolando	******	9 /	17	1	1	10	<u> </u>	21	12	Q		_	3
0	REID, Steve	~	10	14	Q	0	0	4	Q	0	Ó	_	_	Ļ
9	BARTON, Fred		12	14	0	Š	P	2	4	10	/			L
1	GALVAO, Eduardo	-	12	8	10	Ö	1	4_	4	12	0		1	12
4	CRAFT, Les		10	12	0	0	0	0	0	0	0			L
3	MOSIER, Bill		_	-							_			L
0	MARX, John			-										L
4	SALTER, Eric													L
4	PRUDHOE, Greg			-										L
1														L
T	EAM REBOUNDS (Include	d in Total		П.			0			-				_
L	TOTALS		29	69	10	13	30	19	68	17	8	\perp	4	2
	FG %: 1st Half_	40	7	2nd Hal	t <u> </u>	29		ame	420			hall	2	
											Dead			
mi	FT %: 1st Half_	71	00	2nd Ha	if/	000		iame	769		Rebo	unds	2	_
1	FT %: 1st Half_	71	D D FG	2nd Ha	f/	DOC FTA	REB	ame	7 <i>69</i>		Rebo	unds_	s	_ N
T				FGA		-				A 3	Rebo	unds_		-
0	NORTH CAROLINA		FG	FGA	FT /	-		PF 3			Rebo	unds_		3
2	NORTH CAROLINA WOOD, A1 WORTHY, James		FG f /C	FGA / 7		-	REB 17	PF 3	TP 2/	3	TO /	unds_	s	(1)
2	NORTH CAROLINA WOOD, Al WORTHY, James PERKINS, Sam		f /C	FGA / 7	FT /	-	REB 17	PF 3	TP 2/	3	TO /	BLK	s 2	(1)
2	NORTH CAROLINA WOOD, A1 WORTHY, James		f /C f 6 c 7	FGA / 7	FT / 3 2	-	REB 17 4	PF 3	TP 2/	354	TO / / / 2	BLK	2	(1)
2 1	NORTH CAROLINA WOOD, AI WORTHY, James PERKINS, Sam PEPPER, Mike BLACK, Jimmy		f /C f 6 c 7 g 2	FGA / 7	FT / 32 06	-	REB 17 4 11 0	PF 3	TP 2/	3	TO /	BLK	2	(1)
2	NORTH CAROLINA WOOD, A1 WORTHY, James PERKINS, Sam PEPPER, Mike BLACK, Jimmy BRADDOCK, Jim	<i>r</i>	f /C f 6 c 7 g 2	FGA / 7	FT / 3 2	FTA / 4 2 0 6	REB 17 4 11 0	PF 3 3 3 2 2	TP 2/	354	TO / / 2 / O 3 / /	BLK	2	(1)
2	NORTH CAROLINA WOOD, AI WORTHY, James PERKINS, Sam PEPPER, Mike BLACK, Jimmy BRADDOCK, Jim KENNY, Eric		f /C f 6 c 7 g 2	FGA / 7	FT / 32 06	FTA / 4 2 0 6	REB 17 4 11 0	PF 3 3 3 2 2	TP 2/	354	TO 1 / 2 / 0 3	BLK	2	(1)
2 2 1 1 2 2 3	NORTH CAROLINA WOOD, AI WORTHY, James PERKINS, Sam PEPFER, Mike BLACK, Jimmy BRADDOCK, Jim KENNY, Eric SHAFFER, Dean	V	f /C f 6 c 7 g 2	FGA / 7	FT / 32 06	FTA / 4 2 0 6	REB 17 4 11 0	PF 3 3 3 2 2	TP 2/	354	TO / / 2 / O 3 / O	BLK	2	(1)
22	NORTH CAROLINA WOOD, AI WORTHY, James PERKINS, Sam PEPPER, Mike BLACK, Jimmy BRADDOCK, Jim KENNY, Eric SHAFFER, Dean BUDKO, Pete	<i>r</i>	FG / C	FGA / 7	FT / 32 06	FTA	REB 17 4 11 0	PF 3 3 3 2 2	TP 2/	354	TO / / 2 / O 3 / /	BLK	2	(1)
2	NORTH CAROLINA WOOD, A1 WORTHY, James PERKINS, Sam PEPPER, Mike BLACK, Jimmy BRADDOCK, Jim KENNY, Eric SHAFFER, Dean BUDKO, Pete BARLOW, Jeb	V	f /C f 6 c 7 g 2	FGA / 7	FT / 320600	FTA / 4 2 0 6	REB 17 4 11 0	PF 3 3 3 2 2	7F 2/ 15 16 4 82 0	354/3/000	TO 1 / 2 / 0 3 / 0	BLK	2 1 1	(1)
22 23 34 44	NORTH CAROLINA WOOD, AI WORTHY, James PERKINS, Sam PEPFER, Mike BLACK, Jimmy BRADDOCK, Jim KENNY, Eric SHAFFER, Dean BUDKO, Pete BALOW, Jeb DOHERTY, Mate	\ \ \ \ \ \ \ \ \ \ \ \ \ \ \ \ \ \ \	FG 1/0 1/0 1/0 1/0 1/0 1/0 1/0 1/0 1/0 1/0	FGA / 7	FT / 32 06	FTA	REB 17 4 11 0	PF 3 3 3 2 2	TP 2/	354	TO / / 2 / O 3 / O	BLK	2	(1)
11 11 14 22 33 44 55	NORTH CAROLINA WOOD, AI WORTHY, James PERKINS, Sam PEPFER, Mike BLACK, Jimmy BRADDOCK, Jim KENNY, Eric SHAPFER, Dean BUDKO, Pete BARLOW, Jeb DOHERTY, Matt BRUST, Chris	V	FG / C	FGA / 7	FT / 320600	FTA	REB 17 4 11 0	PF 3 3 3 2 2	7F 2/ 15 16 4 82 0	354/3/000	TO / / / 2 / O / 3 / O	BLK	2 1 1	(1)
11 11 14 22 33 44 55	NORTH CAROLINA WOOD, AI WORTHY, James PERKINS, Sam PEPFER, Mike BLACK, Jimmy BRADDOCK, Jim KENNY, Eric SHAFFER, Dean BUDKO, Pete BALOW, Jeb DOHERTY, Mate	\ \ \ \ \ \ \ \ \ \ \ \ \ \ \ \ \ \ \	FG 1/0 1/0 1/0 1/0 1/0 1/0 1/0 1/0 1/0 1/0	FGA / 7	FT / 320600	FTA	REB 17 4 11 0	PF 3 3 3 2 2	7F 2/ 15 16 4 82 0	354/3/000	TO / / / 2 / O / 3 / O	BLK	2 1 1	1 2
22 21 11 14 22 33 44 55	NORTH CAROLINA WOOD, AI WORTHY, James PERKINS, Sam PEPFER, Mike BLACK, Jimmy BRADDOCK, Jim KENNY, Eric SHAFFER, Dean BUDKO, Pete BARLOW, Jeb DOHERTY, Matt BRUST, Chris EXUM, Cecil		FG 1 /C 1 6 C 7 9 2 9 1	FGA / 7	FT / 320600	FTA	REB 17 4 11 0	PF 3 3 3 2 2	7F 2/ 15 16 4 82 0	354/3/000	TO / / / 2 / O / 3 / O	BLK	2 1 1	1 2
22 11 11 12 12 13 14 14 15 15	NORTH CAROLINA WOOD, AI WORTHY, James PERKINS, Sam PEPFER, Mike BLACK, Jimmy BRADDOCK, Jim KENNY, Eric SHAFFER, Dean BUDKO, Pete BARLOW, Jeb DOHERTY, Matt BRUST, Chris EXUM, Gecil		FG	FGA) /7 /6 /4 2 3 1 1 0 0 7 0 0	FT /320600 00400	FTA 1420600 00000	REB 177 4 11 0 1 0 0 5 0 0 0 1	PF 3 3 3 2 2 0 0 1 0 2 0 0	TP 2/ 1/5 / 4 8 2 0 0 0 0 0 0 0 0 0 0 0 0 0 0 0 0 0 0	354131000300	TO	BLK	2 1 1 2 2	1 2
22 11 11 12 12 13 14 14 15 15	NORTH CAROLINA WOOD, AI WORTHY, James PERKINS, Sam PEPFER, Mike BLACK, Jimmy BRADDOCK, Jim KENNY, Eric SHAFFER, Dean BUDKO, Pete BARLOW, Jeb DOHERTY, Matt BRUST, Chris EXUM, Cecil TEAM REBOUNDS (Include TOTALS	V V V v v v v v v v v v v v v v v v v v	FG FG /C C C C C C C C C C C C C C C C C C C	FGA 77 16 14 2 3 1 1 1 0 0 0 0 0	FT /320600 00400	FTA 1420600 000000 00000000000000000000000000	REB 177 4 11 0 1 0 0 1 0 0 0 0 0 0 0 0 0 0 0 0	PF 3 3 3 2 2 0 0 1 0 2 0 0 1 6	7F 2/ 15 16 4 82 0	354131000	TO 1 1 2 0 3 1 0 0 0 0 0 0 0 0 0 0 0 0 0 0 0 0 0	BLK 1	2 1 1	1 2
22 21 11 14 22 33 44 55	NORTH CAROLINA WOOD, AI WORTHY, James PERKINS, Sam PEPFER, Mike BLACK, Jimmy BRADDOCK, Jim KENNY, Eric SHAFFER, Dean BUDKO, Pete BABLOW, Jeb DOHERTY, Matt BRUST, Chris EXUM, Cecil TEAM REBOUNDS (Include TOTALS FG %: 1st Half	V V v v v v v v v v v v v v v v v v v v	FG 1 / C 1 6 6 6 6 6 6 6 6 6 6 6 6 6 6 6 6 6 6	FGA) /7 //6 //6 //4 //2 //6 //7 //6 //6 //7 //6 //6 //7 //6 //6	F / 32 06 0 0 0 0 0 0 0 0 0 0 0 0 0 0 0 0 0 0	FTA 1420600 000000000000000000000000000000000	REB 177 4- 11 0 1 0 1 0 0 0 0 0 0 0 0 0 0 0 0 0 0	PF 3 3 3 2 2 0 0 1 0 2 0 0 1 6 ame	TP 2/ 1/5 / 4 8 2 0 0 0 0 0 0 0 0 0 0 0 0 0 0 0 0 0 0	354131000300	Rebo	BLK / / / / / / / / / / / / / / / / / / /	2 1 1 2 2	7
2 2 1 2 2 3 4 5 5	NORTH CAROLINA WOOD, AI WORTHY, James PERKINS, Sam PEPFER, Mike BLACK, Jimmy BRADDOCK, Jim KENNY, Eric SHAFFER, Dean BUDKO, Pete BARLOW, Jeb DOHERTY, Matt BRUST, Chris EXUM, Cecil TEAM REBOUNDS (Include TOTALS	V V and in Total	FG 1 / C 1 6 6 6 6 6 6 6 6 6 6 6 6 6 6 6 6 6 6	FGA 0 /7 16 14 2 3 1 1 0 0 7 0 7 0 0 7 0 0 1 2nd Hal 2nd Hal	FT / 32 0 6 0 0 0 0 4 0 0 0 0 0 0 0 0 0 0 0 0 0	FTA 1 4 2 0 6 0 0 0 0 6 0 0 0 0 0 0 0 0 0 0 0 0	REB 177 4 11 0 1 1 0 0 1 1 0 0 0 0 0 0 0 0 0 0	PF 3 3 3 2 2 0 0 0 1 0 0 0 0 0 0 0 0 0 0 0 0 0 0	TP 2/ 1/5 / 4 8 2 0 0 0 0 0 0 0 0 0 0 0 0 0 0 0 0 0 0	354131000300	Rebo	BLK / / / / / / / / / / / / / / / / / / /	2 2 6 2	7

Utah		FG	FGA	FT	FTA	REB	PF	TP	A	то	BL	
VRANES, Danny	1	5	14	.3	4	14		13	T	2	1	16
'ANKOWSKI, Karl	. 1	1	9	0	Ò	2	5	2	2	2	÷.	1 12:
CHAMBERS, Tom	C	14	9	3	4	ã	4	11	7	7	τ	1 2
MARTIN, Scott	g	6	13	3	3	7	4	15	8	4	-+	3 4
MANNION, Pace	g	15	8	0	0	3	2	10	2	5	-	13
McCLAIN, Reuben						_	~	10			-+	100
WILLIAMS, Peter	V	0	0	0	0	0	.3	0	0	6	\neg	
HILL, Scott												
HAMMER, Craig	~	1	4	0	0	T	7	2	2	0		113
FOLSOM, Steve												
ROBINSON, Angelo	~	0	0	0	0	0	0	0	0	0		
WINANS, Chris	V	1	Ī	T	2	0	- 1	.3	1	1		111
									_		\neg	
TEAM REBOUNDS (Include	d in Totals)					1			_			
TOTALS		23	58	10	13	32	211	56	77	13	2	6 20
FG %: 1st Half	370		2nd Hal	t	56.	5 G	iame	397		Deadl	nall	-
ME FT %: 1st Half	8.3.3		2nd Há	f	719	G	iame	769		Rebo		
North Carolina		FG	FGA	FT	FTA	REB	PF	TP	Α	то	BLK	S MI
WOOD, Al	f	7	12	1	3	6		15	0	3	1	2 30
PERKINS, Sam	1	7	14	1	2	11	4	15	0	4	4	3.
WORTHY, James	С	4	6	7	10	10	2	15	6	3	2	3.
PEPPER, Mike	g	1	2	0	0	1	3	2	0	0		2.
BLACK, Jimmy	g	1	3	0		2	4	2	8	5		13
BRADDOCK, Jim		10	0	0	0	:0	0	0	0	0		:
KENNY, Eric	V	10	0	0	0	0	0	0	0	0		1
SHAFFER, Dean		<u> </u>		12)	$\perp \Delta$		1					
BUDKO, Pete	<u> </u>	10		0	0	0		0	0	0		9
BARLOW, Jeb			<u></u> .	1	$ \Delta\rangle$		12		1			
DONERLY, THECE		3	5	, 6	18	12	2	12	2	3		2
		10	0	<u> </u>	Ø	1	:00	0	0	0		
EXUM, Cecil		┞—		ν	N		P		-	_		
		L		L					L		* 5	
TEAM REBOUNDS (Include	d in Totais)	T = =				1				T 72		
TOTALS	1 2 2	123	14-3	15	124	34	17	61	16	18	7	320
FG %: 1st Half	423		2nd Hal		706	2	ame	535 625		Dead		
FT %: 1st Half	Big Sky,		. 2nd Hall Bob We	rtman	588 (MAC,	ЭG	ame	023		. Rebo	unds	
						COARE	BY DEGI	ODS 1st H	. 2nd	н (от с	T FIN
Tom Fincken (FICIALS: SEC); David F holical Fouls: WORTH		ECAC).				Utah	0112111	2				1.50

	ACAL HOAA BASKETBAL	į,	30%	SCORE	D		-15-8		ite Tex	AS -	E. (A:	19	R
30	ORS (Lost Name, First)		a successor Tale	tions - services -			DER UPP				y			\mathbf{c}
2	PITTSBURGH	_	FG	FGA	FY	FYA	REB	PF	TP	A	10	81	2	nc
Ľ	Le MILLIAN LANNE		0	2	0	0	4-0	3	0	0	L	- 4	-	
3	CLANCY SAM		3	17	٥	0	5-1	45	16	L		1	5	38
0	BROZOVICH, PAUL	2	1	2- 1	٥	0	0-1	4	2	0	0	٥	2	16
4	Neverson, CARLTON	3	7	14	3	4	(.3	4	17	0	0	0	3	35
0	WALLACE DWAYNE S	3	4	14	_3	3	2-0	3	11	3	2	1	0	21
4	VAUGHAM, CLYDE		2	4	5	4	2-2	i	9	0	0	0	1	13
1	SCHEUSEMANN, ED		0		0		2-1	2.	0	0	1	0	0	15
9	BEATTY . STEVE	1	0	_ [_]	0	٥	0-0	2	0	0	0	0	0	10
	GISTENDANNER, DARRELL		٥	- Ze.	2	3	0.0	0	2.	٥	1	0	0	8
2	OLINGER, CANE		0	1	٥	٥	0.0	٥	٥	0	0	0	0	T.
ý	Wallace . Ep		0	3	0	0	0.0	i	()	0	0	0	0	2.
1	GREYRY, SCHT	J	O	1	0	0	0-1	1	٥	a	0	0	೮	2
J														
1				5			16-8							
Ì	TEAM RESOUNCS (Included in Totals	0					2.	- And the second						
1	TOTALS	T	2.5	59	13	17	26	25	57	4	N	2.	12	500
_	FG %: 1st Half			and Half		-	G	ema	373	Landon	Doed	ball		# 2
м	E FT %: sat Half 6 3	5		2nd Half			G	ento	365		Rebo			3
-	Moeth Casonina	7	FG	FGA.	Fĭ	FTA	REB	PF	TP	A	70	SLK	s	MiN
d		1	7	/3,	2	-5"	5.4	5	16	2	1	1	2	24
2	All the second s	1	8	10	5	9	6-1	3	2.1	2	1	1	3	32
i	PERKINS, SAM	-	6	10	7	10	23	3	त्यम् सा रि क्ष	0	60	2	0	32
1	- 119/A	7	2.	3	-c	0	1-1	1	4	1	1	٥	0	30
	The state of the s	3	0	7	2	2	4-0	7	2.	6	177	0	0	34
1	DOWERTH, MAY	1	3	6	1	1	2.2	3	7	1	1	0	0	16
7	BRADGORE JAM	7	0	1	7	3.	0.0	2.	3.	0	i	Ö	0	7
4	BUDGO PETE	-	9	6	C	0	1.1	0	0	0	0	0	0	8
7	Bersy CHES	+	-5-	0	0	0	0.0	0	0	0	1	0	0	7
7	and the later have been from the second time and a second	+	0	0	-0-	0	0.0	0	0	0	0	0	0	3
2	Kanny , Edic		(60	2	Ø !	i 558	2 . 01	0	103	0	0	10	0	3
3	BARLOW JED	-+		1	97	0	0 - 0	0	0	0	0	0	0	2.
-	SHAFFER, DEAN	+	0	- dans	-0	0	1-0	3.	3	0	0	0	0	1
9	Erum, Cacia	+	_ ب	0					- 3	3	-	0	-	-
+	TEAM REBOUNDS (Included in Yolak	_l			-		21-13			12	L			
-	TOTALS	-			5.4	2.5	0	, 0	74	#	120	./	5	200
		0	27	46	2.0	27	34	i in	587	1	20	7	5	200
		2		2nd Half 2nd Half	-		ALC: PROPERTY OF	ame	741		Daed			3
			1.			4.	SCORE		ODS 1st H.	2nd			ОТ	FINAL
	CIALS: JESK SAVIDGE ; JA	sup.	LEM	AS ; CH	ACLES	Juce 4	PIT	ot PERK	25		many party	'	<u></u>	57
	mical Fouls:							ROLIN		4				74
	ndanca cs 5 Oct			sholdta etak										100

SO NOOD At. 1 9 /9 8 /2 9 4 26 2 1 (4) SO NOOD At. 1 9 /9 8 /2 9 4 26 2 1 (4) SO ON A STATE OF THE STATE	Test	TOTALS		23	1		1-11	4	_	1	14	1	-	T	2
TEAM REBOUNDS (Included in Totals) TOTALS 24 55 30 48 48 20 88 48 14 14 14 14 14 14			(otata)					1			_				
TEAM REBOUNDS (Included in Totals) TOTALS Carbo	r		_		1400		-	-	-		-	-	-	-	+
TEAM REBOUNDS (Included in Totals) TOTALS THE HAIT SO (14-22) 20 THE HAIT SO (1-22) 20 THE H	毕	Venut, Year		0	()	0	0	0	0	0	-	-	-	-	10
TEAM REBOUNDS (Included in Totals) Team REBOUNDS (Included in Totals) TOTALS	11			-	-	-	-				1	2		-	119
TEAM REBOUNDS (Included in Totals) TOTALS 24 55 3 4 9 2 1 1 1 1 1 1 1 1 1	34			-		٥	-	1	_	-	-	_	_	_	14
TEAM REBOUNDS (Included in Totals) TOTALS THE HILL THE HILL THE HI	24				12	0	-	U	-	-	_	_		-	1:
TEAM REBOUNDS (Included in Totals) TOTALS CAPE CAP	45	DRUST, CHRO		0	٥	0	0	1	_	0		1		_	=
TEMP REBOUNDS (Included in Totals) Temp REBOUNDS (Included in Totals) Totals Temp Resource Temp Reso	21			1	_	2	2	2	_	4	1	3		2	2
TEAM REBOUNDS (Included in Totals) TOTALS 24 55 30 48 48 20 88 66 72 27 28 18 18 18 18 18 18 18	50			0		٥	_					2		1	16
TEAM REBOUNDS (Included in Totals) TOTALS THE HAIT SO (41-22) 2nd Halt Game (2-5) Carbon (4-1) Totals Totals (4-1) Totals Totals (4-1) Totals Totals (4-1) Totals	0		g	5	12	1	3	2	4	11		-			12
TEAM REBOUNDS (Included in Totals) TOTALS CAPO CAP	0		g	1	7	3	3	· ·	3	5	1	1		1	4
TEAM REBOUNDS (Included in Totals) Totals	12		¢	7				3	.5	2		1	1		3
TEMM REBOUNDS (Included in Totals) Temm REBOUNDS (Included in Totals) Totals Game G			f	5	13	1	2		5	11	1	3		1	4.
TEAM REBOUNDS (Included in Totals) TOTALS TOTALS CAP				9	19	8	12	9	4	26		2	1	1	14
TEAM REBOUNDS (Included in Totals) TOTALS CAPP CAP				FG	FGA	FT	FTA	REB	PF	TP	A	то	BLK	8	M
TEMPREBUNDS (Included in Totals) TOTALS TO	ME	ET 8. 44 Unit 20												3_	_
1 Sams, Vestor 1 4 13 3 4 9 3 11 5 Whiteh Rah 1 4 11 2 5 13 5 10 1 Whiteh Rah 1 4 11 2 5 13 5 10 1 Whiteh Rah 9 1 3 5 6 1 2 9 2 GoP Datu 9 1 3 5 6 1 2 9 2 1 1 2 1 2 1 3 3 1 1 1 1 1 1 1 1 1 1 1	_		4		-	_	70		_	43.6		<u></u>	-		1
1 Sarra, Vestou 1 4 13 3 4 9 3 11 3 1 4 5 18 18 18 18 18 18 18 18 18 18 18 18 18	ť			24	55	20	48	48	20	20	14	13	2	2	15
1 Sarra, Vesselv 1 4 13 3 4 9 3 11 3 1 4 1 3 1 4 5 1 5 1 5 1 5 1 5 1 5 1 5 1 5 1 5 1	+,	FAM REBOLINOS (Included in Te	tela)					1							_
1 Sarra, Vesselv 1 4 13 3 4 9 3 11 3 1 4 1 3 1 4 5 1 5 1 5 1 5 1 5 1 5 1 5 1 5 1 5 1	+						-	i			-	-	-	-	+
1 Sarra, Vendeu 1 4 13 3 4 9 3 11 3 1 4 1 4	+						-	-			-	-		-	+
1 Sarra, Vendeu 1 4 13 3 4 9 3 11 3 1 4 1 4	1														F
1 Sarra, Vesselv 1 4 13 3 4 9 3 11 3 1 4 1 3 1 4 5 1 5 1 5 1 5 1 5 1 5 1 5 1 5 1 5 1	+														L
1 Sarra, Vesselv 1 4 13 3 4 9 3 11 3 1 4 1 3 1 4 5 1 5 1 5 1 5 1 5 1 5 1 5 1 5 1 5 1	+				-		-	-			-	-	-	\vdash	+
A Tents Affin Fig. From Fig. 17 17 18 18 18 18 18 18	0	LAMON, TIRONS		0	1	7	9	2	1	7	-	-	_	1	4
1 Same Vesselv 1 4 13 3 4 9 3 11 3 1 4 1 3 1 2 4 3 3 1 4 3 1 4	3	RILEY, CLAME		2	-			_	3	-	1	1	_	L.	1
Sarra Vasion 1 4 13 3 4 9 3 11 3 1 2 1 2 1 3 1 1	D	BEITTON, DAVID	8				-		-	-	2	4	_	1	15
1 Sarra Ventou 1 4 13 3 4 9 3 11 3 1 1 1 1 1 1 1 1 1 1 1 1 1 1 1	2	GOFF DAVID	9			_	-	_				1		2	Ŀ
Sarra Vestor 1 4 11 2 5 13 5 10 2 1 2 1	3	Woods Rusy	Ç	5			-	5			_	1	1	1	Ŀ
1 Same Veston 1 4 13 3 4 9 3 11 3 1	5	WRIGHT RINN.	1.	_	11	2	5	13	-		1	2	1	2	Ŀ
A TOAS AFIN FG FGA FT FTA HEB FF I IF I A TO	1	Same Version	t		13					11		3		-	Ŀ
											-	_	_		4



1979 2nd Round vs. Penn 1978 2nd Round vs. San Francisco 1977 National Championship vs. Marquette 1977 National Semifinal vs. UNLV

FFICIAL NCAA BASKETBALL ISTORS (Last Name, First) - Final	_	UN	1c-e	havel	Hill	1/2 Pa	INN				-	fπ
Penn	FG	FGA	FT	FTA	REB	PF	TP	A	го	BL	5	N. 174
PRICE, Tony 1	1/2	18	1	1	9	3	25	6	3	0	17	33
O SMITH, Tim 1	5	11	6	6	2	5	16	1	12	0	2	29
I WHITE, Matt c	4	7	2	2	8	2	10	3	4	0	0	38
SALTERS, James 9	6	11	3	7	1	4	15	2	5	0	u	38
2 WILL 13. Bobby 9	1	5	0	3	7	11	2	7	-	1	2	25
2 ROSS, Vincent	1	3	0	0	0	2	2	1	0	0	1	16
3 HALL Ken	0	1	2	2	1	3	2	3	2	0	2	20
O LEIFSEN, Tom	0	0	0	0	0	0	0	0	0	0	0	-
1	1				-		-	100	-	-	1-	+-
	1								-		 	\vdash
				-				-				
									 			+
Record : 23-5	1							-	-			-
1	1								_	-	_	-
TEAM REE JUNDS (Included in Totals)				-	,		L					
TOTALS	29	56	14	21	28	23	72	12	12	7	12	200
-	100.0		1_0/	/5 -5	23.6	larne _ &	4/21-	46.7	Dead Rebo	unds _	4	
UNC-ChapelHill	FG	FGA	FT	FTA	REB	PF	TP	A	TO	BLK	S	MIN
O WOOD, Al 1	FG 9	FGA 19	FT 2	FTA	REB #	PF 5	TP 20	A	TO 3	BLK	_	35
O WOOD. A) 1 O WOOD. A) 1 I O'KOREN, Mike 1	9 7	FGA 19 12	FT	FTA 3	REB #	PF 5	TP 20 15	A H	TO 3	BLK	s 0 1	35 38
UNC-ChapelHill UNC-ChapelHill UNCOCH, Al UNCOCH, Mike 1 BUDKO, Pete	9 7	FGA 19 12 2	2 /	7 3 2	# 10	9F 5 4 2	7P 20 15 3	A 4 1	TO 3 4	BLK / O	s 0 1	35 38 10
O WOOD, A! 1 O WOOD, A! 1 O WOOD, Mike 1 O BUDKO, Pete 0 O COLESCOTT, Dave 9	FG 9 7 / 6	FGA 19 12 2 11	2 /	7 3 2 4	# 10 1 3	FF 5 4 2 2 2	7P 20 15 3 16	A 4 1 0 3	TO 3 4 0 2	BLK / O O	s 0 1	35 38 10 29
UNC-Chapel Hill LUOD, Al 1 OKUREN, Mike 1 BUDKO, Pete 0 COLESCOTT, Dave 9 BRAOLEY, Outley	9 7	FGA 19 12 2 11	2 /	7 3 2 4	# 10 1 3 4	5 4 2 2 3	7P 20 15 3 16	A 4 1 0 3 2	10 3 4 0 2	BLK / O	s 0 1 0 1	35 38 10 29 33
O UNC-ChapelHill D WOOD, Al 1 1 O KUREN, Mike 1 M BUDKO, Pete C O COLESCOTT, Dave 9 2 BRADLEY, Oalley TO YONAKOR, Rich	FG 9 7 / 6 3 /	FGA 19 12 2 11 9	2 / / / / / / / / / / / / / / / / / / /	FTA 3 3 2 4 0	# 10 1 3 4 6	PF 5 4 2 2 3 3 3	7P 20 15 3 16 6	A 4 1 0 3 2 5	TO 3 4 0 2 2 4	BLK / 0 0 0 0 /	s 0 1 0 1 2	35 38 10 29 33 24
UNC-ChapelHill WOOD, A! OKOREM, Mike ! OKOREM, Mike ! OKOREM, Orte ! COLESCOTT, Owe ! DRADLEY, Owley! OYONAKOR, Rich DOUGHTON, Ged	FG 9 7 / 6 3 / /	FGA 19 12 2 11 9 2	2 / / / / / / / / / / / / / / / / /	FTA 3 3 2 4 0 4 0	# 10 1 3 4	PF 5 4 2 2 3 3 1	7P 20 15 3 16 6 5	A 4 1 0 3 2 5 0	TO 3 4 0 2 2 4 3	BLK / 0 0 0 0 1 0	s 0 1 0 1 2 2	35 38 10 29 33 24 9
WAC-ChapelHill WOOD, Al OKUREN, Mike 1 SUNKO, Pete COLESCOTT, Dave 9 BRADLEY, Oudleys OYONAKOR, Rich WOLFTON, Ged	FG 9 7 / 6 3 / / 0	FGA 19 12 2 1/ 9 2 2 0	2 2 1 2 0 3 0	FTA 3 3 2 4 0 0 4 0 0 0	REB # 10 1 3 4 6 0 1	PF 5 4 2 2 3 3 1 1	7P 20 15 3 16 6 5 2	A 4 1 0 3 2 5 0 0	TO 3 4 0 2 2 4 3 0	BLK / 0 0 0 0 1 0 0 0 0 0 0 0 0 0 0 0 0 0 0	s 0 1 0 1 2 2 0	35 38 10 29 33 24 9
WAC-ChapelHill WOOD, Al 1 O'ROREN, Mike 1 BUDKO, Pete C COLESCOTT, Dave 9 BRADLEY, Oudley 9 OYONAKOR, Rich DOUGHTON, Ged WILE, Jeff VIRGIL, John	FG 9 7 / 6 3 / / 0 / 1	FGA 19 12 2 1/ 9 2 2 0 2	2 1 2 0 3 0 0 2	FTA 3 3 2 4 0 4 0 0 2 2	REB 4 10 1 3 4 6 0 1 1	PF 5 4 2 2 3 3 1 1 1	7P 20 15 3 16 6 5 2 0	A 4 1 0 3 2 5 0 0 0	70 3 4 0 2 2 4 3 0	BLK / 0 0 0 0 1 0 0 0 0 0 0 0 0 0 0 0 0 0 0	s 0 1 0 1 2 2 0 0	35 38 10 29 33 24 9 8
UNC-Chapel Hill WOOD, A! OKOREM, Mike ! OKOREM, Mike ! OKOREM, Orete COLESCOTT, Dave 9 BARALEY, Oalley 9 GYONAKOR, Rich DOUGHTON, Ged WOLF, Jeff JULE, John I BLACK, Jimmy	FG 9 7 1 6 3 1 1 0 1 0	FGA 19 12 2 1/ 9 2 2 0 2 0 2 0	2 1 2 1 0 3 0 0 2	FTA 3 3 2 4 0 4 0 0 2 0	REB 4 10 1 3 4 6 0 1 1 1 0	PF 5 4 2 2 3 3 1 1 1 1	TP 20 15 3 16 6 5 2 0 4	A 4 1 0 3 2 5 0 0 0 0	TO 3 4 0 2 2 4 3 0 0	BLK / O O O O O O O O O O O O O O O O O O	s 0 1 0 1 2 2 0 0	35 38 10 29 33 24 9
WAC-ChapelHill WOOD, Al 1 O'KOREN, Mike 1 BUDKO, Pete C COLESCOTT, Dave 9 2 BRADLEY, Oudley9 3 YONAKOR, Rich 3 OUGHTON, Ged 3 VIR GIL, John	FG 9 7 / 6 3 / / 0 / 1	FGA 19 12 2 1/ 9 2 2 0 2	2 2 1 2 0 3 0 0 2	FTA 3 3 2 4 0 4 0 0 2 2	REB 4 10 1 3 4 6 0 1 1	PF 5 4 2 2 3 3 1 1 1	7P 20 15 3 16 6 5 2 0	A 4 1 0 3 2 5 0 0 0	70 3 4 0 2 2 4 3 0	BLK / 0 0 0 0 1 0 0 0 0 0 0 0 0 0 0 0 0 0 0	s 0 1 0 1 2 2 0 0	35 38 10 29 33 24 9 8
WAC-Chapel Hill WOOD, Al O'EREN, Mike 1 BUDKO, Pete COLESCOTT, Dave 9 BRADLEY, Oudley9 O'YONAKOR, Rich JOUCHTON, Ged WILE, John BLACK, Jimmy WIEL, Randy	FG 9 7 1 6 3 1 1 0 1 0	FGA 19 12 2 1/ 9 2 2 0 2 0 2 0	2 1 2 1 0 3 0 0 2	FTA 3 3 2 4 0 4 0 0 2 0	REB 4 10 1 3 4 6 0 1 1 1 0	PF 5 4 2 2 3 3 1 1 1 1	TP 20 15 3 16 6 5 2 0 4	A 4 1 0 3 2 5 0 0 0 0	TO 3 4 0 2 2 4 3 0 0	BLK / O O O O O O O O O O O O O O O O O O	s 0 1 0 1 2 2 0 0	35 38 10 29 33 24 9 8
WAC-ChapelHill WOOD, A! O'KOREM, Mike ! O'KOREM, Mike ! O'KOREM, Oak O'COLESCOTT, Dave 9 D'RADLEY, Oakley O'COLESCOTT, Oakley O'COLESCOTT, Oak O'COLESCOTT, OAK	FG 9 7 1 6 3 1 1 0 1 0	FGA 19 12 2 1/ 9 2 2 0 2 0 2 0	2 1 2 1 0 3 0 0 2	FTA 3 3 2 4 0 4 0 0 2 0	REB 4 10 1 3 4 6 0 1 1 1 0	PF 5 4 2 2 3 3 1 1 1 1	TP 20 15 3 16 6 5 2 0 4	A 4 1 0 3 2 5 0 0 0 0	TO 3 4 0 2 2 4 3 0 0	BLK / O O O O O O O O O O O O O O O O O O	s 0 1 0 1 2 2 0 0	35 38 10 29 33 24 9 8
WAC-Chapel Hill WOOD, Al O'KOREM, Mike 1 O'KOREM, Mike 1 O'KOREM, Pete 6 O'COLESCOTT, Dave 9 BRADLEY, Dadley9 OYONAKOR, Rich OOUGHTON, Ged WOLE, Jeff VIRGIL, John I BLACK, Jimmy WIEL, Rundy Reco-2; 23-6	FG 9 7 1 6 3 1 1 0 1 0	FGA 19 12 2 1/ 9 2 2 0 2 0 2 0	2 1 2 1 0 3 0 0 2	FTA 3 3 2 4 0 4 0 0 2 0	REB 4 10 1 3 4 6 0 1 1 0 0	PF 5 4 2 2 3 3 1 1 1 1	TP 20 15 3 16 6 5 2 0 4	A 4 1 0 3 2 5 0 0 0 0	TO 3 4 0 2 2 4 3 0 0	BLK / O O O O O O O O O O O O O O O O O O	s 0 1 0 1 2 2 0 0	35 38 10 29 33 24 9 8
WAC-Chapel Hill WOOD, A! OKOREN, Mike ! OKOREN, Date OCOLESCOTT, Dave 9 OKONAKOR, Rich OOUTON, Ged WOLF, Jeff VIRCH, Jahn WIEL, Randy Reco-L; 23-6	FG 9 7 1 6 3 1 1 0 0 1 0 0	FGA 19 12 2 11 9 2 2 0 2 0	2 / / / / / / / / / / / / / / / / / / /	FTA 3 3 2 4 0 0 4 0 0 0 0 0 0 0 0 0 0 0 0 0 0 0	REB 4 10 1 3 4 6 0 1 1 0 0	FF 5 4 2 2 3 3 1 1 1 1 0	7P 20 15 3 16 6 5 2 0 4 0 0	4 1 0 3 2 5 0 0 0	TO 3 4 0 2 2 4 3 0 0	BLK / O O O O O O O O O O O O O O O O O O	S 0 1 0 1 2 2 0 0 0 0 0 0	35 10 29 33 24 9 8 9 4 1
W.C. Chapel Hill WOOD, A! VOEREM, Mike 1 O'KOREM, Mike 1 O'KOREM, Mike 1 O'KOREM, Mike 1 O'KOREM, Mike 1 O'COLESCOTT, Dave 9 O	FG 9 7 1 6 3 1 1 0 0 0 0	FGA 19 12 2 11 9 2 2 0 2 0 0	2 / / / / / / / / / / / / / / / / / / /	FTA 3 3 2 4 0 0 4 0 0 2 0 0	REB 4 10 1 3 4 6 0 1 1 0 0 5 3 33	PF 5 4 2 2 3 3 1 1 1 1 0 0 2 3	7)	A 4 1 0 3 2 5 0 0 0 0 0 0 0 0 0 0 0 0 0 0 0 0 0 0	TO 3 4 0 2 2 4 3 0 0 0 0 0 0 78	BLK / O O O O O O O O O O O O O O O O O O	s 0 1 0 1 2 2 0 0	35 38 10 29 33 24 9 8
WAC-Chapel Hill WOOD, A! OKOREN, Mike ! OKOREN, Dayle OCOLESCOTT, Daye OCOLESCOTT, Dayle OCOLESCOTT, Dayle OCOLESCOTT, Dayle OCOLESCOTT, Dayle OCOLESCOTT, Dayle OCOLESCOTT, Dayle OCOLESCOTT, Dayle OCOLE O	FG 9 7 1 6 3 1 1 0 0 0 0 0 0 0 0 0 0 0 0 0 0 0 0 0	FGA 19 12 2 11 9 2 2 0 2 0 2 2 0 2 2 0 2 0 2 0 2 0 2 0	2 2 1 2 0 0 0 0 0 0	FTA 3 3 2 4 4 0 0 4 0 0 0 0 0 0 0 0 0 0 0 0 0 0	REB 4 10 1 3 4 6 0 1 1 0 0 5 33 5.7 G	PF 5 4 2 2 3 3 1 1 1 1 0 0 2 3 ame 2 3 ame 2 5	7)	A 4 / 0 3 2 5 0 0 0 0 0 0 0 0 0 0 0 0 0 0 0 0 0 0	78 Rebo	BLK / 0 0 0 0 0 0 0 0 0 0 0 0 0 0 0 0 0 0	S 0 1 0 1 2 2 0 0 0 0 0 0	35 10 29 33 24 9 8 9 4 1
OUNC-Chapel Hill O WOOD, A) 1 O'KOREN, Mike 1 N SUDKO, Pete 0 O COLESCOTT, Dave 9 2 BRADLEY, Oudley 9 3 YONAKOR, Right 3 OUCHTON, Ged 4 WOLF, Jeff 3 VIRGIL, John 1 BLACK, Jimmy NEL, Randy NEL, Randy TOTALS FOR 1st Half 13/2M- FTX. 1st Half 10/15	FO 9 7 1 6 3 1 1 0 0 0 0 0 0 0 0 0 0 0 0 0 0 0 0 0	FGA 19 12 2 11 9 2 2 0 2 0 2 0 2 2 0 2 2 0 2 2 0 2 0 2	2 2 1 2 0 0 0 0 0 0 0 0 0	FTA 3 3 2 4 0 4 0 0 2 0 1 8 1 8 8 8 8 8 8 8 8 8 8 8 8 8 8 8 8	REB 4 10 1 3 4 6 0 1 1 0 0 3 33 5.7 G a o g	PF 5 4 2 2 3 3 1 / / / / / / / / / / / / / / / / /	7)	A 4 1 0 3 2 5 0 0 0 0 0 1 7 9 1 1 9 1 9 1 9 1 9 1 9 1 9 1 9 1 9 1 9 1 9 1 1 9 1 1 9 1 9 1 9 1 9 1 9 1 9 1 9 1 9 1 9 1 9 1 9 1 9 1 9 1 9 1 9 1 9 1 9 1 9 1 9 1 1 1 1 1 1 1 1 1 1 1 1 1	78 Deadil Rebook	BLK / / / / / / / / / / / / / / / / / / /	s 0 1 0 1 2 2 0 0 0 0 0	35 38 10 29 33 24 9 8 9 4 1
OUNC-Chapel Hill O WOOD, A! I O KOREN, Mike ! M BUDKO, Pete C O C OLESCOTT, Dave 9 2 BRADLEY, Dadley9 C YUNAKOR, Rich 3 OUGHTON, Ged WOLF, Jeff 3 VIRCIL, Jahn NEL, Randy NEL, Randy TOTALS POR 15 HAN /3/2M-	FO 9 7 1 6 3 1 1 0 0 0 0 0 0 0 0 0 0 0 0 0 0 0 0 0	FGA 19 12 2 11 9 2 2 0 2 0 2 0 2 2 0 2 2 0 2 2 0 2 0 2	2 2 1 2 0 0 0 0 0 0 0 0 0	FTA 3 3 2 4 0 4 0 0 2 0 1 8 1 8 8 8 8 8 8 8 8 8 8 8 8 8 8 8 8	REB 4 10 1 3 4 6 0 1 1 0 0 3 33 5.7 G a o g	PF 5 4 2 2 3 3 3 / / / / O 2 3 ame 2 3 ame 2 3 2 Y PERICO	7)	A 4 1 0 3 2 5 0 0 0 0 0 17,2 2,2 2,2 2,2 2,2 2,3 2,4 3 4 4 4 4 4 4 4 4 4 4 4 4 4	78 Deadil Rebook	BLK / / / / / / / / / / / / / / / / / / /	5 0 1 0 1 2 2 0 0 0 0 0 0 0 0 0 0 0 0 0 0	35 10 29 33 24 9 8 9 4 1

	FICIAL NCAA BASKET VR8 (Last Name, First)	BALL	. BOX	SCOR	E 0	ate_3/	TT/ 18		SiteTes	ipe, A		17	30×	_
No.			FG	FGA	FT	FTA	REB	PF	TP	IFA	10			M
34	Boynes, Winford	ŧ	10	14	0	0	8	3	20	4	4	-	17	1
42	Jemison, Doug	1	1.3	9	2	2	5	2	8	12	1	3	1	14
24	Cartwright, Bill	ę	9	12	5	7	11	3	23	6	.3	2	17	4
_	Williams, Rod	g	1	4	1	2	5	2	3	5	4	-	1	1
33	Cox, John	9	4	11	4	4	5	1	12	4	3	-	1	1
10	Williams, Sam		1	4	0	0	2	3	2	2	5	_	17	2
	Cornelius, David									-2-	-		1	ľ
32	Deloatch, Marvin										1		 	T
43	Bowers, Bart									-	1	Τ.	1	T
	Reid, John										-	<u> </u>	1	T
52	Hardy, James										-	†		$^{+}$
										-	1	—	1	\vdash
											1-	1	1-	1
											-	 	1	T
.	TEAM REDCLASS (Instruded In	Totals)			-		3				-	-		_
-	TOTALS		128	54	12	15	39	14	12	23	19	5	14	T
-	P6元 被 Hail /3	27-	44%	2nd Hal	15-	77- 53	% 0	ame 28	-54-5	1%			2	_
IOM		8-	75%	_ 2nd Hel	6-7	7 25	<u>%</u> e	9800 <u>1</u>	-15- 8	0%	Habo	MARCE .	2	
	NORTH CAROLINA		FG	FGA	FT	FFA	REB			-	-			_
No.	MORTH CAROLINA		1.0				HEB	ble	TP	A	TO	雠	s	M
No.	O'Koren Nike	t	5-	/3	4	5	5	2	14 14	A G	U	B1	2	
		f f		/3	4	-	-				-	81	-	3
31 22	O'Koren, Mike		5-	_		5	5	2	14		-	81	2	3
31 22 42	O'Koren, Mike Bradley, Dudley	1	5-2	3	0	5	5	2	14 4 4 6		-	81	2	1 2
31 22 42 32	O'Koren, Mike Bradley, Dudley Wolf, Jeff	† 	5 2	3	00	500	502	2 2	14 4 4		Ų	# .: /	2	2 2
31 22 42 32	O'Koren, Mike Bradley, Dudley Wolf, Jeff Zallegiris, Tom	f c g	5 2 2 2 3	3 8 5	0 0	5000	502	2 2	14 4 4 6 14	6	2	#L:	2	2 2
31 22 42 32 12	O'Koren, Mike Bradley, Dudley Wolf, Jeff Zallegiris, Tom Ford, Phil	f c g	5 2 2 3 7	3 8 5	0 0	500000	50221	3 3 1 3	14 4 6 14 2	6	2	#	2	3 2 3
31 22 42 32 12	O'Koren, Mike Bradley, Dudley Wolf, Jeff Zellegiris, Tom Ford, Phil Pepper, Mike	f c g	5 2 2 2 3	3 8 5 119	0000	50000	50221	2 2 1 3	14 4 4 6 14	6	2	# # # # # # # # # # # # # # # # # # #	2 1 1	3 2 3
31 22 42 32 12 11	O'Koren, Mike Bradley, Dudley Wolf, Jeff Zallegiris, Tom Ford, Phil Pepper, Mike Colescott, David	f c g	5 2 2 3 7	3 8 5 119	0000	500000	50221	3 3 1 3	14 4 6 14 2	3	2	# ·	2 1 1	3 2 3 3
31 22 42 32 12 11 20 23 25	O'Koren, Nike Bradley, Dudley Wolf, Jeff Zellegiris, Tom Ford, Phil Pepper, Mike Colescott, David Boushton, Ged	f c g	5 2 2 3 7	3 8 5 119	0000	500000	50221	3 3 1 3	14 4 6 14 2	3	2	, , , , , , , , , , , , , , , , , , ,	2 1 1	3 2 3
31 22 42 32 12 11 20 23 25 30	O'Koren, Nike Rradley, Dudley Wolf, Jeff Zallegiris, Tom Ford, Phil Pepper, Mike Colescott, David Doushton, Ged Wiel, Randy Wood, Al	f c g	5 2 2 3 7	3 8 5 119	0000	50000000	50221	22713	14 4 4 4 4 4 4 4 4 4 4 4 4 4 4 4 4 4 4	3	2	, , , , , , , , , , , , , , , , , , ,	2 1 1	3 2 3 3
31 22 42 32 12 11 20 23 25	O'Koren, Nike Rradley, Dudley Wolf, Jeff Zellegirie, Tom Ford, Phil Pepper, Mike Colescott, David Doushton, Ged Wiel, Rendy Wood, Al Budko, Pate	f c g	5 2 2 3 7 1 0	3 8 5 119 1 0	000000000000000000000000000000000000000	50000000	5 0 2 2 1 0 0 0 5	2 2 1 3 00 2	14 4 4 6 14 2 0	3	2	, , , , , , , , , , , , , , , , , , ,	2 1 1	3 2 3
31 22 42 32 12 11 20 23 25 30 34 42	O'Koren, Nike Rradley, Dudley Wolf, Jeff Volf, Jeff Zallegirie, Tom Ford, Phil Pepper, Mike Colescott, David Douehton, Ged Wiel, Randy Wood, Al Budke, Pete Compton, Jeff	f c g	5 2 2 3 7 1 0	3 8 5 119 0 9 0	0000000000	\$0000000000	50221	2 2 1 3 00 2 0	14 4 4 14 2 0	3	2	, , , , , , , , , , , , , , , , , , ,	2 1 1	3 3 3
31 22 42 32 12 11 20 23 25 30	O'Koren, Nike Rradley, Dudley Wolf, Jeff Zellegirie, Tom Ford, Phil Pepper, Mike Colescott, David Doushton, Ged Wiel, Rendy Wood, Al Budko, Pate	f c g	5 2 2 3 7 1 0 3 0 2	3 8 5 119 1 0 9 0 5	0000000000	500000000000000000000000000000000000000	5 0 2 2 1 0 0 0 5 0 7	2 2 1 3 00 2 0 3	14 4 4 6 14 2 0	3 /	2	/ /	2 1 1	3 3 3
31 22 42 32 12 11 20 23 25 30 34 42	O'Koren, Nike Rradley, Dudley Wolf, Jeff Volf, Jeff Zallegirie, Tom Ford, Phil Pepper, Mike Colescott, David Douehton, Ged Wiel, Randy Wood, Al Budke, Pete Compton, Jeff	f c g g 8	5 2 2 3 7 1 0 3 0 2	3 8 5 119 1 0 9 0 5	0000	500000000000000000000000000000000000000	5 0 2 2 1 0 0 0 5 0 7	2 2 1 3 00 2 0 3	14 4 4 6 14 2 0	3 /	2	, , , , , , , , , , , , , , , , , , ,	2 1 1	3 2 3 3
31 22 42 32 12 11 20 23 25 30 34 42	O'Koren, Nike Rradley, Dudley Wolf, Jeff Zallegirie, Tom Ford, Phil Pepper, Mike Colescott, David Boushton, Ged Wiel, Randy Wood, Al Budko, Pate Gompton, Jeff Wirgil, John	f c g g 8	5 2 2 3 7 1 0 3 0 2	3 8 5 119 1 0 9 0 5	0000	500000000000000000000000000000000000000	50221000	2 2 1 3 00 2 0 3	14 4 4 6 14 2 0	3 /	2 /	/ / /	2 1 1	3 2 3 3
31 22 42 32 12 11 20 23 25 30 34 42	O'Koren, Nike Rradley, Dudley Wolf, Jeff Wolf, Jeff Zallegirie, Tom Ford, Phil Pepper, Mike Colescott, David Douehton, Ged Wiel, Randy Wood, Al Budke, Pete Gempton, Jeff Yärgil, John TRAM MESOLARIS (Included in	f c g g g g Totada)	5 2 2 3 7 1 0 3 0 2 5	3 8 5 119 0 9 0 5 8	000000000000000000000000000000000000000	5 0 0 0 0 0 0 0 0 0 0 0 0 0 0 0 0 0 0 0	500000000000000000000000000000000000000	2 2 2 2 2 2 2 2 2 2 2 2 2 2 2 2 2 2 2 2	14 4 4 6 14 2 0	3 / / 2 2 2 2 3 3	2,	, , , , , , , , , , , , , , , , , , ,	2 2 1 1 1 4 4	3 2 3 3

FINAL BUX - UNANTION IGHAL NCAA BASKETBAI TORS (Last Name, First)		1	SCORI		ate_na	KC# 20	1977		ATLAN			#	-
NORTH CAROLINA	7	G	FGA	FT	FTA	REB	PF	TP		· TO		71.7	
PAUIS, WALTER	116	ال	13	8	10	8	4	20	3	4		Z	33
C .OREN, MIKE 1:02(2)	f.	6	10	2	4	11	(5)	14	14	ı	1	}	30
YONAKOR, RICH	q 1	3	- 5	0	0	4	0	6	1	2			25
		3	10	0	0	2	3	6	5	3			38
KUESTER, JOHN 2:21(2)	g :	2	6	1	2	0	(3)	5	6	4		1	31
KRAPCISIN, STEVE		1	.1	0	0	0	0	2	0	0			10
ZALIAGIRIS, TOM	1	2	3	0	0	0	3	4	0	0		1	10
BRADLEY, DUDLEY		1	1	0	0	0	2	2	0	0			.5
BUCKLEY, BRUCE	- 1	9	1	0	0	0	1	0	0	0			10
WOLF, JEFF	- (5	1	0	0	1	0	0	0	0			3
COLESCOTT, DAVE	-	5	0	0	0	0	0	0	ව	0			1
COLEY, WOODY	1.	0	0	0	0	0	0	. 0	0	0			4
DOUGHTON GED	1	5	0	0	0	0	0	0	0	0			1
VIRGIL, JOHN		0	0	0	0	0	1	0	0	0			4
TEAM REBOUNDS (Included in Total	is)					2							
TOTALS FG %: 1st Half 12-29	12	4	51	11	16	28	24	59	15	14	1	6	20
	50.0				10 8	0.0	ame	68.8		Rebo			
FT%; 1st Half 3 - 6 MARQUETTE		G	FGA	FT	FTA	REB	PF	TP	A	TO	BLK	s	
70		_			FTA	REB	PF 4	TP 14	3	то		s	
MARQUETTE	f ;	ig 5	FGA 9 2	FT 4	FTA 5	REB	PF 4	TP 14 0	3	то 3	BLK		39
MARQUETTE BLLIS, BO NEARY, BILL	f c	G 5	FGA	FT'	FTA	REB 9 0 11	PF 4	TP 14 0 8	3 0 2	TO 3		1	39 11 38
MARQUETTE ELLIS, BO NEARY, BILL WHITEHEAD, JEROME	f g	G 5 0 2 6	FGA 9 2	FT 4 0 4 7	5 0 4 7	REB 9 0 11 3	PF 4 1 2 1	TP 14 0 8 19	3 0 2 2	TO 3 0 0 4	BLK		39 11 38
MARQUETTE ELLIS, BO NEARY, BILL WHITEHEAD, JEROME LEE, BUTCH	f g	G 5	FGA 9 2 8	FT 4	5 0 4 7	REB 9 0 11	PF 4 1 2 1 3	TP 14 0 8	3 0 2 2 0	TO 3 0 0 4 4	BLK	1	39 11 38 41 37
MARQUETTE ELLIS, BO NEARY, BILL WHITEHEAD, JEROME LEE, BUTCH BOYLAN, JIM	f d d d d d d d d d d d d d d d d d d d	G 5 0 2 6 5 1	FGA 9 2 8 14 7	FT 4 9 4 4	5 0 4 7	REB 9 0 11 3 4 . 1	PF 4 1 2 1	7P 14 0 8 19 14 6	3 0 2 2 0	TO 3 0 0 4 4 0	BLK	3	39 11 32 41 37 8
MARQUETTE ELLIS, BO NEARY, BILL WHITEHEAD, JEROME LEE, BUTCH BOYLAN, JIM	f d d d d d d d d d d d d d d d d d d d	G 50265	FGA 9 2 8 14	FT 4	5 0 4 7	REB 9 0 11 3 4	PF 4 1 2 1 3	7P 14 0 8 19 14	3 0 2 2 0	TO 3 0 0 4 4	BLK	3	39 11 32 41 37 8
MARQUETTE ELLIS, BO NEARY, BILL WHITEHEAD, JEROME LEE, BUTCH BOYLAN, JIM ROSENBERGER, GARY	f d d d d d d d d d d d d d d d d d d d	G 5 0 2 6 5 1	FGA 9 2 8 14 7	FT 4 9 4 4	5 0 4 7	REB 9 0 11 3 4 . 1	PF / / 2 / 1 / 3 / /	7P 14 0 8 19 14 6	3 0 2 2 0	TO 3 0 0 4 4 0	BLK	3	MI 399 11 38 40 33 8 29
MARQUETTE ELLIS, BO NEARY, BILL WHITEHEAD, JEROME LEE, BUTCH BOYLAN, JIM ROSENBERGER, GARY	f d d d d d d d d d d d d d d d d d d d	G 5 0 2 6 5 1	FGA 9 2 8 14 7	FT 4 9 4 4	5 0 4 7	REB 9 0 11 3 4 . 1	PF / / 2 / 1 / 3 / /	7P 14 0 8 19 14 6	3 0 2 2 0	TO 3 0 0 4 4 0	BLK	3	39 11 32 41 37 8
MARQUETTE ELLIS, BO NEARY, BILL WHITEHEAD, JEROME LEE, BUTCH BOYLAN, JIM ROSENBERGER, GARY	f d d d d d d d d d d d d d d d d d d d	G 5 0 2 6 5 1	FGA 9 2 8 14 7	FT 4 9 4 4	5 0 4 7	REB 9 0 11 3 4 . 1	PF / / 2 / 1 / 3 / /	7P 14 0 8 19 14 6	3 0 2 2 0	TO 3 0 0 4 4 0	BLK	3	39 11 32 41 37 8
MARQUETTE ELLIS, BO NEARY, BILL WHITEHEAD, JEROME LEE, BUTCH BOYLAN, JIM ROSENBERGER, GARY	f c g g g g g g g g g g g g g g g g g g	5 0 2 6 5 1 3	FGA 9 2 8 14 7 1 6	FT 4 0 4 7 4 0 0	5 0 4 7 4 1 1	REB 9 0 1/1 3 4 / 0	PF 4 / 2 / 3 / / / / / / / / / / / / / / / /	7P 14 0 8 19 14 6 6 6	3 0 2 2 0 1 0	TO 3 0 0 4 4 0	BLK	3	39 11 38 41 32 8 25
MARQUETTE ELLIS, BO NEARY, BILL WHITEHEAD, JEROME LEE, BUTCH BOYLAN, JIM ROSENBERGER, GARY TOONE, BERNARD TEAM REBOUNDS (Included in Totals	f f c g g g g	5 0 2 6 5 1 3 2 2	FGA 9 2 8 14 7 1 6	FT 4 0 4 7 4 0 0	FTA 5 0 4 7 4 1 1	REB 9 0 1/1 3 4 / 0 0	PF 4 1 2 1 3 1 1 1 1 1 1 1 1 1 1 1 1 1 1 1 1	17 14 0 8 19 14 6 6 6	3 0 2 2 0	TO 3 0 0 4 4 0	BLK	3	39 11 32 41 37 8
MARQUETTE ELLIS, BO NEARY, BILL WHITEHEAD, JEROME LES, BUTCH BOYLAN, JIM ROSSNBERGER, GARY TOONE, BERNARD TEAM REBOUNDS (Included in Total S FG %: 1st Half 16-3, FF %: 1st Half 7-8	f f f f f f f f f f f f f f f f f f f	2 3 2 3	FGA 9 2 8 14 7 1 6 6	FT 4 9 0 0 0 0 0 0 0 0 0 0 0 0 0 0 0 0 0 0	FTA 5 0 4 7 7 4 4 1 1 25 7 25 7 9 9	REB 9 0 1/1 3 4	PF 4 1 2 1 3 1 1 1 1 3 same 4 3	7P 14 0 8 19 14 6 6 6	302201100	TO 3 0 0 4 4 0	2 2 3 Shall	3	39 11 38 41 32 8 25
MARQUETTE BLLIS, BO NEARY, BILL WHITEHEAD, JEROWE LES, BUTCH BOYLAN, JIM ROSENBERGER, GARY TOONE, BERNARD TEAM REBOUNDS (Included in Totals	f f f f f f f f f f f f f f f f f f f	2 3 2 3	FGA 9 2 8 14 7 1 6 6	FT 4 9 0 0 0 0 0 0 0 0 0 0 0 0 0 0 0 0 0 0	FTA 5 0 4 7 7 4 4 1 1 25 7 25 7 9 9	REB 9 0 0 1/1 3 4	PF 4 1 2 1 3 1 1 1 1 3 Same 4 Same 4 1 1 1 1 1 1 1 1 1 1 1 1 1 1 1 1 1 1	7P	3 0 2 2 0 1 0	70 3 0 4 4 0 0	BLK 1	3 1 5 1 or	343

FF	FINAL BOX - SECOND S	EMI LL	FINAL	L SCORE	, D	ateMA	4:15 p	.m. 1977	Site	ATLA	THE (1	9 Z	\mathbf{Z}
	TORS (Last Name, First)												Α.	
э.	NORTH CAROLINA		FG	FGA	FT	FTA	REB	PF	TP	· A	то			
4	AVIS, WALTER	f	7	7	5	6	5	3	19	2	4		叉	35
1	O'KOREN, MIKE	f.	14	19	3	5	8	1	31	7	5	1	1	26
0	YONAKOR, RICH	Ç	5	7	1	4	9	0	11	2	١		1	26
2	FORD, PHIL	g	4	10	4	5	6	2	12	19	9			37
5	KUESTER, JOHN	g	2	5	5	7	6	0	9	3	5		2	34
2	ZALIAGIRIS, TOM		0	1	0	0	0	0	0	0	. 1		1	4
4	KRAFCISIN, STEVE		0	0	0	1	2	- 1	0	0	2			4
0	BUCKLEY, BRUCE		1	5	0	0	2	3	2	0	0			13
2	BRADLEY, DUDLEY		0	1	0	0	1	Ó	0	0	0			1
2	WOLF, JEFF		Õ	1	6	0	1	0	0	0	0		_	11
0	COLESCOTT, DAVE		0	0	0	0	O	1	0	O	0			3
1					_						-			
†													-	
1	TEAM REBOUNDS (Included in Total	ıls)								19				
T	TOTALS		33	56	18	28	41	77	84	杨	27)	8	25
M					1_65									
٠٤	U. N. L. V.		FG	FGA	FT	FTA	REB	PF	TP	Α	то	BLK	s	М
0., L		f	7	15		FTA O	REB	4	14	A O	2	BLK	s	м
	U, N, L, V, OWENS, EDDIE GONDREZICK, GLEN	f f	7	15	FT		2	4	14	0	2	BLK	1	30
0.	U, N, L, V, OWENS, EDDIE GONDREZICK, GLEN	-	7 4 6	15	FT O	0	2	4	14 8 13	0 2 1	2 4 3	BLK		30
6.	U. N. L. V.	f	7	15	FT 0	0	2	4	14	0	2		5	30
o.,	U, N, L, V, OWENS, EDDIE GONDREZICK, GLEN MOFFETT, LARRY (2)	f C	7 4 6	15 9 11 18	0 0	0 2	2 5 9	4 4 5	14 8 13	0 2 1	2 4 3		1	
6.	U. N. L. V. OWENS, EDDIE GONDREZICK, GLEN MOFFETT, LARRY (2) SMITH, ROBERT	f c g	7 4 6 9	15 8 9	0 0 1	0 2 1	2 9 1	4 4 5 1 1 3	14 8 13 8	0 2 1 3	2 4 3 4	1	5	30 2' 3
0.	U, N, L, V, OWENS, EDDIE GONDREZICK, GLEN MOFFETT, LARRY (2) SMITH, ROBERT SMITH, SAM	f c g	7 4 6 9 10	15 9 11 18	FT 0 0 / 0 0	0 0 2 1 0	2 9 1 2	4 4 5 1	14 13 13 20	0 2 1 3 0	2 4 3 4 0	1	5	30 3 3
8.	U, N, L, V, OWENS, EDDIE GONDREZICK, GLEN MOFFETT, LARRY (2) SMITH, ROBERT SMITH, SAM SMITH, TONY	f c g	7 4 6 9 10 6	15 9 11 18 8	FT 0 0 1 0 0 0	0 0 2 1 0 2	2 5 9 1 2 1	4 4 5 1 1 3	14 8 13 8 20	0 2 1 3 0 1	2 4 3 4 0 1	1	5	3 3 3 1 2
	U, N, L, V, OWENS, EDDIE GONDREZICK, GLEN MOPFETT, LARRY (2) SMITH, ROBERT SMITH, SAM SMITH, TONY THEUS, REGGIE	f c g	7 4 6 9 10 6 4	15 8 9 11 18 8 11	FT 0 0 1 0 0 0 0 0	0 2 1 0 2 0	2 5 9 1 2 1	4 4 5 1 1 3 4	14 8 13 8 20 12	0 2 1 3 0 1 4	2 4 3 4 0 1 2	1	5	3 3 3 1 2
	U, N, L, V, OWENS, EDDIE GONDREZICK, GLEN MOPFETT, LARRY (2) SMITH, ROBERT SMITH, SAM SMITH, TONY THEUS, REGGIE	f c g	7 4 6 9 10 6 4	15 8 9 11 18 8 11	FT 0 0 1 0 0 0 0 0	0 2 1 0 2 0	2 5 9 1 2 1	4 4 5 1 1 3 4	14 8 13 8 20 12	0 2 1 3 0 1 4	2 4 3 4 0 1 2	1	5	3 3 3 1 2
	U, N, L, V, OWENS, EDDIE GONDREZICK, GLEN MOPFETT, LARRY (2) SMITH, ROBERT SMITH, SAM SMITH, TONY THEUS, REGGIE	f c g g	7 4 6 9 10 6 4	15 8 9 11 18 8 11	FT 0 0 1 0 0 0 0 0	0 2 1 0 2 0	25912151	4 4 5 1 1 3 4	14 8 13 8 20 12	0 2 1 3 0 1 4	2 4 3 4 0 1 2	1	5	30 2' 3 3 3' 1'
	U. N. L. V. OWENS, EDDIE GONDREZICK, GLEN MOFFETT, LARRY (2) SMITH, ROBERT SMITH, SAM SMITH, TONY THEUS, REGGIE EROWN, LEWIS	f c g g	7 4 6 9 10 6 4	15 8 11 0	FT 0 0 1 0 0 0 0 0	0 2 1 0 2 0 0	2 5 9 1 2 1	4 4 5 1 1 3 4 0	14 8 13 8 20 12	0 2 1 3 0 1 4	2 4 3 4 0 1 2	1	5	30 20 3 3 3 1 20 7
5	U. N. L. V. OMENS, EDDIE GONDREZICK, GLEN MOPFETT, LARRY (*) SMITH, ROBERT SMITH, SAM SMITH, TONY THEUS, REGGIE BROWN, LEWIS TEAM REBOUNDS (Included in Totals F6%: 1st Half 54.5	f c g g g	7 4 6 9 10 6 4 0	15 8 9 11 18 8 11	FT 0 0 1 0 0 0 0 0 0 0 0 0 0 0 0 0 0 0 0	0 2 1 0 2 0	25912151	4 4 5 1 1 3 4 0	14 8 13 8 20 12 8 0	0 2 1 3 0 1 4	2 4 3 4 0 1 2 0	1	1 5	30 20 3 3 3 1 20 7
	U. N. L. V. OWENS, EDDIE GONDREZICK, GLEN MOFFETT, LARRY (3) SNITH, ROBERT SMITH, SAM SMITH, TONY THEUS, REGGIE BROWN, LEWIS TEAM REBOUNDS (Included in Totals) F6 %: 1st Half 54.5 Ff %: 1st Half 20.6	f c g g g salas)	7 4 6 4 70 6 4 0	15 9 9 11 18 8 11 0	0 0 0 0 0 0 0	0 2 0 0 0	2 9 1 2 1 5 1	4 4 5 1 1 3 4 0	14 8 13 8 20 12 8 0	0 2 1 3 0 1 4	2 4 3 4 0 1 2 0	i i	1 5 4 1	30 20 3 3 3 1 20 7
	U. N. L. V. OWENS, EDDIE GONDREZICK, GLEN MOFFETT, LARRY (2) SMITH, ROBERT SMITH, SAM SMITH, TONY THEUS, REGGIE BROWN, LEWIS TEAM REBOUNDS (Included in Tot TOTALS FG %: 1st Haif 54.5 FF %: 1st Haif 20.6 RV EROWN - WAC RE	f c g g g salas)	7 4 6 4 70 6 4 0	15 8 9 11 18 8 11 0	0 0 0 0 0 0 0	0 2 0 0 0	2 9 1 2 1 5 1	4 4 5 1 1 3 9 0	14 8 13 8 20 12 8 0	0 2 1 3 0 1 4 0	2 4 3 4 0 1 2 0	l l	1 5 4 1	30 21 3 3 3 11 20 7
I F	U. N. L. V. OWENS, EDDIE GONDREZICK, GLEN MOFFETT, LARRY (3) SNITH, ROBERT SMITH, SAM SMITH, TONY THEUS, REGGIE BROWN, LEWIS TEAM REBOUNDS (Included in Totals) F6 %: 1st Half 54.5 Ff %: 1st Half 20.6	f c g g g sales)	7 4 6 9 70 6 4 0	15 9 9 11 18 8 11 0	0 0 0 0 0 0 0	0 2 0 0 0	2 9 1 2 1 5 1	4 4 5 1 1 3 9 0	14 8 13 8 20 12 8 0	0 2 1 3 0 1 4 0 0 1 1 1 1 1 1 1 1 1 1 1 1 1 1 1	2 4 3 4 0 1 2 0 Dead Rebo	l l	1 5 4 1	30 3 3 3 11



1977 Elite 8 vs. Kentucky 1977 Sweet 16 vs. Notre Dame 1977 2nd Round vs. Purdue 1976 1st Round vs. Alabama

EAST REGIONAL -		DOV			. u.		4 T T				ы	1	4
FFICIAL NCAA BASKETE ISITORS (Last Name, First)	BALL	BOX		E D FINAL		×14, 1	9.7.7	Site_CoL	E 1-16	LD	Hous	Ŀ	4
O. NORTH CAROLINA		FG	FGA	FT	FTA	REB	PF	TP	A	то	BLK	s	MIN
4 AVIS, Walter	f	_7	11	7	9	6	2	21	2	1	3	2	37
1 O'KOREN, Mike	f.	6	10	2	2	7	2	14	7	1	0	0	36
O YONAKOR, Rich	Ç	4	7	.0	0	5	5	8	0	1	0	1	24
2 FORD, Phil	g		3	0	0	0	4	2	75	0	0	0	15
5 KUESTER John	g	3	5	13	14	3	1	19	10	0	0	0	32
O BUCKLEY, Bruce		0	0	0	0	0	Z	0	0	٥	0	I	4
4 KRAFCISIN, Steve		0	0	8	8	3	Z	8	7	1	Z	0	14
2 ZALIAGIRIS, Tom		1	1	3	3	0	2	5	0	4	1	0	27
2 BRADLEY Dudley		· j	j	0	0	1	0	2	0	0	Ö	0/	3
2 WOLF, Jeff		0	0	0	0	0	- 1	0	0	0	0	0	2
O COLESCOTT, David		0	0	0	0	0	Ī	0	1	0	0	0	5
3 VIRGIL, John		0	0	0	0	0	0	Ŏ	0	0	0	0	Ĭ
· · · · · · · · · · · · · · · · · · ·	_					·			-		-	_	-
TEAM REBOUNDS (Included in Te	otals)								18	_		5	
TOTALS		23	38		36	26	22	79	192	8	6	4	200
FG %: 1st Half 18-2	8	64.3 85.0			5 5 6 H	<u>0,0</u> σ	iame_Z3	3-38 6 3-34 9	0.5	Dead		0	
FT %: 1st Half 17-2	8		2nd Hal 2nd Hal FGA		6 /	REB	ame_3	3-36 9	1.7 A	Dead Rebo		. O	MIN
OM- FT %: 1st Half 17-2	8 20 f	85.0 FG	2nd Hal	FT 6	6 10 FTA	00.0 G	PF	3-36 9 TP 26	1.7	Rebo	unds_		MIN 38
FT %: 1st Half 17-2	10	85.0 FG	FGA	16-1 FT	6 I	REB G	PF 5	3-36 9	1.7 A	Rebo	unds_ BLK	s	
FT %:1st Half 17-2 C KENTUCKY 1 GIVENS, Jack 3 ROBEY, Rick	f	FG 10 5	2nd Hai	FT 6 5 0	FTA 6	REB 4 3 3	PF 5 3	3-36 9 TP 26	1.7 A	TO Z	BLK	s	38
FT %: 1st Half 17-2 EENTUCKY 1 GIVENS, Jack	f f	FG 10	FGA	FT 6	6 10 FTA 6	REB 4	PF 5 3 5	3-36 9 TP 26 15	1.7 A 3	TO Z	BLK	s	38 23
FT %: 1st Hall 17-2 DEENTUCKY I GIVENS Jack ROBEY Rick PHILLIPS Mike	f f c	FG 10 5	FGA 18 6	FT 6 5 0	FTA 6	REB 4 3 3	PF 5 3 5 2	3-36 9 TP 26 15	1.7 A 3 O 1	TO Z	BLK O	s 1	38 23
FT %: 1st Half 17-2 FENTUCKY GIVENS, Jack ROBEY, Rick PHILLIPS, Mike JOHNSON, Larry SHIPLER, Jay	f f c	85.0 FG 10 5 6 3 0 2	2nd Hall FGA 18 6 7	FT 6 5 0 3	FTA 6 5 0 4	REB 4 3 3 6 0 2	PF 5 3 5 2 5	3-36 9 TP 26 15 12	1.7 3 0 1 5	TO Z 1 3 2	BLK O O	s 1 1	38 23 20 38
FT %:1st Half 17-2 DE FÉNTUCKY GIVENS Jack ROBEY Rick PHILLIPS Mike JOHNSON Larry	f f c	85.0 FG 10 5 6	2nd Hai FGA 18 6 7 11	FT 6 5 0 3 0	FTA 6 5 0 4 0	REB 4 3 3 6 0	PF 5 3 5 2	3-36 9 TP 26 15 12 9	1.7 3 0 1 5	TO Z 1 3 2 0	BLK O O O O	s 1 1 0	38 23 20 38 13
FT %: 1st Half 17-2 A KENTUCKY I GIVENS Jack 3 ROBEY Rick 5 PHILLIPS Mike 2 JOHNSON, Larry 5 SHIDLER, Jay 2 CLAYTOR, Truman 2 LEE, James 0 HABKINS, Merion	f f c	85.0 FG 10 5 6 3 0 2	FGA 18 6 7 11 4	FT 6 5 0 3 0 0	FTA 6 5 0 4 0 0	REB 4 3 3 6 0 2	PF 5 3 5 2 5	3-36 9 TP 26 15 12 9	1.7 3 0 1 5	TO Z 1 3 2 0 2	BLK O O O O O	s 1 1 0 1	38 23 20 38 13 27
FT % 1st Half 17-2 A FENTUCKY OF CHENS Jack A ROBEY Rick FHILLIPS Mike JOHNSON Larry SHIDLER, Jay CLAYTOR, Tryman LEE James HASKINS, Merion	f f c	85.0 FG 10 5 6 3 0 2	FGA 18 6 7 11 4 6 9	FT 6 5 0 3 0 0 2	FTA 6 5 0 4 0 0	REB 4 3 3 6 0 2 6	PF 5 3 5 2 5 4	3-36 9 TP 26 15 12 9 0 4	1.7 A 3 O 1 5 1	TO Z 1 3 2 0 2 1	BLK O O O O O O	s 1 1 0 1 1 0	38 23 20 38 13 27 23
FT %: 1st Half 17-2 A KENTUCKY I GIVENS Jack 3 ROBEY Rick 5 PHILLIPS Mike 2 JOHNSON, Larry 5 SHIDLER, Jay 2 CLAYTOR, Truman 2 LEE, James 0 HABKINS, Merion	f f c	85.0 FG 10 5 6 3 0 2	FGA 18 6 7 11 4 6 9 0	16-1 FT 6 5 0 3 0 0	FTA 6 5 0 4 0 0 Z	REB 4 3 6 0 2 6 0	PF 5 3 5 2 5 4 1	3-36 9 TP 26 15 12 9 0 4 6	1.7 A 3 O 1 5 1 1 2	TO Z 1 3 2 0 2 1 0	BLK O O O O	s 1 0 1 0 0 0	38 20 38 13 27 23
FT%: 1st half 17-2 KENTUCKY KENTUCKY GIVENS JACK ROBEY, RICK RICK PHILLIPS, MIKE JOHNSON, LARRY SHIPLER, JAY CLAYTOR, Tryman LEE, James LASKINS, Nerion CASEY, PWANE TEAM REBOUNDS (Included in To	f f c g g g	85.0 FG 10 5 6 3 0 2 2 0	2nd Hai FGA 18 6 7 11 4 6 9 0	FT 6 5 0 3 0 0 2 0 0	FTA 6 5 0 4 0 0 Z 1 0	8.0 G REB 4 3 3 6 0 2 6 0	PF 5 3 5 2 5 4 1 0	3-36 9 TP 26 15 12 9 0 4 6 0	1.7 A 3 O 1 5 1 1 2 0 0	TO Z 1 3 2 0 2 1 0	BLK O O O O	s 1 1 0 0 1 1 0 0 0 0 0 0 0	38 23 20 38 13 27 23 16 2
FT % 1st half 17-2 LENTUCKY GUENS Jack ROBEY, Rick PHILLIPS, Mike JOHNSON, LARRY SHIPLER, JAY CLAYTOR, Truman LEE James HASKINS, Merion CASEY, Dwane TEAM REBOUNDS (Included in To TOTALS	f f c g g g	85.0 FG 10 5 6 3 0 2 2 7 0	2nd Hai FGA 18 6 77 11 4- 6 9 0	H 6 5 0 3 0 0 2 0 0 0	6 19 FTA 6 5 0 4 0 0 Z 1 0	8EB 4 3 3 6 0 2 6 0 0	PF 1 5 3 5 2 5 4 1 0	3-36 9 TP 26 15 12 9 0 4 6 0	1.7 A 3 O 1 5 1 1 2 0 0	TO Z 1 3 2 0 2 1 0	BLK O O O O	s 1 0 1 0 0 0	38 20 38 13 27 23
FT %: 1st half 17-2 LEBTOCKY LEBTOCKY GIVENS JACK ROBEY, RICK RICK PHILLIPS, MIKE JOHNSON, LARRY SHIPLER, Jay CLAYTOR, Tryman LEE, James LARKINS, Merion CASEY, PWANE TEAM REBOUNDS (Included in To	f f c g g g	85.0 FG 10 5 6 3 0 2 2 0 0	2nd Half FGA 18 6 7 11 4 6 9 0	16-16-16-16-16-16-16-16-16-16-16-16-16-1	FTA 6 6 5 0 0 0 0 0 0 0 0 0 0 0 0 0 0 0 0 0	8.0 G REB 4 3 3 6 0 2 6 0	PF 5 3 5 2 5 4 1 0	3-36 9 TP 26 15 12 9 0 4 6 0 0	1.7 A 3 O 1 5 1 1 2 0 0	TO Z 1 3 2 0 2 1 0 0 0	BLK	s 1 1 0 0 1 1 0 0 0 0 0 0 0	38 23 20 38 13 27 23 16 2
FT %: 1st Half 17-2 LEBTOCKY LEBTOCKY GIVENS JACK ROBEY, RICK RICK RICK SPHILLIPS, MIKE JOHNSON, Larry SHIPLER, Jay CLAYTOR, Tryman LEE, James LAFKINS, Merion CASEY, PWANE TEAM REBOUNDS (Included in T. TOTALS FG %: 1st Half 16-3 FF%: 1st Half 16-3 FF%: 1st Half 9-1	f f c g g g	85.0 FG 10 5 6 3 0 2 2 0 0 0 2 2 0 0 0 1 0 0 0 0 0 0 0 0 0 0 0 0 0	2nd Hall	16-16-16-16-16-16-16-16-16-16-16-16-16-1	FTA 6 5 0 0 0 0 7 1 0 0 0 0 0 0 0 0 0 0 0 0 0 0	REB 4 3 3 6 0 0 2 6 0 0 0 G G G G G G G G G G G G G G G G	PF 1 5 3 5 2 5 4 1 0 0 0 0 0 0 0 0 0	3-36 9 TP 26 15 12 9 0 4 6 0 0	1.7 A 3 O 1 5 1 1 2 O O	TO Z 1 3 2 0 2 1 0 0 0 0 0 0 0 0 0 0 0 0 0 0 0 0	BLK O O O O O O O O D D D D D D D D D D D	s 1 1 0 0 0 0 0 0 0 0 0 0 0 0 0 0 0 0 0	38 23 20 38 13 27 23 16 2
FT % 1st Half 17-2 6. KENTUCKY 1. GIVENS JACK 13. ROBEY, RICK 13. SHIPLER, JAY 2. LEE, James 1. LEE, James	f f c g g g	85.0 FG 10 5 6 3 0 2 2 0 0 0 2 2 0 0 0 1 0 0 0 0 0 0 0 0 0 0 0 0 0	2nd Hall	16-16-16-16-16-16-16-16-16-16-16-16-16-1	FTA 6 5 0 0 0 0 7 1 0 0 0 0 0 0 0 0 0 0 0 0 0 0	REB 4 3 3 6 0 0 0 0 0 0 0 0 0 0 0 0 0 0 0 0 0	PF 1 5 3 5 2 5 4 1 0 0 0 0 0 0 0 0 0	3-36 9 TP 26 15 15 12 9 0 4 6 0 0	1.7 A 3 O 1 5 1 1 2 O O	TO Z I S C C C D Deaddi Reboo	BLK O O O O O O O O D D D D D D D D D D D	s 1 1 0 0 0 0 0 0 0 0 0 0 0 0 0 0 0 0 0	38 23 20 38 13 27 23 16 2

VISI	FICIAL NCAA BASKETB TORS (Last Name, First)			F	INAL	-						/1		
Nr 1	NOTRE DAME		FG	FGA	FT	FTA	REB	PF	TP	A	то	BLK	s	T
341	FLOWERS, Bruce	f	5	5.	1	3	5	5	11	2	. 3	0	1	Ī
	BATTON, Dave	f.	3	5	0	0	4	3	6	2	Z	0	0	
	KNIGHT, Toby	Ç	10	13	Z	3	14	2	22	2		C	1	1
	WILLIAMS, Don	g	6	14	5	5		4	17		7	0	2	1
12	BRANNING, Rich	g	5	7	8	9	2	2	18	1	4	0	2	1
	PATERNO Bill		L	1	1	2	3	2	3	0	2	0	0	I
	CARFENTER, Jeff		0	0	0	0	0	0	0	0	0	0	0	I
42	HANZLIK, BILL		0	0	0	0			0	0	1	0	C	+
\neg										F	-		1 .	Ŧ
										上				ļ
\dashv										-	+-	-	-	ł
\neg	TEAM REBOUNDS (Included in To	rtale)					1				_		_	_
<u> </u>	TOTALS FG %: 1st Half 15-2 FT %: 1st Half 10-1	.5	60.0	4.5 2nd Hai 2nd Hai	15-	22	31 73.0 77.8	19 Same_L	77 0-45 7-22	8 66.7 77.		dball bunds	6 2]:
	TOTALS FG %: 1st Half 15-2 FT %: 1st Half 10-1 NORTH CAROLINA	3	60.0 76.9 FG	2nd Ha 2nd Ha	15 7-	9 FTA	77.8 c	Same_/_	7 - Z Z	66.7 77.	Dea Reb	dball	2 s	I
24	TOTALS FG %: 1st Half 15-2 FT %: 1st Half 10-1 NORTH CARCLINA DAVIS Walter	3	60.0 76.9 FG	2nd Hall 2nd Hall FGA	15 7- FT	9 FTA O	73.0 77.8 REB	PF	7-22 TP	77. A	Dea Reb	ball ounds BLK	2 s Z	Į
24 31	FG %: 1st Half 15-2 FT %: 1st Half 10-1 NORTH CARCLINA DAVIS, Walter O'KOREN, Mike	.5 3	60.0 76.9 FG	2nd Hai 2nd Hai FGA 1 Z	15- 7- FT O 4	9 FTA O	73.0 c 77.8 c REB 8	PF 2	7-22 TP 8	77. 2	TO A	BLK	2 s Z	
24 31 50	TOTALS FG %: 1st Half _ 15-2 FT %: 1st Half _ 10-1 NORTH CARCLINA DAVIS, Walter O'KOREN, Mike YONAKOR, Rich	.5 3 f f	60.0 76.9 FG 4	PGA 12	15- 7- FT 0 4	9 FTA O G	73.0 6 77.8 6 8 8 5 4	PF 2 5 2	7-22 TP 8 16 2	77. 2	TO A	BLK	2 8 2 0	
24 31 50 12	TOTALS FG %: 1st Half 15-2. FT %: 1st Half 10-1 NORTH CAROLINA DAVIS Waiter O'KOREN MIKE YONAKOR Rich FORD Phil	.5 3 f f c	60.0 76.9 FG 4 6	2nd Hai 2nd Hai 12 10 6 22	15- 7- 0 4 0	9 FTA 0 6 0	75.0 77.8 REB 8 5 4	PF 2 5 2 3	7-22 TP 8 16 2	77. 2 4	TO A O I	BLK	2 s Z O O Z	
24 31 50	TOTALS FG %: 1st Half 5-2 FT %: 1st Half 10-1 NORTH CAROLINA DAVIS Walter O'KOREN Mike YONAKOR Rich FORD Phil KUESTER John	.5 3 f f	60.0 76.9 FG 4	2nd Hai 2nd Hai 1 Z 1 0 1 6 2 Z 2	15- 7- 0 4 0 9	9 FTA O 6 O 9	72.0 G 77.8 G REB 8 5 4 2	PF 2 5 2 1	7-22 TP 8 16 2 29	A 2 4 3 5	TO A O I	BLK	2 s Z O Z 7	
24 31 50 12	TOTALS FG %: 1st Half 15-2 FT %: 1st Half 10-1 NORTH CAROLINA DAVIS Walter O'KOREN Mike YONAKOR Rich FORD Phil KUESTER John KRAFCISIN, Steve	.5 3 f f c	60.0 76.9 FG 4 6	2nd Hai 2nd Hai 12 10 6 22	FT 0 4 0 9 4 0	FTA 0 6 0 9 4 0	75.0 77.8 REB 8 5 4	Same _3 Same _1 PF2 	7-22 TP 8 16 2 29 14 2	A 2 46 3 5 6 1	TO A C I C I C C C C C C C C C C C C C C C	BLK	2 s 2 0 2 7	
24 31 50 12 15 54 40	FG %: 1st Half 15-2. FG %: 1st Half 16-1 NORTH CARCLINA DAVIS Walter O'KOREN, Mike YOMAKOR Rich FORD, Phil KUESTER, John KRAFCISIN, Steve BUCKLEY, Bruce	.5 3 f f c	60.0 76.9 Fa 4 6 1	2nd Hai 2nd Hai 12 10 6 22	FT 0 4 0 9 4 0 0	9 FTA O 6 O 9 4 O	75.0 G 77.8 G REB 8 5 4 2	PF 2 5 1 1 2	7-22 TP 8 16 2 29 14 2	A 2 4 3 5 5 6 0	TO	BLK C C C C C C C C C C C C C C C C C C	2 8 2 0 2 7	
24 31 50 12	FG %: 1st Half 15-2. FG %: 1st Half 10-1 NORTH CAROLINA DAVIS Walter O'KOREN, Mike YONAKOR Rich FORD, Pkil KUESTER, John KRAFCISIN, Steve BUCKLEY Bruce GRAPLEY DUALEY	.5 3 f f c	60.0 76.9 FG 4 6 1 10 5	2nd Hai 2nd Hai 12 10 6 22	15- 7- 0 4 0 9 4- 0 0	9 FTA 0 6 0 9 4 0	75.0 0 77.8 0 8 8 5 4 2 1	PF 2 5 1 1 2 3	7-22 TP 8 16 2 29 14 2 2	A 2 4 3 5 9 0 0	TO	BLK C C C C C C	2 2 0 0 2 1 0 0 2	
24 31 50 12 15 54 40 22 42	FOR STAN HAIR 15-2. FT %: THE HAIR 10-1 NORTH CAROLINA DAVIS, Walter O'KOREN, Mike YONAKOR, Rich FORD, Phil KNESTER, John KRAFCISIN, Steve BYCKLEY, BYCKE BRADLEY Dudley WOLF, Jeff	.5 3 f f c	60.0 76.9 FG 4 6 1 10 5 1	2nd Hail 2nd	FT 0 4 0 0 0 0 0 0	9 FTA 0 6 0 9 4 0	75.0 0 77.8 0 8 5 4 2 1 1 0 0	PF 2 5 1 1 2 3 0	7-22 TP 8 16 2 29 14 2 20 0	A 2 4 5 5 6 0 0	TO 0 0 0 0	BLK C C C C C C C C C C C C C C C C C C C	2 0 0 2 7 0 2 0 2	
24 31 50 12 15 54 40 22 42 32	FG %: 1st Half 15-2. FG %: 1st Half 10-1 NORTH CARCLINA DAVIS Walter O'KOREN, Mike YOMAKOR Rich FORD, Phil KUESTER, John KRAFCISIN, Steve BUCKLEY, Bruce BRADLEY Dudley WOLF, Jeff ZALIAFIRS, Tom	5 3 1 f c g	60.0 76.9 FG 4 6 1 10 5 1 1 0	2nd Hail 2nd	FT 0 4 0 0 0 0 0 0 0	9 FTA 0 6 0 9 4 0 0	75.0 0 77.8 0 8 5 4 2 1 1 0	Same 3 Same 1 PF 2 5 2 3 1 1 2 3 0 2	7-22 TP 8 16 2 29 14 2 0 0	A 2 2 4 5 5 6 0 0 0	TO	BLK C C C C C C C C C C C C C C C C C C C	2 0 0 2 7 0 0 2 7	
24 31 50 12 15 54 40 22 42 32	FOR STAN HAIR 15-2. FT %: THE HAIR 10-1 NORTH CAROLINA DAVIS, Walter O'KOREN, Mike YONAKOR, Rich FORD, Phil KNESTER, John KRAFCISIN, Steve BYCKLEY, BYCKE BRADLEY Dudley WOLF, Jeff	5 3 1 f c g	60.0 76.9 FG 4 6 1 10 5 1	2nd Hail 2nd	FT 0 4 0 0 0 0 0 0	9 FTA 0 6 0 9 4 0	75.0 0 77.8 0 8 5 4 2 1 1 0 0	PF 2 5 1 1 2 3 0	7-22 TP 8 16 2 29 14 2 20 0	A 2 4 5 5 6 0 0	TO 0 0 0 0	BLK C C C C C C C C C C C C C C C C C C C	2 0 0 2 7 0 2 0 2	
24 31 50 12 15 54 40 22 42 32	FG %: 1st Half 15-2. FG %: 1st Half 10-1 NORTH CARCLINA DAVIS Walter O'KOREN, Mike YOMAKOR Rich FORD, Phil KUESTER, John KRAFCISIN, Steve BUCKLEY, Bruce BRADLEY Dudley WOLF, Jeff ZALIAFIRS, Tom	5 3 1 f c g	60.0 76.9 FG 4 6 1 10 5 1 1 0	2nd Hail 2nd	FT 0 4 0 0 0 0 0 0 0	9 FTA 0 6 0 9 4 0 0	73.C 0 77.3 0 REB 8 5 4 2 1 1 0 0	Same 3 Same 1 PF 2 5 2 3 1 1 2 3 0 2	7-22 TP 8 16 2 29 14 2 0 0	66.777.	Dear To C C C C C C C C C	BLK C C C C C C C C C C C C C C C C C C	2 0 0 2 7 0 0 2 7	
24 31 50 12 15 54 40 22 42 32	FG %: 1st Half 15-2. FG %: 1st Half 10-1 NORTH CARCLINA DAVIS Walter O'KOREN, Mike YOMAKOR Rich FORD, Phil KUESTER, John KRAFCISIN, Steve BUCKLEY, Bruce BRADLEY Dudley WOLF, Jeff ZALIAFIRS, Tom	1 f f c g g	FG 4 6 1 10 5 1 1 0 0 3 0	2nd Hail 2nd	FT 0 4 0 0 0 0 0 0 0	9 FTA 0 6 0 9 4 0 0	75.0 0 77.8 0 8 5 4 2 1 1 0	PF 2 5 1 1 2 3 0 2 0	7-22 TP 8 16 2 29 14 2 0 0 6	46.777.	Dear To Pear BLK C C C C C C C C C C C C C C C C C C	2 s Z O O Z 2 Q O Z O O I		
24 31 50 12 15 54 40 22 42 32	FG %: 1st Half 15-2. FG %: 1st Half 15-2. FT %: 1st Half 10-1 NORTH CAROLINA DAVIS Walter O'KOREN, Mike YONAKOR Rich FORD, Phil KUESTER, John KRAFCISIN, STEVE BUCKLEY, Bruce BRADLEY Dudley WOLF, Jeff ZALIAGIRIS, Tom COLESCOTT, DAVID	f c g g	60.0 76.9 FG 4 6 1 10 5 1 1 0 0	2nd Hail 2nd	FT 0 4 0 0 0 0 0 0 0 0 0 0 0 0 0 0 0 0 0	FTA O O O O O O O O O O O O O O O O O O O	REB 8 5 5 4 2 1 1 1 0 0 0 0 0 5 5 2 7	PF 2 5 1 1 2 3 0 2 0	7-22 TP 8 16 2 29 14 2 0 0 6	66.777.	Deal Peak	BLK C C C C C C C C C C C C C C C C C C	2 s Z O O Z 2 Q O Z O O I	

STORS (Last Name, First) - Final-												
ISTORS (Last Name, First) - 5 in .)-	OX :	SCORE	F D:	ate M.	al Lan	7. <i>1</i> 9005	ite (a) in	enm	. Ra	ا پر	19	77
- / / / / / / / / / / / / / / / / / / /			NO	AA	FIRS	TR	DUND	,	_		2.	a d
10. UNC-Chapel Hill	FG	FGA	FT	FTA	REB	PF	TP	A	TO	â		
	3	8	5	9	5	3	//	2	1	1	2	33
	0	3	1	3	3	3		10	3	0	0	17
TO YONAKOR, Riche	3	5	0	0	5	1	6	10	0	2.	0	32
	10	18	7	7		0	27	73	3	0	0	39
5 KUESTER, John 9	1	7	0	0	2	4	2	4	3	0	0	28
2 BRADLEY, Dudley	4	6	0	0	8	2	8	0	3	/	2	16
	2	5	0	0	5	/	4	0	0	0	0	8
	4	_5	0	0	1	2	8	20	0	0	/0	21
WOLF. Jeff	1	1	D	O	<u> </u>	0	2	0	0	٥	0	3
BOCOLEY. Woody	0	0	0	0	0	0	0	0	0	0	0	2
COLESCOT! David	0	0	0	0	0	1	0	-	_	U	0	1
13 VIRGIL, John	0		0	6	0	0	0	0	0	0	0	-
			_					-	-	-		-
TEAM REBOUNDS (Inch ded in Totals)					2			775			3	
	28	59	/3	10	33	17	69			4		200
101ALS	4/2	37	10/2	27	20 0		15-3-	475	/3	4	4	200
FG %: 1et Nati 18/39-4	5.7	2nd Hel	711	シーブ	2.0 G	ams 13	119-1	18.4	Dend	beli unds_	2	
			_									
	FG	FGA	FT	FTA	REB	PF	TP	A	то	BLK	8	MIN
1 IORDAN Walter 1	8				:7	9	"		,9	4	^	
			0	0	7	3	16	0	4	0	0	37
40 WALIS. Warne 1	5	11	0	0	6	3	10	1	0	1	2	34
10 WALLS, Winne ! 32 SCHEFFLER, Tomo	5 2	11	0	0	6	3	10	0	0	0	2	34
10 WALLS, Worms ! 32 SCHEFFLER, Tome ! 11 PARKER, Eurone 8	5 2 5	11 2 9	022	2 2	6 1 2	3 3	10	0	0 1 5	0	0	34 10 34
10 WALLS, Dinne ! 12 SCHEFFLE!! Tomo ! 11 PARKER, Engene 9 20 PARKINSON Bruces	5 2 5 3	11 2 9 4	2 2 4	224	6 1 2 1	3 4 2	10 6 12 10	0 1 2	0 1 5 4	000	2001	34 10 34 29
WALLS, Name ! 32 SCHEFFLE! Tome ! 11 PARKER, Engene 8 22 PALKINSON Bruce 8 22 CARROLL : C Barry	5 2 5	11 2 9 4	02241	02241	6 1 2 1 8	3 4 2 2	10 6 12 10 3	10120	0 1 5 4	0002	20010	34 10 34 29 29
WALLS, Wayne ! 32 SCHEFFLE! Tome ! 11 PARKER En rene 8 22 PALKINSON Bruce 9 22 CAROLL LE BANY 24 5 JC AT ING. Jerry	5 2 5 3	11 2 9 4 4 3	022412	022412	6 1 2 1 8	3 4 2 2 2	10 6 12 10 3 4	101203	0 1 5 4	0 0 0 2	2001	34 10 34 29 29 18
WALLS, Name ! 32 SCHEFFLE! Tome ! 11 PARKER, Engene 8 22 PALKINSON Bruce 8 22 CARROLL : C Barry	5 2 5 3	11 2 9 4	02241	02241	6 1 2 1 8	3 4 2 2	10 6 12 10 3	10120	0 1 5 4	0002	200100	34 10 34 29 29
WALLS, Wayne ! 32 SCHEFFLE! Tome ! 11 PARKER En rene 8 22 PALKINSON Bruce 9 22 CAROLL LE BANY 24 5 JC AT ING. Jerry	5 2 5 3	11 2 9 4 4 3	022412	022412	6 1 2 1 8	3 4 2 2 2	10 6 12 10 3 4	101203	0 1 5 4	0 0 0 2	200100	34 10 34 29 29 18
WALLS, Wayne ! 32 SCHEFFLE! Tome ! 11 PARKER Engine 8 20 PALKINSON Bruce 9 21 CAROLL LE BANY 24 5 JC AT ING. Jerry	5 2 5 3	11 2 9 4 4 3	022412	022412	6 1 2 1 8	3 4 2 2 2	10 6 12 10 3 4	101203	0 1 5 4	0 0 0 2	200100	34 10 34 29 29 18
WALLS, Wayne ! 32 SCHEFFLE! Tome ! 11 PARKER Engine 8 20 PALKINSON Bruce 9 21 CAROLL LE BANY 24 5 JC AT ING. Jerry	5 2 5 3	11 2 9 4 4 3	022412	022412	6 1 2 1 8	3 4 2 2 2	10 6 12 10 3 4	101203	0 1 5 4	0 0 0 2	200100	34 10 34 29 29 18
WALLS, Wayne ! 32 SCHEFFLE! Tome ! 11 PARKER Engine 8 20 PALKINSON Bruce 9 21 CAROLL LE BANY 24 5 JC AT ING. Jerry	5 2 5 3	11 2 9 4 4 3	022412	022412	6 1 2 1 8	3 4 2 2 2	10 6 12 10 3 4	101203	0 1 5 4	0 0 0 2	200100	34 10 34 29 29 18
WALLS, Wayne ! 32 SCHEFFLE! Tome ! 11 PARKER Engine 8 20 PALKINSON Bruce 9 21 CAROLL LE BANY 24 5 JC AT ING. Jerry	5 2 5 3	11 2 9 4 4 3	022412	022412	6 1 2 1 8	3 4 2 2 2	10 6 12 10 3 4	101203	0 1 5 4	0 0 0 2	200100	34 10 34 29 29 18
WALLS, Wayne ! 32 SCHEFFLE! Tome ! 11 PARKER Engine 8 20 PALKINSON Bruce 9 21 CAROLL LE BANY 24 5 JC AT ING. Jerry	5 2 5 3	11 2 9 4 4 3	022412	022412	6 1 2 1 8	3 4 2 2 2	10 6 12 10 3 4	101203	0 1 5 4	0 0 0 2	200100	34 10 34 29 29 18
WALLS, Wayne ! 32 SCHEFFLEW, Tome ! 12 SCHEFFLEW, Tome ! 1 PARKER, E	5 2 5 3 1 1	11 2 9 4 4 3 2	0 2 2 4 1 2 3	0 2 2 4 1 2 4	6 1 2 1 8 1 2	3 3 4 2 2 2 0	10 6 12 10 3 4 5	0 1 2 0 3 6	0154101	0 0 2 0 0	0 0 0 0	34 10 34 29 29 18
WALLS, Linux e 1 32 SCHEFFLE, Tone 9 11 PARKER, Engue 9 22 PARKINSON, Breed 22 CARROLL, C. Burry 24 SIC NT ING. Jever 31 THOMAS, Colleged in Totals TEAM RESOURCES (Incl. 15ed in Totals) TOTALS	5 2 5 3 1 1	11 2 9 4 4 4 3 2 2 2 2 2 2 2 2 2 2 2 2 2 2 2 2	D 2 2 2 4 1 2 3 3	0 2 2 4 1 2 4	1 2 1 2 2 2 2 4 7 3 6 4 7 3 6 6	3 3 4 2 2 2 0	10 6 12 10 3 4 5	7 491	0 1 5 4 1 0 1	000000000000000000000000000000000000000	0 0 0 0	34 10 34 29 29 18 9
WALLS, Wayne ! 32 SCHEFFLEW, Tome ! 12 SCHEFFLEW, Tome ! 1 PARKER, E	5 2 5 3 1 1	11 2 9 4 4 4 3 2 2 2 2 2 2 2 2 2 2 2 2 2 2 2 2	D 2 2 2 4 1 2 3 3	0 2 2 4 1 2 4	1 2 1 2 2 2 2 4 7 3 6 4 7 3 6 6	3 3 4 2 2 2 0	10 6 12 10 3 4 5	7 491	0 1 5 4 1 0 1	000000000000000000000000000000000000000	0 0 0 0	34 10 34 29 29 18 9
WALLS, Wange ! SCHEFFLEY, TONG ! PARKER, Engine 8 24 PAR KINSON Bridge 9 24 PAR KINSON Bridge 9 24 SICHTING, Jevey 3 THOMAS, Greated 1 TEAM REPOLATOR (incited in Totale) TOTALS FOR 15 to blood 15/20-51 FT 8 to blood 15/20-51	5 2 5 3 1 1 1 20 33	11 2 9 4 4 3 2 2 2 2 2 2 2 2 2 2 2 2 2 2 2 2 2	2 2 4 1 2 3	10 2 2 4 1 2 4 1 2 4 1 2 4	1 2 1 2 2 2 2 2 2 2 2 2 2 2 2 2 2 2 2 2	3 3 4 2 2 2 0	10 6 12 10 3 4 5	7 49.1 93.3	O 1 5 H 1 O 1	1 0 0 0 2 0 0	3	34 10 34 29 29 18 9
WALLS, Linux e 1 32 SCHEFFLE, Tone 9 12 PARKER, Encur 9 22 PARKINSON, Breed 22 CARALL, C. Burry 24 SICHTING, Jerry 31 THOMAS, Colleged TEAM RESOURCE (Inclined in Totals) TOTALS PO SCHOLAND (Inclined in Totals) FT SCHOLAND (INCLINED)	5 2 5 3 1 1 1 20 33	11 2 9 4 4 3 2 2 2 2 2 2 2 2 2 2 2 2 2 2 2 2 2	2 2 4 1 2 3	10 2 2 4 1 2 4 1 2 4 1 2 4	1 2 1 2 2 2 2 2 2 2 2 2 2 2 2 2 2 2 2 2	3 3 4 2 2 0	10 6 12 10 3 4 5	7 49.1 93.3	O 1 5 H 1 O 1	1 0 0 0 2 0 0	3	34 10 34 29 29 18 9

	ICIAL NCAA BASKETBALL								_	Turn-		_	Min
10.	VISITING TEAM (Last Name, First) NORTH CAROLINA	FIELD	GOALS Att'd	FREE TH	Att'd	Re- bounds	Pers. Fouls	TOTAL POINTS	Ass'ts	OVERS			Play
4	Davis, Walter	6	17	4	5	7	3	16	5	1		83	
4	LaCarde, Tonny	9	16	4	4	u	3	22	2	0	D	0	29
1	Kupchak, Mitch	3	11	2	2	12	a	8	1	3	1	D	31
12	Ford. Phil	1	5	0	0	2		a	3	5	0	3	28
	Kuester, John	3	8	0	0	1	4	6	5	4	D	84	33
2	Buckley, Bruce	a	4	0	1	0	Ó	4	0	1	0	0	10
22	Bradley, Dudley	1	5	0	0	0	1	6	3	a	0	0	9
32	Zaliagiris, Tom	0	2	0	0	0	0	0	0	0	0	0	4
14	Hanners, Dave	1	a	0	0	0	(5)	8	1	1	0	5	16
30	Coley, Woody	0	1	0	0	1	0	0	0	0	0	0	8
42		1	2	0	0	0	1	2	0	0	0	0	3
_	VALENTINE, KEITH	0	0	0	0	0	1	0	0	0	0	1	
11	AUTENITME VOTAL		1	1						L		L	L
									-	-	-	1-77	1
_	TEAM REBOUNDS (Included in Totals)					2			<u> </u>	-	-	16	-
-	TOTAL S	27	73	10	12	36	21	64	21	17	a	经	20
PE	RCENTAGES: FGs: 1st Half J. 333	2n	Half	.400		Game	. 8.			dball ounds:	_	>	
_	FTs: 1st Half . 600		GOALS	-10	THROWS	Re-	Pers.	TOTAL	Assit	Turn			Mi
No.	ALABAMA	Made		Made	Att'd	bounds		POINTS	1 1	over	Shot	5	Ma
52		6	11	1	2	11	4	13	11	4	0	0	3
	Brown, Rickey	4	12	0	0	7	3	8	3	16	0	+1	3
20			23			17	4	35	111	5	3	0	3
13	Douglas, Leon	16		3	5		+			1 -	T-		
13 23	Dunn, T. R.	3	7	0	0	6	i	6	6	2	I	1.	
13	Dunn, T. R. Kurray, Anthony	3	7	7	12	6	3	6	4	4	0	4	
13 23	Dunn, T. R. Murray, Anthony McCord, Keith	3	5	7	12	6	3	13	4	9	0	0	3
13 23 15 25	Dunn, T. R. Kurray, Anthony	3	7	7	12	6	3	6	4	4	0		3
13 23 15 25	Demn, T. R. Nurray, Anthony Rocord, Reith McKlveen, Greg	3 1 0	5	7	12	6	3	13	4	9	0	0	
13 23 15 25	Dunn, T. R. NUTTEY, Anthony NGCord, Keith NELLYeen, Greg TEAM REBOUNDS (Included in Totals.	3 1 0	7 6 1 2	0 7 0 8	0 12 0 2	1011	3	13 2	4	9	0	0	3
13 23 15 25 44	Demn, T. R. Murray, Arthony RoCord, Resth McElveen, Greg TEAM REBOUNDS (Included in Totals) TOTALS	3 3 1 0	1 2	0 7 0 2	12	0 1	3 2 0	13 2 2	4	9	0	0	3
13 23 15 25 44	Dunn, T. R. NUTTEN, Anthony NoCord, Keath NeElveen, Greg TEAM REBOUNDS (Incuded in Totals, TOTALS Fig. 12 Hall 576	3 3 1 0	7 6 1 2	13 .483	0 12 0 2	3 49 Game	17 53	13 2 2 2 79	16 Dec	21 dball	0000	6	3
13 23 15 25 44 PE	Demn, T. R. Murray, Acthony MoGord, Reith McLiveen, Greg TEAM REBOUNDS (Included in Totals) TOTALS RCENTAGES: FGs: 18 Hair 5746 RCENTAGES: FGs: 18 Hair 5746	33 100	6 a	0 7 0 a 13 .483	0 12 0 2	3 49 Game	17 . 53	13 2 2 2 2 2 2 2 2 2 2 2 2 2 2 2 2 2 2 2	9 9 0	0 0 0 dball bunds:	0000	6	20
13 23 15 25 44 PE	Dunn, T. R. NUTTEN, Anthony NoCord, Keath NeElveen, Greg TEAM REBOUNDS (Incuded in Totals, TOTALS Fig. 12 Hall 576	33 100	6 a	0 7 0 a 13 .483	0 12 0 2	3 49 Game SCORE	17 53	13 2 2 2	16 Dec	O O O O O O O O O O O O O O O O O O O	0000	6 3 or	3



1975 Regional Consolation vs. Boston College

1975

1972

Cons

1975 Sweet 16 vs. Syracuse 1975 First Round vs. New Mexico State

1972 National Consolation vs. Louisville

16 OFFICIAL NCAA BASKETBALL BOX SCORE Date March 20, 1975 Site Providence (R.I.) Civic Center | Made | Atru | Made | Atru | Sounds | Folks | Folks | Folks | Folks | Folks | Folks | Folks | Folks | Folks | Folks | Folks | Folks | Folks | Folks | Folks | Folks | Folks | Folks | Folks | Folks | Folks | Folks | Folks | Folks | Folks | Folks | Folks | Folks | Folks | Folks | Folks | Folks | Folks | Folks | Folks | Folks | Folks | Folks | Folks | Folks | Folks | Folks | Folks | Folks | Folks | Folks | Folks | Folks | Folks | Folks | Folks | Folks | Folks | Folks | Folks | Folks | Folks | Folks | Folks | Folks | Folks | Folks | Folks | Folks | Folks | Folks | Folks | Folks | Folks | Folks | Folks | Folks | Folks | Folks | Folks | Folks | Folks | Folks | Folks | Folks | Folks | Folks | Folks | Folks | Folks | Folks | Folks | Folks | Folks | Folks | Folks | Folks | Folks | Folks | Folks | Folks | Folks | Folks | Folks | Folks | Folks | Folks | Folks | Folks | Folks | Folks | Folks | Folks | Folks | Folks | Folks | Folks | Folks | Folks | Folks | Folks | Folks | Folks | Folks | Folks | Folks | Folks | Folks | Folks | Folks | Folks | Folks | Folks | Folks | Folks | Folks | Folks | Folks | Folks | Folks | Folks | Folks | Folks | Folks | Folks | Folks | Folks | Folks | Folks | Folks | Folks | Folks | Folks | Folks | Folks | Folks | Folks | Folks | Folks | Folks | Folks | Folks | Folks | Folks | Folks | Folks | Folks | Folks | Folks | Folks | Folks | Folks | Folks | Folks | Folks | Folks | Folks | Folks | Folks | Folks | Folks | Folks | Folks | Folks | Folks | Folks | Folks | Folks | Folks | Folks | Folks | Folks | Folks | Folks | Folks | Folks | Folks | Folks | Folks | Folks | Folks | Folks | Folks | Folks | Folks | Folks | Folks | Folks | Folks | Folks | Folks | Folks | Folks | Folks | Folks | Folks | Folks | Folks | Folks | Folks | Folks | Folks | Folks | Folks | Folks | Folks | Folks | Folks | Folks | Folks | Folks | Folks | Folks | Folks | Folks | Folks | Folks | Folks | Folks | Folks | Folks | Folks | Folks | Folks | Folks | Folks | Folks | Folks | Folks | Folks | Folks | Folks | Folks | Folks | Folks | Folks | VISITING TEAM (Last Name, First) U. of NORTH CAROLINA 12 FORD, Phil 13 HOFFMAN, Brad 14 HANNERS, Dave 15 KUESTER, John 21 KUPCHAK, Mitch 24 DAVIS, Walter 30 COLEY, Woody 0 0 0 1 1 0 0 0 0 0 0 0 0 0 0 2 0 0 0 1 0 0 0 1 2 4 0 0 1 0/1 0 0 8 0 0 0 0 1 0 0 0 0 3 0 1 0 0 3 0 0 0 0 7 0 31 BELL, Mickey 32 ZALIAGIRIS, Tom 40 BUCKLEY, Bruce 42 CHAMBERS, B111 43 STAHL, EM 03 08 0 0 31 0 00 0 113 22 4 2

	FIS: 1St Half_0/4-67	A 2nd	Half	2/6 21	03A	Game	-//	-43 B	Reb	ounds:.			
No.	HOME TEAM (Last Name, First) SYRACUSE UNIVERSITY	FIELD	GOALS Att'd	FREE T	HROWS Att'd	Re- bounds	Pers. Fouls	TOTAL POINTS	Ass't	Turn-	Bl'kd Shots	Steals	Mins. Played
-		-	-		-		-	-	-	-	-	-	
10	LES. Jim	1/2	18	8	0	0	3	24	0	5	0	1/_	40
11	KELLEY, LATTY DNP		_										
13	ARRINGTON, LATTY DNP	_							\vdash	_	-	-	\vdash
20	KINDEL, Ross	0	0	0	0	6	0	0	0	0	0	0	2
22	WILLIAMS, Jim	9	11	1	2	0	14	19	4	4	0	2	39
25	MEADORS, Mark DNP	_							-	-			-
30	KING, Kevin	4	7	4	6	2	5	12	0	3	/	1	24
33	SHAW, Steve DNP	_								_			÷
35	BYRNES, Marty DNP	_							-	-	-		-
45	HACKETT, Rudy	3	7	0	0	1	4	6	2	3	0	0	31
50	SEIBERT, Earnie	3	9	0	0	9	2	6	2	3	0	٥	26
53	PARKER, Bob	0	0	1	2	0	0		0	0	0	0	2
55	SEASE, Chris	4	8	2	4	6	2	10	1	3	/	0	37
L		<u> </u>			′			١, ١	L				
	TEAM REBOUNDS (Included in Totals)					5(1)							
L	TOTALS	35	60	8	14	2Ý				2/	2	4	
PE	RCENTAGES: FGs: 1st Half 18/32 4	722nd 5 2nd	Half 17 Half 3	121 =1	29			0=549		ibali unds:_	1		
OFF	CIALS: DREITH + 8	<u> CHRI</u>	₹			SCORE B	Y PERIO			nd H. (OT C		FINAL
Tech	nical Fouls:		/			11.	CARN	INA 4	12:		\perp		76
Ites	dance ® _{bv} Nati	onal Colley	data Attiati	in Accordant	n 1074	51	18 Ac I	10- 14	11 3	フ		1 -	78

SPORTS ARENA, LOS	ANGE	LES, CA	LIF.					
NORTH CAROLINA 31-Bill Chamberlain (6:27)	FG 4-6	FT 1-1	REB	PF 5	PTS 9	A 5	TO	MP 18
	8-12		<u>4</u> 8	2	27	2	<u>2</u> 7	34
44-Dennis Wuycik 35-Robert McAdoo	12-20	11-16 6-76	19	1	30	2	6	37.5
13-Steve Previs	2-5	3-5	4	4	7	<u>Z</u>	4	33.5
22-George Karl (2:47)	6-8	4-5	2	5	16	3	5	
42-George Kari (2:47) 42-Kim Huband	0-0	0-0	2	<u>5</u> 1	0	<u>5</u> 1	<u>5</u> 1	28.5 11.5
34-Bobby Jones (3:20)	4-8	3-4	4	5	11	5	4	21
40-Donn Johnston	0-0	0-0	0	0	0	0	0	4
43-Craig Corson	0-0	0-0	2	0	0	0	0	2
12-Ray Hite	0-0	1-3	1	1	1	0	1	7
20-Billy Chambers	0-0	4-4	0	0	4	0	0	2
32-Darrell Elston	0-0	0-0	0	0	0	0	0	1
Team	0-0	0-0	1	- 0	- 0	- 0	- 0	1
TOTALS	36-59	33-44	46	24	105	25	30	200
LOUISVILLE	FG	FT	REB	PF	PTS	Α	то	MP
40-Mike Lawhon	4-10	5-6	2	3	13	2	0	26.5
42-Ron Thomas	5-11	4-6	10	4	14	0	0	32
30-Al Vilcheck	3-5	2-3	5	3	8	1	2	19.5
15-Jim Price (4:20)	9-17	5-7	4	5	23	4	3	35.5
32-Henry Bacon	3-8	6-8	4	3	12	4	10	31
33-Bill Bunton	2-4	1-2	5	2	5	0	1	18
10-Larry Carter	1-5	0-0	0	0	2	0	1	6
21-Tim Cooper	2-5	4-5	0	4	8	2	1	11
52-Bill Bradley	1-4	0-0	4	2	2	3	3	8
22-Joe Meiman	0-2	0-0	1	3	0	1	1	5.5
25-Ron Stallings	1-5	0-0	2	2	2	0	0	4.5
24-Paul Pry	1-2	0-0	1	0	2	0	0	2.5
Team			5					
TOTALS	32-78	27-37	38	31	91	17	22	200
SCORING BY HALVES								
UNC	51 34	54	_	105 91				

.**645**

1ST

.**786** .667

.**571** .488

2ND

.**733**

.610 .410

.**750** .730

TOTALS

TCAL NCAA BASKETBALL	. BOX	SCOR	E D	ate Man	ceh 22,	1975	Site Provi	tense	(21)	CIVE	ıc	0
ISITING TEAM (Last Name, First)		GOALS Att'd	FREE T	HROWS Att'd		Pers.	TOTAL	Ass'ts	Turn-	8j/kd	Steak	Mins.
U. of NORTH CAROLINA	Mede		Made	3	bounds	Fouts 2	POINTS'	18	overs	Shots	-	Playeo
FORD, Phil	1/5	15	0	-	3	3	16	*	1	0	0	34
HOFFMAN, Brad	10		-	0	12			40	0	-	1	3
HAMNERS, Dave	10	9	0	0	2	0	0	12	92,1	0	0	-
KUESTER john KUPCHAK, Mitch	144	18	6	13	13	4	.36	1	0	0	0	33
	7	12	0	13	1/3	5	14	0	5	-	0	29
DAVIS, Walter	1	0	10	0	3	0	0	0	0	0	0	dy
COLEY, VOODY	10	A 2	0	0	6	0	0	12	10	0	0	1
BELL, Mickey	0	2687.5	2	2	0	0	2	0	0	0	1	3
ZALIAGIRIS, Tom BUCKLEY, Bruce	0	W C)	10	0	2	1	0	0	9	0	0	25
CHAMBERS, Bill	0	1	0	0	0	0	0	0	0	0	0	3
STAHL, Sd	5	9	6	6	9	3	16	3	2	0	0	32
HARRY, Eric	0	5	0	0	0	0	0	0	0	0	0	26
LaCARDE Temmy	150	2	2	2	2-	0	44	0	1	0	0	8
TEAM RESOUNDS (Included in Totals)	1	100		- 100	9(1)	-Kl	7	10		0	10	10
TOTAL S	1121	74	22	28	155	18	110	36	23	0	1.2	-
"NTAGES: FGs: 1st Half 2//35" 5 FTs: 1st Half /2//4" 2 A HOME TEAM (Last Name, First) BOSTON COLLEGE	FIELD Made	GOALS	114 3	HROWS Att'd	Game de	Pers. Fouls	TOTAL POINTS	Ass'ts	T		_	Played
O°BRINN, John	0	0	2	0	1	0	0	1	0	0	0	5
JURGENS, MY Jeff	1	1_	0	0	0	0	2	0	0	0	10	2
WELDON, Mel	7	13	0	0	4	5	14	2.	4	0	12	3/
BUONATURO, Mitch	2	2	2	1	1	4	4	0	0	0	0	4
TRAUSY, Frank	0	4	0	0	0	0	0	0	2	0	12	2
SHIREY, Hike	2	6	0	0	2	1	4	3	4	0	0	12
CARRINGTON, Bob	10	30	3	2	2	3	23	.3	4	1	4	35
SHEEPPARD, Syd	3	6	2.		5	.3	8	1	200	0	0	13
BERWANTER, Paul	-			200	-	A		1			 	20
PATIEY, JEFF	2	13	7	8	-	2	11	14	3	0	1	26
LEWISRS, Herrick	-	2		DNF	-			-	.3	-	-	-
MORBISON 411	5	8	4	4	4	4	10	1	-	0	1	30
COLLIUS, 9371	5	X	4	4	6	4	14		2	0	0	33
FEAM REBOUNDS (Included In Totals)	-				3/2)			_			<u> </u>	
TOTALS	37	78	16	19	3/	23	90	117	19		8	
ENTAGES: FGs: 1st Half (57/34/34)	2nd 2nd	Half 97	0 = 9	50 %.	dance			Rebo	unds:_	2	1	
ILS: - DREITH + OVERBY					SCORE E	ARNJU		st H. 2n		,, ,		10
cal Fours BELLEGAN , BC (BEL	•						-		3	+	_	_
lance Oby Nat	ional Colle	plate Asblet	io Associatio	n 1974	0,0	MEG	-	2/ 12	21_			90

OFFICE NC	aa basketball	BOX	SCOR	E D	ate 2	<u>rch 15,</u>	1975	Site_Ch	œ	totle	<u>, N</u>	<u>C.</u>		st
/	Final		9											
	M (Last Name, First)	FIELD	GOALS Att'd	FREE T	HROWS Att'd	Re- bounds	Pers. Fouts	TOTAL	11	Ass'ts		Billed Shots	Steals	Mins.
ENGINEW Plexi	to date	7	11	O	O	3	routs /	14	H	0	S	O	6	Played
15 Allen Bill 23 Hawkins, D	<u> </u>	2	6	3	3	0	5	7	H	3	9	0	_	24:01
41 Bostic. Jir	xTer_	11	15	0	3	12	4	22	H	_	4	7	0	37.46
4 Bostic, Jir	11	4	10	0	0	8	3	8	H	4	3	6	0	39:3c
		5	11	0	0	4	3	10	H	4	3	0	6	37:30
10		D	4	4	4	5	4	4	1	4	2	6	5	14:44
		1	4	0	1	0	2	2	H	2	<u></u>	0	0	16:37
	wh.	0	1	0	0	0	0	0	H	0	0	_	_	3:52
11 Pannell Goo	rac	1	3	0	1	7	0	2	Н	$\frac{2}{I}$	0	0	0	4:23
-	you	0	0	0	0	. 0	0	0	H	0	5	-	0	_
53 Dove, Jin		0	5	0	8	-	8	0	H	1	7	0	0	/:37 /:2)
13 INDUSE, JOI	nn	-	-	-		-		-	H	-		10	0	1:21
 			-					-	H	-		-	-	\vdash
			-		-	-	-		Н		_	\vdash	-	-
	100 d . 1. d . d !- T-1-1-1			-	-	5		-	H	_		-	-	-
TOTALS	IDS (Included in Totals)	31	65	7	9	38	22	69	H	19	28	,	2	200
	Ss: 1st Half 69.2 (18:				13-39		47.7	07	1				,	2001
I ENTAGES: FG	s: 1st Half 100 (1-	1 2nd		.0		Game	7.8		١.	Dead! Rebox			0	
HOME TEAM (Last Name, First)	FIELD	-	FREE Y	11701110							_		
						Re-	Pers.	TOTAL	11		Turn-	Bľkd	h	Mins.
	f North Carolina	Made	Att'd	Made	Att'd	bounds.	Pers. Fouls	POINTS		Ass'ts	Turn- overs	Bl'kd Shots	Steals	Mins. Played
12 S. Ford. Ph	il									Ass'ts	Turn- overs	Bl'kd Shots	2	
12 S. Ford, Ph. 13 Kolfman Br	nil ad	Made 4 7	Att'd	Made 4 2	Att'd	bounds.	Fouls / 2	POINTS /2 16		A33 (3	7 0	Shots	2	Played
12 Stord, Ph 13 Hollman Br 21 Knochale Mi	nil rad tch	4 7 9	Att'd	Made 4	Att'd 5 2 2	bounds. 4 1 8	Fouls 1 2 4	POINTS /2		6 4 1	7 0	Shots 6 0	2 3	Played
12 Stord, Ph. 13 Hollman Br. 21 Kwodak Mi. 24 Davis, Wo.	iil ad Itch Iter	4 7 9	9 12 11	Made 4 2	Att'd 5 2	bounds 4 1 8 2	Fouls 1 2 4	12 16 18		6	7 0	Shots 6	2 3 2 3	Played 33:55 26:35 29:58 32:17
12 Ford, Ph 13 Herman Br 21 Kupchake Mi 24 Davis, Wa 45 LaGarde To	iil ad Itch Iter	4 7 9 5	Att'd 9 12 11 11 7	Made 4 2 0	Att'd 5 2 2 2 1	bounds. 4 1 8 2 4	Fouls 1 2 4 1 5	/2 16 18		6 4 1	7 0	Shots 6 0	2 3 2 3	Played 33:55 26:35 29:58
12 Stord, P. 13 Kerman Br 21 Kupdhak Mi 24 Davis Wal 45 LaGarde To 43 Stahl Ed	nil oad ttch Uter	4 7 9	9 12 11	Made 4 2 0 1 1 1 90	Att'd 5 2 2 2 1 6	bounds 4 1 8 2	Fouls 1 2 4	12 16 18		6 4 1 9 1	7 0 3 5	Shots 6 0	23230	Played 33:55 26:35 29:58 32:17
12 Stord, Ph. 13 Hoteman Br. 21 Kupahak Mi. 24 Davis, Wa. 145 Stahl, Ed. 31 Bell, Micks.	nil rad ttch Iter	4 7 9 5	Att'd 9 12 11 11 7	Made 4 2 0 1 1 9 3	Att'd 5 2 2 2 1 6 4	bounds. 4 1 8 2 4	1 2 4 1 5 2 . 1	12 16 18 11 11 10 5		6 4 1	7 0 3 5 1	\$hots 6 2 2	2323201	Played 33:55 26:33 25:50 32:17 17:36
12 Stord Pl 13 Horner Br 21 Kuchak Mi 24 Davis Wale Was LaCarde To 45 Stoly Ed 31 Bell Michs 15 Kuchar Joh	nil rad ttch Uter Drany	7 9 5 5 2 1	12 11 11 7	Made 4 2 0 1 1 9 3 2	Atrd 5 2 2 2 1 6 4 2	# 1 8 2 4 3 1 0	Fouls 1 2 4 1 5 2 . 1 0	POINTS 12 16 18 11 11 10 5 4		6 4 1 9 1	7 0 3 5	\$hots 6 7 2 1 0	3 2 0 1 2	Played 33:55 26:32 25:50 32:17 17:36 16:26 16:55 14:66
12 Stord, Ph. 13 Hoteman Br. 21 Kupahak Mi. 24 Davis, Wa. 145 Stahl, Ed. 31 Bell, Micks.	nil rad ttch Uter Drany	7 9 5 5 2 1	Att'd 9 12 11 11 7 4 1	Made 4 2 0 1 1 1 9 3 2 0	Atro 5 2 2 2 1 6 4 2 0	9 2 4 3 - 0 1	1 2 4 1 5 2 . 1	12 16 18 11 11 10 5		6 4 1 8 1 D U 1 0	7 0 3 5 1	\$hots 6 7 2 1 0 0	2323201	Played 33:55 26:38 25:58 32:17 19:36 16:26 16:51 14:69 3:51
12 Stord Pl 13 Horner Br 21 Kuchak Mi 24 Davis Wale Was LaCarde To 45 Stoly Ed 31 Bell Michs 15 Kuchar Joh	ail ad ttch liter try	7 9 5 5 2 1	9 12 11 11 7 4	Made 4 2 0 1 1 9 3 2	Att'd 5 2 2 2 1 6 4 2 0 0	9 2 4 3 - 0 - 0	Fouls 1 2 4 1 5 2 . 1 0	POINTS 12 16 18 11 11 10 5 4 2 2		5 4 1 Q 1 D 4 1	7 0 3 5 1 0	\$hots 6 0 2 2 1 0	3 2 0 1 2	Played 33:55 26:32 25:50 32:17 17:36 16:26 16:55 14:66
12 Ford Ph 13 Horman Br 21 Kughak Mi 24 Davis Wo 145 HaGorde To 145 Stehl Ed 33 Bell Mich 15 Kugtar Joh 12 Chambers B 14 Hoances D	nil nod nod http:	7 9 5 5 2 1 1	12 11 11 7 4 1 2 1	Made 4 2 0 1 1 1 9 3 2 0	Att 5 2 2 2 1 9 9 0 0 0	9 2 4 3 - 0 1	Fouls 1 2 4 1 5 2 . 1 0	POINTS 12 16 18 11 11 10 5 4 2		6 4 1 8 1 D U 1 0	7 0 3 5 1 0 0	\$hots 0 2 2 1 0 0 0 0 0 0 0 0 0	2 3 2 0 1 2 0	Played 33:55 26:38 25:58 32:17 19:36 16:26 16:51 14:69 3:51
Haywershy of Revenue St. Revenue St. 12 Horney St. 21 Kuchake M. 24 Davis Lobe 15 Stahl Ed. 33 Bchl. Make 15 Kuster, Joh 12 Chambers B. 14 Hances, D. 14 Hances, B. 14 Han	inil road tech liter roan roan sill we roan roan	7 9 5 2 1 1 1	Atrd 9 12 11 11 7 4 1 2 1 1	Made 4 2 0 1 1 9 3 2 0 0 0 0	Att'd 5 2 2 2 1 6 4 2 0 0	9 2 4 3 - 0 - 0	Fouls 1 2 4 1 5 2 . 1 0 0 (0 0 0	POINTS 12 16 18 11 11 10 5 4 2 2		6 4 1 9 1 0 0	7 0 3 5 1 D 1 0 0 0 1 0	\$hots 0 2 1 0 0 0 0 0	232 37 01 200	Played 35:75 26:32 29:58 32:17 [9:36 16:76 16:55 17:56 3:51 2:46
Lighterstry of Lighte	inil road tech liter roan roan sill we roan roan	7 9 5 2 1 1 1	12 11 11 7 4 1 2 1	Made 4 2 0 1 1 9 3 2 0 0 0	Att 5 2 2 2 1 9 9 0 0 0	9 2 4 3 1 0 1 0 0 0	Fouls 1 2 4 1 5 2	POINTS 12 16 18 11 11 10 5 4 2 2 0 0		5410000	7 0 3 5 1 0 0 0 1 0 0	\$hots 6 5 2 2 1 0 0 0 0 0 0 0 0 0	3 2 0 1 2 0 0 0	Played 33:75 26:32 35:58 32:17 17:36 16:24 11:57 17:06 3:51 2:49
Haywershy of Revenue St. Revenue St. Revenue St. 21 Kuchake Mi 24 Davis Loba St. Revenue S	inil road ttch liter horny son sill we use. Ton dy	Made	Atrd 9 12 11 11 7 4 1 2 1 1 1 1 1	Made 4 2 0 1 1 9 3 2 0 0 0 0	Att d 5 2 2 2 1 6 4 0 0 0	# 1 8 2 4 3 C C C C C C C C C C C C C C C C C C	Fouls 1 2 4 1 5 2 . 1 0 0 (0 0 0	POINTS 12 16 18 11 11 10 5 4 2 2 2 0 2 2 2 0 2		5410000	7 0 3 5 1 D 1 0 0 0 1 0	\$hots 0 2 2 1 0 0 0 0 0 0 0 0 0	232 37 01 20 00 00	Played 33:75 26:32 25:32 32:17 P:36 16:24 11:59 11:13
Havershy of Lawrence Production of the Content of t	inil road ttch liter horny son sill we use. Ton dy	9 5 2 1 1 0	Att'd 9 12 11 11 7 4 1 2 1 1 1 1 0	Made 4	Att 5 2 2 2 1 6 4 2 0 0 0 0 0	9 2 4 3 	Fouls 1 2 4 1 5 2	POINTS 12 16 18 11 11 10 5 4 2 2 0 0		64191100000	7035100000000000000000000000000000000000	\$hots 0 2 2 1 0 0 0 0 0 0 0 0 0	232 37 01 20 00 00	Payed 35:55 26:38 25:58 32:17 6:36 16:74 16:55 17:66 3:57 2:49 1:13 0:33
Lancestry of Lance	inil road road road road road road road road	Made	11 11 1 2 1 1 1 1 1 0 0 0	Made 4 2 0 1 1 1 9 3 2 0 0 0 0 0 0 0 0 0 0 0 0 0 0 0 0 0 0	1 6 4 2 0 0 0 0 0 0 0 0 0 0 0 0 0 0 0 0 0 0	1 - 0 0 0 0 0 0 0 0 0 0 0 0 0 0 0 0 0 0	Fouls 1 2 4 1 5 2	POINTS 12 16 18 11 11 10 5 4 2 2 0 2 0 0		64191100000	7 0 3 5 1 0 0 0 1 0 0	\$hots 0 2 2 1 0 0 0 0 0 0 0 0 0	2 3 2 0 1 2 0 0 0 0 0	Payed 35:55 26:38 25:58 32:17 6:36 16:74 16:55 17:66 3:57 2:49 1:13 0:33
Lighten Brook P. 12 Market De Control of the Contro	inited to the state of the stat	Made	Att'd 9 12 11 11 7 4 1 2 1 1 1 0	1 1 9 3 2 0 0 0 0 0 0 0 0 0 0 0 0 0 0 0 0 0 0	Att d 5 2 2 2 2 1 6 4 2 0 0 0 0 0 0 0 0 0 0 0 0 0 0 0 0 0 0	# 1 8 2 4 3 1 0 0 0 0 0 0 0 0 0 0 0 0 0 0 0 0 0 0	Fouls 1 2 4 1 5 2 1 0 0 0 0 0 0 0 0 0 0 0 0 0 0 0 0 0 0	POINTS 12 16 18 11 11 10 5 4 2 2 0 0	ì	6 4 1 P 1 P 1 P P P P P P P P P P P P P P	7 0 3 5 1 0 0 0 1 0 0 0 1 18 well	\$hots 0 2 2 1 0 0 0 0 0 0 0 0 0	2 3 2 0 1 2 0 0 0 0 0	Pleyed 35:55 26:22 25:58 32:17 17:36 16:24 16:57 17:56 17:57 17:13 0:33 0:33
Linguistry of Languistry of La	inition of the control of the contro	Made	Att'd 9 12 11 11 7 4 1 2 1 1 1 0	1 1 9 3 2 0 0 0 0 0 0 0 0 0 0 0 0 0 0 0 0 0 0	Atta 5 2 2 2 2 1 6 9 9 0 0 0 0 0 0 0 0 0 0 0 0 0 0 0 0 0	# 4 9 3 1 0 0 0 0 0 0 0 0 0 0 0 0 0 0 0 0 0 0	Fouls 1 2 4 1 5 2 1 0 0 0 0 0 0 0 0 0	POINTS 12 16 18 11 10 5 4 2 2 2 0 0 0 9 3 1 1 1 1 1 1 1 1 1	Ì	4 1 9 1 0 0 0 0 0 0 Deadt Rebou	7 0 3 5 1 0 0 0 0 0 0 0 0 0 0 0 0 0 0 0 0 0 0	\$hots 0	3 2 0 1 2 0 0 0 0 0	Pleyed 35:35 26:32 35:38 32:17 47:36 16:24 11:55 11:13 2:14 3:17 11:13 0:39 6:39
Lancestry of Lancestry of Lancestry of Lancestry of Lancestry of Lancestry L	inil and and and and and and and and and and	Made	Att'd 9 12 11 11 7 4 1 2 1 1 1 0	1 1 9 3 2 0 0 0 0 0 0 0 0 0 0 0 0 0 0 0 0 0 0	Attra 5 2 2 2 2 1 6 4 7 0 0 0 0 0 0 0 0 0 0 0 0 0 0 0 0 0 0	bounds 4 1 8 2 4 3 1 0 0 0 2 3 amme_scame_score is	Fouls 1 2 4 1 5 2 1 0 0 0 17 0 7 77 77 77 77 77 77 77 77 77 77 77 7	POINTS 12 16 18 11 10 5 4 2 2 0 0 0 0 0 0 0 0	st	6 4 1 9 1 0 0 0 0 0 0 0 0 0 0 0 0 0 0 0 0 0	7 0 3 5 1 0 0 0 0 0 0 0 0 0 0 0 0 0 0 0 0 0 0	\$hots 0	2 3 2 0 1 2 0 0 0 0 0 0	Pleyed 35:75 26:28 25:78 32:17 16:36 16:76 16:57 17:06 3:57 17:06 3:49 16:39 6:39
Lightershyd (2 1 1 1 1 1 1 1 1 1 1 1 1 1 1 1 1 1 1	inil and and and and and and and and and and	Made	Attrd 9	Made 4	Attrd 5 2 2 2 2 1 9 4 2 0 0 0 0 0 2 4 1:233	bounds 4 1 8 2 4 3 1 0 0 0 0 2 3 ame score E	Fouls 1 2 4 1 5 2 1 0 0 0 17 0 7 77 77 77 77 77 77 77 77 77 77 77 7	POINTS 12 16 11 11 10 5 1 1 10 5 1 1 1 10 5 1 1 1 1 1 1 1 1 1	Ì	6 4 1 7 7 3 3 5 5 5 5 5 5 5 5 5 5 5 5 5 5 5 5	7 0 3 5 1 0 0 0 1 0 0 0 1 18 aall ands: 2	\$hots 0	2 3 2 0 1 2 0 0 0 0 0 0	Pleyed 35:35 26:32 35:38 32:17 47:36 16:24 11:55 11:13 2:14 3:17 11:13 0:39 6:39

m. 1 15 1075

UNC LOUISVILLE

LOUISVILLE

FREE THROW PCT



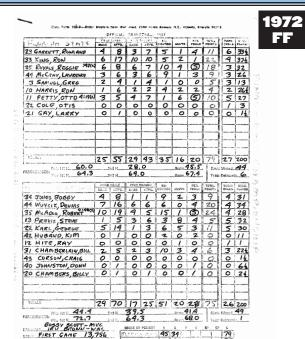
1972 National Semifinal vs. Florida State

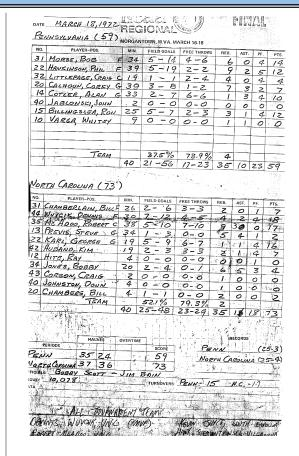
1972 Elite 8 vs. Penn

1972 Regional Semifinal vs. South Carolina

E-8

1969 National Consolation vs. Drake





	TH CAROL	INA (9Z)	REG IORGAN	TOWN, V	VA. MA	RCH 16-	18				
NO.		ER-POS.		MIN.		GOALS	FREE TI		REB.	AST.	PF.	PTS.
	CHAMBER	u B	Bu, F	2.5	3 -	- 6	4-	- 5	4	10	1	10
	WUYCIK D			27	4.	- 11	8 -	10	5	3	3	16
35	Mc Apop	PORE		32	4.	- 14	3 -	- 6	13	3	3	11
13	PREVIS,	STEVE	G	29	5-	- 8	3 -	4	5	4	3	13
22	KARL, G	EOR66		23	8 -		2 -	3	3	3	4	18
42	HUBAND,	KIM		19	2.	- 5	4 -	4	4	0	3	8
34	JONES, E	30BBY		22	1	- 3	3 -	4	9	3	2	5
12	HITE, R	PAY		6	2 .	- 2	0-		1	0		4
40	JOHNSTO	W, Do.	~	7	0 -	/	0-		Z	0		0
43	CORSON	CRA	16-	5	0.	- 0	0 -		0	1	2	
20	CHAMBE	25, B	14	5	2 .	- 3	3 -		1	/	0	7
		TE	AM			7%	75.		5			_
				40	31 -	- 65	30-	40	52	19	23	92
	RIKER, AYDLET			38	4.	- 13	z- z-	4	10	1	4	10
20	AVOLET	- Pic	K F	25	2	- 4	2-			0		
	T	7				,						
33	TRAYLOR	DAN	NY C	24	3	- 6	3-	4	Z	0	4	9
33 43	TRAYLOR JOYCE, K	, DAN	NY C	24 32	3	- 18	3 - 9 -	4	7	0	4	9
33 43 14	TRAYLOR JOYCE, K CARVER,	EVIN BOB	NY C G	24 32 24	3 6 2	- 18 - 6	3- 9- 2-	4 9 2	2 7 2	0 1 2	5	9 2/ 6
33 43 14 32	TRAYLOR JOYCE, K CARVER, WINTER	BOB BOB	NY C G G	24 32 24 20	3 6 2 4	- 18 - 6 - 11	3- 9- 2- /-	4 9 2	2 7 2 3	0 1 2 0	5 3 5	9 21 6 9
33 43 /4 32 24	TRAYLOR JOYCE, K CARVER, WINTERS MOUSA,	BOB BOB RICK	G AN	24 32 24 20	3 6 2 4 1	- 18 - 6 - 11 - 4	3- 9- 2-	4 9 2 1	2 7 2	0 1 2	5	9 2/ 6
33 14 32 24 44	TRAYLOR JOYCE, K CARVER, WINTERS MOUSA, MANNIN	DANI EVIN BOB 5, BRI RICK 4, CA	G AN	24 32 24 20	3 6 2 4 1	- 18 - 6 - 11 - 4 - 3	3- 9- 2- /-	492143	2 7 2 3 4	0 1 2 0 1	4 5 3 5 1	9 2/ 6 9 3
33 14 32 24 44 10	TRAYLOR JOYCE, K CARVER, WINTERS MOUSA, MANNING POWELL,	DAM EVIN BOB S. BRI RICK G. CA:	AN SEY	24 32 24 20 11 21	3 6 2 4 1 0	- 18 - 6 - 11 - 4 - 3	3- 9- 2- /- /- 3-	4921430	2 7 2 3 4 2	0 1 20 1 0	4 5 3 5 1 0	9 2/ 6 9 3 3
33 14 32 24 44 10	TRAYLOR JOYCE, K CARVER, WINTERS MOUSA, MANNIN	BOB BOB BICK C, CA: JIMMY	G G AN SEY	24 32 24 20 11 21 3	36241001	- 18 - 6 - 11 - 4 - 3 - 2	3- 9- 2- 1- 3- 0-	4 9 2 1 4 3 0 - 1	2 7 2 3 4 2 1	0 - 0 0 - 0 0	4 5 3 5 - 0 0	9 2/ 6 9 3 3 0
33 14 32 24 44 10	TRAYLOR JOYCE, K CARVER, WINTERS MOUSA, MANNING POWELL,	BOB BOB BICK C, CA: JIMMY	AN SEY	24 32 24 20 11 21 3 2	36241001	- 18 - 6 - 11 - 4 - 3 - 2 - 1	3- 9- 2- 1- 1- 3- 0- 0-	49214301	2 7 2 3 4 2 1	0 0 0 0	45351000	9 2/ 6 9 3 3 0 2
33 14 32 24 44 10	TRAYLOR JOYCE, K CARVER, WINTERS MOUSA, MANNING POWELL,	BOB BOB BICK C, CA: JIMMY	G G AN SEY	24 32 24 20 11 21 3	36241001	- 18 - 6 - 11 - 4 - 3 - 2	3- 9- 2- 1- 1- 3- 0- 0-	49214301	2 7 2 3 4 2 1	0 0 0 0	45351000	9 2/ 6 9 3 3 0 2
33 14 32 24 44 10	TRAYLOR JOYCE, K CARVER, WINTERS MOUSA, MANNING POWELL,	BOB BOB BICK C, CA: JIMMY	G G AN SEY	24 32 24 20 11 21 3 2	36241001	- 18 - 6 - 11 - 4 - 3 - 2 - 1	3- 9- 2- 1- 1- 3- 0- 0-	49214301	2 7 2 3 4 2 1	0 0 0 0	45351000	9 2/ 6 9 3 3 0 2
33 14 32 24 44 10	TRAYLOR JOYCE, K CARVER, WINTERS MOUSA, MANNING POWELL,	, DANI EVIN BOB 5, BRI RICK G, CAS SIMMY TE	G G AN SEY	24 32 24 20 11 21 3 2	3 6 2 4 1 0 1 33, 23	- 18 - 6 - 11 - 4 - 3 - 2 - 1	3- 9- 2- 1- 1- 3- 0- 0-	4 9 2 1 4 3 0 -1	2 7 2 3 4 2 1 1	I Z O I O O O O O O	5 3 5 7 0 0 0	9 2/ 6 9 3 3 0 2
33 14 32 24 44 10	TRAYLOR JOYCE, K CARVER, WINTERS MOUSA, MANNING POWELL,	, DANI EVIN BOB 5, BRI RICK G, CAS SIMMY TE	G G AN SEY	24 32 24 20 11 21 3 2	3 6 2 4 1 0 1 33, 23	- 18 - 6 - 11 - 4 - 3 - 2 - 1 8% - 68	3- 9- 2- 1- 1- 3- 0- 0-	4 9 2 1 4 3 0 -1	2 7 2 3 4 2 1	I Z O I O O O O O O	5 3 5 7 0 0 0	9 2/ 6 9 3 3 0 2
33 14 32 24 44 10	TRAYLOR JOYCE, K JOYCE, K CARVER, MINTER: MOUSA, MANNIN. POWELL, GRIMES	, DANI EVIN BOB 5, BRI RICK G, CAS SIMMY TE	G G AN SEY	24 32 24 20 11 21 3 2	3 6 2 4 1 0 1 33, 23	- 18 - 6 - 11 - 4 - 3 - 2 - 1 8 % - 68	3- 9- 2- 1- 1- 3- 0- 0-	4 9 2 1 4 3 0 -1	2 7 2 3 4 2 1 1	I Z D I O O O O O O O O O O O O O O O O O O	4 5 3 5 1 0 0 26	9 2/ 6 9 3 3 0 2
33 14 32 24 49 10 31	TRAYLOR JOYCE, K JOYCE, K CARVER, WINTER: MOUSA, MANNIN, ROWELL, GRIMES PERIODS PERIODS PERIODS	DAM EVIN BOB 5, BRI RICK G, CA: JIMMY TE	AN SEY I Y	24 32 24 20 11 21 3 2	3 6 2 4 1 0 1 33, 23	- 18 - 6 - 11 - 4 - 3 - 2 - 1 8 % - 68	3- 9- 2- 1- 1- 3- 0- 0-	4 9 2 1 4 3 0 -1	2 7 2 3 4 2 1 1	I Z D I O O O O O O O O O O O O O O O O O O	4 5 3 5 1 0 0 26	9 2/ 6 9 3 3 0 2
33 14 32 24 44 10 31	TRAYLOR JOYCE, K CARVER, WINTER: MOUSA, MONININ POWELL, GRIMES PERIODS PE	DAM, EVIN BOB 5, BRI. RICK 6, CA: SIMMY 1, BILL BI 32 3AIN	G G AN SEY I Y	24 32 24 20 1/ 2/ 3 2	3 6 2 4 1 0 1 33. 23	- 18 - 6 - 11 - 4 - 3 - 2 - 1 8% - 68	3- 9- 2- 1- 3- 0- 0- 76. 23-	4 9 2 1 4 3 0 -1 7% 30	2 7 2 3 4 2 1 1 8 44	O I Z O I O O O O O O O O O O O O O O O	4 5 3 5 1 0 0 0 26	9 2/ 6 9 3 3 0 2 2 69
33 43 14 32 24 49 10 31	TRAYLOR JOYCE, K CARVER, WINTER: MOUSA, MONININ POWELL, GRIMES PERIODS PE	DAM EVIN BOB 5, BRI RICK G, CA: JIMMY BILLE HALL 51 32	AN SEY Y AM VES 41 37	24 32 24 20 1/ 2/ 3 2	3 6 2 4 1 0 1 33. 23	- 18 - 6 - 11 - 4 - 3 - 2 - 1 8% - 68	3- 9- 2- 1- 3- 0- 0- 76. 23-	4 9 2 1 4 3 0 -1 7% 30	2 7 2 3 4 2 1 1	O I Z O I O O O O O O O O O O O O O O O	4 5 3 5 1 0 0 0 26	9 2/ 6 9 3 3 0 2 2 69

Date MARCH 22, 1969			AK				54			1	1	96
Astendance	• 000	NO	RTH	CAI	ROLIA	w39	145		1	1	-	on
7 PAKE NED	GOALS L/L	Att.	FR.	TRL J	2	Def.	DS Tot.	PF	PES	r'A	Ľ	UII
5 PULLIAM, POLPH	4	10	Z	3	7	2	3	4	10	1	3	32
AI WILLIAMS AL	8	13	0		4	9	8	4	16	1	3	33
92 WISE WILLIE	6	9	4	4	2	7	9	3	10	0	7	29
15 Mc CARTER, WILLIE	12	20	4	5	,	5	6	3	28	11	5	39
32 DRAPER, DON	3	8	0	0	0	o	0	1	6	Z	2	18
12 ZELLER CARY	3	9	1	1	1	2	3	0	7	1	2	20
24 ODOM, GARRY	2	2	0	0	1	2	3	3	4	0	0	110
43 WAVAMAKER, RICK	5	6	1	2	4	0	4	2	11	0	0	11
12 GWIN, RON	1	2	2	2	0	0	0	1	4	0	1	2
31 MAST, BOB	0	0	0	0	0	0	0	1	Ö	0	0	1
34 TEETER DALE	1	1	0	0	0	0	0	0	2	0	0	1
If O'DEA, JIM	0	0	0	0	0	0	0	0	0	0	0	1
<u> </u>											_3	
				20								
TEAM REBOUNDS (included in totals)	1.4-	-			0	1	1		Bel.	_		-
Totals	45											
	-	1			-	-			104			200
FINAL BOX	-	3 %		88	-	101/	i.s.	JOH	N O	VER	SY	
FIRED	-	1	77		OF	-	LLS:	JOH	NO	VER	SY	
NORTH CAROLINA FIELD	SG COALS	.3 %	77	8 % TH.	OF	IGI/	LLS:	JOH	N O KLES	F	But	Y Min
NORTH CAROLINA 31 BUNTING, BILL 6:17(2)	56 COALS 1//d.	3 %	77 F2.	8 % TH.	OF1	Def.	Tot.	JOH CHA	N O	F	But	Ain Play
NORTH CAROLINA 31 BUNTING, BILL 617(2) 33 SCOTT, CHARLE	SG COALS	A12.	77 F2. Md.	8 % TH. Aft. 2	OF1	IGI/	Tot.	JOH CHA	PIS 7	F	Br.	78in Pics 33
NORTH CAROLINA SI BUNTING, BILL \$17(2) 33 SCOTT, CHARLIE 43 CLARK RUSTY	56 COALS 1/1d. 3 16	3 % 6 26	77 Md. 1	8 % TH. Aft. 2	OF1	IGIJ Def.	Tot.	JOH CHA 5	PIS 7	F	84 2 4	78in Pics 33
NORTH CAROLINA 31 BUNTING, BILL 6:17(2) 33 SCOTT, CHARLIE 43 CLARK RVSTY 20 FOGLER, ED	56 DALS 114. 3 16 2	3 % 6 26 9	77 Md. 1 3 8	8 % TH. AR. 2 6	0F1	101/ 0ef. 5 4	Tot. 9 4 12	5 2 1	PIS 7	7 O 1 3	2 4 3	31 35 38 38
NORTH CAROLINA 31 BUNTING, BILL 6:17(2) 33 SCOTT, CHARLIE 43 CLARK RYSTY 20 FOGLER, GD 35 DEDMON, LEE	56 COALS 1/4. 3 1/6 2	3 % 6 26 9	77 md. 1 3 8	8% TH. 2 6 10	0F1	101/ 5 4 7	Tet. 9 4 12 4	5 2 1	7 35 12 7	1 3 5	2 4 3	31 35 38 38
NORTH CAROLINA 31 BUNTING, BILL 6:17(2) 33 SCOTT, CHARLIE 43 CLARK RUSTY 20 FOGLER, ED 35 DEDMOY LEE 11 TUTTLE, GERALD	56 COALS 1/4. 3 1/6 2 3 5	3 % 6 26 9 7	77 Ind. 1 3 8 1	11. Ar. 2 6 10 3 2	OF 1 7	101 Def. 5 4 7 3	12 10 10 12 10	5 2 1 1 3	7 35 12 7	F 0 1 3 5 2 0	87 0UT 2 4 3 11	31 35 38 32 31
NORTH CAROLINA 31 BUNTING, BILL 6:17(2) 33 SCOTT, CHARLIE 43 CLARK RVSTY ZO FOGLER, ED 35 PEDMON, LEE 11 TUTTLE, GERALD 41 BROWN, JOSE	56 COALS 16 2 3 16 2 3	3 % 6 26 9 7 10 3	77 Ind. 1 3 8 1 1	8% TH. 2 6 10 3 2	OF 1 7 0	101/ Def. 5 4 7 3 0	Tet. 9 4 12 4 10 0	5 2 1 1 3 1 1 z	7 35 12 7 11 4 0 2	* 01352001	243119213	31 32 32 31 36 31 36 31 31 4 9
NORTH CAROLINA 31 BUNTING, BILL 6:17(2) 33 SCOTT, CHARLIE 43 CLARK RUSTY 20 FOGLER, ED 35 DEDMOY LEE 11 TUTTLE, GERALD	56 COALS 1/4. 3 1/6 2 3 5 1/0	3 % 6 26 9 7 10 3 2	77 12 13 13 11 12 02 1	8 % TH. 2 6 10 3 2 2 0 2 2	01. 4 0 5 1 7	101 Def. 5 4 7 3 0 0	14St 10 0 2 1 0	50H CHA 521 131 121	7 35 12 7 11 4 0 2 1	A 0 1 3 5 2 0 0	2431192130	31 32 32 31 36 31 36 31 31 4 9
NORTH CAROLINA 31 BUNTING, BILL 617(2) 33 SCOTT, CHARLIE 43 CLARK RUSTY 20 FOGLER ED 35 DEDMON, LEE 11 TUTTLE 41 BROWN, JOE 42 DELANY, JIM	56 COALS 1/4. 3 1/6 2 3 5 1	3 % 6 26 9 7 10 3 2	77 III. J B I I Z O	8 % TH. 2 6 10 3 2 2 0 2	OF 1 7 0 2 0	101/ Def. 5 4 7 3 0	14St 10 0 2 1	5 2 1 1 3 1 1 z	7 35 12 7 11 4 0 2 1	* 01352001	243119213	31 32 32 31 32 31 4 9
NORTH CAROLINA 31 BUNTING, BILL 617(2) 33 SCOTT, CHARLIE 43 CLARK RUSTY 20 FOGLER ED 35 DEDMON LEE 11 TUTTLE GERALD 41 BROWN, JOE 72 DELANY, JIM 30 GIPPLE, PALE	56 COALS Md. 3 16 2 3 5 1	3 % 6 26 9 7 10 3 Z Z O	77 12 13 13 11 12 02 1	8 % TH. 2 6 10 3 2 2 0 2 2	OF. 4 0 5 1 7 0 2 0 0	101 Def. 5 4 7 3 0 0	14St 10 0 2 1 0	52113112100	7 35 12 7 11 4 0 2 1	0 1 3 5 2 0 0 1 0	24 311 9 2 1 3 0 1	31 31 32 32 31 6 9
NORTH CAROLIMA 31 BUNTING, BILL 617(2) 32 SCOTT, CHARLIE 43 CLARK RVSTY 20 FOGLER, GD 35 DEDMON, LEE 11 TUTLLE, GERALD 41 BROWN, JOE 72 DELANY, JIM 30 GIPPLE, PALE 31 CHARWICK, PAVE 31 EGGLESTON, JON	56 COALS 11/4 3 16 2 3 5 1 0 0	3 % 26 26 7 10 3 2 2 2	77 13 13 11 12 02 10	8 % TH. 2 6 10 3 2 2 0 2 2 0	0FF 01. 4 0 5 1 7 0 2 0 0 2 2	1011 500-10-10-10-10-10-10-10-10-10-10-10-10-1	14S: Tot. 9 4 12 4 10 0 2 1 0 2	52 1 1 3 1 1 2	7 35 12 7 11 4 0 2 1	0135200100	2 4 3 11 9 2 1	31 32 32 31 32 31 4 9
NORTH CAROLIMA 31 BUNTING, BILL 6:17(2) 33 SCOTT, CHARLIE 43 CLARK RUSTY 20 FOGLER, ED 35 DEDMON LEE 11 TUTTLE, GERALD 41 BROWN, JOE 72 DELANY, JIM 30 GIPPLE, PALE 32 CHARWICK, PAVE	56 COALS 1/4 3 16 2 3 5 1 0	3 % 26 26 7 10 3 2 2 2	77 13 13 11 12 02 10	8 % TH. Ar. 2 6 10 3 2 2 0 2 2 0 0	0FF 01. 4 0 5 1 7 0 2 0 0 2 0	5 4 7 3 3 0 0 1 0 0 0	14St Pot. 9 4 12 4 10 0 2 1 0 2 0	52113112100	7 35 12 7 11 4 0 2 1 2 0	01352001000	24 311 9 2 1 3 0 1	31 32 32 31 32 31 4 9
NORTH CAROLIMA 31 BUNTING, BILL 617(2) 32 SCOTT, CHARLIE 43 CLARK RVSTY 20 FOGLER, GD 35 DEDMON, LEE 11 TUTLLE, GERALD 41 BROWN, JOE 72 DELANY, JIM 30 GIPPLE, PALE 31 CHARWICK, PAVE 31 EGGLESTON, JON	56 COALS 1/4 3 16 2 3 5 1 0	3 % 26 26 7 10 3 2 2 2	77 13 13 11 12 02 10	8 % TH. Ar. 2 6 10 3 2 2 0 2 2 0 0	071 9 0 5 1 7 0 2 0 0 2	103J Per. 5 4 7 3 3 0 0 1 0 0 0 0	11.5; for 9 4 1/2 4 1/0 0 2 1 0 0 1	5 2 1 1 3 1 1 2 1 0 0 0	NO KLES 7 35 12 7 11 4 0 2 1 2 0 3	01352001000	24 311 9 21 30 10	31 32 32 32 31 69 24 1
NORTH CAROLIMA 31 BUNTING, BILL 617(2) 32 SCOTT, CHARLIE 43 CLARK RVSTY 20 FOGLER, GD 35 DEDMON, LEE 11 TUTLLE, GERALD 41 BROWN, JOE 72 DELANY, JIM 30 GIPPLE, PALE 31 CHARWICK, PAVE 31 EGGLESTON, JON	56 (PAL 3 16 2 3 5 1 0 0 1	An. 6 26 9 7 10 3 Z Z 0 0 Z 1	77 12 13 8 1 2 0 2 1 0 1	8 % TH. Art. 2 6 10 3 2 2 0 2 2 0 0 2	01. 4 0 5 1 7 0 2 0 0 2	103J Def. 5 4 7 3 3 0 0 1 0 0 0 0	List 55 Feet 9 4 12 4 10 0 2 1 0 0 2 1 1 2 2	50HA 57 2 1 1 3 1 1 2 1 0 0 0 0 0 0 0 0 0 0 0 0 0 0 0 0	N 0 KLES PIS 7 35 12 7 11 4 0 2 1 2 0 3	0 1 3 5 2 0 0 1 0 0 0 0 1 Rei	87 OUT 2 4 3 11 9 2 1 3 0 1 0 0	31 31 32 31 31 31 31 31 31 31 31 31 31 31 31 31
NORTH CAROLIMA 31 BUNTING, BILL 617(2) 33 SCOTT, CHARLIE 43 CLARK RUSTY 20 FOGLER, ED 35 PEDMOW, LEE 11 TUTTLE, GERALD 41 BROWN, JOE 72 PELANY, JIM 30 GIPPLE, PALE 32 CHARWICK, PAWE 34 EGGLESTON, PON 12 TUTTLE, RICHARD	56 COALS (184) 3 16 2 3 5 1 0 0 1 1 32	An. 6 26 9 7 10 3 Z Z 0 0 Z 1	777 11 38 1 1 2 0 2 1 0 0 1 1 20	.8% TIL. AR. 2 6 /0 3 2 2 0 2 2 0 2	01.1 4 0.5 1 7 0 2 0 0 2 0 1	103J Def. 5 4 7 3 3 0 0 1 0 0 0 0	List 55 Feet 9 4 12 4 10 0 2 1 0 0 2 1 1 2 2	50HA 57 2 1 1 3 1 1 2 1 0 0 0 0 0 0 0 0 0 0 0 0 0 0 0 0	N 0 KLES PIS 7 35 12 7 11 4 0 2 1 2 0 3	0 1 3 5 2 0 0 1 0 0 0 0 1 Rei	87 OUT 2 4 3 11 9 2 1 3 0 1 0 0	31 32 32 32 31 69 24 1



1969 National Semifinal vs. Purdue 1969 Elite 8 vs. Davidson 1969 Regional Semifinal vs. Duquesne 1968 National Championship vs. UCLA

Date MARCH 20, 1969		NOR			LIV				1			
Attendance		PU	ROU	E		39	53			L	٠.,	
NORTH CAROLINA	IELD GOALS	AW.	FR.	TH.	R Oi.	Def.	Tot.	pp	PTS	A't	Err.	Min. Play
31 BUNTING, BILL	7	13	5	7	3	4	7	2	19	2	4	374
33 SCOTT, CHARGE	6	19	4	6	1	5	6	3	16	6	2	36
43 CLARK RUSTY	17	9	6	10	2	7	9	2	20	1	3	32
20 FOGLER ED		4	0	0	2	0	2	2	2	1	5	27=
11 TUTTLE, GERALD	2	4	0	1	1	2	3	3	4	1	7	20
22 DELANY, JIM	0	2	0	0	1	0	1	4	0	2	1	134
35 DEOMON, LEE	0	1	0	1	0	4	4	2	0	2	3	16
41 BROWN, TOE	1	4	0	0	0	1	1	0	2	0	1	54
30 GIPPLE, DALE	0	3	0	0	1	0	1	0	0	0	0	34
32 CHAOWICK DAVE	1	2	0	0	1	1	2	0	2	0	0	2
12 TUTTLE, KICHARD	0	1	0	0	0	0	0	0	0	0	0	4
34 EGGLESTON, DON	0	0	0	0	0	0	٥	0	0	0	0	五
AV REBOUNDS (included in totals) Totals	40,		60	.0%	OF	ICL	LLSz	18	NO	15	26	200
PURDUE	Md.	A11.	FR.	Air.	OF.	Def.	Tat.	. PF	PTS	A'I	Brs.	Min. Blog
30 GILLIAM, HERMAN	3	11	0	0	2	6	8	0	6	7	3	271
33 FAERBER, GEORGE	3	3	2	2	2	7	9	3	B	0	3	30
31 JOHNSON JERRY	2	5	1	3	3	2	5	4	5	0	1	134
10 MOUNT, RICK	14	28	8	9	0	4	4	0	36	3	3	33
29 KELLER BILL	9	19	2	3	9	1	5	3	20	5	2	32
32 KAUFMAN, FRANK	0	_/_	2	3	3	3	6	4	2	1	0	26
45 WEATHEREDED, LARRY	3	6	1	1	0	2	2	1	7	0	2	10%
13 BED FORD, TYRONE	3	3	0	0	2	3	5	4	6	1	0	174
40 TAYLOR, RALPH	1	1	0	1	2	1	3	0	2	0	0	14
25 LONG FELLOW, STEVE	0	/	0	0	0	2	2	0	0	0	1	31
44 REASONER, TED	0	0	0	0	0	0	0	/	0	0	0	2
22 YOUNG,	0	0	0	0	0	0	0	0	0	0	0	2
TEAM RESOUNDS (Included in totals)			<u> </u>		1	1	2	Dea	d Bal	L Rei	bouns	as Z
Tolqis	130	170	116	22	119	32	51	20	92	17	15	Zoc

OFT, CHARLEY ARE, RUSTY OGLER, ED	7 14			THROWS			PER.	TOTAL POINTS	TURN- OVERS	ANI PLAYED
ONTING, BILL DOFF, CHARLEY LARK, RUSTY DGLER, ED	17	-	-	ATT'D.	SOUNDS	ASS/TE			-	
ARE, RUSTY OGLER, ED	1/4	12	8	9	8	#	2	22	4	39
GLER, ED	-	21	4	5	6	4	1	32	4	40
GLER, ED	8	9	0	1	6	2	4	16	3	26
	4	7	0	1	1	3	2	8	2	3/
DMON. LKE	1	2	0	0	3	0	5	ュ	0	12
LANY, JIM	0	6	")	4	ス	2	7	3	1	33
TTLE GERRY	/	3	0	0	2	0	2	2	0	9
IONN, JOE	0	4	2	2	4	/	0	2	2	10
ADWICK, DAVE	1									
RR RICKY										
GLESTON DON	T						-			
IPPLR DALE										
TTLE RICHARD										1
HILL, R										
OTALS	35	65	17	22	32	16	18	87	16	200
PFa: 1st H 19-33 . PFa: 1st H 9-1/ δ	FIELD	GOALS		THROWS	81.8 RE-	Game_	77.3	TOTAL	Rebound	MINS.
CENTAGES: FFe: 1st H 9-11 8	1.8%	and H	8-1	′/	81.8					. 5
FFe: 1st H_9-1/ 8	1.8%	2nd H					77.3	Team	Rebound	
FFR: 1st H_9-// 8	FIELD	GOALS ATTO.	PREE	ATT'D.	RE- BOUNDS	Game	77.3 PER. FOULS	TOTAL POINTS	Rebound	MINS.
AVIDSON OOK, DOUG	FIELD MADE	BOALS ATTO.	PREE:	ATT'D.	RE-	Game	77.3 PER. FOULS	TOTAL POINTS	TURN- OVERS	NINS. PLAYED
DENTARES: PFe: 1st H 9-// 8 AVIDSON DOOK, DOUG ROLL, JERRY	FIELD MADE	BOALS ATTO. /3	MADE 4	ATT'D.	RE- BOUNDS	ASS'TS	77.3 PER. FOULS	TOTAL POINTS	TURN- OVERS	MINS. PLAYED マシ
DAVIDSON CROLL, JERRY AALOY, MIKE	FIELD MADE 7 6 10	00ALS ATTO. /3 /5	PREE:	ATT'D.	RE-BOUNDS	ASS'TS	77.3 PER. FOULS 5 5	TOTAL POINTS 18 16 25	TURN- OVERS	MINS. PLAYED
DAVIDSON DOOK, DOUG CROLL, MERRY ALLOY, MIKE BUCKEL, MAYNE	FIELD MADE 7 6 10 3	00ALS ATYPD. 13 15 23	MADE H J	ATT'D. 4 7	RE-BOUNDS	ASSTS Z O O 5	77.3 PER. FOULS 5 5 7	Team rotal Points /8 /6 -25 7	TURN- OVERS /	MINS. PLAYED 25 23 46 27
DAVIDSON CHOIL, TERRY ALLOY, MIER BUXEL, MAYNE CIRLEY, STRVE	FIELD MADE 7 6 10 3 2	80ALS ATTO. /3 /5 23 /0	MADE 4 4 5	4 4 7 0	RE-BOUNDS C 2 13 8	ASS'TS 2 0 0 5	77.3 PER. FOULS 5 5 3 1	Team TOTAL POINTS 18 16 25 7	TURN- OVERS / 3 5	25 23 40 27
DAVIDSON DOOR, DOUG GROLL, JERRY ALLOY, MIKE GROLL, JERRY CHARK, MIKE GRALL, STRYE GOSER, DAVE	FIELD MADE: 7 6 10 3 2 2	200415 ATT'D. 13 15 23 10	# # # # # # # # # # # # # # # # # # #	4 4 7 0	RE-BOUNDS	ASSTS 2 0 0 5 0 5	77.3 PER. FOULS 5 3 1 2	TOTAL POINTS 18 16 25 7 4 4	TURN- OVERS /	MINS. PLAYED 25 25 46 27 15 37
DANTINGES PRE 12 M 9-1/1 8 DANTINGES CROLL, JERRY ALLOY, MIKE BUCKEL, MIKE ELEKTY, STEVE COSER, DAVE PUNKELL, MIKE	FIELD MADE 7 6 10 3 2	80ALS ATTO. /3 /5 23 /0	MADE 4 4 5	4 4 7 0	RE-BOUNDS C 2 13 8	ASS'TS 2 0 0 5	77.3 PER. FOULS 5 5 3 1	Team TOTAL POINTS 18 16 25 7	TURN- OVERS / 3 5	25 23 40 27
DANTINGES PRE 12 M 9-1/1 8 ANTINGES	FIELD MADE 7 6 10 3 2 2 3	SOALS ATT'D. /3 /5 2 3 6 9	# # # # # # # # # # # # # # # # # # #	4 4 7 6 0	RE-BOUNDS C 2 13 8	ASS'TS 2 0 0 5 0 5 2	77.3 PER. FOULS 5 5 1 2 3	TOTAL POINTS 18 16 25 7 4 4	TURN- OVERS / 3 5	MINS. PLAYED 25 25 46 27 15 30
DAVIDSON DOOR, DOUG GROLL, JERRY ALLOY, MIKE GROLL, JERRY CHARK, MIKE GRALL, STRYE GOSER, DAVE	FIELD MADE: 7 6 10 3 2 2	200415 ATT'D. 13 15 23 10	# # # # # # # # # # # # # # # # # # #	4 4 7 0	RE-BOUNDS C 2 13 8	ASSTS 2 0 0 5 0 5	77.3 PER. FOULS 5 3 1 2	TOTAL POINTS 18 16 25 7 4 4	TURN- OVERS / 3 5	MINS. PLAYED 25 25 46 27 15 37
DAVIDON DAV	FIELD MADE 7 6 10 3 2 2 3	SOALS ATT'D. /3 /5 2 3 6 9	# # # # # # # # # # # # # # # # # # #	4 4 7 6 0	RE-BOUNDS C 2 13 8	ASS'TS 2 0 0 5 0 5 2	77.3 PER. FOULS 5 5 1 2 3	TOTAL POINTS 18 16 25 7 4 4	TURN- OVERS / 3 5	MINS. PLAYED 25 25 46 27 15 30
AVIDON AVIDON AVIDON BOLL, FERRY ALOY, MIKE UKKEL UKKEL UKKE	FIELD MADE 7 6 10 3 2 2 3	SOALS ATT'D. /3 /5 2 3 6 9	# # # # # # # # # # # # # # # # # # #	4 4 7 6 0	RE-BOUNDS C 2 13 8	ASS'TS 2 0 0 5 0 5 2	77.3 PER. FOULS 5 5 1 2 3	TOTAL POINTS 18 16 25 7 4 4	TURN- OVERS / 3 5	MINS. PLAYED 25 25 46 27 15 30
DAVIDSON DOOR, DOUG DOOR, DOUG DOOR, DOUG DOOR, DOUG DOOR, DOUG DOOR, DOUG DOOR, DOUG DOOR, DOUG DOOR, DOUG DOOR, DOUG DOOR, DOUG DOOR, DOUG DOOR, DOVE DINKILL, MIKE BROSS-MITTS, BOCKY	FIELD MADE 7 6 10 3 2 2 3	SOALS ATT'D. /3 /5 2 3 6 9	# # # # # # # # # # # # # # # # # # #	4 4 7 6 0	RE-BOUNDS C 2 13 8	ASS'TS 2 0 0 5 0 5 2	77.3 PER. FOULS 5 5 1 2 3	TOTAL POINTS 18 16 25 7 4 4	TURN- OVERS / 3 5	MINS. PLAYED 25 25 46 27 15 30
DAVIDSON DAVIDSON DOOR, DOUG GOLL, JERRY ALOY, MIKE BUCKEL, MIKE GOSER, DAVE DINKILL, MIKE ROSSER, DAVE DINKILL, MIKE ROSSELER, ROSS DENOISET, ROSS	FIELD MADE 7 6 10 3 2 2 3	SOALS ATT'D. /3 /5 2 3 6 9	# # # # # # # # # # # # # # # # # # #	4 4 7 6 0	RE-BOUNDS C 2 13 8	ASS'TS 2 0 0 5 0 5 2	77.3 PER. FOULS 5 5 1 2 3	TOTAL POINTS 18 16 25 7 4 4	TURN- OVERS / 3 5	MINS. PLAYED 25 25 46 27 15 30

1969 NCAA EAST R NORTH CAROLINA MARCH 13, 1969 COLE FIELDHOUSE,	79, DUQ	UESNE	78					969 RSF
NORTH CAROLINA	FG	FT	REB	PF	PTS	Α	то	MP
Bill Bunting	6-8	2-2	9	5	14	1	1	28
Charlie Scott	9-19	4-7	9	2	22	6	5	40
Rusty Clark	5-9	5-6	8	2	15	11	3	38
Lee Dedmon	4-10	2-5	<u>6</u> 2	3	10	11	3	27
Eddie Fogler	3-8	3-3 5-5		1	<u>9</u> 5	<u>4</u> 0	<u>3</u>	31 13
Jim Delany Gerald Tuttle	0-1 0-2	0-1	0 1	0	0	1	0	9
Joe Brown	1-4	2-4	2	0	4	0	3	14
TOTALS	28-61	23-33	37	15	79	14	20	14
TOTALS	20-01	25-55	3,	13	,,		20	
DUQUESNE	FG	FT	REB	PF	PTS	Α	то	
Moe Barr	8-16	1-3	9	1	17	3	1	
Jarrett Durham	9-16	3-3	5	3	21	6	5	
Garry Nelson	5-9	2-2	5	5	12	1	0	
Bill Zoff	6-11	1-2	5	3	13	3	6	
Gary Major	2-5	1-6	5	4	5	1	1	
Barry Nelson	3-8	0-0	5	3	6	0	1	
Wally Hines	2-4	0-1	3	1	4	2	1	
TOTALS	35-69	8-17	37	20	78	16	15	
SCORING BY HALVES UNC DUQUESNE	48 41	31 37	_	79 78				
FIELD GOAL PCT UNC DUQUESNE				D 26 (.42 3 35 (.457		ALS 51 (.459 59 (.507		

1ST 2ND 14-17 (.824) 9-16 (.563) 3-8 (.375) 5-9 (.556)

TOTALS 23-33 (.697) 8-17 (.471)

UCLA	FG	FT	REB	PF	PTS	Α	то	MP
Shackelford, F	3-5	0-1	2	0	6	4	1	26:32
Lynn, F	1-7	5-7	6	3	7	4	4	22:18
Alcindor, C	15-21	4-4	16	3	34	1	6	36:53
Warren, G	3-7	1-1	3	2	7	1	6	35:00
Allen, G	3-7	5-7	5	0	11	5	3	35:00
Neilsen, F	1-1	0-0	1	1	2	0	1	9:42
Heitz, F	3-6	1-1	2	3	7	2	2	19:35
Sutherland, G	1-2	0-0	2	1	2	1	2	5:00
Sweek, F	0-1	0-0	0	1	0	0	0	5:00
Saner, F	1-3	0-0	2	2	2	1	1	5:00
Team			9					
TOTALS		16-21	48	16	78	19	26	
	.517	.762						
NORTH CAROLINA	FG	FT	REB	PF	PTS	Α	то	MP
Miller, F	5-13	4-6	6	3	14	3	7	37:19
Bunting, F	1-3	1-2	2	5	3	1	1	15:03
Clark, C	4-12	1-3	8	3	9	1	3	37:19
Scott, G	6-17	0-1	3	3	12	2	7	35:17
Grubar, G	2-5	1-2	0	2	5	1	3	35:17
Fogler, G	1-4	2-2	0	0	4	2	0	16:12
Brown, F	2-5	2-2	5	1	6	0	0	12:27
Tuttle, G	0-0	0-0	0	0	0	1	0	1:36
Frye, F	1-2	0-1	1	0	2	0	0	2:41
Whitehead, F	0-0	0-0	0	0	0	0	0	0:35
Delany, G	0-1	0-0	0	0	0	0	2	3:07
Fletcher, F	0-1	0-0	0	0	0	0	0	3:07
Team			10					
TOTALS	22-63	11-19	35	17	55	11	23	
	.349	.579						
SCORING BY HALVES								
UCLA	32	46	_	78				
		33		55				

OFFICIALS: Shorty Lawson, John Overby **ATTENDANCE:** 13,112

FREE THROW PCT UNC DUQUESNE

OFFICIALS: Steve Honzo, Charles Fouty ATTENDANCE: 14,438

1968 NCAA CHAMPIONSHIP **UCLA 78, NORTH CAROLINA 55** MARCH 23, 1968, 7 P.M.

412



1968 National Semifinal vs. Ohio State

1968 Elite 8 vs. Davidson

1968 Regional Semifinal vs. St. Bonaventure 1967 National Consolation vs. Houston

NAME AND POSITION	FGA	FG	FTA	FT	PF	PTS	Reb.	1
Howell F	17	6	2	1		120		1.
Hosket F	11	<u>ь</u>	9	6	2	13	3	!
Sorenson C	17	5	3	1	5	11	11	ĺ
Schnabel G	1	0	0	0	3	- 11	2	!
Meadors G	13	3	2	2	3	8	2	!
Finney G	13	8	2	0	2	16	1,	!
Smith F	6	2	0	0	i	1	2	i
Andreas F	0	ō	Ö	0	ō	0	3450	1
Barclay G	1	Ö	0	0	Ö	0	ŏ	
Geddes G	0	0	Ö	Ö	ĭ	Ö	ĭ	
Team TOTALS IE TEAM: North Carolins NAME AND POSITION Miller F Bunting F	79 a . FGA 23 7	28 FG 10	18 Score: FTA 1 10	10 80 FT 0	18 PF 2 2	66 PTS 20 17	11 49 Reb. 6	
Clark C	9	7	1	1	4	15	.11	
Scott G	16	6	L L	1	3	13	5	1
Grubar G	9	4	3	3	0	11		
Fogler G	2	1	0	0	_1_	2	0	1 .
Brown F-C Tuttle G	1	0	0	0	0	2	. 0	
								1
Team	<u> </u>						9	
TOTALS	71	33	20	14	որ	80	53	1 .

1968 NCAA EAST REGIONAL FINAL
NORTH CAROLINA 70, DAVIDSON 66
MARCH 16, 1968
REYNOLDS COLISEUM, RALEIGH, N.C.

1968

NORTH CAROLINA	FG	FT	REB	PF	PTS	Α	то	MP
Dick Grubar	3-8	5-6	1	5	11	1	3	36
Bill Bunting	1-4	0-0	4	4	2	0	0	20
Charlie Scott	8-15	2-2	6	2	18	0	2	39
Rusty Clark	8-17	6-7	17	3	22	3	6	37
Larry Miller	7-14	2-5	6	2	16	4	1	40
Eddie Fogler	0-3	1-2	0	0	1	3	1	10
Joe Brown	0-1	0-0	1	0	0	0	1	5
Gerald Tuttle	0-0	0-1	2	0	0	1	0	13
TOTALS	27-62	16-23	37	16	70	12	14	200
DAVIDSON	FG	FT	REB	PF	PTS	Α	то	MP
Dave Moser	0-7	2-2	7	4	2	2	5	40
Wayne Huckel	4-8	4-5	5	0	12	0	5	31
Mike Maloy	6-13	6-6	13	1	18	2	3	40
Jerry Kroll	5-13	6-6	5	5	16	1	0	28
Rodney Knowles	5-17	1-2	12	4	11	0	3	39
Mike O'Neill	3-7	1-1	5	2	17	0	3	22
TOTALS	23-65	20-22	47	16	66	4	19	200

SCORING BY HALVES UNC 28

42 70 DAVIDSON

FIELD GOAL PERCENTAGES 1ST 2ND **TOTALS** 13-33 (.393) 14-29 (.482) 13-31 (.419) 10-34 (.294) 27-62 (.435) DAVIDSON 23-65 (.354)

OFFICIALS: Allen, Fouty **ATTENDANCE:** 12,600

1968 NCAA EAST REGIONAL SEMIFINAL
NORTH CAROLINA 91, ST. BONAVENTURE 72
MARCH 15, 1968
REYNOLDS COLISEUM, RALEIGH, N.C.

15,742

__ AUTHENTICATED:___

NORTH CAROLINA	FG	FT	REB	PF	PTS	Α	то	MP
Dick Grubar	4-7	1-1	3	4	9	2	1	26
Bill Bunting	1-5	2-3	8	2	4	1	4	27
Charlie Scott	9-13	3-4	3	3	21	2	3	35
Rusty Clark	9-13	0-0	10	3	18	2	5	34
Larry Miller	9-18	9-14	16	4	27	2	3	37
Joe Brown	2-5	0-1	5	4	4	1	2	15
Eddie Fogler	2-5	0-0	0	0	4	2	1	13
Gerald Tuttle	0-2	0-0	0	1	0	1	2	8
Ralph Fletcher	1-3	2-3	2	0	4	0	0	2
Jim Delany	0-0	0-0	0	0	0	0	1	1
Jim Frye	0-0	0-0	1	1	0	0	0	1
Gra Whitehead	0-0	0-0	0-0	0	0	0	0	1
Team			5					
TOTALS	37-71	17-26	26	48	22	91	14	21

Mary Homan

ST. BONAVENTURE	FG	FT	REB	PF	PTS	Α	то	MP
Billy Kalbaugh	1-3	1-2	1	3	3	5	7	40
Bill Butler	10-22	3-5	12	3	23	1	0	40
Jimmy Satalin	2-11	3-4	5	5	7	1	5	31
Bob Lanier	10-24	3-5	9	5	23	2	4	39
John Hayes	4-8	2-2	7	4	10	1	7	35
Vinnie Martin	0-1	2-5	4	1	2	2	1	14
Gene Fahey	1-3	2-2	1	0	4	0	0	1
Team			4					

TOTALS

DATE: Warch 22, 1968

SCORING BY HALVES

40 51 91 ST. BONAVENTURE 30 42 72

FIELD GOAL PERCENTAGES 1ST 2ND **TOTALS** 18-35 (.514) 19-36 (.567) 37-71 (.521) ST. BONAVENTURE 13-34 (.382) 15-38 (.395) 28-72 (.389)

1967 NCAA FINAL I HOUSTON 84, NOR MARCH 25, 1967 FREEDOM HALL, LO	TH CARC	DLINA						
NORTH CAROLINA	FG	FT	REB	PF	PTS	Α	MP	
Rob Lowic	0.22	E C	11	2	22	2	2 E	

		-					
NORTH CAROLINA	FG	FT	REB	PF	PTS	Α	MP
Bob Lewis	9-23	5-6	11	3	23	2	35
Larry Miller	5-20	2-4	11	0	12	1	36
Rusty Clark	3-6	3-4	10	5	9	2	23
Donnie Moe	0-0	0-0	0	0	0	1	5
Tom Gauntlett	2-7	2-3	1	2	6	1	13
Dick Grubar	1-7	0-0	4	2	2	1	27
Bill Bunting	1-8	2-7	4	2	4	1	24
Joe Brown	0-5	0-1	1	2	0	0	16
Gerald Tuttle	1-4	0-0	1	2	2	1	9
Ralph Fletcher	1-3	0-0	2	1	2	0	4
lim Frye	0-1	0-0	0	0	0	0	2
lim Bostick	1-1	0-0	1	0	2	0	2
Team			6				
TOTALS	24-85	14-25	46	19	62	10	
HOUSTON	FG	FT	REB	PF	PTS	Α	MP
Elvin Hayes	10-23	3-5	16	3	23	1	38
Melvin Bell	0-2	0-2	7	2	0	0	8
) I/	2 -	0.0	2		4	- 1	7

<u>HOUSTON</u>	FG	FT	REB	PF	PTS	Α	MP
Elvin Hayes	10-23	3-5	16	3	23	1	38
Melvin Bell	0-2	0-2	7	2	0	0	8
Don Kruse	2-5	0-0	2	5	4	1	7
Don Chaney	6-13	7-8	8	0	19	0	38
Gary Grider	2-6	2-3	3	1	6	2	30
Leary Lentz	3-10	0-1	17	3	6	1	33
Ken Spain	9-14	6-9	14	3	24	1	26
Vernon Lewis	0-1	0-0	0	1	0	0	9
Theodis Lee	0-1	0-1	5	1	0	0	6
Niemer Hamond	1-1	0-0	0	0	2	0	2
Andrew Benson	0-1	0-0	0	0	0	0	2
Elliott McVay	0-1	0-0	0	0	0	0	1
Team			4				
TOTALC	22.70	19.20	72	10	9.4	6	

SCORING BY HALVES UNC 23

62

FIELD GOAL PCT 2ND **TOTALS** 10-41 (.244) 14-44 (.318) 24-85 (.282) 19-45 (.422) 14-33 (.424) 33-78 (.423)

OFFICIALS: Floyd Magnuson, Ernest Filiberti **ATTENDANCE:** 17,755



1967 National Semifinal vs. Dayton 1967 Elite 8 vs. Boston College

1967 Regional Semifinal vs. Princeton

1959 1st Round vs. Navv

1967 NATIONAL SEMIFINAL
DAYTON 76, NORTH CAROLINA 62
MARCH 24, 1967
FREEDOM HALL, LOUISVILLE, KY.

1967

DAYTON	FG	FT	REB	PF	PTS	Α
Don May	16-22	2-6	15	2	34	3
Dan Sadier	4-7	0-1	0	0	8	0
Dan Obrovac	0-0	0-0	1	1	0	0
Gene Klaus	3-6	9-10	8	4	15	2
Bob Hooper	1-7	3-4	4	11	5	3
Glinder Torbin	4-14	6-8	11	5	14	4
Jim Wannenather	0-0	0-2	0	0	0	0
Randy Waterman	0-0	0-0	0	0	0	0
Team			5			
TOTALS	28-56	20-31	39	13	76	12
NORTH CAROLINA	FG	FT	REB	PF	PTS	Α
NORTH CAROLINA Larry Miller	FG 6-18	FT 1-1	REB 13	PF 4	PTS 13	A 0
	6-18	1-1	13 5 11	4 4	13	0
Larry Miller Bill Bunting	6-18 1-3 8-14 5-18	1-1 1-1	13 5 11 3	4 4 4 3	13 3 19 11	0 2 0 0
Larry Miller Bill Bunting Rusty Clark	6-18 1-3 8-14	1-1 1-1 3-5	13 5 11 3 2	4 4 4 3 4	13 3 19 11 7	0 2 0
Larry Miller Bill Bunting Rusty Clark Bob Lewis	6-18 1-3 8-14 5-18 2-7 1-4	1-1 1-1 3-5 1-1	13 5 11 3 2 3	4 4 4 3 4 0	13 3 19 11	0 2 0 0 2 0
Larry Miller Bill Bunting Rusty Clark Bob Lewis Dick Grubar Tom Gauntlett Joe Brown	6-18 1-3 8-14 5-18 2-7 1-4 0-3	1-1 1-1 3-5 1-1 3-3 0-0 0-0	13 5 11 3 2 3 0	4 4 4 3 4 0	13 3 19 11 7 2 0	0 2 0 0 2 0
Larry Miller Bill Bunting Rusty Clark Bob Lewis Dick Grubar Tom Gauntlett	6-18 1-3 8-14 5-18 2-7 1-4	1-1 1-1 3-5 1-1 3-3 0-0	13 5 11 3 2 3 0	4 4 4 3 4 0	13 3 19 11 7 2	0 2 0 0 2 0
Larry Miller Bill Bunting Rusty Clark Bob Lewis Dick Grubar Tom Gauntlett Joe Brown	6-18 1-3 8-14 5-18 2-7 1-4 0-3 3-5	1-1 1-1 3-5 1-1 3-3 0-0 0-0	13 5 11 3 2 3 0	4 4 4 3 4 0	13 3 19 11 7 2 0	0 2 0 0 2 0

SCORING BY HALVES

47 76 UNC 23 39 62

FIELD GOAL PCT 1ST 2ND **TOTALS** 12-30 (.400) 16-26 (.615) 9-32 (.281) 17-40 (.425) **28-56 (.500)** 26-72 (.361) DAYTON UNC

TURNOVERS: Dayton 13, UNC 13

OFFICIALS: Floyd Magnuson, Ernest Filiberti

ATTENDANCE: 18,889

1967 EAST FINAL **NORTH CAROLINA 96, BOSTON COLLEGE 80** MARCH 18, 1967 COLE FIELDHOUSE, COLLEGE PARK, MD.

BOSTON COLLEGE	FG	FT	REB	PF	PTS	Α	TO	MP
Steve Adelman	4-12	1-2	6	2	9	1	1	26
Jim Kissane	5-15	5-5	10	3	15	1	2	34
Willie Wolters	2-8	2-2	7	4	6	1	1	16
Jack Kvancz	5-8	1-1	1	4	11	2	1	28
Bill Evans	3-8	2-5	3	2	8	6	5	34
Terry Driscoll	7-17	3-4	10	2	17	0	0	30
Doug Rice	3-7	0-1	2	4	6	0	0	14
Steve Kelleher	0-1	0-0	0	0	0	0	0	1
Jim King	1-2	0-0	1	1	2	0	0	12
Ed Rooney	0-1	0-0	0	0	0	0	0	2
Pacynski	3-3	0-0	2	1	6	0	0	2
Gallup	0-0	0-0	0	1	0	0	0	1
Team			6					
TOTALS	33-82	14-20	42	24	80	11	10	200
	.402	.700						
NORTH CAROLINA	FG	FT	REB	PF	PTS	Α	то	MP
Larry Miller	6-16	10-12	5	2	22	5	3	39
Bill Bunting	5-10	2-3	4	4	12	2	0	24
Rusty Clark	7-10	4-5	18	3	18	1	1	34
Dick Grubar	1-2	1-1	3	3	3	6	1	36
Bob Lewis	11-18	9-10	3	1	31	6	3	39
Tom Gauntlett	1-1	0-0	0	0	2	0	1	2
Gerald Tuttle	1-1	0-0	0	1	2	0	0	5
Joe Brown	2-4	0-0	3	2	4	1	1	17
Don Moe	0-0	0-0	0	0	0	0	0	1
Jim Frye	1-1	0-1	0	0	2	0	0	1
Ralph Fletcher	0-0	0-0	0	0	0	0	0	1
Jim Bostick	0-0	0-0	0	0	0	1	0	1
Team			5 36					200

SCORING BY HALVES BC 42

80 38 UNC

OFFICIALS: George Conley, Leonard Wertz

1967 EAST SEMIFIN NORTH CAROLINA 7 MARCH 17, 1967 COLE FIELDHOUSE,	78, PRIN						967 SF
NORTH CAROLINIA		гт	DED	DE	DTC	TO	MD

NORTH CAROLINA	FG	FI	KEB	PF	PIS	Α	10	IVIP
Larry Miller	7-17	2-2	10	4	16	3	3	44
Bill Bunting	4-8	1-2	9	0	9	1	1	35
Rusty Clark	3-10	7-9	9	5	13	0	2	28
Dick Grubar	2-5	12-16	7	4	16	3	3	43
Bob Lewis	4-17	6-9	10	3	14	1	2	43
Gerald Tuttle	0-0	3-4	0	1	3	1	0	19
Tom Gauntlett	1-3	0-0	2	0	2	0	1	5
Joe Brown	2-4	1-1	5	0	5	1	1	8
Team			12					
TOTALS	23-64	32-43	52	17	78	10	13	225
	.359	.744						
PRINCETON	FG	FT	REB	PF	PTS	Α	то	MP
Joe Heiser	8-20	2-3	8	4	18	1	2	45
Gary Walters	1-5	0-4	4	5	2	4	4	31
Christopher Thomforde	6-17	2-2	7	5	14	1	0	24
John Haarlew	1-4	0-1	2	1	2	1	1	17
Ed Hummer	6-18	2-5	9	4	14	1	2	45
Larry Lucchino								

TOTALS	30-85 .353	10-21 .476	42	28	70	9	10	225
Team			10					
Bobby Brown	3-8	2-4	7	2	8	0	1	20
David Lawyer	3-9	2-2	4	5	8	1	0	23
Larry Lucchino	2-4	0-0	1	2	4	0	0	20
Ed Hummer	6-18	2-5	9	4	14	1	2	45
John Haarlew	1-4	0-1	2	1	2	1	1	17
Christopher Thomforde	6-17	2-2	7	5	14	1	0	24
Gary Walters	1-5	0-4	4	5	2	4	4	31

SCORING BY HALVES

PRINCETON

OFFICIALS: Charlie Foutz, Fred Huiet

ATTENDANCE: 13,043

•		N, NEV	/ YOR	ζ, N.Y.			
NAVY	FG	FT	REB	PF	PTS	MP	
Bower	5-10	3-5	3	4	13	36	
Brown	1-7	1-3	13	2	3	40	
J. Metzler	7-10	6-8	12	4	20	35	
D. Johnson	5-10	6-9	4	1	16	36	
F. Delano	2-7	4-6	4	0	8	17	
Doyle	4-5	3-4	4	3	11	24	
Egan	1-1	2-2	2	0	4	7	
Land	0-1	1-3	1	0	1	5	
Team			4				
TOTALS	25-51	26-40	43	14	76	200	
	.490	.650					
NORTH CAROLINA	FG	FT	REB	PF	PTS		
Lee Shaffer	2-5	2-2	3	5	6		
Doug Moe	3-14	1-5	8	2	7		
Dick Kepley	7-13	2-3	9	0	16		
York Larese	3-15	2-2	5	5	8		
Harvey Salz	5-12	4-4	5	5	14		
Ray Stanley	2-8	2-2	9	2	6		
Danny Lotz	1-2	3-3	5	3	5		
Lou Brown	0-0	0-0	0	0	0		
John Crotty	0-0	1-2	0	2	1		
Hugh Donohue	0-1	0-0	0	1	0		
Team			2				
TOTALS	23-70 .329	17-23 .739	44	25	63		

76

63

42

41

NAVY

UNC



Johnson

NCAA TOURNAMENT BOX SCORES

1957 National Championship vs. Kansas 1957 National Semifinal vs. Michigan State

1957 Elite 8 vs. Syracuse

1957 Regional Semifinal vs. Canisius

1957

1957 NATIONAL CHAMPIONSHIP
NORTH CAROLINA 54, KANSAS 53 (3 OT)
MARCH 23, 1957
MUNICIPAL AUDITORIUM, KANSAS CITY, MO

1957 FF

KANSAS King	FG 3-12	FT 5-6	REB 4	PF 4	PTS 11	
Elstun	4-12	3-6	4	2	11	
Chamberlain	6-13	11-16	14	3	23	
Parker	2-4	0-0	0	0	4	
Billings	0-0	0-0	0	2	0	
Loneski	0-5	2-3	3	2	2	

2-2

0

Team 3
TOTALS 15-47 23-33 28 14 53
.319 .697

NORTH CAROLINA	FG	FT	REB	PF	PTS	
Lennie Rosenbluth	8-15	4-4	5	5	20	
Bob Cunningham	0-3	0-1	5	4	0	
Pete Brennan	4-8	3-7	11	3	11	
Tommy Kearns	4-8	3-7	1	4	11	
Joe Quigg	4-10	2-3	9	4	10	
Danny Lotz	0-0	0-0	2	0	0	
Bob Young	1-1	0-0	3	1	2	
Team			6			
TOTALS	21-45	12-22	42	21	54	

SCORING BY PERIODS
KU 22 24 2 0 5 - 53
UNC 29 17 2 0 6 - 54

.545

.467

OFFICIALS: Joe Conway, Hogan Anderson

1957 NATIONAL SEMIFINAL NORTH CAROLINA 74, MICHIGAN STATE 70 (3 OT) MARCH 22, 1957

MUNICIPAL AUDITORIUM, KANSAS CITY, MO.

WONICIPAL AUDIT	OKIUWI,	KANSA	S CITY	, IVIO.		
NORTH CAROLINA	FG	FT	REB	PF	PTS	
Lennie Rosenbluth	12-43	7-9	3	1	31	
Bob Cunningham	8-17	3-4	12	5	19	
Bob Young	1-3	0-1	2	1	2	
Pete Brennan	6-16	2-4	17	5	14	
Ray Searcy	0-0	0-0	1	0	0	
Tommy Kearns	1-8	4-5	6	4	6	
Joe Quigg	0-1	2-3	4	5	2	
Danny Lotz	0-1	0-0	4	1	0	
Team			5			
TOTALS	28-89	18-26	54	22	74	
MICHIGAN STATE	FG	FT	REB	PF	PTS	
Jack Quiggle	6-21	8-10	10	1	20	
John Green	4-12		19	2	11	
Geoge Ferguson	4-8	2-3	<u>1</u> 3	5	10	
Bob Anderegg	2-7	3-6	3	2	7	
Larry Hedden	4-20	6-7	15	5	14	
Dave Scott	2-3	0-2	3	1	4	
Pat Wilson	0-3	2-2	5	1	2	
Chuck Bencie	1-6	0-0	5 2	1	2	
Team			7			
TOTALS	23-80	24-36	65	18	70	
SCORING BY PERIODS	20		2	0		7.4
UNC 29 MSU 29	29 29	6 6	2 2	8 4	_	74 70

OFFICIALS: Cliff Ogden, Al Lightner

1957 EAST REGION FINAL NORTH CAROLINA 67, SYRACUSE 58 MARCH 16, 1957 PALESTRA, PHILADELPHIA, PA.

1957 E-8

<u>SYRACUSE</u>	FG	FT	REB	PF	PTS	
G. Clark	5-13	1-2	12	5	11	
V. Cohen	9-23	7-11	13	3	25	
Snyder	5-19	0-2	12	4	10	
Breland	0-6	0-2	2	5	0	
Albanese	1-2	0-0	0	0	2	
Cincebox	0-5	2-6	15	5	2	
Loudis	3-6	0-0	2	3	6	
Youmans	0-0	0-0	1	0	0	
Schmelzer	1-1	0-0	0	2	2	
TOTALS	24-75 .320	10-23 .435	57	27	58	

NORTH CAROLINA	FG	FT	REB	PF	PTS	
Lennie Rosenbluth	8-18	7-11	9	2	23	
Pete Brennan	3-9	7-9	15	4	13	
Joe Quigg	1-3	4-4	8	4	6	
Tommy Kearns	4-11	14-19	4	3	22	
Bob Cunningham	1-4	0-0	5	3	2	
Danny Lotz	0-2	1-2	6	0	1	
TOTALS	17-47 .362	33-45 .733	47	16	67	

sco	RING	BY	HALVES	
			2	

SU 28 30 - 58 **UNC** 37 30 - 67

1957 RSF

CANISIUS	FG	FT	REB	PF	PTS	
H. Nowak	8-11	8-12	9	4	24	
J. Springer	2-4	0-0	1	1	4	
J. Leone	3-10	7-9	6	5	13	
J. Coogan	5-11	0-2	6	3	10	
D. Markey	5-11	2-2	6	3	12	
J. Mackinnon	0-0	0-0	0	0	0	
G. Britz	2-15	7-7	5	4	11	
T. Rojek	0-0	1-2	0	2	1	
J. Ruska	0-0	0-0	1	0	0	
J. Shea	0-0	0-0	0	0	0	
TOTALS	25-62 .403	25-34 .735	34	22	75	

NORTH CAROLINA	FG	FT	REB	PF	PTS	
Lennie Rosenbluth	15-30	9-11	10	2	39	
Bob Young	0-1	0-0	1	2	0	
Pete Brennan	1-8	4-4	13	5	6	
Joe Quigg	4-5	0-2	9	4	8	
Tommy Kearns	8-11	3-5	4	2	19	
Bob Cunningham	2-5	11-15	8	4	15	
Danny Lotz	0-0	0-0	0	0	0	
Ray Searcy	0-0	0-0	0	0	0	
TOTALS	30-60 500	27-37 730	45	19	87	

SCORING	BY	HALVES
CANISHIS		21

CANISIUS 25 50 - 75 **UNC** 39 48 - 87



1946 National Championship vs. Oklahoma A&M 1946 Regional Final vs. Ohio State 1946 Regional Semifinal vs. NYU

1946

1957 EAST FIRST ROUND **NORTH CAROLINA 90, YALE 74** MARCH 12, 1957

1957 1st

MADISON SQUARE GARDEN, NEW YORK, N.Y.

NORTH CAROLINA Lennie Rosenbluth	FG 11-19	FT 7-12	REB 19	PF 4	PTS 29	
Bob Young	0-0	0-0	19	3	0	
Pete Brennan	6-12	8-11	11	3	20	
Joe Quigg	5-8	3-4	1	2	13	
Tommy Kearns	5-12	6-9	4	3	16	
Bob Cunningham	4-7	4-4		3	12	
TOTALS	31-58	28-40	43	18	90	
	.534	.700				
YALE	FG	FT	REB	PF	PTS	
J. Lee	8-22	9-9	4	5	25	
Baird	0-4	0-0	4	3	0	
Downs	5-15	3-6	9	5	13	
Bodman	1-1	0-0	2	0	2	
E. Robinson	7-11	6-9	17	5	20	
Bab	0-2	0-0	0	1	0	
Thompson	3-5	0-0	2	3	6	
Sargent	3-6	0-2	0	5	6	
Molumphy	1-1	0-1	0	1	2	
TOTALS	28-67	18-27	38	28	74	
	.418	.667				

SCORING BY HALVES

UNC 50 90 YALE 40 74 34

1946 NATIONAL CHAMPIONSHIP **OKLAHOMA A&M 43, NORTH CAROLINA 40** MARCH 26, 1946

MADISON SQUARE GARDEN, NEW YORK, N.Y.

NORTH CAROLINA	FG	FT	PF	PTS	
John Dillon	5	6-6	5	16	
Don Anderson	3	2-3	3	8	
Bob Paxton	2	0-0	4	4	
Bones McKinney	2	1-3	5	5	
Jim White	0	1-1	0	1	
Taylor Thorne	1	0-0	2	2	
Jim Jordan	0	4-8	3	4	
TOTALS	13	14-21	22	40	
		.667			
OKLAHOMA A&M	FG	FT	PF	PTS	
S. Aubrey	0	1-2	1	1	
A. Bennett	3	0-0	4	6	
W. Kern	3	1-3	2	7	
J. Bradley	1	1-2	1	3	
Bob Kurland	9	5-9	5	23	
J. Halbert	0	0-0	0	0	
B. Williams	0	2-4	2	2	
G. Bell	0	1-1	1	1	
J. Parks	0	0-1	2	0	
TOTALS	16	11-22 .500	18	43	

1946 EAST REGIONAL FINAL/NATIONAL SEMIFINA 1946 NORTH CAROLINA 60, OHIO STATE 57 FF MARCH 23, 1946

MADISON SQUARE GARDEN, NEW YORK, N.Y.

ΓS
2
1
)
3
)
<u>) </u>
)
7
ΓS
6
2
)
0

1946 EAST REGION SEMIFINAL **NORTH CAROLINA 57, NYU 49** MARCH 21, 1946

17

23

SCORING BY PERIODS

NORTH CAROLINA

UNC

A&M

MADISON SQUARE GARDEN, NEW YORK, N.Y.

23

20

40

73

PTS

HOITITI CAROLINA					
John Dillon	7-10	1-4	5	15	
Don Anderson	1	2-4	2	4	
Bob Paxton	6	1-4	1	13	
Bones McKinney	4	3-4	4	11	
Jim White	0	0-0	5	0	
Taylor Thorne	2	0-0	1	4	
Jim Jordan	4	2-2	5	10	
Roger Scholbe	0	0-0	0	0	
TOTALS	24-52	9-18	23	57	
	.462	.500			
NYU	FG	FT	PF	PTS	
D. Forman	1	3-4	2	5	
Sarath	2	0-2	1	4	
Goldstein	0	0-0	0	0	
Debonis	5	3-4	4	13	
D. Schayes	2	5-6	1	9	
T. Kelly	0	0-0	3	0	
Tanenbaum	1	3-3	3	5	
Dolhon	1	0-0	0	2	
Mangiapane	4	3-6	4	11	
Benanti	0	0-0	0	0	
TOTALS	16	17-25	18	49	

SCORING BY PERIODS

UNC 57 29 28 NYU 49





1941 EAST REGION CONSOLATION DARTMOUTH 60, NORTH CAROLINA 59 MARCH 22, 1941 1941 Cons

WISCONSIN FIELDHOUSE, MADISON, WIS.

<u>DARTMOUTH</u>		FG	FT	PF	PTS	
G. Broberg		8	2-4	1	18	
G. Munroe		8	2-4	0	18	
J. Olsen		3	4-6	3	10	
S. Skaug		2	0-1	1	4	
C. Pearson		2	1-1	4	5	
C. Shaw		0	0-0	2	0	
W. Parmer		2	1-1	0	5	
TOTALS		25	10-17	11	60	
			.588			
NORTH CAROLINA	<u>4</u>	FG	FT	PF	PTS	
Bob Rose		4	2-3	1	10	
George Paine		0	0-0	0	0	
Hank Pessar		0	0-0	3	0	
Paul Severin		0	0-0	3	0	
George Glamack		10	11-14	3	31	
Jimmy Howard		6	0-0	1	12	
Bobby Gersten		3	0-0	0	6	
Reid Suggs		0	0-0	1	0	
TOTALS		23	13-17	12	59	
			.765			
SCORING BY PERI	ODS					
DARTMOUTH	38	22	_	60		
UNC	34	25	_	59		
UNC	54	25	_	59		

1941 EAST REGION SEMIFINAL
PITTSBURGH 26, NORTH CAROLINA 20
MARCH 21, 1941
WISCONSIN FIELDHOUSE, MADISON, WIS.

1941 RSF

<u>PITTSBURGH</u>	FG	FT	PF	PTS	
E. Straloski	3	0-2	1	6	
L. Paffrath	0	0-0	3	0	
G. Kocheran	2	2-2	1	6	
M. Port	0	3-6	2	3	
J. Klein	0	0-0	1	0	
T. Malarkey	3	1-1	0	7	
S. Milanovich	1	2-2	1	4	
TOTALS	9	8-13	9	26	
		.615			
NORTH CAROLINA	FG	FT	PF	PTS	
Bob Rose	1	0-1	1	2	

<u>NORTH CAROLINA</u>	FG	FT	PF	PTS	
Bob Rose	1	0-1	1	2	
George Paine	0	0-1	2	0	
Hank Pessar	1	0-1	0	2	
Paul Severin	1	1-1	0	3	
George Glamack	4	1-2	4	9	
Jimmy Howard	1	0-0	2	2	
Bobby Gersten	0	0-1	0	0	
Reid Suggs	1	0-1	0	2	
TOTALS	9	2-8	9	20	
		.250			

26

20

 SCORING BY PERIODS

 PITT
 8
 18

 UNC
 12
 8

	1	
4	1	7



ACC TOURNAMENT HISTORY

- Carolina has won 18 Atlantic Coast Conference Tournament championships and played in the championship game a record 35 times.
- The Tar Heels have a 104-49 record in ACC Tournament history.
 - · Carolina has the second-most wins and titles.
- Dean Smith was the first coach to win 13 ACC Tournaments. Smith's teams were 58-23 and played in the championship game 21 times.
- Roy Williams went 29-15 with three titles and eight appearances in the championship game in 18 seasons. Williams' eight championship game appearances came against seven different opponents (played Virginia twice).
- Smith is second in wins and 13 titles; Williams is third in wins and tied for fifth with three championships.
- Smith and Williams are among the eight coaches to win back-to-back ACC Tournament titles (with Everett Case, Bones McKinney, Vic Bubas, Norm Sloan, Dave Odom and Mike Krzyzewski).
- The Tar Heels have earned the No. 1 seed 26 times. Duke is second with 17 No. 1 seeds; NC State is third with six.
- Carolina is one of only two schools that have won three consecutive ACC regular-season titles and ACC Tournament championships. UNC accomplished that feat in 1967-68-69. UNC is the only school that has done that while winning the regular-season title outright.
- A Tar Heel has won the Most Valuable Player award 19 times Lennie Rosenbluth (1957), Larry Miller (1967, 1968), Charlie Scott (1969), Lee Dedmon (1971), Robert McAdoo (1972), Phil Ford (1975), John Kuester (1977), Dudley Bradley (1979), Sam Perkins (1981), James Worthy (1982), J.R. Reid (1989), Rick Fox (1991), Jerry Stackhouse (1994), Shammond Williams (1997), Antawn Jamison (1998), Brandan Wright (2007), Tyler Hansbrough (2008) and Joel Berry II (2016).
- Tyler Hansbrough is the only Tar Heel to earn firstteam All-Tournament honors three times.

CAROLINA'S ACC TOURNAMENT LEDGER

Record in: First Round: 1-1 Second Round: 3-1 Quarterfinals: 47-13 Semifinals: 35-17

18-17

Record as a:

Championship:

#1 seed:	51-15
#2 seed:	25-9
#3 seed:	13-8
#4 seed:	4-6
#5 seed:	4-5
#6 seed:	5-2
#7 seed:	1-2
#10 seed:	0-1
#14 seed:	1-1

Record vs:

#1 seeds:	3-9
#2 seeds:	12-7
#3 seeds:	12-7
#4 seeds:	16-8
#5 seeds:	10-8
#6 seeds:	9-6
#7 seeds:	13-4
#8 seeds:	18-0
#9 seeds:	6-0
#10 seeds:	1-0
#11 seeds:	3-0
#12 seed:	1-0

Record at:

Atlanta:	11-5
Brooklyn	4-2
Charlotte:	22-8
Greensboro:	42-20
Landover:	6-2
Raleigh:	12-11
Tampa:	3-0
Washington, D.C.	4-1
Overall Record:	104-49

1957

Frank McGuire's eventual national champions ran the table in the regular season, winning all 14 games. That year marked the first time UNC reached the conference tournament final since the 1947 Southern Conference Tournament. The Tar Heels held off Wake Forest, 61-59, in the semifinal and defeated South Carolina by 20 to earn their first ACC championship. In the semifinal, Wake Forest took a one-point lead with less than a minute to play, but National Player of the Year Lennie Rosenbluth hit a hook shot from the circle and a free throw for a three-point play and the win.

Rosenbluth made 8 of 11 shots from the floor in the championship, scored 38 points and was named MVP.

1967

The Tournament moved to the Greensboro Coliseum for the first time and was the site of Dean Smith's first title. Fittingly, Carolina won the title by sweeping its in-state rivals, beating NC State by three points, Wake Forest by 10 and Duke by nine in the title match. Larry Miller was selected MVP after scoring 25.7 points and grabbing 8.3 rebounds per game. Bobby Lewis (18.0 points, 5.0 rebounds) joined Miller on the first-team all-tournament squad.

1968

The Tournament moved again in 1968 for the first year of a three-year stay in Charlotte. UNC's semifinal game against South Carolina was a fierce battle. The Gamecocks sent the game into overtime with an 18-4 run to tie the score at 74. The Tar Heels came from behind in overtime and won on baskets by Grubar and Gerald Tuttle.

In the championship, Carolina led NC State by only five at the half, but the final tally was a lopsided 87-50 victory. Miller (25.3 points, 8.7 rebounds) became the second player ever (Len Chappell of Wake Forest) to repeat as MVP. Dick Grubar (13.3 points, 4.7 rebounds) was also a first-team selection.

The 37-point margin of victory is the largest in championship game history.

CAROLINA'S 18 ACC TOURNAMENT CHAMPIONSHIPS						
Year	Tournament Site	Championship Game Result	UNC's High Scorer	Most Valuable Player (Tournament stats)		
1957	Raleigh	North Carolina 95, South Carolina 75	Lennie Rosenbluth 38	Lennie Rosenbluth (35.3 ppg, 10.0 rpg)		
1967	Greensboro	North Carolina 82, Duke 73	Larry Miller 32	Larry Miller (25.7 ppg, 8.3 rpg)		
1968	Charlotte	North Carolina 87, N.C. State 50	Larry Miller 21	Larry Miller (25.3 ppg, 8.7 rpg)		
1969	Charlotte	North Carolina 85, Duke 74	Charles Scott 40	Charlie Scott (24.7 ppg, 5.67 rpg)		
1972	Greensboro	North Carolina 73, Maryland 64	Dennis Wuycik 24	Robert McAdoo (15.0 ppg, 7.5 rpg)		
1975	Greensboro	North Carolina 70, N.C. State 66	Phil Ford 24	Phil Ford (26.0 ppg, 10 assists)		
1977	Greensboro	North Carolina 75, Virginia 69	Phil Ford 26	John Kuester (13.5 ppg, 8 assists)		
1979	Greensboro	North Carolina 71, Duke 63	Mike O'Koren 18	Dudley Bradley (12.5 ppg, 4.0 rpg, 7 assists, 10 steals)		
1981	Landover, Md.	North Carolina 61, Maryland 60	Al Wood 19	Sam Perkins (17.7 ppg, 8.3 rpg, 5 blocks)		
1982	Greensboro	North Carolina 47, Virginia 45	James Worthy 16	James Worthy (13.3 ppg, 8.0 rpg)		
1989	Atlanta	North Carolina 77, Duke 74	J.R. Reid 14	J.R. Reid (17.0 ppg, 8.0 rpg)		
1991	Charlotte	North Carolina 96, Duke 74	Rick Fox 25	Rick Fox (17.3 ppg, 9.0 rpg, 11 assists)		
1994	Charlotte	North Carolina 73, Virginia 66	Jerry Stackhouse 14	Jerry Stackhouse (15.7 ppg, 6.7 rpg)		
1997	Greensboro	North Carolina 64, N.C. State 54	Shammond Williams 23	Shammond Williams (20.0 ppg, 15 assists)		
1998	Greensboro	North Carolina 83, Duke 68	Antawn Jamison 22	Antawn Jamison (20.7 ppg, 11.3 rpg		
2007	Tampa, Fla.	North Carolina 89, NC State 80	Wayne Ellington, Brandan Wright 16	Brandan Wright (15.7 ppg, 3.7 rpg, 6 blocks)		
2008	Charlotte	North Carolina 86, Clemson 81	Wayne Ellington 24	Tyler Hansbrough (22.0 ppg, 8.7 rpg)		
2016	Washington, D.C.	North Carolina 61, Virginia 57	Joel Berry II 19	Joel Berry II (17.0 ppg, 8 assists)		

TOURNAINE	N I
SERIES RECO	RDS
Boston College	2-1
Clemson	15-1
Duke	9-14
Florida State	5-3
Georgia Tech	4-5
Louisville	2-0
Maryland	14-3
Miami	3-1
NC State	12-4
Notre Dame	2-1
Pittsburgh	1-1
South Carolina	4-2
Syracuse	1-1
Virginia	13-4
Virginia Tech	4-0
Wake Forest	13-8
Total	104-49

1969

Carolina entered as the No. 1 seed for the third year in a row. Carolina's Charlie Scott battled Wake's Charlie Davis in the semifinals. Davis won the first half, as the Deacons led 37-29 at intermission. Scott took over in the second stanza, enabling UNC to win, 80-72. Scott and Grubar led the Tar Heels with 23 points apiece.

Carolina and Duke squared off in the championship game. The Blue Devils led by nine at halftime and the Tar Heels lost Grubar to a first-half knee injury. The second half featured one of the most memorable performances in ACC history as Scott scored 25 of his game-high 40 points on 12 of 13 shooting. Carolina won its third straight ACC title, 85-74, and Scott earned MVP honors.

1972

South Carolina's departure from the ACC left only seven teams, and Carolina received a bye into the semifinal against Duke. Four Tar Heels scored in double figures, led by Bobby Jones, who carded a doubledouble (14 points, 11 rebounds) as the Tar Heels won, 63-48.

Carolina was in the championship game for the fifth time in six years. Maryland was in the finals for the first time since 1958. Robert McAdoo (15 points, 7.5 rebounds per game) became the fifth Tar Heel in six years to earn the MVP award as Carolina held on for a 73-64 win. Dennis Wuycik (17.5 points, 5 rebounds) and George Karl (13 points, 2.5 rebounds) joined McAdoo on the all-tournament first team.

1975

The Tar Heels trailed Wake Forest in the quarterfinal by eight points with 50 seconds left. Freshman point guard Phil Ford (44 seconds to play), Mitch Kupchak (36 seconds), Walter Davis (30 seconds) and Brad Hoffman (two seconds) hit jump shots and the Deacs missed a pair of free throws to force overtime. In the extra session with the game tied at 96 Carolina took possession with 58 seconds to play. UNC went Four Corners and drew a technical against Wake Forest with 29 seconds to play for not forcing UNC to take action. Ford hit the free throw and another free throw six seconds later as Carolina triumphed, 101-100. Davis (31 points, 12 rebounds), Kupchak (16 points, 14 rebounds) and Ford (25 points) led the Tar Heels.

Clemson came back from 11 down at the half to force overtime in the semifinals. A tip-in by Kupchak gave Carolina an overtime lead it would not relinquish. Ford led UNC with 29, making 15 of 18 from the free throw line.

Ford was outstanding in the championship game against defending NCAA champion NC State. Carolina took the lead, 56-55, on a jumper by Davis with nine minutes left and then went into its delay offense. Ford hit two baskets in the next two and one-half minutes, and NC State did not score during a 5:18 stretch, leading to a 70-66 Tar Heel victory. Ford (26 points per game) was the MVP and was joined on the first-team by Kupchak (13.7 points, 13.7 rebounds). Davis netted 19 points and grabbed 7.7 rebounds over the three games.

1977

No. 1 seed Carolina met No. 7 Virginia in the finals in a rematch of the 1976 final won by the Cavaliers. Ford scored 19 points in the first half, but the Cavaliers led by one at the break. Virginia led 64-56 with 7:08 remaining, but over the next 5:03 the Tar Heels outscored the Wahoos, 15-1. Freshman Mike O'Koren and John Kuester led the final charge after Ford fouled out with 5:45 to play and Virginia still holding a 64-61 advantage. A layup by Bruce Buckley with 3:37 to play broke a 67-all tie and gave UNC the lead for good. Kuester's take-charge attitude and perfect free throw shooting earned him MVP honors after the Tar Heel title.

1979

Duke defeated UNC in the final game of the regular season to share the regular-season title, but the Tar Heels won the draw for the tournament's top seed and first-round bye. Carolina defeated Maryland, 102-79, in the semifinals, as five Tar Heels scored in double figures. Al Wood led with 19 points on 8 of 10 shooting.

Carolina beat Duke in the finals, 71-63. Dudley Bradley scored 16 points with seven steals and four assists and earned MVP honors. O'Koren had 18 points and eight rebounds and was 10 for 11 from the free throw line. The Tar Heels turned the ball over just seven times and forced 14 Duke miscues. O'Koren and Dave Colescott, who averaged 15 and 12.5 points per game in the tournament, respectively, also were first-team selections.

1981

UNC beat Wake Forest, 58-57, in the semifinal as Mike Pepper nailed a 16-foot jumper with eight seconds to play. Sam Perkins scored 18 points and pulled down 15 rebounds and James Worthy added 12 points and 11 rebounds. The Deacons led 53-46 but Pepper and Perkins each hit two baskets. The second basket by Perkins gave UNC a 56-55 lead with 4:12 to play. Alvis Rogers hit an 11-foot jumper to give Wake the lead back with 1:30 to play, but Pepper hit the game-winner with eight seconds to go.

Carolina and Maryland met in the final in the Capital Centre in Landover, Md. The game was tied seven times in the second half, but the Tar Heels went ahead for good with 2:53 to play on a Jimmy Black steal and lay-up. Wood scored twice in the final two minutes to secure a 61-60 triumph.

Perkins (17.7 points, 8.3 rebounds) became just the second freshman ever, and first since Ford, to be named MVP. Worthy (13 points, 7.7 rebounds) joined Perkins as a first-team all-tournament selection.

1982

No. 1-ranked Carolina led No. 2 Virginia, 34-31, at halftime behind Worthy's 16 points. Michael Jordan scored four of the Tar Heels' first five field goals in the second half. His fourth straight field goal, with 8:44 to play, was Carolina's last of the game. Leading 44-43 with 7:34 remaining, Carolina spread the floor and held the ball. Virginia fouled six times over the next 7:06, finally putting Matt Doherty on the foul line for 1-and-1 with 28 seconds left. Doherty hit the first for a two-point edge. Virginia turned the ball over with three seconds to play. Doherty hit two free throws and Virginia's Ralph Sampson had an uncontested dunk with one second left as Carolina prevailed, 47-45. The field goal by Sampson was the first by the Cavaliers since the 7:34 mark.

Worthy (13.3 points, 8 rebounds), Perkins (9.7 points, 7.3 rebounds) and Jordan (11.7 points, 3 rebounds) were named to the first-team alltournament team, and Worthy was named MVP.

1989

Carolina breezed to the championship game, recording a 15-point win over Georgia Tech and a 30-point rout of eighth-seeded Maryland, which had knocked off No. 1 seed NC State.

The 1989 ACC championship game was one of the most memorable and intense meetings ever between Carolina and Duke. Both teams had won regular-season games on the other's home floor.

Stifling defense by both teams led to 44 turnovers, 26 of which the Tar Heels committed. J.R. Reid had 14 points and nine rebounds and Steve Bucknall had 10 points and five assists to lead UNC. The game was tied five times in the second half and Duke led just once, with 5:28 to play. Bucknall hit a driving basket and free throw with 1:46 remaining to break a 66-all tie. Bucknall and King Rice both went 4 for 4 from the line to clinch the win.

Reid (16.0 points, 8.0 rebounds per game) won MVP honors. Senior point guard Jeff Lebo (10.7 points, 3.0 assists) joined him on the first1991

After hard-fought victories over Clemson and Virginia, the Tar Heels met a Duke team in the championship game that had swept the regular-season series from UNC. Carolina raced out to a 15-4 lead and thrashed Duke, 96-74. Rick Fox made 10 of 16 field goal attempts for 25 points and Hubert Davis netted 17. Rice had 12 points and seven assists and did not commit a turnover. Fox averaged 17.3 points and 9 rebounds over the three games and was named MVP. Davis averaged 13.7 points and hit nearly 64 percent from three-point range in the Tournament.

The win was the largest in the finals since Carolina beat NC State, 87-50, in 1968.

1994

Carolina faced Wake Forest in the semifinal in what proved to be one of the most exciting games in ACC Tournament history. Wake Forest led, 76-70, with $2{:}15$ to play, but Derrick Phelps helped cut the deficit to three with 11 seconds left. Phelps then made the first of two free throws and rebounded his own miss on the second. He fed Dante Calabria who drove the lane and hit a twisting bank shot with three seconds remaining for a tie at 81.

Carolina led 84-81 in overtime, but a three-pointer by Rusty LaRue tied the game with 39 seconds left. UNC freshman Jerry Stackhouse, the Tournament's MVP, hit the game-winner on a baseline drive with five seconds to play. Wake Forest guard Randolph Childress, who scored 31 points, just missed a long three-pointer as the clock expired.

Stackhouse had 14 points and seven rebounds and Eric Montross added 12 points and nine rebounds to lead Carolina past Virginia, 73-66, in the title game.

1997

The Tar Heels lost their first three ACC regular-season games, but rallied to go 8-0 in the second half to finish tied for second place. Carolina then swept past Virginia, Wake Forest and NC State to claim its 14th Tournament title. Junior guard Shammond Williams earned MVP honors, averaging 20.0 points and 5.0 assists.

Antawn Jamison scored 24 points and grabbed 10 rebounds and point guard Ed Cota had 11 points and 10 assists in the 78-68 quarter-final win over Virginia. Williams made eight of 11 shots, including four of seven three-pointers, in an 86-73 triumph over the Tim Duncan-led Demon Deacons in the semifinals.

In the championship game, Williams again led Carolina with 23 points, nine of which came on a trio of three-point baskets in a 2:02 span midway through the second half. Jamison added 17 points and a game-high 11 rebounds. Carolina shot 59.0 percent from the floor, the third-highest percentage ever by the winning team in an ACC final.

1998

Carolina repeated as Tournament champions for the first time since 1981-82 with victories over NC State, Maryland and Duke. Those wins avenged regular-season losses against the same three opponents. Jamison injured a muscle in the overtime win over the Terrapins in the semifinal, and was questionable for Sunday's championship game. However, Jamison was relentless against the Blue Devils, sparking UNC to a 15-point win over the nation's top-ranked team with a 22-point, 18-rebound effort that ranks as one of the finest in championship game history.

Jamison had 25 points in the opening round win over the Wolfpack. The Tar Heels trailed throughout much of the second half against Maryland, but rallied behind Shammond Williams to force overtime. Williams added 10 points in the extra stanza to lead Carolina to an 83-73 triumph.

Carolina's win over Duke in the championship game was UNC's sixth in title game matchups against the Blue Devils. The game was tied at 57 with less than 11 minutes to play, but the Tar Heels reeled off the next 13 points. Carolina finished the game shooting 54.4 percent from the floor, while Duke hit on just 32.8 percent of its field goal attempts. Williams and Vince Carter had 19 and 16 points, respectively.

2007

Carolina won its 16th ACC Tournament in 2007 in Tampa, Fla., with wins over Florida State, Boston College and NC State. Prior to 2007, the last time UNC had won both a share of the ACC regular season title and the ACC Tournament in the same season was 1982.

As the Tournament's top seed, Carolina beat No. 9 seed Florida State in the quarterfinals. Wayne Ellington scored 18 points to lead four double-figure scorers in the win over the Seminoles. Brandan Wright scored 20 points to lead the top-seeded Tar Heels to a 71-56 win over No. 4 seed Boston College in the semifinals.

All five Tar Heel starters scored in double figures as Carolina beat NC State, 89-80, in the final. Reyshawn Terry scored eight consecutive points in a late-game stretch to capture the win.

Wright was named MVP, becoming the fifth freshman and fourth Tar Heel freshman to do so. Wright joined UNC's Phil Ford (1978), Sam Perkins (1981) and Jerry Stackhouse (1994) and Duke's Jason Williams (2000) as those to accomplish the feat. Wright, Ellington and Ty Lawson made the All-ACC Tournament team, the first time three freshmen from the same team ever earned that honor.

The 2007 championship was Roy Williams' first as the Tar Heel head coach.

2008

Carolina beat Florida State, Virginia Tech and Clemson to win the 2008 ACC title, its second in a row and an ACC-record 17th overall. The Tar Heels have won back-to-back ACC Tournament titles five times — 1967-68, 1968-69, 1981-82, 1997-98 and 2007-08.

Tyler Hansbrough, Wayne Ellington and Marcus Ginyard were named to the ACC All-Tournament First Team.

Virginia Tech led most of the game in the semifinals. Ellington hit a pair of three-pointers late to tie the game before Hansbrough hit a baseline jump shot with 0.8 seconds left for a 68-66 win. Ellington made 10 of 13 shots from the floor and had 24 points in the championship game win over Clemson.

Hansbrough had 26 points and nine rebounds against the Hokies and 18 points and 11 rebounds in the finals to earn MVP honors.

2016

The Tar Heels came into the 2016 Tournament as the No. 1 seed for the 25th time overall and the seventh under head coach Roy Williams.

Carolina opened the Tournament by surrenduring the first eight points in its quarterfinal against No. 8 Pitt. The Panthers led by seven with 4:36 to play in the first half before the Tar Heels went on a 13-2 run to end the half. UNC shot 61.5 percent from the floor in the second and pulled away for an 88-71 win.

The Tar Heels dominated Notre Dame, a team that beat UNC on Feb. 6th in South Bend, in the semifinals. The 78-47 win was UNC's largest ever in the semifinals and Carolina's biggest in any ACC Tournament game since 1993. The Tar Heels led 23-22, then went on an 18-0 run to end the half. Marcus Paige led with 16 points and seven assists and Isaiah Hicks had a career-high 15 rebounds.

The top-seeded Tar Heels beat No. 2 Virginia, 61-57 to win the title, avenging a loss in the only regular-season meeting two weeks prior in Charlottesville. Tournament MVP Joel Berry II led UNC with 19 points.

The championship game was tied at 28-28 at the half and at 44-all with 8:25 to play. The Tar Heels went on a 9-2 run over the next 6:40, sparked by a three-pointer by Berry and a steal and dunk by Justin Jackson.

Berry averaged a team-high 17.0 points and was 17 for 24 from the floor, 7 for 10 from three-pointers and 10 from 10 from the free throw line over the three games en route to MVP honors.



ACC TOURNAMENT RESULTS

		SEEDS				
DATE	SITE	(UNC-OPP.)	OPPONENT	W/L	SCORE	ROUND
3/4/1954	RAL	5-4	NC State	L	51-52	Quarterfinals
3/3/1955	RAL	5-4	Wake Forest	L	82-95	Quarterfinals
3/1/1956	RAL	2-7	Virginia	W	81-77	Quarterfinals
3/2/1956	RAL	2-3	Wake Forest	L	56-77	Semifinals
3/7/1957	RAL	1-8	Clemson	W	81-61	Quarterfinals
3/8/1957	RAL	1-4	Wake Forest	W	61-59	Semifinals
3/9/1957	RAL	1-6	South Carolina	W	95-75	Championship
3/6/1958	RAL	3-6	Clemson	W	63-51	Quarterfinals
3/7/1958	RAL	3-2	NC State	W	64-58	Semifinals
3/8/1958	RAL	3-4	Maryland	L	74-86	Championship
3/5/1959	RAL	2-7	Clemson	W	93-69	Quarterfinals
3/6/1959	RAL	2-3	Duke	W	74-71	Semifinals
3/7/1959	RAL	2-1	NC State	L	56-80	Championship
3/3/1960	RAL	1-8	Virginia	W	84-63	Quarterfinals
3/4/1960	RAL	1-4	Duke	L	69-71	Semifinals
3/1/1962	RAL	4-5	South Carolina	L	55-57	Quarterfinals
2/28/1963	RAL	3-6	South Carolina	W	93-76	Quarterfinals
3/1/1963	RAL	3-2	Wake Forest	L	55-56	Semifinals
3/5/1964	RAL	5-4	South Carolina	W	80-63	Quarterfinals
3/6/1964	RAL	5-1	Duke	L	49-65	Semifinals
3/4/1965	RAL	4-5	Wake Forest	L	76-92	Quarterfinals
3/3/1966	RAL	4-5	Maryland	W	77-70	Quarterfinals
3/4/1966	RAL	4-1	Duke	W	20-21	Semifinals Quarterfinals
3/9/1967	GB0	1-8	NC State		56-53	
3/10/1967	GBO	1-5	Wake Forest	W	89-79	Semifinals
3/11/1967	GBO	1-2	Duke	W	82-73	Championship
3/7/1968	CHAR	1-8	Wake Forest	W	83-70	Quarterfinals
3/8/1968	CHAR	1-4	South Carolina	W	82-79 (OT) 87-50	Semifinals
3/9/1968	CHAR	1-3 1-8	NC State	W		Championship
	CHAR		Clemson		94-70	Quarterfinals
3/7/1969	CHAR	1-5	Wake Forest	W	80-72	Semifinals
3/8/1969	CHAR	1-3	Duke	W	85-74	Championship
2/5/1070	CHAR	2.7	Vincinia		93-95	Ougstantinala
3/5/1970 3/11/1971	GBO	2-7 1-8	Virginia Clemson	L W	76-41	Quarterfinals Quarterfinals
3/11/19/1	GBO	1-6		W	78-68	Semifinals
3/12/19/1	GBO	1-5 1-2	Virginia South Carolina			
	GBO	1-2 1-4		W	51-52	Championship
3/10/1972	GBO	1-4	Duke	W	63-48 73-64	Semifinals
3/11/1972 3/8/1973	GBO	2-7	Maryland Wake Forest	L	52-54 (OT)	Championship Quarterfinals
3/7/1974	GBO	3-6	Wake Forest	W	76-62	Quarterfinals
	GBO	3-6	Maryland	L VV		Semifinals
3/8/1974 3/6/1975	GBO	2-7	Wake Forest	w	85-105 101-100 (0T)	Quarterfinals
3/7/1975	GBO	2-7	Clemson	W	76-71 (OT)	Semifinals
3/8/1975	GBO	2-3 2-4	NC State	W	70-66	
3/5/1976	MD	1-4	Clemson	W	82-74	Championship Semifinals
3/6/1976	MD	1-4		L VV	62-67	Championship
3/4/1977	GBO	1-5	Virginia NC State	w	70-56	Semifinals
3/5/1977	GBO	1-7	Virginia	W	75-69	Championship
3/2/1978	GBO	1-5	Wake Forest	L	77-82	Semifinals
3/2/1979	GBO	1-4	Maryland	w	102-79	Semifinals
3/3/1979	GBO	1-2	Duke	w	71-63	Championship
5/5/15/5	ubo .	1-2	Duno		71-00	Onampionship
2/28/1980	GBO	2-7	Wake Forest	W	75-62	Quarterfinals
2/29/1980	GBO	2-6	Duke	Ë	61-75	Semifinals
3/5/1981	MD	2-7	NC State	w	69-54	Quarterfinals
3/6/1981	MD	2-3	Wake Forest	w	58-57	Semifinals
3/7/1981	MD	2-4	Maryland	w	61-60	Championship
3/5/1982	GBO	1-8	Georgia Tech	W	55-39	Quarterfinals
3/6/1982	GBO	1-4	NC State	W	58-46	Semifinals
3/7/1982	GBO	1-2	Virginia	W	47-45	Championship
3/11/1983	ATL	1-8	Clemson	W	105-79	Quarterfinals
3/12/1983	ATL	1-4	NC State	Ĺ	84-91 (OT)	Semifinals
3/9/1984	GBO	1-8	Clemson	W	78-66	Quarterfinals
3/10/1984	GBO	1-4	Duke	L	75-77	Semifinals
3/8/1985	ATL	2-7	Wake Forest	W	72-61 (OT)	Quarterfinals
3/9/1985	ATL	2-3	NC State	W	57-51	Semifinals
3/10/1985	ATL	2-1	Georgia Tech	L	54-57	Championship
3/7/1986	GBO	3-6	Maryland	L	75-85	Quarterfinals
3/6/1987	MD	1-8	Maryland	W	82-63	Quarterfinals
3/7/1987	MD	1-4	Virginia	W	84-82 (20T)	Semifinals
3/8/1987	MD	1-6	NC State	L	67-68	Championship
3/11/1988	GBO	1-8	Wake Forest	W	83-62	Quarterfinals
3/12/1988	GBO	1-5	Maryland	W	74-64	Semifinals
3/13/1988	GBO	1-3	Duke	L	61-65	Championship
3/10/1989	ATL	4-5	Georgia Tech	W	77-62	Quarterfinals
3/11/1989	ATL	4-8	Maryland	W	88-58	Semifinals
3/12/1989	ATL	4-2	Duke	W	77-74	Championship
3/9/1990	CHAR	4-5	Virginia	L	85-92 (OT)	Quarterfinals
3/8/1991	CHAR	2-7	Clemson	W	67-59	Quarterfinals
3/9/1991	CHAR	2-6	Virginia	W	76-71	Semifinals
3/10/1991	CHAR	2-1	Duke	W	96-74	Championship
3/13/1992	CHAR	3-6	Wake Forest	W	80-65	Quarterfinals
3/14/1992	CHAR	3-2	Florida State	W	80-76	Semifinals
3/15/1992	CHAR	3-1	Duke	L	74-94	Championship
3/12/1993	CHAR	1-8	Maryland	W	102-66	Quarterfinals
3/13/1993	CHAR	1-5	Virginia	W	74-56	Semifinals
3/14/1993	CHAR	1-6	Georgia Tech	L	75-77	Championship

DATE			SEEDS				
3/12/1994	DATE	SITE		OPPONENT	W/L	SCORE	ROUND
3/13/1994 CHAR							Quarterfinals
3/10/1995 GBO 2-7 Clemson W 78-62 Quarterfinals 3/11/1995 GBO 2-1 Wake Forest L 80.82 (OT) Championship 3/18/1995 GBO 3-6 Virginia W 78-68 Quarterfinals 3/18/1995 GBO 3-6 Virginia W 78-68 Quarterfinals 3/18/1995 GBO 3-6 Virginia W 78-68 Quarterfinals 3/18/1995 GBO 3-8 Virginia W 78-68 Quarterfinals 3/18/1995 GBO 3-8 Virginia W 78-68 Quarterfinals GBO 3/18/1997 GBO 3-8 VISTATE W 68-73 Semiffinals GBO 3/18/1998 GBO 2-3 Maryland W 33-73 (OT) Semiffinals 3/18/1998 GBO 2-3 Maryland W 33-73 (OT) Semiffinals 3/18/1998 GBO 2-1 Duke W 33-68 Championship 3/18/1999 CHAR 3-2 Maryland W 86-79 Semifinals 3/18/1999 CHAR 3-1 Duke L 73-96 Championship 3/19/2001 ATL 1-9 Clemson W 99-91 Quarterfinals 3/19/2001 ATL 1-9 Clemson W 99-91 Quarterfinals 3/19/2001 ATL 1-2 Duke L 53-79 Championship 3/18/2002 CHAR 7-2 Duke L 53-79 Championship 3/18/2003 GBO 7-2 Maryland W 84-72 Quarterfinals 3/18/2003 GBO 7-2 Maryland W 84-72 Quarterfinals 3/18/2003 GBO 7-3 Duke L 63-75 Semifinals 3/18/2003 GBO 7-3 Duke L 63-75 Semifinals 3/18/2003 GBO 7-3 Duke L 63-75 Semifinals 3/18/2000 GBO 7-3 Duke L 63-75 Semifinals 3/18/2000 CHAR 1-4 Georgia Tech L 82-83 Quarterfinals 3/18/2000 CHAR 1-4 Georgia Tech L 82-85 Championship 3/18/2003 CHAR 1-4 Georgia Tech L 82-85 Championship 3/18/2003 CHAR 1-4 Georgia Tech L 82-85 Championship 3/18/2003 CHAR 1-3 Glemson W 86-86 Championship 3/18/2001 CHAR 1-3 Glemson W 86-86 Championship 3/18/2001 CHAR 1-3 Ge							
311/1995 GBO 2-3 Wake Forest BO-B2 (OT) Championship							
3/12/1995 GBO 2-1							
3/8/1996 GBO 3-6 Clemson L 73-75 Quarterfinals 3/8/1997 GBO 3-2 Wake Forest W 86-73 Semifinals							
3071997 GB0 3-6 Wirginia W 78-68 Morter Semifinals S							
38/91997 GBO 3-2 Samifinals Semifinals Samifinals Samifi							
3661988					W		
3/19/19/19/19/19/19/19/19/19/19/19/19/19/	3/9/1997	GB0		NC State		64-54	Championship
388/1989							
375/1999							
3/19/19/19/19/19/19/19/19/19/19/19/19/19/							
3/71/1999							
3/10/2000 CHAR							
3/9/2001 ATL 1-9 Clemson W 99-81 Quarterfinals 3/10/2001 ATL 1-5 Georgia Tech W 70-63 Semifinals 3/11/2001 ATL 1-2 Duke L 53-79 Championship 3/8/2002 CHAR 7-2 Duke L 48-60 Quarterfinals 3/14/2003 GBO 7-2 Maryland W 84-72 Quarterfinals 3/15/2003 GBO 7-3 Duke L 63-75 Semifinals 3/12/2004 GBO 5-4 Georgia Tech L 82-83 Quarterfinals 3/12/2005 DC 1-9 Clemson W 88-81 Quarterfinals 3/12/2005 DC 1-5 Georgia Tech L 75-78 Semifinals 3/12/2005 DC 1-5 Georgia Tech L 75-78 Semifinals 3/12/2005 GBO 2-7 Virginia W 79-67 Quarterfinals 3/11/2006 GBO 2-3 Boston College L 82-85 Semifinals 3/9/2007 TAM 1-9 Florida State W 73-58 Quarterfinals 3/11/2007 TAM 1-10 NC State W 89-80 Championship 3/14/2008 CHAR 1-9 Florida State W 89-80 Championship 3/15/2008 CHAR 1-1 Virginia Tech W 68-66 Semifinals 3/13/2009 ATL 1-8 Virginia Tech W 68-66 Semifinals 3/13/2009 ATL 1-8 Virginia Tech W 68-66 Semifinals 3/13/2001 GBO 1-7 Georgia Tech L 58-62 First Round 3/13/2011 GBO 1-9 Miami W 61-59 Quarterfinals 3/13/2011 GBO 1-4 Clemson W 92-87 (OT) Semifinals 3/13/2011 GBO 1-4 Clemson W 92-87 (OT) Semifinals 3/13/2011 GBO 1-4 Clemson W 92-87 (OT) Semifinals 3/13/2011 GBO 3-6 Florida State L 82-85 Championship 3/13/2011 GBO 3-6 Florida State L 82-85 Championship 3/13/2011 GBO 3-6 Florida State L 82-85 Championship 3/13/2011 GBO 3-7 Maryland W 92-87 (OT) Semifinals 3/13/2011 GBO 3-7 Maryland W 92-87 (OT) Semifinals 3/13/2015 GBO 3-6 Florida State L 82-85 Championship 3/13/2015 GBO 3-6 Florida State L 82-85 Championship 3/13/2015 GBO 3-6 Florida State L 82-90 Championship 3/13/2015 GBO 3-6 Florida State L 83-93 Semif	3///1333	OHAR	J-1	Duke		73-30	Onampionship
3/10/2001 ATL 1-5 Georgia Tech W 70-63 Semifinals 3/11/2001 ATL 1-2 Duke L 53-79 Championship 3/8/2002 CHAR 7-2 Duke L 48-60 Quarterfinals 3/14/2003 GB0 7-2 Maryland W 84-72 Quarterfinals 3/15/2003 GB0 7-3 Duke L 63-75 Semifinals 3/15/2004 GB0 5-4 Georgia Tech L 82-83 Quarterfinals 3/11/2005 DC 1-9 Clemson W 88-81 Quarterfinals 3/11/2006 GB0 2-7 Virginia W 79-67 Quarterfinals 3/10/2006 GB0 2-7 Virginia W 79-67 Quarterfinals 3/10/2006 GB0 2-3 Boston College L 82-85 Semifinals 3/10/2007 TAM 1-9 Florida State W 73-58 Quarterfinals 3/10/2007 TAM 1-10 NC State W 89-80 Championship 3/14/2008 CHAR 1-9 Florida State W 82-70 Quarterfinals 3/15/2008 CHAR 1-10 NC State W 89-80 Championship 3/15/2009 ATL 1-8 Virginia Tech W 68-66 Semifinals 3/16/2009 ATL 1-8 Virginia Tech W 68-66 Semifinals 3/14/2009 ATL 1-4 Florida State L 70-73 Semifinals 3/12/2011 GB0 1-9 Miami W 61-59 Quarterfinals 3/13/2011 GB0 1-9 Miami W 61-59 Quarterfinals 3/13/2011 GB0 1-10 Quarterfinals Maryland W 85-69 Quarterfinals 3/13/2012 ATL 1-8 Maryland W 85-69 Quarterfinals 3/13/2013 GB0 3-6 Florida State L 70-73 Semifinals 3/13/2013 GB0 3-6 Florida State L 82-85 Championship 3/13/2013 GB0 3-6 Florida State L 82-85 Championship 3/13/2013 GB0 3-6 Florida State L 82-85 Championship 3/13/2013 GB0 3-6 Florida State L 82-85 Championship 3/13/2013 GB0 3-6 Florida State L 82-85 Championship 3/13/2013 GB0 3-6 Florida State L 82-85 Championship 3/13/2013 GB0 3-6 Florida State L 82-85 Championship 3/13/2013 GB0 3-6 Florida State L 82-85 Championship 3/13/2015 GB0 5-1 Wirginia W 71-60 Quarterfinals 3/13/2015 GB0 5-1 Wirginia W	3/10/2000	CHAR		Wake Forest	L	52-58	Quarterfinals
3/11/2001 ATL 1-2 Duke L 48-60 Quarterfinals 3/14/2003 GBO 7-2 Maryland W 84-72 Quarterfinals 3/14/2003 GBO 7-3 Duke L 63-75 Semifinals 3/11/2005 DC 1-9 Clemson W 88-81 Quarterfinals 3/11/2005 DC 1-5 Georgia Tech L 82-83 Quarterfinals 3/11/2005 DC 1-5 Georgia Tech L 75-78 Semifinals 3/11/2005 DC 1-5 Georgia Tech L 75-78 Semifinals 3/11/2006 GBO 2-7 Virginia W 79-67 Quarterfinals 3/11/2006 GBO 2-7 Virginia W 79-67 Quarterfinals 3/11/2006 GBO 2-3 Boston College L 82-85 Semifinals 3/11/2007 TAM 1-9 Florida State W 73-58 Quarterfinals 3/11/2007 TAM 1-10 NC State W 89-80 Championship 3/14/2008 CHAR 1-4 Virginia Tech W 68-66 Semifinals 3/15/2008 CHAR 1-4 Virginia Tech W 68-66 Semifinals 3/15/2008 ATL 1-4 Florida State W 86-81 Championship 3/13/2009 ATL 1-8 Virginia Tech W 68-66 Semifinals 3/13/2009 ATL 1-8 Virginia Tech W 61-59 Quarterfinals 3/12/2011 GBO 1-9 Miami W 61-59 Quarterfinals 3/12/2011 GBO 1-2 Duke L 58-75 Championship 3/12/2011 GBO 1-2 Duke L 58-75 Championship 3/13/2001 ATL 1-8 Maryland W 85-69 Quarterfinals 3/13/2011 GBO 1-2 Duke L 58-75 Championship 3/15/2013 GBO 3-6 Florida State W 83-60 Quarterfinals 3/11/2015 GBO 3-6 Florida State W 83-69 Quarterfinals 3/11/2015 GBO 3-7 Maryland W 79-76 Semifinals 3/11/2015 GBO 3-6 Florida State W 83-69 Quarterfinals 3/11/2015 GBO 3-1 Miami L 77-87 Championship 3/14/2015 GBO 3-1 Miami L 77-87 Championship 3/14/2016 GBO 5-1 Wirginia Tech W 88-71 Quarterfinals 3/11/2016 DC 1-8 Pitt W 88-71 Quarterfinals 3/11/2016 DC 1-8 Pitt W 88-71 Quarterfinals 3/11/2016 DC 1-8 Pitt W 88-71 Quarterfinals 3/11/2016 DC 1-8 Pitt W 88-	3/9/2001	ATL	1-9	Clemson	W	99-81	Quarterfinals
3/18/2002							
3/14/2003 GBO 7-2							
3/15/2003 GBO 7-3 Duke							
3/12/2004 GBO 5-4 Georgia Tech L 82-83 Quarterfinals 3/11/2005 DC 1-9 Clemson W 88-81 Quarterfinals 3/11/2006 GBO 2-7 Virginia W 79-67 Quarterfinals 3/11/2006 GBO 2-3 Boston College L 82-85 Semifinals 3/11/2007 TAM 1-9 Florida State W 73-58 Quarterfinals 3/11/2007 TAM 1-10 NC State W 89-80 Championship 3/14/2008 CHAR 1-9 Florida State W 82-70 Quarterfinals 3/15/2008 CHAR 1-9 Florida State W 82-70 Quarterfinals 3/15/2008 CHAR 1-3 Clemson W 86-86 Semifinals 3/13/2009 ATL 1-8 Virginia Tech W 79-76 Quarterfinals 3/13/2009 ATL 1-8 Virginia Tech W 79-76 Quarterfinals 3/14/2009 ATL 1-4 Florida State L 70-73 Semifinals 3/11/2011 GBO 1-9 Miami W 61-59 Quarterfinals 3/12/2011 GBO 1-9 Miami W 61-59 Quarterfinals 3/13/2011 GBO 1-2 Duke L 58-75 Championship 3/10/2012 ATL 1-8 Maryland W 85-69 Quarterfinals 3/10/2012 ATL 1-8 Maryland W 85-69 Quarterfinals 3/11/2013 GBO 3-6 Florida State L 82-85 Championship 3/11/2013 GBO 3-7 Maryland W 85-69 Quarterfinals 3/11/2013 GBO 3-7 Maryland W 85-69 Quarterfinals 3/11/2013 GBO 3-7 Maryland W 85-69 Quarterfinals 3/11/2013 GBO 3-7 Maryland W 79-76 Semifinals 3/11/2014 GBO 5-12 Boston College W 81-63 Quarterfinals 3/11/2015 GBO 5-12 Boston College W 81-63 Quarterfinals 3/11/2015 GBO 5-12 Boston College W 81-63 Quarterfinals 3/11/2016 GBO 5-8 Pitt W 88-71 Quarterfinals 3/11/2016 GBO 5-8 Pitt W 88-71 Quarterfinals 3/11/2016 GBO 6-10 Notro Dame W 78-56 Guarterfinals 3/1							
3/11/2005 DC 1-9 Clemson W 88-81 Quarterfinals 3/12/2005 DC 1-5 Georgia Tech L 75-78 Semifinals 3/12/2006 GBO 2-7 Virginia W 79-67 Quarterfinals 3/11/2006 GBO 2-3 Boston College L 82-85 Semifinals 3/11/2007 TAM 1-9 Florida State W 73-58 Quarterfinals 3/11/2007 TAM 1-10 NC State W 89-80 Championship 3/14/2008 CHAR 1-9 Florida State W 89-80 Championship 3/14/2008 CHAR 1-9 Florida State W 89-80 Championship 3/15/2008 CHAR 1-3 Clemson W 86-81 Championship 3/15/2008 CHAR 1-3 Clemson W 86-81 Championship S/15/2008 CHAR 1-3 Clemson W 86-81 Championship S/11/2009 ATL 1-4 Florida State L 70-73 Semifinals S/11/2010 GBO 10-7 Georgia Tech L 58-62 First Round S/11/2011 GBO 1-9 Miami W 61-59 Quarterfinals S/11/2011 GBO 1-4 Clemson W 92-87 (OT) Semifinals S/13/2011 GBO 1-2 Duke L 58-75 Championship S/13/2011 GBO 1-2 Duke L 58-75 Championship S/11/2012 ATL 1-5 NC State W 69-67 Semifinals S/11/2012 ATL 1-5 NC State W 69-67 Semifinals S/11/2013 GBO 3-6 Florida State L 82-85 Championship S/11/2013 GBO 3-1 Miami L 77-87 Championship S/11/2013 GBO 3-1 Miami L 77-87 Championship S/11/2015 GBO 5-12 Boston College W 81-63 Second Round S/11/2015 GBO 5-12 Boston College W 81-63 Second Round S/11/2016 DC 1-8 Pitt W 88-71 Quarterfinals S/11/2016 DC 1-8 Pitt W 88-71 Quarterfinals S/11/2018 BKLN 6-1 Virginia W 78-53 Quarterfinals S/11/2018 BKLN 6-1 Virginia W 61-57 Championship S/11/2018 BKLN 6-1 Virginia W 78-54 Semifinals S/11/2018 BKLN 6-1 Virginia W 78-55 First Round S/11/2019 CHAR 2-7 Louisville W 78-56 First Round S/11/2019 GBO 6-3 Virginia Tech W 78-56 First Round S/11/2020 GBO 4-61 Vir							
3/12/2005 DC							
3/10/2006 GBO 2-7 Virginia W 79-67 Quarterfinals 3/11/2006 GBO 2-3 Boston College L 82-85 Semifinals Semifinals 3/10/2007 TAM 1-9 Florida State W 73-58 Quarterfinals 3/11/2007 TAM 1-10 NC State W 89-80 Championship S714/2008 CHAR 1-4 Virginia Tech W 68-66 Semifinals S715/2008 CHAR 1-4 Virginia Tech W 68-66 Semifinals S715/2008 CHAR 1-3 Clemson W 86-81 Championship S713/2009 ATL 1-8 Virginia Tech W 79-76 Quarterfinals S714/2009 ATL 1-4 Florida State L 70-73 Semifinals S714/2010 GBO 10-7 Georgia Tech L 58-62 First Round S712/2011 GBO 1-9 Miami W 61-59 Quarterfinals S712/2011 GBO 1-2 Duke L 58-75 Championship S712/2011 GBO 1-2 Duke L 58-75 Championship S712/2012 ATL 1-8 Maryland W 85-69 Quarterfinals S711/2012 ATL 1-5 NC State W 69-67 Semifinals S711/2012 ATL 1-5 NC State W 69-67 Semifinals S715/2013 GBO 3-6 Florida State L 82-85 Championship S715/2013 GBO 3-6 Florida State L 82-85 Championship S716/2013 GBO 3-1 Miami L 77-87 Championship S711/2013 GBO 3-1 Miami L 77-80 Quarterfinals S711/2015 GBO 5-12 Boston College W 81-63 Second Round S711/2015 GBO 5-12 Boston College W 81-63 Second Round S711/2015 GBO 5-12 Boston College W 81-63 Second Round S711/2015 GBO 5-12 Boston College W 81-63 Second Round S711/2015 GBO 5-12 Boston College W 81-63 Second Round S711/2015 GBO 5-12 Boston College W 81-63 Second Round S711/2015 GBO 5-12 Boston College W 81-63 Second Round S711/2015 GBO 5-12 Boston College W 81-63 Second Round S711/2015 GBO 5-12 Boston College W 81-63 Second Round S711/2015 GBO 5-12 Boston College W 81-63 Second Round S711/2016 DC 1-8 Pitt W 83-71 Quarterfinals S711/2018 BKLN							
3/9/2007 TAM 1-9 Florida State W 73-58 Semifinals SA/10/2007 TAM 1-4 Boston College W 71-56 Semifinals SA/11/2007 TAM 1-10 NC State W 89-80 Championship SA/14/2008 CHAR 1-9 Florida State W 82-70 Quarterfinals SA/15/2008 CHAR 1-4 Virginia Tech W 68-66 Semifinals SA/15/2008 CHAR 1-3 Clemson W 86-81 Championship SA/13/2009 ATL 1-8 Virginia Tech W 79-76 Quarterfinals SA/14/2009 ATL 1-4 Florida State L 70-73 Semifinals SA/14/2010 GB0 10-7 Georgia Tech L 58-62 First Round SA/12/2011 GB0 1-9 Miami W 61-59 Quarterfinals SA/13/2011 GB0 1-9 Miami W 61-59 Quarterfinals SA/13/2011 GB0 1-2 Duke L 58-75 Championship SA/13/2012 ATL 1-8 Maryland W 85-69 Quarterfinals SA/10/2012 ATL 1-5 NC State W 69-67 Semifinals SA/11/2013 GB0 3-6 Florida State W 83-62 Quarterfinals SA/16/2013 GB0 3-7 Maryland W 83-62 Quarterfinals SA/16/2013 GB0 3-7 Maryland W 79-76 Semifinals SA/16/2013 GB0 3-7 Maryland W 79-76 Championship SA/11/2015 GB0 3-1 Miami L 77-87 Championship SA/11/2015 GB0 3-1 Miami L 77-80 Quarterfinals SA/11/2015 GB0 5-1 Virginia W 71-67 Semifinals SA/11/2015 GB0 5-1 Virginia W 71-67 Semifinals SA/11/2015 GB0 5-1 Virginia W 71-67 Semifinals SA/11/2016 DC 1-8 Pitt W SA-79 Second Round SA/12/2016 DC SA-74 Semifinals SA/12/2017 SKLN							
3/10/2007 TAM 1-4 Boston College W 71-56 Semifinals 3/11/2007 TAM 1-10 NC State W 89-80 Championship SA/14/2008 CHAR 1-9 Florida State W 82-70 Quarterfinals 3/15/2008 CHAR 1-4 Virginia Tech W 86-86 Semifinals SA/15/2008 CHAR 1-3 Clemson W 86-81 Championship SA/13/2009 ATL 1-8 Virginia Tech W 79-76 Quarterfinals SA/14/2009 ATL 1-4 Florida State L 70-73 Semifinals SA/14/2010 GBO 10-7 Georgia Tech L 58-62 First Round SA/12/2011 GBO 1-9 Miami W 61-59 Quarterfinals SA/12/2011 GBO 1-2 Duke L 58-75 Championship SA/13/2011 GBO 1-2 Duke L 58-75 Championship SA/13/2012 ATL 1-8 Maryland W 85-69 Quarterfinals SA/11/2012 ATL 1-5 NC State W 69-67 Semifinals SA/11/2012 ATL 1-3 Florida State L 82-85 Championship SA/15/2013 GBO 3-6 Florida State L 82-85 Championship SA/15/2013 GBO 3-7 Maryland W 79-76 Quarterfinals SA/17/2013 GBO 3-1 Miami L 77-87 Championship SA/14/2014 GBO 4-5 Pitt L 75-80 Quarterfinals SA/14/2015 GBO 5-1 Disson College W 71-67 Semifinals SA/14/2015 GBO 5-1 Virginia W 71-67 Semifinals SA/14/2015 GBO 5-1 Virginia W 71-67 Semifinals SA/14/2015 GBO 5-1 Virginia W 71-67 Semifinals SA/14/2015 GBO 5-1 Virginia W 71-67 Semifinals SA/14/2015 GBO 5-1 Virginia W 71-67 Semifinals SA/14/2015 GBO 5-1 Virginia W 71-67 Semifinals SA/14/2015 GBO 5-1 Virginia W 78-47 Semifinals SA/14/2016 GBO 5-1 Virginia W 78-55 Second Round SA/14/2016 GBO 5-1 Virginia W 78-55 Second Round SA/14/2016 GBO SA/14 Notre Dame W 78-56 Semifinals SA/14/2019 CHAR 2-7 Louisville W 78-56 First Round SA/14/2019 CHAR 2-7 Louisville W 78-56 First Round SA/14/2019 CHAR 2-7 Louisville W 78-56 First Round SA/14/20				Boston College			
3/11/2007 TAM 1-10 NC State W 89-80 Championship 3/14/2008 CHAR 1-9 Florida State W 82-70 Quarterfinals 3/15/2008 CHAR 1-4 Virginia Tech W 68-66 Semifinals 3/16/2008 CHAR 1-3 Clemson W 86-81 Championship 3/13/2009 ATL 1-8 Virginia Tech W 79-76 Quarterfinals 3/14/2009 ATL 1-4 Florida State L 70-73 Semifinals 3/14/2009 ATL 1-4 Florida State L 70-73 Semifinals 3/11/2011 GBO 1-9 Miami W 61-59 Quarterfinals 3/12/2011 GBO 1-9 Miami W 92-87 (OT) Semifinals 3/13/2011 GBO 1-2 Duke L 58-75 Championship 3/19/2012 ATL 1-8 Maryland W 85-69 Quarterfinals 3/10/2012 ATL 1-8 Maryland W 85-69 Quarterfinals 3/11/2012 ATL 1-3 Florida State L 82-85 Championship 3/15/2013 GBO 3-6 Florida State L 82-85 Championship 3/15/2013 GBO 3-7 Maryland W 79-76 Semifinals 3/11/2014 GBO 4-5 Pitt L 75-80 Quarterfinals 3/11/2015 GBO 3-1 Miami L 77-87 Championship 3/14/2014 GBO 4-5 Pitt L 75-80 Quarterfinals 3/12/2015 GBO 5-1 Virginia W 71-67 Semifinals 3/13/2015 GBO 5-1 Virginia W 71-67 Semifinals 3/14/2015 DC 1-4 Notre Dame L 82-90 Championship 3/14/2016 DC 1-4 Notre Dame U 8-71 Championship 3/14/2016 DC 1-4 Notre Dame W 78-55 Quarterfinals 3/14/2017 BKLN 1-5 Duke L 83-93 Second Round 3/12/2016 GBO 14-11 Virginia L 63-71 Championship 3/14/2019 CHAR 2-7 Louisville W 78-56 First Round 3/14/2010 GBO 14-11 Virginia Tech W 78-56 First Round 3/11/2020 GBO 14-11 Virginia Tech W							
3/14/2008							
3/15/2008							
3/16/2008							
3/13/2009 ATL 1-8 Virginia Tech W 79-76 Quarterfinals 3/14/2009 ATL 1-4 Florida State L 70-73 Semifinals 3/14/2010 GBO 10-7 Georgia Tech L 58-62 First Round 3/11/2011 GBO 1-9 Miami W 61-59 Quarterfinals 3/12/2011 GBO 1-4 Clemson W 92-87 (OT) Semifinals 3/13/2011 GBO 1-2 Duke L 58-75 Championship 3/13/2012 ATL 1-8 Maryland W 85-69 Quarterfinals 3/10/2012 ATL 1-8 Maryland W 85-69 Quarterfinals 3/11/2012 ATL 1-5 NC State W 69-67 Semifinals 3/11/2012 ATL 1-3 Florida State L 82-85 Championship 3/15/2013 GBO 3-6 Florida State W 83-62 Quarterfinals 3/16/2013 GBO 3-7 Maryland W 79-76 Semifinals 3/11/2013 GBO 3-7 Miami L 77-87 Championship 3/14/2014 GBO 4-5 Pitt L 75-80 Quarterfinals 3/11/2015 GBO 5-1 Boston College W 81-63 Second Round 3/12/2015 GBO 5-1 Virginia W 71-67 Semifinals 3/13/2015 GBO 5-1 Virginia W 71-67 Semifinals 3/14/2016 GBO 5-3 Notre Dame L 82-90 Championship 3/14/2016 DC 1-8 Pitt W 88-71 Quarterfinals 3/12/2016 BKLN 1-9 Miami W 78-53 Quarterfinals 3/12/2018 BKLN 6-1 Virginia L 63-71 Championship 3/14/2019 CHAR 2-7 Louisville W 78-56 First Round 3/12/2020 GBO 14-11 Vi				8			
3/11/2010 GBO 10-7 Georgia Tech L 58-62 First Round 3/11/2011 GBO 1-9 Miami W 61-59 Quarterfinals 3/12/2011 GBO 1-4 Clemson W 92-87 (OT) Semifinals 3/13/2011 GBO 1-2 Duke L 58-75 Championship 3/13/2011 GBO 1-2 Duke L 58-75 Championship 3/13/2012 ATL 1-8 Maryland W 85-69 Quarterfinals 3/10/2012 ATL 1-5 NC State W 69-67 Semifinals 3/11/2012 ATL 1-3 Florida State L 82-85 Championship 3/15/2013 GBO 3-6 Florida State W 83-62 Quarterfinals 3/16/2013 GBO 3-7 Maryland W 79-76 Semifinals 3/16/2013 GBO 3-7 Maryland W 79-76 Semifinals 3/17/2013 GBO 3-1 Miami L 77-87 Championship 3/14/2014 GBO 4-5 Pitt L 75-80 Quarterfinals 3/11/2015 GBO 5-12 Boston College W 81-63 Second Round 3/12/2015 GBO 5-1 Virginia W 70-60 Quarterfinals 3/13/2015 GBO 5-1 Virginia W 71-67 Semifinals 3/14/2015 GBO 5-1 Virginia W 71-67 Semifinals 3/14/2015 GBO 5-1 Virginia W 71-67 Semifinals 3/14/2015 GBO 5-1 Virginia W 71-67 Semifinals 3/12/2016 DC 1-8 Pitt W 88-71 Quarterfinals 3/12/2016 DC 1-8 Pitt W 88-71 Quarterfinals 3/12/2016 DC 1-2 Virginia W 78-47 Semifinals 3/12/2016 DC 1-2 Notre Dame W 78-47 Semifinals 3/12/2016 DC 1-2 Notre Dame W 78-55 Quarterfinals 3/12/2018 BKLN 1-5 Duke L 83-93 Semifinals 3/12/2018 BKLN 6-1 Space W 78-59 Second Round 3/12/2018 BKLN 6-1 Virginia L 63-71 Championship 3/14/2019 CHAR 2-7 Louisville W 83-70 Quarterfinals 3/12/2019 CHAR 2-7 Louisville W 78-56 First Round 3/12/2019 CHAR 2-7 Louisville W 78-56 First Round 3/12/2019 GBO 6-3 Virginia Tech W 81-73 Quarterfinals Second Round 3/12/2010 GBO 6-3 Virginia Tech W 81-73 Quarterfinals Second Round 3/12/2010 GBO 6-3 Virginia Tech W 81-73 Quarterfinals Second Round 3/12/2010 GBO 6-3 Virginia Tech W 81-73 Quarterfinals Second Round 3/12/2012 GBO 6-3 Virginia Tech W 81-73 Quarterfinals Second Round 3/12/2012 GBO 6-3 Virginia Tech W 81-73 Quarterfinals Second Round 3/12/2012 GBO 6-3 Virginia Tech W 81-73 Quarterfinals Second Round 3/12/2012 GBO 6-3 Virginia Tech W 81-73 Quarterfinals 3/1							
3/11/2011 GBO	3/14/2009	ATL	1-4	Florida State	L	70-73	Semifinals
3/11/2011 GBO							
3/13/2011 GBO							
3/13/2011 GBO 1-2 Duke L 58-75 Championship 3/9/2012 ATL 1-8 Maryland W 85-69 Quarterfinals 3/10/2012 ATL 1-5 NC State W 69-67 Semifinals 3/11/2012 ATL 1-3 Florida State L 82-85 Championship 3/15/2013 GBO 3-6 Florida State W 83-62 Quarterfinals 3/16/2013 GBO 3-7 Maryland W 79-76 Semifinals 3/17/2013 GBO 3-7 Maryland W 79-76 Semifinals 3/17/2013 GBO 3-1 Miami L 77-87 Championship 3/14/2014 GBO 4-5 Pitt L 75-80 Quarterfinals 3/11/2015 GBO 5-12 Boston College W 81-63 Second Round S/12/2015 GBO 5-4 Louisville W 70-60 Quarterfinals 3/13/2015 GBO 5-1 Virginia W 71-67 Semifinals 3/14/2015 GBO 5-3 Notre Dame L 82-90 Championship 3/14/2016 DC 1-8 Pitt W 88-71 Quarterfinals 3/11/2016 DC 1-4 Notre Dame W 78-47 Semifinals 3/12/2016 DC 1-2 Virginia W 78-53 Quarterfinals 3/19/2017 BKLN 1-9 Miami W 78-53 Quarterfinals 3/19/2018 BKLN 6-1 Syracuse W 78-65 Quarterfinals 3/19/2018 BKLN 6-1 Virginia L 63-71 Championship 3/14/2019 CHAR 2-7 Louisville W 83-70 Quarterfinals 3/15/2019 CHAR 2-7 Louisville W 83-70 Quarterfinals 3/15/2019 CHAR 2-7 Louisville W 83-70 Quarterfinals 3/15/2019 CHAR 2-7 Louisville W 83-70 Quarterfinals 3/10/2020 GBO 14-11 Virginia Tech W 78-56 First Round 3/11/2020 GBO 6-3 Virginia Tech W 81-73 Quarterfinals Second Round 3/11/2021 GBO 6-3 Virginia Tech W 81-73 Quarterfinals Second Round 3/11/2021 GBO 6-3 Virginia Tech W 81-73 Quarterfinals Second Round 3/11/2021 GBO 6-3 Virginia Tech W 81-73 Quarterfinals Second Round 3/11/2021 GBO 6-3 Virginia Tech W 81-73 Quarterfinals Second Round 3/11/2021 GBO 6-3 Virginia Tech W 81-73 Quarterfinals 3/11/2021 GBO 6-3 Virginia Tech W 81-73							
3/9/2012 ATL 1-8 Maryland W 85-69 Quarterfinals 3/10/2012 ATL 1-5 NC State W 69-67 Semifinals 3/11/2012 ATL 1-5 NC State W 69-67 Semifinals 3/15/2013 GBO 3-6 Florida State W 83-62 Quarterfinals 3/16/2013 GBO 3-7 Maryland W 79-76 Semifinals 3/14/2014 GBO 3-1 Miami L 77-87 Championship 3/14/2015 GBO 4-5 Pitt L 75-80 Quarterfinals 3/12/2015 GBO 5-12 Boston College W 81-63 Second Round 3/13/2015 GBO 5-1 Boston College W 81-63 Second Round 3/14/2015 GBO 5-4 Louisville W 70-60 Quarterfinals 3/10/2016 DC 1-8 Pitt W 88-71 Quarterfinals							
3/10/2012 ATL 1-5 NC State W 69-67 Semifinals 3/11/2012 ATL 1-3 Florida State L 82-85 Championship 3/15/2013 GBO 3-6 Florida State W 83-62 Quarterfinals 3/16/2013 GBO 3-7 Maryland W 79-76 Semifinals 3/17/2013 GBO 3-1 Miami L 77-87 Championship 3/11/2014 GBO 4-5 Pitt L 75-80 Quarterfinals 3/11/2015 GBO 5-12 Boston College W 81-63 Second Round 3/12/2015 GBO 5-1 Virginia W 70-60 Quarterfinals 3/13/2015 GBO 5-1 Virginia W 71-67 Semifinals 3/10/2016 DC 1-8 Pitt W 88-71 Quarterfinals 3/12/2016 DC 1-8 Pitt W 88-71 Quarterfinals							
3/11/2012 ATL 1-3 Florida State L 82-85 Championship 3/15/2013 GBO 3-6 Florida State W 83-62 Quarterfinals 3/16/2013 GBO 3-7 Maryland W 79-76 Semifinals 3/17/2013 GBO 3-1 Miami L 77-87 Championship 3/14/2014 GBO 4-5 Pitt L 75-80 Quarterfinals 3/12/2015 GBO 5-12 Boston College W 81-63 Second Round 3/13/2015 GBO 5-1 Virginia W 70-60 Quarterfinals 3/14/2015 GBO 5-1 Virginia W 71-67 Semifinals 3/14/2015 GBO 5-1 Virginia W 70-60 Quarterfinals 3/10/2016 DC 1-8 Pitt W 88-71 Quarterfinals 3/11/2016 DC 1-4 Notre Dame W 78-47 Semifinals		ATI					
3/16/2013 GBO 3-7 Maryland W 79-76 Semifinals 3/17/2013 GBO 3-1 Miami L 77-87 Championship 3/14/2014 GBO 4-5 Pitt L 75-80 Quarterfinals 3/11/2015 GBO 5-12 Boston College W 81-63 Second Round 3/12/2015 GBO 5-4 Louisville W 70-60 Quarterfinals 3/13/2015 GBO 5-1 Virginia W 71-67 Semifinals 3/14/2015 GBO 5-3 Notre Dame L 82-90 Championship 3/10/2016 DC 1-8 Pitt W 88-71 Quarterfinals 3/12/2016 DC 1-4 Notre Dame W 78-47 Semifinals 3/12/2016 DC 1-2 Virginia W 61-57 Championship 3/12/2017 BKLN 1-9 Miami W 78-53 Quarterfinals			1-8	Maryland	W	85-69	Quarterfinals
3/17/2013 GBO 3-1 Miami L 77-87 Championship 3/14/2014 GBO 4-5 Pitt L 75-80 Quarterfinals 3/12/2015 GBO 5-12 Boston College W 81-63 Second Round 3/12/2015 GBO 5-4 Louisville W 70-60 Quarterfinals 3/13/2015 GBO 5-1 Virginia W 71-67 Semifinals 3/14/2015 GBO 5-3 Notre Dame L 82-90 Championship 3/10/2016 DC 1-8 Pitt W 88-71 Quarterfinals 3/12/2016 DC 1-4 Notre Dame W 78-47 Semifinals 3/12/2016 DC 1-4 Notre Dame W 78-47 Semifinals 3/12/2016 DC 1-4 Notre Dame W 78-47 Semifinals 3/10/2017 BKLN 1-5 Duke L 83-93 Quarterfinals	3/10/2012	ATL	1-8 1-5	Maryland NC State	W	85-69 69-67	Quarterfinals Semifinals
3/14/2014 GBO 4-5 Pitt L 75-80 Quarterfinals	3/10/2012 3/11/2012	ATL ATL GBO	1-8 1-5 1-3 3-6	Maryland NC State Florida State	W W L	85-69 69-67 82-85 83-62	Quarterfinals Semifinals Championship
3/11/2015 GBO 5-12 Boston College W 81-63 Second Round 3/12/2015 GBO 5-4 Louisville W 70-60 Quarterfinals 3/13/2015 GBO 5-1 Virginia W 71-67 Semifinals 3/14/2015 GBO 5-3 Notre Dame L 82-90 Championship 3/10/2016 DC 1-8 Pitt W 88-71 Quarterfinals 3/11/2016 DC 1-4 Notre Dame W 78-47 Semifinals 3/12/2016 DC 1-4 Notre Dame W 78-47 Semifinals 3/12/2016 DC 1-2 Virginia W 61-57 Championship 3/12/2017 BKLN 1-9 Miami W 78-53 Quarterfinals 3/10/2017 BKLN 1-5 Duke L 83-93 Semifinals 3/10/2018 BKLN 6-11 Syracuse W 78-59 Second Round 3/12/2018 BKLN 6-2 Duke W 74-69 Semifinals 3/9/2018 BKLN 6-2 Duke W 74-69 Semifinals 3/10/2018 BKLN 6-1 Virginia L 63-71 Championship 3/14/2019 CHAR 2-7 Louisville W 83-70 Quarterfinals 3/10/2020 GBO 14-11 Virginia Tech W 78-56 First Round 3/11/2020 GBO 14-6 Syracuse L 53-81 Second Round 3/11/2021 GBO 6-3 Virginia Tech W 81-73 Quarterfinals	3/10/2012 3/11/2012 3/15/2013 3/16/2013	ATL ATL GBO GBO	1-8 1-5 1-3 3-6 3-7	Maryland NC State Florida State Florida State Maryland	W W L W	85-69 69-67 82-85 83-62 79-76	Quarterfinals Semifinals Championship Quarterfinals Semifinals
3/12/2015 GBO 5-4 Louisville W 70-60 Quarterfinals 3/13/2015 GBO 5-1 Virginia W 71-67 Semifinals 3/14/2015 GBO 5-3 Notre Dame L 82-90 Championship 3/10/2016 DC 1-8 Pitt W 88-71 Quarterfinals 3/11/2016 DC 1-4 Notre Dame W 78-47 Semifinals 3/12/2016 DC 1-2 Virginia W 61-57 Championship 3/9/2017 BKLN 1-9 Miami W 78-53 Quarterfinals 3/10/2017 BKLN 1-5 Duke L 83-93 Semifinals 3/10/2018 BKLN 6-11 Syracuse W 78-59 Second Round 3/9/2018 BKLN 6-2 Duke W 74-69 Semifinals 3/10/2018 BKLN 6-1 Virginia L 63-71 Championship	3/10/2012 3/11/2012 3/15/2013 3/16/2013 3/17/2013	ATL ATL GBO GBO GBO	1-8 1-5 1-3 3-6 3-7 3-1	Maryland NC State Florida State Florida State Maryland Miami	W W L W W	85-69 69-67 82-85 83-62 79-76 77-87	Quarterfinals Semifinals Championship Quarterfinals Semifinals Championship
3/13/2015 GBO 5-1 Virginia W 71-67 Semifinals 3/14/2015 GBO 5-3 Notre Dame L 82-90 Championship 3/10/2016 DC 1-8 Pitt W 88-71 Quarterfinals 3/11/2016 DC 1-4 Notre Dame W 78-47 Semifinals 3/12/2016 DC 1-2 Virginia W 61-57 Championship 3/9/2017 BKLN 1-9 Miami W 78-53 Quarterfinals 3/10/2018 BKLN 1-5 Duke L 83-93 Semifinals 3/9/2018 BKLN 6-11 Syracuse W 78-59 Second Round 3/9/2018 BKLN 6-3 Miami W 82-65 Quarterfinals 3/10/2018 BKLN 6-1 Virginia L 63-71 Championship 3/15/2019 CHAR 2-7 Louisville W 83-70 Quarterfinals <tr< td=""><td>3/10/2012 3/11/2012 3/15/2013 3/16/2013 3/17/2013 3/14/2014</td><td>ATL ATL GBO GBO GBO GBO</td><td>1-8 1-5 1-3 3-6 3-7 3-1 4-5</td><td>Maryland NC State Florida State Florida State Maryland Miami Pitt</td><td>W W L W W L</td><td>85-69 69-67 82-85 83-62 79-76 77-87</td><td>Quarterfinals Semifinals Championship Quarterfinals Semifinals Championship Quarterfinals</td></tr<>	3/10/2012 3/11/2012 3/15/2013 3/16/2013 3/17/2013 3/14/2014	ATL ATL GBO GBO GBO GBO	1-8 1-5 1-3 3-6 3-7 3-1 4-5	Maryland NC State Florida State Florida State Maryland Miami Pitt	W W L W W L	85-69 69-67 82-85 83-62 79-76 77-87	Quarterfinals Semifinals Championship Quarterfinals Semifinals Championship Quarterfinals
3/14/2015 GBO 5-3 Notre Dame L 82-90 Championship 3/10/2016 DC 1-8 Pitt W 88-71 Quarterfinals 3/12/2016 DC 1-4 Notre Dame W 78-47 Semifinals 3/12/2016 DC 1-2 Virginia W 61-57 Championship 3/9/2017 BKLN 1-9 Miami W 78-53 Quarterfinals 3/10/2018 BKLN 1-5 Duke L 83-93 Semifinals 3/7/2018 BKLN 6-11 Syracuse W 78-59 Second Round 3/8/2018 BKLN 6-2 Duke W 74-69 Semifinals 3/10/2018 BKLN 6-2 Duke W 74-69 Semifinals 3/10/2018 BKLN 6-1 Virginia L 63-71 Championship 3/14/2019 CHAR 2-7 Louisville W 83-70 Quarterfinals	3/10/2012 3/11/2012 3/15/2013 3/16/2013 3/17/2013 3/14/2014 3/11/2015	ATL ATL GBO GBO GBO GBO GBO	1-8 1-5 1-3 3-6 3-7 3-1 4-5 5-12	Maryland NC State Florida State Florida State Maryland Miami Pitt Boston College	W W L W W L	85-69 69-67 82-85 83-62 79-76 77-87 75-80 81-63	Quarterfinals Semifinals Championship Quarterfinals Semifinals Championship Quarterfinals Second Round
3/10/2016 DC 1-8 Pitt W 88-71 Quarterfinals 3/11/2016 DC 1-4 Notre Dame W 78-47 Semifinals 3/12/2016 DC 1-2 Virginia W 61-57 Championship 3/9/2017 BKLN 1-9 Miami W 78-53 Quarterfinals 3/10/2017 BKLN 1-5 Duke L 83-93 Semifinals 3/7/2018 BKLN 6-11 Syracuse W 78-59 Second Round 3/8/2018 BKLN 6-2 Duke W 74-69 Semifinals 3/10/2018 BKLN 6-2 Duke W 74-69 Semifinals 3/10/2018 BKLN 6-1 Virginia L 63-71 Championship 3/10/2018 BKLN 6-1 Virginia L 63-71 Championship 3/15/2019 CHAR 2-7 Louisville W 83-70 Quarterfinals	3/10/2012 3/11/2012 3/15/2013 3/16/2013 3/17/2013 3/14/2014 3/11/2015 3/12/2015	ATL ATL GBO GBO GBO GBO GBO GBO GBO	1-8 1-5 1-3 3-6 3-7 3-1 4-5 5-12 5-4	Maryland NC State Florida State Florida State Maryland Miami Pitt Boston College Louisville	W W L W W L L	85-69 69-67 82-85 83-62 79-76 77-87 75-80 81-63 70-60	Quarterfinals Semifinals Championship Quarterfinals Semifinals Championship Quarterfinals Second Round Quarterfinals
3/12/2016 DC 1-2 Virginia W 61-57 Championship 3/9/2017 BKLN 1-9 Miami W 78-53 Quarterfinals 3/10/2017 BKLN 1-5 Duke L 83-93 Semifinals 3/7/2018 BKLN 6-11 Syracuse W 78-59 Second Round 3/8/2018 BKLN 6-3 Miami W 82-65 Quarterfinals 3/9/2018 BKLN 6-2 Duke W 74-69 Semifinals 3/10/2018 BKLN 6-1 Virginia L 63-71 Championship 3/14/2019 CHAR 2-7 Louisville W 83-70 Quarterfinals 3/15/2019 CHAR 2-3 Duke L 73-74 Semifinals 3/10/2020 GBO 14-11 Virginia Tech W 78-56 First Round 3/10/2021 GBO 6-11 Notre Dame W 101-59 Second Round	3/10/2012 3/11/2012 3/15/2013 3/16/2013 3/17/2013 3/14/2014 3/11/2015 3/12/2015 3/13/2015	ATL ATL GBO GBO GBO GBO GBO GBO GBO GBO GBO	1-8 1-5 1-3 3-6 3-7 3-1 4-5 5-12 5-4 5-1	Maryland NC State Florida State Florida State Maryland Miami Pitt Boston College Louisville Virginia	W W L W W L L	85-69 69-67 82-85 83-62 79-76 77-87 75-80 81-63 70-60 71-67	Quarterfinals Semifinals Championship Quarterfinals Semifinals Championship Quarterfinals Second Round Quarterfinals Semifinals
3/9/2017 BKLN 1-9 Miami W 78-53 Quarterfinals 3/10/2017 BKLN 1-5 Duke L 83-93 Semifinals 3/7/2018 BKLN 6-11 Syracuse W 78-59 Second Round 3/8/2018 BKLN 6-3 Miami W 82-65 Quarterfinals 3/9/2018 BKLN 6-2 Duke W 74-69 Semifinals 3/10/2018 BKLN 6-1 Virginia L 63-71 Championship 3/14/2019 CHAR 2-7 Louisville W 83-70 Quarterfinals 3/15/2019 CHAR 2-3 Duke L 73-74 Semifinals 3/10/2020 GBO 14-11 Virginia Tech W 78-56 First Round 3/10/2021 GBO 6-31 Notre Dame W 101-59 Second Round 3/11/2021 GBO 6-31 Notre Dame W 101-59 Second Round <td>3/10/2012 3/11/2012 3/15/2013 3/16/2013 3/17/2013 3/11/2014 3/11/2015 3/12/2015 3/13/2015 3/14/2015</td> <td>ATL ATL GBO GBO GBO GBO GBO GBO GBO GBO GBO GBO</td> <td>1-8 1-5 1-3 3-6 3-7 3-1 4-5 5-12 5-4 5-1 5-3</td> <td>Maryland NC State Florida State Florida State Maryland Miami Pitt Boston College Louisville Virginia Notre Dame</td> <td>W W L W W L W W L</td> <td>85-69 69-67 82-85 83-62 79-76 77-87 75-80 81-63 70-60 71-67 82-90</td> <td>Quarterfinals Semifinals Championship Quarterfinals Semifinals Championship Quarterfinals Second Round Quarterfinals Semifinals Championship</td>	3/10/2012 3/11/2012 3/15/2013 3/16/2013 3/17/2013 3/11/2014 3/11/2015 3/12/2015 3/13/2015 3/14/2015	ATL ATL GBO GBO GBO GBO GBO GBO GBO GBO GBO GBO	1-8 1-5 1-3 3-6 3-7 3-1 4-5 5-12 5-4 5-1 5-3	Maryland NC State Florida State Florida State Maryland Miami Pitt Boston College Louisville Virginia Notre Dame	W W L W W L W W L	85-69 69-67 82-85 83-62 79-76 77-87 75-80 81-63 70-60 71-67 82-90	Quarterfinals Semifinals Championship Quarterfinals Semifinals Championship Quarterfinals Second Round Quarterfinals Semifinals Championship
3/10/2017 BKLN 1-5 Duke L 83-93 Semifinals 3/71/2018 BKLN 6-11 Syracuse W 78-59 Second Round 3/8/2018 BKLN 6-3 Miami W 82-65 Quarterfinals 3/9/2018 BKLN 6-2 Duke W 74-69 Semifinals 3/10/2018 BKLN 6-1 Virginia L 63-71 Championship 3/14/2019 CHAR 2-7 Louisville W 83-70 Quarterfinals 3/15/2019 CHAR 2-3 Duke L 73-74 Semifinals 3/10/2020 GBO 14-11 Virginia Tech W 78-56 First Round 3/11/2020 GBO 14-6 Syracuse L 53-81 Second Round 3/10/2021 GBO 6-31 Notre Dame W 101-59 Second Round 3/11/2021 GBO 6-31 Virginia Tech W 81-73 Quarterfinals	3/10/2012 3/11/2012 3/15/2013 3/16/2013 3/17/2013 3/11/2014 3/11/2015 3/12/2015 3/13/2015 3/14/2015 3/10/2016 3/11/2016	ATL ATL GBO GBO GBO GBO GBO GBO GBO GBO GBO GBO	1-8 1-5 1-3 3-6 3-7 3-1 4-5 5-12 5-4 5-1 5-3 1-8 1-4	Maryland NC State Florida State Florida State Maryland Miami Pitt Boston College Louisville Virginia Notre Dame Pitt Notre Dame	W W L L W W W L W W W L W W W W L W	85-69 69-67 82-85 83-62 79-76 77-87 75-80 81-63 70-60 71-67 82-90 88-71 78-47	Quarterfinals Semifinals Championship Quarterfinals Semifinals Championship Quarterfinals Second Round Quarterfinals Semifinals Championship Quarterfinals Semifinals Championship Quarterfinals Semifinals
3/7/2018 BKLN 6-11 Syracuse W 78-59 Second Round 3/8/2018 BKLN 6-3 Miami W 82-65 Quarterfinals 3/9/2018 BKLN 6-2 Duke W 74-69 Semifinals 3/10/2018 BKLN 6-1 Virginia L 63-71 Championship 3/14/2019 CHAR 2-7 Louisville W 83-70 Quarterfinals 3/15/2019 CHAR 2-3 Duke L 73-74 Semifinals 3/10/2020 GBO 14-11 Virginia Tech W 78-56 First Round 3/10/2020 GBO 14-6 Syracuse L 53-81 Second Round 3/10/2021 GBO 6-11 Notre Dame W 101-59 Second Round 3/11/2021 GBO 6-3 Virginia Tech W 81-73 Quarterfinals	3/10/2012 3/11/2012 3/15/2013 3/16/2013 3/17/2013 3/14/2014 3/11/2015 3/12/2015 3/10/2016 3/11/2016 3/11/2016	ATL ATL GBO GBO GBO GBO GBO GBO GBO GBO GBO GBO	1-8 1-3 3-6 3-7 3-1 4-5 5-12 5-4 5-1 5-3 1-8 1-4	Maryland NC State Florida State Florida State Maryland Miami Pitt Boston College Louisville Virginia Notre Dame Pitt Notre Dame Virginia	W W L L W W W L W W W W W W W W W W W W	85-69 69-67 82-85 83-62 79-76 77-87 75-80 81-63 70-60 71-67 82-90 88-71 78-47 61-57	Quarterfinals Semifinals Championship Quarterfinals Semifinals Championship Quarterfinals Second Round Quarterfinals Semifinals Championship Quarterfinals Semifinals Championship Quarterfinals Semifinals Championship
3/8/2018 BKLN 6-3 Miami W 82-65 Quarterfinals 3/9/2018 BKLN 6-2 Duke W 74-69 Semifinals 3/10/2018 BKLN 6-1 Virginia L 63-71 Championship 3/14/2019 CHAR 2-7 Louisville W 83-70 Quarterfinals 3/15/2019 CHAR 2-3 Duke L 73-74 Semifinals 3/10/2020 GBO 14-11 Virginia Tech W 78-56 First Round 3/11/2020 GBO 14-6 Syracuse L 53-81 Second Round 3/10/2021 GBO 6-11 Notre Dame W 101-59 Second Round 3/11/2021 GBO 6-3 Virginia Tech W 81-73 Quarterfinals	3/10/2012 3/11/2012 3/15/2013 3/15/2013 3/17/2013 3/14/2014 3/11/2015 3/12/2015 3/10/2016 3/11/2016 3/12/2016 3/12/2016 3/12/2016	ATL ATL GBO GBO GBO GBO GBO GBO GBO GBO GBO GBO	1-8 1-5 1-3 3-6 3-7 3-1 4-5 5-12 5-4 5-1 5-3 1-8 1-4 1-2	Maryland NC State Florida State Florida State Maryland Miami Pitt Boston College Louisville Virginia Notre Dame Pitt Notre Dame Virginia Miami	W W L L W W W L L W W W W W W W W	85-69 69-67 82-85 83-62 79-76 77-87 75-80 81-63 70-60 71-67 82-90 88-71 78-47 61-57 78-53	Quarterfinals Semifinals Championship Quarterfinals Semifinals Championship Quarterfinals Second Round Quarterfinals Semifinals Championship Quarterfinals Semifinals Championship Quarterfinals Quarterfinals Quarterfinals
3/9/2018 BKLN 6-2 Duke W 74-69 Semifinals 3/10/2018 BKLN 6-1 Virginia L 63-71 Championship 3/14/2019 CHAR 2-7 Louisville W 83-70 Quarterfinals 3/15/2019 CHAR 2-3 Duke L 73-74 Semifinals 3/10/2020 GBO 14-11 Virginia Tech W 78-56 First Round 3/11/2020 GBO 14-6 Syracuse L 53-81 Second Round 3/10/2021 GBO 6-11 Notre Dame W 101-59 Second Round 3/11/2021 GBO 6-3 Virginia Tech W 81-73 Quarterfinals	3/10/2012 3/11/2012 3/15/2013 3/15/2013 3/17/2013 3/14/2014 3/11/2015 3/12/2015 3/13/2015 3/10/2016 3/12/2016 3/12/2016 3/19/2017 3/10/2017	ATL ATL GBO GBO GBO GBO GBO GBO GBO GBO GBO GBO	1-8 1-5 1-3 3-6 3-7 3-1 4-5 5-12 5-4 5-1 5-3 1-8 1-4 1-2 1-9 1-5	Maryland NC State Florida State Florida State Maryland Miami Pitt Boston College Louisville Virginia Notre Dame Pitt Notre Dame Virginia Miami Duke	W W L W W W L W W W L L W W W L L W W W L L W W W L L W W W L L W W W W L L W W W L L W W W W L L W W W W L L W W W W L L W W W W L L W W W W W L W W W W L W	85-69 69-67 82-85 83-62 79-76 77-87 75-80 81-63 70-60 71-67 82-90 88-71 78-47 61-57 78-53 83-93	Quarterfinals Semifinals Championship Quarterfinals Semifinals Championship Quarterfinals Second Round Quarterfinals Semifinals Championship Quarterfinals Semifinals Championship Quarterfinals Semifinals Championship Quarterfinals Semifinals
3/10/2018 BKLN 6-1 Virginia L 63-71 Championship 3/14/2019 CHAR 2-7 Louisville W 83-70 Quarterfinals 3/15/2019 CHAR 2-3 Duke L 73-74 Semifinals 3/10/2020 GBO 14-11 Virginia Tech W 78-56 First Round 3/11/2020 GBO 14-6 Syracuse L 53-81 Second Round 3/10/2021 GBO 6-31 Notre Dame W 101-59 Second Round 3/11/2021 GBO 6-3 Virginia Tech W 81-73 Quarterfinals	3/10/2012 3/11/2012 3/11/2013 3/15/2013 3/16/2013 3/11/2015 3/11/2015 3/12/2015 3/10/2016 3/10/2016 3/9/2017 3/10/2017 3/10/2018	ATL ATL GBO GBO GBO GBO GBO GBO GBO GBO GBO GBO	1-8 1-3 3-6 3-7 3-1 4-5 5-12 5-4 5-1 5-3 1-8 1-2 1-9 1-5 6-11	Maryland NC State Florida State Florida State Maryland Miami Pitt Boston College Louisville Virginia Notre Dame Pitt Notre Dame Virginia Miami Duke Syracuse	W W L W W W L W W W L W W W L W W W L W W W L W W W L W W W W L W	85-69 69-67 82-85 83-62 79-76 77-87 75-80 81-63 70-60 71-67 82-90 88-71 78-47 61-57 78-53 83-93 78-59	Quarterfinals Semifinals Championship Quarterfinals Semifinals Championship Quarterfinals Second Round Quarterfinals Semifinals Championship Quarterfinals Semifinals Championship Quarterfinals Semifinals Semifinals Semifinals Semifinals Semifinals
3/14/2019 CHAR CHAR 2-7 Louisville W 83-70 Wasterfinals Quarterfinals 3/15/2019 CHAR CHAR 2-3 Duke L 73-74 Semifinals 3/10/2020 GBO 14-11 Virginia Tech W 78-56 First Round 3/11/2020 GBO 14-6 Syracuse L 53-81 Second Round 3/10/2021 GBO 6-11 Notre Dame W 101-59 Second Round 3/11/2021 GBO 6-3 Virginia Tech W 81-73 Quarterfinals	3/10/2012 3/11/2012 3/11/2013 3/15/2013 3/16/2013 3/11/2014 3/11/2015 3/12/2015 3/13/2015 3/14/2015 3/11/2016 3/11/2016 3/12/2016 3/12/2016 3/12/2016 3/12/2016 3/12/2018	ATL ATL GBO GBO GBO GBO GBO GBO GBO GBO GBO GBO	1-8 1-5 1-3 3-6 3-7 3-1 4-5 5-12 5-4 5-1 5-3 1-8 1-4 1-2 1-9 1-5 6-11 6-3	Maryland NC State Florida State Florida State Maryland Miami Pitt Boston College Louisville Virginia Notre Dame Pitt Notre Dame Virginia Miami Duke Syracuse Miami	W W L L W W W W W W W W W W W W W W W W	85-69 69-67 82-85 83-62 79-76 77-87 75-80 81-63 70-60 71-67 82-90 88-71 78-53 83-93 78-59 82-65	Quarterfinals Semifinals Championship Quarterfinals Semifinals Championship Quarterfinals Second Round Quarterfinals Semifinals Championship Quarterfinals Semifinals Championship Quarterfinals Semifinals Semifinals Semifinals Championship Quarterfinals Semifinals Semifinals Second Round Quarterfinals
3/10/2020 GBO 14-11 Virginia Tech W 78-56 First Round 3/11/2020 GBO 14-6 Syracuse L 53-81 Second Round 3/10/2021 GBO 6-11 Notre Dame W 101-59 Second Round 3/11/2021 GBO 6-3 Virginia Tech W 81-73 Quarterfinals	3/10/2012 3/11/2012 3/15/2013 3/16/2013 3/16/2013 3/11/2015 3/11/2015 3/12/2015 3/10/2016 3/11/2016 3/10/2016 3/19/2017 3/10/2017 3/10/2018 3/8/2018 3/9/2018	ATL ATL GBO GBO GBO GBO GBO GBO GBO GBO GBO GBO	1-8 1-5 1-3 3-6 3-7 3-1 4-5 5-12 5-4 5-1 5-3 1-8 1-4 1-9 1-5 6-3 6-2	Maryland NC State Florida State Florida State Maryland Miami Pitt Boston College Louisville Virginia Notre Dame Pitt Notre Dame Virginia Miami Duke Syracuse Miami Duke	W W L L W W W W W W W W W W W W W W W W	85-69 69-67 82-85 83-62 79-76 77-87 75-80 81-63 70-60 71-67 82-90 88-71 78-47 61-57 78-53 83-93 78-59 82-65 74-69	Quarterfinals Semifinals Championship Quarterfinals Semifinals Championship Quarterfinals Second Round Quarterfinals Semifinals Championship Quarterfinals Semifinals Championship Quarterfinals Semifinals Semifinals Semifinals Semifinals Semifinals Semifinals
3/11/2020 GBO 14-6 Syracuse L 53-81 Second Round 3/10/2021 GBO 6-11 Notre Dame W 101-59 Second Round 3/11/2021 GBO 6-3 Virginia Tech W 81-73 Quarterfinals	3/10/2012 3/11/2012 3/15/2013 3/15/2013 3/15/2013 3/17/2015 3/11/2015 3/12/2015 3/12/2016 3/11/2016 3/12/2016 3/12/2016 3/10/2017 3/10/2017 3/10/2017 3/10/2017 3/10/2018 3/8/2018 3/9/2018 3/9/2018 3/9/2018	ATL ATL GBO GBO GBO GBO GBO GBO GBO GBO GBO GBO	1-8 1-5 1-3 3-6 3-7 3-1 4-5 5-12 5-4 5-1 5-3 1-8 1-9 1-9 1-9 6-11 6-3 6-2 6-1	Maryland NC State Florida State Florida State Maryland Miami Pitt Boston College Louisville Virginia Notre Dame Pitt Notre Dame Virginia Miami Duke Virginia Louisville Louisville	W W L W W W L W W W L W W L W W L W W L W W L W W L W W L W W W L W W W L W W W L W W W L W W W L W W W L W W W L W W W L W W W W L W W W W L W W W W L W W W W L W W W W W W L W	85-69 69-67 82-85 83-62 79-76 77-87 75-80 81-63 70-60 71-67 82-90 88-71 78-63 83-93 78-59 82-65 74-69 63-71	Quarterfinals Semifinals Championship Quarterfinals Semifinals Championship Quarterfinals Second Round Quarterfinals Semifinals Championship Quarterfinals Semifinals Championship Quarterfinals Semifinals Semifinals Semifinals Semifinals Semifinals Semifinals Semifinals Championship Championship
3/10/2021 GBO 6-11 Notre Dame W 101-59 Second Round 3/11/2021 GBO 6-3 Virginia Tech W 81-73 Quarterfinals	3/10/2012 3/11/2012 3/15/2013 3/16/2013 3/17/2013 3/11/2015 3/11/2015 3/12/2015 3/10/2016 3/11/2016 3/10/2016 3/9/2017 3/10/2018 3/8/2018 3/9/2018 3/10/2018 3/10/2018 3/10/2019 3/15/2019	ATL ATL GBO GBO GBO GBO GBO GBO GBO GBO GBO BKLN BKLN BKLN BKLN BKLN BKLN BKLN BKLN	1-8 1-5 1-3 3-6 3-7 3-1 4-5 5-12 5-4 5-1 5-3 1-8 1-4 1-2 1-9 1-5 6-11 6-3 6-2 6-1 2-7 2-3	Maryland NC State Florida State Florida State Maryland Miami Pitt Boston College Louisville Virginia Notre Dame Pitt Notre Dame Virginia Miami Duke Syracuse Miami Duke Virginia Louisville Duke	W W L L W W W L L W W W L L W W W L L W W W L L W W W W L L W W W W L L W W W L L W W L L W L L W L L W L L W L L W L L W L L W L L W W L L W M L L W M L L W M L L W M L L W M L L W M L L W M L L W M L L W M L L W M L L W M L L W M L L W M L L W M L L W M L L W M L M M L M M M M	85-69 69-67 82-85 83-62 79-76 77-87 75-80 81-63 70-60 71-67 82-90 88-71 78-47 61-57 78-53 83-93 78-59 82-65 74-69 63-71 83-70 73-74	Quarterfinals Semifinals Championship Quarterfinals Semifinals Championship Quarterfinals Second Round Quarterfinals Semifinals Championship Quarterfinals Semifinals Championship Quarterfinals Semifinals Semifinals Semifinals Semifinals Semifinals Semifinals Semifinals Second Round Quarterfinals Semifinals Championship Quarterfinals Semifinals Championship Quarterfinals Semifinals
3/11/2021 GBO 6-3 Virginia Tech W 81-73 Quarterfinals	3/10/2012 3/11/2012 3/15/2013 3/15/2013 3/16/2013 3/14/2014 3/11/2015 3/12/2015 3/13/2015 3/14/2015 3/14/2015 3/10/2016 3/12/2016 3/9/2017 3/10/2017 3/8/2018 3/9/2018 3/14/2019 3/15/2019 3/15/2019 3/15/2019 3/15/2020	ATL ATL GBO GBO GBO GBO GBO GBO GBO GBO GBO BC DC DC DC BKLN BKLN BKLN BKLN BKLN CHAR CHAR GBO	1-8 1-5 1-3 3-6 3-7 3-1 4-5 5-12 5-4 5-1 5-3 1-8 1-4 1-2 1-9 1-5 6-11 6-3 6-2 6-1 2-7 2-3 14-11	Maryland NC State Florida State Florida State Maryland Miami Pitt Boston College Louisville Virginia Notre Dame Virginia Miami Duke Syracuse Miami Duke Virginia Louisville Duke Virginia Louisville Duke Virginia	W W L L W W W L L W W W L L W W W L L W W W W L L W W W W L L W W W L L W W W L L W W W L L W W W L L W W W L L W W W L L W W W L L W W W L L W W W L L W W W L L W W W W L L W W W W L L W W W W L L W W W W L L W W W W L L W W W W L L W W W W L L W W W W L W W W L W W W W L W	85-69 69-67 82-85 83-62 79-76 77-87 75-80 81-63 70-60 71-67 82-90 88-71 78-47 61-57 78-53 83-93 78-59 82-65 74-69 63-71 83-70 73-74 78-56	Quarterfinals Semifinals Championship Quarterfinals Semifinals Championship Quarterfinals Second Round Quarterfinals Semifinals Championship Quarterfinals Semifinals Championship Quarterfinals Semifinals Second Round Quarterfinals Semifinals Second Round Quarterfinals Semifinals Semifinals Championship Quarterfinals Semifinals Championship Quarterfinals Semifinals Championship Remifinals Semifinals First Round
	3/10/2012 3/11/2012 3/11/2013 3/15/2013 3/16/2013 3/11/2014 3/11/2015 3/12/2015 3/13/2015 3/14/2015 3/12/2016 3/12/2016 3/9/2017 3/10/2017 3/10/2018 3/8/2018 3/9/2018 3/10/2018 3/10/2018 3/10/2018 3/10/2018 3/10/2018 3/10/2018 3/10/2018 3/10/2018 3/10/2018 3/10/2018 3/10/2018	ATL ATL GBO GBO GBO GBO GBO GBO GBO GBO GBO BC DC DC DC BKLN BKLN BKLN BKLN CHAR CHAR GBO GBO	1-8 1-5 1-3 3-6 3-7 3-1 4-5 5-12 5-4 5-1 5-3 1-8 1-4 1-2 1-9 1-5 6-11 6-3 6-2 6-1 2-7 2-3 14-11 14-6	Maryland NC State Florida State Florida State Maryland Miami Pitt Boston College Louisville Virginia Notre Dame Pitt Notre Dame Virginia Miami Duke Syracuse Miami Duke Louisville Duke Virginia Tech Syracuse	W W L W W W W W W W W W W W W W W W W W	85-69 69-67 82-85 83-62 79-76 77-87 75-80 81-63 70-60 71-67 82-90 88-71 78-53 83-93 78-59 82-65 74-69 63-71 83-70 73-74 78-56 53-81	Quarterfinals Semifinals Championship Quarterfinals Semifinals Championship Quarterfinals Second Round Quarterfinals Semifinals Championship Quarterfinals Semifinals Championship Quarterfinals Semifinals Championship Quarterfinals Semifinals Second Round Quarterfinals Semifinals Semifinals Semifinals First Round Second Round
5.12.2021 GBS GZ Florida Gtate E GG GS GellillillalS	3/10/2012 3/11/2012 3/11/2013 3/15/2013 3/16/2013 3/11/2015 3/12/2015 3/12/2015 3/10/2016 3/11/2016 3/10/2016 3/9/2017 3/10/2017 3/10/2018 3/8/2018 3/9/2018 3/14/2019 3/15/2019 3/10/2022 3/11/2020 3/11/2020	ATL ATL GBO GBO GBO GBO GBO GBO GBO DC DC DC BKLN BKLN BKLN BKLN BKLN GKO BKLN BKLN BKLN BKLN BKLN BKLN BKLN BKLN	1-8 1-5 1-3 3-6 3-7 3-1 4-5 5-12 5-4 5-1 5-3 1-8 1-4 1-2 1-9 1-5 6-11 6-3 6-2 6-1 2-7 2-3 14-11 14-6 6-11	Maryland NC State Florida State Florida State Maryland Miami Pitt Boston College Louisville Virginia Notre Dame Pitt Notre Dame Virginia Miami Duke Syracuse Miami Duke Virginia Louisville Duke Virginia Touke Virginia Notre Dame Virginia	W W W L W W W W L W W W L W W W L W W W L W W W L W	85-69 69-67 82-85 83-62 79-76 77-87 75-80 81-63 70-60 71-67 82-90 88-71 78-53 83-93 78-59 82-65 74-69 63-71 83-70 73-74 78-56 53-81 101-59	Quarterfinals Semifinals Championship Quarterfinals Semifinals Championship Quarterfinals Second Round Quarterfinals Semifinals Championship Quarterfinals Semifinals Championship Quarterfinals Semifinals Semifinals Semifinals Semifinals Semifinals Second Round Quarterfinals Semifinals Semifinals Semifinals Semifinals Semifinals Championship Quarterfinals Semifinals Championship Second Round Second Round Second Round
	3/10/2012 3/11/2012 3/15/2013 3/15/2013 3/16/2013 3/11/2015 3/12/2015 3/12/2015 3/12/2016 3/11/2016 3/10/2016 3/10/2017 3/7/2018 3/9/2018 3/9/2018 3/10/2018 3/10/2018 3/10/2018 3/10/2018 3/10/2019 3/11/2020 3/11/2020 3/11/2021	ATL ATL GBO GBO GBO GBO GBO GBO GBO GBO BC DC DC DC DC DC GBKLN BKLN BKLN BKLN BKLN GBO GBO GBO GBO GBO GBO GBO GBO GBO	1-8 1-5 1-3 3-6 3-7 3-1 4-5 5-12 5-4 5-1 5-3 1-8 1-4 1-2 1-9 1-5 6-11 6-3 6-2 6-1 2-7 2-3 14-11 14-6 6-11 6-3	Maryland NC State Florida State Florida State Florida State Maryland Miami Pitt Boston College Louisville Virginia Notre Dame Virginia Miami Duke Syracuse Miami Duke Virginia Louisville Duke Virginia Louisville Duke Virginia Tech Syracuse Notre Dame	W W L L W W L L W W L L W W W L W W L W W L W W W W L W	85-69 69-67 82-85 83-62 79-76 77-87 75-80 81-63 70-60 71-67 82-90 88-71 78-47 61-57 78-53 83-93 78-59 82-65 74-69 63-71 83-70 73-74 78-56 53-81 101-59 81-73	Quarterfinals Semifinals Championship Quarterfinals Semifinals Championship Quarterfinals Second Round Quarterfinals Semifinals Championship Quarterfinals Semifinals Championship Quarterfinals Semifinals Second Round Quarterfinals Semifinals Semifinals Championship Quarterfinals Semifinals Championship

Championship seasons in boldUNC did not compete in the ACC Tournament in 1961

UNC received quarterfinal byes in 1972, '76, '77, '78, '79

Key to Sites:

ATL= Atlanta - Omni (1983, 1985, 1989); Georgia Dome (2001, 2009); Philips Arena (2012), BKLN= Brooklyn - Barclays Center, (2017, 2018)
CHAR= Charlotte - Charlotte Coliseums (1968-70, 1990-94, 1999-2000, 2002); Charlotte Bobcats Arena (2008)/Spectrum Center (2019)
DC= Washington, D.C. - MCI Center (2005)/Verizon Center (2016)
GBO= Greensboro - Greensboro Coliseum (1967, 1971-75, 1977-80, 1982, 1984, 1986, 1988, 1995-98, 2003-04, 2006, 2010-11, 2013-15, 2020, 2021)
MD= Landover, Md. - Capital Centre (1976, 1981, 1987)
RAL= Raleigh - Reynolds Coliseum (1954-1966)
TAM= Tampa, Fla. - St. Pete Times Forum (2007)



ACC TOURNAMENT GAME-BY-GAME LEADERS

AR	OPPONENT	W/L	SCORE	POINTS	REBOUNDS	ASSISTS	OPPT. SCORER
54 QF 55 QF	NC State	L	51-52	Skippy Winstead 25	Paul Likins, Jerry Vayda 8	Skippy Winstead 3	Ronnie Shavlik 21
55 QF 56 QF	Wake Forest Virginia	L W	82-95 81-77	Lennie Rosenbluth 29 Lennie Rosenbluth 35	Francis Young 12 Joe Quigg 14	Al Lifson 6 Jerry Vayda 3	Lowell Davis 32 Bob McCarty 28
56 SF	Wake Forest	L	56-77	Lennie Rosenbluth 26	Lennie Rosenbluth 11	Rosenbluth, Vayda, Radovich 2	Jack Williams 27
7 QF	Clemson	w	81-61	Lennie Rosenbluth 45	Lennie Rosenbluth 12	Bob Cunningham, Joe Quigg 5	Ed Brinkley, Vince Yocke
7 SF	Wake Forest	w	61-59	Lennie Rosenbluth 23	Joe Quigg 14	Tommy Kearns 2	Jack Williams 24
7 CH	South Carolina	w	95-75	Lennie Rosenbluth 38	Pete Brennan 19	Bob Cunningham 9	Grady Wallace 28
8 QF	Clemson	W	61-52	Pete Brennan 22	Ray Stanley 10	Bob Cunningham, Ray Stanley 3	Walt Gibbons 17
8 SF	NC State	W	64-58	Pete Brennan 23	Pete Brennan 11	Harvey Salz, Ray Stanley 2	Lou Pucillo 17
8 CH	Maryland	L	74-86	Pete Brennan 29	Dick Kepley 9	Bob Cunningham, Harvey Salz 2	Charles McNeil 21
9 QF	Clemson	W	93-69	Lee Shaffer 21	Lee Shaffer 21	York Larese 5	Ed Krajack, George Kraja
9 SF	Duke	W	74-71	Lee Shaffer 23	Lee Shaffer 11	Doug Moe 3	Carroll Youngkin 21
9 CH	NC State	L	56-80	Dick Kepley 14	Doug Moe 8	Doug Moe 2	Lou Pucillo 23
0 QF	Virginia	W	84-63	Lee Shaffer 29	Doug Moe 17	Doug Moe 5	Paul Adkins 20
0 SF	Duke	<u>L</u>	69-71	York Larese 25	Doug Moe, Lee Shaffer 10	n/a	Carroll Youngkin 30
3 QF 3 QF	South Carolina South Carolina	L W	55-57 93-76	Larry Brown 18 Billy Cunningham 28	Charlie Shaffer 9 Billy Cunningham 13	Jim Donohue 3 Larry Brown 13	Bobby Robinson 19 Bob Haney, Scotti Ward
3 SF	Wake Forest	L	55-56	Ray Respess 15	Billy Cunningham 13	Yogi Poteet 4	Ronny Watts 16
54 QF	South Carolina	W	80-63	Billy Cunningham 34	Billy Cunningham 15	Billy Cunningham 5	Ronnie Collins 21
4 SW	Duke	Ľ	49-65	Billy Cunningham 25	Billy Cunningham 14	Bill Galantai 3	Jay Buckley 20
5 QF	Wake Forest	Ĺ	76-92	Bobby Lewis 27	Ray Respess 11	Billy Cunningham 4	Bob Leonard 25
6 QF	Maryland	W	77-70	Larry Miller 25	Larry Miller 14	Bobby Lewis 5	Jay McMillen 22
6 SF	Duke	Ĺ	20-21	John Yokley 6	Bob Bennett, Larry Miller 4	Bennett, Lewis, Miller 1	Steve Vacendak 6
7 QF	NC State	W	56-53	Rusty Clark, Larry Miller 14	Rusty Clark 10	Larry Miller 2	Drago Trifunovich 13
7 SF	Wake Forest	W	89-79	Larry Miller 31	Rusty Clark 11	Bobby Lewis 4	Paul Long 23
7 CH	Duke	W	82-73	Larry Miller 32	Larry Miller 11	Gerald Tuttle 4	Bob Verga 20
QF	Wake Forest	W	83-70	Larry Miller 31	Rusty Clark 11	Dick Grubar 5	Jerry Montgomery 21
3 SF	South Carolina	W (0T)	82-79	Larry Miller 24	Rusty Clark 16	Charlie Scott 4	Skip Harlicka 24
3 CH	NC State	W	87-50	Larry Miller 21	Bill Bunting, Rusty Clark 11	Grubar, Miller, Tuttle 2	Dick Braucher 12
9 QF	Clemson	W	94-70	Bill Bunting 22	Rusty Clark 14	Jim Delany 3	Butch Zatezalo 28
SF	Wake Forest	W	80-72	Dick Grubar, Charlie Scott 23	Rusty Clark 7	Gerald Tuttle 2	Charlie Davis 30
9 CH 0 QF	Virginia	W	85-74 93-95	Charlie Scott 40 Charlie Scott 41	Lee Dedmon 11 Charlie Scott 13	Gerald Tuttle 2	Randy Denton 19
1 QF	Virginia Clemson	L W	76-41	Lee Dedmon 15	Bill Chamberlain 10	Eddie Fogler 4 n/a	Tim Rash 25 Dave Thomas 17
1 QF 1 SF	Virginia	W	76-41 78-68	Lee Dedmon 15 Lee Dedmon 19	Lee Dedmon 10	n/a n/a	Barry Parkhill 26
1 CH	South Carolina	Ľ	51-52	Dennis Wuycik 16	George Karl 9	n/a	John Roche 18
2 SF	Duke	w	63-48	Robert McAdoo 17	Bobby Jones 11	George Karl 5	Gary Melchionni 13
2 CH	Maryland	w	73-64	Dennis Wuycik 24	Bobby Jones 8	Bill Chamberlain, Robert McAdoo 3	Tom McMillen 18
3 QF	Wake Forest	L (OT)	52-54	Bobby Jones, George Karl 13	Bobby Jones 12	George Karl 8	Eddie Payne 18
4 QF	Wake Forest	W	76-62	Darrell Elston 21	Bobby Jones, Mitch Kupchak 12	Walter Davis 4	Skip Brown, Tony Byers 1
4 SF	Maryland	L	85-105	Walter Davis 18	Mitch Kupchak 11	Ray Harrison 7	John Lucas 24
5 QF	Wake Forest	W (OT)	101-100	Walter Davis 31	Mitch Kupchak 14	Walter Davis, Phil Ford 6	Skip Brown 24
5 SF	Clemson	W (OT)	76-71	Phil Ford 29	Mitch Kupchak 15	John Kuester 3	Skip Wise 22
5 CH	NC State	W	70-66	Phil Ford 24	Mitch Kupchak 12	Brad Hoffman 6	Kenny Carr,
							David Thompson 16
76 SF	Clemson	W	82-74	Walter Davis 17	Mitch Kupchak 10	John Kuester 7	Stan Rome 18
76 CH	Virginia	L	62-67	Phil Ford 22	Mitch Kupchak 10	Phil Ford 2	Wally Walker 21
77 SF	NC State	W	70-56	Walter Davis 22	Mike O'Koren 12	Phil Ford 6	Kenny Carr 18
7 CH 78 SF	Virginia Wake Forest	L	75-69 79-82	Phil Ford 26 Phil Ford 30	Mike O'Koren 8 Dudley Bradley, Mike O'Koren,	John Kuester 5 Dudley Bradley 3	Bob Stokes 17 Leroy McDonald 21
0 31	wake rolest	L	79-02	Filli Ford 50	John Virgil, Al Wood 5	Dudley Bradley 3	Leroy McDonaid 21
'9 SF	Maryland	W	102-79	Al Wood 19	Mike O'Koren, Jeff Wolf 7	Mike O'Koren 5	Larry Gibson 23
9 CH	Duke	w	71-63	Mike O'Koren 18	Mike O'Koren 8	Dudley Bradley 4	Mike Gminski 19
80 QF	Wake Forest	W	75-62	Mike O'Koren 26	Mike O'Koren 11	Mike O'Koren 4	Alvis Rogers 14
80 SF	Duke	L	61-75	Al Wood 32	Al Wood 8	n/a	Mike Gminski 24
1 QF	NC State	W	69-54	Sam Perkins 22	Sam Perkins 7	Jimmy Black 7	
1 SF	NO State	•••					Art Jones 14
	Wake Forest	w	58-57	Sam Perkins 18	Sam Perkins 15	Jimmy Black 5	Mike Helms,
	Wake Forest	W	58-57			-	Mike Helms, Frank Johnson 14
1 CH	Wake Forest Maryland	w w	58-57 61-60	James Worthy 19	James Worthy 8	Jimmy Black 6	Mike Helms, Frank Johnson 14 Ernest Graham 27
1 CH 2 QF	Wake Forest Maryland Georgia Tech	W W	58-57 61-60 55-39	James Worthy 19 Michael Jordan 18	James Worthy 8 James Worthy 8	Jimmy Black 6 Jimmy Black 6	Mike Helms, Frank Johnson 14 Ernest Graham 27 Brook Steppe 14
1 CH 2 QF 2 SF	Wake Forest Maryland Georgia Tech NC State	W W W	58-57 61-60 55-39 58-46	James Worthy 19 Michael Jordan 18 Sam Perkins 16	James Worthy 8 James Worthy 8 James Worthy 10	Jimmy Black 6 Jimmy Black 6 Jimmy Black 5	Mike Helms, Frank Johnson 14 Ernest Graham 27 Brook Steppe 14 Dereck Whittenburg 18
1 CH 2 QF 2 SF 2 CH	Wake Forest Maryland Georgia Tech NC State Virginia	W W W W	58-57 61-60 55-39 58-46 47-45	James Worthy 19 Michael Jordan 18 Sam Perkins 16 James Worthy 16	James Worthy 8 James Worthy 8 James Worthy 10 James Worthy 6	Jimmy Black 6 Jimmy Black 6 Jimmy Black 5 Jimmy Black 6	Mike Helms, Frank Johnson 14 Ernest Graham 27 Brook Steppe 14 Dereck Whittenburg 18 Ralph Sampson 12
1 CH 2 QF 2 SF 2 CH 3 QF	Maryland Georgia Tech NC State Virginia Clemson	W W W W	58-57 61-60 55-39 58-46 47-45 105-79	James Worthy 19 Michael Jordan 18 Sam Perkins 16 James Worthy 16 Matt Doherty, Michael Jordan 28	James Worthy 8 James Worthy 8 James Worthy 10 James Worthy 6 Warren Martin 11	Jimmy Black 6 Jimmy Black 6 Jimmy Black 5 Jimmy Black 6 Matt Doherty 4	Mike Helms, Frank Johnson 14 Ernest Graham 27 Brook Steppe 14 Dereck Whittenburg 18 Ralph Sampson 12 Raymond Jones 27
1 CH 2 QF 2 SF 2 CH 3 QF 3 SF	Maryland Georgia Tech NC State Virginia Clemson NC State	W W W W W L (OT)	58-57 61-60 55-39 58-46 47-45 105-79 84-91	James Worthy 19 Michael Jordan 18 Sam Perkins 16 James Worthy 16 Matt Doherty, Michael Jordan 28 Sam Perkins 24	James Worthy 8 James Worthy 10 James Worthy 6 Warren Martin 11 Brad Daugherty 13	Jimmy Black 6 Jimmy Black 6 Jimmy Black 5 Jimmy Black 5 Matt Doherty 4 Matt Doherty, Steve Hale 3	Mike Helms, Frank Johnson 14 Ernest Graham 27 Brook Steppe 14 Dereck Whittenburg 18 Ralph Sampson 12 Raymond Jones 27 Sidney Lowe 26
1 CH 2 QF 2 SF 2 CH 3 QF 3 SF 4 QF	Maryland Georgia Tech NC State Virginia Clemson	W W W W	58-57 61-60 55-39 58-46 47-45 105-79 84-91 78-66	James Worthy 19 Michael Jordan 18 Sam Perkins 16 James Worthy 16 Matt Doherty, Michael Jordan 28 Sam Perkins 24 Matt Doherty 22	James Worthy 8 James Worthy 8 James Worthy 10 James Worthy 6 Warren Martin 11 Brad Daugherty 13 Sam Perkins 12	Jimmy Black 6 Jimmy Black 6 Jimmy Black 5 Jimmy Black 5 Jimmy Black 6 Matt Doherty 4 Matt Doherty, Steve Hale 3 Steve Hale 7	Mike Helms, Frank Johnson 14 Ernest Graham 27 Brook Steppe 14 Dereck Whittenburg 18 Ralph Sampson 12 Raymond Jones 27 Sidney Lowe 26 Murray Jarman 28
1 CH 2 QF 2 SF 2 CH 33 QF 33 SF 34 QF 34 SF	Maryland Georgia Tech NC State Virginia Clemson NC State Clemson	W W W W L (OT) W	58-57 61-60 55-39 58-46 47-45 105-79 84-91	James Worthy 19 Michael Jordan 18 Sam Perkins 16 James Worthy 16 Matt Doherty, Michael Jordan 28 Sam Perkins 24	James Worthy 8 James Worthy 10 James Worthy 6 Warren Martin 11 Brad Daugherty 13	Jimmy Black 6 Jimmy Black 6 Jimmy Black 5 Jimmy Black 5 Matt Doherty 4 Matt Doherty, Steve Hale 3	Mike Helms, Frank Johnson 14 Ernest Graham 27 Brook Steppe 14 Dereck Whittenburg 18 Ralph Sampson 12 Raymond Jones 27 Sidney Lowe 26
	Maryland Georgia Tech NC State Virginia Clemson NC State Clemson Duke	W W W W W L (OT)	58-57 61-60 55-39 58-46 47-45 105-79 84-91 78-66 75-77	James Worthy 19 Michael Jordan 18 Sam Perkins 16 James Worthy 16 Matt Doherty, Michael Jordan 28 Sam Perkins 24 Matt Doherty 22 Michael Jordan 22	James Worthy 8 James Worthy 8 James Worthy 10 James Worthy 6 Warren Martin 11 Brad Daugherty 13 Sam Perkins 12 Matt Doherty 10	Jimmy Black 6 Jimmy Black 6 Jimmy Black 5 Jimmy Black 6 Matt Doherty 4 Matt Doherty, Steve Hale 3 Steve Hale 7 n/a	Mike Helms, Frank Johnson 14 Ernest Graham 27 Brook Steppe 14 Dereck Whittenburg 18 Ralph Sampson 12 Raymond Jones 27 Sidney Lowe 26 Murray Jarman 28 Mark Alarie 21
1 CH 2 QF 2 SF 2 CH 33 QF 33 SF 34 QF 34 QF 35 QF 35 SF 35 CH	Maryland Georgia Tech NC State Virginia Clemson NC State Clemson Duke Wake Forest NC State Georgia Tech	W W W W L (OT)	58-57 61-60 55-39 58-46 47-45 105-79 84-91 78-66 75-77 72-61 57-51 54-57	James Worthy 19 Michael Jordan 18 Sam Perkins 16 James Worthy 16 Matt Doherty, Michael Jordan 28 Sam Perkins 24 Matt Doherty 22 Michael Jordan 22 Kenny Smith 18 Kenny Smith 16 Brad Daugherty, Kenny Smith 16	James Worthy 8 James Worthy 10 James Worthy 6 Warren Martin 11 Brad Daugherty 13 Sam Perkins 12 Matt Doherty 10 Brad Daugherty 18 Brad Daugherty 11 Brad Daugherty 11 Brad Daugherty 8	Jimmy Black 6 Jimmy Black 6 Jimmy Black 5 Jimmy Black 5 Jimmy Black 6 Matt Doherty, Steve Hale 3 Steve Hale 7 n/a Steve Hale, Joe Wolf 6 Brad Daugherty, Steve Hale 4 Warren Martin 4	Mike Helms, Frank Johnson 14 Ernest Graham 27 Brook Steppe 14 Dereck Whittenburg 18 Ralph Sampson 12 Raymond Jones 27 Sidney Lowe 26 Murray Jarman 28 Mark Alarie 21 Delaney Rudd 24 Spud Webb 13 Mark Price 16
1 CH 2 QF 2 SF 2 CH 33 QF 43 SF 44 QF 44 SF 55 QF 55 SF 55 CH 66 QF	Maryland Georgia Tech NC State Virginia Clemson NC State Clemson Duke Wake Forest NC State Georgia Tech Maryland	W W W W L (OT) W L W (OT) W L	58-57 61-60 55-39 58-46 47-45 105-79 84-91 78-66 75-77 72-61 57-51 54-57 75-85	James Worthy 19 Michael Jordan 18 Sam Perkins 16 James Worthy 16 Matt Doherty, Michael Jordan 28 Sam Perkins 24 Matt Doherty 22 Michael Jordan 22 Kenny Smith 18 Kenny Smith 16 Brad Daugherty, Kenny Smith 16 Brad Daugherty 22	James Worthy 8 James Worthy 10 James Worthy 6 Warren Martin 11 Brad Daugherty 13 Sam Perkins 12 Matt Doherty 10 Brad Daugherty 18 Brad Daugherty 11 Brad Daugherty 8 Brad Daugherty 8 Brad Daugherty 6	Jimmy Black 6 Jimmy Black 6 Jimmy Black 5 Jimmy Black 5 Jimmy Black 6 Matt Doherty, 4 Matt Doherty, Steve Hale 3 Steve Hale 7 n/a Steve Hale, Joe Wolf 6 Brad Daugherty, Steve Hale 4 Warren Martin 4 Steve Hale 4	Mike Helms, Frank Johnson 14 Ernest Graham 27 Brook Steppe 14 Dereck Whittenburg 18 Ralph Sampson 12 Raymond Jones 27 Sidney Lowe 26 Murray Jarman 28 Mark Alarie 21 Delaney Rudd 24 Spud Webb 13 Mark Price 16 Jeff Baxter 21
1 CH 2 QF 2 SF 2 CH 3 QF 3 SF 4 QF 4 SF 5 QF 5 SF 5 CH 6 QF 7 QF	Maryland Georgia Tech NC State Virginia Clemson NC State Clemson Duke Wake Forest NC State Georgia Tech Maryland Maryland	W W W W W L (OT) W L W (OT) W L W (OT) W	58-57 61-60 55-39 58-46 47-45 105-79 84-91 78-66 75-77 72-61 57-51 54-57 75-85 82-63	James Worthy 19 Michael Jordan 18 Sam Perkins 16 James Worthy 16 Matt Doherty, Michael Jordan 28 Sam Perkins 24 Matt Doherty 22 Michael Jordan 22 Kenny Smith 18 Kenny Smith 16 Brad Daugherty, Kenny Smith 16 Brad Daugherty, 22 Dave Popson 23	James Worthy 8 James Worthy 8 James Worthy 10 James Worthy 6 Warren Martin 11 Brad Daugherty 13 Sam Perkins 12 Matt Doherty 10 Brad Daugherty 18 Brad Daugherty 11 Brad Daugherty 8 Brad Daugherty 8 Brad Daugherty 6 J.R. Reid 8	Jimmy Black 6 Jimmy Black 6 Jimmy Black 5 Jimmy Black 5 Jimmy Black 6 Matt Doherty 4 Matt Doherty, Steve Hale 3 Steve Hale 7 n/a Steve Hale, Joe Wolf 6 Brad Daugherty, Steve Hale 4 Warren Martin 4 Steve Hale 4 Kenny Smith 5	Mike Helms, Frank Johnson 14 Ernest Graham 27 Brook Steppe 14 Dereck Whittenburg 18 Ralph Sampson 12 Raymond Jones 27 Sidney Lowe 26 Murray Jarman 28 Mark Alarie 21 Delaney Rudd 24 Spud Webb 13 Mark Price 16 Jeff Baxter 21 Steve Hood 21
1 CH 2 QF 2 SF 2 CH 3 QF 3 SF 4 QF 4 SF 5 QF 5 SF 5 CH 6 QF 7 QF 7 SF	Maryland Georgia Tech NC State Virginia Clemson NC State Clemson Duke Wake Forest NC State Georgia Tech Maryland Virginia	W W W W L (OT) W L W (OT) W L	58-57 61-60 55-39 58-46 47-45 105-79 84-91 78-66 75-77 72-61 57-51 54-57 75-85 82-63 84-82	James Worthy 19 Michael Jordan 18 Sam Perkins 16 James Worthy 16 Matt Doherty, Michael Jordan 28 Sam Perkins 24 Matt Doherty 22 Michael Jordan 22 Kenny Smith 18 Kenny Smith 16 Brad Daugherty, Kenny Smith 16 Brad Daugherty 22 Dave Popson 23 Joe Wolf 27	James Worthy 8 James Worthy 8 James Worthy 10 James Worthy 6 Warren Martin 11 Brad Daugherty 13 Sam Perkins 12 Matt Doherty 10 Brad Daugherty 18 Brad Daugherty 11 Brad Daugherty 8 Brad Daugherty 8 Brad Daugherty 6 J.R. Reid 8 J.R. Reid 11	Jimmy Black 6 Jimmy Black 6 Jimmy Black 5 Jimmy Black 5 Jimmy Black 6 Matt Doherty 4 Matt Doherty, Steve Hale 3 Steve Hale 7 n/a Steve Hale, Joe Wolf 6 Brad Daugherty, Steve Hale 4 Warren Martin 4 Steve Hale 4 Kenny Smith 5 Kenny Smith 7	Mike Helms, Frank Johnson 14 Ernest Graham 27 Brook Steppe 14 Dereck Whittenburg 18 Ralph Sampson 12 Raymond Jones 27 Sidney Lowe 26 Murray Jarman 28 Mark Alarie 21 Delaney Rudd 24 Spud Webb 13 Mark Price 16 Jeff Baxter 21 Steve Hood 21 Andrew Kennedy 20
1 CH 2 QF 2 SF 2 CH 3 QF 3 SF 4 QF 4 SF 5 QF 5 SF 5 CH 6 QF 7 QF 7 SF 7 CH	Maryland Georgia Tech NC State Virginia Clemson NC State Clemson Duke Wake Forest NC State Georgia Tech Maryland Maryland Maryland NC State	W W W W W L (OT) W L W (OT) W L L W (2 OT) L	58-57 61-60 55-39 58-46 47-45 105-79 84-91 78-66 75-77 72-61 57-51 54-57 75-85 82-63 84-82 67-68	James Worthy 19 Michael Jordan 18 Sam Perkins 16 James Worthy 16 Matt Doherty, Michael Jordan 28 Sam Perkins 24 Matt Doherty 22 Michael Jordan 22 Kenny Smith 18 Kenny Smith 16 Brad Daugherty, Kenny Smith 16 Brad Daugherty 22 Dave Popson 23 Joe Wolf 27 J.R. Reid 17	James Worthy 8 James Worthy 10 James Worthy 6 Warren Martin 11 Brad Daugherty 13 Sam Perkins 12 Matt Doherty 10 Brad Daugherty 18 Brad Daugherty 11 Brad Daugherty 11 Brad Daugherty 8 Brad Daugherty 6 J.R. Reid 8 J.R. Reid 11 Dave Popson 6	Jimmy Black 6 Jimmy Black 6 Jimmy Black 5 Jimmy Black 5 Jimmy Black 6 Matt Doherty, Steve Hale 3 Steve Hale 7 n/a Steve Hale, Joe Wolf 6 Brad Daugherty, Steve Hale 4 Warren Martin 4 Steve Hale 4 Kenny Smith 5 Kenny Smith 7 Kenny Smith 8	Mike Helms, Frank Johnson 14 Ernest Graham 27 Brook Steppe 14 Dereck Whittenburg 18 Ralph Sampson 12 Raymond Jones 27 Sidney Lowe 26 Murray Jarman 28 Mark Alarie 21 Delaney Rudd 24 Spud Webb 13 Mark Price 16 Jeff Baxter 21 Steve Hood 21 Andrew Kennedy 20 Chucky Brown 18
2 QF 2 SF 2 CH 3 QF 3 SF 4 QF 4 SF 5 QF 5 SF 5 CH 6 QF 7 QF 7 QF 7 CH 8 QF	Maryland Georgia Tech NC State Virginia Clemson NC State Clemson Duke Wake Forest NC State Georgia Tech Maryland Maryland Virginia NC State Wake Forest	W W W W W W L (OT) W L L W (2 OT) L W	58-57 61-60 55-39 58-46 47-45 105-79 84-91 78-66 75-77 72-61 57-51 54-57 75-85 82-63 84-82 67-68 83-62	James Worthy 19 Michael Jordan 18 Sam Perkins 16 James Worthy 16 Matt Doherty, Michael Jordan 28 Sam Perkins 24 Matt Doherty 22 Michael Jordan 22 Kenny Smith 18 Kenny Smith 16 Brad Daugherty, Kenny Smith 16 Brad Daugherty, Kenny Smith 16 Brad Daugherty, Reny Smith 16 Jave Popson 23 Joe Wolf 27 J.R. Reid 17 J.R. Reid 17	James Worthy 8 James Worthy 10 James Worthy 10 James Worthy 6 Warren Martin 11 Brad Daugherty 13 Sam Perkins 12 Matt Doherty 10 Brad Daugherty 18 Brad Daugherty 11 Brad Daugherty 11 Brad Daugherty 8 Brad Daugherty 6 J.R. Reid 8 J.R. Reid 11 Dave Popson 6 J.R. Reid 11	Jimmy Black 6 Jimmy Black 5 Jimmy Black 5 Jimmy Black 5 Jimmy Black 5 Jimmy Black 6 Matt Doherty 4 Matt Doherty, Steve Hale 3 Steve Hale 7 n/a Steve Hale, Joe Wolf 6 Brad Daugherty, Steve Hale 4 Warren Martin 4 Steve Hale 4 Kenny Smith 5 Kenny Smith 5 Kenny Smith 7 Kenny Smith 8 Jeff Lebo 8	Mike Helms, Frank Johnson 14 Ernest Graham 27 Brook Steppe 14 Dereck Whittenburg 18 Ralph Sampson 12 Raymond Jones 27 Sidney Lowe 26 Murray Jarman 28 Mark Alarie 21 Delaney Rudd 24 Spud Webb 13 Mark Price 16 Jeff Baxter 21 Steve Hood 21 Andrew Kennedy 20 Chucky Brown 18 Sam lvy 24
1 CH 2 QF 2 SF 2 CH 3 QF 3 SF 4 QF 4 SF 5 QF 5 SF 5 CH 6 QF 7 QF 7 QF 7 CH 8 QF	Maryland Georgia Tech NC State Virginia Clemson NC State Clemson Duke Wake Forest NC State Georgia Tech Maryland Maryland Maryland NC State	W W W W W L (OT) W L W (OT) W L L W (2 OT) L	58-57 61-60 55-39 58-46 47-45 105-79 84-91 78-66 75-77 72-61 57-51 54-57 75-85 82-63 84-82 67-68	James Worthy 19 Michael Jordan 18 Sam Perkins 16 James Worthy 16 Matt Doherty, Michael Jordan 28 Sam Perkins 24 Matt Doherty 22 Michael Jordan 22 Kenny Smith 18 Kenny Smith 16 Brad Daugherty, Kenny Smith 16 Brad Daugherty 22 Dave Popson 23 Joe Wolf 27 J.R. Reid 17	James Worthy 8 James Worthy 10 James Worthy 6 Warren Martin 11 Brad Daugherty 13 Sam Perkins 12 Matt Doherty 10 Brad Daugherty 18 Brad Daugherty 11 Brad Daugherty 11 Brad Daugherty 8 Brad Daugherty 6 J.R. Reid 8 J.R. Reid 11 Dave Popson 6	Jimmy Black 6 Jimmy Black 6 Jimmy Black 5 Jimmy Black 5 Jimmy Black 6 Matt Doherty 4 Matt Doherty, Steve Hale 3 Steve Hale 7 n/a Steve Hale, Joe Wolf 6 Brad Daugherty, Steve Hale 4 Warren Martin 4 Steve Hale 4 Kenny Smith 5 Kenny Smith 7 Kenny Smith 7 Kenny Smith 8 Jeff Lebo 8 Steve Bucknall, Kevin Madden,	Mike Helms, Frank Johnson 14 Ernest Graham 27 Brook Steppe 14 Dereck Whittenburg 18 Ralph Sampson 12 Raymond Jones 27 Sidney Lowe 26 Murray Jarman 28 Mark Alarie 21 Delaney Rudd 24 Spud Webb 13 Mark Price 16 Jeff Baxter 21 Steve Hood 21 Andrew Kennedy 20 Chucky Brown 18 Sam Ivy 24 Derrick Lewis,
1 CH 2 QF 2 SF 2 CH 3 QF 3 QF 4 QF 4 QF 5 QF 5 CH 6 QF 7 QF 7 CH 8 QF 8 QF	Maryland Georgia Tech NC State Virginia Clemson NC State Clemson Duke Wake Forest NC State Georgia Tech Maryland Maryland Mirginia NC State Wake Forest Make Forest Maryland	W W W W W W L (OT) W L L W (2 OT) L W	58-57 61-60 55-39 58-46 47-45 105-79 84-91 78-61 57-57 72-61 57-57 54-57 75-85 82-63 82-63 83-62 74-64	James Worthy 19 Michael Jordan 18 Sam Perkins 16 James Worthy 16 Matt Doherty, Michael Jordan 28 Sam Perkins 24 Matt Doherty 22 Michael Jordan 22 Kenny Smith 18 Kenny Smith 16 Brad Daugherty, Kenny Smith 16 Brad Daugherty 22 Dave Popson 23 Joe Wolf 27 J.R. Reid 17 J.R. Reid 19	James Worthy 8 James Worthy 10 James Worthy 6 Warren Martin 11 Brad Daugherty 13 Sam Perkins 12 Matt Doherty 10 Brad Daugherty 18 Brad Daugherty 11 Brad Daugherty 8 Brad Daugherty 8 Brad Daugherty 6 J.R. Reid 8 J.R. Reid 11 Dave Popson 6 J.R. Reid 11 J.R. Reid 11	Jimmy Black 6 Jimmy Black 6 Jimmy Black 5 Jimmy Black 5 Jimmy Black 5 Jimmy Black 6 Matt Doherty 4 Matt Doherty, Steve Hale 3 Steve Hale 7 n/a Steve Hale, Joe Wolf 6 Brad Daugherty, Steve Hale 4 Warren Martin 4 Steve Hale 4 Kenny Smith 5 Kenny Smith 5 Kenny Smith 7 Kenny Smith 8 Jeff Lebo 8 Steve Bucknall, Kevin Madden, Ranzino Smith 4	Mike Helms, Frank Johnson 14 Ernest Graham 27 Brook Steppe 14 Dereck Whittenburg 18 Ralph Sampson 12 Raymond Jones 27 Sidney Lowe 26 Murray Jarman 28 Mark Alarie 21 Delaney Rudd 24 Spud Webb 13 Mark Price 16 Jeff Baxter 21 Steve Hood 21 Andrew Kennedy 20 Chucky Brown 18 Sam Ivy 24 Derrick Lewis, Brian Williams 14
1 CH 2 QF 2 SF 2 CH 3 QF 3 SF 4 QF 4 QF 5 QF 5 CH 6 QF 7 QF 7 CH 8 QF 8 QF 8 SF	Maryland Georgia Tech NC State Virginia Clemson NC State Clemson Duke Wake Forest NC State Georgia Tech Maryland Maryland Virginia NC State Wake Forest Maryland Duke	W W W W W W L (OT) W L L W (2 OT) L W W L L L L L L L L L L L L L L L L	58-57 61-60 55-39 58-46 47-45 105-79 84-91 78-66 75-77 72-61 57-51 54-57 75-85 82-63 84-82 67-68 83-62 74-64	James Worthy 19 Michael Jordan 18 Sam Perkins 16 James Worthy 16 Matt Doherty, Michael Jordan 28 Sam Perkins 24 Matt Doherty 22 Michael Jordan 22 Kenny Smith 18 Kenny Smith 16 Brad Daugherty, Kenny Smith 16 Brad Daugherty, Kenny Smith 16 Brad Daugherty 22 Dave Popson 23 Joe Wolf 27 J.R. Reid 17 J.R. Reid 17 J.R. Reid 19 Jeff Lebo 16	James Worthy 8 James Worthy 10 James Worthy 10 James Worthy 6 Warren Martin 11 Brad Daugherty 13 Sam Perkins 12 Matt Doherty 10 Brad Daugherty 18 Brad Daugherty 11 Brad Daugherty 1 Brad Daugherty 8 Brad Daugherty 6 J.R. Reid 11 Dave Popson 6 J.R. Reid 11 J.R. Reid 11 J.R. Reid 14 J.R. Reid 10	Jimmy Black 6 Jimmy Black 6 Jimmy Black 5 Jimmy Black 5 Jimmy Black 6 Matt Doherty, Steve Hale 3 Steve Hale 7 n/a Steve Hale, Joe Wolf 6 Brad Daugherty, Steve Hale 4 Warren Martin 4 Steve Hale 4 Kenny Smith 5 Kenny Smith 7 Kenny Smith 7 Kenny Smith 8 Jeff Lebo 8 Steve Bucknall, Kevin Madden, Ranzino Smith 4 Steve Bucknall 4	Mike Helms, Frank Johnson 14 Ernest Graham 27 Brook Steppe 14 Dereck Whittenburg 18 Ralph Sampson 12 Raymond Jones 27 Sidney Lowe 26 Murray Jarman 28 Mark Alarie 21 Delaney Rudd 24 Spud Webb 13 Mark Price 16 Jeff Baxter 21 Steve Hood 21 Andrew Kennedy 20 Chucky Brown 18 Sam Ivy 24 Derrick Lewis, Brian Williams 14 Danny Ferry 19
1 CH 2 QF 2 SF 2 CH 3 QF 3 SF 4 QF 4 SF 5 QF 5 SCH 6 QF 7 QF 7 QF 7 CH 8 QF 8 SF 8 CH 9 QF	Maryland Georgia Tech NC State Virginia Clemson NC State Clemson Duke Wake Forest NC State Georgia Tech Maryland Maryland Virginia NC State Wake Forest Maryland Duke Wake Forest	W W W W W W L (OT) W L L W (2 OT) L W W L 2 OT) L W W W L W W W M M M M M M M M M M M M	58-57 61-60 55-39 58-46 47-45 105-79 84-91 78-66 75-77 72-61 57-51 54-57 75-85 82-63 84-82 67-68 83-62 74-64 61-65 77-62	James Worthy 19 Michael Jordan 18 Sam Perkins 16 James Worthy 16 Matt Doherty, Michael Jordan 28 Sam Perkins 24 Matt Doherty 22 Michael Jordan 22 Kenny Smith 18 Kenny Smith 16 Brad Daugherty, Kenny Smith 16 Brad Daugherty, Kenny Smith 16 Brad Daugherty 22 Dave Popson 23 Joe Wolf 27 J.R. Reid 17 J.R. Reid 19 Jeff Lebo 16 J.R. Reid 17	James Worthy 8 James Worthy 8 James Worthy 10 James Worthy 6 Warren Martin 11 Brad Daugherty 13 Sam Perkins 12 Matt Doherty 10 Brad Daugherty 18 Brad Daugherty 11 Brad Daugherty 11 Brad Daugherty 6 J.R. Reid 11 Dave Popson 6 J.R. Reid 11 J.R. Reid 14 J.R. Reid 10 Pete Chilcutt 10	Jimmy Black 6 Jimmy Black 6 Jimmy Black 5 Jimmy Black 5 Jimmy Black 6 Matt Doherty 6 Matt Doherty, Steve Hale 3 Steve Hale 7 n/a Steve Hale, Joe Wolf 6 Brad Daugherty, Steve Hale 4 Warren Martin 4 Steve Hale 4 Kenny Smith 5 Kenny Smith 5 Kenny Smith 7 Kenny Smith 8 Jeff Lebo 8 Steve Bucknall, Kevin Madden, Ranzino Smith 4 Steve Bucknall 4 Steve Bucknall 5	Mike Helms, Frank Johnson 14 Ernest Graham 27 Brook Steppe 14 Dereck Whittenburg 18 Ralph Sampson 12 Raymond Jones 27 Sidney Lowe 26 Murray Jarman 28 Mark Alarie 21 Delaney Rudd 24 Spud Webb 13 Mark Price 16 Jeff Baxter 21 Steve Hood 21 Andrew Kennedy 20 Chucky Brown 18 Sam lvy 24 Derrick Lewis, Brian Williams 14 Danny Ferry 19 Dennis Scott 24
1 CH 2 QF 2 SF 2 CH 3 QF 3 SF 4 QF 4 SF 5 QF 5 QF 5 CH 6 QF 7 QF 7 QF 7 CH 8 QF 8 SF	Maryland Georgia Tech NC State Virginia Clemson NC State Clemson Duke Wake Forest NC State Georgia Tech Maryland Maryland Maryland NC State Wake Forest Make Forest Maryland Maryland Duke Georgia Tech Maryland	W W W W W L (OTT) W L L W (2 OTT) L W W L 2 OTT) L W W W M W W M W W W W W W W W W W W W	58-57 61-60 55-39 58-46 47-45 105-79 84-91 78-66 75-77 72-61 57-51 54-57 75-85 82-63 84-82 67-68 83-62 74-64 61-65 77-62 88-58	James Worthy 19 Michael Jordan 18 Sam Perkins 16 James Worthy 16 Matt Doherty, Michael Jordan 28 Sam Perkins 24 Matt Doherty 22 Michael Jordan 22 Kenny Smith 18 Kenny Smith 16 Brad Daugherty, Kenny Smith 16 Brad Daugherty, Kenny Smith 16 Brad Daugherty 22 Dave Popson 23 Joe Wolf 27 J.R. Reid 17 J.R. Reid 19 Jeff Lebo 16 J.R. Reid 17 J.R. Reid 17 J.R. Reid 17	James Worthy 8 James Worthy 8 James Worthy 10 James Worthy 6 Warren Martin 11 Brad Daugherty 13 Sam Perkins 12 Matt Doherty 10 Brad Daugherty 18 Brad Daugherty 11 Brad Daugherty 8 Brad Daugherty 8 Brad Daugherty 6 J.R. Reid 8 J.R. Reid 11 Dave Popson 6 J.R. Reid 11 J.R. Reid 10 Pete Chilcutt 10 J.R. Reid 10	Jimmy Black 6 Jimmy Black 6 Jimmy Black 5 Jimmy Black 5 Jimmy Black 6 Matt Doherty 4 Matt Doherty, Steve Hale 3 Steve Hale 7 n/a Steve Hale, Joe Wolf 6 Brad Daugherty, Steve Hale 4 Warren Martin 4 Steve Hale 4 Kenny Smith 5 Kenny Smith 7 Kenny Smith 7 Kenny Smith 8 Jeff Lebo 8 Steve Bucknall, Kevin Madden, Ranzino Smith 4 Steve Bucknall 5 Steve Bucknall 5 Steve Bucknall 6	Mike Helms, Frank Johnson 14 Ernest Graham 27 Brook Steppe 14 Dereck Whittenburg 18 Ralph Sampson 12 Raymond Jones 27 Sidney Lowe 26 Murray Jarman 28 Mark Alarie 21 Delaney Rudd 24 Spud Webb 13 Mark Price 16 Jeff Baxter 21 Steve Hood 21 Andrew Kennedy 20 Chucky Brown 18 Sam Ivy 24 Derrick Lewis, Brian Williams 14 Danny Ferry 19 Dennis Scott 24 Tony Massenburg 21
1 CH 2 QF 2 SF 2 CH 3 3 QF 4 QF 4 QF 5 SF 5 CH 6 QF 7 QF 7 CH 8 8 QF 8 8 SF 8 CH 9 QF 9 QF 9 QF 9 QF 9 QF	Maryland Georgia Tech NC State Virginia Clemson NC State Clemson Duke Wake Forest NC State Georgia Tech Maryland Maryland Virginia NC State Wake Forest Maryland Duke Wake Forest Maryland Duke Georgia Tech Maryland	W W W W W W L (OT) W L L W (OT) L W W W L C OT) L W W W L C OT) L W W W W M C OT W W W W W W W W W W W W W W W W W W	58-57 61-60 55-39 58-46 47-45 105-79 84-91 78-66 75-77 72-61 57-51 54-57 75-85 82-63 84-82 67-68 83-62 74-64 61-65 77-62 88-58 77-74	James Worthy 19 Michael Jordan 18 Sam Perkins 16 James Worthy 16 Matt Doherty, Michael Jordan 28 Sam Perkins 24 Matt Doherty 22 Michael Jordan 22 Kenny Smith 18 Kenny Smith 16 Brad Daugherty, Kenny Smith 16 Brad Daugherty, Kenny Smith 16 Java Popson 23 Joe Wolf 27 J.R. Reid 17 J.R. Reid 19 Jeff Lebo 16 J.R. Reid 17 J.R. Reid 17 J.R. Reid 17 J.R. Reid 17 J.R. Reid 17 J.R. Reid 17 J.R. Reid 17 J.R. Reid 17 J.R. Reid 17 J.R. Reid 17	James Worthy 8 James Worthy 10 James Worthy 10 James Worthy 6 Warren Martin 11 Brad Daugherty 13 Sam Perkins 12 Matt Doherty 10 Brad Daugherty 11 Brad Daugherty 11 Brad Daugherty 11 Brad Daugherty 8 Brad Daugherty 6 J.R. Reid 8 J.R. Reid 11 Dave Popson 6 J.R. Reid 11 J.R. Reid 14 J.R. Reid 10 Pete Chilcutt 10 J.R. Reid 9 Scott Williams 11	Jimmy Black 6 Jimmy Black 5 Jimmy Black 5 Jimmy Black 5 Jimmy Black 5 Jimmy Black 5 Jimmy Black 6 Matt Doherty 4 Matt Doherty, Steve Hale 3 Steve Hale 7 n/a Steve Hale, Joe Wolf 6 Brad Daugherty, Steve Hale 4 Warren Martin 4 Steve Hale 4 Kenny Smith 5 Kenny Smith 5 Kenny Smith 7 Kenny Smith 8 Jeff Lebo 8 Steve Bucknall, Kevin Madden, Ranzino Smith 4 Steve Bucknall 4 Steve Bucknall 5 Steve Bucknall 6 Steve Bucknall 5	Mike Helms, Frank Johnson 14 Ernest Graham 27 Brook Steppe 14 Dereck Whittenburg 18 Ralph Sampson 12 Raymond Jones 27 Sidney Lowe 26 Murray Jarman 28 Mark Alarie 21 Delaney Rudd 24 Spud Webb 13 Mark Price 16 Jeff Baxter 21 Steve Hood 21 Andrew Kennedy 20 Chucky Brown 18 Sam Ivy 24 Derrick Lewis, Brian Williams 14 Danny Ferry 19 Dennis Scott 24 Tony Massenburg 21 Phil Henderson 16
1 CH 2 2 GF 2 2 CF 2 CH 3 3 SF 4 QF 4 QF 5 5 SF 5 CH 7 QF 7 QF 7 CH 8 QF 8 SF 8 CH 9 9 QF 9 9 QF	Maryland Georgia Tech NC State Virginia Clemson NC State Clemson Duke Wake Forest NC State Georgia Tech Maryland Maryland Maryland NC State Wake Forest Make Forest Maryland Maryland Duke Georgia Tech Maryland	W W W W W L (OTT) W L L W (2 OTT) L W W L 2 OTT) L W W W M W W M W W W W W W W W W W W W	58-57 61-60 55-39 58-46 47-45 105-79 84-91 78-66 75-77 72-61 57-51 54-57 75-85 82-63 84-82 67-68 83-62 74-64 61-65 77-62 88-58	James Worthy 19 Michael Jordan 18 Sam Perkins 16 James Worthy 16 Matt Doherty, Michael Jordan 28 Sam Perkins 24 Matt Doherty 22 Michael Jordan 22 Kenny Smith 18 Kenny Smith 16 Brad Daugherty, Kenny Smith 16 Brad Daugherty, Kenny Smith 16 Brad Daugherty 22 Dave Popson 23 Joe Wolf 27 J.R. Reid 17 J.R. Reid 19 Jeff Lebo 16 J.R. Reid 17 J.R. Reid 17 J.R. Reid 17	James Worthy 8 James Worthy 8 James Worthy 10 James Worthy 6 Warren Martin 11 Brad Daugherty 13 Sam Perkins 12 Matt Doherty 10 Brad Daugherty 18 Brad Daugherty 11 Brad Daugherty 8 Brad Daugherty 8 Brad Daugherty 6 J.R. Reid 8 J.R. Reid 11 Dave Popson 6 J.R. Reid 11 J.R. Reid 10 Pete Chilcutt 10 J.R. Reid 10	Jimmy Black 6 Jimmy Black 6 Jimmy Black 5 Jimmy Black 5 Jimmy Black 6 Matt Doherty 4 Matt Doherty, Steve Hale 3 Steve Hale 7 n/a Steve Hale, Joe Wolf 6 Brad Daugherty, Steve Hale 4 Warren Martin 4 Steve Hale 4 Kenny Smith 5 Kenny Smith 7 Kenny Smith 7 Kenny Smith 8 Jeff Lebo 8 Steve Bucknall, Kevin Madden, Ranzino Smith 4 Steve Bucknall 5 Steve Bucknall 5 Steve Bucknall 6	Mike Helms, Frank Johnson 14 Ernest Graham 27 Brook Steppe 14 Dereck Whittenburg 18 Ralph Sampson 12 Raymond Jones 27 Sidney Lowe 26 Murray Jarman 28 Mark Alarie 21 Delaney Rudd 24 Spud Webb 13 Mark Price 16 Jeff Baxter 21 Steve Hood 21 Andrew Kennedy 20 Chucky Brown 18 Sam Ivy 24 Derrick Lewis, Brian Williams 14 Danny Ferry 19 Dennis Scott 24 Tony Massenburg 21
1 CH 2 2 GF 2 CH 3 3 GF 3 3 SF 4 GF 5 5 SF 5 CH 6 GF 7 CH 8 GF 7 CH 8 GF 8 SF 9 GF 8 CH 9 GF 9 GF 1 GF 1 GF 1 GF 1 GF 1 GF 1 GF 1 GF 1	Maryland Georgia Tech NC State Virginia Clemson NC State Clemson Duke Wake Forest NC State Georgia Tech Maryland Maryland Virginia NC State Wake Forest Maryland Maryland Virginia NC State Wake Forest Maryland Duke Georgia Tech Maryland	W W W W L (OT) W L L W (2 OT) L W W L L W W W L L W W W L L W W W W	58-57 61-60 55-39 58-46 47-45 105-79 84-91 78-66 75-77 72-61 57-51 54-57 75-85 82-63 84-82 67-68 83-62 74-64 61-65 77-62 88-58 77-74 85-92	James Worthy 19 Michael Jordan 18 Sam Perkins 16 James Worthy 16 Matt Doherty, Michael Jordan 28 Sam Perkins 24 Matt Doherty 22 Michael Jordan 22 Kenny Smith 18 Kenny Smith 16 Brad Daugherty, Kenny Smith 16 Brad Daugherty, Kenny Smith 16 Brad Daugherty 22 Dave Popson 23 Joe Wolf 27 J.R. Reid 17 J.R. Reid 19 Jeff Lebo 16 J.R. Reid 17 J.R. Reid 17 J.R. Reid 17 J.R. Reid 17 J.R. Reid 17 J.R. Reid 17 J.R. Reid 17 J.R. Reid 17 J.R. Reid 17 J.R. Reid 17 J.R. Reid 17 J.R. Reid 14 Rick Fox 21	James Worthy 8 James Worthy 8 James Worthy 10 James Worthy 6 Warren Martin 11 Brad Daugherty 13 Sam Perkins 12 Matt Doherty 10 Brad Daugherty 18 Brad Daugherty 11 Brad Daugherty 11 Brad Daugherty 6 J.R. Reid 11 Dave Popson 6 J.R. Reid 11 J.R. Reid 14 J.R. Reid 10 Pete Chilcutt 10 J.R. Reid 9 Scott Williams 11 Scott Williams 11	Jimmy Black 6 Jimmy Black 5 Jimmy Black 5 Jimmy Black 5 Jimmy Black 5 Jimmy Black 5 Matt Doherty 4 Matt Doherty 4 Matt Doherty, Steve Hale 3 Steve Hale 7 n/a Steve Hale, Joe Wolf 6 Brad Daugherty, Steve Hale 4 Warren Martin 4 Steve Hale 4 Kenny Smith 5 Kenny Smith 5 Kenny Smith 7 Kenny Smith 8 Jeff Lebo 8 Steve Bucknall, Kevin Madden, Ranzino Smith 4 Steve Bucknall 5 Steve Bucknall 5 Steve Bucknall 5 King Rice 11	Mike Helms, Frank Johnson 14 Ernest Graham 27 Brook Steppe 14 Dereck Whittenburg 18 Ralph Sampson 12 Raymond Jones 27 Sidney Lowe 26 Murray Jarman 28 Mark Alarie 21 Delaney Rudd 24 Spud Webb 13 Mark Price 16 Jeff Baxter 21 Steve Hood 21 Andrew Kennedy 20 Chucky Brown 18 Sam Ivy 24 Derrick Lewis, Brian Williams 14 Danny Ferry 19 Dennis Scott 24 Tony Massenburg 21 Phil Henderson 16 Bryant Stith 32 Ricky Jones 16 John Crotty 23
1 CH 2 2 QF 2 2 SF 2 CH 3 QF 4 QF 4 QF 4 SF 5 QF 5 CH 6 QF 7 QF 8 QF 8 QF 8 QF 8 QF 8 QF 8 QF 9 QF 9 QF 1 QF 1 QF 1 QF 1 QF 1 QF 1 QF 1 QF 1	Maryland Georgia Tech NC State Virginia Clemson NC State Clemson Duke Wake Forest NC State Georgia Tech Maryland Maryland Maryland NC State Wake Forest Maryland Duke Uke Virginia Clemson Duke Virginia Clemson	W W W W W L (OT) W L U W (OT) W U L W W W U U U W W U U W W W W W W W	58-57 61-60 55-39 58-46 47-45 105-79 84-91 78-66 75-77 72-61 57-51 54-57 75-85 82-63 84-82 67-68 83-62 74-64 61-65 77-62 88-58 77-74 85-92 67-59	James Worthy 19 Michael Jordan 18 Sam Perkins 16 James Worthy 16 Matt Doherty, Michael Jordan 28 Sam Perkins 24 Matt Doherty 22 Michael Jordan 22 Kenny Smith 18 Kenny Smith 16 Brad Daugherty, Kenny Smith 16 Brad Daugherty, Zenaugherty 22 Dave Popson 23 Joe Wolf 27 J.R. Reid 17 J.R. Reid 17 J.R. Reid 19 Jeff Lebo 16 J.R. Reid 17 J.R. Reid 17 J.R. Reid 17 J.R. Reid 17 J.R. Reid 17 J.R. Reid 17 J.R. Reid 17 J.R. Reid 14 Rick Fox 21 Hubert Davis 15	James Worthy 8 James Worthy 8 James Worthy 10 James Worthy 6 Warren Martin 11 Brad Daugherty 13 Sam Perkins 12 Matt Doherty 10 Brad Daugherty 18 Brad Daugherty 11 Brad Daugherty 8 Brad Daugherty 6 J.R. Reid 11 Dave Popson 6 J.R. Reid 11 J.R. Reid 11 J.R. Reid 10 Pete Chilcutt 10 J.R. Reid 9 Scott Williams 11 Scott Williams 12 George Lynch 8	Jimmy Black 6 Jimmy Black 5 Jimmy Black 5 Jimmy Black 5 Jimmy Black 5 Jimmy Black 6 Matt Doherty 4 Matt Doherty, Steve Hale 3 Steve Hale 7 n/a Steve Hale, Joe Wolf 6 Brad Daugherty, Steve Hale 4 Warren Martin 4 Steve Hale 4 Kenny Smith 5 Kenny Smith 5 Kenny Smith 7 Kenny Smith 8 Jeff Lebo 8 Steve Bucknall, Kevin Madden, Ranzino Smith 4 Steve Bucknall 5 Steve Bucknall 5 Steve Bucknall 5 Steve Bucknall 5 King Rice 11 King Rice 6 Rick Fox 6 King Rice 7	Mike Helms, Frank Johnson 14 Ernest Graham 27 Brook Steppe 14 Dereck Whittenburg 18 Ralph Sampson 12 Raymond Jones 27 Sidney Lowe 26 Murray Jarman 28 Mark Alarie 21 Delaney Rudd 24 Spud Webb 13 Mark Price 16 Jeff Baxter 21 Steve Hood 21 Andrew Kennedy 20 Chucky Brown 18 Sam Ivy 24 Derrick Lewis, Brian Williams 14 Danny Ferry 19 Dennis Scott 24 Tony Massenburg 21 Phil Henderson 16 Bryant Stith 32 Ricky Jones 16
1 CH 2 QF 2 SF 2 CH 3 QF 4 QF 4 QF 4 QF 4 QF 5 QF 5 QF 5 CH 6 QF 7 QF 7 QF 7 QF 8 QF 8 QF 8 QF 9 QF 9 QF 1 QF	Maryland Georgia Tech NC State Virginia Clemson NC State Clemson Duke Wake Forest NC State Georgia Tech Maryland Maryland Virginia NC State Wake Forest Maryland Virginia NC State Wake Forest Maryland Duke Georgia Tech Maryland Duke Georgia Tech Maryland Duke Georgia Tech Maryland Duke Wake Forest Maryland Duke Wake Forest Maryland Duke	W W W W W W W U (OT) W L W (OT) W L W W U (OT) W U U U W W W U (OT) W W W W W W W W W W W W W W W W W W W	58-57 61-60 55-39 58-46 47-45 105-79 84-91 78-66 57-51 54-57 75-85 82-63 84-82 67-68 83-62 74-64 61-65 77-62 88-58 77-74 85-92 67-59 76-71 96-74 80-65	James Worthy 19 Michael Jordan 18 Sam Perkins 16 James Worthy 16 Matt Doherty, Michael Jordan 28 Sam Perkins 24 Matt Doherty 22 Michael Jordan 22 Kenny Smith 18 Kenny Smith 16 Brad Daugherty, Kenny Smith 16 Brad Daugherty, Kenny Smith 16 Brad Daugherty 22 Dave Popson 23 Joe Wolf 27 J.R. Reid 17 J.R. Reid 19 Jeff Lebo 16 J.R. Reid 17 J.R. Reid 18 Rick Fox 21 Hubert Davis 15 Pete Chilcutt, Rick Fox 13 Rick Fox 25 Hubert Davis 23	James Worthy 8 James Worthy 8 James Worthy 10 James Worthy 6 Warren Martin 11 Brad Daugherty 13 Sam Perkins 12 Matt Doherty 10 Brad Daugherty 18 Brad Daugherty 18 Brad Daugherty 8 Brad Daugherty 6 J.R. Reid 11 Dave Popson 6 J.R. Reid 11 J.R. Reid 11 J.R. Reid 14 J.R. Reid 10 Pete Chilcutt 10 J.R. Reid 9 Scott Williams 11 Scott Williams 12 George Lynch 8 Rick Fox 15 Pete Chilcutt 8 Eric Montross 10	Jimmy Black 6 Jimmy Black 6 Jimmy Black 5 Jimmy Black 5 Jimmy Black 6 Matt Doherty 4 Matt Doherty, Steve Hale 3 Steve Hale 7 n/a Steve Hale, Joe Wolf 6 Brad Daugherty, Steve Hale 4 Warren Martin 4 Steve Hale 4 Kenny Smith 5 Kenny Smith 7 Kenny Smith 8 Jeff Lebo 8 Steve Bucknall, Kevin Madden, Ranzino Smith 4 Steve Bucknall 5 Steve Bucknall 5 Steve Bucknall 5 Steve Bucknall 5 King Rice 11 King Rice 6 Rick Fox 6 King Rice 7 Derrick Phelps 6	Mike Helms, Frank Johnson 14 Ernest Graham 27 Brook Steppe 14 Dereck Whittenburg 18 Ralph Sampson 12 Raymond Jones 27 Sidney Lowe 26 Murray Jarman 28 Mark Alarie 21 Delaney Rudd 24 Spud Webb 13 Mark Price 16 Jeff Baxter 21 Steve Hood 21 Andrew Kennedy 20 Chucky Brown 18 Sam lvy 24 Derrick Lewis, Brian Williams 14 Danny Ferry 19 Dennis Scott 24 Tony Massenburg 21 Phil Henderson 16 Bryant Stith 32 Ricky Jones 16 John Crotty 23 Christian Laettner 22 Rodney Rogers 29
1 CH 2 QF 2 QF 2 CH 3 QF 4 QF 4 SF 5 SF 5 SF 5 SF 5 SF 7 CH 8 QF 7 CH 8 QF 7 CH 9 QF 9 QF 9 QF 1 QF 1 QF 1 QF 2 QF 2 QF 2 QF 2 QF 2 QF 2 QF 2 QF 2	Maryland Georgia Tech NC State Virginia Clemson NC State Clemson Duke Wake Forest NC State Georgia Tech Maryland Maryland Maryland Maryland Duke Georgia Tech Maryland Ctemson Duke Georgia Tech Wake Forest Maryland Use Georgia Tech Maryland Use Georgia Tech Maryland Use Georgia Tech Maryland Use Georgia Tech Maryland Use Virginia Clemson Virginia Duke Wake Forest Florida State	W W W W W W U(OT) W L W(OT) W L W W U(2 OT) W W W U(2 OT) U W W W W W W W W W W W W W W W W W W	58-57 61-60 55-39 58-46 47-45 105-79 84-91 78-66 75-77 72-61 57-51 54-57 75-85 82-63 84-82 67-68 83-62 74-64 61-65 77-62 88-58 77-74 80-65 80-76	James Worthy 19 Michael Jordan 18 Sam Perkins 16 James Worthy 16 Matt Doherty, Michael Jordan 28 Sam Perkins 24 Matt Doherty, Michael Jordan 28 Sam Perkins 24 Matt Doherty 22 Michael Jordan 22 Kenny Smith 18 Kenny Smith 16 Brad Daugherty, Kenny Smith 16 Brad Daugherty, Z2 Dave Popson 23 Joe Wolf 27 J.R. Reid 17 J.R. Reid 17 J.R. Reid 19 Jeff Lebo 16 J.R. Reid 17 J.R. Reid 17 J.R. Reid 17 J.R. Reid 17 J.R. Reid 17 J.R. Reid 17 J.R. Reid 17 J.R. Reid 18 Rick Fox 21 Hubert Davis 15 Pete Chilcutt, Rick Fox 13 Rick Fox 25 Hubert Davis 28 Hubert Davis 28	James Worthy 8 James Worthy 8 James Worthy 10 James Worthy 6 Warren Martin 11 Brad Daugherty 13 Sam Perkins 12 Matt Doherty 10 Brad Daugherty 18 Brad Daugherty 8 Brad Daugherty 8 Brad Daugherty 6 J.R. Reid 8 J.R. Reid 11 Dave Popson 6 J.R. Reid 11 J.R. Reid 10 J.R.	Jimmy Black 6 Jimmy Black 6 Jimmy Black 5 Jimmy Black 5 Jimmy Black 5 Jimmy Black 5 Jimmy Black 6 Matt Doherty 4 Matt Doherty, Steve Hale 3 Steve Hale 7 n/a Steve Hale, Joe Wolf 6 Brad Daugherty, Steve Hale 4 Warren Martin 4 Steve Hale 4 Kenny Smith 5 Kenny Smith 7 Kenny Smith 7 Kenny Smith 8 Jeff Lebo 8 Steve Bucknall, Kevin Madden, Ranzino Smith 4 Steve Bucknall 4 Steve Bucknall 5 Steve Bucknall 6 Steve Bucknall 5 King Rice 11 King Rice 1 King Rice 6 Ring Rice 7 Derrick Phelps 6 Derrick Phelps 7	Mike Helms, Frank Johnson 14 Ernest Graham 27 Brook Steppe 14 Dereck Whittenburg 18 Ralph Sampson 12 Raymond Jones 27 Sidney Lowe 26 Murray Jarman 28 Mark Alarie 21 Delaney Rudd 24 Spud Webb 13 Mark Price 16 Jeff Baxter 21 Steve Hood 21 Andrew Kennedy 20 Chucky Brown 18 Sam Ivy 24 Derrick Lewis, Brian Williams 14 Danny Ferry 19 Dennis Scott 24 Tony Massenburg 21 Phil Henderson 16 Bryant Stith 32 Ricky Jones 16 John Crotty 23 Christian Laettner 22 Rodney Rogers 29 Charlie Ward 15
1 CH 2 QF 2 SF 2 CH 3 3 SF 4 QF 4 SF 5 SF 5 CF 5 CF 7 QF 7 SF 8 QF 8 SF 8 CH 9 QF 9 QF 1 QF 1 QF 2 QF 2 QF 2 QF 2 2 CH	Maryland Georgia Tech NC State Virginia Clemson NC State Clemson Duke Wake Forest NC State Georgia Tech Maryland Maryland Virginia NC State Wake Forest Maryland Uirginia NC State Wake Forest Maryland Duke Georgia Tech Maryland Duke Georgia Tech Maryland Duke Forest Maryland Duke Virginia Clemson Virginia Duke Wake Forest Florida State Duke	W W W W W W W W W C (OT) W L W (OT) W L W W W U (OT) W W W W W W U (OT)	58-57 61-60 55-39 58-46 47-45 105-79 84-91 78-66 75-77 72-61 57-51 54-57 75-85 82-63 84-82 67-68 83-62 74-64 61-65 77-62 88-58 77-62 88-92 67-59 67-59 80-76 80-76 74-94	James Worthy 19 Michael Jordan 18 Sam Perkins 16 James Worthy 16 Matt Doherty, Michael Jordan 28 Sam Perkins 24 Matt Doherty 22 Michael Jordan 22 Kenny Smith 18 Kenny Smith 16 Brad Daugherty, Kenny Smith 16 Brad Daugherty, Kenny Smith 16 Brad Daugherty, Kenny Smith 16 James Popson 23 Joe Wolf 27 J.R. Reid 17 J.R. Reid 17 J.R. Reid 19 Jeff Lebo 16 J.R. Reid 17 J.R. Reid 18 Rick Fox 21 Hubert Davis 15 Pete Chilcutt, Rick Fox 13 Rick Fox 25 Hubert Davis 28 Hubert Davis 28	James Worthy 8 James Worthy 10 James Worthy 10 James Worthy 6 Warren Martin 11 Brad Daugherty 13 Sam Perkins 12 Matt Doherty 10 Brad Daugherty 18 Brad Daugherty 11 Brad Daugherty 8 Brad Daugherty 6 J.R. Reid 11 Dave Popson 6 J.R. Reid 11 J.R. Reid 11 J.R. Reid 10 Pete Chilcutt 10 J.R. Reid 10 Scott Williams 11 Scott Williams 11 Scott Williams 12 George Lynch 8 Rick Fox 15 Pete Chilcutt 8 Eric Montross 10 George Lynch 14 George Lynch, Eric Montross 5	Jimmy Black 6 Jimmy Black 5 Jimmy Black 5 Jimmy Black 5 Jimmy Black 5 Jimmy Black 6 Matt Doherty 4 Matt Doherty, Steve Hale 3 Steve Hale 7 n/a Steve Hale, Joe Wolf 6 Brad Daugherty, Steve Hale 4 Warren Martin 4 Steve Hale 4 Kenny Smith 5 Kenny Smith 5 Kenny Smith 7 Kenny Smith 8 Jeff Lebo 8 Steve Bucknall, Kevin Madden, Ranzino Smith 4 Steve Bucknall 5 Steve Bucknall 5 Steve Bucknall 5 Steve Bucknall 5 Steve Bucknall 5 King Rice 11 King Rice 6 Rick Fox 6 King Rice 7 Derrick Phelps 6 Derrick Phelps 7 Derrick Phelps 7	Mike Helms, Frank Johnson 14 Ernest Graham 27 Brook Steppe 14 Dereck Whittenburg 18 Ralph Sampson 12 Raymond Jones 27 Sidney Lowe 26 Murray Jarman 28 Mark Alarie 21 Delaney Rudd 24 Spud Webb 13 Mark Price 16 Jeff Baxter 21 Steve Hood 21 Andrew Kennedy 20 Chucky Brown 18 Sam Ivy 24 Derrick Lewis, Brian Williams 14 Danny Ferry 19 Dennis Scott 24 Tony Massenburg 21 Phil Henderson 16 Bryant Stith 32 Ricky Jones 16 John Crotty 23 Christian Laettner 22 Rodney Rogers 29 Charlie Ward 15 Christian Laettner 25
1 CH 2 2 QF 2 2 SF 2 CH 3 3 SF 4 4 SF 5 5 CF 5 5 CF 5 5 CF 7 7 CF 7 7 CF 7 7 CF 7 7 CF 9 9 QF 9 9 QF 1 QF 1 1 QF 1 1 QF 1 1 QF 2 2 QF 2 2 QF 2 2 QF 2 2 2 F 2 2 2 F	Maryland Georgia Tech NC State Virginia Clemson NC State Clemson Duke Wake Forest NC State Georgia Tech Maryland Maryland Maryland Maryland Duke Georgia Tech Maryland Ctemson Duke Georgia Tech Wake Forest Maryland Use Georgia Tech Maryland Use Georgia Tech Maryland Use Georgia Tech Maryland Use Georgia Tech Maryland Use Virginia Clemson Virginia Duke Wake Forest Florida State	W W W W W W W U (OT) W L W (OT) W L W W U (OT) W U U U W W W U (OT) W W W W W W W W W W W W W W W W W W W	58-57 61-60 55-39 58-46 47-45 105-79 84-91 78-66 75-77 72-61 57-51 54-57 75-85 82-63 84-82 67-68 83-62 74-64 61-65 77-62 88-58 77-74 80-65 80-76	James Worthy 19 Michael Jordan 18 Sam Perkins 16 James Worthy 16 Matt Doherty, Michael Jordan 28 Sam Perkins 24 Matt Doherty, Michael Jordan 28 Sam Perkins 24 Matt Doherty 22 Michael Jordan 22 Kenny Smith 18 Kenny Smith 16 Brad Daugherty, Kenny Smith 16 Brad Daugherty, Z2 Dave Popson 23 Joe Wolf 27 J.R. Reid 17 J.R. Reid 17 J.R. Reid 19 Jeff Lebo 16 J.R. Reid 17 J.R. Reid 17 J.R. Reid 17 J.R. Reid 17 J.R. Reid 17 J.R. Reid 17 J.R. Reid 17 J.R. Reid 18 Rick Fox 21 Hubert Davis 15 Pete Chilcutt, Rick Fox 13 Rick Fox 25 Hubert Davis 28 Hubert Davis 28	James Worthy 8 James Worthy 8 James Worthy 10 James Worthy 6 Warren Martin 11 Brad Daugherty 13 Sam Perkins 12 Matt Doherty 10 Brad Daugherty 18 Brad Daugherty 8 Brad Daugherty 8 Brad Daugherty 6 J.R. Reid 8 J.R. Reid 11 Dave Popson 6 J.R. Reid 11 J.R. Reid 10 J.R.	Jimmy Black 6 Jimmy Black 6 Jimmy Black 5 Jimmy Black 5 Jimmy Black 5 Jimmy Black 5 Jimmy Black 6 Matt Doherty 4 Matt Doherty, Steve Hale 3 Steve Hale 7 n/a Steve Hale, Joe Wolf 6 Brad Daugherty, Steve Hale 4 Warren Martin 4 Steve Hale 4 Kenny Smith 5 Kenny Smith 7 Kenny Smith 7 Kenny Smith 8 Jeff Lebo 8 Steve Bucknall, Kevin Madden, Ranzino Smith 4 Steve Bucknall 4 Steve Bucknall 5 Steve Bucknall 6 Steve Bucknall 5 King Rice 11 King Rice 1 King Rice 6 Ring Rice 7 Derrick Phelps 6 Derrick Phelps 7	Mike Helms, Frank Johnson 14 Ernest Graham 27 Brook Steppe 14 Dereck Whittenburg 18 Ralph Sampson 12 Raymond Jones 27 Sidney Lowe 26 Murray Jarman 28 Mark Alarie 21 Delaney Rudd 24 Spud Webb 13 Mark Price 16 Jeff Baxter 21 Steve Hood 21 Andrew Kennedy 20 Chucky Brown 18 Sam Ivy 24 Derrick Lewis, Brian Williams 14 Danny Ferry 19 Dennis Scott 24 Tony Massenburg 21 Phil Henderson 16 Bryant Stith 32 Ricky Jones 16 John Crotty 23 Christian Laettner 22 Rodney Rogers 29 Charlie Ward 15

YEAR	OPPONENT	W/L	SCORE	POINTS	REBOUNDS	ASSISTS	OPPT. SCORER
1994 QF 1994 SF	Florida State Wake Forest	W W (OT)	83-69 86-84	Jerry Stackhouse 19 Eric Montross 15	Rasheed Wallace 16 Eric Montross 11	Derrick Phelps, Brian Reese 4 Derrick Phelps 6	Bob Sura 24 Randolph Childress 31
1994 CH	Virginia	W	73-66	Jerry Stackhouse 14	Eric Montross 9	Derrick Phelps 9	Harold Deane 19
1995 QF	Clemson	W	78-62	Donald Williams 15	Rasheed Wallace 8	Jeff McInnis 5	Greg Buckner 15
1995 SF	Maryland	W (OT)	97-92	Rasheed Wallace 33	Jerry Stackhouse 14	Jerry Stackhouse 4	Joe Smith 24
1995 CH 1996 QF	Wake Forest Clemson	L (OT)	80-82 73-75	Jerry Stackhouse 24 Jeff McInnis 22	Dante Calabria 9 Antawn Jamison 8	Jerry Stackhouse 4 Jeff McInnis 6	Randolph Childress 37 Greg Buckner,
1990 QI	Ciellison	L	73-73	Jen McIllins 22	Alitawii Jalilisuli G	Jen Mennis o	Terrell McIntyre 20
1997 QF	Virginia	W	78-68	Antawn Jamison 24	Antawn Jamison 10	Ed Cota 10	Courtney Alexander 27
1997 SF	Wake Forest	W	86-73	Shammond Williams 24	Vince Carter 9	Ed Cota, Shammond Williams 7	Tim Duncan 33
1997 CH 1998 QF	NC State	W	64-54 73-46	Shammond Williams 23 Antawn Jamison 25	Antawn Jamison 11 Antawn Jamison 7	Ed Cota 5 Ed Cota 6	C.C. Harrison 13 C.C. Harrison 16
1998 SF	Maryland	W (OT)	83-73	Shammond Williams 25	Ademola Okulaja 11	Ed Cota 5	Rodney Elliott 16
1998 CH	Duke	W	83-68	Antawn Jamison 22	Antawn Jamison 18	Ed Cota 5	Roshown McLeod 24
1999 QF	Georgia Tech	W	78-49	Ed Cota 14	Vasco Evtimov 8	Ed Cota 9	Jason Collier 17
1999 SF 1999 CH	Maryland Duke	W L	86-79 73-96	Max Owens 23 Max Owens 22	Brendan Haywood 10 Ademola Okulaja 10	Ed Cota 9 Ed Cota 11	Steve Francis 31 William Avery 29
2000 QF	Wake Forest	L	52-58	Jason Capel 14	Jason Capel, Joseph Forte 7	Jason Capel 5	Craig Dawson 17
2001 QF	Clemson	W	99-81	Jason Capel 23	Jason Capel 9	Ronald Curry 10	Will Solomon 23
2001 SF	Georgia Tech	W	70-63	Joseph Forte 27	Joseph Forte 12	Jason Capel 4	Shaun Fein 18
2001 CH	Duke	<u>L</u>	53-79	Joseph Forte 14	Brendan Haywood 13	Jason Capel, Joseph Forte 4	Mike Dunleavy Jr. 24
2002 QF 2003 QF	Duke Maryland	L W	48-60 84-72	Kris Lang 14 Jawad Williams 25	Jason Capel 12 Rashad McCants 11	Jason Capel 4 Raymond Felton 10	Jason Williams 20 Drew Nicholas 18
2003 QT	Duke	Ľ	63-75	Raymond Felton 18	Jawad Williams 8	Raymond Felton 5	Daniel Ewing 19
2004 QF	Georgia Tech	L	82-83	Sean May 27	Sean May 8	Raymond Felton 6	Jarrett Jack,
							Luke Schenscher 17
2005 QF 2005 SF	Clemson	W	88-81 75-78	Raymond Felton 29 Raymond Felton, Sean May,	Raymond Felton 7	Raymond Felton 3	Shawan Robinson 17
2005 SF	Georgia Tech	L	/5-/6	Rashad McCants 17	Sean May 11	Raymond Felton, Jackie Manuel, Melvin Scott, Jawad Williams 2	Will Bynum 35
2006 QF	Virginia	W	79-67	Reyshawn Terry 24	David Noel 11	David Noel 5	Sean Singletary 29
2006 SF	Boston College	L	82-85	Tyler Hansbrough 23	Tyler Hansbrough 11	Bobby Frasor 4	Craig Smith 23
2007 QF	Florida State	W	73-58	Wayne Ellington 18	Reyshawn Terry 9	Ty Lawson 8 Ty Lawson 8	Al Thornton 12
2007 SF 2007 CH	Boston College NC State	W W	71-56 89-80	Brandan Wright 20 Wayne Ellington,	Tyler Hansbrough 13 Ty Lawson, Reyshawn Terry	Ty Lawson 8 Ty Lawson 4	Sean Marshall 23 Brandon Costner 28
2007 011	No otato		00 00	Brandan Wright 16	Brandan Wright 4	Ty Lawson 1	Diamon Cosmon 20
2008 QF	Florida State	W	82-70	Tyler Hansbrough 22	Marcus Ginyard, Tyler Hansbrough 6	Marcus Ginyard 4	Jason Rich 23
2008 SF	Virginia Tech	W	68-66	Tyler Hansbrough 26	Tyler Hansbrough 9	Marcus Ginyard 4	A.D. Vassallo 17
2008 CH	Clemson	W	86-81	Wayne Ellington 24	Tyler Hansbrough 11	Ty Lawson 8	K.C. Rivers 28
2009 QF	Virginia Tech	W	79-76	Tyler Hansbrough 28	Tyler Hansbrough 8	Larry Drew, Wayne Ellington 4	A.D. Vassallo 26
2009 SF	Florida State	L	73-70 58-62	Wayne Ellington 24	Tyler Hansbrough 11	Larry Drew, Wayne Ellington 3	Toney Douglas 27
2010 1st 2011 QF	Georgia Tech Miami	L W	61-59	Tyler Zeller 17 Harrison Barnes 18	Tyler Zeller 10 John Henson 13	Larry Drew 8 Kendall Marshall 10	Derrick Favors 18 Malcolm Grant 16
2011 SF	Clemson	W (OT)	92-87	Harrison Barnes 40	John Henson 11	Kendall Marshall 9	Demontez Stitt 25
2011 CH	Duke	L	58-75	Harrison Barnes 16	John Henson 18	Kendall Marshall 4	Nolan Smith 20
2012 QF	Maryland	W	85-69	Harrison Barnes, Reggie Bullock 15	James Michael McAdoo 8	Kendall Marshall 12	Terrell Stoglin 30
2012 SF	NC State	W	CO C7	Tyler Zeller 23	Tyler Zeller 9	Manufall Manufall 10	
2012 CH	Florida State		69-67			Kendall Marshall 10	C.J. Leslie 22
2013 QF		L	82-85	Harrison Barnes 23	Tyler Zeller 12	Kendall Marshall 9	Michael Snaer 18
	Florida State	W	82-85 83-62	Harrison Barnes 23 P.J. Hairston 21	Tyler Zeller 12 Reggie Bullock 9	Kendall Marshall 9 Marcus Paige 10	Michael Snaer 18 Michael Snaer 20
2013 SF			82-85	Harrison Barnes 23 P.J. Hairston 21 Reggie Bullock,	Tyler Zeller 12	Kendall Marshall 9 Marcus Paige 10 Reggie Bullock,	Michael Snaer 18
2013 SF 2013 CH	Florida State Maryland Miami	W W L	82-85 83-62 79-76 77-87	Harrison Barnes 23 P.J. Hairston 21 Reggie Bullock, Dexter Strickland 15 P.J. Hairston 28	Tyler Zeller 12 Reggie Bullock 9 Reggie Bullock 9 Reggie Bullock 7	Kendall Marshall 9 Marcus Paige 10 Reggie Bullock, Dexter Strickland 4 Dexter Strickland 8	Michael Snaer 18 Michael Snaer 20 Alex Len 20 Shane Larkin 28
2013 SF	Florida State Maryland	W	82-85 83-62 79-76	Harrison Barnes 23 P.J. Hairston 21 Reggie Bullock, Dexter Strickland 15	Tyler Zeller 12 Reggie Bullock 9 Reggie Bullock 9 Reggie Bullock 7 James Michael McAdoo,	Kendall Marshall 9 Marcus Paige 10 Reggie Bullock, Dexter Strickland 4	Michael Snaer 18 Michael Snaer 20 Alex Len 20 Shane Larkin 28 James Robinson,
2013 SF 2013 CH 2014 QF	Florida State Maryland Miami Pittsburgh	W W L	82-85 83-62 79-76 77-87 75-80	Harrison Barnes 23 P.J. Hairston 21 Reggie Bullock, Dexter Strickland 15 P.J. Hairston 28 Marcus Paige 27	Tyler Zeller 12 Reggie Bullock 9 Reggie Bullock 9 Reggie Bullock 7 James Michael McAdoo, J.P. Tokoto 7	Kendall Marshall 9 Marcus Paige 10 Reggie Bullock, Dexter Strickland 4 Dexter Strickland 8 Nate Britt 5	Michael Snaer 18 Michael Snaer 20 Alex Len 20 Shane Larkin 28 James Robinson, Talib Zanna 19
2013 SF 2013 CH 2014 QF 2015 1st	Florida State Maryland Miami Pittsburgh Boston College	W W L L	82-85 83-62 79-76 77-87 75-80	Harrison Barnes 23 P.J. Hairston 21 Reggie Bullock, Dexter Strickland 15 P.J. Hairston 28 Marcus Paige 27 Brice Johnson, Marcus Paige 17	Tyler Zeller 12 Reggie Bullock 9 Reggie Bullock 9 Reggie Bullock 7 James Michael McAdoo, J.P. Tokoto 7 Brice Johnson, J.P. Tokoto 9	Kendall Marshall 9 Marcus Paige 10 Reggie Bullock, Dexter Strickland 4 Dexter Strickland 8 Nate Britt 5 Marcus Paige 9	Michael Snaer 18 Michael Snaer 20 Alex Len 20 Shane Larkin 28 James Robinson, Talib Zanna 19 Aaron Brown 20
2013 SF 2013 CH 2014 QF	Florida State Maryland Miami Pittsburgh	W W L	82-85 83-62 79-76 77-87 75-80	Harrison Barnes 23 P.J. Hairston 21 Reggie Bullock, Dexter Strickland 15 P.J. Hairston 28 Marcus Paige 27	Tyler Zeller 12 Reggie Bullock 9 Reggie Bullock 9 Reggie Bullock 7 James Michael McAdoo, J.P. Tokoto 7	Kendall Marshall 9 Marcus Paige 10 Reggie Bullock, Dexter Strickland 4 Dexter Strickland 8 Nate Britt 5	Michael Snaer 18 Michael Snaer 20 Alex Len 20 Shane Larkin 28 James Robinson, Talib Zanna 19
2013 SF 2013 CH 2014 QF 2015 1st 2015 QF 2015 SF 2015 CH	Florida State Maryland Miami Pittsburgh Boston College Louisville Virginia Notre Dame	W W L L W W	82-85 83-62 79-76 77-87 75-80 81-63 70-60 71-67 82-90	Harrison Barnes 23 P.J. Hairston 21 Reggie Bullock, Dexter Strickland 15 P.J. Hairston 28 Marcus Paige 27 Brice Johnson, Marcus Paige 17 Brice Johnson 22 Justin Jackson 22 Marcus Paige 24	Tyler Zeller 12 Reggie Bullock 9 Reggie Bullock 9 Reggie Bullock 7 James Michael McAdoo, J.P. Tokoto 7 Brice Johnson, J.P. Tokoto 9 Brice Johnson 7 Kennedy Meeks 9 J.P. Tokoto 6	Kendall Marshall 9 Marcus Paige 10 Reggie Bullock, Dexter Strickland 4 Dexter Strickland 8 Nate Britt 5 Marcus Paige 9 Marcus Paige 5 Marcus Paige 5 J.P. Tokoto 7	Michael Snaer 18 Michael Snaer 20 Alex Len 20 Shane Larkin 28 James Robinson, Talib Zanna 19 Aaron Brown 20 Terry Rozier 20 Malcolm Brogdon 25 Jerian Grant 24
2013 CH 2014 QF 2015 1st 2015 QF 2015 SF 2015 CH 2016 QF	Florida State Maryland Miami Pittsburgh Boston College Louisville Virginia Notre Dame Pittsburgh	W W L L W W W L	82-85 83-62 79-76 77-87 75-80 81-63 70-60 71-67 82-90 88-81	Harrison Barnes 23 P.J. Hairston 21 Reggie Bullock, Dexter Strickland 15 P.J. Hairston 28 Marcus Paige 27 Brice Johnson, Marcus Paige 17 Brice Johnson 22 Justin Jackson 22 Marcus Paige 24 Joel Berry II – 20	Tyler Zeller 12 Reggie Bullock 9 Reggie Bullock 9 Reggie Bullock 7 James Michael McAdoo, J.P. Tokoto 7 Brice Johnson, J.P. Tokoto 9 Brice Johnson 7 Kennedy Meeks 9 J.P. Tokoto 6 Brice Johnson 10	Kendall Marshall 9 Marcus Paige 10 Reggie Bullock, Dexter Strickland 4 Dexter Strickland 8 Nate Britt 5 Marcus Paige 9 Marcus Paige 5 Marcus Paige, J.P.Tokoto 5 J.P. Tokoto 7 Theo Pinson 7	Michael Snaer 18 Michael Snaer 20 Alex Len 20 Shane Larkin 28 James Robinson, Talib Zanna 19 Aaron Brown 20 Terry Rozier 20 Malcolm Brogdon 25 Jerian Grant 24 Jamel Artis, Michael Young 19
2013 SF 2013 CH 2014 QF 2015 1st 2015 QF 2015 SF 2015 CH 2016 QF 2016 SF	Florida State Maryland Miami Pittsburgh Boston College Louisville Virginia Notre Dame Pittsburgh Notre Dame	W W L L W W L	82-85 83-62 79-76 77-87 75-80 81-63 70-60 71-67 82-90 88-81 78-47	Harrison Barnes 23 P.J. Hairston 21 Reggie Bullock, Dexter Strickland 15 P.J. Hairston 28 Marcus Paige 27 Brice Johnson, Marcus Paige 17 Brice Johnson 22 Justin Jackson 22 Marcus Paige 24 Joel Berry II – 20 Marcus Paige 16	Tyler Zeller 12 Reggie Bullock 9 Reggie Bullock 7 James Michael McAdoo, J.P. Tokoto 7 Brice Johnson, J.P. Tokoto 9 Brice Johnson 7 Kennedy Meeks 9 J.P. Tokoto 6 Brice Johnson 10 Isaiah Hicks 15	Kendall Marshall 9 Marcus Paige 10 Reggie Bullock, Dexter Strickland 4 Dexter Strickland 8 Nate Britt 5 Marcus Paige 9 Marcus Paige 5 Marcus Paige, J.P.Tokoto 5 J.P. Tokoto 7 Theo Pinson 7 Marcus Paige 7	Michael Snaer 18 Michael Snaer 20 Alex Len 20 Shane Larkin 28 James Robinson, Talib Zanna 19 Aaron Brown 20 Terry Rozier 20 Malcolm Brogdon 25 Jerian Grant 24 Jamel Artis, Michael Young 19 Bonzie Colson 15
2013 CH 2014 QF 2015 1st 2015 QF 2015 SF 2015 CH 2016 QF	Florida State Maryland Miami Pittsburgh Boston College Louisville Virginia Notre Dame Pittsburgh Notre Dame Virginia	W W L L W W W L	82-85 83-62 79-76 77-87 75-80 81-63 70-60 71-67 82-90 88-81	Harrison Barnes 23 P.J. Hairston 21 Reggie Bullock, Dexter Strickland 15 P.J. Hairston 28 Marcus Paige 27 Brice Johnson, Marcus Paige 17 Brice Johnson 22 Justin Jackson 22 Marcus Paige 24 Joel Berry II – 20	Tyler Zeller 12 Reggie Bullock 9 Reggie Bullock 9 Reggie Bullock 7 James Michael McAdoo, J.P. Tokoto 7 Brice Johnson, J.P. Tokoto 9 Brice Johnson 7 Kennedy Meeks 9 J.P. Tokoto 6 Brice Johnson 10 Isaiah Hicks 15 Brice Johnson 9	Kendall Marshall 9 Marcus Paige 10 Reggie Bullock, Dexter Strickland 4 Dexter Strickland 8 Nate Britt 5 Marcus Paige 9 Marcus Paige 5 Marcus Paige, J.P.Tokoto 5 J.P. Tokoto 7 Theo Pinson 7	Michael Snaer 18 Michael Snaer 20 Alex Len 20 Shane Larkin 28 James Robinson, Talib Zanna 19 Aaron Brown 20 Terry Rozier 20 Malcolm Brogdon 25 Jerian Grant 24 Jamel Artis, Michael Young 19
2013 SF 2013 CH 2014 QF 2015 1st 2015 SF 2015 CH 2016 QF 2016 SF 2016 CH 2017 QF 2017 SF	Florida State Maryland Miami Pittsburgh Boston College Louisville Virginia Notre Dame Pittsburgh Notre Dame Virginia Miami Duke	W W L L W W W U L W W L W W U L	82-85 83-62 79-76 77-87 75-80 81-63 70-60 71-67 82-90 88-81 78-47 61-57 78-53 83-93	Harrison Barnes 23 P.J. Hairston 21 Reggie Bullock, Dexter Strickland 15 P.J. Hairston 28 Marcus Paige 27 Brice Johnson, Marcus Paige 17 Brice Johnson 22 Justin Jackson 22 Marcus Paige 24 Joel Berry II – 20 Marcus Paige 16 Joel Berry II – 19 Isaiah Hicks 19 Isaiah Hicks, Kennedy Meeks 19	Tyler Zeller 12 Reggie Bullock 9 Reggie Bullock 9 Reggie Bullock 7 James Michael McAdoo, J.P. Tokoto 7 Brice Johnson, J.P. Tokoto 9 Brice Johnson 7 Kennedy Meeks 9 J.P. Tokoto 6 Brice Johnson 10 Isaiah Hicks 15 Brice Johnson 9 Kennedy Meeks 7 Kennedy Meeks 12	Kendall Marshall 9 Marcus Paige 10 Reggie Bullock, Dexter Strickland 4 Dexter Strickland 8 Nate Britt 5 Marcus Paige 9 Marcus Paige 5 Marcus Paige 5 Marcus Paige 5 J.P. Tokoto 7 Theo Pinson 7 Marcus Paige 7 Brice Johnson 5 Theo Pinson 6 Theo Pinson 8	Michael Snaer 18 Michael Snaer 20 Alex Len 20 Shane Larkin 28 James Robinson, Talib Zanna 19 Aaron Brown 20 Terry Rozier 20 Malcolm Brogdon 25 Jerian Grant 24 Jamel Artis, Michael Young 19 Bonzie Colson 15 Malcolm Brogdon 15 Bruce Brown 20 Jayson Tatum 24
2013 SF 2013 CH 2014 QF 2015 1st 2015 QF 2015 SF 2016 QF 2016 GF 2016 CH 2017 QF 2017 SF 2018 2nd	Florida State Maryland Miami Pittsburgh Boston College Louisville Virginia Notre Dame Pittsburgh Notre Dame Virginia Miami Duke Syracuse	W W L L W W W W W W W W W W W W W W W W	82-85 83-62 79-76 77-87 75-80 81-63 70-60 71-67 82-90 88-81 78-47 61-57 78-53 83-93 78-59	Harrison Barnes 23 P.J. Hairston 21 Reggie Bullock, Dexter Strickland 15 P.J. Hairston 28 Marcus Paige 27 Brice Johnson, Marcus Paige 17 Brice Johnson 22 Justin Jackson 22 Marcus Paige 24 Joel Berry II – 20 Marcus Paige 16 Joel Berry II – 19 Isaiah Hicks 19 Isaiah Hicks Nennedy Meeks 19 Kenny Williams 16	Tyler Zeller 12 Reggie Bullock 9 Reggie Bullock 9 Reggie Bullock 7 James Michael McAdoo, J.P. Tokoto 7 Brice Johnson, J.P. Tokoto 9 Brice Johnson 7 Kennedy Meeks 9 J.P. Tokoto 6 Brice Johnson 10 Isaiah Hicks 15 Brice Johnson 9 Kennedy Meeks 7 Kennedy Meeks 7 Kennedy Meeks 12 Theo Pinson 11	Kendall Marshall 9 Marcus Paige 10 Reggie Bullock, Dexter Strickland 4 Dexter Strickland 8 Nate Britt 5 Marcus Paige 9 Marcus Paige 9 Marcus Paige, J.P.Tokoto 5 J.P. Tokoto 7 Theo Pinson 7 Marcus Paige 7 Brice Johnson 5 Theo Pinson 6 Theo Pinson 6	Michael Snaer 18 Michael Snaer 20 Alex Len 20 Shane Larkin 28 James Robinson, Talib Zanna 19 Aaron Brown 20 Terry Rozier 20 Malcolm Brogdon 25 Jerian Grant 24 Jamel Artis, Michael Young 19 Bonzie Colson 15 Malcolm Brogdon 15 Bruce Brown 20 Jayson Tatum 24 Oshae Brissett 20
2013 SF 2013 CH 2014 QF 2015 1st 2015 QF 2015 SF 2015 CH 2016 QF 2016 SF 2016 CH 2017 QF 2017 SF 2018 2nd 2018 2nd	Florida State Maryland Miami Pittsburgh Boston College Louisville Virginia Notre Dame Pittsburgh Notre Dame Virginia Miami Duke Syracuse Miami	W W L W W W L W W W W L W W W W L W W W W L W	82-85 83-62 79-76 77-87 75-80 81-63 70-60 71-67 82-90 88-81 78-47 61-57 78-53 83-93 78-59 82-65	Harrison Barnes 23 P.J. Hairston 21 Reggie Bullock, Dexter Strickland 15 P.J. Hairston 28 Marcus Paige 27 Brice Johnson, Marcus Paige 17 Brice Johnson 22 Justin Jackson 22 Marcus Paige 24 Joel Berry II – 20 Marcus Paige 16 Joel Berry II – 19 Isaiah Hicks 19 Isaiah Hicks, Kennedy Meeks 19 Kenny Williams 16 Theo Pinson 25	Tyler Zeller 12 Reggie Bullock 9 Reggie Bullock 9 Reggie Bullock 7 James Michael McAdoo, J.P. Tokoto 7 Brice Johnson, J.P. Tokoto 9 Brice Johnson 7 Kennedy Meeks 9 J.P. Tokoto 6 Brice Johnson 10 Isaiah Hicks 15 Brice Johnson 9 Kennedy Meeks 7 Kennedy Meeks 12 Theo Pinson 11 Luke Maye 13	Kendall Marshall 9 Marcus Paige 10 Reggie Bullock, Dexter Strickland 4 Dexter Strickland 8 Nate Britt 5 Marcus Paige 9 Marcus Paige 5 Marcus Paige, J.P.Tokoto 5 J.P. Tokoto 7 Theo Pinson 7 Marcus Paige 7 Brice Johnson 5 Theo Pinson 6 Theo Pinson 6 Cameron Johnson 5	Michael Snaer 18 Michael Snaer 20 Alex Len 20 Shane Larkin 28 James Robinson, Talib Zanna 19 Aaron Brown 20 Terry Rozier 20 Malcolm Brogdon 25 Jerian Grant 24 Jamel Artis, Michael Young 19 Bonzie Colson 15 Malcolm Brogdon 15 Bruce Brown 20 Jayson Tatum 24 Oshae Brissett 20 Ja'Quan Newton 17
2013 SF 2013 CH 2014 QF 2015 1st 2015 QF 2015 SF 2016 GF 2016 GF 2017 QF 2017 SF 2018 2nd 2018 QF 2018 QF 2018 SF	Florida State Maryland Miami Pittsburgh Boston College Louisville Virginia Notre Dame Pittsburgh Notre Dame Virginia Miami Duke Syracuse Miami Duke	W W L L W W W W W W W W W W W W W W W W	82-85 83-62 79-76 77-87 75-80 81-63 70-60 71-67 82-90 88-81 78-47 61-57 78-53 83-93 78-59 82-65 74-69	Harrison Barnes 23 P.J. Hairston 21 Reggie Bullock, Dexter Strickland 15 P.J. Hairston 28 Marcus Paige 27 Brice Johnson, Marcus Paige 17 Brice Johnson 22 Justin Jackson 22 Marcus Paige 24 Joel Berry II – 20 Marcus Paige 16 Joel Berry II – 19 Isaiah Hicks 19 Isaiah Hicks, Kennedy Meeks 19 Kenny Williams 16 Theo Pinson 25 Luke Maye 17	Tyler Zeller 12 Reggie Bullock 9 Reggie Bullock 9 Reggie Bullock 7 James Michael McAdoo, J.P. Tokoto 7 Brice Johnson, J.P. Tokoto 9 Brice Johnson 7 Kennedy Meeks 9 J.P. Tokoto 6 Brice Johnson 10 Isaiah Hicks 15 Brice Johnson 9 Kennedy Meeks 7 Kennedy Meeks 7 Kennedy Meeks 12 Theo Pinson 11	Kendall Marshall 9 Marcus Paige 10 Reggie Bullock, Dexter Strickland 4 Dexter Strickland 8 Nate Britt 5 Marcus Paige 9 Marcus Paige 9 Marcus Paige, J.P.Tokoto 5 J.P. Tokoto 7 Theo Pinson 7 Marcus Paige 7 Brice Johnson 5 Theo Pinson 6 Theo Pinson 6	Michael Snaer 18 Michael Snaer 20 Alex Len 20 Shane Larkin 28 James Robinson, Talib Zanna 19 Aaron Brown 20 Terry Rozier 20 Malcolm Brogdon 25 Jerian Grant 24 Jamel Artis, Michael Young 19 Bonzie Colson 15 Bruce Brown 20 Jayson Tatum 24 Oshae Brissett 20 Ja'Quan Newton 17 Gary Trent Jr. 20
2013 SF 2013 CH 2014 QF 2015 1st 2015 QF 2015 SF 2016 QF 2016 GF 2017 QF 2017 SF 2018 QF 2018 QF 2018 QF 2018 QF 2019 QF	Florida State Maryland Miami Pittsburgh Boston College Louisville Virginia Notre Dame Pittsburgh Notre Dame Virginia Miami Duke Syracuse Miami Duke Virginia Louisville	W W L W W W L W W W W L W W W W W L W	82-85 83-62 79-76 77-87 75-80 81-63 70-60 71-67 82-90 88-81 78-47 78-53 83-93 78-59 82-65 74-69 63-71 83-70	Harrison Barnes 23 P.J. Hairston 21 Reggie Bullock, Dexter Strickland 15 P.J. Hairston 28 Marcus Paige 27 Brice Johnson, Marcus Paige 17 Brice Johnson 22 Justin Jackson 22 Marcus Paige 24 Joel Berry II – 20 Marcus Paige 16 Joel Berry II – 19 Isaiah Hicks 19 Isaiah Hicks 19 Isaiah Hicks, Kennedy Meeks 19 Kenny Williams 16 Theo Pinson 25 Luke Maye 17 Luke Maye 20 Luke Maye, Coby White 19	Tyler Zeller 12 Reggie Bullock 9 Reggie Bullock 9 Reggie Bullock 7 James Michael McAdoo, J.P. Tokoto 7 Brice Johnson, J.P. Tokoto 9 Brice Johnson 7 Kennedy Meeks 9 J.P. Tokoto 6 Brice Johnson 10 Isaiah Hicks 15 Brice Johnson 9 Kennedy Meeks 7 Kennedy Meeks 12 Theo Pinson 11 Luke Maye 13 Luke Maye 13 Luke Maye 10 Theo Pinson 8 Luke Maye 9	Kendall Marshall 9 Marcus Paige 10 Reggie Bullock, Dexter Strickland 4 Dexter Strickland 8 Nate Britt 5 Marcus Paige 9 Marcus Paige 5 Marcus Paige 5 Marcus Paige, J.P.Tokoto 5 J.P. Tokoto 7 Theo Pinson 7 Marcus Paige 7 Brice Johnson 5 Theo Pinson 6 Theo Pinson 6 Cameron Johnson 5 Theo Pinson 6 Cameron Johnson 5 Theo Pinson 6 Cameron Johnson 5 Theo Pinson 6 Cameron Johnson 5 Theo Pinson 6 Cameron Johnson 5 Theo Pinson 6 Cameron Johnson 5 Coby White 6	Michael Snaer 18 Michael Snaer 20 Alex Len 20 Shane Larkin 28 James Robinson, Talib Zanna 19 Aaron Brown 20 Terry Rozier 20 Malcolm Brogdon 25 Jerian Grant 24 Jamel Artis, Michael Young 19 Bozzie Colson 15 Bruce Brown 20 Jayson Tatum 24 Oshae Brissett 20 Ja'Quan Newton 17 Gary Trent Jr. 20 Kyle Guy 16 Dwayne Sutton 14
2013 SF 2013 CH 2014 QF 2015 1st 2015 QF 2015 CH 2016 QF 2016 SF 2016 CH 2017 QF 2017 SF 2018 2nd 2018 QF 2018 SF 2018 CH 2019 QF 2019 QF	Florida State Maryland Miami Pittsburgh Boston College Louisville Virginia Notre Dame Pittsburgh Notre Dame Virginia Miami Duke Syracuse Miami Duke Virginia Louisville Duke	W W W W L W W W L W W L L W W W L L W W W L L W W W L L W W W L L W W W L L W L L W L L W L L W M L M L	82-85 83-62 79-76 77-80 81-63 70-60 71-67 82-90 88-81 78-47 61-57 78-53 83-93 78-59 82-65 74-69 63-71 83-70 73-74	Harrison Barnes 23 P.J. Hairston 21 Reggie Bullock, Dexter Strickland 15 P.J. Hairston 28 Marcus Paige 27 Brice Johnson, Marcus Paige 17 Brice Johnson 22 Justin Jackson 22 Marcus Paige 24 Joel Berry II – 20 Marcus Paige 16 Joel Berry II – 19 Isaiah Hicks 19 Isaiah Hicks, Kennedy Meeks 19 Kenny Williams 16 Theo Pinson 25 Luke Maye 17 Luke Maye 20 Luke Maye 20 Luke Maye, Coby White 19 Cameron Johnson 23	Tyler Zeller 12 Reggie Bullock 9 Reggie Bullock 9 Reggie Bullock 7 James Michael McAdoo, J.P. Tokoto 7 Brice Johnson, J.P. Tokoto 9 Brice Johnson 7 Kennedy Meeks 9 J.P. Tokoto 6 Brice Johnson 10 Isaiah Hicks 15 Brice Johnson 9 Kennedy Meeks 7 Kennedy Meeks 12 Theo Pinson 11 Luke Maye 13 Luke Maye 10 Theo Pinson 8 Luke Maye 9 Luke Maye 13	Kendall Marshall 9 Marcus Paige 10 Reggie Bullock, Dexter Strickland 4 Dexter Strickland 8 Nate Britt 5 Marcus Paige 9 Marcus Paige 5 Marcus Paige, J.P.Tokoto 5 J.P. Tokoto 7 Theo Pinson 7 Marcus Paige 7 Brice Johnson 5 Theo Pinson 6 Theo Pinson 6 Cameron Johnson 5 Theo Pinson 7 Theo Pinson 7 Cameron Johnson 5 Theo Pinson 6 Cameron Johnson 5 Cameron Johnson 5 Coby White 6 Coby White 6 Coby White 6	Michael Snaer 18 Michael Snaer 20 Alex Len 20 Shane Larkin 28 James Robinson, Talib Zanna 19 Aaron Brown 20 Terry Rozier 20 Malcolm Brogdon 25 Jerian Grant 24 Jamel Artis, Michael Young 19 Bonzie Colson 15 Bruce Brown 20 Jayson Tatum 24 Oshae Brissett 20 Ja'Quan Newton 17 Gary Trent Jr. 20 Kyle Guy 16 Dwayne Sutton 14 Zion Williamson 31
2013 SF 2013 CH 2014 QF 2015 1st 2015 QF 2015 SF 2016 QF 2016 SF 2016 CH 2017 QF 2017 SF 2018 QR 2018 QF 2018 QF 2018 QF 2018 QF 2019 QF 2019 QF 2019 QF 2019 QF 2019 SF 2020 1st	Florida State Maryland Miami Pittsburgh Boston College Louisville Virginia Notre Dame Pittsburgh Notre Dame Virginia Miami Duke Syracuse Miami Duke Virginia Louisville Duke Virginia Tech	W W W W W W L W W W L W W W L W W W W W	82-85 83-62 79-76 77-87 75-80 81-63 70-60 71-67 82-90 88-81 78-53 83-93 78-59 82-65 74-69 63-71 83-70 73-74	Harrison Barnes 23 P.J. Hairston 21 Reggie Bullock, Dexter Strickland 15 P.J. Hairston 28 Marcus Paige 27 Brice Johnson, Marcus Paige 17 Brice Johnson 22 Justin Jackson 22 Marcus Paige 24 Joel Berry II – 20 Marcus Paige 16 Joel Berry II – 19 Isaiah Hicks 19 Isaiah Hicks, Kennedy Meeks 19 Kenny Williams 16 Theo Pinson 25 Luke Maye 17 Luke Maye 20 Luke Maye, Coby White 19 Cameron Johnson 23 Garrison Brooks 20	Tyler Zeller 12 Reggie Bullock 9 Reggie Bullock 9 Reggie Bullock 7 James Michael McAdoo, J.P. Tokoto 7 Brice Johnson 7 Kennedy Meeks 9 J.P. Tokoto 6 Brice Johnson 10 Isaiah Hicks 15 Brice Johnson 9 Kennedy Meeks 7 Kennedy Meeks 12 Theo Pinson 11 Luke Maye 13 Luke Maye 13 Luke Maye 10 Theo Pinson 8 Luke Maye 9 Luke Maye 9 Luke Maye 13 Armando Bacot 11	Kendall Marshall 9 Marcus Paige 10 Reggie Bullock, Dexter Strickland 4 Dexter Strickland 8 Nate Britt 5 Marcus Paige 9 Marcus Paige 9 Marcus Paige, J.P.Tokoto 5 J.P. Tokoto 7 Theo Pinson 7 Marcus Paige 7 Brice Johnson 5 Theo Pinson 6 Theo Pinson 6 Cameron Johnson 5 Theo Pinson 7 Cameron Johnson 5 Theo Pinson 6 Cameron Johnson 5 Theo Pinson 7 Cameron Johnson 5 Cameron Johnson 5 Cameron Johnson 5 Cameron Johnson 5 Cameron Johnson 6 Cameron Johnson 6 Cameron Johnson 6 Cameron Johnson 6 Cameron Johnson 6 Caby White 4 Coby White 4 Cole Anthony, Leaky Black 4	Michael Snaer 18 Michael Snaer 20 Alex Len 20 Shane Larkin 28 James Robinson, Talib Zanna 19 Aaron Brown 20 Terry Rozier 20 Malcolm Brogdon 25 Jerian Grant 24 Jamel Artis, Michael Young 19 Bonzie Colson 15 Malcolm Brogdon 15 Bruce Brown 20 Jayson Tatum 24 Oshae Brissett 20 Ja'Quan Newton 17 Gary Trent Jr. 20 Kyle Guy 16 Dwayne Sutton 14 Zion Williamson 31 Hunter Cattoor 14
2013 SF 2013 CH 2014 QF 2015 1st 2015 QF 2015 SF 2016 QF 2016 SF 2016 CH 2017 QF 2018 2nd 2018 QF 2018 SF 2018 CH 2019 QF 2019 SF 2020 1st 2020 2nd	Florida State Maryland Miami Pittsburgh Boston College Louisville Virginia Notre Dame Pittsburgh Notre Dame Virginia Miami Duke Syracuse Miami Duke Virginia Louisville Duke Virginia Tech Syracuse	W W W U L W W W U L W W U L W	82-85 83-62 79-76 77-80 81-63 70-60 71-67 82-90 88-81 78-47 78-53 83-93 82-65 74-69 63-71 83-70 73-74 78-53	Harrison Barnes 23 P.J. Hairston 21 Reggie Bullock, Dexter Strickland 15 P.J. Hairston 28 Marcus Paige 27 Brice Johnson, Marcus Paige 17 Brice Johnson 22 Justin Jackson 22 Marcus Paige 24 Joel Berry II – 20 Marcus Paige 16 Joel Berry II – 19 Isaiah Hicks 19 Isaiah Hick	Tyler Zeller 12 Reggie Bullock 9 Reggie Bullock 9 Reggie Bullock 7 James Michael McAdoo, J.P. Tokoto 7 Brice Johnson, J.P. Tokoto 9 Brice Johnson 7 Kennedy Meeks 9 J.P. Tokoto 6 Brice Johnson 10 Isaiah Hicks 15 Brice Johnson 9 Kennedy Meeks 7 Kennedy Meeks 12 Theo Pinson 11 Luke Maye 13 Luke Maye 10 Theo Pinson 8 Luke Maye 9 Luke Maye 13	Kendall Marshall 9 Marcus Paige 10 Reggie Bullock, Dexter Strickland 4 Dexter Strickland 8 Nate Britt 5 Marcus Paige 9 Marcus Paige 9 Marcus Paige 5 Marcus Paige, J.P.Tokoto 5 J.P. Tokoto 7 Theo Pinson 7 Marcus Paige 7 Brice Johnson 5 Theo Pinson 6 Theo Pinson 6 Cameron Johnson 5 Theo Pinson 6 Cameron Johnson 5 Theo Pinson 6 Cameron Johnson 5 Theo Pinson 6 Cameron Johnson 5 Theo Pinson 6 Cameron Johnson 5 Theo Pinson 6 Cameron Johnson 5 Theo Pinson 6 Cameron Johnson 5 Theo Pinson 6 Cameron Johnson 5 Theo Pinson 6 Cameron Johnson 5 Theo Pinson 6 Coby White 4 Cole Anthony, Leaky Black 4 Cole Anthony, Armando Bacot 3	Michael Snaer 18 Michael Snaer 20 Alex Len 20 Shane Larkin 28 James Robinson, Talib Zanna 19 Aaron Brown 20 Terry Rozier 20 Malcolm Brogdon 25 Jerian Grant 24 Jamel Artis, Michael Young 19 Bonzie Colson 15 Bruce Brown 20 Jayson Tatum 24 Oshae Brissett 20 Ja'Quan Newton 17 Gary Trent Jr. 20 Kyle Guy 16 Dwayne Sutton 14 Zion Williamson 31 Hunter Cattoor 14 Elijah Hughes 27
2013 SF 2013 CH 2014 QF 2015 1st 2015 QF 2015 SF 2016 SF 2016 SF 2017 QF 2017 QF 2018 QR 2018 QF 2018 QF 2018 QF 2018 QF 2019 QF 2019 QF 2019 QF 2019 QF 2019 QF 2019 QF 2019 QF	Florida State Maryland Miami Pittsburgh Boston College Louisville Virginia Notre Dame Pittsburgh Notre Dame Virginia Miami Duke Syracuse Miami Duke Virginia Louisville Duke Virginia Tech Syracuse Notre Dame	W W W W W L W W W L W W W L W W W L W W W L W W W L W W W L W W W L W W W L W W W L W W W L W W W L W W W W L W	82-85 83-62 79-76 77-87 75-80 81-63 70-60 71-67 82-90 88-81 78-53 83-93 78-59 82-65 74-69 63-71 83-70 73-74 78-56 53-81 101-59	Harrison Barnes 23 P.J. Hairston 21 Reggie Bullock, Dexter Strickland 15 P.J. Hairston 28 Marcus Paige 27 Brice Johnson, Marcus Paige 17 Brice Johnson 22 Justin Jackson 22 Marcus Paige 24 Joel Berry II – 20 Marcus Paige 16 Joel Berry II – 19 Isaiah Hicks 19 Isaiah Hicks 19 Isaiah Hicks, Kennedy Meeks 19 Kenny Williams 16 Theo Pinson 25 Luke Maye 17 Luke Maye 20 Luke Maye, Coby White 19 Cameron Johnson 23 Garrison Brooks 18 Armando Bacot 20	Tyler Zeller 12 Reggie Bullock 9 Reggie Bullock 9 Reggie Bullock 7 James Michael McAdoo, J.P. Tokoto 7 Brice Johnson 7 Kennedy Meeks 9 J.P. Tokoto 6 Brice Johnson 10 Isaiah Hicks 15 Brice Johnson 9 Kennedy Meeks 7 Kennedy Meeks 12 Theo Pinson 11 Luke Maye 13 Luke Maye 13 Luke Maye 10 Theo Pinson 8 Luke Maye 9 Luke Maye 9 Luke Maye 9 Armando Bacot 11 Armando Bacot, Christian Keeling 6 Armando Bacot 13	Kendall Marshall 9 Marcus Paige 10 Reggie Bullock, Dexter Strickland 4 Dexter Strickland 8 Nate Britt 5 Marcus Paige 9 Marcus Paige 9 Marcus Paige, J.P.Tokoto 5 J.P. Tokoto 7 Theo Pinson 7 Marcus Paige 7 Brice Johnson 5 Theo Pinson 6 Theo Pinson 6 Cameron Johnson 5 Theo Pinson 7 Cameron Johnson 5 Theo Pinson 6 Cameron Johnson 5 Cameron Johnson 5 Cameron Johnson 5 Cameron Johnson 5 Cameron Johnson 5 Cameron Johnson 5 Cameron Johnson 5 Cameron Johnson 5 Cameron Johnson 5 Cameron Johnson 5 Cameron Johnson 5 Cameron Johnson 6 Coby White 4 Cole Anthony, Leaky Black 4 Cole Anthony, Armando Bacot 3 Caleb Love, Day'Ron Sharpe 6	Michael Snaer 18 Michael Snaer 20 Alex Len 20 Shane Larkin 28 James Robinson, Talib Zanna 19 Aaron Brown 20 Terry Rozier 20 Malcolm Brogdon 25 Jerian Grant 24 Jamel Artis, Michael Young 19 Bonzie Colson 15 Malcolm Brogdon 15 Bruce Brown 20 Jayson Tatum 24 Oshae Brissett 20 Ja'Quan Newton 17 Gary Trent Jr. 20 Kyle Guy 16 Dwayne Sutton 14 Zion Williamson 31 Hunter Cattoor 14 Elijah Hughes 27 Prentis Hubb, Nate Laszewski 13
2013 SF 2013 CH 2014 QF 2015 1st 2015 QF 2015 SF 2016 QF 2016 SF 2016 CH 2017 QF 2018 2nd 2018 QF 2018 SF 2018 CH 2019 QF 2019 SF 2020 1st 2020 2nd	Florida State Maryland Miami Pittsburgh Boston College Louisville Virginia Notre Dame Pittsburgh Notre Dame Virginia Miami Duke Syracuse Miami Duke Virginia Louisville Duke Virginia Tech Syracuse	W W W U L W W W U L W W U L W	82-85 83-62 79-76 77-80 81-63 70-60 71-67 82-90 88-81 78-47 78-53 83-93 82-65 74-69 63-71 83-70 73-74 78-53	Harrison Barnes 23 P.J. Hairston 21 Reggie Bullock, Dexter Strickland 15 P.J. Hairston 28 Marcus Paige 27 Brice Johnson, Marcus Paige 17 Brice Johnson 22 Justin Jackson 22 Marcus Paige 24 Joel Berry II – 20 Marcus Paige 16 Joel Berry II – 19 Isaiah Hicks 19 Isaiah Hick	Tyler Zeller 12 Reggie Bullock 9 Reggie Bullock 9 Reggie Bullock 7 James Michael McAdoo, J.P. Tokoto 7 Brice Johnson, J.P. Tokoto 9 Brice Johnson 7 Kennedy Meeks 9 J.P. Tokoto 6 Brice Johnson 10 Isaiah Hicks 15 Brice Johnson 9 Kennedy Meeks 7 Kennedy Meeks 12 Theo Pinson 11 Luke Maye 13 Luke Maye 13 Luke Maye 10 Theo Pinson 8 Luke Maye 9 Luke Maye 9 Luke Maye 1 Armando Bacot, Christian Keeling 6	Kendall Marshall 9 Marcus Paige 10 Reggie Bullock, Dexter Strickland 4 Dexter Strickland 8 Nate Britt 5 Marcus Paige 9 Marcus Paige 9 Marcus Paige 5 Marcus Paige, J.P.Tokoto 5 J.P. Tokoto 7 Theo Pinson 7 Marcus Paige 7 Brice Johnson 5 Theo Pinson 6 Theo Pinson 6 Cameron Johnson 5 Theo Pinson 6 Cameron Johnson 5 Theo Pinson 6 Cameron Johnson 5 Theo Pinson 6 Cameron Johnson 5 Theo Pinson 6 Cameron Johnson 5 Theo Pinson 6 Cameron Johnson 5 Theo Pinson 6 Cameron Johnson 5 Theo Pinson 6 Cameron Johnson 5 Theo Pinson 6 Cameron Johnson 5 Theo Pinson 6 Coby White 4 Cole Anthony, Leaky Black 4 Cole Anthony, Armando Bacot 3	Michael Snaer 18 Michael Snaer 20 Alex Len 20 Shane Larkin 28 James Robinson, Talib Zanna 19 Aaron Brown 20 Terry Rozier 20 Malcolm Brogdon 25 Jerian Grant 24 Jamel Artis, Michael Young 19 Bonzie Colson 15 Bruce Brown 20 Jayson Tatum 24 Oshae Brissett 20 Ja'Quan Newton 17 Gary Trent Jr. 20 Kyle Guy 16 Dwayne Sutton 14 Zion Williamson 31 Hunter Cattoor 14 Elijah Hughes 27 Prentis Hubb,



ACC TOURNAMENT Carolina Single-Game Highs & Lows

MOST POINTS

105 vs. Clemson, 1983 Quarterfinal 102 vs. Maryland, 1993 Quarterfinal

102 vs. Maryland, 1979 Semifinal

101 vs. Notre Dame, 2021 2nd Round

101 vs. Wake Forest, 1975 Quarterfinal (OT)

MOST POINTS BY OPPONENTS

105 by Maryland, 1974 Semifinal

100 by Wake Forest, 1975 Quarterfinal

96 by Duke, 1999 Championship

95 by Virginia, 1970 Quarterfinal

95 by Wake Forest, 1955 Quarterfinal

FEWEST POINTS

20 vs. Duke, 1966 Semifinal

47 vs. Virginia, 1982 Championship

48 vs. Duke, 2002 Quarterfinal

49 vs. Duke, 1964 Semifinal

51 vs. South Carolina, 1971 Championship

51 vs. NC State, 1954 Quarterfinal

FEWEST POINTS BY OPPONENTS

21 by Duke, 1966 Semifinal

39 by Georgia Tech, 1982 Quarterfinal

41 by Clemson, 1971 Quarterfinal

45 by Virginia, 1982 Championship

46 by NC State, 1998 Quarterfinal

46 by NC State, 1982 Semifinal

LARGEST MARGIN OF VICTORY

42 (101-59) vs. Notre Dame, 2021 2nd Round

37 (87-50) vs. NC State, 1968 Championship

36 (102-66) vs. Maryland, 1993 Quarterfinal

35 (76-41) vs. Clemson, 1971 Quarterfinal

31 (78-47) vs. Notre Dame, 2016 Semifinal

LARGEST MARGIN OF DEFEAT

28 (53-81) vs. Syracuse, 2020 2nd Round

26 (53-79) vs. Duke, 2001 Championship

24 (56-80) vs. NC State, 1959 Championship

23 (73-96) vs. Duke, 1999 Championship

21 (56-77) vs. Wake Forest, 1956 Semifinal

MOST FIELD GOALS MADE

40 (att. 64) vs. Maryland, 1979 Semifinal

40 (att. 67) vs. South Carolina, 1963 Quarterfinal

39 vs. Notre Dame, 2021 2nd Round

39 vs. Maryland, 1995 Semifinal (OT)

38 vs. South Carolina, 1957 Championship

FEWEST FIELD GOALS MADE

7 (att. 15) vs. Duke, 1966 Semifinal

14 vs. NC State, 1954 Quarterfinal

15 vs. Duke, 2002 Quarterfinal

16 vs. Duke, 1964 Semifinal

17 vs. NC State, 1959 Championship

MOST FIELD GOALS ATTEMPTED

91 (made 37) vs. Maryland, 1974 Semifinal

91 (made 37) vs. South Carolina, 1968 Semifinal (OT)

79 (made 31) vs. Virginia, 1960 Quarterfinal

79 (made 38) vs. South Carolina, 1957 Championship

78 (made 32) vs. Duke, 2017 Semifinal

78 (made 32) vs. Wake Forest, 1955 Quarterfinal

FEWEST FIELD GOALS ATTEMPTED

15 (made 7) vs. Duke, 1966 Semifinal 25 (made 14) vs. N.C. State, 1954 Quarterfinal

29 (made 15) vs. Duke, 2002 Quarterfinal

35 (made 16) vs. Duke, 1964 Semifinal

39 (made 23) vs. NC State, 1997 Championship

39 (made 21) vs. Georgia Tech, 1985 Championship

39 (made 18) vs. South Carolina, 1971 Championship

HIGHEST FIELD GOAL PERCENTAGE

.625 (40 of 64) vs. Maryland, 1979 Semifinal

.597 vs. South Carolina, 1963 Quarterfinal .590 vs. NC State, 1997 Championship

.589 vs. Pittsburgh, 2016 Quarterfinal

.577 vs. NC State, 2007 Championship

LOWEST FIELD GOAL PERCENTAGE

.253 (19 of 75) vs. Wake Forest, 1956 Semifinal

.292 vs. Duke, 2001 Championship

.333 vs. Syracuse, 2020 2nd Round

.333 vs. Georgia Tech, 2010 1st Round

.333 vs. Duke, 1988 Championship

.333 vs. NC State, 1967 Quarterfinal

MOST 3-POINT FIELD GOALS MADE

14 (att. 24) vs. Clemson, 1983 Quarterfinal

13 vs. Miami, 2013 Championship

12 vs. Boston College, 2006 Semifinal

11 vs. Maryland, 2003 Quarterfinal

11 vs. Clemson, 1995 Quarterfinal

FEWEST 3-POINT FIELD GOALS MADE

1 (att. 12) vs. Wake Forest, 2000 Quarterfinal

1 (att. 8) vs. NC State, 1998 Quarterfinal

2 eight times (latest: vs. Syracuse, 2020 2nd Round)

MOST 3-POINT FIELD GOALS ATTEMPTED

29 (made 13) vs. Miami, 2013 Championship

27 vs. Boston College, 2006 Semifinal

26 vs. Duke, 2019 Semifinal

26 vs. Maryland, 1995 Semifinal (OT)

25 vs. Virginia, 2018 Championship

25 vs. Miami, 2018 Quarterfinal

25 vs. Maryland, 1998 Semifinal (OT)

FEWEST 3-POINT FIELD GOALS ATTEMPTED

4 (made 2) vs. Wake Forest, 1992 Quarterfinal

8 six times (latest: 2011 Championship vs. Duke

HIGHEST 3-POINT FIELD GOAL PERCENTAGE (min. 10 attempts)

.636 (7 of 11) vs. Duke, 1991 Championship

.600 vs. NC State, 2007 Championship

.583 vs. Wake Forest, 1988 Quarterfinal

.583 vs. Clemson, 1983 Quarterfinal .563 vs. Maryland, 1999 Semifinal

HIGHEST 3-POINT FIELD GOAL PERCENTAGE (min. 5 attempts)

.750 (6 of 8) vs. Georgia Tech, 1989 Quarterfinal .636 vs. Duke, 1991 Championship

.600 vs. NC State, 2007 Championship

.583 vs. Wake Forest, 1988 Quarterfinal

.583 vs. Clemson, 1983 Quarterfinal

LOWEST 3-POINT FIELD GOAL PERCENTAGE .083 (1 of 12) vs. Wake Forest, 2000 Quarterfinal

.125 vs. Syracuse, 2020 2nd Round

.125 vs. Georgia Tech, 2010 1st Round

.125 vs. NC State, 1998 Quarterfinal

.154 vs. Duke, 2019 Semifinal

MOST FREE THROWS MADE

37 (att. 47) vs. Clemson, 2005 Quarterfinal

35 vs. Virginia, 1956 Quarterfinal

32 vs. Clemson, 1975 Semifinal (OT)

32 vs. Duke, 1967 Championship

30 vs. Florida State, 1992 Semifinal 30 vs. Clemson, 1969 Quarterfinal

FEWEST FREE THROWS MADE

2 (att. 4) vs. NC State, 1987 Championship

4 vs. Wake Forest, 1973 Quarterfinal (OT)

5 vs. Notre Dame, 2015 Championship

5 vs. Duke, 1992 Championship

5 vs. Virginia, 1982 Championship

MOST FREE THROWS ATTEMPTED

47 (made 37) vs. Clemson, 2005 Quarterfinal 44 vs. Florida State, 1992 Semifinal

44 vs. Duke, 1967 Championship

44 vs. Virginia, 1956 Quarterfinal

43 vs. Florida State, 1994 Quarterfinal

FEWEST FREE THROWS ATTEMPTED

4 (made 2) vs. NC State, 1987 Championship

6 vs. Virginia, 1982 Championship

7 vs. Notre Dame, 2015 Championship

7 vs. Duke, 1992 Championship

7 vs. Wake Forest, 1973 Quarterfinal (OT)

HIGHEST FREE THROW PERCENTAGE

100.0 (12 of 12) vs. Georgia Tech, 1985 Championship

.958 (23 of 24) vs. NC State, 2007 Championship

.957 vs. Maryland, 1979 Semifinal

.917 vs. Florida State, 2013 Quarterfinal .906 vs. Miami, 2013 Championship

LOWEST FREE THROW PERCENTAGE

.478 (11 of 23) vs. Georgia Tech, 1982 Quarterfinal

.500 vs. NC State, 1987 Championship

.520 vs. Florida State, 2007 Quarterfinal

.520 vs. South Carolina, 1963 Quarterfinal

.524 vs. Georgia Tech, 1989 Quarterfinal

MOST REBOUNDS

66 vs. Clemson, 1969 Quarterfinal

66 vs. Virginia, 1960 Quarterfinal

61 vs. South Carolina, 1957 Championship 59 vs. Clemson, 1957 Quarterfinal

57 vs. Maryland, 1993 Quarterfinal

57 vs. South Carolina, 1968 Semifinal (OT)

FEWEST REBOUNDS

11 vs. Duke, 1966 Semifinal

18 vs. Virginia, 1982 Championship

20 vs. NC State, 1987 Championship

22 vs. Virginia, 1976 Championship

24 four times (latest: 2007 Championship vs. NC State)

MOST OFFENSIVE REBOUNDS (since 1985)

25 vs. Notre Dame, 2021 2nd Round

22 vs. Duke, 2017 Semifinal

21 vs. Florida State, 2021 Semifinal

21 vs. Georgia Tech, 2010 First Round

20 vs. Florida State, 1994 Quarterfinal

20 vs. Georgia Tech, 1993 Championship

20 vs. Maryland, 1993 Quarterfinal

FEWEST OFFENSIVE REBOUNDS (since 1985)

4 vs. Duke, 2002 Quarterfinal

5 vs. Virginia, 2016 Championship

6 vs. NC State, 2012 Semifinal 6 vs. NC State, 2007 Championship

6 vs. NC State, 1997 Championship

MOST ASSISTS

26 vs. Clemson, 2001 Quarterfinal

26 vs. Clemson, 1976 Semifinal

24 vs. Duke, 2018 Semifinal

24 vs. Maryland, 1993 Quarterfinal

24 vs. Duke, 1992 Final

FEWEST ASSISTS

2 vs. Duke, 1960 Semifinal

3 vs. Duke, 1966 Semifinal

4 vs. Duke, 1969 Championship

4 vs. NC State, 1967 Quarterfinal 4 vs. NC State, 1959 Championship

MOST TURNOVERS

29 vs. Clemson, 1969 Quarterfinal

26 vs. Duke, 1989 Championship

25 vs. Clemson, 1971 Quarterfinal

24 vs. Virginia, 1970 Quarterfinal 23 vs. Maryland, 2003 Quarterfinal

23 vs. Wake Forest, 1974 Quarterfinal

23 vs. Duke, 1967 Championship

FEWEST TURNOVERS

3 vs. Virginia, 1982 Final

6 vs. NC State, 1983 Semifinal (OT)

6 vs. Duke, 1966 Semifinal

7 vs. Maryland, 2013 Semifinal

7 vs. Florida State, 2013 Quarterfinal

7 vs. Florida State, 2012 Championship

7 vs. Florida State, 2009 Semifinal

7 vs. Georgia Tech, 1999 Quarterfinal

7 vs. Virginia, 1997 Quarterfinal

7 vs. Duke, 1979 Championship

MOST BLOCKED SHOTS

12 vs. Notre Dame, 2021 2nd Round

10 vs. Florida State, 1994 Quarterfinal

8 vs. Miami, 2018 Quarterfinal

8 vs. Wake Forest, 1988 Quarterfinal

8 vs. Maryland, 1979 Semifinal

FEWEST BLOCKED SHOTS

0 six times (latest: 2019 Semifinal vs. Duke)

MOST STEALS

12 vs. Virginia, 1993 Semifinal

12 vs. Wake Forest, 1978 Semifinal

11 vs. Duke, 2018 Semifinal

11 vs. Florida State, 2009 Semifinal

11 vs. Georgia Tech, 1989 Quarterfinal

FEWEST STEALS

0 vs. Syracuse, 2020 Second Round

0 vs. NC State, 1997 Final

0 vs. Maryland, 1995 Semifinal (OT)

OVERTIME GAMES

2011 Semifinal - UNC 92, Clemson 87 Won 9

1998 Semifinal – UNC 83, Maryland 73 1995 Semifinal – UNC 97, Maryland 92

1994 Semifinal - UNC 86, Wake Forest 84

1987 Semifinal – UNC 84, Virginia 82 (2 OT) 1985 Quarterfinal – UNC 72, Wake Forest 61

1975 Semifinal - UNC 76, Clemson 71

1975 Quarterfinal - UNC 101, Wake Forest 100

1968 Semifinal - UNC 82, South Carolina 79

Lost 4 1995 Final – Wake Forest 82, UNC 80

1990 Quarterfinal – Virginia 92, UNC 85

1983 Semifinal - NC State 91, UNC 84 1973 Quarterfinal - Wake Forest 54, UNC 52



ACC TOURNAMENT Individual Bests

MOST POINTS — GAME

- 45 Lennie Rosenbluth vs. Clemson, 1957 Quarterfinal
- Charlie Scott vs. Virginia, 1970 Quarterfinal 41
- 40 Harrison Barnes vs. Clemson, 2011 Semifinal
- 40 Charlie Scott vs. Duke, 1969 Championship
- Lennie Rosenbluth vs. South Carolina, 1957 Championship 38

MOST POINTS — TWO GAMES PLAYED IN A YEAR

- Lennie Rosenbluth, 1956 vs. Virginia (35) and Wake Forest (26) 61
- 59 Billy Cunningham, 1964
- 53 York Larese, 1960

MOST POINTS — THREE GAMES PLAYED IN A YEAR

- Lennie Rosenbluth, 1957 vs. Clemson (45), Wake Forest (23), 106 South Carolina (38)

 - 78 Phil Ford, 1975 77
- Larry Miller, 1967 Larry Miller, 1968 76
- 74 Harrison Barnes, 2011
- 74 Charlie Scott, 1969
- 74 Pete Brennan, 1958

MOST POINTS — FOUR GAMES PLAYED IN A YEAR

- Brice Johnson, 2015 vs. Boston College (17), Louisville (22), Virginia, (13) and Notre Dame (20) 72
- 68 Marcus Paige, 2015
- 53 Theo Pinson, 2018
- 52 Luke Maye, 2018
- Justin Jackson, 2015 51

MOST POINTS — CAREER

- Lennie Rosenbluth, 1955-57 (six games) 196
- Phil Ford, 1975-78 (eight games) 189
- Tyler Hansbrough, 2006-09 (10 games) Larry Miller, 1966-68 (8 games) 186
- 181
- Marcus Paige, 2013-16 (11 games) 166

- HIGHEST SCORING AVERAGE CAREER
 32.7 Lennie Rosenbluth, 1955-57 (196 points in six games)
- Phil Ford, 1975-78 (189 points in eight games) 23.6
- 23.4 Charlie Scott, 1968-70 (164 points in seven games)
- 22.6 Larry Miller, 1966-68 (181 points in eight games)
- 22.6 Billy Cunningham, 1963-65 (113 points in five games)

MOST FIELD GOALS MADE — GAME

- Lennie Rosenbluth vs. Clemson, 1957 Quarterfinal 19
- Charlie Scott vs. Duke, 1969 Championship 17
- 15 Billy Cunningham vs. South Carolina, 1964 Quarterfinal
- 15 Lennie Rosenbluth vs. South Carolina, 1957 Championship
- Al Wood vs. Duke, 1980 Semifinal 14

MOST FIELD GOALS MADE — TOURNAMENT


- Lennie Rosenbluth, 1957 vs. Clemson (19), Wake Forest (8), 42
- South Carolina (15)
- 30 Brice Johnson, 2015
- Larry Miller, 1968 30
- 29 Larry Miller, 1967
- 28 Charlie Scott, 1969

MOST FIELD GOALS MADE — CAREER

- Lennie Rosenbluth, 1955-57 73
- Phil Ford, 1975-78 69
- 68 Larry Miller, 1966-68
- Tyler Hansbrough, 2006-09 59
- 59 Walter Davis, 1974-77
- Charlie Scott, 1968-70

MOST FIELD GOALS ATTEMPTED — GAME

- Lennie Rosenbluth vs. Clemson, 1957 Quarterfinal 31
- 30 Charlie Scott vs. Virginia, 1970 Quarterfinal
- 28 Larry Miller vs. South Carolina, 1968 Semifinal (OT)
- 28 Lennie Rosenbluth vs. Wake Forest, 1956 Semifinal
- Al Wood vs. Duke, 1980 Semifinal 27
- 27 Lee Shaffer vs. Virginia, 1960 Quarterfinal



LARRY MILLER is the only Tar Heel to be a two-time MVP in the ACC Tournament, earning those honors in 1967 and 1968. Miller made 13 of 14 field goals vs. Duke in the '67 final, the best shooting performance by a Tar Heel in ACC Tournament history.

MOST FIELD GOALS ATTEMPTED — TOURNAMENT

- Lennie Rosenbluth, 1957 71
- 61 Larry Miller, 1968
- 57 Joseph Forte, 2001
- 57 Bobby Lewis, 1967
- Luke Maye, 2018 55

MOST FIELD GOALS ATTEMPTED — CAREER

- Lennie Rosenbluth, 1955-57 140
- 133 Charlie Scott, 1968-70
- Phil Ford, 1975-78 131
- Larry Miller, 1966-68 126 122 Tyler Hansbrough, 2006-09

HIGHEST FIELD GOAL PERCENTAGE — GAME (min. 10 made)

- Larry Miller, 13 of 14 vs. Duke, 1967 Championship .929
- Brice Johnson, 10 of 12 vs. Notre Dame, 2015 Championship .833 .833
- Brandan Wright, 10 of 12 vs. Boston College, 2007 Semifinal Wayne Ellington, 10 of 13 vs. Clemson, 2008 Championship .769
- Dave Popson, 10 of 13 vs. Maryland, 1987 Quarterfinal .769

HIGHEST FIELD GOAL PERCENTAGE — TOURNAMENT (min. 25 attempts)

- Brice Johnson, 18 of 25 in 2016 Dave Popson, 18 of 26 in 1987 .720
- .692
- .688 Brandan Wright, 22 of 32 in 2007
- Matt Doherty, 17 of 25 in 1984 Walter Davis, 22 of 33 in 1975 .680
- .667

HIGHEST FIELD GOAL PERCENTAGE — CAREER (min. 50 attempts)

- .628 Isaiah Hicks, 32 of 51, 2014-17
- .626 Brice Johnson, 57 of 91, 2013-16
- .613 Antawn Jamison, 57 of 93, 1996-98 .610 Brad Daugherty, 36 of 59, 1983-86
- Rasheed Wallace, 36 of 60, 1994-95 .600

${\tt MOST~3-POINT~FIELD~GOALS~MADE---GAME}$

- P.J. Hairston vs. Miami, 2013 Championship
- Harrison Barnes vs. Clemson, 2011 Semifinal (OT) 6
- Jason Capel vs. Clemson, 2001 Quarterfinal 6
- 5 seven times (most recent: Brandon Robinson vs. Virginia Tech, 2020 1st Round)



WES MILLER, 2007 co-captain and currently the head coach at Cincinnati, shares the school record for career three-point percentage in ACC Tournament play. Miller made 7 of 10 from beyond the arc, including 2 for 2 against NC State in Carolina's win in the 2007 championship game.

MOST 3-POINT FIELD GOALS MADE — TOURNAMENT

- P.J. Hairston, 2013 vs. Florida State (5), Maryland (2), Miami (6) 13
- 12 Marcus Paige, 2015 vs. Boston College
- 11 Harrison Barnes, 2011
- Joel Berry II, 2018 10
- 9 Shammond Williams, 1997
- 9 Donald Williams, 1995

MOST 3-POINT FIELD GOALS MADE - CAREER

- 27 Marcus Paige, 2013-16
- 22 Joel Berry II, 2015-18
- 22 Wayne Ellington, 2007-09
- 21 Donald Williams, 1992-95
- 20 Jeff Lebo, 1986-89

MOST 3-POINT FIELD GOALS ATTEMPTED — GAME

- P.J. Hairston vs. Miami, 2013 Championship 13
- 12 Marcus Paige vs. Pitt, 2014 Quarterfinal
- 12 Donald Williams vs. Georgia Tech, 1993 Championship
- 11 Justin Jackson vs. Duke, 2017 Semifinal
- Marcus Paige vs. Notre Dame, 2015 Championship 11
- Shammond Williams vs. Maryland, 1998 Semifinal (OT) 11

MOST 3-POINT FIELD GOALS ATTEMPTED — CAREER

- Marcus Paige, 2013-16 73
- Donald Williams, 1992-95 61
- oel Berry II, 2015-18 53
- 44 Wayne Ellington, 2007-09
- Shammond Williams, 1995-98 44

HIGHEST 3-POINT FIELD GOAL PERCENTAGE — GAME (min. three made) 1.000 Jason Capel, 6 of 6 vs. Clemson, 2001 Quarterfinal

- 1.000 Joel Berry II, 3 of 3 vs. Virginia, 2016 Championship
- Wes Miller, 3 of 3 vs. Virginia, 2006 Quarterfinal 1.000
- 1.000 Jason Capel, 3 of 3 vs. Maryland, 1999 Semifinal
- 1.000 Jeff Lebo, 3 of 3 vs. Georgia Tech, 1989 Quarterfinal

HIGHEST 3-POINT FIELD GOAL PERCENTAGE — GAME (min. five made)

- Jason Capel, 6 of 6 vs. Clemson, 2001 Quarterfinal 1.000
- .833 Brandon Robinson, 5 of 6 vs. Virginia Tech, 2020 1st Round
- .833 P.J. Hairston, 5 of 6 vs. Florida State, 2013 Quarterfinal
- .833 Matt Doherty, 5 of 6 vs. Clemson, 1983 Quarterfinal
- .750 Harrison Barnes, 6 of 8 vs. Clemson, 2011 Semifinal

HIGHEST 3-POINT FIELD GOAL PERCENTAGE — TOURNAMENT (min. 10 attempts)

- Joel Berry II, 7 of 10 in 2006 vs. Pitt, Notre Dame and Virginia .700
- Wes Miller, 7 of 10 in 2006 vs. Virginia and Boston College .700
- Hubert Davis, 7 of 11 in 1991 vs. Clemson, Virginia and Duke .636 Jason Capel, 8 of 13 in 2001 vs. Clemson, Georgia Tech and Duke .615
- .600 Matt Doherty, 6 of 10 in 1983 vs. Clemson and NC State

HIGHEST 3-POINT FIELD GOAL PERCENTAGE — CAREER (min. 40 attempts)

- .500 Wayne Ellington, 22 of 44 in 2007-09
- .500 Jeff Lebo, 20 of 40 in 1986-89
- .415 Joel Berry II, 22 of 53 in 2015-18
- .386 Shammond Williams, 17 of 44 in 1995-98 Marcus Paige, 27 of 73 in 2013-16 .370

MOST FREE THROWS MADE — GAME

- Charlie Scott vs. Virginia, 1970 Quarterfinal 17
 - Phil Ford vs. Clemson, 1975 Semifinal (OT)
- 13 Lennie Rosenbluth vs. Virginia, 1956 Quarterfinal
- Tyler Hansbrough vs. Florida State, 2009 Semifinal 12
- 11 nine times (most recent: Tyler Hansbrough vs. NC State, 2007 Championship)

MOST FREE THROWS MADE — TOURNAMENT

- Pete Brennan, 1958 vs. Clemson (8), NC State (11), Maryland (11) 30
- 26 Phil Ford, 1975

15

- 23 Jerry Stackhouse, 1994
- 22 Tyler Hansbrough, 2009
- 22 Lennie Rosenbluth, 1957

MOST FREE THROWS MADE — CAREER

- 68 Tyler Hansbrough, 2006-09
- Phil Ford, 1975-78 51
- 50 Lennie Rosenbluth, 1955-57
- 48 Pete Brennan, 1956-58
- 46 Charlie Scott, 1968-70

MOST FREE THROWS ATTEMPTED — GAME

- Charlie Scott vs. Virginia, 1970 Quarterfinal 21
- 18 Phil Ford vs. Clemson, 1975 Semifinal (OT)
- 16 Raymond Felton vs. Georgia Tech, 2004 Semifinal
- 16 Lennie Rosenbluth vs. Virginia, 1956 Quarterfinal
- 15 Skippy Winstead vs. NC State, 1954 Quarterfinal

MOST FREE THROWS ATTEMPTED — TOURNAMENT

- Pete Brennan, 1958 vs. Clemson (9), NC State (14), Maryland (14) 37
- Lennie Rosenbluth, 1957 33
- 30 Phil Ford, 1975
- 29 Jerry Stackhouse, 1994
- 25 Lennie Rosenbluth, 1956

MOST FREE THROWS ATTEMPTED — CAREER

- Tyler Hansbrough, 2006-09 84
- 70 Lennie Rosenbluth, 1955-57 61 Pete Brennan, 1956-58
- 58 Phil Ford, 1975-78
- 57 Larry Miller, 1966-68

HIGHEST FREE THROW PERCENTAGE — GAME

- 1.000 Tyler Hansbrough, 11 of 11 vs. NC State, 2007 Championship
- 1.000 Bobby Lewis, 11 of 11 vs. Maryland 1966 Quarterfinal
- 1.000 Tyler Hansbrough, 10 of 10 vs. Virginia Tech, 2009 Semifinal
- Rashad McCants, 10 of 10 vs. Georgia Tech, 2004 Quarterfinal 1.000
- Phil Ford, 10 of 10 vs. Wake Forest, 1978 Semifinal Isaiah Hicks, 9 of 9 vs. Miami, 2017 Quarterfinal 1.000 1.000
- 1.000 Tyler Hansbrough, 8 of 8 vs. Virginia Tech, 2008 Semifinal
- Marvin Williams, 8 of 8 vs. Clemson, 2005 Quarterfinal 1.000
- Max Owens, 8 of 8 vs. Duke, 1999 Championship 1.000
- Jerry Stackhouse, 8 of 8 vs. Wake Forest, 1994 Semifinal (OT) 1.000
- Eric Montross, 8 of 8 vs. Virginia, 1993 Semifinal 1.000
- 1.000 Scott Williams, 8 of 8 vs. Duke, 1988 Championship 1.000
- Sam Perkins, 8 of 8 vs. NC State, 1982 Semifinal 1.000 York Larese, 8 of 8 vs. Virginia, 1960 Quarterfinal
- 1.000 Tommy Kearns, 8 of 8 vs. Maryland, 1958 Championship

HIGHEST FREE THROW PERCENTAGE — TOURNAMENT (min. 15 attempts)

- Isaiah Hicks, 16 of 16 in 2017 vs. Miami (9 of 9) 1.000
 - and Duke (7 of 7)
- Max Owens, 19 of 20 in 1999 .950
- Shammond Williams, 18 of 19 in 1998 .947
- .944 Marvin Williams, 17 of 18 in 2005 York Larese, 15 of 16 in 1960 .938
- Tyler Hansbrough, 22 of 24 in 2009 .917

HIGHEST FREE THROW PERCENTAGE — CAREER (min. 50 attempts) MOST ASSISTS — GAME Larry Brown vs. South Carolina, 1963 Quarterfinal Kendall Marshall vs. Maryland, 2012 Quarterfinal Ed Cota vs. Duke, 1999 Championship .879 Phil Ford, 51 of 58 in 1975-78 .836 Charlie Scott, 46 of 55 in 1968-70 12 .810 Tyler Hansbrough, 68 of 84 in 2006-09 11 Larry Miller, 45 of 57 in 1966-68 .790 King Rice vs. Virginia, 1990 Quarterfinal (OT) 11 Pete Brennan, 48 of 61 in 1956-58 eight times (most recently by Marcus Paige vs. Florida State, .787 10 2013 Quarterfinal) MOST REBOUNDS — GAME Lee Shaffer vs. Clemson, 1959 Quarterfinal MOST ASSISTS — TOURNAMENT Kendall Marshall, 2012 vs. Maryland (12), NC State (10) 19 Pete Brennan vs. South Carolina, 1957 Championship John Henson vs. Duke, 2011 Championship 18 and Florida State (9) Antawn Jamison vs. Duke, 1998 Championship Brad Daugherty vs. Wake Forest, 1985 Quarterfinal (OT) Ed Cota, 1999 Marcus Paige, 2015 18 29 24 18 Kendall Marshall, 2011 23 MOST REBOUNDS — TOURNAMENT 23 Derrick Phelps, 1992 Joe Quigg, 1957 vs. Clemson (14), Wake Forest (14), South Carolina (15) MOST ASSISTS — CAREER 42 John Henson, 2011 Ed Cota, 1997-2000 68 41 Mitch Kupchak, 1975 54 Marcus Paige, 2013-16 39 Luke Maye, 2018 54 Kendall Marshall, 2011-12 Derrick Phelps, 1991-94 38 Rusty Clark, 1968 54 Theo Pinson, 2015-18 47 MOST REBOUNDS — CAREER Eric Montross, 1991-94 MOST STEALS — GAME 97 Rusty Clark, 1967-69 Dudley Bradley vs. Duke, 1979 Championship 7 5 86 George Lynch, 1990-93 Tyler Hansbrough vs. Florida State, 2009 Semifinal 4 86 Mitch Kupchak, 1973-76 10 times (latest by Joel Berry II vs. Pittsburgh, Tyler Hansbrough, 2006-09 2016 Quarterfinal) 84 MOST OFFENSIVE REBOUNDS — GAME MOST STEALS — TOURNAMENT Rasheed Wallace vs. Florida State, 1994 Quarterfinal Dudley Bradley, 1979 vs. Maryland (3) and Duke (7) 10 8 Theo Pinson, 2018 Armando Bacot vs. Notre Dame, 2021 2nd Round 9 9 8 Tyler Hansbrough vs. Boston College, 2006 Semifinal Derrick Phelps, 1994 8 Eric Montross vs. Georgia Tech, 1993 Championship 8 Marcus Paige, 2015 8 Tyler Hansbrough, 2009 George Lynch vs. Florida State, 1992 Semifinal 8 Rick Fox, 1989 MOST OFFENSIVE REBOUNDS — TOURNAMENT MOST STEALS — CAREER Armando Bacot, 2021 vs. Notre Dame (8), Virginia Tech (6) and Derrick Phelps, 1991-94 Florida State (4) 24 17 John Henson, 2011 vs. Miami (6), Clemson (4) and Duke (7) 22 Tyler Hansbrough, 2006-09 17 Eric Montross, 1994 Jeff Lebo, 1986-89 16 Marcus Paige, 2013-16 15 Luke Maye, 2018 16 Rasheed Wallace, 1994 15 16 Rick Fox, 1988-91 15 George Lynch, 1992 16 Dudley Bradley, 1976-79 MOST OFFENSIVE REBOUNDS — CAREER MOST TURNOVERS — GAME Eric Montross, 1991-94 Larry Brown vs. South Carolina, 1963 Quarterfinal 9 8 36 George Lynch, 1990-93 Raymond Felton vs. Maryland, 2003 Quarterfinal Tyler Hansbrough, 2006-09 Luke Maye, 2016-19 8 Walter Davis vs. Wake Forest, 1975 Quarterfinal (OT) 31 24 Billy Cunningham vs. South Carolina, 1964 Quarterfinal Scott Williams, 1987-90 Larry Brown vs. South Carolina, 1962 Quarterfinal 24 J.R. Reid, 1987-89 MOST TURNOVERS — TOURNAMENT Phil Ford, 1975 vs. Wake Forest (4, OT), Clemson (7, OT) MOST BLOCKED SHOTS — GAME Walker Kessler vs. Notre Dame, 2021 2nd Round and NC State (6) 6 5 Eric Montross vs. Florida State, 1994 Quarterfinal Larry Brown, 1963 16 Brice Johnson vs. Pittsburgh, 2016 Quarterfinal Kendall Marshall, 2011 14 5 John Henson vs. Miami, 2011 Quarterfinal 13 Walter Davis, 1975 Rasheed Wallace vs. Maryland, 1995 Semifinal (OT) George Karl 1971 13 5 Pete Budko vs. Maryland, 1979 Semifinal MOST TURNOVERS — CAREER MOST BLOCKED SHOTS — TOURNAMENT 38 Phil Ford, 1975-78 Eric Montross, 1994 vs. Florida State (6), Wake Forest (3, OT), 32 Walter Davis, 1974-77 12 and Virginia (3) 31 J.R. Reid, 1987-89 John Henson, 2011 28 Ed Cota, 1997-2000 9 Derrick Phelps, 1991-94 Brendan Haywood, 2001 27 27 Armando Bacot, 2021 Rick Fox, 1988-91 8 Walker Kessler, 2021 MOST MINUTES PLAYED — GAME Scott Williams, 1988 Joe Wolf vs. Virginia, 1987 Semifinal (2 OT) MOST BLOCKED SHOTS — CAREER Kenny Smith vs. Virginia, 1987 Semifinal (2 OT) 46 19 Eric Montross, 1991-94 45 Jeff Lebo vs. Virginia, 1987 Semifinal (2 OT) 17 Scott Williams, 1987-90 45 Larry Miller vs. South Carolina, 1968 Semifinal (OT) Charlie Scott vs. South Carolina, 1968 Semifinal (OT) Brendan Haywood, 1998-2001 45 16 12 John Henson, 2010-12 12 Sam Perkins, 1981-84 ${\bf MOST~WINS~PLAYED - CAREER}$ Joel Berry, 2015 (3), 2016 (3), 2017 (1) and 2018 (3)

10

10

Eric Montross, 1991 (3), 1992 (2), 1993 (2) and 1994 (3)

Derrick Phelps, 1991 (3), 1992 (2), 1993 (2) and 1994 (3)



ACC TOURNAMENT Individual Tournament Records by Tar Heels

Most Points — Game

45 Lennie Rosenbluth vs. Clemson, 1957 Quarterfinal

Most Points — Championship Game

40 Charlie Scott vs. Duke, 1969

Most Field Goals Made — Game

Lennie Rosenbluth vs. Clemson, 1957 Quarterfinal (19 of 31)

Most Field Goals Made — Three-Game Tournament

42 Lennie Rosenbluth, 1957 (19 vs. Clemson, 8 vs. Wake Forest .. and 15 vs. South Carolina)

Highest Field Goal Percentage - Game

.929 Larry Miller vs. Duke, 1967 Championship (13 of 14)

Most Three-Pointers Without a Miss — Game (tied)

6 Jason Capel vs. Clemson, 2001 Quarterfinal

Most Three-Pointers Without a Miss — Championship Game

3 Joel Berry II vs. Virginia, 2016

Most Three-Pointers Made — Four-Game Tournament

12 Marcus Paige, 2015 (2 vs. Boston College, 3 vs. Louisville, 2 vs. Virginia and 5 vs. Notre Dame)

Most Three-Pointers Attempted — Four-Game Tournament

31 Marcus Paige, 2015 (7 vs. Boston College, 6 vs. Louisville, 7 vs. Virginia and 11 vs. Notre Dame)

Most Free Throws Made — Game (tied)

17 Charlie Scott vs. Virginia, 1970 Quarterfinal (17 of 21)

Most Free Throws Made Without a Miss — Championship Game

Tyler Hansbrough vs. NC State, 2007 (11 of 11)

Most Free Throws Made — Game by a Freshman

Phil Ford vs. Clemson, 1975 Quarterfinal (15 of 18) (OT)

Most Free Throws Attempted — Game by a Freshman

Phil Ford vs. Clemson, 1975 Quarterfinal (15 of 18) (OT)

Most Offensive Rebounds — Championship Game

8 Eric Montross vs. Georgia Tech, 1993

Most Offensive Rebounds — Game by a Freshman

9 Rasheed Wallace vs. Florida State, 1994 Quarterfinal

Most Assists — Three-Game Tournament

31 Kendall Marshall, 2012 (12 vs. Maryland, 10 vs. NC State and 9 vs. Florida State)

24 Marcus Paige, 2015 (9 vs. Boston College, 5 vs. Louisville, 5 vs. Virginia and 5 vs. Notre Dame)

Most Assists — Career

68 Ed Cota, 1997-2000 (68 assists in 10 games)

Most Blocked Shots — Game by a Freshman (since 1976)

Walker Kessler, 2021 2nd Round

Most Steals — Championship Game (tied)

7 Dudley Bradley vs. Duke, 1979

Freshman All-ACC Tournament Selections (11 of 30)	
Phil Ford	1975*
Mike O'Koren	1977
Sam Perkins	1981*
Michael Jordan	1984
Jerry Stackhouse	1994*
Raymond Felton	2003
Tyler Hansbrough	2006
Wayne Ellington	2007
Ty Lawson	2007
Brandan Wright	2007*
Harrison Barnes	2011

Thron Time	Firet-Toom	All-ACC Tournament	(two of 15)
IIIIee-IIIIe	riist-itaiii	AII-AGG TUUTIIAIIIEIIL	(LWU UI 13)

Phil Ford	1975*, 1976, 1977
Tyler Hansbrough	2006, 2008*, 2009

^{*} won Most Valuable Player honors

ACC Player of the Year and ACC Tournament MVP in same season (five of 22)

Lennie Rosenbluth	1957
Larry Miller	1967 and 1968
Antawn Jamison	1998
Tyler Hansbrough	2008



MARCUS PAIGE set four-game UNC records in the 2015 ACC Tournament for three-pointers (12) and assists (24). He had 14 points and five assists in this semifinal round win over Virginia.



ACC TOURNAMENT Tournament Records Held by Carolina

Largest Margin of Victory — Championship Game 37 vs. NC State, 1968 (UNC 87, NC State 50)

Largest Margin of Victory — Semifinals

31 vs. Notre Dame, 2016 (UNC 78, Notre Dame 47)

Most Points — Half

65 in second half vs. Clemson, 1983 Quarterfinal

Most Points — Two Teams in a Half

109 in second half vs. Clemson, 1983 Quarterfinal (UNC 65, Clemson 44)

Most Points by Two Teams — Regulation Length Game 190 in 1974 Semifinal – Maryland 105, UNC 85

Largest Halftime Deficit Overcome in a Win — Championship Game 9 vs. Duke, 1969 (trailed 34-43, won 85-74)

Highest Field Goal Percentage — Two Teams in the Championship Game .581 vs. Virginia, 1982 (UNC 21 of 41, Virginia 22 of 33, combined 43 of 74)

Lowest Field Goal Percentage Allowed — Championship Game .279 by South Carolina, 1971 (17 of 61)

Lowest Field Goal Percentage — Two Teams Championship Game .336 vs. Duke, 2001 (UNC 19 of 65, Duke 27 of 72, combined 46 of 137)

Most Three-Pointers Made — Two Teams Championship Game (tied) 25 vs. Miami, 2012 (UNC 13, Miami 12)

Lowest Three-Point FG Percentage Allowed — Championship Game .130 by Duke, 1989 (3 of 23, combined)

Lowest Three-Point FG Percentage — Two Teams Championship Game .188 vs. Duke, 1989 (UNC 3 of 9, Duke 3 of 23, combined 6 of 32)

Highest Free Throw Percentage — Championship Game (tied) 1.000 – 12 of 12 vs. Georgia Tech, 1985

Highest Free Throw Percentage — Two Teams

.922 vs. Maryland, 1979 Semifinal (UNC 22 of 23, MD 25 of 28, combined 46 of 51)

Highest Free Throw Percentage — **Two Teams in Championship Game** .912 vs. Georgia Tech, 1985 (UNC 12 of 12, GT 19 of 22, combined 31 of 34)

Most Free Throws Made — Two Teams in Championship Game 68 in 1958 – Maryland 48, UNC 20

Fewest Free Throws Allowed

1 by Virginia, 1982 Championship (tied)

Fewest Free Throws Made — Two Teams

6 vs. Virginia, 1982 Championship (UNC 5, UVA 1)

Fewest Free Throws Attempted , Two Teams

7 vs. Virginia, 1982 Championship (UNC 6, UVA 1)

Largest Rebound Margin — Game (tied)

35 vs. Virginia, 1960 Quarterfinal (62-27)

Fewest Rebounds — Game

11 vs. Duke, 1966 Semifinal

Fewest Rebounds — Two Teams

28 vs. Duke, 1966 Semifinal (tied) (UNC 11, Duke 17)



RONALD CURRY had a career-high 10 assists as UNC set its ACC Tournament record with 26 assists vs. Clemson in a 2001 quarterfinal in Atlanta.

Most Assists — Game

26 vs. Clemson, 2001 Quarterfinal

Most Assists — Championship Game (tied)

24 vs. Duke, 1992

Fewest Steals — Game (tied)

0 vs. NC State, 1997 Championship 0 vs. Maryland, 1995 Semifinal (OT)

Fewest Personal Fouls — Game

6 vs. Duke, 1966 Semifinal

Most Turnovers — Championship Game

26 vs. Duke, 1989

Fewest Turnovers - Championship Game (tied)

3 vs. Virginia, 1982

Most Games

153

Most Overtime Games

13

Most Overtime Wins

9

Most Championship Game Appearances

35

Most Championship Game Appearances by Head Coach

21 by Dean Smith (tied)

Most Players Named MVP

18

Most First-Team All-Tournament Selections

88

Most All-Tournament Selections (first and second team)

154 (88 first, 66 second)

Most First-Team All-Tournament Selections by Freshmen

11

Most Seasons with No. 1 Seed

26



ACC TOURNAMENT Last Time it Happened...Carolina

SCORING

Scored 40 points: 40 by Harrison Barnes vs. Clemson, 2011 SF (OT)
Scored 10 points in overtime: 14 by Harrison Barnes vs. Clemson, 2011 SF
Two players scored 25 points: Sean May (27) and Rashad McCants (25) vs.
Georgia Tech, 2005 SF

Non-starter scored 20 or more points: 25 by Shammond Williams vs. Maryland, 1998 SF (OT)

Non-starter was leading scorer: 19 by RJ Davis vs. Virginia Tech, 2021 QF **Six players in double figures:** J.R. Reid (14), Jeff Lebo (13), Kevin Madden (12), Rick Fox (11), Scott Williams (11) and Steve Bucknall (10) vs. Duke, 1989 CH

One player in double figures: Kris Lang (14) vs. Duke, 2002 QF UNC scored 50 points/both halves: 50 in the first, 51 in the second vs. Notre Dame, 2021 2nd

UNC scored 100 points: 101 vs. Notre Dame, 2021 2nd

UNC scored less than 25 points/half: 24 in 1st half vs. Florida State, 2021 SF

UNC scored less than 50 pts/game: 48 vs. Duke, 2002 QF (lost 48-60)

FIELD GOAL SHOOTING

UNC shot 60 percent/half: 61.5 (16x26), 2nd half vs. Pitt, 2016 QF UNC shot 60 percent/game: 62.5 (40x64) vs. Maryland, 1979 SF UNC shot under 30 percent/half: 26.7 (8x30) vs. Florida State, 2021 SF UNC shot under 30 percent/game: 29.2 (19x65) vs. Duke, 2001 CH UNC shot under 40 percent/game and won: 39.4 (28x71) vs. Duke, 2018 SF UNC shot 50 percent and lost: 53.0 (35x66) vs. Notre Dame, 2015 CH

THREE-POINTERS

Made 5 three-pointers: 5 by Brandon Robinson (attempted 6) vs. Virginia Tech, 2020 1st

Made 6 three-pointers: 6 by P.J. Hairston (attempted 13) vs. Miami, 2013 CH

Attempted 10 three-pointers: 11 by Justin Jackson vs. Duke, 2017 SF UNC made more than 10 three-pointers: 13 vs. Miami (attempted 29), 2013 CH

UNC made one three-pointer: 1 vs. Wake Forest, 2000 QF (attempted 8) UNC shot 60 percent 3FG (min. 10 att.): 60.0 (6x10) vs. NC State, 2007 CH

FREE THROWS

Made 10 for 10 or better: Tyler Hansbrough (10x10) vs. Virginia Tech, 2009

UNC shot 90 percent: (min. 10 att.): 90.9 (10x11) vs. Miami, 2013 CH UNC shot under 50 percent: 47.8 (11x23) vs. Georgia Tech, 1982 QF UNC made 30 free throws: 37 vs. Clemson, 2005 QF (attempted 47)

UNC made less than 10 FTs: 5 vs. Notre Dame, 2015 CH

UNC made less than five FTs: 2 vs. NC State, 1987 CH (attempted 4) **UNC** attempted 40 free throws: 47 vs. Clemson, 2005 QF (made 37)

UNC attempted less than 10 FTs: 7 vs. Notre Dame, 2015 CH

UNC attempted less than five FTs: 4 vs. NC State, 1987 CH (made 2)

DEBUIND

Had 15 rebounds: 15 by Isaiah Hicks vs. Notre Dame, 2016 SF Three players had double-figure rebounds: Armando Bacot (13), Walker Kessler (12), Day'Ron Sharpe (10) vs. Notre Dame, 2021 2nd

 $\boldsymbol{\mathsf{UNC}}$ had $\boldsymbol{\mathsf{20}}$ offensive rebounds: 21 vs. Florida State, 2021 SF

UNC had 25 offensive rebounds: 25 vs. Notre Dame, 2021 2nd

UNC had 50 rebounds: 54 vs. Notre Dame, 2021 2nd

UNC had 60 rebounds: 66 vs. Clemson, 1969 QF

UNC scored **25** second-chance points: 27 vs. Notre Dame, 2021 2nd **UNC** had rebound margin of **20** or more: 23 (54-31) vs. Notre Dame, 2021 2nd

DOUBLE-DOUBLES

Double-double by a non-starter: Walker Kessler (16 pts/12 reb) vs. Notre Dame, 2021 2nd

Three players had double-doubles: Armando Bacot (20 pts/13 reb), Walker Kessler (16 pts/12 reb), Day'Ron Sharpe (14 pts/10 reb) vs. Notre Dame, 2021 2nd

Points & assists: Kendall Marshall (12 pts/10 assists) vs. NC State, 2012 SF



ISAIAH HICKS grabbed 15 rebounds against Notre Dame in the 2016 ACC Tournament semifinals. UNC won 78-47 and went on to win the title.

Points & assists/consecutive games: Kendall Marshall (13 pts/12 assists) vs Maryland, 2012 QF and (12 pts/10 assists) vs. NC State, 2012 SF Points & rebounds by a guard: Joseph Forte (14 pts/12 reb) vs. Duke, 2001 CH

ASSISTS

Had 10 or more assists: 10 by Marcus Paige vs. Florida State, 2013 QF **Had 10 or more assists/consecutive games:** 12 by Kendall Marshall vs. Maryland, 2012 QF, and 10 vs. NC State, 2012 SF

Had 20 points and 10 assists: Raymond Felton (20 pts/10 assists) vs. Maryland, 2003 QF

UNC had **25** assists: 26 vs. Clemson, 2001 QF **UNC** had **5** or fewer assists: 4 vs. Duke, 1969 CH

TURNOVERS

Had more than 5: 6 by Cole Anthony vs. Syracuse, 2020 2nd UNC committed 20 or more and won: 20 vs. Miami, 2011 QF UNC committed 25 or more: 26 vs. Duke, 1989 CH UNC committed fewer than 5: 3 vs. Virginia, 1982 CH

BLOCKED SHOTS

Blocked 5 or more shots: 8 by Walker Kessler vs. Notre Dame, 2021 2nd **UNC blocked 0 shots:** 0 vs. Duke, 2019 SF

UNC blocked 10 or more shots: 12 vs. Notre Dame, 2021 2nd

STEALS

Had 5 or more steals: 5 by Tyler Hansbrough vs. Florida State, 2009 SF

MISCELLANEOUS

Played every minute: Jimmy Black and Matt Doherty vs. Virginia, 1982 CH **UNC rallied from 10 points down in the second half to win:** trailed Clemson by 11 with 17:23 to play and won, 92-87, in overtime, 2011 SF (OT) **UNC committed 30 fouls:** 32 vs. Pitt, 2014 QF

<u> VERTIME</u>

Played an overtime game: 2011 SF vs. Clemson (won 92-87) Lost an overtime game: 1995 CH vs. Wake Forest (lost 80-82) Played two overtimes: 1987 SF vs. Virginia (won 84-82)

SCORING MARGIN

Won by 40 points: 42 (101-59) vs. Notre Dame, 2021 2nd Lost by 20 or more points: 28 (53-81) vs. Syracuse, 2020 2nd



REGULAR SEASON TOURNAMENTS, NIT RESULTS

CAROLINA'S REGULAR-SEASON TOURNAMENT CHAMPIONSHIPS

Big Four Tournament — Greensboro Blue Grass Festival — Louisville, Ky. Cable Car Classic — Santa Clara, Calif. Camelia Bowl — Lafayette, La. Carolina Classic — Greensboro CBE Hall of Fame Classic — Kansas City, Central Fidelity Holiday Classic — Richmo	ond, Va		1971,	1977 1959 1981 1949 1969 2015 1987			
Dallas Morning News Classic — Dallas, Te	xas	1000	1000	1986			
Tournament of Champions — Charlotte	1004		1992,				
Divis Classic Balaigh	1994,		1999,				
Dixie Classic — Raleigh	1000	,	1958,				
Maui Invitational — Lahaina, Maui ECAC Holiday Festival — New York City	1999,	2004,	2008,	1983			
Far West Classic — Portland, Ore.			1968.	1976			
Great Alaska Shootout — Anchorage, Alas	ka	1980	1985.				
Greece Invitational — Various Sites	r.u	1300,	1300,	1983			
Hall of Fame Tipoff – Uncasville, Conn.				2013			
Harris Teeter Pepsi Challenge — Charlotte			1996.	1997			
Kodak Classic — Rochester, N.Y.			,	1978			
Las Vegas Invitational— Las Vegas				2007			
Madrid International Tournament — Madrid, Spain							
NABC Classic — Chapel Hill				2000			
Orange Bowl Classic — Miami				1985			
Preseason NIT — New York City			1998,	2002			
Rainbow Classic — Honolulu		1972,	1977,	1982			
Red Lobster Classic — Orlando, Fla.				1990			
Stanford Invitational — Stanford, Calif.				1983			
Sugar Bowl Tournament — New Orleans				1971			
Tampa Invitational — Tampa, Fla.				1967			
World Invitation Club Tournament — Lond	on, En	gland		1987			

TOURNAMENT MOST VALUABLE PLAYERS

Pete Brennan: Dixie Classic, 1957 Doug Moe: Dixie Classic, 1960

Bob Lewis: Tampa Invitational, 1966 (Co-Winner)

Larry Miller: Tampa Invitational, 1966 (Co-Winner); Far West Classic,

1967

Al Wood: Kodak Classic, 1978 Jimmy Black: Cable Car Classic, 1981 Michael Jordan: Greece Invitational, 1983

Sam Perkins: Stanford Invitational, 1983; ECAC Holiday Festival, 1983

Brad Daugherty: Great Alaska Shootout, 1985 **Jeff Lebo:** Central Fidelity Holiday Classic, 1987

Rick Fox: Diet Pepsi Tournament of Champions, 1988; Red Lobster

Classic, 1990

George Lynch: Diet Pepsi Tournament of Champions, 1992 Eric Montross: Diet Pepsi Tournament of Champions, 1993 Jerry Stackhouse: Diet Pepsi Tournament of Champions, 1994 Jeff McInnis: Diet Pepsi Tournament of Champions, 1995 Antawn Jamison: Harris Teeter Pepsi Challenge, 1996; Carrs Great Alaska Shootout, 1997; Harris Teeter Pepsi Challenge, 1997

Ed Cota: Chase Preseason NIT, 1998

Jason Capel: Food Lion MVP Classic, 1998; Orange Bowl Classic, 1999

Joseph Forte: Maui Classic, 1999; NABC Classic, 2000; Hardee's

Tournament of Champions, 2000
Kris Lang: Food Lion MVP Classic, 1999
Rashad McCants: Preseason NIT, 2002
Raymond Felton: Maui Invitational, 2004
Tyler Hansbrough: Las Vegas Invitational, 2007

Ty Lawson: Maui Invitational, 2008 Marcus Paige: Hall of Fame Tipoff, 2013 Justin Jackson: CBE Classic, 2015

Joel Berry II: Maui Jim Maui Invitational, 2016



NIT RESULTS

DATE March 14	ROUND First	OPPONENT Manhattan	W/L	SCORE	SITE New York City	Madison Square Garden
Watch 14	1 1131	Walliattali	L	30-33	New Tork City	Madison Square darden
March 20	First	Massachusetts	W	90-49	New York City	Madison Square Garden
					•	Madison Square Garden Madison Square Garden
March 27	Championship	Georgia Tech	w	84-66	New York City	Madison Square Garden
March 17	First	Oral Roberts	W	82-65	New York City	Madison Square Garden
March 20	Quarterfinal	Massachusetts	W	73-63	New York City	Madison Square Garden
March 24	Semifinal	Notre Dame	L	71-78	New York City	Madison Square Garden
March 25	Third Place	Alabama	W	88-69	New York City	Madison Square Garden
March 16	First	Purdue	L	71-82	New York City	Madison Square Garden
March 18	First	DePaul	W	83-72	Chapel Hill	Smith Center
March 24	Second	Wyoming	W	90-74	Chapel Hill	Smith Center
March 26	Quarterfinal	Georgetown	L	74-79	Chapel Hill	Smith Center
March 16	First	William and Mary	W	80-72	Chapel Hill	Carmichael Arena
March 20	Second	Mississippi State	W	76-74	Starkville, Miss.	Humphrey Coliseum
March 23	Quarterfinal	Alabama-Birmingham	W	60-55	Birmingham, Ala.	Bartow Arena
March 30	Semifinal	Rhode Island	W (ot)	68-67	New York City	Madison Square Garden
April 1	Championship	Dayton	L	68-79	New York City	Madison Square Garden
	March 14 March 20 March 25 March 27 March 17 March 20 March 24 March 25 March 16 March 18 March 24 March 26 March 20 March 23 March 30	March 14 First March 20 First March 22 Quarterfinal March 25 Semifinal Championship March 17 First March 20 Quarterfinal March 24 Semifinal March 25 Third Place March 18 First March 24 Second March 26 Quarterfinal March 27 March 28 Second March 29 Quarterfinal March 19 First March 20 Second March 20 Second March 21 Quarterfinal March 22 Second March 23 Quarterfinal March 30 Semifinal	March 14FirstManhattanMarch 20FirstMassachusettsMarch 22QuarterfinalProvidenceMarch 25SemifinalDukeMarch 27ChampionshipGeorgia TechMarch 17FirstOral RobertsMarch 20QuarterfinalMassachusettsMarch 24SemifinalNotre DameMarch 25Third PlaceAlabamaMarch 16FirstPurdueMarch 18FirstDePaulMarch 24SecondWyomingMarch 26QuarterfinalGeorgetownMarch 16FirstWilliam and MaryMarch 20SecondMississippi StateMarch 23QuarterfinalAlabama-BirminghamMarch 30SemifinalRhode Island	March 14FirstManhattanLMarch 20 March 22 March 25 March 27First Quarterfinal ChampionshipMassachusetts Providence Duke Georgia TechWMarch 27 March 27ChampionshipGeorgia TechWMarch 17 March 20 March 20 Quarterfinal March 24 March 25 Third PlaceOral Roberts 	March 14FirstManhattanL90-95March 20 March 22 March 25 March 27First Quarterfinal ChampionshipMassachusetts Providence Duke Georgia TechW86-79 WMarch 27 March 27 March 20 March 20 Quarterfinal March 24 March 25 March 25Oral Roberts WW82-65 WMarch 24 March 25Semifinal Third PlaceNotre Dame AlabamaL71-78 WMarch 16FirstPurdueL71-82March 18 March 24 March 24 March 26 QuarterfinalDePaul Wyoming GeorgetownW83-72 WMarch 16 March 26 March 20 March 20 March 20 Second March 23 March 23 QuarterfinalWilliam and Mary Mississippi State Mississippi State W Mississippi State W Mississippi State W Mississippi State W Mississippi State W Mississippi State W Mississippi State W Mississippi State Mississippi State W Mississippi State Mississippi State W Mississippi State Mississippi State Mississippi State W Mississippi State Mississippi State Mis	March 14FirstManhattanL90-95New York CityMarch 20 March 22 March 25 March 27First Quarterfinal ChampionshipMassachusetts Providence Duke Georgia TechW86-79 WNew York CityMarch 27ChampionshipGeorgia TechW84-66New York CityMarch 17 March 20 March 20 Quarterfinal March 24 Semifinal March 25Oral Roberts Massachusetts Notre Dame AlabamaW82-65 WNew York CityMarch 24 March 25Semifinal Third PlaceNotre Dame AlabamaL71-78 WNew York CityMarch 16FirstPurdueL71-82New York CityMarch 18 March 24 March 26 QuarterfinalDePaul Wyoming GeorgetownW83-72 Wyoming WChapel Hill Chapel HillMarch 16 March 20 March 20 March 20 Second March 23 March 23 QuarterfinalWilliam and Mary Mississippi State Alabama-Birmingham WW80-72 Chapel Hill Starkville, Miss. Birmingham, Ala. New York City



FINAL POLL RANKINGS

YEAR (HEAD COACH)	MEDIA POLL Started in 1949	COACHES POLL Started in 1951
1955-56	15 1	11 1
1956-57		
1957-58	13	12
1958-59	9	6
1959-60	Not Ranked	14
1960-61	5	6
1961-62 (Dean Smith)	Not Ranked	Not Ranked
1962-63	Not Ranked	Not Ranked
1963-64	Not Ranked	Not Ranked
1964-65	Not Ranked	Not Ranked
1965-66	Not Ranked	Not Ranked
1966-67	4	3
1967-68	4	4
1968-69	4	2
1060 70	Not Ranked	Not Ranked
1969-70		
1970-71	13	13
1971-72	2	2
1972-73	11	12
1973-74	12	8
1974-75	9	10
1975-76	8	6
1976-77	5	3
1977-78	16	10
1978-79	9	3
1979-80	15	15
1980-81	6	6
1981-82	1	1
1982-83	8	8
1983-84	1	1
1984-85	7	7
1985-86	8	8
1986-87	2	3
1987-88	7	8
1988-89	5	4
1989-90	Not Ranked	Not Ranked
1990-91	4	4
1991-92	18	12
1992-93	4	1
1993-94	1	9
1994-95	4	3
1995-96	25	24
	4	4
1996-97		
1997-98 (Bill Guthridge) 1998-99	<u>1</u> 13	3 18
		10
1999-00	Not Ranked	11
2000-01 (Matt Doherty)	6	10
2001-02	Not Ranked	Not Ranked
2002-03	Not Ranked	Not Ranked
2003-04 (Roy Williams)	18	22
2004-05	2	1
2005-06	10	14
2006-07	4	tied 5
2007-08	1	3
2008-09	2	1
2009-10	Not Ranked	Not Ranked
2010-11	7	8
2011-12	4	6
2012-13		
	Not Ranked	Not Ranked
2013-14	19	21
2014-15	15	12
2015-16	3	2
2016-17	6	1
2017-18	10	14
2018-19	3	9
2019-20	Not Ranked	Not Ranked
2020-21	Not Ranked	Not Ranked
	110t Hailned	140E Malined



WAYNE ELLINGTON averaged 16.6 points in 2008 in leading UNC to a school-record 36 wins. Carolina won the ACC Tournament that year to secure the No. 1 ranking in the final Associated Press poll. The Tar Heels have finished No. 1 in the AP poll in 1957, 1982, 1984, 1994, 1998 and 2008.



ASSOCIATED PRESS & COACHES' POLL NOTES

CAROLINA AND THE AP POLL

- The Associated Press poll has ranked Carolina 928 times, more than any other school since the poll began in the 1948-49 season.
- The Tar Heels have appeared in 76.0 percent of the AP polls, a higher percentage than any school in college basketball history.
- Carolina has been ranked in the Top 5 in the AP poll 433 times, second most behind Kentucky (463).
- Carolina has been ranked in the Top 10 of the AP poll 686 times, third most behind Kentucky (711) and Duke (697).
- The Tar Heels have been ranked in the Top 10 in the AP poll at least once in 57 of the poll's 73 seasons.
- Carolina has finished in the Top 10 of the AP poll 38 times, including 27 of the last 41 years.
- UNC has compiled three streaks of 100 or more weeks being ranked in the AP poll, including 172 weeks from 11/1/90 to 1/18/2000; 171 weeks from 12/5/72 to 12/14/82; and 106 weeks from 2/24/14 to 12/16/2019.
- Carolina has two of the five-longest streaks of being ranked in the AP poll (the fourth and fifth longest at 172 and 171 weeks, respectively).

THE TAR HEELS AND THE NO. 1 RANKING IN THE AP POLL

- The Tar Heels have been ranked No. 1 in the AP poll 110 times. That is fourth most behind Duke (144), UCLA (134) and Kentucky (125).
 - Carolina is 188-31 as the No. 1 team in the AP poll.
- UNC became the first-ever unanimous preseason No. 1 in the AP poll in 2008-09. The Tar Heels also were ranked No. 1 in the preseason in 2007-08. UNLV (1989-90 and 1990-91), Kentucky (2013-14 and 2014-15) and Duke (2016-17 and 2017-18) were also ranked preseason No. 1 in back-to-back seasons.
- \bullet Carolina has been ranked No. 1 in the final AP poll six times in 1957, 1982, 1984, 1994, 1998 and 2008.
- Carolina and Duke have both been ranked No.1 in the preseason AP poll nine times, more than any other school. UCLA is third with eight and Kentucky is fourth with six pre-season No. 1s. UNC was No. 1 in the pre-season AP poll in 1977-78, 1981-82, 1983-84, 1986-87, 1993-94, 2007-08, 2008-09, 2011-12 and 2015-16.
- \bullet Four times the Tar Heels were ranked No. 1 in the preseason and finished the season ranked No. 1 in 1981-82, 1983-84, 1993-94 and 2007-08. UNC began the year No. 1 and finished No. 2 two times, No. 4 once and No. 16 in 1977-78.
- UNC was ranked No. 1 for three weeks in 2016, marking the 20th season in which the Tar Heels have reached the No. 1 spot in at least one AP poll. The AP has ranked Carolina No. 1 in the following seasons: 1957 (for eight weeks), 1958 (2), 1959 (1), 1978 (1), 1982 (11), 1983 (2), 1984 (16), 1986 (13), 1987 (3), 1988 (1), 1993 (2), 1994 (5), 1995 (6), 1998 (8), 2001 (2), 2007 (1), 2008 (14), 2009 (9), 2012 (3) and 2016 (3).
- Carolina has defeated the No. 1 team in the AP poll 14 times, most in NCAA history.

CAROLINA AND THE COACHES' POLL

- The coaches' poll was first compiled in 1950-51. The coaches have ranked UNC at least once in the poll in 67 of 71 seasons, including each of the last 66 seasons, beginning in 1955-56.
- Carolina has been ranked No.1 by the coaches in 21 different seasons a total of 99 times. Those seasons include: 1957 (eight weeks), 1958 (2), 1959 (1), 1982 (9), 1983 (2), 1984 (9), 1986 (12), 1987 (3), 1988 (1), 1993 (3), 1994 (2), 1995 (6), 1998 (8), 2001 (2), 2005 (1), 2007 (1), 2008 (14), 2009 (10), 2012 (3), 2016 (4) and 2017 (1).
- The Tar Heels have been ranked in the Top 10 by the coaches in 57 of 71 seasons, including 35 consecutive seasons from 1966-67 to 2000-01.
- Carolina has finished No.1 in the coaches poll seven times 1957, 1982, 1984, 1993, 2005, 2009 and 2017.



JAMES WORTHY led Carolina to the NCAA championship in 1981-82. That's one of four seasons UNC began and ended the season ranked No. 1 in the AP poll, and is the only one of those seasons when UNC also won the national championship. Worthy had 28 points in the title game vs. Georgetown.

CAROLINA IN THE ASSOCIATED PRESS POLL

Total Polls Ranked	928
Current Streak of Weeks in AP Poll	Not Ranked
Weeks at No. 1	110
Weeks at No. 2	81
Weeks at No. 3	84
Weeks at No. 4	87
Weeks at No. 5	71
Weeks at No. 6	58
Weeks at No. 7	52
Weeks at No. 8	54
Weeks at No. 9	54
Weeks at No. 10	35
Top 5 Rankings	433
Top 10 Rankings	686
Longest Streak of Weeks Ranked	
	172 from 1989-90 to 1999-2000

	172 from 1989-90 to 1999-2000
Most Consecutive Weeks No. 1	15 in 1983-84
Seasons Ranked	64 of 73
Seasons Ranked in the Top 10	57 of 73
Seasons in Final Ton 10	38 of 73

FINAL ASSOCIATED PRESS POLLS (charts researched at collegepollarchive.com)

MOST TIMES RANKED NO. 1 IN THE FINAL AP POLL

10 - Kentucky

8 – Duke

8 - UCLA

6 - North Carolina

4 – Kansas

MOST TIMES RANKED IN THE TOP 5 IN THE FINAL AP POLL

30 - Kentucky

24 - North Carolina

22 - Kansas

18 - UCLA

17 - Duke

MOST TIMES RANKED IN THE TOP 10 IN THE FINAL AP POLL

45 - Kentucky

38 - North Carolina

38 – North Ca 38 – Duke

31 - Kansas

26 - UCLA

MOST TIMES RANKED IN THE FINAL AP POLL

53 - Kentucky

51 – North Carolina

49 – Duke

45 - Kansas

41 - UCLA

ALL ASSOCIATED PRESS POLLS (through March 15, 2021 poll)

MOST WEEKS RANKED IN THE AP POLL (OUT OF 1,221 TOTAL POLLS)

928 - North Carolina (76.0 percent, the highest percentage of all teams)

920 – Kentucky

841 - Duke

802 - Kansas

699 - UCLA

MOST CONSECUTIVE WEEKS RANKED IN THE AP POLL

172 - 1989-90 to 1999-2000 (No. 4 in college basketball history)

171 - 1972-73 to 1982-83 (No. 5 all-time)

106 – 2013-14 to 2019-20

87 - 1984-85 to 1989-90

75 - 2005-06 to 2009-10

MOST TIMES RANKED NO. 1 IN ALL AP POLLS

144 – Duke

134 - UCLA

125 – Kentucky

110 - North Carolina

73 - Kansas

MOST CONSECUTIVE WEEKS RANKED NO. 1 IN THE AP POLL

15 - 1983-84 (No. 10 all-time)

13 - 1985-86 (No. 14 all-time)

11 - 2007-08 to 2008-09 (No. 17 all-time)

11 - 2007-08 (No. 17 all-time)

10 - 1956-67 to 1957-58 (No. 22 all-time)

MOST TIMES RANKED IN THE TOP 5 IN ALL AP POLLS

463 - Kentucky

433 – North Carolina

425 – Duke

379 - Kansas 311 - UCLA

MOST TIMES RANKED IN THE TOP 10 IN ALL AP POLLS

711 - Kentucky

697 – Duke

686 – North Carolina

582 – Kansas

461 - UCLA

MOST CONSECUTIVE WEEKS RANKED IN THE TOP 10 IN THE AP POLL

62 - 2005-06 to 2009-10 (No. 10 all-time)

62 - 1984-85 to 1988-89 (No. 10 all-time)

57 – 1966-67 to 1969-70

54 - 1992-93 to 1994-95

25 - 1990-91 to 1991-92



MARVIN WILLIAMS dunks in the 2005 NCAA championship game in St. Louis. No. 2-ranked Carolina beat No. 1 Illinois. That was one of seven times UNC has played in a game that featured the top two teams in the AP poll – the Tar Heels are 7-0 in those games.

NUMBER 1 VERSUS NUMBER 2 (UNC is 7-0 in 1 vs. 2 games)

	Tantour Membania (ente le 7 e m. 1 tel a Bumes)
Date	Result
3/23/57	No. 1 UNC 54, No. 2 Kansas 53 (3 OT) – NCAA championship
12/26/81	No. 1 UNC 82, No. 2 Kentucky 69
1/9/82	No. 1 UNC 65, No. 2 Virginia 60
2/4/86	No. 1 UNC 78, No. 2 Georgia Tech 77 (OT)
2/3/94	No. 2 UNC 89, No. 1 Duke 78
2/5/98	No. 2 UNC 97, No. 1 Duke, 73
4/4/05	No. 2 UNC 75, No. 1 Illinois 70 – NCAA championship

MOST WINS OVER THE NO. 1 TEAM IN THE ASSOCIATED PRESS POLL

North Carolina	14
UCLA	12
Maryland	10
Duke	S
Kansas	g
Kentucky	S
Ohio State	S
Georgia Tech	8
Notre Dame	8
Vanderbilt	8



ASSOCIATED PRESS POLLS

TREAL PRESENSIVE 2 3 4 5 5 7 8 9 10 11 12 13 14 15 15 17 18 19 20 POLIMES 1929-91 HOR Finement 1929-92 HOR Finement 1929-93 HOR Finement 1929-93 HOR Finement 1929-94 HOR Finement 1929-95 HOR F																							
1949-90	YEAR	PRESEASON	2	3	4	5	6	_7	8	9	10	<u> 11</u>	12	13	14	15	16	17	18	19	20		POLL DATES
1995-19 And Renkeys	1948-49	-Not Ranked-																					1/20-3/8
1995-19 And Renkeys	1949-50	-Not Ranked-																					1/5-3/7
1951-92 Mort Remote 1711-341 1711-341 1715-342 1715-34																							
1959-53																							
19353-56 Nor finales		-Not Ranked-																					
1934-55 And flavined:			-	-	-	-	-	-	18	12	-	-	-	-	-								
1965-65	1953-54	-Not Ranked-																					12/8-3/23
1965-65	1954-55	-Not Ranked-																					12/7-3/8
1966-57+			_	16	6	1	5	a	a	R	a	12	10	a	R	15	13						
1957-58			-														10						
1985-69		•																					
1995-66				_ •																			
1966-62 1967-63 1967-64 1967-64 1967-64 1967-65 1967	1958-59		13	10	3	4	3	3	2	2	2	2	1	3	5	9							12/9-3/9
1966-62 1967-63 1967-64 1967-64 1967-64 1967-65 1967	1959-60		-	-	19	16	12	12	17	13	19	-	16	-									12/22-3/8
1961-62 Ave Rentect			5	10								7		5	5								
1962-66		N-t Dll		10	11			0	4														
1963-66 Not Ranked 1965-66 Not Ranked 1965-66 Not Ranked 1965-66 Not Ranked 1965-66 Not Ranked 1965-67 1965		-Not Ranked-																					
1965-66		-	-	-	-	-	-	10	-	-	-	-	-	-	-	-	-						12/4-3/12
1965-66	1963-64	-Not Ranked-																					12/10-3/10
1965-66	1964-65	13	-	-	-	-	-	-	-	-	-	-	-	-	-	-							12/8-3/9
1966-67+ 9																							
1967-68 4								_	_				_										
1968-69																							
1969-70 7	1967-68+	4	5	7	4	5	3	3	3	3	3	3	3	3	3	5	4						12/5-3/12
1969-70 7	1968-69+	2	2	2	2	2	4	2	2	2	2	2	2	3	2	4							12/3-3/4
1970-71 -																							
																	12						
1973-74 5																							
1973-74 5		2																					
1973-74 5	1972-73	-	13	11	13	11	9	7	4	3	8	6	6	6	7	8	11		_				12/5-3/13
1974-75		5	5					5	5								8	10	12				
1975-76 5																				a			
1976-77- 3																			J	J			
1977-78																							
1978-79 16	1976-77+	3	9	12	11	10	9	6	5	4	4	13	14	13	9	6	4	5					11/30-3/15
1978-79 16	1977-78	1	2	2	5	3	2	2	2	5	3	6	7	11	8	10	11	16					11/29-3/13
1979-80 6													6										
1980-81+ 13																							
1981-82+\(\circ\) 1																							
1982-83 3 15 17 17 18 11 3 3 1 1 1 8 5 8 - 11/30-3/15 1983-84 1 2 1 1 1 1 1 1 1 1 1 1 1 1 1 1 1 1 1	1980-81+	13	10	10	8	6	6	16	17	17	12	11	10	13	11	12	6						12/2-3/10
1982-88 3	1981-82+^	· 1	1	1	1	1	1	1	1	1	2	2	2	2	2	1	1						12/1-3/9
1983-88	1982-83	3	15	17	17	-	_	18	11	3		1	1	3	11	8	5	8					11/30-3/15
1984-85																							
1985-86 2																							
1986-87 1			19	16	13	10							15	13	13								
1987-88 3	1985-86	2	1	1	1	1	1	1	1	1	1		1	1	1	3	4	8					11/26-3/11
1987-88 3	1986-87	1	1	5	4	4	4	3	3	2	1	3	3	3	2	2	2						12/2-3/10
1988-89 6						4												7					
1989-99																			Е				
1990-91+ 5																			5				
1991-92 8							24											-					
1991-92 8	1990-91+	5	4	10	9	8	7	7	5	5	7	9	9	8	6	4	7	4					11/27-3/12
1992-93+^ 7		8	6	5	5	9	8	8	8	14	10	11	9	6	4	10	16	20	18				11/25-3/16
1993-99																							
1994-99+ 2																							
1995-96 20																							
1996-97+ 8		2	2	2	1		1	1	1	4	3	3						4					
1996-97+ 8	1995-96	20	20	17	13	10	11	11	16	10	10	11	8	12	17	17	19	20	25				11/20-3/11
1997-98+	1996-97+	8	7	14	14	11		11	11	13		19		20	16	12	8	5	4				
1998-99 11 10 9 3 7 7 7 9 11 9 10 10 12 12 14 14 15 13 11/15-3/8 1999-00+ 6 5 4 2 7 7 6 13 14 13 21 11/15-3/13 2001-02 19											1												
$\begin{array}{c ccccccccccccccccccccccccccccccccccc$											0												
2000-01 6													10	12	12	14	14	15	13				
2001-02 19		6		4	2	7	7	6	13	14	13	21	-	-	-	-	-	-	-	-			11/15-3/13
2001-02 19		6	7	7	6	14	15	15	14	13	9	6	5	4	1	1	2	4	6	6			11/13-3/12
2002-03 - - - 12 22 23 22 - <td< td=""><td></td><td></td><td></td><td></td><td></td><td></td><td></td><td></td><td></td><td></td><td></td><td></td><td></td><td></td><td></td><td></td><td></td><td></td><td></td><td></td><td></td><td></td><td></td></td<>																							
2003-04 9 9 9 10 7 4 9 9 12 9 7 12 17 14 16 12 14 16 18 11/11-3/15 2004-05^* 4 4 11 9 8 5 4 4 3 3 6 3 2 2 2 2 2 11/12-3/15 2005-06 - - - - - 2 23 19 17 23 25 20 24 - - 23 23 21 13 10 10 11/14-3/13 2006-07 2 2 2 7 3 3 2 2 2 1 4 4 3 5 3 3 1 1 1 11/14-3/13 2007-08+ 1 1 1 1 1 1 1 1 1 1 1 1 1		1.7																					
2004-05^		-									-								-				
2005-06 - - - - - 23 19 17 23 25 20 24 - - 23 21 13 10 10 11/14-3/13 2006-07 2 2 2 7 3 3 2 2 2 1 4 4 3 5 4 5 8 8 4 11/14-3/12 2007-08+ 1 <t< td=""><td></td><td></td><td></td><td></td><td></td><td></td><td></td><td></td><td></td><td></td><td></td><td></td><td></td><td></td><td></td><td></td><td></td><td></td><td></td><td></td><td></td><td></td><td></td></t<>																							
2005-06 - - - - - 23 19 17 23 25 20 24 - - 23 21 13 10 10 11/14-3/13 2006-07 2 2 2 7 3 3 2 2 2 1 4 4 3 5 4 5 8 8 4 11/14-3/12 2007-08+ 1 <t< td=""><td>2004-05^</td><td>4</td><td>4</td><td>11</td><td>9</td><td>8</td><td>5</td><td>4</td><td>4</td><td>3</td><td>3</td><td>6</td><td>3</td><td>2</td><td>2</td><td>4</td><td>2</td><td>2</td><td>2</td><td>2</td><td></td><td></td><td>11/22-3/15</td></t<>	2004-05^	4	4	11	9	8	5	4	4	3	3	6	3	2	2	4	2	2	2	2			11/22-3/15
2006-07 2 2 2 7 3 3 2 2 2 1 4 4 3 5 4 5 8 8 4 11/14-3/12 2007-08+ 1 2 1		_	_																				
2007-08+ 1<		2	2																				
2008-09+^ 1 1 <th< td=""><td></td><td></td><td></td><td></td><td></td><td></td><td></td><td></td><td></td><td></td><td></td><td></td><td></td><td></td><td></td><td></td><td></td><td></td><td></td><td></td><td>4</td><td></td><td></td></th<>																					4		
2009-10 6 6 11 10 11 10 9 9 12 24 - <																					1		
2009-10 6 6 11 10 11 10 9 9 12 24 - <	2008-09+^	1	1	1	1	1	1	1	1	3	5		5	3	3	3	4	2	1	2			11/17-3/16
2010-11 8 8 25 -<	2009-10	6	6	11	10	11	10	10	9								-		-				11/16-3/15
2011-12 1 1 5 4 5 5 5 3 3 8 7 5 5 8 7 6 4 4 11/14-3/12 2012-13 11 11 9 14 20 21 23 -																	10		6				
2012-13 11 11 9 14 20 21 23 - <							-	-	-	-	-		-										
2013-14 12 12 24 16 - 18 14 19 19 -										3	3	8	/	5	5	8	/	б	4	4			
2013-14 12 12 24 16 - 18 14 19 19 -		11_	_11	9	_14	20	21	23							_		-		_		_		11/12-3/18
2014-15 6 6 5 12 21 24 20 19 18 15 15 13 12 12 15 15 19 19 15 11/10-3/16 2015-16+ 1 1 9 9 3 11 7 7 6 5 2 2 2 9 5 7 8 7 3 11/16-3/14 2016-17+^6 6 5 4 3 7 7 8 9 14 11 9 9 12 8 10 8 5 6 6 6 10/31-3/14 2017-18 9 9 13 11 7 5 13 12 20 15 10 19 21 14 10 9 12 10 11/1-3/12 2018-19 8 7 7 11 14 12 9 14 15 12 13 11 9 8 8 5 3 3 3 11/13-3/18 2019-20		12	12	24	16				19	19	-	-	-	-	-	-	-	19	14	15	19		
2015-16+ 1 9 9 3 11 7 7 6 5 2 2 2 2 9 5 7 8 7 3 11/16-3/14 2016-17+^ 6 5 4 3 7 7 8 9 14 11 9 9 12 8 10 8 5 6 6 10/31-3/14 2017-18 9 9 9 13 11 7 5 13 12 20 15 10 19 21 14 10 9 12 10 11/1-3/12 2018-19 8 7 7 11 14 12 9 14 15 12 13 11 9 8 8 8 5 3 3 3 11/15-3/18 2019-20 9 6 5 6 7 17 - - - - - -												15		12									
2016-17+^ 6 5 4 3 7 7 8 9 14 11 9 9 12 8 10 8 5 6 6 10/31-3/14 2017-18 9 9 9 13 11 7 5 13 12 20 15 10 19 21 14 10 9 12 10 11/1-3/12 2018-19 8 7 7 11 14 12 9 14 15 12 13 11 9 8 8 8 5 3 3 3 11/5-3/18 2019-20 9 6 5 6 7 17 -																							
2017-18 9 9 13 11 7 5 13 12 20 15 10 19 21 14 10 9 12 10 11/1-3/12 2018-19 8 7 7 11 14 12 9 14 15 12 13 11 9 8 8 8 5 3 3 3 11/5-3/18 2019-20 9 6 5 6 7 17 -																							
2018-19 8 7 7 11 14 12 9 14 15 12 13 11 9 8 8 5 3 3 3 11/5-3/18 2019-20 9 6 5 6 7 17 - <td></td> <td>6</td> <td></td> <td>9</td> <td></td> <td></td> <td></td> <td>8</td> <td></td> <td></td> <td></td> <td></td> <td></td> <td></td>		6											9				8						
2018-19 8 7 7 11 14 12 9 14 15 12 13 11 9 8 8 5 3 3 3 11/5-3/18 2019-20 9 6 5 6 7 17 - <td>2017-18</td> <td>9</td> <td>9</td> <td>9</td> <td>13</td> <td>11</td> <td>7</td> <td>5</td> <td>13</td> <td>12</td> <td>20</td> <td>15</td> <td>10</td> <td>19</td> <td>21</td> <td>14</td> <td>10</td> <td>9</td> <td>12</td> <td>10</td> <td></td> <td>-</td> <td>11/1-3/12</td>	2017-18	9	9	9	13	11	7	5	13	12	20	15	10	19	21	14	10	9	12	10		-	11/1-3/12
2019-20 9 6 5 6 7 17 11/11-3/18																					3		
2020-21 16 14 15 22 17 11/9-3/15							1/	-	-	-	-	-	-	-	-	-	-		-	-	-		
	2020-21	16	14	15	22	17	-	-	-	-	-	-	-	-	-	-	-	-					11/9-3/15

⁺ Final Four ^ NCAA champion



COACHES' POLLS

1995-15	YEAR	PRESEASON	2	3	4	5	6	7	8	9	10	11	12	13	14	15	16	17	18	19	20	21	22	POLL DATES
1985-85			-	-				-	-				-		-									
1983-54																								
1985-86	1953-54		-	-	-	-	-	-	-	-		-	-	-	-	-								
1956-57 3			-																					
1955-98			- 2														1							
1985-99																								
1966-6 5 3 7 1 5 7 6 4 4 5 7 5 6 6																								
1961-62																								
1962-663																								
1963-66																								
1964-66																								
1966-67+			19	-	-	-	-	-	-	-	-	-	-	-	-	-								
1967-68 5 8 4 4 4 3 3 3 3 3 3 3				-									-											
1988e99																	1							
1969-70																								
1971-72+																								
1972-73	1970-71		20			-	18	15	20	18	15	11	10	13	11									12/8-3/16
1973-74																								
1974-75																	12							
1975-76																								
1977-78								7	4															12/9-3/9
1978-87																								
1979-90																10								
1980-81+																15								
1981-82^ 1																								
1983-94																								
1984-85																								
1985-86																		7						
1986-87																		/						
1988-89																								
1989-90																								
1990-91+																								
1991-93																								
1993-99+ 2 2 2 2 2 2 2 1 3 4 2 1 4 4 4 3 3 2 1 1/29-3/14 1994-99+ 2 2 1 1 1 1 1 2 3 3 2 1 2 2 2 3 5 11/28-3/13 1995-96 21 22 18 13 12 11 11 13 9 9 11 18 11 17 17 19 20 24 24 -4/3 1996-97+ 7 11 14 11 13 10 9 12 21 18 18 17 14 9 6 5 4 -4/2 1997-98+ 3 3 2 2 1 1 1 1 1 2 2 2																			14	12				
1994-996 21 22 18 13 12 11 11 13 2 3 3 2 1 2 2 2 2 3 5	1992-93^		7	6	5				6		2	5	6	3	3	1	1	2	1					11/30-4/7
1995-96																								
1996-97+ 7																			24	24				
1997-98+ 3																								
1999-00+																								
2000-01		11												10	12	14	15	13						
2001-02 19		1																						
2002-03				<u> </u>									- 4						<u> </u>					
2003-04 10 10 10 8 4 9 9 13 11 11 15 19 17 19 16 16 19 20 22 11/24-4/6		-		14									-	-				-	-					
2005-06 - - - 24 20 19 25 25 20 23 25 - 24 23 21 15 10 12 14 11/21-4/4 2006-07 2 2 2 6 3 3 2 2 2 1 4 4 3 5 4 5 8 8 4 T-5 11/14-4/3 2007-08+ 1	2003-04			10	8	4	9																	11/24-4/6
2006-07 2 2 2 6 3 3 2 2 2 1 4 4 3 5 4 5 8 8 4 T-5 11/14-4/3 2007-08+ 1 <td></td> <td></td> <td></td> <td></td> <td></td> <td></td> <td></td> <td></td> <td></td> <td></td> <td></td> <td></td> <td></td> <td></td> <td></td> <td></td> <td></td> <td></td> <td></td> <td></td> <td></td> <td></td> <td></td> <td></td>																								
2007-08+ 1 1 T-1 2 1																					T 5			
2008-09^h 1																						1	T3	
2009-10 4 4 12 11 10 10 9 9 13 23 - <																								
2011-12 1 1 1 5 6 6 6 4 3 8 7 6 5 7 7 6 4 5 6 11/14-4/3 2012-13 12 11 9 13 16 18 19 -<	2009-10	4						10						-	-	-	-	-	-	-				11/16-4/6
2012-13 12 11 9 13 16 18 19 - <																								
2013-14 11 11 19 16 25 21 18 19 19 - -																								
2014-15 6 6 6 12 18 24 21 20 17 16 15 14 13 15 16 18 19 19 14 12 11/10-4/2 2015-16+ 1 1 8 9 3 11 7 8 7 5 2 1 1 8 4 6 8 7 3 2 11/16-4/5 2016-17^^ 6 6 4 3 5 6 8 10 16 12 9 6 10 7 9 8 5 6 8 1 10/31-4/4 2017-18 9 no poll 9 11 10 7 4 14 11 18 14 10 17 2 16 10 9 11 9 14 10/22-4/3 2018-19 7 6 13 12 12 10 14 15																								
2015-16+ 1 1 8 9 3 11 7 8 7 5 2 1 1 8 7 3 2 11/16-4/5 2016-17^ 6 6 4 3 5 6 8 10 16 12 9 6 10 7 9 8 5 6 8 1 10/31-4/4 2017-18 9 no poll 9 11 10 7 4 14 11 18 14 10 17 22 16 10 9 11 9 14 10/22-4/3 2018-19 7 6 13 12 12 10 14 15 12 15 12 10 8 8 9 5 3 3 4 9 11/12-4/9 2019-20 11 4 4 7 16 23 - - - - - - </td <td></td> <td></td> <td></td> <td></td> <td></td> <td></td> <td></td> <td></td> <td></td> <td></td> <td></td> <td></td> <td></td> <td></td> <td></td> <td></td> <td></td> <td></td> <td></td> <td></td> <td></td> <td></td> <td></td> <td></td>																								
2017-18 9 no poll 9 11 10 7 4 14 11 18 14 10 17 22 16 10 9 11 9 14 10/22-4/3 2018-19 7 6 13 12 12 10 14 15 12 15 12 10 8 8 9 5 3 3 4 9 11/12-4/9 2019-20 11 4 4 7 16 23 -	2015-16+	1	1	8	9	3	11	7	8	7	5	2	1	1	8	4	6	8	7	3	2			11/16-4/5
2018-19 7 6 13 12 12 10 14 15 12 15 12 10 8 8 9 5 3 3 4 9 11/12-4/9 2019-20 11 4 4 7 16 23 -																								
2019-20 11 4 4 7 16 23 10/24-3/16																								
																					9			
								-	-	-	-	-	-	-	-	-	-	-	-					

⁺ Final Four ^ NCAA champion



CAROLINA AS NO. 1 IN NATION (AP POII)

DATE	OPPONENT (SITE KEY)	PLACE	W/L	UNC	DATE	OPPONENT (SITE KEY)	PLACE	W/L	UNC
(1956-57)	Mostorn Corolina	۸	W	77-59	Feb. 9, 1984	Virginia	A PBA	W	85-72
Jan. 30, 1957	Western Carolina Maryland	A A	w W (2 OT)	77-59 65-61	Feb. 12, 1984 Feb. 18, 1984	Arkansas NC State	H	L W	64-65 95-71
Feb. 5, 1957 Feb. 9, 1957	Duke	H	W (2 01)	75-73	Feb. 19, 1984	Maryland	H	W	78-63
Feb. 11, 1957	Virginia	A	W	68-59	Feb. 26, 1984	Clemson	A	W	82-71
Feb. 13, 1957	Wake Forest	Ĥ	W	72-69	Feb. 29, 1984	Georgia Tech	A	W	69-56
Feb. 19, 1957	NC State	Н	W	86-75	Mar. 3, 1984	Duke	Н	W (2 OT)	96-83
Feb. 22, 1957	South Carolina	Н	W	75-62	Mar. 9, 1984	* Clemson	GBO (7)	W	78-66
Feb. 26, 1957	Wake Forest	Α	W	69-64	Mar. 10, 1984	* Duke	GBO (7)	L	75-77
Mar. 1, 1957	Duke	Α	W	86-72	Mar. 17, 1984	^ Temple	CHAR (8)	W	77-66
Mar. 7, 1957	* Clemson	RAL (1)	W	81-61	Mar. 22, 1984	^ Indiana	ATL (13)	L	68-72
Mar. 8, 1957	* Wake Forest	RAL (1)	W	61-59	(1985-86)	lawa.		14/	110.67
Mar. 9, 1957 Mar. 12, 1957	* South Carolina ^ Yale	RAL (1) NYC (2)	W W	95-75 90-74	Nov. 26, 1985 Nov. 29, 1985	Iona Missouri	H AN (14)	W W	110-67 84-63
Mar. 15, 1957	^ Canisius	PHI (3)	W	90-74 87-75	Nov. 30, 1985	Purdue	AN (14) AN (14)	W	73-62
Mar. 16, 1957	^ Syracuse	PHI (3)	W	67-58	Dec. 1, 1985	UNLV	AN (14)	W	65-60
Mar. 22, 1957	^ Michigan State	KC (4)	W (3 OT)	74-70	Dec. 7, 1985	Rutgers	GBO	W	114-71
Mar. 23, 1957	^ Kansas	KC (4)	W (3 OT)	54-53	Dec. 14, 1985	Ohio University	Н	W	99-57
(1957-58)					Dec. 17, 1985	Jacksonville	Α	W	69-65
Dec. 7, 1957	Clemson	Н	W	79-55	Dec. 20, 1985	Stanford	Н	W	89-55
Dec. 10, 1957	George Washington	Α	W	86-59	Dec. 22, 1985	The Citadel	CHAR	W	104-51
Dec. 12, 1957	Furman	CHAR	W	91-74	Dec. 27, 1985	Manhattan	MIA (15)	W	129-45
Dec. 14, 1957	South Carolina	H	W	70-58	Dec. 28, 1985	Brown	MIA (15)	W	115-63
Dec. 20, 1957	Minnesota	LEX (5)	W	73-67	Dec. 31, 1985	Florida State	CHAR	W	109-64
Dec. 21, 1957	West Virginia	LEX (5)	L	64-75	Jan. 4, 1986	NC State Fordham	H NYC	W	90-79 92-68
(1958-59) Feb. 18, 1959	NC State	Н	W	74-67	Jan. 9, 1986 Jan. 11, 1986	Wake Forest	GBO	W	92-66 89-65
Feb. 21, 1959	Maryland	A	L	51-69	Jan. 14, 1986	Maryland	A	W	71-67
(1977-78)	Marylana	7.	_	31 03	Jan. 18, 1986	Duke	H	W	95-92
Nov. 28, 1977	Oregon State	CH	W	94-63	Jan. 19, 1986	Marguette	A	W	66-64
(1981-82)					Jan. 25, 1986	Georgia Tech	Н	W	85-77
Nov. 28, 1981	Kansas	CHAR	W	74-67	Jan. 26, 1986	Notre Dame	Н	W	73-61
Nov. 30, 1981	Southern California	GBO	W	73-62	Jan. 30, 1986	Virginia	Α	L	73-86
Dec. 3, 1981	Tulsa	Н	W	78-70	Feb. 1, 1986	Clemson	Н	W	85-67
Dec. 12, 1981	South Florida	Н	W	75-39	Feb. 4, 1986	Georgia Tech	A	W (OT)	78-77
Dec. 19, 1981	Rutgers	NYC	W	59-36	Feb. 8, 1986	Wake Forest	H	W	91-62
Dec. 26, 1981	Kentucky	ERNJ	W W (OT)	82-69	Feb. 12, 1986	Clemson	A	W L (OT)	79-64
Dec. 28, 1981 Dec. 29, 1981	Penn State Santa Clara	SC (6) A (6)	W (OT) W	56-50 76-57	Feb. 20, 1986 Feb. 23, 1986	Maryland NC State	H A	L (OT) L	72-77 65-76
Jan. 4, 1982	William & Mary	H	W	64-40	(1986-87)	NO State	^	L	03-70
Jan. 6, 1982	Maryland	A	W	66-50	Nov. 28, 1986	Hawai'i	A (16)	W	98-78
Jan. 9, 1982	Virginia	Н	W	65-60	Nov. 29, 1986	Hawai'i Loa	A (16)	W	118-80
Jan. 13, 1982	NC State	Α	W	61-41	Dec. 1, 1986	UCLA	Α	L	84-89
Jan. 16, 1982	Duke	Α	W	73-63	Dec. 3, 1986	Stetson	Н	W	100-64
Jan. 21, 1982	Wake Forest	Н	L	48-55	Dec. 6, 1986	Miami	Н	W	122-77
Jan. 23, 1982	Georgia Tech	Α	W	66-54	Jan. 28, 1987	Clemson	Α	W	108-99
Mar. 5, 1982	* Georgia Tech	GBO (7)	W	55-39	Feb. 1, 1987	Notre Dame	Α	L	58-60
Mar. 6, 1982	* NC State	GBO (7)	W	58-46	(1987-88)	Ctataan		W	86-74
Mar. 7, 1982 Mar. 13, 1982	* Virginia ^ James Madison	GBO (7) CHAR (8)	W	47-45 52-50	Dec. 3, 1987 Dec. 5, 1987	Stetson Vanderbilt	H A	VV L	76-78
Mar. 19, 1982	^ Alabama	RAL (9)	W	74-69	(1992-93)	validerbilt	^	L	70-78
Mar. 21, 1982	^ Villanova	RAL (9)	W	70-60	Mar. 3, 1993	Wake Forest	Н	W	83-65
Mar. 27, 1982	^ Houston	NO (10)	W	68-63	Mar. 7, 1993	Duke	H	W	83-69
Mar. 29, 1982	^ Georgetown	NO (10)	W	63-62	Mar. 12, 1993	* Maryland	CHAR (7)	W	102-66
(1982-83)					Mar. 13, 1993	* Virginia	CHAR (7)	W	74-56
Feb. 2, 1983	Clemson	Α	W	84-81	Mar. 14, 1993	* Georgia Tech	CHAR (7)	L	75-77
Feb. 4, 1983	The Citadel	CHAR (11)	W	81-36	(1993-94)				
Feb. 5, 1983	Furman	CHAR (11)	W	78-43	Nov. 17, 1993	Western Kentucky	H (17)	W	101-87
Feb. 10, 1983	Virginia	Н	W	64-63	Nov. 19, 1993	Cincinnati Massachusettes	H (17)	W L (OT)	90-63
Feb. 13, 1983 (1983-84)	Villanova	Н	L	53-56	Nov. 24, 1993 Nov. 26, 1993	Minnesota	NYC (18) NYC (18)	L (OT) W	86-91 90-76
Nov. 26, 1983	Missouri	GBO	W	64-57	Jan. 12, 1994	Georgia Tech	A A	L	69-89
Nov. 28, 1983	UT Chattanooga	Н	W	85-63	Jan. 15, 1994	Clemson	H	W	106-62
Dec. 10, 1983	Syracuse	A	W	87-64	Feb. 10, 1994	Maryland	H	W	95-89
Dec. 21, 1983	Dartmouth	Н	W	103-58	Feb. 12, 1994	Georgia Tech	Н	L	89-96
Dec. 27, 1983	Iona	NYC (12)	W	74-61	Mar. 18, 1994	^ Liberty	MD (19)	W	71-51
Dec. 29, 1983	St. John's	A (12)	W	64-51	Mar. 20, 1994	^ Boston College	MD (19)	L	72-75
Jan. 5, 1984	Boston University	CHAR	W	87-54	(1994-95)				
Jan. 7, 1984	NC State	A	W	81-60	Dec. 8, 1994	Villanova	H	W	75-66
Jan. 12, 1984	Maryland	A	W	74-62	Dec. 17, 1994	VMI	H	W	129-89
Jan. 14, 1984 Jan. 18, 1984	Wake Forest	GBO	W	70-62	Dec. 22, 1994 Dec. 29, 1994	Hawai'i	A	W	88-76
Jan. 18, 1984 Jan. 21, 1984	Virginia Duke	H A	W W	69-66 78-73	Dec. 29, 1994 Dec. 31, 1994	Old Dominion UNC Asheville	A H	W W	98-79 85-77
Jan. 21, 1984 Jan. 25, 1984	Wake Forest	H	W	100-63	Jan. 4, 1995	NC State	A	VV L	70-80
Jan. 28, 1984	Georgia Tech	н	W	73-61	Jan. 7, 1995	Maryland	Ĥ	W	100-90
Jan. 29, 1984	LSU	H	W	90-79	Feb. 7, 1995	Maryland	A	Ë	73-86
Feb. 1, 1984	Clemson	GBO	W	97-75	Feb. 12, 1995	Georgia Tech	Α	W	85-81\
Feb. 3, 1984	Furman	CHAR (11)	W	83-48					
Feb. 4, 1984	The Citadel	CHAR (11)	W	76-60					
					1				

DATE (1007.09)	OPPONENT (SITE KEY)	PLACE	W/L	UNC
(1997-98) Dec. 16, 1997	Hampton	Н	W	92-69
Dec. 20, 1997	Florida State	A	W	81-73
Dec. 27, 1997	Georgia	Α	W (OT)	82-80
Dec. 29, 1997	Bethune-Cookman	A	W	97-46
Jan. 3, 1998 Jan. 8, 1998	Clemson Georgia Tech	A H	W	73-70 96-75
Jan. 10, 1998	Virginia	H	W	81-73
Jan. 14, 1998	Maryland	A	L	89-83
Feb. 11, 1998	Virginia	Α	W	60-45
Feb. 14, 1998	Maryland	Н	W	85-67
Feb. 21, 1998	NC State	H H	L	72-86
Mar. 12, 1998 Mar. 14, 1998	^ Navy ^ UNC Charlotte	HTF (20) HTF (20)	W W (OT)	88-52 93-83
Mar. 19, 1998	^ Michigan State	GBO (21)	W	73-58
Mar. 21, 1998	^ Connecticut	GBO (21)	W	75-64
Mar. 28, 1998	^ Utah	SA (22)	L	58-66
(2000-01)	\\\		14/	00.74
Feb. 6, 2001 Feb. 10, 2001	Wake Forest Maryland	A H	W	80-74 96-82
Feb. 18, 2001	Clemson	A	L	65-75
(2006-07)			_	
Jan. 10, 2007	Virginia	Н	W	79-69
Jan. 13, 2007	Virginia Tech	Α	L	88-94
(2007-08)	Davidson	۸	14/	70.60
Nov. 14, 2007 Nov. 18, 2007	Davidson Iona	A H	W	72-68 107-72
Nov. 20, 2007	SC State	H	W	110-64
Nov. 23, 2007	Old Dominion	LV (23)	W	99-82
Nov. 24, 2007	BYU	LV (23)	W	73-63
Nov. 28, 2007	Ohio State	A	W	66-55
Dec. 1, 2007	Kentucky Penn	A A	W W	86-77 106-71
Dec. 5, 2007 Dec. 16, 2007	Rutgers	A	W	93-71
Dec. 19, 2007	Nicholls	Ĥ	W	88-78
Dec. 22, 2007	UC Santa Barbara	Н	W	105-70
Dec. 27, 2007	Nevada	Н	W	106-70
Dec. 30, 2007	Valparaiso	Н	W	90-58
Jan. 2, 2008 Jan. 6, 2008	Kent Clemson	H A	W W (OT)	90-61 90-88
Jan. 9, 2008	UNC Asheville	Ĥ	W (OT)	93-81
Jan. 12, 2008	NC State	H	W	93-62
Jan. 16, 2008	Georgia Tech	Α	W	83-82
Jan. 19, 2008	Maryland	Н	L	80-82
Mar. 4, 2008	Florida State	H	W	90-77
Mar. 8, 2008 Mar. 14, 2008	Duke * Florida State	A CHAR (24)	W W	76-68 82-70
Mar. 15, 2008	* Virginia Tech	CHAR (24)	W	68-66
Mar. 16, 2008	* Clemson	CHAR (24)	W	86-81
Mar. 21, 2008	^ Mt. St. Mary's	RAL (25)	W	113-74
Mar. 23, 2008	^ Arkansas	RAL (25)	W	108-77
Mar. 27, 2008 Mar. 29, 2008	^ Washington State ^ Louisville	CHAR (26)	W W	68-47 83-73
Apr. 5, 2008	^ Kansas	CHAR (26) SA (22)	L	66-84
(2008-09)	ransas	0/1 (22)	-	00 0 1
Nov. 15, 2008	Penn	Н	W	86-71
Nov. 18, 2008	Kentucky	Н	W	77-58
Nov. 21, 2008	UC Santa Barbara	Α Α Α Α Α Α Α Α Α Α Α Α Α Α Α Α Α Α Α	W	84-67
Nov. 24, 2008	Chaminade	MAUI (27) MAUI (27)	W W	115-70 98-69
Nov. 25, 2008 Nov. 26, 2008	Oregon Notre Dame	MAUI (27)	W	102-87
Nov. 30, 2008	UNC Asheville	Н	W	116-48
Dec. 3, 2008	Michigan State	DET (28)	W	98-63
Dec. 13, 2008	Oral Roberts	Н	W	100-84
Dec. 18, 2008	Evansville	H (20)	W	91-73
Dec. 20, 2008 Dec. 28, 2008	Valparaiso Rutgers	CHI (29) H	W	85-63 97-75
Dec. 31, 2008	Nevada	A	W	84-61
Jan. 4, 2009	Boston College	Н	L	78-85
Mar. 13, 2009	* Virginia Tech	ATL (30)	W	79-76
Mar. 14, 2009	* Florida State	ATL (30)	L	70-73
(2011-12)	Michigan Ctata	1100 01/ (21)	14/	67.55
Nov. 11, 2011 Nov. 13, 2011	Michigan State UNC Asheville	USS CV (31) A	W W	67-55 91-75
Nov. 20, 2011	Mississippi Valley State	Ĥ	W	101-75
Nov. 22, 2011	Tennessee State	Н	W	102-69
Nov. 25, 2011	South Carolina	LV (23)	W	87-62
Nov. 26, 2011	UNLV	LV (23)	L	80-90
(2015-16) Nov. 13, 2015	Temple	ANNAP (31)	W	91-67
Nov. 15, 2015	Fairfield	H H	W	91-67
Nov. 18, 2015	Wofford	H	W	78-58
Nov. 21, 2015	Northern Iowa	Α	L	67-71
* 100 T	4 NO44 T			

CAROLINA AT NO. 1 IN THE ASSOCIATED PRESS POLL

SEASON	WEEKS	RECORD	COACH	
1956-57	8	17-0	Frank McGuire	
1957-58	2	5-1	Frank McGuire	
1958-59	1	1-1	Frank McGuire	
1977-78	1	1-0	Dean Smith	
1981-82	11	22-1	Dean Smith	
1982-83	2	4-1	Dean Smith	
1983-84	16	26-3	Dean Smith	
1985-86	13	24-3	Dean Smith	
1986-87	3	5-2	Dean Smith	
1987-88	1	1-1	Dean Smith	
1992-93	2	4-1	Dean Smith	
1993-94	5	6-4	Dean Smith	
1994-95	6	7-2	Dean Smith	
1997-98	8	13-3	Bill Guthridge	
2000-01	2	2-1	Matt Doherty	
2006-07	1	1-1	Roy Williams	
2007-08	14	27-2	Roy Williams	
2008-09	9	14-2	Roy Williams	
2011-12	3	5-1	Roy Williams	
2015-16	2	3-1	Roy Williams	
	110	188-31		

Roy Williams had a 95-16 record when his teams were ranked No. 1 in the nation in the Associated Press poll. That included a 50-7 record at UNC and a 45-9 record as head coach at Kansas.

Carolina as No. 1: 188-31

By Decades: 50s: 23-2, 70s: 1-0, 80s: 82-11, 90s: 30-10, 2000s: 52-8

Home: 69-7, Away: 47-13, Neutral sites: 72-11 ACC Tournament: 13-3, NCAA Tournament: 20-4

vs. Boston College: 0-2, vs. Clemson: 13-1, vs. Duke: 8-1, vs. Florida State: 4-1, vs. Georgia Tech: 9-3, vs. Maryland: 9-5, vs. N.C. State: 7-3, vs. Virginia: 10-1; vs. Virginia Tech: 2-1, vs. Wake Forest: 9-1

Legend for Neutral Site Games

- (1) ACC Tournament, Reynolds Coliseum, Raleigh
- (2) NCAA East Regional, Madison Square Garden, New York City
- (3) NCAA East Regional, The Palestra, Philadelphia
- (4) NCAA Final Four, Municipal Auditorium, Kansas City, Mo.
- (5) University of Kentucky Invitational Tournament, Memorial Coliseum, Lexington, Kv.
- (6) Cable Car Classic, Toso Pavilion, Santa Clara, Calif.
- (7) ACC Tournament, Greensboro Coliseum, Greensboro
- (8) NCAA East Regional, Charlotte Coliseum, Charlotte
- (9) NCAA East Regional, Reynolds Coliseum, Raleigh
- (10) NCAA Final Four, The Louisiana Superdome, New Orleans
- (11) North-South Doubleheader, Charlotte Coliseum, Charlotte
- (12) ECAC Holiday Festival, Madison Square Garden, New York City
- (13) NCAA East Regional, The Omni, Atlanta
- (14) Great Alaska Shootout, Sullivan Arena, Anchorage, Alaska (15) Orange Bowl Classic, James L. Knight Center, Miami
- (16) Hawaii Thanksgiving Festival
- (17) Pre-Season NIT
- (18) Pre-Season NIT, Madison Square Garden, New York City
- (19) NCAA East Regional, USAir Arena, Landover, Md.
- (20) NCAA East Regional, Hartford Civic Center, Hartford, Conn.
- (21) NCAA East Regional, Greensboro Coliseum, Greensboro
- (22) NCAA Final Four, Alamodome San Antonio
- (23) Las Vegas Invitational, Las Vegas
- (24) ACC Tournament, Bobcats Arena, Charlotte
- (25) NCAA East Regional, RBC Center, Raleigh (26) NCAA East Regional, Bobcats Arena, Charlotte
- (27) Maui Invitational, Lahaina Civic Center, Lahaina, Maui
- (28) ACC/Big Ten Challenge, Ford Field, Detroit
- (29) Windy City Classic, United Center, Chicago (30) ACC Tournament, Georgia Dome, Atlanta
- (31) Veterans Day Classic, Alumni Hall, Annapolis, Md.

^{*} ACC Tournament, ^ NCAA Tournament



UNC VS. RANKED OPPONENTS (AP poll)

Date	Opponent (UNC/Oppt Rank)	Place	W-L	Score	1	Date	Opponent (UNC/Oppt Rank)	Place	W-L	Score
Jan. 6, 1949	NYU (-/20)	A	L	48-72		Dec. 9, 1963	Kentucky (-/9)	Α	L	80-100
Feb. 19, 1949	NC State (-/18)	Н	L	39-79		Jan. 11, 1964	Duke (-/9)	A	L	64-84
Mar. 4, 1949	# NC State (-/15)	DUR	L	40-43 44-86		Feb. 29, 1964	Duke (-/4)	H RAL	L	69-104
Jan. 9, 1950 Jan. 21, 1950	Kentucky (-/2) NC State (-/12)	A H	L L	57-61		Mar. 6, 1964 Dec. 7, 1964	* Duke (-/4) Kentucky (13/11)	CHAR	L W	49-65 82-67
Feb. 21, 1950	NC State (-/9)	A	L	44-70		Dec. 14, 1964	Vanderbilt (-/3)	GBO	W	84-78
Jan. 27, 1951	NC State (-/8)	Α	Ĺ	58-71		Jan. 9, 1965	Duke (-/8)	A	W	65-62
Feb. 17, 1951	NC State (-/9)	H	Ĺ	53-68		Feb. 27, 1965	Duke (-/5)	H	W	71-66
Dec. 5, 1951	Duke (-/12)	Α	L	59-77		Dec. 11, 1965	Vanderbilt (-/4)	Α	L	72-81
Dec. 20, 1951	Illinois (-/3)	Α	L	66-86		Jan. 8, 1966	Duke (-/1)	Н	L	77-88
Dec. 28, 1951	NC State (-/19)	RAL	L	51-58		Feb. 26, 1966	Duke (-/2)	Α	L	63-77
Feb. 6, 1952	West Virginia (-/12)	A	L	65-80		Mar. 4, 1966	* Duke (-/2)	RAL	L	20-21
Feb. 29, 1952	Duke (-/15)	A	L	64-94		Dec. 13, 1966	Kentucky (8/4)	A	W	64-55
Jan. 24, 1953 Feb. 21, 1953	NC State (-/8)	A H	W L	70-69 66-87		Mar. 17, 1967 Mar. 18, 1967	^ Princeton (4/5) ^ Boston College (4/9)	CP CP	W W	78-70 96-80
Mar. 5, 1953	NC State (-/15) # NC State (-/12)	RAL	L	54-86		Mar. 25, 1967	^ Houston (4/7)	LOU	L	62-84
Dec. 30, 1953	Oregon State (-/4)	RAL	Ĺ	53-65		Dec. 9, 1967	Vanderbilt (5/8)	A	Ĺ	76-89
Feb. 4, 1954	Duke (-/8)	Α	Ĺ	47-63		Dec. 12, 1967	Kentucky (5/4)	GBO	W	84-77
Feb. 20, 1954	Duke (-/14)	Н	L	63-67		Dec. 16, 1967	Princeton (7/10)	GBO	W	71-63
Mar. 4, 1954	* NC State (-/18)	RAL	L	51-52		Dec. 29, 1967	Utah (5/7)	PORT	W	86-84
Dec. 27, 1954	Southern California (-/13)	RAL	W	67-58		Mar. 2, 1968	Duke (3/10)		L (3 OT)	86-87
Dec. 28, 1954	NC State (-/2)	RAL	L	44-47		Mar. 15, 1968	^ St. Bonaventure (4/3)	RAL	W	91-72
Dec. 29, 1954	Duke (-/18)	RAL	W	65-52		Mar. 16, 1968	^ Davidson (4/8)	RAL	W	70-66
Jan. 4, 1955 Jan. 18, 1955	Alabama (-/13) NC State (-/2)	A A	L W	55-77 84-80		Mar. 23, 1968 Dec. 7, 1968	^ UCLA (4/2) Kentucky (2/3)	LA A	L W	55-78 87-77
Feb. 12, 1955	Maryland (-/11)	A	L	61-63		Dec. 7, 1968 Dec. 9, 1968	Vanderbilt (2/12)	CHAR	W	100-78
Feb. 22, 1955	NC State (-/6)	H	Ĺ	75-79		Dec. 27, 1968	Villanova (2/8)	NYC	W	69-61
Dec. 14, 1955	Alabama (16/5)	Н	W	99-77		Feb. 26, 1969	South Carolina (2/8)	Α	W	68-62
Dec. 30, 1955	Duke (4/8)	RAL	W	74-64		Mar. 13, 1969	Duquesne (4/9)	CP	W	79-78
Dec. 31, 1955	NC State (4/3)	RAL	L	60-82		Mar. 15, 1969	^ Davidson (4/5)	CP	W	87-85
Jan. 18, 1956	NC State (9/3)	Н	W	73-69		Mar. 20, 1969	^ Purdue (4/6)	LOU	L	65-92
Feb. 4, 1956	Duke (9/10)	Α	L	59-64		Mar. 22, 1969	^ Drake (4/11)	LOU	L	84-104
Feb. 21, 1956	NC State (10/6)	A	L	73-79		Dec. 8, 1969	Kentucky (7/2)	CHAR	L	87-94
Feb. 24, 1956	Duke (9/11) * Wake Forcet (9/20)	H RAL	W L	73-65 56-77		Jan. 5, 1970	South Carolina (4/3)	A	L W	52-65 78-69
Mar. 2, 1956 Dec. 28, 1956	* Wake Forest (8/20) Duke (2/9)	RAL	W	87-71		Jan. 7, 1970 Jan. 10, 1970	NC State (4/10) Duke (4/19)	A H	W	76-69 86-78
Feb. 13, 1957	Wake Forest (1/11)	Н	W	72-69		Feb. 9, 1970	NC State (7/5)	H	W	88-86
Feb. 26, 1957	Wake Forest (1/13)	Α	W	69-64		Feb. 21, 1970	South Carolina (13/4)	Н	Ľ	62-79
Mar. 8, 1957	* Wake Forest (1/20)	RAL	W	61-59		Jan. 4, 1971	South Carolina (-/2)	Н	W	79-64
Mar. 15, 1957	^ Canisius (1/20)	PHI	W	87-75		Feb. 20, 1971	South Carolina (8/7)	Α	L	66-72
Mar. 22, 1957	^ Michigan State (1/11)	KC	W (3 OT)			Mar. 13, 1971	* South Carolina (13/6)	GBO	L	51-52
Mar. 23, 1957	^ Kansas (1/2)	KC	W (3 OT)			Jan. 15, 1972	Virginia (3/8)	A	W	85-79
Dec. 20, 1957	Minnesota (1/10)	LEX	W	73-67		Jan. 29, 1972	Maryland (3/18)	Н	W L (OT)	92-72
Dec. 21, 1957 Dec. 26, 1957	West Virginia (1/8) St. Louis (4/18)	LEX RAL	L W	64-75 63-48		Feb. 16, 1972 Feb. 26, 1972	Maryland (3/19) Virginia (5/13)	A H	L (OT) W	77-79 91-78
Dec. 28, 1957	NC State (4/13)	RAL	W	39-30		Mar. 11, 1972	* Maryland (3/13)	GBO	W	73-64
Jan. 11, 1958	Maryland (3/11)	Α	Ľ	61-74		Mar. 16, 1972	^ South Carolina (2/6)	MOR	W	92-69
Jan. 15, 1958	NC State (6/20)	Н	L	57-58		Mar. 18, 1972	^ Pennsylvania (2/3)	MOR	W	73-59
Feb. 8, 1958	Duke (7/13)	Н	L	75-91		Mar. 23, 1972	^ Florida State (2/10)	LA	L	75-79
Feb.15, 1958	Notre Dame (11/17)	CHI	L	70-89		Mar. 25, 1972	^ Louisville (2/4)	LA	W	105-91
Feb. 18, 1958	NC State (11/9)	Α	W	81-69		Dec. 11, 1972	Kentucky (13/8)	LOU	W	78-70
Feb. 22, 1958	Maryland (16/14)	H A	W	66-59		Dec. 16, 1972 Jan. 27, 1973	NC State (11/6)	GBO	L	61-68
Feb. 28, 1958 Mar. 7, 1958	Duke (9/6) * NC State (13/14)	RAL	L W	46-59 64-58		Feb. 5, 1973	Maryland (3/4) NC State (8/2)	A A	L L	88-94 73-76
Mar. 8, 1958	* Maryland (13/17)	RAL	L	74-86		Feb. 14, 1973	Maryland (6/10)	H	W	95-85
Dec. 20, 1958	Northwestern (10/6)	LOU	W	78-64		Feb. 27, 1973	NC State (6/2)	Н	Ĺ	78-82
Dec. 30, 1958	Michigan State (3/7)	RAL	L	58-75		Dec. 1, 1973	Houston (5/14)	GBO	W	97-74
Dec. 31, 1958	Cincinnati (4/2)	RAL	W	72-68		Dec. 10, 1973	Kentucky (5/10)	GBO	W	101-84
Jan. 14, 1959	NC State (3/1)	Α	W	72-68		Jan. 4, 1974	NC State (4/5)	GBO	L	77-78
Feb. 18, 1959	NC State (1/6)	Н	W	74-67		Jan. 22, 1974	NC State (5/3)	Н	L	80-83
Mar. 7, 1959	* NC State (5/10)	RAL	L	56-80		Jan. 26, 1974	Maryland (4/5)	Н	W	82-73
Dec. 18, 1959	Kentucky (-/13)	LEX	L	70-76		Feb. 13, 1974	Maryland (4/6)	A	L	80-91
Dec. 19, 1959 Dec. 29, 1959	St. Louis (-/7) Duke (-/18)	LEX RAL	L W	52-68 75-53		Feb. 26, 1974 Mar. 8, 1974	NC State (6/1) * Maryland (6/4)	A GBO	L L	72-83 85-105
Dec. 30, 1959	Wake Forest (-/19)	RAL	L	50-53		Dec. 7, 1974	Houston (9/20)	A	W	96-87
Jan. 8, 1960	Wake Forest (19/8)	GBO	W	62-59		Dec. 9, 1974	Kentucky (9/15)	LOU	Ľ	78-90
Dec. 13, 1960	Kentucky (5/20)	GBO	Ľ	65-70		Jan. 4, 1975	NC State (8/1)	GBO	Ĺ	67-82
Dec. 16, 1960	Kansas State (5/20)	Α	L	69-77		Jan. 18, 1975	NC State (14/4)	Α	L (OT)	85-88
Dec. 17, 1960	Kansas (5/16)	Α	W	78-70		Jan. 25, 1975	Maryland (14/2)	Α	W	69-66
Dec. 31, 1960	Duke (11/6)	RAL	W	76-71		Feb. 15, 1975	Maryland (11/3)	Н	L	74-96
Feb. 4, 1961	Duke (5/4)	A	L	77-81		Feb. 25, 1975	NC State (13/7)	Н	W	76-74
Feb. 25, 1961	Duke (7/6)	Н	W (OT)	69-66 57-70		Mar. 7, 1975	* Clemson (12/14) * NC State (12/8)	GBO GBO	W (OT)	76-71 70-66
Feb. 3, 1962 Feb. 24, 1962	Duke (-/6) Duke (-/8)	A H	L L	57-79 74-82		Mar. 8, 1975 Mar. 20, 1975	* NC State (12/8) ^ Syracuse (6/20)	GBO PROV	W L	70-66 76-78
Feb. 2, 1963	Duke (-/3)	Н	L	69-77		mai. 20, 13/3	Syracuse (0/20)	11101	_	70.70
Feb. 23, 1963	Duke (-/2)	Α		93-106						
•										

Date	Opponent (UNC/Oppt Rank)	Place	W-L	Score		Date	Opponent (UNC/Oppt Rank)	Place	W-L	Score
Dec. 8, 1975	Kentucky (4/7)	CHAR	W	90-77		Jan. 13, 1985	SMU (5/4)	GBO	L	82-84
Jan. 14, 1976	Wake Forest (7/5)	Н	W	99-75		Jan. 19, 1985	Duke (6/2)	Н	L	77-93
Jan. 18, 1976 Jan. 25, 1976	NC State (7/13) Maryland (5/2)	H H	L W (OT)	67-68 95-93		Jan. 27, 1985 Feb. 13, 1985	Georgia Tech (8/16)	H A	L W	62-66 60-54
Feb. 11, 1976	Maryland (3/4)	A	W (O1)	81-69		Feb. 27, 1985	Maryland (13/20) Georgia Tech (8/10)	A	L	62-67
Feb. 24, 1976	NC State (3/15)	A	W	91-79		Mar. 2, 1985	Duke (8/5)	A	w	78-68
Mar. 13, 1976	^ Alabama (5/8)	DTX	Ĺ	64-79		Mar. 9, 1985	* NC State (6/18)	ATL	W	57-51
Nov. 26, 1976	NC State (3/15)	GBO	W	78-66		Mar. 10, 1985	* Georgia Tech (6/9)	ATL	L	54-57
Jan. 5, 1977	Clemson (6/16)	GBO	W	91-63		Dec. 1, 1985	UNLV (1/16)	AN	W	65-60
Jan. 13, 1977	Wake Forest (5/7)	A	W	77-75		Jan. 18, 1986	Duke (1/3)	Н	W	95-92
Jan. 22, 1977 Jan. 26, 1977	Maryland (4/13) Wake Forest (4/10)	A H	W L	71-68 66-67		Jan. 25, 1986 Jan. 26, 1986	Georgia Tech (1/4) Notre Dame (1/16)	H H	W W	85-77 73-61
Jan. 29, 1977	Clemson (4/19)	A	L	73-93		Feb. 4, 1986	Georgia Tech (1/2)	A	W (OT)	78-77
Feb. 27, 1977	Louisville (9/10)	CHAR	W	96-89		Feb. 23, 1986	NC State (1/20)	A	L	65-76
Mar. 17, 1977	^ Notre Dame (5/10)	CP	W	79-77		Mar. 2, 1986	Duke (3/1)	Α	L	74-82
Mar. 19, 1977	^ Kentucky (5/3)	CP	W	79-72		Mar. 20, 1986	^ Louisville (8/7)	HOU	L	79-94
Mar. 26, 1977	^ UNLV (5/4)	ATL	W	84-83		Dec. 20, 1986	Illinois (4/5)	Н	W	90-77
Mar. 28, 1977	^ Marquette (5/7)	ATL GBO	L W	58-67		Dec. 29, 1986	Purdue (4/2)	DAL	W W	88-86 85-77
Dec. 17, 1977 Jan. 7, 1978	Cincinnati (5/6) Virginia (2/13)	A A	W	67-59 76-61		Jan. 10, 1987 Jan. 18, 1987	Duke (3/17) NC State (3/17)	A H	W	96-78
Feb. 12, 1978	Providence (7/20)	A	L	59-61		Jan. 28, 1987	Clemson (1/14)	Α	W	108-99
Feb. 25, 1978	Duke (8/13)	Н	W	87-83		Feb. 21, 1987	Clemson (3/10)	Н	W	96-80
Mar. 11, 1978	^ San Francisco (11/20)	TEMPE	L	64-68		Feb. 26, 1987	Duke (2/17)	Н	W	77-71
Dec. 2, 1978	Duke (14/1)	GBO	L	68-78		Mar. 19, 1987	^ Notre Dame (2/18)	ERNJ	W	74-68
Dec. 16, 1978	Michigan State (13/3)	Н	W	70-69		Mar. 21, 1987	^ Syracuse (2/10)	ERNJ	L	75-79
Jan. 13, 1979 Jan. 14, 1979	Duke (3/7) Arkansas (3/10)	H GBO	W W	74-68 63-57		Nov. 21, 1987 Jan. 21, 1988	Syracuse (3/1) Duke (2/9)	SPR H	W (OT) L	96-93 69-70
Jan. 17, 1979	NC State (2/14)	A	W	70-69		Jan. 24, 1988	NC State (2/20)	А	W	77-73
Jan. 20, 1979	Maryland (2/19)	A	W	54-53		Feb. 11, 1988	NC State (2/20)	Ĥ	W (OT)	75-73
Feb. 24, 1979	Duke (4/6)	A	Ľ	40-47		Feb. 21, 1988	Temple (5/1)	H	L (0.7)	66-83
Mar. 3, 1979	* Duke (7/5)	GBO	W	71-63		Mar. 2, 1988	Georgia Tech (6/13)	Α	W	97-80
Dec. 1, 1979	Duke (6/3)	GBO	L	74-86		Mar. 6, 1988	Duke (6/9)	Α	L	81-96
Dec. 22, 1979	Indiana (8/5)	A	W	61-57		Mar. 13, 1988	* Duke (9/8)	GBO	L	61-65
Jan. 5, 1980 Jan. 12, 1980	Virginia (6/13) Duke (15/1)	A A	L W	82-88 82-67		Mar. 19, 1988 Mar. 25, 1988	Loyola Marymount (7/1)Michigan (7/10)	SEA	W W	123-97 78-69
Jan. 16, 1980	NC State (9/16)	Н	W	67-64		Mar. 27, 1988	^ Arizona (7/2)	SEA	L	52-70
Jan. 26, 1980	Clemson (13/12)	H	W	73-70		Nov. 23, 1988	Missouri (5/13)	NYC	Ĺ	81-91
Feb. 23, 1980	Duke (8/17)	Н	W	96-71		Nov. 25, 1988	Indiana (5/20)	NYC	W	106-92
Nov. 24, 1980	Georgetown (13/16)	AN	W	83-71		Dec. 2, 1988	Arizona (10/11)	CHAR	W	79-72
Nov. 30, 1980	Arkansas (13/20)	AN	W	64-58		Dec. 3, 1988	Missouri (10/8)	CHAR	W	76-60
Dec. 20, 1980	Indiana (8/11)	Н	W W	65-56		Dec. 19, 1988	UCLA (8/20)	H H	W	104-78 97-98
Jan. 7, 1981 Jan. 10, 1981	Maryland (16/8) Virginia (16/3)	H A	L	75-66 57-63		Jan. 7, 1989 Jan. 18, 1989	Iowa (6/9) Duke (13/1)	А	L W	91-98
Jan. 22, 1981	Wake Forest (17/3)	A	W	74-60		Jan. 21, 1989	NC State (13/15)	Ĥ	W	84-81
Feb. 3, 1981	Virginia (12/1)	Н	L (OT)	79-80		Feb. 9, 1989	NC State (6/17)	Α	Ĺ	88-98
Feb. 11, 1981	Wake Forest (10/7)	Н	L	68-84		Mar. 5, 1989	Duke (5/9)	Н	L	86-88
Feb. 15, 1981	Maryland (10/19)	Α	W	76-63		Mar. 12, 1989	* Duke (9/7)	ATL	W	77-74
Mar. 6, 1981	* Wake Forest (12/11)	MD	W	58-57		Mar. 23, 1989	^ Michigan (5/10)	LEX	L	87-92
Mar. 7, 1981 Mar. 19, 1981	* Maryland (12/20) ^ Utah (6/14)	MD A	W W	61-60 61-56		Nov. 26, 1989 Dec. 7, 1989	Missouri (7/11) Georgetown (17/3)	MAUI ERNJ	L L	73-80 81-93
Mar. 28, 1981	^ Virginia (6/5)	PHI	W	78-65		Jan. 17, 1990	Duke (-/8)	Н	W	79-60
Mar. 30, 1981	^ Indiana (6/9)	PHI	Ľ	50-63		Jan. 20, 1990	NC State (-/19)	Α	W	91-81
Dec. 3, 1981	Tulsa (1/9)	Н	W	78-70		Feb. 1, 1990	Georgia Tech (25/13)	Α	L	75-102
Dec. 26, 1981	Kentucky (1/2)	ERNJ	W	82-69		Feb. 24, 1990	Clemson (-/23)	A	L	61-69
Jan. 9, 1982	Virginia (1/2)	Н	W	65-60		Feb. 28, 1990	Georgia Tech (-/11)	Н	W	81-79
Jan. 13, 1982 Jan. 30, 1982	NC State (1/12) NC State (2/17)	A H	W W	61-41 58-44		Mar. 4, 1990 Mar. 17, 1990	Duke (-/5) ^ Oklahoma (-/1)	A AUS	W W	87-75 79-77
Feb. 3, 1982	Virginia (2/3)	A	L	58-74		Mar. 22, 1990	^ Arkansas (-/7)	DAL	L	73-96
Feb. 17, 1982	Wake Forest (2/14)	A-GBO	W	69-51		Dec. 6, 1990	Connecticut (10/14)	Н	W	79-64
Mar. 7, 1982	* Virginia (1/3)	GBO	W	47-45		Dec. 10, 1990	Kentucky (10/25)	Н	W	84-81
Mar. 19, 1982	^ Alabama (1/13)	RAL	W	74-69		Dec. 15, 1990	Alabama (9/20)	Н	W	95-79
Mar. 29, 1982	^ Georgetown (1/6)	NO	W	63-62		Jan. 12, 1991	Virginia (5/13)		W (2 OT)	
Nov. 20, 1982	St. John's (3/19)	SPR	L (OT)	74-78		Jan. 19, 1991	Duke (5/12)	A	L	60-74
Nov. 27, 1982 Dec. 30, 1982	Missouri (3/15) Missouri (-/12)	STL HON	L W	60-64 73-58		Feb. 9, 1991 Mar. 3, 1991	Virginia (9/11) Duke (4/8)	H H	W L	77-58 77-83
Jan. 8, 1983	Syracuse (18/9)	CHAR	W	87-64		Mar. 10, 1991	* Duke (7/6)	CHAR	W	96-74
Jan. 15, 1983	Virginia (11/2)	A		101-95		Mar. 30, 1991	^ Kansas (4/12)	INDY	Ĺ	73-79
Jan. 27, 1983	Wake Forest (3/19)	A-GBO	W	80-78		Dec. 4, 1991	Seton Hall (5/6)	ERNJ	W	83-54
Feb. 10, 1983	Virginia (1/3)	Н	W	64-63		Feb. 2, 1992	Georgia Tech (11/20)	A	W	86-76
Feb. 13, 1983	Villanova (1/12)	H	L	53-56		Feb. 5, 1992	Duke (9/1)	Н	W	75-73
Mar. 27, 1983 Dec. 29, 1983	^ Georgia (8/18) St. John's (1/8)	SY NYC	L W	77-82 64-51		Feb. 27, 1992 Mar. 8, 1992	Florida State (10/22) Duke (16/1)	A A	L L	96-110 77-89
Jan. 7, 1984	NC State (1/12)	A	W	81-60		Mar. 14, 1992	* Florida State (20/18)	CHAR	W	80-76
Jan. 12, 1984	Maryland (1/5)	A	W	74-62		Mar. 15, 1992	* Duke (20/1)	CHAR	Ľ	74-94
Jan. 14, 1984	Wake Forest (1/12)	A-GBO	W	70-62		Mar. 21, 1992	^ Alabama (18/13)	CIN	W	64-55
Jan. 25, 1984	Wake Forest (1/17)	Н	W	100-63		Mar. 27, 1992	^ Ohio State (18/3)	LEX	L	73-80
Jan. 29, 1984	LSU (1/10)	Н	W (O OT)	90-79						
Mar. 3, 1984 Mar. 10, 1984	Duke (1/15) * Duke (1/16)	H GBO	W (2 OT) L	96-83 75-77						
Mar. 17, 1984	^ Temple (1/20)	CHAR	W	77-66						
,	· p = x====/									

Date 20 1002	Opponent (UNC/Oppt Rank)	Place HON	W-L L	Score 78-79		Date	Opponent (UNC/Oppt Rank) Purdue (4/24)	Place MAUI	W-L W	Score 90-75
Dec. 29, 1992 Jan. 13, 1993	Michigan (5/6) Georgia Tech (5/8)	Н	W	80-67		Nov. 26, 1999 Dec. 1, 1999	Michigan State (2/8)	Н	L VV	76-86
Jan. 20, 1993	Virginia (3/7)	Н	W	80-58		Dec. 8, 1999	Cincinnati (7/1)	CHI	Ĺ	68-77
Jan. 24, 1993	Seton Hall (3/10)	Α	W	70-66		Dec. 21, 1999	Indiana (6/20)	ERNJ	L	73-82
Jan. 27, 1993 Feb. 3, 1993	Florida State (3/19) Duke (6/5)	H A	W L	82-77 67-81		Jan. 27, 2000 Feb. 3, 2000	Maryland (-/22)	H H	W L (OT)	75-63 86-90
Feb. 3, 1993 Feb. 21, 1993	Virginia (3/23)	A	W	78-58		Feb. 26, 2000	Duke (-/3) Maryland (-/19)	А	L (01)	73-81
Feb. 27, 1993	Florida State (3/6)	Α	W	86-76		Mar. 4, 2000	Duke (-/4)	Α	Ĺ	76-90
Mar. 3, 1993	Wake Forest (1/14)	Н	W	83-65		Mar. 19, 2000	^ Stanford (-/3)	BIR	W	60-53
Mar. 7, 1993 Mar. 26, 1993	Duke (1/6) ^ Arkansas (4/12)	H ERNJ	W	83-69 80-74		Mar. 24, 2000 Mar. 26, 2000	^ Tennessee (-/11) ^ Tulsa (-/18)	AUS AUS	W W	74-69 59-55
Mar. 28, 1993	^ Cincinnati (4/7)	ERNJ	W (OT)	75-68		Apr. 3, 2000	^ Florida (-/13)	INDY	L	59-71
Apr. 3, 1993	^ Kansas (4/9)	NO	W	78-68		Nov. 29, 2000	Michigan State (6/3)	Α	L	64-77
Apr. 5, 1993	^ Michigan (4/3)	NO	W	77-71		Jan. 6, 2001	Wake Forest (13/4)	Н	W	70-69
Nov. 19, 1993 Nov. 24, 1993	Cincinnati (1/22) Massachusetts (1/18)	H NYC	L (OT)	90-63 86-91		Jan. 10, 2001 Jan. 24, 2001	Maryland (9/14) Virginia (5/13)	A H	W W	86-83 88-81
Nov. 26, 1993	Minnesota (1/9)	NYC	W	90-76		Feb. 1, 2001	Duke (4/2)	Α	W	85-83
Dec. 3, 1993	George Washington (4/22)		W	87-62		Feb. 6, 2001	Wake Forest (1/19)	Α	W	80-74
Jan. 12, 1994 Feb. 3, 1994	Georgia Tech (1/17) Duke (2/1)	A H	L W	69-89 89-78		Feb. 10, 2001 Feb. 25, 2001	Maryland (1/13) Virginia (2/9)	H A	W L	96-82 66-86
Mar. 5, 1994	Duke (5/2)	A	W	87-77		Mar. 4, 2001	Duke (4/2)	Ĥ	Ĺ	81-95
Dec. 3, 1994	Cincinnati (2/10)	CHAR	W	86-76		Mar. 11, 2001	* Duke (6/3)	ATL	L	53-79
Dec. 8, 1994	Villanova (1/24)	Н	W	75-66		Dec. 8, 2001	Kentucky (-/11)	A	L	59-79
Jan. 7, 1995 Jan. 11, 1995	Maryland (1/7) Georgia Tech (4/22)	H H	W	100-90 86-75		Dec. 22, 2001 Jan. 5, 2002	St. Joseph's (-/15) Wake Forest (-/23)	CHAR H	W L	92-76 62-84
Jan. 14, 1995	Clemson (4/18)	Α	W	83-66		Jan. 9, 2002	Maryland (-/4)	A	Ĺ	79-112
Jan. 18, 1995	Virginia (3/18)	Н	W	79-76		Jan. 12, 2002	Virginia (-/7)	Н	L	67-71
Jan. 28, 1995	Wake Forest (3/16)	A	W	62-61		Jan. 31, 2002	Duke (-/1)	Н	L	58-87
Feb. 7, 1995 Feb. 12, 1995	Maryland (1/8) Georgia Tech (1/18)	A A	L W	73-86 85-81		Feb. 6, 2002 Feb. 10, 2002	Wake Forest (-/19) Maryland (-/3)	A H	L L	66-90 77-92
Feb. 19, 1995	Virginia (2/16)	Α	L	71-73		Feb. 12, 2002	Virginia (-/10)	Α	Ĺ	63-73
Feb. 28, 1995	Wake Forest (2/9)	Н	L	70-79		Mar. 3, 2002	Duke (-/3)	A	L	65-91
Mar. 11, 1995 Mar. 12, 1995	* Maryland (4/10) * Wake Forest (4/7)	GBO GBO	W (OT) L (OT)	97-92 80-82		Mar. 8, 2002 Nov. 27, 2002	* Duke (-/3) Kansas (-/2)	CHAR NYC	L W	48-60 67-56
Mar. 12, 1995 Mar. 19, 1995	^ Iowa State (4/24)	TAL	W W	73-51		Dec. 3, 2002	Illinois (12/25)	A	L	65-92
Mar. 23, 1995	^ Georgetown (2/22)	BIR	W	74-64		Dec. 7, 2002	Kentucky (12/18)	Н	L	81-98
Mar. 25, 1995	^ Kentucky (4/2)	BIR	W	74-61		Jan. 18, 2003	Connecticut (-/6)	Н	W	68-65
Apr. 1, 1995 Nov. 22, 1995	^ Arkansas (4/6) Villanova (20/3)	SEA MAUI	L L	68-75 75-77		Jan. 22, 2003 Feb. 2, 2003	Maryland (-/12) Wake Forest (-/17)	H H	L L	66-81 75-79
Dec. 2, 1995	Stanford (17/16)	CHAR	W	87-63		Feb. 5, 2003	Duke (-/9)	Α	Ĺ	74-83
Jan. 14, 1996	Clemson (10/16)	Н	W	86-53		Feb. 22, 2003	Maryland (-/13)	Α	L	56-96
Jan. 20, 1996 Jan. 27, 1996	Villanova (10/7) Wake Forest (11/9)	A H	L W	56-76 65-59		Mar. 5, 2003 Mar. 9, 2003	Wake Forest (-/9) Duke (-/10)	A H	L W	60-75 82-79
Feb. 27, 1996	Wake Forest (19/13)	A	L	60-84		Mar. 14, 2003	* Maryland (-/14)	GBO	W	84-72
Mar. 17, 1996	^ Texas Tech (25/8)	RICH	L	73-92		Mar. 15, 2003	* Duke (-/12)	GBO	L	63-75
Nov. 22, 1996	Arizona (7/19)	SPR	L L	72-83 57.01		Dec. 2, 2003	Illinois (10/11) Wake Forest (4/14)	GB0	W (20T)	88-81 114-119
Jan. 4, 1997 Jan. 8, 1997	Wake Forest (11/2) Maryland (13/19)	A H	L	57-81 75-85		Dec. 20, 2003 Jan. 3, 2004	Kentucky (9/8)	H A	L (301)	56-61
Jan. 26, 1997	Clemson (19/2)	Н	W	61-48		Jan. 11, 2004	Georgia Tech (12/8)	Н	W	103-88
Jan. 29, 1997	Duke (19/12)	A	L	73-80		Jan. 17, 2004	Connecticut (9/1)	Н	W (OT)	86-83
Feb. 19, 1997 Feb. 22, 1997	Wake Forest (12/4) Maryland (12/14)	H A	W	74-60 93-81		Feb. 5, 2004 Feb. 7, 2004	Duke (17/1) Wake Forest (17/16)	H A	L (OT) W	81-83 79-73
Feb. 26, 1997	Clemson (8/12)	Α	W	76-69		Feb. 10, 2004	Georgia Tech (14/15)	Α	L	77-88
Mar. 2, 1997	Duke (8/7)	Н	W	91-85		Feb. 29, 2004	NC State (12/14)	Α	W	71-64
Mar. 8, 1997 Mar. 15, 1997	* Wake Forest (5/8) ^ Colorado (4/24)	GBO W-S	W	86-73 73-56		Mar. 6, 2004 Mar. 12, 2004	Duke (14/3) * Georgia Tech (16/14)	A GBO	L L	65-70 82-83
Mar. 21, 1997	^ Louisville (4/25)	SY	W	97-74		Mar. 20, 2004	^ Texas (18/12)	DEN	Ĺ	75-78
Mar. 29, 1997	^ Arizona (4/15)	INDY	L	58-66		Dec. 4, 2004	Kentucky (9/8)	Н	W	91-78
Nov. 27, 1997 Nov. 29, 1997	UCLA (4/7)	AN AN	W	109-68		Jan. 8, 2005	Maryland (3/22)	Н	W W	109-75
Dec. 13, 1997	Purdue (4/6) Princeton (2/22)	H	W	73-69 50-42		Jan. 12, 2005 Jan. 15, 2005	Georgia Tech (3/8) Wake Forest (3/4)	H A	L	91-69 82-95
Dec. 20, 1997	Florida State (1/17)	Α	W	81-73		Feb. 9, 2005	Duke (2/7)	Α	Ĺ	70-71
Jan. 3, 1998	Clemson (1/21)	A	W	73-70		Feb. 13, 2005	Connecticut (2/19)	A	W	77-70
Jan. 24, 1998 Feb. 5, 1998	Florida State (2/20) Duke (2/1)	H H	W	103-55 97-73		Mar. 6, 2005 Mar. 25, 2005	Duke (2/6) ^ Villanova (2/19)	H SY	W W	75-73 67-66
Feb. 14, 1998	Maryland (1/24)	H	W	85-67		Mar. 27, 2005	^ Wisconsin (2/20)	SY	W	88-82
Feb. 28, 1998	Duke (3/1)	Α	L	75-77		Apr. 2, 2005	^ Michigan State (2/15)	STL	W	87-71
Mar. 7, 1998 Mar. 8, 1998	* Maryland (4/20) * Duke (4/1)	GBO GBO	W (OT) W	83-73 83-68		Apr. 4, 2005 Nov. 29, 2005	^ Illinois (2/1) Illinois (-/12)	STL H	W L	75-70 64-68
Mar. 19, 1998	^ Michigan State (1/16)	GBO	W	73-58		Dec. 3, 2005	Kentucky (-/10)	A	W	83-79
Mar. 21, 1998	^ Connecticut (1/6)	GBO	W	75-64		Jan. 7, 2006	NC State (25/13)	Н	W	82-69
Mar. 28, 1998	^ Utah (1/7)	SA	L	59-65		Jan. 25, 2006	Boston College (-/20)	Н	L	74-81
Nov. 25, 1998 Nov. 27, 1998	Purdue (9/14) Stanford (9/3)	NYC NYC	W	54-47 57-49		Feb. 7, 2006 Feb. 22, 2006	Duke (23/2) NC State (21/15)	H A	L W	83-87 95-71
Jan. 2, 1999	Clemson (9/14)	Н	W	69-53		Mar. 4, 2006	Duke (13/1)	A	W	83-76
Jan. 13, 1999	Maryland (9/5)	Н	L	76-89		Mar. 11, 2006	* Boston College (10/11)	GB0	L	82-85
Jan. 27, 1999 Feb. 13, 1999	Duke (10/2) Maryland (12/7)	A A	L L	77-89 64-81		Nov. 24, 2006 Nov. 29, 2006	Tennessee (2/22) Ohio State (7/3)	NYC H	W W	101-87 98-89
Feb. 13, 1999 Feb. 27, 1999	Duke (14/1)	Н	L	61-81		Jan. 17, 2007	Clemson (4/19)	А	W	77-55
Mar. 6, 1999	* Maryland (15/5)	CHAR	W	86-79		Jan. 27, 2007	Arizona (4/17)	Α	W	92-64
Mar. 7, 1999	* Duke (15/1)	CHAR	L	73-96		Feb. 7, 2007 Feb. 17, 2007	Duke (5/16) Boston College (4/17)	A A	W W	79-73 77-72
						Mar. 4, 2007	Duke (8/14)	Н	W	86-72
						Mar. 23, 2007	^ USC (4/23)	ERNJ	W (OT)	74-64
					44	Mar. 25, 2007	^ Georgetown (4/8)	ERNJ	L (OT)	84-96
					21/	. /				

Data	Onnement (UNO/Onnt Denle)	Diana	W 1	C
Date Jan. 6, 2008	Opponent (UNC/Oppt Rank) Clemson (1/19)	Place A	W-L W (OT)	Score 90-88
Feb. 6, 2008	Duke (3/2)	Ĥ	W (01)	78-89
Mar. 8, 2008	Duke (1/6)	Α	W	76-68
Mar. 16, 2008	* Clemson (1/22)	CHAR	W	86-81
Mar. 27, 2008	^ Washington State (1/21)		W	68-47
Mar. 29, 2008	^ Louisville (1/13)	CHAR	W	83-73
Apr. 5, 2008 Nov. 26, 2008	^ Kansas (1/4) Notre Dame (1/8)	SA MAUI	L W	66-84 102-87
Dec. 3, 2008	Michigan State (1/13)	DET	W	98-63
Jan. 11, 2009	Wake Forest (3/4)	Α	Ĺ	89-92
Jan. 21, 2009	Clemson (5/10)	Н	W	94-70
Feb. 11, 2009	Duke (3/6)	A	W	101-87
Mar. 8, 2009	Duke (2/7) * Florida State (1/22)	H ATL	W L	79-71 70-73
Mar. 14, 2009 Mar. 21, 2009	^ LSU (2/21)	GBO	W	84-70
Mar. 27, 2009	^ Gonzaga (2/10)	MEM	W	98-77
Mar. 29, 2009	^ Oklahoma (2/7)	MEM	W	72-60
Apr. 4, 2009	^ Villanova (2/11)	DET	W	83-69
Apr. 6, 2009	^ Michigan State (2/8)	DET	W	89-72
Nov. 19, 2009 Dec. 1, 2009	Ohio State (6/15) Michigan State (10/9)	NYC H	W	77-73 89-82
Dec. 5, 2009	Kentucky (10/5)	A	Ľ	66-68
Dec. 19, 2009	Texas (10/2)	DAL	L	90-103
Jan. 13, 2010	Clemson (12/24)	Α	L	64-83
Jan. 16, 2010	Georgia Tech (12/20)	Н	L	71-73
Feb. 10, 2010 Mar. 6, 2010	Duke (-/8) Duke (-/4)	H A	L L	54-64 50-82
Nov. 30, 2010	Illinois (-/20)	A	L	67-79
Dec. 4, 2010	Kentucky (-/10)	Ĥ	W	75-73
Dec. 18, 2010	Texas (-/22)	GBO	L	76-78
Feb. 9, 2011	Duke (25/5)	A	L	73-79
Mar. 5, 2011	Duke (13/4)	H	W	81-67
Mar. 13, 2011 Mar. 20, 2011	* Duke (6/5) ^ Washington (7/23)	GBO CHAR	L W	58-75 86-83
Mar. 27, 2011	^ Kentucky (7/11)	NWK	Ľ	69-76
Nov. 30, 2011	Wisconsin (5/9)	Н	W	60-57
Dec. 3, 2011	Kentucky (5/1)	Α	L	72-73
Feb. 8, 2012	Duke (5/10)	Н	L	84-85
Feb. 11, 2012 Feb. 25, 2012	Virginia (5/19) Virginia (7/25)	H A	W	70-52 54-51
Mar. 3, 2012	Duke (6/4)	A	W	88-70
Mar. 11, 2012	* Florida State (4/17)	ATL	L	82-85
Mar. 18, 2012	^ Creighton (4/19)	GBO	W	73-65
Mar. 25, 2012	^ Kansas (4/5)	EDJ	L	67-80
Nov. 27, 2012 Dec. 29, 2012	Indiana (14/1) UNLV (-/20)	A H	L W	59-83 79-73
Jan. 26, 2013	NC State (-/18)	A	L	83-91
Feb. 9, 2013	Miami (-/8)	Α	L	61-87
Feb. 13, 2013	Duke (-/2)	Α	L	68-73
Mar. 9, 2013	Duke (-/3)	Н	L	53-69
Mar. 17, 2013 Mar. 24, 2013	* Miami (-/9) ^ Kansas (-/3)	GBO KC	L L	77-87 58-70
Nov. 24, 2013	Louisville (24/3)	UNCAS	W	93-84
Dec. 4, 2013	Michigan State (-/1)	Α	W	79-65
Dec. 14, 2013	Kentucky (18/11)	Н	W	82-77
Jan. 11, 2014	Syracuse (-/2)	A	L	45-57
Feb. 15, 2014 Feb. 20, 2014	Pittsburgh (-/25) Duke (-/5)	H H	W	75-71 74-66
Mar. 8, 2014	Duke (14/4)	A	L	81-93
Mar. 23, 2014	^ Iowa State (19/9)	SA	Ĺ	83-85
Nov. 27, 2014	UCLA (5/22)	BAH	W	78-56
Nov. 28, 2014	Florida (5/18)	BAH	W	75-64
Dec. 13, 2014	Kentucky (21/1) Ohio State (24/12)	A CHI	L W	70-84 82-74
Dec. 20, 2014 Jan. 5, 2015	Notre Dame (18/13)	Н	L	70-71
Jan. 10, 2015	Louisville (18/5)	Н	W	72-71
Jan. 31, 2015	Louisville (13/10)	Α	L (OT)	68-78
Feb. 2, 2015	Virginia (12/3)	Н	L	64-75
Feb. 18, 2015 Mar. 7, 2015	Duke (15/4) Duke (19/3)	A H	L (OT) L	90-92 77-84
Mar. 12, 2015	* Louisville (19/14)	GBO	W	70-60
Mar. 13, 2015	* Virginia (19/3)	GBO	W	71-67
Mar. 14, 2015	* Notre Dame (19/11)	GBO	L	82-90
Mar. 21, 2015	^ Arkansas (15/21)	JAX	W	87-78
Mar. 26, 2015 Dec. 1, 2015	^ Wisconsin (15/3) Maryland (9/2)	LA H	L W	72-79 89-81
Dec. 1, 2015 Dec. 19, 2015	UCLA (11/22)	п BKLN	W	89-76
Feb. 1, 2016	Louisville (2/19)	A	Ľ	65-71
Feb. 17, 2016	Duke (5/20)	Н	L	73-74
Feb. 20, 2016	Miami (5/11)	Н	W	96-71
Feb. 27, 2016 Mar. 5, 2016	Virginia (7/3) Duke (8/17)	A A	L W	74-79 76-72
Mar. 12, 2016	* Virginia (7/4)	DC	W	61-57
Mar. 25, 2016	^ Indiana (3/14)	PHI	W	101-86
Apr. 4, 2016	^ Villanova (3/6)	HOU	L	74-77

Date	Opponent (UNC/Oppt Rank)) Place	W-L	Score
Nov. 23, 2016	Wisconsin (4/16)	MAUI	W	71-56
Nov. 30, 2016	Indiana (3/13)	Α	L	67-76
Dec. 17, 2016	Kentucky (7/6)	LV	L	100-103
Jan. 14, 2017	Florida State (11/9)	Н	W	96-83
Feb. 5, 2017	Notre Dame (12/20)	H-GBO	W	83-76
Feb. 9, 2017	Duke (8/18)	A	L	78-86
Feb. 18, 2017	Virginia (10/14)	Н	W	65-41
Feb. 22, 2017	Louisville (8/6)	Н	W	74-63
Feb. 27, 2017	Virginia (5/23)	A H	L W	43-53
Mar. 4, 2017 Mar. 10, 2017	Duke (5/17) * Duke (6/14)	BKLN	L	90-83 83-93
Mar. 24, 2017	^ Butler (5/21)	MEM	W	92-80
Mar. 26, 2017	^ Kentucky (5/6)	MEM	W	75-73
Apr. 1, 2017	^ Oregon (5/9)	GLEN	W	77-76
Apr. 3, 2017	^ Gonzaga (5/2)	GLEN	W	71-65
Nov. 26, 2017	Michigan State (9/4)	PORT-MC	L	45-63
Dec. 17, 2017	Tennessee (7/20)	Α	W	78-73
Jan. 3, 2018	Florida State (12/24)	Α	L	80-81
Jan. 6, 2018	Virginia (12/8)	Α	L	49-61
Jan. 16, 2018	Clemson (15/20)	Н	W	87-79
Jan. 30, 2018	Clemson (19/20)	Α	L	78-82
Feb. 8, 2018	Duke (21/9)	Н	W	82-78
March 3, 2018	Duke (9/5)	A	L	64-74
March 8, 2018	Miami (12/24)	BKLN	W	82-65
March 9, 2018	Duke (12/5)	BKLN	W	74-69
March 10, 2018	* Virginia (12/1)	BKLN	L	63-71
Nov. 23, 2018	UCLA (7/17)	LV	W	94-78
Nov. 28, 2018	Michigan (11/7)	A H	L W	67-84 103-90
Dec. 15, 2018 Dec. 22, 2018	Gonzaga (12/4) Kentucky (9/19)	CHI	L	72-80
Jan. 8, 2019	NC State (12/15)	A	W	90-82
Jan. 21, 2019	Virginia Tech (11/10)	Н	W	103-82
Feb. 2, 2019	Louisville (9/15)	A	W	79-69
Feb. 11, 2019	Virginia (8/4)	Н	Ĺ	61-69
Feb. 20, 2019	Duke (8/1)	Α	W	88-72
Feb. 23, 2019	Florida State (8/16)	Н	W	77-59
March 9, 2019	Duke (3/4)	Н	W	79-70
March 15, 2019	* Duke (3/5)	CHAR	L	73-74
March 29, 2019	^ Auburn (3/14)	KC	L	80-97
Nov. 29, 2019	Oregon (6/11)	BAH	W	78-74
Dec. 4, 2019	Ohio State (7/6)	Н	Ļ	49-74
Dec. 8, 2019	Virginia (7/5)	A	L	47-56
Dec. 18, 2019	Gonzaga (-/2)	A	L	81-94
Feb. 3, 2020 Feb. 8, 2020	Florida State (-/8) Duke (-/7)	A H	L L (OT)	59-65 96-98
Feb. 22, 2020	Louisville (-/11)	А	L (01)	55-72
Mar. 7, 2020	Duke (-/12)	A	Ĺ	76-89
Dec. 2, 2020	Texas (14/17)	ASHE	Ĺ	67-69
Dec. 8, 2020	Iowa (16/3)	A	Ĺ	80-93
Feb. 13, 2021	Virginia (-/9)	A	Ĺ	48-60
Feb. 27, 2021	Floridas State (-/11)	Н	W	78-70
March 11, 2021	Virginia Tech (-/22)	GBO	W	81-73
March 12, 2021	Florida State (-/15)	GBO	L	66-69

Record vs. Ranked Teams: 341-269

Southern Conference Tournament

UNC BEATING NO.1 IN THE AP POLL

Date	No. 1 team	Site		Score
Jan. 14, 1959	NC State	Α	W	72-68
Jan. 12, 1980	Duke	Α	W	82-67
Nov. 21, 1987	Syracuse	SPR	W (OT)	96-93
Jan. 18, 1989	Duke	Α	W	91-71
Mar. 17, 1990	^ Oklahoma	AUS	W	79-77
Feb. 5, 1992	Duke	Н	W	75-73
Feb. 3, 1994	Duke	Н	W	89-78
Feb. 5, 1998	Duke	Н	W	97-73
Mar. 8, 1998	* Duke	GBO	W	83-68
Jan. 17, 2004	Connecticut	Н	W	86-83
Apr. 4, 2005	^ Illinois	STL	W	75-70
Mar. 4, 2006	Duke	Α	W	83-76
Dec. 4, 2013	Michigan State	Α	W	79-65
Feb. 20, 2019	Duke	Α	W	88-72

Carolina has four No. 1 wins in Chapel Hill (all four at the Smith Center), six No. 1 wins on the road (four times at Cameron Indoor Stadium) and two in the NCAA Tournament (1990 second round vs. Oklahoma and 2005 final vs. Illinois)

^{*} ACC Tournament
^ NCAA Tournament



LARGEST UPSETS (BASED ON AP POLLS)

UNRANKED CAROI	INA DEFEATED A TOP 10	OPPONE	NT		
Date Dec. 4, 2013 Mar. 17, 1990	Opponent (UNC/Oppt Rank) Michigan State (-/1) ^ Oklahoma (-/1)	Place A AUS	W-L W W	Score 79-65 79-77	Oppt Rank 1 1
War. 17, 1990	· Okialiollia (-/1)	AUS	VV	79-77	1
Nov. 27, 2002	Kansas (-/2)	NYC	W	67-56	2
Jan. 4, 1971	South Carolina (-/2)	Н	W	79-64	2
Jan. 18, 1955	NC State (-/2)	Α	W	84-80	2
Mar. 19, 2000	^ Stanford (-/3)	BIR	W	60-53	3
Dec. 14, 1964	Vanderbilt (-/3)	GBO	W	84-78	3
Mar. 4, 1990	Duke (-/5)	Α	W	87-75	5
Feb. 20, 2014	Duke (-/5)	H	W	74-66	5
Feb. 27, 1965	Duke (-/5)	Н	W	71-66	5
Jan. 18, 2003	Connecticut (-/6)	Н	W	68-65	6
Jan. 17, 1990	Duke (-/8)	Н	W	79-60	8
Jan. 9, 1965	Duke (-/8)	Α	W	65-62	8
Jan. 24, 1953	NC State (-/8)	Α	W	70-69	8
Dec. 4, 2010	Kentucky (-/10)	Н	W	75-73	10
Dec. 3, 2005	Kentucky (-/10)	Α	W	83-79	10
Mar. 9, 2003	Duke (-/10)	Н	W	82-79	10

RANKED CAROLINA DEFEATED AN OPPONENT RANKED 10 OR MORE SPOTS HIGHER THAN UNC IN THE POLL

Date Nov. 24, 2013	Opponent (UNC/Oppt Rank) Louisville (24/3)	Place UNCAS	W-L W	Score 93-84	Rankings Difference -21
Jan. 26, 1997	Clemson (19/2)	Н	W	61-48	-17
Mar. 13, 2015	* Virginia (19/3)	GBO	W	71-67	-16
Jan. 22, 1981 Jan. 12, 1980	Wake Forest (17/3) Duke (15/1)	A A	W W	74-60 82-67	-14 -14
Jan. 10, 2015	Louisville (18/5)	Н	W	72-71	-13
Feb. 8, 2018	Duke (21/9)	Н	W	82-78	-12
Dec. 20, 2014	Ohio State (24/12)	CHI	W	82-74	-12
Mar. 4, 2006	Duke (13/1)	Α	W	83-76	-12
Jan. 7, 2006	NC State (25/13)	Н	W	82-69	-12
Jan. 18, 1989	Duke (13/1)	Α	W	91-71	-12
Jan. 25, 1975	Maryland (14/2)	Α	W	69-66	-12



BRICE JOHNSON scored 13 points in 24th-ranked Carolina's 93-84 over win over No. 3 Louisville in Uncasville, Conn., on Nov. 24, 2013. That marked the largest spread in a UNC win when both teams were ranked (21 spots).



J.P. TOKOTO dunks in Carolina's 79-65 win at No. 1 Michigan State on Dec. 4, 2013. It was one of two times unranked UNC beat the No. 1 ranked team in the AP poll.

Jan. 8, 1960	Wake Forest (19/8)	GBO	W	62-59	-11
Dec. 14, 1955	Alabama (16/5)	H	W	99-77	-11
Mar. 6, 1999	* Maryland (15/5)	CHAR	W	86-79	-10
Dec. 16, 1978	Michigan State (13/3)	H	W	70-69	-10

UNC Rank

Score

TOP 10 CAROLINA LOST TO AN UNRANKED OPPONENT Opponent (UNC/Oppt Rank) Place

Date

Nov. 21, 2015	Northern Iowa (1/-)	А	L	67-71	1
Nov. 26, 2011	UNLV (1/-)	Α	L	80-90	1
Jan. 4, 2009	Boston College (1/-)	Н	L	78-85	1
Jan. 19, 2008	Maryland (1/-)	Н	L	80-82	1
Jan. 13, 2007	Virginia Tech (1/-)	Α	L	88-94	1
Feb. 18, 2001	Clemson (1/-)	Α	L	65-75	1
Feb. 21, 1998	NC State (1/-)	Н	L	72-86	1
Jan. 14, 1998	Maryland (1/-)	Α	L (OT)	83-89	1
Jan. 4, 1995	NC State (1/-)	Α	L	70-80	1
Mar. 20, 1994	^ Boston College (1/-)	MD	L	72-75	1
Feb. 12, 1994	Georgia Tech (1/-)	Н	L	89-96	1
Mar. 14, 1993	* Georgia Tech (1/-)	CHAR	L	75-77	1
Dec. 5, 1987	Vanderbilt (1/-)	Α	L	76-78	1
Feb. 1, 1987	Notre Dame (1/-)	Α	L	58-60	1
Dec. 1, 1986	UCLA (1/-)	Α	L	84-89	1
Feb. 20, 1986	Maryland (1/-)	Н	L (OT)	72-77	1
Jan. 30, 1986	Virginia (1/-)	Α	L	73-86	1
Mar. 22, 1984	^ Indiana (1/-)	ATL	L	68-72	1
Feb. 12, 1984	Arkansas (1/-)	PBA	L	64-65	1
Jan. 21, 1982	Wake Forest (1/-)	Н	L	48-55	1
Feb. 21, 1959	Maryland (1/-)	Α	L	51-69	1
Feb. 6, 2016	Notre Dame (2/-)	Α	L	76-80	2
Nov. 22, 2006	Gonzaga (2/-)	NYC	L	74-82	2
Mar. 12, 2005	* Georgia Tech (2/-)	DC	L	75-78	2
Feb. 17, 1994	Clemson (2/-)	Α	L	69-77	2 2
Mar. 8, 1987	* NC State (2/-)	MD	L	67-68	2
Jan. 27, 1979	Clemson (2/-)	Α	L	61-66	2
Jan. 14, 1978	Duke (2/-)	Α	L	84-92	2
Dec. 7, 1977	William & Mary (2/-)	Α	L	75-78	2
Dec. 6, 1971	Princeton (2/-)	Α	L	73-89	2
Mar. 1, 1969	Duke (2/-)	Α	L	81-87	2
Feb. 14, 1969	South Carolina (2/-)	CHAR	L	66-68	2
Dec. 28, 1968	St. John's (2/-)	Α	L	70-72	2
Feb. 11, 1967	Georgia Tech (2/-)	Α	L	80-82	2
Dec. 12, 2015	Texas (3/-)	Α	L	82-84	3
Jan. 14, 2012	Florida State (3/-)	Α	L	57-90	3
Feb. 21, 2009	Maryland (3/-)	Α	L (OT)		3
Feb. 2, 2007	NC State (3/-)	Α	L	79-83	3
Dec. 5, 1998	College of Charleston (3/-)	CHAR	L	64-66	3

Date Jan. 30, 1993 Feb. 1, 1989 Jan. 28, 1988 Feb. 19, 1983 Feb. 16, 1983	Opponent (UNC/Oppt Rank) Wake Forest (3/-) Clemson (3/-) Wake Forest (3/-) NC State (3/-) Maryland (3/-)	Place A A A-GBO A A	W-L L L L L	Score 62-88 82-85 80-83 63-70 94-106	UNC Rank
Mar. 11, 1979 Jan. 10, 1979 Jan. 26, 1978 Nov. 27, 1976 Jan. 2, 1976 Jan. 25, 1973 Jan. 22, 1972 Feb. 28, 1968 Mar. 1, 1967 Jan. 2, 1967 Feb. 25, 1959	^ Penn (3/-) Wake Forest (3/-) Wake Forest (3/-) Wake Forest (3/-) Wake Forest (3/-) Wake Forest (3/-) Virginia (3/-) Duke (3/-) South Carolina (3/-) Princeton (3/-) Virginia (3/-)	RAL A A GBO GBO H A H A	L L L (OT) L L L L	71-72 56-59 62-71 96-97 83-95 78-84 74-76 86-87 57-70 81-91 68-69	3 3 3 3 3 3 3 3 3 3 3 3 3 3 3 3 3 3 3
Feb. 13, 2007 Nov. 19, 2004 Jan. 19, 1994 Feb. 22, 1992 Feb. 19, 1992 Nov. 30, 1990 Mar. 7, 1986 Feb. 2, 1979 Jan. 19, 1977 Mar. 6, 1976 Mar. 24, 1967 Feb. 18, 1967	Virginia Tech (4/-) Santa Clara (4/-) Virginia (4/-) NC State (4/-) Virginia (4/-) South Carolina (4/-) * Maryland (4/-) Furman (4/-) NC State (4/-) * Virginia (4/-) ^ Dayton (4/-) Clemson (4/-)	H OAK A H A CHAR GBO CHAR A MD LOU CHAR	L (OT) L L L L L L L L L	80-81 66-77 77-81 94-99 73-86 74-76 75-85 70-83 73-75 62-67 62-76 88-92	4 4 4 4 4 4 4 4 4 4
Dec. 20, 2017 Nov. 26, 2014 Feb. 25, 2007 Mar. 2, 1994 Dec. 15, 1991 Mar. 1, 1989 Mar. 12, 1983 Feb. 29, 1972 Jan. 7, 1956	Wofford (5/-) Butler (5) Maryland (5/-) Wake Forest (5/-) Florida State (5/-) Georgia Tech (5/-) * NC State (5/-) NC State (5/-) Wake Forest (5/-)	H BAH A A H A ATL A	L L L L L (OT) L	75-79 66-74 87-89 61-68 74-86 74-76 94-91 84-85 71-76	5555555555
Nov. 20, 2009 Mar. 18, 2001 Dec. 2, 2000 Dec. 23, 1999 Jan. 7, 1989 Jan. 3, 1981 Dec. 30, 1980 Feb. 3, 1978 Feb. 21, 1973 Feb. 8, 1961	Syracuse (6/-) ^ Penn State (6/-) Kentucky (6/-) Louisville (6/-) lowa (6/-) Kansas (6/-) Minnesota (6/-) Furman (6/-) Miami (0hio) (6/-) South Carolina (6/-)	NYC NO H A H KC LA CHAR H A		71-87 74-82 76-93 80-97 97-98 55-56 60-76 83-89 92-102 82-89	6 6 6 6 6 6 6 6 6
Nov. 22, 2018 Jan. 22, 2004 Dec. 22, 1998 Jan. 27, 1991 Mar. 24, 1985 Dec. 30, 1984 Feb. 5, 1970 Jan. 17, 1970	Texas (7/-) Florida State (7/-) Georgia Tech (7/-) Georgia Tech (7/-) ^ Villanova (7/-) Missouri (7/-) Wake Forest (7/-) Wake Forest (7/-)	LV A A H BIR HON A	L L (OT) L L L L L	89-92 81-90 64-66 86-88 44-56 76-81 85-88 90-91	7 7 7 7 7 7
Nov. 21, 2010 Nov. 19, 2010 Mar. 1, 2007 Feb. 3, 1996 Jan. 11, 1992 Jan. 15, 1989 Feb. 20, 1980 Feb. 23, 1978 Jan. 3, 1975 Mar. 16, 1974 Mar. 8, 1973	Vanderbilt (8/-) Minnesota (8/-) Georgia Tech (8/-) NC State (8/-) Notre Dame (8/-) Virginia (8/-) NC State (8/-) NC State (8/-) Duke (8/-) ~ Purdue (8/-) * Wake Forest (8/-)	PR PR A A NYC A A GBO NYC GBO	L L L L L L (OT) L	65-72 67-72 77-84 75-78 76-88 83-106 50-63 67-72 96-99 71-82 52-54	8 8 8 8 8 8 8 8 8
Feb. 27, 2018 Jan. 28, 2017 Dec. 31, 2016 Nov. 20, 2012 Jan. 4, 2010 Jan. 14, 2004 Dec. 29, 1998 Feb. 6, 1991 Jan. 20, 1980 Mar. 10, 1959	Miami (9/-) Miami (9/-) Georgia Tech (9/-) Butler (9/-) College of Charleston (9/-) Maryland (9/-) California (9/-) NC State (9/-) Maryland (9/-) ^ Navy (9/-)	H A A MAUI A A A A H NYC	L L L L (OT) L L L	88-91 62-77 63-75 71-82 79-82 84-90 71-78 91-97 86-92 63-76	9 9 9 9 9 9 9

Date	Opponent (UNC/Oppt Rank)	Place	W-L	Score	UNC Rank
Mar. 18, 2018	^ Texas A&M (10/-)	CHAR	L	65-86	10
Jan. 27, 2018	NC State (10/-)	Н	L (OT)	91-95	10
Jan. 22, 2018	Virginia Tech (10/-)	Α	L	69-80	10
Mar. 19, 2006	^ George Mason (10/-)	DAY	L	60-65	10
Jan. 10, 1996	Georgia Tech (10/-)	Α	L	77-80	10
Mar. 1, 1992	Maryland (10/-)	Α	L	80-82	10
Jan. 22, 1992	NC State (10/-)	Α	L	88-99	10
Dec. 6, 1980	Wake Forest (10/-)	GBO	L	71-82	10
Feb. 29, 1980	* Duke (10/-)	GBO	L	61-75	10
Mar. 2, 1978	* Wake Forest (10/-)	GBO	L	77-82	10
Feb. 1, 1975	Clemson (10/-)	Α	L	72-80	10
Feb. 14, 1970	Georgia Tech (10/-)	CHAR	L	95-104	10
Jan. 9, 1963	Wake Forest (10/-)	Α	L	70-78	10

UNC LOST TO A RANKED OPPONENT WHEN UNC WAS RANKED 10 OR MORE SPOTS HIGHER IN THE POLL $\,$

					Donkingo
Date Mar. 14, 2009	Opponent (UNC/Oppt Rank) * Florida State (1/22)	Place ATL	W-L	Score 70-73	Rankings Difference +21
Feb. 23, 1986	NC State (1/20)	Α	L	65-76	+19
Feb. 27, 2017	Virginia (5/23)	Α	L	43-53	+18
Feb. 1, 2015 Nov. 24, 1993	Louisville (2/19) Massachusetts (1/18)	A NYC	L L (OT)	65-71 86-91	+17 +17
Jan. 12, 1994 Nov. 20, 1982 Feb. 16, 1972	Georgia Tech (1/17) St. John's (3/19) Maryland (3/19)	A SPR A	L L (OT) L (OT)	69-89 74-78 77-79	+16 +16 +16
Feb. 17, 2016 Mar. 10, 1984 Jan. 29, 1977 Dec. 16, 1960 Dec. 13, 1960	Duke (5/20) * Duke (1/16) Clemson (4/19) Kansas State (5/20) Kentucky (5/20)	H GBO A A GBO	L L L L	73-74 75-77 73-93 69-77 65-70	+15 +15 +15 +15 +15
Dec. 21, 1999 Feb. 19, 1995 Mar. 20, 1975 Jan. 15, 1958	Indiana (6/20) Virginia (2/16) ^ Syracuse (6/20) NC State (6/20)	ERNJ A PROV H	L L L L (OT)	73-82 71-73 76-78 57-58	+14 +14 +14 +14
Mar. 11, 2012 Dec. 3, 2002 Feb. 12, 1978	* Florida State (4/17) Illinois (12/25) Providence (7/20)	ATL A A	L L L	82-85 65-92 59-61	+13 +13 +13
Jan. 3, 2018 Jan. 13, 2010 Nov. 22, 1996 Feb. 27, 1992 Nov. 27, 1982 Mar. 2, 1956	Florida State (12/24) Clemson (12/24) Arizona (7/19) Florida State (10/22) Missouri (3/15) * Wake Forest (8/20)	A A SPR A STL RAL	L L L L	80-81 64-83 72-83 96-110 60-64 56-77	+12 +12 +12 +12 +12 +12
Mar. 29, 2019 Mar. 29, 1997 Feb. 13, 1983	^ Auburn (3/14) ^ Arizona (4/15) Villanova (1/12)	KC INDY H	L L L	80-97 58-66 53-56	+11 +11 +11
Dec. 22, 2018 Feb. 9, 2017 Nov. 30, 2016 Dec. 20, 2003 Mar. 27, 1983	Kentucky (9/19) Duke (8/18) Indiana (3/13) Wake Forest (4/14) ^ Georgia (8/18)	CHI A A H SYR	L L L (3 OT) L	72-80 78-86 67-76 114-119 77-82	+10 +10 +10 +10 +10

^{*} ACC Tournament ^ NCAA Tournament ~ NIT



TAR HEELS IN THE PROS

*Anthony, Cole — Orlando 2020-

*Barnes, Harrison — Golden State 2012-16; Dallas 2016-19; Sacramento 2019-**Bradley, Dudley** — Indiana 1979-81; Phoenix 1981-82; Chicago 1982-83; Washington 1984-86; Milwaukee 1986-87; New Jersey 1987-88; Atlanta

*Bradley, Tony — Utah 2017-20; Detroit 2020; Philadelphia 2021; Oklahoma City 2021; Chicago 2021-

 $\textbf{Brennan, Pete} \longrightarrow \text{New York } 1958\text{-}59$

Brown, Larry — New Orleans (ABA) 1967-68; Oakland (ABA) 1968-69; Washington Capitols (ABA) 1969-70; Virginia Squires (ABA) 1970-71; Denver (ABA) 1970-72

Bucknall, Steve — Los Angeles Lakers 1989-90

*Bullock, Reggie — Los Angeles Clippers 2013-14; Phoenix 2014-15; Detroit 2015-19; L.A. Lakers 2019; New York 2019-21; Dallas 2021-

Bunting, Bill — Carolina (ABA) 1969-70; New York Nets (ABA) 1969-70; Virginia (ABA) 1970-72

Carter. Vince — Toronto 1998-2004: New Jersey 2004-09: Orlando 2009-10: Phoenix 2010-11; Dallas 2011-14; Memphis 2014-17; Sacramento 2017-18; Atlanta 2018-20

Chamberlain, Bill — Kentucky (ABA) 1972-73; Memphis (ABA) 1972-73; Phoenix 1973-74

Chilcutt. Pete — Sacramento 1991-94: Detroit 1994: Houston 1994-96: Vancouver 1996-99; Utah 1999-2000; Los Angeles Clippers 2000; Cleveland 2000

Crompton, Geff — Denver 1978-79; Portland 1980-81; Milwaukee 1981-82; San Antonio 1982-83; Cleveland 1983-84

Cunningham, Billy — Philadelphia 1965-72; Carolina (ABA) 1972-74; Philadelphia 1974-76

Daugherty, Brad — Cleveland 1986-94

*Davis, Ed — Toronto 2010-13, Memphis 2013-14; Los Angeles Lakers 2014-15; Portland 2015-18; Brooklyn 2018-19; Utah 2019-20; Minnesota 2020-21; Cleveland 2021-

Davis, Hubert — New York 1992-96; Toronto 1996-97; Dallas 1997-2001; Washington 2001-02; Detroit 2002-04; New Jersey 2004

Davis, Walter — Phoenix 1977-1988; Denver 1988-1991; Portland 1991; Denver 1991-92

Dillon, John — Washington 1949-50

Drew II, Larry — Philadelphia 2014-15, 2018; New Orleans 2018

*Ellington, Wayne — Minnesota 2009-12; Memphis 2012-13; Cleveland 2013; Dallas 2013-14; L.A. Lakers 2014-15; Brooklyn 2015-16; Miami 2016-2019; Detroit 2019; New York 2019-20, Detroit 2020-21; L.A. Lakers 2021-

Elston, Darrell — Virginia (ABA) 1974-75; Indiana 1976-77

Felton, Raymond — Charlotte 2005-2010; New York 2010-11; Denver 2011; Portland 2011-12; New York 2012-14; Dallas 2014-16; Los Angeles Clippers 2016-17; Oklahoma City 2017-19

Ford, Phil — Kansas City 1978-1982; New Jersey 1982; Milwaukee 1982-83; Houston 1983-84

Forte, Joseph — Boston 2001-02; Seattle 2002-2003

Fox, Rick — Boston 1991-97; Los Angeles Lakers 1997-2004

Glamack, George — Akron 1941-42 (NBL); Rochester 1945-47 (NBL); Indianapolis Kautskys 1947-48 (NBL); Hammond 1948-49 (NBL); Indianapolis Jets 1948-49 (NBL)

*Green, Danny — Cleveland 2009-10; San Antonio 2010-18; Toronto 2018-19; L.A. Lakers 2019-20; Philadelphia 2020-

Grubar, Dick — Indiana (ABA) 1969-70

Hairston, P.J. — Charlotte 2014-16; Memphis 2016

Hansbrough, Tyler — Indiana 2009-13; Toronto 2013-15; Charlotte 2015-16 Haywood Brendan — Washington 2001-2010; Dallas 2010-12; Charlotte 2012-14; Cleveland 2014-15

Henson, John — Milwaukee 2012-18; Cleveland 2018-20; Detroit 2020 Hicks, Isaiah — N.Y. Knicks 2017-19

*Jackson, Justin — Sacramento 2017-19; Dallas 2019-20; Oklahoma City 2020-21; Milwaukee 2021; Dallas 2021-

Jamison, Antawn — Golden State 1998-2003; Dallas 2003-04; Washington 2004-2010; Cleveland 2010-12; L.A. Lakers 2012-13; L.A. Clippers 2013-14

Johnson, Brice — Los Angeles Clippers 2016-18; Memphis 2018

*Johnson. Cameron — Phoenix 2019-

Jones, Bobby — Denver (ABA) 1974-76; Denver (NBA) 1976-78; Philadelphia, 1978-86

Jordan, Michael — Chicago 1984-93, 1995-98; Washington 2001-03

Karl, George — San Antonio (ABA) 1973-76; San Antonio (NBA) 1976-78 **Kearns, Tommy** — Syracuse 1958-59

Kuester, John — Kansas City 1977-78; Denver 1978-79; Indiana 1979-80 **Kupchak, Mitch** — Washington 1976-1981; Los Angeles Lakers 1981-86

LaGarde, Tom — Denver 1977-78; Seattle 1978-80; Dallas 1980-82; New Jersey 1984

Larese, York — Chicago Packers 1961; Philadelphia Warriors 1961-62

Lawson, Ty — Denver 2009-15; Houston 2015-16; Indiana 2016; Sacramento 2016-17; Washington 2018

Lebo, Jeff — San Antonio 1989

Lewis, Bobby — San Francisco 1967-70; Cleveland 1970-71

*Little, Nassir — Portland 2019-

Lynch, George — Los Angeles Lakers 1993-96; Vancouver 1996-98; Philadelphia 1998-2001; Charlotte/New Orleans 2001-05

Marshall, Kendall — Phoenix 2012-13; Los Angeles Lakers 2013-14; Milwaukee 2014-15; Philadelphia 2015-16

May, Sean — Charlotte 2005-09; Sacramento 2009-10

McAdoo, Bob — Buffalo 1972-1976; New York 1976-79; Boston 1979; Detroit 1979-81; New Jersey 1981; Los Angeles Lakers 1981-1985; Philadelphia

McAdoo, James Michael — Golden State 2014-17; Philadelphia 2017-18 McCants, Rashad — Minnesota 2005-09; Sacramento 2009

McInnis, Jeff — Denver 1996; Washington 1999; Los Angeles Clippers 2000-2002; Portland 2002-2004; Cleveland 2004-2005; New Jersey 2005-07; Charlotte 2007-08

McKinney, Horace (Bones) — Washington (BAA) 1946-49; Washington (NBA) 1949-50; Boston 1950-52

Miller, Bill — Chicago Stags (BAA) 1948-49; St. Louis Bombers (BAA) 1949 Miller, Larry — Los Angeles Stars (ABA) 1968-69; Carolina (ABA) 1969-72; San Diego (ABA) 1972-73; Virginia (ABA) 1973-74; Utah (ABA) 1974

Moe, Doug — New Orleans (ABA) 1967-68; Oakland (ABA) 1968-69; Carolina (ABA) 1969-70; Virginia (ABA) 1970-72

Montross, Eric — Boston 1994-96; Dallas 1996-97; New Jersey 1997; Philadelphia 1997; Detroit 1997-2001; Toronto 2001-2002

Nagy, Fred (Fritz) — Indianapolis (BAA) 1948-49

Ndiaye, Makhtar — Vancouver 1999

Noel, David — Milwaukee 2006-07

O'Koren, Mike — New Jersey 1980-86, Washington 1986-87; New Jersey 1987-

Paige, Marcus — Charlotte 2017-18
Perkins, Sam — Dallas 1984-90; Los Angeles Lakers 1990-93; Seattle 1993-98; Indiana 1998-2001

Phelps, Derrick — Sacramento 1995

Pinson, Theo — Brooklyn 2018-20; N.Y. Knicks 2020-21

Popson, Dave — Los Angeles Clippers 1988-89; Miami 1989; Boston 1990-91; Milwaukee 1992

Previs, Steve — Carolina (ABA) 1972-73

Reid, J.R. — Charlotte 1989-92; San Antonio 1992-96; New York 1996; Charlotte 1997-99; Los Angeles Lakers 1999; Milwaukee 1999-2000; Cleveland 2000

Rosenbluth, Lennie — Philadelphia Warriors 1957-59

Rozier, Clifford — Golden State 1994-96; Orlando 1996-97; Toronto 1997; Minnesota 1997

Salvadori, Kevin — Sacramento 1996-98

Scott, Charlie — Virginia (ABA) 1970-72; Phoenix 1972-75; Boston 1975-77; Los Angeles Lakers 1977-78; Denver 1978-80

Shaffer, Lee — Syracuse 1961-63; Philadelphia 1963-64

*Sharpe, Day'Ron — Brooklyn 2021-

Smith, Kenny — Sacramento 1987-90; Atlanta 1990; Houston 1990-96; Detroit 1996; Orlando 1996-97; Denver 1997

Stackhouse, Jerry — Philadelphia 1995-97; Detroit 1997-2002; Washington 2002-04; Dallas 2004-09; Milwaukee 2010; Miami 2010; Atlanta 2011-12; Brooklyn 2012-13

Stepheson, Alex — L.A. Clippers 2016; Memphis 2016

Wallace, Rasheed — Washington 1995-96; Portland 1996-2004; Atlanta 2004; Detroit 2004-09; Boston 2009-2010; New York 2012-13

Washington, Donald — Denver (ABA) 1974-75; Utah (ABA) 1975

Wear, David — Sacramento 2015

Wear, Travis — N.Y. Knicks 2014-15; L.A. Lakers 2018

Wenstrom, Matt — Boston 1993-94

*White, Coby — Chicago 2019-

Williams, Jawad — Cleveland 2008-11

Williams, Marvin — Atlanta 2005-2012; Utah 2012-14; Charlotte 2014-20; Milwaukee 2020

Williams, Scott — Chicago 1990-94; Philadelphia 1994-99; Milwaukee 1999-2001; Denver 2001-02; Phoenix 2002-04; Dallas 2004; Cleveland 2004-2005 Williams, Shammond — Atlanta 1998-99; Seattle 1999-2002; Boston 2002-2003; Denver 2003; Orlando 2003-04; New Orleans 2004; Los Angeles Lakers 2006-07

Wolf, Joe — Los Angeles Clippers 1987-90; Denver 1990-92; Boston 1992; Portland 1992-93; Charlotte 1994-95; Orlando 1995-96; Milwaukee 1996-97; Denver 1997-98; Charlotte 1999

Wood, Al — Atlanta 1981-82; San Diego 1982-83; Seattle 1983-86; Dallas 1986-87

Worthy, James — Los Angeles Lakers 1982-94

Wright, Brandan — Golden State Warriors 2007-11; New Jersey 2011; Dallas 2011-14; Boston 2014-15; Phoenix 2015; Memphis 2015-18; Houston 2018

Wuycik, Dennis — Carolina (ABA) 1972-74; St. Louis (ABA) 1974-75

Yonakor, Rich — San Antonio 1982

Zeller, Tyler — Cleveland 2012-14; Boston 2014-17; Brooklyn 2017-18; Milwaukee 2018; Atlanta 2019; Memphis 2019; San Antonio 2020

NBA ADMINISTRATION, COACHES

Brown, Larry: Head Coach: Denver (ABA) 1974-76; Denver (NBA) 1976-79; New Jersey 1981-83; San Antonio 1988-1992; Los Angeles Clippers 1992-93; Indiana 1993-97; Philadelphia 1997-2003; Detroit 2003-2005; New York 2005-06; Charlotte 2008-2011

Cunningham, Billy: Head Coach: Philadelphia 1977-1985; Part-Owner: Miami 1988-95

Davis, Walter: Advance Scout: Washington 2000-04

Ford, Phil: Assistant Coach: Detroit 2004-2005; New York 2005-07; Charlotte 2007-2011

Hanners, Dave: Advance Scout/Assistant Coach: Philadelphia 2000-03; Assistant Coach: Detroit 2003-2005; New York 2005-08; Charlotte 2008-2011; New Orleans 2011-15

*Jamison, Antawn: Director of Pro Personnel, Washington Wizards, 2019-

*Jordan, Michael: Part Owner & President: Washington Wizards 2000-03; Managing Member of Basketball Operations: Charlotte Bobcats 2006-2010; Owner: Charlotte Bobcats/Hornets 2010-

Karl, George: Assistant Coach: San Antonio 1978-80; Director of Player Acquisition: Cleveland 1983-84; Head Coach: Cleveland 1984-86; Golden State 1986-88; Seattle 1991-98; Milwaukee 1998-2003; Denver 2005-13; Head Coach: Sacramento 2015-16

Kuester, John: Assistant Coach: Boston 1996-97; Philadelphia 1997-2003; Detroit 2003-04; New Jersey 2004-06; Orlando 2006-07; Cleveland 2007-09; Head Coach: Detroit 2009-2011; Assistant Coach: Los Angeles Lakers 2011-12; Advance Scout 2012-

*Kupchak, Mitch: Assistant General Manager: Los Angeles Lakers 1986-92; General Manager: Los Angeles Lakers 1992-2017; General Manager: Charlotte 2018-

Larese, York: Head Coach: New York Nets (ABA) 1969-70 Lebo, Jeff: Assistant Coach, Greensboro (G-League), 2019

McAdoo, Bob: Assistant Coach: Miami 1995-2014

McGuire, Frank: Head Coach: Philadelphia Warriors 1961-62

McKinney, Bones: Head Coach: Washington 1950-51; Boston 1950-52 Moe, Doug: Assistant Coach: Carolina (ABA) 1972-74; Denver (ABA) 1974-76, 1979-80; Head Coach: San Antonio 1976-80; Denver 1980-90; Philadelphia 1992-93: Assistant Coach: Denver 2005-09

*Noel, David: Assistant Coach, Capital City (G-League), 2020-

O'Koren, Mike: Assistant Coach: New Jersey 1999-2003; Washington 2003-09; Philadelphia, 2009-2010

Perkins, Sam: Vice President of Player Relations: Indiana 2008-2010

*Peterson, Buzz: Director of Player Personnel: Charlotte 2007-09; Senior Adviser, Director of Operations: Charlotte 2015-18; Assistant General Manager: Charlotte 2018-

Sullivan, Pat: Video Coordinator: Detroit 2003-2004; Assistant Coach: Detroit 2004-2005; New Jersey 2005-08; Detroit 2008-12; Scout: Washington 2012-13; Assistant Coach: Washington 2013-16; Los Angeles Clippers 2016-18; New York 2018-20; Minnesota 2020-21

Wallace, Rasheed: Assistant Coach: Detroit 2013-14

Walsh, Donnie: Assistant Coach: Denver 1978-81; Indiana 1984-86; General Manager: Indiana 1985-88; President: Indiana 1988-2003; CEO, 2003-08; President: New York 2008-11; President: Indiana, 2012-13; Consultant: Indiana, 2013-20

Williams, Scott: Assistant Coach: Milwaukee 2013-14

Wolf, Joe: Assistant Coach: Milwaukee 2008-13; New Jersey 2014-17; G-League Head Coach: Charlotte 2018-20

Coaches, administrators or players who played at least one regular-season game in either the NBA (1947-present), the ABA (1968-76) the Basketball Association of America (1947-49) or the National Basketball League (1938-49).

* denotes active player as of Nov. 1, 2021

Teams listed are ones the players appeared in at least one game

Name	Affiliation	Season	Team
Billy Cunningham (1)		1966-67	Philadelphia 76ers
Charlie Scott (1)	Player	1975-76	Boston Celtics
Mitch Kupchak	Player	1977-78	Washington Bullets
Tommy LaGarde (1)	Player	1978-79	Seattle SuperSonics
Mitch Kupchak	Player	1981-82	Los Angeles Lakers
Bob McAdoo	Player	1981-82	Los Angeles Lakers
Bobby Jones (1)	Player	1982-83	Philadelphia 76ers
Mitch Kupchak (3)	Player	1984-85	Los Angeles Lakers
Bob McAdoo (2)	Player	1984-85	Los Angeles Lakers
James Worthy	Player	1984-85	Los Angeles Lakers
James Worthy	Player	1986-87	Los Angeles Lakers
James Worthy (3)	Player	1987-88	Los Angeles Lakers
Michael Jordan	Player	1990-91	Chicago Bulls
Scott Williams	Player	1990-91	Chicago Bulls
Michael Jordan	Player	1991-92	Chicago Bulls
Scott Williams	Player	1991-92	Chicago Bulls
Michael Jordan	Player	1992-93	Chicago Bulls
Scott Williams (3)	Player	1992-93	Chicago Bulls
Kenny Smith	Player	1993-94	Houston Rockets
Pete Chilcutt (1)	Player	1994-95	Houston Rockets
Kenny Smith (2)	Player	1994-95	Houston Rockets
Michael Jordan	Player	1995-96	Chicago Bulls
Michael Jordan	Player	1996-97	Chicago Bulls
Michael Jordan (6)	Player	1997-98	Chicago Bulls
Rick Fox	Player	1997-98	Los Angeles Lakers
Rick Fox	Player	2000-01	Los Angeles Lakers
Rick Fox (3)	Player	2001-02	Los Angeles Lakers
Rasheed Wallace (1)	Player	2003-04	Detroit Pistons
Brendan Haywood (1)	Player	2010-11	Dallas Mavericks
Danny Green	Player	2013-14	San Antonio Spurs
Harrison Barnes (1)	Player	2014-15	Golden State Warriors
James M McAdoo	Player	2014-15	Golden State Warriors
James M McAdoo (2)	Player	2016-17	Golden State Warriors
Danny Green	Player	2018-19	Toronto Raptors
Danny Green (3)	Player	2019-20	Los Angeles Lakers
Justin Jackson (1)	Player	2020-21	Milwaukee Bucks
Name	Affiliation	Season	Team
Billy Cunningham (1)	Head Coach	1982-83	Philadelphia 76ers
Mitch Kupchak	Asst. GM	1986-87	Los Angeles Lakers
Mitch Kupchak	Asst. GM	1987-88	Los Angeles Lakers
Mitch Kupchak	General Manager	1999-00	Los Angeles Lakers
Mitch Kupchak	General Manager	2000-01	Los Angeles Lakers
Mitch Kupchak	General Manager	2001-02	Los Angeles Lakers
Larry Brown (1)	Head Coach	2003-04	Detroit Pistons
Dave Hanners (1)	Assistant Coach	2003-04	Detroit Pistons
John Kuester (1)	Assistant Coach	2003-04	Detroit Pistons
Pat Sullivan (1)	Video Coordinator	2003-04	Detroit Pistons
Bob McAdoo	Assistant Coach	2005-04	Miami Heat

PLAYERS WITH NCAA CHAMPIONSHIPS AND NBA TITLES

Mitch Kupchak

Bob McAdoo

Bob McAdoo (3)

Mitch Kupchak (7)

James Worthy - 1982 UNC; 1985, 1987, 1988 L.A. Lakers

General Manager

General Manager

Assistant Coach

Assistant Coach

Michael Jordan – 1982 UNC; 1991, 1992, 1993, 1996, 1997, 1998 Chicago Danny Green – 2009 UNC; 2014 San Antonio; 2019 Toronto; 2020 L.A. Lakers Justin Jackson – 2017 UNC; 2021 Milwaukee

2008-09

2009-10 2011-12 Los Angeles Lakers

Los Angeles Lakers

Miami Heat

2012-13 Miami Heat

PLAYERS WHO HAVE WON NBA CHAMPIONSHIPS ON THREE TEAMS

Danny Green	San Antonio, Toronto, Los Angeles Lakers	
Robert Horry	Houston, Los Angeles Lakers, San Antonio	
LeBron James	Miami, Cleveland, Los Angeles Lakers	
John Salley	Detroit, Chicago, Los Angeles Lakers	

NBA CHAMPIONSHIPS BY ACC SCHOOLS (PLAYERS ONLY)

School	Players	Championships	Players w/3 or More Titles
UNC	18	36	6
Louisville	9	11	0
Notre Dame	6	9	1
Duke	6	8	0
NC State	6	8	0
Virginia	6	7	0
Wake Forest	5	9	1
Georgia Tech	4	8	1
Syracuse	4	4	0
Florida State	3	6	1
Clemson	2	5	1
Miami	2	4	1
Boston College	2	2	0



TAR HEELS BY NBA TEAM



COBY WHITE averaged more than 26 points over his final nine games for the Chicago Bulls last season. He was the first Tar Heel selected by the Bulls in the first round since Michael Jordan.

ATLANTA HAWKS	
Tyler Zeller	2019
Vince Carter	2018-20
Jerry Stackhouse	2011-12
Marvin Williams	2005-12
Rasheed Wallace	2004
Shammond Williams	1998-99
Kenny Smith	1990
Dudley Bradley	1988-89
Al Wood	1981-82
BOSTON CELTICS	
Tyler Zeller	2014-17
Brandan Wright	2014-15
Rasheed Wallace	2009-10
Chammand Williams	2002 02

Brandan Wright	2014-15
Rasheed Wallace	2009-10
Shammond Williams	2002-03
Joseph Forte	2001-02
Eric Montross	1994-96
Matt Wenstrom	1993-94
Joe Wolf	1992
Rick Fox	1991-97
Dave Popson	1990-91
Bob McAdoo	1979
Charlie Scott	1975-77
Bones McKinney	1950-52

BROOKLYN/NEW JERSEY NETS Day'Ron Sharpe	2021-
Theo Pinson	2018-20
Ed Davis	2018-19
Tyler Zeller	2017-18
Wayne Ellington	2015-16
Jerry Stackhouse	2012-13
Brandan Wright	2011
Jeff McInnis	2005-07
Vince Carter	2004-09
Hubert Davis	2004
Eric Montross	1997
Dudley Bradley	1987-88
Tom LaGarde	1984
Phil Ford	1982
Bob McAdoo	1981

Mike O'Koren

1980-86, 1987-88

CHARLOTTE HORNETS/BOBCATS	
Marcus Paige	2017-18
Tyler Hansbrough	2015-16
Marvin Williams	2014-20
P.J. Hairston	2014-16
Brendan Haywood (Bobcats)	2012-14
Jeff McInnis (Bobcats)	2007-08
Raymond Felton (Bobcats)	2005-10
Sean May (Bobcats)	2005-09
Joe Wolf (Hornets)	1994-95, 1999
J.R. Reid (Hornets)	1989-92, 1997-99

CHICAGO BULLS Tony Bradley Coby White	2021- 2019-
Scott Williams Michael Jordan	1990-94 1984-93, 1996-98
Dudley Bradley	1982-83

CLEVELAND CAVALIERS	
Ed Davis	2021-
John Henson	2018-20
Brendan Haywood	2014-15
Wayne Ellington	2013
Tyler Zeller	2012-14
Antawn Jamison	2010-12
Danny Green	2009-10
Jawad Williams	2008-11
Jeff McInnis	2004-05
Scott Williams	2004-05
Pete Chilcutt	2000
J.R. Reid	2000
Brad Daugherty	1986-94
Geff Crompton	1983-84
Bobby Lewis	1970-71

DALLAS MAVERICKS	
Reggie Bullock	2021-
Justin Jackson	2019-20, 2021-
Harrison Barnes	2016-19
Raymond Felton	2014-16
Wayne Ellington	2013-14
Vince Carter	2011-14
Brandan Wright	2011-14
Brendan Haywood	2010-12
Jerry Stackhouse	2004-09
Scott Williams	2004
Antawn Jamison	2003-04
Hubert Davis	1997-2001
Eric Montross	1996-97
Al Wood	1986-87
Sam Perkins	1984-90
Tom LaGarde	1980-82

JUIIII NUESLEI	13/0-/3
Tom LaGarde	1977-78
Bobby Jones	1976-78
DETROIT PISTONS	
John Henson	2020
Wayne Ellington	2019, 2020-21
Reggie Bullock	2015-19
Rasheed Wallace	2004-09
Hubert Davis	2002-04
Jerry Stackhouse	1997-2002
Eric Montross	1997-2001
Kenny Smith	1996
Pete Chilcutt	1994
Bob McAdoo	1979-81



KENNY SMITH won NBA championships with the Houston Rockets in 1994 and 1995. He scored in double figures in Game 7 of the 1994 NBA Finals vs. the New York Knicks.

GOLDEN STATE/SAN FRANCISCO/PHILADELPI	HIA WARRIORS
James Michael McAdoo	2014-17
Harrison Barnes	2012-16
Brandan Wright	2007-11
Antawn Jamison	1998-2003
Clifford Rozier	1994-96
Bobby Lewis (SF)	1967-70
York Larese (PHIL)	1961-62
Lennie Rosenbluth (PHIL)	1957-59
HOUSTON ROCKETS	

HOUSION RUCKEIS	
Brandan Wright	2018
Ty Lawson	2015-16
Pete Chilcutt	1994-96
Kenny Smith	1990-96
Phil Ford	1983-84

INDIANA PACERS	
Ty Lawson	2016
Tyler Hansbrough	2009-13
Sam Perkins	1998-2001
Dudley Bradley	1979-81
John Kuester	1979-80
Darrell Elston	1976-77

LOS ANGELES/SAN DIEGO CLIPPER: (Buffalo Braves)	S
Brice Johnson	2016-18
Raymond Felton	2016-17
Alex Stepheson	2016
Reggie Bullock	2013-14
Antawn Jamison	2013-14
Jeff McInnis	2000-02
Pete Chilcutt	2000
Dave Popson	1988-89
Joe Wolf	1987-90
Al Wood (SD)	1982-83
Bob McAdoo (BUFF)	1972-76



DANNY GREEN is one of five Tar Heels to win an NBA championship as a Los Angeles Laker, joining Rick Fox, Mitch Kupchak, Bob McAdoo and James Worthy on that list.

LU3	AN	GEI	ъэ.	LAKERS

Wayne Ellington	2014-15, 2021-
Danny Green	2019-20
Reggie Bullock	2019
Travis Wear	2018
Ed Davis	2014-15
Kendall Marshall	2013-14
Antawn Jamison	2012-13
Shammond Williams	2006-07
J.R. Reid	1999
Rick Fox	1997-2004
George Lynch	1993-96
Sam Perkins	1990-93
Steve Bucknall	1989-90
James Worthy	1982-94
Mitch Kupchak	1981-86
Bob McAdoo	1981-85
Charlie Scott	1977-78

MEMPHIS/VANCOUVER GRIZZLIES

Tyler Zeller	2019
Brice Johnson	2018
P.J. Hairston	2016
Alex Stepheson	2016
Brandan Wright	2015-18
Vince Carter	2014-17
Ed Davis	2013-14
Wayne Ellington	2012-13
Makhtar Ndiaye (VAN)	1999
Pete Chilcutt (VAN)	1996-99
George Lynch (VAN)	1996-98

MIAMI HEAT

Wayne Ellington	2016-19
Jerry Stackhouse	2010
Dave Popson	1989

MILWAUKEE BUCKS	
Justin Jackson	2021
Marvin Williams	2020
Tyler Zeller	2018
Kendall Marshall	2014-15
John Henson	2012-18
Jerry Stackhouse	2010
David Noel	2006-07
Scott Williams	1999-2001
J.R. Reid	1999-2000

Joe Wolf	1996-97
Dave Popson	1992
Dudley Bradley	1986-87
Phil Ford	1982-83
Geff Crompton	1981-82

MINNESOTA TIMBERWOLVES

MINNESOTA TIMBERWOLVES	
Ed Davis	2020-21
Wayne Ellington	2009-12
Rashad McCants	2005-09
Clifford Rozier	1997

NEW ORLEANS/CHARLOTTE PELICANS/HORNETS

Larry Drew II	2018
Shammond Williams	2004
George Lynch	2001-05

NEW YORK KNICKS

Theo Pinson	2020-21
Reggie Bullock	2019-21
Wayne Ellington	2019-20
Isaiah Hicks	2017-19
Travis Wear	2014-15
Rasheed Wallace	2012-13
Raymond Felton	2010-11, 2012-14
J.R. Reid	1996
Hubert Davis	1992-96
Bob McAdoo	1976-79
Pete Brennan	1958-59

OKLAHOMA CITY THUNDER/SEATTLE SONICS

Tony Bradley	2021-
Justin Jackson	2020-21
Raymond Felton (OKC)	2017-19
Joseph Forte (SEA)	2002-03
Shammond Williams (SEA)	1999-2002
Sam Perkins (SEA)	1993-98
Al Wood (SEA)	1983-86
Tom LaGarde (SEA)	1978-80

ORI ANDO MAGIC

UNLANDO MAGIO	
Cole Anthony	2020-
Vince Carter	2009-10
Shammond Williams	2003-04
Clifford Rozier	1996-97
Kenny Smith	1996-97
Joe Wolf	1995-96

PHILADELPHIA 76ERS (SYRACUSE NATIONALS)

(3 I NAUUSE NAITUNAES)	
Tony Bradley	2020-21
Danny Green	2020-
James Michael McAdoo	2017-18
Kendall Marshall	2015-16
Larry Drew II	2014-15, 2018
George Lynch	1998-2001
Jerry Stackhouse	1995-97
Scott Williams	1994-99
Bob McAdoo	1986
Bobby Jones	1978-86
Billy Cunningham	1965-72, 1974-76
Lee Shaffer (SYR/PHIL)	1961-64
Tommy Kearns (SYR)	1958-59

PHOENIX SUNS

Cameron Johnson	2019-
Brandan Wright	2015
Reggie Bullock	2014-15
Kendall Marshall	2012-13
Vince Carter	2009-10
Scott Williams	2002-04
Dudley Bradley	1981-82
Walter Davis	1977-88
Bill Chamberlain	1973-74
Charlie Scott	1972-75

PORTLAND TRAIL BLAZERS

Nassir Little	2019-
Ed Davis	2015-18
Raymond Felton	2011-12
Jeff McInnis	2002-04
Rasheed Wallace	1996-2004
Joe Wolf	1992-93
Walter Davis	1991
Geff Crompton	1980-81

SACRAMENTO/KANSAS CITY KINGS

Harrison Barnes	2019-
Justin Jackson	2017-19
Vince Carter	2017-18
Ty Lawson	2016-17
David Wear	2015
Sean May	2009-10
Rashad McCants	2009
Kevin Salvadori	1996-98
Derrick Phelps	1995
Pete Chilcutt	1991-94
Kenny Smith	1987-90
Phil Ford (KC)	1978-82
John Kuester (KC)	1977-78

SAN ANTONIO SPIIPS

SAM AMIUMO SEUNS	
Tyler Zeller	2020
Danny Green	2010-18
J.R. Reid	1992-96
Jeff Lebo	1989
Geff Crompton	1982-83
Rich Yonakor	1982
George Karl	1976-78

TORONTO RAPTORS

TURUNTU KAFTUKS	
Danny Green	2018-19
Tyler Hansbrough	2013-15
Ed Davis	2010-13
Eric Montross	2001-02
Vince Carter	1998-2004
Clifford Rozier	1997
Hubert Davis	1996-97


UTAH JAZZ

Ed Davis	2019-20
Tony Bradley	2017-20
Marvin Williams	2012-14
Pete Chilcutt	1999-2000

WASHINGTON/BALTIMORE WIZARDS/BULLETS (CHICAGO PACKERS/ZEPHYRS)

Ty Lawson	2018
Antawn Jamison	2004-10
Jerry Stackhouse	2002-04
Brendan Haywood	2001-10
Michael Jordan	2001-03
Hubert Davis	2001-02
Jeff McInnis	1999
Rasheed Wallace	1995-96
Mike O'Koren	1986-87
Dudley Bradley	1984-86
Mitch Kupchak	1976-81
York Larese (CHI)	1961
John Dillon (WASH)	1949-50
Bones McKinney (WASH)	1949-50

as of November 1, 2021



Hall of Famer JAMES WORTHY won three NBA titles as a Laker, earning Finals MVP honors in 1988 when he had 36 points, 16 rebounds and 10 assists in Game 7 vs. the Detroit Pistons.



UNC'S NBA AWARD WINNERS

		t Valuable Player	
1974-75	Bob McAdoo	Buffalo Braves	
1987-88	Michael Jordan	Chicago Bulls	
1990-91	Michael Jordan	Chicago Bulls	
1991-92	Michael Jordan	Chicago Bulls	
1995-96	Michael Jordan	Chicago Bulls	
1997-98	Michael Jordan	Chicago Bulls	
	NBA Co	ach of the Year	
1987-88	Doug Moe	Denver Nuggets	
2000-01	Larry Brown	Philadelphia 76ers	
2000 01	Larry Drown	i illiadelpilla 7 ocis	
	NRA Do	okie of the Year	
1072 72	Bob McAdoo	Buffalo Braves	
1972-73	Walter Davis	Phoenix Suns	
1977-78	Phil Ford		
1978-79	Michael Jordan	Kansas City Kings	
1984-85	Vince Carter	Chicago Bulls	
1998-99	vilice Carter	Toronto Raptors	
	NDA Defensi	Di	
1007.00		ve Player of the Year	
1987-88	Michael Jordan	Chicago Bulls	
	NBA Si	xth-Man Award	
1982-83	Bobby Jones	Philadelphia 76ers	
2003-04	Antawn Jamison	Dallas Mavericks	
	NBA Finals N	Nost Valuable Player	
1988	James Worthy	Los Angeles Lakers	
1991	Michael Jordan	Chicago Bulls	
1992	Michael Jordan	Chicago Bulls	
1993	Michael Jordan	Chicago Bulls	
1996	Michael Jordan	Chicago Bulls	
1997	Michael Jordan	Chicago Bulls	
1998	Michael Jordan	Chicago Bulls	
	AII-NBA	Team Selections	
1968-69	Billy Cunningham	Philadelphia 76ers	First team
1969-70	Billy Cunningham	Philadelphia 76ers	First team
1970-71	Billy Cunningham	Philadelphia 76ers	First team
1971-72	Billy Cunningham		Second team
1973-74	Bob McAdoo	Buffalo Braves	Second team
1974-75	Bob McAdoo	Buffalo Braves	First team
1977-78	Walter Davis	Phoenix Suns	Second team
1978-79	Walter Davis	Phoenix Suns	Second team
	Phil Ford	Kansas City Kings	Second team
1984-85	Michael Jordan	Chicago Bulls	Second team
1986-87	Michael Jordan	Chicago Bulls	First team
1987-88	Michael Jordan	Chicago Bulls	First team
1988-89	Michael Jordan	Chicago Bulls	First team
1989-90	Michael Jordan	Chicago Bulls	First team
	James Worthy	Los Angeles Lakers	Third team
1990-91	Michael Jordan	Chicago Bulls	First team
	James Worthy	Los Angeles Lakers	Third team
1991-92	Michael Jordan	Chicago Bulls	First team
	Brad Daugherty	Cleveland Cavaliers	Third team
1992-93	Michael Jordan	Chicago Bulls	First team
1995-96	Michael Jordan	Chicago Bulls	First team
1996-97	Michael Jordan	Chicago Bulls	First team
1997-98	Michael Jordan	Chicago Bulls	First team
1999-00	Vince Carter	Toronto Raptors	Third team
2000-01	Vince Carter	Toronto Raptors	Second team
		*	

Totals: 25 All-NBA Team Selections (14 first team, seven second team, four third team)



NBA All-Rookie Team Selections

NDA AII-KUUKIE TEAIII SETECTIOTIS			
1965-66	Billy Cunningham	Philadelphia 76ers	First team
1972-73	Bob McAdoo	Buffalo Braves	First team
1976-77	Mitch Kupchak	Washington Bullets	First team
1977-78	Walter Davis	Phoenix Suns	First team
1978-79	Phil Ford	Kansas City Kings	First team
1982-83	James Worthy	Los Angeles Lakers	First team
1984-85	Michael Jordan	Chicago Bulls	First team
	Sam Perkins	Dallas Mavericks	First team
1986-87	Brad Daugherty	Cleveland Cavaliers	First team
1987-88	Kenny Smith	Sacramento Kings	First team
1989-90	J.R. Reid	Charlotte Hornets	Second team
1991-92	Rick Fox	Boston Celtics	Second team
1994-95	Eric Montross	Boston Celtics	Second team
1995-96	Jerry Stackhouse	Philadelphia 76ers	First team
	Rasheed Wallace	Washington Bullets	Second team
1998-99	Vince Carter	Toronto Raptors	First team
	Antawn Jamison	Golden State Warriors	Second team
2005-06	Raymond Felton	Charlotte Bobcatss	Second team
	Marvin Williams	Atlanta Hawks	Second team
2012-13	Harrison Barnes	Golden State Warriors	First team
	Tyler Zeller	Cleveland Cavaliers	Second team
2019-20	Coby White	Chicago Bulls	Second team

Totals: 21 All-Rookie Team selections (13 first team, nine second team) Most All-Rookie Team selections (UNC 22, Kentucky 21, Duke 18, UCLA 12, Arizona 10, Connecticut 10)

NBA All-Defensive Team Selections

NDA All-Deletisive Teatil Selections													
1976-77	Bobby Jones	Denver Nuggets	First team										
1977-78	Bobby Jones	Denver Nuggets	First team										
1978-79	Bobby Jones	Philadelphia 76ers	First team										
1979-80	Bobby Jones	Philadelphia 76ers	First team										
1980-81	Bobby Jones	Philadelphia 76ers	First team										
	Dudley Bradley	Indiana Pacers	Second team										
1981-82	Robby Jones	Philadelphia 76ers	First team										

1982-83	Bobby Jones	Philadelphia 76ers	First team
1983-84	Bobby Jones	Philadelphia 76ers	First team
1984-85	Bobby Jones	Philadelphia 76ers	Second team
1987-88	Michael Jordan	Chicago Bulls	First team
1988-89	Michael Jordan	Chicago Bulls	First team
1989-90	Michael Jordan	Chicago Bulls	First team
1990-91	Michael Jordan	Chicago Bulls	First team
1991-92	Michael Jordan	Chicago Bulls	First team
1992-93	Michael Jordan	Chicago Bulls	First team
1995-96	Michael Jordan	Chicago Bulls	First team
1996-97	Michael Jordan	Chicago Bulls	First team
1997-98	Michael Jordan	Chicago Bulls	First team
2016-17	Danny Green	San Antonio Spurs	Second team

Totals: 20 All-Defensive Team Selections (17 first team, three second team)

ABA Most Valuable Player

1972-73 Billy Cunningham Carolina Cougars

ABA Rookie of the Year

1970-71 Charlie Scott Virginia Squires

ABA Coach of the Year

1972-73Larry BrownCarolina Cougars1974-75Larry BrownDenver Nuggets1975-76Larry BrownDenver Nuggets

AII-ABA Team Selections

Larry Brown (2nd team) Billy Cunningham (1st team) Bobby Jones (2nd team) Doug Moe (1st team, 2nd team) Charlie Scott (1st team, 2nd team)

NBA All-Star Game Selections

Player	Number (Years)
Vince Carter 8 (20	00, 2001, 2002, 2003, 2004, 2005, 2006, 2007)
Billy Cunningham	4 (1969, 1970, 1971, 1972)
Brad Daugherty	5 (1988, 1989, 1991, 1992, 1993)
Walter Davis	6 (1978, 1979, 1980, 1981, 1984, 1987)
Antawn Jamison	2 (2005, 2008)
Bobby Jones	4 (1977, 1978, 1981, 1982)
Michael Jordan	14 (1985, 1986, 1987, 1988*, 1989,
1990, 1991	, 1992, 1993, 1996*, 1997, 1998*, 2002, 2003)
Bob McAdoo	5 (1974, 1975, 1976, 1977, 1978)
Charlie Scott	3 (1973, 1974, 1975)
Lee Shaffer	1 (1963)
Jerry Stackhouse	2 (2000, 2001)
Rasheed Wallace	4 (2000, 2001, 2006, 2008)
James Worthy	7 (1986, 1987, 1988, 1989, 1990, 1991, 1992)

^{*}NBA All-Star Game MVP


ABA All-Star Game Selections

Player	Number (Years)
Larry Brown	3 (1968*, 1969, 1970)
Billy Cunningham	1 (1973)
Bobby Jones	1 (1976)
Doug Moe	3 (1968, 1969, 1970)
Charlie Scott	2 (1971, 1972)

^{*}ABA All-Star Game MVP

NBA Retired Jerseys

Player	Team
Billy Cunningham (player No. 32 and coach)	Philadelphia 76ers
Brad Daugherty (No. 43)	Cleveland Cavaliers
Walter Davis (No. 6)	Phoenix Suns
Bobby Jones (No. 24)	Philadelphia 76ers
Michael Jordan (No. 23)	Chicago Bulls
Doug Moe (coach)	Denver Nuggets
James Worthy (No.42)	Los Angeles Lakers





HARRISON BARNES and JAMES MICHAEL McADOO won an NBA title with the Golden State Warriors in 2015. McAdoo won a second ring with the Warriors in 2017.



NBA DRAFT PICKS

Vaar	Diagram	NDA Toom	Danual	# Diale	# Overall
Year	Player	NBA Team	Round	# Pick	# Overall
1947	Fritz Nagy*	Pittsburgh Ironmen	n/a	n/a	n/a
1948	Hook Dillon	Chicago Stags	n/a	n/a	n/a
1948	Norman Kohler	Indianapolis Olympians	n/a	n/a	n/a
1948	Bob Paxton	Indianapolis Olympians	n/a	n/a	n/a
1957	Lennie Rosenbluth	Philadelphia Warriors	1	6	6
1958	Pete Brennan	New York Knicks	1	4	4
1958	Joe Quigg	New York Knicks	2	4	12
			4	6	29
1958	Tommy Kearns	Syracuse Nationals	4	0	29
				_	_
1960	Lee Shaffer	Syracuse Nationals	1	5	5
1960	Doug Moe	Detroit Pistons	7	4	52
1961	York Larese	Chicago Packers	2	11	20
1961	Doug Moe	Chicago Packers	2	13	22
		9			
1961	Dick Kepley	St. Louis Hawks	11	7	98
1962	Jim Hudock	Philadelphia Warriors	6	7	50
1962	Ken McComb	Philadelphia Warriors	10	6	84
1962	Donnie Walsh	Philadelphia Warriors	11	5	89
		·	7	2	55
1963	Larry Brown	Baltimore Bullets			
1965	Billy Cunningham	Philadelphia 76ers	1	4	4
1966	Bob Bennett	New York Knicks	13	1	101
1967	Bobby Lewis	San Francisco Warriors	4	8	39
1967	Mark Mirken	New York Knicks	11	4	117
1968	Larry Miller	Philadelphia 76ers	5	12	62
1969	Bill Bunting	New York Knicks	2	11	26
1969	Dick Grubar	Los Angeles Lakers	6	12	83
1969		Detroit Pistons	11	4	145
1909	Rusty Clark	Detroit Fistoris	1.1	4	143
1070	011 0++	Deeter Oeltier	7	4	100
1970	Charles Scott	Boston Celtics	7	4	106
1971	Lee Dedmon	Los Angeles Lakers	5	13	81
1972	Robert McAdoo	Buffalo Braves	1	2	2
1972	Dennis Wuycik	Boston Celtics	2	14	27
1972	Bill Chamberlain	Golden State Warriors	3	13	43
1972	Steve Previs	Boston Celtics	7	14	111
1972	Kim Huband	Buffalo Braves	13	2	176
1972	Craig Corson	Buffalo Braves	14	2	182
1973	George Karl	New York Knicks	4	14	66
1973	Donn Johnston	Buffalo Braves	18	1	207
1974	Bobby Jones	Houston Rockets	1	5	5
1974	Darrell Elston	Atlanta Hawks	3	7	43
1974	John O'Donnell	New York Knicks	10	14	174
1975	Donald Washington	New York Knicks	5	8	80
1975	Ed Stahl	Kansas City-Omaha Kings	5	13	85
		, ,			
1976	Mitch Kupchak	Washington Bullets	1	13	13
1977	Walter Davis	Phoenix Suns	1	5	5
1977	Tommy LaGarde	Denver Nuggets	1	9	9
1977	John Kuester	Kansas City Kings	3	9	53
1977	Bruce Buckley	San Antonio Spurs	6	15	125
1978	Phil Ford	Kansas City Kings	1	2	2
1978	Geff Crompton	Kansas City Kings	4	4	70
1978	Tom Zaliagiris	Milwaukee Bucks	8	12	164
1979	Dudley Bradley	Indiana Pacers	1	13	13
1980	Mike O'Koren	New Jersey Nets	1	6	6
1980	John Virgil	Golden State Warriors	3	3	49
1980	Rich Yonakor	San Antonio Spurs	3	15	61
1980	Jeff Wolf	Milwaukee Bucks	4	17	86
1980	Dave Colescott	Utah Jazz	7	2	140
1981	Al Wood	Atlanta Hawks	1	4	4
1981	Pete Budko	Dallas Mavericks	5	1	93
1981	Mike Pepper	San Diego Clippers	6	8	123
1982		Los Angeles Lakers	1	1	1
	James Worthy	•			
1982	Jimmy Black	New Jersey Nets	3	13	59
1982	Chris Brust	Denver Nuggets	6	16	131
1982	Jeb Barlow	Denver Nuggets	7	15	153
1983	Jimmy Braddock	Denver Nuggets	5	14	107
1984	Michael Jordan	Chicago Bulls	1	3	3
1984	Sam Perkins	Dallas Mavericks	i	4	4
			-	-	-
1984	Matt Doherty	Cleveland Cavaliers	6	8	119
1984	Cecil Exum	Denver Nuggets	9	10	194
1985	Buzz Peterson	Cleveland Cavaliers	7	8	147
1986	Brad Daugherty \$	Cleveland Cavaliers	1	1	1
1986	Warren Martin	Cleveland Cavaliers	4	3	73
1986	Steve Hale		4	11	81
1200	Steve Hale	New Jersey Nets	4	1.1	91

NBA DRAFT PICKS BY ROUND

1st Round

Lennie Rosenbluth, 1957 Pete Brennan, 1958 Lee Shaffer, 1960 Billy Cunningham, 1965 Robert McAdoo, 1972 Bobby Jones, 1974 Mitch Kupchak, 1976 Walter Davis, 1977 Tommy LaGarde, 1977 Phil Ford, 1978 Dudley Bradley, 1979 Mike O'Koren, 1980 Al Wood, 1981 James Worthy, 1982 Michael Jordan, 1984 Sam Perkins, 1984 Brad Daugherty, 1986 Kenny Smith, 1987 Joe Wolf, 1987 J.R. Reid, 1989 Rick Fox, 1991 Pete Chilcutt, 1991 Hubert Davis, 1992 George Lynch, 1993 Eric Montross, 1994 Jerry Stackhouse, 1995 Rasheed Wallace, 1995 Antawn Jamison, 1998 Vince Carter, 1998 Brendan Haywood, 2001 Joseph Forte, 2001 Marvin Williams, 2005 Raymond Felton, 2005 Sean May, 2005 Rashad McCants, 2005 Brandan Wright, 2007 Tyler Hansbrough, 2009 Ty Lawson, 2009 Wayne Ellington, 2009 Ed Davis, 2010 Harrison Barnes, 2012 Kendall Marshall, 2012 John Henson, 2012 Tyler Zeller, 2012 Reggie Bullock, 2013 P.J. Hairston, 2014 Brice Johnson, 2016 Justin Jackson, 2017 Tony Bradley, 2017 Coby White, 2019 Cameron Johnson, 2019 Nassir Little, 2019 Cole Anthony, 2020 Day'Ron Sharpe, 2021 2nd Round

Joe Quigg, 1958 York Laresse, 1961 Doug Moe, 1961 (ABA) Bill Bunting, 1969 Dennis Wuycik, 1972 Jeff McInnis, 1996 Serge Zwikker, 1997 Shammond Williams, 1998 David Noel, 2006 Reyshawn Terry, 2007 Danny Green, 2009 J.P. Tokoto, 2015 Marcus Paige, 2016

Year 1987	Player Kenny Smith	NBA Team	Round 1	# Pick 6	# Overall 6
1987	Joe Wolf	Sacramento Kings Los Angeles Clippers	1	13	13
1987	Dave Popson	Detroit Pistons	4	19	88
1987	Curtis Hunter	Denver Nuggets	7	18	156
1989	J.R. Reid	Charlotte Hornets	1	5	5 5
1303	J.R. Reiu	Gliariotte norliets	'	3	3
1991	Rick Fox	Boston Celtics	1	24 27	24
1991	Pete Chilcutt	Sacramento Kings	1		27
1992	Hubert Davis	New York Knicks	1	20	20
1993 1994	George Lynch	Los Angeles Lakers	1	12 9	12 9
	Eric Montross \$	Boston Celtics	1	_	-
1994	Clifford Rozier**	Golden State Warriors	1 1	16 3	16 3
1995 1995	Jerry Stackhouse \$ Rasheed Wallace \$	Philadelphia 76ers	1	4	3 4
		Washington Bullets		-	
1996	Jeff McInnis	Denver Nuggets	2	8	37
1997	Serge Zwikker	Houston Rockets	2 1	1 4	29
1998	Antawn Jamison \$	Toronto Raptors		-	4
1998	Vince Carter \$	Golden State Warriors	1	5	5
1998	Shammond Williams	Chicago Bulls	2	5	34
2001	Brendan Haywood	Cleveland Cavaliers	1	20	20
2001	Joseph Forte	Boston Celtics	1	21	21
2005	Marvin Williams \$	Atlanta Hawks	1	2	2
2005	Raymond Felton \$	Charlotte Bobcats	1	5	5
2005	Sean May \$	Charlotte Bobcats	1	13	13
2005	Rashad McCants \$	Minnesota Timberwolves	1	14	14
2006	David Noel	Milwaukee Bucks	2	9	39
2007	Brandan Wright \$	Charlotte Bobcats	1	8	8
2007	Reyshawn Terry	Orlando Magic	2	14	44
2009	Tyler Hansbrough \$	Indiana Pacers	1	13	13
2009	Ty Lawson	Minnesota Timberwolves	1	18	18
2009	Wayne Ellington	Minnesota Timberwolves	1	28	28
2009	Danny Green	Cleveland Cavaliers	2	16	46
2010	Ed Davis \$	Toronto Raptors	1	13	13
2012	Harrison Barnes \$	Golden State Warriors	1	7	7
2012	Kendall Marshall \$	Phoenix Suns	1	13	13
2012	John Henson \$	Milwaukee Bucks	1	14	14
2012	Tyler Zeller	Dallas Mavericks	1	17	17
2013	Reggie Bullock	Los Angeles Clippers	1	25	25
2014	P.J. Hairston	Miami Heat	1	26	26
2015	J.P. Tokoto	Philadelphia 76ers	2	28	58
2016	Brice Johnson	Los Angeles Clippers	1	25	25
2016	Marcus Paige	Brooklyn Nets	2	25	55
2017	Justin Jackson	Portland Trail Blazers	1	15	15
2017	Tony Bradley	Los Angeles Lakers	1	28	28
2019	Coby White \$	Chicago Bulls	1	7	7
2019	Cameron Johnson \$	Minnesota Timberwolves	1	11	11
2019	Nassir Little	Portland Trail Blazers	1	25	25
2020	Cole Anthony	Orlando Magic	1	15	15
2021	Day'Ron Sharpe	Phoenix Suns	1	29	20

\$ denotes Lottery Picks (top 7 in 1985, top 3 in 1986-89, top 11 in 1990-95, top 13 in 1996-2003, top 14 in 2004-19)

^{**} Rozier played one season at UNC in 1990-91 and transferred to Louisville

NBA First Round												
Draft Picks												
55 – Kentucky												
54– North Carolina												
49 – Duke												
41 – UCLA												
34 – Kansas												
28 – Michigan												
26 – Indiana												
24 – Syracuse												
24 – Louisville												
24 – Arizona												

NBA Draft Picks,
All Rounds
137 – Kentucky
124 – UCLA
118– North Carolina
102 – Duke
87 – Kansas
77 – Indiana
75 – Louisville
74 – Arizona
73 – Michigan
72 – Syracuse
-

Multiple First-Round Picks, ACC Schools

UNC 12 times, Duke 11, Florida State 2, Boston College 1, Georgia Tech 1, Maryland 3, NC State 1, South Carolina 1, Virginia 1, Wake Forest 1

Three or More First-Round Picks, ACC Schools Duke 5 times UNC 4 times (2005, 2009, 2012, 2019)

•	
49 – Duke	
24 – Louisville	
24 – Syracuse	
20 – Notre Dame	
19 – Georgia Tech	
16 – NC State	
16 – Florida State	
14 – Wake Forest	
11 – Virginia	
10 – Boston College	
7 – Clemson	
5 – Miami	
5 – Pitt	
2 – Virginia Tech	
	-

NBA First Round

Draft Picks (ACC)

54 - North Carolina

DRAFT PICKS BY ROUND

3rd Round

Bill Chamberlain, 1972 Darrell Elston, 1974 John Kuester, 1977 John Virgil, 1980 Rich Yonaker, 1980 Jimmy Black, 1982

4th Round

Tommy Kearns, 1958 Bobby Lewis, 1967 George Karl, 1973 Geff Crompton, 1978 Jeff Wolf, 1980 Warren Martin, 1986 Steve Hale, 1986 Dave Popson, 1987

5th Round

Larry Miller, 1968 Lee Dedmon, 1971 Donald Washington, 1975 Ed Stahl, 1975 Pete Budko, 1981 Jimmy Braddock, 1983

6th Round

Jim Hudock, 1962 Bruce Buckley, 1977 Dick Grubar, 1969 Mike Pepper, 1981 Chris Brust, 1982 Matt Doherty, 1984

7th Round

Doug Moe, 1960 Larry Brown, 1963 Charlie Scott, 1970 Steve Previs, 1972 Dave Colescott, 1980 Jeb Barlow, 1982 Buzz Peterson, 1985 Curtis Hunter, 1987

8th Round

Tom Zaliagiris, 1978

9th Round

Cecil Exum, 1984

10th Round

Ken McComb, 1962 John O'Donnell, 1974

11th Round

Dick Kepley, 1961 Donnie Walsh, 1962 Mark Mirken, 1967 Rusty Clark, 1969

13th Round

Bob Bennett, 1966 Kim Huband, 1972

14th Round

Craig Corson, 1972

18th Round

Donn Johnston, 1973

^{*} Nagy played one season at UNC before World War II then finished his career at Akron



NBA/ABA CAREER STATISTICS

ANTHONY, COLE (Orlando)

The 15th pick in the first round of the 2020 NBA Draft • Averaged 12.9 points and 4.1 assists as a rookie with Orlando the Magic, starting 34 of 47 games • Missed 25 games after suffering a fractured rib in February • Scored in double figures 32 times with a high of 37 in the season finale at Philadelphia (made 14 of 14 free throws in that game) • Scored in double figures in 19 of 22 games after returning from the injured list • Season-best four threes against Memphis and nine assists vs. Chicago and Houston • Shot 83.2 percent from the free throw line.

3FG 3FG% Yrs. FG FG% TO PTS AVG 219-552 .397 2020-21 47-34 1273 27.1 58-172 109-131 .832 221 98 192 18 .337 38 183 4.7 106 30 605 12.9

BARNES, HARRISON (Golden State, Dallas, Sacramento)

In his 10th season in the NBA • Averaged 13.9 points and shot 37.7 percent from three and 80.0 percent from the free throw line in his career • One of five finalists in 2021 for the NBA's first-ever Kareem Abdul-Jabbar Social Justice Champion award • 2020-21 was his second full season with Sacramento, where is signed through 2022-23 • Named to the NBA Foundation's Board of Directors and was one of five players to receive the NBA Cares Community Assist award in 2020 • One of only two players on the eight-person Board of Directors for the NBA Foundation that also includes Michael Jordan, commissioner Adam Silver and NBPA executive director Michael Roberts • Averaged 16.1 points for the Kings in 2020-21, his fourth-highest single-season average and his seventh consecutive year averaging double figures • Shot a career-best 49.7 percent from the field and had a career-high 3.5 assists in 2020-21 (almost double his career average of 1.8) • Averaged a career-high 19.2 points in 2017 • Scored a career-high 34 points against Denver in 2016 • Starting small forward for the 2016 Golden State Warriors, which set the NBA single-season record with 73 wins, and the 2015 NBA champions • Only Warrior to start every game in 2015 when Golden State won the NBA title • Scored in double figures 11 times in the 2016 NBA Playoffs, including 18 in Game 3 of the Finals • Scored 24 points in the clinching game of the 2015 Western Conference finals vs. Houston • Seventh pick in the first round in the 2012 NBA Draft (Golden State) • First-team All-Rookie selection in 2013 • Averaged 17.3 points in six games against San Antonio in second round of 2013 NBA Playoffs • Gold medalist with Team USA in 2016 Summer Olympics.

AVE **OFF** DEF REB AVG PTS AVG Yrs. GP-GS MIN FG FG% 3FG 3FG% FT% PF T0 BL ST FT Α 2020-21 58-58 2109 36.2 319-642 .497 100-256 .391 195-235 .830 321 385 75 201 93 933 64 6.6 11 43 16.1 3409-7546 .452 860-2284 2704 9301 13.9 670-609 21176 31.6 .377 1623-2029 .800 681 3385 5.1 1092 1190 812 128 469

BRADLEY, DUDLEY (Indiana, Phoenix, Chicago, Washington, Milwaukee, New Jersey, Atlanta)

Second-team All-Defense in 1980-81 • Ranked third in steals as a rookie in 1979-80 with 211 and fourth in 1980-81 with 166 • Career-high eight steals as a Washington Bullet against Philadelphia on 11/20/84.

Yrs. MIN ΔVF FG FG% 3FG 3FG% **NFF** DFF RFR AVG PTS ΔVG 1222-2780 .440 940 9 600-62 10192 17.0 101-345 586-803 .730 317 781 1098 1.8 1220 1147 682 182 3131

BRADLEY, TONY (Utah, Detroit, Philadelphia, Oklahoma City, Chicago)

Signed with Chicago in the summer of 2021 • Began 2020-21 with Detroit, was traded to Philadelphia in November 2020 and then to Oklahoma City in March 2021 • Averaged 8.7 points and 6.1 rebounds in 18.0 minutes, all career bests, in 22 games with the Thunder • Averaged a career-best 7.1 points and 5.7 rebounds in 42 games combined with Philadelphia and OKC last season • Career-high 18 points for the 76ers against Golden State in March 2021 • Scored in double figures eight times with OKC and 11 times overall in 2020-21 • Matched his career-high with 15 rebounds in January 2021 against Denver and eventual NBA MVP Nikola Jokic • Played his first three NBA seasons with Utah.

Yrs. AVE FG FG% 3FG 3FG% FT DEF REB AVG Α T0 BL ST PTS AVG 2020-21 42-8 684 16.3 131-197 .665 0-3 .000 38-55 .691 85 154 239 5.7 61 37 33 30 15 300 7.1 .429 209 112-11 1412 12.6 268-413 .649 3-7 71-105 .676 323 532 4.8 13 62 66 65 31 610 5.4

BRENNAN, PETE (New York)

Scored a career high 11 points against the Minneapolis Lakers on 3/5/59.

FG FG% Yrs. GP MIN AVE 3FG 3FG% FT FT% OFF DEF REB AVG PF Α T0 BL ST PTS AVG 13-43 .302 14-25 .560 31 15 40

BROWN, LARRY (ABA- New Orleans, Oakland, Washington, Virginia, Denver)

Led the ABA in assists three times and was seventh in ABA history in assists • Won 1969 ABA championship with the Oakland Oaks • Three-time ABA All-Star and 1968 ABA All-Star Game MVP • Won an NBA title as head coach of the Detroit Pistons in 2004 • Won 1098 NBA games as a head coach and was the 2002 NBA Coach of the Year.

Yrs. MIN AVE FG FG% 3FG 3FG% FT% **OFF** DEF REB AVG T0 ST PTS AVG 376 11309 30.1 1384-3357 .412 48-209 .230 1413-1737 .813 1005 2.7 1059 2509 1447 4229 11.2

BUCKNALL, STEVE (Los Angeles Lakers)

GP MIN AVE FG FG% 3FG 3FG% FT FT% OFF DEF REB AVG PF T0 BL ST PTS AVG Α Yrs. 18-0 10 75 4.2 9-33 .273 10 0 - 1.000 5-6 .833 5 2 0.4 23 1.3 1 11

BULLOCK, REGGIE (Los Angeles Clippers, Phoenix, Detroit, Los Angeles Lakers, New York, Dallas)

Has played eight seasons in the NBA, the last two with the N.Y. Knicks • Signed with Dallas prior to the 2021-22 season • Helped the Knicks make the NBA Playoffs for the first time in nine seasons • Scored 10.9 points per game and led the Knicks in 2020-21 with 2.5 three-pointers per game and free throw percentage (.909) • Was the third time in his career he averaged in double figures • Shot 41.0 percent from three-point range, his third-highest single-season percentage • Made 163 of his 248 field goals from three-point range (.657) • Scored in double figures 37 times in 2020-21, including 17 of the final 19 games when the Knicks went 15-4 to earn the No. 4 seed in the Eastern Conference • Scored 20 or more points five times with a high of 24 against the L.A. Clippers • Playoff-high 15 points in Game 2 of the 2021 first round, which was New York's only win in the five-game series vs. Atlanta • Made a season-high seven three-pointers against Miami • Overcame spinal fusion surgery that sidelined him for two and a half months in 2019-20 • Career-high 33 points for Detroit vs. Minnesota on 12/18/18.

Yrs.	GP	MIN	AVE	FG	FG%	3FG	3FG%	FT	FT%	OFF	DEF	REB	AVG	PF	Α	T0	BL	ST	PTS	AVG
2020-	21 65-64	1949	30.0	248-561	.442	163-398	.410	50-55	.909	16	207	223	3.4	146	99	45	11	52	709	10.9
8	366-202	7873	21.5	1014-2342	.433	560-1428	.392	211-250	.844	117	737	854	2.3	477	441	215	49	211	2799	7.6
BUNTI	BUNTING, BILL (ABA- Carolina, New Jersey, Virginia)																			
Yrs.	GP	MIN	AVE	FG	FG%	3FG	3FG%	FT	FT%	OFF	DEF	REB	AVG	PF	Α	T0	BL	ST	PTS	AVG
3	145	1939	13.4	214-508	.421	0-1	.000	195-247	.789	180	237	417	2.9	274	95	127	-	-	623	4.3

CARTER, VINCE (Toronto, New Jersey, Orlando, Phoenix, Dallas, Memphis, Sacramento, Atlanta)

First NBA player to play in four decades • Retired after the 2019-20 season, his 22nd in the league, an all-time NBA record (Kevin Garnett, Dirk Nowitzki, Robert Parish and Kevin Willis played 21) • Recipient of the NBA's 2019-20 Sportsmanship Award • One of three players in NBA history with 25,000 points and 2,000 three-pointers (with Reggie Miller and Paul Pierce) • Third all-time in games behind Parish and Kareem Abdul-Jabbar • Sixth all-time in three-pointers (2,290) and 19th in points (25,728) • Won the 2016 Twyman-Stokes Award, voted by NBA players, for being the best teammate in the league • Scored the second-most points (behind only Michael Jordan), made the most 3FGs and had the third-most assists by any Tar Heel in NBA history • Eight-time NBA All-Star • 1999 NBA Rookie of the Year, All-NBA second team in 2001, All-NBA third team in 2000 • Top 10 in scoring six times, top 10 in made field goals five times, top 10 in free throws made three times • Led league in all-star fan voting four times • Career high 51 points twice • Made nine three-pointers vs. Memphis in 2006 • Career scoring average of 16.7 (averaged 24.1 his first nine seasons).

Yrs.	GP-GS	MIN	AVE	FG	FG%	3FG	3FG%	FT	FT%	OFF	DEF	REB	AVG	PF	Α	T0	BL	ST	PTS	AVG
22	1541-983	46367		9293-21339	.435 2	290-6168	.371	4852-6082	.798	1658	4948	6606	4.3	3995	4714	2590	888	1530	25728	16.7
CHAN	IBERLAIN, B	ILL (ABA	– Kentı	ıcky, Memphi	s; NBA	- Phoenix)														
Yrs.	GP	MIN	AVE	FG	FG%	3FG	3FG%	FT	FT%	OFF	DEF	REB	AVG	PF	Α	T0	BL	ST	PTS	AVG
ABA-1	L 50	665	13.3	112-282	.397	2-8	.250	36-59	.610	61	57	118	2.4	98	76	58	-	_	262	5.2
NBA-	1 28	367	13.1	57-130	.438	_	_	39-56	.696	33	47	80	2.9	74	37	_	12	20	153	5.5

CHILCUTT, PETE (Sacramento, Detroit, Houston, Vancouver, Utah, Cleveland, L.A. Clippers, Atlanta)

Member of 1995 NBA champion Houston Rockets • Played in 20 post-season games and scoring 90 points • Scored a career-high 25 points as a Rocket against Denver on 4/9/95 • Scored in double figures three times in the Rockets' NBA-title run in 1995, including 12 points in Houston's 115-114 win over Phoenix in Game 7 of the Western Conference semifinals.

Yrs.	GP-GS	MIN	AVE	FG	FG%	3FG	3FG%	FT	FT%	OFF	DEF	REB	AVG	PF	Α	T0	BL	ST	PTS	AVG
9	584-55	8394	14.4	1044-2366	.441	188-494	.381	218-313	.696	663	1272	1935	3.3	853	488	390	210	267	2494	4.3
CROMP	TON, GEFF	(Denver	, Portla	nd, Milwauke	e, Sai	n Antonio,	Clevelan	<u>d)</u>												
CROMP Yrs.	TON, GEFF GP	(Denver	, Portla AVE	-	ee, Sai FG%		Clevelan 3FG%	<u>d)</u> FT	FT%	OFF	DEF	REB	AVG	PF	Α	то	BL	ST	PTS	AVG

CUNNINGHAM, BILLY (NBA- Philadelphia; ABA- Carolina)

Naismith Hall of Famer • Named to the NBA's 50 Greatest Players in the 1990s and 75 Greatest in 2021 • Four-time NBA all-star, ABA all-star, 1973 ABA Most Valuable Player, three-time first-team All-NBA • Member of 1967 NBA champion Philadelphia 76ers as a player and 1983 NBA champion 76ers as the head coach • Top 40 all-time in NBA history in points and rebounds per game • Averaged 20 or more points six times (four times in the NBA) with a career-high 26.1 ppg in 1970 • Averaged a double-double in six consecutive seasons • Also grabbed a career-best 13.1 boards in 1970 • Scored a career-high 50 points against Kareem Abdul-Jabbar and Milwaukee in the Eastern Conference playoffs on 4/1/70 (was 22 for 39 from the floor) • Including playoffs, he scored 40 or more points 11 times in the NBA • Pulled down 20 or more rebounds 25 times in the NBA, including a career-best 27 against Portland on 12/20/70 • Teamed with Wilt Chamberlain and Hal Greer to win the 1967 NBA title • Scored 21 points in series-clinching win over Boston in the Eastern Conference finals (to end the Celtics' eight-year run as NBA champions) and had 26 and 28 points, respectively, in the first two games of the NBA Finals against San Francisco.

Yrs.	GP	MIN	AVE	FG	FG%	3FG	3FG%	FT	FT%	OFF	DEF	REB	AVG	PF	Α	T0	BL	ST	PTS	AVG	
NBA-9	654	22406	34.3	5116-11467	.446	_	-	3394-4717	.720			6638	10.1	2431	2625	-	-	-	13626	20.8	
ΔRΔ-2	116	4438	38 3	1024-2120	483	15-57	263	621-785	791	326	1017	1343	116	414	680	508	21	275	2684	23 1	

DAUGHERTY, BRAD (Cleveland)

NBA All-Star in 1988, 1989, 1991, 1992 and 1993 • Number 43 is retired by the Cleveland Cavaliers • Second in Cavs history in field goal percentage (.532) behind only Mark West • Also ranks third in Cavs history in career points and rebounds, fifth in field goals and seventh in assists and blocks • Career shortened by back injury • Averaged a career-high 21.6 points in 1990-91 and 21.5 in 1991-92 • NBA All-Rookie team in 1987 • Number one overall pick in 1986 NBA Draft • Scored a career-high 44 points against Larry Bird, Robert Parish and Kevin McHale's Celtics on 4/15/88 • Career-high 24 rebounds against Sacramento on 3/8/91 • Scored 30 or more points 34 times and had four triple-doubles (all points-rebounds-assists).

Yrs.	GP-GS I	/IN AV	FG FG	FG%	3FG	3FG%	FT	FT%	OFF	DEF	REB	AVG	PF	Α	T0	BL	ST	PTS	AVG
8	548-546 200	29 36.5	3823-7189	.532	2-14	.143	2741-3670	.747	1207	4020	5227	9.5	1466	2028	1511	397	422	10389	19.0

DAVIS, ED (Toronto, Memphis, L.A. Lakers, Portland, Brooklyn, Utah, Minnesota, Cleveland)

Has played 11 years in the NBA • Injuries have limited him to 51 games with Utah and Minnesota the last two seasons • In 2018-19, he became the first player in NBA history to average at least eight rebounds in fewer than 18 minutes per game (career-high 8.6 rebounds in 17.9 minutes while playing for Brooklyn) • Career averages of 6.2 points and 6.6 rebounds • Has the sixth-highest rebounding average for any Tar Heel in NBA history • Career-best 20 rebounds against Milwaukee as a Laker in 2015 • Career scoring high is 24 twice • Averaged a career-best 9.7 points per game for Toronto in 2013 • His father, Terry, played 10 seasons in the NBA.

Yrs.	GP-GS	MIN	AVE	FG	FG%	3FG	3FG%	FT	FT%	OFF	DEF	REB	AVG	PF	Α	T0	BL	ST	PTS	AVG
2020-2	21 23-7	299	13.0	19-44	.432	0-0	-	10-12	.833	46	69	115	5.0	56	21	7	13	13	48	2.1
11	691-103	13555	19.6	1762-3112	.566	0-4	.000	739-1263	.585	1576	2976	4552	6.6	1716	532	527	557	346	4263	6.2

DAVIS, HUBERT (New York, Dallas, Washington, Detroit, New Jersey)

Is third in NBA history in three-point accuracy (.441) behind Steve Kerr and Seth Curry • Is Dallas's all-time leader in three-point percentage (.454) • Led the NBA in three-point percentage (.491) in 1999-2000 • Averaged in double figures in four seasons with a career-high 11.1 ppg with Dallas in 1997-98 • Shot at least 40 percent from three-point range in eight different seasons, including 49.1 in 2000, 47.6 in 1996 and four other seasons at 45 percent or higher • Played in the 1994 NBA Finals for the Knicks vs. Houston • Scored a career-high 32 points in 1994 vs. Minnesota and 2000 vs. Seattle • Made a career-high seven three-pointers as a Maverick against Seattle on 11/21/2000 • That was one of 24 games in which he made five or more threes.

Yrs.	GP-GS	MIN	AVE	FG FG	6 3FG	3FG%	FT F	FT%	OFF	DEF	REB	AVG	PF	Α	TO	BL	ST	PTS	AVG
12	685-149	15143	22.1	2108-4600 .45	8 728-1651	.441	639-763 .8	837	209	836	1045	1.5	1011	1172	646	44	297	5583	8.2

DAVIS, WALTER (Phoenix, Denver, Portland)

Played 15 seasons in the NBA (11 with Phoenix, which retired his number 6) • NBA All-Star in 1978, 1979, 1980, 1981, 1984 and 1987 • 1978 NBA Rookie of the Year • Suns all-time leading scorer with 15,666 points (Alvan Adams is second with 13,910) • Also first in Suns history in field goals, second in games, third in steals and fourth in assists • Top three in the NBA in free throw percentage three times • Ninth in points per game (24.2) in 1978 and 10th (23.6) in 1979 • Shot 51.1 percent from the floor and 85.1 percent from the free throw line • Averaged double-figures in scoring in each of his 14 seasons • Averaged 20 or more points six times • Scored more than 19,000 career points • Career-high 45 points as a Sun against Utah on 1/15/87 • Scored 30 or more points 106 times and 40 or more 10 times (including the postseason).

Yrs. 15	GP 1033	MIN 28859	AVE 27.9	FG 8118-15871	FG% .511	3FG 157-577	3FG% .272	FT 3128-3676		0FF 889	DEF 2164	REB 3053	AVG 3.0	PF 2454	A 3878	T0 2541	BL 133	ST 1280	PTS 19521	AVG 18.9
DILLON,	JOHN "H	00K" (W	ashing	<u>(ton)</u>																
Yrs.	GP	MIN	AVE	FG	FG%	3FG	3FG%	FT	FT%	OFF	DEF	REB	AVG	PF	Α	T0	BL	ST	PTS	AVG
1	22	-	-	10-55	.182	-	-	16-22	.727	-	-	-	-	19	5	-	-	-	36	1.6
DREW II,	LARRY	(Philade	lphia)																	
Yrs.	GP	MIN	AVE	FG	FG%	3FG	3FG%	FT	FT%	OFF	DEF	REB	AVG	PF	Α	T0	BL	ST	PTS	AVG
1	12	219	18.3	20-58	345	4-26	154	2-3	667	1	14	15	1.3	13	45	25	Ω	6	46	3.8

ELLINGTON, WAYNE (Minnesota, Memphis, Cleveland, Dallas, L.A. Lakers, Brooklyn, Miami, Detroit, New York, Detroit, L.A. Lakers)

Averaged 8.1 points over 12 NBA seasons (9.6 or more in four of the last five seasons) • Played for nine NBA teams, most by any Tar Heel • In his second stint with the Lakers with whom he signed with prior to the 2021-22 season • Averaged double-figure scoring in four seasons • Scored 9.6 points per game, making 42.2 percent from three-point range with Detroit in 2020-21 • Season-high 25 points at Toronto last season • In 2017-18, set Miami's single-season record for three-pointers made with 227 and broke the NBA record for most threes in a season by a non-starter • Averaged a career-high 11.2 points for the Heat in 2018, including a career-best 32 points and eight three-pointers on 4/11/18 vs. Toronto • Made 1,132 three-pointers and shot 38.2 percent from three and 84.3 percent from the free throw line in his career.

Yrs.	GP-GS	MIN	AVE	FG	FG%	3FG	3FG%	FT	FT%	OFF	DEF	REB	AVG	PF	Α	T0	BL	ST	PTS	AVG
2020-21	46-31	1012	22.0	149-338	.441	116-275	.422	28-35	.800	12	73	85	1.8	59	67	33	9	18	442	9.6
12 7	27-197	15290	21.0	2135-5204	.410	1132-2964	.382	501-594	.843	228	1338	1566	2.2	842	822	489	61	389	5903	8.1
ELSTON,	DARREL	L (ABA-	Virginia	a; NBA- India	na)															
Yrs.	GP	MIN	AVE	FG	FG%	3FG	3FG%	FT	FT%	OFF	DEF	REB	AVG	PF	Α	T0	BL	ST	PTS	AVG
ABA-1	72	1869	26.0	250-613	.408	3-18	.167	93-123	.756	48	115	163	2.3	166	202	126	9	82	596	8.3
NBA-1	5	40	8.0	2-14	.143	_	_	1-2	.500	1	5	6	1.2	6	2	_	0	1	5	1.0

FELTON, RAYMOND (Charlotte, New York, Denver, Portland, New York, Dallas, L.A. Clippers, Oklahoma City)

Played 14 seasons • Dished out 5,096 career assists, second-most among Tar Heels in NBA history behind only Michael Jordan • One of 13 Tar Heels to score 10,000 or more NBA points • Is the 11th-leading scorer among Tar Heels in NBA history • Averaged 11.2 points and 5.2 assists in 14 seasons • Top 10 in assist average three times • Career highs include 35 points as a Knick vs. Golden State in 2010 and 19 assists as a Bobcat at Indiana in 2006.

Yrs.	GP-GS MIN	AVE	FG FG%	3FG	3FG%	FT F	FT%	OFF	DEF	REB	AVG	PF	Α	TO	BL	ST	PTS	AVG
14	971-659 28829	29.7	4105-9959 .412 9	25-2813	.329	1718-2175 .7	790	552	2315	2867	3.0	1870	5096	2008	207	1144	10853	11.2

FORD, PHIL (Kansas City, New Jersey, Milwaukee, Houston)

NBA Rookie of the Year and second-team All-NBA selection in 1979 • Played his first four seasons with the Kansas City Kings • Averaged 15.9 points and 8.6 assists as a rookie in 1978-79, 16.2 and 7.4 in 1979-80 and 17.5 and 8.8 in 1980-81 • Was third in the league in assists per game (8.8) in 1980-81 and fourth (8.6) in 1978-79 • Averaged 11.6 points in seven seasons • Career-high 38 points as a King against the Western Conference champion Rockets on 1/23/81 • Scored 30 or more points 13 times in his career • Career-high 17 assists as a Rocket vs. the Spurs on 1/20/84.

Yrs. 7	GP 482	MIN 13503	AVE 28.0	FG 2128-4560	FG% .467	3FG 25-119	3FG% .210	FT 1313-1602	FT% .820	OFF 161	DEF 693	REB 854	AVG 1.8	PF 1269	A 3083	T0 1326	BL 29	ST 589	PTS 5594	AVG 11.6
FORTE, J	FORTE, JOSEPH (Boston, Seattle)																			
Yrs.	GP-GS	MIN	AVE	FG	FG%	3FG	3FG%	FT	FT%	OFF	DEF	REB	AVG	PF	Α	T0	BL	ST	PTS	AVG
2	25-0	125	5.0	11-47	.234	0-6	.000	8-10	.800	5	12	17	0.7	7	17	13	0	6	30	1.2

FOX, RICK (Boston, L.A. Lakers)

Won NBA championships with the Lakers in 2000, 2001 and 2002 • Teammate of Larry Bird, Kevin McHale and Robert Parish in Boston and Kobe Bryant and Shaquille O'Neal in Los Angeles • Played in 111 career playoff games, including four seasons in the NBA Finals • Started all 35 playoff games in helping the Lakers win NBA titles in 2001 and 2002 • Averaged 10.0 and 9.8 points in the playoffs in those two seasons • Had 19 points in Game 1 and 20 points, six rebounds and six assists in the championship-clinching Game 5 in 2001 NBA Finals against Philadelphia • Totaled 13 points, 14 rebounds and seven assists in Game 7 win over Sacramento in the 2002 Western Conference finals • Played six seasons with the Celtics and seven with the Lakers • Averaged double figures in scoring four times with a career-high 15.4 points for Boston in 1997 • Career-high 34 points as a Celtic against the Knicks on 3/7/1997 • Scored 20 or more points 68 times (including post-season).

AVE FG FG% 3FG 3FG% Yrs. FT FT% **NFF** DEF REB AVG PTS AVG 3382-7519 .450 771-2208 .349 1431-1858 .770 13 930-586 23723 25.5 996 2521 3517 3.8 2739 2649 1611 355 8966 9.6

GREEN, DANNY (Cleveland, San Antonio, Toronto. L.A. Lakers, Philadelphia)

Has played 12 years in the NBA • Won his third NBA title in 2020 in his first year as a Los Angeles Laker • Has averaged 9.0 points and shot 40.1 percent from three-point range in the regular season in his career • Traded to Philadelphia in November 2020 • Joins LeBron James as the only two players in NBA history to start for three different franchises that won NBA titles (Robert Horry and John Salley are the only other players in NBA history to even play for three different organizations that won titles) • Is tied with J.R. Smith for fourth in NBA Finals history with 59 career three-pointers (trails only Stephen Curry with 121, James with 101 and Klay Thompson with 89) • His three-point percentage in the Finals (.421) is the the highest of those in the top five of made threes • Helped lead the 76ers to the No. 1 seed in the Eastern Conference in 2021, starting 69 of 72 games, averaging a team-high 2.5 threes per game and shooting 40.5 percent from beyond the arc • Made five threes against Washington in Game 3 of the first round, the 10th time in his carere he made five or more threes in a post-season game • Scored in double figures in three of the Lakers' four wins in the 2020 NBA Finals (has 10 double-figure scoring games in the NBA Finals) • Scored 28 points vs. the L.A. Clippers in the 2019-20 season opener, breaking the Lakers' franchise record set in 1975 by Kareem Abdul-Jabbar for most points in his debut game • Started all 89 games, including the postseason, for the Lakers in 2019-20, and all 80 regular-season games and 24 post-season games for the 2019 NBA champion Toronto Raptors • Led Toronto with a career-high 198 threes in 2019 • Made six three-pointers and scored 18 points in Toronto's Game 3 win in the 2019 Finals • Set NBA record in 2019 for most consecutive seasons (8) with 100 three-pointers and 40 blocked shots • Became the first San Antonio Spur with 900 3FGs and 400 blocks • Left San Antonio after making the third-most threes (959) and the eighth most blocks (450) • Set Spurs single-season record with 191 3FGs in 2015 • Career-high 33 points against Phoenix in 2014 • Starting shooting guard for the 2014 NBA champion Spurs • Started all 23 games in the 2014 postseason and averaged 9.3 points, made a team-high 48 three-pointers and shot 49.1% from the floor, 47.5% from three-point range and 81.8% from the free throw line • Averaged 9.2 points, made 9 of 20 threes and led Spurs with 20 steals in the 2014 NBA Finals vs. Miami • Hit three three-pointers and scored 11 of his 13 points in the fourth quarter in Game 1 win over Miami in the 2014 Finals • Was 7 for 8 from the floor in Game 3 helping the Spurs shoot NBA Finals records for a half • Averaged 14.0 points, shot 55.1 percent from three-point range and set NBA Finals record with 27 three-pointers made in 2013 vs. the Heat (since broken by Stephen Curry) • Broke Ray Allen's previous Finals' mark of 22 • Set NBA Finals single-game record in 2013 in Game 2 by making all five of his three-point attempts • Hit seven three-pointers and scored 27 points in Game 3 of the 2013 Finals and made six threes en route to 24 points in Game 5 • Joins James Worthy, Michael Jordan and Justin Jackson as the only Tar Heels with NCAA (2009) and NBA (2014, 2019 and 2020) titles.

Yrs.	GP-GS	MIN	AVE	FG	FG%	3FG	3FG%	FT	FT%	OFF	DEF	REB	AVG	PF	Α	T0	BL	ST	PTS	AVG
2020-21	1 69-69	1934	28.0	224-544	.412	175-432	.405	31-40	.775	55	205	260	3.8	125	118	67	56	92	654	9.5
12	757-681	19390	25.6	2398-5676	.422	1458-3637	.401	523-650	.805	466	2188	2654	3.5	1332	1206	770	594	786	6777	9.0
GRUBAR Yrs.	R, DICK (A	ABA- Indi MIN	<u>iana)</u> AVE	FG	FG%	3FG	3FG%	FT	FT%	OFF	DEF	REB	AVG	PF	А	TO	BL	ST	PTS	AVG

0-0

0

0

0.0

2.0

HAIRSTON, P.J. (Charlotte, Memphis)

8 4.0

2-3 .667

0-0

Averaged six points per game over two seasons in the NBA • Scored a career high 21 points for Memphis against the Lakers on 2/26/16 • Scored in double figures 23 times.

GP-GS MIN PTS Yrs. AVE FG FG% 3FG 3FG% FT FT% **NFF** DEF REB AVG PF T0 RI ST AVG 111-54 2000 18 232-677 .343 119-404 .295 81-100 .810 219 266 2.4 198 59 63 24 53 47 664 6.0

HANSBROUGH, TYLER (Indiana, Toronto, Charlotte)

Averaged 6.7 points and 4.2 rebounds in seven NBA seasons • Scored a career-high 30 points as a Pacer against the Knicks in 2011 • Played in the playoffs in each of his last six seasons • Scored 22 points against Chicago in Game 1 of 2011 NBA Eastern Conference first round series • Scored 20 or more points 16 times and grabbed 10 or more rebounds 30 times with a high of 14 twice.

GP-GS MIN AVE FG FG% 3FG 3FG% 0FF DEF REB AVG AVG FT% T0 PTS 428-50 7233 16.9 947-2156 .439 .136 984-1333 .738 745 1063 1808 869 181 2881

HAYWOOD, BRENDAN (Washington, Dallas, Charlotte, Cleveland)

Played 13 seasons in the NBA, including 2015 with the Cleveland Cavaliers • Played in the postseason eight times, winning an NBA title with Dallas in 2011 • Third in the NBA in offensive rebounds and fourth in blocks in 2010, fifth in offensive boards and 10th in blocks in 2008 • Has 1,109 career blocks • Career highs include 25 points against Chicago in 2008, 20 rebounds twice and seven blocks twice.

Yrs. GP-GS AVE FG FG% 3FG 3FG% FT FT% OFF DEF REB AVG T0 PTS AVG 13 816-549 18680 22.9 2110-3999 .528 .000 1318-2246 .587 2081 2794 4875 6.0 2043 442 8511109 5538 320 6.8

HENSON, JOHN (Milwaukee, Cleveland, Detroit)

Has played eight seasons in the NBA (first seven with Milwaukee) • Did not play in 2020-21 • Averaged 7.6 points, 5.3 rebounds and 1.4 blocks in eight seasons • Career FG percentage of .540 is the fourth-highest by any Tar Heel with at least 1,000 field goals • Career-high 28 points against Oklahoma City in 2013 and a career-high 25 rebounds and seven blocks against Orlando in 2013 • Became just the fourth NBA player since 1986 to have at least 17 points, 25 rebounds and 7 blocks in one game – the others were Shaquille O'Neal, Dikembe Mutombo and Hakeem Olajuwon.

3FG 3FG% Yrs. GP-GS MIN FG FG% FT% OFF DEF REB AVG PTS AVG 8 445-160 8752 19.7 1438-2661 .540 20-80 .250 487-857 .568 802 1566 2368 5.3 998 496 496 642 211 3383 7.6

HICKS, ISAIAH (New York)

Scored a career-high 15 points for New York against Cleveland on 4/11/18 • Scored in double figures three times in 21 games • Career-high eight rebounds twice.

Yrs.	GP	MIN	AVE	FG FG	% 3FG	3FG%	FT	FT%	OFF	DEF	REB	AVG	PF	Α	T0	BL	ST	PTS	AVG
2	21	272	13.0	37-80 46	3 2-9	222	16-23	696	12	36	48	23	50	18	17	7	3	92	44

JACKSON, JUSTIN (Sacramento, Dallas, Oklahoma City, Milwaukee, Dallas)

Member of the 2021 NBA champion Milwaukee Bucks • Played in 33 games with Oklahoma City last season before signing with Milwaukee in April just before the playoffs • Played in one regular-season game (nine points against Chicago) and five playoff games for the Bucks • Scored in double figures nine times for the Thunder last year, including 20 against Denver and 22 against Milwaukee in back-to-back games in February 2021 • Drafted 15th overall by Sacramento in 2017 • Averaged 6.6 points in four seasons • Career-high 28 points against Golden State on 1/5/19.

Yrs.	GP-GS	MIN	AVE	FG	FG%	3FG	3FG%	FT	FT%	OFF	DEF	REB	AVG	PF	Α	T0	BL	ST	PTS	AVG
2020-2	1 34-3	577	17.0	89-221	.403	36-117		31-37	.838	16	61	77	2.3	32	52	32	2	15	245	7.2
4	248-61	4742	191	626-1466	427	228-710	321	161-202	797	114	516	630	2.5	281	274	115	39	90	1641	6.6

JAMISON, ANTAWN (Golden State, Dallas, Washington, Cleveland, L.A, Lakers, L.A. Clippers, Atlanta)

One of three players in NBA history with 20,000 points, 8,000 rebounds and 1,000 three-pointers with LeBron James and Dirk Nowitzki • Scored 20,042 points and grabbed 8,157 rebounds in 16 seasons • Averaged 20 or more points in five different seasons and with three teams • Averaged 18.5 points and 7.5 rebounds • Two-time NBA All-Star (2005, 2008) • Won the NBA's Sixth Man Award in 2004 • Top 10 in field goals made three times, including second in 2001, top 10 in rebounding three times, played in the postseason seven times • Scored a career-high 51 points twice (in consecutive games) • One of 44 players with 20,000 career points.

Yrs.	GP-GS	MIN	AVE	FG	FG% 3FG	3FG%	FT	FT%	OFF	DEF	REB	AVG	PF	Α	T0	BL	ST	PTS	AVG
16	1083-864	37638	34.8	7679-17024	.451 1163-3365	.346	3521-4860	.724	2557	5600	8157	7.5	1714	1761	1714	421	1048	20,042	18.5

JOHNSON, BRICE (L.A. Clippers)

Spent the first half of the 2017-18 season with the L.A. Clippers, and the second half with Memphis • Injured his back in preseason his rookie season and played in just three games with the Clippers • Was LA's 25th pick in 2016 NBA Draft.

Yrs.	GP-GS	MIN	AVE	FG FG%	3FG 3	BFG%	FT F	T%	OFF	DEF	REB	AVG	PF	Α	TO	BL	ST	PTS	AVG
2	21-0	107	5.1	22-49 .476	0-1	.000	3-5 .6	500	9	22	31	2.0	13	2	5	6	9	43	2.4

JOHNSON, CAMERON (Phoenix)

Played two seasons with Phoenix after Minnesota selected him for the Suns (and traded him to Phoenix) with the 11th pick in the first round of the 2019 NBA Draft • Played in the NBA Finals against Milwaukee in 2021 • Averaged 9.6 points and 2.0 threes per game in 2020-21 • Second on the Suns in three-pointers per game • Averaged 8.2 points and shot 50.0 percent from the floor, 44.6 from three and 90.6 from the free throw line in 21 post-season games last year • Scored in double figures in 10 of 21 post-season games, including three of the Suns' four wins over the defending champion L.A. Lakers in the first round • Went 3 for 3 from three-point range in the series-clinching win over the Clippers in the Western Conference finals • Scored in double figures in three of the six games in the NBA Finals, including 14 in Game 3 • Made 106 threes and averaged 8.8 points as a rookie for the Suns in 2019-20 • Made 100 threes in fewer games than any Sun in history • Made his 100th in his 54th game, breaking team record previously set by Wesley Person, who did it in 72 games • Career-high 21 points twice • Scored in double figures in six of the Suns' eight games in Orlando after the 2020 restart.

Yrs.	GP-GS	MIN	AVE	FG	FG%	3FG	3FG%	FT	FT%	OFF	DEF	REB	AVG	PF	Α	TO	BL	ST	PTS	AVG
2020-2	1 60-11	1437	24.0	203-483	.420	117-335	.349	50-59	.847	33	166	199	3.3	85	86	40	16	37	573	9.6
2	117-20	2692	23.0	379-888	.427	223-607	.367	96-116	.828	82	304	386	3.3	173	155	72	36	73	1077	9.2

JONES, BOBBY (ABA- Denver; NBA- Denver, Philadelphia)

Inducted in the Naismith Basketball Hall of Fame in 2019 • Five-time all-star (NBA in 1977, 1978, 1981 and 1982) • NBA Sixth Man of the Year in 1982-83 • Made first-team All-Defensive Team 10 consecutive years (1975-84) • Won NBA title with 76ers in 1983, teaming with Julius Erving and Moses Malone to win the title • Averaged 12 points in the 76ers' four-game sweep over the Lakers in the 1983 NBA Finals and had 13 points and four steals in Game 4 to clinch the title • Played in the NBA Finals against the Lakers in 1980, 1982 and 1983 • Scored 21 points in Game 5 of the 1982 Finals • Scored in double figures in all seven games in the 1981 Eastern Conference finals and six of the seven games in the 1982 Eastern finals, both against Boston • All-time leader in field goal percentage in ABA (.586) • Led ABA in field goal percentage in 1975 and 1976 and the NBA in 1978 • Career-high 33 points as a 76er against the Celtics on 3/7/79 • Had 18 rebounds as a Nugget against the Lakers on 11/24/76.

Yrs.	GP	MIN	AVE	FG	FG%	3FG	3FG%	FT	FT%	OFF	DEF	REB	AVG	PF	Α	T0	BL	ST	PTS	AVG	
ABA-2	167	5551	33.2	1039-1774	.586	0-1	.000	402-577	.697	471	1012	1483	8.9	516	634	466	337	337	2480	14.9	
NBA-10	774	20177	26.1	3412-6199	.550	0-16	.000	2087-2674	.780	1288	2968	4256	5.5	2104	1888	_	982	1050	8911	11.5	

JORDAN, MICHAEL (Chicago, Washington)

Led the Chicago Bulls to six championships in six appearances in the NBA Finals • Selected ESPN's Greatest Athlete of the 20th Century • Naismith Hall of Famer, six-time NBA Finals MVP, five-time NBA MVP, 1985 NBA Rookie of the Year, 1988 Defensive Player of the Year, 14-time all-star, 11-time All-NBA, nine-time All-Defensive first team, three-time NBA All-Star game MVP • Named to the NBA's 50 Greatest Players in the 1990s and 75 Greatest in 2021 • Led league in scoring and field goals 10 times, steals per game three times and player efficiency rating seven times • Ranks No. 1 all-time in points per game (30.1) and player efficiency rating • Two-time Olympic gold medalist (1984 and 1992) • The third pick in the 1986 NBA Draft • Played 13 seasons with the Bulls and his final two years with the Washington Wizards • Averaged 20 or more points in all 15 seasons, 25 or more 13 times and 30 or more points eight times (including seven consecutive years from 1987-1993) • Averaged a career-best 37.1 points in 1987 • Averaged 33.4 points in 179 career post-season games • Averaged 30 or more points in 12 of 13 post-seasons with the Bulls (29.3 in his rookie season) with a high of 43.7 over three games against Larry Bird's Celtics in 1986 • In the six seasons the Bulls won the NBA title, he averaged 31.1, 34.5, 35.1, 30.7, 31.1 and 32.4 points in the postseason • Is second in NBA Finals history at 33.6 points per game • Led the Bulls to a 24-11 record in the NBA Finals – won all six NBA titles in less than seven games • One of three Tar Heels with an NBA championship and NCAA title • Has the second-highest plus/minus in NBA history • Owner of the NBA's Charlotte Hornets.

Yrs.	GP-GS	MIN	AVE	FG	FG%	3FG	3FG%	FT	FT%	OFF	DEF	REB	AVG	PF	Α	T0	BL	ST	PTS	AVG
15	1072-1039	41010	38.3	12192-24537	.497	581-1778	.327	7327-8772	.835	1668	5004	6672	6.2	2783	5633	2924	893	2514	32292	30.1
Jorda	n's NBA Playo	ff Stats																		
Yrs.	GP-GS	MIN	AVE	FG	FG%	3FG	3FG%	FT	FT%	OFF	DEF	REB	AVG	PF	Α	TO	BL	ST	PTS	AVG
13	179-179	7474	41.8	2188-4497	.487	148-446	.332	1463-1766	.828	305	847	1152	6.4	541	1022	546	158	376	5987	33.4
KAR	L, GEORGE (A	NBA- Sar	Anton	io; NBA– San	Anton	io)														
Yrs.	GP	MIN	AVE	FG	FG%	3FG	3FG%	FT	FT%	OFF	DEF	REB	AVG	PF	Α	T0	BL	ST	PTS	AVG
ABA	-3 231	4168	18.0	647-1370	.472	12-54	.222	312-396	.788	101	246	347	1.5	517	744	358	20	221	1618	7.0
NBA	-2 33	281	8.5	27-79	.342	-	-	31-44	.705	4	18	22	0.7	42	51	-	0	11	85	2.6
KEA	RNS, TOMMY	' (Syracı	ise)																	
Yrs.	GP	MIN	AVE	FG	FG%	3FG	3FG%	FT	FT%	OFF	DEF	REB	AVG	PF	Α	T0	BL	ST	PTS	AVG
1	1	7		1-1	1.000	_	_	0-0	_	_	_	0	0.0	1	0	_	-	_	2	2.0

KUESTER, JOHN (Kansas City, Denver, Indiana)

Played one season each for Kansas City, Denver and Indiana • Averaged a career-best 4.8 points for Kansas City in 1977-78 • Scored a career-high 21 points for the Kings against New Jersey on 12/9/77 • Shot 93% from the free throw line in 1978-79.

Yrs.	GP	MIN	AVE	FG FG%	3FG	3FG%	FT	FT%	OFF	DEF	REB	AVG	PF	Α	TO	BL	ST	PTS	AVG
3	135	1527	11.3	173-405 .427	0-1	.000	105-126	.833	27	114	141	1.0	180	305	122	3	83	451	3.3

KUPCHAK, MITCH (Washington Bullets, L.A. Lakers)

Won NBA titles as a player in 1978 with the Washington Bullets and 1985 with the Lakers • Played nine seasons, five in Washington and four with the Lakers • Played in four NBA Finals – in 1978 with the Bullets against Seattle (was injured and did not play in 1979 rematch in the Finals and 1982, 1983 with LA against Philadelphia and 1984 vs. the Celtics • Scored 19 points in Game 6 of the 1978 NBA Finals to help force a decisive Game 7 (had 13 points in Game 7 win over Seattle) • NBA All-Rookie Team selection in 1977 • Second in the league in field goal percentage in 1977 (.572) • Averaged double figures in scoring five times with a high of 15.9 ppg in 1977-78 • Averaged 14.3 points and 8.1 rebounds in an injury-shortened season in 1981-82 • Missed all of the next season with a knee injury • Scored 30 or more points seven times, including a career-high 32 points three times, once in the 1977 Playoffs vs. Houston.

Yrs.	GP	MIN	AVE	FG	FG%	3FG	3FG%	FT	FT%	OFF	DEF	REB	AVG	PF	Α	T0	BL	ST	PTS	AVG
9	510	9905	19.4	2003-3832	523	0-5	.000	1196-1698	704	963	1767	2730	5.4	1117	377	_	176	164	5202	10.2

LAGARDE, TOM (Denver, Seattle, Dallas, New Jersey)

59

4-0

703

11.9

Played six seasons in the NBA, including one apiece for Denver and New Jersey and two for Seattle and Dallas • Scored 1,122 total points • Averaged 13.7 points in 1980-81 with the Mavericks • Scored in double digits 61 times that season • Career-high 8.3 rebounds for Seattle in 1978-79 when the Sonics won the NBA title (was injured in Dewcember 1979 and missed the rest of that season) • Career-high 32 points for Seattle against San Antonio on 10/20/1978.

Yrs.	GP	MIN	AVE	FG	FG%	3FG	3FG%	FT	FT%	OFF	DEF	REB	AVG	PF	Α	T0	BL	ST	PTS	AVG
6	312	6194	19.9	870-1882	.462	0-2	.000	636-994	.640	504	1089	1593	5.1	860	456	534	131	94	2376	7.6
LADECE	VODY (O	hi l)	Dhiladaluhi	- Wassiasa)															
LAKESE,	TURK (C	<u>nicago i</u>	<u>Packers</u>	, Philadelphi	<u>a warriors)</u>															
Yrs.	GP	MIN	AVE	FG	FG%	3FG	3FG%	FT	FT%	OFF	DEF	REB	AVG	PF	Α	T0	BL	ST	PTS	AVG

.806

104

1.5

4

1.0

LAWSON, TY (Denver, Houston, Indiana, Sacramento, Washington)

122-327 .373

• Career-high 23 points for San Francisco against Baltimore Bullets on 3/2/1968.

0-0

Played nine seasons in the NBA • Compiled 6,977 points, 3,316 assists and 636 steals • Was third in the NBA in assists per game in 2014 and 2015 • Averaged a career-high 17.6 points in 2014 • Career-high 37 points against Minnesota in 2011 • Career-high 18 assists against Dallas in 2015 • Averaged 9.9 points and 4.8 assists in 2016-17 with Sacramento.

Yrs.	GP-GS	MIN	AVE	FG	FG% 3F0	3FG%	FT	FT%	OFF	DEF	REB	AVG	PF	Α	T0	BL	ST	PTS	AVG
9	551-344	16088	29.2	2496-5424	.460 473-1319	.359	1512-1964	.770	351	1155	1506	2.7	898	3316	1159	52	636	6977	12.7
<u>LEBO,</u>	JEFF (San	<u>Antonio)</u>																	
Yrs.	GP-GS	MIN	AVE	FG	FG% 3F0	3FG%	FT	FT%	OFF	DEF	REB	AVG	PF	Α	T0	BL	ST	PTS	AVG

LEWIS DODDY (S. F. . W. . SI L. L.

8.0

32

LEWIS, BOBBY (San Francisco Warriors, Cleveland)
Played three seasons for the San Francisco Warriors and one for Cleveland • Averaged a career-high 7.2 points for the Warriors during the 1969-70 season

2-2 1.000

Yrs.	GP	MIN	AVE	FG FG%	3FG 3FG	% FT	FT%	OFF	DEF	REB	AVG	PF	Α	T0	BL	ST	PTS	AVG
4	255	4303	16.9	564-1482 .381	_	- 353-496	.712	_	_	533	2.1	503	555	_	_	_	1481	5.8

LITTLE, NASSIR (Portland)

Averaged 4.1 points in two seasons in Portland • Selected with the 25th pick in the first round of the 2019 NBA Draft by the Blazers • Career-high 30 points against Milwaukee on 2/1/21 when he made 11 of 18 from the floor (5 of 7 threes) • One of seven times he scored in double figures last season.

Yrs.	GP-GS	MIN	AVE	FG	FG%	3FG	3FG%	FT	FT%	OFF	DEF	REB	AVG	PF	Α	T0	BL	ST	PTS	AVG
2020-21	48-2	640	13.3	78-167	.467	28-80	.350	36-45	.800	32	96	128	2.7	51	23	18	13	5	220	4.6
2	96-7	1213	12.6	143-318	.450	42-139	.302	64-89	.719	63	173	236	2.5	123	45	33	27	18	392	4.1

LYNCH, GEORGE (L.A. Lakers, Vancouver, Philadelphia, Charlotte, New Orleans)

Played 12 seasons and totaled more than 5,000 points and almost 4,000 rebounds • Played in the postseason eight times, including the NBA Finals in 2001 with Philadelphia against the Lakers • Started 80 regular-season games that season with the 76ers • Averaged a career-high 9.6 points as a Laker rookie in 1993-94 and as a 76er in 1999-2000, when he also averaged a career-best 7.8 rebounds • Career-high 30 points as a Laker vs. Milwaukee on 3/27/94 and 20 rebounds as a 76er against Orlando on 3/15/99.

Yrs. GP-GS MIN AVE FG FG% 3FG 3FG% FT FT% OFF DEF REB AVG PF A TO BL ST PTS AVG 12 774-420 17682 22.8 2086-4677 .446 146-477 .306 791-1213 .652 1508 2394 3902 5.0 1675 1121 890 258 817 5109 6.6

MARSHALL, KENDALL (Phoenix, L.A. Lakers, Milwaukee, Philadelphia, Milwaukee)

Played four seasons with 779 assists in 160 games • Averaged 4.9 assists per game in less than 20 minutes per contest • Played in 54 games for the Lakers in 2014 and averaged 8.0 points and 8.8 assists • Was second in the NBA (behind only Chris Paul) in assists per game in 2014 • Scored a careerhigh 20 points in 2014 against Utah and Houston • Career-high 17 assists against Denver and Oklahoma City.

Yrs.	GP-GS	MIN	AVE	FG	FG%	3FG	3FG%	FT	FT%	OFF	DEF	REB	AVG	PF	Α	T0	BL	ST	PTS	AVG
4	160-57	3083	19.3	315-789	.399	128-346	.370	44-72	.611	23	230	253	1.6	180	779	285	10	107	802	5.0
MAY, S	SEAN (Char	lotte, Sa	cramento)																
Yrs.	GP-GS	MIN	AVE	FG	FG%	3FG	3FG%	FT	FT%	OFF	DEF	REB	AVG	PF	Α	T0	BL	ST	PTS	AVG
4	119-25	1868	15.7	324-708	.458	3-13	.231	170-228	.746	155	326	481	4.0	236	115	134	47	53	821	6.9

Averaged a career-best 11.9 points and 6.7 rebounds in 35 games for Charlotte in 2006-07 • Knee injuries curtailed his career • Scored a career-high 32 points against Dwight Howard and the Orlando Magic on 12/14/06 • Career-best 17 rebounds against Atlanta on 11/29/06.

McADOO, BOB (Buffalo, New York, Boston, Detroit, New Jersey, L.A. Lakers, Philadelphia)

Named among the NBA's 75 Greatest Players in 2021 • Naismith Hall of Famer, NBA Most Valuable Player in 1975, Rookie of the Year in 1974, All-Star in 1974, 1975, 1976, 1977 and 1978 • Finished second in MVP voting in 1974 and 1976 and 10th in 1978 • Won NBA titles with the Lakers in 1982 and 1985 • Led the league in scoring in 1974 (30.6 ppg), 1975 (34.5) and 1976 (31.1) • One of seven players in NBA history to lead the league in scoring in three straight seasons (with George Mikan, Neil Johnston, Wilt Chamberlain, George Gervin, Michael Jordan and Kevin Durant) • Also led NBA in field goals twice, in field goal percentage and free throws once • Averaged 18.3 points over nine different post-seasons • Averaged 37.4 points in seven playoff games against Washington in 1975, 31.7 in six playoff games vs. Boston in 1974 and 28.0 in nine playoff games in 1976, all with Buffalo • Scored 20 or more points in 22 of his first 24 post-season games • Averaged 16.3 points for the Lakers in 1982 NBA Finals win over the 76ers, including 16 off the bench in the decisive Game 6 • Scored 2,000 points in four different seasons • Averaged a double-double in five seasons with a single-season rebounding high of 15.1 in 1973-74 with Buffalo • Scored at least 40 points in a single game in each of his first seven seasons • Scored 30 or more points 251 times, 40 or more 63 times and 50 or more five times (including the post-season) • Career-high 52 against Boston in 1974 and Seattle in 12976 • The No. 2 overall pick in the 1972 NBA Draft • Scoring average of 22.1 points per game is second-highest by a Tar Heel in the NBA behind only Michael Jordan • Totaled the fifth-most points and second-most rebounds of any Tar Heel in NBA history • Career-high 25 rebounds vs. Golden State on 3/13/75.

Yrs.	GP	MIN	AVE	FG	FG%	3FG	3FG%	FT	FT%	OFF	DEF	REB	AVG	PF	Α	T0	BL	ST	PTS	AVG
14	852	28327	33.2	7420-14751	.503	3-37	.081	3944-5229	.754	_	_	8048	9.4	2726	1951	-	-	-	18787	22.1

MCADOO, JAMES MICHAEL (Golden State, Philadelphia)

Played three-plus seasons in the NBA – three years (2014-17) with Golden State and three games with Philadelphia in 2017-18 • Played in the NBA Finals in each of his first three seasons • Saw action in 52 regular-season games and the first four games in the NBA Finals in 2017 • Won NBA championship rings with the Warriors in 2015 and 2017 • Played in five playoff games for the 2015 NBA champion Warriors • Scored career-high 16 points against Denver in 2015.

Yrs.	GP-GS	MIN	AVE	FG	FG%	3FG	3FG%	FT	FT%	OFF	DEF	REB	AVG	PF	Α	T0	BL	ST	PTS	AVG
4	111-3	874	7.9	133-252	.528	5-17	.294	63-118	.534	79	109	188	1.7	108	37	42	47	33	334	3.0
<u>McCAN</u>	<u>ts, rash/</u>	<u>AD (Mini</u>	<u>1esota,</u>	Sacramento)																
Yrs.	GP-GS	MIN	AVE	FG	FG%	3FG	3FG%	FT	FT%	OFF	DEF	REB	AVG	PF	Α	TO	BL	ST	PTS	AVG

McINNIS, JEFF (Denver, Washington, L.A. Clippers, Portland, Cleveland, New Jersey, Charlotte)

Played for seven teams over 11 years • Career-high 14.6 points for the L.A. Clippers in 2001-02 • Scored over 1,000 points in a season twice, both times for the Clippers. • Career-best 7.5 assists while playing for Cleveland in 2003-04 • Career-high 33 points as a Clipper against Sacramento on 2/27/2001 • Handed out 15 assists twice.

Yrs.	GP-GS	MIN	AVE	FG	FG%	3FG	3FG%	FT	FT%	OFF	DEF	REB	AVG	PF	Α	TO	BL	ST	PTS	AVG
11	576-334	15927	27 7	2189-5081	431	305-929	328	713-896	796	243	927	1170	2.0	1194	2514	789	31	371	5396	9.4

McKINNEY, BONES (BAA- Washington Capitols; NBA- Washington Capitols, Boston)

Earned first-team All-BAA honors in 1947 and second-team honors in 1948

Yrs.	GP	MIN	AVE	FG	FG%	3FG	3FG%	FT	FT%	OFF	DEF	REB	AVG	PF	Α	T0	BL	ST	PTS	AVG
BAA-3	158	_	_	720-2468	.292	-	-	463-677	.684	_	_	_	_	554	219	_	_	_	1903	12.0
NBA-3	160	_	_	425-1376	.309	_	_	241-313	.770	_	_	_	_	469	284	_	_	_	1091	6.8

MILLER, LARRY (ABA- Los Angeles Stars, Carolina Cougars, San Diego Conquistadors, Virginia Squires, Utah Stars)

1969 ABA All-Rookie selection

MIN FG FG% 3FG 3FG% FT% OFF DEF REB AVG PTS AVG Yrs. FT TO 486 14941 30.7 2450-5670 .432 82-331 .248 1613-2228 .724 935 1499 2434 5.0 1091 1155 940 6595

MOE, DOUG (ABA- New Orleans, Buccaneers, Oakland Oaks, Carolina Cougars, Virginia Squires)

Three-time ABA All-Star (1968, 1969, 1970), first-team All-ABA in 1968, second-team, All-ABA in 1969 • Member of 1969 ABA champion Oakland Oaks • Second in the league in scoring (24.2 ppg), field goals and free throws in 1968

FG FG% 3FG 3FG% OFF DEF REB PTS AVG Yrs. FT% AVG 378 12081 .213 1540-1924 5 32.0 2301-5377 .428 19-89 .800 895 1665 2560 6.8 1286 1197 940 6161 16.3

MONTROSS, ERIC (Boston, Dallas, New Jersey, Philadelphia, Detroit, Toronto)

FT% AVE FG FG% 3FG 3FG% FT OFF DEF REB AVG Α TO BL ST PTS AVG 891-1819 .490 289-604 465-288 8480 716 1443 2159 4.6 1270 207 18.2 0-3.000 .478 405 275 2071 8 122 4.5

Scored a career-high 28 points as a Celtic rookie against the L.A. Clippers on 2/17/95 • Averaged a career-best 10.0 points per game in 1994-95 • Career-high 18 rebounds twice as a New Jersey Net vs. Houston and Philadelphia in 1997.

NOEL, DAVID (Milwaukee)

5-0

AVE FG FG% 3FG 3FG% OFF DEF REB AVG PTS AVG Yrs. GP-GS T0 68-0 792 11.6 65-177 .367 17-53 .321 37-43 .860 81 123 1.8 65 40 184 2.7

O'KOREN, MIKE (New Jersey, Washington)

Played seven seasons for the New Jersey Nets and one for the Washington Bullets • Averaged a career high 11.4 points in 1981-82 season for the Nets • Averaged over 10 points in three different seasons • Twice scored a career-high 28 points as a Net in 1980-81.

FG FG% 3FG 3FG% OFF DEF REB PTS AVG Yrs. AVE AVG T0 BL ST 422-648 8810 1449-2960 35-129 894 856 8 407 21.6 .490 .271 .651 489 902 1391 3.4 541 89 311 3355 8.2 PAIGE, MARCUS (Charlotte) Yrs. GP-GS MIN AVE FG FG% 3FG 3FG% FT FT% NFF DEF REB AVG PF Α TO RI ST PTS AVG

2-2 1.000

0

4

4 0.8 0

3

0 0

52 4 23

203

3.0

0

12 2.4

PERKINS, SAM (Dallas, L.A. Lakers, Seattle, Indiana)

5.6

4-14 286 2-8

.250

.201

28

Played 17 seasons in the NBA, third-longest tenure by a Tar Heel in NBA history • Played in the playoffs in 15 of 17 seasons and reached the NBA Finals on three different teams - the Lakers in 1991, Seattle in 1996 and Indiana in 2000 • 1985 All-Rookie Team • Ranks third in rebounds, sixth in blocks and eight in scoring in Dallas history • Is 25th in NBA history in games played • Played in 167 post-season games and had 1,861 playoff points and 936 rebounds • Averaged double figures in scoring in each of his first 13 seasons with a high of 16.5 ppg in 1991-92 with the Lakers • Made 849 three-pointers (never made more than 24 in his first nine seasons, then made 99, 136, 129 and 122 in his next four seasons) • Scored 22, 25 and 22 points in Games 1, 3 and 5 of the 1991 NBA Finals against Chicago and his former UNC teammate Michael Jordan • Career-high 45 points as a Maverick against Golden State on 4/12/90 • Had 31 points and a career-best 20 rebounds against Houston's Hakeem Olajuwon and Ralph Sampson on 12/12/85 • Scored 30 or more points eight times.

NFF DFF RFR Yrs. GP-GS MIN ΔVF FG FG% 3FG 3FG% FT FT% AVG ΤN RI ST PTS ΔVG 17 1286-757 36598 28.5 5498-11984 .459 849-2348 .362 3479-4292 .811 2324 5342 7666 6.0 3177 1975 1586 933 1586 15324 11.9

PHELPS, DERRICK (Sacramento)

68-0

3

GP-GS MIN AVE FG FG% 3FG 3FG% FT FT% **OFF** DEF REB AVG T0 BL ST PTS AVG Yrs. 3-0 5 1.7 0-1 .000 0-0 0-2 .000 0 0 0 0.0 3 0 0 0.0

PINSON, THEO (Brooklyn, N.Y Knicks)

Has played three seasons in the NBA with Brooklyn and New York • Scored in double figures four times in 2019-20 with a high of 12 vs. Charlotte • Career-high 19 points against New York on 1/25/19 • Averaged 20.7 points, 5.9 rebounds and 6.1 assists in the G League in 2018-19.

34-38

Yrs. GP-GS MIN AVE FG FG% 3FG 3FG% FT FT% OFF DEF REB AVG T0 BL ST PTS AVG 2020-21 1 0 17-0 34 2.0 1-9 .111 0-8 .000 0-0 0 5 5 0.3 1 0 2 0.1 27-134 54 78

.895

14

81

95 1.4

9.0 POPSON, DAVE (L.A. Clippers, Miami, Boston, Milwaukee)

GP-GS MIN 3FG 3FG% FT% OFF DEF REB AVG T0 BL ST PTS AVG Yrs. AVE FG% FG 41-0 196 4.8 32-79 .405 .000 34 13 20 6 1.9 0 - 112-16 .750 21 25 46 1.1 4 76

PREVIS, STEVE (ABA- Carolina Cougars)

610

FG FG% PTS 3FG 3FG% FT% OFF DEF REB AVG PF AVG Yrs. GP MIN AVE FT Α TO BL ST .125 30 147 4.9 23-60 .383 1-8 8-15 .533 6 8 14 0.5 26 24 13 55 1.8

REID, J.R. (Charlotte, San Antonio, New York, L.A. Lakers, Milwaukee, Cleveland)

71-237 .300

FT% **NFF** RFR GP-GS MIN AVE FG FG% 3FG 3FG% DFF AVG PF TΠ RI ST PTS AVG 672-297 15370 22.9 2168-4594 .472 5-37 .135 1339-1869 .716 1004 2377 3381 5.0 1977 639 947 264 514 5680 11 8.5

Played for six teams over eleven seasons • Named to the 1989-90 NBA All-Rookie team • Averaged a career high 11.3 points for Charlotte in 1990-91 season • Averaged double-figure scoring in three seasons • Scored a career-high 29 points twice • Averaged 8.4 rebounds for the Hornets as a rookie • Career-high 20 rebounds for Charlotte vs. Orlando on 11/14/89.

ROSENBLUTH, LENNIE (Philadelphia Warriors)

3FG 3FG% AVG PTS AVG GP MIN AVE FG FG% FT FT% OFF DEF REB PF Α T0 BL Yrs. 2 82 578 7.0 134-410 .327 74-113 .655 145 1.8 59 29 342 4.2

ROZIER	R, CLIFFORD) (Golde	n State,	Toronto, Min	nesota)															
Yrs.	GP-GS	MIN	AVE	FG	FG%	3FG	3FG%	FT	FT%	OFF	DEF	REB	AVG	PF	Α	T0	BL	ST	PTS	AVG
4	173-64	2984	17.2	350-705	.496	2-11	.182	125-269	.465	376	521	897	5.2	435	98	162	113	78	827	4.8
SALVAI	OORI, KEVI	N (Sacra	amento)																	
Yrs.	GP-GS	MIN	AVE	FG	FG%	3FG	3FG%	FT	FT%	OFF	DEF	REB	AVG	PF	Α	T0	BL	ST	PTS	AVG
2	39-0	241	6.2	13-46	.283	0-0	_	16-24	.667	11	34	45	1.2	29	13	17	24	2	42	1.1

SCOTT, CHARLIE (ABA- Virginia Squires; NBA- Phoenix, Boston, L.A. Lakers, Denver)

Inducted into the Naismith Basketball Hall of Fame in 2018 • Played in two ABA and three NBA All-Star Games, was the 1971 ABA Rookie of the Year, first-team All-ABA 1971, second-team All-ABA 1972 • Member of 1976 NBA champion Boston Celtics • Phoenix's all-time scoring leader at 24.8 points per game • Third in assists and fourth in scoring in the ABA in 1971, led the ABA in scoring (34.6 ppg) in 1972, fifth in the NBA in scoring (24.3) in 1975, sixth in NBA scoring (25.3) in 1973 • Averaged double figures in scoring in nine consecutive NBA seasons, including 25.3, 25.4 and 24.3 in his first three years in the league • Scored 30 or more points 66 times in the NBA, including seven 40-point games • NBA-best 44 points against Philadelphia on 12/19/73 • Scored 31 points in Game 6 as the Celtics clinched the 1976 Eastern Conference semifinals, then scored 25 points in Game 6 as Boston wrapped up the NBA Finals vs. Phoenix.

Yrs.	GP-GS	MIN	AVE	FG I	FG%	3FG	3FG%	FT	FT%	OFF	DEF	REB	AVG	PF	Α	T0	BL	ST	PTS	AVG
ABA-2	157	6246	39.8	1887-4139 .	456	45-175	.257	981-1265	.775	324	488	812	5.2	559	819	659	_	-	4800	30.6
NBA-9	560	19278	34.4	4113-9266 .4	444	2-11	.182	1809-2344	.772	_	-	2034	3.6	2059	2696	_	_	_	10037	17.9

SHAFFER, LEE (Syracuse, Philadelphia)

Played three seasons in the NBA, two for the Syracuse Nationals and one for Philadelphia • NBA All-Star in 1963 • Averaged a career high 18.6 points in 1962-63 • Averaged more than 13 points in all three seasons • Career-high 45 points for Syracuse Nationals against Cincinnati in the 1963 playoffs • Averaged 27.2 points per game for Syracuse Nationals in the 1963 post-season • Scored 30 or more points 32 times.

Yrs.	GP	MIN	AVE	FG FG%	3FG 3FG%	FT FT%	OFF	DEF	REB	AVG	PF	Α	T0	BL	ST	PTS	AVG
3	196	5498	28.1	1328-3160 .420		635-818 .776	_	_	1240	6.3	631	232	_	_	_	3291	16.8

SMITH, KENNY (Sacramento, Atlanta, Houston, Detroit, Orlando, Denver)

Member of 1994 and 1995 NBA champion Houston Rockets • Averaged 10.8 points in the post-season in each of those championship seasons • Scored 27 points in Game 1 and 25 points in Game 5 in the 1994 Western Conference Finals against John Stockton and Utah • Scored 11 points in the 90-84 win over the Knicks in Game 7 of the 1994 NBA Finals • Post-season best 32 points against the Jazz in Game 2 in the 1995 first round • Made seven three-pointers and scored 23 points against Orlando in Game 1 of the 1995 NBA Finals • 1988 NBA All-Rookie Team • Top 10 in three-point percentage three times and free throw percentage twice • Was 10th in assists in 1989 • Has the sixth-highest three-point percentage in NBA playoff history (.448) • Averaged double figures in scoring in each of his first seven seasons with a high of 17.7 in 1990-91 with Houston • Averaged seven or more assists three times with a high of 7.7 in 1988-89 with Sacramento • Career-high 41 points as a Rocket against the Lakers on 12/26/93 • Career-high 17 assists, also as a Rocket vs. the Lakers, on 3/31/92 • Scored 30 or more points 12 times, including the post-season • Had 10 or more assists 104 times, including post-season • Has the 10th-highest true shooting percentage in NBA history (.598).

FT FT% GP-GS MIN FG FG% 3FG 3FG% NFF DFF REB AVG PTS ΔVG Yrs. AVE 10 737-650 22213 30.1 3527-7352 .480 664-1665 .399 1679-2026 .829 281 1173 1454 2.0 1185 4073 1649 65 759 9397 12.8

STACKHOUSE, JERRY (Philadelphia, Detroit, Washington, Dallas, Milwaukee, Miami, Atlanta, Brooklyn)

Played 18 seasons in the NBA, the second-most by a Tar Heel • One of the top 100 scorers in NBA history • Scored 16,409 points (16.9 per game), grabbed 3,067 rebounds (3.2 rpg), made 988 three-pointers, had 3,240 assists, 869 steals and 437 blocks • Has the fourth-highest free throw percentage, sixth-most points and seventh-most assists by a Tar Heel in NBA history • Played in nine post-seasons and two NBA All-Star Games (2000, 2001) • Member of 1996 All-Rookie Team • Led the NBA in total points and free throws made in 2000 and 2001 • Second in the NBA in scoring (29.8) in 2001 and eighth in scoring (23.6) in 2000, fifth in the league in field goals and threes in 2001, top 10 in free throw percentage three times • Shot 82.2 percent from the free throw line • Averaged 20 or more points five times with a high of 29.8 as a Piston in 2000-01 • Career-high 57 points against Chicago on 4/3/01 • Scored 30 or more points 90 times (including post-season) with 40 or more 10 times.

 Yrs.
 GP-GS
 MIN
 AVE
 FG
 FG
 FG
 3FG
 3FG
 FT
 FT
 OFF
 DEF
 REB
 AVG
 PF
 A
 TO
 BL
 ST
 PTS
 AVG

 18
 970-564
 30222
 31.2
 5386-13182
 .409
 988-3202
 .309
 4649-5659
 .822
 926
 2141
 3067
 3.2
 1810
 3240
 2641
 437
 869
 16409
 16.9

WALLACE, RASHEED (Washington, Portland, Atlanta, Detroit, Boston, New York)

Retired after the 2013 season, his 16th in the NBA • First NBA player with 16,000 points, 7,000 rebounds and 1,000 assists, blocks, steals and three-point field goals • One of the top 100 scorers in NBA history with 16,006 points, the eighth-most by any Tar Heel • Teams reached the postseason in 15 of 16 seasons • Member of NBA champion Detroit Pistons in 2004 • All-Star in 2000, 2001, 2006 and 2008 • Averaged 13.0 points and 7.8 rebounds in the Pistons' NBA-title playoff run in 2004 • Had 26 points and 13 rebounds in Game 4 win over the Lakers in 2004 NBA Finals • Also played in the 2005 NBA Finals for Detroit vs. San Antonio (scored in double figures in five of seven games) and in 2010 with Boston vs. the Lakers (had 11 points and eight rebounds in Game 7) • Top 10 in the NBA in field goal percentage four times including third in 1997 • Averaged 10 or more points in each of his first 14 seasons with a high of 19.3 in 2001-02 and 19.2 in 2000-01 with Portland • Career-high 42 points as a Blazer against Denver on 2/20/01 • Made seven three-pointers at age 34 as a Piston against Milwaukee on 2/7/09.

Yrs. 16	GP-GS 1109-956	MIN 36243	AVE 32.7	FG 6320-13529	FG% .467	3FG 1086-3228	3FG% .336	FT 2280-3162	FT% .721	OFF 1578	DEF 5826	REB 7404	AVG 6.7	PF 3259	A 1994	T0 1693	BL 1460	ST 1090	PTS 16006	AVG 14.4
WASH	INGTON, DO	NALD (A	NBA- De	enver, Utah St	ars)															
Yrs.	GP	MIN	AVE	FG	FG%	3FG	3FG%	FT	FT%	OFF	DEF	REB	AVG	PF	Α	T0	BL	ST	PTS	AVG
ABA-2	56	496	8.9	91-201	.453	0-2	.000	38-56	.679	45	57	102	1.8	111	33	52	20	13	220	3.9
WEAR,	DAVID (Sa	crament	<u>(0)</u>																	
Yrs.	GP-GS	MIN	AVE	FG	FG%	3FG	3FG%	FT	FT%	OFF	DEF	REB	AVG	PF	Α	T0	BL	ST	PTS	AVG
1	2-0	7	3.5	0-2	.000	0-1	.000	0-0	-	2	0	2	1.0	1	1	0	0	0	0	0.0
WEAR,	TRAVIS (N	I.Y. Knicl	ks, Los	Angeles Lake	ers)															
Yrs.	GP-GS	MIN	AVE	FG	FG%	3FG	3FG%	FT	FT%	OFF	DEF	REB	AVG	PF	Α	T0	BL	ST	PTS	AVG
2018	17-0	228	13.4	25-72	.347	17-47	.362	8-8	1.000	0	38	38	2.2	30	7	6	5	4	75	75
2	68-1	900	13.2	109-281	.388	28-77	.364	28-34	.824	31	113	144	2.1	85	47	41	16	19	274	4.0

WENSTROM, MATT (Boston)

Yrs.	GP-GS	MIN	AVE	FG FG%	3FG 3FG%	FT FT%	OFF	DEF	REB	AVG	PF	Α	T0	BL	ST	PTS	AVG
1	11-0	37	3.4	6-10 .600	0-0 -	6-10 .600	6	6	12	1.1	7	0	4	2	0	18	1.6

WHITE, COBY (Chicago)

Averaged 14.2 points and 3.8 assists in two seasons with Chicago • The seventh pick in the 2019 NBA Draft by the Bulls • First Tar Heel drafted by Chicago since Michael Jordan in 1984 • Second on the Bulls in three-pointers and assists and third in scoring in 2020-21 • Shot 90.1 percent from the free throw line • Scored in double figures in 53 of 72 games with a career-high 36 vs. Sacramento on 1/6/21 • That was one of three 30-point games last season • Made a career-best eight threes against New Orleans • Earned second-team NBA All-Rookie honors in 2019-20 • Averaged 13.2 points and 2.0 three-pointers as a rookie • Scored in double figures 41 times with 30 or more three times and 20 or more 13 times (eight of the last nine games) • Averaged 26.1 points over the last nine games of his rookie season, including 33 vs. Phoenix, 33 vs. Washington and 35 vs. Oklahoma City in consecutive games in late February.

Yrs.	GP-GS	MIN	AVE	FG	FG%	3FG	3FG%	FT	FT%	OFF	DEF	REB	AVG	PF	Α	TO	BL	ST	PTS	AVG
2020-21	l 69-54	2156	31.2	375-902	.416	163-454	.359	128-142	.901	28	256	284	4.1	179	328	156	15	38	1041	15.1
2	134-55	3830	28.6	687-1694	406	296-830	357	230-271	849	56	458	514	3.8	296	503	265	21	87	1900	14.2

WILLIAMS, JAWAD (Cleveland)

Scored in double figures 13 times, including a career-high 17 points against New Jersey on 2/9/10.

Yrs.	GP-GS	MIN	AVE	FG	FG%	3FG	3FG%	FT	FT%	OFF	DEF	REB	AVG	PF	Α	TO	BL	ST	PTS	AVG
3	90-7	1153	12.8	127-344	369	45-144	.313	41-57	719	24	109	133	1.5	109	56	35	8	22	340	3.8

WILLIAMS, MARVIN (Atlanta, Utah, Charlotte, Milwaukee)

First NBA player to earn his college degree after playing just one season of college basketball • Retired after the 2019-20 season, his 15th in the NBA • Second pick in the 2005 NBA Draft (Atlanta) • Second-team All-Rookie in 2005-06 • Averaged 10.2 points in 1,072 games • Scored 10,965 points (career-best 1,185 in 2007-08 for Atlanta) • Averaged double figures in scoring in nine seasons with a career-best 14.8 ppg in 2008 • Career-high 152 three-pointers in 2016 with Charlotte and made 1,046 threes in his career • Also had career highs in rebounds (521) and blocked shots (77) in 2016 • Career scoring high of 33 points for Atlanta against Seattle in 2008 • An 80.8 percent career free throw shooter • Converted 80 percent or better from the line in nine of 15 seasons.

Yrs.	GP-GS	MIN	AVE	FG	FG%	3FG	3FG%	FT	FT%	OFF	DEF	REB	AVG	PF	Α	T0	BL	ST	PTS	AVG
2019-	20 58-1	1129	19.5	119-267	.446	56-156	.359	49-57	.860	30	153	183	4.4	103	60	33	30	36	343	5.9
15	1072-828	30159	28.1	3928-8872	.44310	046-2894	.361	2063-2554	.808	1276	4270	5546	5.2	2155	1373	1021	577	824	10965	10.2

WILLIAMS, SCOTT (Chicago, Philadelphia, Milwaukee, Denver, Phoenix, Dallas, Cleveland)

Won NBA championships with the Chicago Bulls in 1991, 1992 and 1993 • Played 15 seasons and totaled more than 3,000 points and rebounds • Averaged a season-high 7.6 points as a Bull in 1994 and a Milwaukee Buck in 2000 • Averaged 14.6 minutes in the 1992 post-season and 20.8 per game in the 1993 playoffs • Scored 12 points and had nine rebounds in Game 1 of the 1992 NBA Finals vs. Portland • Grabbed 10 rebounds in Game 1 and 14 boards in Game 3 of the 1993 NBA Finals vs. Phoenix • Career-high 24 points as a Buck vs. Chicago on 4/10/01 and 20 rebounds as a 76er against Golden State on 2/20/95.

Yrs.	GP-GS	MIN	AVE	FG	FG%	3FG	3FG%	FT	FT%	OFF	DEF	REB	AVG	PF	Α	TO	BL	ST	PTS	AVG
15	746-266	12220	16.4	1589-3402	.467	5-45	.111	642-890	.721	1281	2225	3506	4.7	1916	431	545	421	393	3825	5.1

WILLIAMS, SHAMMOND (Atlanta, Seattle, Boston, Denver, Orlando, New Orleans, L.A. Lakers)

Averaged a career-best 8.0 points in 2002-03 while splitting the season for Boston and Denver • Played in the postseason four times • Was third in the NBA in three-point percentage in 2001 (.459) • Career-high 28 points as a Sonic against the Lakers on 4/10/2000 • Scored 23 points in Game 1 and had 15 points and 10 assists in Game 2 against Utah in the 2000 Western Conference first round.

Yrs.	GP-GS	MIN	AVE	FG	FG%	3FG	3FG%	FT	FT%	OFF	DEF	REB	AVG	PF	Α	T0	BL	ST	PTS	AVG
7	325-28	5351	16.5	676-1684	.401	256-700	.366	284-356	.798	106	412	518	1.6	379	765	331	14	196	1892	5.8

WOLF, JOE (L.A. Clippers, Denver, Boston, Portland, Charlotte, Orlando, Milwaukee)

Played for seven teams over 11 years in the NBA • Career-high 7.6 points per game for the L.A. Clippers in 1987-88 and 5.4 rebounds for Denver during in 1990-91 • Career high 23 points for the Clippers against Washington on 11/25/87 • Career-high 16 rebounds for Denver against Houston on 4/5/1991.

Yrs.	GP-GS	MIN	AVE	FG FG	% 3FG	3FG%	FT FT%	OFF	DEF	REB	AVG	PF	Α	TO	BL	ST	PTS	AVG
11	592-127	9636	16.3	1068-2523 .42	3 18-110	.164	331-430 .770	595	1338	1933	3.3	1279	596	509	131	257	2485	4.2

WOOD, AL (Atlanta, San Diego, Seattle, Dallas)

Played for four different teams over six seasos in the NBA • Career-high 15.0 points for Seattle in 1984-85 • Averaged over 10 points per game in four of his six seasons • Scored over 1,000 points in 1983-84 and 1984-85 • Scored a career-high 35 points for Seattle against the Lakers on 4/12/85.

Yrs.	GP-GS	MIN	AVE	FG FG%	3FG	3FG%	FT	FT%	OFF	DEF	REB	AVG	PF	Α	TO	BL	ST	PTS	AVG
6	417-246	9939	23.8	1980-4254 .465	40-190	.211	902-1143	.789	459	803	1262	3.0	944	742	569	159	310	4902	11.8

WORTHY, JAMES (L.A. Lakers)

One of the greatest small forwards in NBA history • Member of the Naismith Basketball Hall of Fame • Named to the NBA's 50 Greatest Players in the 1990s and 75 Greatest in 2021 • Number 42 is retired by the Lakers • One of six players (all Hall of Famers) to win NBA Finals MVP and Final Four Most Outstanding Player honors (with Wilt Chamberlain, Magic Johnson, Hakeem Olajuwon, Isiah Thomas and Bill Walton) • Averaged 17.6 points and 5.1 rebounds and shot 52.1 percent from the floor in 12 seasons, all with the Lakers, after being picked No. 1 in 1982 NBA Draft • Won NBA championships in 1985, 1987 and 1988 • Played in seven consecutive NBA All-Star Games (1986-92) • Earned NBA Finals Most Valuable Player honors in 1988 after one of the greatest Game 7 performances in NBA history with 36 points, 16 rebounds and 10 assists vs. Detroit • Averaged 22.1 points in 1984 Finals loss against Boston (20 or more five times) and 23.7 points in 1985 NBA Finals when the Lakers beat Boston • In 1985, he scored 29, 33 and 28 points in the Lakers' wins in Games 3, 5 and 6 • Averaged 22.2 points in 34 NBA Finals games • Averaged double figure scoring in all 12 seasons with a high of 21.4 ppg in 1990-91 (one of three seasons with at least 20.0 points per game) • Scored 30 or more points 65 times, including 13 times in the post-season • Top two career scoring games came in the post-season – 40 points in Game 4 of the 1989 NBA Finals vs. Detroit and 39 vs. Seattle in Game 3 of the 1987 Western Conference Finals • Scored in double figures in each of his first 42 post-season games • Has the 11th-highest field goal percentage (.533) and 13th-most points (754) in NBA Finals history • Finished in the top 10 in field goal percentage five times and has the 15th-highest field goal percentage (eighth) and assists (ninth).

Yrs.	GP-GS	MIN	AVE	FG	FG%	3FG	3FG%	FT	FT%	OFF	DEF	REB	AVG	PF	Α	T0	BL	ST	PTS	AVG
12	926-717	30001	32.4	6878-13204	.521	117-486	.241	2447-3184	.769	1561	3147	4708	5.1	1975	2791	1859	624	1041	16320	17.6
Worthy	's NBA Plavo	offs Stats																		
Yrs.	GP-GS	MIN	AVE	FG	FG%	3FG	3FG%	FT	FT%	OFF	DEF	REB	AVG	PF	Α	TO	BL	ST	PTS	AVG
9	143-117	5297	37.0	1267-2329	.544	14-67	.209	474-652	.727	257	490	747	5.2	352	463	298	96	177	3022	21.1

WRIGHT, BRANDAN (Golden State, New Jersey, Dallas, Boston, Phoenix, Memphis, Houston)

Played in 428 games in 10 NBA seasons • Limited to 68 games from 2015-19 due to injury • Last played with Memphis (27 games) and Houston (one game in 2017-18 • Has the highest field goal percentage by a Tar Heel in NBA history at .607 (players with 1,000 or more field goals) • Averaged a career-high 9.1 points and 4.2 rebounds in 2014 with Dallas • Career scoring high is 25 for Golden State against Philadelphia.

Yrs. 10	GP-GS 428-62	MIN 6949	AVE 16.2	FG 1271-2095	FG% .607	3FG 0-12	3FG% .000	FT 434-644	FT% .674	OFF 586	DEF 974	REB 1560	AVG 3.6	PF 574	A 199	T0 202	BL 425	ST 198	PTS 2976	AVG 7.0
	•	_		Cougars, Sp					FT0/	055	DEE	DED	AV/0	DE		70	D.	C.T.	DTC	41/0
Yrs. 3	GP 157	MIN 1684	AVE 10.7	273-593	FG% .460	1-7	3FG% .143	FT 137-204	FT% .672	OFF 137	DEF 186	REB 323	AVG 2.1	PF 293	A 128	T0 181	BL —	91	PTS 684	AVG 4.4
YONAKO Yrs.	OR, RICH (GP-GS	San Ant	<u>onio)</u> AVE	FG	FG%	3FG	3FG%	FT	FT%	OFF	DEF	REB	AVG	PF	Α	то	BL	ST	PTS	AVG
1	10-0	70	7.0	14-26		0-0	_	5-7	.714	13	14	27	2.7	7	3	2	2	1	33	3.3

ZELLER, TYLER (Cleveland, Boston, Brooklyn, Milwaukee, Atlanta, Memphis, San Antonio)

Played eight seasons in the NBA • Averaged a career high 10.2 points with Boston in 2015 • Second-team All-Rookie selection in 2013 • Scored a career-high 26 vs. Philadelphia in 2015 and Milwaukee in 2016 • Career field goal percentage of .508.

Yrs.	GP-GS	MIN	AVE	FG	FG%	3FG	3FG%	FT	FT%	OFF	DEF	REB	AVG	PF	Α	T0	BL	ST	PTS	AVG
8	414-166	7254	17.5	1161-2284 .	.508	10-35	.286	541-708 .	.764	637	1183	1820	4.4	897	367	348	241	104	2873	6.9

Statistics are regular-season only except where noted



CAROLINA'S CAREER NBA STAT LEADERS

Regular-Season Stats Through 2020-21 italics denotes active player

Most Seasons Played

22 - Vince Carter (1998-2020) NBA record

18 - Jerry Stackhouse (1995-2013)

17 - Sam Perkins (1984-2001)

16 - Antawn Jamison (1998-2014)

16 - Rasheed Wallace (1995-2010, 2012-13)

15 - Marvin Williams (2005-20)

15 - Scott Williams (1990-2005)

15 - Michael Jordan (1984-1993, 1995-1998, 2001-2003)

15 - Walter Davis (1977-1992)

Most Seasons Played with One Team

13 - Michael Jordan, Chicago Bulls (1984-1993, 1995-98)

Most Seasons Played Entire Career with One Team

12 – James Worthy, Los Angeles Lakers (1983-1995)

Most Teams

9 - Wayne Ellington (Minnesota, Memphis, Cleveland, Dallas, Los Angeles Lakers, Brooklyn, Miami, Detroit, New York)

8 - Ed Davis (Toronto, Memphis, Los Angeles Lakers, Portland, Brooklyn, Utah, Minnesota, Cleveland)

8 - Vince Carter (Toronto, New Jersey, Orlando, Phoenix, Dallas, Memphis, Sacramento, Atlanta)

8 - Jerry Stackhouse (Philadelphia, Detroit, Washington, Dallas, Milwaukee, Miami, Atlanta, Brooklyn)

8 - Pete Chilcutt (Sacramento, Detroit, Houston, Vancouver, Utah, Cleveland, L.A. Clippers, Atlanta)

Most Points (10,000 or more)

32,292 - Michael Jordan

25,728 – Vince Carter

20,042 - Antawn Jamison

19,521 - Walter Davis

18,787 - Bob McAdoo 16,409 - Jerry Stackhouse

16,320 - James Worthy

16,006 - Rasheed Wallace

15,324 – Sam Perkins

13,626 - Billy Cunningham

10,965 - Marvin Williams

10,853 - Raymond Felton

10,389 - Brad Daugherty

Highest Scoring Average

30.1 - Michael Jordan

22.1 – Bob McAdoo

20.8 - Billy Cunningham

19.0 - Brad Daugherty 18.9 - Walter Davis

18.5 – Antawn Jamison

17.9 - Charlie Scott

17.6 - James Worthy

16.9 – Jerry Stackhouse

16.7 - Vince Carter

Most Rebounds

8157 - Antawn Jamison

8048 - Bob McAdoo

7666 - Sam Perkins

7404 - Rasheed Wallace

6672 - Michael Jordan

6638 - Billy Cunningham

6606 - Vince Carter

5546 - Marvin Williams 5227 – Brad Daugherty

4875 - Brendan Haywood



Hall of Famer Billy Cunningham is the only Tar Heel to average 20 points and 10 rebounds in an NBA career. Cunningham won NBA titles as a player and head coach as a member of the Philadelphia 76ers, where he played with Wilt Chamberlain and coached Julius Erving and Bobby Jones.

Highest Rebounding Average (min. 1,000 rebounds)

10.1 – Billy Cunningham

9.5 - Brad Daugherty

9.4 - Bob McAdoo

7.5 – Antawn Jamison

6.7 - Rasheed Wallace

6.6 - Ed Davis

6.3 - Lee Shaffer

6.2 - Michael Jordan

6.0 – Brendan Haywood

6.0 - Sam Perkins

Most Assists

5633 - Michael Jordan

5096 - Raymond Felton

4714 - Vince Carter 4073 - Kenny Smith

3878 - Walter Davis

3316 - Ty Lawson

3240 - Jerry Stackhouse

3083 - Phil Ford 2791 - James Worthy

2696 - Charlie Scott

Most Three-Point Field Goals

2290 - Vince Carter

1458 – Danny Green

1163 - Antawn Jamison

1132- Wayne Ellington

1086 - Rasheed Wallace 1046 - Marvin Williams

988 - Jerry Stackhouse

925 - Raymond Felton

860 - Harrison Barnes 849 - Sam Perkins

VINCE CARTER retired after an NBA record 22 seasons. His 2,290 three-pointers are sixth all-time and he is the 19th-leading scorer in NBA history with 25,728 points.

Highest Field Goal Percentage (min. 1,000 made field goals)

.607 - Brandan Wright (1271 of 2095)

.566 – Ed Davis (1762 of 3112)

.550 - Bobby Jones (3412 of 6199)

.540 - John Henson (1438 of 2661) .532 - Brad Daugherty (3823 of 7189)

.528 - Brendan Haywood (2110 of 3999)

.523 - Mitch Kupchak (2003 of 3832)

.521 - James Worthy (6878 of 13204) .511 - Walter Davis (8118 of 15871)

.508 - Tyler Zeller (1161 of 2284)

Highest Three-Point Percentage (min. 250 made 3FGs)

.441 - Hubert Davis (728 of 1651)

.401- Danny Green (1458 of 3637)

.399 - Kenny Smith (664 of 1665) .392 – Reggie Bullock (560 of 1428)

.382 – Wayne Ellington (1132 of 2964)

.377 - Harrison Barnes (860 of 2284)

.371 - Vince Carter (2290 of 6168)

.366 - Shammond Williams (256 of 700)

.362 - Sam Perkins (849 of 2348)

.361 - Marvin Williams (1046 of 2894)

.359 - Ty Lawson (473 of 1319)

Highest Free Throw Percentage (min. 1,000 made free throws)

.851 - Walter Davis (3128 of 3676)

.835 - Michael Jordan (7327 of 8772)

.829 - Kenny Smith (1679 of 2026) .822 - Jerry Stackhouse (4649 of 5659)

.820 - Phil Ford (1313 of 1602)

.811 - Sam Perkins (3479 of 4292)

.808 - Marvin Williams (2063 of 2554)

.800 - Harrison Barnes (1623 of 2029) .798 - Vince Carter (4852 of 6082)

.790 - Raymond Felton (1718 of 2175)




MEDIA GUIDE COVERS THROUGH THE YEARS




1956-57




1957-58




1958-59



1959-60 Frank McGuire



1960-61




1961-62



1962-63



1963-64



1964-65




1965-66




1966-67




1967-68



1968-69



1969-70



1970-71




1971-72



1972-73



1973-74



1974-75



1975-76



1976-77




1977-78




1978-79



1979-80




1980-81




1981-82



1982-83



1983-84




1984-85




1985-86



1986-87




1987-88






1989-90



1990-91




1991-92



1992-93




1993-94



1994-95




1995-96




1996-97




1997-98




1998-99




1999-2000




2000-01



2001-02



2002-03



2003-04











2004-05

2005-06

2006-07


2007-08


2008-09











2009-10

2010-11

2011-12

2012-13

2013-14











2014-15

2015-16

2016-17

2017-18

2018-19







2019-20

2020-21

2021-22



MEDIA INFORMATION

CREDENTIALS FOR CAROLINA HOME GAMES

Media seating in the Smith Center is located in section 212. Seats will be reserved in this order: media that regularly cover Carolina Basketball, the visiting team and na-tional media.

Please make credential requests online at SportsSystems.com/UNCBasketball Single-game requests should be made 10 days prior to a scheduled game.

All photo/TV passes will be issued on a game-by-game basis. There are no season photo/TV passes.

Approved credentials may be picked up at media will call at Smith Center Entrance D, which will open 90 minutes before the scheduled starting time. Entrance D is closest to the reserved parking lot behind the natatorium and the Smith Center/basketball offices.

All briefcases, computer bags and photo equipment are subject to search.

HEALTH & SAFETY

Acceptance of a credential acknowledges and assumes risks associated with Covid-19, and the bearer agrees not to use the credential in the event he or she is sick or symptomatic.

A mask must be worn always in the Smith Center. Media representatives must bring their own mask that fully covers their nose and mouth. We ask that you do not attend the game if you are experiencing any symptoms of Covid-19.

Hand sanitizer dispensers will be available throughout the arena.

Bottled water will be provided. There will not be a media meal, so media are permitted to bring food into the arena.

MEDIA WORK ROOM, MEDIA SEATING IN ARENA

The traditional media work room adjacent to the visiting team's locker room will be closed again this season. Upon entering the arena, media should proceed directly to their assigned seats in section 212 and plan to work there for the duration of their visit to the Smith Center.

PHOTO SPOTS/PHOTO WORKSPACE

Photo spots will be assigned. Credentials for photographers and videographers will be issued on a game-by-game basis and will be numbered to match the location on the floor from where they are assigned to shoot.

Workspace for photographers and videographers will be available behind the grandstand in Koury Natatorium, which is adjacent to the arena. The workspace is on the sidewalk level that runs between the arena and natatorium.

ARENA WiFi

Wireless internet access is available in the arena. Instructions for logging on will be emailed to credentialed media. Please do not publicize the network or password for WiFi access. Live stats are available at UNC.statbroadcast.com.

SMITH CENTER MEDIA PARKING

Media parking is located in the Bowles Lot on Skipper Bowles Drive, adjacent to Kenan-Flagler Business School. Most of the spaces are not reserved. Passes will be mailed or may picked up in advance from the Athletic Communications Office. Note: you must have the pass to access the media parking lot (you can't park first, then come get a parking pass).

GPS Directions: Skipper Bowles Lot, S-11, UNC campus (there is no street address number for this lot).

POSTGAME AVAILABILITY

Until further notice, all postgame interviews with Coach Davis and UNC players will continue to be done by Zoom. The interviews will be archived to GoHeels.com.

NON-GAMEDAY INTERVIEWS

Until further notice, all interviews will be conducted by Zoom or phone.

Throughout the season, Davis and players will be available via Zoom a day or two before select games. A schedule of these sessions will be posted in the media game notes.

Interview requests should be made through the athletic communications office. Contact Kirschner with interview requests for Coach Davis. Due to contractual obligations. Davis is unable to participate in live radio call-in shows.

Media should direct player interview requests to Matt Bowers (mattbowers@unc.edu, 919-619-7021). Player interviews typically occur before practice. Players are not available for interviews on game day or on non-practice days.

ACC MEDIA ZOOM

Beginning in January, Coach Davis will be available several Mondays for 10 minutes on the ACC media Zoom. Coaches do not participate if their teams play that evening, which UNC does on January 31, February 21 and February 28.

Coach Davis will be available at Noon on January 17 and 24 and February 7 and 14. On January 3 and 10 he will be on the Zoom conference at 12:10 p.m.

Media should contact the ACC for details to access the Zoom.

ONLINE & SOCIAL MEDIA

Carolina's official website is GoHeels.com, which features the media guide, record book, statistics, game notes, roster, schedule, archives and other information. Archived recordings of the weekly and postgame Zoom press conferences will be posted to the site. Follow the Tar Heels on Twitter and Instagram at @UNC_Basketball. A stats and notes Twitter feed is available at @UNCMBBStats

TAR HEEL SPORTS PROPERTIES

The Tar Heel Sports Network features play-by-play voice Jones Angell, analyst Eric Montross, host Dave Nathan and GoHeels.com columnist Adam Lucas. Angell is in his 11th year calling the action, while Montross, a two-time All-America and starting center for the 1993 NCAA champion Tar Heels, is in his 16th year on the broadcasts.

The network, led by general manager Chuck Schroeder, typically comes on the air one hour before the scheduled tip. A complete station list is available at GoHeels.com – follow the Multi-Media and Tar Heel Sports Network tabs.

Name (email, Twitter)

Jones Angell (jangell@unc.edu, @jonesangell)

Eric Montross (eric@ramsclub.com)

Dave Nathan (dnathan20@gmail.com, @davenathanonair)

Adam Lucas (alucas8293@gmail.com, @jadamlucas)

Angell hosts Hubert Davis Live!, Carolina Basketball's weekly radio call-in show, and the coach's weekly TV highlights show.

Angell and Lucas also host the Carolina Insider podcast (@carolina_pod). Check the game notes for a list of dates for the radio and TV shows.

VISITING RADIO

Radio rights-holders for opposing teams are located at the scorer's table adjacent to the visiting team bench. UNC provides an Ethernet line and one analog phone line for your use.

ATHLETIC COMMUNICATIONS OFFICE

The Athletic Communications office is located on the second level of the Media and Communications Center, which is adjacent to the Dean E. Smith Center. The mailing address is 380 Skipper Bowles Drive, Chapel Hill NC 27514.

Senior Associate AD (contact for Hubert Davis interviews)	Steve Kirschner
Direct Office Phone	(919) 962-7258
Cell Phone	(919) 475-2695
Email	stevekirschner@unc.edu
Associate Director (contact for player interviews)	Matt Bowers
Cell Phone	(919) 619-7021
Email	mattbowers@unc.edu
Office Manager/Media Will Call	Karen Sneed
Office Phone	(919) 962-2123

To Apply for Credentials	SportsSystems.com/UNCBasketball
Web Site	GoHeels.com
Carolina Basketball Twitter	@UNC_Basketball
Stats and Notes Twitter	@UNCMBBStats
Instagram	UNC_Basketball
YouTube	UNCTarHeelsAthletics

SID CONTACTS	NAME	PHONE	EMAIL	WEB	TEAM TWITTER
Appalachian State	Andrew Korba	828-457-1290	korbaam@appstate.edu	appstatesports.com	@AppStateMBB
Boston College	Mike Laprey	401-829-3747	lapreym@bc.edu	bceagles.com	@BCMBB
Brown	Curtis Stoychoff	401-863-9274	curtis_stoychoff@brown.edu	brownbears.com	@BrownBasketball
Clemson	Ben Winterrowd	630-862-8828	winterr@clemson.edu	clemsontigers.com	@ClemsonMBB
College of Charleston	RJ Layton	765-491-5348	laytonr@cofc.edu	cofcsports.com	@CofCBasketball
Duke	Mike DeGeorge	919-384-6601	michael.degeorge@duke.edu	goduke.com	@DukeMBB
Elizabeth City State	Shalyn Moore	252-335-3278	srmoore@ecsu.edu	ecsuvikings.com	@ECSU
Elon	Jamal Davis	336-278-6865	jdavis84@elon.edu	elonphoenix.com	@ElonMBasketball
Florida State	Chuck Walsh	850-694-2540	cwalsh@fsu.edu	seminoles.com	@fsuhoops
Furman	Jordan Caskey	864-294-3065	Jordan.Caskey@Furman.edu	furmanpaladins.com	@FurmanHoops
Georgia Tech	Mike Stamus	404-218-9723	mstamus@athletics.gatech.edu	ramblinwreck.com	@GTMBB
Louisville	Kenny Klein	502-599-7865	kenny.klein@louisville.edu	gocards.com	@LouisvilleMBB
Loyola (Md.)	Ryan Eigenbrode	410-617-2337	rceigenbrode@loyola.edu	loyolagreyhounds.com	@LoyolaMBB
Miami	Alex Schwartz	609-802-3674	alexschwartz@miami.edu	miamihurricanes.com	@CanesHoops
Michigan	Tom Wywrot		twywrot@umich.edu	mgoblue.com	@umichbball
North Carolina	Steve Kirschner	919-475-2695	stevekirschner@unc.edu	GoHeels.com	@UNC_Basketball
	Matt Bowers	919-619-7021	mattbowers@unc.edu		
UNC Asheville	Phil Marcello	828-250-2392	pmarcell@unca.edu	uncabulldogs.com	@UNCAvIMBB
NC State	Craig Hammel	317-292-0858	cwhamme2@ncsu.edu	gopack.com	@PackMensBball
Notre Dame	Alan Wasielewski	574-532-4167	awasiele@nd.edu	und.com	@NDmbb
Pittsburgh	Matt Plizga	919-812-0882	mplizga@athletics.pitt.edu	pittsburghpanthers.com	@Pitt_MBB
Purdue	Chris Forman	765-494-3201	cforman@purdue.edu	purduesports.com	@BoilerBall
Syracuse	Pete Moore	315-952-5011	pimoore@syr.edu	cuse.com	@Cuse_MBB
Tennessee	Tom Satkowiak	865-974-7501	tomsid@tennessee.edu	utsports.com	@Vol_Hoops
UCLA	Alex Timiraos	310-206-0524	atimiraos@athletics.ucla.edu	uclabruins.com	@UCLAMBB
Villanova	Mike Sheridan	610-519-4145	michael.sheridan@villanova.edu	villanova.com	@NovaMBB
Virginia	Erich Bacher	720-318-5538	bacher@virginia.edu	virginiasports.com	@UVaMensHoops
Virginia Tech	Lance Dozier	507-993-1898	lance17@vt.edu	hokiesports.com	@HokiesMBB
Wake Forest	Lucy Berres	309-696-8835	berresl@wfu.edu	godeacs.com	@WakeMBB
ACC	Andy Fledderjohann	434-906-0075	afledder@theacc.org	theacc.com	@accmbb
			a		
NCAA	Jenn Rodgers	317-917-6222	jrodgers@ncaa.org	ncaa.org	@ncaamarchmadness

UNC Stats: https://goheels.com/sports/mens-basketball

ACC Stats: https://theacc.com/stats.aspx?path=mbball&year=2021
NCAA Stats: https://stats.ncaa.org/rankings?sport_code=MBB&division=1

COVERING THE TAR HEELS	NAME (TWITTER)	INTERNET	MEDIA TWITTER
ACC Network	Wes Durham (@WesDurham), Mark Packer (@MarkPacker)		@accnetwork
Associated Press	Aaron Beard (@aaronbeardap)	ap.org	@AP_Sports
The Athletic	Brendan Marks (@BrendanRMarks)	theathletic.com	@TheAthleticCBB
Bladen Journal	Alan Wooten (@alanwooten19)	bladenjournal.com	@BladenJournal
# Burlington Times-News/	Adam Smith (@adam_smithTN)	thetimesnews.com	@thetimesnews
USA Today Network			
Carolina Blitz	Vashti Hurt	carolinablitz.com	@keepblitzin
CBS 17 (Triangle)	Chris Clark (cclark@cbs17.com), Todd Gibson(@ToddGibsonWNCN)	cbs17.com	@wncn
Chapelboro.com/WCHL	Art Chansky, Michael Koh (michaelkoh@wchl.com)	chapelboro.com	@WCHLChapelboro
Charlotte Observer	C.L. Brown (@clbrownhoops), Luke DeCock (@LukeDeCock)	charlotteobserver.com	@OBSPORTS
Daily Tar Heel	PJ Morales	dailytarheel.com	@dthsports
Durham Herald-Sun	C.L. Brown (@clbrownhoops), Luke DeCock	heraldsun.com	@TheHerald_Sun
GoHeels.com	Adam Lucas (@jadamlucas)	GoHeels.com	@GoHeels
Greensboro News & Record	Joe Sirera (@JoeSireraNR), Eddie Wooten (@EddieWootenNR)	Greensboro.com	@NewsandRecord
Inside Carolina	Greg Barnes, Ross Martin (@RossMartin_IC)	247sports.com/college/north-carolina	@InsideCarolina
l <u></u>	Gregory Hall (@gregoryhall_), Ben Sherman		
LaCeiba Media	Ernest Gallo	laceibamediagroup.org	
NC News Network	Josh Graham (@JoshGrahamRadio)		@SportsHubTriad
North State Journal	Brett Friedlander (@BrettFriedland1), Shawn Krest (@shawnkrest)	nsjonline.com	@nsjnews
Raleigh News and Observer	C.L. Brown (@clbrownhoops), Luke DeCock	newsobserver.com	@newsobserver
South Boston News & Record	Tripp Hufstettler, Mike Sosna	thenewsrecord.com	
Spectrum (TV)	Mike Toper (@MikeToper1), J.B. Ricks (@JB_Ricks)	spectrumlocalnews.com/nc/triangle-sandhills	@SpecNews1RDU
Sports Shop (Triangle radio)	Errol Reese, Jasmyne Fritz (@thegirlfritz)	thesportsshopradio.com	@TheErrollReese
Tar Heel Illustrated	Andrew Jones, Jacob Turner (@JacobTurnerTHI)	northcarolina.rivals.com	@HeelIllustrated
Tar Heel Tribune	R.L. Bynum (@RL_Bynum)	TarHeelTribune.com	@RL_Bynum
WCTI (ABC, New Bern)	Brian North (@BrianNorth4)	wcti12.com	
WFMY (CBS, Triad)	Brian Hall (@bhallwfmy)	wfmynews2.com	@WFMY
Winston-Salem Journal	Ethan Joyce (@EthanJoyceWSJ)	journalnow.com	@JournalNow
WNCT (CBS, Greenville)	Brian Bailey (@bbaileywnct)	wnct.com	@wnct9
WRAL (NBC, Triangle)	Chris Lea (@chrisleaTV), Kacy Hintz (@WRALKacyHintz),	wral.com	@WRAL
	Pat Welter (pwelter@wral.com)		
WRAL.com/99.9 the Fan	Adam Gold (@AGoldFan), Joe Giglio (@jwgiglio)	wralsportsfan.com	@WRALSportsFan
(Triangle web/radio)	Lauren Brownlow (@lebrownlow), Joe Ovies (@joeovies)		
WTVD (ABC Triangle)	Joe Mazur (@joemazurABC11)	abcll.com	@ABC11_WTVD

[#] The USA Today Network includes the Asheboro Courier-Tribune, Asheville Citizen-Times, Burlington Times-News, Fayetteville Observer, Gaston Gazette, Hendersonville Times-News, Jacksonville Daily News, Kinston Free Press, Lexington Dispatch, New Bern Sun Journal, Shelby Star and Wilmington Star-News

SELECT NATIONAL MEDIA (Twitter): Andrea Adelson, ESPN (@aadelsonESPN), Cory Alexander, ACC Network (@CoryAlexanderVA), Paul Biancardi, ESPN (@PaulBiancardi), Jay Bilas, ESPN (@JayBilas), Jeff Borzello, ESPN (@jeffborzello), Doris Burke, ESPN (@hyedb), Jordan Cornette, ACC Network (@jordancornette), Jon Crispin, ESPN), Rob Dauster, Field of 68 Media (@RobDauster), Rece Davis, ESPN (@ReceDavis), Seth Davis, The Athletic (@SethDavisHoops), Mike DeCourcy, Sporting News (@tsnmike), Jimmy Dykes, ESPN (@CoachJimmyDykes), John Feinstein, Washington Post (@JFeinsteinBooks), Pat Forde, Sports Illustrated (@ByPatForde), Fran Fraschilla, ESPN (@franfraschilla), Katie George, ACC Network (@Katie_GeorgeO5), Jeff Goodman, Stadium (@GoodmanHoops), Seth Greenberg, ESPN (@SethOnHoops), Brian Hamilton, The Athletic (@_Brian_Hamilton), Bryan Ives, ESPN research (@awaytoworthy), Andy Katz, NCAA.com (@TheAndyKatz), Mike Lopresti, NCAA.com (LoprestiSports), Myron Medcalf, ESPN (@MedcalfByESPN), Matt Norlander, CBS (@MattNorlander), Dana O'Neil, The Athletic (@DanaONeilWriter), Gary Parrish, CBS (@GaryParrishCBS), Ken Pomeroy, KenPom.com (@kenpomeroy), Jon Rothstein, CBS (@JonRothstein), Dan Shulman, ESPN (@DShulman_ESPN), Pete Thamel, Yahoo! (@PeteThamel), Dick Vitale, ESPN (@DickieV), Brooke Weisbrod, ESPN (@BrookeWeisbrod), Dick Weiss, BlueStar Media (@HoopsWeiss), Dan Wetzel, Yahoo! (@DanWetzel), Shammond Williams, Carolina Conversation (@shammondwillia2)



2021-22 PHOTO ROSTER





0 – ANTHONY HARRIS 6-4, 195, R-So., G Woodbridge, Va.



1 – LEAKY BLACK 6-8, 200, Sr., G/F Concord, N.C.



2 - CALEB LOVE 6-4, 195, So., G St. Louis, Mo.



3 - DONTREZ STYLES 6-6, 210, Fr., G/F Kinston, N.C.



4 – RJ DAVIS 6-0, 175, So., G White Plains, N.Y.



5 – ARMANDO BACOT 6-10, 240, Jr., F/C Richmond, Va.



11 – D'MARCO DUNN 6-4, 185, Fr., G Tucson, Ariz.



13 – DAWSON GARCIA 6-11, 235, So., F Prior Lake, Minn.



14 - PUFF JOHNSON 6-8, 205, So., G Moon Township, Pa.



6-3, 185, So., G Greensboro, N.C.



22 – JUSTIN MCKOY 6-8, 220, Jr., F Raleigh, N.C.



24 - KERWIN WALTON 6-5, 210, So., G Hopkins, Minn.



25 – CREIGHTON LEBO 6-1, 170, So., G Greenville, N.C.



30 – JACKSON WATKINS 6-0, 170, So., G Richmond, Va.



34 - DUWE FARRIS 6-6, 215, Jr., F Charlotte, N.C.



35 – RYAN McADOO 6-5, 210, R-Sr., F Boca Raton, Fla.



45 – BRADY MANEK 6-9, 230, Gr., F Harrah, Okla.



HUBERT DAVIS Head Coach



BRAD FREDERICK Assistant Coach



JEFF LEBO Assistant Coach



SEAN MAY Assistant Coach



ERIC HOOTS
Director of Operations



JACKIE MANUEL Director of Team & Player Development



PAT SULLIVAN Director of Recruiting



JONAS SAHRATIAN
Director of Strength
& Conditioning



DOUG HALVERSON Athletics Trainer



BRANDON ROBINSON Graduate Manager



KIERSTEN STEINBACHER Graduate Manager