

2022 MEDIA GUIDE

TRIPLE-A AFFILIATE OF THE ATLA<u>NTA BRAVES</u>



TARI F OF CONTENTS

ΤΕΔΜ ΙΝΕΟΡΜΑΤΙΟΝ

The Story Behind the Stripers	2
Ownership and Front Office	
Stripers Celebrities	
Coolray Field	
Broadcast/Media Information.	
Xolos de Gwinnett	
2022 Schedule	
ZUZZ GOTIEGUIE	Dack Gover
2022 COACHES AND POTENTIAL PLAYERS	
Manager Matt Tuiasosopo	14-15
Pitching Coach Mike Maroth	
Hitting Coach Carlos Mendez	
Coach Wigberto Nevarez	
Coach Devon Travis	
Training Staff	
Potential Players.	
2021 IN REVIEW	
Final Standings & Leaders	
Final Gwinnett Statistics	
Season Highs & Lows: Team	102
Season Highs & Lows: Individual	103
Record & Monthly Breakdown	
Team Hitting & Pitching Breakdown	105-107
Transactions	108-109
Game-by-Game Results	110-112
Notes	112-114
TEAM HISTORY	
Atlanta Crackers	
Richmond Braves	
Gwinnett Braves/Stripers	
First & Last Time it Happened	119
Single-Game & Individual Records	
Single-Season Highs & Lows	
Single-Season Top 10's	
Individual Career Leaders	126-127
Year-by-Year Hitting	128-129
Year-by-Year Pitching	130-131
Year-by-Year Fielding	132
Opening Day Lineups	133-134
All-Time Roster	135-138
All-Time Managers & Coaches	139
Award Winners	140-142
From Gwinnett to "The Show"	143
Hall of Famers	144
Retired Numbers	
ATLANTA BRAVES ORGANIZATION Atlanta Braves Overview	146 140
Executives & Baseball Operations Staff	
2021 Minor League Recap	151
Braves Minor League Affiliates	152-153
Draft Results & Top Prospects	155
THE INTERNATIONAL LEAGUE	
International League Map & Overview	157
Opponents	158-167

MEDIA GUIDE PR	RODUCTION STAFF
Managing Editor	Dave Lezotte
Research	Dave Lezotte, Bailey Knight Nick Gosen
Front/Back Cover Design	Nick Gosen
	Jamie Spaar

Entire contents © 2022 Gwinnett Stripers Baseball Club. All Rights Reserved.

The Official Media Guide of the 2022 Gwinnett Stripers is printed under permission of the Gwinnett Stripers Baseball Club.

Reproduction in part or whole in any form without the express written

Reproduction in part or whole in any form without the express written permission of the Gwinnett Stripers Baseball Club is strictly prohibited.

THE STORY BEHIND THE STRIPERS



Pictured: Mike Soroka delivers a pitch during Gwinnett's first home game as the Stripers on April 12, 2018 vs. Rochester. (Karl L. Moore)

On December 8, 2017, the Gwinnett Baseball Club unveiled its new name, logos and uniforms to the public. Following nine seasons as the Gwinnett Braves, the Triple-A International League team announced it would now be known as the Gwinnett Stripers.

The Stripers are the very first unique team identity for an Atlanta Braves-owned Minor League Baseball franchise. The name honors the outdoor traditions of Gwinnett County, including year-round striped bass fishing on nearby Lake Lanier.

The Stripers name was chosen following a six-month creative process that included input from the Atlanta Braves, sports marketing firm Brandiose, and submissions from the fans. A total of 4,024 submissions and over 900 different names were sent in by fans during a "Name the Team" contest in May 2017, and a selection committee narrowed the entries down to six finalists in July 2017: Big Mouths, Buttons, Gobblers, Hush Puppies, Lambchops and Sweet Teas.

With help from a public online vote, the selection committee initially decided on Big Mouths. In the process of developing the logos and uniforms, however, it was determined that the Big Mouths moniker was not fitting with the ultimate vision of the team. Further discussion and development resulted in a change to the Stripers, a name that was included in the fan submissions but was not one of the six finalists.

With Big Mouths and Stripers both considered winners of the "Name the Team" contest, and each name submitted by multiple fans, the team randomly selected one fan from each group to receive two 2018 season tickets. Patrick Kelly of Decatur, GA (Big Mouths) and Jay Andrews of Sugar Hill, GA (Stripers) were each selected.

The Stripers logos are both fresh and traditional, featuring the team's new main color of "Striper Green" paired alongside the familiar Braves Navy and Red. The Stripers are the first professional sports team to use this color combination.

HOME CAP LOGO

ROAD CAP LOGO



ALTERNATE CAP LOGO





GWINNETT STRIPERS BAS	SEBALL CLUB
Ownership	Diamond Baseball Holdings (Since 2022)
Affiliation	
Ballpark	
Mailing Address	
Shipping/GPS Address	2500 Buford Drive, Lawrenceville, GA 30043
Telephone (Main Directory)	678.277.0300
Telephone (Tickets)	678.277.0340
Web Site	www.gostripers.com
E-Mail	stripersinfo@braves.com
Twitter	@GoStripers
Facebook	Facebook.com/GoStripers
Instagram	@GoStripers
TikTok	
YouTube	YouTube.com/GwinnettStripers
FRONT OFFICE ST	TAFF
MANAGEMENT Vice President and General Manager	Erin McCormick
TICKET SALES	
Senior Director of Ticket Sales	
Ticket Sales Manager	
Ticket Operations Coordinator	
Ticket Sales Intern	
Ticket Operations Intern	
CORPORATE PARTNERSHIPS	
Manager of Corporate Partnerships	
Partnership Services Coordinator	
Corporate Partnerships Intern	Christopher Baird
STADIUM OPERATIONS Senior Director of Operations	Pyon Staltanhara
Facilities Maintenance Engineer	
Special Event Operations Coordinator	
Director of Sports Turf Management	
Sports Turf Coordinator	
Stadium Operations Intern	
Sports Turf Trainee	Lawson Baweija
OFFICE OPERATIONS Office Manager	Tyra Williams
	yıa vviillanıc
COMMUNICATIONS AND MARKETING Media Relations Manager and Broadcaster	Dava Lazatta
Creative Services Manager	
Marketing Manager	
Community Relations and Mascot Coordinator	
Media Relations Intern	Bailey Knight
Digital Marketing Intern	
Graphic Design and Video Production Intern	Nina Hardin
TEAM STORE Team Store Coordinator	
PROFESSIONAL SPORTS CATERING Director of Operations	
Director of Operations Head Chef	

Staff list as of March 30, 2022.

Full bios and email addresses for all staff members can be found online at GoStripers.com.

STRIPERS OWNERSHIP



Diamond Baseball Holdings is a subsidiary of Endeavor, the global sports and entertainment company. DBH was formed in 2021 to support, promote, and enhance Minor League Baseball through professional management, best practices, innovation, and investment.

For more information, visit DiamondBaseballHoldings.com.

DBH teams include the Gwinnett Stripers, Mississippi Braves (AA), Rome Braves (High-A), and Augusta GreenJackets (Single-A) of the Atlanta Braves organization, plus the Iowa Cubs (Triple-A, Chicago

Cubs), Memphis Redbirds (Triple-A, St. Louis Cardinals), Scranton/Wilkes-Barre RailRiders (Triple-A, New York Yankees), Oklahoma City Dodgers (Triple-A, Los Angeles Dodgers), Hudson Valley Renegades (High-A, New York Yankees), and San Jose Giants (Single-A, San Francisco Giants).

About Endeavor: Endeavor is a global sports and entertainment company, home to the world's most dynamic and engaging storytellers, brands, live events, and experiences. The company is comprised of industry leaders including entertainment agency WME; sports, fashion, events, and media company IMG; and premier mixed martial arts organization UFC. The Endeavor network specializes in talent representation, sports operations and advisory, event and experiences management, media production and distribution, and experimental marketing and brand licensing.



PETER B. FREUND - CEO

Peter B. Freund is the CEO of Diamond Baseball Holdings. Prior to joining DBH, Freund consulted with the Office of the Commissioner of Baseball, on the transition of Major League Baseball's licensed affiliates while spearheading the formation of the MLB Draft League.

Freund is a minority owner of the New York Yankees and has owned and operated MiLB teams for more than a decade, including the Memphis Redbirds (Triple-A Cardinals), Scranton/Wilkes-Barre RailRiders (Triple-A Yankees), Charleston RiverDogs (Class-A Rays) and Williamsport Crosscutters (MLB Draft League). In 2017, his company, Trinity Sports Holdings, was named Ballpark Digest's Sports Organization of the Year after hosting the first annual MLB Little League Classic[™] in Williamsport, PA and executing a successful team rebranding and stadium renovation of AutoZone Park in Memphis, TN.

Freund received his Bachelor of Arts degree from Dartmouth College in Hanover, NH. He is the Chair of the Board of Trustees of the Rippowam Cisqua School in Bedford, NY, a coeducational independent day school for grades pre-kindergarten through nine.



PAT BATTLE - EXECUTIVE CHAIRMAN

Pat Battle is the Executive Chairman of Diamond Baseball Holdings. Battle brings extensive experience across sports and entertainment marketing, media, and technology.

Battle currently serves as the Chairman of the Board of Learfield the leading collegiate athletic department representation company, applying decades of experience in sports marketing. He also serves as an advisor to Endeavor across multiple companies. He spent several years running The Collegiate Licensing Company (CLC), which sold to IMG (Endeavor-owned) in 2007, and today (as Learfield) operates the multimedia rights, licensing, ticketing, web publishing, and national sales businesses for more than 200 colleges and universities around the country.

Battle also serves on the company boards for Acuity Brands (NYSE: AYI) and Master-Craft (NASDAQ: MCFT) and is the managing partner for Stillwater Family Holdings, LLC, which he formed to invest in sports and entertainment marketing, media, and technology, and East End Partners, LP, which invests in real estate, sports and fitness, and medical technology.

STRIPERS EXECUTIVE MANAGEMENT



ERIN McCORMICK - VICE PRESIDENT & GENERAL MANAGER

Erin embarks on her first season as the Gwinnett Stripers' Vice President and General Manager, named the fourth GM in team history on October 1, 2021. She previously served as Gwinnett's Assistant General Manager from December 2018 through September 2021.


In her three seasons with the Stripers, she has assisted in all facets of the club's operation, directly overseeing all advertising, sponsorship implementation, ballpark entertainment, digital and social media, media relations, community relations, and merchandise.

In McCormick's first season in 2019, the Stripers increased their attendance over the previous year for the first time since 2011, a 16,387 increase that ranked fifth-highest in the 14-team International League. That season also saw the team make national headlines with the "Beat the Fridge Race" at Coolray Field, a promotion that went viral on social media and earned Gwinnett a Minor League Baseball Golden Bobblehead Award for "Best In-Game Promotion."

With 15 years of Minor League Baseball experience, Erin previously spent one season with the Birmingham Barons (Double-A, Chicago White Sox), three seasons with the Sacramento River Cats (Triple-A, San Francisco Giants), five seasons with the Memphis Redbirds (Triple-A, St. Louis Cardinals), two seasons with the Northwest Arkansas Naturals (Double-A, Kansas City Royals) and two seasons in her native Corpus Christi with the Hooks (Double-A, Houston Astros).

Erin graduated from Trinity University in San Antonio with degrees in both Business Administration (Marketing) and Communications, and with minors in Communication Management and History.

Erin also serves with the Junior League of Gwinnett & North Fulton Counties, as a Lector at Mary Our Queen Catholic Church, as a mentor for Trinity University students, on the Atlanta Braves Diversity, Equity, & Inclusion Committee, and as a member of WISE (Women in Sports & Events). She resides with her husband, Corey, and their hound dog, Ike (Eisenhower) in Peachtree Corners.



Pictured: Erin McCormick (center) and the Gwinnett Stripers' Front Office Staff pose with the Commissioner's Trophy presented to the 2021 World Series Champion Atlanta Braves.

STRIPERS CELEBRITIES



CHOPPER THE GROUNDHOG - MASCOT

Birthdate: September 15, 2008 Birthplace: Gwinnett County, GA

Height: 6-8 Weight: 21,000 wood chips

Bats: Switch Throws: Far

Favorite Song: "All-Star" by Smash Mouth

Favorite Movie: Groundhog Day

Favorite Food: All of it

Special Skills: Hot dog eating contests, water balloon fights, chucking wood

Chopper is a descendant of the famed groundhog General Beauregard Lee, Georgia's foremost weather prognosticator. He is a loyal and mischievous groundhog with a love for baseball, food, and Gwinnett. He is protective of his friends and family but always ready to have fun. He never backs down from a challenge and is always happy to lend a hand. Chopper can be found cheering on the Stripers at Coolray Field, making appearances around Georgia, making Tik Toks, and taking naps in the dugout. He loves messing with his friends, throwing down on the dance floor, taking pictures with fans, and eating popcorn. Chopper aspires to one day host his own food show.

Follow Chopper on Instagram, Twitter, and TikTok @stripersmascot





THE FRIDGE - IN-GAME RACER & ENTERTAINER

Star of the Cutwater Spirits™ "Beat The Fridge Race," The Fridge has been racing fans around the warning track at Coolray Field since 2019, becoming a fan favorite and a viral sensation as he "hustles" his opponents.

They think he's a slow, lumbering fat man, but once they pass him, The Fridge turns on the jets and makes them regret ever starting the race.

In 2019, The Fridge won two different prestigious accolades from Minor League Baseball: the Golden Bobblehead Award for "Best In-Game Promotion or Event" and a MiLBY Award for "Best In-Game Fun."

The Fridge can be seen at all Friday and Saturday games at Coolray Field as he looks to become the fastest fat man in the game.

STRIPERS CELEBRITIES - REEL IT IN RELAY

Back by popular demand, Academy Sports + Outdoors are the presenting partner of the "Reel It In Relay" at Coolray Field. Racing around the infield and into your hearts are the trio of Bateman, Barb, and Bobster! Each Thursday, Friday, Saturday, and Sunday game (barring weather), these three fishing-themed mascots will make their way around their way around the field in an entertaining race to crown a winner. Pick your favorite each night and see if you have an eye for speed!



RATEMAN

Birthdate: October 21, 2020 **Birthplace:** Lake Lanier

Favorite Song: "Inchworm" by Danny Kaye

Favorite Movie: Dune

Favorite Food: Dead and decayed plant material Special Skills: Soil aficionado, fluent in Italian, tunneling

Heroes: Jeff the giant subway worm from Men in Black II, Alaskan Bull Worm, sand-

worm from Beetlejuice



RARR

Birthdate: June 18, 2020 Birthplace: Georgia

Favorite Song: "Barbie Girl" by Aqua

Favorite Movie: Hook Favorite Food: Fish

Special Skills: Rippin' lips and taken names, SASS, strong moral compass

Heroes: Barbra Streisand, Barbara Walters, Barbara Ann



BOBSTER

Birthdate: April 17, 2020 Birthplace: Gwinnett County

Favorite Song: "Proud Mary (Rollin' on the River)" by Creedence Clearwater

Reviva

Favorite Movie: What About Bob

Favorite Food: Anything round, especially donuts

Special Skills: Twerking, rolling, chilling

Heroes: The Fridge



COOLRAY FIELD



Originally known as Gwinnett Stadium, Coolray Field has been the home of the Gwinnett Braves/Stripers since the start of the 2009 season. The state-of-the-art facility was completed in a mere nine months following its groundbreaking ceremony in June 2008. The Gwinnett Braves welcomed a sellout crowd of 10,427 for the first game in the stadium's history, April 17, 2009 vs. the Norfolk Tides.

Renamed "Coolray Field" thanks to a partnership with Coolray Heating & Cooling in 2010, the ballpark is known for combining the amenities of a Major League stadium alongside the family-friendly conveniences and up-close action of a Minor League stadium.

The Home Plate Club and 18 Luxury Suites offer a first-class experience each and every night, while chairback seating complete with cupholders throughout the stadium ensures that every seat is truly the best in the house. Coolray Field can entertain large groups in several areas, including "The Cove" (1st Base Picnic Area), the "1st Base Dock" and "3rd Base Dock" (Party Decks), the "Left Field Landing" and the "Team of the Night/Birthday Zone." A 50-foot-by-40-foot video board in right-center field and a 6-foot-by-42-foot auxiliary board along the left-field wall keep fans informed and entertained throughout the game.

For a Stadium Map and full A-to-Z guide on all Coolray Field policies and procedures, visit GoStripers.com.

COOLRAY FIELD FACTS	ļ
Stadium Capacity	10,427
All-Time Regular-Season Baseball Attendance (through 2021)	3,344,188
All-Time Regular-Season Baseball Openings (through 2021)	817
Home to Left	335 ft.
Home to Left-Center	375 ft.
Home to Center	400 ft.
Home to Right-Center	375 ft.
Home to Right	335 ft.

COOLRAY FIELD FIRSTS First Game......April 17, 2009 (Norfolk 7, Gwinnett 4) First Win April 20, 2009 (Gwinnett 5, Durham 2) First Pitch...... Charlie Morton (GWN) to Justin Christian (NOR) First Run......Steve Torrealba (NOR, 1st inning, 4/17/09) First RBI.....Nolan Reimold (NOR, 1st inning, 4/17/09) First Home Run Barbaro Canizares (GWN, 5th inning, 4/17/09) First Gwinnett Batter...... Gregor Blanco (4/17/09) First Gwinnett Hit Brandon Jones (1st inning double, 4/17/09) First Gwinnett Run......Gregor Blanco (5th inning, 4/17/09) First Gwinnett RBI Brandon Jones (5th inning double, 4/17/09)

TOP 15 ATTENDANCES IN COOLRAY FIELD HISTORY			
	DATE	ATT.	
1.	4/3/12 (EXHIB)*	10,568	
2.	4/17/09 vs. NOR	10,427	
3.	7/4/09 vs. NOR	10,427	
4.	7/4/11 vs. DUR	10,226	
5.	7/25/09 vs. LHV	10,151	
6.	7/4/14 vs. DUR	10,145	
7.	8/15/09 vs. PAW	10,099	
8.	8/22/09 vs. CLT	10,046	
9.	8/30/13 vs. DUR	10,017	
10.	4/18/09 vs. NOR	10,013	
11.	4/25/09 vs. CLT	10,002	
12.	7/4/17 vs. NOR	9,992	
13.	7/4/18 vs. NOR	9,972	
14.	8/27/11 vs. NOR	9,887	
15.	7/4/15 vs. CLT	9,788	
	*Atlanta Braves All-St Future Stars Exhibition		

COOLRAY FIELD GROUND RULES

- 1. Any ball that hits above the yellow line at the top of the outfield fence will be considered a home run.
- 2. The tarp resting on the first base warning track is in play unless a ball becomes lodged between the tarp and the stadium wall. At that point, the ball will be considered dead.
- 3. Any ball batted or thrown into either dugout will be considered dead.
- 4. All other official baseball rules apply.

COOLRAY FIELD



THE MAGNOLIA TREE

Coolray Field features a unique homage to the history of Minor League Baseball in Atlanta. A Magnolia Tree (pictured left), planted prior to the park's opening in 2009, stands next to the center field concession stand behind the batter's eye.

The tree continues a tradition started by the Atlanta Crackers — Atlanta's first professional baseball team — in 1924. The team's home, Spiller Field (later renamed Ponce de Leon Park) was constructed around a Magnolia Tree that remained in the outfield. The tree stood in playable ground (balls landing in the tree remained in play) until the outfield wall was moved in roughly 50 feet in 1947.



THE VIEWS AT COOLRAY FIELD (RIGHT FIELD)

Completed in 2015, The Views at Coolray Field is a luxury apartment complex featuring one and two-bedroom units with balconies providing fantastic views of the ballpark. Residents can also watch the game outdoors at the infinity pool.

For more information, visit theviewsatcoolray.com.



THE FIELDHOUSE (LEFT FIELD)

Completed in 2021, The Fieldhouse is a "live, work, play" development featuring stylish studio, one, and two-bedroom apartments, plus office, retail and restaurant space. Amenities include a club game room, rooftop lounge, two viewing platforms overlooking the stadium, expansive pool deck with views of the field, yoga studio, fitness center, private offices, and more.

For more information, visit thefieldhouseapts.com.



COOLRAY FIELD HOSTS 2012 ATLANTA BRAVES FUTURE STARS GAME

For the first time ever, Coolray Field hosted the Atlanta Braves Major League club in an exhibition game on April 3, 2012. The "Braves All-Stars vs. Future Stars Game" showcased the big league club against a group of organizational stars headed by Hall of Fame manager Bobby Cox (pictured below).

A rain-shortened eight-inning game saw the Braves clip the prospects 4-3 in front of a Coolray Field record crowd of 10,568. Among the highlights of the game were a towering solo home run by Dan Uggla and a game-winning pinch-hit RBI double by Duluth, GA's own Brian McCann (pictured left).



GWINNETT STRIPERS ON THE AIR

All Stripers games air live on **MyCountry993.com**, the streaming home of My Country 99.3 WCON-FM. Live broadcasts are also available via the **TuneIn App**, just search for "My Country 99.3 WCON."

Live video streams of each Stripers game, home and road, can be viewed via paid subscription to **MiLB.TV**.





ALL-TIME GWINNETT BROADCAST AFFILIATES			
	RADIO		TELEVISION
2014 2015-19			Comcast Sports SouthMeTV (WSB-TV)



DAVE LEZOTTE - BROADCASTER / MEDIA RELATIONS MANAGER

Dave enters his 11th season with the Gwinnett Stripers in 2022, his second as the "Voice of the Stripers" on MyCountry993.com. He has been the team's Media Relations Manager since joining the club in November 2011, and previously served as the No. 2 broadcaster from 2013-19.

On the air with Gwinnett, Dave has called the club's playoff-clinching wins and resulting Governors' Cup Playoff runs in both 2016 and 2019. He also served as the color analyst during Gwinnett television broadcasts from 2013-14.

Prior to joining Gwinnett, he spent six years as the Director of Broadcasting and Media Relations for the Clinton LumberKings (Class-A, Texas Rangers/Seattle Mariners) from 2006-11. While there, he handled play-by-play for the 2009 Midwest League All-Star Game and the 2010 Midwest League Championship Series.

Dave's baseball career spans 21 seasons dating back to 2000, when he got his start as a member of the Milwaukee Brewers Grounds Crew. He went on to work parts of eight seasons at Milwaukee County Stadium (2000) and Miller Park (2001-07), eventually moving up to the press box as the research intern for Brewers Baseball on Fox Sports North (2003-05). He briefly rejoined the Brewers as a Ticket Sales Representative in the fall of 2007.

A native of Oak Creek, Wis., Dave is a 2005 graduate of the University of Wisconsin-Oshkosh. He now resides in Dacula, Ga. with wife Jane and daughters Coralie and Genevieve

ALL-TIME GWINNETT RADIO BROADCASTERS				
PLAY-BY-PLAY		NO. 2 BROA	DCASTERS & ANALYSTS	
2009-19 2021-Current		2013-19	Judd Hickinbotham Dave Lezotte Nick Green	

ALL-TIME GWINNETT TELEVISION BROADCASTERS				
PLAY-BY-	PLAY	AN	ALYSTS	
2009	Josh Caray	2009-12	Brian Jordan	
2010-14	Mike Morgan	2013-14	Dave Lezotte	
2014 (Select Games)	Van Farl Wright			

MEDIA CENTER

All media regulations (subject to change throughout the season) and day-of-game information (stat packs, game notes, etc.) will be available at **GoStripers.com/media**.

CVAUNINIET	TOTOLOGO	MEDIA DEL	ATIONIO	DEDADTMENT
GWINNE	ISIRIPERS	MEDIA REL	AHUNS	DEPARTMENT

Media Relations Manager	Dave Lezotte (dave.lezotte@braves.com, 678-277-0320)
Media Relations Intern	Bailey Knight (bailey.knight@braves.com, 678-277-0357)

GWINNETT STRIPERS PRE-GAME SCHEDULE*							
	12:05 PM Game						
Stripers Batting:	Until 10:15 AM	Until 11:15 AM	Until 4:15 PM	Until 5:15 PM			
Visitors Batting:	10:15-11:00	11:15-12:00	4:15-5:00	5:15-6:00			
Visitors Infield:	11:05-11:20	12:05-12:20	5:05-5:20	6:05-6:20			
Field Prep:	11:20-12:00	12:20-1:00	5:20-6:00	6:20-7:00			

*ALL TIMES SUBJECT TO CHANGE

LOCAL MEDIA OUTLETS

NEWSPAPERS

Gwinnett Daily Post

Sports Editor: Will Hammock 725 Old Norcross Road Lawrenceville, GA 30045 Phone: 770-963-9205 Web: gwinnettdailypost.com Twitter: @GDPsports

Atlanta Journal Constitution

Sports Editor: Chris Vivlamore 223 Perimeter Center Pkwy Atlanta, GA 30346 Phone: 404-526-7003 Web: ajc.com Twitter: @AJCsports

RADIO

My Country 99.3 WCON-FM

Habersham Broadcasting Co. 540 North Main Street Cornelia, GA 30531 Phone: 706-778-2241 Web: habershambroadcasting.com Twitter: @MyCountry993

Sports Radio 680 The Fan

800 Battery Avenue SE #400 Atlanta, GA 30339 Phone: 404-995-5554 Web: 680thefan.com Twitter: @680_The_Fan

92.9 The Game

1201 Peachtree Street #800 Atlanta, GA 30361 Phone: 404-898-8900

Web: atlanta.cbslocal.com/category/sports Twitter: @929TheGame

TELEVISION

WAGA-TV FOX 5 Atlanta (FOX)

1551 Briarcliff Road NE Atlanta, GA 30306 Phone: 404-898-0100 Web: fox5atlanta.com Twitter: FOX5Sports

WSB-TV Atlanta (ABC)

1601 West Peachtree St. NE Atlanta, GA 30309 Phone: 404-897-7000 Web: wsbtv.com Twitter: @WSBTVsports

WXIA-TV 11Alive Atlanta (NBC)

One Monroe Place NE Atlanta, GA 30324 Phone: 404-892-1611 Web: 11alive.com Twitter: @11AliveSports

WGCL-TV CBS 46 Atlanta (CBS)

425 14th Street NW Atlanta, GA 30318 Phone: 404-327-3200 Web: cbs46.com Twitter: @CBS46Sports

WKTB-CD Telemundo Atlanta

4675 River Green Parkway Duluth, GA 30096 Phone: 770-497-0076 Web: telemundoatlanta.com Twitter: @telemundoatl

WUVG-TV Univision Atlanta

3350 Peachtree Road, Suite 1250 Atlanta, GA 30326 Phone: 404-926-2300

Web: univision.com/local/atlanta-wuvg
Twitter: @univision34ATL

[^]Both teams do not typically take Batting Practice prior to 12:05 PM and 1:05 PM games

XOLOS DE GWINNETT



Pictured: Huascar Ynoa pitches during the first-ever Xolos de Gwinnett game on May 23, 2019 (Matthew Caldwell).

For the third season, the Gwinnett Stripers will transform into the Xolos de Gwinnett as part of Minor League Baseball's Copa de la Diversión initiative. "Copa de la Diversión" is a season-long event series specifically designed to embrace the culture and values that resonate most with participating teams' local U.S.

Hispanic/Latino communities.

Gwinnett County is home to a thriving Hispanic community of nearly 200,000, the majority of which are of Mexican descent. Our Copa de la Diversión identity launched in 2019 honors an icon of Mexican culture, the Xolo, or Mexican hairless dog.

Xolos (pronounced "SHO-lows"), short for Xoloitzcuintli, are the National Dog of Mexico. The breed has existed for over 3,000 years, dating back to the Aztec empire when they were revered as guardians and protectors. Modern-day Xolos are known for intelligence, loyalty, and athleticism, traits that our team personifies every game at Coolray Field.

For more information, visit

XOLOSDEGWINNETT.COM



2022 XOLOS DE GWINNETT DATES

4/13 vs. NAS 4/27 vs. NOR 5/4 vs. CLT 5/5 vs. CLT 5/18 vs. MEM 6/1 vs. LOU 6/15 vs. IND 7/6 vs. CLT 7/27 vs. JAX 8/31 vs. JAX 9/14 vs. DUR



STRIPERS FIELD STAFF

Matt Tuiasosopo returns for his second year as the Stripers' manager in 2022 after leading the club to a 71-58 record in 2021,

Gwinnett's fourth straight 70-win season.



MATTTUIASOSOPO - MANAGER

B/T: Right / Right

BORN: 5/10/86 in Bellevue, WA (Opening Day Age: 35)

RESIDES: Cumming, GA

SEASON WITH STRIPERS: 2nd (Since 2021)

SEASON WITH BRAVES ORGANIZATION: 4th (Since 2019)

MANAGERIAL SEASON: 3rd (Since 2019)

TUIASOSOPO'S CAREER NOTES

- Overview: Enters his second season as manager of the Stripers in 2022 ... Named the seventh manager in Gwinnett history on 3/30/21, making him the first former Gwinnett player to manage the club (played OF/1B from 2016-17).
- In 2021: Guided the Stripers to a 71-58 record (.550) and a third-place finish in the Triple-A East Southeast Division ... On 5/4 at Charlotte, officially became the youngest manager in Gwinnett history (34 years, 11 months, 25 days), surpassing Dave Brundage (44 years, 6 months, 4 days on 4/9/09 at Charlotte) ... From 7/8-9/21, his Stripers owned the best record in Triple-A Baseball, going 45-19 (.703) in 64 games.
- In 2020: Was set to manage Class-A Rome for a second straight year, but the season was cancelled by the COVID-19 pandemic in March ... Assigned to the coaching staff for the Atlanta Braves Alternate Training Site at Coolray Field.
- In 2019: Made his coaching and managerial debut with Class-A Rome, earning Atlanta's Bobby Cox Award for the top manager in the Braves minor league system ... Led the R-Braves to a 65-74 record (.468) and a fifth-place finish in the South Atlantic League Southern Division.
- Playing Career: Selected by Seattle in the third round (93rd overall) out of Woodinville High School (WA) in 2004, he went on to play 14 professional seasons in the Mariners (2004-11), New York Mets (2012), Detroit Tigers (2013), Toronto Blue Jays (2014), Chicago White Sox (2014-15), and Atlanta Braves (2016-17) organizations ... Spent one season with New Britain of the independent Atlantic League in 2018.
- With Gwinnett: As a member of the G-Braves from 2016-17, batted .221 with 27 doubles, one triple, 19 home runs, 84 runs, and 73 RBI in 178 games ... Was a member of Gwinnett's IL South Division championship club in 2016 and played in three playoff games (.000, 0-for-11, 2 R) ... Made the lone pitching appearance of his career on 7/20/17 vs. Indianapolis (1.0 IP, 0 H, 0 R, 1 BB, 2 SO) ... Earned the G-Braves' Community Service Award for 2017.

- MLB Career: Played 155 games over five seasons with Seattle (2008-10), Detroit (2013), and Atlanta (2016), batting .206 with 12 home runs and 45 RBIs ... Debuted with the Mariners on 9/5/08 vs. the New York Yankees and notched his first MLB hit (double of Andy Pettitte) ... Hit his first MLB home run on 9/27/09 at Toronto (solo, off Brian Tallet) ... Had a career-high five RBI with Detroit on 4/26/13 vs. Atlanta (2-for-4, 3-run HR off Anthony Varvaro).
- MiLB Accolades: Midwest League Midseason and Postseason All-Star (2005) ... Southern League Midseason All-Star (2007) ... Arizona Fall League Player of the Week (11/5/07) ... Baseball America Triple-A All-Star (2008).
- Personal: Resides in Cumming, GA with wife Abi and their three sons Josiah, Haven, and Malaki ... Is the son of former NFL defensive lineman Manu Tuiasosopo, who was Seattle's first-round pick out of UCLA in 1979, played for both the Seahawks (1979-83) and San Francisco 49ers (1984-86) and won Super Bowl XIX ... Is the brother of former NFL quarterback Marques Tuiasosopo, who was Oakland's second-round pick out of Washington in 2001 and played for the Raiders (2001-06, 2008) and New York Jets (2007) before going into college coaching.

TUIASOSOPO'S MANAGERIAL CAREER						
YEAR	CLUB	MLB ORG.	LEAGUE	RECORD	PCT.	FINISH
2019	Rome Braves (A)	Atlanta Braves	South Atlantic	65-74	.468	5th
2021	Gwinnett Stripers (AAA)	Atlanta Braves	Triple-A East	71-58	.550	3rd
*Playoff A	*Playoff Appearance Overall Record: 136-132 .507					

	GWII	NNETT MANAG	ERS (2009-CURRENT)		
MANAGER	DATE OF DEBUT	RESULT	AGE AT DEBUT	TOTAL RECORD	PLAYOFFS
Dave Brundage	4/9/09 at CLT	W, 9-1	44 years, 6 months, 4 days	293-281 (.510)	1
Randy Ready	4/5/13 vs. CLT	W, 5-4	53 years, 2 months, 29 days	60-84 (.417)	
Brian Snitker	4/3/14 at DUR	L, 6-7	58 years, 5 months, 17 days	161-164 (.495)	
John Moses	5/17/16 vs. DUR (Interim) 6/14/16 at LHV (Full-Time)	L, 3-5 L, 6-7	58 years, 9 months, 9 days	36-45 (.444)	1
Rick Albert	5/19/16 vs. CLT	L, 6-8	65 years, 4 months, 19 days	10-13 (.435)	
Damon Berryhill	4/6/17 vs. DUR	L, 8-10	53 years, 4 months, 4 days	221-199 (.527)	1
Matt Tuiasosopo	5/4/21 at CLT	W, 10-9 (12)	34 years, 11 months, 25 days	71-58 (.550)	

				TUIAS	OSOP	O'S PL	AYING	CAREE	R						
YEAR	CLUB	AVG	G	AB	R	Н	2B	3B	HR	RBI	BB	so	SB	OBP	SLG
2004	AZL Mariners (Rk)	.412	20	68	18	28	5	2	4	12	13	14	1	.528	.721
	Everett (SS-A)	.248	29	101	18	25	6	1	2	14	10	36	4	.336	.386
2005	Wisconsin (A)	.276	107	409	72	113	21	3	6	45	44	96	8	.359	.386
2006	Inland Empire (Adv-A)	.306	59	232	31	71	14	0	1	34	14	58	5	.359	.379
	San Antonio (AA)	.185	62	216	16	40	4	0	1	10	20	64	2	.259	.218
2007	West Tenn (AA)	.260	129	446	74	116	27	5	9	57	76	113	4	.371	.404
2008	Tacoma (AAA)	.281	111	437	87	123	32	2	13	73	47	104	4	.364	.453
	SEATTLE (MLB)	.159	14	44	1	7	2	1	0	2	2	16	0	.213	.250
2009	AZL Mariners (Rk)	.407	9	27	9	11	0	0	1	3	4	6	0	.500	.519
	Tacoma (AAA)	.261	59	226	43	59	15	0	11	35	36	83	3	.368	.473
	SEATTLE (MLB)	.227	7	22	2	5	1	0	1	2	2	5	0	.280	.409
2010	Tacoma (AAA)	.252	38	143	26	36	6	0	5	21	32	35	2	.392	.399
	SEATTLE (MLB)	.173	50	127	12	22	5	0	4	11	9	49	0	.234	.307
2011	Tacoma (AAA)	.226	116	439	73	99	20	6	14	77	75	132	11	.341	.394
2012	Buffalo (AAA)	.242	131	418	47	101	14	0	12	57	51	117	3	.329	.361
2013	Toledo (AAA)	.400	2	5	3	2	1	0	0	0	2	2	0	.625	.600
	DETROIT (MLB)	.244	81	164	26	40	7	0	7	30	25	57	0	.351	.415
2014	Buffalo (AAA)	.206	59	214	17	44	8	0	2	18	25	64	1	.289	.271
	Charlotte (AAA)	.277	63	195	42	54	10	0	11	32	46	56	0	.424	.497
2015	Charlotte (AAA)	.230	103	356	50	82	21	1	18	52	57	123	3	.344	.447
2016	Gwinnett (AAA)	.246	64	211	33	52	17	0	11	28	32	71	0	.351	.483
	ATLANTA (MLB)	.000	3	3	0	0	0	0	0	0	0	1	0	.000	.000
2017	Gwinnett (AAA)	.207	114	363	51	75	10	1	8	45	55	139	1	.317	.306
	eague Totals:	.251	1275	4506	710	1131	231	21	129	613	639	1313	52	.352	.397
Major L	eague Totals:	.206	155	360	41	74	15	1	12	45	38	128	0	.288	.353



Pictured: Tuiasosopo played 178 games with Gwinnett from 2016-17, batting .221 with 19 home runs and 73 RBI (Left: Karl L Moore, Right: Chris Roughgarden).



Pictured: Tuiasosopo congratulates Johan Camargo on winning Gwinnett's Most Valuable Player Award for 2021 (Will Fagan).



MIKE MAROTH - PITCHING COACH

B/T: Left / Left

BORN: 8/17/77 in Orlando, FL (Opening Day Age: 54)

RESIDES: Winter Garden, FL

SEASON WITH STRIPERS: 3rd (Since 2019)

SEASON WITH BRAVES ORGANIZATION: 7th (Since 2016)

COACHING SEASON: 11th (Since 2012)


MAROTH'S CAREER NOTES

- Overview: Enters his third season with the Stripers in 2022 ... Named the fifth pitching coach in Gwinnett history on 1/2/19.
- In 2021: Guided the Stripers' pitching staff to top five finishes in the Triple-A East in complete games (T-1st, 3), ERA (3rd, 3.72), WHIP (3rd, 1.25), BAA (4th, .230), and shutouts (T-4th, 9) ... His staff included Triple-A Baseball's ERA and strikeout champion Kyle Wright (3.02 ERA, 137 strikeouts).
- In 2020: With the MiLB season cancelled, served as a
 pitching coach at the Atlanta Braves Alternate Training
 Site in Gwinnett.
- In 2019: His Stripers pitching staff led the International League in ERA (4.29), WHIP (1.35), fewest runs allowed (641), fewest earned runs allowed (580), and fewest home runs allowed (134) ... Under his guidance, Bryse Wilson became the first Gwinnett pitcher to lead the IL in ERA (3.42) and WHIP (1.21), and Kyle Wright led the IL in wins (11).
- Atlanta Career: Joined the Braves organization in September 2015 ... Spent two seasons as the minor league pitching rehabilitation coordinator (2016-17) ... Served as Advanced-A Florida's pitching coach in 2018.
- <u>2012-15:</u> Prior to joining Atlanta, spent four seasons as a pitching coach in the Detroit Tigers system, including three years with Advanced-A Lakeland (2012-14) and one year with Triple-A Toledo (2015).

- <u>Professional Career:</u> Selected by the Boston Red Sox in the third round of the 1998 Amateur Draft out of the University of Central Florida ... Pitched for five different organizations during a 13-year career, including the Red Sox (1998-99), Detroit Tigers (1999-2007), St. Louis Cardinals (2007), Kansas City Royals (2008), and Minnesota Twins (2010).
- MLB Career: Had a six-year Major League career with the Tigers (2002-07) and Cardinals (2007), going 50-67 with a 5.05 ERA over 161 games (150 starts) ... Won a career-best 14 games with Detroit in 2015.
- Winter League: Pitched for Mayaguez of the Puerto Rican Winter League in the 2009-10 and 2010-11 offseasons
- <u>Personal:</u> Mike and his wife Brooke reside in Winter Garden, FL with their four children: Nolan, Tate, Kettie, and Cohen.

		MAROTH'S COACHING CARE	ER	
YEAR(S)	POSITION	CLUB	MLB ORG.	LEAGUE
2012-14	Pitching Coach	Lakeland Flying Tigers (Adv-A)	Detroit Tigers	Florida State
2015	Pitching Coach	Toledo Mud Hens (AAA)	Detroit Tigers	International
2016-17	Minor League Pitching I	Rehab Coordinator	Atlanta Braves	
2018	Pitching Coach	Florida Fire Frogs (Adv-A)	Atlanta Braves	Florida State
2019-	Pitching Coach	Gwinnett Stripers (AAA)	Atlanta Braves	International / Triple-A East

	MAROTH'S PLAYING CAREER														
YEAR	CLUB	W-L	ERA	G	GS	CG	SHO	sv	IP	Н	R	ER	HR	ВВ	so
1998	GCL Red Sox (Rk)	1-1	0.00	4	2	0	0	0/0	12.2	9	3	0	0	2	14
	Lowell (SS-A)	2-3	2.90	6	6	0	0	0/0	31.0	22	13	10	1	13	34
1999	Sarasota (Adv-A)	11-6	4.04	20	19	0	0	0/0	111.1	124	65	50	3	35	64
	Lakeland (Adv-A)	2-1	3.24	3	3	0	0	0/0	16.2	18	7	6	1	7	11
	Jacksonville (AA)	1-2	4.79	4	4	0	0	0/0	20.2	27	15	11	2	7	10
2000	Jacksonville (AA)	9-14	3.94	27	26	2	1	0/0	164.1	176	79	72	14	58	85
2001	Toledo (AAA)	7-10	4.65	24	23	0	0	0/0	131.2	158	80	68	11	50	63
2002	Toledo (AAA)	8-1	2.82	11	11	1	0	0/0	73.1	53	25	23	7	22	51
	DETROIT (MLB)	6-10	4.48	21	21	0	0	0/0	128.2	136	68	64	7	36	58
2003	DETROIT (MLB)	9-21	5.73	33	33	1	0	0/0	193.1	231	131	123	34	50	87
2004	DETROIT (MLB)	11-13	4.31	33	33	2	1	0/0	217.0	244	112	104	25	59	108
2005	DETROIT (MLB)	14-14	4.74	34	34	0	0	0/0	209.0	235	123	110	30	51	115
2006	Toledo (AAA)	3-0	4.50	4	4	0	0	0/0	20.0	18	10	10	4	4	11
	DETROIT (MLB)	5-2	4.19	13	9	0	0	0/0	53.2	64	26	25	11	16	24
2007	DETROIT (MLB)	5-2	5.06	13	13	0	0	0/0	78.1	97	47	44	15	33	28
	Memphis (AAA)	1-0	8.31	2	1	0	0	0/0	4.1	5	4	4	1	3	4
	ST. LOUIS (MLB)	0-5	10.66	14	7	0	0	0/0	38.0	71	56	45	11	17	23
2008	Omaha (AAA)	0-2	12.91	3	3	0	0	0/0	7.2	12	12	11	3	5	4
2009	Did Not Play														
2010	Rochester (AAA)	0-2	1.64	3	3	0	0	0/0	11.0	12	8	2	2	3	11
	GCL Twins (Rk)	0-0	0.00	1	0	0	0	0/0	1.2	1	0	0	0	0	2
	eague Totals:	45-42	3.96	112	105	3	1	0/0	606.1	635	321	267	49	209	364
Major L	eague Totals:	50-67	5.05	161	150	3	1	0/0	918.0	1078	563	515	133	262	443



CARLOS MENDEZ - HITTING COACH

B/T: Right / Right

BORN: 6/18/74 in Caracas, Venezuela (Opening Day Age: 47)

RESIDES: Wilmington, DE

SEASON WITH STRIPERS: 2nd (Since 2021)

SEASON WITH BRAVES ORGANIZATION: 15th (Since 2008)

COACHING SEASON: 15th (Since 2008)

MENDEZ'S CAREER NOTES

- Overview: Enters his second official season with the Stripers in 2022 ... Named the fifth hitting coach in Gwinnett history on 1/31/20.
- In 2021: In his Triple-A coaching debut, his Stripers offense finished sixth in the Triple-A East in home runs (164), the second-most ever by an Atlanta Triple-A affiliate (trailing the 2019 club's record 200 homers).
- In 2020: With the MiLB season cancelled, served as a hitting coach at the Atlanta Braves Alternate Training Site in Gwinnett.
- In 2019: In his second season with Double-A Mississippi, oversaw the development of 20-year-old outfielders Cristian Pache and Drew Waters, the top two Braves prospects according to MLB.com at season's end ... Under his guidance, Pache earned Southern League Postseason All-Star honors, while Waters won the Southern League batting title (.319) and became the first M-Braves player ever to win league MVP.
- Coaching Career: Has spent his entire coaching career in the Atlanta system, serving as a hitting coach with eight different clubs across five levels including rookie-level Danville (2008-10, 2014), Class-A Rome (2011-12), rookie-level GCL Braves (2013), Advanced-A Lynchburg (2014), Advanced-A Carolina (2015-16), Advanced-A Florida (2017), Double-A Mississippi (2018-19), and Triple-A Gwinnett (2021-current).

- Professional Career: Signed as a non-drafted free agent by Kansas City in 1991, he batted .296 in 1,423 minor league games across 16 seasons as a first baseman and designated hitter with the Royals. Detroit Tigers, Oakland Athletics, Baltimore Orioles, and Braves organizations.
 - With Richmond: Spent his last three seasons (2005-07) playing for Gwinnett's predecessor, the Richmond Braves ... In 2006, was selected as an International League Midseason All-Star after batting .304 (11 2B, 3 HR, 17 R, 37 RBI) in 66 first-half games ... Was part of Richmond's Governors Cup championship club in 2007, hitting .226 (1 2B, 1 HR, 1 R, 4 RBI) in nine playoff games ... Blasted a solo homer in the title-clinching game on 9/15 vs. Durham (2-for-4, 2 RBI).
- MLB Career: Made his Major League debut with Baltimore in 2003 and played 26 games over parts of four months with the Orioles, batting .222.
- Personal: Carlos and his wife Cortney have two children, Carlos Jr. and Tatiana ... They reside in Wilmington, DE.

		MENDEZ'S COACHING CA	REER	
YEAR(S)	POSITION	CLUB	MLB ORG.	LEAGUE
2008-10	Hitting Coach	Danville Braves (Rk)	Atlanta Braves	Appalachian
2011-12	Hitting Coach	Rome Braves (A)	Atlanta Braves	South Atlantic
2013	Hitting Coach	GCL Braves (Rk)	Atlanta Braves	Gulf Coast
2014	Hitting Coach	Danville Braves (Rk)	Atlanta Braves	Appalachian
2014	Hitting Coach	Lynchburg HillCats (Adv-A)	Atlanta Braves	Carolina
2015-16	Hitting Coach	Carolina Mudcats (Adv-A)	Atlanta Braves	Carolina
2017	Hitting Coach	Florida Fire Frogs (Adv-A)	Atlanta Braves	Florida State
2018-19	Hitting Coach	Mississippi Braves (AA)	Atlanta Braves	Southern
2020-	Hitting Coach	Gwinnett Stripers (AAA)	Atlanta Braves	International / Triple-A East
		MENDEZ'S DI AVING CAR	EED	

				ME	IDEZ*	PLAY	NG CA	KEEK							
YEAR	CLUB	AVG	G	AB	R	Н	2B	3B	HR	RBI	вв	so	SB	ОВР	SLG
1992	GCL Royals (Rk)	.305	49	200	34	61	16	1	3	33	8	13	2	.333	.440
1993	GCL Royals (Rk)	.313	50	163	18	51	10	0	4	27	4	15	6	.329	.448
1994	Rockford (A)	.355	104	363	45	129	26	2	5	51	13	50	0	.382	.479
1995	Wilmington (Adv-A)	.273	107	396	46	108	19	2	7	61	18	36	0	.301	.384
1996	Wilmington (Adv-A)	.293	109	406	40	119	25	3	4	59	22	39	3	.329	.399
1997	Wichita (AA)	.325	129	507	72	165	32	1	12	90	19	43	4	.346	.464
1998	Omaha (AAA)	.272	50	173	23	47	13	0	2	18	10	24	3	.312	.382
	Wichita (AA)	.319	52	207	37	66	14	0	9	39	7	20	4	.333	.517
1999	Omaha (AAA)	.280	84	293	38	82	25	0	10	37	6	32	4	.291	.468
2000	Toledo (AAA)	.289	100	374	49	108	21	0	19	72	12	37	0	.311	.497
2001	Toledo (AAA)	.246	102	398	45	98	27	1	18	76	9	53	0	.268	.455
2002	Sacramento (AAA)	.324	103	404	58	131	26	1	12	74	12	52	3	.348	.483
2003	BALTIMORE (MLB)	.222	26	45	3	10	2	0	0	5	0	12	0	.217	.267
	Ottawa (AAA)	.347	61	248	32	86	18	4	4	42	11	28	1	.375	.500
2004	Ottawa (AAA)	.256	80	305	29	78	17	1	4	37	10	30	2	.285	.357
	Aberdeen (SS-A)	.291	16	55	6	16	3	1	1	2	1	7	1	.304	.436
2005	Richmond (AAA)	.246	47	179	13	44	8	0	3	18	10	22	0	.285	.341
2006	Richmond (AAA)	.290	98	366	28	106	13	0	5	54	5	35	1	.299	.366
2007	Richmond (AAA)	.278	82	263	29	73	19	0	6	35	8	37	0	.303	.418
Minor L	eague Totals:	.296	1423	5300	642	1568	332	17	128	825	185	573	34	.320	.437
Major L	eague Totals:	.222	26	45	3	10	2	0	0	5	0	12	0	.217	.267



WIGBERTO NEVAREZ - COACH

25

B/T: Right / Right

BORN: 7/17/91 in San Juan, Puerto Rico (Opening Day Age: 30)

RESIDES: Orlando, FL

SEASON WITH STRIPERS: 2nd (Since 2021)

SEASON WITH BRAVES ORGANIZATION: 5th (Since 2018)

COACHING SEASON: 5th (Since 2018)

NEVAREZ'S CAREER NOTES

- Overview: Enters his second season with Gwinnett in 2022 ... Made his Triple-A coaching debut with the Stripers in 2021.
- <u>Coaching Career:</u> After retiring as a player, began his
 coaching career with the Gulf Coast League Braves in
 2018 ... Joined Class-A Rome in 2019 ... Was set to
 return to Rome in 2020 before the MiLB season was
 cancelled ... Was on the coaching staff for the Braves
 Instructional League in October 2020 at Coolray Field.
- Professional Career: Selected by the Atlanta Braves in the 20th round of the 2014 June draft out of Lubbock Christian University (Lubbock, TX) ... Over four seasons from 2014-17, hit .192 with 19 doubles, six home runs, 31 runs, 50 RBI, and three stolen bases in 150 games ... Defensively, played catcher (.989 fielding percentage, 35.5% caught stealing percentage in 32 games), first base (.984 fielding percentage in 58 games), and third base (.000 fielding percentage in 3 games) ... Reached as high as Advanced-A Florida in 2017.
- In the Postseason: Was a member of Rome's South Atlantic League championship club in 2016, but did not play in the Postseason ... Only playoff experience came with Rookie-level Danville in 2014 (.000, 0-for-1 in 2 games).
- Foreign Leagues: In 2014-15, played for Santurce of the Puerto Rican Winter League (.222, 1 RBI in 5 games) ... In 2016, played for Melbourne of the Australian Baseball League (.162, 2 2B, 2 R, 1 RBI in 11 games).
- Personal: Wigberto and his wife Giovanna have one daughter, Gianna.

		NEVAREZ'S COACHING	CAREER	
YEAR(S)	POSITION	CLUB	MLB ORG.	LEAGUE
2018	Coach	GCL Braves (Rk)	Atlanta Braves	Gulf Coast
2019-20	Coach	Rome Braves (A)	Atlanta Braves	South Atlantic
2021-	Coach	Gwinnett Stripers (AAA)	Atlanta Braves	International / Triple-A East

	NEVAREZ'S PLAYING CAREER														
YEAR	CLUB	AVG	G	АВ	R	н	2B	3B	HR	RBI	вв	so	SB	ОВР	SLG
2014	Danville Braves (Rk)	.224	23	67	6	15	2	0	2	9	6	14	1	.307	.343
	GCL Braves (Rk)	.308	10	26	3	8	2	0	0	3	1	5	0	.357	.385
2015	Rome (A)	.177	57	175	9	31	6	0	2	21	12	47	1	.237	.246
2016	Rome (A)	.164	44	134	6	22	7	0	1	12	11	43	0	.233	.239
2017	Florida (Adv-A)	.217	16	46	7	10	2	0	1	5	3	17	1	.280	.326
Minor L	eague Totals:	.192	150	448	31	86	19	0	6	50	33	126	3	.258	.275



DEVON TRAVIS - coach

B/T: Right / Right

BORN: 2/21/91 in West Palm Beach, FL (Opening Day Age: 31)

RESIDES: West Palm Beach, FL

SEASON WITH STRIPERS: 1st (Since 2022)

SEASON WITH BRAVES ORGANIZATION: 2nd (Since 2021)

COACHING SEASON: 2nd (Since 2021)

TRAVIS'S CAREER NOTES

- Overview: Enters his first season with Gwinnett in 2022 ... Is set to make his Triple-A coaching debut.
- In 2021: Began his coaching career in the Atlanta Braves organization with Double-A Mississippi, helping guide the M-Braves to the Double-A South Championship.
- <u>Professional Career:</u> Selected by the Detroit Tigers in the 13th round of the 2012 Amateur Draft out of Florida State University ... Spent seven seasons in affiliated baseball as a second baseman and outfielder, including three with the Tigers (2012-14) and four with the Toronto Blue Jays (2015-18) ... Traded by the Tigers to the Blue Jays in exchange for outfielder Anthony Gose on 11/13/14.
- MLB Career: Played 316 games over parts of four seasons with Toronto (2015-18), had his career limited by left shoulder (2015-16), right knee (2017), and left knee (2019) injuries ... Made his MLB debut on 4/6/15 at the New York Yankees and homered for his first hit (solo, off former Gwinnett pitcher Chasen Shreve) ... Was the second player in Toronto team history to homer for his first MLB hit on Opening Day (first since Al Woods in the Blue Jays' inaugural game in 1977) ... Was the first player to homer for his first MLB hit on Opening Day since Jason Heyward with Atlanta in 2010 ... Earned AL Rookie of the Month honors for April 2015, leading all rookies in hits (26), runs (17), homers (6), and RBI (19) while posting a .325 average and 1.018 OPS ... His .614 slugging percentage in April 2015 was the highest for any second baseman
- since 1914 ... On 8/5/16 at Kansas City, became the fourth player in modern MLB history to hit a leadoff homer and game-winning homer with two outs in the final inning of the same game (first career multi-homer game, 2-for-5, 2 HR, 2 RBI) ... In 2016, set career highs in games (101), runs (54), hits (48), doubles (28), homers (11), RBI (50), walks (20), and stolen bases 94) ... In 2017, led the Majors in doubles (16) and extra-base hits (20) in May ... Spent all of 2019 on Toronto's 60-day injured list (left knee surgery), outrighted on 11/4.
- MLB Postseason Career: Made his MLB Postseason debut in the 2016 AL Wild Card Game vs. Baltimore (1-for-5, scored game-winning run) ... Played in three games during that 2016 Postseason, batting .083 (1for-12, 2 R).
- MiLB Accolades: Midwest League Midseason and Postseason All-Star (2013) ... Florida State League Player of the Week (9/3/13) ... MiLB.com Fans' Choice for Best Offensive Player (2013) ... MiLB.com Fans' Choice for Breakout Prospect (2013) ... Arizona Fall League Rising Stars Game (2013) ... MiLB.com Detroit Tigers Organization All-Star (2013, 2014) ... Eastern League Player of the Week (7/21/14) ... Eastern League Postseason All-Star (2014).

				TRA	VIS'S	COACH	ING CA	REER							
YEAR	(S) POSITION		CL	UB				N	ILB OI	RG.		LEA	GUE		
2021	Coach		Mis	sissipp	i Brav	es (AA	١)	Α	tlanta	Braves	;	Dou	ble-A	South	
2022-	Coach		Gw	innett	Striper	s (ÀAA	Á)	Α	tlanta	Braves	;	Inte	rnatior	nal	
TRAVIS'S PLAYING CAREER															
YEAR	CLUB	AVG	G	AB	R	Н	2B	3B	HR	RBI	вв	so	SB	OBP	SLG
2012	Connecticut (SS-A)	.280	25	93	17	26	2	2	3	11	8	10	3	.352	.441
2013	West Michigan (A)	.352	77	290	55	102	17	2	6	42	35	32	14	.430	.486
	Lakeland (Adv-A)	.350	55	214	38	75	11	2	10	34	18	32	8	.401	.561
2014	Erie (AA)	.298	100	396	68	118	20	7	10	52	37	60	16	.358	.460
2015	New Hampshire (AA)	.091	3	11	0	1	0	0	0	1	0	2	0	.083	.091
	Buffalo (AAA)	.219	8	32	5	7	1	0	0	0	6	9	1	.342	.250
	TORONTO (MLB)	.304	62	217	38	66	18	0	8	35	18	43	3	.361	.498
2016	Dunedin (Adv-A)	.357	4	14	1	5	2	0	0	5	1	1	0	.375	.500
	Buffalo (AAA)	.273	5	22	2	6	2	0	0	3	0	2	0	.273	.364
	TORONTO (MLB)	.300	101	410	54	123	28	1	11	50	20	87	4	.332	.454
2017	TORONTO (MLB)	.259	50	185	22	48	18	0	5	24	7	38	4	.291	.438
2018	Buffalo (AAA)	.210	14	62	9	13	1	0	1	4	2	7	1	.234	.274
	TORONTO (MLB)	.232	103	357	41	83	14	3	11	44	16	64	3	.275	.381
Minor L	eague Totals:	.311	291	1134	195	353	56	13	30	152	107	155	43	.374	.463
Major L	eague Totals:	.274	316	1169	155	320	78	4	35	153	61	232	14	.314	.437



PAUL HOWEY - STRENGTH & CONDITIONING COACH

- Overview: Enters his third season as Gwinnett's strength and conditioning coach and fifth season in the Atlanta Braves organization in 2022 ... Joined the Stripers in 2019 for his first stint as a Triple-A coach ... Returned to Gwinnett in 2021.
- In 2020: Following the cancellation of the MiLB season, served as a strength and conditioning coach at the Braves Alternate Training Site in Gwinnett.
- 2018: Named the Southern League Strength Coach of the Year in his lone season with Double-A Mississippi.
- <u>2015-17:</u> Served as the strength coach with the Clinton LumberKings (Class-A, Seattle Mariners) for three seasons, his first in affiliated baseball.
 - <u>Personal:</u> Earned a bachelor's degree in exercise science from Abilene Christian University in 2004, where he played college baseball ... Received his master's degree in exercise science from California University of Pennsylvania ... Is also a licensed massage therapist ... His wife Liz is a 2021 graduate of AT Still University's Medical School in Phoenix, AZ, she is currently a psychiatry resident at Unity Hospital in Searcy, AR ... Paul and Liz reside in Searcy, AR.



DREW GARNER - ATHLETIC TRAINER

- <u>Overview:</u> Enters his first season as Gwinnett's athletic trainer and third season in the Atlanta Braves organization in 2022 ... His first stint with the Braves came from 2017-18, when he served as the athletic trainer for the Gulf Coast League Braves (2017) and Rookie-level Danville (2018).
- 2019-21: Was an athletic trainer in the San Diego Padres organization, spending one season each with Double-AAmarillo (2019), the Padres Alternate Training Site (2020), and Triple-A El Paso ... Was a part of the Sod Poodles' Texas League championship in 2019.
- 2016: Got his start in pro baseball working as a rehab athletic trainer for the Chicago Cubs.
- Personal: Earned a bachelor's degree in athletic training from Samford University in 2010
 ... Received his master's degree in sports and fitness management from Troy University in 2013
 ... Originally from Florence, AL, now resides in Muscle Shoals, AL.



DAN GAERTNER - ASSISTANT ATHLETIC TRAINER

- Overview: Enters his first season as Gwinnett's assistant athletic trainer in 2022, his first year with the Atlanta Braves organization.
- <u>Career:</u> Served as the athletic trainer for the baseball and men's golf programs at the
 University of Louisville (2019-20) and the athletic trainer for baseball at the University of
 Memphis (2021) ... Got his start in professional baseball in 2014 as an intern with the St.
 Paul Saints and spent 2015 as a spring training intern with the Toronto Blue Jays.
- <u>Personal:</u> Received his master's degree in athletic training from the University of Idaho, where he worked closely with the University of Minnesota and Stanford University sports medicine staffs ... Resides in his hometown of Milwaukee, WI.

ADDITIONAL STAFF	
Video and Technology Trainee	Jordan Kelly
Home Clubhouse Manager	Nick Dixon
Home Clubhouse Assistant	Tanner Bruton
Visiting Clubhouse Manager	Drew Dekutowski
Visiting Clubhouse Assistant	Steve Masterman-Smith



POTENTIAL PLAYERS

Bryce Elder was named the Atlanta Braves Minor League Pitcher of the Year for 2021 after going 11-5 with a 2.75 ERA and 155 strikeouts over 25 starts between Rome, Mississippi, and Gwinnett.

R.J. ALANIZ NON-ROSTER INVITEE



BATS: Right THROWS: Right HEIGHT: 6-4 WEIGHT: 220

BORN: 6/14/91 in McAllen, TX (Opening Day Age: 30)

PRO SEASON: 12th MLB SERVICE TIME: 0.015

ACQUIRED: Signed by the Braves as a minor league free agent on 3/20/22.

2021 SEASON RECAP

- <u>Preseason:</u> Invited to Cincinnati Reds Spring Training
 ... Assigned to the Reds' Alternate Training Site at the conclusion of Spring Training.
- With Louisville: Started the season in Triple-A ... Posted a 1-1 record and 2.25 ERA (7 ER in 28.0 IP) in his first stint from 5/4-7/15 ... Struck out at least one hitter in 18 of those first 21 games ... Promoted to Cincinnation 7/19 ... Returned to Louisville on a rehab assignment on 8/13 and was officially optioned on 8/17 ... Went 0-2 with 6.55 ERA (8 ER in 11.0 IP) in 12 games after returning from injury.
- Punching Tickets: Struck out multiple hitters in nine consecutive appearances from 6/2-7/6 ... Struck out 37.5 percent of hitters faced during this span.
- With Cincinnati: Added to the Reds' 40-man roster and made his season debut on 7/19 vs. the New York Mets ... 7/19-7/23: Allowed a home run to the first hitter he faced (Dominic Smith) but held the next 12 batters hitless ... Appeared in three games for the Reds before being placed on the injured list on 7/24 ... Recalled from Louisville on 9/1 but did not play and was optioned again on 9/2 ... Designated for assignment on 9/22 ... Elected free agency on 10/6.
- Injured List: Placed on the injured list on 7/24 after suffering a left calf strain on 7/23 vs. St. Louis ... Started a rehab assignment with Louisville on 8/13.

CAREER NOTES

2020: Spent most of the shortened season at the Reds' Alternate Training Site as part of the 60-player pool ... From 9/15-17 spent three days on the Reds' 28-man roster but did not appear in a game ... Optioned on 9/18, when third baseman Eugenio Suárez was reinstated from the paternity list ... As part of the 40-man Postseason player pool, traveled with the team to its final series of the regular season at Minnesota and to Atlanta for the Wild Card Series vs. the Braves ... Did not make an appearance on the 28-man active playoff roster in either series ... On 12/2 was non-tendered by the Reds ... On 12/11 was re-signed to a minor league contract.

2019: Spent most of the season in Triple-A, combined to go 3-3 with a 4.02 ERA (18 ER in 40.1 IP) and six saves (6-for-10) in 35 appearances for Tacoma (SEA) and Louisville (CIN) ... Made his Major League debut on 4/12 with Seattle vs. Houston ... Appeared in four games with the Mariners from 4/12-21 ... From 4/25-5/2, was on Tacoma's injured list with a right triceps strain ... On 5/31 was claimed off waivers from the Mariners by the Reds and optioned to Louisville ... Pitched in Louisville until his 8/17 promotion to Cincinnati ... From 8/17-9/28 made eight appearances for the Reds ... Threw scoreless 11th and 12th innings in the 4-2 win on 9/28 at Pittsburgh, recorded his first MLB victory and in his first plate appearance since high school produced an RBI single off Alex McRae that gave the Reds their 4-2 lead ... Became the first Reds pitcher to produce a hit in his first career plate appearance since Josh Smith singled off Jeff Locke on 6/23/15 at Pittsburgh ... Became the first Reds pitcher with his first win and his first hit in the same game since Jon Moscot singled in a 5-2 win on 6/10/15 vs. Philadelphia ... Outrighted to Louisville on 12/9.

2018: Combined to make 31 appearances between the Rookie-level GCL Rays, Advanced-A Charlotte, Double-A Montgomery, and Triple-A Durham of the Tampa Bay Rays organization ... Went 3-4 with a 3.38 ERA (16 ER in 42.2 IP) and four saves (4-for-8) over the four levels ... Began the season with Montgomery ... Made four appearances (1-1, 4.76 ERA) for the Biscuits before being placed on the 7-day injured list with a right calf strain... Activated on 5/18 and appeared in five more games (1-0, 1.29 ERA) before returning to the IL on 6/4 with a left calf strain ... Sent on a rehab assignment, first to the GCL Rays (1.0 IP, 1 SO), then to Charlotte (2.0 IP, 1 BB, 4 SO) ... Promoted to Durham on 6/25 ... Struck out 35 hitters in 2.7.0 innings with the Bulls ... Made four playoff appearances (2-0, 4.76 ERA) for the Bulls during their International League Championship run.

2017: Split the season between Double-A Erie and Triple-A Toledo of the Detroit Tigers organization, compiling a 3-3 record, 3.20 ERA (25 ER in 70.1 IP) and three saves (3-for-6) ... Struck out 76 in 43 appearances (5 starts).

2016: Joined the Detroit Tigers organization and appeared with both Double-A Erie and Triple-A Toledo, combining to go 4-4 with a 2.69 ERA (22 ER, 73.2 IP), 1.37 WHIP, .259 BAA and four saves (4-for-9) in 52 games.

2015: Made his season debut with Double-A Corpus Christi of the Houston Astros organization on 6/13 after completing a 50-game suspension ... Appeared in 14 games (5 starts) with the Hooks ... Allowed only one run in seven innings of relief on 7/7 at Springfield (L, 7.0 IP, 9 H, 1 ER, 1 BB, 2 SO) ... Started on 8/26 at Midland and earned a quality win without striking out a hitter (7.0 IP, 6 H, 2 ER, 3 BB) ... Faced off against Sean Manaea in Game 2 of the Texas League semifinals (ND, 5.0 IP, 6 H, 2 ER, 1 HR, 3 SO).

2014: Transitioned from a starter to a reliever ... Combined for a 1-1 record and 6.59 ERA in 17 games (4 starts) between Double-A Corpus Christi and the Rookie-level GCL Astros ... Had a pair of IL stints (5/8-6/19, 7/6-8/29) ... Made three rehab starts with the GCL Astros ... Began a 50-game suspension for a violation of the Minor League Drug Prevention and Treatment Program.

2013: Made 27 appearances (19 starts) with Double-A Corpus Christi ... His nine wins were tied for fifth-most in the Texas League ... Started Game 4 of the Texas League semifinals and tossed 7.0 scoreless frames.

2012: Spent the season with Advanced-A Lancaster, going 6-2 with a 5.04 ERA (56 ER in 100.0 IP) in 17 starts ... Was on the IL twice with right shoulder injuries.

2011: Appeared in 27 games (21 starts) with Class-A Lexington ... Ranked among qualified South Atlantic League leaders in BAA (8th, .248) ... Following the season, *Baseball America* ranked him as the No. 15 prospect in the Astros organization for the second year in a row and tabbed him as having the best curveball in the Astros system.

2010: Made 12 starts with Rookie-level Greeneville ... Led the club with 42 strikeouts (57.2 IP).

TRIPLE-A CAREER

Entering 2022, has logged 126 games (3 starts) across parts of five seasons at the Triple-A level with Toledo (DET, 2016-17), Durham (TB, 2018), Tacoma (SEA, 2019), and Louisville (CIN, 2019, 2021) ... Is a combined 6-12 with a 3.71 ERA (69 ER in 167.1 IP), .274 BAA, and 10 saves (10-for-19) ... Pitched for Durham in the 2018 Governors' Cup Playoffs (2-0, 4.76 ERA, .190 BAA in 4G).

TRANSACTIONS

Signed by the Houston Astros as a non-drafted free agent (8/14/09) ... Signed by the Detroit Tigers as a minor league free agent (12/3/15) ... Signed by the Tampa Bay Rays as a minor league free agent (12/15/17) ... Signed by the Seattle Mariners as a free agent (11/15/18) ... Claimed off waivers by the Cincinnati Reds from the Mariners (5/31/19) ... Resigned by the Reds as a minor league free agent (12/11/20) ... Signed by the Atlanta Braves as a minor league free agent (3/20/22).

MAIOR LEAGUE FIRSTS

GAME:

4/12/19, SEA vs. HOU (2.0 IP, 4 H, 4 ER, 2 BB, 2 SO)

STRIKEOUT:

4/12/19, SEA vs. HOU (Robinson Chirinos)

WIN:

9/28/19, CIN at PIT (2.0 IP, 1 H, 0 R, 1 SO in 4-2 win)

SINGLE-GAME CAREER HIGHS

IP: 8.0 (3x, last: 6/9/12, LAN at IE)
SO: 10 (2x, last: 5/13/11, LEX vs. ASH)
BB: 5 (2x, last: 7/7/14, CC vs. TUL)
H: 12 (7/10/10, GRN at BLU)

10 (7/10/10, GRN at BLU)

	CAREER PITCHING STATS															
YEAR	CLUB	W-L	ERA	G	GS	CG	SHO	sv	IP	Н	R	ER	HR	BB	so	BAA
2010	Greeneville (Rk)	6-4	4.21	12	12	0	0	0/0	57.2	65	32	27	5	10	42	.280
2011	Lexington (A)	7-10	4.44	27	21	0	0	0/2	115.2	111	78	57	11	38	96	.248
2012	Lancaster (Adv-A)	6-2	5.04	17	17	0	0	0/0	100.0	113	58	56	12	26	70	.288
2013	Corpus Christi (AA)	9-9	4.53	27	19	0	0	0/0	113.1	136	73	57	9	47	65	.298
2014	GCL Astros (Rk)	1-1	6.94	3	3	0	0	0/0	11.2	23	15	9	0	2	7	.411
	Corpus Christi (AA)	0-0	6.44	14	1	0	0	0/0	29.1	27	22	21	2	26	15	.255
2015	Corpus Christi (AA)	6-4	4.55	14	5	0	0	0/2	57.1	69	32	29	2	23	25	.304
2016	Erie (AA)	4-3	2.77	34	0	0	0	4/9	48.2	50	17	15	1	18	49	.269
	Toledo (AAA)	0-1	2.52	18	0	0	0	0/0	25.0	22	8	7	0	11	25	.239
2017	Erie (AA)	2-1	2.10	23	2	0	0	3/6	34.1	29	13	8	3	8	36	.221
	Toledo (AAA)	1-2	4.25	20	3	0	0	0/0	36.0	43	21	17	5	21	40	.301
2018	GCL Rays (Rk)	0-0	0.00	1	0	0	0	0/0	1.0	0	0	0	0	0	1	.000
	Charlotte (Adv-A)	0-0	0.00	1	0	0	0	0/0	2.0	0	0	0	0	1	4	.000
	Montgomery (AA)	2-1	2.84	9	0	0	0	1/2	12.2	7	5	4	0	7	13	.159
	Durham (AAA)	1-3	4.00	20	0	0	0	3/6	27.0	27	15	12	1	8	35	.257
2019	Tacoma (AAA)	2-1	6.39	10	0	0	0	2/4	12.2	18	10	9	3	7	23	.327
	Louisville (AAA)	1-2	2.93	25	0	0	0	4/6	27.2	25	11	9	1	11	31	.238
	SEATTLE (MLB)	0-0	20.25	4	0	0	0	0/0	4.0	11	10	9	3	3	6	.500
	CINCINNATI (MLB)	1-0	5.40	8	0	0	0	0/0	11.2	8	7	7	0	4	7	.195
2021	Louisville (AAA)	1-3	3.46	33	0	0	0	1/3	39.0	42	20	15	1	17	45	.286
	CINCINNATI (MLB)	0-0	3.38	3	0	0	0	0/0	2.2	1	1	1	1	3	3	.111
Minor L	eague Totals:	49-47	4.22	308	83	0	0	18/40	751.0	807	430	352	56	281	622	.275
Major L	eague Totals:	1-0	8.35	15	0	0	0	0/0	18.1	20	18	17	4	10	16	.278

ER:

C.J.ALEXANDER



BATS: Left THROWS: Right HEIGHT: 6-5 WEIGHT: 215

BORN: 7/17/96 in Merryville, IN (Opening Day Age: 25)

PRO SEASON: 4th MLB SERVICE TIME: 0.000

ACQUIRED: Selected by the Braves in the 20th round of the 2018 June draft out of the State

College of Florida (Bradenton, FL).

2021 SEASON RECAP

- With Mississippi (Regular Season): Spent all season with the M-Braves, setting career highs in doubles (17), home runs (10), runs (32), RBI (31), and stolen bases (14) in 87 games ... 5/16 at BLX: Posted the second multi-homer game of his career with a pair of two-run shots (2-for-5, 2 HR, 4 RBI) ... 8/1-9/17: After batting just .152 in his first 60 games, hit .310 (27-for-87, 9 2B, 3 3B, 3 HR, 13 R, 10 RBI, 7 SB, .934 OPS) over his final 27 games of the year.
- With Mississippi (Postseason): Batted .333 (6-for-18, 1 2B, 1 HR, 1 R, 4 RBI) in five games during the Double-A South Championship Series vs. Montgomery ... Belted a two-run homer and had three RBI (2-for-5) in Mississippi's 11-9 win in Game 3.
- <u>Prospecting:</u> Entered the season ranked the Braves'
 No. 19 prospect by MLB.com ... Was no longer on the Top 30 List by season's end.

CAREER NOTES

2020: Was not on the Braves' 60-man player pool and did not play ... Ranked Atlanta's No. 18 prospect by MLB.com at season's end.

2019: Entered the year ranked the Braves' No. 18 prospect by Baseball America and No. 23 prospect by MLB.com ... Was a non-roster invitee to Atlanta Braves Spring Training for the first time in his career ... In a season limited by injuries, played 43 games between Advanced-A Florida and Double-A Mississippi, batting .117 (15-for-128, 2 2B, 2 HR, 15 R, 8 RBI, .425 OPS) ... Was on Mississippi's injured list from 4/18-7/4 (right elbow bone spur) and 8/20-9/12 (thumb sprain) ... Had surgery to remove the bone spur on 4/30, performed by Dr. James Andrews ... Hit both of his home runs in the same game with the M-Braves, his first career multi-homer effort on 8/7 at Jacksonville (2-for-5, 3 RBI).

2018: Made his professional debut, batting .352 (69-for-196, 8 2B, 7 3B, 2 HR, 21 R, 27 RBI, 4 SB, .924 OPS) in 52 games between the GCL Braves, Rookie-level Danville, and Advanced-A Florida ... Ranked among the top 10 Braves farmhands (min. 200 plate appearances) in batting (1st), on-base percentage (2nd, .429), OPS (2nd), and slugging percentage (4th, .495) ... Won Player of the Month awards from the organization at three different levels, including the GCL Braves in June (.412, 2 3B, 1 HR, 6 R, 8 RBI, 1.118 OPS in 9 games), Danville in July (.379, 3 2B, 3 3B, 8 R, 10 RBI, .984 OPS in 15 games), and Florida in August (.342, 5 2B, 1 3B, 1 HR, 5 R, 7 RBI, 3 SB in 19 games).

TRANSACTIONS

Selected by the Atlanta Braves in the 20th round of the 2018 June draft out of the State College of Florida (Bradenton, FL).

AMATEUR

Hit .405 with 15 home runs and 64 RBIs during his junior season at State College of Florida ... Also played two seasons at Ball State (Muncie, IN) from 2016-17 ... In 2018, was the Suncoast Conference Player of the Year (.405, 19 2B, 7 3B, 15 HR, 64 RBI).

MISC

His brother Blaze, a shortstop, was an 11th-round pick by the Arizona Diamondbacks in 2018 out of IMG Academy (Bradenton, FL) ... His father, Chuck, was a 15th-round pick by Cleveland in 1988 out of Western Michigan University and spent four seasons as a minor league pitcher with the Indians.

MAJOR LEAGUE FIRSTS

Entering 2022, has not made his MLB debut.

SINGLE-GAME CAREER HIGHS

H: 3 (10x, last: 9/10/21, MIS vs. MTG) **HR:** 2 (2x, last: 5/16/21, MIS at BLX)

RBI: 4 (5/16/21, MIS at BLX) **R:** 2 (5x, last: 6/2/21, MIS at PNS)

SB: 2 (8/20/21, MIS at MTG)

	CAREER HITTING STATS														
YEAR	CLUB	AVG	G	AB	R	Н	2B	3B	HR	RBI	ВВ	so	SB	OBP	SLG
2018	GCL Braves (Rk)	.412	9	34	6	14	0	2	1	8	6	4	0	.500	.618
	Florida (Adv-A)	.325	21	80	5	26	5	1	1	7	8	17	3	.386	.450
	Danville (Rk)	.354	22	82	10	29	3	4	0	12	13	21	1	.439	.488
2019	Florida (Adv-A)	.133	19	60	4	8	1	0	0	1	14	18	3	.297	.150
	Mississippi (AA)	.103	24	68	6	7	1	0	2	7	8	25	0	.195	.206
2021	Mississippi (AA)	.197	87	304	32	60	17	4	10	31	24	105	14	.258	.378
Minor L	eague Totals:	.229	182	628	63	144	27	11	14	66	73	190	21	.310	.374

TROY BACON



BATS: Right THROWS: Right HEIGHT: 6-0 WEIGHT: 190

BORN: 9/26/96 in Tampa, FL (Opening Day Age: 25)

PRO SEASON: 5th MLB SERVICE TIME: 0.000

ACQUIRED: Selected by the Braves in the fourth round (110th overall) of the 2017 June draft

out of Santa Fe Community College (Gainesville, FL).

2021 SEASON RECAP

- With Mississippi (Regular Season): Spent the entire year with the M-Braves, making his Double-A debut ... Threw more than 1.0 inning in 12 of his 31 outings ... In his three wins, totaled 6.1 scoreless, three-hit innings ... Held right-handed batters to a .202 average, while lefties hit .306 ... May: Named Mississippi's Pitcher of the Month (2-0, 0.00 ERA, 0 ER in 11.1 IP, 2 BB, 10 SO) ... 5/5-6/2: Opened the season with a 13.0-inning scoreless streak spanning his first 10 outings ... 8/20 at MTG: Set season high for innings (2.1) and tied season high for strikeouts (4), getting his third and final win of the year.
- With Mississippi (Postseason): Pitched twice in relief during the Double-A South Championship Series vs. Montgomery, going 0-0 with a 37.80 ERA (7 ER in 1.2 IP) and .444 BAA.

CAREER NOTES

2020: Was not on Braves' 60-man player pool, didn't pitch.

2019: Spent the entire season with Advanced-A Florida, going 4-3 with a 4.13 ERA, .263 BAA, and 1.40 WHIP in 26 games (1 start) ... Made the first start of his career on 4/20 vs. Daytona (ND, 2.2 IP, 4 H, 2 ER, 1 HR, 1 HB, 0 BB, 5 SO) ... In six August outings (12.1 IP), went 1-0 with a 0.73 ERA, .205 BAA, and 0.89 WHIP ... Was a perfect 3-0 with a 1.23 ERA in four daytime appearances.

2018: Combined to go 3-2 with a 2.48 ERA, .229 BAA, 1.21 WHIP, and four saves (4-for-4) in 32 games between Advanced-A Florida and Class-A Rome ... Ranked fifth among Braves relief farmhands (min. 30.0 IP) in ERA and ranked in the top 10 among all Braves pitching prospects in SO/BB ratio (7th, 3.63) and saves (T-8th) ... Despite solid numbers with Florida (2-1, 2.68 ERA, .227 BAA, 1.27 WHIP in 20 games), was transferred to Rome on 7/24 and spent the rest of the season there ... Converted all three of his save chances with Rome, going 1-1 with a 2.08 ERA, .232 BAA, and 1.10 WHIP in 12 games.

2017: Made his professional debut with Rookie-level Danville, going 1-1 with a 3.44 ERA, .164 BAA, 0.98 WHIP, and two saves (2-for-2) in 13 games ... After allowing a careerhigh four earned runs over 0.1 IP in his debut on 6/30 at the GCL Yankees West, pitched to a 1.50 ERA over his final 12 appearances (18.0 IP) ... Did not allow a run or hit over 6.0 innings spanning four outings in July.

TRANSACTIONS

Selected by the Atlanta Braves in the fourth round (110th overall) of the 2017 June draft out of Santa Fe Community College (Gainesville, FL).

MAJOR LEAGUE FIRSTS

Entering 2022, has not made his MLB debut.

SINGLE-GAME CAREER HIGHS

IP: 3.0 (5x, last: 8/1/19, FLA vs. CLR)
SO: 5 (3x, last: 5/19/19, FLA vs. JUP)
BB: 3 (3x, last: 8/1/21, MIS at PNS)
H: 5 (5/26/19, FLA at DUN)
ER: 4 (2x, last: 7/24/21, MIS vs. BLX)

					CARE	ER PIT	CHING	STAT:	S							
YEAR	CLUB	W-L	ERA	G	GS	CG	SHO	sv	IP	Н	R	ER	HR	ВВ	so	BAA
2017	GCL Braves (Rk)	1-1	3.44	13	0	0	0	2/2	18.1	11	7	7	1	7	22	.164
2018	Florida (Adv-A)	2-1	2.68	20	0	0	0	1/1	37.0	32	12	11	3	15	36	.227
	Rome (A)	1-1	2.08	12	0	0	0	3/3	17.1	16	7	4	1	3	19	.232
2019	Florida (Adv-A)	4-3	4.13	26	1	0	0	0/2	48.0	49	27	22	5	18	59	.263
2021	Mississippi (AA)	3-1	2.79	31	0	0	0	0/1	38.2	36	13	12	1	18	42	.247
Minor L	eague Totals:	11-7	3.16	102	1	0	0	6/9	159.1	144	66	56	11	61	178	.236

BRAD BRACH NON-ROSTER INVITEE



BATS: Right THROWS: Right HEIGHT: 6-6 WEIGHT: 215

BORN: 4/12/86 in Freehold, NJ (Opening Day Age: 35)

PRO SEASON: 15th MLB SERVICE TIME: 9.014

ACQUIRED: Signed by the Braves as a minor league free agent on 3/19/22.

2021 SEASON RECAP

- Preseason: Released by the New York Mets in early February and signed by the Kansas City Royals on 2/22 ... Invited to Royals Spring Training ... Designated for assignment on 4/24, but declined an outright assignment and elected free agency on 4/26 ... Signed by the Cincinnati Reds on 5/1 and was assigned to Triple-A Louisville on 5/4.
- With Louisville: In eight games overall, posted a 0.00 ERA, .167 BAA, and 15 strikeouts in 8.2 IP ... Allowed one unearned run in his first stint with the Bats (6.2 IP) and struck out 12 of 25 hitters faced ... 5/16 at GWN: Struck out the side on 15 pitches ... 9/1-9/3: Did not allow a run in his final two rehab appearances.
- With Cincinnati: Added to the 40-man roster on 5/21 ... 6/8-7/4: Posted 0.64 ERA (1 ER in 14.0 IP) in 13 appearances, including eight consecutive scoreless outings ... 6/24 vs. ATL: Earned his only save of the season and his first Major League save since 9/6/18 (with ATL at ARI) ... Posted a 5.59 ERA (18 ER in 29.0 IP) in 33 relief appearances before hitting the IL on 8/8 ... Had a 27.00 ERA (3 ER in 1.0 IP) in two appearances after returning from injury ... Designated for assignment on 9/12 and released on 9/16.
- <u>Injured List:</u> Missed 26 games from 8/8-9/4 with a right shoulder impingement.
- Olympic Roster: Appeared on Team USA's provisional roster for the 2021 Olympic Games in Tokyo ... Removed from the roster after joining the Reds on 5/21.

CAREER NOTES

2020: Appeared in 14 games with the New York Mets, his second year with the club ... Had a 2.25 ERA (2 ER in 8.0 IP) and .233 BAA in August (8G) ... Allowed six runs in 0.1 IP over his final three appearances (9/13-9/27), raising his ERA from 1.50 to 5.84.

2019: Appeared in 58 games with the Chicago Cubs (42) and New York Mets (16) ... Combined for a 5-4 record, 5.47 ERA (33 ER in 54.1 IP), 1.62 WHIP, and .278 BAA ... Went 0-for-3 in save opportunities ... Started the season with the Cubs ... Posted 2.41 ERA through first 20 appearances ... Allowed 14 runs in next 7.2 innings (16.43 ERA) over eight games (5/20-6/12) ... Released on 8/5 and signed with the Mets on 8/8 ... Did not allow a run in 12 of 16 outings with New York.

2018: Went 2-4 with a 3.59 ERA in 69 games between the Baltimore Orioles (42G) and the Atlanta Braves (27G) ... Saved 11 games (11-for-13) ... Had a 0.90 ERA (1 ER in 10.0 IP) for the Orioles in the month of May ... Did not allow an earned run from 5/4-6/6 ... Posted 10.80 ERA (8 ER in 6.2 IP) in his final eight games with Baltimore ... Traded to the Braves on 7/29 in exchange for international bonus slot money ... Allowed just one earned run in first 16.2 inings (0.54 ERA) with the Braves (19G) ... Appeared in two NLDS games with Atlanta, allowing one run on two hits in 1.1 innings.

2017: Had a 4-5 record and 3.18 ERA in 67 games for Baltimore ... Saved 18 games (18-for-24) ... Held AL East opponents to a .188 BAA (34-for-128) in 33 games ... On

4/7 vs. the New York Yankees, struck out the side on 11 pitches ... Did not allow a run in his first 10 games of the season (4/3-24) ... Did not allow a run in 13 consecutive games from 5/19-6/25 ... Posted 0.73 ERA (1 ER in 12.1 IP) in September (11G) ... Allowed five runs in his final appearance of the season on 10/1 at Tampa Bay, raising his ERA from 2.53 to 3.18.

2016: Appeared in a career-high 71 games for Baltimore, posting a 10-4 record and 2.05 ERA ... Ranked among American League relief leaders in strikeouts (6th, 92), innings (3rd, 79.0) ... Tied for the Major League lead in reliever wins (10) ... Selected to his first MLB All-Star Game after going 6-1 with a 0.91 ERA (5 ER in 49.1 IP) in 40 first-half appearances, but did not appear in the game ... Allowed four runs in his final appearance of the season on 10/1 at the Yankees, raising his ERA to over 2.00 for the first time all year ... Pitched 1.1 scoreless innings in the AL Wild Card Game at Toronto.

2015: Posted a 2.72 ERA in 62 games for Baltimore ... Ranked in the top five among AL relievers in innings (2nd, 79.1) and strikeouts (5th, 89) ... Earned his first MLB save on 5/2 at Tampa Bay ... Posted a 1.92 ERA (11 ER in 51.2 IP) over the final 42 games of the season ... Did not allow a run in 16.1 innings from 6/23-8/5, a career high ... Struck out three or more hitters 12 times.

2014: Split the season between Baltimore and Triple-A Norfolk ... Went 7-1 with a 3.18 ERA in three stints with the Orioles (5/2-6, 5/16-6/9, 6/21-end of the season) ... Ranked among top AL relievers in wins (T-4th, 7) and led AL relievers in winning percentage (.875) ... Posted 4.85 ERA with Triple-A Norfolk in 12 games before recall ... Allowed just two earned runs in 10.1 innings (1.74 ERA) over his next two stints (5G) ... Made his Orioles debut on 5/3 at Minnesota ... Tossed career-high four scoreless innings on 5/21 at Pittsburgh ... In 25 games from 6/23-9/2, pitched to a 1.07 ERA (4 ER in 33.2 IP) ... Earned the win in Game 2 of the ALDS (0.2 IP, 0 H, 0 R) vs. Detroit ... Appeared in Game 2 of the ALCS (1.2 IP, 1 H, 0 R, 1 SO) vs. Kansas City.

2013: Made San Diego's Opening Day roster ... Posted a 4.76 ERA (9 ER in 17.0 IP) in his first 19 games before being optioned to Triple-A Tucson on 5/18 ... Had four additional stints with the Padres after being optioned (6/23-26, 7/8-14, 8/24-26, and 9/3-end of season) ... Had a 2.84 ERA in 33 games with Tucson.

2012: Made his first career Opening Day roster, spending the majority of the season in the Majors with San Diego ... Led National League rookies with 67 games pitched (3rd in MLB) and finished with the second-most strikeouts (75) among NL rookie relievers (5th in MLB) ... Allowed just five of his 46 inherited runners to score (89.1% stranded rate), the second-best percentage among all qualifying relievers ... Held right-handed hitters to a .188 (28-for-149) average while lefties hit .239 (22-for-92) ... Had 2.79 ERA and three saves in 10 appearances for Triple-A Tucson.

2011: Split the majority of the season between Double-A San Antonio and Triple-A Tucson ... Called up for his first Major League action during the last month of the season

... Between San Antonio and Tucson, went 3-5 with a 2.89 ERA (23 ER in 71.2 IP), 1.00 WHIP, .224 BAA, and 34 saves (34-for-37) in 67 games ... Named a Texas League Midseason and Postseason All-Star ... Named Pacific Coast League Pitcher of the Week for 8/29 (6.1 scoreless IP in 5G) ... Made his MLB debut on 8/31 vs. the Los Angeles Dodgers (1.1 IP, 2 H, 0 R, 1 BB, 3 SO) ... Named a San Diego Padres Organization All-Star by MiLB.com.

2010: Named California League Pitcher of the Year after tallying a league-record 41 saves with Class-A Lake Elsinore ... Posted the league's best WHIP (min. 50 innings) at 0.93 ... Named a California Midseason and Postseason League All-Star ... Made one playoff appearance for Lake Elsinore (0-1, 27.00 ERA, 3 ER in 1.0 IP).

2009: Named the MiLB.com Class-A Relief Pitcher of the Year, pitching the entire season at Fort Wayne ... Tallied a Midwest League-leading 33 saves (33-for-34) in 60 appearances for the TinCaps ... Honored as a Midwest League Midseason and Postseason All-Star ... Did not allow a run in 18 consecutive appearances from 6/11-7/24 ... Helped lead Fort Wayne to the MWL Championship, going 1-0 with a 3.38 ERA (3 ER in 8.0 IP), .200 BAA, and three saves (3-for-4) in six playoff outings.

2008: Made his pro debut in the Arizona League, posting a 2.01 ERA and four saves (4-for-5) with the AZL Padres.

TRIPLE-A CAREER

Entering 2022 has logged 93 relief appearances over parts of five Triple-A seasons with Tucson (SD, 2011-13), Norfolk (BAL, 2014), and Louisville (CIN, 2021) ... Is 10-8 with a 3.01 ERA (38 ER in 113.2 IP), .262 BAA, and 18 saves (18-for-21) overall ... Earned the lone league Pitcher of the Week award of his career with Tucson (8/29/11).

AWARDS & HONORS

Midwest League Midseason All-Star (2009) ... Midwest League Postseason All-Star (2009) ... MiLB.com Class A Relief Pitcher of the Year (2009) ... California League Midseason All-Star (2010) ... California League Postseason All-Star (2010) ... California League Pitcher of the Year (2010) ... Arizona Fall League Rising Star (2010) ... MiLB.com San Diego Padres Organization All-Star (2010, 2011) ... Texas League Midseason All-Star (2011) ... Texas League Postseason All-Star (2011) ... Pacific Coast League Pitcher of the Week (8/29/11) ... American League All-Star (2016).

TRANSACTIONS

Selected by the San Diego Padres in the 42nd round of the 2008 June draft out of Monmouth University (West Long Branch, NJ) ... Traded by the Padres to the Baltimore Orioles in exchange for RHP Devin Jones (11/25/13) ... Traded by the Orioles to the Atlanta Braves in exchange for international bonus slot money (7/30/18) ... Signed by the Chicago Cubs as a free agent (2/11/19) ... Signed by the New York Mets as a free agent (9/8/19) ... Re-signed by the Mets as a free agent (12/6/19) ... Signed by the Kansas City Royals as a minor league free agent (2/12/1) ... Signed by the Cincinnati Reds as a minor league free agent (5/1/21) ... Signed by the Atlanta Braves as a minor league free agent (3/19/22).

MAJOR LEAGUE FIRSTS

GAME:

8/31/11, SD at LAD (1.1 IP, 2 H, 0 R, 1 BB, 3 SO)

STRIKEOUT:

8/31/11, SD vs. LAD (Matt Kemp)

WIN:

8/10/12, SD at PIT (2.0 IP, 2 H, 1 ER, 3 SO in 9-8 win)

SINGLE-GAME CAREER HIGHS

IP: 4.0 (5/21/14, BAL at PIT)

SO: 5 (3x, last: 5/13/14, NOR vs. LOU)

BB: 5 (6/8/14, BAL vs. OAK)

H: 5 (4x, last: 6/11/19, CHC at COL)

ER: 5 (10/1/17, BAL at TB)

	CARFER DITCHIAC CTATC															
	CAREER PITCHING STATS															
YEAR	CLUB	W-L	ERA	G	GS	CG	SHO	sv	IP	Н	R	ER	HR	ВВ	so	BAA
2008	AZL Padres (Rk)	1-1	2.01	18	0	0	0	4/5	22.1	21	5	5	0	5	33	.250
2009	Fort Wayne (A)	3-3	1.27	60	0	0	0	33/34	63.2	36	10	9	1	11	82	.164
2010	Lake Elsinore (Adv-A)	5-2	2.47	62	0	0	0	41/44	65.2	50	20	18	6	11	74	.207
2011	San Antonio (AA)	2-2	2.25	42	0	0	0	23/25	44.0	32	11	11	3	6	64	.198
	Tucson (AAA)	1-3	3.90	25	0	0	0	11/12	27.2	28	13	12	1	7	30	.264
	SAN DIEGO (MLB) 0-2 5.14 9 0 0 0 0/0 7.0 9 5 4 0 7 11 .300															
2012	2012 Tucson (AAA) 2-1 2.79 10 0 0 0 3/4 9.2 11 3 3 0 1 5 .306															
	SAN DIEGO (MLB)	2-4	3.78	67	0	0	0	0/1	66.2	50	28	28	11	33	75	.207
2013	Tucson (AAA)	4-3	2.84	33	0	0	0	3/3	44.1	43	15	14	5	14	44	.254
	SAN DIEGO (MLB)	1-0	3.19	33	0	0	0	0/0	31.0	36	15	11	3	19	31	.303
2014	Norfolk (AAA)	3-1	3.47	17	0	0	0	1/2	23.1	26	10	9	1	6	43	.286
	BALTIMORE (MLB)	7-1	3.18	46	0	0	0	0/0	62.1	48	24	22	6	25	54	.216
2015	BALTIMORE (MLB)	5-3	2.72	62	0	0	0	1/2	79.1	57	25	24	7	38	89	.203
2016	BALTIMORE (MLB)	10-4	2.05	71	0	0	0	2/7	79.0	57	23	18	7	25	92	.201
2017	BALTIMORE (MLB)	4-5	3.18	67	0	0	0	18/24	68.0	51	27	24	7	26	70	.208
2018	BALTIMORE (MLB)	1-2	4.85	42	0	0	0	11/13	39.0	50	24	21	4	19	38	.303
	ATLANTA (MLB)	1-2	1.52	27	0	0	0	1/3	23.2	22	8	4	1	9	22	.237
2019	CHI CUBS (MLB)	4-3	6.13	42	0	0	0	0/2	39.2	42	27	27	3	28	45	.284
	NY METS (MLB)	1-1	3.68	16	0	0	0	0/1	14.2	15	6	6	1	3	15	.263
2020	NY METS (MLB)	1-0	5.84	14	0	0	0	0/0	12.1	8	8	8	2	14	14	.186
2021	Louisville (AAA)	0-0	0.00	8	0	0	0	0/0	8.2	5	1	0	0	1	15	.167
	CINCINNATI (MLB)	1-2	6.30	35	0	0	0	1/3	30.0	30	26	21	5	18	33	.254
Minor L	eague Totals:	21-16	2.36	275	0	0	0	119/129	309.1	252	88	81	17	61	390	.221
Major L	eague Totals:	38-29	3.55	531	0	0	0	34/56	552.2	475	246	218	57	264	589	.232

BRANDON BRENNAN



BATS: Right THROWS: Right HEIGHT: 6-4 WEIGHT: 207

BORN: 7/26/91 in Mission Viejo, CA (Opening Day Age: 30)

PRO SEASON: 10th MLB SERVICE TIME: 2.007

ACQUIRED: Signed by the Braves as a minor league free agent on 3/10/22.

2021 SEASON RECAP

- With Seattle: Participated in Seattle Mariners Spring Training ... Designated for assignment on 4/28.
- With Boston: Claimed off waivers by the Boston Red Sox on 5/3 and immediately optioned to Triple-A Worcester ... Recalled on 6/10 ... 6/12 vs TOR: made his sole MLB appearance of the season (ND, 3.0 IP, 3 H, 2 BB, 1 SO) ... Designated for assignment on 6/13 and outrighted to Worcester on 6/16.
- With Worcester: In eight games before his recall, posted a 2.16 ERA and .222 BAA with one save ... Did not allow an earned run in 21 of his 32 appearances ... Released by the Red Sox on 9/13.

CAREER NOTES

2020: Appeared in five games for Mariners, posting a 3.68 ERA ... Missed most of the shortened season due to a strained oblique (7/27-9/15).

2019: Made his MLB debut on 3/21 at Oakland in the Tokyo Dome in Japan... Did not allow a run through his first eight appearances ... Placed on the 10-day injured list with a right shoulder strain on 6/14 ... Posted 1.04 ERA (1 ER in 8.2 IP) in nine rehab games between the AZL Mariners and Triple-A Tacoma ... Returned to Seattle on 8/6, making three more appearances before returning to the injured list on 8/14 (right shoulder inflammation) ... Made one rehab appearance with Tacoma on 8/29 before returning to Seattle on 9/1 ... Had 1.59 ERA (2 ER in 11.1 IP), 0.79 WHIP, and .111 BAA in September (11G).

2018: Went 5-4 with a 3.25 ERA in 44 games between Double-A Birmingham and Triple-A Charlotte ... Posted a 1.72 ERA (3 ER in 15.2 IP) in June (8G) ... Promoted to Charlotte on 8/25.

2017: Combined for a 2-2 record, 4.68 ERA, 1.54 WHIP, 274 BAA, and 15 saves (15-for-15) in 42 games between Birmingham and Charlotte ... After a rough May (9.00 ERA, 9 G), had a strong June (0.90 ERA, 7G) ... Promoted to Charlotte on 7/20 ... Posted a 0.81 ERA (1 ER in 11.0 IP) over his final eight appearances.

2016: Split the campaign between Birmingham and Advanced-A Winston-Salem, going 3-12 with a 6.79 ERA, 1.68 WHIP, and .319 BAA ... Set a career-high with 103.1 IP ... As a starter, posted a 7.56 ERA in 72.2 IP ... Sent to Winston-Salem on 5/3 ... Tossed the only complete games of his career in back-to-back starts (6/1 vs. Carolina and 6/6 vs. Wilmington), the latter being a shutout ... Promoted back to Birmingham on 6/8, moved to the bullpen on 7/1.

2015: Pitched exclusively as a starter for Winston-Salem, posting a 3.55 ERA in 12 starts ... Started season on the 7-day injured list ... Made season debut on 6/15 ... Returned to the 7-day injured list on 8/6 and was activated on 8/23 ... Pitched in Game 1 of the Carolina League semifinals (L, 6.2 IP, 5 H, 4 ER, 3 BB, 1 SO).

TRANSACTIONS

Selected by the Chicago White Sox in the fourth round of the 2012 June draft out of Orange Coast College (Costa Mesa, CA) ... Signed by the Colorado Rockies as a minor league free agent (11/13/18) ... Claimed by the Seattle Mariners off waivers from the Rockies (12/13/18) ... Claimed by the Boston Red Sox off waivers from the Mariners (5/3/21) ... Signed by the Atlanta Braves as a minor league free agent (3/10/22).

MAJOR LEAGUE FIRSTS

GAME:

3/21/19, SEA at OAK (1.0 IP, 1 H, 0 R, 1 BB)

STRIKEOUT:

3/28/19, SEA vs. BOS (Andrew Benintendi)

VVIIN

4/11/19, SEA at KC (1.0 IP, 0 H, 0 R, 3 SO in 7-6 win)

SINGLE-GAME CAREER HIGHS

IP: 9.0 (2x, last: 6/6/16, WS vs. WIL)SO: 7 (6x, last: 6/6/16, WS vs. WIL)

BB: 6 (5/11/13, KAN at ASH)
H: 13 (5/22/13, KAN vs. WV)
ER: 10 (4/11/16, BIR at JAX)

CAREER PITCHING STATS																
YEAR	CLUB	W-L	ERA	G	GS	CG	SHO	sv	IP	Н	R	ER	HR	BB	so	BAA
2012	Great Falls (Rk)	3-2	4.34	14	7	0	0	0/0	37.1	44	27	18	2	16	31	.297
2013	Kannapolis (A)	4-9	5.53	15	15	0	0	0/0	81.1	99	66	50	7	27	54	.298
2014	Great Falls (Rk)	1-1	3.20	5	5	0	0	0/0	19.2	17	8	7	2	7	12	.243
	Kannapolis (A)	2-0	2.55	3	3	0	0	0/0	17.2	11	5	5	0	6	15	.172
	Winston-Salem (Adv-A)	2-0	2.93	6	6	0	0	0/0	30.2	32	11	10	1	12	22	.286
2015	Winston-Salem (Adv-A)	3-4	3.55	12	12	0	0	0/0	58.1	55	29	23	2	24	39	.247
2016	Winston-Salem (Adv-A)	1-4	4.54	7	7	2	1	0/0	37.2	44	19	19	1	11	24	.297
	Birmingham (AA)	2-8	8.09	24	8	0	0	0/1	65.2	90	63	59	5	29	54	.331
2017	Birmingham (AA)	2-2	5.36	28	0	0	0	9/9	42.0	47	28	25	1	20	39	.283
	Charlotte (AAA)	0-0	3.06	14	0	0	0	6/6	17.2	16	6	6	0	9	16	.250
2018	Birmingham (AA)	4-3	3.10	40	1	0	0	1/1	69.2	54	28	24	4	21	70	.207
	Charlotte (AAA)	1-1	5.40	4	0	0	0	0/0	5.0	3	3	3	0	3	9	.176
2019	AZL Mariners (Rk)	0-1	0.00	1	1	0	0	0/0	1.0	1	3	0	0	1	3	.200
	Tacoma (AAA)	1-0	1.04	9	0	0	0	0/0	8.2	5	1	1	1	4	10	.185
	SEATTLE (MLB)	3-6	4.56	44	0	0	0	0/2	47.1	34	25	24	6	24	47	.201
2020	SEATTLE (MLB)	0-0	3.68	5	0	0	0	0/0	7.1	7	3	3	2	5	7	.250
2021	Worcester (AAA)	1-2	5.97	32	0	0	0	1/4	37.2	44	28	25	3	15	37	.293
	BOSTON (MLB)	0-0	0.00	1	0	0	0	0/0	3.0	3	0	0	0	2	1	.333
Minor L	eague Totals:	27-37	4.67	214	65	2	1	17/21	530.0	562	325	275	29	205	435	.273
Major L	Major League Totals:		4.21	50	0	0	0	0/2	57.2	44	28	27	8	31	55	.214

C

BATS: Left THROWS: Right HEIGHT: 6-1 WEIGHT: 190

BORN: 9/14/96 in Evansville, IN (Opening Day Age: 25)

PRO SEASON: 5th MLB SERVICE TIME: 0.000

ACQUIRED: Selected by the Braves in the 35th round of the 2018 June draft out of the

University of Southern Indiana (Evansville, IN).

2021 SEASON RECAP

LNGAN RRNWN

- With Rome: Spent the entire year with the Braves' High-A affiliate, batting .209 in 61 games ... Hit three of his six home runs in May, batting .237 in 19 games ... Slugged a pair of grand slams, on 5/5 at Winston-Salem (2-for-3, 4 RBI) and 6/22 at Aberdeen (1-for-4, 4 RBI)
- Defense: Posted a .995 fielding percentage (3 errors in 644 TC) in 60 games at catcher ... Threw out 15.0% (15-of-100) of attempting base stealers.
- Injury Report: Placed on the 60-day injured list on 8/16 and missed the remainder of the season.

CAREER NOTES

2020: Entered the season ranked the Braves' No. 24 prospect by Baseball America and No. 30 prospect by MLB. com ... Was a member of Atlanta's 60-player pool, spending the entirety of the season at the Braves' Alternate Site in Gwinnett.

2019: Named a South Atlantic League Midseason All-Star with Class-A Rome (.301, 13 extra-base hits, 26 RBI, .734 OPS in 51 first-half games) ... Between Rome and Advanced-A Florida, combined to hit .272 (18 2B, 1 3B, 1 HR, 37 R, 46 RBI, .647 OPS) in 99 games ... Named Rome's co-Player of the Month for June by Atlanta (.333/.348/.400 in 12 games) ... Promoted to Florida on 6/20 ... Defensively, posted a 39.8% caught stealing percentage (37-of-93) ... Ended the season ranked the Braves' No. 26 prospect by MLB.com.

2018: Made his professional debut, batting .272 (5 2B, 3 HR, 13 R, 16 RBI, .741 OPS) in 37 games with the Gulf Coast League Braves ... Had his best month in July, batting .340 with two homers, 11 RBI, and a .914 OPS in 15 games ... Batted .346 against left-handers, but hit all three of his homers against right-handers.

MISC

Is the son of former MLB catcher Kevin Brown, who played 85 games during a seven-year career with Texas (1996-97), Toronto (1998-99), Milwaukee (2000-01), and Boston (2002).

AWARDS & HONORS

South Atlantic League Midseason All-Star (2019).

TRANSACTIONS

Selected by the Atlanta Braves in the 35th round of the 2018 June draft out of the University of Southern Indiana (Evansville, IN).

MAJOR LEAGUE FIRSTS

Entering 2022, has not made his MLB debut.

SINGLE-GAME CAREER HIGHS

H: 3 (11x, last: 7/11/21, ROM vs. BG) HR: 1 (10x, last: 7/23/21, ROM at BG) RBI: 4 (4x, last: 6/22/21, ROM at ABD) R: 2 (11x, last: 7/23/21, ROM at BG)

SB: None

	CAREER HITTING STATS														
YEAR	CLUB	AVG	G	AB	R	Н	2B	3B	HR	RBI	ВВ	so	SB	ОВР	SLG
2018	GCL Braves (Rk)	.272	37	114	13	31	5	0	3	16	11	16	0	.346	.395
2019	Rome (A)	.301	51	193	25	58	11	1	1	26	11	39	0	.351	.383
	Florida (Adv-A)	.240	48	175	12	42	7	0	0	20	6	44	0	.269	.280
2021	Rome (Adv-A)	.209	61	230	19	48	8	0	6	32	10	64	0	.246	.322
Minor L	eague Totals:	.251	309	712	69	179	31	1	10	94	38	163	0	.297	.340

<u>Thomas Burrows</u>



BATS: Left THROWS: Left HEIGHT: 6-2 WEIGHT: 230

BORN: 9/14/94 in Florence, AL (Opening Day Age: 27)

PRO SEASON: 6th MLB SERVICE TIME: 0.000

ACQUIRED: Via trade with the Seattle Mariners in exchange for RHP Shae Simmons and OF

Mallex Smith on 1/11/17.

2021 SEASON RECAP

- With Gwinnett: His 2.64 ERA was the second-lowest of his career (min. 30.0 IP), trailing only 2017 with Class-A Rome (2.16 in 66.2 IP) ... Led team in relief strikeouts (65) ... 6/20-8/17: Went 2-0 with a 0.84 ERA (2 ER in 21.1 IP), 1.17 WHIP, and .139 BAA (10 H, 15 BB, 31 SO) in 16 games (1 start) ... 7/21-G2 vs. NOR: Made the first start of his pro career (ND, 1.0 IP, 0 H, 1 R, 0 ER, 3 BB, 2 SO) ... 8/17 at LOU: Improved to 3-0 (1.2 IP, 1 H, 0 R, 1 BB, 1 SO in 4-2 win) ... 9/9-9/30: Posted a 0.00 ERA (0 ER in 7.0 IP), 1.00 WHIP, and .167 BAA (4 H, 3 BB, 8 SO) over his final five appearances.
- <u>Lefty Lockdown:</u> Held left-handed batters to a .145 average and just one extra-base hit (double) in 62 at-bats.
- Prospecting: Opened the 2021 season ranked the Braves' No. 22 prospect by MLB.com ... Was no longer on Atlanta's Top 30 List at the end of the year.

GWINNETT CAREER

Since 2019, is 4-2 with a 3.55 ERA (33 ER in 83.2 IP), 1.34 WHIP, and .200 BAA in 62 games with the Stripers ... Is 6-for-8 (75.0%) in save chances ... The lone start of his career came with Gwinnett on 7/21/21 vs. Norfolk.

CAREER NOTES

2020: Was not on Braves' 60-man player pool, did not play.

2019: Earned the Atlanta Braves' Bill Lucas Award for Community Service, as well as Gwinnett's Community Service Award ... In 43 relief outings between Double-A Mississippi and Triple-A Gwinnett, went 2-4 with a 4.42 ERA, .221 BAA, 1.25 WHIP, and seven saves (7-for-9, 77.8%).

2018: Combined to go 6-2 with a 2.66 ERA, 11 saves (11-for-12) and a .199 BAA in 45 relief outings between Class-A Rome, Advanced-A Florida and Double-A Mississippi ... Fired 12.1 scoreless innings over his final nine games with Mississippi, logging four saves (4-for-4) ... Pitched for Peoria of the Arizona Fall League, going 0-0 with a 2.25 ERA in eight relief outings for the AFL champions.

2017: In his Atlanta system debut, was named a Braves Organization All-Star by MiLB.com ... In 38 outings with Class-A Rome, went 3-5 with a 2.16 ERA and three saves (3-for-6) ... Led all Atlanta minor league relievers with 92 strikeouts and ranked second in the system (min. 60.0 IP) with a 12.4 SO/9.0 IP ratio ... Also ranked in the top 10 among Braves' relief prospects (min. 30.0 IP) in hits/9.0 IP ratio (6th, 6.5), SO/BB ratio (T-6th, 3.68) and ERA (7th, 2.16).

2016: Made his pro debut with Short-A Everett in the Seattle Mariners organization, going 0-1 with a 2.55 ERA, six saves (6-for-7) and a .240 BAA in 20 relief outings ... Struck out 37 batters over 24.2 innings for a 13.5 SO/9.0 IP ratio, the second-highest in the Mariners system (min. 20.0 IP).

AWARDS & HONORS

Mil.B.com Atlanta Braves Organization All-Star (2017) ... Atlanta Braves Bill Lucas Award (2019) Gwinnett Stripers Community Service Award (2019).

TRANSACTIONS

Selected by the Seattle Mariners in the fourth round of the 2016 June draft out of the University of Alabama (Tuscaloosa, AL) ... Traded by the Mariners to the Atlanta Braves along with LHP Luiz Gohara in exchange for RHP Shae Simmons and OF Mallex Smith (1/11/17).

AMATEUR

Finished his collegiate career at the University of Alabama as the school's career leader with 30 saves over three seasons ... Named a Freshman All-American by Collegiate Baseball and the NCBWA in 2014 ... Also chosen as the relief pitcher on the SEC All-Freshman Team in 2014.

MAJOR LEAGUE FIRSTS

Entering 2022, has not made his MLB debut.

SINGLE-GAME CAREER HIGHS

IP: 3.0 (6x, last: 5/20/21, GWN at NAS) **SO:** 6 (2x, last: 5/20/21, GWN at NAS)

BB: 4 (5/9/19, GWN vs. BUF)

H: 4 (3x, last: 5/24/19, GWN vs. NOR) ER: 4 (2x, last: 8/24/19, MIS at BLX)

	CAREER PITCHING STATS															
YEAR	CLUB	W-L	ERA	G	GS	CG	SHO	sv	IP	Н	R	ER	HR	вв	so	BAA
2016	Everett (SS-A)	0-1	2.55	20	0	0	0	6/7	24.2	23	8	7	1	11	37	.240
2017	Rome (A)	3-5	2.16	38	0	0	0	3/6	66.2	48	20	16	1	25	92	.198
2018	Rome (A)	0-0	0.00	1	0	0	0	1/1	2.0	0	0	0	0	0	4	.000
	Florida (Adv-A)	6-2	3.28	29	0	0	0	4/5	46.2	38	22	17	0	30	55	.225
	Mississippi (AA)	0-0	1.42	15	0	0	0	6/6	19.0	10	3	3	0	6	27	.154
2019	Mississippi (AA)	1-3	3.86	16	0	0	0	1/2	21.0	16	11	9	2	6	24	.205
	Gwinnett (AAA)	1-1	4.75	27	0	0	0	6/7	36.0	31	21	19	3	18	39	.230
2021	Gwinnett (AAA)	3-1	2.64	35	1	0	0	0/1	47.2	29	17	14	4	34	67	.176
Minor L	eague Totals:	14-13	2.90	181	1	0	0	27/35	263.2	195	102	85	11	130	345	.204

RYAN CASTEEL



BATS: Right THROWS: Right HEIGHT: 6-1 WEIGHT: 205

BORN: 6/6/91 in Chattanooga, TN (Opening Day Age: 30)

PRO SEASON: 12th **MLB SERVICE TIME:** 0.000 **ACQUIRED:** Signed by the Braves as a minor league free agent on 11/29/21.

2021 RECAP

- With Gwinnett: Spent the entire season with the Stripers, making starts at first base (29), catcher (5), and designated hitter (3) ... Led the club in pinch-hit at-bats (28) ... May: Hit .345 (10-for-29, 3 2B, 1 HR, 4 R, 7 RBI) in 14 games ... 5/15-5/18: Had six RBI in a three-game span, including multi-RBI efforts on 5/15 vs. LOU (1-for-2, double, 3 RBI) and 5/16 vs. LOU (1-for-3, HR, 2 RBI) ... 6/24 at NOR: Crushed a game-winning grand slam (#3) in a 6-2 victory (1-for-4, season-high 4 RBI), his second career slam (first since 7/20/13 with Adv-A Modesto) ... 8/8-G2 vs. CLT: Homered for the first time since 6/24, a decisive two-run shot (#4) in 8-2 victory ... 9/9 at COL: Blasted a solo homer (#6) for lone run in 1-0 win ... 9/1-9/19: Hit .333 (7-for-21, 3 HR, 3 R, 6 RBI, 1.153 OPS) in seven games.
- <u>Best with Bases Loaded:</u> Tied for the team lead in hits with the bases loaded (4), batting .667 (4-for-6, 2 2B, 1 HR, 12 RBI, 2.125 OPS).

TRIPLE-A CAREER

Entering 2022, has played 145 Triple-A games over parts of three seasons with Albuquerque (2015-16) and Gwinnett (2021) ... Batting .247 (108-for-438, 22 2B, 3 3B, 13 HR, 44 R, 68 RBI, 2 SB, .690 OPS).

CAREER NOTES

2020: Was not on the Braves' 60-man player pool, did not play.

2019: Led Double-A Mississippi and ranked second in the Southern League in both home runs (21) and RBI (73), bating .263 in 118 games ... Ranked third in the league in slugging percentage (.477) and tied for seventh in OPS (.811) ... Recorded the first three-homer game in M-Braves' history on 7/3 at Pensacola, setting a career high for runs (4) and tying career highs for hits (4-for-5) and RBI (5) ... Following the season, played for Santurce of the Puerto Rican Winter League (.229, 3 HR, 12 RBI in 27 games).

2018: Played for Lancaster of the independent Atlantic League and was selected to the circuit's Midseason and End-of-Season All-Star teams ... Also named Lancaster's Player of the Year ... Hit .321 with 16 homers, 70 RBI, and a .906 OPS in 104 games ... Following the season, played for Hermosillo of the Mexican Pacific Winter League (.186, 0 HR, 1 RBI in 12 games).

2017: Spent the entire season with Double-A Arkansas of the Seattle Mariners system, batting .272 in 100 games ... Named Texas League Player of the Week on 8/27, his second time winning the award (.391, 3 HR, 8 RBI during the week) ... After being drafted as a catcher, switched solely to first base and posted a .991 fielding percentage (7 errors in 776 TC) over 91 games ... Following the season, played for Los Mochis of the Mexican Pacific Winter League (.159, 1 HR, 4 RBI in 13 games).

2016: Logged 93 games between Triple-A Albuqerque (Colorado) and Double-A Jackson (Seattle), batting .237 with 17 doubles, three triples, six home runs, 40 runs, and

48 RBI ... Released by the Rockies on 7/4, signed with the Mariners on 7/7 ... Played in seven games for the Generals during the Southern League Playoffs (.217, 1 2B, 2 HR, 5 R, 5 RBI, .909 OPS), helping the club capture the league championship over Mississippi.

2015: Limited to just 42 games across three levels of the Rockies system ... Batted .306 with 11 doubles, one triple, two homers, 16 runs, 22 RBI, and two stolen bases ... Began the year with Albuquerque, making his Triple-A debut (.292, 2 HR, 20 RBI, 2 SB in 34 games) ... Placed the Isotopes' injured list on 6/1 (strained right quad) and missed over two months of the season ... Assigned to rehab with Short-A Boise on 7/31 and Double-A New Britain on 8/11 before rejoining Albuquerque on 8/19 ... Following the season, played five games for Estrellas of the Dominican Winter League (.333, 4-for-12).

2014: Spent the entire year with Double-A Tulsa, batting .280 in 113 games ... Selected to the Texas League Midseason All-Star Team after hitting .277 with 13 doubles, one triple, nine homers, and 35 RBI in 60 first-half games ... Named TL Player of the Week on 6/9 (.385, 3 HR, 7 RBI in six games during the week) ... Played in nine games during the Texas League Playoffs (.265, 2 2B, 2 R, 5 RBI) ... Following the season, played for Salt River of the Arizona Fall League (.258, 9 2B, 11 R, 15 RBI in 25 games).

2013: Named a California League Postseason All-Star after hitting .270 with career highs in doubles (30), triples (4), homers (22), runs (67), RBI (76), slugging percentage (.523), and OPS (.875) in 108 games with Modesto ... Ranked among league leaders in slugging (3rd), homers (T-6th), OPS (8th), and extra-base hits (T-9th, 56) ... Hit .289 with 16 homers, 44 RBI, and a .970 OPS in 54 road games ... Played in two games during the California League Playoffs (.111) ... Following the season, played for Melbourne of the Australian Baseball League (.343, 10 2B, 1 3B, 11 HR, 23 R, 36 RBI, 1.020 OPS in 45 games).

2012: Played 71 games with Class-A Asheville, batting .279 ... After hitting .236 in 30 first-half games, hit .310 with an .831 OPS over his final 41 games ... Hit .346 with 13 extra-base hits, 11 RBI, and an .896 OPS in 21 games in August ... Played in six games during the South Atlantic League Playoffs (.318, 1 2B, 1 HR, 5 R, 4 RBI), leading Asheville to the league championship.

2011: With Short-A Tri-City, hit .273 ... Played in four games during the Northwest League Playoffs (.125, 1 2B, 1 RBI).

2010: Made his professional debut, batting .305 in 43 games with Rookie-level Casper ... Earned Pioneer League Player of the Week on 8/30.

AWARDS & HONORS

Pioneer League Player of the Week (8/30/10) ... California League Postseason All-Star (2013) ... Texas League Player of the Week (6/9/14, 8/27/17) ... Texas League Midseason All-Star (2014) ... Atlantic League (Independent) Midseason All-Star (2018) ... Atlantic League (Independent) End-of-Season All-Star (2018) ... Lancaster Barnstormers Player of the Year (2018).

TRANSACTIONS

Selected by the Colorado Rockies in the 17th round of the 2010 June draft out of Cleveland State Community College (Cleveland, TN) ... Signed by the Seattle Mariners as a minor league free agent (7/7/16) ... Re-signed by Seattle as a minor league free agent (12/16/16) ... Signed with Lancaster of the independent Atlantic League (2/7/18) ... Signed by the Atlanta Braves as a minor league free agent (1/24/19) ... Re-signed by Atlanta as a minor league free agent twice (3/14/21 and 11/29/21).

MAJOR LEAGUE FIRSTS

Entering 2022, has not made his MLB debut.

SINGLE-GAME CAREER HIGHS

H: 4 (7x, last: 7/3/19, MIS at PNS)

HR: 3 (7/3/19, MIS at PNS)

RBI: 5 (2x, last: 7/3/19, MIS at PNS)

R: 4 (7/3/19, MIS at PNS)

SB: 2 (2x, last: 8/14/11, TC at EVE)

	CAREER HITTING STATS														
YEAR	CLUB	AVG	G	AB	R	Н	2B	3B	HR	RBI	ВВ	so	SB	OBP	SLG
2010	Casper (Rk)	.305	43	177	21	54	-8	1	3	22	10	35	2	.342	.412
2011	Tri-City (SS-A)	.273	56	198	31	54	17	2	1	30	24	40	8	.354	.394
2012	Asheville (A)	.279	71	251	28	70	24	2	2	28	19	44	6	.332	.414
2013	Modesto (Adv-A)	.270	108	411	67	111	30	4	22	76	50	118	1	.352	.523
2014	Tulsa (AA)	.280	113	436	63	122	22	1	16	56	39	94	3	.341	.445
2015	Boise (SS-A)	.267	4	15	2	4	1	0	0	0	0	6	0	.267	.333
	New Britain (AA)	.467	4	15	2	7	2	0	0	2	0	4	0	.467	.600
	Albuquerque (AAA)	.292	34	130	12	38	8	1	2	20	2	33	2	.301	.415
2016	Albuquerque (AAA)	.230	43	152	19	35	8	2	3	20	8	47	0	.273	.368
	Jackson (AA)	.243	50	185	21	45	9	1	3	28	19	51	3	.306	.351
2017	Arkansas (AA)	.272	100	389	47	106	25	0	12	61	31	84	1	.323	.429
2018	Lancaster (IND)	.321	104	410	51	117	20	3	16	70	34	53	3	.383	.523
2019	Mississippi (AA)	.263	108	411	47	108	21	2	21	73	43	121	0	.334	.477
2021	Gwinnett (AAA)	.224	68	156	13	35	6	0	8	28	15	49	0	.299	.417
Minor L	eague Totals:	.269	812	2925	373	788	180	16	93	442	262	726	26	.330	.437
Indeper	ndent League Totals:	.321	104	410	51	117	20	3	16	70	34	53	3	.383	.523

HENDRIK CLEMENTINA

NON-ROSTER INVITEE



BATS: Right THROWS: Right HEIGHT: 6-0 WEIGHT: 250

BORN: 6/17/97 in Willemstad, Curaco (Opening Day Age: 24)

PRO SEASON: 8th MLB SERVICE TIME: 0.000

ACQUIRED: Signed by the Braves as a minor league free agent on 2/11/21.

2021 SEASON RECAP

- With Mississippi: In his first year in the Braves organization, made his Double-A debut with the M-Braves ... Spent time on the Development List (6/23-7/5) and Temporary Inactive List (9/21-end of season) ... 8/5-9/16: After batting .120 in his first 25 games, hit .303 (20-for-66, 2 2B, 6 HR, 13 R, 17 RBI, .939 OPS) over his final 20 games ... Was not on the Postseason roster.
- <u>Defense:</u> Posted a .983 fielding percentage (4 errors in 242 TC) in 24 games (23 starts) at catcher ... Caught 26.5% (9-of-34) of attempting base stealers.

CAREER NOTES

2020: Was not a member of Cincinnati's 60-man player pool and did not play ... Released by the Reds on 8/24 ... Played six games for Bologna of the Italian Baseball League, batting .278 with three homers and 11 RBI.

2019: Played 91 games with Advanced-A Daytona, batting .249 ... Ranked among all Reds' farmhands in homers (T-5th, 14) and RBI (T-7th, 54) ... Named a Florida State League Midseason All-Star after batting .218 with five homers and 19 RBI in 46 first-half games ... Was his third straight season being selected to an All-Star Game ... Set a single-game career high with six RBI on 6/30 vs. Dunedin, going 3-for-5 with his second career two-homer game ... Saw time defensively at both catcher (59 games) and first base (1 game) ... Behind the plate, threw out 13.9% of attempting base stealers (11-of-79) and posted a .985 fielding percentage (8 errors in 525 TC).

2018: Selected to both the Midseason and Postseason All-Star Teams in the Midwest League and named a Reds Organization All-Star by MiLB.com ... Batted .268 with career highs in doubles (22), home runs (18), runs (38), RBI (59), and games (96) with Class-A Dayton ... His 18 blasts ranked fourth among all Cincinnati minor leaguers ... Produced the first multi-homer game of his career on 5/4 at Clinton (2-for-4, 2 HR, 3 RBI) ... Named Reds Minor League Player of the Month for May (.329, 5 2B, 1 3B, 7 HR, 15 R, 20 RBI, 1.162 OPS in 21 games) ... In 46 first-half games, hit .316 with 13 doubles, one triple, nine homers, 22 runs, and 35 RBI ... Defensively, played both catcher (64 games) and first base (1 game) ... Threw out 30.4% of attempting base stealers (24-of-79) and posted a .991 fielding percentage (5 errors in 577 TC).

2017: Played for both Ogden (LA Dodgers) and Billings (Cincinnati Reds) of the Rookie-level Pioneer League, earning selection to the circuit's Midseason and Postseason All-Star teams ... Batted .303 with 11 doubles, six home runs, 30 runs, and 35 RBI in 51 games between the two affiliates ... Combined to throw out 26.7% of attempting base stealers (16-of-60) and post a .993 fielding percentage (3 errors in 402 TC) in 39 games behind the plate ... Traded to the Reds as part of a deadline deal on 7/31.

2016: In his second season with the Rookie-level AZL Dodgers, hit .217 in 44 games.

2015: Made his debut stateside, batting .284 in 26 games with the AZL Dodgers.

2014: Named a Dominican Summer League All-Star with the Dodgers' affiliate during his pro debut ... Hit .275 in 49 games.

AWARDS & HONORS

Dominican Summer League All-Star (2014) ... Pioneer League Midseason All-Star (2017) ... Pioneer League Postseason All-Star (2017) ... Midwest League Midseason All-Star (2018) ... Midwest League Postseason All-Star (2018) ... MiLB.com Cincinnati Reds Organization All-Star (2018) ... Florida State League Midseason All-Star (2019).

TRANSACTIONS

Signed by the Los Angeles Dodgers as a non-drafted free agent (12/13/13) ... Traded by the Dodgers to the Cincinnati Reds along with LF Scott Van Slyke in exchange for LHP Tony Cingrani (7/31/17) ... Signed by the Atlanta Braves as a minor league free agent (2/11/21).

MAJOR LEAGUE FIRSTS

Entering 2022, has not made his MLB debut.

SINGLE-GAME CAREER HIGHS

H: 4 (5x, last: 8/27/19, DBT vs. STL)

HR: 2 (2x, last: 6/30/19, DBT vs. DUN)

RBI: 6 (6/30/19, DBT vs. DUN)

R: 3 (3x, last: 5/31/18, DAY vs. WM)

SB: 1 (8x, last: 8/11/19, DBT at STL)

	CAREER HITTING STATS														
YEAR	CLUB	AVG	G	AB	R	Н	2B	3B	HR	RBI	ВВ	so	SB	ОВР	SLG
2014	DSL Dodgers (Rk)	.275	49	182	22	50	11	1	2	18	6	32	3	.314	.379
2015	AZL Dodgers (Rk)	.284	26	81	12	23	5	0	0	10	7	22	1	.348	.346
2016	AZL Dodgers (Rk)	.217	44	157	22	34	4	1	6	23	14	42	2	.286	.369
2017	Ogden (Rk)	.370	24	92	17	34	5	0	4	25	10	16	0	.439	.554
	Billings (Rk)	.240	27	96	13	23	6	0	2	10	7	25	0	.302	.365
2018	Dayton (A)	.268	96	340	38	91	22	1	18	59	30	99	1	.327	.497
2019	Daytona (Adv-A)	.249	91	338	30	84	13	0	14	54	19	92	1	.296	.411
2021	Mississippi (AA)	.206	45	141	17	29	3	0	8	21	11	49	0	.260	.397
Minor I	eague Totals:	258	402	1427	171	368	69	3	54	220	104	377	8	314	424

CORBIN CLOUSE



BATS: Switch THROWS: Left HEIGHT: 6-0 WEIGHT: 210

BORN: 6/26/95 in Lansing, MI (Opening Day Age: 26)

PRO SEASON: 6th MLB SERVICE TIME: 0.000

ACQUIRED: Selected by the Braves in the 27th round of the 2016 June draft out of Davenport

University (Grand Rapids, MI).

2021 SEASON RECAP

- In MiLB: Between the FCL Braves and Double-A Mississippi, went 1-0 with a 1.48 ERA (4 ER in 24.1 IP), .198 BAA, and one save (1-for-2) in 13 games (3 starts).
- With FCL Braves: Joined the rookie-level club on 7/15 for his first game action since 8/21/19 with Gwinnett ...
 7/16 at FCL Rays: In his first outing, struck out 10 over 8.0 innings in relief (win, 5 H, 4 R, 1 ER) ... His final three outings were all starts of 2.0-innings or less.
- With Mississippi (Regular Season): Promoted to the M-Braves on 8/10 and made eight relief appearances to finish the year, posting a 1.59 ERA and .225 BAA ... 8/20 at MTG: Earned his lone save of the year (1.0 IP, 0 H, 0 ER, 3 SO)... 8/24 vs. PNS: Struck out five over 2.0 hitless innings.
- With Mississippi (Postseason): Pitched twice during the Double-A South Championship Series vs. Montgomery, going 0-0 with a 5.40 ERA (1 ER in 1.2 IP) and .200 BAA.

GWINNETT CAREER

From 2018-19, went 1-3 with a 4.43 ERA (22 ER in 44.2 IP), .243 BAA, and one save (1-for-3) in 28 games (4 starts) with the Stripers ... Three of his four Triple-A starts came in 2018 (0-0, 3.38 ERA, 3 ER in 8.0 IP) ... Lone win came on 8/21/18-G2 vs. Durham (2.0 IP, 0 H, 0 R, 4 SO).

CAREER NOTES

2020: Was not on Braves' 60-man player pool, didn't pitch.

2019: Went 0-3 with a 5.52 ERA, .262 BAA, and one save (1-for-3) in 23 games (1 start) between Triple-A Gwinnett and the GCL Braves ... Placed on Gwinnett's seven-day injured list on 5/2, activated on 7/11 ... Placed on the seven-day injured list again on 8/23 and missed the remainder of the season ... Joined the GCL Braves on 7/3 and pitched twice on rehab.

2018: Named an Atlanta Braves' Organization All-Star by MiLB.com ... Went 6-2 with a 1.94 ERA, .214 BAA and four saves (4-for-6) in 45 games (3 starts) between Double-A Mississippi and Gwinnett ... Ranked among the top 10 Atlanta farmhands in reliever ERA (3rd, 1.94), saves (T-8th, 4), and SO/BB ratio (9th, 3.42) ... His 11.5 SO/9.0 IP ratio (83 SO in 65.0 IP) ranked fifth among Braves' minor leaguers with at least 40 appearances ... Went 4-2 with a 0.77 ERA and four saves (4-for-4) over his last 20 outings with Mississippi ... Promoted to Gwinnett on 8/11, as of that date

ranked second among Southern League relief leaders in SO/9.0 IP ratio (11.94, 65 SO in 49.0 IP) ... In seven games (3 starts) during his Triple-A debut with the Stripers, went 1-0 with a 2.25 ERA and .207 BAA ... Held International League opponents to a .080 average and posted a 1.13 ERA in his four relief outings.

2017: Went 5-4 with a 2.53 ERA and 72 strikeouts in 41 games between Advanced-A Florida and Mississippi ... His 2.53 ERA ranked eighth among Atlanta minor league relievers (min. 30.0 IP) ... His 11.4 SO/9.0 IP ratio ranked fifth among Braves' minor league relievers (min. 50.0 IP).

2016: Split his first professional season between Rookie-level Danville and Class-A Rome, going 5-0 with a 1.19 ERA and four saves in 19 games ... His 1.19 ERA led all Braves' minor league relievers (min. 30.0 IP) ... Went 0-1 with a 0.00 ERA in four postseason appearances as Rome won the South Atlantic League championship.

AWARDS & HONORS

MiLB.com Atlanta Braves Organization All-Star (2018).

TRANSACTIONS

Selected by the Atlanta Braves in the 27th round of the 2016 June draft out of Davenport University (Grand Rapids, MI).

MAJOR LEAGUE FIRSTS

Entering 2022, has not made his MLB debut.

SINGLE-GAME CAREER HIGHS

IP: 8.0 (7/16/21, FCL BRA at FCL RAY)
SO: 10 (7/16/21, FCL BRA at FCL RAY)
BB: 4 (2x, last: 7/16/21, FCL BRA at FCL RAY)
H: 5 (3x, last: 7/16/21, FCL BRA at FCL RAY)

ER: 4 (4/12/17, FLA vs. DUN)

	CAREER PITCHING STATS															
YEAR	CLUB	W-L	ERA	G	GS	CG	SHO	sv	IP	Н	R	ER	HR	ВВ	so	BAA
2016	Danville (Rk)	1-0	0.00	4	0	0	0	1/1	6.2	0	0	0	0	2	16	.000
	Rome (A)	4-0	1.52	15	0	0	0	4/5	23.2	13	4	4	1	13	37	.160
2017	Florida (Adv-A)	2-0	2.31	25	0	0	0	2/2	35.0	31	13	9	0	21	46	.228
	Mississippi (AA)	3-4	2.86	16	0	0	0	1/3	22.0	21	8	7	2	13	26	.256
2018	Mississippi (AA)	5-2	1.84	38	0	0	0	4/6	49.0	38	11	10	0	21	65	.216
	Gwinnett (AAA)	1-0	2.25	7	3	0	0	0/0	16.0	12	4	4	0	4	18	.207
2019	GCL Braves (Rk)	0-0	3.86	2	0	0	0	0/0	2.1	3	3	1	0	0	2	.273
	Gwinnett (AAA)	0-3	5.65	21	1	0	0	1/3	28.2	29	18	18	6	13	37	.261
2021	FCL Braves (Rk)	1-0	1.38	5	3	0	0	0/1	13.0	8	5	2	0	5	16	.174
	Mississippi (AA)	0-0	1.59	8	0	0	0	1/1	11.1	9	4	2	1	6	17	.225
Minor L	eague Totals:	17-9	2.47	141	7	0	0	14/22	207.2	164	70	57	10	98	280	.216

WILLIAM CONTRERAS

40-MAN ROSTER

C

BATS: Right THROWS: Right HEIGHT: 6-0 WEIGHT: 180

BORN: 12/24/97 in Puerto Cabello, Venezuela (Opening Day Age: 24)

PRO SEASON: 8th MLB SERVICE TIME: 0.112

ACQUIRED: Signed by the Braves as a non-drafted free agent on 2/1/15.

2021 SEASON RECAP

- With Atlanta (Regular Season): Recalled four times (4/25, 5/2, 8/21, 9/10) ... Hit .215 in 52 games.
- With Atlanta (Postseason): Was on the Braves' roster for the entirety of the MLB Postseason, but logged just one pinch-hit at-bat in NLDS Game 5 (0-for-1).
- With Gwinnett: After opening the year in the Majors, was optioned to Gwinnett for his Triple-A debut on 7/8 ... Hit safely in 31 of 44 games, posting 11 multi-hit efforts ... 7/8-7/31: In his first 19 Triple-A games, hit .343 (24-for-70) and ranked among the Triple-A East top five in RBI (1st, 23), homers (T-1st, 8), SLG (2nd, .757), total bases (3rd, 53), extra-base hits (T-3rd, 13), OPS (4th, 1.152), and runs (T-5th, 17) ... 7/18 at CLT: His 9th-inning RBI double tallied the decisive run in a come-frombehind 13-12 victory (3-for-6, 2 2B, 5 RBI) ... 8/25 at NAS: Delivered a game-winning RBI single in the 10th for a 5-4 win (2-for-4, R, RBI).
- <u>Diff'rent Streaks</u>: Posted a 13-game hitting streak from 7/10-7/27, tied for Gwinnett's longest of the year (.385, 20-for-52, 5 2B, 7 HR, 14 R, 20 RBI, 1.333 OPS) ... Notched a team-best six-game RBI streak from 7/16-7/23 (.400, 10-for-25, 3 2B, 5 HR, 14 RBI, 1.564 OPS).
- Triple-A East Player of the Week: Selected for 7/13-7/18 after batting .462 (12-for-26, 3 2B, 3 HR, 7 R, 12 RBI, 1.440 OPS).
- Prospecting: Opened the season ranked the Braves' No. 7 prospect by MLB.com ... Graduated from Atlanta's Top 30 list by season's end.

CAREER NOTES

2020: Entered the year ranked the Braves' No. 9 prospect by MLB.com ... Spent the majority of the season at the Alternate Training Site at Coolray Field ... Added to the Braves' Opening Day roster on 7/24 and made his Major League debut that day at the New York Mets, serving as a defensive replacement ... Batted .400 in four games before being optioned to the Alternate Training Site on 7/29.

2019: Was a Florida State League Midseason All-Star with Advanced-A Florida and hit .255 (97-for-381, 20 2B, 6 HR, 50 R, 39 RBI) in 110 games between Florida and Double-A Mississippi ... Entered the season ranked the Braves' No. 9 prospect by MLB.com, rose to No. 8 by the end of the campaign ... Had a .983 fielding percentage and 32.7% caught stealing percentage (32-for-98) in 96 games at catcher.

2018: Named a South Atlantic League Postseason All-Star and Braves Organization All-Star by Mil.B.com ... Played 105 games between Class-A Rome and Advanced-A Florida, combining to bat .285 (111-for-390, 24 2B, 1 3B, 11 HR, 57 R, 49 RBI, .783 OPS) in 105 games ... Finished the season ranking among the Braves' top 10 farmhands in doubles (T-5th), runs (T-7th), batting (8th), OPS (8th), hits (9th), and home runs (T-9th) ... Named Rome's Player of the Month for July (.300, 9 2B, 1 3B, 5 HR, 19 R, 21 RBI, .995 OPS in 23 games) ... Promoted to Florida on 8/1.

2017: Earned rookie-level Danville's Player of the Year award and Appalachian League Postseason All-Star honors ... Had a 14-game hitting streak from 7/2-7/23, the second-longest in the Appy League (.392, 3 2B, 3 HR, 16 R, 11 RBI)

MISC

Is the brother of Chicago Cubs catcher Willson Contreras.

AWARDS & HONORS

Rookie-level Danville Player of the Year (2017) ... Appalachian League Postseason All-Star (2017) ... South Atlantic League Postseason All-Star (2018) ... MiLB.com Atlanta Braves Organization All-Star (2018) ... Florida State League Midseason All-Star (2019) ... Triple-A East Player of the Week (7/19/21) ... World Series Champion (2021).

TRANSACTIONS

Signed by the Atlanta Braves as a non-drafted free agent (2/1/15).

MAIOR LEAGUE FIRSTS

GAME:

7/24/20, ATL at NYM (defensive replacement)

HIT:

7/25/20, ATL at NYM (RBI double off Hunter Strickland)

HOME RUN:

5/5/21, ATL at WSH (solo off Erick Fedde)

SINGLE-GAME CAREER HIGHS

H: 4 (5x, last: 7/21/19, MIS vs. PNS)

HR: 2 (6/5/18, ROM at ASH)

RBI: 5 (2x, last: 7/18/21, GWN at CLT)

R: 3 (2x, last: 7/14/17, DAN at PRN)

SB: 1 (4x, last: 7/3/18, ROM vs. KAN)

					CARE	ER HITT	ING ST	ATS							
YEAR	CLUB	AVG	G	AB	R	н	2B	3B	HR	RBI	ВВ	so	SB	OBP	SLG
2015	DSL Braves (Rk)	.314	49	172	21	54	9	4	0	32	15	21	2	.370	.413
2016	GCL Braves (Rk)	.264	30	72	8	19	5	0	1	8	7	15	0	.346	.375
2017	Danville (Rk)	.290	45	169	29	49	10	1	4	25	24	30	1	.379	.432
2018	Rome (A)	.293	82	307	54	90	17	1	11	39	29	73	1	.360	.463
	Florida (Adv-A)	.253	23	83	3	21	7	0	0	10	6	16	0	.300	.337
2019	Florida (Adv-A)	.263	50	190	26	50	11	0	3	22	14	44	0	.324	.368
	Mississippi (AA)	.246	60	191	24	47	9	0	3	17	15	40	0	.306	.340
2020	ATLANTA (MLB)	.400	4	10	0	4	1	0	0	1	0	4	0	.400	.500
2021	Gwinnett (AAA)	.290	44	155	26	45	8	0	9	29	13	36	0	.357	.516
	ATLANTA (MLB)	.215	52	163	19	35	4	1	8	23	19	54	0	.303	.399
Minor L	eague Totals:	.280	383	1339	191	375	76	6	31	181	123	275	4	.347	.415
Major L	eague Totals:	.225	56	173	19	39	5	1	8	24	19	58	0	.308	.405

BATS: Left THROWS: Right WEIGHT: 160 **HEIGHT**: 6-0

BORN: 4/13/95 in Seattle, WA (Opening Day Age: 26)

PRO SEASON: 9th MLB SERVICE TIME: 0.000

ACQUIRED: Signed by the Braves as a minor league free agent on 12/20/21.

2021 SEASON RECAP

- With Arkansas: Spent the entire year with Seattle's Double-A affiliate, batting .258 in 83 games during his second season with the Travelers (first since 2019) ... Ranked 10th in the Double-A Central in OBP (.367) ... Set a career high with three triples, tied career highs in homers (4) and stolen bases (18) ... Hit all four of his homers on the road, batting .290 (45-for-155, 29 R, 12 RBI, .801 OPS) ... 6/4-6/30: Posted a 10-game hitting streak (.390, 16-for-41, 2 2B, 2 HR, 9 R, 6 RBI, 5 SB) ... 6/6 at WCH: Set career highs in stolen bases (4) and runs (4), finishing 2-for-3 ... 6/27 at NWA: Tallied the second multi-homer game of his career with solo and two-run shots (2-for-5, 3 RBI) ... 9/10 at SPR: Matched a career high with four hits, falling a homer shy of the cycle (4-for-5, 1 2B, 1 3B, 2 R, 1 RBI).
- On Defense: Saw action at shortstop (36G), second base (28G), third base (9G) and left field (1G)

CAREER NOTES

2020: Despite being invited to Spring Training by Seattle, was not on the Mariners' 60-man player pool, didn't play.

2019: In his first full Double-A season with Arkansas, hit .264 in a career-high 124 games ... Reached base safely in 33 consecutive games from 7/28-9/2, tied for the longest streak in the Texas League (.314, 37-for-118, 4 2B, 17 R, 9 RBI, 9 SB, 18 BB) ... Played in five games during the Texas League Playoffs, batting .211 (4-for-19, 1 RBI, 1 SB).

2018: Spent most of the season on the Injured List after having surgery to repair the labrum in his right shoulder ... Between the AZL Mariners (rehab assignment) and Advanced-A Modesto, hit .320 (32-for-100, 4 2B, 14 R, 13 RBI) in 27 games.

2017: Reached base safely in 99 of 120 games with Modesto, batting .271 with career highs in hits (127), doubles (20), runs (67), RBI (39), and steals (18) ... Earned Seattle's Edgar Martinez PTPA (Productive Team Plate Appearance) Award ... Posted a 17-game hitting streak from 7/24-8/10 (.392, 31-for-79, 3 2B, 1 3B, 1 HR, 12 R, 9 RBI, .910 OPS) ... Reached base in 22 consecutive games from 7/17-8/10 (.354, 34-for-96, 3 2B, 2 3B, 1 HR, 17 R, 10 RBI, .870 OPS) ... Also pitched once, earning his first career win on 4/6 at Lake Elsinore (2.0 IP, 0 H, 0 R, 0 BB, 1 SO) ... Helped lead Modesto to the Cal League title, batting .240 (6-for-25, 1 2B, 2 HR, 9 R, 7 RBI, 3 SB) in six games.

2016: Between Everett and Bakersfield, hit .319 (69-for-216, 10 2B, 1 3B, 4 HR, 35 R, 27 RBI, 6 SB) in 55 games ... Was on the Injured List with a right shoulder dislocation from 4/7-6/17 ... Played in two games during the California League Playoffs, batting .000 (0-for-7).

2015: Across three levels of the Mariners organization, hit .260 (63-for-242, 13 2B, 2 3B, 1 HR, 33 R, 23 RBI, 12 SB) in 71 games ... Made his Double-A debut with Jackson (5/25-6/10) and Advanced-A debut with Bakersfield (8/23-8/30) ... Played in two games during the Northwest League Playoffs, batting .400 (4-for-10, 1 2B, 1 RBI, 1 SB).

2014: Spent the entire year with Short-A Everett, batting .231 in 63 games ... Made a career-high three relief appearances, going 0-1 with a 4.91 ERA (2 ER in 3.2 IP) and two strikeouts.

2013: In his pro debut, combined to bat .255 (40-for-157, 7 2B, 2 3B, 27 R, 13 RBI, 3 SB) in 44 games between the AZL Mariners and Rookie-level Pulaski ... Made his first career pitching appearance on 8/30 at Elizabethton (loss, 1.2 IP, 3 H, 1 ER) ... Played in one game during the Appalachian League Playoffs, going 0-for-1.

MISC

Played for the Adelaide Bite of the Australian Baseball League in 2015-16 and 2016-17 ... Combined to bat .291 (74-for-254, 18 2B, 1 3B, 4 HR, 46 R, 28 RBI, 18 SB) in 64 games across the two seasons.

TRANSACTIONS

Selected by the Seattle Mariners in the 37th round of the 2013 June draft out of Kentlake High School (Kent, WA) ... Signed by the Atlanta Braves as a minor league free agent (12/20/21).

MAJOR LEAGUE FIRSTS

Entering 2022, has not made his MLB debut.

SINGLE-GAME CAREER HIGHS

H: 4 (3x, last: 9/10/21, ARK at SPR) HR: 2 (2x, last: 6/27/21, ARK at NWA)

4 (6/6/21, ARK at WCH)

RBI: 5 (8/24/16, BAK vs. SJ) R: 4 (6/6/21, ARK at WCH) SB:

					CAREE	R HITT	ING ST	ATS							
YEAR	CLUB	AVG	G	AB	R	Н	2B	3B	HR	RBI	ВВ	so	SB	OBP	SLG
2013	AZL Mariners (Rk)	.262	42	149	26	39	7	2	0	13	15	26	3	.331	.336
	Pulaski (Rk)	.125	2	8	1	1	0	0	0	0	1	1	0	.222	.125
2014	Everett (SS-A)	.231	63	216	24	50	6	1	1	11	19	36	2	.295	.282
2015	Everett (SS-A)	.254	57	197	28	50	11	2	1	19	25	38	12	.344	.345
	Bakersfield (Adv-A)	.375	6	24	4	9	2	0	0	2	1	3	0	.400	.458
	Jackson (AA)	.190	8	21	1	4	0	0	0	2	3	6	0	.292	.190
2016	Bakersfield (Adv-A)	.306	43	170	25	52	6	1	3	21	14	32	3	.357	.406
2017	Modesto (Adv-A)	.271	121	468	67	127	20	2	2	39	50	88	18	.345	.335
2018	AZL Mariners (Rk)	.423	7	26	2	11	0	0	0	5	2	5	0	.464	.423
	Modesto (Adv-A)	.284	20	74	12	21	4	0	0	8	7	16	1	.345	.338
2019	Arkansas (AA)	.264	124	440	49	116	13	0	2	33	53	85	17	.345	.307
2021	Arkansas (AA)	.258	83	295	45	76	14	3	4	24	47	69	18	.367	.366
Minor L	eague Totals:	.269	588	2134	294	573	87	11	14	183	245	411	77	.347	.339

JASON CREASY



BATS: Right THROWS: Right HEIGHT: 6-3 WEIGHT: 224

BORN: 5/13/92 in Raleigh, NC (Opening Day Age: 29)

PRO SEASON: 10th MLB SERVICE TIME: 0.000

ACQUIRED: Signed by the Braves as a minor league free agent on 2/9/22.

2021 SEASON RECAP

 <u>Did Not Play:</u> Released by the Atlanta Braves on 2/21 and remained unsigned through the season.

CAREER NOTES

2020: Was not on the Braves' 60-man player pool, did not play.

2019: Combined to go 4-1 with a 4.45 ERA, .260 BAA, 1.34 WHIP, and 11 saves in 49 games between Double-A Mississippi and Triple-A Gwinnett ... Led the Atlanta minor league system in saves (11-for-14, 78.6%), games pitched (49), and games finished (30) ... Across three stints with the Stripers (4/18-7/5, 7/18-7/21, 7/27-8/1), went 3-1 with a 5.59 ERA, .259 BAA, and three saves (3-for-4) in 30 games ... Also made 19 relief appearances for the M-Braves, going 1-0 with a 2.66 ERA, .261 BAA, and eight saves (8-for-10) ... Returned to the Stripers on 9/4, pitched once in the Governors' Cup Semifinals vs. Columbus, taking the loss in the decisive Game 4 on 9/7 (0.0 IP, 1 H, 1 R, 1 ER, 2 BB).

2018: Went 1-1 with a 2.88 ERA in 47 games between Long Island and Southern Maryland of the independent Atlantic League ... Struck out 50 in 36.2 innings of work over 44 outings with Southern Maryland ... Signed by the Arizona Diamondbacks on 8/21 and sent to Advanced-A Visalia ... Went 1-1 with a 6.75 ERA in six relief appearances for the Rawhide.

2017: Released by the Pittsburgh Pirates on 4/3 ... Signed with the St. Paul Saints of the independent American Association ... Went 4-5 with a 5.68 ERA in 11 starts for the Saints.

2016: Combined to go 4-1 with a 4.95 ERA in 12 games (5 starts) between Short-A West Virginia, Double-A Altoona and Triple-A Indianapolis of the Pirates organization ... Placed on the 7-day injured list on 4/30 (right forearm strain) and was out of action until a rehab assignment with West Virginia from 8/6-8/17 ... Promoted to Indianapolis for his Triple-A debut on 8/30 and tossed 4.0 scoreless innings over two outings.

2015: Spent the entire season with Altoona, earning selection to the Eastern League All-Star Game ... Posted a career-high 12 wins, tied for third in the league ... Overall went 12-8 with a 4.41 ERA in 27 games (25 starts) ... Went 7-0 with a 2.69 ERA in first 10 starts through 6/5 ... Posted a 2.25 ERA in two September starts.

2014: Ranked second in the Florida State League in starts (27) and third in innings pitched (148.2), going 8-9 with a 3.93 ERA in 28 games for Advanced-A Bradenton ... Issued the fewest walks per 9.0 innings (1.32) among FSL starters ... Worked 43.2 innings without allowing a walk from 6/11-7/23 ... Went 2-2 with a 2.52 ERA in six starts in June.

2013: Went 6-4 with a 2.74 ERA and three saves (3-for-4) in 32 games (13 starts) with Class-A West Virginia ... As a starter, went 3-4 with a 2.47 ERA ... Went 4-1 with a 1.59 ERA in his last six appearances (5 starts) of the season.

2012: With Short-A State College, started 14 games and posted a 5.63 ERA.

2011: In his pro debut, recorded a 1.69 ERA in three appearances (2 starts) for the Rookie-level GCL Pirates.

TRIPLE-A CAREER

Between Indianapolis (2016) and Gwinnett (2019), is 3-1 with a 5.05 ERA (23 ER in 41.0 IP), .243 BAA, and three saves (3-for-4) in 32 career relief appearances ... Has also pitched once for Gwinnett in the Postseason, going 0-1 in one outing (0.0 IP, 1 H, 1 ER).

AWARDS & HONORS

Eastern League Midseason All-Star (2015).

TRANSACTIONS

Selected by the Pittsburgh Pirates in the eighth round of the 2011 June Draft out of Clayton High School (Clayton, NC) ... Signed by the Arizona Diamondbacks as a minor league free agent (8/21/18) ... Claimed by the Atlanta Braves from the Diamondbacks during the Rule 5 Draft (12/13/18) ... Signed by the Braves as a minor league free agent (12/3/20) ... Re-signed by the Braves as a minor league free agent (2/9/22).

MAJOR LEAGUE FIRSTS

Entering 2022, has not made his MLB debut.

SINGLE-GAME CAREER HIGHS

IP: 7.2 (7/23/14, BRD vs. DUN)SO: 8 (2x, last: 7/4/14, BRD at PMB)BB: 4 (2x, last: 6/21/15, ALT vs. HAR)

H: 11 (8/8/14, BRD vs. JUP)

ER: 7 (3x, last: 7/25/15, ALT at AKR)

					CARE	ER PIT	CHING	STATS	S							
YEAR	CLUB	W-L	ERA	G	GS	CG	SHO	sv	IP	Н	R	ER	HR	ВВ	SO	BAA
2011	GCL Pirates (Rk)	0-0	1.69	3	2	0	0	0/0	5.1	7	3	1	0	3	3	.292
2012	State College (SS-A)	0-5	5.63	14	14	0	0	0/0	54.1	66	39	34	3	20	29	.301
2013	West Virginia (A)	6-4	2.74	32	13	0	0	3/4	108.1	106	43	33	7	24	96	.250
2014	Bradenton (Adv-A)	8-9	3.93	28	27	0	0	0/0	148.2	165	75	65	13	22	100	.284
2015	Altoona (AA)	12-8	4.41	27	25	0	0	1/1	147.0	163	79	72	12	52	71	.288
2016	West Virginia (SS-A)	0-0	0.00	2	0	0	0	0/0	2.2	2	0	0	0	1	3	.200
	Altoona (AA)	4-1	6.07	8	5	0	0	0/0	29.2	34	24	20	2	10	16	.291
	Indianapolis (AAA)	0-0	0.00	2	0	0	0	0/0	4.0	0	0	0	0	4	1	.000
2018	Visalia (Adv-A)	1-1	6.75	6	0	0	0	0/1	6.2	10	8	5	1	3	10	.323
2019	Mississippi (AA)	1-0	2.66	19	0	0	0	8/10	23.2	24	8	7	2	9	25	.261
	Gwinnett (AAA)	3-1	5.59	30	0	0	0	3/4	37.0	37	23	23	7	11	36	.259
Minor L	eague Totals:	35-29	4.12	171	86	0	0	15/20	567.1	614	302	260	47	159	390	.277

TUCKER DAVIDSON

40-MAN ROSTER

LHP

BATS: Left THROWS: Left HEIGHT: 6-2 WEIGHT: 215

BORN: 3/25/96 in Amarillo, TX (Opening Day Age: 26)

PRO SEASON: 7th MLB SERVICE TIME: 0.130

ACQUIRED: Selected by the Braves in the 19th round of the 2016 June draft out of

Midland College (Midland, TX).

2022 PROSPECT RANKINGS

MLB.com Braves Top 30:

#8

2021 SEASON RECAP

- With Gwinnett: Was on the Stripers' Opening Night roster, later returned for a rehab assignment ... Across the two stints, posted a 1.17 ERA (3 ER in 23.0 IP), 0.70 WHIP, and .141 BAA (11 H, 2 HR, 5 BB, 28 SO) ... 5/7-5/23: Went 2-1 with a 0.90 ERA (2 ER in 20.0 IP), 0.60 WHIP, and .119 BAA over his first three starts ... 10/3 vs. JAX: Returned for one rehab start (out with left forearm inflammation) in Gwinnett's season finale and logged 3.0 IP (3 H, 1 ER, 1 BB, 5 SO in 4-0 loss).
- <u>Prospecting:</u> Was ranked the Braves' No. 8 prospect by MLB.com entering the season ... Moved up to No. 7 by the end of the year.
- With Atlanta: Recalled twice (5/17 and 6/3) and made four starts, going 0-0 with a 3.60 ERA (8 ER in 20.0 IP), 1.15 WHIP, and .205 BAA ... 6/3-6/9: Tossed 11.2 scoreless innings (5 H, 6 BB, 9 SO) over two starts ... 6/16: Placed on the Braves' 10-day injured list (left forearm inflammation) after allowing five ER over 2.1 IP on 6/15 vs. BOS ... 6/24: Transferred to the 60-day IL.
- With Atlanta (Postseason): Was at the Braves' Postseason Alternate Training Site for the NLDS and NLCS ... Joined Atlanta's World Series roster to replace injured RHP Charlie Morton on 10/27 ... Appeared once, making his MLB Postseason debut as the starting pitcher in Game 5 of the World Series on 10/31 vs. Houston (ND, 2.0 IP, 2 H, 4 R, 2 ER, 3 BB, 1 SO in eventual 9-5 loss).

GWINNETT CAREER

Since 2019, is 3-3 with a 1.93 ERA (9 ER in 42.0 IP), 1.07 WHIP, and .209 BAA in eight regular-season starts with the Stripers ... Has one Postseason start with Gwinnett, Game 1 of the 2019 Governors' Cup Semifinals vs. Columbus (loss, 3.2 IP, 8 H, 5 R, 4 ER) ... Also pitched at Coolray Field as a member of the Braves' Alternate Training Site in 2020.

CAREER NOTES

2020: Entered the season ranked the Braves' No. 10 prospect by MLB.com ... Recalled by Atlanta on 9/26 and made his Major League debut as the starter that night vs. Boston ... Reassigned to the Alternate Site on 9/27.

2019: Selected by Atlanta as Mississippi's Co-Pitcher of the Year alongside Ian Anderson ... Named to both the Southern League Midseason and Postseason All-Star teams (7-6, 2.03 ERA, .224 BAA, 1.20 WHIP, 122 SO in 21

starts) ... Named the top left-handed starter in the Braves organization by MiLB.com, as well as a Double-A All-Star by Baseball America ... Named Mississippi Pitcher of the Month for July (3-1, 2.57 ERA in 5 starts) ... As of 8/4, he led the SL in ERA (2.03) and ranked among the league's top 10 in starts (T-3rd, 21), GO/AO ratio (4th, 1.21), strike-outs (4th, 122), BAA (6th, .224), WHIP (7th, 1.20), wins (T-7th, 7), and innings (9th, 110.2) ... Promoted to Gwinnett on 8/5 and made his Triple-A debut ... Combined to go 8-7 with a 2.15 ERA, .234 BAA, and 1.25 WHIP in 25 starts between Mississippi and Gwinnett ... Led all Braves MiLB pitchers (min. 100.0 IP) in ERA (2.15), also ranked among the organization's top five in strikeouts (3rd, 134), starts (4th, 25), and wins (T-5th, 8).

2018: Named by the Braves as Advanced-A Florida's Pitcher of the Month for May after going 3-0 with a 3.22 ERA over four starts.

AWARDS & HONORS

Mississippi Braves Pitcher of the Year (2019) ... Southern League Midseason All-Star (2019) ... Southern League Postseason All-Star (2019) ... Baseball America Double-A All-Star (2019) ... MiLB.com Atlanta Braves Organization All-Star (2019) ... World Series Championship (2021).

TRANSACTIONS

Selected by the Atlanta Braves in the 19th round of the 2016 June draft out of Midland College (Midland, TX).

MAIOR LEAGUE FIRSTS

GAME:

9/26/20, ATL vs. BOS (loss, 1.2 IP, 3 H, 7 R, 2 ER)

STRIKEOUT:

9/26/20, ATL vs. BOS (Alex Verdugo)

WIN: None

SINGLE-GAME CAREER HIGHS

IP: 8.0 (2x, last: 7/18/19, MIS vs. PNS)

SO: 10 (6/13/19, MIS vs. MOB)

BB: 6 (8/3/18, FLA at FTM)

H: 10 (7/17/18, FLA at DUN)

ER: 8 (7/24/18, FLA vs. CHA)

(* *, ; ; ; ; ; ; ;																
					CARE	ER PIT	CHING	STAT:	S							
YEAR	CLUB	W-L	ERA	G	GS	CG	SHO	sv	IP	н	R	ER	HR	ВВ	so	BAA
2016	GCL Braves (Rk)	0-3	1.52	11	1	0	0	0/1	29.2	32	9	5	1	4	32	.271
2017	Rome (A)	5-4	2.60	31	12	0	0	2/3	103.2	96	45	30	4	30	101	.248
2018	Florida (Adv-A)	7-10	4.18	24	24	1	1	0/0	118.1	120	61	55	5	58	99	.270
2019	Mississippi (AA)	7-6	2.03	21	21	0	0	0/0	110.2	88	34	25	5	45	122	.224
	Gwinnett (AAA)	1-1	2.84	4	4	0	0	0/0	19.0	20	8	6	0	9	12	.286
2020	ATLANTA (MLB)	0-1	10.80	1	1	0	0	0/0	1.2	3	7	2	1	4	2	.333
2021	Gwinnett (AAA)	2-2	1.17	4	4	0	0	0/0	23.0	11	3	3	2	5	28	.141
	ATLANTA (MLB)	0-0	3.60	4	4	0	0	0/0	20.0	15	8	8	3	8	18	.205
Minor L	eague Totals:	22-26	2.76	95	66	1	1	2/4	404.1	367	160	124	17	151	394	.246
Major L	eague Totals:	0-1	4.15	5	5	0	0	0/0	21.2	18	15	10	4	12	20	.220

JASSEEL DE LA CRUZ

NON-ROSTER INVITEE



BATS: Right THROWS: Right WEIGHT: 200 HEIGHT: 6-1

BORN: 6/26/97 in Hato Mayor, Dominican Republic (Opening Day Age: 24) PRO SEASON: 8th MLB SERVICE TIME: 0.005

ACQUIRED: Signed by the Braves as a minor league free agent on 3/13/22.

2021 SEASON RECAP

- With Gwinnett: Made his Triple-A debut, pitching as both a starter (0-3, 7.02 ERA, .284 BAA in 15G) and reliever (1-0, 7.11 ERA, .217 BAA in 5G) ... 5/11-5/19: Posted an 8.0-inning scoreless streak (2 H, 0 BB, 9 SO) over 3G (2 starts) ... 6/1 vs. JAX: Had his best start of the year in a no-decision (5.0 IP, 3 H, 1 R, 1 ER, 3 BB, 6 SO) ... 7/10 vs. NAS: Earned his first career Triple-A win (3.0 IP, 0 H, 0 R, 3 BB, 3 SO in 8-4 victory) ... 8/16-9/15: Was on the Injured List ... 9/16: Activated and pitched twice in September (0-0, 21.60 ERA, 4 ER in 1.2 IP).
- With Atlanta: Recalled by the Braves on 5/8, but did not make his MLB debut before being optioned back to Gwinnett on 5/10
- Prospecting: Opened the 2021 season ranked the Braves' No. 9 prospect by MLB.com ... Ranked No. 22 at the end of the year.
- Transaction Report: Non-tendered by the Braves on 11/30 and became a free agent ... Re-signed as a minor league free agent on 3/13/22.

CAREER NOTES

2020: Was a member of Atlanta's 60-man player pool, spent the majority of the season at the Braves' Alternate Training Site in Gwinnett ... Recalled by Atlanta for the first time in his career on 9/15, but did not make his MLB debut before being optioned on 9/16.

2019: Tossed the first no-hitter in Florida Fire Frogs history (5/18 vs. Jupiter, 89 pitches over 9.0 IP in 12-0 win) as part of a season in which he went 7-9 with a 3.25 ERA, .212 BAA, and 1.14 WHIP in 25 games (24 starts) between Class-A Rome, Advanced-A Florida, and Double-A Mississippi ... Ranked among Braves MiLB pitching leaders (min. 100.0 IP) in WHIP (2nd, 1.14), strikeouts (T-4th, 121), innings (5th. 133.0), starts (T-5th. 24), ERA (6th. 3.25), and wins (T-8th, 7) ... Ranked tied for second in the Braves system in both complete games (2) and shutouts (1) ... Following his no-no on 5/18 (9.0 IP, 0 R, 2 BB, 4 SO), was named Florida State League Pitcher of the Week on 5/19 ... Began the season ranked the Braves No. 27 prospect by MLB. com and climbed all the way up to No. 14 at the end of the 2019 campaign ... Had his contract selected by Atlanta and added to the 40-man roster on 11/19.

2018: Spent the entire season with Class-A Rome, going 3-4 with a 4.83 ERA in 15 games (13 starts) ... Over four starts in the month of April, posted a 2.04 ERA, .185 BAA, and 0.96 WHIP ... From 4/1-6/23 he led all Rome starters in ERA (2.41) and BAA (.203), and was second in WHIP (1.10) ... Landed on the Injured List twice (4/26-6/11, 8/22end of season).

2017: Split time bewteen the Gulf Coast League and Rookie-level Danville, going 2-3 with a 3.80 ERA and .230 BAA in 11 games (10 starts).

2016: Between the Dominican Summer League Braves and the GCL Braves, went 4-0 with a 2.18 ERA, .193 BAA, and 1.02 WHIP in 18 games (3 starts) ... Promoted to the GCL on 7/25 and allowed just four hits over 15.0 scoreless innings spanning six relief outings.

2015: Appeared in seven games in the Dominican Summer League as a reliever ... After allowing two runs over 0.1 IP in his professional debut on 7/11 vs. the DSL Marlins, yielded just three earned runs over his final six games (6.0 IP) to lower his ERA to 7.11.

AWARDS & HONORS

Florida State League Pitcher of the Week (5/19/19).

TRANSACTIONS

Signed by the Atlanta Braves as a non-drafted free agent (6/1/15) ... Re-signed by the Braves as a minor league free agent (3/13/22).

MAJOR LEAGUE FIRSTS

Entering 2022, has not made his MLB debut.

SINGLE-GAME CAREER HIGHS

IP: 9.0 (5/18/19, FLA vs. JUP) - No Hitter

SO: 10 (7/7/19, MIS vs. BLX) BB: 5 (3x, last: 7/15/19, MIS at JAX)

H:

9 (8/4/18, ROM at GVL)

ER: 8 (7/4/18, ROM at ASH)

				(CAREE	R PIT	CHING	STATS	;							
YEAR	CLUB	W-L	ERA	G	GS	CG	SHO	sv	IP	Н	R	ER	HR	вв	so	BAA
2015	DSL Braves (Rk)	0-1	7.11	7	0	0	0	0/0	6.1	6	8	5	0	8	6	.261
2016	DSL Braves (Rk)	2-0	3.42	12	3	0	0	0/0	26.1	23	11	10	1	14	20	.247
	GCL Braves (Rk)	2-0	0.00	6	0	0	0	0/0	15.0	4	0	0	0	1	12	.085
2017	GCL Braves (Rk)	2-1	1.89	4	4	0	0	0/0	19.0	13	4	4	1	7	17	.188
	Danville (Rk)	0-2	5.32	7	6	0	0	0/0	23.2	25	20	14	1	11	19	.260
2018	Rome (A)	3-4	4.83	15	13	0	0	0/0	69.0	65	40	37	6	34	65	.250
2019	Rome (A)	0-1	2.50	4	4	0	0	0/0	18.0	19	5	5	1	5	22	.275
	Florida (Adv-A)	3-1	1.93	4	4	2	1	0/0	28.0	12	6	6	0	7	26	.128
	Mississippi (AA)	4-7	3.83	17	16	0	0	0/0	87.0	71	39	37	7	37	73	.223
2021	Gwinnett (AAA)	1-3	7.03	20	15	0	0	0/0	56.1	63	45	44	8	33	55	.278
Minor L	eague Totals:	17-20	4.18	96	65	2	1	0/0	348.2	301	178	162	25	157	315	.232

HAYDEN DEAL UT

BATS: Right THROWS: Left HEIGHT: 6-3 WEIGHT: 210

BORN: 11/4/94 in Hickory, NC (Opening Day Age: 27)

PRO SEASON: 5th MLB SERVICE TIME: 0.000

ACQUIRED: Signed by the Braves as a non-drafted free agent on 6/23/17.

2021 SEASON RECAP

- With Mississippi (Regular Season): Spent the entire year with the M-Braves, making his Double-A debut ... Went 2-2 with a 3.59 ERA (31 ER in 77.2 IP) and a .250 BAA in 17 starts, and 1-0 with a 5.06 ERA (6 ER in 10.2 IP) and .231 BAA in six relief outings ...5/5 vs. PNS: Was Mississippi's Opening Night starter (loss, 5.0 IP, 5 H, 2 R, 1 ER in 2-1 loss) ... June: Had his best month overall, going 1-0 with a 2.19 ERA (6 ER in 24.2 IP) and .239 BAA in five starts.
- With Mississippi (Postseason): Pitched once in relief during the Double-A South Championship Series vs. Montgomery, Mississippi's 11-9 win in Game 3 (0.0 IP, 2 H, 1 R, 1 ER, 1 HR, 1 BB).

CAREER NOTES

2020: Was not on Braves' 60-man player pool, didn't pitch.

2019: Named Advanced-A Florida's Pitcher of the Year by Atlanta after going 5-10 with a 3.24 ERA, .260 BAA, and 1.27 WHIP in 23 games (22 starts) ... Ranked among Florida State League leaders in ERA (4th), starts (6th), innings (7th, 119.1), BAA (9th), and WHIP (9th) ... Went 2-1 with a 1.20 ERA, .154 BAA, 0.73 WHIP, and 27 strikeouts over 30.0 innings in five April starts, earning Florida's Pitcher of the Month award from Atlanta ... Selected to the FSL Midseason All-Star Team after going 3-4 with a 1.88 ERA, .211 BAA, and 1.01 WHIP in 12 first-half starts ... Struck out two over 1.0 scoreless, hitless inning for the North Division in the FSL All-Star Game on 6/15 at Jupiter, FL ... Turned in the first complete-game shutout of his career on 8/3 at Jupiter, tossing 7.0 innings (5 H, 1 BB, 6 SO) in the Fire Frogs' 2-0 victory.

2018: Named Class-A Rome's Pitcher of the Year by Atlanta after going 9-1 with a 2.17 ERA, .211 BAA, and 1.00 WHIP in 27 games (5 starts) ... His nine wins tied for second most in the Braves system, while his 2.17 ERA was second lowest among Braves farmhands with at least 75.0 innings ... In his five starts, went 1-0 with a 1.95 ERA, .214 BAA, 0.87 WHIP, and 24 strikeouts over 27.2 innings ... In his 22 relief outings, went 8-1 with a 2.29 ERA and two saves (2-for-2) ... Was a perfect 4-0 with a 1.95 ERA, .202 BAA, and 1.02 WHIP in 14 first-half outings ... In the second half, was 5-1 with a 2.33 ERA, .218 BAA, and 0.99 WHIP in 13 games (4 starts).

2017: Made his professional debut, going 3-2 with a 3.23 ERA, .250 BAA, 1.27 WHIP, and two saves (2-for-5) over 14 relief appearances between the GCL Braves and Class-A Rome.

AWARDS & HONORS

Class-A Rome Pitcher of the Year (2018) ... Atlanta Braves Bill Lucas Award (2018) ... Florida State League Midseason All-Star (2019) ... Advanced-A Florida Pitcher of the Year (2019).

AMATEUR

Was undrafted out of Presbyterian College (Clinton, SC), where he went 8-11 with a 4.57 ERA and 10 saves in 85 games (20 starts) over four seasons ... As a senior in 2017, went 4-4 with a 3.45 ERA and 78 strikeouts over 78.1 innings in 14 games (13 starts).

TRANSACTIONS

Signed by the Atlanta Braves as a non-drafted free agent (6/23/17).

MAIOR LEAGUE FIRSTS

Entering 2022, has not made his MLB debut.

SINGLE-GAME CAREER HIGHS

IP: 7.0 (4x, last: 8/19/19, FLA vs. LAK)

SO: 8 (4/30/19, FLA vs. LAK)
BB: 4 (3x, last: 5/13/21, MIS at BLX)
H: 10 (6/21/19, FLA vs. STL)

ER: 6 (2x, last: 7/1/21, MIS at MTG)

					CARE	ER PIT	CHING	STAT:	S							
YEAR	CLUB	W-L	ERA	G	GS	CG	SHO	sv	IP	Н	R	ER	HR	ВВ	so	BAA
2017	GCL Braves (Rk)	2-2	3.71	13	0	0	0	2/5	26.2	29	17	11	1	8	23	.077
	Rome (A)	1-0	0.00	1	0	0	0	0/0	4.0	1	0	0	0	1	4	.271
2018	Rome (A)	9-1	2.17	27	5	1	0	2/2	78.2	62	23	19	3	17	82	.211
2019	Florida (Adv-A)	5-10	3.24	23	22	1	1	0/0	119.1	119	51	43	6	32	99	.260
2021	Mississippi (AA)	3-2	3.77	23	17	0	0	1/1	88.1	81	40	37	5	33	72	.248
Minor L	eague Totals:	20-15	3.12	87	44	2	1	5/8	317.0	292	131	110	15	91	280	.244

JUSTIN DEAN

NON-ROSTER INVITEE



BATS: Right THROWS: Right HEIGHT: 5-8 WEIGHT: 170

BORN: 12/6/96 in Greenville, SC (Opening Day Age: 25)

PRO SEASON: 4th MLB SERVICE TIME: 0.000

ACQUIRED: Selected by the Braves in the 17th round of the 2018 June draft out of Lenoir-

Rhyne University (Hickory, NC).

2021 SEASON RECAP

- With Mississippi (Regular Season): Spent the entire year with the M-Braves, batting .237 over 99 games in his Double-A debut ... 6/13 at BLX: Notched the first four-hit game of his career (4-for-5, 1 2B, season-high 3 RBI) ... 7/3-7/23: Posted a 15-game on-base streak (.268, 1 2B, 1 3B, 1 HR, 12 R, 8 RBI, 4 SB) ... 9/2-9/17: Over his final 12 games, batted .295 (13-for-44, 2 2B, 2 HR, 12 R, 2 RBI, 3 SB, .857 OPS).
- <u>Defense:</u> In 98 games (95 starts) in center field, had a .985 fielding percentage (3 errors in 205 TC) and six outfield assists.
- With Mississippi (Postseason): Played in all five games of the Double-A South Championship Series vs. Montgomery, batting .333 (7-for-21, 2 2B, 6 R, 2 RBI, 2 SB) ... Had three straight multi-hit games (7 hits total) and scored six runs in Games 2-4.
- Prospecting: Entered the year ranked Atlanta's No. 29 prospect by MLB.com ... Rose to No. 24 on the list by season's end.
- Winter Ball: Played for both Los Mochis (9G) and Navojoa (28G) of the Mexican Pacific Winter League, batting .257 (36-for-140, 8 2B, 5 HR, 17 RBI, 13 SB).

CAREER NOTES

2020: Entered the year ranked the Braves' No. 26 prospect by *Baseball America* ... Was not included on Atlanta's 60-man player pool, did not play.

2019: In his first full season, was named Class-A Rome's Player of the Year by Atlanta after batting .284 in 109 games ... Earned South Atlantic League Postseason All-Star honors after leading the circuit in runs (85), stolen bases (47), and triples (9) ... Also ranked among league leaders in on-base percentage (8th, .386), slugging percentage (8th, .431), and OPS (8th, .817) ... Fell a single shy of the cycle on 5/18 vs. Columbia (3-for-4, double, triple, homer, career-high 4 RBI) ... Matched a career high with three stolen bases twice, on 6/28 at Greenville (3-for-3) and 8/11 vs. Augusta (3-for-3) ... Had eight multi-steal games in total, going a combined 18-for-18 in attempts during those contests ... Selected as Rome's Player of the Month for August after hitting .311/.387/.462 with four homers, 12 RBI, and 13 steals in 26 games ... Finished the season ranked the Braves' No. 23 prospect by MLB.com ... Following the season, played for Scottsdale of the Arizona Fall League, batting .200 with seven runs, three RBI, and three stolen bases in 14 games.

2018: Split his professional debut between Rookie-level Danville and Rome, batting .284 (69-for-243, 10 2B, 9 3B, 1 HR, 48 R, 23 RBI, 16 SB) in 60 games ... Ranked among

the top 10 Braves farmhands (min. 200 at-bats) in on-base percentage (4th, .381), stolen bases (T-4th), OPS (7th, .792), and batting (10th) ... Named Danville's Player of the Month for June after batting .282/.364/.385 in nine games ... Had a pair of three-steal games with Rome, on 8/19 at Delmarva (3-for-4) and 9/3 at Asheville (3-for-3) ... Played in two SAL Postseason games with Rome, batting .125 (1-for-8) with a double.

AWARDS & HONORS

Class-A Rome Player of the Year (2019) ... South Atlantic League Postseason All-Star (2019).

TRANSACTIONS

Selected by the Atlanta Braves in the 17th round of the 2018 June draft out of Lenoir-Rhyne University (Hickory, NC)

MAJOR LEAGUE FIRSTS

Entering 2022, has not made his MLB debut.

SINGLE-GAME CAREER HIGHS

H: 4 (2x, last: 6/17/21, MIS vs. BIR) **HR:** 1 (18x, last: 9/16/21, MIS at CHAT)

RBI: 4 (5/18/19, ROM vs. COL)

R: 4 (2x, last: 5/10/19, ROM vs. GVL) **SB:** 3 (4x, last: 8/11/19, ROM vs. AUG)

					CARE	ER HIT	TING ST	ATS							
YEAR	CLUB	AVG	G	AB	R	Н	2B	3B	HR	RBI	ВВ	so	SB	OBP	SLG
2018	Danville (Rk)	.308	32	130	28	40	8	4	1	15	22	32	7	.419	.454
	Rome (A)	.257	28	113	20	29	2	5	0	8	11	27	9	.333	.363
2019	Rome (A)	.284	109	429	85	122	18	9	9	46	62	115	47	.386	.431
2021	Mississippi (AA)	.237	99	363	60	86	14	4	8	34	42	128	29	.345	.364
Minor L	eague Totals:	.268	268	1035	193	277	42	22	18	103	137	302	92	.370	.403

TRAVIS DEMERITTE

40-MAN ROSTER

OF

BATS: Right THROWS: Right HEIGHT: 6-0 WEIGHT: 180

BORN: 9/30/94 in New York, NY (Opening Day Age: 27)

PRO SEASON: 10th **MLB SERVICE TIME:** 0.152 **ACQUIRED:** Claimed by the Braves off waivers from the Detroit Tigers on 2/12/21.

2021 SEASON RECAP

- · With Gwinnett: Played 81 games in an injury-shortened season ... Ranked among the team's top five in homers (1st, 21), RBI (2nd, 57), total bases (3rd, 153), runs (4th, 51), doubles (T-4th, 15), hits (5th, 75), and walks (5th, 33) ... 5/4 at CLT: Tallied five RBI (3-for-6, HR) to set a Gwinnett Opening Night record ... 6/2-7/21: Posted a 10-game hitting streak (.372, 16-for-43, 2 2B, 3 HR, 10 R, 8 RBI, 1.041 OPS) ... 6/10-7/10: Was on the Injured List ... 7/13-7/31: Upon returning from the IL, hit .333 (17-for-51, 2 2B, 6 HR, 15 R, 19 RBI, 4 SB, 1.139 OPS) in his first 14 games ... 7/17-7/25: Hit three grand slams in a seven-game span, raising his career total to six (4 with Stripers) ... 7/27 at MEM: Homered for the third straight game, a decisive solo blast (#12) in a 1-0 win ... 8/21 at LOU: Matched a season high with four hits (4-for-4, 3-run HR, 2 R, 4 RBI) ... 9/12 at COL: Reached the 20-homer mark for the second time with Gwinnett (1-for-5, 3 RBI).
- <u>Triple-A East Leaderboard:</u> Finished tied for seventh in the circuit in homers (21).
- <u>Strong Against Southpaws:</u> Hit .326 (29-for-89, 6 2B, 10 HR, 25 RBI, 1.136 OPS) against left-handers, 66 points better than against right-handers (.260).
- All-Star Accolades: Named by MiLB.com as an Atlanta Braves Organization All-Star for the first time.

GWINNETT CAREER

Since 2019, is batting .284 (172-for-605, 43 2B, 2 3B, 41 HR, 119 R, 130 RBI, 11 SB, .942 OPS) in 177 games ... Has reached base safely in 151 of 177 games (85.3%) ... With 20 homers in 2019 and 21 in 2021, became the third player in Gwinnett history with multiple 20-homer seasons ... Joined Stefan Gartrell (25 HR in 2011, 20 HR in 2012) and Ernesto Mejia (24 HR in 2012, 28 HR in 2013) ... Gwinnett is 33-7 (.825) all-time when Demeritte homers.

CAREER NOTES

2020: Recalled by Detroit from the Alternate Training Site on 7/31 ... In two MLB stints (7/31-8/13, 9/1-9/17), hit .172 with one double and four RBI in 18 games ... Appeared on the mound for the first time at any level on 9/9 vs. Milwaukee, pitching the 9th inning of a 19-0 loss (1.0 IP, 4 H, 4 ER), yielded homers to Jedd Gyorko and Tyrone Taylor ... Designated for assignment by the Tigers on 2/5.

2019: After an impressive Triple-A debut with Gwinnett, was traded by the Braves to Detroit on 7/31 and made his Major League debut with the Tigers ... Named an International League Midseason All-Star with the Stripers, participated in both the Triple-A Home Run Derby on 7/8 (37 HR in 2 rounds) and All-Star Game on 7/10 in El Paso, TX (0-for-1, BB, R) ... Reached base safely in 87 of his 96 games (90.6%) with the Stripers, including a team-best 36-game on-base streak from 4/24-6/4 (.312, 44-for-141, 12 HR, 33 RBI, 18 BB, .395 OBP) that ranked second-longest in the L for 2019 behind Drew Maggi of Rochester (39 games) ... Also had a 12-game hitting streak from 4/24-5/6 (.381, 16-for-42), a four-game multi-hit game streak from 5/15-18 (.444, 8-for-18), and a four-game homer streak from 5/16-19 (4 HR, #6-9) ... Ranked eighth in the IL in batting from

4/4-7/7 (.301, 84-for-279, 18 HR, 63 RBI, 1.005 OPS in 80 games) ... Notched his 11th career two-homer effort and first in Triple-A on 7/7 vs. Durham (2-for-3, 3-run and solo HR, 4 RBI) ... In May, matched Gwinnett's single-month record for homers with 10 and was named the Stripers' Player of the Month (.317, 33-for-104, 22 RBI, 1.096 OPS in 26 games) ... He is one of four players in Gwinnett history with a 10-homer month, joining Stefan Gartrell (May 2012), Joey Terdoslavich (June 2013), and Austin Riley (May 2019) ... At the time of his trade to Detroit on 7/31, ranked among the IL top 10 in runs (3rd, 68), RBI (3rd, 74), doubles (T-3rd, 28), extra-base hits (4th, 50), total bases (6th, 189), OPS (6th, .945), slugging percentage (8th, .558), on-base percentage (10th, .387), walks (10th, 51), and games (10th, 96) ... Immediately following the trade, had his contract purchased by the Tigers on 8/1 and made his MLB debut on 8/2 at Texas.

2018: Named Double-A Mississippi Player of the Year by Atlanta ... Ranked among Braves' minor league top 10 in games (2nd, 128), homers (3rd, 17), walks (3rd, 57), runs (T-3rd, 69), RBI (6th, 63), triples (T-7th, 5), at-bats (8th, 428) and total bases (8th, 178) ... Among Braves' farmhands with 400-plus PA, ranked sixth in both slugging (.416) and OPS (.732) ... Ranked among Southern League top 10 in games (6th), extra-base hits (6th, 44), homers (T-8th), runs (9th), walks (T-9th) and triples (T-10th) ... Named M-Braves Player of the Month for August (.265, 4 2B, 1 3B, 5 HR, 19 R, 14 RBI, .889 OPS) ... Entered the year ranked the Braves' No. 10 prospect by MLB.com.

2017: Entered the year ranked the Braves' No. 10 prospect by MLB.com ... Spent the season with Double-A Mississippi ... Ranked among Braves' minor league top 10 in walks (T-4th, 49) and homers (6th, 15) ... Named a Southern League Midseason All-Star (.245, 14 2B, 2 3B, 10 HR, 33 RBI).

2016: Combined to bat .266 with 28 homers, 70 RBI and a .915 OPS in 123 games between Advanced-A High Desert (Texas Rangers) and Advanced-A Carolina (Atlanta Braves) ... Set career highs in nearly every offensive category including homers (28), doubles (29), triples (9), RBI (70), stolen bases (17) and runs scored (94) ... His 66 total extra-base hits ranked tied for sixth in MiLB ... Traded to Atlanta on 7/27, at the time led the California League in homers (25), slugging (.583) and extra-base hits (49) ... Was the starting second baseman for the California League All-Star team (1-for-2, 2B) ... Was the starting second baseman for the U.S. team in the MLB All-Star Futures Game played in San Diego, CA (0-for-1, BB) ... Following the season, played in 22 games for Salt River of the Arizona Fall League (.261, 4 HR, 14 RBI, .855 OPS).

2015: Opened the season with Class-A Hickory and hit .241 in 41 games prior to being placed on the restricted list on 6/4 ... Transferred to Short-A Spokane upon his return on 9/2 and played in five games with the Indians ... Following the season, played in 56 games with the Adelaide Bite in the Australian Winter League (.216, 9 HR, 36 RBI).

2014: Led the Class-A South Atlantic League (and all teenage players) in the minor leagues with 25 home runs ... Finished third among all Rangers minor leaguers in homers ... Rated as the No. 9 Rangers prospect by MLB.com.

NISC

Currently resides in Statham, GA, approximately 30 miles east of Coolray Field ... Attended Winder-Barrow High School (Winder, GA), where he hit .404 with 12 home runs and 37 RBI in 29 games as a senior in 2012-13.

AWARDS & HONORS

California League Player of the Week (4/17/16) ... Mil.B. com CAL Player of the Month (4/2016) ... CAL Midseason All-Star (2016), MLB All-Star Futures Game (2016) ... Arizona Fall League All-Prospect Team (2016) ... Southern League Midseason All-Star (2017) ... Double-A Mississippi Player of the Year (2018) ... International League Midseason All-Star (2019) ... Mil.B.com Atlanta Braves Organization All-Star (2021).

TRANSACTIONS

Selected by the Texas Rangers in the first round (30th overall) of the 2013 June draft out of Winder-Barrow High School (Winder, GA) ... Traded by the Rangers to the Atlanta Braves in exchange for RHP Lucas Harrell and LHP Dario Alvarez (7/27/16) ... Traded by the Braves along with LHP Joey Wentz to the Detroit Tigers in exchange for RHP Shane Greene (7/31/19) ... Claimed by the Braves off waivers from the Tigers (2/12/21).

MAJOR LEAGUE FIRSTS

GAME:

8/2/19, DET at TEX (1-for-2, 3B, R, 2 BB, SB)

HIT:

8/2/19, DET at TEX (triple off Lance Lynn)

HOME RUN:

8/8/19, DET vs. KC (solo off Josh Staumont)

SINGLE-GAME CAREER HIGHS

H: 4 (2x, last: 8/21/21, GWN at LOU)
HR: 2 (11x, last: 7/7/19, GWN vs. DUR)
RBI: 5 (2x, last: 5/4/21, GWN at CLT)

R: 5 (8/9/18, MIS at JAX) **SB:** 2 (5/11/16, HD at MOD)

				C	AREE	RHITTI	NG STA	ATS							
YEAR	CLUB	AVG	G	AB	R	Н	2B	3B	HR	RBI	вв	so	SB	OBP	SLG
2013	AZL Rangers (Rk)	.285	39	144	31	41	5	3	4	20	29	49	5	.411	.444
2014	Hickory (A)	.211	118	398	77	84	16	2	25	66	50	171	6	.310	.450
2015	Hickory (A)	.241	48	170	27	41	12	1	5	19	25	69	10	.343	.412
	Spokane (SS-A)	.150	5	20	0	3	0	0	0	0	2	11	0	.227	.150
2016	High Desert (Adv-A)	.272	88	331	73	90	20	4	25	59	41	125	13	.352	.583
	Carolina (Adv-A)	.250	35	124	21	31	9	5	3	11	26	50	4	.384	.476
2017	Mississippi (AA)	.231	124	458	62	106	21	6	15	45	49	134	5	.306	.402
2018	Mississippi (AA)	.222	128	428	69	95	22	5	17	63	57	140	6	.316	.416
2019	Gwinnett (AAA)	.286	96	339	68	97	28	2	20	73	51	106	4	.387	.558
	DETROIT (MLB)	.225	48	169	24	38	7	2	3	10	14	63	3	.286	.343
2020	DETROIT (MLB)	.172	18	29	5	5	1	0	0	4	3	14	0	.273	.207
2021	FCL Braves (Rk)	1.000	1	1	1	1	0	0	1	1	1	0	1	1.000	4.000
	Gwinnett (AAA)	.282	81	266	51	75	15	0	21	57	33	99	7	.363	.575
Minor L	eague Totals:	.248	763	2679	480	664	148	28	136	414	364	954	61	.342	.476
Maior L	eague Totals:	.217	66	198	29	43	8	2	3	14	17	77	3	.284	.323

INDIGO DIAZ NON-ROSTER INVITEE

BATS: Right THROWS: Right HEIGHT: 6-5 WEIGHT: 250

BORN: 10/14/98 in North Vancouver, British Columbia, Canada (Opening Day Age: 23)

PRO SEASON: 3rd MLB SERVICE TIME: 0.000

ACQUIRED: Selected by the Braves in the 27th round of the 2019 June draft out of Michigan

State University (Lansing, MI).

2022 PROSPECT RANKINGS

MLB.com Braves Top 30: #15

2021 SEASON

- Braves Organization All-Star: Named by MiLB.com as an Atlanta Braves Organization All-Star after going 6-2 with a 1.20 ERA (6 ER in 45.0 IP), five saves (5-for-6), a 0.82 WHIP, and a .135 BAA in 32 relief appearances between High-A Rome and Double-A Mississippi.
- With Rome: Was a member of Rome's Opening Night roster, making his High-A debut ... May: Went 4-0 with a 0.73 ERA (1 ER in 12.1 IP), 0.49 WHIP, and .049 BAA in seven outings ... 5/28 vs. GVL: Struck out eight over 3.0 hitless innings, both career highs ... June: Posted a 0.93 ERA (1 ER In 9.2 IP), .194 BAA, and and two saves (2-for-2) in eight games.
- With Mississippi (Regular Season): Transferred to Mississippi for his Double-A debut on 7/13 ... 7/14-9/7: Did not allow a run over his first 15.0 innings spanning 12 games with the M-Braves ... 8/27-9/7: Was on the seven-day injured list.
- With Mississippi (Postseason): Pitched once in the Double-A South Championship Series vs. Montgomery, posting a 54.00 ERA (4 ER in 0.2 IP).
- <u>Prospecting:</u> By season's end, was ranked the Braves' No. 21 prospect by MLB.com.
- <u>Arizona Fall League:</u> Appeared seven times in relief for Peoria, going 1-1 with a 12.79 ERA (9 ER in 6.1 IP).

CAREER NOTES

2020: Was not on Braves' 60-man player pool, did not pitch.

2019: Made his professional debut with the GCL Braves, going 1-0 with a 3.48 ERA (4 ER in 10.1 IP) in six relief outings.

AMATEUR

Pitched one season at Michigan State in 2019, going 2-4 with a 5.73 ERA (28 ER in 44.0 IP) and seven saves in 25 games (4 starts) ... Prior to joining the Spartans, pitched for lowa Western Community College.

AWARDS & HONORS

MiLB.com Atlanta Braves Organization All-Star (2021).

TRANSACTIONS

Selected by the Atlanta Braves in the 27th round of the 2019 June draft out of Michigan State University (Lansing, MI)

MAJOR LEAGUE FIRSTS

Entering 2022, has not made his MLB debut.

SINGLE-GAME CAREER HIGHS

IP: 3.0 (2x, last: 5/28/21, ROM vs. GVL)

SO: 8 (5/28/21, ROM vs. GVL)
BB: 2 (2x, last: 8/20/21, MIS at MTG)
H: 6 (8/26/19, GCL BRA vs. GCL PIR)

ER: 4 (8/26/19, GCL BRA vs. GCL PIR)

				(CAREE	R PIT	<u>CHING</u>	STATS	:							
YEAR	CLUB	W-L	ERA	G	GS	CG	SHO	sv	IP	Н	R	ER	HR	ВВ	so	BAA
2019	GCL Braves (Rk)	1-0	3.48	6	0	0	0	0/0	10.1	9	4	4	0	2	15	.231
2021	Rome (Adv-A)	4-1	1.00	18	0	0	0	5/6	27.0	11	4	3	0	7	54	.117
	Mississippi (AA)	2-1	1.50	14	0	0	0	0/0	18.0	10	3	3	1	9	29	.161
Minor L	eague Totals:	7-2	1.63	38	0	0	0	5/6	55.1	30	11	10	1	18	98	.154

BRYCE ELDER

NON-ROSTER INVITEE



BATS: Right THROWS: Right HEIGHT: 6-2 WEIGHT: 220

BORN: 5/19/99 in Decatur, TX (Opening Day Age: 22)

PRO SEASON: 2nd MLB SERVICE TIME: 0.000

ACQUIRED: Selected by the Braves in the fifth round (156th overall) of the 2020 June draft out

of the University of Texas (Austin, TX).

2022 PROSPECT RANKINGS

MLB.com Braves Top 30:

#5

2021 SEASON

- Braves MiLB Pitcher of the Year: Won Atlanta's 2021
 Phil Niekro Award after going 11-5 with a 2.75 ERA, 1.10
 WHIP, and .193 BAA in 25 starts across three levels during his pro debut ... Ranked among MiLB pitching leaders in innings (1st, 137.2), starts (T-2nd), wins (T-6th), and strikeouts (10th, 155).
- Prospecting: Ended the year ranked the Braves' No. 11 prospect by MLB.com ... Had been ranked No. 14 in the organization to begin the season.
- With Rome: 5/4 at WS: Was the Opening Night starter (ND, 4.2 IP, 7 H, 5 ER, 4 BB, 6 SO) ... 5/21 vs. BG: Earned his first professional win (6.1 IP, 5 H, 1 ER, 0 BB, 7 SO) ... 6/3 at BG: Struck out a career-high 10 batters over 6.0 IP in a no-decision ... 6/3-6/22: Went 1-1 with a 1.40 ERA, 1.03 WHIP, and .194 BAA in his final four starts with the R-Braves.
- With Mississippi: Joined the M-Braves on 6/29 ... 7/4 at MTG: Earned his first Double-A win (5.0 IP, 1 ER, 2 BB, 5 SO) ... 7/10 vs. PNS: Pitched 7.0 hitless innings and combined with Daysbel Hernandez (2.0 IP, 0 H) on a no-hitter in a 6-0 victory ... 7/5-7/11: Named Double-A South Pitcher of the Week for 7/5-7/11 (2-0, 0.75 ERA, 0.67 WHIP, .061 BAA in 2 starts) ... 7/28 at PNS: Tossed his first career complete game (7.0 IP, 3 H, 2 R, 2 ER, 1 HR, 3 BB, 9 SO in 4-1 win) ... July: Named Double-A South Pitcher of the Month (4-1, 2.73 ERA, 0.88 WHIP, .140 BAA in 5 starts) ... 7/28-8/14: Won his final four starts with Mississippi, posting a 2.77 ERA, .096 WHIP, and .208 BAA in that span.
- With Gwinnett: Was the first of Atlanta's 2020 draft class to reach the Triple-A level ... 8/20 at LOU: Made his Triple-A debut (win, 5.0 IP, 3 H, 2 ER, 3 BB, 6 SO in 10-5 win), was the third Stripers pitcher to make his Triple-A debut as a starter in 2021, joining Kyle Muller (5/4 at CLT) and Nolan Kingham (6/29 at DUR) ... 9/9 at COL: Logged 7.0 IP (1 H, 0 R, 2 BB, 7 SO) for the win, combining with Thomas Burrows and Yoan Lopez on one-hit shutout (Stripers won 1-0).

CAREER NOTES

2020: Following the draft, was not added to Atlanta's 60-man player pool ... Participated in the Braves' Instructional League at Coolray Field in October.

AWARDS & HONORS

Double-A South Pitcher of the Week (7/11/21) ... Double-A South Pitcher of the Month (July 2021) ... Atlanta Braves MiLB Pitcher of the Year (2021) ... MiLB.com Braves Organization All-Star (2021).

TRANSACTIONS

Selected by the Atlanta Braves in the fifth round (156th overall) of the 2020 June draft out of the University of Texas (Austin, TX).

AMATEUR

In three college seasons with the Texas Longhorns (2018-20), went 10-6 with a 3.42 ERA, two saves, and 149 strikeouts in 144.2 innings spanning 39 games (18 starts) ... In a junior year shortened by COVID-19, went 2-1 with a 2.08 ERA and team-high 32 strikeouts over 26.0 innings in four starts ... All four of his starts were quality outings, running his quality start streak to eight dating back to 2019 ... Named to the 2020 Collegiate Baseball Newspaper All-America second team ... Went 6-1 with a 5.55 ERA in 22 games (1 start) as a freshman in 2018 and 2-4 with a 2.93 ERA in 13 starts as a sophomore in 2019 ... Named to the All-Big 12 second team in 2019 ... Following the 2019 season, made three starts for Wareham of the Cape Cod League, going 0-1 with a 4.15 ERA ... In 2017, his senior season at Decatur High School (Decatur, TX), went 7-2 with a 0.60 ERA to earn District Pitcher of the Year and First-Team All-State awards.

MAJOR LEAGUE FIRSTS

Entering 2022, has not made his MLB debut.

SINGLE-GAME CAREER HIGHS

IP: 7.0 (6x, last: 9/9/21, GWN at COL)

SO: 10 (6/3/21, ROM at BG) **BB:** 5 (9/29/21, GWN vs. JAX) **H:** 9 (8/3/21, MIS at BIR)

ER: 5 (2x, last: 7/22/21, MIS vs. BLX)

				(CAREE	R PIT	CHING	STATS	5							
YEAR	CLUB	W-L	ERA	G	GS	CG	SHO	sv	IP	Н	R	ER	HR	вв	so	BAA
2021	Rome (Adv-A)	2-1	2.60	9	9	0	0	0/0	45.0	38	17	13	2	20	55	.224
	Mississippi (AA)	7-1	3.21	9	9	1	0	0/0	56.0	39	20	20	7	17	60	.198
	Gwinnett (AAA)	2-3	2.21	7	7	0	0	0/0	36.2	18	10	9	1	20	40	.143
Minor L	eague Totals:	11-5	2.75	25	25	1	0	0/0	137.2	95	47	42	10	57	155	.193

TYLER FERGUSON

NON-ROSTER INVITEE



BATS: Right THROWS: Right HEIGHT: 6-4 WEIGHT: 225

BORN: 10/5/93 in Fresno, CA (Opening Day Age: 28)

PRO SEASON: 6th MLB SERVICE TIME: 0.000

ACQUIRED: Signed by the Braves as a minor league free agent on 6/17/21.

2021 SEASON RECAP

- In MiLB: In his first season in the Braves organization, combined to go 6-4 with a 2.23 ERA (8 ER in 32.1 IP), .227 BAA, and one save (1-for-3) in 22 relief outings between Advanced-A Rome and Double-A Mississippi.
- With Rome: After signing with Atlanta on 6/17, joined the R-Braves and went 3-4 with a 2.49 ERA and one save in 17 appearances.
- With Mississippi: Promoted for his Double-A debut on 9/1 and went 3-0 with a 1.29 ERA in five games ... 9/2-9/14: Won three of his first four outings, yielding one unearned run over 5.2 innings ... Placed on the Temporary Inactive List on 9/18, ending his season.
- Indy Ball: Began the season with the Chicago Dogs of the independent American Association, going 1-0 with a 3.14 ERA (5 ER in 14.1 IP) in nine games.

CAREER NOTES

2020: Signed by the Los Angeles Dodgers on 1/3, but was released on 7/1 before ever pitching for the club.

2019: After being released by the Texas Rangers on 3/19, signed with Trois-Rivieres Aigles of the independent Canadian-American Association ... In 45 games, went 3-5 with a 4.75 ERA and two saves.

2018: In his final season in the Rangers organization, went 0-0 with a 4.76 ERA (9 ER in 17.0 IP), .197 BAA, and one save (1-for-1) in 14 games between Class-A Hickory and Advanced-A Down East ... Opened the year on the injured list (right shoulder impingement) ... Returned to the IL on 7/7 and missed the remainder of the season (right shoulder tendinitis).

2017: In 36 games between Hickory and Down East, went 2-6 with a 6.61 ERA (35 ER in 47.2 IP), .254 BAA, and one save (1-for-4) ... Compiled a 1.98 ERA (3 ER in 13.2 IP) over his final 10 outings with Hickory before joining Down East on 5/31 ... Following the season, pitched for Surprise in the Arizona Fall League, going 0-1 with a 6.35 ERA (8 ER in 11.1 IP) in nine games.

2016: Combined to go 2-1 with a 3.92 ERA (19 ER in 43.2 IP), .190 BAA, and three saves (3-for-3) in 23 games between Short-A Spokane and Hickory ... Ranked the No. 19 prospect in the Northwest League and was named to the circuit's Midseason All-Star Team ... Tossed 1.0 scoreless inning during the NWL-PIO All-Star Game on 8/1 in Ogden, UT ... Promoted to Hickory on 8/9.

AWARDS & HONORS

Northwest League Midseason All-Star (2016).

TRANSACTIONS

Selected by the Texas Rangers in the sixth round of the 2015 June draft out of Vanderbilt University (Nashville, TN) ... Signed by the Los Angeles Dodgers as a minor league free agent (1/3/20) ... Signed by the Atlanta Braves as a minor league free agent (6/17/21).

AMATEUR

Selected by the San Francisco Giants in the 40th round of the 2012 draft out of Clovis West High School (CA), but did not sign ... Pitched three seasons for Vanderbilt from 2013-15, going 11-6 with a 3.60 ERA (49 ER in 122.2 IP) and 110 strikeouts over 40 games (22 starts) ... Was a member of Vandy's 2014 College World Series championship club, going 8-4 with a 2.69 ERA (23 ER in 77.0 IP) in 17 games ... Was a three-time SEC Academic Honor Roll recipient.

MAJOR LEAGUE FIRSTS

Entering 2022, has not made his MLB debut.

SINGLE-GAME CAREER HIGHS

IP: 3.2 (7/6/16, SPO vs. BOI)
SO: 6 (2x, last: 7/20/16, SPO vs. VAN)
BB: 4 (2x, last: 8/17/17, DE vs. CAR)
H: 6 (6/29/16, SPO vs. EVE)
ER: 5 (4/17/17, HIC vs. WV)

					CAREL	R PIT	<u>CHING</u>	<u>Stats</u>								
YEAR	CLUB	W-L	ERA	G	GS	CG	SHO	sv	IP	Н	R	ER	HR	ВВ	so	BAA
2015	AZL Rangers (Rk)	0-0	13.50	5	0	0	0	0/0	4.2	3	8	7	0	9	5	.167
2016	Spokane (SS-A)	2-0	1.78	13	0	0	0	2/2	30.1	18	8	6	1	10	46	.161
	Hickory (A)	0-1	8.78	10	0	0	0	1/1	13.1	12	13	13	1	18	10	.261
2017	Hickory (A)	0-0	4.41	12	0	0	0	1/1	16.1	14	8	8	0	6	26	.230
	Down East (Adv-A)	2-6	7.76	24	0	0	0	0/3	31.1	34	32	27	9	20	31	.266
2018	Hickory (A)	0-0	5.06	13	0	0	0	1/1	16.0	11	12	9	0	12	13	.190
	Down East (Adv-A)	0-0	0.00	1	0	0	0	0/0	1.0	1	0	0	0	0	1	.333
2021	Rome (Adv-A)	3-4	2.49	17	0	0	0	1/3	25.1	17	13	7	2	8	26	.202
	Mississippi (AA)	3-0	1.29	5	0	0	0	0/0	7.0	8	2	1	0	4	7	.308
Minor Le	eague Totals:	10-11	4.83	100	0	0	0	6/11	145.1	118	96	78	13	87	165	.220

JESSE FRANKLIN V



BATS: Left THROWS: Left HEIGHT: 6-2 WEIGHT: 215

BORN: 12/1/98 in Seattle, WA (Opening Day Age: 23)

PRO SEASON: 2nd MLB SERVICE TIME: 0.000

ACQUIRED: Selected by the Braves in the third round (97th overall) of the 2020 June draft out

of the University of Michigan (Ann Arbor, MI)

2022 PROSPECT RANKINGS

MLB.com Braves Top 30:

#11

2021 SEASON RECAP

- Braves Organization All-Star: Named by MiLB.com as an Atlanta Braves Organization All-Star following his professional debut with High-A Rome ... His 24 home runs were tied for the High-A East lead ... Also ranked among league leaders in extra-base hits (2nd, 50), total bases (5th, 188), doubles (T-5th, 24), SLG (6th, .522), OPS (8th, .842), and stolen bases (T-11th, 19).
- With Rome: Spent the entire season with the R-Braves ... After not hitting a home run in May, blasted eight in June, 11 in July, three in August, and two in September ... Recorded three two-homer games (6/6 at BG, 7/25 at BG, 8/10 at HIC) ... June: Had a dominant month, batting .338 (25-for-74, 5 2B, 1 3B, 8 HR, 12 R, 19 RBI, 6 SB, 1.169 OPS) in 22 games ... 6/28-7/4: Named High-A East Offensive Player of the Week (.381, 8-for-21, 3 2B, 13B, 3 HR, 5 R, 11 RBI, 1.488 OPS) ... 8/10 at HIC: Fell a triple shy of the cycle in his second career four-hit game (4-for-5, 1 2B, 2 HR, 3 R, 4 RBI).
- 20-Homer Club: His 24 clouts were second-most in Rome history, trailing only Cody Johnson's 26 homers in 2008 ... He became the fifth player in Rome history with a 20-homer season, joining Johnson, Eric Campbell (22 in 2006), Evan Gattis (22 in 2011), and Austin Riley (20 in 2016).
- · Prospecting: Began the season ranked by MLB.com as the Braves' No. 19 prospect ... Rose to No. 17 by the end of the year.

CAREER NOTES

2020: Added to Atlanta's 60-man player pool on 8/17 and spent the season at the Braves' Alternate Site in Gwinnett ... Participated in Atlanta's Instructional League at Coolray Field in October ... At season's end, was ranked the Braves' No. 29 prospect by MLB.com.

AWARDS & HONORS

High-A East Offensive Player of the Week (7/4/21) ... MiLB. com Atlanta Braves Organization All-Star (2021).

TRANSACTIONS

Selected by the Atlanta Braves in the fourth round (97th overall) of the 2020 June draft out of the University of Michigan (Ann Arbor, MI).

AMATEUR

Selected by the Seattle Mariners in the 37th round of the 2017 June draft out of Seattle Preparatory School, but did not sign ... Spent two seasons (2018-19) at the University of Michigan, batting .287/.385/.520 with 26 doubles, two triples, 23 home runs, 92 runs, 102 RBI, and eight stolen bases in 115 games ... Missed the COVID-19 shortened 2020 season due to injury (broke his collarbone while skiing) ... As a sophomore in 2019, was an NCAA College World Series All-Tournament Team selection for the Wolverines, who lost the CWS title to Vanderbilt ... In 68 games that year, hit .262 with 13 homers, 61 runs, and 55 RBI, earning selection to the All-Big Ten Third Team ... As a freshman in 2018, hit .327 with 10 homers, 31 runs, and 47 RBI in 47 games ... Following the 2018 season, played 28 games for Brewster of the Cape Cod League, batting .302 with two homers and 17 RBI.

MAIOR LEAGUE FIRSTS

Entering 2022, has not made his MLB debut.

SINGLE-GAME CAREER HIGHS

H: 4 (2x, last: 8/10/21, ROM at HIC) HR: 2 (3x, last: 8/10/21, ROM at HIC) RBI: 5 (6/22/21, ROM at ABD)

R: 3 (8/10/21, ROM at HIC)

SB: 2 (3x, last: 6/16/21, ROM vs. BG)

				CARE	ER HIT	TING ST	TATS							
YEAR CLUB	AVG	G	AB	R	Н	2B	3B	HR	RBI	ВВ	so	SB	ОВР	SLG
2021 Rome (Adv-A)	.244	101	360	55	88	24	2	24	61	34	115	19	.320	.522
Minor League Totals:	.244	101	360	55	88	24	2	24	61	34	115	19	.320	.522

WEIGHT: 180

BATS: Left THROWS: Right **HEIGHT**: 5-10

BORN: 2/13/88 in Temple, TX (Opening Day Age: 34)

PRO SEASON: 14th MLB SERVICE TIME: 5.041 **ACQUIRED:** Signed by the Braves as a minor league free agent on 12/20/21.

2021 SEASON RECAP

- With Gwinnett: Was on Gwinnett's Opening Night roster and spent the entire season with the Stripers ... Made starts at shortstop (44), second base (25), third base (14), and first base (1) ... 5/4 at CLT: Blasted Gwinnett's first homer of the season (solo, 2-for-5, 1 RBI) ... 5/12 vs. LOU: Set season highs for hits (3-for-4) and RBI (3) ... 6/18-6/29: Posted season-best eight-game hitting streak (.400, 10-for-25, 1 2B, 3 R, 6 RBI) ... 7/4 at DUR: Homered for the first time since Opening Night (2-run, #2, 1-for-4, 2 RBI) ... 8/13 vs. DUR: Clubbed two-run homer (#4) in 8th inning for decisive runs in 6-4 victory (2-for-4, 2 R, 2 RBI) ... 8/6-8/17: In his first eight games since returning from the Olympics, hit .304 (7for-23, 3 HR, 5 R, 6 RBI, .987 OPS).
- RISP-y Business: Led all Gwinnett hitters (min. 70 atbats) in batting with runners in scoring position (.349, 29-for-83, 4 2B, 1 3B, 2 HR, 30 RBI, .898 OPS).
- Tokyo Olympics: Was on Gwinnett's Temporary Inactive List while playing for Mexico in the Olympics ... Hit .250 (1-for-4, R, RBI) in 2 games (MEX went 0-3).

TRIPLE-A CAREER

Has played for four different Triple-A clubs over seven seasons, batting .269 (419-for-1,558, 88 2B, 6 3B, 26 HR, 182 R, 180 RBI, 17 SB) in 458 games with Buffalo (2013-16), Lehigh Valley (2018), Charlotte (2019), and Gwinnett (2021) ... Played for Lehigh Valley in the 2018 Governors Cup Playoffs, batting .125 (1-for-8) in three games ... Made the International League All-Star team in 2019.

CAREER NOTES

2020: Signed by Oakland on 11/22/19 and invited to 2020 Spring Training ... Was a member of the Athletics' Alternate Training Site in San Jose, but was released on 7/19 before playing a MLB game for the club ... Signed by the Chicago White Sox for the second time in his career on 7/23 and reported to the Alternate Training Site ... Had his contract selected on 7/27 and played in 14 games, going 0-for-9 ... Designated for assignment on 8/31 and outrighted to the Alternate Training Site on 9/4.

2019: Opened the season with Triple-A Charlotte of the White Sox organization, batting .322 in 83 games ... Named an International League Midseason All-Star (.319, 8 HR, 44 RBI, .926 OPS in 78 first-half games) ... Started at second base for the IL in the Triple-A All-Star Game on 7/10 in El Paso, TX (1-for-2) ... As of 7/17, ranked third in the IL in batting, fourth in on-base percentage (.406), and 10th in OPS (.937) ... Had his contract selected on 7/17 and spent the rest of the season in Chicago, hitting .250 with nine extra-base hits and 10 RBI in 52 games ... Set MLB career highs in on-base percentage (.333) and OPS (.681) ... Batted .406 (2 HR, 6 RBI, 1.128 OPS) vs. left-handed pitchers in the Majors ... Played defensively at third base, shortstop, first base, right field, and left field.

2018: Opened the year with Kansas City, batting .226 in 41 games ... Designated for assignment on 6/28 ... Signed with Philadelphia on 7/3 and joined Triple-A Lehigh Valley, where he finished the season ... Hit .125 (1-for-8) in three Governors' Cup Playoff games.

2017: Set MLB career highs in games (143), hits (99), doubles (21), home runs (9), and RBI (62) with Toronto ... Led the Majors in hits with the bases loaded with 10 (.714, 10-for-14, 2 HR, 20 RBI) ... Hit the first two grand slams of his big-league career on 5/24 at Milwaukee and 9/22 vs. the NY Yankees ... Became the first shortstop in Blue Jays history to hit two grand slams in one season.

2016: Appeared in 76 games over four separate stints with the Blue Jays (.186, 9 2B, 2 3B, 3 HR, 12 RBI, 1 SB) and 28 games with Triple-A Buffalo (.265, 6 2B, 2 HR, 10 RBI) ... Became the ninth different position player in Toronto history to pitch in a game on 7/1 vs. Cleveland, threw a scoreless 18th inning (2 H, 1 IBB, 0 SO) ... Played in three games during the American League Championship Series vs. Cleveland, batting .200 (1-for-5, 1 R, 1 RBI).

2015: Passed the 100-game mark for the first time in his MLB career, logging 128 games with Toronto (.250, 16 2B, 4 3B, 5 HR, 52 R, 45 RBI, 2 SB) ... Led the Blue Jays in triples ... Posted an MLB career-best 16-game on-base streak from 8/16-9/6, including an MLB career-best 12game hitting streak from 8/16-9/2 (.421, 16-for-38) ... Hit his first career big-league walk-off homer on 9/1 vs. Cleveland (2-run, off Bryan Shaw) ... Became the first shortstop in Blue Jays history to record a five-hit game on 9/30 at Baltimore (5-for-5, 1 2B, 3 R, 1 RBI) ... Made his MLB Postseason debut, batting .139 (5-for-36, 1 2B, 1 HR, 4 R, 4 RBI) in 11 games during the ALDS vs. Texas and ALCS vs. Kansas City ... Hit his first career Postseason homer in Game 3 of the ALCS vs. the Royals (solo, off Kris Medlen).

2014: Split the year between Buffalo (.284, 21 2B, 2 3B, 36 R, 30 RBI, 4 SB in 97 games) and Toronto (.188, 6 2B, 3 3B, 1 HR, 14 R, 15 RBI in 67 games) ... His .995 fielding percentage ranked second among American League second baseman with at least 55 games played, trailing only Boston's Dustin Pedroia (.997).

2013: Made his Major League debut with Toronto, batting .252 with five doubles, two home runs, 11 runs, and eight RBI in 34 games ... Opened the season with Buffalo, batting .257 (22 2B, 1 3B, 6 HR, 42 R, 46 RBI, 3 SB) in 111 games to earn the Bisons' MVP Award ... Recalled by Toronto on 8/22 and debuted on 8/23 at Houston (2-for-4, 1 2B), collected his first MLB hit with a seventh-inning single off Jordan Lyles ... Hit safely in his first eight games, tying the franchise record set by Jesse Barfield in 1981 ... Hit his first big-league homer on 9/18 vs. the NY Yankees (solo, off David Huff) ... His .993 fielding percentage ranked third among AL second baseman from his debut until the end of the season.

2012: Named Toronto's Minor League Player of the Year and a MiLB.com Blue Jays Organization All-Star after batting .289 with 33 doubles, four triples, seven home runs, 66 runs, 61 RBI, and 15 stolen bases in 136 games with Double-A New Hampshire ... Led the Eastern League in hits (158) and the Fisher Cats in both doubles and average ... Selected to the Eastern League Midseason All-Star Team (.292, 20 2B, 3 3B, 4 HR, 42 R, 40 RBI, 11 SB in 84 first-half games) ... Following the season, played for Salt River of the Arizona Fall League, batting .133 with one double and five RBI in 13 games.

2011: Combined to bat .284 with 24 doubles, five triples, three home runs, 50 runs, 52 RBI, and two stolen bases in 102 games between the GCL Blue Jays and Advanced-A Dunedin ... Played his lone GCL game on 7/6, all 101 of his other games were in the Florida State League ... Set a career high with five RBI on 5/21 at Bradenton (2-for-4, 1 HR) ... Played in three games during the FSL Playoffs, batting .556 (5-for-9, 1 2B, 1 HR, 1 R, 2 RBI).

2010: Entering the season, ranked Toronto's No. 24 prospect by *Baseball America* ... Between Class-A Lansing and Advanced-A Dunedin, hit .271 with 28 doubles, two triples, three home runs, 57 runs, 53 RBI, ans seven stolen bases in 124 games ... Batted .308 with 24 extra-base hits and 35 RBI in 77 games with the Lugnuts before joining Dunedin on 7/15 ... Played in two games during the Florida State League Playoffs, batting .125 (1-for-8).

2009: Made his professional debut, batting .246 in 46 games between the GCL Blue Jays, Short-A Auburn, and Class-A Lansing.

AWARDS & HONORS

Eastern League Midseason All-Star (2012) ... Toronto Blue Jays Minor League Player of the Year (2012) ... MiLB.com Toronto Blue Jays Organization All-Star (2012) ... International League Midseason All-Star (2019).

TRANSACTIONS

Selected by the Toronto Blue Jays in the fourth round of the 2009 June draft out of Dallas Baptist University (Dallas, TX)... Signed by the Kansas City Royals as a minor league free agent (1/25/18)... Signed by the Philadelphia Phillies as a minor league free agent (7/3/18)... Signed by the Chicago White Sox as a minor league free agent (12/9/18)... Signed by the Oakland Athletics as a minor league free agent (11/22/19)... Signed by the Chicago White Sox as a minor league free agent (7/23/20)... Signed by the Atlanta Braves as a minor league free agent (2/25/21)... Resigned by Atlanta as a minor league free agent (12/20/21).

AMATEUR/MISC

Was an infielder and pitcher at Dallas Baptist University ... Named a Third Team All-American in 2009 by Louisville Slugger, *Baseball America*, and the MCBWA after hitting 371 with a school-record 22 home runs in 55 games ... His father and uncle both played in the minor leagues.

MAJOR LEAGUE FIRSTS

GAME:

8/23/13, TOR at HOU (2-for-4, 1 2B)

HIT:

8/23/13, TOR at HOU (single off Jordan Lyles)

HOME RUN:

9/18/13, TOR vs. NYY (solo off David Huff)

SINGLE-GAME CAREER HIGHS

H: 5 (2x, last: 9/30/15, TOR at BAL)
HR: 1 (61x, last: 9/14/21, GWN vs. NAS)
RBI: 5 (2x, last: 6/14/15, TOR at BOS)
R: 3 (3x, last: 9/30/15, TOR at BAL)
SB: 2 (4x, last: 8/5/18, LHV vs. SYR)

				-	CAREE	R HITT	ING ST	ATS							
YEAR	CLUB	AVG	G	AB	R	Н	2B	3B	HR	RBI	ВВ	so	SB	OBP	SLG
2009	GCL Blue Jays (Rk)	.111	3	9	1	1	0	0	0	0	0	2	0	.111	.111
	Auburn (SS-A)	.297	24	101	15	30	5	1	0	8	8	23	2	.349	.366
	Lansing (A)	.198	19	81	6	16	4	0	0	9	7	23	1	.258	.247
2010	Lansing (A)	.308	77	295	49	91	19	2	3	35	35	60	6	.380	.417
	Dunedin (Adv-A)	.205	47	166	8	34	9	0	0	18	11	33	1	.251	.259
2011	GCL Blue Jays (Rk)	.000	1	3	0	0	0	0	0	0	0	1	0	.000	.000
	Dunedin (Adv-A)	.286	101	353	50	101	24	5	3	52	32	67	2	.343	.408
2012	New Hampshire (AA)	.289	136	546	66	158	33	4	7	61	47	78	15	.342	.403
2013	Buffalo (AAA)	.257	111	377	42	97	22	1	6	46	29	85	3	.311	.369
	TORONTO (MLB)	.252	34	119	11	30	5	0	2	8	2	28	0	.264	.345
2014	Buffalo (AAA)	.284	97	363	36	103	21	2	0	30	28	64	4	.337	.353
	TORONTO (MLB)	.188	67	181	14	34	6	3	1	15	5	42	0	.209	.271
2015	Buffalo (AAA)	.350	6	20	1	7	1	0	0	3	0	5	0	.333	.400
	TORONTO (MLB)	.250	128	376	52	94	16	4	5	45	39	83	2	.318	.354
2016	Buffalo (AAA)	.265	28	98	9	26	6	0	2	10	8	23	0	.318	.388
	TORONTO (MLB)	.186	76	183	13	34	9	2	3	12	9	48	1	.228	.306
2017	TORONTO (MLB)	.237	143	418	37	99	21	1	9	62	31	96	3	.286	.356
2018	Lehigh Valley (AAA)	.220	42	127	20	28	6	0	2	8	13	32	4	.291	.315
	KANSAS CITY (MLB)	.226	41	115	10	26	8	1	0	6	4	29	0	.252	.313
2019	Charlotte (AAA)	.322	83	273	47	88	23	2	10	48	39	77	3	.406	.531
	CHI WHITE SOX (MLB)	.250	52	144	13	36	6	1	2	10	17	44	0	.333	.347
2020	CHI WHITE SOX (MLB)	.000	14	9	4	0	0	0	0	0	1	1	0	.100	.000
2021	Gwinnett (AAA)	.233	91	300	27	70	9	1	6	35	32	100	3	.305	.330
	eague Totals:	.274	866	3111	377	852	182	18	40	365	289	670	44	.334	.383
Major L	eague Totals:	.228	555	1545	154	353	71	12	22	158	108	371	6	.278	.333

YARIEL GONZALEZ

NON-ROSTER INVITEE



BATS: Switch THROWS: Right HEIGHT: 5-11 WEIGHT: 195

BORN: 6/1/94 in Mayaguez, Puerto Rico (Opening Day Age: 27)

PRO SEASON: 6th MLB SERVICE TIME: 0.000

ACQUIRED: Signed by the Braves as a minor league free agent on 12/15/21.

2021 SEASON RECAP

- In MiLB: Between Double-A Erie and Triple-A Toledo of the Detroit Tigers organization, hit .276 (87-for-315, 11 2B, 17 HR, 58 R, 63 RBI, 2 SB, .818 OPS) in 92 games ... Set career highs in homers, runs, and OPS.
- With Erie: Opened and closed the year with the Sea-Wolves ... Hit .391 (9-for-23, 2 HR, 7 RBI) in six games in May before being promoted to Toledo on 5/12 ... Returned on 8/20 and hit .345 (10-for-29, 1 HR, 5 RBI) over his final eight games.
- With Toledo: Joined the MudHens for his first Triple-A stint since 2019 and batted .259 in 78 games ... From 5/15-8/19, ranked among Triple-A East leaders in RBI (7th, 51), runs (T-10th, 45), homers (13th, 14), and total bases (14th, 120) ... May: Hit .400 (20-for-50, 1 2B, 6 HR, 12 R< 15 RBI, 1.224 OPS) in 14 games.
- Triple-A East Player of the Week: Won the offensive award for 7/5-7/11 after batting .533 (8-for-15, 1 2B, 2 HR, 3 R, 7 RBI, 1.611 OPS) in four games.

TRIPLE-A CAREER

Has played for both Memphis (7G in 2019) and Toledo (78G in 2021), combining to bat .249 (71-for-285, 10 2B, 17 HR, 48 R, 57 RBI) in 85 games.

CAREER NOTES

2020: Released by St. Louis on 3/30 and did not play.

2019: Played at three levels of the Cardinals organization, Advanced-A Palm Beach, Double-A Springfield, and Triple-A Memphis ... Combined to bat .261 (118-for-452, 20 2B, 15 HR, 50 R, 72 RBI, 5 SB) in 120 games ... Ranked among St. Louis minor league leaders in hits (T-5th), homers (T-5th), and RBI (4th) ... Named Texas League Player of the Week for 7/8-7/14 (.448, 13-for-29, 1 2B, 2 HR, 5 R, 8 RBI, 1.190 OPS) ... Tallied his first multi-homer game on 7/29 vs. Corpus Christi (2-for-3, 2 HR, 3 RBI).

2018: Spent the entire year with Class-A Peoria, earning selection to the Midwest League Midseason and Postseason All-Star teams ... Ranked among Cardinals minor league leaders in hits (6th, 123), RBI (T-6th, 64), and doubles (T-9th, 23) ... Started at second base and hit second for the West Team in the MWL All-Star Game on 6/19 in Lansing, MI (1-for-4, 2 R) ... Named the MWL Player of the Week for 7/23-7/29 (.500, 10-for-20, 1 2B, 3 HR, 6 R, 8 RBI, 1.545 OPS) ... In 24 games in July, hit .356 (32-for-90, 6 2B, 8 HR, 18 R, 26 RBI) ... Played eight games during the Midwest League Playoffs, batting .344 (11-for-32, 1 2B, 4 R, 1 SB).

2017: In 56 games with Short-A State College, hit .305 ... Led the New York-Penn League with 42 RBI, ranked third in batting and fifth in hits (65).

2016: Made his professional debut, batting .284 (44-for-155, 13 2B, 1 HR, 13 R, 20 RBI, 2 SB) in 41 games between Rookie-level Johnson City and Short-A State College ... Went 0-for-1 with a walk and run scored in one playoff game for State College.

AWARDS & HONORS

Midwest League Player of the Week (7/29/18) ... Midwest League Midseason All-Star (2018) ... Midwest League Postseason All-Star (2018) ... Texas League Player of the Week (7/14/19) ... Puerto Rico Winter League Comeback Player of the Year (2019) ... Triple-A East Offensive Player of the Week (7/11/21).

TRANSACTIONS

Signed by the St. Louis Cardinals as a non-drafted free agent (6/16/16) ... Signed by the Detroit Tigers as a minor league free agent (1/14/21) ... Signed by the Atlanta Braves as a minor league free agent (12/15/21).

MISC

Has played four seasons in the Puerto Rico Winter League, including stints with Aguadilla (2016-17) and Mayaguez (2017-20) ... Has combined to bat .235 (83-for-353, 14 2B, 1 3B, 2 HR, 31 R, 43 RBI, 2 SB) in 106 games ... Attended the University of Science and Arts of Oklahoma (Chickasha, OK) prior to signing in 2016.

MAIOR LEAGUE FIRSTS

Entering 2022, has not made his MLB debut.

SINGLE-GAME CAREER HIGHS

H: 4 (3x, last: 8/29/21, ERI at BOW)

HR: 2 (7/28/19, SPR vs. CC)

RBI: 5 (2x, last: 7/14/21, TOL vs. IOW)
R: 3 (5x, last: 6/16/21, TOL at COL)
SB: 1 (14x, last: 9/2/21, ERI vs. HBG)

					CAREE	R HITT	ING ST	ATS							
YEAR	CLUB	AVG	G	AB	R	Н	2B	3B	HR	RBI	ВВ	so	SB	OBP	SLG
2016	Johnson City (Rk)	.308	19	78	10	24	9	0	1	11	6	10	0	.353	.462
	State College (SS-A)	.260	22	77	3	20	4	0	0	9	10	15	2	.337	.312
2017	State College (SS-A)	.305	56	213	27	65	12	0	2	42	18	33	2	.357	.390
2018	Peoria (A)	.311	107	395	51	123	23	1	11	64	31	58	3	.357	.458
2019	Palm Beach (Adv-A)	.260	57	215	17	56	10	0	1	21	17	30	2	.312	.321
	Springfield (AA)	.274	56	215	30	59	10	0	11	45	17	34	3	.329	.474
	Memphis (AAA)	.136	7	22	3	3	0	0	3	6	3	6	0	.240	.545
2021	Erie (AA)	.365	14	52	13	19	1	0	3	12	7	21	2	.443	.558
	Toledo (AAA)	.259	78	263	45	68	10	0	14	51	27	65	0	.325	.456
Minor L	eague Totals:	.286	416	1530	199	437	79	1	46	261	136	272	14	.342	.429

PHIL GOSSELIN

NON-ROSTER INVITEE



BATS: Right THROWS: Right HEIGHT: 6-1 WEIGHT: 188

BORN: 10/3/88 in Bryn Mawr, PA (Opening Day Age: 33)

PRO SEASON: 13th MLB SERVICE TIME: 5.106

ACQUIRED: Signed by the Braves as a minor league free agent on 3/19/22.

2021 SEASON RECAP

- With Los Angeles Angels: Signed with the Angels on 2/11 ... Had his contract selected from the Alternate Training Site on 5/4 ... Spent the rest of the year in the Majors, batting .261 in 104 games (2nd-most of his MLB career) ... Set MLB career highs in hits (90), doubles (14), homers (7), runs (40), RBI (47), stolen bases (4) June: Hit a season-best .419 (13-for-31, 2 HR, 6 RBI, .1084 OPS) in 14 games ... First Half: Hit .308 (37-for-120, 6 2B, 3 HR, 19 RBI) in 44 first-half games.
- Versatile Defender: Played five different positions for the Angels, including left field (39G), third base (32G), first base (23G), second base (4G), and right field (1G) ... Made starts at four positions (1B, 2B, 3B, LF).

GWINNETT CAREER

In two stints with Gwinnett (2013-14, 2018), is batting .295 (255-for-864, 51 2B, 8 3B, 12 HR, 113 R, 82 RBI, 7 SB) in 235 games ... Entering 2022, ranks among Gwinnett career leaders in batting average (3rd), trailing only Barbaro Canizares (1st, .316) and Jose Constanza (2nd, .298) ... Named Gwinnett's Most Valuable Player in 2014, a year in which he set the club single-season record for best batting average (.344) and was named an International League Postseason All-Star ... That .344 mark was second-best in the IL and third-best in Atlanta Braves Triple-A history, trailing only Ralph Garr (.386 in 1970) and Brett Butler (.355 in 1981).

CAREER NOTES

2020: Made his fifth career MLB Opening Day roster after entering the year as a non-roster invitee with Philadelphia ... Hit .250 in 39 games with the Phillies ... His 13 hits as a designated hitter were the most by a DH in franchise history ... On 7/25 vs. Miami, recorded the first multi-homer game of his MLB career (3-for-3, 2 HR, 3 RBI) ... Made starts at first base (7G), second base (2G), third base (1G), left field (4G), right field (4G), and DH (10G).

2019: In his first season in the Philadelphia organization, spent time with both the Phillies (.262, 7 RBI in 44G) and Triple-A Lehigh Valley (.314, 20 2B, 5 3B, 8 HR, 47 RBI, 3 SB) ... Named a Phillies Organization All-Star by MiLB.com ... Among MLB pinch-hitters, ranked sixth in batting average (.313) and tied for sixth in hits (10).

2018: Signed by Cincinnati as a MiLB free agent on 12/21/17 and made the Reds' 2018 Opening Day roster ... Hit .125 in 20 games with Cincinnati from 3/31-4/26 before being optioned to Triple-A Louisville on 4/27 ... After just three games with the Bats, was placed on waivers by Cincinnati ... Claimed by Atlanta on 5/3 and assigned to Gwinnett on 5/4 ... In his first season with Gwinnett since 2014, hit .251 in 81 games ... Between Gwinnett and Louisville, batted .253 (74-for-292, 19 2B, 2 3B, 5 HR, 39 R, 40 RBI, .318 OBP, .384 SLG, .701 OPS) in 84 total Triple-A games.

2017: Combined to bat .146 (7-for-48, 2 2B, 2 RBI) in 40 games between Texas and Pittsburgh ... Also appeared for both Round Rock (TEX) and Indianapolis (PIT) at the Triple-A level, batting .260 (71-for-273, 11 2B, 2 3B, 1 HR, 30 R, 29 RBI, 3 SB) in 73 games.

2016: Spent the entire year in the Majors with Arizona, batting .277 in a career-high 122 games ... Led all MLB pinch-hitters in hits (20) and plate appearances (83), both D-backs franchise records ... Made starts at second base (21G), third base (5G), first base (4G), left field (2G), and DH (1G).

2015: Opened the season with Atlanta before being traded to Arizona on 6/20 ... Between the two MLB clubs, hit .311 (33-for-106, 9 2B, 1 3B, 3 HR, 19 R, 15 RBI, 2 SB) in 44 games ... Placed on the 60-day injured list on 7/23 ... Spent a 14-game rehab assignment with the AZL D-backs, Advanced-A Visalia, and Triple-A Reno, batting .316 (18-for-57, 5 2B, 2 HR, 10 R, 11 RBI) ... Activated by Arizona on 8/31 ... On 10/1 vs. Colorado, notched an inside-the-park home run (off Justin Miller).

2014: Named Gwinnett's Player of the Year by the Atlanta Braves and Most Valuable Player by the G-Braves .. Selected to the International League Postseason All-Star Team as the utility player on 8/26 ... His .344 batting average was second in the IL, trailing only batting champion Steven Souza, Jr. of Syracuse (.350) ... Started at third base for the IL in the Triple-A All-Star Game on 7/26 in Durham, NC (1-for-4, R in 7-3 win) ... Won IL Batter of the Week award for 7/7-7/13, batting .692 (18-for-26) with six doubles, one homer, six RBI ... Posted 10-game hitting streak from 7/4-7/12, batting .618 (21-for-34) with seven doubles, one homer, eight RBI ... Fell a hit shy of the cycle three times in a five-game span, including 7/7 vs. Syracuse (3-for-4, 2B, HR, RBI), 7/8 vs. Syracuse (3-for-4, 2B, 3B, 2 RBI) and 7/11 at Norfolk (4-for-5, 2B, 3B, RBI) ... Recalled by Atlanta twice, on 7/13 (optioned back to Gwinnett on 7/14) and again on 7/26 ... At the time of his 7/26 promotion, ranked among IL leaders in hits (1st, 130), batting average (2nd, .344), total bases (2nd, 185), doubles (T-2nd, 29), triples (T-3rd, 5), OPS (4th, .866), runs (T-4th, 58), extra-base hits (T-4th, 39), on-base percentage (5th, .379) and slugging percentage (7th, .487) ... In 46 total games with Atlanta, batted .266.

2013: Opened the season with Double-A Mississippi, hitting .243 in 59 games ... Promoted to Triple-A Gwinnett on 6/21 ... Hit .266 in 58 games with the G-Braves ... Made his Major League debut with Atlanta on 8/16 vs. Washington, entering as a defensive replacement at second base ... In four games with Atlanta, hit .333 ... Notched his first MLB hit in his first start with Atlanta on 8/18 vs. Washington, recording a bunt single off LHP Gio Gonzalez (2-for-4, R in Braves' 2-1 victory) ... Optioned back to Gwinnett on 8/22 ... Named Gwinnett's August Player of the Month (.304, 28-for-92, 3 2B, 5 RBI) ... Played four different positions for the G-Braves, including 47 games at second base, one at third base, one at shortstop and four in left field.

2012: Prior to the season, ranked Atlanta's No. 30 prospect by *Baseball America* ... Spent the entire season with Mississippi, batting .242 ... Led the M-Braves in games (128) and plate appearances (547) ... Ranked second on the team in walks (46), third in runs (55) and stolen bases (12) and fourth in RBI (46).

2011: Prior to the season, ranked Atlanta's No. 25 prospect by *Baseball America* ... Played the entire season with

Avanced-A Lynchburg, hitting .264 ... Led the club in triples (6) while also finishing second in RBI (63), third in runs (60) and fourth in doubles (24).

2010: Made his professional debut with Class-A Rome before being promoted to Advanced-A Myrtle Beach in August ... Was named Rome's Player of the Year by the Braves after hitting .294 in 57 games ... Selected as the Rome's Player of the Month for July (.327, 33-for-101, 4 2B, 3 3B, 1 HR, 11 RBI).

AWARDS & HONORS

International League Player of the Week (7/14/14) ... IL Midseason All-Star (2014) ... IL Postseason All-Star (2014) ... Gwinnett Braves Most Valuable Player (2014) ... MiLB. com Philadelphia Phillies Organization All-Star (2019).

TRANSACTIONS

Selected by the Atlanta Braves in the fifth round of the 2010 June draft out of the University of Virginia ... Traded by the Braves to the Arizona Diamondbacks in exchange for RHP Bronson Arroyo and RHP Touki Toussaint (6/20/15) ... Traded by the Diamondbacks to the Pittsburgh Pirates in exchange for RHP Frank Duncan (2/10/17) ... Claimed off waivers by the Texas Rangers from the Pirates (8/12/17) ... Signed by the Cincinnati Reds as a MiLB free agent (12/21/17) ... Claimed off waivers by the Braves from the Reds (5/3/18) ... Signed by the Philadelphia Phillies as a MiLB free agent (12/21/18) ... Re-signed by the Phillies as a MiLB free agent (12/20/19) ... Signed by the Los Angeles Angels as a MiLB free agent (2/11/21) ... Signed by the Braves as a MiLB free agent (3/19/22).

MAJOR LEAGUE FIRSTS

GAME:

8/16/13, ATL vs. WSH (0-for-1)

HIT:

8/18/13, ATL vs. WSH (single off Gio Gonzalez)

HOME RUN:

8/15/14, ATL vs. OAK (2-run off Jesse Chavez)

SINGLE-GAME CAREER HIGHS

H: 4 (6x, last: 7/29/18, GWN at SWB)
HR: 2 (2x, last: 7/25/20, PHI vs. MIA)
RBI: 4 (7x, last: 9/25/21, LAA vs. SEA)
R: 3 (11x, last: 8/15/19, LHV at LOU)
SB: 2 (4/13/12, MIS vs. MTG)

CAREER HITTING STATS YEAR CLUB AVG G R 2B 3В HR RBI вв SB OBP SLG AΒ н SO .393 Rome (A) Myrtle Beach (Adv-A) n n Lynchburg (Adv-A) .264 .392 .324 .317 .321 Mississippi (AA) Mississippi (AA) .291 Gwinnett (AAA) .308 .324 ATLANTA (MLB) .333 Gwinnett (AAA) .379 .487 ATLANTA (MLB) .304 .320 ATLANTA (MLB) AZL D-Backs (Rk) .286 .286 .786 Visalia (Adv-A) .318 .348 .318 .364 Reno (AAA) .333 .524 ARIZONA (MLB) .303 .382 ARIZONA (MLB) .277 .324 .368 Indianapolis (AAA) .266 .304 .336 PITTSBURGH (MLB) .150 .190 .175 .219 .265 .250 Round Rock (AAA) TEXAS (MLB) .125 .125 .250 Louisville (AAA) .308 .286 .385 CINCINNATI (MLB) .125 .250 .250 Gwinnett (AAA) .319 .384 Lehigh Valley (AAA) PHILADELPHÍA (MLB) .262 .294 .308 PHILADELPHIA (MLB) .250 .402 LA ANGELS (MLB) Minor League Totals: Major League Totals: .314 .362

MICHAEL HARRIS II

NON-ROSTER INVITEE



BATS: Left THROWS: Left HEIGHT: 6-0 WEIGHT: 195

BORN: 3/7/01 in Dekalb, GA (Opening Day Age: 21)

PRO SEASON: 4th MLB SERVICE TIME: 0.000

ACQUIRED: Selected by the Braves in the third round (98th overall) of the 2019 June draft out

of Stockbridge High School (Stockbridge, GA).

2022 PROSPECT RANKINGS

MLB.com Braves Top 30: **#1**MLB.com Top 100: **#65**

2021 SEASON RECAP

- Braves Organization All-Star: Named by MiLB.com as an Atlanta Braves Organization All-Star after batting .294 with 36 extra-base hits, 55 runs, 64 RBI, and 27 stolen bases in 101 games with High-A Rome ... Ranked among High-A East leaders in doubles (T-3rd, 26), steals (T-3rd), hits (4th, 110), batting (5th), OBP (8th, .362), and RBI (11th).
- With Rome: Led the club in hits (110), doubles (26), RBI (64), stolen bases (27), and OBP (.362) ... Ranked second in total bases (163), triples (T-2nd, 3), runs (T-2nd, 55), SLG (.436), and OPS (.798) ... May: Hit a seasonbest .360 (32-for-89, 6 2B, 2 HR, 13 R, 15 RBI, 5 SB) in 22 games during the season's first month ... 5/16-5/20: Had four straight multi-hit games, batting .625 (10-for-16, 2 2B, 1 HR, 3 R, 3 RBI) ... 6/30 at WIL: Tallied acareer-high seven RBI (2-for-6, grand slam) ... 7/22-8/4: Posted a season-best 11-game hitting streak (.350, 14-for-40, 1 2B, 2 3B, 5 R, 6 RBI, 5 SB, .935 OPS) ... August: Hit . 304 (21-for-69, 4 2B, 2 HR, 9 R, 9 RBI, 4 SB, .842 OPS) in 21 games.
- <u>Futures Game:</u> Named to the SiriusXM MLB All-Star Futures Game and played for the National League team on 7/11 at Coors Field ... Started in center field and batted fifth, going 0-for-2.
- Gold Glove Award: Won a Rawlings MiLB Gold Glove for the first time in his career after posting a .994 fielding percentage (1 error in 176 TC) in 76 starts in center field ... Also saw time in left field (1.000 FPCT in 7G) and right field (.875 FPCT in 9G) ... Tallied 10 outfield assists across all three positions.
- Prospecting: Began the season ranked by MLB.com as the Braves' No. 11 prospect ... Rose to No. 4 by the end of the year, and made his first appearance on the Top 100 Prospects List (No. 89).

CAREER NOTES

2020: Entered the year ranked the Braves' No. 13 prospect by *Baseball America* and No. 14 prospect by MLB. com ... Was a member of Atlanta's 60-player pool for 2020, spending the entirety of the season at the Braves' Alternate Site in Gwinnett ... Participated in the Braves' Instructional League at Coolray Field in October.

2019: Made his professional debut, batting .277 (53-for-191, 8 2B, 4 3B, 2 HR, 26 R, 27 RBI, 8 SB) in 53 games between the GCL Braves and Class-A Rome ... Named the GCL Braves Player of the Year by Atlanta after leading the team in batting (.349), OBP (.403), SLG (.514), and OPS (.917) ... Selected as the GCL Braves Player of the Month for July after hitting .379/.423/.561 with eight extra-base hits, 10 runs, 12 RBI, and four steals in 19 games ... Promoted to Rome on 8/11 ... Hit safely in 12 of his final 14 games to finish the year.

AWARDS & HONORS

GCL Braves Player of the Year (2019) ... MLB All-Star Futures Game Selection (2021) ... MiLB.com Atlanta Braves Organization All-Star (2021) ... Rawlings MiLB Gold Glove Award (2021).

TRANSACTIONS

Selected by the Atlanta Braves in the third round (98th overall) of the 2019 June draft out of Stockbridge High School (Stockbridge, GA).

AMATEUR

Was a two-way player at Stockbridge High School, batting .442 with eight home runs and 45 RBI in 74 career games as an outfielder and going 5-3 with a 2.68 ERA and one save in 27 career pitching appearances ... As a senior in 2018-19, hit . 432 with four homers and 19 RBI in 126 games and went 4-3 with a 1.87 ERA in 10 games ... Played in the Atlanta Braves RBI program, as well as the 44 Classic in 2018.

MAJOR LEAGUE FIRSTS

Entering 2022, has not made his MLB debut.

SINGLE-GAME CAREER HIGHS

H: 4 (5/16/21, ROM at GBO)
HR: 1 (9x, last: 8/24/21, ROM at BG)
RBI: 7 (6/30/21, ROM at WIL)
R: 3 (2x, last: 9/12/21, ROM at ASH)

SB: 2 (3x, last: 9/12/21, ROM at ASH)

					CARE	ER HITT	ING ST	ATS							
YEAR	CLUB	AVG	G	AB	R	Н	2B	3B	HR	RBI	ВВ	so	SB	ОВР	SLG
2019	GCL Braves (Rk)	.349	31	109	15	38	6	3	2	16	9	20	5	.403	.514
	Rome (A)	.183	22	82	11	15	2	1	0	11	9	22	3	.269	.232
2021	Rome (Adv-A)	.294	101	374	55	110	26	3	7	64	35	76	27	.362	.436
Minor L	eague Totals:	.288	154	565	81	163	34	7	9	91	53	118	35	.356	.421

TREY HARRIS



BATS: Right THROWS: Right HEIGHT: 5-11 WEIGHT: 220

BORN: 1/15/96 in Huntsville, AL (Opening Day Age: 26)

PRO SEASON: 4th MLB SERVICE TIME: 0.000

ACQUIRED: Selected by the Braves in the 32nd round of the 2018 June draft out of the Univer-

sity of Missouri (Columbia, MO).

2022 PROSPECT RANKINGS

MLB.com Braves Top 30:

#30

2021 SEASON RECAP

- With Mississippi (Regular Season): Spent the entire year with the M-Braves, batting .247 in 96 games ... Led the team in hits (90) ... 6/2-7/14: Had 13 multi-hit efforts in a 31-game stretch, batting .302 (38-for-126, 5 2B, 4 HR, 19 R, 19 RBI) ... 7/31 at PNS: Hit a pair of solo shots (2-for-4, 2 RBI) for his second career multi-homer game ... 8/6 at BIR: Set a career high with five RBI (2-for-5, grand slam) ... September: Hit .292 (19-for-65, 3 2B, 2 HR, 8 R, 7 RBI) in his last 18 games.
- <u>Defense:</u> Saw action in left field (11G, 1.000 FPCT) and right field (79G, .986 FPCT) ... Tallied two outfield assists ... His diving catch on 9/10 vs. MTG ranked No. 8 on SportsCenter Top 10 Plays.
- With Mississippi (Postseason): Led the M-Braves in batting (.350, 7-for-20), doubles (2), and RBI (5) in five games during the Double-A South Championship Series vs. Montgomery ... Tallied three RBI (2-for-6, 1 2B) in Mississippi's 8-5 win in Game 2.
- <u>Prospecting:</u> Entered the year ranked Atlanta's No. 17 prospect by MLB.com ... Ended the season ranked No. 23 on the list.

CAREER NOTES

2020: Ranked the Braves' No. 15 prospect by MLB.com and No. 21 prospect by *Baseball America* ... Was not on the Braves' 60-man player pool and did not play.

2019: Earned the Hank Aaron Award for Braves Minor League Player of the Year after batting .323 (152-for-470, 26 2B, 7 3B, 14 HR, 73 R, 73 RBI, 8 SB, .389 OBP, .498 SLG, .887 OPS) in 131 games between Class-A Rome, Advanced-A Florida, and Double-A Mississippi ... Led all Braves minor leaguers (min. 300 plate appearances) in batting and ranked among the top 10 in hits (2nd), total bases (2nd, 234), on-base percentage (2nd), games (T-2nd), RBI (T-2nd), OPS (4th), slugging percentage (5th), at-bats (5th), doubles (T-5th), triples (T-5th), runs (7th), and homers (10th) ... Began the year with Rome and hit .366 in 56 games ... Earned selection to the South Atlantic League Midseason All-Star Team, but did not play in the All-Star Game on 6/18 in Charleston, WV ... As of 6/4, led the SAL in batting (.366), on-base percentage (.437), slugging percentage (.594), and OPS (1.031), and ranked among the top 10 in hits (2nd, 74), total bases (2nd, 120), games (3rd, 56), RBI (3rd, 44), walks (3rd, 32), triples (T-3rd, 4), runs (T-5th, 38), extra-base hits (T-5th, 26), and at-bats (10th, 202) ... Promoted to Florida on 6/4 and hit .303 in 34 games ... From 6/4-7/17, he ranked among the Florida State League top 10 in on-base percentage (4th), batting (5th), OPS (5th), slugging percentage (7th), runs (T-8th), hits (T-8th, 37), and total bases (T-10th, 54) ... Promoted to Mississippi on 7/18 and hit .281 in 41 games ... After joining the M-Braves, led the club in hits (41), triples, total bases (60), slugging, and OPS, finished second in batting and extra-base hits (12) ... Finished the year ranked by MLB. com as Atlanta's No. 18 prospect ... Played for Scottsdale of the AFL, batting .281 (4 2B, 2 HR, 7 R, 5 RBI, .354 OBP, .456 SLG, .810 OPS) in 16 games.

2018: Made his pro debut, batting .302 (57-for-189, 18 2B, 2 3B, 1 HR, 34 R, 29 RBI, 7 SB, .409 OBP, .434 SLG, .843 OPS) in 53 games between the GCL Braves and Class-A Rome ... Ranked among the Braves' top 10 minor leaguers (min. 200 plate appearances) in on-base percentage (3rd), batting (4th), OPS (4th), and slugging percentage (8th) ... Began the season in the GCL and ranked among league leaders in on-base percentage (1st, .450), walks (T-3rd, 21), batting (8th, .314), OPS (8th, .917), and runs (T-10th, 24) from 6/18-8/8 ... Promoted to Rome on 8/8 and hit .286 over his final 22 games ... Appeared in two playoff games for Rome, batting .125 (1-for-8, 1 2B).

AWARDS & HONORS

South Atlantic League Midseason All-Star (2019) ... Atlanta Braves Minor League Player of the Year (2019) ... MiLB. com Atlanta Braves Organization All-Star ... Arizona Fall League "Rising Stars Game" Selection (2019).

TRANSACTIONS

Selected by the Atlanta Braves in the 32nd round of the 2018 June draft out of the University of Missouri (Columbia, MO).

AMATEUR

Hit .267 (32 2B, 3 3B, 28 HR, 142 R, 155 RBI, 37 SB, .782 OPS) in 214 games during his four-year collegiate career at Missouri ... Earned Freshman All-SEC and 2015 SEC All-Tournament honors ... Played baseball at McEachern High School (Powder Springs, GA), earned All-State honors in 2014.

MAJOR LEAGUE FIRSTS

Entering 2022, has not made his MLB debut.

SINGLE-GAME CAREER HIGHS

H: 4 (2x, last: 6/2/21, MIS at PNS) **HR:** 2 (2x, last: 7/31/21, MIS at PNS)

RBI: 5 (8/6/21, MIS at BIR)

R: 3 (3x, last: 5/28/21, MIS vs. MTG) **SB:** 2 (2x, last: 5/12/1, MIS at BLX)

					CARE	ER HITT	TING ST	ATS							
YEAR	CLUB	AVG	G	AB	R	Н	2B	3B	HR	RBI	ВВ	so	SB	OBP	SLG
2018	GCL Braves (Rk)	.314	31	105	24	33	9	2	1	18	21	13	4	.450	.467
	Rome (A)	.286	22	84	10	24	9	0	0	11	7	13	3	.351	.393
2019	Rome (A)	.366	56	202	38	74	14	4	8	44	20	32	4	.437	.594
	Florida (Adv-A)	.303	34	122	20	37	5	0	4	17	12	26	3	.388	.443
	Mississippi (AA)	.281	41	146	15	41	7	3	2	12	4	33	1	.318	.411
2021	Mississippi (AA)	.247	96	364	46	90	15	0	8	50	26	72	4	.317	.354
Minor L	eague Totals:	.292	280	1023	153	299	59	9	23	152	90	189	19	.368	.435

JAKE HIGGINBOTHAM

NON-ROSTER INVITEE



BATS: Left THROWS: Left HEIGHT: 5-10 WEIGHT: 170

BORN: 1/11/96 in Lawrenceville, GA (Opening Day Age: 26)

PRO SEASON: 4th MLB SERVICE TIME: 0.000

ACQUIRED: Selected by the Braves in the 11th round of the 2018 June draft out of Clemson

University (Clemson, SC).

2021 SEASON

- In MiLB: Between the FCL Braves, Advanced-A Rome, and Double-A Mississippi, combined to go 1-0 with a 0.00 ERA (0 ER in 11.1 IP), 0.26 WHIP, and .029 BAA in nine relief appearances.
- With Mississippi: Opened the year with the M-Braves and made one appearance (5/6 vs. Pensacola, 2.0 IP, 0 H, 0 R, 3 SO) before being placed on the 7-day injured list on 5/11 ... Returned to Mississippi for the Double-A South Championship Series and pitched three times (0-0, 3.38 ERA, 1 ER in 2.2 IP, 2 H, 0 BB, 4 SO).
- <u>Rehab Assignment:</u> Joined the FCL Braves on rehab on 8/17 (1-0, 0.00 ERA in 2G) and Rome on 8/23 (0-0, 0.00 ERA in 6G).
- Arizona Fall League: Pitched for Peoria in the AFL, going 0-0 with a 12.15 ERA (9 ER in 6.2 IP) over eight relief appearances.

CAREER NOTES

2020: Was not a member of the Braves' 60-man player pool for 2020 and did not play.

2019: Made 33 relief appearances for Class-A Rome, going 4-4 with a 3.07 ERA, .242 BAA, 1.33 WHIP, and four saves (4-for-5) ... After posting a 5.06 ERA over his first 14 games, notched a 1.93 ERA (8 ER in 37.1 IP) and struck out 40 over his final 19 outings ... Was outstanding in June, going 2-2 with a 0.79 ERA, .225 BAA, 0.97 WHIP, and one save (1-for-1) in seven games ... Did not allow a run over 12.0 innings spanning five August outings (9 H, 5 BB, 15 SO) ... Following the season, pitched once for Adelaide of the Australian Baseball League (0.0 IP, 1 H, 2 ER, 1 BB).

2018: Made his professional debut with Rookie-level Danville, going 2-1 with a 2.65 ERA, .211 BAA, 1.15 WHIP, and one save (1-for-3) in 13 games ... Posted the sixth-lowest ERA among Braves minor league relievers (min. 30.0 IP) ... Earned his first career save on 6/29 vs. Elizabethton (3.0 IP, 1 H, 0 R, 0 BB, 4 SO) and first career win on 7/14 at Bluefield (3.0 IP, 1 H, 0 R, 1 BB, 1 SO) ... Named the Appalachian League Pitcher of the Week for 7/9-7/15 after going 1-0 with a 0.00 ERA (0 ER in 6.0 IP), one hit, two walks, and four strikeouts over two appearances ... Over his first nine career games, was 2-0 with a 0.76 ERA, .161 BAA, and 0.93 WHIP.

AWARDS & HONORS

Appalachian League Pitcher of the Week (7/15/18).

TRANSACTIONS

Selected by the Atlanta Braves in the 11th round of the 2018 June draft out of Clemson University (Clemson, SC).

MISC

Resides in Hoschton, GA... When he debuts for the Stripers, he will be the second Gwinnett County native to make his Triple-A debut with the club, joining pitcher Lucas Sims of Lawrenceville (2016-18) ... Selected by the New York Mets in the 27th round of the 2015 June draft out of Buford High School (Buford, GA), but didn't sign ... As a senior at Buford High in 2015, was named the Pitcher of the Year by the Gwinnett Daily Post ... Pitched at Clemson University in 2016 and 2018, going 9-1 with a 3.80 ERA and 91 strikeouts in 113.2 innings over 24 games (23 starts) ... In his final year with the Tigers, went 6-1 with a 3.47 ERA in 16 starts ... Redshirted his 2017 season while recovering from a stress fracture in his throwing elbow that required surgery.

MAJOR LEAGUE FIRSTS

Entering 2022, has not made his MLB debut.

SINGLE-GAME CAREER HIGHS

IP: 4.0 (7/31/19, ROM at HAG)
SO: 5 (3x, last: 4/13/19, ROM vs. GVL)
BB: 2 (10x, last: 9/1/19, ROM vs. ASH)
H: 6 (8/18/18, DAN vs. GRN)

ER: 7 (8/18/18, DAN vs. GRN)

					CAREE	R PIT	CHING	STATS	5							
YEAR	CLUB	W-L	ERA	G	GS	CG	SHO	sv	IP	Н	R	ER	HR	вв	so	BAA
2018	Danville (Rk)	2-1	2.65	13	0	0	0	1/3	34.0	27	12	10	4	12	36	.211
2019	Rome (A)	4-4	3.07	33	0	0	0	4/5	58.2	52	27	20	5	26	63	.242
2021	FCL Braves (Rk)	1-0	0.00	2	0	0	0	0/0	2.0	0	0	0	0	1	2	.000
	Rome (Adv-A)	0-0	0.00	6	0	0	0	0/0	7.1	1	0	0	0	1	11	.045
	Mississippi (AA)	0-0	0.00	_1_	0	0	0	0/0	2.0	0	0	0	0	0	3	.000
Minor L	eague Totals:	7-5	2.60	55	0	0	0	5/8	104.0	80	39	30	9	40	115	.212

ΠΠΔΙ VI.1ΔVIFR

NON-ROSTER INVITEE



BATS: Right THROWS: Right HEIGHT: 6-0 WEIGHT: 190

BORN: 9/4/96 in Puerto Plata, Dominican Republic (Opening Day Age: 25)

PRO SEASON: 7th

MLB SERVICE TIME: 0.000

ACQUIRED: Signed by the Braves as a non-drafted free agent on 12/2/14.

2021 SEASON RECAP

- With Mississippi (Regular Season): Spent the entire season with the M-Braves, making his Double-A debut ... Went 5-3 with a 2.40 ERA (16 ER in 60.0 IP) and .194 BAA in his 12 starts ... As a reliever, was 0-1 with a 6.19 ERA (11 ER in 16.0 IP) and .254 BAA in 12 outings ... May: Went 1-0 with a 1.76 ERA (3 ER in 15.1 IP) and .218 BAA in four starts ... 5/28-6/9: Won three straight starts, producing a 1.17 ERA (2 ER in 15.1 IP) in that span ... August: Posted a 0.00 ERA (0 ER in 7.2 IP) and .120 BAA over five relief appearances.
- With Mississippi (Postseason): Pitched twice in relief during the Double-A South Championship Series vs. Montgomery, going 0-0 with a 27.00 ERA (3 ER in 1.0 IP) ... All three runs came in his Game 1 outing on 9/21, pitched 0.2 scoreless innings in Game 4 on 9/25.

CAREER NOTES

2020: Was not on Braves' 60-man player pool, didn't pitch.

2019: Made a career-high 26 starts between Class-A Rome and Advanced-A Florida, going 4-10 with a 3.70 ERA, .239 BAA, and 1.30 WHIP ... Struck out 117 over 146.0 innings ... Ranked among South Atlantic League leaders in ERA (8th, 3.78) and BAA (8th, .242) ... Promoted to Florida on 8/5.

2018: Spent the entire year with Rome, going 3-10 with a 4.14 ERA, .252 BAA, and 1.41 WHIP in 26 games (25 starts) ... Ranked among Braves minor league pitching leaders in strikeouts (T-4th, 133) and innings (6th, 126.0).

2017: Named Rookie-level Danville's Pitcher of the Year by Atlanta after going 4-2 with a 3.14 ERA, .253 BAA, and 1.32 WHIP over 13 starts ... Notched all three of his quality starts in August, going 1-0 with a 2.36 ERA in five total starts that month.

2016: In his second straight season with the Gulf Coast League Braves, went 5-1 with a 2.62 ERA, .216 BAA, and 1.07 WHIP in 12 games (6 starts).

2015: Made his professional debut with the Braves' Gulf Coast League affiliate, going 1-1 with a 2.37 ERA, .310 BAA, and 1.63 WHIP in 10 games (1 start).

AWARDS & HONORS

Rookie-level Danville Pitcher of the Year (2017).

TRANSACTIONS

Signed by the Atlanta Braves as a non-drafted free agent (12/2/14).

MAIOR LEAGUE FIRSTS

Entering 2022, has not made his MLB debut.

SINGLE-GAME CAREER HIGHS

IP: 8.0 (6/15/18, ROM vs. LEX)
SO: 10 (5/23/18, ROM at LEX)
BB: 5 (4x, last: 5/7/21, MIS vs. PNS)
H: 10 (8/5/18, ROM at GVL)

ER: 6 (2x, last: 6/21/19, ROM vs. HAG)

					CAREL	ER PIT	CHING	STAT:	5							
YEAR	CLUB	W-L	ERA	G	GS	CG	SHO	sv	IP	Н	R	ER	HR	вв	so	BAA
2015	GCL Braves (Rk)	1-1	2.37	10	1	0	0	0/0	19.0	22	5	5	2	9	18	.310
2016	GCL Braves (Rk)	5-1	2.62	12	6	0	0	0/0	44.2	36	16	13	1	12	34	.216
2017	Danville (Rk)	4-2	3.14	13	13	0	0	0/0	63.0	61	22	22	3	22	50	.253
2018	Rome (A)	3-10	4.14	26	25	0	0	0/0	126.0	120	75	58	14	58	133	.252
2019	Rome (A)	3-8	3.78	22	22	0	0	0/0	121.0	112	56	51	13	45	101	.242
	Florida (Adv-A)	1-2	3.28	4	4	0	0	0/0	24.2	19	10	9	2	14	16	.221
2021	Mississippi (AA)	5-4	3.20	24	12	0	0	0/0	76.0	57	29	27	5	31	80	.208
Minor L	eague Totals:	22-28	3.51	111	83	0	0	0/0	474.2	427	213	185	40	191	432	.240

GREYSON JENISTA



BATS: Left THROWS: Right HEIGHT: 6-4 WEIGHT: 210

BORN: 12/7/96 in Lawrence, KS (Opening Day Age: 25)

PRO SEASON: 4th MLB SERVICE TIME: 0.000

ACQUIRED: Selected by the Braves in the second round (49th overall) of the 2018 June draft

out of Wichita State University (Wichita, KS)

2021 SEASON RECAP

- With Mississippi (Regular Season): Spent the entire year with the M-Braves, batting .216 in 89 games ... Set career highs in homers (19), runs (45), and stolen bases (7) ... Ranked among Double-A South leaders in homers (6th, 19), walks (7th, 51), slugging (10th, .465), and OPS (10th, .809) ... 8/30-9/5: Named Double-A South Player of the Week after batting .500 (5-for-10, 4 HR, 6 RBI) ... 9/2 at BLX: Recorded the first multi-homer game of his career, going deep three times (3-for-4, 5 RBI) ... September: Hit a season-best .314 (11-for-35, 3 2B, 6 HR, 11 RBI, 1.314 OPS) over his final 11 games.
- <u>Defense:</u> Played all three outfield spots, including 10 games in left field (1.000 FPCT), four games in center field (1.000 FPCT), and 27 games in right field (.921 FPCT, 3 errors in 38 TC).
- With Mississippi (Postseason): Played in all five games of the Double-A South Championship Series vs. Montgomery, batting .167 (3-for-18, 3 HR, 3 RBI) ... His three homers were tied for the MiLB Postseason lead ... In the clinching Game 5 on 9/26, his fifth-inning solo homer was the difference in the M-Braves' 2-1 win.
- Prospecting: Entered the year ranked Atlanta's No. 22 prospect by MLB.com ... Ended the season ranked No. 30 on the list.

CAREER NOTES

2020: Entered the year ranked the Braves' No. 19 prospect by Baseball America and No. 20 prospect by MLB. com ... Was not included on Atlanta's 60-man player pool ... Played 15 games with Eastern Reyes del Tigre of the Constellation Energy League (Sugar Land, TX), batting .106 with one homer, five RBI, and one stolen base.

2019: Opened the season ranked the Braves' No. 15 prospect by MLB.com, rose to No. 11 by the end of the season ... Was a non-roster invitee to Braves MLB Spring Training for the first time in his career ... Hit .233 (99-for-424, 18 2B, 2 3B, 9 HR, 42 R, 55 RBI, 3 SB, .667 OPS) in 130 games between Advanced-A Florida and Double-A Mississippi ... Ranked among the top 10 Braves farmhands in games (T-4th) and walks (6th, 54) ... Batted .223 in 56 games with the Fire Frogs before being promoted to Mississippi on 6/6 ... In his Double-A debut with the M-Braves, hit .243 in 74 games ... After joining Mississippi on 6/6, led the team in on-base percentage (.324) and walks (T-1st, 27) ... On 7/11 at Jacksonville, became the first M-Braves player to steal home since Dylan Moore on 6/25/17 at Biloxi ... Named Mississippi's Player of the Month for July after batting .333 (3 2B, 3 HR, 10 R, 12 RBI, 2 SB, .884 OPS) in 26 games ... Hit two pinch-hit home runs with Mississippi, on 6/14 at

Jacksonville (solo) and 8/23 at Biloxi (solo, game-winner in 9th inning) ... Played for Scottsdale in the AFL, batting .214 (2 2B, 6 R, 3 RBI) in 12 games.

2018: Climbed three levels during his first professional season, batting .265 (59-for-223, 9 2B, 4 3B, 4 HR, 33 R, 34 RBI, 4 SB) in 61 games between rookie-level Danville, Class-A Rome, and Advanced-A Florida ... Promoted to Rome on 7/2, during 32 games from 7/2-8/9 he ranked among South Atlantic League leaders in triples (T-2nd, 3), batting (T-3rd, .333), RBI (4th, 23), hits (T-4th, 39), runs (T-6th, 20), and on-base percentage (8th, .377) ... Hit a season-best .344 (3 2B, 2 3B, 1 HR, 16 R, 16 RBI, 3 SB, .836 OPS) in 25 games in July ... Promoted to Florida on 8/10 and hit .152 over his final 19 games.

AWARDS & HONORS

Double-A South Offensive Player of the Week (9/5/21).

TRANSACTIONS

Selected by the Atlanta Braves in the second round (49th overall) in the 2018 June draft out of Wichita State University (Wichita, KS).

AMATEUR

In three seasons at Wichita State (2016-18), hit .318 (29 2B, 23 B, 23 HR, 135 R, 111 RBI, 20 SB, .916 OPS) in 171 games ... Played for Cotuit of the Cape Cod League for two seasons (2016-17) and was named the league's Most Valuable Player in 2017 (.310, 4 2B, 3 HR, 25 R, 16 RBI, 9 SB, .793 OPS in 39 games).

MAIOR LEAGUE FIRSTS

Entering 2022, has not made his MLB debut.

SINGLE-GAME CAREER HIGHS

H: 4 (7/26/18, ROM vs. COL)

HR: 3 (9/2/21, MIS at BLX)

RBI: 5 (9/2/21, MIS at BLX)

R: 3 (3x, last: 9/2/21, MIS at BLX)

SB: 1 (14x, last: 8/22/21, MIS at MTG)

					CARE	R HITT	ING ST	ATS							
YEAR	CLUB	AVG	G	AB	R	н	2B	3B	HR	RBI	вв	so	SB	ОВР	SLG
2018	Danville (Rk)	.250	10	40	10	10	1	0	3	7	6	9	0	.348	.500
	Rome (A)	.333	32	117	20	39	5	3	1	23	10	17	4	.377	.453
	Florida (Adv-A)	.152	19	66	3	10	3	1	0	4	7	15	0	.230	.227
2019	Florida (Adv-A)	.223	56	202	24	45	14	1	4	29	27	70	1	.312	.361
	Mississippi (AA)	.243	74	222	18	54	4	1	5	26	27	75	2	.324	.338
2021	Mississippi (AA)	.216	89	273	45	59	7	2	19	42	51	118	7	.343	.465
Minor L	eague Totals:	.236	280	920	120	217	34	8	32	131	128	304	14	.328	.395

CONNOR JOHNSTONE



BATS: Right THROWS: Right HEIGHT: 6-1 WEIGHT: 195

BORN: 10/4/94 in San Diego, CA (Opening Day Age: 27)

PRO SEASON: 5th MLB SERVICE TIME: 0.000

ACQUIRED: Selected by the Braves in the 21st round of the 2017 June draft out of Wake Forest

University (Winston-Salem, NC).

2021 SEASON RECAP

- With Gwinnett: Was on Gwinnett's Opening Night roster for the second time (also in 2019) ... For the first time in his career, spent the entire year at the Triple-A level, pitching as both a starter (1-8, 6.23 ERA, .292 BAA in 16 starts) and reliever (2-0, 2.36 ERA, .191 BAA in 17 games) ... 5/4-5/8: Threw 8.0 scoreless innings over his first two outings, including a 5.0-inning spot start on 5/8 at CLT (win, 1 H, 0 BB, 5 SO in 7-3 victory) ... 5/8-6/23: Made starts in 10 of 11 outings (1-6, 7.31 ERA) ... 6/10 at MEM: Tossed 2.0 scoreless innings as the first of six pitchers to combine on a two-hit shutout (won 11-0) ... 7/15-8/5: Went 2-0 with a 1.59 ERA (2 ER in 11.1 IP) and .158 BAA (6 H, 0 BB, 8 SO) in eight games (1 start).
- <u>Strike Thrower:</u> Did not issue a walk in 26 of his 33 appearances overall ... Walked only 10 while striking out 48 for the season.

GWINNETT CAREER

Since 2018, is 7-8 with a 4.79 ERA (58 ER in 109.0 IP), 1.21 WHIP, .261 BAA, and no saves (0-for-2) in 45 games with the Stripers ... Has made 20 starts at the Triple-A level, going 3-8 with a 5.72 ERA (43 ER in 67.2 IP).

CAREER NOTES

2020: Was not on Braves' 60-man player pool, didn't pitch.

2019: Between Double-A Mississippi and Triple-A Gwinnett, went 7-4 with a 4.24 ERA, .296 BAA, and one save (1-for-4) in 35 games (7 starts) ... His seven wins ranked tied for eighth among Braves farmhands ... Following the season, pitched for Scottsdale of the Arizona Fall League (2-3, 3.27 ERA, 19 SO in 22.0 IP over 6 starts).

2018: Went 3-3 with a 3.30 ERA, .238 BAA, and two saves (2-for-2) in 30 games (12 starts) between Advanced-A Florida, Double-A Mississippi and Triple-A Gwinnett ... His 3.30 ERA ranked ninth-lowest among Braves farmhands (min. 75.0 IP) ... Made his Triple-A debut in a spot start on 6/23 vs. Columbus (ND, 3.0 IP, 6 H, 3 R, 2 ER, 2 HR, 0 BB, 3 SO in 10-4 loss) ... Won each of his last two starts for the Stripers, 8/25-G2 at Charlotte (6.0 IP, 7 H, 3 ER in 7-4 win) and 8/30 vs. Norfolk (6.0 IP, 5 H, 3 ER in 8-3 win).

AMATEUR

In 2017, completed the fifth undefeated season in Wake Forest history, going 8-0 with a 3.61 ERA as a senior ... Named Second Team All-ACC for 2017, earned ACC Pitcher of the Week awards on 2/3 and 2/20 ... Finished with a career record of 15-12 and a 4.68 ERA in 62 games (46 starts) with the Demon Deacons ... Following his senior season, ranked 10th in program history with 275.0 innings pitched.

TRANSACTIONS

Selected by the Atlanta Braves in the 21st round of the 2017 June draft out of Wake Forest University (Winston-Salem, NC).

MAJOR LEAGUE FIRSTS

Entering 2022, has not made his MLB debut.

SINGLE-GAME CAREER HIGHS

IP: 7.0 (8/17/18, FLA at LAK)SO: 6 (3x, last: 8/18/19, MIS vs. PNS)BB: 3 (4x, last: 9/26/21, GWN at DUR)

H: 11 (8/13/19, MIS vs. BIR) ER: 6 (8/13/19, MIS vs. BIR)

					CARE	ER PIT	CHING	STAT:	S							
YEAR	CLUB	W-L	ERA	G	GS	CG	SHO	sv	IP	н	R	ER	HR	вв	so	BAA
2017	Danville (Rk)	1-1	5.40	3	3	0	0	0/0	10.0	10	6	6	2	1	12	.250
2018	Mississippi (AA)	0-0	3.12	7	2	0	0	0/0	17.1	18	7	6	2	8	12	.273
	Gwinnett (AAA)	2-0	4.50	5	4	0	0	0/0	22.0	23	12	11	5	7	15	.261
	Florida (Adv-A)	1-3	2.81	18	6	0	0	2/2	48.0	38	15	15	2	11	44	.213
2019	Gwinnett (AAA)	2-0	4.97	7	0	0	0	0/2	12.2	14	8	7	1	6	7	.275
	Mississippi (AA)	5-4	4.12	28	7	0	0	1/2	78.2	93	38	36	4	21	50	.299
2021	Gwinnett (AAA)	3-8	4.84	33	16	0	0	0/0	74.1	72	43	40	15	10	48	.258
Minor L	eague Totals:	14-16	4.14	101	38	0	0	3/6	263.0	268	129	121	31	64	188	.265

NOLAN KINGHAM



BATS: Right THROWS: Right HEIGHT: 6-4 WEIGHT: 200

BORN: 8/18/96 in Las Vegas, NV (Opening Day Age: 25)

PRO SEASON: 4th MLB SERVICE TIME: 0.000

ACQUIRED: Selected by the Braves in the 12th round of the 2018 June draft out of the

University of Texas (Austin, TX).

2021 SEASON RECAP

- · With Mississippi: Opened and closed the year with the M-Braves, going 6-1 with a 2.08 ERA (15 ER in 65.0 IP), 0.98 WHIP, .225 BAA, and two saves (2-for-2) in 12 games (10 starts) ... 5/6-6/23: Went 5-1 with a 2.29 ERA (14 ER in 55.0 IP), 1.04 WHIP, and .234 BAA in nine starts, including 4-0 with a 1.15 ERA (5 ER in 39.0 IP), 0.87 WHIP, and .208 BAA in his last six starts before joining Gwinnett ... 6/6-6/23: Over a four-start span, posted a 27.0-inning scoreless streak, including 3-straight scoreless starts from 6/12-6/23 (22.0 IP) ... 6/28: Ranked among Double-A South pitching leaders in innings (1st, 55.0), wins (T-1st, 5), ERA (5th, 2.29), and WHIP (6th, 1.04) ... 8/20-9/17: In his second stint with Mississippi, went 1-0 with a 0.90 ERA (1 ER in 10.0 IP), 0.70 WHIP, .171 BAA, and two saves (2-for-2) in three games (1 start) ... 9/14-9/17: Pitched in relief twice, earning two saves (3.0 IP, 0 H, 0 R, 1 BB, 1 SO).
- With Gwinnett: Promoted on 6/29 and made his Triple-A debut, going 0-5 with a 10.13 ERA and .365 BAA in seven games (6 starts) from 6/29-8/15 ... In his debut start on 6/29 at Durham, saw his scoreless innings streak snapped at 28.0 (loss, 3.1 IP, 9 H, 6 ER, 2 HR, 2 BB, 2 SO) ... Allowed five-or-more runs in four of his seven outlings ... Transferred back to Double-A Mississippi on 8/17.
- <u>Award-Winning June:</u> Named the Double-A South Pitcher of the Month for June (3-0, 0.83 ERA, 0.83 WHIP, .193 BAA, 20 strikeouts in 5 starts).
- <u>Double-A Playoffs:</u> Was Mississippi's closer in the Double-A South Championship Series and went 3-for-3 in save chances (2.1 IP, 1 H, 0 R, 0 BB, 2 SO) as the M-Braves beat Montgomery for the title ... 9/26 vs. MTG: Got the final three outs in the decisive Game 5, finishing off a 2-1 victory.
- Prospecting: As of 8/15 was ranked the Braves' No. 29 prospect by MLB.com ... Was not on Atlanta's Top 30 list at the end of the year.

CAREER NOTES

2020: Was not on Braves' 60-man player pool, didn't pitch.

2019: Logged 27 starts between Class-A Rome, Advanced-A Florida, and Double-A Mississippi, going 7-12 with a 3.92 ERA, .260 BAA, and 1.21 WHIP ... Led all Braves farmhands in starts, innings (165.1), complete games (4), and shutouts (3) ... Led the Florida State League in both complete games (3) and shutouts (3) ... All three of his shutouts with Florida were 9.0 innings ... Named the FSL Pitcher of the Week for 5/27-6/2 ... Promoted to Florida from Rome on 4/19 after just three starts ... Promoted to Mississippi from Florida on 8/5 after 18 starts ... Threw his fourth 9.0-inning complete game of the year in his final start on 9/1 vs. Chattanooga.

AWARDS & HONORS

Florida State League Pitcher of the Week (6/2/19) ... Double-A South Pitcher of the Month (June 2021).

TRANSACTIONS

Selected by the Atlanta Braves in the 12th round of the 2018 June draft out of the University of Texas (Austin, TX).

MISC

His older brother, Nick, was Pittsburgh's fourth-round pick in 2010 and has pitched for both the Pirates (2018-19) and Toronto Blue Jays (2019), going 9-9 with a 6.08 ERA and one save in 43 career MLB games (19 starts).

MAJOR LEAGUE FIRSTS

Entering 2022, has not made his MLB debut.

SINGLE-GAME CAREER HIGHS

IP: 9.0 (4x, last: 9/1/19, MIS vs. CHAT)

SO: 11 (5/20/19, FLA at TAM)

BB: 4 (4x, last: 7/6/21, GWN vs. NAS)

H: 10 (4/25/19, FLA at STL)

ER: 7 (5x, last: 8/5/21, GWN vs. CLT)

					CAREL	R PIT	<u>CHING</u>	STATS	5							
YEAR	CLUB	W-L	ERA	G	GS	CG	SHO	sv	IP	Н	R	ER	HR	ВВ	so	BAA
2018	Danville (Rk)	2-0	4.56	11	3	0	0	1/2	23.2	27	12	12	2	7	18	.297
2019	Rome (A)	1-1	0.56	3	3	0	0	0/0	16.0	12	2	1	0	1	7	.211
	Florida (Adv-A)	4-8	4.43	18	18	3	3	0/0	113.2	120	63	56	6	25	84	.274
	Mississippi (AA)	2-3	3.79	6	6	1	0	0/0	35.2	32	15	15	5	10	25	.235
2021	Mississippi (AA)	6-1	2.08	12	10	0	0	2/2	65.0	54	15	15	3	10	43	.225
	Gwinnett (AAA)	0-5	10.13	7	6	0	0	0/1	29.1	46	33	33	9	14	20	.365
Minor I	eague Totals:	15-18	4 19	57	46	4	- 3	3/5	283 1	291	140	132	25	67	197	267

DYLAN LEE 40-MAN ROSTER 1

BATS: Left THROWS: Left HEIGHT: 6-3 WEIGHT: 215

BORN: 8/1/94 in Dinuba, CA (Opening Day Age: 27)

PRO SEASON: 6th MLB SERVICE TIME: 0.007

ACQUIRED: Signed by the Braves as a minor league free agent on 4/15/21.

2021 SEASON RECAP

- Most Outstanding Reliever: Named Gwinnett's top relief pitcher for 2021 on 10/2... Among Stripers relievers with at least 30.0 IP, ranked first in BAA (.176) and fewest walks (6), and second in ERA (1.54, 8 ER in 46.2 IP) ... His 54 strikeouts were third-most out of the bullpen ... His five relief wins were tied with Chasen Bradford (5-0) for the team lead.
- With Gwinnett: 5/4 at CLT: Earned the win in his Stripers' debut (2.0 IP, 1 H, 1 R, 0 ER, 0 BB, 3 SO in 10-9 win in 12 innings) ... 6/11 at MEM: Recorded his first pro hit, a double (1-for-2, R) ... 5/26-7/9: Had a 1.65 ERA (3 ER in 16.1 IP) and .161 BAA (9 H, 2 BB, 12 SO) over 12 games ... 8/18 at LOU: Earned his lone save of the year (1.0 IP, 0 H, 0 R, 0 BB, 1 SO in 4-1 win) ... 7/31-9/3: Pitched 13.1 scoreless innings over 10 games (4 H, 1 BB, 18 SO), going 2-0 with one save ... 7/18-9/29: Over his final 18 games with Gwinnett, was 3-1 with a 0.42 ERA (2 R, 1 ER in 21.2 IP), 0.65 WHIP, .147 BAA (11 H, 3 BB, 30 SO), and one save (1-for-1).
- With Atlanta (Regular Season): Had his contract selected on 9/22, but did not make his MLB debut before being optioned to Gwinnett on 9/25 ... Recalled on 10/1 and became the 106th former Gwinnett player to make his big-league debut that night vs. the NY Mets (1.0 IP, 1 H, 0 R, 0 BB, 1 SO) ... In two relief outings, went 0-0 with a 9.00 ERA (2 ER in 2.0 IP).
- With Atlanta (Postseason): In three games (1 start) during his MLB Postseason debut, went 0-0 with a 6.00 ERA (2 ER in 3.0 IP), 2.00 WHIP, and .286 BAA ... Was on the Braves' NLDS roster but didn't pitch ... Added to the NLCS roster on 10/20 to replace Huascar Ynoa ... Made his first appearance on 10/21, NLCS Game 5 at the LA Dodgers (2.0 IP, 3 H, 1 ER, 1 HR, 2 SO) ... Pitched twice in the World Series vs. Houston, including a start in Game 4 on 10/30 (ND, 0.1 IP, 1 H, 1 R, 1 ER, 2 BB, 1 SO) ... Became just the second pitcher in MLB history to make his first career start in the Postseason (first ever to do it in the World Series).

TRIPLE-A CAREER

Entering 2022, has logged 58 career Triple-A games between New Orleans (2018-19) and Gwinnett (2021) ... Is 7-5 with a 2.69 ERA (25 ER in 83.2 IP), .230 BAA, and two saves (2-for-5).

CAREER NOTES

2020: Was not on Miami's 60-man player pool, didn't pitch.

2019: In his final season in the Miami Marlins organization, went 1-6 with a 2.91 ERA (19 ER in 58.2 IP) and a careerhigh 13 saves (13-for-15) in 45 games between Double-A Jacksonville and Triple-A New Orleans.

2018: Across three levels, combined to go 8-3 with a 1.60 ERA, .174 BAA, and four saves (4-for-7) in 44 games ... Went 6-2 with a 1.45 ERA in 22 games with Advanced-A Jupiter, earning selection to the Florida State League Midseason All-Star Team ... Had a 19.1-inning scoreless streak from 6/14-8/3 ... Joined New Orleans for his Triple-A debut on 7/29 and finished the season with the Baby Cakes.

AWARDS & HONORS

Florida State League Midseason All-Star (2018) ... MiLB. com Miami Marlins Organization All-Star (2018) ... Gwinnett Stripers "Most Outstanding Reliever (2021) ... World Series Champion (2021).

TRANSACTIONS

Selected by the Miami Marlins in the 10th round of the 2016 June draft out of Fresno State University (Fresno, CA) ... Signed by the Atlanta Braves as a minor league free agent (4/15/21).

MAIOR LEAGUE FIRSTS

GAME:

10/1/21, ATL vs. NYM (1.0 IP, 1 H, 0 R, 1 SO)

STRIKEOUT:

10/1/21, ATL vs. NYM (James McCann)

WIN:

SINGLE-GAME CAREER HIGHS

IP: 7.0 (5/13/17, GBO at HIC)

SO: 6 (4x, last: 7/23/17, GBO vs. ASH)

7 (6/24/17, GBO at HAG)

BB: 4 (6/10/17, GBO at WV) **H:** 9 (6/29/17, GBO at LWD)

					CARE	ER PIT	CHINO	STATS	;							
YEAR	CLUB	W-L	ERA	G	GS	CG	SHO	sv	IP	Н	R	ER	HR	ВВ	so	BAA
2016	GCL Marlins (Rk)	0-0	3.00	4	0	0	0	0/0	6.0	3	2	2	0	2	6	.136
	Batavia (SS-A)	0-1	2.35	9	6	0	0	1/1	23.0	18	9	6	0	7	7	.220
2017	Greensboro (A)	4-10	4.85	19	19	0	0	0/0	98.1	104	56	53	13	23	73	.276
2018	Jupiter (Adv-A)	6-2	1.45	22	0	0	0	0/2	31.0	19	6	5	1	12	25	.174
	Jacksonville (AA)	1-0	0.00	12	0	0	0	3/3	15.0	5	0	0	0	1	19	.100
	New Orleans (AAA)	1-1	3.38	10	0	0	0	1/2	16.0	14	6	6	0	9	19	.237
2019	Jacksonville (AA)	0-3	1.91	32	0	0	0	13/14	37.2	23	9	8	4	12	32	.176
	New Orleans (AAA)	1-3	4.71	13	0	0	0	0/1	21.0	28	14	11	3	9	24	.329
2021	Gwinnett (AAA)	5-1	1.54	35	0	0	0	1/2	46.2	29	11	8	4	6	54	.176
	ATLANTA (MLB)	0-0	9.00	2	0	0	0	0/0	2.0	3	2	2	1	0	3	.333
Minor L	eague Totals:	18-21	3.02	156	25	0	0	19/25	294.2	243	113	99	25	81	259	.225
Major I	eague Totals:	0-0	9 00	2	0	Ο	0	0/0	2.0	3	2	2	1	0	3	333

ER:

DREW LUGBAUER



BATS: Left THROWS: Right HEIGHT: 6-4 WEIGHT: 230

BORN: 8/23/96 in Pleasant Valley, NY (Opening Day Age: 25)

PRO SEASON: 5th MLB SERVICE TIME: 0.000

ACQUIRED: Selected by the Braves in the 11th round of the 2017 June draft out of the

University of Michigan (Ann Arbor, MI).

2021 SEASON RECAP

- With Mississippi (Regular Season): Spent the entire year with the M-Braves, batting .223 in 86 games during his Double-A debut ... Set a career high in homers (18) and tied a career high in RBI (51) ... Ranked among Double-A South leaders in homers (T-7th, 18) and walks (T-9th, 42) ... Batted .423 (22-for-52, 6 2B, 4 HR, 13 RBI, 1.277 OPS) in 16 day games ... May: Hit a season-best .308 (16-for-52, 2 2B, 2 HR, 9 R, 11 RBI, .881 OPS) ... 6/8-7/11: Hit .338 (23-for-68, 7 2B, 5 HR, 18 R, 14 RBI, 1.121 OPS) in 21 games ... 7/25-7/28: Became the sixth player in Mississippi history to homer in three straight games (#9-11), tallying six RBI ... 8/10 vs. BLX: Recorded the fifth multi-homer game of his career, going deep twice (2-for-3, 3 RBI) ... 8/17 at MTG: Hit a grand slam (1-for-5, 4 RBI).
- <u>Defense:</u> In addition to 62 games at first base (.998 FPCT, 1 error in 442 TC), also made one start at catcher (caught 1-of-1 attempting base stealer).
- With Mississippi (Postseason): Played in all five games of the Double-A South Championship Series vs. Montgomery, batting .188 (3-for-16, 1 2B, 1 HR, 4 R, 1 RBI) ... Launched a solo homer and scored three times (2-for-3) in the M-Braves' 11-9 win in Game 3 on 9/24.
- Arizona Fall League: Played 16 games for Peoria, batting .346 ... Ranked among AFL top 10 in SLG (2nd, .692), OPS (2nd, 1.145), homers (T-4th, 6), batting (7th), RBI (T-7th, 18), and OBP (9th, .453).

CAREER NOTES

2020: Was not a member of the Braves' 60-man player pool, did not play.

2019: With Advanced-A Florida, set career highs in games (127), total bases (164), doubles (26), and RBI (51) despite batting .194 ... His 16 homers led the Fire Frogs and ranked fourth in the Florida State League ... Had 43 extra-base hits, third-most in the FSL ... Put together a strong second half, batting .238 with 14 doubles, one triple, 11 homers, and 32 RBI over his final 68 games ... Appeared defensively at first base (95 games) and third base (12 games), but did not see action at catcher for the first time in his career.

2018: Spent the entire year with Class-A Rome, batting .232 in 114 games ... Ranked among Braves minor league leaders in homers (T-7th, 12) and walks (8th, 43) ... Made 65 starts at catcher, posting a .995 fielding percentage and throwing out 33.3% (28-of-84) of attempting base stealers ... Hit the first grand slam of his career on 8/3 at Greenville (1-for-3, 2 R, 4 RBI) ... Played two games for Rome during the South Atlantic League Playoffs, batting .250 (2-for-8, 1 2B).

2017: Made his professional debut, batting .261 (58-for-222, 15 2B, 1 3B, 13 HR, 36 R, 46 RBI) in 60 games between Rookie-level Danville and Class-A Rome ... Ranked among Braves minor league leaders (min. 200 at-bats) in slugging percentage (2nd, .514), OPS (2nd, .865), on-base percentage (7th, .352), homers (8th), and RBI (T-10th) ... Homered three times and tallied eight RBI over his first three professional games with Danville from 6/23-6/25 ... Produced the first two-homer game of his career in just his third game played, 6/25 vs. Princeton (3-for-5, 4 RBI) ... Had three two-homer games in all, including 7/20 with Danville vs. Greeneville (2-for-5, 3 RBI) and 8/26 with Rome vs. Greensboro (2-for-4, 4 RBI) ... Between both levels, played defensively at first base (25 games), catcher (16 games), and third base (14 games).

TRANSACTIONS

Selected by the Atlanta Braves in the 11th round of the 2017 June draft out of the University of Michigan (Ann Arbor, MI).

AMATEUR

Originally drafted by the Toronto Blue Jays in the 21st round of the 2014 June draft out of Arlington High School (Poughkeepsie, NY), but did not sign ... In three collegiate seasons at Michigan, hit .275 with 34 doubles, three triples, 19 home runs, 93 runs, 114 RBI, and an .835 OPS in 157 games ... Was an All-Big Ten First Team selection in 2017 after batting .288 with 12 homers, 60 RBI, and a .919 OPS in 59 games as a junior.

MAJOR LEAGUE FIRSTS

Entering 2022, has not made his MLB debut.

SINGLE-GAME CAREER HIGHS

H: 4 (2x, last: 5/29/18, ROM vs. ASH) **HR:** 2 (5x, last: 8/10/21, MIS vs. BLX)

RBI: 5 (7/3/19, FLA at DUN)

R: 3 (2x, last: 5/28/21, MIS vs. MTG) **SB:** 1 (3x, last: 8/24/18, ROM vs. WV)

					CARE	ER HIT	TING S	TATS							
YEAR	CLUB	AVG	G	AB	R	Н	2B	3B	HR	RBI	ВВ	so	SB	OBP	SLG
2017	Danville (Rk)	.243	29	103	23	25	4	0	10	27	19	30	0	.366	.573
	Rome (A)	.277	31	119	13	33	11	1	3	19	8	38	0	.338	.462
2018	Rome (A)	.232	114	409	48	95	22	0	12	46	43	153	3	.317	.374
2019	Florida (Adv-A)	.194	127	454	39	88	26	1	16	51	36	169	0	.254	.361
2021	Mississippi (AA)	.223	86	300	50	67	15	0	18	51	42	131	0	.331	.453
Minor L	eague Totals:	.222	387	1385	173	308	78	2	59	194	148	521	3	.306	.409

JALEN MILLER



BATS: Right THROWS: Right HEIGHT: 5-11 WEIGHT: 175

BORN: 12/19/96 in Atlanta, GA (Opening Day Age: 25)

PRO SEASON: 7th MLB SERVICE TIME: 0.000

ACQUIRED: Signed by the Braves as a minor league free agent on 12/3/21.

2021 SEASON RECAP

- With Mississippi (Regular Season): In his first year in the Braves organization, spent the entire season with the M-Braves, batting .201 in 76 games ... With nine homers, fell one short of his third straight double-digit homer season ... 5/5 vs. PNS: Homered on Opening Night, a solo shot (1-for-3) ... 5/29 vs. MTG: Hit a walkoff sacrifice fly in the 10th inning for a 1-0 victory ... 7/28-7/30: Homered in back-to-back games (#6-7, 2 RBI).
- <u>Defense</u>: All 69 of his defensive appearances came at second base (.975 FPCT, 6 errors in 237 TC).
- With Mississippi (Postseason): Logged one pinch-hit at-bat in Game 4 of the Double-A South Championship Series vs. Montgomery on 9/25, going 0-for-1.

CAREER NOTES

2020: Was not a member of San Francisco's 60-man player pool, did not play.

2019: Made his Double-A debut with Richmond, earning selection to the Eastern League Midseason All-Star Team ... Batted .216 with a career-high 27 stolen bases in 135 games ... Led the Flying Squirrels in RBI (48), runs (55), and hits (106), and ranked second on the club in steals and homers (11) ... Was 27-for-40 (67.5%) in stolen base attempts ... Batted .221 with nine doubles, seven homers, 29 runs, 28 RBI, and 18 steals in 64 first-half games to earn his second career All-Star nomination ... Started at second base for the West Division in the EL All-Star Game hosted by Richmond on 7/10 and went 0-for-2 with an RBI ... Following the season, played for Scottsdale of the Arizona Fall League, batting .188 with one double, one homer, two runs, one RBI, and one steal in nine games.

2018: Had a career year with Advanced-A San Jose, earning selection to both the Midseason and Postseason All-Star teams in the California League ... Set career highs for batting (.276), OBP (.321), SLG (.434), OPS (.755), hits (141), total bases (222), doubles (35), home runs (14), runs (73), and RBI (62) ... On 4/11 at Lancaster, became the fifth player in San Jose history to hit for the cycle, notching a career-best five hits (5-for-7, 1 2B, 1 3B, 1 HR, 3 R, 4 RBI, 1 SB) ... Blasted a walk-off two-run homer in the 11th inning of San Jose's 8-7 win vs. Stockton on 4/14 ... Produced the first two-homer game of his career on 5/28 vs. Visalia (3-for-4, 4 RBI) ... In 64 first-half games, hit .305 with 18 doubles, two triples, seven homers, 45 runs, 36 RBI, seven steals and an .813 OPS ... Started at second base for the North Division in the Cal Leage All-Star Game on 6/19 in Lancaster, CA and went 1-for-5 with an RBI ... Named Cal League Player of the Week on 7/15 after batting .344 with three doubles, three homers, and eight RBI.

2017: In 117 games with San Jose, hit .227 ... Saw time defensively at both second base (83 games) and shortstop (28 games).

2016: Played his first full season with Class-A Augusta, batting .223 in 112 games ... Had his best month in May, batting .313 with five doubles, three triples, one homer, 18 runs, and 17 RBI in 22 games ... Played defensively at second base (104 games) and shortstop (7 games).

2015: Made his professional debut with the Arizona League Giants, batting .218 in 44 games ... In addition to playing 41 games at shortstop, also logged one game in center field.

AWARDS & HONORS

alifornia League Player of the Week (7/15/18) ... California League Midseason All-Star (2018) ... California League Postseason All-Star (2018) ... Eastern League Midseason All-Star (2019).

TRANSACTIONS

Selected by the San Francisco Giants in the third round of the 2015 June draft out of Riverwood High School (Sandy Springs, GA) ... Selected by the Atlanta Braves from the Giants during the Triple-A phase of the 2020 Rule 5 Draft (12/10/20) ... Re-signed by Atlanta as a minor league free agent (12/3/21).

AMATEUR

At Riverwood High School in Sandy Springs, GA, hit .468 with seven home runs and 29 RBI in 30 career games ... Passed on a commitment to Clemson University when he signed with San Francisco in 2015.

MAJOR LEAGUE FIRSTS

Entering 2022, has not made his MLB debut.

SINGLE-GAME CAREER HIGHS

H: 5 (4/11/18, SJ at LAN, hit for Cycle)

HR: 2 (5/28/18, SJ vs. VIS)

RBI: 4 (4x, last: 8/21/19, RIC vs. ERI)

4 (4/23/17, SJ at STK)

SB: 2 (4x, last: 5/6/19, RIC vs. TRN)

					CARE	ER HIT	TING ST	TATS							
YEAR	CLUB	AVG	G	AB	R	н	2B	3B	HR	RBI	ВВ	so	SB	ОВР	SLG
2015	AZL Giants (Rk)	.218	44	174	28	38	5	1	0	13	17	42	11	.292	.259
2016	Augusta (A)	.223	112	457	65	102	20	5	5	44	26	107	11	.271	.322
2017	San Jose (Adv-A)	.227	117	431	61	98	25	4	6	44	31	100	6	.283	.346
2018	San Jose (Adv-A)	.321	123	511	73	141	35	2	14	62	27	121	11	.321	.434
2019	Richmond (AA)	.216	135	491	55	106	18	3	11	48	49	106	27	.287	.332
2021	Mississippi (AA)	.201	76	229	29	46	13	0	9	29	22	75	3	.271	.376
Minor Le	eague Totals:	.232	607	2293	311	531	116	15	45	240	172	551	69	.289	.354

R٠

KYLE MULLER



BATS: Right THROWS: Left HEIGHT: 6-7 WEIGHT: 250

BORN: 10/7/97 in Dallas, TX (Opening Day Age: 24)

PRO SEASON: 7th MLB SERVICE TIME: 0.035

ACQUIRED: Selected by the Braves in the second round (44th overall) of the 2016 June draft

out of Jesuit College Prep (Dallas, TX).

2022 PROSPECT RANKINGS

MLB.com Braves Top 30:

#4

2021 SEASON RECAP

- With Gwinnett: Made 17 starts across five stints during his Triple-A debut ... After going 0-1 with a 7.63 ERA (13 ER in 15.1 IP) over his first four starts, went 5-3 with a 2.38 ERA (17 ER in 64.1 IP), 1.13 WHIP, and .199 BAA over his final 13 starts from 5/27-10/1 ... 5/27 vs. MEM: Earned his first Triple-A win (5.0 IP, 3 H, 1 ER), also went 2-for-3 with an RBI in the 14-2 victory ... 6/2-6/9: Over two starts, went 1-0 with a 1.64 ERA (2 ER in 11.0 IP), 0.82 WHIP, and .135 BAA ... 7/9 vs. NAS: Struck out season-high 11 over 6.0 innings (loss, 6 H, 2 ER) ... 7/14-8/25: Did not allow an earned run over 16.0 innings spanning three starts (4 H, 1 R, 7 BB, 12 SO) ... 8/18-10/1: After being optioned by Atlanta on 8/13, went 3-2 with a 2.82 ERA (12 ER in 38.1 IP) and .220 BAA in his last eight starts.
- Opening Night Starter: On 5/4 at Charlotte, became the third pitcher in Gwinnett history to make his Triple-A debut as the Opening Night starter (ND, 3.0 IP, 5 H, 7 R, 6 ER in 10-9 win), joining Tommy Hanson (4/9/09 at Charlotte) and Mike Soroka (4/6/18 at Norfolk).
- · Most Competitive Player: Named winner of Gwinnett's "Most Competitive Player Award" during the Team Awards on 10/2 ... Was the first pitcher to win the award in Gwinnett history.
- With Atlanta: Recalled four times (6/16, 6/21, 6/27, 7/19) during his MLB debut season ... Was the first of three players from Gwinnett's 2021 roster to make MLB debut (followed by Spencer Strider and Dylan Lee) ... 6/15 vs. BOS: Debuted in relief (1.0 IP, 4 H, 2 ER) ... 6/21 at NYM: Made his first MLB start (loss, 4.0 IP, 0 H, 1 ER) ... 6/27 at CIN: Earned his first MLB win (5.0 IP, 1 H, 0 R) ... 6/16-7/31: Went 2-3 with a 2.43 ERA and .184 BAA in his first seven career games (6 starts) ... 8/13: Optioned to Gwinnett after going 0-1 with an 11.57 ERA and .269 BAA in two starts from 8/6-8/12.
- Prospecting: Entering the season, was ranked the Braves' No. 6 prospect by MLB.com ... Finished the year ranked No. 5.

GWINNETT CAREER

Before making his Triple-A debut in 2021, spent all of 2020 at the Braves' Alternate Training Site at Coolray Field.

CAREER NOTES

2019: Went 7-6 with a 3.14 ERA, .208 BAA, and 1.33 WHIP in 22 starts with Double-A Mississippi, earning Southern League Midseason All-Star accolades (4-4, 3.18 ERA, .188 BAA, 1.26 WHIP in 14 first-half starts) ... Ranked among Braves MiLB leaders (min. 100.0 IP) in complete games (T-2nd, 2), SO/9.0 IP ratio (3rd, 9.67), ERA (4th, 3.14), strikeouts (6th, 120), wins (T-8th, 7), and starts (T-8th, 22) ... Named SL Pitcher of the Week for 5/20-5/26 (2-0, 1.29 ERA, 17 SO in 12.2 IP over 2 starts) ... Went 3-0 with a 0.81 ERA, .186 BAA, 0.96 WHIP, and 33 strikeouts in 33.1 innings over five starts in May ... Placed on Mississippi's seven-day injured list on 8/3 (calf strain) and missed the rest of the year.

2018: Led the Braves system with 11 wins, going 11-3 with a 3.03 ERA in 25 outings between Class-A Rome, Advanced-A Florida, and Double-A Mississippi ... Also ranked among Braves MiLB leaders in innings (2nd, 139.2), starts (T-2nd, 25), ERA (6th), and strikeouts (8th, 129) ... Following the season, pitched in seven games with Peoria of the Arizona Fall League, going 1-0 with a 2.53 ERA ... Participated in the AFL "Rising Stars Game."

AWARDS & HONORS

GCL Braves Pitcher of the Year (2016) ... Arizona Fall League "Rising Stars Game" Selection (2018) ... Southern League Pitcher of the Week (5/26/19) ... Southern League Midseason All-Star (2019) ... Gwinnett Stripers "Most Competitive Player" Award (2021).

TRANSACTIONS

Selected by the Atlanta Braves in the second round (44th overall) of the 2016 June Draft out of Jesuit College Prep (Dallas, TX).

MAJOR LEAGUE FIRSTS

GAME:

6/16/21, ATL vs. BOS (ND, 1.0 IP, 4 H, 2 ER, 1 SO)

STRIKEOUT:

6/16/21, ATL vs. BOS (Garrett Richards)

WIN:

6/27/21, ATL at CIN (5.0 IP, 1 H, 0 R, 9 SO in 4-0 win)

SINGLE-GAME CAREER HIGHS

IP: 7.1 (7/20/18, FLA at CLR) SO: 12 (7/9/18, FLA at DBT) BB: 6 (4/19/19, MIS at CHAT)

H: 9 (2x, last: 6/28/18, FLA vs. DUN)

ER: 6 (4x, last: 8/12/21, ATL vs. CIN)

					CARE	R PIT	CHING	STAT:	S							
YEAR	CLUB	W-L	ERA	G	GS	CG	SHO	sv	IP	Н	R	ER	HR	вв	so	BAA
2016	GCL Braves (Rk)	1-0	0.65	10	9	0	0	0/0	27.2	14	3	2	0	12	38	.144
2017	Danville (Rk)	1-1	4.15	11	11	0	0	0/0	47.2	43	24	22	5	18	49	.232
2018	Rome (A)	3-0	2.40	6	6	0	0	0/0	30.0	24	10	8	3	8	23	.222
	Florida (Adv-A)	4-2	3.24	14	14	0	0	0/0	80.2	80	30	29	2	32	79	.268
	Mississippi (AA)	4-1	3.10	5	5	1	1	0/0	29.0	22	10	10	3	6	27	.206
2019	Mississippi (AA)	7-6	3.14	22	22	2	0	0/0	111.2	81	42	39	5	68	120	.208
2021	Gwinnett (AAA)	5-4	3.39	17	17	0	0	0/0	79.2	66	37	30	9	42	93	.223
	ATLANTA (MLB)	2-4	4.17	9	8	0	0	0/0	36.2	26	17	17	2	20	37	.202
Minor L	eague Totals:	25-14	3.10	85	84	3	1	0/0	406.1	330	156	140	27	186	429	.223
Major L	eague Totals:	2-4	4.17	9	8	0	0	0/0	36.2	26	17	17	2	20	37	.202

JOHN NOGOWSKI

NON-ROSTER INVITEE



BATS: Right THROWS: Left HEIGHT: 6-0 WEIGHT: 245

BORN: 1/5/93 in Tallahassee, FL (Opening Day Age: 29)

PRO SEASON: 9th **MLB SERVICE TIME:** 0.119

ACQUIRED: Selected by the Braves from the San Francisco Giants during the Triple-A Phase of

the 2021 Rule 5 Draft.

2021 SEASON RECAP

- Well-Traveled: Played for three different Triple-A teams (Memphis, Indianapolis, Sacramento) and two different MLB teams (St. Louis, Pittsburgh) ... Combined to bat .211 (44-for-209, 7 2B, 6 HR, 24 R, 29 RBI, 6 SB) in 64 MiLB games ... In 52 MLB games, hit .233 (30-for-129, 7 2B, 1 HR, 14 R, 14 RBI).
- Prospecting: Entered the season rated by Baseball America as having the "Best Strike Zone Discipline" in the Cardinals organization for the third straight year.
- With St. Louis: Was on the Cardinals' Opening Day roster for the first time in his career and hit .083 (1-for-12) in April ... Placed on the 10-day injured list on 4/23 (left hand bone bruise) ... Assigned to rehab with Memphis on 5/7 ... Activated and optioned to Triple-A on 5/20 ... Recalled on 5/25 and 6/5 ... Overall hit .056 in 19 games with St. Louis, and .195 in 36 games with Memphis before being traded on 7/3.
- With Pittsburgh: Joined the Pirates on 7/5 ... Overall hit .261 in 33 games ... Also pitched in relief three times (0-0, 15.00 ERA, 5 ER in 3.0 IP) ... 7/5-7/10: Hit safely in his first six games, batting .522 (12-for-23, 2 2B, 3 R, 4 RBI, 1.186 OPS) ... 7/7 vs. ATL: Made his MLB pitching debut in a 14-3 loss (1.0 IP, 1 H, 0 R, 0 BB, 0 SO) ... July: Hit .329 (26-for-79, 6 2B, 1 HR, 12 R, 12 RBI) in 21 games ... DFA'd on 8/16, outrighted to Indianapolis on 8/19 ... Hit .259 in 20 games with the Indians ... Released on 9/20.
- With San Francisco: After signing as a MiLB free agent on 9/23, was sent to Triple-A Sacramento, where he finished the season ... Hit .185 in eight games.
- Winter Ball: Played 15 games for Aguilas Cibaenas of the Dominican Winter League (.192, 2 2B, 2 RBI).

TRIPLE-A CAREER

Has logged 181 games at the Triple-A level since 2019, batting .265 (156-for-589, 29 2B, 1 3B, 21 HR, 101 R, 104 RBI, 7 SB, .808 OPS) ... Played for Memphis in 2019 and 2021 ... Has also played for Indianapolis (2021) and Sacramento (2021).

CAREER NOTES

2020: Spent most of the year at the Cardinals' Alternate Training Site ... Had his contract selected on 8/15 and made his MLB debut on 8/16 at the Chicago White Sox (1-for-4) ... Optioned on 8/17 ... Recalled on 8/29, but did not play before returning to the Alternate Training Site on 8/31.

2019: Made his Triple-A debut with Memphis, batting .295 in a career-high 117 games to earn MiLB.com Cardinals Organization All-Star honors ... Also set career bests in hits (112), runs (77), doubles (22), homers (15), RBI (75), walks (69), OBP (.413), SLG (.476), and OPS (.889) ... Ranked fifth in the Pacific Coast League in walks and sixth in OBP ... Pitched in relief three times, going 0-0 with a 0.00 ERA (0 ER in 3.0 IP) ... Hit .410 (34-for-83, 11 2B, 1 3B, 1 HR, 23 RBI, 1.081 OPS) in 24 games in June ... At season's end, was named by *Baseball America* as the Best Defensive First Baseman in the PCL (.997 FPCT, 2 errors in 753 TC).

2018: Combined to bat .312 (102-for-327, 10 2B, 12 HR, 46 R, 64 RBI, 1 SB) in 91 games between the GCL Cardinals (8G) and Double-A Springfield (83G) ... Hit .382 (29-for-76, 4 2B, 4 HR, 13 R, 22 RBI, 1.034 OPS) in 21 games in April ... Named Texas League Player of the Week for 4/23-4/29 (.455, 10-for-22, 1 2B, 1 HR, 4 R, 7 RBI, 1.095 OPS) ... Was on the Injured List from 5/7-6/27, assigned to the GCL for rehab on 6/19 ... Batted .281 (56-for-199, 4 2B, 8 HR, 24, 36 RBI) in 56 games after returning.

2017: Opened the year with Sioux City of the independent American Association, earning the league's Batting Title (.402, 47-for-117, 12 2B, 4 HR, 28 RBI in 34G) ... Signed by the Cardinals on 6/27 and joined Double-A Springfield, where he battled .295 in 59 games ... Played for Surprise in the Arizona Fall League, batting .188 (6-for-32, 4 2B, 4 R, 2 RBI) in nine games.

2016: In his final season in the Oakland organization, hit .273 (85-for-311, 16 2B, 8 HR, 36 R, 38 RBI) in 91 games between Advanced-A Stockton and Double-A Midland ... Pitched for the first time in his career, going 2-0 with a 3.00 ERA (2 ER in 6.0 IP) in three outings for Stockton ... Hit .330 (31-for-94, 2 2B, 3 HR, 9 RBI) in 25 games for the Ports in August.

2015: Logged 96 games with Advanced-A Stockton, batting .274 ... Hit .231 (3-for-13) in three playoff games.

2014: Made his professional debut, batting .264 (51-for-193, 11 2B, 1 3B, 1 HR, 23 R, 32 RBI) in 58 games between the AZL Athletics and Short-A Vermont.

AWARDS & HONORS

American Association Batting Champion (2017) ... Texas League Player of the Week (4/29/18) ... MiLB.com St. Louis Cardinals Organization All-Star (2019) ... Baseball America Pacific Coast League Best Defensive First Baseman (2019).

TRANSACTIONS

Selected by the Oakland Athletics in the 34th round of the 2014 June draft out of Florida State University (Tallahassee, FL) ... Signed by the St. Louis Cardinals as a minor league free agent (6/27/17) ... Traded by the Cardinals to the Pittsburgh Pirates in exchange for cash considerations (7/3/21) ... Signed by the San Francisco Giants as a minor league free agent (9/23/21) ... Selected by the Atlanta Braves from the Giants during the Triple-A Phase of the Rule 5 Draft (12/8/21).

AMATEUR

Tallahassee native played three seasons at Florida State (2012-14), batting .282 (144-for-511, 28 2B, 3 3B, 9 HR, 104 R, 105 RBI, 7 SB) in 171 games ... Was teammates with FSU quarterback and 2013 Heisman Trophy winner Jameis Winston on the Seminoles' baseball team in 2013 ... Named First Team All-ACC in 2014 (.307, 5 HR, 49 RBI in 60G) ... Graduated from North Florida Christian High School (FL), where he played baseball and basketball ... Named FHSAA Class 2A Player of the Year twice in baseball, and scored over 1,000 points in basketball.

MAJOR LEAGUE FIRSTS

GAME:

8/16/20, STL at CWS (1-for-4)

HIT:

8/16/20, STL at CWS (single off Dallas Keuchel)

HOME RUN:

7/20/21, PIT at ARI (2-run off Taylor Widener)

SINGLE-GAME CAREER HIGHS

H: 4 (8x, last: 7/7/21, PIT vs. ATL) HR: 2 (2x, last: 7/18/19, MEM at RR)

RBI: 5 (9/10/21, IND at LOU)

R: 4 (8/9/19, MEM at SAC)

SB: 1 (11x, last: 9/10/21, IND at LOU)

	CAREER HITTING STATS														
YEAR	CLUB	AVG	G	AB	R	Н	2B	3B	HR	RBI	ВВ	so	SB	OBP	SLG
2014	AZL Athletics (Rk)	.286	8	35	5	10	3	1	0	11	2	4	0	.324	.429
	Vermont (SS-A)	.259	50	158	18	41	8	0	1	21	20	23	0	.357	.329
2015	Stockton (Adv-A)	.274	96	354	45	97	20	0	4	45	39	47	1	.352	.364
2016	Stockton (Adv-A)	.285	84	288	35	82	15	0	7	37	25	37	0	.354	.410
	Midland (AA)	.130	7	23	1	3	1	0	1	1	3	3	0	.231	.304
2017	Springfield (AA)	.295	59	207	32	61	12	0	2	21	27	25	2	.378	.382
2018	GCL Cardinals (Rk)	.345	8	29	5	10	0	0	0	3	3	4	1	.412	.345
	Springfield (AA)	.309	83	298	41	92	10	0	12	61	41	21	0	.392	.463
2019	Memphis (AAA)	.295	117	380	77	112	22	1	15	75	69	54	1	.413	.476
2020	ST. LOUIS (MLB)	.250	1	4	0	1	0	0	0	0	0	1	0	.250	.250
2021	Memphis (AAA)	.195	36	128	16	25	4	0	3	14	15	31	3	.304	.297
	ST. LOUIS (MLB)	.056	19	18	2	1	0	0	0	0	1	2	0	.150	.056
	Indianapolis (AAA)	.259	20	54	5	14	2	0	1	10	13	10	3	.406	.352
	PITTSBURGH (MLB)	.261	33	111	12	29	7	0	1	14	11	20	0	.325	.351
	Sacramento (AAA)	.185	8	27	3	5	1	0	2	5	2	2	0	.290	.444
Minor L	eague Totals:	.279	576	1981	283	552	98	2	48	304	259	261	11	.370	.403
Major L	Major League Totals:		53	133	14	31	7	0	1	14	12	23	0	.299	.308

DARREN O'DAY

NON-ROSTER INVITEE



BATS: Right THROWS: Right HEIGHT: 6-4 WEIGHT: 220

BORN: 10/22/82 in Jacksonville, FL (Opening Day Age: 39)

PRO SEASON: 17th MLB SERVICE TIME: 13.103

ACQUIRED: Signed by the Braves as a minor league free agent on 11/29/21.

2021 SEASON RECAP

- With New York: In an injury-shortened season with the Yankees, posted a 3.38 ERA and .220 BAA across 12 relief appearances ... Was on the 10-day injured list from 5/1-6/28 (right rotator cuff strain) and 7/6-7/22 (left hamstring strain) ... Moved to the 60-day IL on 7/23 and missed the remainder of the year.
- <u>Rehab Stint:</u> Joined Triple-A Scranton/Wilkes-Barre for a rehab assignment on 6/22 and produced a 0.00 ERA (0 ER in 3.0 IP) over three relief appearances ... Activated on 6/29.

TRIPLE-A CAREER

In 43 games (1 start) at the Triple-A level, is 3-2 with a 2.62 ERA (17 ER in 58.1 IP), 1.01 WHIP, .225 BAA, and eight saves (8-for-11) ... Has pitched for four different teams and organizations, including Salt Lake (LA Angels, 2008), Round Rock (Texas, 2011), Gwinnett (Atlanta, 2019), and Scranton/Wilkes-Barre (NY Yankees, 2021).

CAREER NOTES

2020: In his second season with the Braves, went 4-0 with an MLB career-best 1.10 ERA in 19 relief outings ... Ranked among National League relief leaders (min. 15 games) in WHIP (5th, 0.80), ERA (6th), and hits/9.0 IP (8th, 4.41) ... Was one of three pitchers in MLB to go undefeated while winning at least four games ... From 8/1-9/25, allowed just one unearned run over 13.2 innings (4 H, 4 BB, 17 SO) ... Posted a 7.71 ERA (2 ER in 2.1 IP) in five games during the Postseason.

2019: In his first full season with Atlanta, missed most of the year due to a right forearm strain suffered in Spring Training ... Began the year on the 10-day injured list, transferred to the 60-day IL on 6/7 ... Combined to toss 4.0 scoreless innings (2 H, 6 SO) over four rehab appearances (1 start) with the GCL Braves, Advanced-A Florida, and Triple-A Gwinnett ... Activated by the Braves on 9/5 and posted a 1.69 ERA in eight regular-season games ... Pitched in four of Atlanta's five Postseason games, combining on 2.0 scoreless innings (1 H, 2 SO).

2018: Went 0-2 with a 3.60 ERA and two saves in 20 games with Baltimore ... Placed on the 10-day injured list from 5/6-6/9 (right elbow strain) ... Made two rehab appearances with Advanced-A Frederick ... Activated on 6/9, but returned to the 10-day IL on 6/27 (left hamstring strain) ... Transferred to the 60-day IL on 6/29 and missed the remainder of the season ... Traded to Atlanta on 7/31 along with RHP Kevin Gausman in a six-player deal.

2017: Reached the 60-appearance plateau for the seventh time in his career, going 2-3 with a 3.43 ERA and two saves in 64 relief outings with Baltimore ... Held opponents to a .193 average ... Placed on the 10-day injured list from 6/7-6/23 (right shoulder strain) ... Produced a 1.14 ERA (3 ER in 23.2 IP) over his final 25 games.

2016: In 34 relief outings with Baltimore, went 3-1 with a 3.77 ERA and three saves ... Did not allow a run over his first 10 games of the year from 4/4-4/29 (8.2 IP), with the Orioles going 10-0 in those games ... Placed on the 15-day

injured list from 6/3-7/23 (right hamstring strain) ... Made one rehab start with Double-A Bowie before returning on 7/24 ... Returned to the 15-day IL from 8/12-9/18 (right rotator cuff strain) ... Tossed 1.2 scoreless innings in the AL Wild Card Game at Toronto.

2015: Struck out a career-high 82 over 65.1 innings, going 6-2 with a 1.52 ERA in 68 relief appearances with Baltimore ... Ranked third among AL relievers in ERA, tied for fourth in wins, and seventh in strikeouts ... Led AL relievers in wins (4) and strikeouts (20) in June ... Named an MLB All-Star for the first time in his career, but did not pitch in the game on 7/14 in Cincinnati ... Posted a pair of 11-game scoreless streaks, 7/26-8/19 (11.1 IP) and 9/4-9/24 (10.2 IP) ... Over his final 15 appearances beginning on 9/2, posted a 1.23 ERA (2 ER in 14.2 IP).

2014: Went 5-2 with a 1.70 ERA, four saves, and 73 strikeouts in 68 games with Baltimore ... Ranked seventh among AL relievers in ERA ... Had a 15.1-inning scoreless streak from 6/17-7/25, striking out 19 in that span ... In 27 games from 6/17-8/30, posted a 0.30 ERA (1 ER in 30.0 IP) and 36 strikeouts ... Went 0-2 with a 13.50 ERA (4 ER in 2.2 IP) in four games during the MLB Postseason.

2013: Went 5-3 with a 2.18 ERA and two saves in 68 games with Baltimore ... Posted a 0.66 ERA (1 ER in 13.2 IP) in 14 games in April ... Over his final 19 games starting on 8/6, produced a 1.17 ERA (2 ER in 15.1 IP).

2012: Set a career high with seven wins (T-2nd among AL relievers), going 7-1 with a 2.28 ERA in 69 appearances during his first season with Baltimore ... Stranded 37-of-43 inherited runners (86.0%), the third-best mark in the AL ... Was 4-0 with a 1.10 ERA (4 ER in 32.2 IP) in 36 games against AL East opponents ... Posted a 1.97 ERA (7 ER in 32.0 IP) in 34 games after the All-Star break ... Made five appearances during the MLB Postseason, going 0-0 with a 0.00 ERA (0 ER in 7.0 IP, 1 H, 1 BB, 5 SO).

2011: Over three stints with Texas (4/1-7/13, 8/6-8/9, 8/24-9/28), went 0-1 with a 5.40 ERA in 16 games ... Placed on the 60-day injured list from 4/27-7/1 with a partial tear of the labrum in his left hip ... Underwent successful surgery on 4/28 (performed by Dr. Tom Byrd in Nashville, TN) ... In six rehab appearances (2 starts) with Double-A Frisco and Triple-A Round Rock, went 1-0 with a 3.68 ERA (3 ER in 7.1 IP) ... Returned to the 15-day IL from 8/25-9/12 (right shoulder inflammation) ... Twice optioned to Round Rock, making 12 non-rehab relief appearances (1.93 ERA, 3 ER in 14.0 IP).

2010: Made a career-high 72 relief appearances with Texas, going 6-2 with a 2.03 ERA ... Among AL relievers, ranked seventh in ERA and tied for seventh in appearances ... Posted a career-best 26.1-inning scoreless streak over 29 games from 6/3-8/13, the longest consecutive scoreless appearance streak in Rangers' history ... Had a 0.56 ERA (2 ER in 32.0 IP) over a 37-game stretch from 6/3-8/31 ... Did not pitch from 9/11-9/23 (lower back stiffness) ... Made his MLB Postseason debut, going 0-1 with a 7.71 ERA (4 ER in 4.2 IP) over 11 outings in the ALDS, ALCS, and World Series ... Faced a single batter in five of the 11 games.

2009: Between the New York Mets and Texas Rangers, went 2-1 with a 1.84 ERA (12 ER in 58.2 IP), two saves, and 56 strikeouts over 68 appearances ... Had the sixth-lowest ERA among MLB relievers (min. 50.0 IP) ... Pitched four times with the Mets before being designated for assignment on 4/19 ... Claimed by Texas on 4/22 ... Among AL relievers (min. 150 batters faced), ranked fourth in BAA (.188) and hits/9.0 IP (5.82) ... Ranked second among Rangers relievers in appearances (64) and third in both innings pitched (55.2) and strikeouts (54).

2008: Presented with the "Fred Haney Award" as the LA Angels' top rookie in Spring Training (3-0, 2.04 ERA, 14 SO in 11G) ... Made the Angels' Opening Day roster and saw his first MLB action, going 0-1 with a 4.57 ERA in 30 relief appearances over three stints (3/31-5/13, 6/9-8/3, 9/2-9/28) ... Allowed one earned run or fewer in 25 appearances ... Also saw time with Triple-A Salt Lake, going 2-2 with a 3.27 ERA and seven saves in 21 games ... Outrighted off the MLB roster on 10/20, claimed by the NY Mets in the Rule 5 Draft on 12/11.

2007: Between Advanced-A Rancho Cucamonga and Double-A Arkansas, went 7-4 with a 2.53 ERA (15 ER in 53.1 IP) and 21 saves (21-for-24) in 53 games ... Named California League Pitcher of the Week for 4/5-4/15 (5 saves in 6G, 2 H, 0 ER, 7 SO in 5.2 IP) ... Appeared in the California/Carolina League All-Star Game on 6/19 in Stockton, CA ... Promoted to Arkansas on 6/21 ... Following the season, played for Surprise of the Arizona Fall League, going 1-1 with a 2.38 ERA (3 ER in 11.1 IP) in 10 relief appearances ... Selected to the AFL Rising Stars Game.

2006: Made his professional debut, going 3-2 with a 2.63 ERA (11 ER in 37.2 IP) and eight saves (8-for-9) in 31 games between Rookie-level Orem and Class-A Cedar Rapids ... Promoted to Cedar Rapids on 7/22.

AWARDS & HONORS

California League Pitcher of the Week (4/16/07) ... California League Midseason All-Star (2007) ... Arizona Fall League Rising Stars Game (2007) ... American League All-Star (2015) ... Bob Feller Act of Valor Award (2017).

TRANSACTIONS

Signed by the LA Angels of Anaheim as a non-drafted free agent out of the University of Florida (5/29/06) ... Selected by the New York Mets from the Angels in the 2008 Rule 5 Draft (12/11/08) ... Claimed by the Texas Rangers off waivers from the Mets (4/22/09) ... Claimed by the Baltimore Orioles off waivers from the Rangers (11/2/11) ... Signed by the Orioles as a free agent (12/14/15) ... Traded by the Orioles along with P Kevin Gausman to the Atlanta Braves in exchange for C Brett Cumberland, OF JC Encarnacion, P Evan Phillips, P Bruce Zimmermann, and international bonus slot money (7/31/18) ... Signed by the Braves as a free agent (11/8/19) ... Signed by the Braves as a free agent (2/10/21) ... Signed by the Braves as a minor league free agent (11/29/21).

MISC

Developed his sidearm delivery after being cut early in his career at the University of Florida ... Went on to serve as the Gators' closer for the 2005 College World Series.

MAJOR LEAGUE FIRSTS

GAME:

3/31/08, LAA at MIN (1.0 IP, 2 H, 0 R, 1 BB, 1 SO)

STRIKEOUT:

3/31/08, LAA at MIN (Brendan Harris)

WIN

5/5/09, TEX at SEA (1.1 IP, 2 H, 1 ER in 7-2 win)

SINGLE-GAME CAREER HIGHS

IP: 4.0 (7/11/08, LAA at OAK)

SO: 5 (2x, last: 8/24/11, TEX vs. BOS) **BB:** 3 (2x, last: 6/5/18, FRF at POT)

BB: 3 (2x, last: 6/5/18, FRE at POT) **H:** 5 (2x, last: 6/9/08, LAA vs. TB)

ER: 4 (5x, last: 4/9/17, BAL vs. NYY)

									(- ,		,			,		
					CARE	ER PI	TCHIN	G STAT	S							
YEAR	CLUB	W-L	ERA	G	GS	CG	SHO	sv	IP	Н	R	ER	HR	ВВ	so	BAA
2006	Orem (Rk)	0-1	2.51	14	0	0	0	7/8	14.1	11	5	4	1	5	15	.208
	Cedar Rapids (A)	3-1	2.70	17	0	0	0	1/1	23.1	20	8	7	1	2	14	.235
2007	Rancho Cuca. (Adv-A)	4-0	0.75	24	0	0	0	11/11	24.0	10	3	2	1	6	26	.120
	Arkansas (AA)	3-4	3.99	29	0	0	0	10/13	29.1	27	13	13	3	14	22	.252
2008	Salt Lake (AAA)	2-2	3.27	21	0	0	0	7/10	33.0	29	13	12	3	7	30	.244
	LA ANGELS (MLB)	0-1	4.57	30	0	0	0	0/0	43.1	49	24	22	2	14	29	.283
2009	NY METS (MLB)	0-0	0.00	4	0	0	0	0/0	3.0	5	2	0	0	1	2	.357
	TEXAS (MLB)	2-1	1.94	64	0	0	0	2/2	55.2	36	12	12	3	17	54	.188
2010	TEXAS (MLB)	6-2	2.03	72	0	0	0	0/2	62.0	43	15	14	5	12	45	.196
2011	Frisco (AA)	0-0	9.00	1	1	0	0	0/0	1.0	1	1	1	1	0	1	.250
	Round Rock (AAA)	1-0	2.21	17	1	0	0	1/1	20.1	16	6	5	2	4	26	.211
	TEXAS (MLB)	0-1	5.40	16	0	0	0	0/0	16.2	17	10	10	7	5	18	.262
2012	BALTIMORE (MLB)	7-1	2.28	69	0	0	0	0/2	67.0	49	17	17	6	14	69	.202
2013	BALTIMORE (MLB)	5-3	2.18	68	0	0	0	2/6	62.0	47	16	15	7	15	59	.210
2014	BALTIMORE (MLB)	5-2	1.70	68	0	0	0	4/8	68.2	42	14	13	6	19	73	.174
2015	BALTIMORE (MLB)	6-2	1.52	68	0	0	0	6/11	65.1	47	13	11	5	14	82	.198
2016	Bowie (AA)	0-0	0.00	1	1	0	0	0/0	1.0	1	0	0	0	0	2	.250
	BALTIMORE (MLB)	3-1	3.77	34	0	0	0	3/5	31.0	25	13	13	6	13	38	.214
2017	BALTIMORE (MLB)	2-3	3.43	64	0	0	0	2/4	60.1	41	24	23	8	24	76	.193
2018	Frederick (Adv-A)	0-0	16.20	2	0	0	0	0/0	1.2	0	3	3	0	3	3	.000
	BALTIMORE (MLB)	0-2	3.60	20	0	0	0	2/4	20.0	18	9	8	3	4	27	.237
2019	GCL Braves (Rk)	0-0	0.00	1	1	0	0	0/0	1.0	0	0	0	0	0	2	.000
	Florida (Adv-A)	0-0	0.00	1	0	0	0	0/0	1.0	1	0	0	0	0	1	.333
	Gwinnett (AAA)	0-0	0.00	2	0	0	0	0/0	2.0	1	0	0	0	0	3	.143
	ATLANTA (MLB)	0-0	1.69	8	0	0	0	0/0	5.1	3	1	1	0	1	6	.158
2020	ATLANTA (MLB)	4-0	1.10	19	0	0	0	0/1	16.1	8	3	2	1	5	22	.136
2021	Scranton/WB (AAA)	0-0	0.00	3	0	0	0	0/0	3.0	2	0	0	0	0	6	.182
	NY YANKEES (MLB)	0-0	3.38	12	0	0	0	0/0	10.2	9	4	4	2	4	11	.220
Minor L	eague Totals:	13-8	2.73	133	4	0	0	37/44	155.0	119	52	47	12	41	151	.212
Major L	eague Totals:	40-19	2.53	616	0	0	0	21/45	587.1	439	177	165	61	162	611	.206

BATS: Right THROWS: Right WEIGHT: 205 HEIGHT: 6-1

BORN: 3/14/95 in Los Angeles, CA (Opening Day Age: 27)

PRO SEASON: 6th MLB SERVICE TIME: 0.000

ACQUIRED: Signed by the Braves as a minor league free agent on 3/8/22.

2021 SEASON RECAP

- Spring Invite: Earned an invite to Pittsburgh Pirates' Spring Training.
- With Altoona: Was the Opening Day catcher for Double-A Altoona ... Appeared in 62 games, leading all catchers on the team ... Hit .194 with seven homers and 28 RBI overall ... 5/8 vs. BOW: Matched a career high with four RBI (2-for-3, 2B, HR) ... July: Hit .289 with three homers and an .830 OPS in 13 games ... 7/20-7/21 at SOM: Homered on consecutive nights for the lone time all year (4-for-8, 2 HR, 4 RBI) ... 8/28 vs. RIC: Made his professional pitching debut in relief (0.1 IP, 0 H, 0 R, 0 SO) during a 15-3 loss ... 9/11 vs. ERI: Posted his second four-RBI game of the year (2-for-4, 2B, HR) ... Released by Pittsburgh on 11/12.

CAREER NOTES

2020: Earned an invite to Pittsburgh Pirates' Spring Training ... Was not on Pittsburgh's 60-man player pool ... Played for the Sugar Land Lightning Sloths of the Constellation Energy League (.125, 0 XBH, 1 RBI in 5 games).

2019: Earned an invite to Pirates' Spring Training ... Spent the full season with Double-A Altoona, appearing in a career-high 73 games ... Committed just one error in 604 total chances for a .998 FPCT ... Caught all 12 innings of a 3-2 win on 4/11 at Akron, matching his career high ... Smashed three of his four homers in June, batting .241 with a .717 OPS in 17 games.

2018: Hit .264 (14 2B, 2 3B, 10 HR, 36 RBI, 2 SB, .778 OPS) between three levels of the Pirates' organization ... In 62 total games behind the plate, boasted a .992 FPCT and caught 45.8% (27-of-59) of attempting base stealers ... Began the season in Advanced-A Bradenton ... Named to the Florida State League Midseason All-Star team ... Promoted to Indianapolis for one game, his Triple-A debut on 6/24 vs. Durham (2-for-3, R) ... Had a 10-game hitting streak from 6/24-7/7 (.432, 16-for-37, 2 HR, 7 RBI, 3 BB, 1.247 OPS) ... Drove in a run for Altoona in his sole postseason appearance, 9/7 vs. Akron (1-for-4, R, RBI).

2017: Spent the entire season with the Class-A West Virginia Power, batting .242 (12 2B, 4 HR, 23 RBI) in 67 games.

2016: Made his professional debut with the Short-A West Virginia Black Bears, batting .225 in 34 games ... Started all 34 games at catcher, posting a .992 FPCT.

TRIPLE-A CAREER

Has logged just one Triple-A game in his career, 6/24/18 with Indianapolis vs. Durham (.667, 2-for-3, R).

AWARDS & HONORS

Florida State League Midseason All-Star (2018).

AMATEUR

Played three seasons at Georgia Tech (2014-16), batting .234 (87-for-372, 17 2B, 1 3B, 6 HR, 56 R, 54 RBI, 4 SB, .660 OPS) in 124 games.

TRANSACTIONS

Selected by the Pittsburgh Pirates in the 12th round of the 2016 June draft out of Georgia Tech University (Atlanta, GA) ... Signed by the Atlanta Braves as a minor league free agent (3/8/22).

MAIOR LEAGUE FIRSTS

Entering 2022, has not made his MLB debut.

SINGLE-GAME CAREER HIGHS

H: 4 (4/6/18, BRD at STL) HR: 2 (5/6/18, BRD at CHA)

RBI: 4 (4x, last: 9/11/21, ALT vs. ERI) R: 3 (2x, last: 7/20/21, ALT at SOM) SB: 1 (2x, last: 5/2/18, BRD vs. DUN)

	CAREER HITTING STATS														
YEAR	CLUB	AVG	G	AB	R	Н	2B	3B	HR	RBI	ВВ	so	SB	OBP	SLG
2016	West Virginia (SS-A)	.225	34	120	14	27	2	2	0	7	11	25	0	.299	.275
2017	West Virginia (A)	.242	67	231	24	56	12	0	4	23	18	50	0	.299	.346
2018	Bradenton (Adv-A)	.281	46	171	19	48	12	2	8	29	10	27	2	.317	.515
	Altoona (AA)	.193	19	57	6	11	2	0	2	7	5	15	0	.258	.333
	Indianapolis (AAA)	.667	1	3	1	2	0	0	0	0	0	1	0	.667	.667
2019	Altoona (AA)	.192	73	250	18	48	11	3	4	23	11	73	0	.232	.308
2021	Altoona (AA)	.194	62	206	21	40	7	0	7	28	7	73	0	.220	.330
Minor Le	eague Totals:	224	302	1038	103	232	46	7	25	117	62	264	2	269	354

A.J. PUCKETT



BATS: Right THROWS: Right HEIGHT: 6-4 WEIGHT: 210

BORN: 5/27/95 in Walnut Creek, CA (Opening Day Age: 26)

PRO SEASON: 4th MLB SERVICE TIME: 0.000

ACQUIRED: Selected by the Braves from the Chicago White Sox during the Triple-A phase of

the 2020 Rule 5 Draft.

2021 SEASON RECAP

 In MiLB: In his first healthy season since 2017, went 4-6 with a 2.90 ERA (26 ER in 80.2 IP) and .224 BAA in 20 games (15 starts) between Advanced-A Rome and Double-A Mississippi.

- With Rome: Opened and closed the year with Rome, going 3-2 with a 2.72 ERA and .212 BAA in 12 games (7 starts) ... As a reliever, went 2-0 with a 1.93 ERA (3 ER in 14.0 IP) in five games ... 5/5-5/16: In his first stint, went 2-0 with a 0.82 ERA (1 ER in 11.0 IP) and .128 BAA in three games (1 start) ... 7/9-9/12: After returning, went 1-2 with a 3.31 ERA (13 ER in 35.1 IP) and .237 BAA in his final nine games (6 starts) ... 7/15 vs. GBO: Had his best start of the year, tossing 7.0 innings (2 H, 0 R, 1 BB, 5 SO) for the win.
- With Mississippi: Promoted on 5/18 for his Double-A debut ... Made eight starts with the M-Braves, going 1-4 with a 3.15 ERA and .240 BAA ... 5/23-6/16: In his first five starts, went 1-1 with a 2.21 ERA (5 ER in 20.1 IP) and .188 BAA ... 6/22-7/3: Lost three straight starts (4.50 ERA, 7 ER in 14.0 IP) before returning to Rome on 7/0

CAREER NOTES

2020: Was with the Chicago White Sox organization, but was not included on the 60-man player pool and didn't pitch.

2019: Missed the entire season after undergoing Tommy John surgery on his right elbow.

2018: Missed the entire season due to a sprained right elbow ... Entered the year ranked the White Sox' No. 15 prospect and owner of the "Best Changeup" in the system ... Also rated Chicago's No. 26 prospect by MLB.com.

2017: Combined to go 10-7 with a 3.98 ERA, .272 BAA, and 1.42 WHIP in 25 starts between two Advanced-A clubs, Wilmington of the Kansas City Royals system and Winston-Salem of the Chicago White Sox system ... Struck out 119 over 135.2 innings ... Went 9-7 with a 3.90 ERA, .257 BAA, and 1.41 WHIP in 20 starts with Wilmington before being traded to the White Sox on 7/30 ... In 13 first-half starts, was 6-5 with a 3.86 ERA and seven quality starts, earning selection to the Carolina League Midseason All-Star Team ... In the Carolina League All-Star Game on 6/20 in Salem, VA, pitched a scoreless third inning (1.0 IP, 1 H, 0 BB, 0 SO) and earned a hold as he combined with eight other North Division pitchers on a five-hit shutout in a 2-0 win ... In his final five starts with Wilmington in July, went

3-0 with a 2.90 ERA, .196 BAA, and 0.97 WHIP ... After joining Winston-Salem on 7/31, went 1-0 with a 4.28 ERA, .327 BAA, and 1.46 WHIP in five starts.

2016: Made his pro debut, going 2-4 with a 3.68 ERA, .231 BAA, and 1.11 WHIP in 13 starts between the AZL Royals and Class-A Lexington ... Promoted to Lexington on 7/1 ... Over his first three starts with the Legends, posted a 0.64 ERA (1 ER in 14.0 IP), walked four and struck out 12.

AWARDS & HONORS

South Atlantic League Pitcher of the Week (8/21/16) ... Carolina League Midseason All-Star (2017).

TRANSACTIONS

Selected by the Kansas City Royals in the second round of the 2016 June draft out of Pepperdine University (Malibu, CA) ... Traded by the Royals along with LHP Andre Davis to the Chicago White Sox in exchange for OF Melky Cabrera (7/30/17) ... Selected by the Atlanta Braves from the White Sox during the Triple-A phase of the 2020 Rule 5 Draft (12/10/20).

AMATEUR

Originally drafted by the Oakland Athletics in the 35th round of the 2013 June draft out of De La Salle high School (Concord, CA), but did not sign ... Played two years at Pepperdine University, going 11-5 with a 2.04 ERA, 1.06 WHIP, and 138 strikeouts over 149.2 innings spanning 37 games (15 starts) ... Earned West Coast Conference Pitcher of the Year honors as a junior (9-3, 1.27 ERA, 95 strikeouts over 99.1 IP in 14 starts) ... Recorded 45.2 consecutive scoreless innings, the third-longest scoreless streak in college baseball history.

MAJOR LEAGUE FIRSTS

Entering 2022, has not made his MLB debut.

SINGLE-GAME CAREER HIGHS

IP: 8.0 (7/5/17, WIL at LYN)
SO: 9 (6/14/17, WIL at LYN)
BB: 6 (5/22/17, WIL at FRE)
H: 11 (6/9/17, WIL vs. BC)
ER: 7 (7/9/21, ROM vs. BG)

	CAREER PITCHING STATS															
YEAR	CLUB	W-L	ERA	G	GS	CG	SHO	sv	IP	Н	R	ER	HR	вв	so	BAA
2016	AZL Royals (Rk)	0-1	3.86	2	2	0	0	0/0	7.0	8	5	3	1	0	8	.258
	Lexington (A)	2-3	3.66	11	11	0	0	0/0	51.2	42	22	21	4	15	37	.227
2017	Wilmington (Adv-A)	9-7	3.90	20	20	0	0	0/0	108.1	107	53	47	7	46	98	.257
	Winston-Salem (Adv-A)	1-0	4.28	5	5	0	0	0/0	27.1	35	14	13	2	5	21	.327
2018	Did Not Pitch - Injured															
2019	Did Not Pitch - Injured															
2021	Rome (Adv-A)	3-2	2.72	12	7	0	0	0/0	46.1	36	17	14	2	16	40	.212
	Mississippi (AA)	1-4	3.15	8	8	0	0	0/0	34.1	30	14	12	1	16	32	.240
Minor L	eague Totals:	16-17	3.60	58	53	0	0	0/0	275.0	258	125	110	17	98	236	.250

ALAN RANGEL 40-MAN ROSTER



BATS: Right THROWS: Right HEIGHT: 6-2 WEIGHT: 170

BORN: 8/21/97 in Hermosillo, Mexico (Opening Day Age: 24)

PRO SEASON: 7th MLB SERVICE TIME: 0.000

ACQUIRED: Signed by the Braves as a non-drafted free agent on 7/2/14.

2022 PROSPECT RANKINGS

MLB.com Braves Top 30:

#22

2021 SEASON RECAP

- In MiLB: Combined to go 7-7 with a 3.87 ERA (45 ER in 104.2 IP), 1.03 WHIP, and .210 BAA in 22 games (21 starts) between High-A Rome and Double-A Mississippi.
- With Rome: Returned to Rome for his fourth straight season, though his first time with the club as a High-A affiliate ... Went 4-5 with a 3.57 ERA in 15 games (14 starts) ... Had five quality starts ... July: Went 2-0 with a 2.48 ERA (8 ER in 29.0 IP), 0.90 WHIP, and .190 BAA in five starts ... 7/29 vs. ASH: In his final start with the R-Braves, fired 7.0 innings (3 H, 1 ER) and struck out nine ... As of 8/3, ranked among High-A East leaders in strikeouts (1st, 95), innings (1st, 70.2), BAA (1st, .205), WHIP (2nd, 1.06), and ERA (3rd, 3.57).
- With Mississippi (Regular Season): Promoted to the M-Braves on 8/3 for his Double-A debut ... 8/11 vs. BLX: In his second start, struck out a career-high 10 over 6.0 scoreless, two-hit innings for the win ... August: Went 2-1 with a 3.79 ERA (8 ER in 19.0 IP), 0.89 WHIP, and .200 BAA in his first four starts.
- With Mississippi (Postseason): Pitched twice during the Double-A South Championship Series, going 1-0 with a 0.00 ERA (1 R, 0 ER in 7.0 IP), 0.57 WHIP, and .125 BAA ... Started Game 5 vs. Montgomery and got the win (6.0 IP, 3 H, 1 R, 0 ER, 1 BB, 8 SO) as the M-Braves won 2-1 to clinch the title.

CAREER NOTES

2020: Was not a member of the Braves' 60-man player pool and did not pitch ... Played for Hermosillo in the Mexican Pacific Winter League, going 1-0 with a 4.72 ERA and one save in 15 games (4 starts).

2019: Spent the entire season with Class-A Rome for the third straight year, going 10-7 with a 4.51 ERA, .271 BAA, and 1.44 WHIP in 28 games (24 starts) ... Posted career highs in wins, starts, innings (131.2), and strikeouts (121) ... His 10 victories were tied for second-most among Braves minor league pitchers ... Produced nine quality starts, including a season-best 7.0-inning scoreless effort (4 H, 0 BB, 8 SO) on 7/25 vs. Hagerstown ... Following the season, pitched for Hermosillo of the Mexican Pacific Winter League, going 0-1 with a 2.33 ERA and 21 strikeouts over 19.1 innings in 14 relief outings.

2018: In his second year with Rome, was 5-7 with a 4.09 ERA, .248 BAA, and 1.21 WHIP in 25 games (22 starts) ...

Ranked among the top 10 Braves' farmhands in innings (8th, 125.1), strikeouts (9th, 105), and SO/BB ratio (10th, 3.39) ... Named Rome's Pitcher of the Month for August by Atlanta after going 2-1 with a 2.12 ERA, .210 BAA, 0.97 WHIP, and 33 strikeouts over 34.0 innings spanning six starts ... Made one start for Rome during the South Atlantic League Playoffs, going 0-1 with a 3.00 ERA and nine strikeouts over 6.0 IP.

2017: Made his full-season debut with Rome, going 2-6 with a 4.71 ERA, .299 BAA, and 1.36 WHIP in 15 games (13 starts) ... Had his best month in July, going 2-1 with a 2.57 ERA, .214 BAA, and 0.89 WHIP over five games (4 starts) ... Notched four quality starts.

TRANSACTIONS

Signed by the Atlanta Braves as a non-drafted free agent (7/2/14).

MAJOR LEAGUE FIRSTS

Entering 2022, has not made his MLB debut.

SINGLE-GAME CAREER HIGHS

IP: 7.1 (8/13/18, ROM vs. WV)
SO: 10 (8/11/21, MIS vs. BLX)
BB: 4 (5x, last: 7/23/21, ROM at BG)
H: 10 (2x, last: 8/5/19, ROM at WV)
ER: 7 (7/9/19, ROM at CSC)

					AREL	R PIT	<u>CHING</u>	<u>STATS</u>								
YEAR	CLUB	W-L	ERA	G	GS	CG	SHO	sv	IP	Н	R	ER	HR	ВВ	so	BAA
2015	GCL Braves (Rk)	0-2	6.31	14	1	0	0	0/2	25.2	31	22	18	3	9	23	.295
2016	GCL Braves (Rk)	3-1	3.28	12	9	0	0	0/0	46.2	42	17	17	2	10	47	.241
2017	Rome (A)	2-6	4.71	15	13	0	0	0/0	70.2	82	38	37	5	14	48	.299
2018	Rome (A)	5-7	4.09	25	22	0	0	0/0	125.1	121	62	57	12	31	105	.248
2019	Rome (A)	10-7	4.51	28	24	1	0	0/0	131.2	142	77	66	10	47	121	.271
2021	Rome (Adv-A)	4-5	3.57	15	14	0	0	0/0	70.2	54	39	28	8	21	95	.205
	Mississippi (AA)	3-2	4.50	7	7	0	0	0/0	34.0	28	17	17	3	5	41	.220
Minor Le	eague Totals:	27-30	4.28	116	90	1	0	0/2	504.2	500	272	240	43	137	480	.256

BRADEN SHEWMAKE

NON-ROSTER INVITEE



BATS: Left THROWS: Right HEIGHT: 6-4 WEIGHT: 190

BORN: 11/19/97 in wylie, TX (Opening Day Age: 24)

PRO SEASON: 4th MLB SERVICE TIME: 0.000

ACQUIRED: Selected by the Braves in the first round (21st overall) of the 2019 June draft out of

Texas A&M University (College Station, TX).

2022 PROSPECT RANKINGS

MLB.com Braves Top 30:

#6

2021 SEASON RECAP

- With Mississippi (Regular Season): Spent the entire year with Double-A Mississippi, batting .228 in 83 games ... After batting just .099 (7-for-71) in 19 games in May, hit .265 (67-for-253) over his final 64 games ... 6/23-7/17: Posted a 12-game hitting streak, batting .383 (5 2B, 2 3B, 2 HR, 8 R, 13 RBI, 1.018 OPS) ... July: Had his best month of the year, batting .357 (20-for-56, 4 2B, 4 HR, 11 R, 10 RBI, 1.022 OPS) in 14 games ... Made 79 starts at shortstop, producing a .969 fielding percentage (9 errors in 294 TC).
- With Mississippi (Postseason): Played in all five games of the Double-A South Championship Series vs. Montgomery, batting .100 (2-for-20, 2 R, 1 RBI).
- Prospecting: Opened the year ranked the Braves' No.
 5 prospect by MLB.com ... Ended the year ranked No. 8.
- <u>All-Star Accolades:</u> Named by MiLB.com as an Atlanta Braves Organization All-Star for the first time.

GWINNETT CAREER

Despite not having made his Triple-A debut, did play all of 2020 at Coolray Field as part of the Braves Alternate Training Site.

CAREER NOTES

2019: Selected by Atlanta with the 21st overall pick of the draft, making him the Braves' highest drafted shortstop since Hall of Famer Chipper Jones in 1990 (1st overall pick) ... In his pro debut, batted .300 (74-for-247, 18 2B, 2 3B, 3 HR, 44 R, 40 RBI, 13 SB, .796 OPS) in 65 games between Class-A Rome and Double-A Mississippi ... His .300 average ranked sixth among Braves minor leaguers with at least 60 games played ... Tallied eight multi-hit games in a nine-game span from 6/22-7/1, batting a South Atlantic League-best .500 (20-for-40, 6 2B, 1 HR, 10 R, 8 RBI, 1.250 OPS) in that stretch ... Named South Atlantic League Player of the Week on 6/30 after batting a league-best .464 (5 2B, 1 HR, 8 R, 6 RBI, 1.230 OPS) in six games from 6/24-6/30 ... Hit .320 (5 2B, 2 HR, 10 R, 18 RBI, 7 SB, .954 OPS) in 14 games with Rome in August ... From 6/20-8/15, ranked among the SAL top 10 in doubles (1st, 18), hits (T-1st, 64), batting (3rd, .318), runs (3rd, 37), RBI (3rd, 39), extra-base hits (T-4th, 23), total bases (5th, 95), OPS (6th, .862), slugging percentage (7th, .473), on-base percentage (10th, .389), and stolen bases (T-10th, 11) ... Promoted to Mississippi on 8/16, making him the first 2019 draft pick to reach the Double-A level for any team ... Finished the season ranked by MLB.com as Atlanta's No. 9 prospect.

AMATEUR

Played three seasons at Texas A&M (2017-19), batting .323 (40 2B, 10 3B, 22 HR, 135 R, 161 RBI, 32 SB, .487 SLG, .868 OPS) in 188 games ... Missed just one game in his collegiate career and started the rest ... Earned National Freshman of the Year and SEC Freshman of the Year honors in 2017 (.328, 18 2B, 2 3B, 11 HR, 47 R, 69 RBI, .903 OPS in 64 games) ... Was a two-time All-SEC selection (2017, 2018) and was named an All-American and Freshman All-American in 2017 ... Was on the midseason watch list for the Golden Spikes Award (Top Collegiate Player) in 2019 ... Started all 63 games for the Aggies in 2019 and batted .313 (14 2B, 4 3B, 6 HR, 45 R, 47 RBI, 9 SB, .848 OPS) ... Was a four-year letter-winner at Wylie East High School ... Batted .495 with 28 RBI as a senior in 2016 to earn District 10-5A Most Valuable Player honors ... Also played football (was All-District 10-5A First Team quarterback as a senior) and basketball (was All-District 10-5A First Team forward as a junior).

AWARDS & HONORS

South Atlantic League Player of the Week (6/30/19) ... MiLB.com Atlanta Braves Organization All-Star (2021).

TRANSACTIONS

Selected by the Atlanta Braves in the first round (21st overall) in the 2019 June draft out of Texas A&M (College Station, TX).

MAIOR LEAGUE FIRSTS

Entering 2022, has not made his MLB debut.

SINGLE-GAME CAREER HIGHS

H: 3 (10x, last: 9/17/21, MIS at CHAT) **HR:** 1 (15x, last: 9/14/21, MIS at CHAT)

RBI: 4 (8/11/19, ROM vs. AUG)
R: 4 (6/24/19, ROM vs. CSC)
SB: 4 (8/11/19, ROM vs. AUG)

					CARE	ER HITT	ING ST	ATS							
YEAR	CLUB	AVG	G	AB	R	Н	2B	3B	HR	RBI	ВВ	so	SB	OBP	SLG
2019	Rome (A)	.318	51	201	37	64	18	2	3	39	21	29	11	.389	.473
	Mississippi (AA)	.217	14	46	7	10	0	0	0	1	4	11	2	.288	.217
2021	Mississippi (AA)	.228	83	324	40	74	14	3	12	40	17	75	4	.271	.401
Minor L	eague Totals:	.259	148	571	84	148	32	5	15	80	42	115	17	.316	.412

JARED SHUSTER



BATS: Left THROWS: Left HEIGHT: 6-3 WEIGHT: 210

BORN: 8/3/98 in New Bedford, MA (Opening Day Age: 23)

PRO SEASON: 2nd MLB SERVICE TIME: 0.000

ACQUIRED: Selected by the Braves in the first round (25th overall) of the 2020 June draft out of

Wake Forest University (Winston-Salem, NC).

2022 PROSPECT RANKINGS

MLB.com Braves Top 30:

#10

2021 SEASON RECAP

- Braves Organization All-Star: Named an Atlanta Braves Organization All-Star by MiLB.com after going 2-0 with a 4.44 ERA (36 ER in 73.0 IP) and .235 BAA in 18 games (17 starts) between Advanced-A Rome and Double-A Mississippi during his pro debut.
- With Rome: Went 1-0 with a 3.42 ERA (21 ER in 55.1 IP) and .201 BAA in his 14 starts ... 6/8 vs. ASH: In his first career relief appearance, earned his first pro win (3.0 IP, 6 H, 3 ER, 1 HR, 4 SO) ... 7/2 at WIL: Threw 5.0 hitless innings (1 ER, 2 BB, 5 SO) in a no-decision ... July: Posted a 2.70 ERA (5 ER in 16.2 IP), 0.84 WHIP, and .169 BAA in four starts.
- With Mississippi (Regular Season): Promoted to the M-Braves on 9/1 ... Posted a 7.36 ERA (12 ER in 14.2 IP) in three starts ... 9/8 vs. MTG: Allowed just one run on six hits over 5.2 IP (2 BB, 5 SO) in a no-decision.
- With Mississippi (Postseason): Started Game 1 of the Double-A South Championship Series vs. Montgomery on 9/21 and took the loss in his lone appearance (5.1 IP, 5 H, 3 ER, 1 HR, 2 BB, 5 SO in 7-1 loss).
- <u>Prospecting:</u> By season's end, was ranked the Braves' No. 9 prospect by MLB.com.

CAREER NOTES

2020: Added to Atlanta's 60-man player pool on 7/19 and spent the season at the Braves' Alternate Training Site in Gwinnett ... Participated in Atlanta's Instructional League at Coolray Field in October ... At season's end, was ranked the Braves' No. 9 prospect by MLB.com.

AMATEUR

In three seasons at Wake Forest (2018-20), went 6-8 with a 6.17 ERA and 169 strikeouts over 128.1 innings spanning 41 games (22 starts) ... In a junior year cut short by CO-VID-19, went 2-1 with a 3.76 ERA over four starts, walking only four while striking out 43 in 26.1 innings (14.70 SO/9.0 IP ratio) ... Struck out 10-plus batters in three of his four starts, including a season-high 13 in his final start on 3/7 vs. No. 2 Louisville (7.1 IP, 4 H, 1 R, 1 BB) ... In 2019 as a sophomore, went 4-4 with a 6.49 ERA in 15 games (12 starts), striking out 94 over 68.0 innings for a 12.44 SO/9.0 IP ratio (third-highest in program history) ... Was named ACC Pitcher of the Week twice in the first month of 2019 ... Following the college season, made seven impressive starts for Orleans of the Cape Cod League, going 4-0 with a 1.41 ERA and 35 strikeouts in 32.0 innings ... Played high school baseball at Tabor Academy (Marion, MA), went 4-3 with a 1.26 ERA and 64 strikeouts in 39 innings as a senior, also batted .347 with four home runs.

AWARDS & HONORS

MiLB.com Atlanta Braves Organization All-Star (2021).

TRANSACTIONS

Selected by the Atlanta Braves in the first round (25th overall) of the 2020 June draft out of Wake Forest University (Winston-Salem, NC).

MAJOR LEAGUE FIRSTS

Entering 2022, has not made his MLB debut.

SINGLE-GAME CAREER HIGHS

IP: 6.0 (8/21/21, ROM vs. GVL)SO: 7 (2x, last: 8/27/21, ROM at BG)

BB: 3 (9/2/21, MIS at BLX)

H: 7 (2x, last: 9/2/21, MIS at BLX)

ER: 8 (9/2/21, MIS at BLX)

					CAREE	R PIT	CHING	STATS	;							
YEAR	CLUB	W-L	ERA	G	GS	CG	SHO	sv	IP	Н	R	ER	HR	ВВ	so	BAA
2021	Rome (Adv-A)	2-0	3.70	15	14	0	0	0/0	58.1	47	24	24	10	15	73	.215
	Mississippi (AA)	0-0	7.36	3	3	0	0	0/0	14.2	19	12	12	5	5	17	.306
Minor L	eague Totals:	2-0	4.44	18	17	0	0	0/0	73.0	66	36	36	15	20	90	.235

BRANDYN SITTINGER

NON-ROSTER INVITEE



BATS: Right THROWS: Right HEIGHT: 6-1 WEIGHT: 200

BORN: 6/6/94 in Elyria, OH (Opening Day Age: 27)

PRO SEASON: 6th MLB SERVICE TIME: 0.013

ACQUIRED: Signed by the Braves as a minor league free agent on 2/20/22.

2021 SEASON RECAP

- In MiLB: Combined to go 1-2 with a 4.12 ERA, 1.17 WHIP, .204 BAA, and five saves (5-for-6) in 35 games between Double-A Amarillo and Triple-A Reno ... Struck out at least one hitter in 30 of 35 appearances.
- With Amarillo: Began season in Sod Poodles' bullpen... Went 0-1 with a 3.94 ERA, 0.88 WHIP, and .196 BAA in 12 appearances... Struck out three hitters on 10 pitches on 6/6 at Frisco ... Converted sole save opportunity on 6/15 vs. Midland.
- <u>With Reno:</u> Promoted to Triple-A Reno on 6/21 ... Went 1-1 with a 4.24 ERA, .209 BAA, four saves (4-for-5) in 23 games ... 6/24 at SAC: Set season high with five strikeouts in 2.0 innings of work ... <u>July-August:</u> In 17 games, posted 1.56 ERA (3 ER in 17.1 IP), struck out 20, and was perfect on save opportunities (4-for-4).
- Getting the call: Made his Major League debut on 9/8 for Arizona vs Texas, allowing no runs in 1.0 inning of work
- With Arizona: Made five appearances for the Diamondbacks, posting a 7.71 ERA in 4.2 innings ... Elected free agency on 11/7.

CAREER NOTES

2020: Was not on Diamondbacks' 60-man pool, did not play.

2019: Went 0-2 with a 7.39 ERA (23 ER in 28.0 IP) in 20 games between Advanced-A Lakeland (16G) and Double-A Erie (4G) ... Started season with Lakeland ... Promoted to Erie on 5/5 ... Sent back down to Lakeland on 5/12 ... Made three more appearances for Erie (6/3, 6/23, 6/25)... Returned to Lakeland on 6/27 ... Released by Detroit on 7/12 ... Signed with Evansville of the independent Frontier League ... Made seven appearances (6 starts) for the Otters ... Went 2-2 and posted a 1.42 ERA (6 ER in 38 IP) as Evansville posted the best record in the league ... Signed with Arizona as a minor league free agent on 11/29.

2018: Posted 2-1 record, 3.81 ERA (21 ER in 49.2 IP) in 25 games between Class-A West Michigan and Advanced-A Lakeland ... Started season with West Michigan ... Threw career-high 3.1 innings on 4/20 at Great Lakes ... Named to Midwest League East All-Star Team ... Went 2-1 with 4.67 ERA (18 ER in 34.2 IP) and one save (1-for-2) in 15 games ... Promoted to Lakeland on 6/27 ... Made 10 appearances, including three games with three or more strikeouts.

2017: Combined for a 4-1 record, 2.08 ERA (7 ER in 30.1 IP) and 39 strikeouts between Short-A Connecticut and Class-A West Michigan ... Began season with Connecticut, where he posted 1.06 ERA, .210 BAA in 11 games ... Earned his first professional win on 6/28 vs. Tri-City ... Promoted to West Michigan on 8/1 ... Gave up first professional home run after 39.0 career innings ... Made sole playoff appearance on 9/17 vs. Dayton (0.1 IP, 1 H, 1 ER, 1 BB, 1 SO).

2016: Went 0-1 with a 1.74 ERA (4 ER in 20.2 IP), .259 BAA, and two saves (2-for-2) over three levels of the Detroit organization ... Made professional debut for GCL Tigers West on 6/27 ... Earned first pro save on 7/19 vs. GCL Tigers East ... Promoted to Lakeland on 7/29 ... After two games, sent to Short-A Connecticut, where he did not give up a run in 8.2 innings ... Did not allow a single home run during the season (20.2 IP).

AWARDS & HONORS

Midwest League Midseason All-Star (2018)

TRANSACTIONS

Selected by the Detroit Tigers in the 17th round of the 2016 June draft out of Ashland University (Ashland, OH) ... Signed with Evansville of the independent Frontier League (7/26/19) ... Signed by the Arizona Diamondbacks as a minor league free agent (11/29/19) ... Signed by the Atlanta Braves as a minor league free agent (2/20/22).

MAJOR LEAGUE FIRSTS

GAME:

9/8/21, ARI vs. TEX (1.0 IP, 0 H, 0 R, 1 BB, 0 SO)

STRIKEOUT:

9/18/21, ARI at HOU (Marwin Gonzalez)

WIN: None

SINGLE-GAME CAREER HIGHS

IP: 3.1 (4/20/18, WM at GL)SO: 6 (3x, last: 4/20/18, WM at GL)BB: 4 (2x, last: 6/10/18, WM vs. SB)

H: 6 (5/26/18, WM at SB) **ER:** 5 (4/6/19, LAK at TAM)

					CARE	ER PI	TCHIN	G STAT:	S							
YEAR	CLUB	W-L	ERA	G	GS	CG	SHO	sv	IP	Н	R	ER	HR	ВВ	so	BAA
2016	GCL Tigers (Rk)	0-1	2.08	6	0	0	0	2/2	8.2	11	3	2	0	3	12	.306
	Connecticut (SS-A)	0-0	0.00	8	0	0	0	0/0	8.2	6	0	0	0	5	8	.194
	Lakeland (Adv-A)	0-0	5.40	2	0	0	0	0/0	3.1	4	2	2	0	1	4	.286
2017	Connecticut (SS-A)	1-0	1.06	11	0	0	0	2/2	17.0	13	2	2	0	6	21	.210
	West Michigan (A)	3-1	3.38	7	0	0	0	1/2	13.1	12	7	5	1	7	18	.226
2018	West Michigan (A)	2-1	4.67	15	0	0	0	1/2	34.2	32	21	18	2	20	46	.241
	Lakeland (Adv-A)	0-0	1.80	10	0	0	0	1/1	15.0	12	3	3	0	12	21	.211
2019	Lakeland (Adv-A)	0-2	6.95	16	0	0	0	1/3	22.0	28	20	17	2	10	26	.315
	Erie (AA)	0-0	9.00	4	0	0	0	1/1	6.0	6	6	6	0	8	3	.261
2021	Amarillo (AA)	0-1	3.94	12	0	0	0	1/1	16.0	11	7	7	2	3	21	.196
	Reno (AAA)	1-1	4.24	23	0	0	0	4/5	23.1	18	11	11	2	14	32	.209
	ARIZONA (MLB)	0-1	7.71	5	0	0	0	0/2	4.2	5	4	4	3	2	1	.294
	eague Totals:	7-7	3.91	114	0	0	0	14/19	168.0	153	82	73	9	89	212	.239
Major L	eague Totals:	0-1	7.71	5	0	0	0	0/2	4.2	5	4	4	3	2	1	.294

JACKSON STEPHENS



BATS: Right THROWS: Right HEIGHT: 6-2 WEIGHT: 220

BORN: 5/11/94 in Oxford, AL (Opening Day Age: 27)

PRO SEASON: 10th MLB SERVICE TIME: 1.000

ACQUIRED: Signed by the Braves as a minor league free agent on 1/12/22.

2021 SEASON RECAP

- In the Mexican League: Pitched for Tecolotes de Dos Laredos, going 4-3 with a 4.98 ERA (36 ER in 65.0 IP) and 69 strikeouts over 12 games (11 starts).
- In the Venezuelan Winter League: Named the league Pitcher of the Year after going 6-3 with a 1.82 ERA (10 ER in 49.1 IP) and 44 strikeouts over 14 games (9 starts) with Cardenales de Lara.
- Return to Affiliated Baseball: Signed by Atlanta on 1/12/22, marking his first time with an MLB organization since 2019 with Cincinnati.

TRIPLE-A CAREER

Logged 89 games (34 starts) with the Louisville Bats of the Cincinnati Reds organization from 2017-19, going 16-15 with a 5.06 ERA (150 ER in 267.0 IP) and .280 BAA.

CAREER NOTES

2020: Was a free agent and did not pitch.

2019: Made a career-high 47 appearances with Triple-A Louisville, went 8-4 with a 5.14 ERA ... Made two spot starts, going 0-2 with a 15.43 ERA (8 ER in 4.2 IP) ... Has his best month of the year in April, going 2-0 with a 3.45 ERA (6 ER in 15.2 IP) and .218 BAA in 10 games.

2018: Was one of five rookies on Cincinnati's Opening Day roster ... Spent three stints on the Reds' MLB roster, 3/29-3/31, 5/7-6/4, and 6/19-end of season ... In 29 relief outings with the Reds, was 2-3 with a 4.93 ERA and .307 BAA ... Also appeared 16 times (7 starts) for Louisville, going 1-1 with a 5.32 ERA and .266 BAA ... Was on the 10-day injured list from 7/23-8/28 (torn lateral meniscus in right knee) ... Activated on 8/29 ... Posted a 0.00 ERA (0 ER in 8.0 IP) over his final eight games with Cincinnati.

2017: Led Louisville in wins (7), starts (25), quality starts (12), innings (139.0), and strikeouts (110), going 7-10 with a 4.92 ERA in 26 total games ... Made his Major League debut with Cincinnati, going 2-1 with a 4.68 ERA in seven games (4 starts) ... Debuted on 7/1 vs. the Chicago Cubs and got the win in a 5-3 victory (5.0 IP, 6 H, 3 ER, 1 BB, 8 SO), also went 1-for-2 with two RBI (2-run single off Eddie Butler for a 4-3 lead) ... Became the first Reds pitcher to record his first career win, hit, and RBI in his MLB debut since John Roper on 5/16/93 vs. Colorado ... Became the first Reds pitcher with two RBI in his MLB debut since Paul Moskau on 6/21/77 at Philadelphia ... In that 7/1 start, struck out the first batter he ever faced, Cubs' OF Jon Jay.

2016: Named an MiLB.com Reds Organization All-Star after going 8-11 with a 3.33 ERA in 27 games (26 starts) with Double-A Pensacola ... Ranked among Southern League leaders in innings (2nd, 151.1), strikeouts (3rd, 131), SO/9.0 IP ratio (4th, 7.71), and ERA (7th) ... Among all Reds farmhands, ranked third in ERA and fifth in strikeouts ... Selected to the SL Midseason All-Star Team (5-5, 3.05 ERA in 13 first-half games) ... Made one start in the SL Playoffs, going 0-1 with a 9.00 ERA (5 ER in 5.0 IP) ... Added to Cincinnati's 40-man roster on 11/18.

2015: Had a career year, going 12-7 with a 2.97 ERA in 26 starts with Advanced-A Daytona to earn Florida State League Pitcher of the Year honors ... Ranked among FSL leaders in wins (T-1st), starts (T-2nd), innings (3rd, 145.1), and ERA (6th) ... Among all Reds minor leaguers, ranked second in wins and ninth in ERA ... Made one start in the FSL Playoffs, going 0-1 with a 1.29 ERA (1 ER in 7.0 IP).

AWARDS & HONORS

Florida State League Pitcher of the Year (2015) ... Southern League Midseason All-Star (2016) ... MiLB.com Cincinnati Reds Organization All-Star (2016) ... Venezuelan Winter League Pitcher of the Year (2022).

TRANSACTIONS

Selected by the Cincinnati Reds in the 18th round of the 2012 June draft out of Oxford High School (Oxford, AL) ... Signed by the Atlanta Braves as a minor league free agent (1/12/22).

MAIOR LEAGUE FIRSTS

GAME:

7/1/17, CIN vs. CHC (5.0 IP, 6 H, 3 ER, 1 BB, 8 SO)

STRIKEOUT:

7/1/17, CIN vs. CHC (Jon Jay, first batter faced)

WIN:

7/1/17, CIN vs. CHC (5.0 IP, 6 H, 3 ER in 5-3 win)

SINGLE-GAME CAREER HIGHS

IP: 8.0 (6/18/17, LOU at NOR)
SO: 10 (8/12/16, PNS vs. TNS)
BB: 6 (6/7/17, LOU at COL)
H: 11 (6/22/15, DAYTONA at CLR)

ER: 7 (8/31/14, DAYTON at LC)

					CARE	ER PI	<u>TCHING</u>	STAT	S							
YEAR	CLUB	W-L	ERA	G	GS	CG	SHO	sv	IP	Н	R	ER	HR	ВВ	so	BAA
2012	AZL Reds (Rk)	1-1	4.64	20	0	0	0	2/5	21.1	23	12	11	2	3	22	.274
2013	Dayton (A)	3-7	4.59	14	6	0	0	1/2	64.2	79	39	33	6	18	55	.312
2014	Dayton (A)	2-7	4.81	14	14	0	0	0/0	67.1	70	40	36	8	22	54	.271
2015	Daytona (Adv-A)	12-7	2.97	26	26	0	0	0/0	145.1	157	56	48	11	30	97	.276
2016	Pensacola (AA)	8-11	3.33	27	26	1	1	0/0	151.1	148	63	56	7	41	131	.254
2017	Louisville (AAA)	7-10	4.92	26	25	1	1	0/0	139.0	156	85	76	16	51	110	.281
	CINCINNATI (MLB)	2-1	4.68	7	4	0	0	0/0	25.0	19	13	13	6	9	21	.209
2018	Louisville (AAA)	1-1	5.32	16	7	0	0	0/1	44.0	46	30	26	4	16	35	.266
	CINCINNATI (MLB)	2-3	4.93	29	0	0	0	0/0	38.1	50	30	21	7	15	33	.307
2019	Louisville (AAA)	8-4	5.14	47	2	0	0	0/2	84.0	93	54	48	6	37	80	.285
Minor L	eague Totals:	42-48	4.19	190	106	2	2	3/10	717.0	772	379	334	60	218	584	.276
Major L	eague Totals:	4-4	4.83	36	4	0	0	0/0	63.1	69	43	34	13	24	54	.272

SPENCER STRIDER

40-MAN ROSTER



BATS: Right THROWS: Right HEIGHT: 6-0 WEIGHT: 195

BORN: 10/28/98 in Columbus, OH (Opening Day Age: 23)

PRO SEASON: 2nd MLB SERVICE TIME: 0.003

ACQUIRED: Selected by the Braves in the fourth round (126th overall) of the 2020 June draft

out of Clemson University (Clemson, SC).

2022 PROSPECT RANKINGS

MLB.com Braves Top 30:

#2

2021 SEASON RECAP

- . In MiLB: In his first pro season, pitched at four levels of the Braves organization, including Class-A Augusta (0-0, 0.59 ERA in 4 starts), Advanced-A Rome (0-0, 2.45 ERA in 3 starts), Double-A Mississippi (3-7, 4.71 ERA in 14 starts), and Triple-A Gwinnett (0-0, 0.00 ERA in 1 game) ... Across all four stops, was 3-7 with a 3.64 ERA (38 ER in 94.0 IP), 1.11 WHIP, and .190 BAA ... His 153 strikeouts ranked T-12th in all of MiLB.
- <u>Double-A Playoffs:</u> Was a part of the M-Braves club that won the Double-A South championship ... Pitched once in the best-of-5 Championship Series vs. Montgomery, starting Mississippi's Game 3 win (ND, 5.0 IP, 6 H, 3 R, 2 ER, 0 BB, 7 SO in 11-9 victory).
- With Gwinnett: Promoted for his Triple-A debut on 9/28, making him the second Braves 2020 draftee to reach Gwinnett (joined Bryce Elder) ... 9/29 vs. JAX: In his lone outing, tossed 1.0 inning (1 H, 0 BB, 3 SO) and hit 101 mph with his fastball.
- Prospecting: Opened the 2021 season ranked the Braves' No. 24 prospect by MLB.com ... Ended the year ranked No. 10.
- . With Atlanta: Had his contract selected by the Braves on 10/1 and made his MLB debut, going 1-0 with a 3.86 ERA (1 ER in 2.1 IP) in 2 relief appearances ... 10/1 vs. NYM: Became the 105th former Gwinnett player to make his MLB debut, logging 1.0 IP (2 H, 1 ER, 1 HR, 0 BB, 0 SO).

CAREER NOTES

2020: Added to Atlanta's 60-man player pool on 8/17 and spent the rest of the season at the Braves' Alternate Training Site in Gwinnett ... Participated in Atlanta's Instructional League at Coolray Field in October.

AWARDS & HONORS

MiLB.com Braves Organization All-Star Honorable Mention (2021).

TRANSACTIONS

Selected by the Atlanta Braves in the fourth round (126th overall) of the 2020 June draft out of Clemson University (Clemson, SC).

AMATEUR

Selected by Cleveland in the 35th round of the 2017 June draft out of the Christian Academy of Knoxville (TN), but did not sign ... In two college seasons at Clemson University (2018-20), went 5-2 with a 4.71 ERA, one save, and 89 strikeouts in 63.0 innings spanning 26 games (10 starts) ... Was an All-ACC Freshman selection in 2018 (5-2, 4.76 ERA, 1 save, team-high 70 strikeouts in 22 games, 6 starts) ... Following the 2018 season, went 2-2 with a 3.38 ERA and 28 strikeouts over 26.2 innings in six games (5 starts) with Falmouth of the Cape Cod League ... Missed all of 2019 after having Tommy John surgery and received a medical redshirt ... As a junior in 2020, went 0-0 with a 4.50 ERA nd 19 strikeouts over 12.0 innings in four starts before the season was suspended on 3/12 due to COVID-19.

MAIOR LEAGUE FIRSTS

GAME:

10/1/21, ATL vs. NYM (1.0 IP, 2 H, 1 ER)

STRIKEOUT:

None

WIN:

10/3/21, ATL vs. NYM (1.1 IP, 0 H, 0 ER in 5-0 win)

SINGLE-GAME CAREER HIGHS

6.1 (8/6/21, MIS at BIR) SO: 12 (2x, last: 8/6/21, MIS at BIR)

BB: 5 (7/11/21, MIS vs. PNS) H: 6 (6/12/21, ROM vs. ASH)

ER: 5 (2x, last: 7/24/21, MIS vs. BLX)

				(CAREE	R PIT	CHING	STATS								
YEAR	CLUB	W-L	ERA	G	GS	CG	SHO	sv	IP	Н	R	ER	HR	вв	so	BAA
2021	Augusta (A)	0-0	0.59	4	4	0	0	0/0	15.1	6	1	1	0	5	32	.118
	Rome (Adv-A)	0-0	2.45	3	3	0	0	0/0	14.2	9	4	4	1	6	24	.170
	Mississippi (AA)	3-7	4.71	14	14	0	0	0/0	63.0	48	34	33	6	29	94	.211
	Gwinnett (AAA)	0-0	0.00	1	0	0	0	0/0	1.0	0	0	0	0	0	3	.250
	ATLANTA (MLB)	1-0	3.86	2	0	0	0	0/0	2.1	2	1	1	1	1	0	.250
Minor L	eague Totals:	3-7	3.64	22	21	0	0	0/0	94.0	64	39	38	7	40	153	.190
Major L	eague Totals:	1-0	3.86	2	0	0	0	0/0	2.1	2	1	1	1	1	0	.250

IP:

FREDDY TARNOK

40-MAN ROSTER



BATS: Right THROWS: Right HEIGHT: 6-4 WEIGHT: 210

BORN: 11/24/98 in Brandon, FL (Opening Day Age: 23)

PRO SEASON: 5th MLB SERVICE TIME: 0.000

ACQUIRED: Selected by the Braves in the third round (80th overall) of the 2017 June draft out

of Riverview High School (Riverview, FL).

2022 PROSPECT RANKINGS

MLB.com Braves Top 30:

#9

2021 SEASON RECAP

- In MiLB: Between Advanced-A Rome and Double-A Mississippi, combined to go 6-4 with a 3.44 ERA (28 ER in 73.1 IP) and .209 BAA in 16 games (14 starts).
- With Rome: After opening the season on the FCL Braves roster (recovering from a lat injury), joined Rome on 6/9 ... Went 2-1 with a 3.52 ERA (9 ER in 23.0 IP) in five starts and 1-1 with a 10.13 ERA (6 ER in 5.1 IP) in two relief outings ... 6/9 vs. ASH: In his season debut, fired 4.0 hitless innings (0 R, 1 BB, 8 SO) for the win in relief ... June: Held opponents to a .173 average in four games (2 starts), going 2-1 with a 3.86 ERA (6 ER in 14.0 IP).
- With Mississippi (Regular Season): Promoted for his Double-A debut on 7/20 ... Logged nine starts in total, striking out 61 over 45.0 innings and posting a 2.60 ERA ... 7/23-7/29: Over his first two starts, struck out 21 while walking only three over 10.1 innings, going 1-0 with a 2.61 ERA (3 ER in 10.1 IP) and .162 BAA ... 7/29 at PNS: Fanned 12 batters over 5.0 IP (3 H, 1 ER, 1 HR, 2 BB) for his first Double-A win ... 9/10 vs. MTG: Tossed 6.1 one-hit innings (0 R, 1 BB, 8 SO) for the victory.
- With Mississippi (Postseason): Made his first career playoff start on 9/22, Game 2 of the Double-A South Championship Series vs. Montgomery (ND, 4.1 IP, 3 H, 2 ER, 2 BB, 7 SO in 8-5 win).
- <u>Prospecting:</u> By season's end, was ranked the Braves' No. 12 prospect by MLB.com.

CAREER NOTES

2020: Was not on Atlanta's 60-man player pool, didn't pitch ... Ended the year ranked the Braves' No. 11 prospect by MLB.com.

2019: Made 22 starts between the Gulf Coast League Braves and Advanced-A Florida, going 3-8 with a 4.75 ERA, .265 BAA, and 1.37 WHIP ... Was 1-5 with a 6.49 ERA over his first 11 starts with the Fire Frogs before suffering a right rotator cuff strain on 6/3 ... Placed on Florida's injured list on 6/4 ... Joined the GCL Braves for a rehab assignment on 7/2 and went 0-1 with a 3.38 ERA, .111 BAA, and 0.50 WHIP in three starts ... Activated on 7/17 and finished strong, going 2-2 with a 2.98 ERA over his final eight starts with the Fire Frogs ... At season's end, was ranked the Braves' No. 15 prospect by MLB.com.

2018: Played his first full season with Class-A Rome, going 5-5 with a 3.96 ERA, .235 BAA, and 1.44 WHIP in 27 games (11 starts) ... Did not allow an earned run over his first six outings of the year, totaling 11.0 innings ... Named a South Atlantic League Midseason All-Star after posting a 3-0 record, 1.42 ERA, .174 BAA, 1.36 WHIP, and 44 strikeouts over 31.2 innings in 15 first-half relief outings ... Pitched 1.0 scoreless inning of relief for the South Division in the SAL All-Star Game on 6/19, striking out all three batters he faced ... Moved into the rotation in the second half of the season and went 1-5 with a 6.26 ERA in 11 starts.

2017: Made his professional debut with the Gulf Coast League Braves, going 0-3 with a 2.57 ERA, .208 BAA, and 1.00 WHIP in eight starts.

AWARDS & HONORS

South Atlantic League Midseason All-Star (2018).

TDANSACTIONS

Selected by the Atlanta Braves in the third round (80th overall) of the 2017 June draft out of Riverview High School (Riverview, FL).

AMATEUR

At Riverview High School, went 12-1 with a 0.81 ERA (9 ER in 78.0 IP) in 22 games.

MAJOR LEAGUE FIRSTS

Entering 2022, has not made his MLB debut.

SINGLE-GAME CAREER HIGHS

IP: 7.0 (2x, last: 8/22/19, FLA vs. TAM)

SO: 12 (7/29/21, MIS at PNS)

BB: 4 (3x, last: 8/4/21, MIS at BIR)

H: 9 (2x, last: 8/4/19, FLA at JUP)

ER: 8 (4/27/19, FLA at STL)

					CARE	ER PI	TCHING	STAT	3							
YEAR	CLUB	W-L	ERA	G	GS	CG	SHO	sv	IP	Н	R	ER	HR	ВВ	so	BAA
2017	GCL Braves (Rk)	0-3	2.57	8	8	0	0	0/0	14.0	11	6	4	0	3	10	.208
2018	Rome (A)	5-5	3.96	27	11	0	0	0/0	77.1	70	56	34	5	41	83	.235
2019	GCL Braves (Rk)	0-1	3.38	3	3	0	0	0/0	8.0	3	3	3	1	1	9	.111
	Florida (Adv-A)	3-7	4.87	19	19	1	0	0/0	98.0	105	56	53	6	36	82	.276
2021	Rome (Adv-A)	3-2	4.76	7	5	0	0	0/0	28.1	21	15	15	6	13	48	.204
	Mississippi (AA)	3-2	2.60	9	9	0	0	0/0	45.0	35	15	13	2	15	61	.212
Minor L	eague Totals:	14-20	4.06	73	55	1	0	0/0	270.2	245	151	122	20	109	293	.239

MICHAEL TONKIN



BATS: Right THROWS: Right HEIGHT: 6-7 WEIGHT: 214

BORN: 10/28/98 in Columbus, OH (Opening Day Age: 23)

PRO SEASON: 2nd MLB SERVICE TIME: 0.003

ACQUIRED: Selected by the Braves in the fourth round (126th overall) of the 2020 June draft

out of Clemson University (Clemson, SC).

2021 SEASON RECAP

- Indy Ball: Opened the year with the Long Island Ducks of the independent Atlantic League ... Went 2-1 with a 0.53 ERA (1 ER in 17.0 IP) and nine saves over 16 relief appearances ... Struck out 21 while walking five.
- <u>Mexican League:</u> Played for Tijuana, going 2-1 with a 2.00 ERA (2 ER in 9.0 IP) in six relief outings.
- Winter Ball: Pitched for Aguilas Cibaenas of the Dominican Winter League, going 1-0 with a 0.68 ERA (1 ER in 13.1 IP) over 13 relief appearances.
- Return to Affiliated Baseball: Signed by Atlanta on 1/11/22, his first affiliated contract since 8/19/19 (ARI).

TRIPLE-A CAREER

Has pitched for Rochester (2013-15, 2017) of the Minnesota Twins organization, Reno (2019) of the Arizona Diamondbacks organization, and San Antonio (2019) of the Milwaukee Brewers organization ... In 152 total games (all in relief), is 13-9 with a 2.81 ERA (57 ER in 182.1 IP), .224 BAA, and 43 saves (43-for-53).

CAREER NOTES

2020: Released by Arizona on 2/24 ... Pitched once for the Dominican Republic in the Caribbean Series (0-0, 67.50 ERA, 5 ER in 0.2 IP).

2019: Signed by Texas on 1/22 and invited to MLB Spring Training, but was released on 3/21 ... Signed by Milwaukee on 3/22 and opened the season with Triple-A San Antonio (3-0, 4.26 ERA in 14G) ... Released by the Brewers on 5/31 ... Signed with Long Island of the independent Atlantic League on 6/16 (3-2, 0.34 ERA, 7 saves in 21G) ... Signed by the Arizona Diamondbacks on 8/19 and joined Triple-A Reno (0-0, 7.71 ERA in 5G).

2018: In his lone season with the Hokkaido Nippon Ham Fighters of the Japan Pacific League, went 4-4 with a 3.71 ERA, 12 saves, and 20 holds in 53 relief appearances ... Ranked among JPL leaders in saves (8th) and holds (9th) ... Went 12-for-18 in save chances ... Over his first 43 outings through 8/17, had a 1.93 ERA (9 ER in 42.0 IP).

2017: Was a member of the Minnesota Twins Opening Day roster for the third straight year, but was designated for assignment on 5/6 after posting a 6.55 ERA (8 ER in 11.0 IP) in nine games ... Rejoined the Twins in September and had a 3.60 ERA (4 ER in 10.0 IP) over his final seven outings ... Also made 31 appearances with Triple-A Rochester, posting a 1.73 ERA ... Had a 0.91 ERA (3 ER in 29.2 IP) in his final 23 games with the Red Wings from 6/18-8/31.

2016: Set MLB career highs in games (65), innings (71.2), and strikeouts (80) in his lone full season on a big-league roster with Minnesota ... Ranked among Twins staff leaders in games (2nd) and strikeouts (5th) ... Allowed 14 of 41 inherited runners (34.1%) to score.

2015: Spent five stints with the Twins, posting a 3.47 ERA and 1.29 WHIP in 26 MLB games ... Ended the season riding a 10.2-inning scoreless streak ... With Rochester, tied for the team lead with 14 saves, going 2-1 with a 1.10 ERA and .174 BAA in 33 appearances.

2014: Made the Twins' Opening Day roster and spent three stints in Minnesota overall, producing a 4.74 ERA in 25 outings ... Also made 39 appearances with Rochester, going 3-4 with a 2.80 ERA and 10 saves ... Led the Red Wings' staff in saves and ranked third in appearances ... Ended the season ranked the Twins' No. 15 prospect by *Baseball America*.

2013: Made his Double-A, Triple-A, and Major League debuts in a memorable season ... In 52 outings between New Britain and Rochester, went 2-4 with a 3.47 ERA (22 ER in 57.0 IP), .240 BAA, and career-high 21 saves (21-for-25) ... The 21 saves led all Twins minor leaguers, and his 14 saves with Rochester were a team high ... Recalled by Minnesota on 7/11, replacing former Stripers reliever Caleb Thielbar (Bereavement List) ... Debuted on 7/11 at Tampa Bay (1.1 IP, 0 H, 0 R, 1 SO) ... In nine total outings with the Twins, posted a 0.79 ERA (1 ER in 11.1 IP) ... At season's end, named the reliever on MiLB.com's Twins Organization All-Star Team.

2012: In a breakout season, combined to go 4-1 with a 2.08 ERA (16 ER in 69.1 IP), .209 BAA, and 12 saves (12-for-16) between Class-A Beloit and Advanced-A Fort Myers ... Named a Midwest League Midseason All-Star with Beloit (3-0, 1.38 ERA, 6 saves in 22G) ... Promoted to Fort Myers on 6/20 and was named the Twins MiLB Pitcher of the Week on 6/15 ... Named the reliever on MiLB.com's Twins Organization All-Star Team ... Following the season, pitched for Peoria of the Arizona Fall League and was selected to the "Rising Stars Game" ... Went 1-0 with a 2.45 ERA (4 ER in 14.2 IP) over 10 AFL outings ... Added to the Twins' 40-man roster in November.

2011: Spent the entire year with Beloit, tying for the team lead in appearances (48) and going 4-3 with a 3.87 ERA and two saves (2-for-5) ... Made three spot starts, the final starts of his career (1-0, 3.27 ERA, 4 ER in 11.0 IP).

2010: Between Rookie-level Elizabethton and Class-A Beloit, went 4-6 with a 3.40 ERA (34 ER in 90.0 IP), .263 BAA, and one save (1-for-1) in 23 games (12 starts) ... Started the year at Beloit, transferred to Elizabethton on 7/19 ... Pitched twice during the Appalachian League Playoffs, going 1-0 with a 2.45 ERA (1 ER in 3.2 IP) and .083 BAA.

2009: Entering the season, was ranked the Twins' No. 30 prospect by *Baseball America* ... Spent the entire year with the Gulf Coast League Twins, going 3-4 with a 3.62 ERA and .258 BAA in 11 games (9 starts) ... Ranked second in the GCL in strikeouts (60).

2008: Made his professional debut with the GCL Twins, going 0-1 with a 3.27 ERA and .244 BAA in six games (1 start) ... Pitched once during the GCL Playoffs, going 0-0 with an 11.57 ERA (3 ER in 2.1 IP).

AWARDS & HONORS

Midwest League Midseason All-Star (2012) ... Arizona Fall League Rising Stars Game (2012) ... MiLB.com Minnesota Twins Organization All-Star (2012, 2013).

TRANSACTIONS

Selected by the Minnesota Twins in the 30th round of the 2008 June draft out of Palmdale High School (Palmdale, CA) ... Signed by the Texas Rangers as a minor league free agent (1/22/19) ... Signed by the Milwaukee Brewers as a minor league free agent (3/22/19) ... Signed by the Long Island Ducks of the independent Atlantic Association (6/18/19) ... Signed by the Arizona Diamondbacks as a minor league free agent (8/19/19) ... Re-signed with the Long Island Ducks (3/31/21) ... Signed by the Atlanta Braves as a minor league free agent (1/11/22).

NAIOR LEAGUE FIRSTS

GAME:

7/11/13, MIN at TB (1.1 IP, 0 H, 0 R, 0 BB, 1 SO)

STRIKEOUT:

7/11/13, MIN at TB (Evan Longoria, first batter faced)

WIN:

4/17/16, MIN vs. LAA (2.0 IP, 0 H, 0 R in 3-2 win)

SINGLE-GAME CAREER HIGHS (AFFILIATED)

IP: 7.0 (3x, last: 6/10/10, BEL vs. DAY)SO: 15 (7/16/09, GCL TWI vs. GCL RSX)

BB: 5 (6/13/10, BEL vs. BG)

H: 10 (7/25/09, GCL TWI at GCL RDS) **ER:** 6 (7/25/09, GCL TWI at GCL RDS)

					CARE	FR PI	TCHIN	G STAT	S							
YEAR	CLUB	W-L	ERA	G	GS	CG	sно	sv	IP	н	R	ER	HR	вв	so	BAA
2008	GCL Twins (Rk)	0-1	3.27	6	1	0	0	0/1	11.0	10	4	4	0	3	8	.244
2009	GCL Twins (Rk)	3-4	3.62	11	9	0	0	0/0	54.2	55	30	22	2	9	60	.258
2010	Elizabethton (Rk)	1-0	1.08	10	0	0	0	1/1	25.0	18	6	3	1	4	26	.196
	Beloit (A)	3-6	4.29	13	12	0	0	0/0	65.0	76	43	31	7	18	40	.287
2011	Beloit (A)	4-3	3.87	48	3	0	0	2/5	76.2	82	41	33	3	24	69	.271
2012	Beloit (A)	3-0	1.38	22	0	0	0	6/9	39.0	29	8	6	1	9	53	.206
	Fort Myers (Adv-A)	1-1	2.97	22	0	0	0	6/7	30.1	24	12	10	2	11	44	.212
2013	New Britain (AA)	1-2	2.22	22	0	0	0	7/10	24.1	21	10	6	0	9	30	.219
	Rochester (AAA)	1-2	4.41	30	0	0	0	14/15	32.2	33	18	16	3	8	36	.256
	MINNESOTA (MLB)	0-0	0.79	9	0	0	0	0/0	11.1	9	6	1	0	3	10	.205
2014	Rochester (AAA)	3-4	2.80	39	0	0	0	10/12	45.0	41	18	14	2	12	46	.246
	MINNESOTA (MLB)	0-0	4.74	25	0	0	0	0/0	19.0	23	13	10	2	6	16	.307
2015	Rochester (AAA)	2-1	1.10	33	0	0	0	14/17	41.0	25	5	5	2	5	46	.174
	MINNESOTA (MLB)	0-0	3.47	26	0	0	0	0/0	23.1	21	9	9	4	9	19	.239
2016	MINNESOTA (MLB)	3-2	5.02	65	0	0	0	0/2	71.2	80	46	40	13	24	80	.280
2017	Rochester (AAA)	4-2	1.73	31	0	0	0	5/7	41.2	31	8	8	1	13	61	.205
2018	Nippon Ham (JPL)	4-4	3.63	54	0	0	0	12	51.0	45	24	21	2	24	33	
	MINNESOTA (MLB)	0-1	5.14	16	0	0	0	0/0	21.0	22	15	12	6	12	24	.265
	San Antonio (AAA)	3-0	4.26	14	0	0	0	0/1	12.2	9	7	6	4	9	14	.200
2019	Long Island (IND)	3-2	0.34	21	0	0	0	7	26.2	10	4	1	0	9	31	
	Reno (AAA)	0-0	7.71	5	0	0	0	0/1	9.1	12	10	8	2	5	11	.308
2021	Long Island (IND)	2-1	0.53	16	0	0	0	9	17.0	9	4	1	0	5	21	
	Tijuana (MEX)	2-1	2.00	6	0	0	0	0	9.0	6	2	2	2	3	13	
Minor L	eague Totals:	29-26	3.05	306	25	0	0	65/86	508.1	466	220	172	30	139	544	.240
Major L	eague Totals:	3-3	4.43	141	0	0	0	0/2	146.1	155	89	72	25	54	149	.269
Foreign	League Totals:	7-5	3.48	74	0	0	0	12	75.0	65	32	29	4	31	63	
Indeper	ndent League Totals:	5-3	0.41	37	0	0	0	16	43.2	19	8	2	0	14	52	

TOUKI TOUSSAINT

40-MAN ROSTER



BATS: Right THROWS: Right HEIGHT: 6-3 WEIGHT: 215

BORN: 6/20/96 in Pembroke Pines, FL (Opening Day Age: 25)

PRO SEASON: 9th MLB SERVICE TIME: 2.065

ACQUIRED: Via trade with the Arizona Diamondbacks along with RHP Bronson Arroyo in

exchange for 3B Phil Gosselin on 6/20/15.

2021 SEASON RECAP

- With Gwinnett: Joined Stripers for two separate stints ... 6/26-7/13: While on the Braves' 60-day injured list (right shoulder strain), made four rehab starts, going 2-1 with a 4.32 ERA (8 ER in 16.2 IP), 1.26 WHIP, and .175 BAA (10 H, 11 BB, 25 SO) ... 7/8-G1 vs. NAS: Struck out season-high 11 batters over 6.0 scoreless IP (2 H, 1 BB) for the win in 7-2 victory ... 9/26-10/1: Optioned to Gwinnett on 9/26 and went 0-0 with a 0.00 ERA (0 ER in 4.0 IP) and .167 BAA (2 H, 1 BB, 3 SO) over three relief appearances.
- In MiLB: Also made rehab starts with Advanced-A Rome (6/15 vs. Bowling Green) and Double-A Mississippi (6/20 vs. Birmingham) ... Overall in nine MiLB games (6 starts), was 2-1 with a 3.62 ERA (11 ER in 27.1 IP), 1.06 WHIP, and .156 BAA.
- With Atlanta: In 11 games (10 starts), went 3-3 with a 4.50 ERA (25 ER in 50.0 IP) ... 7/20 vs. SD: In his first start back from the injured list, got the win with 6.2 IP (3 H, 1 R, 1 ER, 2 BB, 5 SO) in a 2-1 triumph ... 7/25 at PHI: Had his best MLB start of the year, striking out 10 over 7.0 IP (5 H, 1 ER, 0 BB) despite taking the loss a Atlanta fell 2-1 ... August: In five games (4 starts), went 2-0 with a 2.74 ERA (7 ER in 23.0 IP) and .207 BAA ... 9/22: Placed on the Bereavement List.

GWINNETT CAREER

Since 2018, is 8-7 with a 3.98 ERA (49 ER in 110.2 IP), 1.40 WHIP, and .237 BAA in 25 games (22 starts) for the Stripers ... Also pitched at Coolray Field as a member of the Braves' Alternate Training Site in 2020.

CAREER NOTES

2020: Recalled by Atlanta from the Alternate Training Site twice (7/23-8/24, 9/14), went 0-2 with an 8.88 ERA in seven games (5 starts) across the two stints ... On 8/6 vs. Toronto, set MLB career highs in innings (6.2) and strikeouts (9) in his lone quality start of the year, a no-decision (4 H, 3 ER) in the Braves' 4-3 victory.

2019: In four stints with Atlanta (4/13-4/20, 5/3, 5/15-7/18, 9/13-10/2), went 4-0 with a 5.62 ERA in 24 games (1 start)... Also spent four stints with Triple-A Gwinnett, going 1-6 with a 7.49 ERA in 10 starts ... In his season debut with Atlanta on 4/13 vs. the New York Mets, tossed 6.0 innings in relief (4 H, 1 R, 0 ER, 2 BB, 7 SO) for the win in an 11-7 victory ... In seven relief outings with Atlanta in May, went 1-0 with a 1.72 ERA, .151 BAA, and 0.96 WHIP ... Was on the Stripers' roster for the Governors' Cup Semifinals, but did not pitch against Columbus.

2018: Received the Phil Niekro Award for Braves' Minor League Pitcher of the Year, going 9-6 with a 2.38 ERA, .202 BAA, 1.13 WHIP, and 163 strikeouts over 24 starts between Mississippi and Gwinnett ... Named Braves' 2018 Minor League Pitcher of the Year by MLBPipeline.com ... His 163 strikeouts led all Braves' MiLB pitchers and ranked T-8th in MiLB ... Also ranked among Braves' organization top five (min. 100.0 IP) in ERA (1st, 2.38), WHIP (1st, 1.13), SO/9.0 IP ratio (1st, 10.80), fewest hits/9.0 IP ratio (2nd,

6.7), wins (T-2nd, 9), innings (4th, 136.1), SO/BB ratio (4th, 3.08) and starts (T-4th, 24) ... Ranked second in MiLB in ERA from 6/1-9/3 with a 1.33 mark over 13 starts ... Named Mississippi's June Pitcher of the Month (2-1, 1.17 ERA, .182 BAA, 35 SO in 5 starts) ... Selected to the Southern League All-Star Game and pitched for the South Division on 6/19, throwing 1.0 scoreless inning (0 H, 0 BB, 2 SO) in relief ... Batted .333 (3 2B, 4 R, 6 RBI, .357 OBP, .444 SLG, .802 OPS) in 14 games with the M-Braves ... Through 7/3, he ranked among Southern League pitching leaders in strikeouts (1st, 107), starts (T-2nd, 16), BAA (3rd, .208), SO/9.0 IP ratio (3rd, 11.20), ERA (5th, 2.93), WHIP (6th, 1.19), innings (7th, 86.0) and GO/AO ratio (7th, 1.26) ... Promoted to Gwinnett on 7/4 and went 5-0 with a 1.43 ERA and a .193 BAA in eight starts ... His 1.43 ERA ranked second in the International League from 7/5-9/3, trailing only Kyle McGowin of Syracuse (1.20 ERA in 8 games) ... Won in his Triple-A debut on 7/5 vs. Norfolk, firing 6.2 innings (5 H, 1 R, 1 ER, 3 BB, 5 SO) in a 4-3 Stripers' victory ... Selected to the 2018 MLB All-Star Futures Game on 7/15 in Washington, DC, represented Haiti and pitched 1.0 inning (1 H, 1 ER, 0 BB, 1 SO) for the World Team ... Named IL Pitcher of the Week for 8/20-8/26 (1-0, 0.00 ERA, .125 BAA, 8 SO in 1 start) ... Named Gwinnett's August Pitcher of the Month by Atlanta (3-0, 1.08 ERA, .205 BAA, 32 SO in 4 starts) ... Allowed one run or less in six of his eight starts with the Stripers, going 5-0 with a 0.70 ERA in those outings ... Had his contract selected by Atlanta on 8/13 and made his MLB debut in a day/night doubleheader vs. Miami (win, 6.0 IP, 2 H, 1 R, 1 ER, 1 HB, 2 BB, 4 SO in 9-1 victory) ... Returned to Gwinnett on 8/14, recalled by Atlanta on 9/1 and appeared six times in September, going 1-1 with a 4.70 ERA and .200 BAA ... Included on Atlanta's NLDS roster and pitched twice in relief, going 1-0 with a 0.00 ERA and .111 BAA ... Earned the win in Game 3 vs. the Los Angeles Dodgers at SunTrust Park, working 1.0 inning (1 H, 0 R, 2 BB, 0 SO) in the Braves' 6-5 triumph.

2017: Named Advanced-A Florida's Pitcher of the Year by Atlanta despite going 3-9 with a 5.04 ERA in 19 starts ... Went 6-13 with a 4.53 ERA in 26 starts between Florida and Mississippi ... Ranked among Braves MiLB leaders with career highs in strikeouts (1st, 167), starts (T-2nd, 26) and innings pitched (3rd, 145) ... Also led the organization in losses (13) ... Named Florida's Pitcher of the Month for July by Atlanta (1-0, 2.42 ERA, .208 BAA in 4 starts) ... Ranked fourth in the Florida State League with 123 strikeouts despite being called up to Mississippi on 7/31 ... Went 3-4 with a 3.18 ERA and .207 BAA in seven starts with Mississippi ... Fired 7.0 scoreless innings in a win on 8/19 vs. Pensacola (2 H, 2 BB, 9 SO) ... Named Southern League Player of the Week on 8/20 ... Pitched for the Peoria Javelinas of the Arizona Fall League (1-1, 10.38 ERA in 8G).

2016: Played his first full season in the Atlanta organization with Class-A Rome and went 4-8 with a 3.88 ERA and 128 strikeouts over 27 games (24 starts) ... Ended the season in the Top 10 among Atlanta farmhands (min. 75.0 IP) in strikeouts (6th, 128), innings (9th, 132.1) and ERA (10th, 3.88) ... Allowed opponents to bat just .217 against him Made one start for Rome in the postseason (9/13 vs. Lakewood), tossing a career high-tying 8.0 innings (4 H, 0 BB, 6 SO).

2015: Acquired by the Braves in a June trade with Arizona and went 3-5 with a 5.73 ERA in 10 starts for Rome after joining the organization ... Combined to post a 5-7 record and a 4.83 ERA in 17 starts between Rome and Class-A Kane County in the Diamondbacks' system.

AWARDS & HONORS

Advanced-A Florida Pitcher of the Year (2017) ... Southern League Pitcher of the Week (8/20/17) ... Arizona Fall League Rising Stars Game (2017) ... Southern League Midseason All-Star (2018) ... MLB All-Star Futures Game World Team (2018) ... International League Pitcher of the Week (8/26/18) ... Atlanta Braves Minor League Pitcher of the Year (2018) ... MLBPipeline.com Braves Minor League Pitcher of the Year (2018) ... MiLB.com Braves Organization All-Star (2018) ... Baseball America Minor League All-Star (2018) ...

TRANSACTIONS

Selected by the Arizona Diamondbacks in the first round (16th overall) of the 2014 June draft out of Coral Springs Cristian Academy (Coral Springs, FL) ... Traded by the Diamondbacks to the Atlanta Braves along with RHP Bronson Arroyo in exchange for 3B Phil Gosselin (6/20/15).

MAJOR LEAGUE FIRSTS

GAME:

8/13/18, ATL vs. MIA (win, 6.0 IP, 2 H, 1 ER, 4 SO)

STRIKEOUT:

8/13/18, ATL vs. MIA (Yadiel Rivera)

WIN:

8/13/18, ATL vs. MIA (6.0 IP, 2 H, 1 R, 4 SO in 9-1 win)

SINGLE-GAME CAREER HIGHS

IP: 8.0 (3x, last: 7/25/18, GWN at LHV)
SO: 11 (4x, last: 7/8/21, GWN vs. NAS)

BB: 7 (8/24/17, MIS at CHAT)
H: 11 (4/26/19, GWN vs. TOL)
ER: 9 (7/26/15, ROM at ASH)

					CARE	ER PI	<u>TCHING</u>	STAT	S							
YEAR	CLUB	W-L	ERA	G	GS	CG	SHO	sv	IP	Н	R	ER	HR	ВВ	so	BAA
2014	AZL D-backs (Rk)	1-1	4.80	7	5	0	0	0/0	15.0	14	12	8	0	12	17	.237
	Missoula (Rk)	1-3	12.51	5	5	0	0	0/0	13.2	24	22	19	5	6	15	.381
2015	Kane County (A)	2-2	3.69	7	7	0	0	0/0	39.0	31	19	16	4	15	29	.218
	Rome (A)	3-5	5.73	10	10	1	1	0/0	48.2	40	33	31	6	33	38	.229
2016	Rome (A)	4-8	3.88	27	24	0	0	0/0	132.1	105	66	57	13	71	128	.217
2017	Florida (Adv-A)	3-9	5.04	19	19	0	0	0/0	105.1	101	61	59	8	42	123	.245
	Mississippi (AA)	3-4	3.18	7	7	1	0	0/0	39.2	30	19	14	3	22	44	.207
2018	Mississippi (AA)	4-6	2.93	16	16	0	0	0/0	86.0	66	36	28	7	36	107	.208
	Gwinnett (AAA)	5-0	1.43	8	8	0	0	0/0	50.1	35	10	8	0	17	56	.193
	ATLANTA (MLB)	2-1	4.03	7	5	0	0	0/0	29.0	18	13	13	1	21	32	.182
2019	Gwinnett (AAA)	1-6	7.49	10	10	0	0	0/0	39.2	51	34	33	5	28	44	.313
	ATLANTA (MLB)	4-0	5.62	24	1	0	0	0/1	41.2	44	28	26	5	26	45	.270
2020	ATLANTA (MLB)	0-2	8.88	7	5	0	0	0/0	24.1	27	28	24	7	16	30	.276
2021	Rome (Adv-A)	0-0	3.00	1	1	0	0	0/0	3.0	1	1	1	1	1	2	.111
	Mississippi (AA)	0-0	4.91	1	1	0	0	0/0	3.2	1	2	2	0	2	4	.083
	Gwinnett (AAA)	2-1	3.48	7	4	0	0	0/0	20.2	12	8	8	1	12	28	.174
	ATLANTA (MLB)	3-3	4.50	11	10	0	0	0/0	50.0	43	28	25	11	22	48	.234
Minor L	eague Totals:	29-45	4.28	125	117	2	1	0/0	597.0	511	323	284	53	297	635	.229
Major L	eague Totals:	9-6	5.46	49	21	0	0	0/1	145.0	132	97	88	24	85	155	.243

CHADWICK TROMP

40-MAN ROSTER



BATS: Right THROWS: Right HEIGHT: 5-9 WEIGHT: 212

BORN: 3/21/95 in Oranjestad, Aruba (Opening Day Age: 26)

PRO SEASON: 10th MLB SERVICE TIME: 1.031

ACQUIRED: Claimed by the Braves off waivers from the San Francisco Giants on 9/21/21.

2021 SEASON RECAP

- With San Francisco: In four stints with Giants (4/18, 6/1-6/11, 7/5-7/18, 8/26), hit. 222 (4-for-18, 1 HR, 2 RBI) in nine games ... Also played 55 games with Triple-A Sacramento, batting .224 (43-for-192, 12 2B, 6 HR, 23 R, 24 RBI) ... Designated for assignment on 9/18 ... Claimed by Atlanta off waivers on 9/21.
- With Gwinnett: Assigned to Gwinnett on 9/21 and made his Braves organization debut with the Stripers, starting five games at catcher ... 9/23 at DUR: Made his Gwinnett debut, going 1-for-3 ... 10/3 vs. JAX: In the season finale, broke up Daniel Castano's no-hit bid with none out in the 8th (1-for-3).

TRIPLE-A CAREER

Entering 2022, has played 140 Triple-A games over parts of four seasons, batting .250 (116-for-464, 23 2B, 2 3B, 15 HR, 58 R, 60 RBI, 2 SB, .717 OPS) ... Played in one game for Triple-A Louisville in 2015, didn't return to the level until 2018 ... Returned to Louisville in 2019 ... Saw time with both Sacramento and Gwinnett in 2021.

CAREER NOTES

2020: Made his Major League debut with San Francisco, batting .213 in 24 games ... Started 19 games, all at catcher ... Had his contract selected from the Alternate Training Site on 7/28 and became the sixth player born in Aruba to make the Majors, joining Xander Bogaerts (2013-current), Radhames Dykhoff (1998), Gene Kingslae (1996-2003), Calvin Maduro (1996-20020, and Sidney Ponson (1998-2009) ... Started at catcher on 7/29 vs. San Diego, his MLB debut ... Hit the first two homers of his MLB career in consecutive games on 8/2 vs. Texas and 8/3 at Colorado ... Placed on the 10-day injured list on 9/22 (right shoulder strain).

2019: Hit a career-high nine home runs over 42 games between the AZL Reds and Triple-A Louisville, batting .280 with 37 RBI and a .965 OPS ... Blasted seven of his nine homers with Louisville, batting .286 with 21 RBI and a .999 OPS in 26 games.

2018: Played a career-high 78 games with Double-A Pensacola and Triple-A Louisville, batting .259 (67-for-259, 13 2B, 1 3B, 2 HR, 29 R, 24 RBI, 2 SB).

MISC

Played for Scottsdale of the Arizona Fall League in 2017, batting .316 (12-for-38, 1 2B, 1 HR, 4 RBI) in 10 games ... Was a member of Aruba's National Team from 2003-12 ... His hometown of Oranjestad is the capital of Aruba.

TRANSACTIONS

Signed by the Cincinnati Reds as a non-drafted free agent (1/24/13) ... Signed by the San Francisco Giants as a minor league free agent (1/6/20) ... Re-signed by San Francisco to an MLB deal (12/9/20) ... Claimed by the Atlanta Braves off waivers from San Francisco (9/21/21).

MAJOR LEAGUE FIRSTS

GAME:

7/29/20, SF vs. SD (0-for-4, 3 SO)

HIT:

7/31/20, SF vs. TEX (single off LHP Mike Minor)

HOME RUN:

8/2/20, SF vs. TEX (2-run off RHP Jesse Chavez)

SINGLE-GAME CAREER HIGHS

H: 4 (6/10/17, DBT vs. PMB)

HR: 2 (3x, last: 6/27/21, SAC vs. RNO)

RBI: 5 (6/25/19, AZL Reds vs. AZL Athletics Gold)

R: 3 (2x, last: 6/27/21, SAC vs. RNO) SB: 1 (4x, last: 7/22/18, LOU at SYR)

				(AREE	R HITTI	NG STA	ATS							
YEAR	CLUB	AVG	G	AB	R	Н	2B	3B	HR	RBI	ВВ	so	SB	ОВР	SLG
2013	AZL Reds (Rk)	.167	9	24	2	4	0	0	0	2	0	4	0	.200	.167
2014	AZL Reds (Rk)	.323	25	93	14	30	8	0	3	13	3	16	0	.354	.505
	Dayton (A)	.231	5	13	1	3	0	0	0	0	1	3	0	.286	.231
2015	Dayton (A)	.293	24	82	7	24	8	0	0	6	5	15	0	.348	.390
	Louisville (AAA)	.500	1	4	0	2	1	0	0	1	0	0	0	.500	.750
2016	Daytona (Adv-A)	.215	73	261	29	56	12	0	8	38	11	55	1	.249	.352
2017	Daytona (Adv-A)	.311	33	119	11	37	9	0	1	24	8	23	0	.351	.412
	Pensacola (AA)	.204	36	113	6	23	4	0	0	10	14	15	1	.302	.239
2018	Pensacola (AA)	.247	25	85	9	21	5	0	0	10	12	18	0	.340	.306
	Louisville (AAA)	.264	53	174	20	46	8	1	2	14	15	24	2	.333	.356
2019	AZL Reds (Rk)	.271	16	48	10	13	5	0	2	16	11	10	0	.410	.500
	Louisville (AAA)	.286	26	77	15	22	2	1	7	21	11	25	0	.389	.610
2020	SAN FRANCISCO (MLB)	.213	24	61	11	13	1	0	4	10	1	20	0	.219	.426
2021	Sacramento (AAA)	.224	55	192	23	43	12	0	6	24	10	47	0	.265	.380
	SAN FRANCISCO (MLB)	.222	9	18	1	4	0	0	1	2	0	4	0	.222	.389
	Gwinnett (AAA)	.176	5	17	0	3	0	0	0	0	0	5	0	.176	.176
	eague Totals:	.251	386	1302	147	327	74	2	29	179	101	260	4	.311	.378
Major L	eague Totals:	.215	33	79	12	17	1	0	5	12	1	24	0	.220	.418

BATS: Right THROWS: Right WEIGHT: 200 **HEIGHT**: 6-0

BORN: 9/9/92 in Valencia, CA (Opening Day Age: 29)

PRO SEASON: 10th MLB SERVICE TIME: 4.057

ACQUIRED: Signed by the Braves as a minor league free agent on 3/18/22.

2021 SEASON RECAP

- With Baltimore: Slashed .201/.250/.290 in two stints with the Orioles ... Batted .087 (2-for-23) in the month of April (8G) ... Optioned to Alternate Training Site on 4/9 and recalled on 4/27 ... Placed on the bereavement list from 6/4-6/8 ... 6/8 vs. NYM: Doubled twice in a 10-3 win (2-for-4, 1 R, 3 RBI), his only Major League multidouble game ... 7/21-7/23: Hit three home runs in two games, a solo shot on 7/21 at Tampa Bay, and two more solo home runs on 7/23 vs. Washington ... Designated for assignment on 8/5 and sent to Triple-A Norfolk ... Re-added to the 40-man roster and recalled on 9/14 ... Slashed .227/.246/.318 in 19 games after recall ... Elected free agency on 10/25.
- With Norfolk: Hit .323 (10-for-31) in his first eight games from 8/11-22 ... Had three multi-hit games in that span, including a three-hit game on 8/22 at Charlotte ... 9/12 at DUR: Hit go-ahead pinch-hit two-run home run in 10th inning of 7-6 loss, his final at-bat with the Tides.

CAREER NOTES

2020: Appeared in 52 games for Baltimore ... Made the Opening Day roster for the second time in his career (2018) ... Started 38 games at five different positions: shortstop (15), second base (8), first base (8), third base (4), and left field (3) ... Had a hit in five straight games from 8/18-22, tying a career high ... Homered in three straight games for the first time in his MLB career from 8/20-22 vs. Boston ... On 9/1 vs. the New York Mets, had his first four-hit game (4-for-4, 2B, 2 R, RBI) ... Hit .323 (21-for-65) in the month of September (22G) ... Hit seven of his eight home runs in the 7th inning or later, tied for the most in the Majors.

2019: Appeared in 40 games for Colorado over four separate stints, batting .190 with seven extra base hits ... Appeared in at least one game at all four infield spots while with the Rockies ... Hit a pinch-hit home run on 6/28 vs. the Los Angeles Dodgers, snapping a career-long 0-for-30 hitless streak; the second-longest hitless streak in Rockies history ... Recorded two hits in the same inning (pinch-hit home run and a single) for the first time in his career on 6/28 vs. the Dodgers ... Recorded back-to-back multi-hit games on 6/28-29 for the first time in his career ... Hit his first Major League triple on 9/13 vs. San Francisco; was also his third career game with a multi-extra-base-hit game (double and triple) ... Recorded a pinch-hit double in the 8th inning on 9/17 vs. the New York Mets, snapping the Rockies' 0-for-24 hitless streak in pinch hit situations ... Appeared in 84 games for Triple-A Albuquerque, hitting .320 with 26 doubles, a career-high 22 home runs, 60 runs scored, and 75 RBI ... Named a Pacific Coast League Midseason All-Star after posting 1.033 OPS in 199 first-half plate appearances ... Claimed off waivers three times in the offseason (Orioles, Diamondbacks, Orioles).

2018: Made his first career Opening Day roster with the Rockies ... Hit .156 in 68 games across four different stints with Colorado ... Started games at first base (11), second base (10), third base (3), and shortstop (1) ... The Rockies went 17-8 in his starts, including winning each of his last 11 starts of the season ... Made the National League Wild Card Game roster against the Chicago Cubs, pinch-hitting in the 10th inning and striking out ... Appeared in 37 games for Triple-A Albuquerque, hitting .216.

2017: Recalled from Triple-A Albuquerque on 4/18 and remained with Colorado for the rest of the season ... Appeared in 110 games, hitting .258 with a career-high 13 home runs and 40 RBI ... Led the Majors in pinch-hit RBI (16), runs (12), extra-base hits (12), and doubles (8), while finishing tied for the MLB lead in pinch-hit home runs (4) ... Hit .328 (19-for-58) in 66 pinch-hit appearances ... His 16 pinch-hit RBI were the most by a rookie since the 1958 season ... His 12 extra-base hits as a pinch-hitter were tied for the most in Rockies history (John Vander Wal in 1995 and Greg Norton in 2003) ... Hit a pinch-hit grand slam on 9/16 vs. San Diego, his first career grand slam; was the 11th pinch-hit grand slam in Rockies history ... Hit home runs in consecutive pinch-hit appearances on 7/23 vs. Pittsburgh and 7/24 at St. Louis; the second Rockies player to accomplish this feat in club history (Mark Sweeney in August 2004).

2016: Played the entire season in the minors, splitting time between Double-A Hartford and Triple-A Albuquerque ... Hit a combined .257 (139-for-541) with 41 doubles, four triples, 14 home runs, 74 runs scored, and 80 RBI in 136 games across both levels ... Selected as an Eastern League Mid-Season All-Star ... Named a Colorado Rockies Organization All-Star by MiLB.com ... Ranked among EL leaders in runs (T-9th, 66) and doubles (4th, 33) ... Had his contract selected from Triple-A Albuquerque on 9/6 and made his Major League debut later that night vs. San Francisco as a pinch-runner ... Recorded his first MLB hit in his first career plate appearance on 9/8 vs. San Diego, a double off of LHP Keith Hessler ... Hit his first career home run on 9/24 at the Los Angeles Dodgers, a solo homer off RHP Jesse Chavez.

2015: Spent the entire season with Double-A New Britain ... Played in 124 games for the Rock Cats, hitting .235 with 25 doubles, five triples, eight home runs, 57 runs scored, and 57 RBI ... Made starts at three different positions (SS, 2B, 3B), including his first professional start at third base.

2014: Split the season between Class-A Asheville and Advanced-A Modesto ... Appeared in a combined 120 games, hitting .299 (137-for-458) with 26 doubles, six triples, 12 home runs, 71 runs scored, and 70 RBI ... Safely hit in 22 straight games from 4/8-5/7, batting .370 (30-for-81) over that span ... Slashed .370/.407/.575 for Asheville before being promoted on 5/19.

2013: : Made his professional debut for Short-Season A Tri-City on 7/8 at Boise ... Made 29 starts at shortstop and 12 starts at second base for the Dust Devils ... Hit his first professional home run on 7/24 at Everett.

TRIPLE-A CAREER

Entering 2022, has logged 182 career Triple-A games over parts of five seasons with Albuquerque (COL, 2016-19) and Norfolk (BAL, 2021) ... Batting .269 (195-for-724, 41 2B, 4 3B, 34 HR, 96 R, 126 RBI, 8 SB, .785 OPS) ... Was a Pacific Coast League Midseason All-Star in 2019.

AWARDS & HONORS

Eastern League Midseason All-Star (2016) ... MiLB.com Colorado Rockies Organization All-Star (2016) ... Pacific Coast League Midseason All-Star (2019).

TRANSACTIONS

Selected by the Colorado Rockies in the ninth round of the 2013 June draft out of UCLA ... Claimed by the Baltimore Orioles off waivers from the Rockies (10/30/19) ... Claimed by the Arizona Diamondbacks off waivers from the Orioles (1/16/20) ... Claimed by the Orioles off waivers from the Diamondbacks (1/30/20) ... Signed by the Atlanta Braves as a minor league free agent (3/18/22).

MAJOR LEAGUE FIRSTS

GAME:

9/6/16, SF vs. COL (PR, 0-0)

HIT:

9/8/16, COL at SD (double off Keith Hessler)

HOME RUN:

9/24/16, COL at LAD (solo off Jesse Chavez)

SINGLE-GAME CAREER HIGHS

H: 5 (7/14/19, ABQ at ELP)

HR: 2 (7x, last: 7/23/21, BAL vs. WAS)

RBI: 7 (4/8/17, ABQ vs. SL)

R: 3 (9x, last: 8/22/21, NOR at CLT)

SB: 3 (5/15/14, ASH vs. LEX)

				_	_										
					4844	RHITT	NG STA	TS							
YEAR	CLUB	AVG	G	AB	R	н	2B	3B	HR	RBI	ВВ	so	SB	OBP	SLG
2013	Tri-City (SS-A)	.240	42	146	27	35	15	2	1	18	23	33	5	.345	.390
2014	Asheville (A)	.370	34	127	25	47	12	1	4	23	9	26	12	.407	.575
	Modesto (Adv-A)	.272	86	331	46	90	14	5	8	47	24	101	7	.321	.417
2015	New Britain (AA)	.235	124	469	56	110	25	5	8	57	29	118	19	.279	.360
2016	Hartford (AA)	.269	108	431	66	116	33	3	13	67	28	95	8	.314	.450
	Albuquerque (AAA)	.209	28	110	8	23	8	1	1	13	2	28	2	.226	.327
	COLORADO (MLB)	.263	13	19	3	5	1	0	1	2	0	8	0	.263	.474
2017	Albuquerque (AAA)	.267	11	45	6	12	2	1	1	11	4	11	0	.327	.422
	COLORADO (MLB)	.258	110	182	28	47	11	0	13	40	7	53	0	.284	.533
2018	Albuquerque (AAA)	.216	37	139	13	30	4	1	8	20	7	30	1	.252	.432
	COLORADO (MLB)	.156	68	122	8	19	5	0	2	5	9	30	0	.214	.246
2019	Albuquerque (AAA)	.320	84	350	60	112	26	1	22	75	27	90	5	.364	.589
	COLORADO (MLB)	.190	40	79	11	15	5	1	1	4	7	34	0	.256	.316
2020	BALTIMORE (MLB)	.277	52	141	24	39	4	0	8	16	8	34	0	.315	.475
2021	Norfolk (AAA)	.225	22	80	9	18	1	0	2	7	2	22	0	.244	.313
	BALTIMORE (MLB)	.201	91	259	17	52	8	0	5	25	16	76	1	.250	.290
Minor L	eague Totals:	.266	576	2228	316	593	140	20	68	338	155	554	59	.313	.439
Major L	eague Totals:	.221	374	802	91	177	34	1	30	92	47	235	1	.264	.378

NICK VINCENT

NON-ROSTER INVITEE



BATS: Right THROWS: Right HEIGHT: 5-10 WEIGHT: 185

BORN: 7/12/86 in Poway, CA (Opening Day Age: 35)

PRO SEASON: 15th MLB SERVICE TIME: 7.061

ACQUIRED: Signed by the Braves as a minor league free agent on 3/16/22.

2021 SEASON RECAP

- <u>Preseason:</u> Made eight relief appearances for the Texas Rangers during MLB Spring Training ... Assigned to the Alternate Training Site.
- With Round Rock: Opened the year with Triple-A Round Rock, where he posted a 4.11 ERA in 15 outings before being released on 6/22.
- With St. Paul: Signed by the Minnesota Twins to a minor league contract on 6/23 and joined Triple-A St. Paul... went 3-1 with a 4.55 ERA and six saves (6-for-10) in 24 games with the Saints.
- With Minnesota: Had his contract selected by the Twins on 8/10 ... Designated for assignment on 8/18 and outrighted on 8/20 ... Recalled back to the Majors on 9/17 and spent the remainder of the season on Minnesota's active roster ... Went 1-0 with a 0.71 ERA and .146 BAA in seven appearances for the Twins ... Six of his seven appearances were scoreless ... Five of his seven outings were at least 2.0 innings.
- Milestones: Recorded his 400th career MLB strikeout on 8/17 vs. Cleveland, fanned Daniel Johnson for the last out in the top of the 9th.
- <u>Stingy:</u> Held left-handed batters to a .067 average (1-for-15), while righties hit .192 (5-for-26) against him.

CAREER NOTES

2020: Spent most of the shortened season on the Miami Marlins' MLB roster, going 1-2 with a 4.43 ERA ... Matched a career high with three saves (also 2016 with Seattle), going 3-for-3 ... Opened the year with the San Francisco Giants, but didn't pitch in the Majors before being released on 6/26 ... Signed a minor league deal with Miami on 6/29 ... Began his Marlins tenure at the Alternate Training Site in Jupiter, FL ... Had his contract selected on 9/4 as the Marlins returned to play following a COVID-19 related layoff ... Was not on the Miami roster for the NL Wild Card round against the Chicago Cubs, but made his MLB Postseason debut with a scoreless appearance in Game 3 of the team's NLDS loss to Atlanta.

2019: Combined to go 1-4 with a 4.43 ERA (44.2 IP, 22 ER) over 32 games (1 start) between San Francisco and Philadelphia ... Made the Giants' Opening Day roster ... His lone start (2nd of career) came on 5/14 vs. Toronto (1.0 IP, 4 H, 3 ER) ... Placed on the 10-day Injured List on 5/29 with a right pectoralis strain ... At the time of his IL placement, his 30.2 relief innings ranked third-most in the National League ... Sent out on rehab outings but was released by San Francisco on 7/28 ... Signed a minor league contract with Philadelphia on 8/10 ... Posted a 1.46 ERA in 10 appearances for Triple-A Lehigh Valley before having his contract selected on 9/1 ... Made his Phillies debut on 9/2 at Cincinnati ... Ranked tied for second in the NL with 14 appearances in September, including 12 scoreless outings.

2018: Named to the Seattle Mariners' Opening Day roster and went 4-4 with a 3.99 ERA and a 1.15 WHIP in 62 games over his final season with the club ... Marked his third-straight season with 60-plus appearances ... According to Statcast, his fastball ranked in the 84th percentile in terms of spin rate despite having a velocity that ranked in the fifth-lowest percentile ... Had an average exit velocity of

84.9 mph, 11th lowest in the Majors (min. 160 batted ball events) ... Was on the 10-day Injured List from 5/27-6/22 with a strained right groin.

2017: Spent the entire season with Seattle, going 3-3 with a 3.20 ERA and 1.16 WHIP ... Set career highs in games (69), innings (64.2), and holds (29) ... Ranked second in MLB in holds behind Minnesota's Taylor Rogers (30) ... Led the Seattle bullpen in games and ERA and ranked second in innings ... Recorded 28.0 consecutive scoreless innings at home from 4/11-9/3 ... Was named the Mariners' Unsung Hero by the Seattle chapter of the BBWAA.

2016: Named to Seattle's Opening Day roster and went 4-4 with a 3.73 ERA and 1.13 WHIP in 60 appearances ... Acquired by Seattle from San Diego on 3/30 in exchange for a player to be named later ... Ranked second on the team in appearances and third in strikeouts (65) ... Was on the 15-day Injured List from 6/29-8/T with a mid-back strain, made one rehab start with Short-A Everett.

2015: Split the season between San Diego and Triple-A El Paso ... Went 0-1 with a 2.35 ERA and 1.52 WHIP in 26 games for the Padres ... Did not allow an earned run over his final 18 appearances with San Diego ... Also went 5-3 with a 3.04 ERA in 40 games for the Chihuahuas ... His 12.16 SO/9.0 IP ratio with El Paso led Triple-A.

2014: Named to the San Diego Padres' Opening Day roster, the first of his career ... Went 1-2 with a 3.60 ERA and 1.00 WHIP in 63 MLB games ... Missed time on the 15-day Injured List from 6/15-7/19 with right shoulder fatigue ... Made two rehab appearances with Class-A Lake Elsinore ... Allowed just six of 42 inherited runners to score (14.3%), fifth in the National League and eighth in MLB (among qualified relievers) ... Had a 23.1-inning scoreless streak (25 games) from 7/23-9/12; was second longest by an NL reliever that season (San Francisco's Jean Machi had a 25.1 IP streak from 4/16-6/21).

2013: : Went 6-3 with a 2.14 ERA and 0.95 WHIP in 45 games for San Diego ... The six wins remain his career high ... Allowed just one home run in 46.1 innings ... Had two stints with the Padres (5/30-31, 6/11-end of season) ... His 2.14 ERA ranked ninth among NL relievers (min. 45.0 IP) ... Right-handed batters hit just .122 (11-for-90) against him, second lowest in the NL among pitchers with 95-plus batters faced (Craig Kimbrel led at .116) ... Also went 4-3 with a 3.55 ERA in 24 games for Triple-A Tucson.

2012: Went 2-0 with a 1.71 ERA and 0.99 WHIP in 27 games over four stints with San Diego, his first career MLB action ... Made his Major League debut on 6/26 at Houston, tossing 2.0 scoreless innings ... Went 1-0 with a 0.42 ERA (21.2 IP, 1 ER) and .171 BAA (13-for-76) over his final 23 games for the Padres from 7/16-10/3 ... Also went 2-1 with a 4.60 ERA (16 ER in 31.1 IP) in 32 games between Double-A San Antonio (9G) and Triple-A Tucson (23G).

2011: Spent the entire season with Double-A San Antonio, going 8-2 with a 2.27 ERA, .196 BAA, and 0.93 WHIP ... His 66 games led the Texas League ... Named a TL Midseason All-Star.

2010: Spent the season with Advanced-A Lake Elsinore, going 4-0 with a 1.87 ERA, .201 BAA, and 1.02 WHIP in 48 games (1 start) ... His 1.87 ERA ranked third in the California League among all pitchers with at least 50.0 innings.

2009: Spent the entire season with Advanced-A Lake Elsinore, going 4-2 with a 3.08 ERA in 59 games.

2008: Assigned to Short-A Eugene after being drafted by San Diego ... Went 3-3 with a 5.40 ERA in 16 games (8 starts) ... Made a spot start for Triple-A Portland on 8/24 vs. Tacoma (L, 5.0 IP, 2 H, 4 R, 3 ER, 1 HR, 1 BB, 4 SO).

TRIPLE-A CAREER

Entering 2022, has logged 140 games (1 start) over parts of six seasons at the Triple-A level with Portland (SD, 2008), Tucson (SD, 2012-13), El Paso (SD, 2015), Sacramento (SF, 2019), Lehigh Valley (PHI, 2019), Round Rock (TEX, 2021), and St. Paul (MIN, 2021) ... Combined to go 13-9 with a 3.75 ERA (69 ER in 165.2 IP), .250 BAA, and nine saves (9-for-18) ... The lone start of his Triple-A career was his debut with Portland in 2008 ... Didn't return to Triple-A for four more years (2012 with Tucson).

AWARDS & HONORS

Texas League Midseason All-Star (2011) ... Seattle Mariners Unsung Hero Award (2017).

TRANSACTIONS

Selected by the San Diego Padres in the 18th round of the 2008 June draft out of Cal State Long Beach ... Traded by the Padres to the Seattle Mariners in exchange for a Player To Be Named Later (3/30/16) ... Signed by the San Francisco Giants as a minor league free agent (3/1/19) ... Signed by the Philadelphia Phillies as a minor league free agent (8/10/19) ... Re-signed by San Francisco as a minor league free agent (2/9/20) ... Signed by the Miami Marlins as a minor league free agent (6/29/20) ... Signed by the Texas Rangers as a minor league free agent (2/4/21) ... Signed by the Minnesota Twins as a minor league free agent (6/23/21) ... Signed by the Atlanta Braves as a minor league free agent (3/18/22).

MAJOR LEAGUE FIRSTS

GAME:

6/26/12, SD at HOU (2.0 IP, 0 H, 0 R, 1 BB, 2 SO)

STRIKEOUT:

6/26/12, SD at HOU (Brian Bixler)

WIN:

6/28/12, SD at HOU (1.0 IP, 1 H, 1 ER in 7-3 win)

SINGLE-GAME CAREER HIGHS

IP: 6.0 (7/27/08, EUG at YAK)
SO: 9 (8/2/08, EUG vs. EVE)
BB: 3 (8x, last: 6/9/11, SA at FRI)
H: 7 (5/24/19, SF at ARI)

6 (5/24/19, SF at ARI)

					CAREE	R PIT	CHING	STATS								
YEAR	CLUB	W-L	ERA	G	GS	CG	SHO	sv	IP	Н	R	ER	HR	ВВ	so	BAA
2008	Eugene (SS-A)	3-3	5.40	16	8	0	0	2/3	43.1	42	32	26	6	20	38	.259
	Portland (AAA)	0-1	5.40	1	1	0	0	0/0	5.0	2	4	3	1	1	4	.118
2009	Lake Elsinore (Adv-A)	4-2	3.08	59	0	0	0	2/6	64.1	66	27	22	3	18	74	.266
2010	Lake Elsinore (Adv-A)	4-0	1.87	48	1	0	0	0/1	81.2	60	24	17	7	23	76	.201
2011	San Antonio (AA)	8-2	2.27	66	0	0	0	3/8	79.1	54	20	20	6	20	89	.196
2012	San Antonio (AA)	1-0	1.86	9	0	0	0	0/0	9.2	4	2	2	0	0	15	.121
	Tucson (AAA)	1-1	5.82	23	0	0	0	2/4	25.1	26	11	10	4	12	24	.257
	SAN DIEGO (MLB)	2-0	1.71	27	0	0	0	0/1	26.1	19	5	5	2	7	28	.198
2013	Tucson (AAA)	4-3	3.55	24	0	0	0	0/1	25.1	26	11	10	4	12	24	.257
	SAN DIEGO (MLB)	6-3	2.14	45	0	0	0	1/1	46.1	33	11	11	1	11	49	.202
2014	Lake Elsinore (Adv-A)	0-0	0.00	2	0	0	0	0/0	2.0	2	0	0	0	0	1	.286
	SAN DIEGO (MLB)	1-2	3.60	63	0	0	0	0/2	55.0	44	22	22	5	11	62	.221
2015	El Paso (AAA)	5-3	3.04	40	0	0	0	1/3	50.1	48	21	17	5	15	68	.254
	SAN DIEGO (MLB)	0-1	2.35	26	0	0	0	0/2	23.0	25	8	6	0	70	22	.281
2016	Everett (SS-A)	0-0	0.00	1	1	0	0	0/0	1.0	1	0	0	0	0	3	.250
	SEATTLE (MLB)	4-4	3.73	60	0	0	0	3/9	60.1	53	26	25	11	15	65	.231
2017	SEATTLE (MLB)	3-3	3.20	69	0	0	0	0/2	64.2	62	23	23	3	13	50	.257
2018	Arkansas (AA)	0-0	0.00	1	1	0	0	0/0	1.0	1	0	0	0	0	0	.250
	SEATTLE (MLB)	4-4	3.99	62	1	0	0	0/2	56.1	50	28	25	7	15	56	.229
2019	AZL Giants (Rk)	0-0	0.00	2	2	0	0	0/0	2.0	1	0	0	0	0	3	.143
	San Jose (Adv-A)	0-0	0.00	2	1	0	0	0/0	1.2	3	0	0	0	0	4	.375
	Sacramento (AAA)	0-0	0.00	3	0	0	0	0/0	4.0	3	0	0	0	0	5	.200
	Lehigh Valley (AAA)	0-0	1.46	10	0	0	0	0/0	12.1	9	2	2	1	1	13	.191
	SAN FRAN. (MLB)	0-2	5.58	18	1	0	0	0/0	30.2	36	20	19	7	8	30	.286
	PHILADELPHIA (MLB)	1-2	1.93	14	0	0	0	0/0	14.0	11	3	3	1	4	17	.220
2020	MIAMI (MLB)	1-2	4.43	21	0	0	0	3/3	22.1	23	11	11	5	6	17	.271
2021	Round Rock (AAA)	0-0	4.11	15	0	0	0	0/0	15.1	18	10	7	1	7	22	.273
	St. Paul (AAA)	3-1	4.55	24	0	0	0	6/10	31.2	28	20	16	8	7	38	.228
	MINNESOTA (MLB)	1-0	0.71	7	0	0	0	0/0	12.2	6	1	1	1	5	9	.146
	eague Totals:	33-16	3.11	346	15	0	0	16/36	451.2	395	187	156	44	135	496	.233
Major L	eague Totals:	23-23	3.30	412	2	0	0	7/22	411.2	362	158	151	43	105	405	.236

ER:

VICTOR VODNIK

NON-ROSTER INVITEE



BATS: Right THROWS: Right HEIGHT: 6-0 WEIGHT: 190

BORN: 10/9/99 in Whittier, CA (Opening Day Age: 22)

PRO SEASON: 4th MLB SERVICE TIME: 0.000

ACQUIRED: Selected by the Braves in the 14th round of the 2018 June draft out of Rialto High

School (Rialto, CA).

2022 PROSPECT RANKINGS

MLB.com Braves Top 30:

#13

2021 SEASON RECAP

- With Mississippi (Regular Season): Had his Double-A debut limited to 11 starts due to injury ... Held right-handed batters to a .181 average, while lefties hit .345 ... Placed on the 7-day IL twice, from 5/30-7/8, and 8/16 through the end of the season ... 5/8 vs. PNS: In his first start of the year, fired 4.0 scoreless innings (3 H, 3 BB, 5 SO) in a no-decision ... May: In four starts, went 0-1 with a 2.51 ERA (4 ER in 14.1 IP) and .216 BAA ... 8/13 vs. BLX: In his final start of the year, pitched 5.0 hitless innings (0 R, 1 BB, 9 SO) for the win.
- Arizona Fall League: Pitched for Peoria, going 2-2 with a 5.70 ERA (15 ER in 23.2 IP) over six games (4 starts).
- <u>Prospecting:</u> By season's end, was ranked the Braves' No. 20 prospect by MLB.com.

CAREER NOTES

2020: Entered the year ranked Atlanta's No. 18 prospect by MLB.com ... Added to the Braves' 60-man player pool on 9/2 and spent the month of September pitching at the Alternate Training Site in Gwinnett ... Participated in Atlanta's Instructional League at Coolray Field in October.

2019: In his first full professional season, went 1-3 with a 2.94 ERA, .223 BAA, 1.17 WHIP, and three saves (3-for-4) in 23 games (3 starts) with Class-A Rome ... Struck out 69 batters over 67.1 innings for a 9.22 SO/9.0 IP ratio ... In the first three starts of his career, posted a 2.25 ERA (3 ER in 12.0 IP) ... All three of his saves were multi-inning efforts, including 5/18 vs. Columbia (4.0 IP, 3 H, 0 R, 1 BB, 2 SO), 8/1 at Hagerstown (2.0 IP, 1 H, 0 R, 0 BB, 1 SO), and 8/13 at Asheville (3.0 IP, 5 H, 4 R, 4 ER, 2 BB, 4 SO) ... In nine games (2 starts) from May through June, produced a 0.84 ERA (3 ER in 32.0 IP) ... Placed on Rome's injured list on 6/26 (blister) and missed over a month ... At season's end, was ranked the Braves' No. 30 prospect by MLB.com.

2018: Made his professional debut with the Gulf Coast League Braves, going 1-1 with a 9.64 ERA, .364 BAA, and 1.93 WHIP in four relief appearances ... Earned the first win of his career on 8/20 at the GCL Yankees East (2.0 IP, 0 H, 0 R, 1 BB, 2 SO).

AWARDS & HONORS

Arizona Fall League "Rising Stars" Selection (2021).

TRANSACTIONS

Selected by the Atlanta Braves in the 14th round of the 2018 June draft out of Rialto High School (Rialto, CA).

MAIOR LEAGUE FIRSTS

Entering 2022, has not made his MLB debut.

SINGLE-GAME CAREER HIGHS

IP: 6.2 (5/21/21, MIS vs. CHAT)SO: 9 (8/13/21, MIS vs. BLX)BB: 4 (8/7/21, MIS at BIR)

H: 6 (2x, last: 8/1/21, MIS at PNS)

ER: 7 (8/1/21, MIS at PNS)

					CARE	ER PI	TCHING	STAT	'S							
YEAR	CLUB	W-L	ERA	G	GS	CG	SHO	sv	IP	Н	R	ER	HR	ВВ	so	BAA
2018	GCL Braves (Rk)	1-1	9.64	4	0	0	0	0/0	4.2	8	5	5	1	1	9	.364
2019	Rome (A)	1-3	2.94	23	3	0	0	3/4	67.1	55	27	22	1	24	69	.223
2021	Mississippi (AA)	1-4	5.35	11	11	0	0	0/0	33.2	32	20	20	5	22	41	.252
Minor L	eague Totals:	3-8	4.00	38	14	0	0	3/4	105.2	95	52	47	7	47	119	.240

LUKE WADDELL



BATS: Left THROWS: Right HEIGHT: 5-9 WEIGHT: 180

BORN: 7/13/98 in Loveland, OH (Opening Day Age: 23)

PRO SEASON: 2nd MLB SERVICE TIME: 0.000

ACQUIRED: Selected by the Braves in the fifth round (157th overall) of the 2021 June draft out

of Georgia Tech (Atlanta, GA).

2022 PROSPECT RANKINGS

MLB.com Braves Top 30:

#27

2021 SEASON RECAP

- In MiLB: Made his professional debut, batting . 260 (26-for-100, 1 2B, 6 HR, 18 R, 15 RBI, 2 SB) in 29 games between High-A Rome and Double-A Mississippi.
- With Rome: Assigned to the R-Braves on 8/4 ... After going 0-for-3 in his debut on 8/4, hit safely in his next five games (.278, 5-for-18, 1 2B, 6 R, 1 RBI) ... 8/24 at BG: Tallied each of his first two professional homers in the same game, going 2-for-4 with a pair of solo blasts ... 8/21 at BG: Homered twice again, going 3-for-5 with three RBI ... 8/27-8/29: Posted a three-game homer streak, batting .636 (7-for-11, 4 HR, 5 R, 8 RBI, 2.343 OPS) in that stretch ... 8/23-8/29: Named High-A East Offensive Player of the Week (.545, 12-for-22, 6 HR, 8 R, 10 RBI, 1.924 OPS) ... August: Named Rome's Player of the Month by Atlanta (.313, 20-for-64, 1 2B, 6 HR, 14 R, 12 RBI, 1 SB, .984 OPS in 19G).
- With Mississippi (Regular Season): Promoted to the M-Braves on 9/3 ... Was the first member of Atlanta's 2021 draft class to reach the Double-A level ... Hit safely in five of eight games despite batting .161.
- With Mississippi (Postseason): Played in three games during the Double-A South Championship Series vs. Montgomery, batting .286 (2-for-7, 1 R, 1 RBI).
- Arizona Fall League: Played 18 games for Peoria, batting .311 (19-for-61, 5 2B, 11 R, 9 RBI, 3 SB).
- Prospecting: Ended the season ranked the Braves' No. 28 prospect by MLB.com.

AWARDS & HONORS

High-A East Offensive Player of the Week (8/29/21).

TRANSACTIONS

Selected by the Atlanta Braves in the fifth round (157th overall) of the 2021 June draft out of Georgia Institute of Technology (Atlanta, GA).

AMATEUR

Played four seasons at Georgia Tech (2018-21), batting .308 (198-for-643, 34 2B, 5 3B, 12 HR, 132 R, 86 RBI, 15 SB) in 172 games ... Helped lead GT to its second-straight ACC Coastal Division Championship in 2021 and was selected as first-team All-ACC after batting .309 (71-for-230, 12 2B, 1 3B, 8 HR, 41 R, 33 RBI, 5 SB) in 56 games ... Was one of the toughest hitters to strike out in the country, leading the ACC and ranking sixth nationally at 14.4 at-bats per strikeout,

MAJOR LEAGUE FIRSTS

Entering 2022, has not made his MLB debut.

SINGLE-GAME CAREER HIGHS H: 3 (8/27/21, ROM at BG)

HR: 2 (2x, last: 8/27/21, ROM at BG)

RBI: 3 (2x, last: 8/29/21, ROM at BG)

R: 3 (8/27/21, ROM at BG)

SB: 1 (2x, last: 9/7/21, MIS vs. MTG)

					CARE	ER HIT	TING ST	ATS							
YEAR	CLUB	AVG	G	AB	R	Н	2B	3B	HR	RBI	вв	so	SB	ОВР	SLG
2021	Rome (Adv-A)	.304	21	69	15	21	1	0	6	13	7	13	1	.372	.580
	Mississippi (AA)	.161	8	31	3	5	0	0	0	2	2	4	1	.212	.161
Minor L	eague Totals:	.260	29	100	18	26	1	0	6	15	9	17	2	.324	.450

BATS: Switch THROWS: Right WEIGHT: 185 **HEIGHT**: 6-2

BORN: 12/30/98 in Atlanta, GA (Opening Day Age: 23)

PRO SEASON: 5th MLB SERVICE TIME: 0.000

ACQUIRED: Selected by the Braves in the second round of the 2017 June draft out of Etowah

High School (Woodstock, GA).

2022 PROSPECT RANKINGS

MLB.com Braves Top 30:

#3

2021 SEASON RECAP

- With Gwinnett: Ranked among team leaders in stolen bases (1st, 28), at-bats (1st, 404), runs (T-1st, 70), walks (T-1st, 47), games (2nd, 103), hits (2nd, 97), doubles (2nd, 22), total bases (2nd, 154), homers (T-4th, 11), and RBI (T-4th, 37) ... Made starts in left field (team-high 42), center field (35), and right field (25), tallied a team-high 11 outfield assists ... 5/15-6/10: Hit .316 (25-for-79, 4 2B, 3 HR, 16 R, 9 RBI, 6 SB, .906 OPS) in 21 games ... 5/18 at NAS: Recorded his first career multi-homer game (3-for-5, 2 HR, 3 RBI) and became the first Gwinnett player to homer from both sides of the plate since Mel Rojas Jr. (7/7/16 at CLT) ... 6/9-G2 at **MEM:** Lined an RBI single in 8th inning (2-for-3, R, RBI) for last-at-bat 3-1 win ... 7/2-7/18: Posted a 13-game onbase streak (.357, 20-for-56, 8 2B, 1 3B, 2 HR, 14 R, 10 RBI, 4 SB) ... 9/8-9/26: Hit .322 (19-for-59, 4 2B, 3 HR, 9 R, 6 RBI, 4 SB, .897 OPS) in 14 games.
- Jolt in July: Led all Triple-A East hitters in extra-base hits in July with 17, batting .301 (31-for-103, 11 2B, 1 3B, 5 HR, 23 R, 17 RBI, 5 SB, .924 OPS) in 24 games.
- Triple-A East Leaderboard: For the season, ranked among the league's top 10 in runs scored (T-4th, 70) and stolen bases (5th, 28).
- · Community Service Award: Received the Stripers' 2021 "Community Service Award" on 10/2.
- Futures Game: Played for the National League Team in the 2021 SiriusXM All-Star Futures Game on 7/11 at Coors Field (1-for-1, BB) ... Was the seventh active Gwinnett player selected to the game (first since RHP Touki Toussaint in 2018).
- Prospecting: Began the 2021 season ranked by MLB. com as the Braves' No. 3 prospect and No. 35 on the Top 100 Prospects List ... Ended the year still ranked the Braves' No. 3, but dropped to No. 79 on the Top 100 Prospects List.

CAREER WITH GWINNETT

In two seasons since 2019, batting .247 (126-for-511, 27 2B, 1 3B, 13 HR, 87 R, 48 RBI, 31 SB, .710 OPS) in 129 games ... Played in four games during the 2019 Governors' Cup Playoffs, batting .188 (3-for-16, 1 2B, 1 R, 1 SB) ... During 2020, played at Coolray Field as part of Atlanta's Alternate Training Site.

CAREER NOTES

2019: Named Southern League Most Valuable Player and won the SL Batting Title (.319) with Double-A Mississippi ... Selected by Atlanta as M-Braves co-Player of the Year alongside Cristian Pache ... Was Mississippi's first-ever SL MVP and, at age 20, was the youngest to win it since 19-year-old Delmon Young of Montgomery in 2005 ... His .319 average also set a Mississippi single-season record, surpassing Ozzie Albies' .315 mark in 2016 ... As of his final game with Mississippi on 8/4, led the SL in batting (.319), hits (134), total bases (202), extra-base hits (49), doubles (35), triples (9), at-bats (420), and games (108) ... In addition to being named an SL Postseason All-Star, was also selected as a SL Midseason All-Star (.338, 23 2B, 8 3B, 5 HR, 42 R, 27 RBI, 10 SB, .916 OPS in 68 first-half games) ... Promoted to Gwinnett on 8/5 ... Ranked among MiLB leaders in doubles (T-3rd, 40), hits (5th, 163), at-bats (6th, 527), and games (T-7th, 134).

2018: Named a South Atlantic League Midseason and Postseason All-Star with Class-A Rome, also named Rome's Player of the Year by Atlanta ... Combined to bat .293 (135-for-460, 39 2B, 9 3B, 9 HR, 72 R, 39 RBI, 23 SB, .819 OPS) in 114 games between Rome and Advanced-A Florida ... Selected as Rome's Player of the Month for May (.325, 9 2B, 2 3B, 5 HR, 17 RBI, 1.054 OPS in 20 games).

AWARDS & HONORS

South Atlantic League Midseason and Postseason All-Star (2018) ... Baseball America Low Class-A All-Star (2018) ... Rome Braves Player of the Year (2018) ... MiLB.com Atlanta Braves Organization All-Star (2018, 2019) ... Southern League Most Valuable Player (2019) ... Southern League Batting Champion (2019) ... Southern League Midseason and Postseason All-Star (2019) ... Southern League Player of the Week (6/16/19) ... Mississippi Braves Co-Player of the Year (2019) ... MLB All-Star Futures Game (2021) ... Gwinnett Stripers Community Service Award (2021).

TRANSACTIONS

Selected by the Atlanta Braves in the second round (41st overall) of the 2017 June draft out of Etowah High School (Woodstock, GA).

MAJOR LEAGUE FIRSTS

Entering 2022, has not made his MLB debut.

SINGLE-GAME CAREER HIGHS

H: 4 (7x, last: 7/29/21, GWN at MEM)

HR: 2 (5/18/21, GWN at NAS)

RBI: 4 (2x, last: 5/25/18, ROM at AUG) R: 4 (7/8/17, GCL BRA at GCL TIG WEST)

SB: 2 (5x, last: 7/4/21, GWN at DUR)

CAREER HITTING STATS															
YEAR	CLUB	AVG	G	AB	R	Н	2B	3B	HR	RBI	ВВ	so	SB	OBP	SLG
2017	GCL Braves (Rk)	.347	14	49	13	17	3	1	2	10	7	11	2	.448	.571
	Danville (Rk)	.255	36	149	20	38	11	1	2	14	16	59	4	.331	.383
2018	Rome (A)	.303	84	337	58	102	32	6	9	36	21	72	20	.353	.513
	Florida (Adv-A)	.268	30	123	14	33	7	3	0	3	8	33	3	.316	.374
2019	Mississippi (AA)	.319	108	420	63	134	35	9	5	41	28	121	13	.366	.481
	Gwinnett (AAA)	.271	26	107	17	29	5	0	2	11	11	43	3	.336	.374
2021	Gwinnett (AAA)	.240	103	404	70	97	22	11	11	37	47	142	28	.362	.429
Minor L	eague Totals:	.283	401	1589	255	450	115	21	31	152	138	481	73	.347	.441

JACOB WEBB

40-MAN ROSTER



BATS: Right THROWS: Right HEIGHT: 6-2 WEIGHT: 210

BORN: 8/15/93 in Riverside, CA (Opening Day Age: 28)

PRO SEASON: 8th MLB SERVICE TIME: 2.071

ACQUIRED: Selected by the Braves in the 18th round of the 2014 June draft out of

Tabor College (Hillsboro, KS).

2021 SEASON RECAP

- With Gwinnett: Optioned to Triple-A six times (5/22, 6/6, 6/19, 6/21, 7/8, 8/17) ... Struck out at least one batter in 19 of his 24 games, including multiple batters 11 times ... Finished T-10th in the Triple-A East in saves (6) ... 5/26-6/9: Struck out five in 5.0 scoreless innings (2 H, 0 BB) over five games ... 7/17-8/8: Pitched 8.0 scoreless innings over eight games, going 1-0 with a .103 BAA (3 H, 2 BB, 11 SO) and two saves (2-for-2) ... 6/9-8/24: Went 6-for-6 in save chances, posting a 3.00 ERA (2 ER in 6.0 IP, 5 H, 1 BB, 10 SO) in those outings.
- With Atlanta (Regular Season): Recalled seven times by the Braves (4/7, 4/10, 6/5, 6/17, 6/20, 8/13, 9/1) and made 34 relief appearances, going 5-4 with a 4.19 ERA, 1.51 WHIP, .279 BAA, and one save ... Posted a 1.93 ERA (4 ER in 18.2 IP) in 20 outings at Truist Park.
- With Atlanta (Postseason): Pitched twice in the NLCS vs. the LA Dodgers, going 0-0 with a 21.60 ERA (4 ER in 1.2 IP), 3.00 WHIP, and .444 BAA.

GWINNETT CAREER

Since 2018, is 3-5 with a 3.68 ERA (27 ER in 66.0 IP), 1.11 WHIP, .190 BAA, and 18 saves (18-for-22) in 64 relief appearances with the Stripers.

CAREER NOTES

2020: Placed on the Braves' 60-day injured list on 7/20 (right shoulder strain) ... Activated on 9/8 ... Posted a 0.00 ERA (0 ER in 10.0 IP) and .200 BAA over eight relief appearances in the final month of the regular season ... Threw 2.1 scoreless innings on 9/26 vs. Boston, becoming the first player in Braves franchise history (dating back to 1901) without an earned run allowed in 40 of his first 44 career games ... Made his MLB Postseason debut, logging three relief appearances in the NLDS and NLCS (0-0, 9.00 ERA, 3 ER in 3.0 IP).

2019: Made his Major League debut with the Braves, going 4-0 with a 1.39 ERA, .205 BAA, 1.11 WHIP, and two saves (2-for-4) in 36 appearances from 4/14-7/12 ... Recalled from Triple-A Gwinnett on 4/14 and began his MLB career with nine scoreless outings (6.2 IP) from 4/16-5/6, making him the second pitcher in Atlanta history to not allow a run over his first nine outings (Hunter Cervenka had 15 scoreless appearances in 2016) ... Did not allow an earned run

in 30 of his first 33 MLB games, the most scoreless outings through 33 appearances by a rookie in Atlanta franchise history ... At the MLB All-Star Break, his 1.41 ERA was the third-lowest among National League relievers (min. 25.0 IP) ... Placed on Atlanta's 10-day injured list on 7/13 (right elbow impingement) ... Moved to the 60-day injured list on 8/19 and missed the remainder of the season ... Rehabbed between the GCL Braves and Gwinnett from 7/29-8/3.

2018: Combined to go 3-4 with a 3.15 ERA, .184 BAA and 18 saves (18-for-23) in 51 games between Mississippi and Gwinnett ... Led the Braves system in saves (18) and games finished (42), also ranked second in games pitched (51) ... Selected to the Southern League All-Star Game, but did not participate on 6/19 (promoted to Gwinnett on 6/9) ... As of 6/9, ranked among SL leaders in saves (4th, 7) and games finished (5th, 16) ... Named Gwinnett's Most Outstanding Reliever for 2018 after going 2-2 with a 3.13 ERA, .175 BAA, and team-high 11 saves (11-for-13) in 30 relief outings ... His 11 saves ranked tied for seventh in the International League ... Posted the Stripers' longest converted saves streak of the year, going 9-for-9 from 7/12-9/3.

AWARDS & HONORS

Southern League Midseason All-Star (2018) ... Gwinnett Most Outstanding Reliever (2018).

TRANSACTIONS

Selected by the Atlanta Braves in the 18th round of the 2014 June draft out of Tabor College (Hillsboro, KS).

MAJOR LEAGUE FIRSTS

GAME:

4/16/19, ATL vs. ARI (0.1 IP, 1 H, 0 R, 0 BB, 1 SO)

STRIKEOUT:

4/16/19, ATL vs. ARI (Ketel Marte)

WIN:

4/28/19, ATL vs. COL (0.1 IP, 0 H, 0 ER in 8-7 win)

SINGLE-GAME CAREER HIGHS

IP: 5.0 (2x, last: 8/5/14, GCL BRA at GCL PHI)

SO: 5 (5x, last: 5/27/17, FLA vs. PMB)

BB: 4 (7/30/17, MIS at MOB)

H: 5 (5x, last: 7/8/18, GWN vs. CLT)

ER: 4 (2x, last: 8/15/19, GWN vs. COL)

					CARE	ER PI	TCHIN	G STAT:	S							
YEAR	CLUB	W-L	ERA	G	GS	CG	SHO	sv	IP	н	R	ER	HR	ВВ	so	BAA
2014	GCL Braves (Rk)	2-1	2.14	11	6	0	0	0/0	33.2	30	9	8	2	8	31	.231
2015	Injured - Did Not Play															
2016	Rome (A)	0-0	16.20	2	0	0	0	0/0	1.2	3	3	3	0	2	3	.429
	Danville (Rk)	0-0	3.18	12	0	0	0	2/3	11.1	7	4	4	1	7	28	.171
2017	Florida (Adv-A)	2-1	1.74	22	0	0	0	2/2	41.1	29	9	8	1	22	48	.203
	Mississippi (AA)	3-1	2.63	16	0	0	0	0/3	24.0	17	8	7	1	14	26	.202
2018	Mississippi (AA)	1-2	3.18	21	0	0	0	7/10	22.2	16	12	8	4	12	35	.195
	Gwinnett (AAA)	2-2	3.13	30	0	0	0	11/13	31.2	20	13	11	3	11	34	.175
2019	GCL Braves (Rk)	0-0	0.00	1	1	0	0	0/0	1.0	0	0	0	0	0	1	.000
	Gwinnett (AAA)	0-1	6.97	10	0	0	0	1/2	10.1	9	8	8	1	9	12	.225
	ATLANTA (MLB)	4-0	1.39	36	0	0	0	2/4	32.1	24	10	5	4	12	28	.205
2020	ATLANTA (MLB)	0-0	0.00	8	0	0	0	0/0	10.0	7	2	0	0	5	10	.200
2021	Gwinnett (AAA)	1-2	3.00	24	0	0	0	6/7	24.0	17	9	8	2	7	34	.193
	ATLANTA (MLB)	5-4	4.19	34	0	0	0	1/3	34.1	38	22	16	4	14	33	.279
Minor L	eague Totals:	11-10	2.90	149	7	0	0	29/40	201.2	148	75	65	15	92	252	.202
Major L	eague Totals:	3-5	3.68	64	0	0	0	18/22	66.0	46	30	27	6	27	80	.190

BRANDON WHITE

NON-ROSTER INVITEE



BATS: Right THROWS: Right HEIGHT: 6-2 WEIGHT: 215

BORN: 12/21/94 in Columbia, SC (Opening Day Age: 27)

PRO SEASON: 6th MLB SERVICE TIME: 0.000

ACQUIRED: Selected by the Braves in the 12th round of the 2016 June draft out of

Lander University (Greenwood, SC).

2021 SEASON RECAP

- With Mississippi (Regular Season): Spent the entire season with the M-Braves, going 4-2 with a 2.33 ERA and .207 BAA in 32 outings ... Led Mississippi and ranked T-5th in the Double-A South in saves with seven (7-for-8) ... Produced a 1.25 ERA (3 ER in 21.2 IP), 0.78 WHIP, and .110 BAA in 16 home games ... Held right-handed hitters to a .171 average, while lefties hit .254 ... 5/7-5/22: Opened the year with 7.0 scoreless innings over five outings ... May: Posted a 0.90 ERA (1 ER in 10.0 IP), .111 BAA, and four saves (4-for-4) in seven games ... 7/31-9/16: Did not allow a run over his final 11.0 innings spanning 10 games to finish the year.
- With Mississippi (Postseason): Was outstanding in relief during the Double-A South Championship Series vs. Montgomery, earning two of Mississippi's four wins (2-0, 0.00 ERA, 0 ER in 5.0 IP, 1 H, 1 BB, 4 SO) ... Won Game 2 and 3 ... Tossed 1.0 scoreless inning (0 H, 2 SO) in the clinching Game 5.

CAREER NOTES

2020: Was not on Braves' 60-man player pool, didn't pitch.

2019: Made 34 relief appearances between Advanced-A Florida and Double-A Mississippi, going 3-5 with a 1.35 ERA, .232 BAA, 1.35 WHIP, and four saves (4-for-8) ... Led all Fire Frogs pitchers (min. 15.0 IP) in ERA ... Also led the club in games finished (26) and finished tied for second in saves (4) ... Selected as Florida's Pitcher of the Month for May by Atlanta (0-1, 1.54 ERA in 7 games) ... Named a Florida State League Midseason All-Star after going 3-2 with a 0.89 ERA, .202 BAA, 1.12 WHIP, and three saves (3-for-4) over 18 first-half games ... Pitched 1.0 scoreless, hitless inning in relief for the North Division in the FSL All-Star Game on 6/15 in Jupiter, FL ... Promoted to Mississippi for his Double-A debut on 8/3 and pitched once, throwing 2.0 scoreless innings (1 H, 1 HB, 1 BB, 2 SO) that night vs. Tennessee ... Following the season, pitched for Scottsdale of the Arizona Fall League, going 0-1 with an 8.31 ERA and one save in seven games.

2018: Split time between Class-A Rome and Advanced-A Florida for the second straight season ... Combined to go 3-6 with a 3.68 ERA, .232 BAA, 1.30 WHIP, and careerhigh 11 saves (11-for-16) in 41 appearances ... His 11 saves were tied for third in the Braves system ... Named Rome's Pitcher of the Month for June by Atlanta (2-0, 0.90 ERA, .121 BAA, 0.80 WHIP, 1 save in 6 games).

2017: Led the Atlanta system with 10 saves and ranked ninth among Braves relief prospects in ERA (min. 30.0 IP) with a 2.56 mark, going 2-1 with a .244 BAA and 1.21 WHIP in 36 outings between Rome and Florida ... Named a South Atlantic League Midseason All-Star with Rome after going 1-0 with a 1.67 ERA, .248 BAA, 1.18 WHIP, and eight saves (8-for-10) in 20 first-half games ... Promoted to Florida on 7/14.

2016: Made his professional debut with Rookie-level Danville, going 2-2 with a 2.30 ERA, .204 BAA, 1.02 WHIP, and seven saves (7-for-7) in 15 appearances ... In his seven saves, posted a 0.00 ERA, struck out 11 and allowed just three hits over 7.0 innings ... Began his career with nine consecutive scoreless outings totaling 8.1 innings from 6/26-7/29 ... Made one relief appearance for Rome during the South Atlantic League Playoffs, throwing 0.1 scoreless inning.

AWARDS & HONORS

South Atlantic League Midseason All-Star (2017) ... Florida State League Midseason All-Star (2019).

TRANSACTIONS

Selected by the Atlanta Braves in the 12th round of the 2016 June draft out of Lander University (Greenwood, SC).

AMATEUR

In three seasons at Lander University, went 10-8 with a 3.12 ERA and 27 saves in 78 games (5 starts) ... Holds school records in both saves and relief appearances (73) ... Set the single-season program record for saves with 14 in 2016.

MAJOR LEAGUE FIRSTS

Entering 2022, has not made his MLB debut.

SINGLE-GAME CAREER HIGHS

IP: 3.0 (7x, last: 8/15/19, FLA vs. BRD)
SO: 4 (8x, last: 8/10/19, FLA vs. LAK)
BB: 4 (2x, last: 6/5/19, FLA at FTM)
H: 6 (7/1/21, MIS at MTG)

ER: 4 (9/1/18, FLA at CHA)

CAREER PITCHING STATS																
YEAR	CLUB	W-L	ERA	G	GS	CG	SHO	sv	IP	Н	R	ER	HR	вв	so	BAA
2016	Danville (Rk)	2-2	2.30	15	0	0	0	7/7	15.2	11	5	4	1	5	24	.204
2017	Rome (A)	2-0	1.82	25	0	0	0	10/12	39.2	36	13	8	1	10	37	.247
	Florida (Adv-A)	0-1	4.32	11	0	0	0	0/2	16.2	15	10	8	2	7	14	.238
2018	Rome (A)	2-3	1.23	25	0	0	0	9/11	36.2	22	12	5	0	9	40	.164
	Florida (Adv-A)	1-3	7.77	16	0	0	0	2/5	22.0	30	24	19	3	15	14	.333
2019	Florida (Adv-A)	3-5	1.40	33	0	0	0	4/8	51.1	44	16	8	1	26	59	.235
	Mississippi (AA)	0-0	0.00	1	0	0	0	0/0	2.0	1	0	0	0	1	2	.143
2021	Mississippi (AA)	4-2	2.33	32	0	0	0	7/8	38.2	30	15	10	1	18	43	.207
Minor L	eague Totals:	14-16	2.51	158	0	0	0	39/53	222.2	189	95	62	9	91	233	.229

BROOKS WILSON

40-MAN ROSTER



BATS: Left THROWS: Right HEIGHT: 6-2 WEIGHT: 205

BORN: 3/15/96 in Lakeland, FL (Opening Day Age: 26)

PRO SEASON: 4th MLB SERVICE TIME: 0.000

ACQUIRED: Selected by the Braves in the seventh round (202nd overall) of the 2018 June draft

out of Stetson University (DeLand, FL).

2022 PROSPECT RANKINGS

MLB.com Braves Top 30:

#20

2021 SEASON RECAP

- In MiLB: Combined to go 3-1 with a 2.34 ERA (13 ER in 50.0 IP), 1.06 WHIP, .190 BAA, and six saves (6-for-10) in 39 relief appearances between Double-A Mississippi and Triple-A Gwinnett.
- With Mississippi: In 33 games with the M-Braves, went 3-1 with a 2.45 ERA, .201 BAA, and five saves (5-for-9) ... Went at least 2.0 innings in eight outings ... 5/7-5/23: Did not allow a run over his first five games (8.2 IP) at the Double-A level ... 5/7-6/29: Went 2-1 with a 1.61 ERA, .158 BAA, and one save (1-for-3) in 14 games ... 9/3-9/12: Posted a 1.80 ERA (1 ER in 5.0 IP), .167 BAA, and two saves (2-for-2) over his final five games.
- With Gwinnett: Promoted to Gwinnett for his Triple-A debut on 9/14 ... 9/14 vs. NAS: Earned his first Triple-A save in his debut outing, inducing a game-ending 5-4-3 double play in 6-5 victory (1.0 IP, 1 H, 1 ER, 1 BB, 1 SO) ... 9/18-10/3: Ended the year riding a five-game scoreless streak (5.0 IP, 1 H, 1 BB, 10 SO).

CAREER NOTES

2020: Was not on Braves' 60-man player pool, didn't pitch.

2019: Spent the entire season with Advanced-A Florida, going 4-3 with a 2.47 ERA, .240 BAA, and 1.20 WHIP in 24 games (11 starts) ... Went 3-3 with a 2.60 ERA, .223 BAA, and 1.09 WHIP in his 11 starts, including his first career complete game on 8/29 at Charlotte (loss, 6.0 IP, 8 H, 4 R, 3 ER, 0 BB, 5 SO) ... In 13 relief appearances, was 1-0 with a 2.16 ERA ... Over his first nine games (1 start), posted a 0.93 ERA (2 ER in 19.1 IP).

2018: Made his professional debut, going 3-2 with a 1.30 ERA, .208 BAA, 1.05 WHIP, and one save (1-for-2) in 17 relief appearances between Rookie-level Danville and Class-A Rome ... Appeared once for Rome in the South Atlantic League Playoffs, throwing 0.2 scoreless innings.

AWARDS & HONORS

MiLB.com Braves Organization All-Star Honorable Mention (2021).

TRANSACTIONS

Selected by the Atlanta Braves in the seventh round (202nd overall) of the 2018 June draft out of Stetson University (DeLand, FL).

AMATEUR

In four years at Stetson University (2015-18), went 24-18 with a 3.16 ERA and 20 saves in 81 games (40 starts) ... After starting 40 of 49 games during his first three seasons, moved to the closer's role as a senior in 2018 and went 6-0 with a 2.08 ERA and 20 saves in 32 games ... His 20 saves were the most in a single season in school history, helping earn him the Atlantic Sun Player of the Year award ... Was also a *Baseball America* First Team All-American in 2018.

MAIOR LEAGUE FIRSTS

Entering 2022, has not made his MLB debut.

SINGLE-GAME CAREER HIGHS

IP: 8.0 (8/6/19, FLA at DBT)
SO: 9 (2x, last: 8/13/19, FLA vs. BRD)
BB: 3 (5x, last: 5/27/21, MIS vs. MTG)
H: 8 (8/29/19-G2, FLA at CHA)
ER: 5 (7/11/19, FLA vs. CHA)

				(CAREE	R PIT	CHING	STATS	j							
YEAR	CLUB	W-L	ERA	G	GS	CG	SHO	sv	IP	Н	R	ER	HR	ВВ	so	BAA
2018	Danville (Rk)	2-1	1.45	10	0	0	0	1/2	18.2	13	4	3	2	6	17	.200
	Rome (A)	1-1	1.00	7	0	0	0	0/0	9.0	7	2	1	1	3	8	.226
2019	Florida (Adv-A)	4-3	2.47	24	11	1	0	0/0	87.1	80	31	24	2	25	73	.240
2021	Mississippi (AA)	3-1	2.45	33	0	0	0	5/9	44.0	32	12	12	3	17	73	.201
	Gwinnett (AAA)	0-0	1.50	6	0	0	0	1/1	6.0	2	1	1	0	2	11	.100
Minor L	eague Totals:	10-6	2.24	80	11	1	0	7/12	165.0	134	50	41	8	53	182	.220

ALLAN WINANS



BATS: Right THROWS: Right HEIGHT: 6-2 WEIGHT: 180

BORN: 8/10/95 in Bakersfield, CA (Opening Day Age: 26)

PRO SEASON: 4th MLB SERVICE TIME: 0.000

ACQUIRED: Selected by the Braves from the New York Mets during the Triple-A phase of the

2021 Rule 5 Draft.

2021 SEASON RECAP

- In MiLB: Split the year between Advanced-A Brooklyn and Double-A Binghamton, going 2-3 with a 1.72 ERA (9 ER in 47.0 IP), .145 B AA, and three saves (3-for-4) in 26 relief appearances.
- With Brooklyn: Opened the year with the Cyclones, going 1-2 with a 1.83 ERA and .167 BAA in 12 games ... Had seven outings of at least 2.0 innings ... 6/18-6/25: Over his final three outings, totaled 5.2 scoreless innings (4 H, 1 BB, 5 SO).
- With Binghamton: Promoted to the Rumble Ponies for his Double-A debut on 6/29, went 1-1 with a 1.65 ERA, .129 BAA, and three saves in 14 games ... Went 2.0plus innings in 10 outings ... In his three saves, totaled 3.1 scoreless innings (0 H, 3 BB, 6 SO) ... Placed on the 7-day Injured List on 9/6 and missed the remainder of the season.

CAREER NOTES

2020: Was not a member of the Mets' 60-man player pool and did not pitch.

2019: Logged a career-high 30 games with Class-A Columbia, going 1-3 with a 2.74 ERA, .207 BAA, and 11 saves (11-for-13) ... Ranked eighth in the South Atlantic League in saves ... Held right-handed batters to a .165 average, while lefties hit .258 ... Went 6-for-6 in saves over 10 outings in July, posting a 1.93 ERA (3 ER in 14.0 IP).

2018: Made his professional debut, going 0-1 with a 4.66 ERA and .257 BAA in 11 games for Rookie-level Kingsport ... Pitched once in the playoffs, going 0-0 with a 54.00 ERA (4 ER in 0.2 IP).

TRANSACTIONS

Selected by the New York Mets in the 17th round of the 2018 June draft out of Campbell University (Buies Creek, NC) ... Selected by the Atlanta Braves from the Mets in the Triple-A phase of the Rule 5 Draft (12/8/21).

AMATEUR

Pitched two seasons at Campbell University (2017-18), going 10-10 with a 4.31 ERA (69 ER in 144.0 IP) in 29 games (26 starts) ... In his final season in 2018, went 6-4 with a 2.73 ERA (25 ER in 82.1 IP) and 96 strikeouts over 15 games (14 starts).

MAJOR LEAGUE FIRSTS

Entering 2022, has not made his MLB debut.

SINGLE-GAME CAREER HIGHS

IP: 3.2 (6/15/19, COL vs. LEX)
SO: 5 (8/17/21, BNG at POR)
BB: 3 (2x, last: 8/4/19, COL at HAG)
H: 5 (8/13/18, KNG vs. BLU)
ER: 3 (8/20/18, KNG at GRN)

					CARE	ER PIT	TCHING	STATS	;							
YEAR	CLUB	W-L	ERA	G	GS	CG	SHO	sv	IP	Н	R	ER	HR	ВВ	so	BAA
2018	Kingsport (Rk)	0-1	4.66	11	0	0	0	0/0	19.1	19	14	10	1	7	15	.257
2019	Columbia (A)	1-3	2.74	30	0	0	0	11/13	42.2	30	16	13	2	16	40	.207
2021	Brooklyn (Adv-A)	1-2	1.83	12	0	0	0	0/0	19.2	11	5	4	0	7	16	.167
	Binghamton (AA)	1-1	1.65	14	0	0	0	3/4	27.1	12	5	5	3	8	29	.129
Minor I	eague Totals:	3-7	2 64	67	0	0	0	14/17	109.0	72	40	32	-6	38	100	190

KYLE WRIGHT

40-MAN ROSTER



BATS: Right THROWS: Right HEIGHT: 6-4 WEIGHT: 215

BORN: 10/2/95 in Huntsville, AL (Opening Day Age: 26)

PRO SEASON: 6th MLB SERVICE TIME: 1.062

ACQUIRED: Selected by the Braves in the first round (5th overall) of the 2017 June draft out of

Vanderbilt University (Nashville, TN).

2021 SEASON RECAP

- Most Outstanding Pitcher: Named Gwinnett's top pitcher for 2021 during the Team Awards on 10/2 ... Went 10-5 with a 3.02 ERA, 1.18 WHIP, .228 BAA, and 137 strikeouts over 24 starts (11 quality starts).
- <u>ERA Champion:</u> His 3.02 ERA was the lowest in all of Triple-A Baseball, eight points lower than Josh Lindblom of Nashville (2nd at 3.10) ... He is the second Gwinnett pitcher to earn a league ERA title, joining Bryse Wilson (led International League with a 3.42 ERA in 2019).
- <u>Strikeout Champion:</u> His 137 strikeouts led all of Triple-A Baseball, seven more than lowa's Cory Abbott (130) ... He is the first Atlanta Braves Triple-A player to lead the league in strikeouts since Richmond's Chuck Smith in 2004 (T-1st. 129).
- <u>Triple-A East Leaderboard:</u> In addition to ERA and strikeouts, also ranked among the league's top 10 pitchers in innings (1st, 137.0), shutouts (1st, 2), complete games (T-1st, 2), starts (T-1st, 24), WHIP (3rd, 1.18), wins (T-3rd, 10), and BAA (4th, .228) ... His 137.0 innings were second-most in MiLB, trailing only teammate Bryce Elder (137.2 IP).
- <u>Dominant Finish:</u> Went 8-1 with a 2.11 ERA (18 ER in 76.2 IP), 0.95 WHIP, and .199 BAA (56 H, 17 BB, 78 SO) over his final 12 starts from 7/27-10/2 ... He ended the year riding a team-best 23.0-inning scoreless streak.
- More Gwinnett Notes: 5/5 at CLT: In his season debut, suffered his first Triple-A loss since 6/9/19 vs. DUR (was 8-0 with 2.57 ERA in 12 starts from 6/14/19-8/31/19) ... 5/25-5/30: Pitched 11.0 scoreless innings over back-toback starts vs. Memphis (10 H, 3 BB, 7 SO) ... 7/8-G2 vs. NAS: Notched the first complete game and shutout of his pro career (7.0 IP, 1 H, 0 R in 6-0 win) ... 7/27 at MEM: Tied his then-career high with 8.0 IP (4 H, 0 R, 2 BB, 5 SO in 1-0 win) ... 8/1 at MEM: Fanned a seasonhigh 11 batters over 6.0 IP (4 H, 2 ER, 1 HR, 0 BB) ... August: Over five starts, went 3-0 with a 2.43 ERA (8 ER in 29.2 IP) and .226 BAA ... 9/19 vs. NAS: Tossed his first career 9.0-inning CG shutout (2 H, 0 BB, 5 SO, 86 pitches/64 strikes in 7-0 win), the seventh by a Gwinnett pitcher all-time (first since Williams Perez's onehitter on 5/6/16 vs. Charlotte) ... Was perfect through 6.1 innings before yielding a double to Tyrone Taylor.
- <u>Triple-A East Pitcher of the Week:</u> Won for 9/13-9/19 after going 2-0 with a 2.40 ERA (4 ER in 15.0 IP), 0.60 WHIP, .140 BAA, 2 walks, and 11 strikeouts in two starts ... Was the first weekly award of his career.
- With Atlanta (Regular Season): Recalled by the Braves twice, on 4/16 from the Alternate Training Site and on 6/22 from Gwinnett ... In two starts, went 0-1 with a 9.95 ERA (7 ER in 6.1 IP) and .292 BAA.
- With Atlanta (Postseason): After spending the NLDS and NLCS at the Alternate Training Site, was included on the Braves' World Series roster ... Pitched twice in relief vs. Houston, going 0-0 with a 1.59 ERA (1 ER in 5.2 IP), 1.41 WHIP, and .227 BAA ... In Game 4, replaced starter Dylan Lee in the first inning and stranded two of three inherited runners, went on to toss 4.2 innings (5 H, 1 ER, 3 BB, 3 SO) in the eventual 3-2 victory.

GWINNETT CAREER

Since 2018, is 23-10 with a 3.43 ERA (106 ER in 278.0 IP), 1.18 WHIP, 230 BAA, and 281 strikeouts over 52 games (49 starts) ... Holds the Gwinnett single-season record for complete-game shutouts (2 in 2021) ... Through 2021, ranks among Gwinnett career leaders in ERA (3.43, 2nd among pitchers with 250.0 IP), wins (T-2nd, 23), strikeouts (3rd, 281), starts (4th, 49), and innings (4th, 278.0) ... Has one career playoff start with the Stripers, Game 3 of the 2019 Governors' Cup Semifinals at Columbus (win, 6.0 IP, 6 H, 3 R, 2 ER, 1 HR, 1 BB, 6 SO in 10-6 victory).

CAREER NOTES

2020: Entered the year ranked the Braves' No. 4 prospect by both MLB.com and Baseball America ... Ranked No. 52 on MLB.com's Top 100 Prospects list ... Rated by BA as baseball's No. 13 right-handed pitching prospect and owner of the "Best Slider" in the Braves organization ... Was a member of the Braves' Opening Day roster for the second time in his career ... Over two stints with the club (7/23-8/19, 9/8-end of season), went 2-4 with a 5.21 ERA, .243 BAA, and three quality starts in eight outings ... Snapped an 0-7 start to his MLB career with two wins over his last three starts, going 2-0 with a 2.37 ERA (5 ER in 19.0 IP) and .164 BAA in that span ... The Braves won all three of those games after going just 2-14 in his first 16 career games ... Made two starts for the Braves in the MLB Postseason, going 1-1 with a 9.45 ERA ... Won his first playoff start in Game 3 of the NLDS at Miami (6.0 IP, 3 H, 0 R, 2 BB, 7 SO in series-clinching 7-0 win) ... Also started Game 3 of the NLCS vs. the Los Angeles Dodgers (loss, 0.2 IP, 5 H, 7 ER, 2 BB, 0 SO, 2 HR in 15-3 loss).

2019: Made the Braves' Opening Day roster for the first time in his career ... Over six MLB stints went 0-3 with an 8.69 ERA in seven games (4 starts) ... Also made 21 starts for Triple-A Gwinnett, going 11-4 with a 4.17 ERA, .252 BAA, and 1.26 WHIP ... Had 10 quality starts, and the Stripers went 15-6 (.714) in his starts ... His career-high 11 wins led both the International League and all Braves farmhands ... The 11 wins were third-most in Gwinnett history, trailing Julio Teheran (15 wins in 2011) and Andrew Albers (12 wins in 2017) ... In addition to wins, he also ranked among IL pitching qualifiers in BAA (T-1st, .252), WHIP (2nd, 1.26), ERA (5th, 4.17), GO/AO ratio (T-5th, 1.24), and strikeouts (9th, 116) ... In addition to wins, he also ranked among the top 10 Braves minor league pitchers (min. 100.0 IP) in SO/9.0 IP ratio (5th, 9.3), SO/BB ratio (5th, 3.31), WHIP (8th, 1.26), and strikeouts (T-9th, 116) ... Produced a six-game quality start streak with the Stripers from 6/28-8/7, going 5-0 with a 2.08 ERA, .221 BAA, and 0.97 WHIP in that span ... Led the IL in wins (8) and strikeouts (86) over his final 12 starts with Gwinnett from 6/14-8/31, going 8-0 with a 2.57 ERA, 1.14 WHIP, and .230 BAA ... Named Gwinnett's Pitcher of the Month for August by Atlanta (2-0, 3.10 ERA, 1.38 WHIP, .257 BAA, 35 SO in 5 starts) ... In 13 road starts for Gwinnett, went 8-1 with a 3.44 ERA, .255 BAA, and 1.19 WHIP ... Logged at least 6.0 innings in 11 of his 21 starts with the Stripers, going 9-0 with a 2.60 ERA in those outings ... Started and won Game 3 of the Governors' Cup Semifinals on 9/6 at Columbus (6.0 IP, 6 H, 3 R, 2 ER, 1 HR, 1 BB, 6 SO in 10-6 win).

2018: Combined to go 8-9 with a 3.46 ERA and .230 BAA in 27 games (24 starts) between Double-A Mississippi and Gwinnett ... His 3.46 ERA ranked eighth among Braves' minor league pitchers (min. 100.0 IP) ... Also ranked in the Braves organization top five in innings (3rd, 138.0), fewest hits/9.0 IP ratio (3rd. 7.7), strikeouts (T-4th. 133), starts (T-4th, 24) and wins (T-5th, 8) ... Went 3-1 with a 2.50 ERA in six second-half starts for Mississippi, including 2-1 with a 2.33 ERA over four starts in July ... Selected to the 2018 MLB All-Star Futures Game on 7/15 in Washington, DC, pitched 1.0 perfect inning and earned a hold for the USA Team ... Threw 8.0 innings (4 H, 1 R, 1 ER, 1 HR, 2 BB, 4 SO) in his last outing for Mississippi on 7/25 vs. Mobile, a 1-0 loss ... As of 7/30, ranked among Southern League leaders in GO/AO ratio (2nd, 1.53), starts (T-3rd, 20), innings (T-6th, 109.1) and strikeouts (10th, 105) ... Promoted to Gwinnett on 7/30 ... His 2.51 ERA with the Stripers from 8/1-9/3 ranked 10th in the International League ... Pitched 5.2 no-hit innings (2 R, 2 ER, 1 HB, 4 BB, 5 SO) in his Triple-A debut on 8/3 vs. Norfolk, earning the win as the Stripers prevailed 5-4 ... Made four starts for Gwinnett from 8/3-8/19, going 2-1 with a 2.81 ERA, .146 BAA, and two quality starts ... Moved to the Stripers' bullpen in late August and notched three scoreless outings from 8/25-8/31 ... Had his contract selected by Atlanta on 9/1 and pitched four times in relief during his MLB debut, going 0-0 with a 4.50 ERA and .182 BAA ... Became the first player from the 2017 draft class to reach the majors, and the first Braves player to reach the majors the year after he was drafted since Alex Wood in 2013.

2017: Made his professional debut, going 0-1 with a 2.65 ERA in nine starts between the GCL Braves and Advanced-A Florida ... Held opposing batters to a .186 average and no homers across both levels ... Had a 0.90 ERA in five road starts.

AWARDS & HONORS

MLB All-Star Futures Game (2018) ... Triple-A East Pitcher of the Week (9/19/21) ... Triple-A East ERA and Strikeout Champion (2021) ... Gwinnett Stripers Most Outstanding Pitcher (2021) ... World Series Champion (2021).

TRANSACTIONS

Selected by the Atlanta Braves in the first round (5th overall) of the 2017 June draft out of Vanderbilt University (Nashville, TN).

AMATEUR

At Vanderbilt, went 19-11 with a 2.78 ERA in 61 games (35 starts) over three seasons ... Was the No. 2 starter on the 2015 Commodores team that finished NCAA runners-up in his freshman year ... Went 6-1 with a 1.23 ERA and four saves in 29 games (3 starts) as a freshman ... Converted to full-time starter for sophomore season and made 16 starts in each of his final two years at Vandy ... Struck out 227 batters in 196.0 innings over 32 starts during his sophomore and junior seasons ...Named first team All-SEC by the league's coaches and Second Team All-America by Baseball America for 2017 (5-6, 3.40 ERA in 16 starts) ... Became the highest drafted pitcher out of Vanderbilt since the Tampa Bay Devil Rays selected LHP David Price No. 1 overall in 2007.

MAJOR LEAGUE FIRSTS

<u>GAME:</u>

9/4/18, ATL vs. BOS (2.0 IP, 0 H, 0 R, 1 BB, 2 SO)

STRIKEOUT:

9/4/18, ATL vs. BOS (Jackie Bradley Jr.)

WIN:

9/13/20, ATL at WSH (6.0 IP, 8 H, 4 R, 3 ER in 8-4 win)

SINGLE-GAME CAREER HIGHS

IP: 9.0 (9/19/21, GWN vs. NAS)SO: 13 (6/26/18, MIS vs. JAX)

BB: 6 (2x, last: 7/1/21, GWN at DUR)

H: 10 (8/19/19, GWN at NOR) ER: 8 (4/28/19, GWN vs. TOL)

CAREER PITCHING STATS																
YEAR	CLUB	W-L	ERA	G	GS	CG	SHO	sv	IP	н	R	ER	HR	вв	so	BAA
2017	GCL Braves (Rk)	0-0	1.59	3	3	0	0	0/0	5.2	3	1	1	0	2	8	.150
	Florida (Adv-A)	0-1	3.18	6	6	0	0	0/0	11.1	8	4	4	0	4	10	.205
2018	Mississippi (AA)	6-8	3.70	20	20	0	0	0/0	109.1	103	51	45	6	43	105	.249
	Gwinnett (AAA)	2-1	2.51	7	4	0	0	0/0	28.2	15	9	8	2	8	28	.152
	ATLANTA (MLB)	0-0	4.50	4	0	0	0	0/0	6.0	4	3	3	2	6	5	.182
2019	Gwinnett (AAA)	11-4	4.17	21	21	0	0	0/0	112.1	107	55	52	13	35	116	.252
	ATLANTA (MLB)	0-3	8.69	7	4	0	0	0/0	19.2	24	19	19	4	13	18	.304
2020	ATLANTA (MLB)	2-4	5.21	8	8	0	0	0/0	38.0	35	23	22	7	24	30	.243
2021	Gwinnett (AAA)	10-5	3.02	24	24	2	2	0/0	137.0	117	52	46	9	45	137	.228
	ATLANTA (MLB)	0-1	9.95	2	2	0	0	0/0	6.1	7	7	7	2	5	6	.292
Minor L	eague Totals:	29-19	3.47	81	78	2	2	0/0	404.1	353	172	156	30	137	404	.234
Maior L	eague Totals:	2-8	6.56	21	14	0	0	0/0	70.0	70	52	51	15	48	59	.260



2021 SEASON IN REVIEW

Cristian Pache (center) is mobbed by his teammates after delivering a walk-off single in Gwinnett's 4-3 win over Durham on August 11, 2021. The 22-year-old Pache drove in the game-winning run in two of the Stripers' 15 last-at-bat wins last season.

2021 TRIP	LE-A EA	ST FINA	LSTAND	INGS & OVE	RVIEW	
NORTHEAST DIVISION	W-L	PCT.	GB	HOME	AWAY	RUN DIF.
Buffalo Bisons (TOR)	79-47	.627		43-22	36-25	+169
Scranton/WB RailRiders (NYY)	75-52	.591	4.5	33-31	42.21	+152
Worcester Red Sox (BOS)	74-54	.578	6.0	35-29	39-25	0
Lehigh Valley IronPigs (PHI)	53-75	.414	27.0	29-36	24-39	-104
Syracuse Mets (NYM)	50-75	.400	28.5	22-38	28-37	-104
Rochester Red Wings (WAS)	49-77	.389	30.0	25-37	24-40	-113
SOUTHEAST DIVISION	W-L	PCT.	GB	HOME	AWAY	RUN DIF.
Durham Bulls (TB)*	86-44	.662		45-20	41-21	+263
Jacksonville Jumbo Shrimp (MIA)	75-55	.577	11.0	36-29	39-26	-1
Gwinnett Stripers (ATL)	71-58	.550	14.5	38-26	33-32	+110
Nashville Sounds (MIL)	70-58	.547	15.0	41-24	29-34	+47
Memphis Redbirds (STL)	61-67	.477	24.0	36-27	25-40	-79
Norfolk Tides (BAL)	52-78	.400	34.0	30-35	22-43	-129
Charlotte Knights (CWS)	47-81	.367	38.0	26-39	21-42	-133
MIDWEST DIVISION	W-L	PCT.	GB	HOME	AWAY	RUN DIF.
Toledo Mudhens (DET)	74-56	.569		43-22	31-34	+119
Omaha Storm Chasers (KC)	73-56	.566	0.5	37-28	36-28	+36
St. Paul Saints (MIN)	67-63	.515	7.0	37-28	30-35	+59
Indianapolis Indians (PIT)	61-67	.477	12.0	34-30	27-37	-43
Columbus Clippers (CLE)	59-68	.465	13.5	30-33	29-35	-87
Louisville Bats (CIN)	55-73	.430	18.0	31-33	24-40	-44
Iowa Cubs (CHC)	51-78	.395	22.5	21-43	30-35	-118

*Won Regular-Season Championship and Triple-A Final Stretch

2021 TRIPLE-A EAST AWARD WINNE	

Most Valuable Player	Aderlin Rodriguez, Toledo Mud Hens
Pitcher of the Year	Jackson Kowar, Omaha Storm Chasers
Top MLB Prospect	Bobby Witt Jr., Omaha Storm Chasers
Co-Managers of the Year	Brady Williams, Durham Bulls
·	Casey Candaele, Buffalo Bisons

2021 TRIPLE-A EAST POSTSE	ASON ALL-STAR TEAM
Catcher	
First Baseman	Juan Yepez, Memphis Redbirds
Second Baseman	Jake Noll, Rochester Red Wings
Third Baseman	Aderlin Rodriguez, Toledo Mud Hens
Shortstop	Kevin Smith, Buffalo Bisons
Outfielders	Vidal Brujan, Durham Bulls
	Khalil Lee, Syracuse Mets
	Josh Lowe, Durham Bulls
Designated Hitter	Ryan McBroom, Omaha Storm Chasers
Right-Handed Pitcher	
Left-Handed Pitcher	
Relief Pitcher	Luke Barker, Nashville Sounds

2021 REGULAR SEASON HOME ATTENDANCE

	VERAGE ATTENDANCE
Columbus Clippers .393,879 Columbus Clippers St. Paul Saints .393,394 Worcester Red Sox Worcester Red Sox .362,559 St. Paul Saints Lehigh Valley IronPigs .356,355 Lehigh Valley IronPig Indianapolis Indians Indianapolis Indians .353,729 Indianapolis Indians Charlotte Knights .345,305 Charlotte Knights Durham Bulls .320,877 Iowa Cubs. Iowa Cubs .314,749 Durham Bulls Toledo Mud Hens .300,063 Toledo Mud Hens Louisville Bats .262,496 Norfolk Tides Ornan Storm Chasers .245,170 Jacksonville Jumbo Shrimp Jacksonville Jumbo Shrimp .242,667 Scranton/WB RailRiders Scranton/WB RailRiders .236,559 Syracuse Mets Rochester Red Wings .219,941 Omaha Storm Chases Syracuse Mets .215,336 Rochester Red Wings Buffalo Bisons .200,752 Buffalo Bisons Memphis Redbirds .183,217 Memphis Redbirds	6,721

		2021 TRI	PI F-Δ F	ASTI	EADERBOARD		
	BATTING A					JN AVERAGE	
1.	Jose Miranda	STP	.343	1.	Kyle Wright	GWN	3.02
2.	Johan Camargo	GWN	.326	- 2.	Josh Lindblom	NAS	3.10
3.	Yairo Munoz	WOR	.308	3.	Raynel Espinal	WOR	3.44
4.	Jake Noll	ROC	.300	4.	Bowden Francis	NAS, BUF	3.95
5.	Tomas Telis	STP	.296	5.	Matthew Liberatore	MEM	4.04
	HOME	RUNS			W	INS	
1.	Ryan McBroom	OMA	32	T-1.	Raynel Espinal	WOR	11
2.	Aderlin Rodriguez	TOL	29	T-1.	Ricardo Pinto	TOL	11
3.	Dalton Kelly	DUR	27	T-3.	Bowden Francis	NAS, BUF	10
4.	Mikie Mahtook	CLT	26	T-3.	Drew Strotman	DUR, STP	10
5.	2 Players Tied		22	T-3.	Kyle Wright	GWN	10
	RE	31			STRIK	EOUTS	
1.	Aderlin Rodriguez	TOL	94	1.	Kyle Wright	GWN	137
2.	Ryan McBroom	OMA	88	2.	Cory Abbott	IOW	130
3.	Josh Lowe	DUR	78	3.	Matthew Liberatore	MEM	123
4.	Dalton Kelly	DUR	74	4.	Riley O'Brien	LOU	121
5.	2 Players Tied		69	5.	Josh Lindblom	NAS	117
	STOLEN	BASES			STA	ARTS	
1.	Vidal Brujan	DUR	44	T-1.	Kirk McCarty	COL	24
2.	Brian Miller	JAX	36	T-1.	Drew Strotman	DUR, STP	24
3.	Forrest Wall	BUF	35	T-1.	Beau Sulser	IND	24
4.	Andrew Velazquez	SWB	29	T-1.	Kyle Wright	GWN	24
5.	Drew Waters	GWN	28	5.	3 Players Tied		22
	HIT	's			COMPLE	TE GAMES	
1.	Jake Noll	ROC	131	T-1.	Connor Thomas	MEM	2
T-2.	Johan Camargo	GWN	126	T-1.	Kyle Wright	GWN	2
T-2.	Aderlin Rodriguez	TOL	126	T-3.	12 Pitchers Tied		1
<u>4.</u> 5.	Tomas Telis	STP	125	_			
5.	Gabriel Arias	COL	124				
	DOUE	BLES			SHUT	routs	
T-1.	Vidal Brujan	DUR	31	1.	Kyle Wright	GWN	2
T-1.	Nathan Lukes	DUR	31	T-2.	Sean Boyle	SWB	1
3. 4.	Blake Rutherford Gabriel Arias	CLT	30 29	_ T-2.	Colton Eastman	LHV	1 1
5.	2 Players Tied	COL	28	_ T-2.	Franklyn Kilome	SYR	1
٠.	•	LEC			INDIN CO	DITCUED	
	TRIP		_			PITCHED	
1.	Mickey Moniak	LHV	8	_ 1	Kyle Wright	GWN	137.0
T-2.	Kody Clemens Wander Franco	TOL DUR	6	2.	James Marvel Matthew Liberatore	IND MEM	131.2 124.2
T-2.	Mason McCoy	NOR	6	$-\frac{3.}{4.}$	Kirk McCarty	COL	124.0
5.	4 Players Tied	NON	5	5.	Beau Sulser	IND	122.2
	RUNS S	COPED			W	HIP	
4			70				4.40
1.	Ryan McBroom Vidal Brujan	OMA DUR	78 77	$-\frac{1}{2}$	Raynel Espinal Bowden Francis	WOR NAS, BUF	1.10
3.	Josh Lowe	DUR	76	-\\ \frac{2.}{3.}	Kyle Wright	GWN	1.12
T-4.	Johan Camargo	GWN	70	4.	Josh Lindblom	NAS	1.22
T-4.	Drew Waters	GWN	70	5.	Matthew Liberatore	MEM	1.25
	ON-BASE PE	RCENTAGE			BATTING AVE	RAGE AGAINST	
1.	Khalil Lee	SYR	.451	1.	Raynel Espinal	WOR	.202
2.	Tyler White	BUF	.424	$-\frac{1}{2}$	Bowden Francis	NAS, BUF	.205
3.	Johan Camargo	GWN	.401	3.	Riley O'Brien	LOU	.222
4.	Jose Miranda	STP	.397	4.	Kyle Wright	GWN	.228
5.	Juan Yepez	MEM	.382	5.	Kyle Hart	WOR	.246
	SLUGGING PI	ERCENTAGE			НО	LDS	
1.	Juan Yepez	MEM	.589	1.	Gabe Speier	OMA	12
2.	Aderlin Rodriguez	TOL	.565	2.	Phoenix Sanders	DUR	11
3.	Jose Miranda	STP	.563	3.	Phillip Diehl	LOU	9
4.	Kevin Smith	BUF	.561	4.	5 Players Tied		8
5.	Johan Camargo	GWN	.557				
	OP	S			SA	VES	
1.	Juan Yepez	MEM	.971	1.	Kaleb Ort	WOR	19
2.	Jose Miranda	STP	.960	2	Luke Barker	NAS	13
3.	Johan Camargo	GWN	.958	T-3.	Bryan Baker	BUF	11
4.	Khalil Lee	SYR	.951	T-3.	Andrew Bellatti	JAX	11
5.	Kevin Smith	BUF	.931	T-3.	Luis Garcia	SWB	11

	AUUTTUNAL TRIPLE-A EAST LEAUERS											
	BATTING	PITCHING										
Extra-Base Hits:	Aderlin Rodriguez (TOL), 58	Winning Percentage:	Raynel Espinal (WOR), .733									
Total Bases:	Aderlin Rodriguez (TOL), 245	Losses:	David Parkinson (LHV), 11									
At-Bats:	Blake Rutherford (CLT), 448	Games:	Phillip Diehl (LOU), 58									
Plate Appearances:	Ryan McBroom (OMA), 489	Games Finished:	Luke Barker (NAS), 38									
Games:	Darick Hall (LHV), 120	Hits Allowed:	Beau Sulser (IND), 150									
Sacrifice Bunts:	2 Players Tied, 7	Runs Allowed:	2 Players Tied, 87									
Sacrifice Flies:	Mickey Moniak (LHV), 8	Home Runs Allowed:	Jake Kalish (OMA), 31									
Hit By Pitch:	Brett Cumberland (NOR), 28	Hit Batters:	Robert Broom (COL), 14									
Strikeouts:	Zach Green (NAS), 148)	Wild Pitches:	Kyle Muller (GWN), 15									
Walks:	Tyler White (BUF), 80	Balks:	Jasseel De La Cruz (GWN), 5									
Caught Stealing:	Khalil Lee (SYR), 10	Double Plays Induced:	James Marvel (IND), 19									

GWINNETT TEAM TOTALS & LEAGUE RANKINGS (OUT OF 20 TEAMS)										
Team Batting		Team Pitc	hing							
Batting Average:	.245 (10th)	Low ERA:	3.72 (3rd)							
On-Base Percentage:	.325 (14th)	Low BAA:	.230 (4th)							
Slugging Percentage:	.414 (9th)	Low WHIP:	1.25 (3rd)							
OPS:	.739 (10th)	Complete Games	3 (T-1st)							
Hits:	1,030 (11th)	Shutouts:	9 (T-4th)							
At-Bats:	4,211 (10th)	Holds:	56 (T-6th)							
Runs:	614 (8th)	Saves:	31 (6th)							
RBI:	580 (T-7th)	Innings Pitched:	1,112.0 (T-9th)							
Doubles:	191 (T-15th)	Hits:	950 (17th)							
Triples:	15 (T-16th)	Runs:	504 (18th)							
Homers:	164 (6th)	Earned Runs:	460 (17th)							
Total Bases:	1,743 (8th)	Strikeouts:	1,191 (8th)							
Walks:	471 (13th)	Walks:	439 (T-16th)							
Strikeouts:	1,197 (9th)	Homers:	124 (17th)							
Sacrifice Bunts:	19 (6th)	Hit Batsmen:	41 (20th)							
Sacrifice Flies:	21 (20th)	Wild Pitches:	81 (6th)							
Hit-By-Pitch:	42 (20th)	Balks:	7 (T-7th)							
Stolen Bases:	99 (8th)	GIDP:	104 (1st)							
Caught Stealing:	36 (T-5th)	GO/AO Ratio:	1.10 (6th)							

Team Fielding	3
Fielding Percentage:	.983 (4th)
Total Chances:	4,577 (6th)
Putouts:	3,336 (T-9th)
Assists:	1,161 (4th)
Errors:	80 (17)
Double Plays:	120 (T-2nd)
Triple Plays:	1 (T-2nd)
Passed Balls:	13 (T-9th)
Stolen Bases Allowed:	83 (14th)
Caught Stealing:	23 (T-19th)

		6	WIN	NET	TSI	RIP	ERS	202	21 BA	TTI	lG					
	AVG	G	AB	R	Н	ТВ	2B	3B	HR	RBI	ВВ	so	SB/CS	OBP	SLG	OPS
Almonte, Abraham	.403	19	62	16	25	38	4	0	3	19	21	14	3/3	.554	.613	1.167
Anderson, Ian	.000	2	3	0	0	0	0	0	0	0	0	3	0/0	.000	.000	.000
Arcia, Orlando	.282	74	287	54	81	148	16	0	17	37	31	38	5/3	.351	.516	.867
Bradford, Chasen	.200	21	5	0	1	1	0	0	0	0	0	2	0/0	.200	.200	.400
Brugman, Jaycob	.000	1	3	0	0	0	0	0	0	0	0	1	0/0	.000	.000	.000
Burrows, Thomas	.000	19	2	0	0	0	0	0	0	0	0	2	0/0	.000	.000	.000
Camargo, Johan	.326	104	386	70	126	215	24	4	19	67	47	72	0/1	.401	.557	.958
Casteel, Ryan	.224	68	156	13	35	65	6	0	8	28	15	49	0/0	.299	.417	.716
Contreras, William	.290	44	155	26	45	80	8	0	9	29	13	36	0/0	.357	.516	.873
d'Arnaud, Travis	.235	6	17	2	4	4	0	0	0	1	2	4	0/0	.316	.235	.551
Davidson, Tucker	.000	3	4	0	0	0	0	0	0	0	0	4	0/0	.000	.000	.000
De La Cruz, Jasseel	.111	11	9	0	1	1	0	0	0	1	0	8	0/0	.111	.111	.222
Demeritte, Travis	.282	81	266	51	75	153	15	0	21	57	33	99	7/1	.363	.575	.938
Elder, Bryce	.000	- 5	6	0	0	0	0	0	0	0	0	4	0/0	.000	.000	.000
Ervin, Phillip	.192	85	229	29	44	76	6	1	8	28	35	70	11/4	.301	.332	.633
Franco, Maikel	.167	10	30	4	5	5	0	0	0	0	- 5	6	0/0	.286	.167	.452
Goins, Ryan	.233	91	300	27	70	99	9	1	6	35	32	100	3/1	.305	.330	.635
Gore, Terrance	.232	49	69	19	16	22	4	1	0	1	13	29	18/4	.361	.319	.680
Heredia, Guillermo	.333	1	3	0	1	1	0	0	0	0	0	0	0/0	.333	.333	.667
Inciarte, Ender	.190	6	21	2	4	6	2	0	0	1	1	7	0/0	.292	.286.	.577
Jackson, Alex	.287	30	108	21	31	75	9	1	11	36	11	35	1/0	.366	.694	1.060
Johnstone, Connor	.000	19	8	0	0	0	0	0	0	0	0	6	0/0	.000	.000	.000
Kazmar Jr., Sean	.215	83	256	29	55	91	9	0	9	26	17	44	3/0	.264	.355	.620
Kingham, Nolan	.250	3	4	0	1	1	0	0	0	0	0	0	0/0	.250	.250	.500
Kipnis, Jason	.290	59	193	36	56	100	10	2	10	32	27	50	1/0	.390	.518	.908
Langeliers, Shea	.182	5	11	3	2	4	2	0	0	1	3	6	0/0	.357	.364	.721
Lee, Dylan	.500	20	4	2	2	3	_ -	0	0	1	0	2	0/0	.500	.750	1.250
Lucroy, Jonathan	.220	31	91	10	20	30	4	0	2	16	17	20	0/0	.351	.330	.680
Martinez, Carlos	.333	3	15	1	5	6	1	0	0	3	0	2	0/0	.333	.400	.733
Morales, Jonathan	.145	49	152	9	22	33	5	0	2	12	3	29	0/0	.160	.217	.377
Muller, Kyle	.250	11	20	1	5	6	1	0	0	2	0	11	0/0	.250	.300	.550
Newcomb, Sean	.000	7	1	0	0	0		0	0	0	0	1	0/0	.000	.000	.000
Pache, Cristian	.265	89	321	50	85	133	15	0	11	44	30	97	9/7	.330	.414	.744
Roark, Tanner	.333	15	6	0	2	2	0	0	0	0	0	3	0/0	.333	.333	.667
Rodriguez, Jose	.083	10	12	0	1	1	0	0	0	0	0	5	0/0	.083	.083	.167
Rosario, Eddie	.196	13	51	7	10	24		0	4	16	2	6	0/0	.226	.471	.697
Sanchez, Yolmer	.216	102	310	36	67	109	9	3	9	35	35	88	6/3	.309	.352	.660
Snider, Travis	.174	63	138	19	24	42	6	0	4	15	26	63	3/0	.305	.304	.610
Tomlin, Josh	.000	1	1	0	0	0	0	0	0	0	0	1	0/0	.000	.000	.000
Toussaint, Touki	.000	3	2	0	0	0	0	0	0	0	0	2	0/0	.000	.000	.000
Tromp, Chadwick	.176	5	17	0	3	3	0	0	0	0	0	5	0/0	.176	.176	.353
Unroe, Riley	.061	13	33	4	2	2	0	0	0	0	5	8	1/0	.184	.061	.245
Waters, Drew	.240	103	404	70	97	154	22	1	11	37	47	142	28/9	.329	.381	.710
Wilson, Bryse	.143	6	7	1	1	1 1	- 22	0	0	0	- 47	3	0/0	.143	.143	.286
Wright, Kyle	.143	16	33	2	6	9	1	1	0	0	0	20	0/0	.182	.273	.454
TEAM TOTALS	.245	129	4.211	614	1.030	1,743	191	15	164	580	471	1.197	99/36	.325	.414	.739
TEAM TOTALS	.245	129	4,211	614	1,030	1,/43	191	15	164	580	4/1	1,197	99/36	.325	.414	./38

		IJ۷	NINI	YET	51	RIPE	H5	<u> 202</u>	I PITO	CHIN	1						
	W-L	ERA	G	GS	CG	SHO	GF	HLD	SV/OP	IP	Н	R	ER	HR	ВВ	so	BAA
Anderson, lan	0-0	3.68	4	4	0	0	0	0	0/0	14.2	12	6	6	0	9	20	.218
Arano, Victor	1-2	2.50	32	0	0	0	8	6	2/4	36.0	25	11	10	3	15	45	.198
Biddle, Jesse	1-1	2.67	32	0	0	0	3	8	1/3	33.2	28	11	10	3	16	55	.224
Bradford, Chasen	5-0	3.42	36	0	0	0	7	6	0/1	52.2	52	21	20	7	12	45	.257
Burrows, Thomas	3-1	2.64	35	1	0	0	1	4	0/1	47.2	29	17	14	4	34	67	.176
Chavez, Jesse	1-0	2.25	13	0	0	0	8	1	2/3	20.0	12	6	5	1	8	27	.179
Davidson, Tucker	2-2	1.17	4	4	0	0	0	0	0/0	23.0	11	3	3	2	5	28	.141
De La Cruz, Jasseel	1-3	7.03	20	15	0	0	0	0	0/0	56.1	63	45	44	8	33	55	.278
Edwards Jr., Carl	0-0	0.00	1	0	0	0	0	0	0/0	1.0	0	0	0	0	1	3	.000
Elder, Bryce	2-3	2.21	7	7	0	0	0	0	0/0	36.2	18	10	9	1	20	40	.143
Flaa, Jay	1-2	5.82	31	0	0	0	8	2	1/1	34.0	31	25	22	3	30	43	.235
Greene, Shane	0-0	2.08	4	0	0	0	1	0	0/0	4.1	4	1	1	0	2	5	.250
Hernandez, Daysbel	0-1	7.45	10	0	0	0	1	1	0/1	9.2	8	8	8	1	7	12	.235
Horacek, Mitch	1-2	4.60	14	0	0	0	3	1	0/0	15.2	12	8	8	3	8	16	.214
Johnstone, Connor	3-8	4.84	33	16	0	0	1	0	0/0	74.1	72	43	40	15	10	48	.258
Jones, Nate	0-0	0.00	1	0	0	0	0	0	0/0	1.0	0	0	0	0	0	2	.000
Kelley, Trevor	3-4	1.52	37	0	0	0	12	7	2/4	41.1	27	10	7	2	18	46	.193
Kingham, Nolan	0-5	10.13	7	6	0	0	0	0	0/1	29.1	46	33	33	9	14	20	.365
Lee, Dylan	5-1	1.54	35	0	0	0	8	6	1/2	46.2	29	11	8	4	6	54	.176
Lopez, Yoan	3-2	3.03	32	0	0	0	12	6	2/4	32.2	30	13	11	3	11	35	.250
Martin, Chris	0-0	7.36	4	0	0	0	0	1	0/0	3.2	4	3	3	0	1	4	.267
Minter, A.J.	0-0	0.00	7	0	0	0	7	0	6/6	7.1	0	0	0	0	3	10	.000
Muller, Kyle	5-4	3.39	17	17	0	0	0	0	0/0	79.2	66	37	30	9	42	93	.223
Newcomb, Sean	3-0	1.62	15	0	0	0	13	0	4/4	16.2	9	3	3	1	4	28	.153
Roark, Tanner	4-1	2.14	24	3	0	0	4	2	3/4	46.1	38	11	11	2	16	44	.226
Rodriguez, Jose	6-6	5.29	19	17	0	0	0	0	0/0	78.1	87	51	46	16	21	66	.281
Santana, Edgar	2-0	9.00	3	0	0	0	1	0	0/1	3.0	2	3	3	1	1	4	.182
Strider, Spencer	0-0	0.00	1	0	0	0	0	1	0/0	1.0	1	0	0	0	0	3	.250
Tice, Ty	1-0	7.36	11	0	0	0	2	1	0/0	11.0	13	9	9	4	5	8	.302
Tomlin, Josh	0-0	9.00	1	0	0	0	0	0	0/0	3.0	4	3	3	1	1	2	.308
Toussaint, Touki	2-1	3.48	7	4	0	0	0	2	0/0	20.2	12	8	8	1	12	28	.174
Webb, Jacob	1-2	3.00	24	0	0	0	19	1	6/7	24.0	17	9	8	2	7	34.	.193
Wilson, Brooks	0-0	1.50	6	0	0	0	6	0	1/1	6.0	2	1	1	0	2	11	.100
Wilson, Bryse	5-2	4.23	10	9	1	0	1	0	0/0	55.1	61	26	26	8	16	42	.284
Wright, Kyle	10-5	3.02	24	24	2	2	0	0	0/0	137.0	117	52	46	9	45	137	.228
Ynoa, Huascar	0-0	4.32	2	2	0	0	0	0	0/0	8.1	8	6	4	1	4	11	.250
TEAM TOTALS	71-58	.372	129	129	3	9	126	56	31/48	1112.0	950	504	460	124	439	1191	.230

				G	WIN	NET	T ST	FIP
FIRST BASE	PCT	G	GS	тс	РО	Α	Е	DP
Camargo	.989	59	56	475	456	14	5	51
Casteel	.996	30	29	230	208	21	1	21
Demeritte	.923	1	1	13	11	1	1	3
Franco	1.000	8	- 8	68	66	2	0	8
Goins	1.000	1	1	7	6	1	0	0
Kazmar Jr.	1.000	11	9	71	67	4	0	8
Lucroy	1.000	2	2	11	11	0	0	3
Morales	.983	9	7	58	53	3	1	6
Snider	.991	19	14	111	105	5	1	11
Unroe	1.000	2	2	15	14	1	0	1
SECOND BASE	PCT	G	GS	TC	РО	Α	Е	DP
Arcia	.667	1	1	3	1	1	1	0
Demeritte	1.000	1	0	2	1	1	0	1
Goins	.971	31	25	103	40	60	3	16
Kazmar Jr.	.978	24	22	89	29	58	2	11
Kipnis	.978	48	44	178	65	109	4	36
Morales	1.000	1	1	2	0	2	0	0
Sanchez	.993	41	35	148	55	92	1	22
Unroe	1.000	2	1	7	4	3	0	0
THIRD BASE	PCT	G	GS	TC	PO	Α	Е	DP
Arcia	.889	3	3	9	3	5	1	1
Camargo	.924	47	44	92	19	66	7	8
Goins	1.000	16	14	45	10	35	0	2
Kazmar Jr.	.939	40	34	99	15	78	6	14
Morales	1.000	2	2	2	0	2	0	0
Sanchez	.923	32	28	78	25	47	6	3
Tromp	.000	1	0	0	0	0	0	0
Unroe	1.000	4	4	4	1	3	0	1
SHORTSTOP	PCT	G	GS	TC	PO	Α	E	DP
Arcia	.980	65	63	255	82	168	5	46
Camargo	.857	1	1	7	2	4	1	0
Goins	.968	46	44	154	48	101	5	25
Kazmar Jr.	1.000	1	1	2	0	2	0	0
Sanchez	.973	21	19	73	18	53	2	7

0

0 0

1.000

Unroe

LEFT FIELD	PCT	G	GS	TC	РО	Α	Е	DP
Almonte	.857	9	9	7	6	0	1	0
Arcia	1.000	4	4	6	6	0	0	0
Demeritte	1.000	7	7	17	17	0	0	0
Ervin	.985	37	30	65	60	4	1	1
Gore	1.000	23	20	36	36	0	0	0
Inciarte		1	1	0	0	0	0	0
Kipnis	1.000	6	5	7	7	0	0	0
Rosario	.889	3	3	9	8	0	1	0
Sanchez		1	1	0	0	0	0	0
Snider	1.000	7	7	9	9	0	0	0
Waters	1.000	44	43	69	65	4	0	1
CENTER FIELD	PCT	G	GS	TC	PO	Α	Е	DP
Ervin	1.000	9	6	12	12	0	0	0
Gore		1	0	0	0	0	0	0
Heredia	1.000	1	1	2	2	0	0	0
Inciarte	1.000	5	5	7	6	1	0	0
Pache	.960	79	77	150	141	3	6	0
Rosario	1.000	6	6	15	14	1	0	0
Waters	.978	38	34	89	82	5	2	1
RIGHT FIELD	PCT	G	GS	TC	PO	Α	Е	DP
Almonte	1.000	8	8	15	14	1	0	0
Camargo		1	1	0	0	0	0	0
Demeritte	.990	54	52	98	92	5	1	1
Ervin	1.000	27	23	39	38	1	0	1
Inciarte	1.000	3	3	3	3	0	0	0
Pache	1.000	4	4	6	6	0	0	0
Rosario	1.000	2	2	4	4	0	0	0
Sanchez	1.000	5	3	8	6	2	0	1
Snider	1.000	11	11	18	18	0	0	1
Waters	.962	25	25	53	49	2	2	0

CATCHERS	PCT	G	GS	TC	РО	Α	Е	DP	PB	CWP	SB	CS	ATT	CS PCT	PICKOFFS	W-L
Casteel	1.000	6	5	63	59	4	0	0	1	10	6	0	6	.000	1	2-3
Contreras	.993	34	29	272	257	13	2	1	5	15	21	2	23	.087	0	23-6
d'Arnaud	1.000	6	6	43	39	4	0	0	0	2	2	2	4	.500	0	5-1
Jackson	.986	23	23	219	203	13	3	3	1	16	10	4	14	.286	1	11-12
Langeliers	.974	3	3	38	34	3	1	0	1	0	1	1	2	.500	0	3-0
Lucroy	.996	24	23	237	220	16	1	0	1	8	18	5	23	.217	0	8-15
Martinez	1.000	3	3	40	36	4	0	0	1	2	3	0	3	.000	0	2-1
Morales	1.000	38	32	308	285	23	0	2	3	24	16	7	23	.304	1	17-15
Tromp	.959	5	5	49	45	2	2	1	0	4	6	2	8	.250	0	0-5

ADDITIONAL DEFENSE

Outfield Assists (29)	.Waters (11), Demeritte (5), Ervin (5), Pache (3), Sanchez (2), Almonte (1), Inciarte (1), Rosario (1)
Pitcher Pickoffs (6)	Kingham (2), Muller (2), Burrows (1), Lopez (1)
Pitcher-Assisted Double Plays	(9)
Ditcher Errore (4)	Davidson (1) De La Cruz (1) Muller (1) Toussaint (1)

TEAM HIGHS & LOWS

OFFENSE:	
Most Runs, Inning	
Most Runs, Game	
Fewest Runs, Game	
Most Hits, Game	18 (3x, last: 7/18 at Charlotte)
Fewest Hits, Game	
Most Doubles, Game	5 (3x, last: 7/18 at Charlotte)
Most Triples, Game	
Most Home Runs, Game	
Most Home Runs, Inning	
Most Extra-Base Hits, Game	
Most Stolen Bases, Game	
Most Caught Stealing, Game	
Most Left on Base, Game	
Most Hits with RISP, Game	
Most Strikeouts, Game	
Most Walks, Game	
Most Hit-By-Pitch, Game	
Most GIDP, Game	
Long Multi-Game Scoring Drought	
zong mana damo doding droag minimininininininininininininininininin	gs (6/20 6/20)
PITCHING:	
Most Strikeouts, Game	
Most Walks, Game	10 (2x, last: 8/22 at Louisville)
Most Runs Allowed, Inning	8 (1st Inning, 6/23-G1 at Norfolk)
Most Runs Allowed, Game	12 (7/18 at Charlotte)
Fewest Runs Allowed, Game	0 (9x, last: 9/19 vs. Nashville)
Most Hits Allowed, Game	
Fewest Hits Allowed, Game	
Most Home Runs Allowed, Game	
Most Hit Batsmen, Game	
Most Wild Pitches, Game	
Most Balks, Game	
Long Multi-Game Scoreless Streak	
DEFENSE:	0 (7 1 1 40 (0 1 1 2 2 2 2 2 2 2 2 2 2 2 2 2 2 2 2 2
Most Double Plays Turned, Game	
Most Triple Plays Turned, Game	
Most Errors, Game	
Most Stolen Bases Allowed, Game	
Most Caught Stealing, Game	2 (8/8-G1 vs. Charlotte)
TEAM MISCELLA	NEUIIC
Long Winning Streak	7 Games (8/6-8/13)
Long Losing Streak	6 Games (2x, last: 7/1-7/7)
Largest Margin of Victory	
Largest Margin of Defeat	8 Runs (7/6 vs. Nashville, 0-8)
Largest Comeback Win	
Largest Blown Lead (Loss)	3 Runs (4x, last: 8/6 vs. Charlotte, 5-2, 6-10)
Lawrent Carra Inniana	40 (5/4 . 1 0) . 1 !!)
Longest Game, Innings	
Longest Game, Time	
Longest 9.0-Inning Game, Time	
Shortest 9.0-Inning Game, Time	2:09 (5/22 at Nashville)
1 11 044	5 454 (7/0 N 1 1 11 11 11
Largest Home Attendance	

 Largest Road Attendance
 10,716 (5/22 at Nashville)

 Longest Total Delay
 2:12 (8/11 vs. Durham)

 Series Victories
 12 (last: 9/29-10/3 vs. Jacksonville)

 Series Losses
 7 (last: 9/23-9/26 at Durham)

 Series Splits
 3 (last: 9/1-9/5 vs. Memphis)

 Series Sweeps
 1 (7/13-7/18 at Charlotte)

 Series Swept
 2 (last: 9/23-9/26 at Durham)

INDIVIDUAL HIGHS & LOWS, GAME

HITTING (GAME): Hits	4 (9x, last: Demeritte, 8/21 at Louisville)
Runs	
Doubles	
Triples	
Home Runs	
Extra-Base Hits	
Total Bases	
RBI	
Strikeouts	
Walks	
Hit-by-Pitch Stolen Bases	
Caught Stealing	
Caugiti Stealing	I (30x, last. Facile, 10/2 vs. Jacksonville)
PITCHING (GAME):	
Innings (Start)	
Innings (Relief)	
Strikeouts (Start)	
Strikeouts (Relief)	6 (Burrows, 5/20 at Nashville)
Walks (Start)	
Walks (Relief)	
Hits (Start)	
Hits (Relief)	8 (Roark, 6/1 vs. Jacksonville)
Earned Runs (Start)	
Earned Runs (Relief)	
Home Runs (Start)	
Home Runs (Relief) Low-Hit 9.0 IP CG	
Low-Run 9.0 IP CG	
LOW-Rull 9.0 IF CG	U Kulis (K. Wilgill, 9/19 vs. Nasilville)
DEFENSE (GAME):	
Outfield Assists	2 (Demeritte, 7/22 vs. Norfolk)
Errors	
Pickoffs	
Caught Stealing	
	· · · · · · · · · · · · · · · · · · ·
etdeave	

STREAKS

Hitting Streak	
RBI Streak	
Homer Streak	
Maid-i iit Gairie Gacak	
PITCHING (LONGEST IN 2021 ONLY):	2 Charter (2), Lant IV, Wright 0/0 0/40)
PITCHING (LONGEST IN 2021 ONLY): Consecutive Starts with Win	
PITCHING (LONGEST IN 2021 ONLY): Consecutive Starts with Win Consecutive Starts with Loss	
PITCHING (LONGEST IN 2021 ONLY): Consecutive Starts with Win	4 Starts (Johnstone, 5/13-6/4)

INDIVIDUAL HIGHS & LOWS, SEASON

<u>HITTING (SEASON):</u>		PITCHING (SEASON):	
Batting*	Camargo (.326)	ERA*	Wright (3.02)
On-Base Pct*	Camargo (.401)	WHIP*	
	Camargo (.557)	BAA*	
OPŠ*	Camargo (.958)	Wins	
Hits	Camargo (126)	Strikeouts	Wright (137)
Runs	Camargo/Waters (70)	Innings	Wright (137.0)
	Camargo (24)	Games	
Triples	Camargo (4)	Starts	Wright (24)
Homers	Demeritte (21)	Complete Games	
Total Bases	Camargo (215)	CG Shutouts	Wright (2)
RBI	Camargo (67)	Quality Starts	
Stolen Bases	Waters (28)	Holds	
Walks	Camargo/Waters (47)	Saves	Minter/Webb (6)
Strikeouts	Waters (142)	Losses	Johnstone (8)
	Sanchez/Waters (7)	Hits Allowed	Wright (117)
	Camargo (34)	Runs Allowed	Wright (52)
GIDP	Goins/Sanchez (10)	Homers Allowed	
Sac Bunts	Wilson, Bry. (5)	Wild Pitches	Muller (15)
Sac Flies	Arcia/Lucroy (3)	Balks	
	*Qualifying		*Qualifying
	, , ,		. , ,

OFFENSIVE (LONGEST IN 2021 ONLY):

	2021 RECOR
At Coolray Field	38-26
On the Road	
Day Games	11-12
Night Games	
Extra Innings	6-6
Doubleheaders	9-7
Shutout Decisions	9-12
Last At-Bat Decisions	15-11
Walk-Off Decisions	6-7
Stripers Score First	
Stripers Score Second	27-30
Vs. LH Starter	22-21
Vs. RH Starter	49-37
1-Run Games	23-22
2-Run Games	10-8
3-Run Games	8-8
+3-Run Games	30-20
Scoring 10+ Runs	15-0
Leading After 6 Innings	55-6
Leading After 7 Innings	
Leading After 8 Innings	
Tied After 6 Innings	
Tied After 7 Innings	
Tied After 8 Innings	
Trailing After 6 Innings	
Trailing After 7 Innings	
Trailing After 8 Innings	

RΟ	BREAKDOWN
3	With a HR60-30
	Without a HR11-28
2	Allowing a HR35-41
2	Allowing No HR36-17
	9
7	With an Error35-29
2	Without an Error36-29
7	Vs. Southeast Division57-54
6	Vs. Charlotte16-2
)	Vs. Durham5-12
1	Vs. Jacksonville4-7
7	Vs. Memphis15-9
	Vs. Nashville11-18
2	Vs. Norfolk6-6
3	
3	Vs. Midwest Division14-4
)	Vs. Columbus5-1
)	Vs. Louisville9-3
3	Best Record
1	Worst Record
)	Midway Point (65 Games) 31-34 (7/17)
5	
9	Days Alone in First4
5	Days Tied for First
	Longest Stretch in First
3	Largest Lead for First1.0 Game (5/15-5/16)
Ó	Furthest Out of First15.0 Games (7/7, 7/11-7/14)

	TEAM SITUATIONAL STA	TISTICS
	HITTING	PITCHING
Total:	.245, 164 HR, 580 RBI, .739 OPS	3.72 ERA, .230 BAA, 1191 SO, 124 HR
Home:	.252, 74 HR, 282 RBI, .747 OPS	3.63 ERA, .238 BAA, 586 SO, 58 HR
Road:	.238, 90 HR, 298 RBI, .732 OPS	3.82 ERA, .222 BAA, 605 SO, 66 HR
Day:	.218, 32 HR, 91 RBI, .693 OPS	3.48 ERA, .222 BAA, 196 SO, 23 HR
Night:	.250, 132 HR, 489 RBI, .748 OPS	3.78 ERA, .232 BAA, 995 SO, 101 HR
Vs. LH:	.242, 65 HR, 206 RBI, .759 OPS	.236 BAA, 206 BB, 467 SO, 48 HR
Vs. RH:	.246, 99 HR, 374 RBI, .729 OPS	.226 BAA, 233 BB, 724 SO, 76 HR
Leading Off:	.245, 38 HR, 43 RBI, .740 OPS	.238 BAA, 100 BB, 289 SO, 29 HR
Bases Empty:	.236, 86 HR, 86 RBI, .709 OPS	.223 BAA, 248 BB, 689 SO, 62 HR
Runners On:	.256, 78 HR, 494 RBI, .778 OPS	.240 BAA, 191 BB, 502 SO, 62 HR
Bases Loaded:	.314, 8 HR, 95 RBI, .960 OPS	.239 BAA, 5 BB, 26 SO, 3 HR
RISP:	.260, 48 HR, 414 RBI, .793 OPS	.238 BAA, 127 BB, 312 SO, 34 HR
RISP/2 Outs:	.250, 23 HR, 171 RBI, .783 OPS	.227 BAA, 56 BB, 129 SO, 12 HR
No Outs:	.257, 55 HR, 143 RBI, .764 OPS	.243 BAA, 143 BB, 411 SO, 42 HR
1 Out:	.232, 53 HR, 212 RBI, .716 OPS	.232 BAA, 153 BB, 401 SO, 44 HR
2 Outs:	.244, 56 HR, 225 RBI, .736 OPS	.215 BAA, 143 BB, 379 SO, 38 HR

	BATTING BY MONTH														
AVG G 2B 3B HR RBI SB OBP SLG OPS															
May:	.254	24	43	2	36	138	24	.366	.445	.811					
June:	.227	25	36	3	21	88	23	.308	.357	.665					
July:	.271	28	52	2	47	161	23	.352	.479	.831					
August:	.237	25	30	6	30	103	14	.298	.401	.700					
September:	.235	24	25	1	29	83	15	.298	.385	.683					
October:	.186	3	5	1	1	7	0	.265	.302	.568					

	PITCHING BY MONTH													
	W-L ERA IP R ER HR BB SO BAA													
May:	14-10	3.50	211.0	90	82	28	65	240	.222					
June:	9-16	4.55	213.2	115	108	26	94	223	.263					
July:	17-11	4.50	242.0	131	121	37	100	261	.240					
August:	18-7	2.99	216.2	81	72	15	90	223	.214					
September:	11-13	3.12	201.2	80	70	17	83	209	.209					
October:	2-1	2.33	27.0	7	7	1	7	35	.242					

HITTING BREAKDOWN

RUNS/INNING:	1	2	3	4	5	6	7	8	9	Х	тот
Stripers:	77	54	64	66	82	69	81	61	46	14	614
Opponents:	72	62	75	62	50	61	48	33	26	15	504

			НС	OME RU	INS				N	IULTI-GAME	S
Player	1R	2R	3R	GS	Tot.	Off LH	Off RH	Team W-L	Hit	RBI	HR
Almonte	2	-	-	1	3	1	2	3-0	8	5	-
Arcia	12	5	-	-	17	7	10	10-4	21	10	2
Brugman	-	-	-	-	-	-	-	0-0	-	-	-
Camargo	7	8	4	-	19	10	9	12-6	35	18	1
Casteel	2	5	-	1	8	5	3	6-2	8	9	-
Contreras	5	3	1	-	9	2	7	8-1	11	7	-
d'Arnaud	-	-	-	-	-	-	-	0-0	1	-	-
Demeritte	10	5	3	3	21	10	11	18-3	18	14	-
Ervin	5	2	1	-	8	5	3	5-3	7	7	-
Franco	-	-	-	-	-	-	-	0-0	1	-	-
Goins	4	2	-	-	6	1	5	5-1	17	8	-
Gore	-	-	-	-	-	-	-	0-0	4	-	-
Heredia	-	-	-	-	-	-	-	0-0	-	-	-
Inciarte	-	-	-	-	-	-	-	0-0	-	-	-
Jackson	4	4	1	2	11	8	3	5-2	11	10	3
Kazmar Jr.	5	3	1	-	9	3	6	6-3	9	7	-
Kipnis	4	5	1	-	10	1	9	8-2	17	10	-
Langeliers	-	_	-	-	-	-	-	0-0	1	-	-
Lucroy	1	-	1	-	2	-	2	1-1	4	3	-
Martinez	-	-	-	-	-	-	-	0-0	2	1	-
Morales	1	-	1	-	2	1	1	2-0	2	2	-
Pache	8	1	2	-	11	4	7	7-3	23	10	1
Rosario	2	-	1	1	4	-	4	4-0	2	5	-
Sanchez	6	2	1	-	9	4	5	5-3	14	7	1
Snider	2	1	1	-	4	-	4	4-0	3	4	-
Tromp	-	-	-	-	-	-	-	0-0	-	-	-
Unroe	-	-	-	-	-	-	-	0-0	-	-	-
Waters	6	3	2	-	11	4	7	5-5	23	9	1
Total:	86	49	21	8	164						

HOME RUN VARIANTS

Back-to-Back Homers (4x):

Almonte (GS) / Snider, 5/7 at CLT (1st Inning)
Jackson (2R) / Contreras, 7/14 at CLT (1st Inning)
Pache (1R) / Arcia, 8/11-G2 vs. DUR (1st Inning)
Camargo (2R) / Kipnis, 8/20 at LOU (3rd Inning)

Back-to-Back-to-Back Homers (1x):

Arcia (2R) / Camargo / Demeritte, 5/8 at CLT (6th Inning)

Walk-Off Homers (1x):

Arcia (Solo), 5/16 vs. LOU (9th Inning)

Pinch-Hit Homers (5x):

Demeritte (1R), 5/12 vs. LOU (7th Inning) Casteel (2R), 6/3 vs. JAX (7th Inning) Ervin (2R), 7/7 vs. NAS (6th Inning) Snider (3R), 8/21 at LOU (8th Inning) Ervin (1R), 9/3 vs. MEM (7th Inning)

Leadoff (Game) Homers (4x):

Waters (2x), 5/19 at NAS, 7/22 vs. NOR Arcia (1x), 7/3 at DUR Pache (1x), 8/8-G2 vs. CLT

HITTING STREAKS (10-PLUS GAMES)											
Player	Length/Dates	Stats									
Arcia	13G (5/4-5/18)	.393 (22-56), 4 2B, 7 HR, 17 R, 12 RBI									
Contreras	13G (7/10-7/27)	.385 (20-52), 5 2B, 7 HR, 14 R, 20 RBI									
Camargo	12G (9/11-10/3)	.467 (21-45), 5 2B, 1 3B, 4 HR, 7 R, 12 RBI									
Demeritte	10G (6/2-7/21)	.372 (16-43), 2 2B, 3 HR, 10 R, 8 RBI									

ON-BASE STREAKS (15-PLUS GAMES)											
Player	Length/Dates	Stats									
Camargo	20G (7/22-8/14)	.347 (26-75), 4 2B, 2 3B, 2 HR, 14 RBI, 6 BB									
Camargo	18G (6/18-7/8)	.303 (20-66), 6 2B, 2 HR, 7 RBI, 7 BB									

				PINCH F	HITTERS					
Player	AVG.	AB	R	Н	2B	3B	HR	RBI	BB	SO
Almonte	1.000	1	0	1	0	0	0	2	0	0
Arcia		0	1	0	0	0	0	0	1	0
Camargo	.000	1	0	0	0	0	0	0	0	0
Casteel	.107	28	2	3	1	0	1	5	0	10
Contreras	.500	2	1	1	0	0	0	0	0	0
Demeritte	.250	8	3	2	1	0	1	1	3	4
Ervin	.200	15	4	3	0	0	2	5	5	5
Franco	1.000	1	1	1	0	0	0	0	0	0
Goins	.000	2	0	0	0	0	0	0	0	1
Gore	.200	5	0	1	0	0	0	0	3	3
Jackson	.000	1	0	0	0	0	0	0	0	1
Kazmar Jr.	.000	11	0	0	0	0	0	0	0	4
Kipnis	.000	1	0	0	0	0	0	0	1	0
Langeliers	.000	1	1	0	0	0	0	0	1	0
Lee, D.	.000	1	0	0	0	0	0	0	0	1
Lucroy	.000	3	0	0	0	0	0	0	1	0
Morales	.000	2	0	0	0	0	0	0	0	0
Pache	.333	3	0	1	0	0	0	1	1	1
Sanchez	.000	10	1	0	0	0	0	0	1	4
Snider	.150	20	4	3	1	0	1	4	4	7
Unroe	.000	4	0	0	0	0	0	0	0	1
Totals:	.133	120	18	16	3	0	5	18	20	42

STARTS

By Batting Order

- 1: Waters (91), Pache (23), Inciarte (6), Arcia (5), Almonte (1), Ervin (1), Gore (1), Sanchez (1)
- Pache (46), Kipnis (25), Arcia (18), Goins (13), Rosario (11), Demeritte (5), Waters (3), Sanchez (2), Almonte (1), Camargo (1), Ervin (1), Gore (1), Heredia (1), Kazmar Jr. (1)
- 3: Arcia (49), Camargo (45), Kipnis (12), d'Arnaud (6), Demeritte (6), Jackson (3), Lucroy (3), Contreras (2), Pache (2), Franco (1)
- 4: Camargo (54), Demeritte (25), Jackson (17), Contreras (6), Kipnis (6), Casteel (5), Franco (5), Lucroy (5), Almonte (3), Rosario (2), Kazmar Jr. (1)
- 5: Contreras (29), Demeritte (14), Kazmar Jr. (13), Lucroy (13), Goins (12), Kipnis (11), Almonte (8), Jackson (8), Casteel (4), Tromp (4), Camargo (3), Franco (3), Langeliers (2), Sanchez (2), Snider (2), Ervin (1)
- 6: Goins (32), Kazmar Jr. (17), Casteel (14), Demeritte (13), Sanchez (10), Ervin (9), Snider (8), Pache (7), Lucroy (5), Waters (5), Almonte (4), Contreras (3), Jackson (1), Langeliers (1)
- 7: Ervin (27), Kazmar Jr. (22), Sanchez (21), Goins (19), Snider (13), Casteel (7), Pache (6), Demeritte (5), Morales (4), Waters (3), Almonte (1), Tromp (1)
- 8: Sanchez (37), Morales (22), Ervin (17), Kazmar Jr. (12), Snider (10), Gore (9), Goins (8), Unroe (7), Casteel (5), Brugman (1), Martinez (1)
- 9: Starting Pitchers (76), Morales (16), Sanchez (13), Gore (9), Ervin (4), Snider (4), Casteel (2), Kazmar Jr. (2), Martinez (2), Unroe (1)

By Position

- C: Morales (32), Contreras (29), Jackson (23), Lucroy (23), d'Arnaud (6), Casteel (5), Tromp (5), Langeliers (3), Martinez (3)
- 1B: Camargo (56), Casteel (29), Snider (14), Kazmar Jr. (9), Franco (8), Morales (7), Lucroy (2), Unroe (2), Demeritte (1), Goins (1)
- 2B: Kipnis (44), Sanchez (35), Goins (25), Kazmar Jr. (22), Arcia (1), Morales (1), Unroe (1)
- 3B: Camargo (44), Kazmar Jr. (34), Sanchez (28), Goins (14), Unroe (4), Arcia (3), Morales (2)
- **SS:** Arcia (63), Goins (44), Sanchez (19), Camargo (1), Kazmar Jr. (1), Unroe (1)
- LF: Waters (42), Ervin (30), Gore (20), Almonte (9), Demeritte (7), Snider (7), Kipnis (5), Arcia (4), Rosario (3), Heredia (1), Sanchez (1)
- **CF:** Pache (77), Waters (35), Ervin (6), Rosario (6), Inciarte (5)
- RF: Demeritte (52), Waters (25), Ervin (23), Snider (11), Almonte (8), Pache (4), Sanchez (3), Rosario (2), Camargo (1)
- DH: Contreras (11), Demeritte (8), Jackson (6), Kipnis (5), Snider (5), Casteel (3), Pache (3), Kazmar Jr. (2), Rosario (2), Almonte (1), Arcia (1), Brugman (1), Camargo (1), Ervin (1), Franco (1), Inciarte (1), Lucroy (1)

]	PITCH	ING BI	REAKD	OWN					
	W-L	ERA	IP	Н	R	ER	HR	BB	SO	BAA	SO/9	BB/9
Starters:	32-38	4.30	571.2	536	297	273	70	227	562	.247	8.85	3.57
Relievers:	39-20	3.11	540.1	414	207	187	54	212	629	.212	10.48	3.53
Total:	71-58	3.72	1112.0	1030	504	460	124	439	1191	.230	9.64	3.55

		STRIP	PERS STA	ARTING	PITCH	ERS (14	IN 202	1)	
Pitcher	W-L	ERA	BAA	GS	QS	5.0+	7.0+	Team W-L	Run Support
Anderson, lan	0-0	3.68	.218	4	0	1	0	3-1	1.75 RPG (7 Tot.)
Burrows, Thomas	0-0	0.00	.000	1	0	0	0	1-0	0.00 RPG (0 Tot.)
Davidson, Tucker	2-2	1.17	.141	4	4	3	2	2-2	4.00 RPG (16 Tot.)
De La Cruz, Jasseel	0-3	7.02	.284	15	0	2	0	8-7	2.27 RPG (34 Tot.)
Elder, Bryce	2-3	2.21	.143	7	2	5	1	4-3	1.57 RPG (11 Tot.)
Johnstone, Connor	1-8	6.23	.292	16	0	2	0	4-12	1.56 RPG (25 Tot.)
Kingham, Nolan	0-4	8.89	.355	6	0	3	0	2-4	1.33 RPG (8 Tot.)
Muller, Kyle	5-4	3.39	.223	17	6	9	0	13-4	3.52 RPG (60 Tot.)
Roark, Tanner	0-0	0.00	.143	3	0	0	0	2-1	2.67 RPG (8 Tot.)
Rodriguez, Jose	6-6	5.40	.288	17	1	9	1	8-9	2.47 RPG (42 Tot.)
Toussaint, Touki	2-1	4.32	.175	4	2	2	0	2-2	3.50 RPG (14 Tot.)
Wilson, Bryse	4-2	4.47	.283	9	3	9	1	6-3	3.00 RPG (27 Tot.)
Wright, Kyle	10-5	3.02	.228	24	11	19	7	14-10	2.79 RPG (67 Tot.)
Ynoa, Huascar	0-0	4.32	.250	2	0	0	0	2-0	2.50 RPG (5 Tot.)
Total:	32-38	4.30	.247	129	28	64	12	71-58	2.51 RPG (324 Tot.)

		Sī	RIPER	S REL	IEVER	RS (30	IN 2021)		
Pitcher	W-L	ERA	BAA	G	GF	HLD	SV/	IR/	Most Consecutive
							OPP	RS	Scoreless Games
Arano, Victor	1-2	2.50	.198	32	8	6	2/4	6/1	6G (6.2 IP), 7/15-8/11
Biddle, Jesse (L)	1-1	2.67	.224	32	3	8	1/3	10/3	8G (8.2 IP), 7/25-8/21
Bradford, Chasen	5-0	3.42	.257	36	7	6	0/1	4/4	9G (15.0 IP), 5/7-6/10
Burrows, Thomas (L)	3-1	2.70	.180	34	1	4	0/1	18/6	6G (8.0 IP), 7/28-8/17
Chavez, Jesse	1-0	2.25	.179	13	8	1	2/3	0/0	4G (6.0 IP), 6/9-6/18
De La Cruz, Jasseel	1-0	7.11	.217	5	-	-	0/0	0/0	2G (4.0 IP), 5/11-7/10
Edwards Jr., Carl	0-0	0.00	.000	1	-	-	0/0	0/0	1G (1.0 IP), 5/4
Flaa, Jay	1-2	5.82	.235	31	8	2	1/1	4/1	6G (5.2 IP), 5/13-6/11
Greene, Shane	0-0	2.08	.250	4	1	-	0/0	0/0	3G (3.1 IP), 5/22-6/1
Hernandez, Daysbel	0-1	7.45	.235	10	1	1	0/1	3/0	2G (2.2 IP), 5/21-9/16
Horacek, Mitch (L)	1-2	4.60	.214	14	3	1	0/0	3/3	3G (2.2 IP), 7/28-8/13)
Johnstone, Connor	2-0	2.36	.191	17	1	-	0/0	15/5	3G (5.1 IP), 5/4-6/27
Jones, Nate	0-0	0.00	.000	1	-	-	0/0	0/0	1G (1.0 IP), 5/6
Kelley, Trevor	3-4	1.52	.193	37	12	7	2/4	12/2	8G (7.0 IP), 7/31-8/25
Kingham, Nolan	0-1	21.00	.438	1	-	-	0/1	0/0	None
Lee, Dylan (L)	5-1	1.54	.176	35	8	6	1/2	6/0	10G (13.1 IP), 7/31-9/3
Lopez, Yoan	3-2	3.03	.250	32	12	6	2/4	4/2	7G (7.1 IP), 7/18-8/11
Martin, Chris	0-0	7.36	.267	4		1	0/0	0/0	2G (2.0 IP), 5/11-9/14
Minter, A.J. (L)	0-0	0.00	.000	7	7	_	6/6	0/0	7G (7.1 IP), 7/21-8/8
Newcomb, Sean (L)	3-0	1.62	.153	15	13	_	4/4	1/0	8G (9.2 IP), 8/6-10/2
Roark, Tanner	4-1	2.52	.238	21	4	2	3/4	0/0	7G (11.2 IP) 8/8-9/1
Rodriguez, Jose	0-0	3.60	.167	2	-	-	0/0	0/0	None
Santana, Edgar	2-0	9.00	.182	3	_1_		0/1	0/0	2G (2.0 IP), 5/13-5/16
Strider, Spencer	0-0	0.00	.250	1_		1	0/0	0/0	1G (1.0 IP), 9/29
Tice, Ty	1-0	7.36	.302	11	2	1	0/0	5/1	5G (4.2 IP), 6/16-7/2
Tomlin, Josh	0-0	9.00	.308	1	-	_	0/0	0/0	None
Toussaint, Touki	0-0	0.00	.167	3	-	2	0/0	0/0	3G (4.0 IP), 9/26-10/1
Webb, Jacob	1-2	3.00	.193	24	19	1	6/7	0/0	8G (8.0 IP), 7/17-8/8
Wilson, Brooks	0-0	1.50	.100	6	6	-	1/1	0/0	5G (5.0 IP), 9/18-10/3
Wilson, Bryse	1-0	1.80	.294	1	1	-	0/0	0/0	None
Total:	39-20	3.11	.212	434	126	56	31/48	91/28	

SCORELESS INNINGS STREAKS (15-PLUS INNINGS)								
Pitcher	Length	Dates	Stats					
Wright, K.	23.0 IP	9/14-10/2 (4G)	10 H, 4 BB, 19 SO					
Wright, K. Bradford, C.	16.0 IP	5/7-6/13 (10G)	6 H, 3 BB, 12 SO					

	2021 TRANSACTIONS
Date (#)	Moves
5/4 (0)	Opening Night Roster Announced. Pitchers (16): Victor Arano, Chasen Bradford, Thomas Burrows, Jesse Chavez, Tucker Davidson, Jasseel De La Cruz, Carl Edwards Jr., Daysbel Hernandez, Mitch Horacek, Connor Johnstone, Nate Jones, Trevor Kelley, Dylan Lee, Kyle Muller, Bryse Wilson, Kyle Wright. Catchers (3): Ryan Casteel, Carlos Martinez, Jonathan Morales. Infielders (6): Orlando Arcia, Johan Camargo, Ryan Goins, Yolmer Sanchez, Travis Snider, Riley Unroe. Outfielders (6): Abraham Almonte, Jaycob Brugman, Travis Demeritte, Phillip Ervin, Terrance Gore, Drew Waters.
5/5 (2)	LHP Sean Newcomb optioned to GWN by ATL. RHP Chris Martin assigned to injury rehab with GWN by ATL.
5/6 (3)	OF Ender Inciarte assigned to injury rehab with GWN by ATL.
5/7 (6)	RHP Carl Edwards Jr. selected by ATL from GWN. RHP Nate Jones designated for assignment by ATL. RHP Edgar Santana optioned to GWN by ATL.
5/8 (10)	RHP Victor Arano and RHP Jasseel De La Cruz recalled by ATL from GWN. INF Sean Kazmar Jr. optioned to GWN by ATL. RHP Trevor Kelley placed on the GWN Temporary Inactive List.
5/10 (14)	RHP Victor Arano and RHP Jasseel De La Cruz optioned to GWN by ATL. INF Johan Camargo recalled by ATL from GWN. OF Jaycob Brugman placed on the GWN Injured List.
5/11 (17)	RHP Bryse Wilson recalled by ATL from GWN. RHP Trevor Kelley activated from the GWN Temporary Inactive List. RHP Tanner Roark signed to a MiLB contract and placed on the GWN Development List.
5/12 (22)	RHP Bryse Wilson optioned to GWN by ATL. RHP Chris Martin returned from rehab assignment with GWN, reinstated by ATL. RHP Jay Flaa, claimed by ATL off waivers from BAL, assigned to GWN. LHP Sean Newcomb recalled by ATL from GWN. RHP Shane Greene, signed by ATL as a MLB free agent, placed on the GWN Development List.
5/13 (23)	RHP Jose Rodriguez transferred to GWN from ATL Complex League.
5/14 (25)	OF Ender Inciarte returned from rehab assignment with GWN, reinstated by ATL. OF Guillermo Heredia assigned to injury rehab with GWN by ATL.
5/15 (27)	OF Guillermo Heredia returned from rehab assignment with GWN, reinstated by ATL. INF Johan Camargo optioned to GWN by ATL.
5/17 (30)	INF Johan Camargo, LHP Tucker Davidson, and RHP Edgar Santana recalled by ATL from GWN.
5/18 (32)	C Jonathan Lucroy, signed by ATL as a MiLB free agent on 5/17, assigned to GWN. INF Riley Unroe transferred to MIS from GWN. LHP Tucker Davidson optioned to GWN by ATL.
5/19 (33) 5/20 (34)	LHP Tucker Davidson optioned to GWN by ATL. LHP Jesse Biddle outrighted to GWN by ATL.
5/21 (37)	INF Johan Camargo optioned to GWN by ATL. C Jeff Mathis outrighted to GWN by ATL. C Alex Jackson assigned to injury rehab with GWN by ATL.
5/22 (41)	RHP Jacob Webb optioned to GWN by ATL. RHP Shane Greene reinstated from GWN Development List. C Carlos Martinez placed on the GWN Development List. RHP Bryse Wilson recalled by ATL from GWN.
5/23 (44)	RHP Bryse Wilson optioned to GWN by ATL. RHP Jay Flaa recalled by ATL from GWN. RHP Tanner Roark reinstated from the GWN Development List.
5/25 (48)	INF Jason Kipnis transferred to GWN from the ATL Complex League. OF Terrance Gore and LHP Mitch Horacek placed on the GWN Development List. RHP Daysbel Hernandez transferred to MIS from GWN.
5/26 (49)	RHP Yoan Lopez, acquired by ATL via trade with ARI on 5/22, assigned to GWN.
5/28 (50)	INF Johan Camargo recalled by ATL from GWN.
5/29 (53)	RHP Jose Rodriguez transferred to MIS from GWN. OF Cristian Pache assigned to injury rehab with GWN by ATL. C Carlos Martinez transferred to the GWN Temporary Inactive List.
5/31 (55)	OF Abraham Almonte had his contract selected by ATL from GWN. RHP Jay Flaa optioned to GWN by ATL.
6/1 (57)	OF Terrance Gore and LHP Mitch Horacek reinstated from the GWN Development List. OF Cristian Pache returned from rehab assignment with GWN, optioned to GWN by ATL.
6/3 (61)	LHP Tucker Davidson recalled by ATL from GWN. INF Johan Camargo optioned to GWN by ATL. LHP Mitch Horacek placed on the GWN Development List, retroactive to 6/2.
6/4 (63)	RHP Victor Arano designated for assignment by ATL. RHP Ty Tice acquired by ATL via trade with TOR and optioned to GWN.
6/5 (64)	RHP Jacob Webb recalled by ATL from GWN.
6/6 (66)	RHP Jacob Webb optioned to GWN by ATL. RHP Shane Greene recalled by ATL from GWN.
6/7 (69)	RHP Victor Arano outrighted to GWN by ATL. OF Travis Snider placed on the GWN Temporary Inactive List. C Carlos Martinez transferred from the GWN Temporary Inactive List to the GWN Development List.
6/10 (70)	OF Travis Demeritte placed on the GWN Injured List.
6/12 (71)	C Alex Jackson returned from his rehab assignment with GWN and placed on the ATL Injured List, retroactive to 6/9.
6/15 (72)	OF Travis Snider activated off the GWN Temporary Inactive List.
6/16 (74)	LHP Kyle Muller recalled by ATL from GWN. LHP Mitch Horacek activated off the GWN Development List. LHP Kyle Muller optioned to GWN by ATL. RHP Jacob Webb recalled by ATL from GWN.
6/19 (77)	RHP Jacob Webb optioned to GWN by ATL.
6/20 (81)	RHP Bryse Wilson recalled by ATL from GWN. RHP Ty Tice recalled by ATL from GWN. RHP Bryse Wilson optioned to GWN by ATL. RHP Jacob Webb appointed 27th man by ATL for DH.
6/21 (83)	RHP Jacob Webb optioned to GWN by ATL. LHP Kyle Muller appointed 27th man by ATL for DH.
6/22 (86)	LHP Kyle Muller optioned to GWN by ATL. RHP Kyle Wright recalled by ATL from GWN. RHP Jose Rodriguez transferred to GWN from MIS.
6/23 (88)	RHP Touki Toussaint had his MLB rehab assignment transferred to GWN from MIS. C Carlos Martinez reinstated from the GWN Development List, transferred to MIS.
6/24 (92)	RHP Jesse Chavez and RHP Tanner Roark had their contracts selected by ATL from GWN. RHP Ty Tice and RHP Kyle Wright optioned to GWN by ATL.
6/27 (94)	LHP Kyle Muller recalled by ATL from GWN. RHP Tanner Roark optioned to GWN by ATL.
6/29 (95)	RHP Nolan Kingham transferred to GWN from MIS.
6/30 (98)	LHP Sean Newcomb optioned to GWN by ATL. RHP Trevor Kelley placed on the GWN Injured List. C Alex Jackson assigned to injury rehab with GWN by ATL.
7/4 (100)	INF/OF Orlando Arcia recalled by ATL from GWN. LHP Kyle Muller optioned to GWN by ATL.
7/6 (101) 7/7 (104)	RHP Jacob Webb recalled by ATL from GWN. C William Contreras optioned to GWN by ATL. C Jonathan Lucroy had his contract selected by ATL from GWN. RHP Trevor Kelley activated off the GWN Injured List.
7/8 (105)	RHP Jacob Webb optioned to GWN by ATL.
7/8 (105)	LHP Mitch Horacek transferred to ROM from GWN.
7/11 (107)	INF Johan Camargo recalled by ATL from GWN.
7/13 (108)	OF Travis Demeritte reinstated from the GWN Injured List.
7/16 (110)	RHP Touki Toussaint completes rehab with GWN, reinstated from the ATL Injured List. RHP Victor Arano placed on the GWN Temporary Inactive List.
7/17 (112)	INF Johan Camargo optioned to GWN by ATL. INF Ryan Goins placed on the GWN Temporary Inactive List.
7/18 (113)	LHP A.J. Minter optioned to GWN by ATL.

	2021 TRANSACTIONS
Date (#)	Moves
7/19 (115)	LHP Kyle Muller and LHP Sean Newcomb recalled by ATL from GWN.
7/20 (116)	LHP Mitch Horacek transferred to GWN from ROM.
7/21 (118)	C Alex Jackson completes rehab with GWN, reinstated from the ATL Injured List and optioned to GWN. RHP Bryse Wilson appointed 27th man by ATL for DH.
7/22 (120)	RHP Ty Tice claimed off waivers by ARI from ATL. RHP Bryse Wilson optioned to GWN by ATL.
7/24 (122)	RHP Victor Arano activated off the GWN Temporary Inactive List. OF Jaycob Brugman released by ATL.
7/26 (123)	RHP Bryse Wilson appointed 27th man by ATL for DH.
7/27 (124)	RHP Bryse Wilson optioned to GWN by ATL.
7/30 (127)	C Travis d'Arnaud assigned to injury rehab with GWN by ATL. C Alex Jackson traded to MIA by ATL. RHP Bryse Wilson traded to PIT by ATL.
7/31 (129)	INF/OF Orlando Arcia and LHP Sean Newcomb optioned to GWN by ATL.
8/3 (130)	INF Jason Kipnis placed on the GWN Injured List.
8/5 (132)	RHP Ian Anderson assigned to injury rehab with GWN by ATL. INF Ryan Goins activated off the GWN Temporary Inactive List.
8/6 (133)	RHP Huascar Ynoa had his injury rehab assignment transferred to GWN from ROM.
8/10 (135)	OF Eddie Rosario assigned to injury rehab with GWN by ATL. LHP A.J. Minter recalled by ATL from GWN.
8/11 (136)	C Travis d'Arnaud completes rehab with GWN, reinstated from the ATL Injured List.
8/12 (137)	INF Jason Kipnis activated off the GWN Injured List.
8/13 (139)	LHP Kyle Muller optioned to GWN by ATL. RHP Jacob Webb recalled by ATL from GWN.
8/15 (140)	RHP Jasseel De La Cruz placed on the GWN Injured List.
8/16 (142)	LHP Mitch Horacek released by ATL. RHP Jacob Webb optioned to GWN by ATL.
8/17 (145)	RHP Huascar Ynoa completes rehab with GWN, reinstated from the ATL Injured List. RHP Nolan Kingham transferred to MIS from GWN. RHP Bryce Elder transferred to GWN from MIS
8/21 (146)	C William Contreras recalled by ATL from GWN.
8/24 (147)	C William Contreras optioned to GWN by ATL.
8/27 (148)	OF Eddie Rosario completes rehab with GWN, reinstated from the ATL Injured List.
8/29 (150)	RHP Ian Anderson completes rehab with GWN, reinstated from the ATL Injured List. RHP Edgar Santana optioned to GWN by ATL.
8/31 (151)	RHP Edgar Santana recalled by ATL from GWN.
9/1 (153)	INF Orlando Arcia and RHP Jacob Webb recalled by ATL from GWN.
9/2 (154)	LHP Sean Newcomb recalled by ATL from GWN.
9/5 (155)	RHP Tanner Roark elected free agency.
9/8 (156)	INF Maikel Franco, signed by ATL as a MiLB free agent on 8/31, assigned to GWN.
9/9 (157)	INF Riley Unroe activated off the MIS Injured List, transferred to GWN.
9/10 (158)	C William Contreras recalled by ATL from GWN.
9/12 (159)	INF Travis Snider released by ATL.
9/14 (163)	RHP Daysbel Hernandez and RHP Brooks Wilson transferred to GWN from MIS. C Carlos Martinez transferred to GWN from ROM. RHP Chris Martin assigned to injury rehab with GWN by ATL.
9/16 (165)	RHP Chris Martin completes rehab with GWN, reinstated from the ATL Injured List. RHP Jasseel De La Cruz reinstated from the GWN Injured List.
9/17 (166)	RHP Josh Tomlin assigned to injury rehab with GWN by ATL.
9/20 (168)	C Carlos Martinez transferred to MIS from GWN. INF Jason Kipnis placed on the GWN Restricted List.
9/21 (169)	C Chadwick Tromp, claimed by ATL off waivers from SF, optioned to GWN.
9/22 (170)	LHP Dylan Lee had his contract selected by ATL from GWN.
9/24 (172)	INF Johan Camargo appointed by ATL as 29th man for DH, returned to GWN postgame. RHP Victor Arano placed on the GWN Injured List.
9/25 (173)	LHP Dylan Lee optioned to GWN by ATL.
9/26 (174)	RHP Touki Toussaint activated off ATL Bereavement List, optioned to GWN.
9/28 (176)	C Shea Langeliers and RHP Spencer Strider transferred to GWN from MIS.
10/1 (179)	RHP Spencer Strider had his contract selected by ATL from GWN. LHP Dylan Lee recalled by ATL from GWN. LHP Sean Newcomb optioned to GWN by ATL.
10/2 (190)	LHP Tucker Davidson assigned to injury rebob with CWN by ATI

Pitch	iers (36)	Pos	Position (28)				
Anderson, lan	Lee, Dylan	Almonte, Abraham	Lucroy, Jonathan				
Arano, Victor	Lopez, Yoan	Arcia, Orlando	Martinez, Carlos				
Biddle, Jesse	Martin, Chris	Brugman, Jaycob	Morales, Jonathan				
Bradford, Chasen	Minter, A.J.	Camargo, Johan	Pache, Cristian				
Burrows, Thomas	Muller, Kyle	Casteel, Ryan	Rosario, Eddie				
Chavez, Jesse	Newcomb, Sean	Contreras, William	Sanchez, Yolmer				
Davidson, Tucker	Roark, Tanner	d'Arnaud, Travis	Snider, Travis				
De La Cruz, Jasseel	Rodriguez, Jose	Demeritte, Travis	Tromp, Chadwick				
Edwards Jr., Carl	Santana, Edgar	Ervin, Phillip	Unroe, Riley				
Elder, Bryce	Strider, Spencer	Franco, Maikel	Waters, Drew				
Flaa, Jay	Tice, Ty	Goins, Ryan					
Greene, Shane	Tomlin, Josh	Gore, Terrance					
Hernandez, Daysbel	Toussaint, Touki	Heredia, Guillermo					
Horacek, Mitch	Webb, Jacob	Inciarte, Ender					
Johnstone, Connor	Wilson, Brooks	Jackson, Alex					
Jones, Nate	Wilson, Bryse	Kazmar Jr., Sean					
Kelley, Trevor	Wright, Kyle	Kipnis, Jason					
Kingham, Nolan	Ynoa, Huascar	Langeliers, Shea					

LHP Tucker Davidson assigned to injury rehab with GWN by ATL.

10/3 (180)

			20	21 GAN	1E-BY-GAME	RESULTS		
Date / Opp.	Result	TOG	ATT	Record	Place	Win	Loss	Save
5/4 @ CLT	W, 10-9 (12)	4:26	2,617	1-0	T-1st (0.0 GB)	D. Lee	T. Johnson	
5/5 @ CLT	L, 6-9	3:26	2,579	1-1	T-3rd (1.0 GB)	Banks	K. Wright	
5/6 @ CLT	W, 4-0	2:49	3,106	2-1	3rd (1.0 GB)	Bry. Wilson	M. Wright	
5/7 @ CLT	W, 19-1	3:10	3,057	3-1	T-2nd (1.0 GB)	Davidson	Paulino	
5/8 @ CLT	W, 7-3	2:50	3,098	4-1	2nd (1.0 GB)	Johnstone	Tomshaw	
5/9 @ CLT	W, 12-9 (10)	4:00	3,092	5-1	T-1st (0.0 GB)	E. Santana	Burdi	
5/10	OFF	0.40	0.000	- 0	T 4 + (0 0 0 D)	0 1	12 144 : 14	
5/11 vs. LOU	L, 0-4	2:46	2,332	5-2	T-1st (0.0 GB)	Goudeau	K. Wright	
5/12 vs. LOU 5/13 vs. LOU	W, 5-0 L, 7-8	2:45 3:16	994 1,379	6-2 6-3	1st (0.5 GA) T-1st (0.0 GB)	Davidson Gutierrez	Santillan Johnstone	Carle
5/14 vs. LOU	W, 2-1	2:19	2,769	7-3	T-1st (0.0 GB)	Horacek	Shipley	Arano
5/15 vs. LOU	W, 11-1	3:12	3,549	8-3	1st (1.0 GA)	Bradford	Osich	
5/16 vs. LOU	W, 5-4	3:13	3,299	9-3	1st (1.0 GA)	E. Santana	Carle	
5/17	OFF							
5/18 @ NAS	L, 8-9	3:09	3,948	9-4	T-1st (0.0 GB)	M. Sanchez	D. Hernandez	Weigel
5/19 @ NAS	L, 4-5 (10)	3:09	3,994	9-5	T-2nd (1.0 GB)	Andrews	Arano	
5/20 @ NAS	L, 1-3	2:35	6,324	9-6	T-3rd (2.0 GB)	Torres-Costa	Horacek	Weigel
5/21 @ NAS	L, 2-3	3:19	7,874	9-7	4th (3.0 GB)	Derby	Muller	Milner
5/22 @ NAS	L, 1-2	2:09 2:19	10,716 7,923	9-8 9-9	4th (4.0 GB)	Godley Ashby	Johnstone Davidson	Alvarez Milner
5/23 @ NAS 5/24	L, 0-1 OFF	2.19	1,923	5-5	4th (4.0 GB)	Ashby	Davidson	Willite
5/25 vs. MEM	W, 2-1	2:54	1,768	10-9	4th (3.5 GB)	Chavez	J. Cruz	
5/26 vs. MEM	W, 11-5	3:14	1,569	11-9	4th (3.5 GB)	Burrows	Flores Jr.	
5/27 vs. MEM	W, 14-2	3:01	2,459	12-9	4th (3.5 GB)	Muller	Z. Thompson	
5/28 vs. MEM	W, 8-2 (6)	2:09	3,321	13-9	T-3rd (3.5 GB)	Bry. Wilson	Parsons	
5/29 vs. MEM	L, 3-8	2:47	3,969	13-10	T-3rd (4.5 GB)	C. Thomas	Johnstone	
5/30 vs. MEM	W, 5-0	2:54	3,122	14-10	T-3rd (4.5 GB)	K. Wright	A. Rondon	
5/31 MAY (14-10)	OFF							
6/1 vs. JAX	L, 2-6	2:52	1,669	14-11	4th (5.5 GB)	Castano	Roark	Z. Thompson
6/2 vs. JAX	W, 11-3	3:23	1,661	15-11	T-3rd (5.5 GB)	Muller	Morimando	
6/3 vs. JAX	L, 2-6	3:21	2,011	15-12	4th (6.5 GB)	Madero	Bry. Wilson	
6/4 vs. JAX	L, 0-5	2:27	2,679	15-13	4th (6.5 GB)	Garrett	Johnstone	
6/5 vs. JAX	L, 5-8 (11)	3:39	3,657	15-14	4th (6.5 GB)	Eveld	T. Kelley	
6/6 vs. JAX	L, 3-6	2:50	2,741	15-15	4th (6.5 GB)	Fishman	De La Cruz	Zastryzny
6/7 6/8 @.MEM	OFF PPD (Rain)			15-15	4th (6.0 GB)		Made up on 6/9	
6/9 @ MEM (1)	W, 5-4 (7)	2:09		16-15	4th (5.5 GB)	Bry. Wilson	Z. Thompson	J. Webb
6/9 @ MEM (2)	W, 3-1 (8)	2:22	1,865	17-15	4th (5.5 GB)	Y. Lopez	G. Williams	Chavez
6/10 @ MEM	W, 11-0	3:08	2,438	18-15	4th (5.5 GB)	Roark	Parsons	
6/11 @ MEM	L, 3-4	3:41	3,321	18-16	4th (6.5 GB)	C. Jones	Y. Lopez	
6/12 @ MEM	L, 1-6	2:51	4,746	18-17	4th (6.5 GB)	Liberatore	De La Cruz	
6/13 @ MEM	L, 6-7 (10)	3:25	2,445	18-18	4th (6.5 GB)	C. Jones	Flaa	
6/14	OFF	0.55	2.400	10.10	4th (F.E.CD)	Dm. Wilson	Handy	Chaves
6/15 vs. NAS 6/16 vs. NAS	W, 2-1 W, 9-3	2:55 2:49	2,109 1,969	19-18 20-18	4th (5.5 GB) 4th (5.5 GB)	Bry. Wilson Bradford	Hardy Jankins	Chavez
6/17 vs. NAS	L, 2-3	2:53	2,696	20-10	4th (5.5 GB)	Ashby	Biddle	Wahl
6/18 vs. NAS	W, 8-7 (10)	3:13	4,184	21-19	4th (5.5 GB)	Y. Lopez	Hardy	
6/19 vs. NAS	PPD (Rain)			21-19	4th (6.0 GB)	Made up on 7/8	,	
6/20 vs. NAS	L, 2-6	2:53	3,455	21-20	4th (7.0 GB)	Lindblom	Johnstone	
6/21	OFF							
6/22 @ NOR	PPD (Rain)			21-20	4th (7.5 GB)	144 41 *	Made up on 6/23	
6/23 @ NOR (1)	L, 3-9 (7)	1:54	4 206	21-21	4th (7.5 GB) 4th (8.0 GB)	Watkins	J. Rodriguez	 Hanhald
6/23 @ NOR (2) 6/24 @ NOR	L, 2-5 (7) W, 6-2	2:08 3:11	4,396 4,143	21-22 22-22	4th (7.0 GB)	Knight Bradford	Johnstone Lowther	Hanhold
6/25 @ NOR	L, 2-6	3:03	5,254	22-23	4th (8.0 GB)	Armstrong	Bry. Wilson	
6/26 @ NOR	L, 2-4	3:24	6,776	22-24	4th (9.0 GB)	Custodio	Horacek	Hanhold
6/27 @ NOR	L, 2-4	2:40	3,242	22-25	4th (9.0 GB)	Phillips	J. Rodriguez	Knight
6/28	OFF							
6/29 @ DUR	L, 3-8	3:06	5,001	22-26	4th (10.0 GB)	J. Ryan	Kingham	
6/30 @ DUR JUNE (9-16)	W, 2-1	2:34	4,205	23-26	4th (9.0 GB)	D. Lee	Poppen	J. Webb
7/1 @ DUR	L, 1-6	2:26	4,180	23-27	4th (10.0 GB)	Enns	K. Wright	
7/2 @ DUR	L, 7-9	3:27	7,621	23-28	4th (11.0 GB)	Poppen	Toussaint	Conley
7/3 @ DUR	L, 5-6 (10)	3:31	9,373	23-29	4th (12.0 GB)	Krehbiel	J. Webb	´
7/4 @ DUR	L, 4-5	3:21	10,360	23-30	5th (13.0 GB)	Conley	Y. Lopez	
7/5	OFF	0	0.6=:	00 - :	FII (44 5 55)	0 "	12:	
7/6 vs. NAS	L, 0-8	2:39	2,274	23-31	5th (14.0 GB)	Small	Kingham	
7/7 vs. NAS 7/8 vs. NAS (1)	L, 5-9 W, 7-2 (7)	3:07 1:59	1,969	23-32 24-32	5th (15.0 GB) 5th (14.5 GB)	Ashby Toussaint	T. Kelley Weber	
7/8 vs. NAS (2)	W, 6-0 (7)	1:57	2,467	25-32	4th (14.0 GB)	K. Wright	Hardy	
7/9 vs. NAS	L, 1-3	3:13	5,454	25-33	6th (14.0 GB)	Lindblom	Muller	Barker

			20	21 GA1	ME-BY-GAME	RESULTS		
Date / Opp.	Result	TOG	ATT	Record	Place	Win	Loss	Save
7/10 vs. NAS	W, 8-4	3:12	3,879	26-33	4th (14.0 GB)	De La Cruz	Jankins	
7/11 vs. NAS	L, 0-7	2:48	2,421	26-34	4th (15.0 GB)	Weigel	Kingham	
7/12 7/13 @ CLT	OFF W, 5-3	3:05	4,915	27-34	4th (15.0 GB)	Toussaint	Lambert	Roark
7/14 @ CLT	W, 11-1	3:00	5,416	28-34	4th (15.0 GB)	Bry. Wilson	Tomshaw	
7/15 @ CLT	W, 11-10	3:41	6,804	29-34	4th (14.0 GB)	Burrows	Sadzeck	J. Webb
7/16 @ CLT	W, 5-3	2:48	9,019	30-34	4th (13.0 GB)	Tice	McRae	Newcomb
7/17 @ CLT	W, 11-3	3:32	8,354	31-34	4th (13.0 GB)	Johnstone	M. Wright	
7/18 @ CLT	W, 13-12	3:43	6,450	32-34	4th (13.0 GB)	Y. Lopez	Fry	Flaa
7/19 7/20 vs. NOR	OFF PPD (Rain)			32-34	4th (13.5 GB)		Made up on 7/21	
7/21 vs. NOR (1)		1:57		32-35	4th (14.0 GB)	Wade	K. Wright	Knight
7/21 vs. NOR (2)	. ,	2:06	1,979	33-35	4th (14.0 GB)	D. Lee	Bradish	Minter
7/22 vs. NOR	W, 8-1	3:03	3,242	34-35	4th (14.0 GB)	Roark	K. Smith	
7/23 vs. NOR	W, 17-8	3:13	4,009	35-35	4th (13.0 GB)	J. Rodriguez	Jannis	
7/24 vs. NOR	W, 5-2	2:54	4,698	36-35	4th (13.0 GB)	T. Kelley	Kremer	Minter
7/25 vs. NOR 7/26	W, 7-1 OFF	2:30	3,007	37-35	4th (13.0 GB)	Johnstone	Custodio	
7/27 @ MEM	W, 1-0	2:30	2,312	38-35	4th (12.0 GB)	K. Wright	T. Webb	Minter
7/28 @ MEM	L, 7-8 (11)	3:38	2,027	38-36	4th (11.5 GB)	Elledge	D. Lee	
7/29 @ MEM	L, 6-7	3:12	2,983	38-37	T-4th (12.5 GB)	Rondon	J. Rodriguez	Whitley
7/30 @ MEM	W, 8-7	3:10	3,428	39-37	4th (11.5 GB)	Roark	C. Thomas	Minter
7/31 @ MEM	W, 2-1	2:43	5,064	40-37	4th (11.5 GB)	Bradford	Oviedo	J. Webb
JULY (17-11) 8/1 @ MEM	W, 4-2	2:55	2,729	41-37	4th (10.5 GB)	Arano	J. Fernandez	Minter
8/2	OFF		_,		(,			
8/3 vs. CLT	W, 6-4	3:27	1,532	42-37	4th (10.5 GB)	Flaa	J. Fry	J. Webb
8/4 vs. CLT	W, 4-1	2:49	1,445	43-37	4th (9.5 GB)	J. Rodriguez	M. Wright	Minter
8/5 vs. CLT	L, 6-10	3:15	2,039	43-38	4th (9.5 GB)	Stiever	Kingham	
8/6 vs. CLT	W, 4-3 (11)	3:31	3,269	44-38 44-38	4th (9.5 GB) 4th (10.0 GB)	Newcomb	W. Carter	
8/7 vs. CLT 8/8 vs. CLT (1)	PPD (Rain) W, 4-3 (7)	2:34		45-38	4th (9.5 GB)	J. Webb	Made up on 8/8 Ramsey	
8/8 vs. CLT (2)	W, 8-2 (7)	2:08	4,086	46-38	4th (9.5 GB)	Roark	Lambert	
8/9	OFF				, ,			
8/10 vs. DUR	PPD (Rain)			46-38	4th (9.5 GB)		Made up on 8/11	
8/11 vs. DUR (1)	W, 4-3 (7)	2:28		47-38	4th (8.5 GB)	Newcomb	Mazza	
8/11 vs. DUR (2) 8/12 vs. DUR	W, 5-3 (7) W, 3-0	2:27 2:21	1,193 2,002	48-38 49-38	4th (7.5 GB) T-3rd (6.5 GB)	T. Kelley J. Rodriguez	Ellis Myers	Y. Lopez Newcomb
8/13 vs. DUR	W, 6-4	3:15	3,432	50-38	T-3rd (5.5 GB)	K. Wright	Honeywell	Arano
8/14 vs. DUR	L, 1-8	3:22	5,079	50-39	T-3rd (6.5 GB)	Rosenberg	De La Cruz	
8/15 vs. DUR	L, 3-6	2:32	2,132	50-40	T-3rd (7.5 GB)	Enns	Kingham	
8/16	OFF							
8/17 @ LOU	W, 4-2	2:46	4,521	51-40	3rd (6.5 GB)	Burrows	H. Greene	Newcomb
8/18 @ LOU	W, 4-1	2:21	3,532	52-40	T-2nd (6.5 GB)	Muller	Mariot	D. Lee
8/19 @ LOU 8/20 @ LOU	W, 8-1 W, 10-5	2:29 3:00	4,622 4,739	53-40 54-40	2nd (6.5 GB) 2nd (6.5 GB)	K. Wright Elder	Takahaski O'Brien	
8/21 @ LOU	W, 10-4	2:45	6,137	55-40	2nd (6.5 GB)	J. Rodriguez	Sanmartin	
8/22 @ LOU	L, 3-5	2:44	5,373	55-41	2nd (6.5 GB)	Feliz	Burrows	Moreta
8/23	OFF							
8/24 @ NAS	W, 3-1	2:44	3,314	56-41	2nd (6.5 GB)	D. Lee	Barker	J. Webb
8/25 @ NAS	W, 5-4 (10)	3:36	3,422	57-41	2nd (6.5 GB)	Newcomb K. Wright	Barker	 Doorle
8/26 @ NAS 8/27 @ NAS	W, 2-1 L, 0-3	2:53 2:33	4,654 7,917	58-41 58-42	2nd (5.5 GB) 2nd (6.0 GB)	Lobstein	Lindblom	Roark
8/28 @ NAS	L, 1-2	2:36	9,189	58-43	2nd (6.5 GB)	Barker	J. Webb	
8/29 @ NAS	L, 2-3	3:00	4,591	58-44	T-2nd (7.5 GB)	Topa	T. Kelley	Sobotka
8/30	OFF							
8/31 vs. MEM	PPD (Rain)			58-44	2nd (8.0 GB)		Made up on 9/2	
9/1 vs. MEM	W, 3-2	2:16	1,069	59-44	2nd (8.0 GB)	Biddle	Liberatore	Roark
9/2 vs. MEM (1)	vv, 3-2 L, 6-9 (7)	3:25		59-44	2nd (8.5 GB)	Elledge	K. Wright	Roalk
9/2 vs. MEM (2)	L, 2-3 (7)	2:03	1,679	59-46	2nd (8.5 GB)	Bosiokovic	Arano	Parsons
9/3 vs. MEM	W, 5-3	2:43	2,928	60-46	T-2nd (7.5 GB)	D. Lee	R. Santos	Biddle
9/4 vs. MEM	W, 5-2 (7)	1:55	4,789	61-46	2nd (7.5 GB)	J. Rodriguez	C. Thomas	T. Kelley
9/5 vs. MEM	L, 3-4	2:20	3,169	61-47	T-2nd (7.5 GB)	Zeuch	Flaa	J. Cruz
9/6 9/7 @ COL	OFF W, 7-2	3:06	5,444	62-47	T-2nd (6.5 GB)	Muller	McCarty	
9/8 @ COL	W, 7-2 W, 5-2	2:57	4,566	63-47	T-2nd (6.5 GB)	K. Wright	Morris	T. Kelley
9/9 @ COL	W, 1-0	2:36	5,398	64-47	T-2nd (5.5 GB)	Elder	Tully	Y. Lopez
9/10 @ COL	W, 6-3	3:14	6,814	65-47	2nd (5.5 GB)	J. Rodriguez	Fillmyer	
9/11 @ COL	L, 0-3	2:20	7,584	65-48	2nd (6.0 GB)	Koch	Johnstone	Herget
9/12 @ COL	W, 8-2	2:58	5,315	66-48	2nd (6.0 GB)	Muller	J. Mota	
9/13	OFF							

			20	21 GAM	1E-BY-GAME	RESULTS		
Date / Opp.	Result	TOG	ATT	Record	Place	Win	Loss	Save
9/14 vs. NAS	W, 6-5	2:58	1,129	67-48	2nd (6.0 GB)	K. Wright	Lindblom	Bro. Wilson
9/15 vs. NAS	CNCLD (Rain)			67-48	2nd (6.5 GB)		Will not be made up	
9/16 vs. NAS	L, 0-1	2:35	1,078	67-49	2nd (7.5 GB)	Rea	Elder	Barker
9/17 vs. NAS	L, 0-7	3:08	3,469	67-50	2nd (7.5 GB)	Hardy	J. Rodriguez	
9/18 vs. NAS	L, 4-6	3:15	5,059	67-51	3rd (8.5 GB)	Yardley	Muller	Barker
9/19 vs. NAS	W, 7-0	2:20	2,899	68-51	3rd (8.5 GB)	K. Wright	Castaneda	
SEPTEMBER (10)-7)							
9/20	OFF							
9/21	OFF							
9/22 @ DUR	PPD (Rain)			68-51	3rd (8.5 GB)		Made up on 9/23	
9/23 @ DUR (1)	L, 1-2	2:01		68-52	3rd (9.5 GB)	Romero	Elder	White
9/23 @ DUR (2)	L, 0-4	2:07	4,489	68-53	3rd (10.5 GB)	Hess	J. Rodriguez	
9/24 @ DUR	L, 0-5	2:34	6,538	68-54	3rd (11.5 GB)	Myers	Muller	
9/25 @ DUR	L, 2-3 (10)	2:53	8,028	68-55	3rd (12.5 GB)	Armstrong	T. Kelley	
9/26 @ DUR	L, 3-4	2:31	4,928	68-56	T-3rd (13.5 GB)	Rosenberg	Johnstone	Head
9/27	OFF							
9/28	OFF							
9/29 vs. JAX	W, 6-1	2:56	1,569	69-56	3rd (13.5 GB)	T. Kelley	Neidert	
9/30 vs. JAX	L, 5-7	3:04	1,998	69-57	T-3rd (14.5 GB)	Alexander	J. Rodriguez	Fishman
10/1 vs. JAX	W, 7-2	2:48	3,367	70-57	3rd (14.5 GB)	Bradford	Meyer	
10/2 vs. JAX	W, 2-1	2:32	4,444	71-57	3rd (14.5 GB)	K. Wright	Garrett	Newcomb
10/3 vs. JAX	L, 0-4	2:19	2,969	71-58	3rd (14.5 GB)	Castano	Davidson	

		LAST AT-BAT WINS (15)
Date/Opponent	Score	Game-Winning Play (*=Walk-Off)
5/4 at Charlotte	10-9 (12th)	Abraham Almonte scores on E4 (Matt Reynolds)
5/9 at Charlotte	12-9 (10th)	Johan Camargo RBI single
5/14 vs. Louisville	2-1 (8th)	Orlando Arcia solo HR
5/16 vs. Louisville	5-4 (9th)	Orlando Arcia walk-off solo HR*
5/25 vs. Memphis	2-1 (9th)	Sean Kazmar Jr. walk-off single*
6/9-G2 at Memphis	3-1 (8th)	Drew Waters RBI single
6/18 vs. Nashville	8-7 (10th)	Orlando Arcia scores on E4 (Keston Hiura on Jonathan Lucroy FC)*
6/30 at Durham	2-1 (9th)	Cristian Pache RBI single
7/18 at Charlotte	13-12 (9th)	William Contreras RBI double
8/1 at Memphis	4-2 (9th)	Phillip Ervin RBI single
8/6 vs. Charlotte	4-3 (11th)	Jonathan Morales walk-off single*
8/8-G1 vs. Charlotte	4-3 (7th)	Travis d'Arnaud walk-off single*
8/11-G1 vs. Durham	4-3 (7th)	Cristian Pache walk-off single*
8/24 at Nashville	3-1 (9th)	Eddie Rosario solo HR
8/25 at Nashville	5-4 (10th)	William Contreras RBI single

	EJECTIONS (5)	
Player/Coach	Date/Inning	Umpire
Ryan Goins	5/25 vs. MEM, 7th Inning	HP Clint Vondrak
Manager Matt Tuiasosopo	6/3 vs. JAX, 8th Inning	HP Alex Tosi
Travis Snider	7/30 at MEM, 8th Inning	HP John Bacon
Ryan Casteel	8/17 at LOU, 3rd Inning	1B Charlie Ramos
Ryan Goins	9/29 vs. JAX, 7th Inning	HP Takahito Matsuda

	ATLANTA BRAVES REHAB ASSII	GNMENTS (13)	
Player	Injury (IL Date)	Rehab Dates	
RHP Chris Martin	Right Shoulder Inflammation (4/7)	5/5-5/11	
OF Ender Inciarte	Strained Left Hamstring (4/17)	5/6-5/12	
OF Guillermo Heredia	Right Hamstring Inflammation (5/1)	5/14	
C Alex Jackson	Strained Left Hamstring (5/2)	5/21-6/9, 6/30-7/20	
OF Cristian Pache	Right Hamstring Inflammation (5/14)	5/29-6/1	
RHP Touki Toussaint	Right Shoulder Strain (3/26)	6/22-7/15	
C Travis d'Arnaud	Torn Left Thumb Ligament (5/2)	7/30-8/10	
RHP Ian Anderson	Right Shoulder Inflammation (7/16)	8/5-8/28	
RHP Huascar Ynoa	Fractured Right Hand (5/17)	8/6-8/16	
OF Eddie Rosario	Right Abdominal Strain (7/7)	8/10-8/26	
RHP Chris Martin	Right Elbow Inflammation (9/2)	9/14-9/15	
RHP Josh Tomlin	Neck Strain (8/31)	9/17	
LHP Tucker Davidson	Left Forearm Inflammation (6/16)	10/3	

2021 NOTES

70-PLUS: The Stripers (71-58) reached the 70-win mark for the fourth straight season and eighth time in 12 years in 2021. Gwinnett has also won 70-plus games in 2009 (81-63, won IL Wild Card), 2010 (72-71), 2011 (78-65), 2015 (77-67), 2017 (71-71), 2018 (70-69), and 2019 (80-59, won IL South). The club has not had a losing record since 2016 (won IL South despite going 65-78).

RUN DIFFERENTIAL: Gwinnett finished with a +110 run differential, outscoring opponents 614-504. That margin was fifth-largest in Triple-A East, trailing only Durham (+263), Buffalo (+169), Scranton/WB (+152), and Toledo (+119). The Stripers went 15-0 when scoring in double digits, outscoring opponents 182-73 (+109).

FANTASTIC FINISH: The Stripers posted the best record in Triple-A Baseball from 7/8-9/21, going 45-19 (.703) in their final 64 regular-season games. Tacoma, champions of Triple-A West, were second at 45-22 (.672) in that span. Across MiLB, the only team with more wins after 7/8 was Bowling Green of High-A East (47-17, .734).

- <u>Powered by Pitching:</u> From 7/8-9/21, the Stripers led all full-season MiLB teams in ERA (3.25), 13 points lower than Pensacola of Double-A South (3.38).
- <u>28-Game Turnaround</u>: Gwinnett rose from a season-worst nine games under .500 on 7/7 (23-32, 5th in SE, 15.0 GB) to a season-best 19 games over .500 on 9/14 (67-48, 2nd in SE, 6.0 GB) before going 1-3 over the final four regular-season games from 9/16-9/19.

THE WRIGHT STUFF: Kyle Wright was named the Stripers' Most Outstanding Pitcher for 2021 after going 10-5 with a 3.02 ERA, 1.18 WHIP, and .228 BAA in 24 starts. He went 8-1 with a 2.11 ERA, 0.95 WHIP, and .199 BAA over his final 12 starts (7/27-10/2), and ended the year riding a team-best 23.0-inning scoreless streak.

- <u>ERA Champion:</u> Wright's 3.02 <u>ERA</u> was the lowest in all of Triple-A Baseball, eight points lower than Josh Lindblom of Nashville (3.10). He is the second league ERA champion in Gwinnett history, joining **Bryse Wilson** (led IL with 3.42 ERA in 2019).
- <u>Strikeout Champion:</u> Wright led Triple-A Baseball in strikeouts with 137, seven more than lowa's Cory Abbott (130). He is the first Braves Triple-A player to lead the league in strikeouts since Richmond's **Chuck Smith** in 2004 (T-1st. 129).
- <u>GWN Career:</u> In 52 games (49 starts) with the Stripers since 2018, he is 23-10 with a 3.43 ERA, 1.18 WHIP, .230 BAA, and 281 strikeouts over 278.0 innings.

YOU DON'T MESS WITH THE JOHAN!: Johan Camargo was named the Stripers' Most Valuable Player for 2021 after batting .326 (126-for-386, 24 2B, 4 3B, 19 HR, 70 R, 67 RBI, .958 OPS) in 104 games with Gwinnett. He hit .413 (33-for-80, 7 2B, 1 3B, 6 HR, 12 R, 19 RBI, 1.234 OPS) over his final 22 games after 9/1, including a season-best 12-game hitting streak (.467, 21-for-45) to end the year.

- <u>Second in Batting:</u> His .326 average was second-highest in Triple-A East, trailing only Jose Miranda of St. Paul (.343). Camargo fell just short of becoming the third player in Gwinnett history to win a league Batting Title (Barbaro Canizares hit .341 to lead IL in 2010, Jose Constanza hit .314 to lead IL in 2012).
- <u>GWN Career:</u> Camargo has notched hits in 121 of 159 games (76.1%) with Gwinnett since 2017, batting .333 (202-for-606, 41 2B, 5 3B, 28 HR, 103 R, 109 RBI, 1 SB, .955 OPS) overall.

DEMERITTE DEMOLISHING: Travis Demeritte hit a team-high 21 home runs in 2021, tied for seventh in the Triple-A East. He is the third player in Gwinnett history with two 20-homer seasons (also hit 20 HR in 2019), joining **Stefan Gartrell** (25 HR in 2011, 20 HR in 2012) and **Ernesto Mejia** (24 HR in 2012, 28 HR in 2013).

- Powering Wins: The Stripers are 33-7 (.825) all-time when he homers (15-4 in 2019, 18-3 in 2021).
- <u>GWN Career:</u> Demeritte has reached base safely in 151 of 177 games (85.3%) with Gwinnett since 2019, batting .284 (172-for-605, 43 2B, 2 3B, 41 HR, 119 R, 130 RBI, 11 SB, .942 OPS) overall.

PROSPECTING: Nine members of the MLB.com Atlanta Braves Top 30 Prospects List (as of October) played for Gwinnett in 2021: OF **Cristian Pache** (#1, #38 on Top 100), C **Shea Langeliers** (#2, #69 on Top 100), OF **Drew Waters** (#3, #79 on Top 100), LHP **Kyle Muller** (#5), LHP **Tucker Davidson** (#7), RHP **Spencer Strider** (#10), RHP **Bryce Elder** (#11), RHP **Jasseel De La Cruz** (#22), and RHP **Daysbel Hernandez** (#27).

THE BRYCE-MAN COMETH: Bryce Elder was named the Braves' 2021 Phil Niekro MiLB Pitcher of the Year after going 11-5 with a 2.75 ERA, 1.10 WHIP, and .193 BAA in 25 starts across three levels (ROM, MIS, GWN) during his pro debut. He was the first member of Atlanta's 2020 draft class (5th round, University of Texas) to reach Gwinnett, going 2-3 with a 2.21 ERA, 1.04 WHIP, and .143 BAA over seven starts with the Stripers from 8/20-9/29.

MiLB Leaderboard: Elder ranked among the top 10 MiLB pitchers in innings (1st, 137.2), starts (T-2nd, 25), wins (T-6th, 11), and strikeouts (10th, 155).

QUITE A CAREER FOR KAZ: Sean Kazmar Jr. logged eight seasons in a Gwinnett uniform from 2013-21, batting .263 (675-for-2,566, 135 2B, 12 3B, 46 HR, 308 R, 296 RBI, 26 SB) in 750 regular-season games. He holds Gwinnett career records for games, at-bats, hits, total bases (973), doubles, runs, and RBI, ranks second in triples, and third in homers. Kazmar also owns Atlanta Braves Triple-A records for career hits with 675 (passed Larry Whisenton's 657 on 7/31 at MEM) and at-bats with 2,566 (passed Chico Ruiz's 2,510 on 8/22 at LOU).

• In the Postseason: In 12 playoff games with Gwinnett (2016, 2019), he hit .348 (16-for-46, 3 2B, 3 HR, 10 R, 9 RBI).

Hits	1. Sean Kazmar Jr. (2013-21)	675
	2. Larry Whisenton ('76-'81, '83-'85)	657
At-Bats	1. Sean Kazmar Jr. (2013-21)	2,566
Al-Dals	2. Chico Ruiz ('73-'74, '76-'84)	2,510
	1. Larry Whisenton ('76-'81, '83-'85)	773
Games	2. Chico Ruiz ('73-'74, '76-'84)	765
	3. Sean Kazmar Jr. (2013-21)	750
Doubles	1. Damon Hollins ('96-'98, '01-'04)	159
Doubles	2. Sean Kazmar Jr. (2013-21)	136
	1. Damon Hollins ('96-'98, '01-'04)	314
RBI	2. Larry Whisenton ('76-'81, '83-'85)	308
KDI	3. Paul Runge ('81-'84, '86-'87)	305
	4. Sean Kazmar Jr. (2013-21)	296

ATI ANTA BRAVES TRIPI F-A CARFER I FADERS (1966-)

PACHE PRODUCING: Cristian Pache ranked 13th in the Triple-A East in batting after 8/1, hitting .296 (48-for-162, 8 2B, 5 HR, 22 R, 22 RBI, 5 SB, .787 OPS) in 44 games. He had 15 multi-hit efforts during that stretch, raising his season average from .233 to .265 (85-for-321, 15 2B, 11 HR, 50 R, 44 RBI, 9 SB, .744 OPS).

RISING WATERS: Drew Waters had two hot stretches with the Stripers in 2021, his second year with the club. In July, he led all of Triple-A East in extra-base hits (17), batting .301 (31-for-103, 11 2B, 1 3B, 5 HR, 23 R, 17 RBI, 5 SB, .924 OPS) in 24 games. From 9/8-9/26, he hit .322 (19-for-59, 4 2B, 3 HR, 9 R, 6 RBI, 4 SB, .897 OPS) in 14 games.

• <u>To the Futures</u>: Waters played in the 2021 SiriusXM All-Star Futures Game on 7/11 at Coors Field (1-for-1, BB). He was the seventh active Gwinnett player to be selected, first since **Touki Toussaint** in 2018.

ANOTHER POWERFUL SEASON: The Stripers finished sixth in the Triple-A East in home runs with 164 in 129 games, the second-most ever in one season by an Atlanta Braves Triple-A affiliate. Only the 2019 club hit more homers (200 HR in 139 games). Prior to 2019, the record was 161 homers, set by the 1993 Richmond Braves.

- Airight, We're Slammin': The Stripers hit eight grand slams in 2021, tied for the most ever by a Gwinnett club (also hit 8 in 2019). Five different players notched a grand slam, including Travis Demeritte (3, all in 7-game span from 7/17-7/25), Alex Jackson (2), Abraham Almonte (1), Ryan Casteel (1), and Eddie Rosario (1).
- <u>Three-Homer Games:</u> Two different players tied Gwinnett's single-game homer record with three: **Orlando Arcia** (3 solo HR, 3-for-4, 4 RBI on 5/9 at Charlotte) and **Alex Jackson** (2 solo HR and grand slam, 4-for-4, 7 RBI on 5/27 at Memphis). Prior to 2021, only two Gwinnett players had ever hit three homers in one game (**Derrick Mitchell** on 5/9/14 at Lehigh Valley, **Austin Riley** on 5/13/18 vs. Norfolk).
- <u>Double-Digit Homers:</u> Seven Stripers finished with double-digit homer totals in 2021: Demeritte (21), **Johan Camargo** (19, tied career high), Arcia (17, career high), Jackson (11), **Cristian Pache** (11), **Drew Waters** (11, career high), and **Jason Kipnis** (10).

MULLER TIME: Kyle Muller made his Triple-A debut in 2021, going 5-4 with a 3.39 ERA, 1.36 WHIP, .223 BAA, and 93 strikeouts in 79.2 innings over 17 starts.

- Opening Night Starter: On 5/4 at Charlotte (ND, 3.0 IP, 5 H, 6 ER), he became the third pitcher in Gwinnett history to
 make his Triple-A debut as the Opening Night starter, joining Tommy Hanson (4/9/09 at Charlotte) and Mike Soroka
 (4/6/18 at Norfolk).
- <u>Dominant Stretch:</u> Over 10 starts from 5/27-9/12, Muller went 5-1 with a 1.80 ERA (11 ER in 55.0 IP), 0.93 WHIP, .169 BAA, and 59 strikeouts.

WHAT A RELIEF: Gwinnett relievers went 39-20 with a 3.11 ERA, .212 BAA, 56 holds, and 31 saves (31-for-48, 64.6%) this season. Only Buffalo had a lower relief ERA (2.83) among the 20 teams in Triple-A East. Seven Stripers with at least 25.0 relief innings posted an ERA lower than 3.00: Trevor Kelley (1.52 in 41.1 IP), Dylan Lee (1.54 in 46.2 IP), Connor Johnstone (2.36 in 26.2 IP), Victor Arano (2.50 in 36.0 IP), Tanner Roark (2.52 in 39.1 IP), Jesse Biddle (2.67 in 33.2 IP), and Thomas Burrows (2.70 in 46.2 IP).

- <u>Dylan Lee:</u> Named Gwinnett's Most Outstanding Reliever for 2021 after going 5-1 with a 1.54 ERA, 0.75 WHIP, 176 BAA, one save, and 54 strikeouts in 46.2 IP spanning 35 outings. Over his final 18 games with the Stripers from 7/18-9/29, he went 3-1 with a 0.42 ERA (1 ER in 21.2 IP), 0.65 WHIP, 147 BAA, one save, 30 strikeouts).
- <u>Trevor Kelley:</u> Finished with Gwinnett's lowest relief ERA of 1.52, going 3-4 with a 1.09 WHIP, .193 BAA, two saves, and 46 strikeouts in 41.1 IP spanning 37 outings. Over his final 22 games from 7/11-10/3, he went 3-2 with a 0.73 ERA (2 ER in 24.2 IP), 0.93 WHIP, .138 BAA, two saves, and 30 strikeouts.
- <u>Closer Tandem:</u> A.J. <u>Minter</u> (6-for-6) and <u>Jacob Webb</u> (6-for-7) each finished tied for 10th in the Triple-A East in saves (6). Minter posted a 0.00 ERA (0 ER in 6.0 IP, 0 H, 3 BB, 8 SO) in his six save chances, while Webb had a 5.40 ERA (4 ER in 6.2 IP, 7 H, 1 R, 1 BB, 10 SO) in his seven save chances.

LANGELIERS DEBUTS: Shea Langeliers, winner of the Braves 2021 Hank Aaron Award for MiLB Player of the Year, finished up his season by making his Triple-A debut with. He recorded his first two hits and RBI with the Stripers on 10/1 vs. Jacksonville (2-for-4, 2 2B, 2 R, 1 RBI), and batted .182 (2-for-11, 3 R, 1 RBI, 3 BB, 6 SO) in five games overall.

- With Mississippi: Langeliers hit .258 (85-for-329, 13 2B, 22 HR, 56 R, 52 RBI, 1 SB, .836 OPS) in 92 games, ranking among the Double-A South top 10 in homers (3rd), SLG (3rd, .498), OPS (4th, .836), runs (7th), total bases (8th, 164), extra-base hits (T-9th, 35), and batting (10th). He helped the M-Braves win the Double-A South championship, batting .222 (4-for-18, 1 2B, 1 R, 2 RBI) in five games during a 3-2 series win over Montgomery.
- On Defense: Between Mississippi and Gwinnett, he combined to throw out 41.9% (31-of-74) of attempting base stealers in 82 games at catcher. His 30 runners caught stealing during the regular season were tied for first among all full-season MiLB catchers (alongside Philip Clarke of High-A Vancouver).

LEAGUE AWARDS: Gwinnett players captured three Triple-A East Player of the Week awards in 2021: **Bryse Wilson** (Pitcher of the Week for 6/28-7/4, went 0-0 with 0.00 ERA and 7 SO in 1 start), **William Contreras** (Player of the Week for 7/12-7/18, hit .462 with 3 HR, 12 RBI in 6G), and **Kyle Wright** (Pitcher of the Week for 9/13-9/19, went 2-0 with 2.40 ERA and 11 SO in 2 starts, including 9.0-inning CG shutout on 9/14 vs. Nashville).

TEAM AWARDS: On 10/2, the following players earned Gwinnett Stripers Team Awards for 2021: **Johan Camargo** (Most Valuable Player), **Kyle Wright** (Most Outstanding Pitcher), **Dylan Lee** (Most Outstanding Reliever), **Kyle Muller** (Most Competitive Player), **Sean Kazmar Jr.** (Fan Favorite Player), and **Drew Waters** (Community Service Award).

EASS-LANTA: Of Gwinnett's 64 players, 35 also played for Atlanta between the regular season and Postseason, helping the Braves win the 2021 World Series title. Three of those players made their Major League debuts: LHP **Kyle Muller** (6/16 vs. BOS), RHP **Spencer Strider** (10/1 vs. NYM), and LHP **Dylan Lee** (10/1 vs. NYM).



TEAM HISTORY

Sean Kazmar Jr. announced his retirement in November 2021, closing the book on a 17-year professional career that included nine seasons with Gwinnett. He is the club's all-time leader in games (750), hits (675), runs (308), RBIs (296), and total bases (973).

ATLANTA CRACKERS



Following a sporadic existence from 1884-1902, the Atlanta Crackers played in the Double-A Southern Association from 1903-1961, winning a league record 18 championships in that span. The Crackers joined the International League in 1962 and won the Governors' Cup in their inaugural Triple-A season. After playing in Ponce de Leon Park from 1906-1923, Spiller Field (later renamed Ponce de Leon Park) from 1924-1964 and Atlanta-Fulton County Stadium in 1965, the Crackers moved to Richmond, VA in 1966 to make way for the Milwaukee Braves to relocate to Atlanta.

YEAR	LEAGUE	MLB AFFILIATE	MANAGER(S)	W-L	PLACE	NOTES
1903	Southern Assoc.		Abner Powell	59-59	4th	110120
1904	Southern Assoc.		Abner Powell	78-57	2nd	
1905	Southern Assoc.		Otto Jordan	71-60	3rd	
1906	Southern Assoc.		William A. Smith	80-56	3rd	
1907	Southern Assoc.		William A. Smith	78-54	1st	League Champions
1908	Southern Assoc.		William A. Smith	63-72	6th	
1909	Southern Assoc.		William A. Smith	87-49	1st	League Champions
1910	Southern Assoc.		Otto Jordan	75-63	3rd	
1911	Southern Assoc.		Otto Jordan	54-84	8th	
1912	Southern Assoc.		Charlie Hemphill /	54-83	8th	
			Charles Alperman			
1913	Southern Assoc.		William A. Smith	81-56	1st	League Champions
1914	Southern Assoc.		William A. Smith	78-66	4th	
1915	Southern Assoc.		William A. Smith	74-79	5th	
1916	Southern Assoc.		Charlie Frank	70-67	5th	
1917	Southern Assoc.		Charlie Frank	98-56	1st	League Champions
1918	Southern Assoc.		Charlie Frank	18-49	8th	League susp. June 28
1919	Southern Assoc.		Charlie Frank	85-83	1st	League Champions
1920	Southern Assoc.		Dick Kauffman	85-62	3rd	
1921	Southern Assoc.		Charlie Frank	73-78	5th	
1922	Southern Assoc.		Roy Ellam / Bill Rariden /	55-97	8th	
1000	0 11 4		Albert Bernsen	70.70	411	
1923	Southern Assoc.		Otto Miller	78-73	4th	
1924	Southern Assoc.		Bert Niehoff	99-54	2nd	Leanus Charrata
1925 1926	Southern Assoc.		Bert Niehoff	87-67 78-76	1st 5th	League Champions
	Southern Assoc.		Bert Niehoff			
1927 1928	Southern Assoc. Southern Assoc.		Bert Niehoff Bert Niehoff	70-81 66-87	5th 7th	-
1920	Southern Assoc.		Wilbur Good	78-75	5th	
1930	Southern Assoc.		Johnny Dobbs	84-69	4th	
1930	Southern Assoc.		Johnny Dobbs	78-76	6th	
1931	Southern Assoc.		David Barron	62-90	7th	
1932	Southern Assoc.		Charley Moore /	62-86	7th	
1933	Southern Assoc.		Wilbert Robinson	02-00	7 111	
1934	Southern Assoc.		Spencer Abbott / Eddie Moore	77-74	4th	
1935	Southern Assoc.		Eddie Moore	91-60	1st	League Champions
1936	Southern Assoc.		Eddie Moore	94-59	1st	League Champions
1937	Southern Assoc.		Eddie Moore	84-66	T-3rd	League Onampions
1938	Southern Assoc.		Paul Richards	91-62	1st	League Champions
1939	Southern Assoc.		Paul Richards	83-67	4th	_ougue onumpione
1940	Southern Assoc.		Paul Richards	93-58	2nd	-
1941	Southern Assoc.		Paul Richards	99-55	1st	League Champions
1942	Southern Assoc.		Paul Richards	76-78	5th	
1943	Southern Assoc.		Al Leitz / Harry Hughes	60-79	7th	
1944	Southern Assoc.		Kiki Cuyler	86-53	1st	League Champions
1945	Southern Assoc.		Kiki Cuyler	94-46	1st	League Champions
1946	Southern Assoc.		Kiki Cuyler	96-58	1st	League Champions
1947	Southern Assoc.		Kiki Cuyler	73-78	5th	
1948	Southern Assoc.		Kiki Cuyler	69-85	6th	
1949	Southern Assoc.		Cliff Dapper	71-82	5th	
1950	Southern Assoc.	Boston Braves	Dixie Walker	92-59	1st	League Champions
1951	Southern Assoc.	Boston Braves	Dixie Walker / Whit Wyatt	76-78	6th	
1952	Southern Assoc.	Boston Braves	Dixie Walker	82-72	2nd	
1953	Southern Assoc.	Milwaukee Braves	Gene Mauch	84-70	3rd	
1954	Southern Assoc.	Milwaukee Braves	Whit Wyatt	94-60	1st	League Champions
1955	Southern Assoc.	Milwaukee Braves	George McQuinn /	70-84	7th	
			Marv Rackley / Clyde King			
1956	Southern Assoc.	Milwaukee Braves	Clyde King	89-65	1st	League Champions
1957	Southern Assoc.	Milwaukee Braves	Buddy Bates	87-67	1st	League Champions
1958	Southern Assoc.	Milwaukee Braves	Buddy Bates	84-70	3rd	
1959	Southern Assoc.	Milwaukee Braves	Buddy Bates / Bob Montag	56-96	8th	
1960	Southern Assoc.	L.A. Dodgers	Rube Walker	87-67	1st	League Champions
1961	Southern Assoc.	L.A. Dodgers	Rube Walker	77-74	4th	
1962	International	St. Louis Cardinals	Joe Schultz	83-71	3rd	League Champions
1963	International	St. Louis Cardinals	Harry Walker	85-68	2nd	
1964	International	Minnesota Twins	Jack McKeon / Pete Appleton	55-93	8th	
1965	International	Milwaukee Braves	Bill Adair	83-64	2nd	

RICHMOND BRAVES



When the Milwaukee Braves became the Atlanta Braves in 1966, the team moved their Triple-A affiliate from Atlanta to Richmond, VA. The Richmond Braves, also known as the "R-Braves," initially played at Parker Field, the former home of the International League's Richmond Virginians (who relocated to Toledo, OH and became the Toledo Mud Hens in 1965). After playing 19 seasons at Parker Field (1966-1984), the R-Braves moved into The Diamond in 1985 and played 24 seasons there through 2008. Following 43 years in Richmond and five Governors' Cup championships (1978, 1986, 1989, 1994, and 2007), the R-Braves moved to Gwinnett County prior to the 2009 season.

YEAR	MANAGER(S)	W-L	PCT	GA/GB	PLACE	PLAYOFFS
1966	Bill Adair	75-72	.510	8.0 GB	4th	Lost League Finals
1967	Luman Harris	81-60	.574	1.0 GA	1st	Lost in 1st Round
1968	Eddie Haas	59-87	.404	23.5 GB	8th	
1969	Mickey Vernon	56-83	.403	22.0 GB	8th	
1970	Mickey Vernon	73-67	.521	11.0 GB	5th	
1971	Clyde King	69-71	.493	17.0 GB	6th	
1972	Clyde King	65-78	.455	15.5 GB	6th	
1973	Bobby Hofman / Clint Courtney	53-93	.363	32.5 GB	8th	
1974	Clint Courtney	75-65	.536	11.0 GB	3rd	Lost in 1st Round
1975	Clint Courtney / Bob Lemon	62-75	.453	22.0 GB	6th	
1976	Jack McKeon	69-71	.493	20.0 GB	4th	Lost League Finals
1977	Tommie Aaron	71-69	.507	9.0 GB	4th	Lost in 1st Round
1978	Tommie Aaron	71-68	.511	13.5 GB	4th	League Champions
1979	Tom Burgess	76-64	.543	9.5 GB	3rd	Lost in 1st Round
1980	Fred Hatfield	69-71	.493	14.0 GB	4th	Lost in 1st Round
1981	Eddie Haas	83-56	.597	5.0 GB	2nd	Lost League Finals
1982	Eddie Haas	82-57	.590	3.5 GA	1st	Lost in 1st Round
1983	Eddie Haas	80-59	.576	2.5 GB	2nd	Lost League Finals
1984	Eddie Haas / Bobby Dews	66-73	.475	16.0 GB	6th	
1985	Roy Majtyka	75-65	.536	5.5 GB	5th	
1986	Roy Majtyka	80-60	.571	4.0 GA	1st	League Champions
1987	Roy Majtyka	56-83	.403	24.5 GB	8th	
1988	Jim Beauchamp	66-75	.468	11.0 GB	2nd in East	
1989	Jim Beauchamp	81-65	.555	4.0 GA	1st in West	League Champions
1990	Jim Beauchamp	71-74	.490	15.5 GB	3rd in West	
1991	Phil Niekro	65-79	.451	20.0 GB	4th in West	
1992	Chris Chambliss	73-71	.507	22.0 GB	2nd in West	Lost in 1st Round
1993	Grady Little	80-62	.563	6.5 GB	2nd in West	Lost in 1st Round
1994	Grady Little	80-61	.567	3.5 GA	1st in West	League Champions
1995	Grady Little	75-66	.532	10.5 GB	2nd in West	Lost in 1st Round
1996	Bill Dancy	62-79	.440	22.5 GB	4th in West	_
1997	Bill Dancy	70-72	.493	9.0 GB	4th in West	
1998	Jeff Cox	64-80	.444	16.0 GB	4th in South	
1999	Randy Ingle	64-78	.451	18.5 GB	4th in South	
2000	Randy Ingle	51-92	.357	30.0 GB	4th in South	
2001	Carlos Tosca	68-76	.472	18.0 GB	3rd in South	
2002	Fredi Gonzalez	75-67	.528	4.0 GB	2nd in South	
2003	Pat Kelly	64-79	.448	10.5 GB	4th in South	
2004	Pat Kelly	79-62	.560	3.5 GA	1st in South	Lost League Finals
2005	Pat Kelly	56-88	.389	23.0 GB	4th in South	
2006	Brian Snitker	57-86	.399	23.0 GB	4th in South	
2007	Dave Brundage	77-64	.546	2.0 GB	2nd in South	League Champions
2008	Dave Brundage	63-78	.447	9.5 GB	4th in South	
RICHMOI	ND BRAVES TOTALS:	2,987-3,101	.491			

	POSTSEASON RESULTS					
YEAR	RESULT	YEAR	RESULT			
1966	Def. Rochester 3-1, Lost to Toronto 1-4	1986	Def. Tidewater 3-0, Def. Rochester 3-2			
1967	Lost to Toledo 2-3		Governors' Cup Champions			
1974	Lost to Syracuse 1-4	1989	Def. Syracuse 3-1			
1976	Def. Rochester 3-1, Lost to Syracuse 1-3		Governors' Cup Champions			
1977	Lost to Pawtucket 3-1	1992	Lost Triple-A Classic to Indianapolis Lost to Columbus 0-3			
1978	Def. Charleston 3-1, Def. Pawtucket 4-3 Governors' Cup Champions	1992	Lost to Columbus 0-3 Lost to Charlotte 1-3			
1979	Lost to Syracuse 2-3	1994	Def. Charlotte 3-1. Def. Syracuse 3-0			
1980	Lost to Columbus 2-3	1005	Governors' Cup Champions			
1981	Def. Tidewater 3-2, Lost to Columbus 1-2	1995	Lost to Norfolk 2-3			
1982	Lost to Rochester 0-3	2004	Def. Columbus 3-2, Lost to Buffalo 1-3			
1983	Def. Charleston 3-0, Lost to Tidewater 1-3	2007	Def. Scranton/WB 3-1, Def. Durham 3-2 Governors' Cup Champions Lost Triple-A National Championship to Sacramento			

GWINNETT BRAVES/STRIPERS





2009-17

2018-CURRENT

Gwinnett County began hosting the Atlanta Braves' Triple-A affiliate in 2009 with the inaugural season of the Gwinnett Braves at the brand-new Gwinnett Stadium (renamed Coolray Field in 2010). The "G-Braves" were instantly successful in the International League, capturing the Wild Card and a playoff berth with an 81-63 record in 2009. An IL South Division title followed in 2016, and that fall the G-Braves advanced to the Governors' Cup Finals for the first time in history.

In 2018, after nine seasons under the "Braves" moniker, Gwinnett rebranded to become the "Stripers." The Gwinnett Stripers, the first Braves-owned MiLB team to have a unique identity, won the IL South again in 2019.

In 2021, the Stripers agreed to a 10-year extension to remain Atlanta's Triple-A affiliate and moved into the newly-created Triple-A East, a 20-team league made up of the 14 former International League teams and six teams from other circuits.

YEAR	MANAGER(S)	W-L	PCT.	GA/GB	PLACE	PLAYOFFS
2009	Dave Brundage	81-63	.562	2.0 GB	2nd in South	Lost Semifinals
2010	Dave Brundage	72-71	.503	16.0 GB	2nd in South	
2011	Dave Brundage	78-65	.545	2.5 GB	2nd in South	
2012	Dave Brundage	62-82	.431	21.0 GB	4th in South	
2013	Randy Ready	60-84	.417	27.0 GB	4th in South	
2014	Brian Snitker	65-77	.458	9.0 GB	2nd in South	
2015	Brian Snitker	77-67	.535	1.0 GB	2nd in South	
2016	Brian Snitker / Rick Albert / John Moses	65-78	.455	0.5 GA	1st in South	Lost League Finals
2017	Damon Berryhill	71-71	.500	15.0 GB	2nd in South	
2018	Damon Berryhill	70-69	.504	9.0 GB	2nd in South	
2019	Damon Berryhill	80-59	.576	5.0 GA	1st in South	Lost Semifinals
2020		MiL	B Season	Cancelled		
2021	Matt Tuiasosopo	71-58	.550	14.5 GB	3rd in Southeast	
GWINNET	F BRAVES / STRIPERS TOTALS:	852-844	.502			

	POSTSEA	SON RESULTS
2009	Lost to Scranton/WB 1-3	
2016	Def. Columbus 3-1, Lost to Scranton/WB 1-3	
2019	Lost to Columbus 1-3	_

FRANCHISE TRIPLE-A HISTORY

International League	Atlanta Crackers (1962-1965)
C	Richmond Braves (1966-2008)
	Gwinnett Stripers (2009-2020, 2022-Current)
Triple-A East	Gwinnett Stripers (2021)

THE FIRST TIME IT HAPPENED				
RIC	CHMOND FIRSTS	GV	VINNETT FIRSTS	
First Game, Loss	April 22, 1966 (Rochester 3, Richmond 2)	First Game, Win	April 9, 2009 (Gwinnett 9, Charlotte 1)	
First Win at Parker Field	April 29, 1966	First Loss	April 10, 2009	
First Starting Pitcher	(Richmond 4, Toronto 1) Dick Kelley (4/22/66)	First Starting Pitcher	(Charlotte 5, Gwinnett 3 — 7 innings) Tommy Hanson (4/9/09)	
First Relief Pitcher	Jay Ritchie (4/22/66)	First Relief Pitcher	Kris Medlen (4/9/09)	
First Winning Pitcher	Larry Maxie (4/29/66)	First Winning Pitcher	Kris Medlen (4/9/09)	
First Batter First Run	Amado Samuel (4/22/66) Billy Southworth (7th inning HR, 4/22/66)	First Strikeout (P) First Batter	Tommy Hanson (1st inning, 4/9/09) Gregor Blanco (4/9/09)	
First Hit	Ethan Blackaby (1st inning single, 4/22/66)	First Baserunner	Brandon Jones (1st inning BB, 4/9/09)	
First Double	Ethan Blackaby (4/22/66)	First Run	Reid Gorecki (3rd inning, 4/9/09)	
First Triple	Jim Beauchamp (5/6/66)	First Hit	Barbaro Canizares (1st inning, 4/9/09)	
First HR	Billy Southworth (4/22/66)	First Stolen Base	Reid Gorecki (3rd inning, 4/9/09)	
First RBI	Billy Southworth (4/22/66)	First HR	Barbaro Canizares (3rd inning, 4/9/09)	
		First RBI	Brandon Jones (3rd inning, 4/9/09)	

THE LAST TIME IT HAPPENED...

IN A DIAM A CONTROL STATES Olanda Arcia vs. Durham, B 117 il. It 3 home runs in one game Alex Jackson vs. Durham, B 117 il. Opponent hid 2 home runs in one game Enc Stamets (Chapter), SC 77 il. Opponent hid 4 home runs in one game Enc Stamets (Chapter), SC 77 il. Opponent hid 4 home runs in one game Enc Stamets (Chapter), SC 77 il. Dubba Trammell (Toledo), 80% of the state of the st	INDIVIDUAL, SINGLE GAME	
Hill 3 home runs in one game (Alex Backson vs. Memphis, \$277. Opponent hit 3 home runs in one game (Reston Human for Vestor H	Hit 2 home runs in one game	Orlando Arcia vs. Durham. 8/11/21
Opponent hil 2 home runs in one game	Hit 3 home runs in one game	Alex Jackson vs. Memphis 5/27/21
Dipponent hit 3 home runs in one game	Opponent hit 2 home runs in one game	Keston Hiura (Nashville) 9/17/21
Dipponent hit 4 home runs in one game	Innonent hit 3 home runs in one game	Fric Stamets (Columbus), 6/16/17
It a grand slam on the road	Opponent hit 4 home runs in one game	Bubba Trammell (Toledo), 8/9/97
It a grand slam on the road	Hit a grand slam at home	Travis Demeritte vs. Norfolk 7/25/2
It a pinch-hit home run at home Phillip Ervin vs. Memphis, 9/3/1 It a pinch-hit home run at home run Jack Lopez at Columbus, 9/17 It is a pinch-hit home run on the road Jack Lopez at Columbus, 9/17 It is a pinch-hit home run on the road Jack Lopez at Columbus, 9/17 It is home runs from both sides of the plate in one game. Drew Waters at Mashville, 9/18 It is home run Tony Tarasso at Charlotte, 8/214 It is of the cycle. Tony Tarasso at Charlotte, 8/214 It is doubles in one game. Alexander Alexand	Hit a grand slam on the road	Eddie Rosario at Louisville 8/18/2
Ital pinch-hit home run on the road	Hit a pinch-hit home run at home	Phillin Ervin vs. Memphis 9/3/2
ilt a postseason home run. Ith home runs from both sides of the plate in one game. Drew Waters at Nashville, 5/18/2. Ith an "inside-the-park" home run. Ith for the ovele. Ton Tarsaco at Charlotte, 8/21/5. Ith for the ovele. Ton Tarsaco at Charlotte, 8/21/5. Ton Tarsaco at Charlotte, 7/11/7. Alexackson at Charlotte, 7/11/7. Alexackson at Charlotte, 7/11/7. Alexackson at Charlotte, 7/11/7. Alexackson at Charlotte, 7/11/7. Ton this in one game. Buil McCarthy at Louisville, 5/14/7. Alexackson at Charlotte, 7/11/7. Alexackson at	tit a pinch-hit home run on the road	Travis Spider at Louisville 8/21/2:
ith home runs from both sides of the plate in one game. Lane Adams vs. Durham, 4/9/1 it for the cycle. Tony Tarasco at Charlotte, 8/12/19 it for the cycle. Tony Tarasco at Charlotte, 8/12/19 it of the cycle. Tony Tarasco at Charlotte, 8/12/19 it of boubles in one game. Alex Jackson at Charlotte, 7/17/19 it of boubles in one game. Alex Jackson at Charlotte, 7/17/19 it of boubles in one game. Alex Jackson at Charlotte, 7/17/19 it of boubles in one game. Alex Jackson at Charlotte, 7/17/19 it of boubles in one game. Alex Jackson at Charlotte, 7/17/19 it of boubles in one game. Alex Jackson at Charlotte, 7/17/19 it of boubles in one game. Randal Simon at Charlotte, 6/12/7 it of boubles in one game. Randal Simon at Charlotte, 6/12/7 it of boubles in one game. Randal Simon at Charlotte, 6/12/7 it of boubles in one game. Randal Simon at Charlotte, 6/12/7 it of boubles in one game. Randal Simon at Charlotte, 6/12/7 it of ded sel-inning no-hitter on the road (combined). Rob Wooten/Matt Marksberry/Jose Ramirez at Louisville, 6/120/7 it of a perfect game. Pete Smith at Rochester, 5/3/92 (7 innings at 12-c-more strikeouts in one game. Bryse Wilson (13 SO) vs. Louisville, 6/120/7 it 35 home runs. Hall Breeden (37), 197 it 30 home runs. Hall	lit a postseason home run	lack Lonez at Columbus 9/7/19
Itan inside-the-park' home run	Hit home runs from both sides of the plate in one game	Drew Waters at Nashville 5/18/2:
Time	Hit notifie fulls from bour sides of the plate in one game	Lane Adams vs. Durham 1/0/1
Time	Hit for the cycle	Tony Taracco at Charlotte 8/21/0
It 3 doubles in one game. Alex Jackson at Charlotte, 7/17/. Ital 2 triples in one game. Ryan Labarrev s. Syracuse, 6/12/1 Ital 6 this in one game. Bill McCarthy at Louisville, 5/14/. Ital 6 this in one game. Austin Riley s. Norfolk, 5/13//. Ital 6 this in one game. Austin Riley s. Norfolk, 5/13//. Ital 6 this in one game. Austin Riley s. Norfolk, 5/13//. Ital 6 this in one game. Randall Simon at Charlotte, 6/12/. Ital 6 this in one game. Gregor Blanco at Norfolk, 5/26//. Ital 6 this in one game. Gregor Blanco at Norfolk, 5/26//. Ital 6 this in one game. Gregor Blanco at Norfolk, 5/26//. Ital 6 this in one game. Gregor Blanco at Louisville, 5/28//. Ital 6 this in one game. Gregor Blanco at Louisville, 5/28//. Ital 6 this in one game. Gregor Blanco at Louisville, 6/30//. Ital 6 this in one game. Gregor Blanco at Louisville, 6/30//. Ital 6 this in one game. Gregor Blanco at Louisville, 6/30//. Ital 7 this in one game. Gregor Blanco at Louisville, 6/30//. Ital 8 this in one game. Gregor Blanco at Louisville, 6/30//. Ital 8 this in one game. Gregor Blanco at Louisville, 6/30//. Ital 8 this in one game. Gregor Blanco at Louisville, 6/30//. Ital 8 this in one game. Gregor Blanco at Louisville, 6/30//. Ital 8 this in one game. Gregor Blanco at Louisville, 6/30//. Ital 8 this in one game. Gregor Blanco at Louisville, 6/30//. Ital 8 this in one game. Gregor Blanco at Louisville, 6/30//. Ital 8 this in one game. Gregor Blanco at Louisville, 6/30//. Ital 8 this in one game. Gregor Blanco at Louisville, 6/30//. Ital 8 this in one game. Gregor Blanco at Louisville, 6/30//. Ital 8 this in one game. Gregor Blanco at Louisville, 6/30//. Ital 8 this in one game. Gregor Blanco at Louisville, 6/30//. Ital 8 this in one game. Gregor Blanco at Louisville, 6/30//. Ital 8 this in one game. Gregor Blanco at Louisville, 7/13/16//. Ital 8 this in one game. Gregor Blanco at Louisville, 7/13/16//. Ital 8 this in one	litellor hit a home run	Tim Custofoon at Indiananalia, 5/24/46
Ryan LaMarre vs. Syracuse, 6/21/1 ada 6 hits in one game	lit 2 doubles in one game	Alex Jeskson at Charlette 7/17/2
Idad 6 hits in one game	lit 2 triples in one game	Puon La Marra va Syraguaa 6/21/16
Austin Riley vs. Norfolk, 5/13/1 add 10 RBI in one game Randall Simon at Charlotte, 6/12/1 add 10 RBI in one game Randall Simon at Charlotte, 6/12/1 add 5 victoria by a simon one game Randall Simon at Charlotte, 6/12/1 add 5 victoria by a simon one game Randall Simon at Charlotte, 6/12/1 vitched a 9-inning no-hitter at home Randall Simon victoria of the victoria of th	Int 2 triples in one game	Pill McCarthy at Laviouille, 6/4/00
Ida 1 to RB In one game Randall Simon at Charlotte, 6/27/6 (ritched a 9-inning no-hitter at home Gregor Blanco at Norfolk, 5/26/6 (ritched a 9-inning no-hitter on the road (colo) Todd Redmond at Louisville, 5/28/7 (ritched a 9-inning no-hitter on the road (combined) Rob Wooten/Matt Marksberry/Jose Ramirez at Louisville, 6/30/7 (ritched a 9-inning no-hitter on the road (combined) Rob Wooten/Matt Marksberry/Jose Ramirez at Louisville, 6/30/7 (ritched a 9-inning no-hitter on the road (combined) Rob Wooten/Matt Marksberry/Jose Ramirez at Louisville, 6/30/7 (rinnings lad 12-or-more strikeouts in one game Pete Smith at Rochester, 5/39/2° (r) (rinnings lad 12-or-more strikeouts in one game Pete Smith at Rochester, 5/39/2° (r) (rinnings lad 12-or-more strikeouts in one game Phil Gosselin (.344), 201 Ris 340 with at least 400 plate appearances Phil Gosselin (.344), 201 Ris 340 with at least 400 plate appearances Adam Duvall (3/2), 201 Ris 340 with at least 400 plate appearances Adam Duvall (3/2), 201 Ris 340 with at least 400 plate appearances Adam Duvall (3/2), 201 Ris 340 with at least 400 plate appearances Adam Duvall (3/2), 201 Ris 340 with at least 400 plate appearances Adam Duvall (3/2), 201 Ris 340 with at least 400 plate appearances Ris 340 wi	lad 0 DDI in one game	Austin Dilay va Norfalk 5/12/19
dad 4 stolen bases in one game. Gregor Blanco at Norfolk, 5266/1 bitched a 9-inning no-hitter at home. Mickey Mahler vs. Toledo, 626/1 bitched a 9-inning no-hitter on the road (solo) Todd Redmond at Louisville, 526/1 bitched a 9-inning no-hitter on the road (solo) Rob Wooten/Matt Marksbern/Jose Ramirez at Louisville, 630/1 bitched a perfect game. Pete Smith at Rochester, 5/3/92° (7 innings and 12-or-more strikeouts in one game. Bryse Wilson (13 SO) vs. Louisville, 8/16/1 NDIVIDUAL, SEASON Phil Gosselin (,344, 201 11/13 Shome runs. Phil Gosselin (,344, 201 11/13 Shome runs. Hall Breeden (37), 197 11/13 Shome runs. Hall Breeden (37), 197 11/13 Shome runs. Adam Duvall (32), 201 12/13 Chapter (100 runs) Randall Simon (102), 201 12/13 Chapter (100 runs) Pete Orr (10), 201 12/13 Chapter (10), 201 12/13 Chapter (100 runs) Pete Orr (10), 201 12/13 Chapter (10), 201 12/1	lad to DDI in one game	
Mickey Mahler vs. Toledo, 6/17	1ad TU RBI in one game	
Tichde a 9-inning no-hitter on the road (colo)	ad 4 stolen bases in one game	Gregor Blanco at Nortolk, 5/26/0/
Pete Smith at Nochester, 5/3/92" (/ minngs and 12-or-more strikeouts in one game. Pete Smith at Nochester, 5/3/92" (/ minngs and 12-or-more strikeouts in one game. Bryse Wilson (13 SO) vs. Louisville, 8/15/15/15/15/15/15/15/15/15/15/15/15/15/	ritched a 9-inning no-hitter at nome	Mickey Manier vs. Toledo, 6/1/7
Pete Smith at Nochester, 5/3/92" (/ minngs and 12-or-more strikeouts in one game. Pete Smith at Nochester, 5/3/92" (/ minngs and 12-or-more strikeouts in one game. Bryse Wilson (13 SO) vs. Louisville, 8/15/15/15/15/15/15/15/15/15/15/15/15/15/	ricned a 9-inning no-nitter on the road (solo)	
Pete Smith at Nochester, 5/3/92" (/ minngs and 12 co-romore strikeouts in one game. Pete Smith at Nochester, 5/3/92" (/ minngs and 12 co-romore strikeouts in one game. Pete Smith at Nochester, 5/3/92" (/ minngs and 12 co-romore strikeouts in one game. Pete Smith at Nochester, 5/3/92" (/ minngs and 12 co-romore strikeouts in one game. Pete Smith at Nochester, 5/3/92" (/ minngs and 12 co-romore strikeouts in one game. Pete Smith at Nochester, 5/3/92" (/ minngs and 12 co-romore strikeouts in one game. Pete Smith at Nochester, 5/3/93" (/ minngs and 12 co-romore strikeouts in one game. Pete Smith at Nochester, 5/3/93" (/ minngs and 12 co-romore strikeouts in one game. Pete Smith at Nochester, 5/3/93" (/ minngs and 12 co-romore strikeouts in one game. Pete Smith at Nochester, 5/3/93" (/ minngs and 12 co-romore strikeouts in one game. Pete Smith at Nochester, 5/3/93" (/ minngs and 12 co-romore strikeouts in one game. Pete Smith at Nochester, 5/3/93" (/ minngs and 12 co-romore strikeouts in one game. Pete Smith at Nochester, 5/3/93" (/ minngs and 12 co-romore strikeouts in one game. Pete Smith at Nochester, 5/3/93" (/ minngs and 12 co-romore strikeouts in one game. Pete Smith at Nochester, 5/3/93" (/ minngs and 12 co-romore strikeouts in one game. Pete Smith at Nochester, 5/3/93" (/ minngs and 12 co-romore strikeouts in one game. Pete Smith at Nochester, 5/3/93" (/ minngs and 12 co-romore strikeouts in one game. Pete Smith at Nochester, 5/3/93" (/ minngs and 12 co-romore strikeouts in one game. Pete Smith at Nochester, 5/3/93" (/ minngs and 12 co-romore strikeouts in one game. Pete Smith at Nochester, 5/3/93" (/ minngs and 12 co-romore strikeouts in one game. Peter Smith at Nochester, 5/3/93" (/ minngs and 12 co-romore strikeouts in one game. Peter Smith at Nochester, 5/3/93" (/ minngs and 12 co-romore strikeouts in one game. Peter Smith at Nochester, 5/3/93" (/ minngs and 12 co-romore strikeouts in one game. Peter Smith at Nochester, 5/3/93" (Peter Smith at Nochester, 5/	itched a 9-inning no-hitter on the road (combined)	
NDIVIDUAL, SEASON Iti 340 with at least 400 plate appearances.	ritched a perfect game	Pete Smith at Rochester, 5/3/92* (7 innings*
Hit 340 with at least 400 plate appearances.	1ad 12-or-more strikeouts in one game	Bryse Wilson (13 SO) vs. Louisville, 8/15/18
Hit 340 with at least 400 plate appearances.	NDIVIDUAL SEASON	
Hi 36 home runs	Hit 340 with at least 400 plate appearances	Phil Gosselin (344), 2014
Hi 30 home runs	Hit 35 home runs	Hal Breeden (37) 1970
Had 100 RB Randall Simon (102), 192 Scored 100 runs Ryan Langerhans (103), 200 Had 150 hits Ernesto Mejia (152), 201 Had 35 doubles Ernesto Mejia (152), 201 Had 35 doubles Ernesto Mejia (152), 201 Had 35 doubles Ernesto Mejia (152), 201 Had 10 triples Pete Orr (10), 200 Prew 70 bases on balls Pete Orr (10), 200 Struck out 150 times Ryan Langerhans (70), 200 Struck out 150 times Ryan Langerhans (70), 200 Struck out 150 times Ryan Langerhans (70), 200 Stole 30 bases Emilio Bonifacio (37), 201 Hours of 12 games Julio Teheran (15), 201 Had 3 shutouts James Julio Teheran (15), 201 Had 3 shutouts Brad Woodall (3), 198 Had 5 complete games Brad Woodall (161), 201 Had below at 150 bases on balls Brad Woodall (161), 201 Had below at 1.50 ERA (at least 50.0 IP) Brad Woodall (171), 201 Had below at 1.50 ERA (at least 50.0 IP) Touki Toussaint (1.43 ERA, 50.1 IP), 201 Had below at 1.50 ERA (at least 50.0 IP) Ryan Weber (0.94 WHIP, 73.1 IP), 201 Had below at 1.50 ERA (at least 50.0 IP) Ryan Weber (0.94 WHIP, 73.1 IP), 201 Had below at 1.50 ERA (at least 50.0 IP) Ryan Weber (0.94 WHIP, 73.1 IP), 201 Had below at 1.50 ERA (at least 50.0 IP) Ryan Weber (0.94 WHIP, 73.1 IP), 201 Had below at 1.50 ERA (at least 50.0 IP) Ryan Weber (0.94 WHIP, 73.1 IP), 201 Had below at 1.50 ERA (at least 50.0 IP) Ryan Weber (0.94 WHIP, 73.1 IP), 201	Hit 30 home runs	Adam Duvall (32), 2010
Scored 100 runs	Had 100 RBI	Randall Simon (102), 1997
Interest of Mejia (152), 201 Itad 35 doubles Ermesto Mejia (35), 201 Itad 35 doubles Ermesto Mejia (35), 201 Itad 35 doubles Ermesto Mejia (35), 201 Itad 35 doubles Pete Orr (10), 200 Itad 10 triples Pete Orr (10), 200 Itad 150 times Ryan Langerhans (70), 200 Itad 30 bases Ermilio Bonifacio (37), 201 Itad 30 bases Ermilio Bonifacio (37), 201 Itad 30 bases Ermilio Bonifacio (37), 201 Itad 30 bases Julio Teherar (15), 201 Itad 30 bases Julio Teherar (15), 201 Itad 30 bases Daniel Rodriguez (13), 201 Itad 3 shutouts Daniel Rodriguez (13), 201 Itad 3 shutouts Brad Woodall (3), 195 Itad 40 saves Brad Woodall (5), 195 Itad 50 complete games Brad Woodall (5), 195 Itad 61 batters Brad Woodall (5), 195 Itad 62 bases on balls Brad Woodall (5), 201 Itad 61 batters Andy Pratt (161), 200 Itad 62 bases on balls Aaron Blair (56), 201 Itad 63 bases on balls Aaron Blair (56), 201 Itad 64 bases on balls Brad Woodall (1852), 195 Itad 64 bases on balls Brad Woodall (1852), 195 Itad 64 bases on balls Brad Woodall (1852), 195 Itad 64 bases on balls Brad Woodall (1852), 195 Itad 64 bases on balls Brad Woodall (1852), 195 Itad 64 bases on balls Brad Woodall (1852), 195 Itad 64 bases on balls Brad Woodall (1852), 195 Itad 64 bases on balls Brad Woodall (1852), 195 Itad 64 bases on balls Brad Woodall (1852), 195 Itad 64 bases on balls Brad Woodall (1852), 195 Itad 75 bases on balls Brad Woodall (1852), 195 Itad 75 bases on balls Brad Woodall (1852), 195 Itad 75 bases on balls Brad Woodall (1852), 195 Itad 75 bases on balls Brad Woodall (1852), 195 Itad 75 bases on balls Brad Woodall (1852), 195 Itad 75 bases on balls Brad Woodall (1852), 195 Itad 75 bases on balls Brad Woodall (1852), 195 Itad 75 bases on balls Brad Woodall (1852), 195 Itad 75 bases on balls Brad Woodall (1852), 201 Itad 86 bases on balls Brad Woodall (1852), 201 Itad 86 bases on balls Brad Woodall (185	Scored 100 runs	Ryan Langerhans (103), 2004
Had 35 doubles	4ad 150 hite	Frnesto Meija (152), 201
Idad 10 triples	lad 35 doubles	Ernesto Mejia (152), 2012
Drew 70 bases on balls	and 10 triples	Poto Orr (10) 200
Struck out 150 times Carlos Franco (153), 201	70 hassa on halla	Pyon Longorhono (70), 2004
Stole 30 bases	Ptruck out 150 times	Carlos Franco (152), 2004
Won 15 games	20 hasas	Emilio Donifocia (27) 2046
Mon 12 games	Non 15 gamas	Lulio Taharan (45) 204
Daniel Rodriguez (13), 201 add 3 shubuts Brad Woodall (3), 195 add 5 complete games Brad Woodall (3), 195 add 5 complete games Brad Woodall (3), 195 add 20 saves Jairo Asencio (26), 201 Struck out 150 batters Andy Pratt (161), 200 Struck out 150 batters Cody Martin (142), 201 Struck out 140 batters Cody Martin (142), 201 Struck out 140 batters Cody Martin (142), 201 Allowed 50 bases on balls Aaron Biair (56), 201 Allowed 150 hits Cody Martin (151), 201 Pitched 180.0 innings Brad Woodall (185.2), 195 Pitched 180.0 innings Brad Woodall (185.2), 195 Pitched 180.0 innings Omar Poveda (164.0), 201 Alad below a 1.50 ERA (at least 50.0 IP) Touki Toussaint (1.43 ERA, 50.1 IP), 201 Alad below a 1.50 ERA (at least 50.0 IP) Ryan Weber (0.94 WHIP, 73.1 IP), 201 TEAM, SINGLE GAME Scored 20 runs in one game At Louisville, 7/13/12 (22 run) Allowed 20 runs in one game At Louisville, 7/13/12 (22 run) Allowed 10 runs in one inning At Durham, 4/17/11 (6th inning Ald 25 hits in one game At Durham, 4/17/11 (6th inning Ald 25 hits in one game At Durham, 4/17/11 (3 Pitchers, 7.0 II it 8 doubles in one game Vs. Durham, 7/5/19-G1 (3 Pitchers, 7.0 II it 8 doubles in one game Vs. Rochester, 8/20/1 Hit 3 triples in one game Vs. Rochester, 8/20/1 Hit 6 home runs in one game Vs. Rochester, 8/20/1 Hit 6 home runs in one game At Columbus, 4/22/83 (1st inning Drew 15 bases on balls in one game Vs. Durham, 6/2/68/ Stole 5 bases in one linning At Columbus, 4/22/83 (1st inning Drew 15 bases on balls in one game Vs. Durham, 6/3/6	Non 12 games	Androw Albara (40), 2011
Had 3 shutouts Brad Woodali (3), 195 Had 20 saves Brad Woodali (5), 201 Had 20 saves Brad Woodali (140,	oet 12 games	Doniel Bedrigue (42), 201
Struck out 150 batters	.03t 12 yannes	Daniel Rounguez (13), 2014
Struck out 150 batters	lau y siluiulis	Diad Woodall (3), 1994
Struck out 150 batters	Tad 30 complete games	
Struck out 140 batters Cody Martin (142), 201	1au zu saves	Jairo Asencio (26), 2011
Allowed 50 bases on balls	STRUCK OUT 150 DATTERS	Andy Pratt (161), 2003
Allowed 150 hits Cody Martin (151), 201	struck out 140 batters	
Pitched 180.0 innings	Allowed 50 bases on balls	
Pitched 180.0 innings Brad Woodall (185.2), 195 pitched 160.0 innings Omar Poveda (164.0), 201 pitched 160.0 innings Touki Toussaint (1.43 ERA, 50.1 IP), 201 rad below a 1.50 ERA (at least 50.0 IP) Touki Toussaint (1.43 ERA, 50.1 IP), 201 read below a 1.00 WHIP (at least 50.0 IP) Ryan Weber (0.94 WHIP, 73.1 IP), 201 read 20 runs in one game vs. Pawtucket, 5/13/83 (20 run- cored 20 runs in one game at Louisville, 7/13/12 (22 run- cored 10 runs in one inning. at Durham, 4/17/11 (6th innin- lidowed 10 runs in one inning. at Durham, 4/9/13 (1st innin- lad 25 hits in one game. vs. Durham, 7/5/19-G1 (3P tichers, 7.0 II lit 8 doubles in one game. vs. Durham, 7/5/19-G1 (3P tichers, 7.0 II lit 18 triples in one game. vs. Rochester, 8/20/14 lit 2 grand slams in one game. vs. Rochester, 8/20/14 lit 2 grand slams in one game. at Norfolk, 6/26/5 stole 7 bases in one game. at Norfolk, 4/22/83 (1st innin- stole 5 bases in one game. at Norfolk, 4/22/83 (1st innin- stole 5 bases on balls in one game. vs. Durham, 6/3/8	Allowed 150 hits	
Had below a 1.50 ERA (at least 50.0 IP). Touki Toussaint (1.43 ERA, 50.1 IP), 201	Pitched 180.0 innings	Brad Woodall (185.2), 1994
FEAM. SINGLE GAME	Pitched 160.0 innings	
FEAM. SINGLE GAME	Had below a 1.50 ERA (at least 50.0 IP)	Touki Toussaint (1.43 ERA, 50.1 IP), 2018
Scored 20 runs in one game vs. Pawtucket, 5/13/83 (20 run	lad below a 1.00 WHIP (at least 50.0 IP)	Ryan Weber (0.94 WHIP, 73.1 IP), 2015
Scored 20 runs in one game vs. Pawtucket, 5/13/83 (20 run	TEAM SINGLE CAME	
Scored 10 runs in one inning	Coored 20 rups in one game	Vo. Douttroket 5/43/93 /30 ****
A Durham, 4/17/11 (6th Innin at Durham, 4/17/13 (1st Innin at 25 hits in one game	ocoreu zu runs in one game	vs. Pawtucket, 5/13/83 (20 runs
Allowed 10 runs in one inning	Allowed ZU runs in one game	at Louisville, 7/13/12 (22 runs
Idad 25 hits in one game	scored to runs in one inning	at Durnam, 4/17/11 (6th inning
Vs. Durham, 7/5/19-G1 (3 Pitchers, 7.0 If It's doubles in one game	Nilowed 10 runs in one inning	at Durham, 4/9/13 (1st inning
itl 8 doubles in one game at Norfolk, 4/8/1 itl 3 triples in one game vs. Rochester, 8/20/1 itl 6 home runs in one game vs. Norfolk, 5/24/1 itl 2 grand slams in one game at Norfolk, 6/26/5 Stole 7 bases in one game at Norfolk, 6/26/5 Stole 5 bases in one inning at Columbus, 4/23/8 Drew 15 bases on balls in one game vs. Durham, 6/3/6 Universed 15 bases on balls in one game vs. Durham, 6/3/6	lad 25 hits in one game	vs. Pawtucket, 5/13/8
It 3 triples in one game	No-hit by an opponent	vs. Durham, 7/5/19-G1 (3 Pitchers, 7.0 IP
dit 6 home runs in one game		
It 2 grand slams in one game		
Stole 7 bases in one game		
Stole 7 bases in one game	Hit 2 grand slams in one game	at Norfolk, 6/26/99
Stole 5 bases in one inning	Stole 7 bases in one game	at Norfolk, 4/23/08
Drew 15 bases on balls in one game	Stole 5 bases in one inning	at Columbus, 4/22/83 (1st inning
VIOLENT FIGURE AND ALLE IN ONE GAME	Orew 15 bases on balls in one game	vs. Durham. 6/3/8
Struck out 18 times in one game	Illowed 15 bases on halls in one game	vs Durham 5/6/0
	Struck out 18 times in one game	at Lehigh Valley 6/13/19 (18 SO in 11 innings
Struck out 20 opposing patters in one game.	Struck out 20 opposing batters in one game	at Toledo, 6/10/11 (21 SO in 14 innings
Furned a triple play	Furned a triple play	vs. lacksonville 6/5/21 (8th inning
Grounded into a triple play	Grounded into a triple play	at Mamnhie 7/20/21 (4th inning)

SINGLE-GAME, IN	IDIVIDUAL	.RICH/GWN RECORDS (1966-2021)
TEAM OFFENSE	TOTAL	DATE
Most Runs, Game	20	May 13, 1983 vs. Pawtucket
Most Runs, Inning	11	May 21, 1997 at Charlotte (5th inning)
Most Hits, Game	25	May 13, 1983 vs. Pawtucket
Most Home Runs, Game	6	July 11, 1983 at Rochester
		June 27, 1998 at Charlotte
		June 25, 2004 at Pawtucket
		August 28, 2011 vs. Norfolk
		May 24, 2019 vs. Norfolk
Most Stolen Bases, Game	8	April 23, 2008 at Norfolk
Most Stolen Bases, Inning	5	April 22, 1983 at Columbus (1st inning)
Most Bases on Balls, Game	15	June 3, 1987 at Maine
Most Strikeouts, Game	19	June 6, 2003 at Louisville
TEAM DEFENSE	TOTAL	DATE
Most Errors, Game	7	May 1, 1998 at Durham
Most Double Plays, Game	8	August 7, 1989 vs. Toledo (G1, 21 innings)
INDIVIDUAL BATTING	TOTAL	PLAYER/ DATE
Most Hits, Game	6	Jeff Geach vs. Memphis, August 26, 1976
Mant Hama Dama Cama		Bill McCarthy at Louisville, May 14, 2005 Miguel Sosa at Pawtucket. May 9, 1985
Most Home Runs, Game	3	Randall Simon at Charlotte, June 27, 1998
		Scott Thorman at Charlotte, July 30, 2005
		Derrick Mitchell at Lehigh Valley, May 9, 2014
		Austin Riley vs. Norfolk, May 13, 2018
		Orlando Arcia at Charlotte, May 9, 2021
		Alex Jackson vs. Memphis, May 27, 2021
Most RBI, Game	10	Randall Simon at Charlotte, June 27, 1998
Longest Hit Streak, Games	27	Josh Anderson, July 25-August 22, 2008
Longest Home Run Streak, Games	7	Brook Jacoby, August 2-8, 1983 (tied IL record)
Hit for Cycle, Season	1	Reggie Sanders at Syracuse, June 9, 1976
		Albert Hall at Syracuse, May 3, 1982
		Gerald Perry vs. Tidewater, May 12, 1982
		Tommy Dunbar vs. Syracuse, August 1, 1988
		Ron Gant at Rochester, July 29, 1989 Tony Tarasco at Charlotte, August 21, 1993
INDIVIDUAL PITCHING	TOTAL	PLAYER/DATE
Most Strikeouts, Game	18	Ed Rakow vs. Toronto, June 14, 1967
Most Consecutive Victories, Season	10	Tony Brizzolara, 1981
Most Consecutive Victories, Season	9	Conrad Noessel, 1968
Wost Consecutive Losses, Season	9	John Ennis, 2003
No-Hitters (9 innings), Season	1	Mickey Mahler vs. Toledo, June 1, 1977
No-i litters (9 lillings), Geason	'	Charlie Puleo, Steve Ziem at Oklahoma City, June 27, 1989
		Todd Redmond at Louisville, May 28, 2010
		Wooten, Marksberry, J. Ramirez at Louisville, June 30, 2016
Perfect Games, Season	1	Pete Smith at Rochester, May 3, 1992 (G2, 7 innings)
MISCELLANEOUS	TOTAL	OPPONENT/DATE
Largest Single-Game Home Crowd	15,864	Exhibition vs. Atlanta at Parker Field, April 28, 1983
Largest Regular-Season Home Crowd	15,184	Vs. Columbus at Parker Field, September 2, 1967
Longest Game, Innings	22 Innings	5-4 loss vs. Syracuse, August 24, 1966
		12-6 win at Syracuse, July 30, 1980
Largest Margin of Victory	20 Runs	20-0 win vs. Pawtucket, May 13, 1983
Largest Margin of Defeat	21 Runs	22-1 loss at Louisville, July 13, 2012
Longest Winning Streak	11 Games	June 19-30, 1967
		June 30-July 10, 1992
Longest Losing Streak	15 Games	June 16-30, 2012

GWINN	ETI SINGLE-GAI	1E RECORDS (2009-2021)	
TEAM OFFENSE	TOTAL	DATE	
Most Runs, Game	19	April 11, 2009 at Charlotte	
		May 7, 2021 at Charlotte	
Most Hits, Game	23	August 19, 2012 at Durham	
Most Runs, Inning	10	6th inning, April 17, 2011 at Durham	
Fewest Hits, Game	0	April 28, 2010 vs. Norfolk	
		May 25, 2018 vs. Columbus (8 innings) July 5, 2019 vs. Durham (G1 of DH, 7 innings)	
Most Doubles, Game	8	May 2, 2010 vs. Pawtucket	
most Boubles, Game	· ·	April 8, 2014 at Norfolk	
Most Triples, Game	3	June 1, 2013 at Lehigh Valley	
		July 2, 2015 at Charlotte	
		August 20, 2016 vs. Rochester	
Most Home Runs, Game	6	August 28, 2011 vs. Norfolk	
Martillana Dona Janian	3	May 24, 2019 vs. Norfolk	
Most Home Runs, Inning	3	4th inning, August 12, 2012 vs. Louisville 3rd inning, June 25, 2014 vs. Toledo	
		2nd inning, July 1, 2019 at Norfolk	
		6th inning, May 8, 2021 at Charlotte	
Most Extra-Base Hits, Game	10	August 2, 2019 vs. Charlotte	
Most Stolen Bases, Game	5	April 27, 2010 vs. Norfolk	
Most Bases-On-Balls, Game	12	May 7, 2021 at Charlotte	
		July 15, 2021 at Charlotte	
Most Strikeouts, Game	18	April 5, 2012 at Durham	
		May 19, 2017 vs. Durham	
		April 20, 2018 at Pawtucket June 13, 2019 at Lehigh Valley	
Longest Scoring Drought	28.2 Innings	April 23-26, 2016	
TEAM PITCHING	TOTAL	DATE	
Most Runs Allowed, Game	22	July 13, 2012 at Louisville	
Most Runs Allowed, Inning	10	1st inning, April 9, 2013 at Durham	
Most Hits Allowed, Game	23	July 13, 2012 at Louisville	
Fewest Hits Allowed, Game	0	May 28, 2010 at Louisville	
		June 30, 2016 at Louisville	
Most Home Runs Allowed, Game	6	July 18, 2021 at Charlotte	
Most Strikeouts, Game	21	June 10, 2011 at Toledo	
Most Walks Allowed, Game	11	July 25, 2012 vs. Durham	
		April 10, 2016 at Norfolk	
		June 4, 2016 at Durham	
Most Wild Pitches, Game	5	June 21, 2016 vs. Indianapolis April 22, 2018 at Pawtucket	
Wost Wild Fitches, Game	5	July 26, 2018 at Lehigh Valley	
Most Hit Batsmen, Game	4	April 11, 2013 at Charlotte	
most in Batomon, Game	•	May 9, 2019 vs. Buffalo	
		June 21, 2019 vs. Syracuse	
Consecutive Scoreless Innings:	28.0 Innings	June 9-13, 2017	
TEAM DEFENSE	TOTAL	DATE	
Most Errors, Game	5	June 6, 2009 vs. Columbus	
		August 17, 2010 vs. Norfolk	
Most Double Plays, Game	6	April 22, 2013 vs. Charlotte	
Most Triple Plays, Game	1	August 25, 2010 vs. Charlotte	
		August 7, 2015 vs. Buffalo	
		May 28, 2019 at Toledo June 5, 2021 vs. Jacksonville	
Most Stolen Bases Allowed, Game	5	August 12, 2011 vs. Pawtucket	
		/ tagaet 12, 2011 to: 1 attraction	
		June 10, 2013 vs. Columbus	
Most Caught Stealing, Game	3	June 10, 2013 vs. Columbus DATE	
Most Caught Stealing, Game TEAM MISCELLANEOUS	3 TOTAL	DATE	
Most Caught Stealing, Game TEAM MISCELLANEOUS Longest Winning Streak	3 TOTAL 8 Games	DATE May 10-18, 2019	
Most Caught Stealing, Game TEAM MISCELLANEOUS Longest Winning Streak Longest Losing Streak	3 TOTAL 8 Games 15 Games	DATE May 10-18, 2019 June 16-30, 2012	
Most Caught Stealing, Game TEAM MISCELLANEOUS Longest Winning Streak	3 TOTAL 8 Games	DATE May 10-18, 2019	
Most Caught Stealing, Game TEAM MISCELLANEOUS Longest Winning Streak Longest Losing Streak Largest Margin of Victory	3 TOTAL 8 Games 15 Games 18 Runs	DATE May 10-18, 2019 June 16-30, 2012 May 7, 2021 at Charlotte (19-1)	
Most Caught Stealing, Game TEAM MISCELLANEOUS Longest Winning Streak Longest Losing Streak Largest Margin of Victory Largest Margin of Defeat	3 TOTAL 8 Games 15 Games 18 Runs 21 Runs	DATE May 10-18, 2019 June 16-30, 2012 May 7, 2021 at Charlotte (19-1) July 13, 2012 at Louisville (22-1) April 11, 2012 at Norfolk (14-12) May 28, 2012 vs. Lehigh Valley (9-8)	
Most Caught Stealing, Game TEAM MISCELLANEOUS Longest Winning Streak Longest Losing Streak Largest Margin of Victory Largest Margin of Defeat Largest Comeback Win	3 TOTAL 8 Games 15 Games 18 Runs 21 Runs	DATE May 10-18, 2019 June 16-30, 2012 May 7, 2021 at Charlotte (19-1) July 13, 2012 at Louisville (22-1) April 11, 2012 at Norfolk (14-12) May 28, 2012 vs. Lehigh Valley (9-8) July 18, 2021 at Charlotte (13-12)	
Most Caught Stealing, Game TEAM MISCELLANEOUS Longest Winning Streak Longest Losing Streak Largest Margin of Victory Largest Margin of Defeat Largest Comeback Win Longest Game, Time	3 TOTAL 8 Games 15 Games 18 Runs 21 Runs 8 Runs	DATE May 10-18, 2019 June 16-30, 2012 May 7, 2021 at Charlotte (19-1) July 13, 2012 at Louisville (22-1) April 11, 2012 at Norfolk (14-12) May 28, 2012 vs. Lehigh Valley (9-8) July 18, 2021 at Charlotte (13-12) August 29, 2009 at Durham (14 innings)	
Most Caught Stealing, Game TEAM MISCELLANEOUS Longest Winning Streak Longest Losing Streak Largest Margin of Victory Largest Margin of Defeat Largest Comeback Win Longest Game, Time Longest Game, Time (9 Innings)	3 TOTAL 8 Games 15 Games 18 Runs 21 Runs 8 Runs 5:04 4:15	DATE May 10-18, 2019 June 16-30, 2012 May 7, 2021 at Charlotte (19-1) July 13, 2012 at Louisville (22-1) April 11, 2012 at Norfolk (14-12) May 28, 2012 vs. Lehigh Valley (9-8) July 18, 2021 at Charlotte (13-12) August 29, 2009 at Durham (14 innings) July 24, 2012 vs. Durham	
Most Caught Stealing, Game TEAM MISCELLANEOUS Longest Winning Streak Longest Losing Streak Largest Margin of Victory Largest Margin of Defeat Largest Comeback Win Longest Game, Time	3 TOTAL 8 Games 15 Games 18 Runs 21 Runs 8 Runs	DATE May 10-18, 2019 June 16-30, 2012 May 7, 2021 at Charlotte (19-1) July 13, 2012 at Louisville (22-1) April 11, 2012 at Norfolk (14-12) May 28, 2012 vs. Lehigh Valley (9-8) July 18, 2021 at Charlotte (13-12) August 29, 2009 at Durham (14 innings) July 24, 2012 vs. Durham May 17, 2010 vs. Lehigh Valley	
Most Caught Stealing, Game TEAM MISCELLANEOUS Longest Winning Streak Longest Losing Streak Largest Margin of Victory Largest Margin of Defeat Largest Comeback Win Longest Game, Time Longest Game, Time (9 Innings)	3 TOTAL 8 Games 15 Games 18 Runs 21 Runs 8 Runs 5:04 4:15	DATE May 10-18, 2019 June 16-30, 2012 May 7, 2021 at Charlotte (19-1) July 13, 2012 at Louisville (22-1) April 11, 2012 at Norfolk (14-12) May 28, 2012 vs. Lehigh Valley (9-8) July 18, 2021 at Charlotte (13-12) August 29, 2009 at Durham (14 innings) July 24, 2012 vs. Durham May 17, 2010 vs. Lehigh Valley May 12, 2011 at Pawtucket	
Most Caught Stealing, Game TEAM MISCELLANEOUS Longest Winning Streak Longest Losing Streak Largest Margin of Victory Largest Margin of Defeat Largest Comeback Win Longest Game, Time Longest Game, Time (9 Innings) Longest Game, Innings	3 TOTAL 8 Games 15 Games 18 Runs 21 Runs 8 Runs 5:04 4:15 15 Innings	DATE May 10-18, 2019 June 16-30, 2012 May 7, 2021 at Charlotte (19-1) July 13, 2012 at Louisville (22-1) April 11, 2012 at Norfolk (14-12) May 28, 2012 vs. Lehigh Valley (9-8) July 18, 2021 at Charlotte (13-12) August 29, 2009 at Durham (14 innings) July 24, 2012 vs. Durham May 17, 2010 vs. Lehigh Valley May 12, 2011 at Pawtucket April 28, 2016 at Toledo	
Most Caught Stealing, Game TEAM MISCELLANEOUS Longest Winning Streak Longest Losing Streak Largest Margin of Victory Largest Margin of Defeat Largest Comeback Win Longest Game, Time Longest Game, Time (9 Innings)	3 TOTAL 8 Games 15 Games 18 Runs 21 Runs 8 Runs 5:04 4:15	DATE May 10-18, 2019 June 16-30, 2012 May 7, 2021 at Charlotte (19-1) July 13, 2012 at Louisville (22-1) April 11, 2012 at Norfolk (14-12) May 28, 2012 vs. Lehigh Valley (9-8) July 18, 2021 at Charlotte (13-12) August 29, 2009 at Durham (14 innings) July 24, 2012 vs. Durham May 17, 2010 vs. Lehigh Valley May 12, 2011 at Pawtucket	

PAVINITT	TIMPIVIDIIA	L DECORDE (sees seed)
	I IUNIAINNY	L RECORDS (2009-2021)
INDIVIDUAL BATTING	TOTAL	PLAYER/DATE
Most Hits, Game	5	8x, last: Sean Kazmar Jr., 8/28/19 vs. Norfolk
Most Doubles, Game	3	8x, last: Alex Jackson, 7/17/21 at Charlotte
Most Triples, Game	2	5x, last: Ryan LaMarre, 6/21/19 vs. Syracuse
Most Home Runs, Game	3	4x, last: Alex Jackson, 5/27/21 vs. Memphis
Most Extra-Base Hits, Game	4	2x, last: Ernesto Mejia, 6/1/13 at Lehigh Valley
Most Runs Scored, Game	4	Several Tied, last: Orlando Arcia, 5/9/21 at Charlotte
Most RBI, Game	8	2x, last: Austin Riley, 5/13/18 vs. Norfolk
Most Stolen Bases, Game	3	10x, last: Danny Santana, 8/14/18 vs. Louisville
Most Caught Stealing, Game	2	4x, last: Jose Peraza, 7/12/15 at Durham
Most Walks, Game	4	4x, last: Andres Blanco, 8/17/19 vs. Scranton/WB
Most Strikeouts, Game	5	2x, last: Ryan Goins, 5/9/21 at Charlotte
Most Hit-By-Pitch, Game	3	Alex Jackson, 7/18/19 vs. Lehigh Valley
Longest Hitting Streak	22 Games	Jose Constanza, 6/22/12 to 7/19/12
Longest On-Base Streak	48 Games	Wes Timmons, 5/27/09 to 8/16/09
Longest Home Run Streak	5 Games	2x, last: Adam Duvall, 4/25/19 to 4/29/19
Longest RBI Streak	8 Games	Adonis Garcia, 5/11/16 to 5/18/16
Longest Multi-Hit Streak	7 Games	Tyler Pastornicky, 4/10/13 to 4/16/13
INDIVIDUAL PITCHING	TOTAL	PLAYER/DATE
Most Innings, Game (Starter)	9.0	10x, last: Kyle Wright, 9/19/21 vs. Nashville
Most Innings, Game (Reliever)	7.0	3x, last: Casey Kelly, 5/16/16 vs. Durham
Most Strikeouts, Game (Starter)	13	Bryse Wilson, 8/15/18 vs. Louisville
Most Strikeouts, Game (Reliever)	11	Lucas Sims, 7/17/17 vs. Lehigh Valley
Most Walks, Game (Starter)	7	3x, last: Tyrell Jenkins, 8/31/16 vs. Norfolk
	7 6	
Most Walks, Game (Reliever)		3x, last: Tyrell Jenkins, 8/31/16 vs. Norfolk
Most Walks, Game (Reliever) Most Earned Runs, Game (Starter)	6	3x, last: Tyrell Jenkins, 8/31/16 vs. Norfolk Lucas Sims, 6/5/16 at Durham
Most Walks, Game (Reliever) Most Earned Runs, Game (Starter) Most Earned Runs, Game (Reliever)	6 10	3x, last: Tyrell Jenkins, 8/31/16 vs. Norfolk Lucas Sims, 6/5/16 at Durham 2x, last: Chien-Ming Wang, 6/3/15-G1 at Norfolk
Most Walks, Game (Reliever) Most Earned Runs, Game (Starter) Most Earned Runs, Game (Reliever) Most Hits Allowed, Game (Starter)	6 10 8	3x, last: Tyrell Jenkins, 8/31/16 vs. Norfolk Lucas Sims, 6/5/16 at Durham 2x, last: Chien-Ming Wang, 6/3/15-G1 at Norfolk 3x, last: Lucas Sims, 6/5/16 at Durham
Most Walks, Game (Reliever) Most Earned Runs, Game (Starter) Most Earned Runs, Game (Reliever) Most Hits Allowed, Game (Starter) Most Hits Allowed, Game (Reliever)	6 10 8 13	3x, last: Tyrell Jenkins, 8/31/16 vs. Norfolk Lucas Sims, 6/5/16 at Durham 2x, last: Chien-Ming Wang, 6/3/15-G1 at Norfolk 3x, last: Lucas Sims, 6/5/16 at Durham Yohan Flande, 5/18/13 vs. Louisville
Most Walks, Game (Reliever) Most Earned Runs, Game (Starter) Most Earned Runs, Game (Reliever) Most Hits Allowed, Game (Starter) Most Hits Allowed, Game (Reliever) Least Runs Allowed, 9.0 IP CG	6 10 8 13 12	3x, last: Tyrell Jenkins, 8/31/16 vs. Norfolk Lucas Sims, 6/5/16 at Durham 2x, last: Chien-Ming Wang, 6/3/15-G1 at Norfolk 3x, last: Lucas Sims, 6/5/16 at Durham Yohan Flande, 5/18/13 vs. Louisville Yohan Flande, 7/23/11 at Norfolk
Most Walks, Game (Reliever) Most Earned Runs, Game (Starter) Most Earned Runs, Game (Reliever) Most Hits Allowed, Game (Starter) Most Hits Allowed, Game (Reliever) Least Runs Allowed, 9.0 IP CG Least Hits Allowed, 9.0 IP CG	6 10 8 13 12 0	3x, last: Tyrell Jenkins, 8/31/16 vs. Norfolk Lucas Sims, 6/5/16 at Durham 2x, last: Chien-Ming Wang, 6/3/15-G1 at Norfolk 3x, last: Lucas Sims, 6/5/16 at Durham Yohan Flande, 5/18/13 vs. Louisville Yohan Flande, 7/23/11 at Norfolk 8x, last: Kyle Wright, 9/19/21 vs. Nashville
Most Walks, Game (Reliever) Most Earned Runs, Game (Starter) Most Earned Runs, Game (Reliever) Most Hits Allowed, Game (Starter) Most Hits Allowed, Game (Reliever) Least Runs Allowed, 9.0 IP CG Least Hits Allowed, 9.0 IP CG Most HR Allowed, Game (Starter)	6 10 8 13 12 0	3x, last: Tyrell Jenkins, 8/31/16 vs. Norfolk Lucas Sims, 6/5/16 at Durham 2x, last: Chien-Ming Wang, 6/3/15-G1 at Norfolk 3x, last: Lucas Sims, 6/5/16 at Durham Yohan Flande, 5/18/13 vs. Louisville Yohan Flande, 7/23/11 at Norfolk 8x, last: Kyle Wright, 9/19/21 vs. Nashville Todd Redmond, 5/28/10 at Louisville
Most Walks, Game (Reliever) Most Earned Runs, Game (Starter) Most Earned Runs, Game (Reliever) Most Hits Allowed, Game (Starter) Most Hits Allowed, Game (Reliever) Least Runs Allowed, 9.0 IP CG Least Hits Allowed, 9.0 IP CG Most HR Allowed, Game (Starter) Most HR Allowed, Game (Reliever)	6 10 8 13 12 0 0	3x, last: Tyrell Jenkins, 8/31/16 vs. Norfolk Lucas Sims, 6/5/16 at Durham 2x, last: Chien-Ming Wang, 6/3/15-G1 at Norfolk 3x, last: Lucas Sims, 6/5/16 at Durham Yohan Flande, 5/18/13 vs. Louisville Yohan Flande, 7/23/11 at Norfolk 8x, last: Kyle Wright, 9/19/21 vs. Nashville Todd Redmond, 5/28/10 at Louisville 2x, last: Lucas Sims, 6/16/17 at Columbus
Most Walks, Game (Reliever) Most Earned Runs, Game (Starter) Most Earned Runs, Game (Reliever) Most Hits Allowed, Game (Starter) Most Hits Allowed, Game (Reliever) Least Runs Allowed, 9.0 IP CG Least Hits Allowed, 9.0 IP CG Most HR Allowed, Game (Starter) Most HR Allowed, Game (Reliever) Most Consecutive Starts with a Win	6 10 8 13 12 0 0 4 4	3x, last: Tyrell Jenkins, 8/31/16 vs. Norfolk Lucas Sims, 6/5/16 at Durham 2x, last: Chien-Ming Wang, 6/3/15-G1 at Norfolk 3x, last: Lucas Sims, 6/5/16 at Durham Yohan Flande, 5/18/13 vs. Louisville Yohan Flande, 7/23/11 at Norfolk 8x, last: Kyle Wright, 9/19/21 vs. Nashville Todd Redmond, 5/28/10 at Louisville 2x, last: Lucas Sims, 6/16/17 at Columbus Steven Shell, 8/20/11 at Charlotte
Most Walks, Game (Starter) Most Walks, Game (Reliever) Most Earned Runs, Game (Starter) Most Earned Runs, Game (Reliever) Most Hits Allowed, Game (Starter) Most Hits Allowed, Game (Reliever) Least Runs Allowed, 9.0 IP CG Least Hits Allowed, 9.0 IP CG Most HR Allowed, Game (Starter) Most HR Allowed, Game (Reliever) Most Consecutive Starts with a Win Most Consecutive Starts with a Loss Consecutive Scoreless IP (Starter)	6 10 8 13 12 0 0 4 4 7 Starts	3x, last: Tyrell Jenkins, 8/31/16 vs. Norfolk Lucas Sims, 6/5/16 at Durham 2x, last: Chien-Ming Wang, 6/3/15-G1 at Norfolk 3x, last: Lucas Sims, 6/5/16 at Durham Yohan Flande, 5/18/13 vs. Louisville Yohan Flande, 7/23/11 at Norfolk 8x, last: Kyle Wright, 9/19/21 vs. Nashville Todd Redmond, 5/28/10 at Louisville 2x, last: Lucas Sims, 6/16/17 at Columbus Steven Shell, 8/20/11 at Charlotte Bryse Wilson, 7-0 from 7/21/19 to 5/6/21
Most Walks, Game (Reliever) Most Earned Runs, Game (Starter) Most Earned Runs, Game (Reliever) Most Hits Allowed, Game (Starter) Most Hits Allowed, Game (Reliever) Least Runs Allowed, 9.0 IP CG Least Hits Allowed, 9.0 IP CG Most HR Allowed, Game (Starter) Most HR Allowed, Game (Reliever) Most Consecutive Starts with a Win Most Consecutive Starts with a Loss	6 10 8 13 12 0 0 4 4 7 Starts 5 Starts	3x, last: Tyrell Jenkins, 8/31/16 vs. Norfolk Lucas Sims, 6/5/16 at Durham 2x, last: Chien-Ming Wang, 6/3/15-G1 at Norfolk 3x, last: Lucas Sims, 6/5/16 at Durham Yohan Flande, 5/18/13 vs. Louisville Yohan Flande, 7/23/11 at Norfolk 8x, last: Kyle Wright, 9/19/21 vs. Nashville Todd Redmond, 5/28/10 at Louisville 2x, last: Lucas Sims, 6/16/17 at Columbus Steven Shell, 8/20/11 at Charlotte Bryse Wilson, 7-0 from 7/21/19 to 5/6/21 Daniel Rodriguez, 0-5 from 5/20/14 to 6/15/14

SINGLE-S	EASON LE	ADERS - HITTING	SINGLE-SE	ASON LEA	ADERS - PITCHING
	TOTAL	PLAYER/YEAR		TOTAL	PLAYER/YEAR
Runs Scored	88	Matt Young, 2010	Wins	15	Julio Teheran, 2011
Hits	154	Mauro Gomez, 2011	Losses	13	Daniel Rodriguez, 2014
Doubles	35	Freddie Freeman, 2010	Innings Pitched	169.2	Todd Redmond, 2011
		Ernesto Mejia, 2013	Appearances	58	Jairo Asencio, 2009
Triples	8	Ozzie Albies, 2017	Strikeouts	142	Todd Redmond, '10, '11
		Ryan LaMarre, 2019			Cody Martin, 2014
Home Runs	32	Adam Duvall, 2019	Complete Games	2	Todd Redmond, 2011
Total Bases	264	Mauro Gomez, 2011			Chris Ellis, 2016
RBI	93	Adam Duvall, 2019			Williams Perez, 2016
Stolen Bases	46	Luis Durango, 2012			Aaron Blair, 2017
Walks	62	Wes Timmons, 2009			Matt Wisler, 2018 Kyle Wright, 2021
Strikeouts	159	Xavier Avery, 2017	CG Shutouts	2	Kyle Wright, 2021
Hit-By-Pitch	18	Alex Jackson, 2019	Saves	27	Jairo Asencio, 2009
Hits with RISP	47	Barbaro Canizares, '09, '10		10	
Batting Average*	.344	Phil Gosselin, 2014	Holds	10	Juan Perez, 2009 David Carpenter, 2015
On-Base Pct.*	.416	Wes Timmons, 2009	Quality Starts	19	Todd Redmond, 2011
Slugging Pct*	.602	Adam Duvall, 2019	Lowest ERA*	2.55	Julio Teheran, 2011
OPS*	.966	Adam Duvall, 2019	Lowest WHIP*	1.14	Lucas Sims, 2017
Qualifying		·	Lowest BAA	.224	Lucas Sims, 2017
			SINGLE-S	EASON LE	ADERS - DEFENSE

Errors

Outfield Assists

Passed Balls

Edward Salcedo, 2014 Luis Durango, 2012 Matt Pagnozzi, 2013

24

13

11

SING	LE-SEASON HIGHS 1	E LOWS: TEA	M (1966-2021)	
OFFENSE	HIGH	YEAR	LOW	YEAR
Batting Average	.284	1982	.231	1973
Games	147	1966	129	2021
At-Bats	4,862	1991	4,211	2021
Runs	809	1983	489	1975
Hits	1,335	1993	1,023	1973
Total Bases	2,173	2019	1.443	1973
Doubles	266	1997	143	1973
Triples	55	2003	15	2021
Home Runs	200	2019	50	2015
Runs Batted In	745	1983	455	1972
Sacrifice Hits	83	1976	13	2019
Sacrifice Flies	53	1985	17	1973
Hit By Pitch	91	2019	17	1967
Walks	653	1982	311	2001
Intentional Walks	59	1970	6	2019, 2021
Strikeouts	1,265	2019	618	1969
Stolen Bases	1,205	1986	31	1968
Caught Stealing	86	1980	17	1972
Stolen Base Percentage	.780 (85-for-109)	1966	.519 (54-for-104)	1977
PITCHING	HIGH	YEAR	LOW	YEAR
Earned Run Average	5.08	2000	3.01	1967
Complete Games	53	1967	0	2019
Shutouts	19	1967	1	1999, 2004
Saves	50	1989	17	1999, 2004
	1,277.2		1,112.0	2021
Innings Pitched Hits Allowed		1966 2000		2021
	1,390		950	
Runs Allowed	782	2000	475	1967
Earned Runs Allowed	701	2000	410	1967
Home Runs Allowed	143	1997	60	1989
Hit Batters	72	2019	17	1984
Walks	641	1976	354	1967
Strikeouts	1,223	2011	662	1980
Wild Pitches	98	1979, 2018	34	1978
Balks	38	1988	1	1974
DEFENSE	HIGH	YEAR	LOW	YEAR
Put Outs	3,833	1966	3,336	2021
Assists	1,593	1980	1,161	2021
Errors	184	1968	80	2021
Passed Balls	25	1993	4	1978
Double Plays	161	1991	106	1988
Fielding Percentage	.983	2021	.965	1969
TEAM	HIGH	YEAR	LOW	YEAR
Wins	83	1981	53	1973
Losses	93	1973	56	1981
Wins over One Club	19 vs. PAW	1985	0 vs. PAW	2006
			0 vs. COL	2016
Losses to One Club	18 vs. NAS	2021	0 vs. BUF	2016

		NGLE-SEASI	ON BATI	INGL	EADERS (1966-20)	21)	
		AGE (Qualifying)				PLES	_
1.	Ralph Garr	1970	.386	1.	Albert Hall	1982	15
2.	Brett Butler	1981	.355	2.	Wilson Betemit	2003	13
	Phil Gosselin	2014	.344	3.	Chipper Jones	1993	12
	Barbaro Canizares	2010	.341	4.	Ed Miller	1979	11
	Brad Komminsk	1983	.334	_	Albert Hall	1983	11
	Tommy Gregg	1997	.332	_	Greg Tubbs	1989	11
	Tony Tarasco	1993	.330	7.	Brad Tyler	1997	10
3.	Ralph Garr	1969	.329		Pete Orr	2004	10
	Junior Moore	1976	.329	9.	Four players tied		9
0.	Johnny Estrada	2003	.328				
	AT E	BATS			HOME	RUNS	
١.	Wes Helms	2000	539	1.	Hal Breeden	1970	37
2.	Chipper Jones	1993	536	2.	Dave Nicholson	1968	34
3.	Albert Hall	1982	528	3.	Adam Duvall	2019	32
ļ	Chuck Harrison	1968	522	4.	Jerry Keller	1982	28
j.	Albert Hall	1983	521		Ernesto Mejia	2013	28
	Luis Lopez	1994	521		Alex Jackson	2019	28
'.	Jose Munoz	1995	520	7.	Mike Hessman	2002	26
3.	Randall Simon	1997	519	8.	Jim Beauchamp	1966	25
	Mark Lemke	1989	518		Jim Beauchamp	1967	25
0.	Ed Miller	1979	517	_	Chuck Harrison	1968	25
					Hank Small	1978	25
					Brook Jacoby	1983	25
					Stefan Gartrell	2011	25
	RII	NS			RIINS B	ATTED IN	
		-	120	1.	Hal Breeden	1970	116
<u>. </u>	Albert Hall Paul Runge	1983 1982	106	$-\frac{1}{2}$	Brad Komminsk	1983	103
<u>2.</u> 3.							
	Bob Beall	1974	105	3.	Randall Simon	1997	102
	Ryan Langerhans	2004	103	4.	Hank Small	1978	101
	Dusty Baker	1970	97	5.	Brook Jacoby	1982	100
	Albert Hall	1982	97	6.	Jerry Keller	1982	93
	Chipper Jones	1993	97	_	Gerald Perry	1982	93
3.	Brad Komminsk	1983	94	_	Adam Duvall	2019	93
_	Gerald Perry	1982	94	9.	Ernesto Mejia	2012	92
0.	Brett Butler	1981	93	10.	Stefan Gartrell	2011	91
	HI	TS			WA	LKS	
١.	Chipper Jones	1993	174	1.	Bob Beall	1974	136
2.	Randall Simon	1997	160	2.	Bob Beall	1976	135
3.	Bill Robinson	1966	159	3.	Bob Beall	1977	133
	Luis Lopez	1994	159	4.	Brett Butler	1981	103
j.	Brett Butler	1981	156	5.	Ken Smith	1984	99
δ.	Wes Helms	2000	155	6.	Paul Runge	1982	95
	Josh Anderson	2008	155	7.	Paul Runge	1986	92
3.	Brook Jacoby	1983	154	8.	Gerald Perry	1982	91
	Steve Sisco	1999	154	9.	Larry Whisenton	1981	89
	Mauro Gomez	2011	154	10.	Hal Breeden	1970	85
	TOTAL	BASES			STRIK	EOUTS	
			200	4			400
	Chipper Jones	1993	268	1.	Dave Nicholson	1968	199
	Brook Jacoby	1983	265	2.	Xavier Avery	2017	159
	Mauro Gomez	2011	264	_ 3.	Carlos Franco	2018	153
	Hal Breeden	1970	261	4.	Ernesto Mejia	2013	152
i.	Hank Small	1978	258	5.	Drew Waters	2021	142
	Ernesto Mejia	2012	258	6.	Matt Tuiasosopo	2017	139
<u>'. </u>	Bill Robinson	1966	257	7.	Brandon Hicks	2011	137
3	Wes Helms	2000	256	8.	Pedro Florimon	2019	135
)	Luis Lopez	1994	252	9.	Jose Oliva	1993	134
0.	Two players tied		249	10.	Ernesto Mejia	2012	132
	DOU	BLES			STOLE	N BASES	
	Randall Simon	1997	45	1.	Ed Miller	1979	76
	Tommy Gregg	1997	36	2.	Albert Hall	1986	72
	Gabe Whatley	1998	36	3.	Ralph Garr	1969	63
	Steve Sisco	1999	36	4.	Albert Hall	1982	62
j.	Freddie Freeman	2010	35	5.	Ed Miller	1980	60
	Ernesto Mejia	2013	35	6.	Milt Thompson	1984	47
7.	Damon Hollins	2002	34	7.	Albert Hall	1983	46
	Ryan Langerhans	2004	34	1	Esix Snead	2005	46
	,	200-	J-1	1			
	Mauro Gomez	2011	34		Luis Durango	2012	46

	SI	NGLE-SEASI	IN PITCH	ING LEADERS (1966-20	021)	
	EARNED RUN AVE				TE GAMES	
1.	Pablo Torrealba	1975	1.45	1. Ron Reed	1967	17
2.	Jim A. Britton	1967	2.20	2. Tommy Boggs	1979	16
3.	Jason Schmidt	1995	2.25	Mickey Mahler	1977	14
4.	Wenty Ford	1973	2.42	Tony Brizzolara	1980	13
5.	Brad Woodall	1994	2.42	5. Tom Kelley	1973	12
6.	Paul Marak	1990	2.49	6. Dan Morogiello	1980	11
7.	Ron Reed	1967 2002	2.51	Bob Walk 8. Ed Rakow	1983	11 10
9.	Doug Linton Jamie Easterly	1974	2.53 2.54	Wenty Ford	1967 1973	10
10.	Julio Teheran	2011	2.55	Joey McLaughlin	1978	10
			2.00	, ,		
	WI	-			TOUTS	
1.	Craig McMurtry	1982	17	1. Ron Reed	1967	5
2.	Tommy Boggs	1979	15	2. Joe Cowley	1983	4
	Tony Brizzolara Brad Woodall	1982 1994	15 15	Julio Navarro Preston Hanna	1968 1975	3 3
	Trey Hodges	2002	15	Tommy Boggs	1979	3
	Julio Teheran	2011	15	Don Collins	1979	3
7.	Ron Reed	1967	14	Larry McWilliams	1981	3
	Barry Lersch	1974	14	Tony Brizzolara	1984	3
	Charlie Puleo	1986	14	Charlie Puleo	1986	3
	David Nied	1992	14	Tommy Greene	1988	3
				Armando Reynoso Brad Woodall	1991	3 3
					1994	3
	LOS	SES		INNINGS	PITCHED	
1.	Tommy Greene	1988	17	1. Tommy Boggs	1979	227.0
2.	Tony Brizzolara	1980	15	2. Ron Reed	1967	222.0
3.	Mike Beard	1972	14 14	3. Mickey Mahler	1977	217.0
	Mickey Mahler Roger Alexander	1975 1979	14	4. Craig McMurtry 5. Tony Brizzolara	1982 1980	210.0 206.1
	Larry Luebbers	1997	14	6. Ken Dayley	1981	200.1
7.	Nine players tied		13	7. Larry Maxie	1966	200.0
	. ,			8. Dan Morogiello	1979	199.2
				9. Dan Morogiello	1980	196.0
				10. Gary Neibauer	1971	194.0
	0.41					
	SAV	/ES		HITS A	LLOWED	
1.	Matt Whiteside	/ES 2004	38	1. Tony Brizzolara	LLOWED 1982	231
2.	Matt Whiteside Jairo Asencio	2004 2009	27	1. Tony Brizzolara 2. Tommy Boggs	1982 1979	230
	Matt Whiteside Jairo Asencio Bill Taylor	2004 2009 1993	27 26	Tony Brizzolara Tommy Boggs Paul Marak	1982 1979 1991	230 220
2.	Matt Whiteside Jairo Asencio Bill Taylor Terry Clark	2004 2009 1993 1994	27 26 26	1. Tony Brizzolara 2. Tommy Boggs 3. Paul Marak 4. Dan Morogiello	1982 1979 1991 1980	230 220 206
3.	Matt Whiteside Jairo Asencio Bill Taylor Terry Clark Jairo Asencio	2004 2009 1993 1994 2011	27 26 26 26	Tony Brizzolara Tommy Boggs Paul Marak Dan Morogiello Kenny Carlyle	1982 1979 1991 1980 1998	230 220 206 206
3.	Matt Whiteside Jairo Asencio Bill Taylor Terry Clark Jairo Asencio Rod Nichols	2004 2009 1993 1994 2011 1995	27 26 26 26 26 25	Tony Brizzolara Tommy Boggs Paul Marak Dan Morogiello Kenny Carlyle Don Collins	1982 1979 1991 1980 1998 1979	230 220 206 206 206 203
2.	Matt Whiteside Jairo Asencio Bill Taylor Terry Clark Jairo Asencio Rod Nichols Joe Dawley	2004 2009 1993 1994 2011 1995 2003	27 26 26 26 26 25 23	1. Tony Brizzolara 2. Tommy Boggs 3. Paul Marak 4. Dan Morogiello Kenny Carlyle 6. Don Collins 7. Joey McLaughlin	1982 1979 1991 1980 1998 1979	230 220 206 206 203 199
3.	Matt Whiteside Jairo Asencio Bill Taylor Terry Clark Jairo Asencio Rod Nichols	2004 2009 1993 1994 2011 1995	27 26 26 26 26 25	Tony Brizzolara Tommy Boggs Paul Marak Dan Morogiello Kenny Carlyle Don Collins Joey McLaughlin Tony Brizzolara	1982 1979 1991 1980 1998 1979	230 220 206 206 206 203
2. 3. 6. 7.	Matt Whiteside Jairo Asencio Bill Taylor Terry Clark Jairo Asencio Rod Nichols Joe Dawley Craig Kimbrel	2004 2009 1993 1994 2011 1995 2003 2010	27 26 26 26 26 25 23 23	1. Tony Brizzolara 2. Tommy Boggs 3. Paul Marak 4. Dan Morogiello Kenny Carlyle 6. Don Collins 7. Joey McLaughlin	1982 1979 1991 1980 1998 1979 1978	230 220 206 206 203 199 198
2. 3. 6. 7.	Matt Whiteside Jairo Asencio Bill Taylor Terry Clark Jairo Asencio Rod Nichols Joe Dawley Craig Kimbrel Joe Boever David Cortes	2004 2009 1993 1994 2011 1995 2003 2010 1988 1999	27 26 26 26 25 23 23 22	Tony Brizzolara Tommy Boggs Paul Marak Dan Morogiello Kenny Carlyle On Collins Joey McLaughlin Tony Brizzolara Craig McMurtry Derrin Ebert	1982 1979 1991 1980 1998 1979 1978 1980 1982	230 220 206 206 203 199 198 198
2. 3. 6. 7. 9.	Matt Whiteside Jairo Asencio Bill Taylor Terry Clark Jairo Asencio Rod Nichols Joe Dawley Craig Kimbrel Joe Boever David Cortes GAI	2004 2009 1993 1994 2011 1995 2003 2010 1988 1999	27 26 26 26 25 23 23 22 22	Tony Brizzolara Tommy Boggs Paul Marak Dan Morogiello Kenny Carlyle Don Collins Joey McLaughlin Tony Brizzolara Craig McMurtry Derrin Ebert WALKS	1982 1979 1991 1980 1998 1978 1978 1980 1982 1998 ALLOWED	230 220 206 206 203 199 198 198 195
2. 3. 6. 7. 9.	Matt Whiteside Jairo Asencio Bill Taylor Terry Clark Jairo Asencio Rod Nichols Joe Dawley Craig Kimbrel Joe Boever David Cortes GAI Raymond Beasley	2004 2009 1993 1994 2011 1995 2003 2010 1988 1999	27 26 26 26 25 23 23 22 22 22	Tony Brizzolara Tommy Boggs Paul Marak Dan Morogiello Kenny Carlyle Don Collins Tony Brizzolara Craig McMurtry Derrin Ebert WALKS Ken Dayley	1982 1979 1991 1980 1998 1979 1978 1980 1982 1998 ALLOWED	230 220 206 206 203 199 198 198 195
2. 3. 6. 7. 9.	Matt Whiteside Jairo Asencio Bill Taylor Terry Clark Jairo Asencio Rod Nichols Joe Dawley Craig Kimbrel Joe Boever David Cortes GAI Raymond Beasley Pablo Torrealba	2004 2009 1993 1994 2011 1995 2003 2010 1988 1999	27 26 26 26 25 23 23 22 22	Tony Brizzolara Tommy Boggs Paul Marak Dan Morogiello Kenny Carlyle Don Collins Joey McLaughlin Tony Brizzolara Craig McMurtry Derrin Ebert WALKS	1982 1979 1991 1980 1998 1978 1978 1980 1982 1998 ALLOWED	230 220 206 206 203 199 198 198 195
2. 3. 6. 7. 9.	Matt Whiteside Jairo Asencio Bill Taylor Terry Clark Jairo Asencio Rod Nichols Joe Dawley Craig Kimbrel Joe Boever David Cortes GAI Raymond Beasley	2004 2009 1993 1994 2011 1995 2003 2010 1988 1999 MES	27 26 26 26 25 23 23 22 22 22	Tony Brizzolara Tommy Boggs Paul Marak Dan Morogiello Kenny Carlyle Don Collins Tony Brizzolara Craig McMurtry Derrin Ebert MALKS Ken Dayley Craig McMurtry	1982 1979 1991 1980 1998 1979 1978 1980 1982 1998 ALLOWED	230 220 206 206 203 199 198 198 195
2. 3. 6. 7. 9.	Matt Whiteside Jairo Asencio Bill Taylor Terry Clark Jairo Asencio Rod Nichols Joe Dawley Craig Kimbrel Joe Boever David Cortes Raymond Beasley Pablo Torrealba Raymond Beasley	2004 2009 1993 1994 2011 1995 2003 2010 1988 1999 MES	27 26 26 26 25 23 23 22 22 22	Tony Brizzolara Tommy Boggs Paul Marak Dan Morogiello Kenny Carlyle Don Collins Joey McLaughlin Tony Brizzolara Craig McMurtry Entry Ken Dayley Craig McMurtry Demian Moss	1982 1979 1991 1980 1998 1979 1978 1980 1982 1998 ALLOWED 1981 1982	230 220 206 206 203 199 198 198 195 117 107
2. 3. 6. 7. 9.	Matt Whiteside Jairo Asencio Bill Taylor Terry Clark Jairo Asencio Rod Nichols Joe Dawley Craig Kimbrel Joe Boever David Cortes GAI Raymond Beasley Pablo Torrealba Raymond Beasley Terry Clark Scott Brow Bill Taylor	2004 2009 1993 1994 2011 1995 2003 2010 1988 1999 MES 2001 1975 2002 1994 1997 1993	27 26 26 26 25 23 23 22 22 22 65 64 64 64 61 61	1. Tony Brizzolara 2. Tommy Boggs 3. Paul Marak 4. Dan Morogiello Kenny Carlyle 6. Don Collins 7. Joey McLaughlin 8. Tony Brizzolara Craig McMurtry 10. Derrin Ebert WALKS 1. Ken Dayley 2. Craig McMurtry 3. Damian Moss 4. Bob Walk 5. Brian Fisher 6. Tommy Boggs	1982 1979 1991 1980 1998 1979 1978 1980 1982 1998 ALLOWED 1981 1982 2000 1983 1984 1979	230 220 206 206 203 199 198 198 195 117 107 106 102 100 99
2. 3. 6. 7. 9. 1. 2. 4.	Matt Whiteside Jairo Asencio Bill Taylor Terry Clark Jairo Asencio Rod Nichols Joe Dawley Craig Kimbrel Joe Boever David Cortes GAI Raymond Beasley Pablo Torrealba Raymond Beasley Terry Clark Scott Brow Bill Taylor Pedro Borbon	2004 2009 1993 1994 2011 1995 2003 2010 1988 1999 MES 2001 1975 2002 1994 1997 1993 1994	27 26 26 26 25 23 23 22 22 22 65 64 64 64 61 61 59 59	1. Tony Brizzolara 2. Tommy Boggs 3. Paul Marak 4. Dan Morogiello Kenny Carlyle 6. Don Collins 7. Joey McLaughlin 8. Tony Brizzolara Craig McMurtry 10. Derrin Ebert WALKS 1. Ken Dayley 2. Craig McMurtry 3. Damian Moss 4. Bob Walk 5. Brian Fisher 6. Tommy Boggs Steve Bedrosian	1982 1979 1991 1980 1998 1979 1978 1980 1982 1998 ALLOWED 1981 1982 2000 1983 1984 1979 1981	230 220 206 206 203 199 198 198 195 117 107 106 102 100 99 99
2. 3. 6. 7. 9. 1. 2. 4. 6.	Matt Whiteside Jairo Asencio Bill Taylor Terry Clark Jairo Asencio Rod Nichols Joe Dawley Craig Kimbrel Joe Boever David Cortes GAI Raymond Beasley Pablo Torrealba Raymond Beasley Terry Clark Scott Brow Bill Taylor Pedro Borbon Jairo Asencio	2004 2009 1993 1994 2011 1995 2003 2010 1988 1999 MES 2001 1975 2002 1994 1997 1993	27 26 26 26 25 23 23 22 22 22 65 64 64 61 61 59 59	1. Tony Brizzolara 2. Tommy Boggs 3. Paul Marak 4. Dan Morogiello Kenny Carlyle 6. Don Collins 7. Joey McLaughlin 8. Tony Brizzolara Craig McMurtry 10. Derrin Ebert WALKS 1. Ken Dayley 2. Craig McMurtry 3. Damian Moss 4. Bob Walk 5. Brian Fisher 6. Tommy Boggs Steve Bedrosian 8. Dave Cheadle	1982 1979 1991 1980 1998 1979 1978 1980 1982 1998 ALLOWED 1981 1982 2000 1983 1984 1979 1981	230 220 206 206 203 199 198 198 195 117 107 106 102 100 99 99 96
2. 3. 6. 7. 9. 1. 2. 4.	Matt Whiteside Jairo Asencio Bill Taylor Terry Clark Jairo Asencio Rod Nichols Joe Dawley Craig Kimbrel Joe Boever David Cortes GAI Raymond Beasley Pablo Torrealba Raymond Beasley Terry Clark Scott Brow Bill Taylor Pedro Borbon	2004 2009 1993 1994 2011 1995 2003 2010 1988 1999 MES 2001 1975 2002 1994 1997 1993 1994	27 26 26 26 25 23 23 22 22 22 65 64 64 64 61 61 59 59	1. Tony Brizzolara 2. Tommy Boggs 3. Paul Marak 4. Dan Morogiello Kenny Carlyle 6. Don Collins 7. Joey McLaughlin 8. Tony Brizzolara Craig McMurtry 10. Derrin Ebert WALKS 1. Ken Dayley 2. Craig McMurtry 3. Damian Moss 4. Bob Walk 5. Brian Fisher 6. Tommy Boggs Steve Bedrosian 8. Dave Cheadle 9. Kent Mercker	1982 1979 1991 1980 1998 1979 1978 1978 1980 1982 1998 ALLOWED 1981 1982 2000 1983 1984 1979 1981 1974	230 220 206 206 203 199 198 198 195 117 107 106 102 100 99 99 96 95
2. 3. 6. 7. 9. 1. 2. 4. 6.	Matt Whiteside Jairo Asencio Bill Taylor Terry Clark Jairo Asencio Rod Nichols Joe Dawley Craig Kimbrel Joe Boever David Cortes GAI Raymond Beasley Pablo Torrealba Raymond Beasley Terry Clark Scott Brow Bill Taylor Pedro Borbon Jairo Asencio Three players tied	2004 2009 1993 1994 2011 1995 2003 2010 1988 1999 WES 2001 1975 2002 1994 1997 1993 1994 2009	27 26 26 26 25 23 23 22 22 22 65 64 64 61 61 59 59	1. Tony Brizzolara 2. Tommy Boggs 3. Paul Marak 4. Dan Morogiello Kenny Carlyle 6. Don Collins 7. Joey McLaughlin 8. Tony Brizzolara Craig McMurtry 10. Derrin Ebert WALKS 1. Ken Dayley 2. Craig McMurtry 3. Damian Moss 4. Bob Walk 5. Brian Fisher 6. Tommy Boggs Steve Bedrosian 8. Dave Cheadle 9. Kent Mercker 10. Preston Hanna	1982 1979 1991 1980 1998 1979 1978 1978 1980 1982 1998 ALLOWED 1981 1982 2000 1983 1984 1979 1981 1974 1989	230 220 206 206 203 199 198 198 195 117 107 106 102 100 99 99
2. 3. 6. 7. 9. 1. 2. 4. 6. 8. 9.	Matt Whiteside Jairo Asencio Bill Taylor Terry Clark Jairo Asencio Rod Nichols Joe Dawley Craig Kimbrel Joe Boever David Cortes GAI Raymond Beasley Pablo Torrealba Raymond Beasley Terry Clark Scott Brow Bill Taylor Pedro Borbon Jairo Asencio Three players tied	2004 2009 1993 1994 2011 1995 2003 2010 1988 1999 WES 2001 1975 2002 1994 1997 1993 1994 2009	27 26 26 26 25 23 23 22 22 22 65 64 64 61 61 59 59 58	1. Tony Brizzolara 2. Tommy Boggs 3. Paul Marak 4. Dan Morogiello Kenny Carlyle 6. Don Collins 7. Joey McLaughlin 8. Tony Brizzolara Craig McMurtry 10. Derrin Ebert WALKS 1. Ken Dayley 2. Craig McMurtry 3. Damian Moss 4. Bob Walk 5. Brian Fisher 6. Tommy Boggs Steve Bedrosian 8. Dave Cheadle 9. Kent Mercker 10. Preston Hanna	1982 1979 1991 1980 1998 1979 1978 1980 1982 1998 ALLOWED 1981 1982 2000 1983 1984 1979 1981 1974 1989 1975	230 220 206 206 203 199 198 198 195 117 107 106 102 100 99 99 96 95 92
2. 3. 6. 7. 9. 1. 2. 4. 6. 8. 9. 1.	Matt Whiteside Jairo Asencio Bill Taylor Terry Clark Jairo Asencio Rod Nichols Joe Dawley Craig Kimbrel Joe Boever David Cortes GAI Raymond Beasley Pablo Torrealba Raymond Beasley Terry Clark Scott Brow Bill Taylor Pedro Borbon Jairo Asencio Three players tied GAMES \$ Tommy Boggs	2004 2009 1993 1994 2011 1995 2003 2010 1988 1999 WES 2001 1975 2002 1994 1997 1993 1994 2009	27 26 26 26 25 23 23 22 22 22 65 64 64 61 59 59 58 57	1. Tony Brizzolara 2. Tommy Boggs 3. Paul Marak 4. Dan Morogiello Kenny Carlyle 6. Don Collins 7. Joey McLaughlin 8. Tony Brizzolara Craig McMurtry 10. Derrin Ebert WALKS 1. Ken Dayley 2. Craig McMurtry 3. Damian Moss 4. Bob Walk 5. Brian Fisher 6. Tommy Boggs Steve Bedrosian 8. Dave Cheadle 9. Kent Mercker 10. Preston Hanna STRIK 1. Ron Reed	1982 1979 1991 1980 1998 1979 1978 1980 1982 1998 ALLOWED 1981 1982 2000 1983 1984 1979 1981 1974 1989 1975 KEOUTS	230 220 206 206 203 199 198 198 195 117 107 106 102 100 99 99 96 95 92
2. 3. 6. 7. 9. 1. 2. 4. 6. 8. 9.	Matt Whiteside Jairo Asencio Bill Taylor Terry Clark Jairo Asencio Rod Nichols Joe Dawley Craig Kimbrel Joe Boever David Cortes GAI Raymond Beasley Pablo Torrealba Raymond Beasley Terry Clark Scott Brow Bill Taylor Pedro Borbon Jairo Asencio Three players tied GAMES S Tommy Boggs Tony Brizzolara	2004 2009 1993 1994 2011 1995 2003 2010 1988 1999 MES 2001 1975 2002 1994 1997 1993 1994 2009 STARTED 1979 1982	27 26 26 26 25 23 23 22 22 22 65 64 64 64 61 61 59 59 59 58 57	1. Tony Brizzolara 2. Tommy Boggs 3. Paul Marak 4. Dan Morogiello Kenny Carlyle 6. Don Collins 7. Joey McLaughlin 8. Tony Brizzolara Craig McMurtry 10. Derrin Ebert WALKS 1. Ken Dayley 2. Craig McMurtry 3. Damian Moss 4. Bob Walk 5. Brian Fisher 6. Tommy Boggs Steve Bedrosian 8. Dave Cheadle 9. Kent Mercker 10. Preston Hanna STRIM 1. Ron Reed 2. Ken Dayley	1982 1979 1991 1980 1998 1979 1978 1980 1982 1998 ALLOWED 1981 1982 2000 1983 1984 1979 1981 1974 1989 1975 KEOUTS	230 220 206 206 203 199 198 198 195 117 107 106 102 100 99 99 96 95 92 172 162
2. 3. 6. 7. 9. 1. 2. 4. 6. 8. 9.	Matt Whiteside Jairo Asencio Bill Taylor Terry Clark Jairo Asencio Rod Nichols Joe Dawley Craig Kimbrel Joe Boever David Cortes GAI Raymond Beasley Pablo Torrealba Raymond Beasley Terry Clark Scott Brow Bill Taylor Pedro Borbon Jairo Asencio Three players tied GAMES S Tommy Boggs Tony Brizzolara Craig McMurtry	2004 2009 1993 1994 2011 1995 2003 2010 1988 1999 MES 2001 1975 2002 1994 1997 1993 1994 2009 STARTED 1979 1982 1982	27 26 26 26 25 23 23 22 22 22 65 64 64 64 61 59 59 58 57	1. Tony Brizzolara 2. Tommy Boggs 3. Paul Marak 4. Dan Morogiello Kenny Carlyle 6. Don Collins 7. Joey McLaughlin 8. Tony Brizzolara Craig McMurtry 10. Derrin Ebert WALKS 1. Ken Dayley 2. Craig McMurtry 3. Damian Moss 4. Bob Walk 5. Brian Fisher 6. Tommy Boggs Steve Bedrosian 8. Dave Cheadle 9. Kent Mercker 10. Preston Hanna STRIM 1. Ron Reed 2. Ken Dayley 3. Andy Pratt	1982 1979 1991 1980 1998 1979 1978 1980 1982 1998 ALLOWED 1981 1982 2000 1983 1984 1979 1981 1975 1989 1975 (EOUTS	230 220 206 206 203 199 198 198 195 117 107 106 102 100 99 99 96 95 92 172 162 161
2. 3. 6. 7. 9. 1. 2. 4. 6. 8. 9. 1.	Matt Whiteside Jairo Asencio Bill Taylor Terry Clark Jairo Asencio Rod Nichols Joe Dawley Craig Kimbrel Joe Boever David Cortes GAI Raymond Beasley Pablo Torrealba Raymond Beasley Pablo Torrealba Raymond Beasley Terry Clark Scott Brow Bill Taylor Pedro Borbon Jairo Asencio Three players tied GAMES S Tommy Boggs Tony Brizzolara Craig McMurtry Mickey Mahler	2004 2009 1993 1994 2011 1995 2003 2010 1988 1999 WES 2001 1975 2002 1994 1997 1993 1994 2009 STARTED 1979 1982 1982 1977	27 26 26 26 25 23 23 22 22 22 65 64 64 61 61 59 59 58 57	1. Tony Brizzolara 2. Tommy Boggs 3. Paul Marak 4. Dan Morogiello Kenny Carlyle 6. Don Collins 7. Joey McLaughlin 8. Tony Brizzolara Craig McMurtry 10. Derrin Ebert WALKS 1. Ken Dayley 2. Craig McMurtry 3. Damian Moss 4. Bob Walk 5. Brian Fisher 6. Tommy Boggs Steve Bedrosian 8. Dave Cheadle 9. Kent Mercker 10. Preston Hanna STRIF 1. Ron Reed 2. Ken Dayley 3. Andy Pratt 4. Doug Linton	1982 1979 1991 1980 1998 1979 1978 1978 1980 1982 1998 ALLOWED 1981 1982 2000 1983 1984 1979 1981 1974 1989 1975 (COUTS	230 220 206 206 203 199 198 198 195 117 107 106 102 100 99 99 96 95 92 172 162 161 160
2. 3. 6. 7. 9. 1. 2. 4. 6. 8. 9.	Matt Whiteside Jairo Asencio Bill Taylor Terry Clark Jairo Asencio Rod Nichols Joe Dawley Craig Kimbrel Joe Boever David Cortes GAI Raymond Beasley Pablo Torrealba Raymond Beasley Terry Clark Scott Brow Bill Taylor Pedro Borbon Jairo Asencio Three players tied GAMES S Tommy Boggs Tony Brizzolara Craig McMurtry	2004 2009 1993 1994 2011 1995 2003 2010 1988 1999 MES 2001 1975 2002 1994 1997 1993 1994 2009 STARTED 1979 1982 1982	27 26 26 26 25 23 23 22 22 22 65 64 64 64 61 59 59 58 57	1. Tony Brizzolara 2. Tommy Boggs 3. Paul Marak 4. Dan Morogiello Kenny Carlyle 6. Don Collins 7. Joey McLaughlin 8. Tony Brizzolara Craig McMurtry 10. Derrin Ebert WALKS 1. Ken Dayley 2. Craig McMurtry 3. Damian Moss 4. Bob Walk 5. Brian Fisher 6. Tommy Boggs Steve Bedrosian 8. Dave Cheadle 9. Kent Mercker 10. Preston Hanna STRIK 1. Ron Reed 2. Ken Dayley 3. Andy Pratt 4. Doug Linton 5. David Nied	1982 1979 1991 1980 1998 1979 1978 1978 1980 1982 1998 ALLOWED 1981 1982 2000 1983 1984 1979 1981 1974 1989 1975 36EOUTS 1967 1981 2003 2002 1992	230 220 206 206 203 199 198 198 195 117 107 106 102 100 99 99 96 95 92 172 162 161 160 159
2. 3. 6. 7. 9. 1. 2. 4. 6. 8. 9.	Matt Whiteside Jairo Asencio Bill Taylor Terry Clark Jairo Asencio Rod Nichols Joe Dawley Craig Kimbrel Joe Boever David Cortes GAI Raymond Beasley Pablo Torrealba Raymond Beasley Terry Clark Scott Brow Bill Taylor Pedro Borbon Jairo Asencio Three players tied GAMES S Tommy Boggs Tony Brizzolara Craig McMurtry Mickey Mahler Dan Morogiello	2004 2009 1993 1994 2011 1995 2003 2010 1988 1999 WES 2001 1975 2002 1994 1997 1993 1994 2009 STARTED 1979 1982 1982 1997 1979	27 26 26 26 25 23 23 22 22 22 65 64 64 61 59 59 58 57	1. Tony Brizzolara 2. Tommy Boggs 3. Paul Marak 4. Dan Morogiello Kenny Carlyle 6. Don Collins 7. Joey McLaughlin 8. Tony Brizzolara Craig McMurtry 10. Derrin Ebert WALKS 1. Ken Dayley 2. Craig McMurtry 3. Damian Moss 4. Bob Walk 5. Brian Fisher 6. Tommy Boggs Steve Bedrosian 8. Dave Cheadle 9. Kent Mercker 10. Preston Hanna STRIF 1. Ron Reed 2. Ken Dayley 3. Andy Pratt 4. Doug Linton	1982 1979 1991 1980 1998 1979 1978 1978 1980 1982 1998 ALLOWED 1981 1982 2000 1983 1984 1979 1981 1974 1989 1975 (COUTS	230 220 206 206 203 199 198 198 195 117 107 106 102 100 99 99 96 95 92 172 162 161 160
2. 3. 6. 7. 9. 1. 2. 4. 6. 8. 9. 1. 2. 4. 7.	Matt Whiteside Jairo Asencio Bill Taylor Terry Clark Jairo Asencio Rod Nichols Joe Dawley Craig Kimbrel Joe Boever David Cortes GAI Raymond Beasley Pablo Torrealba Raymond Beasley Pablo Torrealba Raymond Beasley Party Clark Scott Brow Bill Taylor Pedro Borbon Jairo Asencio Three players tied GAMES S Tommy Boggs Tony Brizzolara Craig McMurtry Mickey Mahler Dan Morogiello Ken Dayley Tony Brizzolara Kenny Carlyle	2004 2009 1993 1994 2011 1995 2003 2010 1988 1999 MES 2001 1975 2002 1994 1997 1993 1994 2009 STARTED 1979 1982 1982 1977 1979 1981	27 26 26 26 25 23 23 22 22 22 65 64 64 61 61 59 59 58 57	1. Tony Brizzolara 2. Tommy Boggs 3. Paul Marak 4. Dan Morogiello Kenny Carlyle 6. Don Collins 7. Joey McLaughlin 8. Tony Brizzolara Craig McMurtry 10. Derrin Ebert WALKS 1. Ken Dayley 2. Craig McMurtry 3. Damian Moss 4. Bob Walk 5. Brian Fisher 6. Tommy Boggs Steve Bedrosian 8. Dave Cheadle 9. Kent Mercker 10. Preston Hanna STRIF 1. Ron Reed 2. Ken Dayley 3. Andy Pratt 4. Doug Linton 5. David Nied 6. Gary Neibauer 7. Mickey Mahler 8. Steve Bedrosian	1982 1979 1991 1980 1998 1979 1978 1978 1980 1982 1998 ALLOWED 1981 1982 2000 1983 1984 1979 1981 1975 (COUTS 1967 1981 2003 2002 1992 1971 1977	230 220 206 206 203 199 198 198 195 117 107 106 102 100 99 96 95 92 172 162 161 160 159 144
2. 3. 6. 7. 9. 1. 2. 4. 6. 8. 9. 1. 2. 4.	Matt Whiteside Jairo Asencio Bill Taylor Terry Clark Jairo Asencio Rod Nichols Joe Dawley Craig Kimbrel Joe Boever David Cortes GAI Raymond Beasley Pablo Torrealba Raymond Beasley Pablo Torrealba Raymond Beasley Terry Clark Scott Brow Bill Taylor Pedro Borbon Jairo Asencio Three players tied GAMES S Tommy Boggs Tony Brizzolara Craig McMurtry Mickey Mahler Dan Morogiello Ken Dayley Tony Brizzolara	2004 2009 1993 1994 2011 1995 2003 2010 1988 1999 MES 2001 1975 2002 1994 1997 1993 1994 2009 STARTED 1979 1982 1982 1977 1979 1981	27 26 26 26 25 23 23 22 22 65 64 64 61 59 59 58 57 33 32 32 32 31 31 30	1. Tony Brizzolara 2. Tommy Boggs 3. Paul Marak 4. Dan Morogiello Kenny Carlyle 6. Don Collins 7. Joey McLaughlin 8. Tony Brizzolara Craig McMurtry 10. Derrin Ebert WALKS 1. Ken Dayley 2. Craig McMurtry 3. Damian Moss 4. Bob Walk 5. Brian Fisher 6. Tommy Boggs Steve Bedrosian 8. Dave Cheadle 9. Kent Mercker 10. Preston Hanna STRIM 1. Ron Reed 2. Ken Dayley 3. Andy Pratt 4. Doug Linton 5. David Nied 6. Gary Neibauer 7. Mickey Mahler 8. Steve Bedrosian Kent Mercker	1982 1979 1991 1980 1998 1979 1978 1980 1988 1979 1981 1982 2000 1983 1984 1979 1981 1974 1989 1975 34EOUTS 1967 1981 2003 2002 1992 1971 1977 1981	230 220 206 206 203 199 198 198 195 117 107 106 102 100 99 96 95 92 172 162 161 160 159 149 149 144
2. 3. 6. 7. 9. 1. 2. 4. 6. 8. 9. 1. 2. 4. 7.	Matt Whiteside Jairo Asencio Bill Taylor Terry Clark Jairo Asencio Rod Nichols Joe Dawley Craig Kimbrel Joe Boever David Cortes GAI Raymond Beasley Pablo Torrealba Raymond Beasley Pablo Torrealba Raymond Beasley Party Clark Scott Brow Bill Taylor Pedro Borbon Jairo Asencio Three players tied GAMES S Tommy Boggs Tony Brizzolara Craig McMurtry Mickey Mahler Dan Morogiello Ken Dayley Tony Brizzolara Kenny Carlyle	2004 2009 1993 1994 2011 1995 2003 2010 1988 1999 MES 2001 1975 2002 1994 1997 1993 1994 2009 STARTED 1979 1982 1982 1977 1979 1981	27 26 26 26 25 23 23 22 22 22 65 64 64 61 61 59 59 58 57	1. Tony Brizzolara 2. Tommy Boggs 3. Paul Marak 4. Dan Morogiello Kenny Carlyle 6. Don Collins 7. Joey McLaughlin 8. Tony Brizzolara Craig McMurtry 10. Derrin Ebert WALKS 1. Ken Dayley 2. Craig McMurtry 3. Damian Moss 4. Bob Walk 5. Brian Fisher 6. Tommy Boggs Steve Bedrosian 8. Dave Cheadle 9. Kent Mercker 10. Preston Hanna STRIF 1. Ron Reed 2. Ken Dayley 3. Andy Pratt 4. Doug Linton 5. David Nied 6. Gary Neibauer 7. Mickey Mahler 8. Steve Bedrosian	1982 1979 1991 1980 1998 1979 1978 1978 1980 1982 1998 ALLOWED 1981 1982 2000 1983 1984 1979 1981 1975 (COUTS 1967 1981 2003 2002 1992 1971 1977	230 220 206 206 203 199 198 198 195 117 107 106 102 100 99 96 95 92 172 162 161 160 159 144

ATLANTA BRAVES TRIPLE-A CAREER LEADERS: HITTING (1966-2021)

				•	· ·
AVERAGE (800-pl	us AB)	GAMES		AT-BATS	8
Ralph Garr	.356	Larry Whisenton	773	Sean Kazmar Jr.	2,566
Barbaro Canizares	.314	Chico Ruiz	765	Chico Ruiz	2,510
Junior Moore	.313	Sean Kazmar Jr.	750	Larry Whisenton	2,505
Dusty Baker	.312	Paul Runge	704	Damon Hollins	2,401
Gerald Perry	.311	Damon Hollins	666	Paul Runge	2,399
HITS		RUNS		RUNS BATTI	ED IN
Sean Kazmar Jr	675	Larry Whisenton	392	Damon Hollins	314
Larry Whisenton	657	Paul Runge	385	Larry Whisenton	308
Damon Hollins	648	Bob Beall	351	Paul Runge	305
Paul Runge	642	Damon Hollins	332	Sean Kazmar Jr	296
Chico Ruiz	606	Sean Kazmar Jr.	308	Jim Breazeale	288
011100 1 (41)2	000	oodii i taziiiai oii	000	01111 D10420410	200
DOUBLES		TRIPLES	}	HOME RU	NS
Damon Hollins	159	Larry Whisenton	46	Jerry Keller	91
Sean Kazmar Jr.	136	Albert Hall	32	Jim Breazeale	82
Paul Runge	109	Chico Ruiz	25	Damon Hollins	81
Barbaro Canizares	100	Paul Runge	22	Mike Hessman	61
Wes Timmons	95	Gerald Perry	17	John Rabb	60
STOLEN BAS	FS	BASES ON BA	ΔIIS	STRIKEOL	ITS
Albert Hall	186	Bob Beall	522	Larry Whisenton	508
Ed Miller	172	Paul Runge	442	Damon Hollins	436
Ralph Garr	102	Larry Whisenton	432	Paul Runge	426
Larry Whisenton	93	Ken Smith	300	Ken Smith	408
Jose Constanza	88	Jerry Keller	260	Jerry Keller	359
Milt Thompson	88	•		·	

ATLANTA BRAVES TRIPLE-A CAREER LEADERS: PITCHING (1966-2021)

ERA (300.0-plus	Innings)	GAMES PITO	CHED	GAMES STAI	RTED
Pablo Torrealba	2.50	Larry Maxie	196	Tony Brizzolara	158
Jamie Easterly	2.59	Tom House	183	Marty Clary	115
Armando Reynoso	2.61	Dale Polley	182	Larry Maxie	108
Ron Reed	2.80	Tony Brizzolara	177	Todd Redmond	97
Mike Birkbeck	2.92	Larry Jaster	168	Rich Kester	95
WINS		LOSSES	3	SAVES	
Tony Brizzolara	68	Tony Brizzolara	51	Jairo Asencio	53
Larry Maxie	48	Larry Maxie	51	Rod Nichols	45
Brad Woodall	41	Marty Clary	44	Matt Whiteside	42
Marty Clary	39	Rich Kester	40	Tom House	38
Julio Navarro	39	Tommy Greene	37	Billy Taylor	38
INNINGS PITO	HED	HITS ALLO	MED	EARNED RUNS A	LLOWED
INININGS FITC	יחבט	HITS ALLO	WED	LAKINED KONS A	LLCVVLD
Tony Brizzolara	1,060.0	Tony Brizzolara	1,063	Tony Brizzolara	449
Tony Brizzolara	1,060.0	Tony Brizzolara	1,063	Tony Brizzolara	449
Tony Brizzolara Larry Maxie	1,060.0 857.0	Tony Brizzolara Larry Maxie	1,063 813	Tony Brizzolara Larry Maxie	449 332
Tony Brizzolara Larry Maxie Marty Clary	1,060.0 857.0 712.1	Tony Brizzolara Larry Maxie Marty Clary	1,063 813 682	Tony Brizzolara Larry Maxie Marty Clary	449 332 288
Tony Brizzolara Larry Maxie Marty Clary Rich Kester	1,060.0 857.0 712.1 638.0 638.0	Tony Brizzolara Larry Maxie Marty Clary Rich Kester	1,063 813 682 608 589	Tony Brizzolara Larry Maxie Marty Clary Rich Kester	449 332 288 268 259
Tony Brizzolara Larry Maxie Marty Clary Rich Kester Julio Navarro	1,060.0 857.0 712.1 638.0 638.0	Tony Brizzolara Larry Maxie Marty Clary Rich Kester Brad Woodall	1,063 813 682 608 589	Tony Brizzolara Larry Maxie Marty Clary Rich Kester Rick Mahler	449 332 288 268 259
Tony Brizzolara Larry Maxie Marty Clary Rich Kester Julio Navarro	1,060.0 857.0 712.1 638.0 638.0	Tony Brizzolara Larry Maxie Marty Clary Rich Kester Brad Woodall	1,063 813 682 608 589	Tony Brizzolara Larry Maxie Marty Clary Rich Kester Rick Mahler	449 332 288 268 259
Tony Brizzolara Larry Maxie Marty Clary Rich Kester Julio Navarro COMPLETE GA Tony Brizzolara	1,060.0 857.0 712.1 638.0 638.0	Tony Brizzolara Larry Maxie Marty Clary Rich Kester Brad Woodall BASES ON E Tony Brizzolara	1,063 813 682 608 589	Tony Brizzolara Larry Maxie Marty Clary Rich Kester Rick Mahler STRIKEOU Tony Brizzolara	449 332 288 268 259
Tony Brizzolara Larry Maxie Marty Clary Rich Kester Julio Navarro COMPLETE GA Tony Brizzolara Mickey Mahler	1,060.0 857.0 712.1 638.0 638.0 AMES 40 27	Tony Brizzolara Larry Maxie Marty Clary Rich Kester Brad Woodall BASES ON E Tony Brizzolara Marty Clary	1,063 813 682 608 589 6ALLS 366 299	Tony Brizzolara Larry Maxie Marty Clary Rich Kester Rick Mahler STRIKEOU Tony Brizzolara Larry Maxie	449 332 288 268 259 TTS 613 608

GWINNETT FRANCHISE CAREER LEADERS: HITTING (2009-2021)

				(200) 2021,	
AVERAGE (800-pl	us AB)	GAMES		AT-BATS	
Barbaro Canizares	.316	Sean Kazmar Jr.	750	Sean Kazmar Jr.	2,566
Jose Constanza	.298	Jose Constanza	368	Jose Constanza	1,465
Phil Gosselin	.295	Rio Ruiz	366	Rio Ruiz	1,351
Matt Young	.286	Todd Cunningham	333	Todd Cunningham	1,226
Ernesto Mejia	.279	Joey Terdoslavich	316	Joey Terdoslavich	1,168
HITS		RUNS		RUNS BATTE	D IN
Sean Kazmar Jr.	675	Sean Kazmar Jr.	308	Sean Kazmar Jr.	296
Jose Constanza	437	Jose Constanza	205	Ernesto Mejia	199
Rio Ruiz	356	Rio Ruiz	172	Rio Ruiz	190
Todd Cunningham	334	Stefan Gartrell	166	Stefan Gartrell	180
Joey Terdoslavich	308	Todd Cunningham	161	Joey Terdoslavich	163
DOUBLES		TRIPLES		HOME RUN	IS
Sean Kazmar Jr.	136	Jose Constanza	13	Ernesto Mejia	59
Rio Ruiz	74	Sean Kazmar Jr.	12	Stefan Gartrell	54
Ernesto Mejia	72	Ozzie Albies	11	Sean Kazmar Jr.	46
Stefan Gartrell	63	Todd Cunningham	10	Alex Jackson	42
Barbaro Canizares	59	Rio Ruiz	9	Travis Demeritte	41
		Matt Young	9	Joey Terdoslavich	41
STOLEN BAS	ES	BASES ON BA	LLS	STRIKEOUT	rs
Jose Constanza	88	Sean Kazmar Jr.	145	Sean Kazmar Jr.	337
Matt Young	57	Rio Ruiz	143	Stefan Gartrell	323
T 110 : 1	48	Joey Terdoslavich	132	Rio Ruiz	316
Todd Cunningham	40	oody fordodiation	.02		
Luis Durango	46	Jose Constanza	127	Ernesto Mejia	306

GWINNETT FRANCHISE CAREER LEADERS: PITCHING (2009-2021)

97 65 51 49 43
65 51 49 43
51 49 43
49 43 53
53
53
23
18
18
14
WED
245
191
116
113
113
113
486
302
281
273
241

YEAR-BY-YEAR TEAM HITTING STATS

1966 Average	1972 Average	1978 Average	1984 Average	1990 Average
Games 147	Games 143	Games 139	Games 139	Games 145
At Bats 4,281	At Bats4,327	At Bats 4,504	At Bats 4,525	At Bats 4,669
Runs 593	Runs499	Runs 588	Runs 629	Runs 559
Hits 1,201	Hits 1,047	Hits 1,166	Hits 1,199	Hits 1,143
Total Bases 1,839	Total Bases 1,489	Total Bases 1,699	Total Bases 1,721	Total Bases 1,652
Doubles 191	Doubles 149	Doubles 186	Doubles 168	Doubles 181
Triples	Triples 25	Triples 37	Triples	Triples
Home Runs 125	Home Runs 81	Home Runs 91	Home Runs 96 RBI 582	Home Runs 94 RBI 511
RBI 541 Walks 416	RBI	RBI 540 Walks 528	Walks 558	Walks 469
Strikeouts 875	Strikeouts 800	Strikeouts 734	Strikeouts 737	Strikeouts 884
Stolen Bases 85	Stolen Bases 35	Stolen Bases 73	Stolen Bases 154	Stolen Bases 74
Caught Stealing 24	Caught Stealing 17	Caught Stealing 56	Caught Stealing 78	Caught Stealing 49
1967	1973	1979	1985	1991
Average	Average	Average	Average	Average
Games 141	Games 146	Games 141	Games	Games 144
At Bats	At Bats 4,436 Runs 517	At Bats	At Bats 4,522 Runs 559	At Bats 4,862 Runs 604
Hits 1,162	Hits 1,023	Hits 1,113	Hits 1,107	Hits 1,252
otal Bases 1,718	Total Bases	Total Bases 1,610	Total Bases	Total Bases 1,779
Ooubles 155	Doubles 143	Doubles 162	Doubles 162	Doubles 221
riples 46	Triples	Triples 52	Triples	Triples
Home Runs 103	Home Runs 75	Home Runs 77	Home Runs 76	Home Runs 80
RBI 506	RBI 459	RBI 509	RBI 499	RBI 555
Valks 377	Walks 516	Walks 480	Walks 534	Walks 477
Strikeouts 863	Strikeouts 813	Strikeouts 769	Strikeouts 619	Strikeouts 882
Stolen Bases 52	Stolen Bases 80	Stolen Bases 164	Stolen Bases 135	Stolen Bases 72
Caught Stealing 33	Caught Stealing 38	Caught Stealing 64	Caught Stealing 60	Caught Stealing 58
1968	1974	1980	1986	1992
verage	Average	Average	Average	Average
Games 146	Games 140	Games 140	Games 140	Games 144
At Bats 4,780	At Bats 4,315	At Bats 4,451	At Bats 4,463	At Bats 4,757
Runs 519	Runs 604	Runs 552	Runs 648	Runs 611
Hits 1,145	Hits 1,067	Hits 1,110	Hits 1,159	Hits 1,233
Total Bases 1,724	Total Bases 1,570	Total Bases 1,599	Total Bases 1,705	Total Bases 1,829
Doubles 151	Doubles 167	Doubles 159	Doubles 216	Doubles 230
Triples 34	Triples 21	Triples 42	Triples 30	Triples 27
Home Runs 120	Home Runs 98	Home Runs 82	Home Runs 90	Home Runs 104
RBI 475 Walks 411	RBI 545 Walks 588	RBI 505 Walks 468	RBI 590	RBI 553 Walks 446
Strikeouts 975	Strikeouts 786	Strikeouts 738	Walks 603 Strikeouts 716	Strikeouts 869
Stolen Bases 31	Stolen Bases 100	Stolen Bases 150	Stolen Bases 195	Stolen Bases 82
Caught Stealing 22	Caught Stealing 49	Caught Stealing86	Caught Stealing 67	Caught Stealing 62
1969	1975	1981	1987	1993
Average	Average	Average	Average	Average
Games 140	Games 137	Games 139	Games 139	Games 142
At Bats 4,418	At Bats 4,273	At Bats 4,492	At Bats 4,527	At Bats 4,827
Runs 520	Runs 489	Runs 604	Runs 515	Runs 746
Hits 1,156	Hits 1,065	Hits 1,142	Hits 1,086	Hits 1,335
Total Bases 1,599	Total Bases 1,524	Total Bases 1,672	Total Bases 1,605	Total Bases 2,152
Doubles 175	Doubles	Doubles 157	Doubles	Doubles
Triples 29	Triples 21	Triples	Triples	Triples 49
Jama Buna 70				
	Home Runs 83			Home Runs 161
RBI 465	RBI 456	RBI 541	RBI 47	RBI 697
RBI 465 Walks 447	RBI	RBI 541 Walks 646	RBI 47 Walks 491	RBI 697 Walks 467
RBI	RBI	RBI	RBI	RBI
RBI	RBI	RBI	RBI	RBI
RBI	RBI	RBI	RBI	RBI
RBI. 465 Walks 447 Strikeouts 618 Stolen Bases 107 Caught Stealing 38	RBI	RBI	RBI	RBI. 697 Walks
RBI	RBI. 456 Walks. 439 Strikeouts. 715 Stolen Bases. 62 Caught Stealing. 49 1976 Average	RBI. 541 Walks 646 Strikeouts 812 Stolen Bases 127 Caught Stealing 68 1982 Average 284 Games 139	RBI. 47 Walks. 491 Strikeouts. 761 Stolen Bases. 112 Caught Stealing. 57 1988 Average. 248 Games. 141	RBI. 697 Walks. 467 Strikeouts. 966 Stolen Bases 112 Caught Stealing 67 1994 Average Average 263 Games 141
RBI. 465 Walks. 447 Walks. 618 Strikeouts. 618 Stolen Bases 107 Caught Stealing. 38 1970 Average 279 Games 140 44 Bats 4,592	RBI 456 Walks 439 Strikeouts 715 Stolen Bases 62 Caught Stealing 49 1976 Average Average 275 Games 140 At Bats 4,568	RBI. 541 Walks	RBI 47 Walks 491 Strikeouts 761 Stolen Bases 112 Caught Stealing 57 1988 Average Average 248 Games 141 At Bats 4,495	RBI 697 Walks 467 Strikeouts 966 Stolen Bases 112 Caught Stealing 67 1994 Average 263 Games 141 At Bats 4,845
RBI	RBI. 456 Walks. 439 Strikeouts. 715 Stolen Bases 62 Caught Stealing 49 1976 Average Average 275 Games 140 At Bats 4,568 Runs 678	RBI. 541 Walks 646 Strikeouts 812 Stolen Bases 127 Caught Stealing 68 1982 Average Average 284 Games 139 At Bats 4,667 Runs 771	RBI 47 Walks 491 Strikeouts 761 Stolen Bases 112 Caught Stealing 57 1988 Average Average 248 Games 141 At Bats 4,495 Runs 534	RBI. 697 Walks. 467 Strikeouts. 966 Stolen Bases 112 Caught Stealing 67 1994 Average Average 263 Games 141 At Bats 4,845 Runs 633
RBI. 465 Walks. 447 Strikeouts. 618 Stolen Bases. 107 Caught Stealing. 38 1970 Average 279 Games. 140 At Bats. 4,592 Runs. 694 Hitis 1,282	RBI 456 Walks 439 Strikeouts 715 Stolen Bases 62 Caught Stealing 49 1976 Average 275 Games 140 At Bats 4,568 Runs 678 Hits 1,258	RBI 541 Walks 646 Strikeouts 812 Stolen Bases 127 Caught Stealing 68 1982 Average 284 Games 139 At Bats 4,667 Runs 771 Hits 1,324	RBI 47 Walks 491 Strikeouts 761 Stolen Bases 112 Caught Stealing 57 1988 Average 248 Games 141 At Bats 4,495 Runs 534 Hits 1,117	RBI 697 Walks 467 Strikeouts 966 Stolen Bases 112 Caught Stealing 67 1994 Average 263 Games 141 At Bats 4,845 Runs 633 Hits 1,275
RBI 465 Walks 447 Walks 447 Strikeouts 618 Stolen Bases 107 Caught Stealing 38 1970 Average 279 Games 140 At Bats 4,592 Runs 694 Huss 1,282 Total Bases 1,904	RBI 456 Walks 439 Strikeouts 715 Stolen Bases 62 Caught Stealing 49 1976 Average 275 Games 140 At Bats 4,568 Runs 678 Hits 1,258 Total Bases 1,784	RBI. 541 Walks	RBI 47 Walks 491 Strikeouts 761 Stolen Bases 112 Caught Stealing 57 1988 Average 248 Games 141 At Bats 4,495 Runs 534 Hits 1,117 Total Bases 1,607	RBI. 697 Walks
RBI. 465 Walks 447 Strikeouts 618 Stolen Bases 107 Caught Stealing 38 1970 Average 279 Games 140 At Bats 4,592 Runs 694 Hitis 1,282 Total Bases 1,904 Doubles 205	RBI 456 Walks 439 Strikeouts 715 Stolen Bases 62 Caught Stealing 49 1976 Average 275 Games 140 At Bats 4,568 Runs 678 Hits 1,258 Total Bases 1,784 Doubles 193	RBI. 541 Walks 646 Strikeouts 812 Stolen Bases 127 Caught Stealing 68 1982 Average 284 Games 139 At Bats 4,667 Runs 771 Hits 1,324 Total Bases 2,047 Doubles 190	RBI 47 Walks 491 Strikeouts 761 Stolen Bases 112 Caught Stealing 57 1988 Average Average 248 Games 141 At Bats 4,495 Runs 534 Hits 1,117 Total Bases 1,607 Doubles 204	RBI. 697 Walks. 467 Strikeouts. 966 Stolen Bases. 112 Caught Stealing. 67 1994 Average 263 Games. 141 At Bats. 4,845 Runs. 633 Hits 1,275 Total Bases. 1,949 Doubles 238
RBI 465 Walks 447 Strikeouts 618 Stolen Bases 107 Caught Stealing 38 1970 Average 279 Games 140 4t Bats 4,592 Runs 694 Hilts 1,282 Total Bases 1,904 Doubles 205 Triples 21	RBI 456 Walks 439 Strikeouts 715 Stolen Bases 62 Caught Stealing 49 1976 Average 275 Games 140 At Bats 4,568 Runs 678 Hits 1,258 Total Bases 1,784 Doubles 193 Triples 42	RBI 541 Walks 646 Strikeouts 812 Stolen Bases 127 Caught Stealing 68 1982 Average 284 Games 139 At Bats 4,667 Runs 771 Hits 1,324 Total Bases 2,047 Doubles 190 Triples 40	RBI 47 Walks 491 Strikeouts 761 Stolen Bases 112 Caught Stealing 57 1988 Average 248 Games 141 At Bats 4,495 Runs 534 Hits 1,117 Total Bases 1,607 Doubles 204 Triples 32	RBI 697 Walks 467 Strikeouts 966 Stolen Bases 112 Caught Stealing 263 Average 263 Games 141 At Bats 4,845 Runs 633 Hits 1,275 Total Bases 1,949 Doubles 238 Triples 3
RBI. 465 Walks. 447 Walks. 447 Strikeouts. 618 Stolen Bases 107 Caught Stealing. 38 1970 Average 279 Games 140 4t Bats 4,592 Runs 694 Hits 1,282 Total Bases 1,904 Doubles 205 Triples 21 Home Runs. 125	RBI 456 Walks 439 Strikeouts 715 Stolen Bases 62 Caught Stealing 49 1976 Average 275 Games 140 At Bats 4,568 Runs 678 Hits 1,258 Total Bases 1,784 Doubles 193 Triples 42 Home Runs 83	RBI. 541 Walks	RBI 47 Walks 491 Strikeouts 761 Stolen Bases 112 Caught Stealing 57 1988 Average 248 Games 141 At Bats 4,495 Runs 534 Hits 1,117 Total Bases 1,607 Doubles 204 Triples 32 Home Runs 74	RBI 697 Walks 467 Strikeouts 966 Stolen Bases 112 Caught Stealing 67 1994 Average 263 Games 141 At Bats 4,845 Runs 633 Hits 1,275 Total Bases 1,949 Doubles 238 Triples 38 Home Runs 120
RBI. 465 Walks. 447 Strikeouts. 618 Stolen Bases. 107 Caught Stealing. 38 1970 Average. 279 Games. 140 At Bats. 4,592 Runs. 694 Hits. 1,282 Total Bases. 1,904 Doubles. 205 Triples. 21 Home Runs. 125 RBI. 630	RBI 456 Walks 439 Strikeouts 715 Stolen Bases 62 Caught Stealing 49 1976 Average 275 Games 140 At Bats 4,568 Runs 678 Hits 1,258 Total Bases 1,784 Doubles 193 Triples 42 Home Runs 83 RBI 610	RBI 541 Walks 646 Strikeouts 812 Stolen Bases 127 Caught Stealing 68 1982 Average 284 Games 139 At Bats 4,667 Runs 771 Hits 1,324 Total Bases 2,047 Doubles 190 Triples 40 Home Runs 151 RBI 716	RBI 47 Walks 491 Strikeouts 761 Stolen Bases 112 Caught Stealing 57 1988 Average 248 Games 141 At Bats 4,495 Runs 534 Hits 1,117 Total Bases 1,607 Doubles 204 Triples 32 Home Runs 74 RBI 472	RBI 697 Walks 467 Strikeouts 966 Stolen Bases 112 Caught Stealing 67 1994 Average 263 Games 141 At Bats 4,845 Runs 633 Hits 1,275 Total Bases 1,949 Doubles 238 Triples 38 Home Runs 120 RBI 573
RBI	RBI 456 Walks 439 Strikeouts 715 Stolen Bases 62 Caught Stealing 49 1976 Average 275 Games 140 At Bats 4,568 Runs 678 Hits 1,258 Total Bases 1,784 Doubles 193 Triples 42 Home Runs 83 RBI 610 Walks 593	RBI. 541 Walks. 646 Strikeouts. 812 Stolen Bases 127 Caught Stealing. 68 1982 Average 284 Games 139 At Bats. 4,667 Runs 771 Hits 1,324 Total Bases. 2,047 Doubles 190 Triples 40 Home Runs 151 RBI. 716 Walks 653	RBI 47 Walks 491 Strikeouts 761 Stolen Bases 112 Caught Stealing 57 1988 Average 248 Games 141 At Bats 4,495 Runs 534 Hits 1,117 Total Bases 1,607 Doubles 204 Triples 32 Home Runs 74 RBI 472 Walks 474	RBI. 697 Walks
RBI 465 Walks 447 Strikeouts 618 Stolen Bases 107 Caught Stealing 38 1970 Average 279 Games 140 At Bats 4,592 Runs 694 Hills 1,282 Total Bases 1,904 Doubles 205 Triples 21 Home Runs 125 RBI 630 Walks 585 Strikeouts 726	RBI 456 Walks 439 Strikeouts 715 Stolen Bases 62 Caught Stealing 49 1976 Average 275 Games 140 At Bats 4,568 Runs 678 Hits 1,258 Total Bases 1,784 Doubles 193 Triples 42 Home Runs 83 RBI 610 Walks 593 Strikeouts 699	RBI 541 Walks 646 Strikeouts 812 Stolen Bases 127 Caught Stealing 68 1982 Average 284 Games 139 At Bats 4,667 Runs 771 Hits 1,324 Total Bases 2,047 Doubles 190 Triples 40 Home Runs 151 RBI 716 Walks 653 Strikeouts 802	RBI 47 Walks 491 Strikeouts 761 Stolen Bases 112 Caught Stealing 57 1988 Average 248 Games 141 At Bats 4,495 Runs 534 Hits 1,117 Total Bases 1,607 Doubles 204 Triples 32 Home Runs 74 RBI 472 Walks 474 Strikeouts 835	RBI 697 Walks 467 Strikeouts 966 Stolen Bases 112 Caught Stealing 67 1994 Average 263 Games 141 At Bats 4,845 Runs 633 Hits 1,275 Total Bases 1,949 Doubles 288 Triples 38 Home Runs 120 RBI 573 Walks 406 Strikeouts 765
RBI. 465 Walks 447 Strikeouts. 618 Stolen Bases 107 Caught Stealing 38 1970 Average 279 Games 140 At Bats 4,592 Runs 694 Hits 1,282 Total Bases 1,904 Doubles 205 Triples 21 Home Runs. 125 RBI. 630 Walks 585 Strikeouts. 726 Stolen Bases 80	RBI 456 Walks 439 Strikeouts 715 Stolen Bases 62 Caught Stealing 49 1976 Average 275 Games 140 At Bats 4,568 Runs 678 Hits 1,258 Total Bases 1,784 Doubles 193 Triples 42 Home Runs 83 RBI 610 Walks 593	RBI. 541 Walks. 646 Strikeouts. 812 Stolen Bases 127 Caught Stealing. 68 1982 Average 284 Games 139 At Bats. 4,667 Runs 771 Hits 1,324 Total Bases. 2,047 Doubles 190 Triples 40 Home Runs 151 RBI. 716 Walks 653	RBI 47 Walks 491 Strikeouts 761 Stolen Bases 112 Caught Stealing 57 1988 Average 248 Games 141 At Bats 4,495 Runs 534 Hits 1,117 Total Bases 1,607 Doubles 204 Triples 32 Home Runs 74 RBI 472 Walks 474	RBI 697 Walks 467 Strikeouts 966 Stolen Bases 112 Caught Stealing 67 1994 Average 263 Games 141 At Bats 4,845 Runs 633 Hits 1,275 Total Bases 1,949 Doubles 238 Triples 38 Home Runs 120 RBI 573 Walks 406 Strikeouts 765 Stolen Bases 118
RBI. 465 Walks. 447 Walks. 447 Strikeouts. 618 Stolen Bases 107 Caught Stealing. 38 1970 Average 279 Games 140 4t Bats 4,592 Runs 694 Hits 1,282 Total Bases 1,904 Doubles 205 Triples 21 Home Runs. 125 RBI. 630 Walks 585 Strikeouts. 726 Strikeouts. 726 Strikeouts. 37	RBI 456 Walks 439 Strikeouts 715 Stolen Bases 62 Caught Stealing 49 1976 Average 275 Games 140 At Bats 4,568 Runs 678 Hits 1,258 Total Bases 1,784 Doubles 193 Tiples 42 Home Runs 83 RBI 610 Walks 593 Strikeouts 699 Stolen Bases 59 Caught Stealing 42	RBI 541 Walks 646 Strikeouts 812 Stolen Bases 127 Caught Stealing 68 1982 Average 284 Games 139 At Bats 4,667 Runs 771 Hits 1,324 Total Bases 2,047 Doubles 190 Triples 40 Home Runs 151 RBI 716 Walks 653 Strikeouts 802 Stolen Bases 189 Caught Stealing 59	RBI 47 Walks 491 Strikeouts 761 Stolen Bases 112 Caught Stealing 57 1988 Average 248 Games 141 At Bats 4,495 Runs 534 Hits 1,117 Total Bases 1,607 Doubles 204 Triples 32 Home Runs 74 RBI 472 Walks 474 Strikeouts 835 Stolen Bases 86 Caught Stealing 46	RBI 697 Walks 467 Walks 966 Stolen Bases 112 Caught Stealing 67 1994 Average 263 Games 141 At Bats 4,845 Runs 633 Hits 1,275 Total Bases 1,949 Doubles 238 Triples 38 Home Runs 120 RBI 573 Walks 406 Stolen Bases 118 Caught Stealing 59
RBI. 465 Walks. 447 Strikeouts. 618 Stolen Bases. 107 Caught Stealing. 38 Average 279 Games. 140 At Bats. 4,592 Runs. 694 Hits. 1,282 Total Bases. 1,904 Doubles. 205 Triples. 21 Home Runs. 125 RBI. 630 Walks. 585 Strikeouts. 726 Stolen Bases. 80 Caught Stealing. 37 1971 Average. 258	RBI 456 Walks 439 Strikeouts 715 Stolen Bases 62 Caught Stealing 49 1976 Average 275 Games 140 At Bats 4,568 Runs 678 Hits 1,258 Total Bases 1,784 Doubles 193 Triples 42 Home Runs 83 RBL 610 Walks 593 Strikeouts 699 Stolen Bases 59 Caught Stealing 42 1977 Average 263	RBI 541 Walks 646 Strikeouts 812 Stolen Bases 127 Caught Stealing 68 1982 Average 284 Games 139 At Bats 4,667 Runs 771 Hits 1,324 Total Bases 2,047 Doubles 190 Triples 40 Home Runs 151 RBI 716 Walks 653 Strikeouts 802 Stolen Bases 189 Caught Stealing 59 1983 Average 281	RBI 47 Walks 491 Strikeouts 761 Stolen Bases 112 Caught Stealing 57 1988 248 Average 248 Games 141 At Bats 4,495 Runs 534 Hits 1,117 Total Bases 1,607 Doubles 204 Triples 32 Home Runs 74 RBI 472 Walks 474 Strikeouts 835 Stolen Bases 86 Caught Stealing 46 1989 Average 247	RBI 697 Walks 467 Strikeouts 966 Stolen Bases 112 Caught Stealing 67 1994 263 Games 141 At Bats 4,845 Runs 633 Hits 1,275 Total Bases 1,949 Doubles 238 Triples 38 Home Runs 120 RBI 573 Walks 406 Strikeouts 765 Stolen Bases 118 Caught Stealing 59 Average 259
RBI. 465 Walks	RBI 456 Walks 439 Strikeouts 715 Stolen Bases 62 Caught Stealing 49 1976 Average 275 Games 140 At Bats 4,568 Runs 678 Hits 1,258 Total Bases 1,784 Doubles 193 Triples 42 Home Runs 83 RBI 610 Walks 593 Strikeouts 699 Stolen Bases 59 Caught Stealing 42 1977 Average 263 Games 140	RBI. 541 Walks. 646 Strikeouts. 812 Stolen Bases 127 Caught Stealing. 68 1982 Average 284 Games 139 At Bats 4,667 Runs 771 Hits 1,324 Total Bases 2,047 Doubles 190 Triples 40 Home Runs. 151 RBI. 716 Walks 653 Strikeouts. 802 Stolen Bases 189 Caught Stealing 59 1983 Average 281 Games 281 Games 139	RBI 47 Walks 491 Strikeouts 761 Stolen Bases 112 Caught Stealing 57 1988 Average 248 Games 141 At Bats 4,495 Runs 534 Hits 1,117 Total Bases 1,607 Doubles 204 Triples 32 Home Runs 74 RBI 472 Walks 474 Stolen Bases 86 Caught Stealing 46 1989 Average 247 Games 146	RBI 697 Walks 467 Strikeouts 966 Stolen Bases 112 Caught Stealing 263 Average 263 Games 141 At Bats 4,845 Runs 633 Hits 1,275 Total Bases 1,949 Doubles 238 Triples 38 Home Runs 120 RBI 573 Walks 406 Strikeouts 765 Stolen Bases 118 Caught Stealing 59 1995 Average 259 Games 141
RBI. 465 Walks	RBI 456 Walks 439 Strikeouts 715 Stolen Bases 62 Caught Stealing 49 1976 Average 275 Games 140 At Bats 4,568 Runs 678 Hits 1,258 Total Bases 1,784 Doubles 193 Triples 42 Home Runs 83 RBI 610 Walks 593 Strikeouts 699 Stolen Bases 59 Caught Stealing 42 1977 Average 263 Games 140 At Bats 4,540	RBI 541 Walks 646 Strikeouts 812 Stolen Bases 127 Caught Stealing 68 1982 Average 284 Games 139 At Bats 4,667 Runs 771 Hits 1,324 Total Bases 2,047 Doubles 190 Triples 40 Home Runs 151 RBI 716 Walks 653 Strikeouts 802 Stollen Bases 189 Caught Stealing 59 1983 Average 281 Games 139 At Bats 4,578	RBI 47 Walks 491 Strikeouts 761 Stolen Bases 112 Caught Stealing 57 1988 Average 248 Games 141 At Bats 4,495 Runs 534 Hits 1,117 Total Bases 1,607 Doubles 204 Triples 32 Home Runs 74 RBI 472 Walks 474 Strikeouts 835 Stolen Bases 86 Caught Stealing 46 1989 Average 247 Games 146 At Bats 4,665	RBI 697 Walks 467 Strikeouts 966 Stolen Bases 112 Caught Stealing 67 1994 Average 263 Games 141 At Bats 4,845 Runs 633 Hits 1,275 Total Bases 1,949 Doubles 288 Triples 38 Home Runs 122 RBI 573 Walks 406 Strikeouts 765 Stolen Bases 118 Caught Stealing 59 Average 259 Games 141 At Bats 4,710
RBI. 465 Walks 447 Strikeouts 618 Stolen Bases 107 Caught Stealing 38 1970 Average 279 Games 140 4t Bats 4,592 Runs 694 Hits 1,282 Total Bases 1,904 Ooubles 205 Triples 21 Home Runs 125 RBI. 630 Walks 585 Strikeouts 726 Strikeouts 726 Strikeouts 726 Strikeouts 37 1971 Average 258 Games 140 4t Bats 4,623 Runs 655	RBI 456 Walks 439 Strikeouts 715 Stolen Bases 62 Caught Stealing 49 1976 Average 275 Games 140 At Bats 4,568 Runs 678 Hits 1,258 Total Bases 1,784 Doubles 193 Triples 42 Home Runs 83 RBI 610 Walks 593 Strikeouts 699 Stolen Bases 59 Caught Stealing 42 1977 Average 263 Games 140 At Bats 4,540 Runs 604	RBI. 541 Walks. 646 Strikeouts. 812 Stolen Bases 127 Caught Stealing. 68 1982 Average 284 Games 139 At Bats 4,667 Runs 771 Hits 1,324 Total Bases 2,047 Doubles 190 Triples 40 Home Runs. 151 RBI. 716 Walks 653 Strikeouts 802 Stolen Bases 189 Caught Stealing 59 1983 Average 281 Games 139 At Bats 4,578 Runs 809	RBI 47 Walks 491 Strikeouts 761 Stolen Bases 112 Caught Stealing 57 1988 Average 248 Games 141 At Bats 4,495 Runs 534 Hits 1,117 Total Bases 1,607 Doubles 204 Triples 32 Home Runs 74 RBI 472 Walks 474 Strikeouts 835 Stolen Bases 86 Caught Stealing 46 1989 Average Average 247 Games 146 At Bats 4,665 Runs 549	RBI 697 Walks 467 Walks 467 Walks 966 Stolen Bases 112 Caught Stealing 67 1994 263 Average 263 Games 141 At Bats 4,845 Runs 63 Hits 1,275 Total Bases 1,949 Doubles 238 Home Runs 120 RBI 573 Walks 406 Strikeouts 765 Stolen Bases 118 Caught Stealing 59 Average 259 Games 141 At Bats 4,710 Runs 559
RBI. 465 Walks	RBI 456 Walks 439 Strikeouts 715 Stolen Bases 62 Caught Stealing 49 1976 Average 275 Games 140 At Bats 4,568 Runs 678 Hits 1,258 Total Bases 1,784 Doubles 193 Triples 42 Home Runs 83 RBI 610 Walks 593 Strikeouts 699 Stolen Bases 59 Caught Stealing 42 1977 Average 263 Games 140 At Bats 4,540 Runs 604 Hits 4,540 Runs 604 Hits 1,192	RBI 541 Walks 646 Strikeouts 812 Stolen Bases 127 Caught Stealing 68 1982 Average 284 Games 139 At Bats 4,667 Runs 771 Hits 1,324 Total Bases 2,047 Doubles 190 Triples 40 Home Runs 151 RBI 716 Walks 653 Strikeouts 802 Stolen Bases 189 Caught Stealing 59 1983 Average 281 Games 139 Average 281 Games 139 At Bats 4,578 Runs 809 Hits 1,285	RBI 47 Walks 491 Strikeouts 761 Stolen Bases 112 Caught Stealing 57 1988 Average 248 Games 141 At Bats 4,495 Runs 534 Hits 1,117 Total Bases 1,607 Doubles 204 Triples 32 Home Runs 74 RBI 472 Walks 474 Strikeouts 835 Stolen Bases 86 Caught Stealing 46 1989 Average 247 Games 146 At Bats 4,665 Runs 549 Hits 1,154	RBI 697 Walks 467 Strikeouts 966 Stolen Bases 112 Caught Stealing 67 1994 Average 263 Games 141 At Bats 4,845 Runs 633 Hits 1,275 Total Bases 1,949 Doubles 283 Triples 38 Home Runs 120 RBI 573 Walks 406 Strikeouts 765 Stolen Bases 118 Caught Stealing 58 Average 250 Games 141 At Bats 4,710 Runs 559 Hits 1,222
RBI. 465 Walks 447 Strikeouts. 618 Stolen Bases 107 Caught Stealing 38 1970 Average 279 Games 140 At Bats. 4,592 Runs 694 Hits 1,282 Total Bases. 1,904 Doubles 205 Triples 21 Home Runs. 125 RBI. 630 Walks 585 Stolen Bases 80 Caught Stealing 37 1971 Average 258 Games 140 At Bats 4,623 Runs 650 Hits 1,944 Fire Additional Strikeouts 726 Stolen Bases 80 Caught Stealing 37	RBI 456 Walks 439 Strikeouts 715 Stolen Bases 62 Caught Stealing 49 1976 Average 275 Games 140 At Bats 4,568 Runs 678 Hits 1,258 Total Bases 1,784 Doubles 193 Triples 83 Total Bases 610 Walks 593 Strikeouts 699 Stolen Bases 59 Caught Stealing 42 1977 Average 263 Games 140 At Bats 4,540 Runs 604 Hits 1,192 Total Bases 1,192 Total Bases 604 Hits 1,192 Total Bases 604 Hits 1,192 Total Bases 610	RBI 541 Walks 646 Strikeouts 812 Stolen Bases 127 Caught Stealing 68 1982 Average 284 Games 139 At Bats 4,667 Runs 771 Hits 1,324 Total Bases 2,047 Doubles 190 Triples 40 Home Runs 151 RBI 716 Walks 653 Strikeouts 802 Stolen Bases 189 Caught Stealing 59 1983 Average 281 Games 139 At Bats 4,578 Runs 809 Hitts 802 Hitts 809 Hitts 809 Hitts 809 Hitts 809 Hitts 809 Hitts 1,285 Total Bases 809 Hitts 1,285 Total Bases 981	RBI 47 Walks 491 Strikeouts 761 Stolen Bases 112 Caught Stealing 57 1988 248 Average 248 Games 141 At Bats 4,495 Runs 534 Hits 1,117 Total Bases 1,607 Doubles 204 Triples 32 Home Runs 74 RBI 472 Walks 474 Strikeouts 835 Stolen Bases 86 Caught Stealing 46 1989 Average AV Bats 4,665 Runs 549 Hits 1,154 Total Bases 1,658	RBI 697 Walks 467 Strikeouts 966 Stolen Bases 112 Caught Stealing 167 1994 263 Auerage 263 Games 141 At Bats 4,845 Runs 633 Hits 1,275 Total Bases 1,949 Doubles 238 Home Runs 120 RBI 573 Walks 406 Strikeouts 766 Stolen Bases 118 Caught Stealing 59 Average 259 Games 141 At Bats 4,710 Runs 559 Hits 1,272 Total Bases 1,272
RBI. 465 Walks 447 Strikeouts. 618 Stolen Bases. 107 Caught Stealing. 38 Average 279 Games. 140 At Bats 4,592 Hits. 1,282 Total Bases. 1,904 Doubles 205 Triples 21 Home Runs. 125 RBI. 630 Walks. 585 Strikeouts. 726 Stolen Bases. 80 Caught Stealing. 37 1971 Average 258 Games. 140 At Bats. 4,623 Runs. 650 Hits. 1,194 Total Bases. 1,194 Total Bases. 1,194 Total Bases. 1,775 Doubles. 1,775 Doubles. 174	RBI 456 Walks 439 Strikeouts 715 Stolen Bases 62 Caught Stealing 49 1976 Average 275 Games 140 At Bats 4,568 Runs 678 Hits 1,258 Total Bases 1,784 Doubles 193 Triples 42 Home Runs 83 RBI 610 Walks 593 Strikeouts 699 Stolen Bases 59 Caught Stealing 42 1977 Average 263 Games 140 At Bats 4,540 Runs 604 Hits 1,192 Total Bases 1,691 Doubles 181	RBI 541 Walks 646 Strikeouts 812 Clought Stealing 68 1982 Average 284 Games 139 At Bats 4,667 Runs 7771 Hits 1,324 Total Bases 2,047 Doubles 190 Triples 40 Home Runs 151 RBI 716 Walks 653 Strikeouts 802 Stolen Bases 189 Caught Stealing 59 1983 Average 281 Games 1 39 At Bats 4,578 Runs 809 Hits 1,285 Total Bases 1,988 Doubles 210	RBI 47 Walks 491 Strikeouts 761 Stolen Bases 112 Caught Stealing 57 1988 Average 248 Games 141 At Bats 4,495 Runs 534 Hits 1,117 Total Bases 1,607 Doubles 204 Triples 32 Home Runs 74 RBI 472 Walks 474 Strikeouts 835 Stolen Bases 86 Caught Stealing 46 1989 Average 247 Games 146 At Bats 4,665 Runs 549 Hits 1,154 Total Bases 1,658 Doubles 210	RBI. 697 Walks. 467 Strikeouts. 966 Stolen Bases. 112 Caught Stealing. 67 1994 Average 263 Games. 141 At Bats. 4,845 Runs. 633 Hits. 1,275 Total Bases. 1,949 Doubles 238 Triples. 38 Home Runs. 120 RBI. 573 Walks. 400 Strikeouts. 765 Stolen Bases. 118 Caught Stealing. 59 1995 Average 259 Games. 141 At Bats. 4,710 Runs. 5559 Hits. 4,710 Runs. 5559 Hits. 1,222 Total Bases. 1,716 Doubles. 1,716 Doubles. 1,716 Doubles. 1,716 Doubles. 1,716 Doubles. 1,716
RBI. 465 Walks 447 Strikeouts	RBI 456 Walks 439 Strikeouts 715 Stolen Bases 62 Caught Stealing 49 1976 Average 275 Games 140 At Bats 4,568 Runs 678 Hits 1,258 Total Bases 1,784 Doubles 193 Triples 42 Home Runs 83 RBI 610 Walks 593 Strikeouts 699 Stolen Bases 59 Caught Stealing 42 1977 Average 263 Games 140 At Bats 4,540 Runs 604 Hits 1,192 Total Bases 1,691 Doubles 181 Triples 27	RBI 541 Walks 646 Strikeouts 812 Stolen Bases 127 Caught Stealing 68 1982 Average 284 Games 139 At Bats 4,667 Runs 771 Hits 1,324 Total Bases 2,047 Doubles 190 Triples 40 Home Runs 151 RBI 716 Walks 653 Strikeouts 802 Stollen Bases 189 Caught Stealing 59 1983 Average 281 Games 139 At Bats 4,578 Runs 809 Hits 1,285 Total Bases 1,988 Doubles 210 Triples 50	RBI 47 Walks 491 Strikeouts 761 Stolen Bases 112 Caught Stealing 57 1988 Average 248 Games 141 At Bats 4,495 Runs 534 Hits 1,117 Total Bases 1,607 Doubles 204 Triples 32 Home Runs 74 RBI 472 Walks 477 Strikeouts 835 Stolen Bases 86 Caught Stealing 46 1989 Average 247 Games 146 At Bats 4,665 Runs 549 Hits 1,154 Total Bases 1,658 Doubles 210 Triples 210	RBI 697 Walks 467 Strikeouts 966 Stolen Bases 112 Caught Stealing 67 1994 Average 263 Games 141 At Bats 4,845 Runs 633 Hits 1,275 Total Bases 1,949 Doubles 238 Home Runs 120 RBI 573 Walks 406 Strikeouts 765 Stolen Bases 118 Caught Stealing 59 Average 259 Games 141 At Bats 4,710 Runs 559 Hits 1,222 Total Bases 1,716 Doubles 134 Triples 33
RBI	RBI 456 Walks 439 Strikeouts 715 Stolen Bases 62 Caught Stealing 49 1976 Average 275 Games 140 At Bats 4,568 Runs 678 Hits 1,258 Total Bases 1,784 Doubles 193 Triples 42 Home Runs 83 RBI 610 Walks 593 Strikeouts 699 Stolen Bases 59 Caught Stealing 42 1977 Average 2263 Games 140 At Bats 4,540 Runs 604 Hits 1,192 Total Bases 1691 Doubles 181 Triples 1691 Total Bases 1691 Doubles 181 Triples 27 Home Runs 88	RBI. 541 Walks. 646 Strikeouts. 812 Stolen Bases 127 Caught Stealing. 68 1982 Average 284 Games 139 At Bats 4,667 Runs 771 Hits 1,324 Total Bases 2,047 Doubles 190 Triples 40 Home Runs. 151 RBI. 716 Walks 653 Strikeouts 802 Stolen Bases 189 Caught Stealing 59 1983 Average 281 Games 139 At Bats 4,578 Runs 809 Hits 1,285 Total Bases 1,98 BDoubles 210 Triples 809 Hits 1,285 Total Bases 1,988 Doubles 210 Triples 50 Home Runs. 131	RBI 47 Walks 491 Strikeouts 761 Stolen Bases 112 Caught Stealing 57 1988 Average 248 Games 141 At Bats 4,495 Runs 534 Hits 1,117 Total Bases 1,607 Doubles 204 Triples 32 Home Runs 74 RBI 472 Walks 474 Yarikouts 835 Stolen Bases 86 Caught Stealing 46 1989 Average 247 Games 146 At Bats 4,665 Runs 549 Hits 1,154 Total Bases 1,658 Doubles 210 Triples 42 Home Runs 70	RBI 697 Walks 467 Walks 467 Walks 966 Stolen Bases 112 Caught Stealing 67 1994 263 Average 263 Games 141 At Bats 4,845 Runs 633 Hits 1,275 Total Bases 1,949 Doubles 238 Home Runs 120 RBI 573 Walks 406 Strikeouts 765 Stolen Bases 118 Caught Stealing 59 Average 259 Games 141 At Bats 4,710 Runs 559 Hits 1,222 Total Bases 1,716 Doubles 194 Triples 33 Home Runs 78
RBI 465 Walks 447 Strikeouts 618 Stolen Bases 107 Caught Stealing 38 Average 279 Games 140 At Bats 4,592 Runs 694 Hits 1,282 Total Bases 1,904 Doubles 205 Triples 205 Triples 21 Home Runs 125 RBI 630 Walks 585 Strikeouts 726 Stolen Bases 80 Caught Stealing 37 1971 Average 258 Games 140 At Bats 4,623 Runs 650 Hits 1,194 Total Bases 1,775 Doubles 177 Triples 31 Home Runs 159 Hora Runs 650 Hits 1,194 Total Bases 1,775 Doubles 177 Triples 31 Home Runs 115 RBI 588	RBI 456 Walks 439 Strikeouts 715 Stolen Bases 62 Caught Stealing 49 1976 Average 275 Games 140 At Bats 4,568 Runs 678 Hits 1,258 Total Bases 1,784 Doubles 193 Triples 42 Home Runs 83 RBI 610 Walks 593 Strikeouts 699 Stolen Bases 59 Caught Stealing 42 1977 Average 263 Games 140 At Bats 4,540 Runs 604 Hits 1,192 Total Bases 1,691 Doubles 181 Triples 27 Home Runs 83 RBI 81 Triples 72 Total Bases 1,691 Doubles 181 Triples 27 Home Runs 88 RBI 559	RBI. 541 Walks. 646 Strikeouts. 812 Stolen Bases 127 Caught Stealing 68 1982 Average 284 Games 139 At Bats 4,667 Runs 771 Hits 1,324 Total Bases 2,047 Doubles 190 Triples 40 Home Runs 151 RBI. 716 Walks 653 Strikeouts 802 Stolen Bases 189 Caught Stealing 59 1983 Average 281 Games 139 At Bats 4,578 Runs 809 Hits 1,285 Total Bases 1,988 Doubles 210 Triples 4,578 Runs 809 Hits 1,285 Total Bases 1,988 Doubles 210 Triples 50 Home Runs 131 RBI. 976	RBI 47 Walks 491 Strikeouts 761 Stolen Bases 112 Caught Stealing 57 1988 Average 248 Games 141 At Bats 4,495 Runs 534 Hits 1,117 Total Bases 1,607 Doubles 204 Triples 32 Home Runs 74 RBI 472 Walks 477 Strikeouts 835 Stolen Bases 86 Caught Stealing 46 1989 Average 247 Games 146 At Bats 4,665 Runs 549 Hits 1,154 Total Bases 1,668 Runs 549 Hits 1,154 Total Bases 1,658 Doubles 210 Triples 210 Triples 42 Home Runs 70 RBI 491	RBI. 697 Walks. 467 Strikeouts. 966 Stolen Bases 112 Caught Stealing 67 1994 Average 263 Games 141 At Bats 4,845 Runs 633 Hits 1,275 Total Bases. 1,949 Doubles 288 Triples 38 Triples 38 Triples 38 Triples 120 RBI. 573 Walks. 406 Strikeouts. 765 Stolen Bases 118 Caught Stealing 59 1995 Average 259 Games 141 At Bats 4,710 Runs 559 Hits 1,222 Total Bases. 1,716 Doubles 194 Triples 3,716 Doubles 194 Triples 3,716 Doubles 194 Triples 33 Home Runs 759
RBI 465 Walks 447 Strikeouts 618 Stolen Bases 107 Caught Stealing 38 1970 Average 279 Games 140 At Bats 4,592 Runs 694 Hits 1,282 Total Bases 1,904 Doubles 205 Triples 21 Home Runs 726 Stolen Bases 80 Caught Stealing 37 1971 Average 258 Games 140 At Bats 4,623 Runs 650 Hits 1,194 Total Bases 1,194 Total Bases 80 Caught Stealing 37 1971 Average 258 Games 140 At Bats 4,623 Runs 650 Hits 1,194 Total Bases 1,775 Doubles 177 Triples 31 Home Runs 115 RBI 31 Home Runs 115 RBI 331 Home Runs 115 RBI 331 Home Runs 115 RBI 588	RBI 456 Walks 439 Strikeouts 715 Stolen Bases 62 Caught Stealing 49 1976 Average 275 Games 140 At Bats 4,568 Runs 678 Hits 1,258 Total Bases 1,784 Doubles 193 Triples 42 Home Runs 83 RBI 610 Walks 593 Strikeouts 699 Stolen Bases 59 Caught Stealing 42 1977 Average 263 Games 140 At Bats 4,540 Runs 604 Hits 1,192 Total Bases 1,691 Doubles 181 Triples 27 Home Runs 88 RBI 27 Home Runs 188 RBI 559	RBI. 541 Walks. 646 Strikeouts. 812 Stolen Bases. 127 Caught Stealing. 68 1982 Average 284 Games. 139 At Bats. 4,667 Runs. 771 Hits 1,324 Total Bases. 2,047 Doubles. 190 Triples. 40 Home Runs. 151 RBI. 716 Walks. 653 Strikeouts. 802 Stolen Bases. 189 Caught Stealing. 59 1983 Average 281 Games. 139 At Bats. 4,578 Runs. 809 Hits 1,285 Total Bases. 1,988 Doubles. 210 Triples. 50 Home Runs. 131 RBI. 745 Home Runs. 131 RBI. 509	RBI 47 Walks 491 Strikeouts 761 Stolen Bases 112 Caught Stealing 57 1988 Average 248 Games 141 At Bats 4,495 Runs 534 Hits 1,117 Total Bases 1,607 Doubles 204 Triples 32 Home Runs 74 RBI 472 Walks 474 Strikeouts 835 Stolen Bases 86 Caught Stealing 46 1989 Average 247 Games 146 At Bats 4,665 Runs 549 Hits 1,154 Total Bases 1,665 Doubles 210 Triples 42 Home Runs 70 RBI 502 Walks 474 <td>RBI 697 Walks 467 Walks 966 Stoleen Basees 112 Caught Stealing 67 1994 263 Average 263 Games 141 At Bats 4,845 Runs 633 Hits 1,275 Total Bases 1,949 Doubles 238 Home Runs 120 RBI 573 Walks 406 Strikeouts 765 Stolen Bases 118 Caught Stealing 59 Average 259 Games 141 At Bats 4,710 Runs 559 Hits 1,222 Total Bases 1,716 Doubles 194 Triples 33 Home Runs 78 RBI 510 Walks 404</td>	RBI 697 Walks 467 Walks 966 Stoleen Basees 112 Caught Stealing 67 1994 263 Average 263 Games 141 At Bats 4,845 Runs 633 Hits 1,275 Total Bases 1,949 Doubles 238 Home Runs 120 RBI 573 Walks 406 Strikeouts 765 Stolen Bases 118 Caught Stealing 59 Average 259 Games 141 At Bats 4,710 Runs 559 Hits 1,222 Total Bases 1,716 Doubles 194 Triples 33 Home Runs 78 RBI 510 Walks 404
Average 279 Games 140 At Bats 4,592 Runs 694 Hits 1,282 Total Bases 1,904 Doubles 205 Triples 21 Home Runs. 125 RBI 630 Walks 585 Strikeouts 726 Stolen Bases 80 Caught Stealing 37	RBI 456 Walks 439 Strikeouts 715 Stolen Bases 62 Caught Stealing 49 1976 Average 275 Games 140 At Bats 4,568 Runs 678 Hits 1,258 Total Bases 1,784 Doubles 193 Triples 42 Home Runs 83 RBI 610 Walks 593 Strikeouts 699 Stolen Bases 59 Caught Stealing 42 1977 Average 263 Games 140 At Bats 4,540 Runs 604 Hits 1,192 Total Bases 1,691 Doubles 181 Triples 27 Home Runs 83 RBI 81 Triples 72 Total Bases 1691 Total Bases 1691 Total Bases 1691 Total Bases 1,691 Doubles 181 Triples 27 Home Runs 88 RBI 559	RBI. 541 Walks. 646 Strikeouts. 812 Stolen Bases 127 Caught Stealing 68 1982 Average 284 Games 139 At Bats 4,667 Runs 771 Hits 1,324 Total Bases 2,047 Doubles 190 Triples 40 Home Runs 151 RBI. 716 Walks 653 Strikeouts 802 Stolen Bases 189 Caught Stealing 59 1983 Average 281 Games 139 At Bats 4,578 Runs 809 Hits 1,285 Total Bases 1,988 Doubles 210 Triples 4,578 Runs 809 Hits 1,285 Total Bases 1,988 Doubles 210 Triples 50 Home Runs 131 RBI. 976	RBI 47 Walks 491 Strikeouts 761 Stolen Bases 112 Caught Stealing 57 1988 Average 248 Games 141 At Bats 4,495 Runs 534 Hits 1,117 Total Bases 1,607 Doubles 204 Triples 32 Home Runs 74 RBI 472 Walks 477 Strikeouts 835 Stolen Bases 86 Caught Stealing 46 1989 Average 247 Games 146 At Bats 4,665 Runs 549 Hits 1,154 Total Bases 1,668 Runs 549 Hits 1,154 Total Bases 1,658 Doubles 210 Triples 210 Triples 42 Home Runs 70 RBI 491	RBI. 697 Walks. 467 Strikeouts. 966 Stolen Bases 112 Caught Stealing 67 1994 Average 263 Games 141 At Bats 4,845 Runs 633 Hits 1,275 Total Bases. 1,949 Doubles 288 Triples 38 Triples 38 Triples 38 Triples 120 RBI. 573 Walks. 406 Strikeouts. 765 Stolen Bases 118 Caught Stealing 59 1995 Average 259 Games 141 At Bats 4,710 Runs 559 Hits 1,222 Total Bases. 1,716 Doubles 194 Triples 3,716 Doubles 194 Triples 3,716 Doubles 194 Triples 33 Home Runs 759

1996	2001	2006	2011	2016
Average	Average	Average	Average	Average
Games 141	Games 144	Games 143	Games143	Games 143
0dilles				
At Bats 4,604	At Bats 4,861	At Bats 4,800	At Bats4,765	At Bats 4,810
Runs 593	Runs 559	Runs 510	Runs 613	Runs 566
Hits 1,284	Hits 1,296	Hits 1,223	Hits 1,238	Hits 1,247
Total Bases 1,909	Total Bases 1,823	Total Bases 1,681	Total Bases 1.861	Total Bases 1,793
Doubles 253	Doubles 261	Doubles 214	Doubles214	Doubles 245
Triples	Triples 31	Triples 18	Triples20	Triples32
Home Runs 100	Home Runs 68	Home Runs 68	Home Runs 123	Home Runs79
RBI 543	RBI 516	RBI 466	RBI 573	RBI 527
Walks 360	Walks 311	Walks 421	Walks419	Walks429
Strikeouts 966	Strikeouts 866	Strikeouts 903	Strikeouts 1,056	Strikeouts 986
Stolen Bases 92	Stolen Bases 87	Stolen Bases 90	Stolen Bases 116	Stolen Bases 94
Caught Stealing 68	Caught Stealing 71	Caught Stealing 44	Caught Stealing 48	Caught Stealing 35
gg	99	gg	99	99
1997	2002	2007	2012	2017
Average	Average	Average	Average	Average
Games 142	Games 142	Games 141	Games 144	Games142
At Bats 4,735	At Bats 4,719	At Bats 4,659	At Bats 4,819	At Bats4,717
Runs 680	Runs 613	Runs 650	Runs 600	Runs 634
Hits 1,284	Hits 1,228	Hits 1,262	Hits 1,241	Hits 1,211
Total Bases 1,952	Total Bases 1,887	Total Bases 1,836	Total Bases 1,824	Total Bases 1,847
Doubles 266	Doubles 247	Doubles 249	Doubles 258	Doubles 219
Triples	Triples 17	Triples 32	Triples	Triples
Home Runs 110	Home Runs 126	Home Runs 87	Home Runs 89	Home Runs 117
RBI 625	RBI 574	RBI 606	RBI 570	RBI581
Walks 472	Walks 392	Walks 443	Walks 457	Walks483
Strikeouts 963	Strikeouts 954	Strikeouts 830	Strikeouts 1,011	Strikeouts 1,258
Stolen Bases 70	Stolen Bases 81	Stolen Bases 144	Stolen Bases 141	Stolen Bases 106
Caught Stealing 50	Caught Stealing 42	Caught Stealing 653	Caught Stealing 49	Caught Stealing35
Caught Steaming 50	Caught Steaming 42	Caught Steaming 655	Caught Steaming 49	Caught Steaming
1998	2003	2008	2013	2018
Average	Average	Average	Average	Average
Games 144	Games 143	Games 141	Games 144	Games139
At Bats 4,733	At Bats 4,716	At Bats 4,762	At Bats 4,741	At Bats4,593
Runs 607	Runs 544#	Runs 563	Runs 541	Runs 584
Hits 1,211	Hits 1,228	Hits 1,250	Hits 1,198	Hits 1,165
Total Bases 1,842	Total Bases 1,858	Total Bases 1,815	Total Bases 1,748	Total Bases 1,762
Doubles 244	Doubles 253	Doubles 248	Doubles 237	Doubles 246
T-i-1 07	Triples 55			Triples24
Triples		Triples 25	Triples	
Home Runs 111	Home Runs 89	Home Runs 89	Home Runs 89	Home Runs 101
RBI 567	RBI 504	RBI 520	RBI 503	RBI 551
Walks 474	Walks 372	Walks 392	Walks 395	Walks388
Strikeouts 977	Strikeouts 994	Strikeouts 940	Strikeouts 993	Strikeouts 1,152
Stolen Bases 94	Stolen Bases 117	Stolen Bases 153	Stolen Bases 101	Stolen Bases 60
Caught Stealing 45	Caught Stealing 45	Caught Stealing 48	Caught Stealing 42	Caught Stealing 21
Oddgrit Otcaling 40	Oddgrit Otcamig 40	Gadgiit Glediing 40	Oddgrit Otcamig 42	oddgrit otdaning21
1999	2004	2009	2014	2019
Average	Average	Average	Average	Average
Games 142	Games 141	Games 144	Games142	Games139
At Bats 4,774	At Bats 4,644	At Bats 4,779	At Bats4,788	At Bats 4,715
Runs 661	Runs 660	Runs 664	Runs 607	Runs 781
Hits 1,211	Hits 1,301	Hits 1,251	Hits 1,298	Hits 1,269
Total Bases 1,938	Total Bases 2,044	Total Bases 1,857	Total Bases 1,857	Total Bases 2,173
Doubles 249	Doubles 252	Doubles 260	Doubles 243	Doubles 254
Triples	Triples 34	Triples 28	Triples26	Triples
Triples24		11ipies 20		
Home Runs 126	Home Runs 141	Home Runs 86	Home Runs 88	Home Runs 200
RBI 617	RBI 618	RBI 615	RBI 561	RBI740
Walks 455	Walks 432	Walks 539	Walks425	Walks498
Strikeouts 956	Strikeouts 928	Strikeouts 965	Strikeouts 921	Strikeouts 1,265
Stolen Bases 132	Stolen Bases 78	Stolen Bases 131	Stolen Bases 102	Stolen Bases 63
Caught Stealing 66	Caught Stealing 50	Caught Stealing 47	Caught Stealing39	Caught Stealing30
odugiit otcaiing	Gaugiit Gleaning	Odugiii Otodiiiig	Gadgiit Glediirig	Caught Otcamig
2000	2005	2010	2015	2021
Average	Average	Average	Average	Average
Games 143				Games129
At Bats 4,820	Games 144 At Bats 4,780	Games 143 At Bats 4,760	Games 144 At Bats 4,811	At Bats
Runs 626	Runs 519	Runs 627	Runs 584	Runs 614
Runs 626 Hits 1,253	Runs 519 Hits 1,225	Hits 1,253	Hits 1,246	Hits 1,030
Runs 626	Runs 519			
Runs 626 Hits 1,253	Runs 519 Hits 1,225	Hits 1,253	Hits 1,246	Hits 1,030
Runs	Runs	Hits	Hits	Hits
Runs 626 Hits 1,253 Total Bases 1,914 Doubles 244 Triples 30	Runs 519 Hits 1,225 Total Bases 1,819 Doubles 248 Triples 32	Hits	Hits	Hits
Runs 626 Hits 1,253 Total Bases 1,914 Doubles 244 Triples 30 Home Runs 119	Runs 519 Hits 1,225 Total Bases 1,819 Doubles 248 Triples 32 Home Runs 94	Hits 1,253 Total Bases 1,866 Doubles 238 Triples 21 Home Runs 111	Hits 1,246 Total Bases 1,674 Doubles 204 Triples 37 Home Runs 50	Hits 1,030 Total Bases 1,743 Doubles 191 Triples 15 Home Runs 164
Runs 626 Hits 1,253 Total Bases 1,914 Doubles 244 Triples 30 Home Runs 119 RBI 598	Runs 519 Hits 1,225 Total Bases 1,819 Doubles 248 Triples 32 Home Runs 94 RBI 482	Hits	Hits	Hits 1,030 Total Bases 1,743 Doubles 191 Triples 15 Home Runs 164 RBI 580
Runs 626 Hits 1,253 Total Bases 1,914 Doubles 244 Triples 30 Home Runs 119 RBI 598 Walks 421	Runs 519 Hits 1,225 Total Bases 1,819 Doubles 248 Triples 32 Home Runs 94 RBI 482 Walks 448	Hits	Hits	Hits 1,030 Total Bases 1,743 Doubles 191 Triples 15 Home Runs 164 RBI 580 Walks 471
Runs. 626 Hits 1,253 Total Bases. 1,914 Doubles. 244 Triples. 30 Home Runs. 119 RBI. 598 Walks. 421 Strikeouts. 943	Runs 519 Hits 1,225 Total Bases 1,819 Doubles 248 Triples 32 Home Runs 94 RBI 482 Walks 448 Strikeouts 952	Hits 1,253 Total Bases 1,866 Doubles 238 Triples 21 Home Runs 1111 RBI 568 Walks 450 Strikeouts 896	Hits 1,246 Total Bases 1,674 Doubles 204 Triples 37 Home Runs 50 RBI 534 Walks 362 Strikeouts 732	Hits . 1,030 Total Bases . 1,743 Doubles . 191 Triples . 15 Home Runs . 164 RBI . 580 Walks . 471 Strikeouts . 1,197
Runs 626 Hits 1,253 Total Bases 1,914 Doubles 244 Triples 30 Home Runs 119 RBI 598 Walks 421 Strikeouts 943 Stolen Bases 95	Runs 519 Hits 1,225 Total Bases 1,819 Doubles 248 Triples 32 Home Runs 94 RBI 482 Walks 448 Strikeouts 952 Stolen Bases 106	Hits 1,253 Total Bases 1,866 Doubles 238 Triples 21 Home Runs 111 RBI 568 Walks 450 Strikeouts 896 Stolen Bases 142	Hits 1,246 Total Bases 1,674 Doubles 204 Triples 37 Home Runs 50 RBI 534 Walks 362 Strikeouts 732 Stolen Bases 160	Hits 1,030 Total Bases 1,743 Doubles 191 Triples 15 Home Runs 164 RBI 560 Walks 471 Strikeouts 1,197 Stolen Bases 99
Runs. 626 Hits 1,253 Total Bases. 1,914 Doubles. 244 Triples. 30 Home Runs. 119 RBI. 598 Walks. 421 Strikeouts. 943	Runs 519 Hits 1,225 Total Bases 1,819 Doubles 248 Triples 32 Home Runs 94 RBI 482 Walks 448 Strikeouts 952	Hits 1,253 Total Bases 1,866 Doubles 238 Triples 21 Home Runs 1111 RBI 568 Walks 450 Strikeouts 896	Hits 1,246 Total Bases 1,674 Doubles 204 Triples 37 Home Runs 50 RBI 534 Walks 362 Strikeouts 732	Hits . 1,030 Total Bases . 1,743 Doubles . 191 Triples . 15 Home Runs . 164 RBI . 580 Walks . 471 Strikeouts . 1,197

YEAR-BY-YEAR TEAM PITCHING STATS

	1971	1976	1981	1986
1966 ERA 3.15	ERA 3.96	ERA 4.10	ERA 3.41	ERA 3
Games 147	Games	Games 140	Games	Games
Complete Games 41	Complete Games 22#	Complete Games 34	Complete Games 35	Complete Games
Shutouts 8	Shutouts 6	Shutouts 6	Shutouts 11	Shutouts
Saves —	Saves 35	Saves 18	Saves 32	Saves 25
nnings 1,277.2	Innings1,189.2	Innings 1,186.0	Innings1,200.2	Innings1,18
Hits 1,126	Hits 1,237	Hits 1,201	Hits 1,064	Hits 1,
Runs 529	Runs 630	Runs 645	Runs 546	Runs
Earned Runs 448	Earned Runs 523	Earned Runs 540	Earned Runs 455	Earned Runs
Home Runs 110	Home Runs 111	Home Runs 87	Home Runs 81	Home Runs
Valks 484	Walks 465	Walks 641	Walks 575	Walks
Strikeouts 948	Strikeouts 784	Strikeouts 736	Strikeouts 846	Strikeouts 7
Hit Batters 39	Hit Batters 23	Hit Batters 19	Hit Batters35	Hit Batters
Nild Pitches 48	Wild Pitches 42	Wild Pitches 74	Wild Pitches 47	Wild Pitches
3alks 3	Balks 6	Balks 6	Balks 11	Balks
1967	1972	1977	1982	1987
RA 3.01	ERA 3.58	ERA 3.95	ERA 4.35	ERA 4
Games 141	Games 143	Games 140	Games 139	Games
Complete Games 53	Complete Games 18	Complete Games 42	Complete Games 28	Complete Games
Shutouts 19	Shutouts 13	Shutouts 6	Shutouts 9	Shutouts
Saves —	Saves 36	Saves 20	Saves 40	Saves
nnings1,224.1	Innings 1,151.1	Innings 1,197.2	Innings1,198.1	Innings1,19
lits 1,051	Hits 1,055	Hits 1,189	Hits 1,258	Hits 1,1
Runs 475	Runs 549	Runs 602	Runs 652	Runs
arned Runs 410	Earned Runs 458	Earned Runs 525	Earned Runs 580	Earned Runs
lome Runs 83	Home Runs 86	Home Runs 99	Home Runs 103	Home Runs
Valks 354	Walks 550	Walks 536	Walks 586	Walks
Strikeouts	Strikeouts 781	Strikeouts 703	Strikeouts 735	Strikeouts
Hit Batters 42	Hit Batters 18	Hit Batters30	Hit Batters 31	Hit Batters
Vild Pitches 67	Wild Pitches 69	Wild Pitches 48	Wild Pitches 69	Wild Pitches
3alks 4	Balks 5	Balks 15	Balks 4	Balks
1968	1973	1978	1983	1988
RA 4.00	ERA 3.95	ERA 3.95	ERA 4.69	ERA 3
Sames 146	Games 146	Games 139	Games 139	Games
Complete Games 20	Complete Games 47	Complete Games 42	Complete Games 31	Complete Games
Shutouts 7	Shutouts 9	Shutouts 3	Shutouts 9	Shutouts
Saves —	Saves 18	Saves	Saves	Saves
nnings 1,254	Innings1,177.0	Innings 1,186.0	Innings1,176.2	Innings,19
Hits 1,271	Hits 1,175	Hits 1,206	Hits 1,150	Hits 1,
Runs 640	Runs 609	Runs 572	Runs 699	Runs
Earned Runs 558	Earned Runs 517	Earned Runs 521	Earned Runs 613	Earned Runs
Home Runs 131	Home Runs 89	Home Runs 108	Home Runs 113	Home Runs
Valks 448	Walks 475	Walks 449	Walks 626	Walks
Strikeouts 844	Strikeouts 710	Strikeouts 731	Strikeouts 829	Strikeouts
Hit Batters 30	Hit Batters 26#	Hit Batters34	Hit Batters 37	Hit Batters
Vild Pitches 58	Wild Pitches 48	Wild Pitches 34	Wild Pitches 73	Wild Pitches
3alks 6	Balks 2	Balks 7	Balks 4	Balks
		1979	1984	1989
1969	1974			
1969	1974 EDA 3.71			
RA 4.51	ERA 3.71	ERA 3.52	ERA 4.11	ERA 3
RA 4.51 Sames 140	ERA 3.71 Games 140	ERA 3.52 Games 141	ERA 4.11 Games 139	ERA 3 Games
RA 4.51 Games 140 Complete Games 41	ERA	ERA	ERA	ERA 3 Games Complete Games
1969 ERA	ERA 3.71 Games 140	ERA 3.52 Games 141	ERA 4.11 Games 139	ERA
RA	ERA	ERA	ERA	ERA 3 Games Complete Games
RA	ERA	ERA	ERA	ERA
RA	ERA	ERA 3.52 Games 141 Complete Games 44 Shutouts 10 Saves 22 Innings 1,201.2	ERA	ERA
RA 4.51 iames 140 iomplete Games 41 hutouts 7 aves 17 avinings 1,143.2 itis 1,214	ERA 3.71 Games 140 Complete Games 25# Shutouts 13 Saves 27 Innings 1,163.0 Hits 1,108	ERA 3.52 Games 141 Complete Games 44 Shutouts 10 Saves 22 Innings 1,201.2 Hits 1,157	ERA 4.11 Games 139 Complete Games 20 Shutouts 10 Saves 27 Innings 1,171.1 Hits 1,218	ERA
RA 4.51 James 140 Complete Games 41 Hutouts 7 aves 17 Inings 1,143.2 Its 1,214 James 670	ERA. 3,71 Games 140 Complete Games 25# Shutouts 13 Saves 27 Innings 1,163.0 Hits 1,108 Runs 555	ERA 3.52 Games 141 Complete Games 44 Shutouts 10 Saves 22 Innings 1,201.2 Hits 1,157 Runs 552	ERA. 4.11 Games	ERA Games Complete Games Shutouts Saves Innings 1,24
RA 4.51 ames 140 omplete Games 41 hutouts 7 raves 17 nings 1,143.2 its 1,214 uns 670 amed Runs 571	ERA 3.71 Games 140 Complete Games 25# Shutouts 13 Saves 27 Ininings 1,163.0 Hits 1,108 Runs 555 Earmed Runs 480	ERA 3.52 Games 141 Complete Games 44 Shutouts 10 Saves 22 Innings 1,201.2 Hits 1,157 Runs 552 Earned Runs 470	ERA 4.11 Games 139 Complete Games 20 Shutouts 10 Saves 27 Innings 1,171.1 Hits 1,218 Runs 632 Earned Runs 535	ERA Games Complete Games Shutouts Saves Innings 1,24 Hits 1, Runs 1, Earned Runs
RA. 4.51 ames. 140 omplete Games	ERA 3,71 Games 140 Complete Games 25# Shutouts 13 Saves 27 Innings 1,163.0 Hits 1,108 Runs 555 Earned Runs 480 Home Runs 89	ERA 3.52 Games 141 Complete Games	ERA 4.11 Games 139 Complete Games 20 Shutouts 10 Saves 27 Innings 1,171.1 Hits 1,218 Runs 632 Earned Runs 535 Home Runs 87	ERA Games Complete Games Shutouts Saves. Innings
RA. 4.51 ames. 140 omplete Games 41 hutouts 7 aves. 17 nings. 1,143.2 its. 1,214 uns. 670 amed Runs. 571 ome Runs. 107 falks. 435	ERA 3.71 Games 140 Complete Games 25# Shutouts 13 Saves 27 Innings 1,163.0 Hits 1,108 Runs 555 Earned Runs 480 Home Runs 89 Walks 545	ERA 3.52 Games 141 Complete Games 44 Shutouts 10 Saves 22 Innings 1,201.2 Hits 1,157 Runs 552 Earned Runs 470 Home Runs 75 Walks 463	ERA 4.11 Games 139 Complete Games 20 Shutouts 10 Saves 27 Innings 1,171.1 Hits 1,218 Runs 632 Earned Runs 535 Home Runs 87 Walks 586	ERA Games Complete Games Shutouts Saves Innings 1,24 Hits 1, Runs Earned Runs Home Runs Walks Walks
RA. 4.51 ames 140 omplete Games 41 hutouts 7 aves 17 nings 1,143.2 its 1,214 uns 670 amed Runs 571 ome Runs 107 /alks 435	ERA 3,71 Games 140 Complete Games 25# Shutouts 13 Saves 27 Innings 1,163.0 Hits 1,108 Runs 555 Earned Runs 480 Home Runs 89	ERA 3.52 Games 141 Complete Games	ERA 4.11 Games 139 Complete Games 20 Shutouts 10 Saves 27 Innings 1,171.1 Hits 1,218 Runs 632 Earned Runs 535 Home Runs 87	ERA Games Complete Games Shutouts Saves Innings 1,24 Hits 1, Runs Earned Runs Home Runs Walks Walks
RA 4.51 isames	ERA 3,71 Games 140 Complete Games 25# Shutouts 13 Saves 27 Innings 1,163.0 Hits 1,108 Runs 555 Earned Runs 480 Home Runs 89 Walks 545 Strikeouts 767	ERA 3.52 Games 141 Complete Games 44 Shutouts 10 Saves 22 Inings 1,201.2 Hits 1,157 Runs 552 Earned Runs 470 Home Runs 75 Walks 463 Strikeouts 741	ERA 4.11 Games 139 Complete Games 20 Shutouts 10 Saves 27 Innings 1,171.1 Hits 1,218 Runs 632 Earned Runs 535 Home Runs 87 Walks 586 Strikeouts 771	ERA Games Complete Games Shutouts Saves Innings 1,24 Hits 1, Runs Earned Runs Walks Strikeouts.
RA	ERA. 3,71 Games. 140 Complete Games. 25# Shutouts. 13 Saves. 27 Innings. 1,163.0 Hits. 1,108 Runs. 555 Earned Runs. 480 Home Runs. 89 Walks. 545 Strikeouts. 767 Hit Batters. 26	ERA 3.52 Games 141 Complete Games 44 Shutouts 10 Saves 22 Innings 1,201.2 Hits 1,157 Runs 552 Earned Runs 470 Home Runs 75 Walks 463 Strikeouts 741 Hit Batters 24	ERA. 4.11 Games 139 Complete Games 20 Shutouts 10 Saves 27 Innings 1,171.1 Hits 1,218 Runs 632 Earned Runs 535 Home Runs 87 Walks 586 Strikeouts 771 Hit Batters 17	ERA
RA. 4.51 ames 140 omplete Games 41 hutouts 7 aves 17 nings 1,143.2 its 1,214 urs 670 arned Runs 571 ome Runs 107 dalks 435 trikeouts 765 it Batters 48 l/ild Pitches 48	ERA 3,71 Games 140 Complete Games 25# Shutouts 13 Saves 27 Innings 1,163.0 Hits 1,108 Runs 555 Earned Runs 480 Home Runs 89 Walks 545 Strikeouts 767	ERA 3.52 Games 141 Complete Games 44 Shutouts 10 Saves 22 Inings 1,201.2 Hits 1,157 Runs 552 Earned Runs 470 Home Runs 75 Walks 463 Strikeouts 741	ERA 4.11 Games 139 Complete Games 20 Shutouts 10 Saves 27 Innings 1,171.1 Hits 1,218 Runs 632 Earned Runs 535 Home Runs 87 Walks 586 Strikeouts 771	ERA Games Complete Games Shutouts Saves Innings 1,2: Hits Runs Earned Runs Home Runs Walks Strikeouts Hit Batters Wild Pitches
RA 4.51 ames	ERA 3,71 Games 140 Complete Games 25# Shutouts 13 Saves 27 Innings 1,163.0 Hits 1,108 Runs 555 Earned Runs 480 Home Runs 89 Walks 545 Strikeouts 767 Hit Batters 26 Wild Pitches 48 Balks 1	ERA 3.52 Games 141 Complete Games .44 Shutouts 10 Saves 22 Inings 1,201.2 Hits 1,157 Runs 552 Earned Runs 470 Home Runs 75 Walks 463 Stirkeouts 741 Hit Batters 24 Wild Pitches 98 Balks 3	ERA 4.11 Games 139 Complete Games 20 Shutouts 10 Saves 27 Innings 1,171.1 Hits 1,218 Runs 632 Earned Runs 535 Home Runs 87 Walks 586 Strikeouts 771 Hit Batters 17 Wild Pitches 60 Balks 9	ERA Games Complete Games Shutouts Saves Innings 1,2 Hits 1, Runs Earned Runs Home Runs Walks Strikeouts Hit Batters Wild Pitches Balks
RA	ERA 3,71 Games 140 Complete Games 25# Shutouts 13 Saves 27 Innings 1,163.0 Hits 1,108 Runs 555 Earned Runs 480 Home Runs 480 Home Runs 480 Home Runs 480 Walks 545 Strikeouts 767 Hit Batters 26 Wild Pitches 48 Balks 1	ERA 3.52 Games 141 Complete Games	ERA. 4.11 Games	ERA
RA	ERA. 3,71 Games 140 Complete Games 25# Shutouts 13 Saves 27 Innings 1,163.0 Hits 1,108 Runs 555 Earned Runs 480 Home Runs 89 Walks 545 Strikeouts 767 Hit Batters 26 Wild Pitches 48 Balks 1 1975 ERA 3,65	ERA. 3.52 Games. 141 Complete Games. 44 Shutouts. 10 Saves. 22 Innings. 1,201.2 Hits. 1,157 Runs. 552 Earned Runs. 470 Home Runs. 75 Walks. 463 Strikeouts. 741 Hit Batters. 24 Wild Pitches. 98 Balks. 3 1980 ERA. 3,53	ERA. 4.11 Games	ERA
RA	ERA 3,71 Games 140 Complete Games 25# Shutouts 13 Saves 27 Innings 1,163.0 Hits 1,108 Runs 555 Earmed Runs 480 Home Runs 89 Walks 545 Strikeouts 767 Hit Batters 26 Wild Pitches 48 Balks 1 1975 ERA 3,65 Games 137	ERA 3.52 Games 141 Complete Games	ERA 4.11 Games 139 Complete Games 20 Shutouts 10 Saves 27 Innings 1,171.1 Hits 1,218 Runs 632 Earned Runs 535 Home Runs 87 Walks 586 Strikeouts 771 Hit Batters 17 Wild Pitches 60 Balks 9 1985 ERA 3,45 Games 140	ERA Games
RA	ERA. 3,71 Games	ERA 3.52 Games 141 Complete Games .44 Shutouts 10 Saves 22 Innings 1,2012 Hits 1,157 Runs 552 Earned Runs 470 Home Runs 75 Walks 463 Strikeouts 741 Hit Batters 24 Wild Pitches 98 Balks 3 1980 ERA 3.53 Games 140 Complete Games 48	ERA 4.11 Games 139 Complete Games 20 Shutouts 10 Saves 27 Innings 1,171.1 Hits 1,218 Runs 632 Earned Runs 535 Home Runs 87 Walks 586 Strikeouts 771 Hit Batters 17 Wild Pitches 60 Balks 9 1985 ERA Games 140 Complete Games 32	ERA Games Complete Games Shutouts Saves Innings 1,24 Hits 1, Runs Hits 1, Runs Home Runs Walks Strikeouts Hit Batters Wild Pitches Balks 1990 ERA Games Complete Games
RA	ERA 3,71 Games 140 Complete Games 25# Shutouts 13 Saves 27 Ininings 1,163.0 Hits 1,108 Runs 555 Earned Runs 480 Home Runs 89 Walks 545 Strikeouts 767 Hit Batters 26 Wild Pitches 48 Balks 1 1975 ERA 3.65 Games 137 Complete Games 26 Shutouts 12	ERA 3.52 Games 141 Complete Games .44 Shutouts 10 Saves 22 Inings 1,201.2 Hits 1,157 Runs 552 Earned Runs 470 Home Runs 75 Walks 463 Strikeouts 741 Hit Batters 24 Wild Pitches 98 Balks 3 1980 ERA 3,53 Games 140 Complete Games 48 Shutouts 7	ERA 4.11 Games 139 Complete Games 20 Shutouts 10 Saves 27 Innings 1,171.1 Hits 1,218 Runs 632 Earned Runs 535 Home Runs 87 Walks 586 Strikeouts 771 Hit Batters 17 Wild Pitches 60 Balks 9 1985 ERA 3,45 Games 140 Complete Games 32 Shutouts 12	ERA Games Complete Games Shutouts Saves Innings 1,24 Hits 1, Runs Earned Runs Home Runs Walks Strikeouts Hit Batters Wild Pitches Balks 1990 ERA Games Complete Games Shutouts
RA	ERA 3,71 Games 140 Complete Games 25# Shutouts 13 Saves 27 Innings 1,163.0 Hits 1,108 Runs 555 Earned Runs 480 Home Runs 89 Walks 545 Strikeouts 767 Hit Batters 26 Wild Pitches 48 Balks 1 1975 ERA 3,65 Games 137 Complete Games 26 Shutouts 12 Saves 20	ERA 3.52 Games 141 Complete Games .44 Shutouts 10 Saves 22 Innings 1,2012 Hits 1,157 Runs 552 Earned Runs 470 Home Runs 75 Walks 463 Strikeouts 741 Hit Batters 24 Wild Pitches 98 Balks 3 1980 ERA 3,53 Games 140 Complete Games 48 Shutouts 7 Saves 28	ERA 4.11 Games 139 Complete Games 20 Shutouts 10 Saves 27 Innings 1,171.1 Hits 1,218 Runs 632 Earned Runs 535 Home Runs 87 Walks 586 Strikeouts 771 Hit Batters 17 Wild Pitches 60 Balks 9 1985 ERA Games 140 Complete Games 32	ERA Games Complete Games Shutouts Saves Innings 1,2 Hits 1, Runs Earned Runs Home Runs Walks Strikeouts Hit Batters Wild Pitches Balks 1990 ERA Games Complete Games Shutouts
RA	ERA 3,71 Games 140 Complete Games 25# Shutouts 13 Saves 27 Ininings 1,163.0 Hits 1,108 Runs 555 Earned Runs 480 Home Runs 89 Walks 545 Strikeouts 767 Hit Batters 26 Wild Pitches 48 Balks 1 1975 ERA 3.65 Games 137 Complete Games 26 Shutouts 12	ERA 3.52 Games 141 Complete Games .44 Shutouts 10 Saves 22 Innings 1,2012 Hits 1,157 Runs 552 Earned Runs 470 Home Runs 75 Walks 463 Strikeouts 741 Hit Batters 24 Wild Pitches 98 Balks 3 1980 ERA 3,53 Games 140 Complete Games 48 Shutouts 7 Saves 28	ERA 4.11 Games 139 Complete Games 20 Shutouts 10 Saves 27 Innings 1,171.1 Hits 1,218 Runs 632 Earned Runs 535 Home Runs 87 Walks 586 Strikeouts 771 Hit Batters 17 Wild Pitches 60 Balks 9 1985 ERA Sames 140 Complete Games 32 Shutouts 12 Saves 32	ERA
RA	ERA 3,71 Games 140 Complete Games 25# Shutouts 13 Saves 27 Innings 1,163.0 Hits 1,108 Runs 555 Earned Runs 480 Home Runs 89 Walks 545 Strikeouts 767 Hit Batters 26 Wild Pitches 48 Balks 1 1975 ERA 3,65 Games 137 Complete Games 26 Shutouts 12 Saves 20 Innings 25#	ERA. 3.52 Games. 141 Complete Games. 44 Shutouts. 10 Saves. 22 Innings. 1,201.2 Hits. 1,157 Runs. 552 Earned Runs. 470 Home Runs. 75 Walks. 463 Strikeouts. 741 Hit Batters. 24 Wild Pitches. 98 Balks. 3 3 3 1980 ERA. 3,53 Games. 140 Complete Games. 48 Shutouts. 7 Saves. 28 Innings. 1,195.0	ERA 4.11 Games 139 Complete Games 20 Shutouts 10 Saves 27 Innings 1,171.1 Hits 1,218 Runs 632 Earned Runs 535 Home Runs 87 Walks 586 Strikeouts 771 Hit Batters 17 Wild Pitches 60 Balks 9 1985 ERA 3,45 Games 140 Complete Games 32 Shutouts 12 Saves 32 Innings 1,224.1	ERA. Games. Complete Games. Shutouts Saves. Innings
RA	ERA 3,71 Games 140 Complete Games 25# Shutouts 13 Saves 27 Innings 1,163.0 Hits 1,108 Runs 555 Earned Runs 480 Home Runs 89 Walks 545 Strikeouts 767 Hit Batters 26 Wild Pitches 48 Balks 1 1975 ERA 3,65 Games 137 Complete Games 26 Shutouts 12 Saves 20 Innings 1,129.1 Hits 1,090	ERA 3.52 Games 141 Complete Games	ERA 4.11 Games 139 Complete Games 20 Shutouts 10 Saves 27 Innings 1,171.1 Hits 1,218 Runs 632 Earned Runs 535 Home Runs 87 Walks 586 Strikeouts 771 Hit Batters 17 Wild Pitches 60 Balks 9 1985 ERA 3,45 Games 140 Complete Games 32 Shutouts 12 Saves 32 Innings 1,224.1 Hits 1,115	ERA Games Complete Games Shutouts Saves Innings 1,24 Hits 1, Runs Home Runs Home Runs Walks Strikeouts Hit Batters Wid Pitches Balks 1990 ERA Games Complete Games Shutouts Saves Saves Innings 1,24 Hits 1,24
RA	ERA. 3,71 Games. 140 Complete Games. 25# Shutouts. 13 Saves. 27 Innings. 1,163.0 Hits. 1,108 Runs. 555 Earned Runs. 480 Home Runs. 89 Walks. 545 Strikeouts. 767 Hit Batters. 26 Wiid Pitches. 48 Balks. 1 1 1975 ERA. 3.65 Games. 137 Complete Games. 26 Shutouts. 12 Saves. 20 Innings. 1,129.1 Hits. 1,090 Runs. 534	ERA 3.52 Games 141 Complete Games .44 Shutouts 10 Saves 22 Innings 1,201.2 Hits 1,157 Runs 552 Earned Runs 470 Home Runs 75 Walks 463 Strikeouts 741 Hit Batters 24 Wild Pitches 98 Balks 3 3 3 1980 ERA Complete Games 140 Complete Games 48 Shutouts 7 Saves 28 Innings 1,195.0 Hits 1,183 Runs 557	ERA 4.11 Games 139 Complete Games 20 Shutouts 10 Saves 27 Innings 1,171.1 Hits 1,218 Runs 632 Earned Runs 535 Home Runs 87 Walks 586 Strikeouts 771 Hit Batters 17 Wild Pitches 60 Balks 9 1985 ERA 3.45 Games 140 Complete Games 32 Shutouts 12 Saves 32 Innings 1,224.1 Hits 1,115 Runs 547	ERA. Games. Complete Games. Shutouts Saves. Innings. 1,2: Hits. 1, Runs. Earned Runs. Home Runs. Walks Strikeouts. Hit Batters. Wild Pitches. Balks. 1990 ERA Games. Complete Games. Shutouts Saves. Innings. 1,2: Hits. 1, Runs.
RA	ERA 3,71 Games 140 Complete Games 25# Shutouts 13 Saves 27 Innings 1,163.0 Hits 1,108 Runs 555 Earmed Runs 480 Home Runs 89 Walks 545 Strikeouts 767 Hit Batters 26 Wild Pitches 48 Balks 1 1975 ERA 3,65 Games 137 Complete Games 26 Shutouts 12 Saves 20 Innings 1,129.1 Hits 1,090 Runs 534 Earmed Runs 534 Earmed Runs 534 Earmed Runs 534	ERA 3.52 Games 141 Complete Games .44 Shutouts 10 Saves .22 Ininings 1,201.2 Hits .1,157 Runs .552 Earned Runs .470 Home Runs .75 Walks .463 Strikeouts .741 Hit Batters .24 Wild Pitches .98 Balks .3 T .353 Games .140 Complete Games .48 Shutouts .7 Saves .28 Innings .1,195.0 Hits .1,183 Runs .557 Earned Runs .469	ERA 4.11 Games 139 Complete Games 20 Shutouts 10 Saves 27 Innings 1,171.1 Hits 1,218 Runs 632 Earned Runs 535 Home Runs 87 Walks 586 Strikeouts 771 Hit Batters 17 Wild Pitches 60 Balks 9 1985 ERA 3,45 Games 140 Complete Games 32 Shutouts 12 Saves 32 Innings 1,224,1 Hits 1,115 Runs 547 Earned Runs 469	ERA Games Complete Games Shutouts Saves Innings 1,2 Hits 1, Runs Earned Runs Home Runs Walks Strikeouts Hit Batters Wild Pitches Balks 1990 ERA Games Complete Games Shutouts Saves Innings 1,2 Hits 1,2 Runs Earned Runs Runs Saves Innings 1,2 Runs Earned Runs Earned Runs Earned Runs
RA	ERA 3,71 Games 140 Complete Games 25# Shutouts 13 Saves 27 Innings 1,163.0 Hits 1,108 Runs 555 Earned Runs 480 Home Runs 480 Home Runs 26 Strikeouts 767 Hit Batters 26 Wiid Pitches 48 Balks 1 1975 ERA 3,65 Games 137 Complete Games 26 Shutouts 12 Saves 20 Innings 1,129.1 Hits 1,090 Runs 534 Earned Runs 458 Home Runs 73	ERA 3.52 Games 141 Complete Games .44 Shutouts 10 Saves .22 Innings 1,201.2 Hits .1,157 Runs .552 Earned Runs .470 Home Runs .75 Walks .463 Strikeouts .741 Hit Batters .24 Wild Pitches .98 Balks .3 S 3 ERA .3.53 Games .140 Complete Games .48 Shutouts .7 Saves .28 Innings 1,195.0 Hits 1,183 Runs .557 Earned Runs .69	ERA 4.11 Games 139 Complete Games 20 Shutouts 10 Saves 27 Innings 1,171.1 Hits 1,218 Runs 632 Earned Runs 535 Home Runs 87 Walks 586 Strikeouts 771 Hit Batters 17 Wild Pitches 60 Balks 9 1985 ERA ERA 3,45 Games 140 Complete Games 32 Shutouts 12 Saves 32 Innings 1,224.1 Hits 1,115 Runs 547 Earned Runs 469 Home Runs 78	ERA. Games Complete Games Shutouts Saves Innings
RA	ERA 3,71 Games 140 Complete Games 25# Shutouts 13 Saves 27 Innings 1,163.0 Hits 1,108 Runs 555 Earned Runs 480 Home Runs 89 Walks 545 Strikeouts 767 Hit Batters 26 Wild Pitches 48 Balks 1 1975 ERA 3,65 Games 137 Complete Games 26 Shutouts 12 Saves 20 Innings 1,129.1 Hits 1,090 Runs 534 Earned Runs 534 Earned Runs 534 Earned Runs 73 Walks 534	ERA 3.52 Games 141 Complete Games .44 Shutouts 10 Saves .22 Ininings 1,201.2 Hits .1,157 Runs .552 Earned Runs .470 Home Runs .75 Walks .463 Strikeouts .741 Hit Batters .24 Wild Pitches .98 Balks .3 T .353 Games .140 Complete Games .48 Shutouts .7 Saves .28 Innings .1,195.0 Hits .1,183 Runs .557 Earned Runs .469	ERA 4.11 Games 139 Complete Games 20 Shutouts 10 Saves 27 Innings 1,171.1 Hits 1,218 Runs 632 Earned Runs 535 Home Runs 87 Walks 586 Strikeouts 771 Hit Batters 17 Wild Pitches 60 Balks 9 1985 ERA 3,45 Games 140 Complete Games 32 Shutouts 12 Saves 32 Innings 1,224,1 Hits 1,115 Runs 547 Earned Runs 469	ERA. Games Complete Games Shutouts Saves Innings
RA	ERA 3,71 Games 140 Complete Games 25# Shutouts 13 Saves 27 Innings 1,163.0 Hits 1,108 Runs 555 Earned Runs 480 Home Runs 89 Walks 545 Strikeouts 767 Hit Batters 26 Wild Pitches 48 Balks 1 1975 ERA 3,65 Games 137 Complete Games 26 Shutouts 12 Saves 20 Innings 1,129.1 Hits 1,090 Runs 534 Earned Runs 534 Earned Runs 534 Earned Runs 73 Walks 534	ERA 3.52 Games 141 Complete Games .44 Shutouts 10 Saves .22 Ininings 1,201.2 Hits .1,157 Runs .552 Earned Runs .470 Home Runs .75 Walks .463 Strikeouts .741 Hit Batters .24 Wild Pitches .98 Balks .3 3 .3 1980 ERA .3,53 Games .140 Complete Games .48 Shutouts .7 Saves .28 Innings .1,195.0 Hits .1,183 Runs .557 Earned Runs .469 Home Runs .69 Walks .422	ERA	ERA Games Complete Games Shutouts Saves Innings 1,24 Hits 1, Runs Earned Runs Home Runs Walks Strikeouts Hit Batters Wild Pitches Balks 1990 ERA Games Complete Games Shutouts Saves Innings 1,22 Hits 1, Runs Earned Runs Hits 1, Runs Hits 1, Runs Earned Runs Home Runs Home Runs Home Runs Home Runs Home Runs Home Runs
RA	ERA 3,71 Games 140 Complete Games 25# Shutouts 13 Saves 27 Innings 1,163.0 Hits 1,108 Runs 555 Earned Runs 480 Home Runs 480 Home Runs 26 Wild Pitches 48 Balks 1 1975 ERA 3,65 Games 137 Complete Games 26 Shutouts 12 Saves 20 Innings 1,129.1 Hits 1,090 Runs 534 Earned Runs 458 Home Runs 73 Walks 534 Walks 534 Strikeouts 73 Walks 534 Strikeouts 73	ERA 3.52 Games 141 Complete Games .44 Shutouts 10 Saves .22 Ininings 1,201.2 Hits .1,157 Runs .552 Earned Runs .470 Home Runs .75 Walks .463 Strikeouts .741 Hit Batters .24 Wild Pitches .98 Balks .3 3 Games 140 Complete Games .48 Shutouts .7 Saves .28 Innings 1,195.0 Hits .1,183 Runs .557 Earned Runs .469 Home Runs .69 Walks .422 Strikeouts .662	ERA 4.11 Games 139 Complete Games 20 Shutouts 10 Saves 27 Innings 1,171.1 Hits 1,218 Runs 632 Earned Runs 535 Home Runs 87 Walks 586 Strikeouts 771 Hit Batters 17 Wild Pitches 60 Balks 9 1985 ERA 3.45 Games 140 Complete Games 32 Shutouts 12 Saves 32 Innings 1,224-1 Hits 1,115 Runs 547 Earned Runs 469 Home Runs 78 Walks 531 Strikeouts 703	ERA Games Complete Games Shutouts Saves Ininings 1,2 Hits 1, Runs Earned Runs Home Runs Walks Strikeouts Hit Batters Wild Pitches Balks 1990 ERA Games Complete Games Complete Games Shutouts Saves Ininings 1,2 Hits Runs Earned Runs Home Runs Walks Home Runs Walks Strikeouts
RA 4.51 iames	ERA 3,71 Games 140 Complete Games 25# Shutouts 13 Saves 27 Innings 1,163.0 Hits 1,108 Runs 555 Earned Runs 480 Home Runs 89 Walks 545 Strikeouts 767 Hit Batters 26 Wild Pitches 48 Balks 1 1975 ERA 3,65 Games 137 Complete Games 26 Shutouts 12 Saves 20 Innings 1,129.1 Hits 1,090 Runs 534 Earned Runs 534 Earned Runs 534 Earned Runs 73 Walks 534	ERA 3.52 Games 141 Complete Games .44 Shutouts 10 Saves .22 Ininings 1,201.2 Hits .1,157 Runs .552 Earned Runs .470 Home Runs .75 Walks .463 Strikeouts .741 Hit Batters .24 Wild Pitches .98 Balks .3 3 .3 1980 ERA .3,53 Games .140 Complete Games .48 Shutouts .7 Saves .28 Innings .1,195.0 Hits .1,183 Runs .557 Earned Runs .469 Home Runs .69 Walks .422	ERA	ERA Games Complete Games Shutouts Saves Innings 1,24 Hits 1, Runs Earned Runs Walks Strikeouts Hit Batters Wild Pitches Balks 1990 ERA Complete Games Complete Games Shutouts Saves Innings 1,24 Hits 1, Runs 1, Runs 1, Runs Larned Runs Home Runs Home Runs Home Runs 1

1991	1997	2003	2009	2015
ERA 3.93 Games 144	ERA4.33	ERA	ERA	ERA
Complete Games 9#	Games 142 Complete Games 6	Complete Games 4	Games 144 Complete Games 1	Games
		Shutouts 13		
Shutouts	Shutouts		Shutouts 7	Shutouts
Saves	Saves	Saves	Saves	Saves
Innings 1,277.0	Innings 1,234.0	Innings 1,237.0	Innings 1,270.0	Innings 1,272.0
Hits 1,273	Hits 1,252	Hits 1,191	Hits 1,195	Hits
Runs 628	Runs 671	Runs 582	Runs 598	Runs 511
Earned Runs 558	Earned Runs 594	Earned Runs 500	Earned Runs 516	Earned Runs 450
Home Runs 82	Home Runs 143	Home Runs 87	Home Runs 110	Home Runs77
Walks 513	Walks 470	Walks 495	Walks 471	Walks469
Strikeouts 850	Strikeouts 922	Strikeouts 1,086	Strikeouts 1,030	Strikeouts982
Hit Batters 46	Hit Batters 24	Hit Batters 63	Hit Batters 47	Hit Batters44
Wild Pitches 65	Wild Pitches 59	Wild Pitches 58	Wild Pitches 53	Wild Pitches39
Balks 15	Balks 2	Balks 11	Balks 5	Balks4
1992	1998	2004	2010	2016
ERA 3.28	ERA 4.51	ERA3.70	ERA 4.32	ERA4.05
Games 144	Games 144	Games 141	Games 143	Games 143
Complete Games 16	Complete Games 4	Complete Games 3	Complete Games 2	Complete Games 5
Shutouts 13	Shutouts 7	Shutouts 10	Shutouts 11	Shutouts 10
Saves 35	Saves 32	Saves 45	Saves 30	Saves31
Innings 1,243.2	Innings 1,247.0	Innings 1,190.0	Innings 1,255.1	Innings 1,253.2
Hits 1,155	Hits 1,320	Hits 1,164	Hits 1,294	Hits 1,267
Runs 553	Runs 702	Runs 543	Runs 654	Runs 626
Earned Runs 453	Earned Runs 625	Earned Runs 489	Earned Runs 602	Earned Runs 564
Home Runs 82	Home Runs 125	Home Runs 94	Home Runs 96	Home Runs92
Walks 444	Walks 487	Walks 445	Walks 518	Walks 588
Strikeouts 1,004	Strikeouts 968	Strikeouts 976	Strikeouts	Strikeouts
Hit Batters39	Hit Batters36	Hit Batters64	Hit Batters 47	Hit Batters52
Wild Pitches 52	Wild Pitches 77	Wild Pitches 42	Wild Pitches 57	Wild Pitches85
Balks 9	Balks4	Balks	Balks5	Balks4
Daiks 9	Daiks 4	Daiks12	Daiks	Daiks4
1993	1999	2005	2011	2017
ERA 3.74	ERA4.65	ERA4.07	ERA	ERA4.02
Games 142	Games 142	Games 144	Games 143	Games142
Complete Games 4	Complete Games 4	Complete Games 1	Complete Games 2	Complete Games5
Shutouts 8	Shutouts 1	Shutouts 11	Shutouts 11	Shutouts 12
Saves 33	Saves 34	Saves 28	Saves 41	Saves32
Innings 1,235.1	Innings 1,232.0	Innings 1,255.1	Innings 1,263.2	Innings 1,231.1
Hits 1,209	Hits 1,256	Hits 1,247	Hits 1,160	Hits 1,187
Runs 606	Runs 693	Runs 675	Runs 541	Runs 606
Earned Runs 513	Earned Runs 637	Earned Runs 567	Earned Runs 468	Earned Runs 550
Home Runs 94	Home Runs 131	Home Runs 122	Home Runs 106	Home Runs 105
Walks 456	Walks 466	Walks 532	Walks 505	Walks 470
Strikeouts 1,024	Strikeouts 1,040	Strikeouts 879	Strikeouts 1,223	Strikeouts 1,184
Hit Batters 53	Hit Batters24	Hit Batters 54	Hit Batters 48	Hit Batters52
Wild Pitches 62	Wild Pitches 74	Wild Pitches 51	Wild Pitches 55	Wild Pitches82
Balks 4	Balks 8	Balks5	Balks5	Balks5
1994	2000	2006	2012	2018
1994 FRA 3.55	2000 FRA 5.08	2006 FRA 4.32	2012 FRA 441	2018 FRA 3.78
ERA 3.55	ERA 5.08	ERA 4.32	ERA 4.41	ERA 3.78
ERA 3.55 Games 141	ERA 5.08 Games 143	ERA 4.32 Games 143	ERA 4.41 Games 144	ERA 3.78 Games 139
ERA	ERA 5.08 Games 143 Complete Games 3	ERA	ERA	ERA
ERA	ERA 5.08 Games 143 Complete Games 3 Shutouts 2	ERA	ERA	ERA
ERA	ERA	ERA	ERA	ERA
ERA 3.55 Games 141 Complete Games 8 Shutouts 12 Saves 46 Innings 1,273.2	ERA	ERA	ERA	ERA 3.78 Games 139 Complete Games 3 Shutouts 14 Saves 30 Innings 1,195.2
ERA	ERA 5.08 Games 143 Complete Games 3 Shutouts 2 Saves 23 Innings 1,242.0 Hits 1,390	ERA 4.32 Games 143 Complete Games 2 Shutouts 11 Saves 30 Innings 1,255.1 Hits 1,294	ERA 4.41 Games 144 Complete Games 5 Shutouts 9 Saves 29 Innings 1,251.2 Hits 1,330	ERA 3.78 Games 139 Complete Games 3 Shutouts 14 Saves 30 Innings 1,195.2 Hits 1,109
ERA 3.55 Games 141 Complete Games 8 Shutouts 12 Saves 46 Innings 1,273.2 Hits 1,222 Runs 583	ERA. 5.08 Games. 143 Complete Games. 3 3 Shutouts. 2 Saves. 23 Innings. 1,242.0 Hits. 1,390 Runs. 782	ERA. 4.32 Games. 143 Complete Games. 2 Shutouts 11 Saves. 30 Innings. 1,255.1 Hits 1,294 Runs. 654	ERA. 4.41 Games. 144 Complete Games. 5 Shutouts 9 Saves. 29 Innings. 1,251.2 Hits 1,330 Runs 707	ERA 3.78 Games 139 Complete Games 3 Shutouts 14 Saves 30 Innings 1,195.2 Hits 1,109 Runs 565
ERA 3.55 Games 141 Complete Games 8 Shutouts 12 Saves 46 Innings 1,273.2 Hits 1,222 Runs 583 Earned Runs 503	ERA 5.08 Games 143 Complete Games 3 Shutouts 2 Saves 23 Innings 1,242.0 Hits 1,390 Runs 782 Earned Runs 701	ERA 4.32 Games 143 Complete Games 2 Shutouts 11 Saves 30 Innings 1,255.1 Hits 1,294 Runs 654 Earned Runs 602	ERA 4.41 Games 144 Complete Games 5 Shutouts 9 Saves 29 Innings 1,251.2 Hits 1,330 Runs 707 Earned Runs 614	ERA 3.78 Games 139 Complete Games 3 Shutouts 14 Saves 30 Innings 1,195.2 Hits 1,109 Runs 565 Earned Runs 502
ERA 3.55 Games 141 Complete Games 8 Shutouts 12 Saves 46 Innings 1,273.2 Hits 1,222 Runs 583 Earned Runs 503 Home Runs 97	ERA 5.08 Games 143 Complete Games 3 Shutouts 2 Saves 23 Ininings 1,242.0 Hits 1,390 Runs 782 Earned Runs 701 Home Runs 132	ERA. 4.32 Games 143 Complete Games 2 Shutouts 11 Saves 30 Innings 1,255.1 Hits 1,294 Runs 654 Earned Runs 602 Home Runs 96	ERA. 4.41 Games. 144 Complete Games. 5 Shutouts. 9 Saves. 29 Inings. 1,251.2 Hits. 1,330 Runs. 707 Earned Runs. 614 Home Runs. 103	ERA 3.78 Games 139 Complete Games 3 Shutouts 14 Saves 30 Ininings 1,195.2 Hits 1,109 Runs 565 Earned Runs 502 Home Runs 89
ERA 3.55 Games 141 Complete Games 8 Shutouts 12 Saves 46 Innings 1,273.2 Hits 1,222 Runs 583 Earned Runs 503 Home Runs 97 Walks 466	ERA. 5.08 Games. 143 Complete Games. 3 Shutouts 2 Saves. 23 Innings. 1,242.0 Hits 1,390 Runs. 782 Earned Runs. 701 Home Runs. 132 Walks 542	ERA 4.32 Games 143 Complete Games 2 Shutouts 11 Saves 30 Innings 1,255.1 Hits 1,294 Runs 664 Earned Runs 602 Home Runs 96 Walks 518	ERA 4.41 Games 144 Complete Games 5 Shutouts 9 Saves 29 Innings 1,251.2 Hits 1,330 Runs 707 Earned Runs 614 Home Runs 103 Walks 557	ERA 3.78 Games 139 Complete Games 3 Shutouts 14 Saves 30 Innings 1,195.2 Hits 1,109 Runs 565 Earned Runs 502 Home Runs 467 Walks 467
ERA 3.55 Games 141 Complete Games 8 Shutouts 12 Saves 46 Inings 1,273.2 Hits 1,222 Runs 583 Earned Runs 503 Home Runs 97 Walks 466 Strikeouts 981	ERA 5.08 Games 143 Complete Games 3 Shutouts 2 Saves 23 Inings 1,242.0 Hits 1,390 Runs 782 Earned Runs 701 Home Runs 132 Walks 542 Strikeouts 885	ERA 4.32 Games 143 Complete Games 2 Shutouts 11 Saves 30 Inings 1,255.1 Hits 1,294 Runs 654 Earned Runs 602 Home Runs 96 Walks 518 Strikeouts 950	ERA. 4.41 Games	ERA 3.78 Games 139 Complete Garnes 3 Shutouts 14 Saves 30 Ininings 1,195.2 Hits 1,109 Runs .665 Earned Runs 502 Home Runs 89 Walks .467 Strikeouts .171
ERA 3.55 Games 141 Complete Games 8 Shutouts 12 Saves 46 Innings 1,273.2 Hits 1,222 Runs 583 Earned Runs 503 Home Runs 97 Walks 466 Strikeouts 981 Hit Batters 21	ERA 5.08 Games 143 Complete Games 3 3 Shutouts 2 Saves 23 Innings 1,242.0 Hits 1,390 Runs 782 Earned Runs 701 Home Runs 132 Walks 542 Strikeouts 885 Hit Batters 54	ERA. 4.32 Games. 143 Complete Games. 2 Shutouts 11 Saves. 30 Innings. 1,255.1 Hits. 1,294 Runs. 664 Earned Runs. 602 Home Runs. 96 Walks. 518 Strikeouts. 950 Hit Batters. 47	ERA. 4.41 Games. 144 Complete Games. 5 Shutouts. 9 Saves. 29 Innings. 1,251.2 Hits. 1,330 Runs. 707 Earned Runs. 614 Home Runs. 103 Walks. 557 Strikeouts. 1,044 Hit Batters. 48	ERA 3.78 Games 139 Complete Games 3 Shutouts 14 Saves 30 Innings 1,195.2 Hits 1,109 Runs 565 Earned Runs 502 Home Runs 89 Walks 467 Strikeouts 1,174 Hit Batters 56
ERA 3.55 Games	ERA 5.08 Games 143 Complete Games 3 Shutouts 2 Saves 23 Inings 1,242.0 Hits 1,390 Runs 782 Earned Runs 701 Home Runs 132 Walks 542 Strikeouts 885 Hit Batters 54 Wild Pitches 67	ERA 4.32 Games 143 Complete Games 2 Shutouts 11 Saves 30 Innings 1,255.1 Hits 1,294 Runs 654 Earned Runs 602 Home Runs 96 Walks 518 Strikeouts 950 Hit Batters 47 Wild Pitches 57	ERA 4.41 Games 144 Complete Games 5 Shutouts 9 Saves 29 Innings 1,251.2 Hits 1,330 Runs 707 Earned Runs 614 Home Runs 103 Walks 557 Strikeouts 1,044 Hit Batters 48 Wild Pitches 54	ERA 3.78 Games 139 Complete Games 3 Shutouts 14 Saves 30 Innings 1,195.2 Hits 1,109 Runs 565 Earned Runs 89 Walks 467 Strikeouts 1,174 Hit Batters 56 Wild Pitches 98
ERA 3.55 Games 141 Complete Games 8 Shutouts 12 Saves 46 Innings 1,273.2 Hits 1,222 Runs 583 Earned Runs 503 Home Runs 97 Walks 466 Strikeouts 981 Hit Batters 21	ERA 5.08 Games 143 Complete Games 3 3 Shutouts 2 Saves 23 Innings 1,242.0 Hits 1,390 Runs 782 Earned Runs 701 Home Runs 132 Walks 542 Strikeouts 885 Hit Batters 54	ERA. 4.32 Games. 143 Complete Games. 2 Shutouts 11 Saves. 30 Innings. 1,255.1 Hits. 1,294 Runs. 664 Earned Runs. 602 Home Runs. 96 Walks. 518 Strikeouts. 950 Hit Batters. 47	ERA. 4.41 Games. 144 Complete Games. 5 Shutouts. 9 Saves. 29 Innings. 1,251.2 Hits. 1,330 Runs. 707 Earned Runs. 614 Home Runs. 103 Walks. 557 Strikeouts. 1,044 Hit Batters. 48	ERA 3.78 Games 139 Complete Games 3 Shutouts 14 Saves 30 Innings 1,195.2 Hits 1,109 Runs 565 Earned Runs 502 Home Runs 89 Walks 467 Strikeouts 1,174 Hit Batters 56
ERA 3.55 Games 141 Complete Games 8 Shutouts 12 Saves 46 Innings 1,273.2 Hits 1,222 Runs 563 Earned Runs 97 Walks 466 Strikeouts 981 Hit Batters 21 Wild Pitches 46 Balks 6	ERA. 5.08 Games. 143 Complete Games. 3 3 Shutouts. 2 Saves. 23 Innings. 1,242.0 Hits. 1,390 Runs. 782 Earned Runs. 701 Home Runs. 132 Walks. 542 Strikeouts. 885 Hi Batters. 54 Wild Pitches. 67 Balks. 11	ERA 4.32 Games 143 Complete Games 2 Shutouts 11 Saves 30 Innings 1,255.1 Hits 1,294 Runs 664 Earned Runs 602 Home Runs 96 Walks 518 Strikeouts 950 Hi Batters 47 Wild Pitches 57 Balks 5	ERA 4.41 Games 144 Complete Games 5 Shutouts 9 Saves 29 Innings 1,251.2 Hits 1,330 Runs 707 Earned Runs 614 Home Runs 103 Walks 557 Strikeouts 1,044 Hit Batters 48 Wild Pitches 54 Balks 4	ERA 3.78 Games 139 Complete Games 3 Shutouts 14 Saves 30 Innings 1,195.2 Hits 1,109 Runs 565 Earned Runs 89 Walks 467 Strikeouts 1,174 Hit Batters 566 Wild Pitches 98 Balks 8
ERA 3.55 Games 141 Complete Games 8 Shutouts 12 Saves 46 Innings 1,273.2 Hits 1,222 Runs 583 Earned Runs 503 Home Runs 97 Walks 466 Strikeouts 981 Hit Batters 21 Wild Pitches 46 Balks 6	ERA 5.08 Games 143 Complete Games 3 Shutouts 2 Saves 23 Innings 1,242.0 Hits 1,390 Runs 782 Earned Runs 701 Home Runs 132 Walks 542 Strikeouts 885 Hit Batters 54 Wild Pitches 67 Balks 11	ERA. 4.32 Games 143 Complete Games 2 Shutouts 11 Saves 30 Ininings 1,255.1 Hits 1,294 Runs 654 Earned Runs 602 Home Runs 96 Walks 518 Strikeouts 950 Hit Batters 47 Wild Pitches 57 Balks 5 2007	ERA. 4.41 Games	ERA 3.78 Games 139 Complete Games 3 Shutouts 14 Saves 30 Innings 1,195.2 Hits 1,109 Runs 565 Earned Runs 502 Home Runs 89 Walks 467 Strikeouts 1,174 Hit Batters 56 Wild Pitches 98 Balks 8
ERA 3.55 Games 141 Complete Games 8 Shutouts 12 Saves 46 Innings 1,273.2 Hits 1,222 Runs 583 Earned Runs 503 Home Runs 97 Walks 466 Strikeouts 981 Hit Batters 21 Wild Pitches 46 Balks 6	ERA. 5.08 Games. 143 Complete Games. 3 3 Shutouts. 2 Saves. 23 Innings. 1,242.0 Hits. 1,390 Runs. 782 Earned Runs. 701 Home Runs. 132 Walks. 542 Strikeouts. 885 Hit Batters. 54 Wild Pitches. 67 Balks. 11 2001 ERA. 4.14	ERA. 4.32 Games. 143 Complete Games. 2 Shutouts 11 Saves. 30 Innings. 1,255.1 Hits. 1,294 Runs. 664 Earned Runs. 602 Home Runs. 96 Walks. 518 Strikeouts. 950 Hit Batters 47 Wild Pitches. 57 Balks. 5 2007 ERA. 3.65	ERA. 4.41 Games. 144 Complete Games. 5 Shutouts. 9 Saves. 29 Innings. 1,251.2 Hits. 1,330 Runs. 707 Earned Runs. 614 Home Runs. 103 Walks. 557 Strikeouts. 1,044 Hit Batters. 48 Wild Pitches. 54 Balks. 4 2013 ERA. 4.03	ERA 3.78 Games 139 Complete Games 3 Shutouts 14 Saves 30 Innings 1,195.2 Hits 1,109 Runs 565 Earned Runs 502 Home Runs 89 Walks 467 Strikeouts 1,174 Hit Batters 566 Wild Pitches 98 Balks 8 2019 ERA 4.29
ERA 3.55 Games 141 Complete Games 8 Shutouts 12 Saves 46 Inings 1,273.2 Hits 1,222 Runs 503 Home Runs 97 Walks 466 Strikeouts 981 Hit Batters 21 Wild Pitches 46 Balks 6 1995 ERA 3,46 Games 141	ERA 5.08 Games 143 Complete Games 3 Shutouts 2 Saves 23 Inings 1,242.0 Hits 1,390 Runs 782 Earned Runs 701 Home Runs 132 Walks 542 Strikeouts 885 Hit Batters 54 Wild Pitches 67 Balks 11 2001 ERA 4,14 Games 144	ERA 4.32 Games 143 Complete Games 2 Shutouts 11 Saves 30 Inings 1,255.1 Hits 1,294 Runs 654 Earned Runs 602 Home Runs 96 Walks 518 Strikeouts 950 Hit Batters 47 Wild Pitches 57 Balks 5 2007 ERA 3.65 Games 5 141	ERA. 4.41 Games 144 Complete Games 5 Shutouts 9 Saves 29 Inings 1,251.2 Hits 1,330 Runs 707 Earned Runs 614 Home Runs 103 Walks 557 Strikeouts 1,044 Hit Batters 48 Wild Pitches 54 Balks 4 2013 ERA ERA 4.03 Games 144	ERA 3.78 Games 139 Complete Games 3 Shutouts 14 Saves 30 Ininings 1,195.2 Hits 1,109 Runs 665 Earned Runs 502 Home Runs 89 Walks 467 Strikeouts 1,174 Hit Batters 56 Wild Pitches 98 Balks 8 2019 ERA 4.29 Games 139
ERA 3.55 Games 141 Complete Games 8 Shutouts 12 Saves 46 Innings 1,273.2 Hits 1,222 Runs 563 Earned Runs 503 Home Runs 97 Walks 466 Strikeouts 981 Hit Batters 21 Wild Pitches 46 Balks 6 1995 ERA 3.46 Games 141 Complete Games 4	ERA 5.08 Games 143 Complete Games 3 3 Shutouts 2 2 Saves 23 Innings 1,242.0 Hits 1,390 Runs 782 Earned Runs 701 Home Runs 132 Walks 542 Strikeouts 885 Hit Batters 54 Wild Pitches 67 Balks 11 2001 ERA 4.14 Games 144 Complete Games 3	ERA. 4.32 Games. 143 Complete Games. 2 Shutouts. 11 Saves. 30 Innings. 1,255.1 Hits. 1,294 Runs. 654 Earned Runs. 602 Home Runs. 96 Walks. 518 Strikeouts. 950 Hit Batters. 47 Wild Pitches. 57 Balks. 5 2007 ERA. Games. 141 Complete Games. 2	ERA. 4.41 Games	ERA 3.78 Games 139 Complete Games 3 Shutouts 14 Saves 30 Ininings 1,195.2 Hits 1,109 Runs 565 Earned Runs 502 Home Runs 89 Walks 467 Strikeouts 1,174 Hit Batters 56 Wild Pitches 98 Balks 8 2019 ERA ERA 4.29 Games 139 Complete Games 0
ERA 3.55 Games	ERA 5.08 Games 143 Complete Games 3 Shutouts 2 Saves 23 Inings 1,242.0 Hits 1,390 Runs 782 Earned Runs 701 Home Runs 132 Walks 542 Strikeouts 885 Hit Batters 54 Wild Pitches 67 Balks 11 2001 ERA 4.14 Games 3 Shutouts 7	ERA 4.32 Games 143 Complete Games 2 Shutouts 11 Saves 30 Inings 1,255.1 Hits 1,294 Runs 654 Earned Runs 602 Home Runs 96 Walks 518 Strikeouts 950 Hit Batters 47 Wild Pitches 57 Balks 5 2007 ERA Games 141 Complete Games 2 Shutouts 13	ERA. 4.41 Games	ERA 3.78 Games 139 Complete Games 3 Shutouts 14 Saves 30 Ininings 1,195.2 Hits 1,109 Runs 565 Earned Runs 89 Walks 467 Strikeouts 1,174 Hit Batters 56 Wild Pitches 98 Balks 8 2019 ERA 4.29 Games 139 Complete Games 10 Shutouts 5
ERA 3.55 Games 141 Complete Games 8 Shutouts 12 Saves 46 Innings 1,273.2 Hits 1,222 Runs 583 Earned Runs 903 Home Runs 97 Walks 466 Strikeouts 981 Hit Batters 21 Wild Pitches 46 Balks 6 1995 ERA 3.46 Games 141 Complete Games 4 Shutouts 14 Saves 41	ERA 5.08 Games 143 Complete Games 3 Shutouts 2 Saves 23 Ininings 1,242.0 Hits 1,390 Runs 782 Earned Runs 701 Home Runs 132 Walks 542 Strikeouts 885 Hit Batters 54 Wild Pitches 67 Balks 11 2001 ERA 4.14 Games 144 Complete Games 3 Shutouts 7 Saves 36	ERA 4.32 Games 143 Complete Games 2 Shutouts 11 Saves 30 Innings 1,255.1 Hits 1,294 Runs 654 Earned Runs 96 Walks 518 Strikeouts 950 Hit Batters 47 Wild Pitches 57 Balks 5 2007 ERA 3.65 Games 141 Complete Games 2 Shutouts 13 Saves 32	ERA. 4.41 Games 144 Complete Games 5 Shutouts 9 Saves 29 Inings 1,251.2 Hits 1,330 Runs 614 Home Runs 103 Walks 557 Strikeouts 1,044 Hit Batters 48 Wild Pitches 54 Balks 4 2013 ERA 4.03 Games 144 Complete Games 2 Shutouts 9 Saves 39	ERA 3.78 Games 139 Complete Games 3 Shutouts 14 Saves 30 Ininings 1,195.2 Hits 1,109 Runs 565 Earned Runs 582 Home Runs 89 Walks 467 Strikeouts 1,174 Hit Batters 56 Wild Pitches 98 Balks 8 2019 ERA 4.29 Games 139 Complete Games 0 Shutouts 5 Saves 35
ERA 3.55 Games 141 Complete Games 8 Shutouts 12 Saves 46 Innings 1,273.2 Hits 1,222 Runs 563 Earned Runs 97 Walks 466 Strikeouts 981 Hit Batters 21 Wild Pitches 46 Balks 6 1995 ERA 3.46 Games 141 Complete Games 4 Saves 41 Innings 1,247.2	ERA 5.08 Games 143 Complete Games 3 Shutouts 2 Saves 23 Innings 1,242.0 Hits 1,390 Runs 762 Earned Runs 701 Home Runs 132 Walks 542 Strikeouts 885 Hit Batters 54 Wild Pitches 67 Balks 11 2001 ERA 4.14 Games 144 Complete Games 3 Shutouts 7 Saves 36 Innings 1,275.0	ERA 4.32 Games 143 Complete Games 2 Shutouts 11 Saves 30 Innings 1,255.1 Hits 1,294 Runs 664 Earned Runs 96 Walks 518 Strikeouts 950 Hil Batters 47 Wild Pitches 57 Balks 5 2007 ERA Complete Games 141 Complete Games 2 Shutouts 13 Saves 32 Innings 1,229	ERA. 4.41 Games. 1.44 Complete Games. 5 Shutouts. 9 Saves. 29 Innings. 1,251.2 Hits. 1,330 Runs. 707 Earned Runs. 614 Home Runs. 103 Walks. 557 Strikeouts. 1,044 Hil Batters. 48 Wild Pitches. 54 Balks. 4 2013 ERA. 4.03 Games. 144 Complete Games. 2 Shutouts. 9 Saves. 39 Innings. 1,247.2	ERA 3.78 Games 139 Complete Games 3 Shutouts 14 Saves 30 Ininings 1,195.2 Hits 1,109 Runs 565 Earned Runs 502 Home Runs 89 Walks 467 Strikeouts 1,174 Hit Batters 56 Wild Pitches 98 Balks 8 2019 ERA 4.29 Games 139 Complete Games 0 Shutouts 5 Saves 35 Innings 1,218.0
ERA 3.55 Games 141 Complete Games 8 Shutouts 12 Saves 46 Inings 1,273.2 Hits 1,222 Runs 583 Earned Runs 503 Home Runs 97 Walks 466 Strikeouts 981 Hit Batters 21 Wild Pitches 46 Balks 6 1995 ERA 3.46 Games 141 Complete Games 4 Shutouts 14 Saves 41 Innings 1,247.2 Hits 1,126	ERA 5.08 Games 143 Complete Games 3 Shutouts 2 Saves 23 Innings 1,242.0 Hits 1,390 Runs 782 Earned Runs 701 Home Runs 132 Walks 542 Strikeouts 885 Hit Batters 54 Wild Pitches 67 Balks 11 2001 ERA 4.14 Games 144 Complete Games 3 Shutouts 7 Saves 36 Innings 1,275.0 Hits 1,212	ERA 4.32 Games 143 Complete Games 2 Shutouts 11 Saves 30 Ininings 1,255.1 Hits 1,294 Runs 654 Earned Runs 96 Walks 518 Strikeouts 950 Hit Batters 47 Wild Pitches 57 Balks 5 2007 ERA 3.65 Games 141 Complete Games 2 Shutouts 13 Saves 32 Innings 1,229 Hits 1,193	ERA. 4.41 Games 144 Complete Games 5 Shutouts 9 Saves 29 Inings 1,251.2 Hits 1,330 Runs 614 Home Runs 103 Walks 557 Strikeouts 1,044 Hit Batters 48 Wild Pitches 54 Balks 4 2013 ERA 4.03 Games 144 Complete Games 2 Shutouts 9 Saves 39 Innings 1,247.2 Hits 1,241	ERA 3.78 Games 139 Complete Games 3 Shutouts 14 Saves 30 Ininings 1,195.2 Hits 1,109 Runs 565 Earned Runs 89 Walks 467 Strikeouts 1,174 Hit Batters 56 Wild Pitches 98 Balks 8 ERA 4.29 Games 139 Complete Games 0 Shutouts 5 Saves 35 Innings 1,218.0 Hits 1,195
ERA 3.55 Games 141 Complete Games 8 Shutouts 12 Saves 46 Innings 1,273.2 Hits 1,222 Runs 563 Earned Runs 503 Home Runs 97 Walks 466 Strikeouts 981 Hit Batters 21 Wild Pitches 46 Balks 6 1995 ERA 3.46 Games 141 Complete Games 4 Saves 4 Innings 1,247.2 Hits 1,126 Runs 545	ERA 5.08 Games 143 Complete Games 3 Shutouts 2 Saves 23 Innings 1,242.0 Hits 1,390 Runs 782 Earned Runs 701 Home Runs 132 Walks 542 Strikeouts 885 Hit Batters 54 Wild Pitches 67 Balks 111 2001 11 ERA 4.14 Games 144 Complete Games 3 Shutouts 7 Saves 36 Innings 1,275.0 Hits 1,212 Runs 634	ERA. 4.32 Games. 143 Complete Games. 2 Shutouts. 11 Saves. 30 Innings. 1,255.1 Hits. 1,294 Runs. 654 Earned Runs. 602 Home Runs. 96 Walks. 518 Strikeouts. 950 Hit Batters. 47 Wild Pitches. 57 Balks. 5 Salks. 5 Complete Games. 141 Complete Games. 2 Shutouts. 13 Saves. 32 Innings. 1,229 Hits. 1,193 Runs. 554	ERA. 4.41 Games	ERA 3.78 Games 139 Complete Games 3 Shutouts 14 Saves 30 Ininings 1,195.2 Hits 1,109 Runs 565 Earned Runs 502 Home Runs 89 Walks 467 Strikeouts 1,174 Hit Batters 56 Wild Pitches 98 Balks 8 2019 ERA 4.29 Games 139 Complete Games 0 Shutouts 5 Saves 35 Innings 1,218.0 Hits 1,195 Runs 641
ERA 3.55 Games 141 Complete Games 8 Shutouts 12 Saves 46 Inlings 1,273.2 Hits 1,222 Runs 503 Home Runs 97 Walks 466 Strikeouts 981 Hit Batters 21 Wild Pitches 46 Balks 6 1995 ERA 3,46 Games 141 Complete Games 4 Shutouts 14 Saves 41 Innings 1,247.2 Hits 1,126 Runs 545 Earned Runs 480	ERA 5.08 Games 143 Complete Games 3 Shutouts 2 Saves 23 Innings 1,242.0 Hits 1,390 Runs 782 Earned Runs 701 Home Runs 132 Wilks 542 Strikeouts 885 Hil Batters 54 Wild Pitches 67 Balks 11 2001 ERA 4.14 Games 144 Complete Games 3 Shutouts 7 Saves 36 Innings 1,275.0 Hits 1,212 Runs 634 Earned Runs 587	ERA. 4.32 Games	ERA. 4.41 Games	ERA 3.78 Games 139 Complete Games 3 Shutouts 14 Saves 30 Ininings 1,195.2 Hits 1,109 Runs 665 Earned Runs 89 Walks 467 Strikeouts 1,174 Hit Batters 56 Wild Pitches 98 Balks 8 2019 ERA 4.29 Games 139 Complete Games 0 Shutouts 5 Saves 35 Innings 1,218.0 Hits 1,195 Runs 641 Earned Runs 580
ERA 3.55 Games 141 Complete Games 8 Shutouts 12 Saves 46 Innings 1,273.2 Hits 1,222 Runs 583 Earned Runs 503 Home Runs 97 Walks 466 Strikeouts 981 Hit Batters 21 Wild Pitches 46 Balks 6 1995 ERA 3.46 Games 141 Complete Games 4 4 Shutouts 14 Saves 41 Innings 1,247.2 Hits 1,126 Runs 545 Earned Runs 480 Home Runs 67	ERA 5.08 Games 143 Complete Games 3 Shutouts 2 Saves 23 Innings 1,242.0 Hits 1,390 Runs 761 Home Runs 132 Walks 542 Strikeouts 885 Hit Batters 54 Wild Pitches 67 Balks 111 ERA 4,14 Games 144 Complete Games 3 Shutouts 7 Saves 36 Innings 1,275 Hits 1,212 Runs 634 Earned Runs 587 Home Runs 113	ERA. 4.32 Games 143 Complete Games 2 Shutouts 11 Saves 30 Innings 1,255.1 Hits 1,294 Runs 654 Earned Runs 96 Walks 518 Strikeouts 950 Hit Batters 47 Wild Pitches 57 Balks 5 ERA 3,65 Games 141 Complete Games 2 Shutouts 13 Saves 32 Innings 1,229 Hits 1,193 Runs 554 Earned Runs 498 Home Runs 95	ERA. 4.41 Games 144 Complete Games 5 Shutouts 9 Saves 29 Innings 1,251.2 Hits 1,330 Runs 614 Home Runs 103 Walks 557 Strikeouts 1,044 Hit Batters 48 Wild Pitches 54 Balks 4 2013 ERA 4.03 Games 144 Complete Games 2 Shutouts 9 Saves 39 Innings 1,247.2 Hits 1,241 Runs 640 Earned Runs 559 Home Runs 94	ERA 3.78 Games 139 Complete Games 3 Shutouts 14 Saves 30 Ininings 1,195.2 Hits 1,109 Runs 565 Earned Runs 502 Home Runs 89 Walks 467 Strikeouts 1,174 Hit Batters 56 Wild Pitches 98 Balks 8 2019 ERA 4.29 Games 139 Complete Games 0 Shutouts 5 Saves 35 Innings 1,218.0 Hits 1,195 Runs 641 Earned Runs 580 Home Runs 134
ERA 3.55 Games	ERA 5.08 Games 143 Complete Games 3 Shutouts 2 Saves 23 Innings 1,242.0 Hits 1,390 Runs 782 Earned Runs 701 Home Runs 132 Walks 542 Strikeouts 885 Hit Batters 54 Wild Pitches 67 Balks 11 2001 ERA 4.14 Games 144 Complete Games 3 Shutouts 7 Saves 36 Innings 1,275 Hits 1,212 Runs 634 Earned Runs 587 Home Runs 113 Walks 506	ERA 4.32 Games 143 Complete Games 2 Shutouts 11 Saves 30 Ininings 1,255.1 Hits 1,294 Runs 654 Earned Runs 602 Home Runs 96 Walks 518 Strikeouts 950 Hit Batters 47 Wild Pitches 57 Balks 5 2007 ERA 3.65 Games 141 Complete Games 2 Shutouts 13 Saves 32 Inings 1,229 Hits 1,193 Runs 554 Earned Runs 498 Home Runs 95 Walks 504	ERA. 4.41 Games	ERA 3.78 Games 139 Complete Games 3 Shutouts 14 Saves 30 Innings 1,195.2 Hits 1,109 Runs 565 Earned Runs 89 Walks 467 Strikeouts 1,174 Hit Batters 56 Wild Pitches 98 Balks 8 2019 ERA 4.29 Games 139 Complete Games 0 Shutouts 5 Saves 35 Innings 1,218.0 Hits 1,195 Runs 641 Earned Runs 580 Home Runs 134 Walks 449
ERA 3.55 Games 141 Complete Games 8 Shutouts 12 Saves 46 Innings 1,273.2 Hits 1,222 Runs 583 Earned Runs 503 Home Runs 97 Walks 466 Strikeouts 981 Hit Batters 21 Wild Pitches 46 Balks 6 1995 ERA 3.46 Games 141 Complete Games 14 Saves 41 Innings 1,247.2 Hits 1,126 Runs 545 Earned Runs 480 Home Runs 67 Walks 466 Strikeouts 88	ERA 5.08 Games 143 Complete Games 3 Shutouts 2 Saves 23 Ininings 1,242.0 Hits 1,390 Runs 782 Earned Runs 701 Home Runs 132 Walks 542 Strikeouts 885 Hit Batters 54 Wild Pitches 67 Balks 11 ERA 4.14 Games 144 Complete Games 3 Shutouts 7 Saves 36 Innings 1,275.0 Hits 1,212 Runs 634 Earned Runs 587 Home Runs 113 Walks 506 Strikeouts 1,046	ERA 4.32 Games 143 Complete Games 2 Shutouts 11 Saves 30 Innings 1,255.1 Hits 1,294 Runs 654 Earned Runs 602 Home Runs 96 Walks 518 Strikeouts 950 Hit Batters 47 Wild Pitches 57 Balks 5 ERA 3.65 Games 141 Complete Games 2 Shutouts 13 Saves 32 Innings 1,229 Hits 1,193 Runs 554 Earned Runs 498 Home Runs .95 Walks 504 Strikeouts 980	ERA. 4.41 Games	ERA 3.78 Games 139 Complete Games 3 Shutouts 14 Saves 30 Innings 1,1952 Hits 1,109 Runs 565 Earned Runs 502 Home Runs 89 Walks 467 Strikeouts 1,174 Hit Batters 56 Wild Pitches 98 Balks 8 2019 ERA 4.29 Games 139 Complete Games 0 Shutouts 5 Saves 35 Innings 1,218.0 Hits 1,195 Runs 641 Earned Runs 580 Home Runs 134 Walks 449 Strikeouts 1,203
ERA 3.55 Games 141 Complete Games 8 Shutouts 12 Saves 46 Innings 1,273.2 Hits 1,222 Runs 563 Earned Runs 97 Walks 466 Strikeouts 981 Hit Batters 21 Wild Pitches 46 Balks 6 1995 ERA 3.46 Games 141 Complete Games 4 A Shutouts 14 Saves 41 Innings 1,247.2 Hits 1,126 Runs 545 Earned Runs 480 Home Runs 67 Walks 466 Strikeouts 988 Hit Batters 25	ERA 5.08 Games 143 Complete Games 3 Shutouts 2 Saves 23 Innings 1,242.0 Hits 1,390 Runs 782 Earned Runs 701 Home Runs 132 Walks 542 Stirkeouts 885 Hit Batters 54 Wild Pitches 67 Balks 11 2001 ERA 4.14 Games 144 Complete Games 3 Shutouts 7 Saves 36 Ininings 1,275.0 Hits 1,212 Runs 634 Earned Runs 587 Home Runs 113 Walks 506 Strikeouts 1,046 Hit Batters 45	ERA 4.32 Games 143 Complete Games 2 Shutouts 11 Saves 30 Innings 1,255.1 Hits 1,294 Runs 654 Earned Runs 602 Home Runs 96 Walks 518 Strikeouts 950 Hit Batters 47 Wild Pitches 57 Balks 5 Salks 5 2007 ERA 2007 ERA 3.65 Games 141 Complete Games 2 Shutouts 13 Saves 32 Innings 1,229 Hits 1,193 Runs 554 Earned Runs 48 Home Runs 95 Walks 504 Strikeouts 980 Hit Batters 53	ERA. 4.41 Games	ERA 3.78 Games 139 Complete Games 3 Shutouts 14 Saves 30 Ininings 1,195.2 Hits 1,109 Runs 565 Earned Runs 502 Home Runs 89 Walks 467 Strikeouts 1,174 Hit Batters 56 Wild Pitches 98 Balks 8 2019 ERA 4.29 Games 139 Complete Games 0 Shutouts 5 Innings 1,218.0 Hits 1,195 Funs 641 Earned Runs 580 Home Runs 134 Walks 449 Strikeouts 1,203 Hit Batters 72
ERA 3.55 Games	ERA 5.08 Games 143 Complete Games 3 Shutouts 2 Saves 23 Innings 1,242.0 Hits 1,390 Runs 782 Earned Runs 701 Home Runs 132 Walks 542 Strikeouts 885 Hit Batters 54 Wild Pitches 67 Balks 11 2001 ERA 4.14 Games 144 Complete Games 3 Shutouts 7 Saves 36 Ininings 1,275.0 Hits 1,212 Runs 634 Earned Runs 587 Home Runs 113 Walks 506 Strikeouts 1,046 Hit Batters 45 Wild Pitches 54	ERA 4.32 Games 143 Complete Games 2 Shutouts 11 Saves 30 Ininings 1,255.1 Hits 1,294 Runs 654 Earned Runs 602 Home Runs 96 Walks 518 Strikeouts 950 Hit Batters 47 Wild Pitches 57 Balks 5 2007 ERA 3.65 Games 141 Complete Games 2 Shutouts 13 Saves 32 Inings 1,229 Hits 1,193 Runs 554 Earned Runs 498 Home Runs 980 Hit Batters 53 Wild Pitches 53 Wild Pitches 46	ERA 4.41 Games 144 Complete Games 5 Shutouts 9 Saves 29 Inings 1,251.2 Hits 1,330 Runs 707 Earned Runs 614 Home Runs 103 Walks 557 Strikeouts 1,044 Hit Batters 48 Wild Pitches 54 Balks 4 2013 ERA 4.03 Games 144 Complete Games 2 Shutouts 9 Saves 39 Inings 1,247.2 Hits 1,247.2 Hits 1,247.2 Hits 1,247.2 Home Runs 599 Home Runs 599 Home Runs 51 Strikeouts 1,041 Hit Batters 51 Wild Pitches 68	ERA 3.78 Games 139 Complete Games 3 Shutbouts 14 Saves 30 Ininings 1,195.2 Hits 1,109 Runs 565 Earned Runs 89 Wolks 467 Strikeouts 1,114 Hit Batters 56 Wild Pitches 98 Balks 8 ERA 4.29 Games 139 Complete Games 0 Shutbutts 5 Saves 35 Innings 1,216.0 Hits 1,195 Runs 641 Earned Runs 580 Home Runs 134 Walks 449 Strikeouts 1,203 Hit Batters 72 Wild Pitches 62
ERA 3.55 Games 141 Complete Games 8 Shutouts 12 Saves 46 Innings 1,273.2 Hits 1,222 Runs 563 Earned Runs 97 Walks 466 Strikeouts 981 Hit Batters 21 Wild Pitches 46 Balks 6 1995 ERA 3.46 Games 141 Complete Games 4 A Shutouts 14 Saves 41 Innings 1,247.2 Hits 1,126 Runs 545 Earned Runs 480 Home Runs 67 Walks 466 Strikeouts 988 Hit Batters 25	ERA 5.08 Games 143 Complete Games 3 Shutouts 2 Saves 23 Innings 1,242.0 Hits 1,390 Runs 782 Earned Runs 701 Home Runs 132 Walks 542 Stirkeouts 885 Hit Batters 54 Wild Pitches 67 Balks 11 2001 ERA 4.14 Games 144 Complete Games 3 Shutouts 7 Saves 36 Ininings 1,275.0 Hits 1,212 Runs 634 Earned Runs 587 Home Runs 113 Walks 506 Strikeouts 1,046 Hit Batters 45	ERA 4.32 Games 143 Complete Games 2 Shutouts 11 Saves 30 Innings 1,255.1 Hits 1,294 Runs 654 Earned Runs 602 Home Runs 96 Walks 518 Strikeouts 950 Hit Batters 47 Wild Pitches 57 Balks 5 Salks 5 2007 ERA 2007 ERA 3.65 Games 141 Complete Games 2 Shutouts 13 Saves 32 Innings 1,229 Hits 1,193 Runs 554 Earned Runs 48 Home Runs 95 Walks 504 Strikeouts 980 Hit Batters 53	ERA. 4.41 Games	ERA 3.78 Games 139 Complete Games 3 Shutouts 14 Saves 30 Ininings 1,195.2 Hits 1,109 Runs 565 Earned Runs 502 Home Runs 89 Walks 467 Strikeouts 1,174 Hit Batters 56 Wild Pitches 98 Balks 8 2019 ERA 4.29 Games 139 Complete Games 0 Shutouts 5 Innings 1,218.0 Hits 1,195 Funs 641 Earned Runs 580 Home Runs 134 Walks 449 Strikeouts 1,203 Hit Batters 72
ERA 3.55 Games	ERA 5.08 Games 143 Complete Games 3 Shutouts 2 Saves 23 Innings 1,242.0 Hits 1,390 Runs 782 Earned Runs 701 Home Runs 132 Walks 542 Strikeouts 885 Hit Batters 54 Wild Pitches 67 Balks 11 2001 ERA 4.14 Games 144 Complete Games 3 Shutouts 7 Saves 36 Innings 1,275.0 Hits 1,212 Runs 634 Earned Runs 587 Home Runs 113 Walks 506 Strikeouts 1,046 Hit Batters 45 Wild Pitches 54 Balks 4	ERA 4.32 Games 143 Complete Games 2 Shutouts 11 Saves 30 Ininings 1,255.1 Hits 1,294 Runs 654 Earned Runs 602 Home Runs 96 Walks 518 Strikeouts 950 Hit Batters 47 Wild Pitches 57 Balks 5 2007 ERA 3.65 Games 411 Complete Games 2 Shutouts 13 Saves 32 Innings 1,229 Hits 1,193 Runs 554 Earned Runs 498 Home Runs 95 Walks 504 Strikeouts 980 Hit Batters 53 Wild Pitches 53 Wild Pitches 46 Balks 9	ERA. 4.41 Games 144 Complete Games 5 Shutouts 9 Saves 29 Inings 1,251.2 Hits 1,330 Runs 707 Earned Runs 614 Home Runs 103 Walks 557 Strikeouts 1,044 Hit Batters 48 Wild Pitches 54 Balks 4 2013 ERA 4.03 Games 144 Complete Games 2 Shutouts 9 Saves 39 Innings 1,247.2 Hits 1,241 Runs 640 Earned Runs 559 Home Runs 94 Walks 571 Strikeouts 1,041 Hit Batters 51 Wild Pitches 68 Balks 6	ERA 3.78 Games 139 Complete Games 3 Shutouts 14 Saves 30 Ininings 1,195.2 Hits 1,109 Runs 665 Earned Runs 89 Walks 467 Strikeouts 1,174 Hit Batters 56 Wild Pitches 98 Balks 8 2019 ERA 4.29 Games 139 Complete Games 0 Shutouts 5 Saves 35 Innings 1,195 Runs 641 Earned Runs 580 Home Runs 134 Walks 449 Strikeouts 1,203 Hit Batters 72 Wild Pitches 62 Balks 9
ERA 3.55 Games 141 Complete Games 8 Shutouts 12 Saves 46 Innings 1,273.2 Hits 1,222 Runs 583 Earned Runs 503 Home Runs 97 Walks 466 Strikeouts 981 Hit Batters 21 Wild Pitches 46 Balks 6 Cames 141 Complete Games 4 Saves 41 Innings 1,247.2 Hits 1,126 Runs 545 Earned Runs 480 Home Runs 67 Walks 466 Strikeouts 988 Hit Batters 25 Wild Pitches 48 Balks 6	ERA 5.08 Games 143 Complete Games 3 Shutouts 2 Saves 23 Innings 1,242.0 Hits 1,390 Runs 782 Earned Runs 701 Home Runs 152 Walks 542 Strikeouts 885 Hit Batters 54 Wild Pitches 67 Balks 11 2001 ERA 4.14 Complete Games 3 Shutouts 7 Saves 3 Shutouts 7 Saves 3 Shutouts 1,121 Runs 634 Earned Runs 113 Walks 542 Runs 634 Earned Runs 144 Complete Games 3 Shutouts 7 Saves 36 Innings 1,275.0 Hits 1,212 Runs 634 Earned Runs 587 Home Runs 113 Walks 506 Strikeouts 1,046 Hit Batters 45 Wild Pitches 54 Balks 4	ERA. 4.32 Games	ERA. 4.41 Games	ERA 3.78 Games 139 Complete Games 3 Shutouts 14 Saves 30 Innings 1,195.2 Hits 1,109 Runs 565 Earned Runs 89 Walks 467 Strikeouts 1,177 Strikeouts 1,177 Strikeouts 1,174 Hit Batters 56 Wild Pitches 98 Balks 8 2019 ERA 4.29 Games 139 Complete Games 0 Shutouts 5 Saves 35 Innings 1,218.0 Hits 1,195 Runs 641 Earned Runs 580 Home Runs 134 Walks 1,403 Hit Batters 72 Wild Pitches 62 Balks 99 2021
ERA 3.55 Games	ERA 5.08 Games	ERA. 4.32 Games	ERA. 4.41 Games	ERA 3.78 Games 139 Complete Games 3 Shutouts 14 Saves 30 Ininings 1,195.2 Hits 1,109 Runs .665 Earned Runs .89 Walks .467 Strikeouts .11,41 Hit Batters .56 Wild Pitches 98 Balks 8 2019 ERA 4.29 Games 139 Complete Games 0 Shutouts 5 Saves 35 Innings 1,218.0 Hits 1,195 Runs 641 Larned Runs 580 Home Runs 134 Walks 449 Strikeouts 1,203 Jit Batters 72 Wild Pitches 62 Balks 9 2021 ERA 3.7
ERA 3.55 Games 141 Complete Games 8 Shutouts 12 Saves 46 Innings 1,273.2 Hits 1,222 Runs 583 Earned Runs 503 Home Runs 97 Walks 466 Strikeouts 981 Hit Batters 21 Wild Pitches 46 Balks 6 1995 ERA 3.46 Games 141 Complete Games 4 4 Shutouts 14 Saves 41 Innings 1,247.2 Hits 1,126 Runs 545 Earned Runs 480 Home Runs 67 Walks 466 Strikeouts 988 Hit Batters 25 Wild Pitches 48 Balks 6 1996 ERA 4.17 Games 141	ERA 5.08 Games 143 Complete Games 3 Shutouts 2 Saves 23 Innings 1,242.0 Hits 1,390 Runs 782 Earned Runs 701 Home Runs 132 Walks 542 Strikeouts 885 Hit Batters 54 Wild Pitches 67 Balks 11 2001 ERA 4.14 Complete Games 3 Shutouts 7 Saves 36 Innings 1,275.0 Hits 1,275.0 Hits 1,275.0 Hits 1,212 Runs 634 Larred Runs 131 Walks 506 Strikeouts 1,046 Hit Batters 45 Wild Pitches 587 Home Runs 113 Walks 506 Strikeouts 1,046 Hit Batters 45 Wild Pitches 54 Balks 4 2002 ERA 3.50 Games 142	ERA. 4.32 Games. 143 Complete Games. 2 Shutouts. 11 Saves. 30 Ininings. 1,255.1 Hits. 1,294 Runs. 654 Earned Runs. 602 Home Runs. 96 Walks. 518 Strikeouts. 950 Hit Batters. 47 Wild Pitches. 57 Balks. 55 2007 ERA. 3.65 Games. 141 Complete Games. 2 Shutouts. 13 Saves. 32 Ininings. 1,229 Hits. 1,193 Runs. 554 Earned Runs. 95 Walks. 518 Saves. 32 Ininings. 1,229 Hits. 1,193 Runs. 554 Earned Runs. 95 Walks. 504 Strikeouts. 980 Hit Batters. 53 Wild Pitches. 59 Wild Pitches. 980 Hit Batters. 53 Wild Pitches. 980 Hit Batters. 53 Wild Pitches. 980 Hit Batters. 53 Wild Pitches. 46 Balks. 99 2008 ERA. 4.63 Games. 141	ERA. 4.41 Games	ERA 3.78 Games 139 Complete Games 3 Shutouts 14 Saves 30 Innings 1,195.2 Hits 1,109 Runs 565 Earned Runs 502 Home Runs 89 Walks 467 Strikeouts 1,174 Hit Batters 56 Wild Pitches 98 Balks 8 Complete Games 139 Complete Games 0 Shutouts 5 Saves 35 Innings 1,218.0 Hits 1,195 Runs 641 Earned Runs 134 Walks 449 Strikeouts 1,203 Hit Batters 72 Wild Pitches 62 Balks 9 2021 ERA As 72 Games 129
ERA 3.55 Games 141 Complete Games 8 Shutouts 12 Saves 46 Inings 1,273.2 Hits 1,222 Runs 583 Earned Runs 503 Home Runs 97 Walks 466 Strikeouts 981 Hit Batters 21 Wild Pitches 46 Balks 6 1995 ERA 3.46 Games 141 Complete Games 4 4 Suves 41 Innings 1,247.2 Hits 1,126 Runs 545 Earned Runs 480 Home Runs 67 Walks 466 Strikeouts 988 Hit Batters 25 Wild Pitches 48 Balks 6 1996 ERA 4.17 Games 141 Complete Games 14	ERA 5.08 Games 143 Complete Games 143 Complete Games 2 3 Shutouts 2 Saves 23 Innings 1,242.0 Hits 1,390 Runs 782 Earned Runs 701 Home Runs 132 Walks 542 Strikeouts 885 Hit Batters 54 Wild Pitches 67 Balks 111 2001 ERA 4.14 Games 144 Complete Games 3 Shutouts 7 Saves 36 Innings 1,275.0 Hits 1,212 Runs 634 Earned Runs 587 Home Runs 113 Walks 506 Strikeouts 1,046 Hit Batters 45 Wild Pitches 54 Balks 506 Strikeouts 1,046 Hit Batters 45 Wild Pitches 54 Balks 4	ERA. 4.32 Games	ERA. 4.41 Games	ERA 3.78 Games 139 Complete Games 3 Shutouts 14 Saves 30 Innings 1,195.2 Hits 1,109 Runs 565 Earned Runs 89 Walks 467 Strikeouts 1,174 Hit Batters 56 Wild Pitches 98 Balks 8 2019 ERA 4.29 Games 139 Complete Games 0 Shutouts 5 Saves 35 Innings 1,218.0 Hits 1,195 Runs 641 Earned Runs 580 Home Runs 134 Walks 449 Strikeouts 1,203 Hit Batters 72 Wild Pitches 62 Balks 9
ERA 3.55 Games 141 Complete Games 8 Shutouts 12 Saves 46 Innings 1,273.2 Hits 1,222 Runs 583 Earned Runs 503 Home Runs 97 Walks 466 Strikeouts 981 Hit Batters 21 Wild Pitches 46 Balks 6 1995 ERA 3.46 Games 141 Complete Games 4 Shutouts 14 Saves 41 Innings 1,247.2 Hits 1,126 Runs 545 Earned Runs 480 Home Runs 67 Walks 466 Strikeouts 998 Hit Batters 25 Wild Pitches 48 Balks 6 1996 ERA 4.17 Games 141<	ERA 5.08 Games 143 Complete Games 3 Shutouts 2 Saves 23 Innings 1,242.0 Hits 1,390 Runs 782 Earned Runs 701 Home Runs 132 Walks 542 Strikeouts 885 Hit Batters 54 Wild Pitches 67 Balks 11 2001 ERA 4.14 Complete Games 3 Shutouts 7 Saves 36 Innings 1,275.0 Hits 1,275.0 Hits 1,212 Runs 634 Larned Runs 587 Home Runs 113 Walks 506 Strikeouts 1,046 Hit Batters 45 Wild Pitches 54 Balks 506 Strikeouts 1,046 Hit Batters 45 Wild Pitches 54 Balks 4 2002 ERA 3.50 Games 142 Complete Games 4 Sudouts 1,046 Hit Batters 45 Balks 5	ERA. 4.32 Games	ERA. 4.41 Games	ERA 3.78 Games 139 Complete Games 3 Shutouts 14 Saves 30 Ininings 1,195.2 Hits 1,109 Runs 565 Earned Runs 89 Walks 467 Strikeouts 1,174 Hit Batters 56 Wild Pitches 98 Balks 8 ERA 4.29 Games 139 Complete Games 0 Shutouts 35 Innings 1,216.0 Hits 1,195 Runs 641 Earned Runs 580 Home Runs 134 Walks 449 Strikeouts 1,203 Hit Batters 72 Wild Pitches 62 Balks 9 2021 ERA ERA 3,72 Games 1,203
ERA 3.55 Games 141 Complete Games 8 Shutouts 12 Saves 46 Innings 1,273.2 Hits 1,222 Runs 583 Earned Runs 503 Home Runs 97 Walks 466 Strikeouts 981 Hit Batters 21 Wild Pitches 46 Balks 6 Cames 141 Complete Games 4 4 Shutouts 14 Saves 41 Innings 1,247.2 Hits 1,126 Runs 545 Earned Runs 480 Home Runs 67 Walks 466 Strikeouts 898 Hit Batters 25 Wild Pitches 48 Balks 6 Cames 14 Chuber 48 Balks 6 Cames 14 <	ERA 5.08 Games 143 Complete Games 3 Shutouts 2 Saves 23 Innings 1,242.0 Hits 1,390 Runs 782 Earned Runs 701 Home Runs 132 Walks 542 Strikeouts 885 Hit Batters 54 Wild Pitches 67 Balks 111 2001 ERA 4,14 Games 144 Complete Games 3 Shutouts 7 Saves 36 Innings 1,275.0 Hits 1,212 Runs 634 Earned Runs 138 Walks 540 Earned Runs 144 Complete Games 3 Shutouts 7 Saves 36 Hit Batters 587 Home Runs 1587 Home Runs 587 Home Runs 587 Home Runs 587 Home Runs 587 Home Runs 588 Home Runs 58	ERA	ERA. 4.41 Games	ERA 3.78 Games 139 Complete Games 3 Shutouts 14 Saves 30 Innings 1,195.2 Hits 1,109 Runs 565 Earned Runs 502 Home Runs 89 Walks 467 Strikeouts 1,174 Hit Batters 56 Wild Pitches 98 Balks 8 2019 ERA 4.29 Games 139 Complete Games 30 Complete Games 50 Shutouts 5 Saves 35 Innings 1,218.0 Hits 1,195 Runs 641 Earned Runs 580 Home Runs 134 Walks 449 Strikeouts 1,203 Hit Batters 72 Wild Pitches 98 Hit Batters 72 Wild Pitches 62 Balks 99 2021 ERA 3.72 Games 123 Complete Games 62 Complete Games 73 Complete Games 74 Fire Complete Games 74 Fire Complete Games 75 Complete Gam
ERA 3.55 Games	ERA 5.08 Games 143 Complete Games 3 Shutouts 2 Saves 23 Innings 1,242.0 Hits 1,390 Runs 782 Earned Runs 701 Home Runs 132 Walks 542 Strikeouts 885 Hit Batters 54 Wild Pitches 67 Balks 11 2001 ERA 4.14 Games 144 Complete Games 3 Shutouts 7 Saves 36 Innings 1,275.0 Hits 1,212 Runs 634 Earned Runs 587 Home Runs 113 Walks 506 Strikeouts 45 Wild Pitches 54 Balks 45 2002 ERA 3.50 Games 142 Complete Games 45 Balks 45 2002 ERA 3.50 Games 142 Complete Games 45 Balks 4	ERA. 4.32 Games	ERA. 4.41 Games	ERA 3.78 Games 139 Complete Games 3 Shutouts 14 Saves 30 Ininings 1,195.2 Hits 1,109 Runs 565 Earned Runs 89 Walks 467 Strikeouts 1,174 Hit Batters 56 Wild Pitches 98 Balks 8 ERA 4.29 Games 139 Complete Games 0 Shutouts 5 Saves 35 Innings 1,218.0 Hits 1,195 Runs 641 Earned Runs 580 Home Runs 134 Walks 449 Strikeouts 1,203 Hit Batters 72 Wild Pitches 62 Balks 9 Earned Runs 1,203 Hit Batters 72 <
ERA 3.55 Games 141 Complete Games 8 Shutouts 12 Saves 46 Ininings 1,273.2 Hits 1,222 Runs 583 Earned Runs 503 Home Runs 97 Walks 466 Strikeouts 981 Hit Batters 21 Wild Pitches 46 Balks 6 1995 ERA 3.46 Games 141 Complete Games 4 Abutouts 14 Saves 41 Innings 1,247.2 Hits 1,126 Runs 545 Earned Runs 480 Home Runs 67 Walks 466 Strikeouts 988 Hit Batters 25 Wild Pitches 48 Balks 6 1996 ERA 4.17 Games 141	ERA 5.08 Games 143 Complete Games 3 Shutouts 2 Saves 23 Ininings 1,242.0 Hits 1,390 Runs 782 Earned Runs 701 Home Runs 132 Walks 542 Strikeouts 885 Hit Batters 54 Wild Pitches 67 Balks 11 ERA 4,14 Complete Games 3 Shutouts 7 Saves 36 Ininings 1,275.0 Hits 1,212 Runs 634 Earned Runs 587 Home Runs 113 Walks 506 Strikeouts 1,046 Hit Batters 45 Wild Pitches 54 Balks 4 2002 ERA 3,50 Games 142	ERA. 4.32 Games. 143 Complete Games. 2 Shutouts. 11 Saves. 30 Innings. 1,255.1 Hits. 1,294 Runs. 654 Earned Runs. 602 Home Runs. 96 Walks. 518 Strikeouts. 950 Hit Batters. 47 Wild Pitches. 57 Balks. 5 2007 ERA. 3.65 Games. 141 Complete Games. 2 Shutouts. 13 Saves. 32 Innings. 1,229 Hits. 1,193 Runs. 554 Earned Runs. 95 Walks. 504 Strikeouts. 960 Hit Batters. 49 Hits. 1,193 Runs. 554 Earned Runs. 95 Walks. 504 Strikeouts. 980 Hit Batters. 53 Wild Pitches. 46 Balks. 9 2008 ERA. 4.63 Games. 141 Complete Games. 1 Strikeouts. 980 Hit Batters. 53 Wild Pitches. 46 Balks. 9 2008 ERA. 4.63 Games. 141 Complete Games. 1 Shutouts. 10 Saves. 32 Innings. 1,229 Innings. 1,232.1 Hits. 1,234	ERA. 4.41 Games	ERA
ERA 3.55 Games	ERA 5.08 Games	ERA. 4.32 Games. 143 Complete Games. 2 Shutouts. 11 Saves. 30 Innings. 1,255.1 Hits. 1,294 Runs. 654 Earned Runs. 96 Walks. 518 Strikeouts. 96 Hit Batters. 47 Wild Pitches. 57 Balks. 55 2007 ERA. 3.65 Games. 141 Complete Games. 2 Shutouts. 13 Saves. 32 Innings. 1,229 Hits. 1,193 Runs. 554 Earned Runs. 95 Walks. 90 Hit Batters. 53 Wild Pitches. 46 Balks. 9	ERA. 4.41 Games	ERA 3.78 Games 139 Complete Games 3 Shutouts 14 Saves 30 Innings 1,195.2 Hits 1,109 Runs 665 Earned Runs 89 Walks 467 Strikeouts 1,17 Hit Batters 56 Wild Pitches 98 Balks 8 2019 ERA 4.29 Games 139 Complete Games 0 Shutouts 5,114 Hit Batters 56 Wild Pitches 98 Balks 8 2019 ERA 4.29 Games 139 Complete Games 139 Complete Games 14 Valks 1,195 Runs 641 Earned Runs 580 Home Runs 134 Walks 449 Strikeouts 1,203 Hit Batters 72 Wild Pitches 62 Balks 49 Strikeouts 1,203 Hit Batters 72 Wild Pitches 62 Balks 99 2021 ERA 3.72 Games 129 Complete Games 3 Shutouts 9 Saves 35 Saves 31
ERA 3.55 Games 141 Complete Games 8 Shutouts 12 Saves 46 Inings 1,273.2 Hits 1,222 Runs 583 Earned Runs 503 Home Runs 97 Walks 466 Strikeouts 981 Hit Batters 21 Wild Pitches 46 Balks 6 1995 ERA 3.46 Games 141 Complete Games 4 Shutouts 14 Saves 41 Innings 1,247.2 Hits 1,126 Runs 545 Earned Runs 480 Home Runs 67 Walks 48 Balks 6 Wild Pitches 48 Balks 6 Hits Batters 25 Wild Pitches <td>ERA 5.08 Games 143 Complete Games 3 Shutouts 2 Saves 23 Innings 1,242.0 Hits 1,390 Runs 782 Earned Runs 701 Home Runs 132 Walks 542 Strikeouts 885 Hit Batters 54 Wild Pitches 67 Balks 11 2001 ERA 4.14 Complete Games 3 Shutouts 7 Saves 36 Innings 1,275.0 Hits 1,275.0 Hits 1,275.0 Hits 1,212 Runs 634 Earned Runs 131 Walks 506 Strikeouts 1,046 Hit Batters 45 Wild Pitches 54 Balks 4 2002 ERA 3.50 Games 142 Complete Games 4 Strikeouts 1,046 Hit Batters 54 Balks 4 2002 ERA 3.50 Games 142 Complete Games 4 Shutouts 12 Saves 35 Innings 1,2412 Hits 1,229 Runs 562 Runs 562 Runs 562 Runs 562 Runs 142 Complete Games 4 Shutouts 12 Saves 35 Innings 1,2412 Runs 562 Runs 762 Runs</td> <td>ERA. 4.32 Games. 143 Complete Games. 2 Shutouts 11 Saves. 30 Innings. 1,255.1 Hits. 1,294 Runs. 654 Earned Runs. 96 Walks. 518 Strikeouts. 950 Hit Batters. 47 Wiid Pitches. 57 Balks. 5 2007 ERA. 3.65 Games. 141 Complete Games. 2 Shutouts. 13 Saves. 32 Innings. 1,229 Hits. 1,193 Runs. 554 Earned Runs. 95 Walks. 504 Strikeouts. 900 Hit Batters. 47 Wiid Pitches. 57 Balks. 5</td> <td>ERA. 4.41 Games</td> <td>ERA</td>	ERA 5.08 Games 143 Complete Games 3 Shutouts 2 Saves 23 Innings 1,242.0 Hits 1,390 Runs 782 Earned Runs 701 Home Runs 132 Walks 542 Strikeouts 885 Hit Batters 54 Wild Pitches 67 Balks 11 2001 ERA 4.14 Complete Games 3 Shutouts 7 Saves 36 Innings 1,275.0 Hits 1,275.0 Hits 1,275.0 Hits 1,212 Runs 634 Earned Runs 131 Walks 506 Strikeouts 1,046 Hit Batters 45 Wild Pitches 54 Balks 4 2002 ERA 3.50 Games 142 Complete Games 4 Strikeouts 1,046 Hit Batters 54 Balks 4 2002 ERA 3.50 Games 142 Complete Games 4 Shutouts 12 Saves 35 Innings 1,2412 Hits 1,229 Runs 562 Runs 562 Runs 562 Runs 562 Runs 142 Complete Games 4 Shutouts 12 Saves 35 Innings 1,2412 Runs 562 Runs 762 Runs	ERA. 4.32 Games. 143 Complete Games. 2 Shutouts 11 Saves. 30 Innings. 1,255.1 Hits. 1,294 Runs. 654 Earned Runs. 96 Walks. 518 Strikeouts. 950 Hit Batters. 47 Wiid Pitches. 57 Balks. 5 2007 ERA. 3.65 Games. 141 Complete Games. 2 Shutouts. 13 Saves. 32 Innings. 1,229 Hits. 1,193 Runs. 554 Earned Runs. 95 Walks. 504 Strikeouts. 900 Hit Batters. 47 Wiid Pitches. 57 Balks. 5	ERA. 4.41 Games	ERA
ERA 3.55 Games 141 Complete Games 8 Shutouts 12 Saves 46 Inlings 1,273.2 Hits 1,222 Runs 583 Earned Runs 503 Home Runs 97 Walks 466 Strikeouts 981 Hit Batters 21 Wild Pitches 46 Balks 6 1995 ERA 3.46 Games 141 Complete Games 4 Shutouts 14 Saves 41 Innings 1,247.2 Hits 1,126 Runs 545 Earned Runs 480 Home Runs 67 Walks 466 Strikeouts 988 Hit Batters 25 Wild Pitches 48 Balks 6 ERA	ERA 5.08 Games 143 Complete Games 3 Shutouts 2 Saves 23 Innings 1,242.0 Hits 1,390 Runs 782 Earned Runs 701 Home Runs 132 Walks 542 Strikeouts 885 Hit Batters 54 Wild Pitches 67 Balks 111 2001 ERA 4.14 Games 144 Complete Games 3 Shutouts 7 Saves 36 Innings 1,275.0 Hits 1,212 Runs 634 Earned Runs 587 Home Runs 113 Walks 506 Strikeouts 45 Wild Pitches 54 Balks 4 2002 ERA 3.50 Games 144 Complete Games 13 Walks 506 Strikeouts 1,046 Hit Batters 45 Wild Pitches 54 Balks 4 2002 ERA 3.50 Games 142 Complete Games 4 Shutouts 12 Saves 35 Innings 1,2741 Let 1,229 Runs 562 Earned Runs 587 Innings 1,241 Let 1,229 Runs 562 Earned Runs 483 Home Runs 483 Home Runs 483 Home Runs 97	ERA. 4.32 Games	ERA. 4.41 Games	ERA 3.78 Games 139 Complete Games 3 Shutouts 14 Saves 30 Innings 1,1952 Hits 1,109 Runs 565 Earned Runs 89 Walks 467 Strikeouts 1,174 Hit Batters 56 Wild Pitches 98 Balks 8 2019 ERA 4.29 Games 139 Complete Games 10 Shutouts 5 Saves 35 Innings 1,218.0 Hits 1,195 Runs 641 Earned Runs 580 Home Runs 90 Walks 449 Strikeouts 1,218.0 Hits 1,195 Runs 641 Earned Runs 580 Home Runs 134 Walks 449 Strikeouts 1,203 Hit Batters 72 Wild Pitches 62 Balks 9 2021 ERA 3.72 Games 129 Complete Games 9 Saves 33 Shutouts 9 Saves 33 Shutouts 9 Saves 1,31 Innings 1,218.0
ERA 3.55 Games 141 Complete Games 8 Shutouts 12 Saves 46 Inings 1,273.2 Hits 1,222 Runs 583 Earned Runs 503 Home Runs 97 Walks 466 Strikeouts 981 Hit Batters 21 Wild Pitches 46 Balks 6 1995 ERA 3.46 Games 141 Complete Games 4 Shutouts 14 Saves 41 Innings 1,247.2 Hits 1,126 Runs 545 Earned Runs 480 Home Runs 67 Walks 48 Balks 6 Wild Pitches 48 Balks 6 Hits Batters 25 Wild Pitches <td>ERA 5.08 Games 143 Complete Games 3 Shutouts 2 Saves 23 Innings 1,242.0 Hits 1,390 Runs 782 Earned Runs 701 Home Runs 132 Walks 542 Strikeouts 885 Hit Batters 54 Wild Pitches 67 Balks 11 2001 ERA 4.14 Complete Games 3 Shutouts 7 Saves 36 Innings 1,275.0 Hits 1,275.0 Hits 1,275.0 Hits 1,212 Runs 634 Earned Runs 131 Walks 506 Strikeouts 1,046 Hit Batters 45 Wild Pitches 54 Balks 4 2002 ERA 3.50 Games 142 Complete Games 4 Strikeouts 1,046 Hit Batters 54 Balks 4 2002 ERA 3.50 Games 142 Complete Games 4 Shutouts 12 Saves 35 Innings 1,2412 Hits 1,229 Runs 562 Runs 562 Runs 562 Runs 562 Runs 142 Complete Games 4 Shutouts 12 Saves 35 Innings 1,2412 Runs 562 Runs 762 Runs</td> <td>ERA. 4.32 Games. 143 Complete Games. 2 Shutouts 11 Saves. 30 Innings. 1,255.1 Hits. 1,294 Runs. 654 Earned Runs. 96 Walks. 518 Strikeouts. 950 Hit Batters. 47 Wiid Pitches. 57 Balks. 5 2007 ERA. 3.65 Games. 141 Complete Games. 2 Shutouts. 13 Saves. 32 Innings. 1,229 Hits. 1,193 Runs. 554 Earned Runs. 95 Walks. 504 Strikeouts. 900 Hit Batters. 47 Wiid Pitches. 57 Balks. 5</td> <td>ERA. 4.41 Games</td> <td>ERA</td>	ERA 5.08 Games 143 Complete Games 3 Shutouts 2 Saves 23 Innings 1,242.0 Hits 1,390 Runs 782 Earned Runs 701 Home Runs 132 Walks 542 Strikeouts 885 Hit Batters 54 Wild Pitches 67 Balks 11 2001 ERA 4.14 Complete Games 3 Shutouts 7 Saves 36 Innings 1,275.0 Hits 1,275.0 Hits 1,275.0 Hits 1,212 Runs 634 Earned Runs 131 Walks 506 Strikeouts 1,046 Hit Batters 45 Wild Pitches 54 Balks 4 2002 ERA 3.50 Games 142 Complete Games 4 Strikeouts 1,046 Hit Batters 54 Balks 4 2002 ERA 3.50 Games 142 Complete Games 4 Shutouts 12 Saves 35 Innings 1,2412 Hits 1,229 Runs 562 Runs 562 Runs 562 Runs 562 Runs 142 Complete Games 4 Shutouts 12 Saves 35 Innings 1,2412 Runs 562 Runs 762 Runs	ERA. 4.32 Games. 143 Complete Games. 2 Shutouts 11 Saves. 30 Innings. 1,255.1 Hits. 1,294 Runs. 654 Earned Runs. 96 Walks. 518 Strikeouts. 950 Hit Batters. 47 Wiid Pitches. 57 Balks. 5 2007 ERA. 3.65 Games. 141 Complete Games. 2 Shutouts. 13 Saves. 32 Innings. 1,229 Hits. 1,193 Runs. 554 Earned Runs. 95 Walks. 504 Strikeouts. 900 Hit Batters. 47 Wiid Pitches. 57 Balks. 5	ERA. 4.41 Games	ERA
ERA 3.55 Games 141 Complete Games 8 Shutouts 12 Saves 46 Inlings 1,273.2 Hits 1,222 Runs 583 Earned Runs 503 Home Runs 97 Walks 466 Strikeouts 981 Hit Batters 21 Wild Pitches 46 Balks 6 1995 ERA 3.46 Games 141 Complete Games 4 Shutouts 14 Saves 41 Innings 1,247.2 Hits 1,126 Runs 545 Earned Runs 480 Home Runs 67 Walks 466 Strikeouts 898 Hit Batters 25 Wild Pitches 48 Balks 6 1996 <td>ERA 5.08 Games 143 Complete Games 3 Shutouts 2 Saves 23 Innings 1,242.0 Hits 1,390 Runs 782 Earned Runs 701 Home Runs 132 Walks 542 Strikeouts 885 Hit Batters 54 Wild Pitches 67 Balks 111 2001 ERA 4.14 Games 144 Complete Games 3 Shutouts 7 Saves 36 Innings 1,275.0 Hits 1,212 Runs 634 Earned Runs 113 Walks 540 Earned Runs 113 Walks 540 Earned Runs 113 Walks 550 Strikeouts 1,046 Hit Batters 45 Wild Pitches 54 Balks 506 Strikeouts 1,046 Hit Batters 45 Wild Pitches 54 Balks 506 Strikeouts 1,046 Hit Batters 45 Wild Pitches 54 Balks 506 Strikeouts 1,046 Hit Batters 45 Wild Pitches 54 Balks 506 Strikeouts 1,046 Hit Batters 45 Wild Pitches 54 Balks 506 Strikeouts 1,046 Hit Batters 45 Wild Pitches 54 Balks 506 Strikeouts 1,046 Hit Batters 45 Wild Pitches 54 Balks 506 Strikeouts 1,046 Hit Batters 45 Wild Pitches 54 Balks 506 Strikeouts 12 Saves 35 Innings 1,241.2 Hits 1,229 Runs 562 Earned Runs 483 Home Runs 97 Walks 403 Strikeouts 950</td> <td>ERA. 4.32 Games. 143 Complete Games. 2 Shutouts 11 Saves. 30 Innings. 1,255.1 Hits. 1,294 Runs. 654 Earned Runs. 602 Home Runs. 96 Walks. 518 Strikeouts. 950 Hit Batters. 47 Wild Pitches. 57 Balks. 55 2007 ERA. 3.65 Games. 141 Complete Games. 2 Shutouts. 13 Saves. 32 Innings. 1,229 Hits. 1,193 Runs. 554 Earned Runs. 498 Home Runs. 95 Walks. 504 Strikeouts. 980 Hit Batters. 498 Home Runs. 95 Walks. 504 Strikeouts. 980 Hit Batters. 980 Hit Batters. 46 Balks. 9 2008 ERA. 4.63 Games. 141 Complete Games. 141 Complete Games. 99 Walks. 504 Hit Batters. 53 Wild Pitches. 46 Balks. 9 2008 ERA. 4.63 Games. 141 Complete Games. 15 Saves. 32 Innings. 1,232.1 Hits. 1,294 Runs. 672 Earned Runs. 99 Walks. 567 Strikeouts. 90 Walks. 567</td> <td>ERA. 4.41 Games</td> <td>ERA 3.78 Games 139 Complete Games 3 Shutouts 14 Saves 30 Innings 1,195.2 Hits 1,109 Runs 565 Earned Runs 502 Home Runs 89 Walks 467 Strikeouts 1,174 Hit Batters 56 Wild Pitches 98 Balks 8 2019 ERA 4.29 Games 139 Complete Games 0 Shutouts 5 Saves 35 Innings 1,218.0 Hits 1,195 Runs 641 Earned Runs 580 Home Runs 99 Walks 449 Strikeouts 1,203 Hit Batters 72 Wild Pitches 98 Saves 35 Innings 1,218.0 Hits 1,95 Runs 641 Earned Runs 580 Home Runs 134 Walks 449 Strikeouts 1,203 Hit Batters 72 Wild Pitches 62 Balks 9 2021 ERA 3.72 Games 129 Complete Games 129 Complete Games 3 Shutouts 9 Saves 315 Innings 1,218.0 Hits 1,195 Runs 641 Earned Runs 580 Hit Batters 72 Wild Pitches 62 Balks 9</td>	ERA 5.08 Games 143 Complete Games 3 Shutouts 2 Saves 23 Innings 1,242.0 Hits 1,390 Runs 782 Earned Runs 701 Home Runs 132 Walks 542 Strikeouts 885 Hit Batters 54 Wild Pitches 67 Balks 111 2001 ERA 4.14 Games 144 Complete Games 3 Shutouts 7 Saves 36 Innings 1,275.0 Hits 1,212 Runs 634 Earned Runs 113 Walks 540 Earned Runs 113 Walks 540 Earned Runs 113 Walks 550 Strikeouts 1,046 Hit Batters 45 Wild Pitches 54 Balks 506 Strikeouts 1,046 Hit Batters 45 Wild Pitches 54 Balks 506 Strikeouts 1,046 Hit Batters 45 Wild Pitches 54 Balks 506 Strikeouts 1,046 Hit Batters 45 Wild Pitches 54 Balks 506 Strikeouts 1,046 Hit Batters 45 Wild Pitches 54 Balks 506 Strikeouts 1,046 Hit Batters 45 Wild Pitches 54 Balks 506 Strikeouts 1,046 Hit Batters 45 Wild Pitches 54 Balks 506 Strikeouts 1,046 Hit Batters 45 Wild Pitches 54 Balks 506 Strikeouts 12 Saves 35 Innings 1,241.2 Hits 1,229 Runs 562 Earned Runs 483 Home Runs 97 Walks 403 Strikeouts 950	ERA. 4.32 Games. 143 Complete Games. 2 Shutouts 11 Saves. 30 Innings. 1,255.1 Hits. 1,294 Runs. 654 Earned Runs. 602 Home Runs. 96 Walks. 518 Strikeouts. 950 Hit Batters. 47 Wild Pitches. 57 Balks. 55 2007 ERA. 3.65 Games. 141 Complete Games. 2 Shutouts. 13 Saves. 32 Innings. 1,229 Hits. 1,193 Runs. 554 Earned Runs. 498 Home Runs. 95 Walks. 504 Strikeouts. 980 Hit Batters. 498 Home Runs. 95 Walks. 504 Strikeouts. 980 Hit Batters. 980 Hit Batters. 46 Balks. 9 2008 ERA. 4.63 Games. 141 Complete Games. 141 Complete Games. 99 Walks. 504 Hit Batters. 53 Wild Pitches. 46 Balks. 9 2008 ERA. 4.63 Games. 141 Complete Games. 15 Saves. 32 Innings. 1,232.1 Hits. 1,294 Runs. 672 Earned Runs. 99 Walks. 567 Strikeouts. 90 Walks. 567	ERA. 4.41 Games	ERA 3.78 Games 139 Complete Games 3 Shutouts 14 Saves 30 Innings 1,195.2 Hits 1,109 Runs 565 Earned Runs 502 Home Runs 89 Walks 467 Strikeouts 1,174 Hit Batters 56 Wild Pitches 98 Balks 8 2019 ERA 4.29 Games 139 Complete Games 0 Shutouts 5 Saves 35 Innings 1,218.0 Hits 1,195 Runs 641 Earned Runs 580 Home Runs 99 Walks 449 Strikeouts 1,203 Hit Batters 72 Wild Pitches 98 Saves 35 Innings 1,218.0 Hits 1,95 Runs 641 Earned Runs 580 Home Runs 134 Walks 449 Strikeouts 1,203 Hit Batters 72 Wild Pitches 62 Balks 9 2021 ERA 3.72 Games 129 Complete Games 129 Complete Games 3 Shutouts 9 Saves 315 Innings 1,218.0 Hits 1,195 Runs 641 Earned Runs 580 Hit Batters 72 Wild Pitches 62 Balks 9
ERA 3.55 Games 141 Complete Games 8 Shutouts 12 Saves 46 Ininings 1,273.2 Hits 1,222 Runs 583 Earned Runs 503 Home Runs 97 Walks 466 Strikeouts 981 Hit Batters 21 Wild Pitches 46 Balks 6 1995 ERA 3.46 Games 141 Complete Games 4 Shutouts 14 Saves 41 Innings 1,247.2 Hits 1,126 Runs 67 Walks 466 Strikeouts 898 Hit Batters 25 Wild Pitches 48 Balks 6 1996 ERA 417 Games 141	ERA 5.08 Games 143 Complete Games 3 Shutouts 2 Saves 23 Innings 1,242.0 Hits 1,390 Runs 782 Earned Runs 701 Home Runs 132 Walks 542 Strikeouts 885 Hit Batters 54 Wild Pitches 67 Balks 11 2001 ERA 4.14 Games 144 Complete Games 3 Shutouts 7 Saves 36 Innings 1,275.0 Hits 1,212 Runs 634 Earned Runs 158 Hit Batters 45 Wild Pitches 634 Lorgie 634 Lorgie 634 Earned Runs 587 Home Runs 113 Walks 506 Strikeouts 1,046 Hit Batters 45 Wild Pitches 54 Balks 4 2002 ERA 3.50 Games 142 Complete Games 4 Shutouts 12 Saves 35 Innings 1,241:2 Hits 1,229 Runs 644 Shutouts 12 Saves 35 Innings 1,241:2 Hits 1,229 Runs 562 Earned Runs 564 Earned Runs 566 Earned Runs 483 Home Runs 566	ERA	ERA. 4.41 Games	ERA 3.78 Games 139 Complete Games 3 Shutouts 14 Saves 30 Innings 1,195.2 Hits 1,109 Runs 665 Earned Runs 89 Walks 467 Strikeouts 1,17 Hit Batters 56 Wild Pitches 98 Balks 8 2019 ERA 4.29 Games 139 Complete Games 0 Shutouts 5,11 Saves 35 Innings 1,1218.0 Hits 1,195 Runs 641 Earned Runs 134 Walks 449 Strikeouts 1,203 Hit Batters 72 Wild Pitches 62 Balks 99 2021 ERA 3,72 Games 129 Complete Games 7 Strikeouts 1,203 Hit Batters 72 Wild Pitches 62 Balks 99 2021 ERA 3,72 Games 129 Complete Games 3 Shutouts 1,203 Hit Batters 72 Uild Pitches 62 Balks 99 2021 ERA 3,72 Games 129 Complete Games 3 Shutouts 9 Saves 31 Innings 1,111 Little 1,100 Hits 950 Runs 504 Runs 564 Hits 950 Runs 504 Runs 564 Hits 950 Runs 504 Runs 564
ERA 3.55 Games 141 Complete Games 8 Shutouts 12 Saves 46 Inlings 1,273.2 Hits 1,222 Runs 583 Earned Runs 503 Home Runs 97 Walks 466 Strikeouts 981 Hit Batters 21 Wild Pitches 46 Balks 6 1995 ERA 3.46 Games 141 Complete Games 4 Shutouts 14 Saves 41 Innings 1,247.2 Hits 1,126 Runs 545 Earned Runs 480 Home Runs 67 Walks 466 Strikeouts 898 Hit Batters 25 Wild Pitches 48 Balks 6 1996 <td>ERA 5.08 Games 143 Complete Games 3 Shutouts 2 Saves 23 Innings 1,242.0 Hits 1,390 Runs 782 Earned Runs 701 Home Runs 132 Walks 542 Strikeouts 885 Hit Batters 54 Wild Pitches 67 Balks 111 2001 ERA 4.14 Games 144 Complete Games 3 Shutouts 7 Saves 36 Innings 1,275.0 Hits 1,212 Runs 634 Earned Runs 113 Walks 540 Earned Runs 113 Walks 540 Earned Runs 113 Walks 550 Strikeouts 1,046 Hit Batters 45 Wild Pitches 54 Balks 506 Strikeouts 1,046 Hit Batters 45 Wild Pitches 54 Balks 506 Strikeouts 1,046 Hit Batters 45 Wild Pitches 54 Balks 506 Strikeouts 1,046 Hit Batters 45 Wild Pitches 54 Balks 506 Strikeouts 1,046 Hit Batters 45 Wild Pitches 54 Balks 506 Strikeouts 1,046 Hit Batters 45 Wild Pitches 54 Balks 506 Strikeouts 1,046 Hit Batters 45 Wild Pitches 54 Balks 506 Strikeouts 1,046 Hit Batters 45 Wild Pitches 54 Balks 506 Strikeouts 12 Saves 35 Innings 1,241.2 Hits 1,229 Runs 562 Earned Runs 483 Home Runs 97 Walks 403 Strikeouts 950</td> <td>ERA. 4.32 Games. 143 Complete Games. 2 Shutouts 11 Saves. 30 Innings. 1,255.1 Hits. 1,294 Runs. 654 Earned Runs. 602 Home Runs. 96 Walks. 518 Strikeouts. 950 Hit Batters. 47 Wild Pitches. 57 Balks. 55 2007 ERA. 3.65 Games. 141 Complete Games. 2 Shutouts. 13 Saves. 32 Innings. 1,229 Hits. 1,193 Runs. 554 Earned Runs. 498 Home Runs. 95 Walks. 504 Strikeouts. 980 Hit Batters. 498 Home Runs. 95 Walks. 504 Strikeouts. 980 Hit Batters. 980 Hit Batters. 46 Balks. 9 2008 ERA. 4.63 Games. 141 Complete Games. 141 Complete Games. 99 Walks. 504 Hit Batters. 53 Wild Pitches. 46 Balks. 9 2008 ERA. 4.63 Games. 141 Complete Games. 15 Saves. 32 Innings. 1,232.1 Hits. 1,294 Runs. 672 Earned Runs. 99 Walks. 567 Strikeouts. 90 Walks. 567</td> <td>ERA. 4.41 Games</td> <td>ERA 3.78 Games 139 Complete Games 3 Shutouts 14 Saves 30 Innings 1,195.2 Hits 1,109 Runs 565 Earned Runs 502 Home Runs 89 Walks 467 Strikeouts 1,174 Hit Batters 56 Wild Pitches 98 Balks 8 2019 ERA 4.29 Games 139 Complete Games 0 Shutouts 5 Saves 35 Innings 1,218.0 Hits 1,195 Runs 641 Earned Runs 580 Home Runs 99 Walks 449 Strikeouts 1,203 Hit Batters 72 Wild Pitches 98 Saves 35 Innings 1,218.0 Hits 1,95 Runs 641 Earned Runs 580 Home Runs 134 Walks 449 Strikeouts 1,203 Hit Batters 72 Wild Pitches 62 Balks 9 2021 ERA 3.72 Games 129 Complete Games 129 Complete Games 3 Shutouts 9 Saves 315 Innings 1,218.0 Hits 1,195 Runs 641 Earned Runs 580 Hit Batters 72 Wild Pitches 62 Balks 9</td>	ERA 5.08 Games 143 Complete Games 3 Shutouts 2 Saves 23 Innings 1,242.0 Hits 1,390 Runs 782 Earned Runs 701 Home Runs 132 Walks 542 Strikeouts 885 Hit Batters 54 Wild Pitches 67 Balks 111 2001 ERA 4.14 Games 144 Complete Games 3 Shutouts 7 Saves 36 Innings 1,275.0 Hits 1,212 Runs 634 Earned Runs 113 Walks 540 Earned Runs 113 Walks 540 Earned Runs 113 Walks 550 Strikeouts 1,046 Hit Batters 45 Wild Pitches 54 Balks 506 Strikeouts 1,046 Hit Batters 45 Wild Pitches 54 Balks 506 Strikeouts 1,046 Hit Batters 45 Wild Pitches 54 Balks 506 Strikeouts 1,046 Hit Batters 45 Wild Pitches 54 Balks 506 Strikeouts 1,046 Hit Batters 45 Wild Pitches 54 Balks 506 Strikeouts 1,046 Hit Batters 45 Wild Pitches 54 Balks 506 Strikeouts 1,046 Hit Batters 45 Wild Pitches 54 Balks 506 Strikeouts 1,046 Hit Batters 45 Wild Pitches 54 Balks 506 Strikeouts 12 Saves 35 Innings 1,241.2 Hits 1,229 Runs 562 Earned Runs 483 Home Runs 97 Walks 403 Strikeouts 950	ERA. 4.32 Games. 143 Complete Games. 2 Shutouts 11 Saves. 30 Innings. 1,255.1 Hits. 1,294 Runs. 654 Earned Runs. 602 Home Runs. 96 Walks. 518 Strikeouts. 950 Hit Batters. 47 Wild Pitches. 57 Balks. 55 2007 ERA. 3.65 Games. 141 Complete Games. 2 Shutouts. 13 Saves. 32 Innings. 1,229 Hits. 1,193 Runs. 554 Earned Runs. 498 Home Runs. 95 Walks. 504 Strikeouts. 980 Hit Batters. 498 Home Runs. 95 Walks. 504 Strikeouts. 980 Hit Batters. 980 Hit Batters. 46 Balks. 9 2008 ERA. 4.63 Games. 141 Complete Games. 141 Complete Games. 99 Walks. 504 Hit Batters. 53 Wild Pitches. 46 Balks. 9 2008 ERA. 4.63 Games. 141 Complete Games. 15 Saves. 32 Innings. 1,232.1 Hits. 1,294 Runs. 672 Earned Runs. 99 Walks. 567 Strikeouts. 90 Walks. 567	ERA. 4.41 Games	ERA 3.78 Games 139 Complete Games 3 Shutouts 14 Saves 30 Innings 1,195.2 Hits 1,109 Runs 565 Earned Runs 502 Home Runs 89 Walks 467 Strikeouts 1,174 Hit Batters 56 Wild Pitches 98 Balks 8 2019 ERA 4.29 Games 139 Complete Games 0 Shutouts 5 Saves 35 Innings 1,218.0 Hits 1,195 Runs 641 Earned Runs 580 Home Runs 99 Walks 449 Strikeouts 1,203 Hit Batters 72 Wild Pitches 98 Saves 35 Innings 1,218.0 Hits 1,95 Runs 641 Earned Runs 580 Home Runs 134 Walks 449 Strikeouts 1,203 Hit Batters 72 Wild Pitches 62 Balks 9 2021 ERA 3.72 Games 129 Complete Games 129 Complete Games 3 Shutouts 9 Saves 315 Innings 1,218.0 Hits 1,195 Runs 641 Earned Runs 580 Hit Batters 72 Wild Pitches 62 Balks 9
ERA 3.55 Games 141 Complete Games 8 Shutouts 12 Saves 46 Inlings 1,273.2 Hits 1,222 Runs 503 Home Runs 97 Walks 466 Strikeouts 981 Hit Batters 21 Wild Pitches 46 Balks 6 ERA Substance 4 Hits 1,126 Runs 545 Earned Runs 480 Home Runs 67 Walks 466 Strikeouts 88 Hit Batters 25 Wild Pitches <td>ERA 5.08 Games 143 Complete Games 3 Shutouts 2 Saves 23 Innings 1,242.0 Hits 1,390 Runs 782 Earned Runs 701 Home Runs 132 Walks 542 Strikeouts 885 Hit Batters 54 Wild Pitches 67 Balks 11 2001 ERA 4.14 Complete Games 3 Shutouts 7 Saves 36 Innings 1,275.0 Hits 1,212 Runs 634 Earned Runs 158 Hit Batters 54 Wild Pitches 67 Balks 11 2001 ERA 4.14 Complete Games 3 Shutouts 7 Saves 36 Innings 1,275.0 Hits 1,212 Runs 634 Earned Runs 587 Home Runs 113 Walks 506 Strikeouts 1,046 Hit Batters 45 Wild Pitches 54 Balks 4 2002 ERA 3.50 Games 142 Complete Games 4 Shutouts 12 Saves 35 Innings 1,241.2 Hits 1,229 Runs 562 Earned Runs 483 Home Runs 493 Runs 562 Earned Runs 562 Earned Runs 12 Saves 35 Innings 1,241.2 Hits 1,229 Runs 562 Earned Runs 483 Home Runs 97 Walks 560 Hit Batters 463 Hit Batters 950 Hit Batters 950 Hit Batters 950 Hit Batters 950 Hit Batters 960 Hit Batters 960</td> <td>ERA. 4.32 Games. 143 Complete Games. 2 Shutouts 11 Saves. 30 Innings. 1,255.1 Hits. 1,294 Runs. 654 Earned Runs. 96 Walks. 518 Strikeouts. 950 Hit Batters. 47 Wild Pitches. 57 Balks. 55 2007 ERA. 3.65 Games. 141 Complete Games. 2 Shutouts 13 Saves. 32 Innings. 1,229 Hits. 1,193 Runs. 554 Earned Runs. 96 Walks. 554 Balks. 55 2007 ERA. 3.65 Games. 141 Complete Games. 2 Shutouts. 13 Saves. 32 Innings. 1,229 Hits. 1,193 Runs. 554 Earned Runs. 95 Walks. 504 Strikeouts. 980 Hit Batters. 53 Wild Pitches. 56 Balks. 9 2008 ERA. 4,63 Games. 141 Complete Games. 1 Shutouts. 10 Saves. 32 Innings. 1,232 Hits. 1,294 Hits. 1,294 Runs. 67 ERA. 63 Games. 141 Complete Games. 1 Shutouts. 10 Saves. 32 Innings. 1,232.1 Hits. 1,294 Runs. 677 Earned Runs. 597 Home Runs. 90 Walks. 567 Strikeouts. 1054 Hit Batters. 58</td> <td>ERA. 4.41 Games</td> <td>ERA 3.78 Games 139 Complete Games 3 Shutouts 14 Saves 30 Innings 1,195.2 Hits 1,109 Runs 665 Earned Runs 89 Walks 467 Strikeouts 1,17 Hit Batters 56 Wild Pitches 98 Balks 8 2019 ERA 4.29 Games 139 Complete Games 0 Shutouts 1,17 Hit Batters 56 Wild Pitches 98 Balks 8 2019 ERA 4.29 Games 139 Complete Games 139 Complete Games 14 Shutouts 1,195 Runs 641 Earned Runs 641 Earned Runs 580 Home Runs 134 Walks 449 Strikeouts 1,203 Hit Batters 72 Wild Pitches 62 Balks 99 2021 ERA 3.72 Games 129 Complete Games 3 Shutouts 9 Saves 35 Innings 1,218.0 Hit satters 72 Uld Pitches 62 Balks 99 2021 ERA 3.72 Games 129 Complete Games 3 Shutouts 9 Saves 31 Innings 1,1112.0 Hit 950 Runs 504 Earned Runs 640 Home Runs 460 Home Runs 430 Runs 504 Earned Runs 144 Walks 439 Strikeouts 9 Saves 31 Innings 1,1112.0 Hit 5 950 Runs 504 Earned Runs 124 Walks 439 Strikeouts 1,191 Hit Batters 441</td>	ERA 5.08 Games 143 Complete Games 3 Shutouts 2 Saves 23 Innings 1,242.0 Hits 1,390 Runs 782 Earned Runs 701 Home Runs 132 Walks 542 Strikeouts 885 Hit Batters 54 Wild Pitches 67 Balks 11 2001 ERA 4.14 Complete Games 3 Shutouts 7 Saves 36 Innings 1,275.0 Hits 1,212 Runs 634 Earned Runs 158 Hit Batters 54 Wild Pitches 67 Balks 11 2001 ERA 4.14 Complete Games 3 Shutouts 7 Saves 36 Innings 1,275.0 Hits 1,212 Runs 634 Earned Runs 587 Home Runs 113 Walks 506 Strikeouts 1,046 Hit Batters 45 Wild Pitches 54 Balks 4 2002 ERA 3.50 Games 142 Complete Games 4 Shutouts 12 Saves 35 Innings 1,241.2 Hits 1,229 Runs 562 Earned Runs 483 Home Runs 493 Runs 562 Earned Runs 562 Earned Runs 12 Saves 35 Innings 1,241.2 Hits 1,229 Runs 562 Earned Runs 483 Home Runs 97 Walks 560 Hit Batters 463 Hit Batters 950 Hit Batters 950 Hit Batters 950 Hit Batters 950 Hit Batters 960	ERA. 4.32 Games. 143 Complete Games. 2 Shutouts 11 Saves. 30 Innings. 1,255.1 Hits. 1,294 Runs. 654 Earned Runs. 96 Walks. 518 Strikeouts. 950 Hit Batters. 47 Wild Pitches. 57 Balks. 55 2007 ERA. 3.65 Games. 141 Complete Games. 2 Shutouts 13 Saves. 32 Innings. 1,229 Hits. 1,193 Runs. 554 Earned Runs. 96 Walks. 554 Balks. 55 2007 ERA. 3.65 Games. 141 Complete Games. 2 Shutouts. 13 Saves. 32 Innings. 1,229 Hits. 1,193 Runs. 554 Earned Runs. 95 Walks. 504 Strikeouts. 980 Hit Batters. 53 Wild Pitches. 56 Balks. 9 2008 ERA. 4,63 Games. 141 Complete Games. 1 Shutouts. 10 Saves. 32 Innings. 1,232 Hits. 1,294 Hits. 1,294 Runs. 67 ERA. 63 Games. 141 Complete Games. 1 Shutouts. 10 Saves. 32 Innings. 1,232.1 Hits. 1,294 Runs. 677 Earned Runs. 597 Home Runs. 90 Walks. 567 Strikeouts. 1054 Hit Batters. 58	ERA. 4.41 Games	ERA 3.78 Games 139 Complete Games 3 Shutouts 14 Saves 30 Innings 1,195.2 Hits 1,109 Runs 665 Earned Runs 89 Walks 467 Strikeouts 1,17 Hit Batters 56 Wild Pitches 98 Balks 8 2019 ERA 4.29 Games 139 Complete Games 0 Shutouts 1,17 Hit Batters 56 Wild Pitches 98 Balks 8 2019 ERA 4.29 Games 139 Complete Games 139 Complete Games 14 Shutouts 1,195 Runs 641 Earned Runs 641 Earned Runs 580 Home Runs 134 Walks 449 Strikeouts 1,203 Hit Batters 72 Wild Pitches 62 Balks 99 2021 ERA 3.72 Games 129 Complete Games 3 Shutouts 9 Saves 35 Innings 1,218.0 Hit satters 72 Uld Pitches 62 Balks 99 2021 ERA 3.72 Games 129 Complete Games 3 Shutouts 9 Saves 31 Innings 1,1112.0 Hit 950 Runs 504 Earned Runs 640 Home Runs 460 Home Runs 430 Runs 504 Earned Runs 144 Walks 439 Strikeouts 9 Saves 31 Innings 1,1112.0 Hit 5 950 Runs 504 Earned Runs 124 Walks 439 Strikeouts 1,191 Hit Batters 441

YEAR-BY-YEAR TEAM FIELDING STATS 1966 2014 2002 Putouts 3,833 Putouts 3,558 Putouts 3,725 Putouts 3,725 Putouts 3,698 Assists 1,423 Assists 1,468 Assists 1,556 Assists 1,462 Assists 1,319 Errors 110 Passed Balls 19 Double Plays 130 Double Plays 128 Double Plays 148 Double Plays 107 Double Plays 135 Fielding Percent...... .973 Fielding Percent...... .977 Fielding Percent...... .974 Fielding Percent...... .976 Fielding Percent979 1967 1979 1991 2003 2015 Putouts 3,673 Putouts 3,605 Putouts 3,831 Putouts 3,711 Putouts 3,816 Passed Balls...... 24 Passed Balls..... 18 Passed Balls..... 11 Passed Balls..... 11 Passed Balls......9 Double Plays 109 Double Plays 115 Double Plays 161 Double Plays 137 Double Plays 152 Fielding Percent...... .973 Fielding Percent...... .976 Fielding Percent...... .973 Fielding Percent979 Fielding Percent...... .976 1968 1980 1992 2004 2016 Putouts 3,762 Putouts 3,585 Putouts 3,738 Putouts 3,597 Putouts 3,761 Passed Balls...... 17 Passed Balls...... 16 Passed Balls......20 Passed Balls...... 9 Double Plays 141 Fielding Percent...... .966 Double Plays 120 Fielding Percent...... 975 Double Plays 134 Fielding Percent...... .981 Double Plays 160 Fielding Percent981 1981 1993 1969 2005 2017 Putouts 3,431 Putouts 3,706 Putouts 3,764 Assists 1,422 Assists 1,515 Assists 1.436 Errors...... 172 Errors...... 157 Errors...... 164 Errors...... 130 Errors......102 Passed Balls..... 13 Passed Balls..... 11 Passed Balls......25 Passed Balls..... 9 Passed Balls..... Double Plays 107 Fielding Percent..... .980 1982 2018 1970 1994 2006 Putouts 3,596 Assists 1,438 Errors 138 Errors...... 152 Errors...... 141 Errors...... 112 Errors......94 Passed Balls...... 8 Double Plays 144 Passed Balls......14 Passed Balls..... 22 Passed Balls.....14 Double Plays 134 Double Plays 130 Fielding Percent...... .978 Fielding Percent...... .973 Fielding Percent...... .974 Fielding Percent981 2007 1971 1983 1995 2019 Putouts 3,569 Putouts 3,530 Putouts 3,743 Putouts 3,687 Putouts 3,654 Assists 1,404 Assists 1,407 Assists 1,549 Assists 1,355 Assists 1,235 Double Plays 138 Double Plays 122 Double Plays 134 Fielding Percent...... .967 Fielding Percent.........976 Fielding Percent...... .975 Fielding Percent981 Fielding Percent978 1972 1984 1996 2008 2021 Putouts 3,454 Putouts 3,514 Putouts 3,587 Putouts 3,679 Putouts 3,336 Assists 1,378 Assists 1,470 Assists 1,301 Assists 1,377 Assists 1,161 Errors 80 Passed Balls 13 Double Plays 130 Double Plays 120 Fielding Percent...... .972 Fielding Percent...... .973 Fielding Percent...... .969 Fielding Percent976 Fielding Percent983 2009 Putouts 3,531 Putouts 3,673 Putouts 3,702 Putouts 3,810 Assists 1,413 Assists 1,567 Assists 1,509 Assists 1,392 Errors...... 138 Errors...... 132 Passed Balls......15 Passed Balls..... Double Plays 130 Double Plays 142 Double Plays Double Plays 138 Fielding Percent...... .970 Fielding Percent...... .973 Fielding Percent...... .974 Fielding Percent975 1974 1998 2010 Putouts 3,489 Putouts 3,559 Putouts 3,741 Putouts 3,679 Assists 1,393 Assists 1,449 Errors......141 Passed Balls..... 10 Passed Balls...... 17 Passed Balls...... 12 Passed Balls......23 Double Plays 112 Double Plays 125 Double Plays 130 Fielding Percent...... .976 Fielding Percent...... .974 Fielding Percent976 1999 1975 1987 2011 Putouts 3,388 Putouts 3,597 Putouts 3,696 Putouts 3,791 Assists 1,267 Assists 1,541 Assists 1,322 Assists 1,257 Passed Balls..... 16 Passed Balls...... 16 Double Plays 128 Fielding Percent...... .975 Double Plays 113 Fielding Percent...... .967 Double Plays 116 Fielding Percent...... .979 Double Plays 112 Fielding Percent975 1976 **2000** Putouts 3,726 1988 Putouts 3,558 Putouts 3,583 Passed Balls 8 Double Plays 154 Fielding Percent 976 Passed Balls...... 15 Passed Balls...... 12 Passed Balls.....19 1977 1989 2001 2013 Putouts 3,825 Putouts 3,593 Putouts 3,733 Assists 1,545 Assists 1,461 Assists 1,442 145

OPENING DAY LINEUPS April 10, 1987 Kelly Heath LF Paul Runge 3B April 13, 1973 April 22, 1966 April 16, 1980 April 7, 1994 Chico Ruiz 2B Rowland Office . . . CF Jim Wessinger..... 3B Glenn Hubbard 2B Larry Whisenton ... RF Jarvis Brown CF Mike Mordecai SS Amado Samuel SS Ethan Blackaby RF Mike Mordecai So Beau Allred RF Jose Oliva 3B Luis Lopez 1B Troy Hughes LF Eddie Perez C Ramon Caraballo DH Paul Runge 3B Darryl Motley CF Dave Griffin 1B John Rabb DH Mike Brown RF Mike Fischlin SS Stan Clibura C Bill Cowan CF Jim Beauchamp 1B Andre Thornton 3B Jack Pierce 1B Shaun Fitzmaurice . . DH Larry Wnisenton RF Jerry Keller DH Terry Harper CF Ken Smith 18 Rufino Linares LF Bruce Benedict C Rafael Ramirez SS Tommie Aaron LF Billy Southworth 3B John Fuller..... RF Guy Rose. LF Leo Foster. SS Bob Didier C Mary Breeding 2B Ed Sadowski C Dick Kelley P L 3-2 vs. Rochester Stan Cliburn. C Jeff Blauser 2B Cliff Speck P Jose Olmeda 2B Max Leon..... L 6-3 vs. Pawtucket Tony Brizzolara L 6-0 vs. Toledo Mike Birkbeck W 7-1 vs. Toledo L 14-7 vs. Syracuse April 27, 1967 April 19, 1974 April 10, 1981 April 7, 1988 April 6, 1995 Angel Hermoso 2B Mike Lum RF Bob Beall 1B Oscar Brown CF Brett Butler.... CF Matt Sinatro... C Larry Whisenton ... LF Greg Tubbs CF Jeff Blauser SS Kevin O'Connor.... LF Jose Olmeda 2B Jeff Blauser . SS Jeff Wetherby LF Ron Gant . 28 Lonnie Smith DH Dave Justice RF Dave Griffin . 1B Alex Smith . 3B John Mizerock . C Marty Clary . P Vince Ferguson CF Dave Nicholson LF John Fuller. LF Wayne Nordhagen. . . RF Jose Munoz 3B Darren Reed RF Mike Twardoski 1B Jerry Keller ... DH Ken Smith . . . 1B Craig Landis . . . RF George Kopacz Ed Pacheco..... SS Francisco Cabrera ... DH Marv Breeding 3B Steve Hammond 3B John Orton. C Bobby Moore CF John Hoffman C Paul Runge ... SS Chico Ruiz ... 2B Larry McWilliams ... P Ed Giovanola..... Marty Clary P L 5-3 vs. Pawtucket Rod Nichols L 10-4 @ Toledo W 7-0 @ Columbus April 20, 1968 April 11, 1975 April 13, 1982 April 5, 1989 April 5, 1996 Bob Beall RF Wayne Nordhagen. . . LF Albert Hall CF Paul Runge 2B Barry Jones LF Chris Shaddy . . . SS Mark Lemke . . . 2B Damon Hollins CF Tony Graffanino . . . 2B Robert Smith 3B Paul Runge 2b Gerald Perry 1B Terry Harper RF Bob Porter DH Leo Vargas LF Mike Colbern C Paul Zuvella SS Paul Faceby 3B Chuck Harrison 1B Adrian Garrett 3B Reggie Sanders.... 1B Brian Asselstine.... CF German Rivera 3B Jermaine Dye RF Dave Nicholson RF Jim Breazeale C Ed Whited DH Dave Justice RF Omar Garcia 1B Aldo Pecorilli DH Junior Moore 3B Jeff Geach 2B Dale Soderholm . . . SS Drew Denson..... Bobby Moore 1B Pablo Martinez. SS Joe Ayrault. C Brad Woodall P Terry Blocker CF John Mizerock C Domingo Figueroa.... P Brook Jacoby..... 3B John IVIIZG. Marty Clary F W 3-1 @ Columbus L 13-2 vs. Syracuse Ken Dayley P L 4-2 @ Columbus L 4-1 vs. Columbus April 20, 1969 April 16, 1976 Oscar Brown CF Frank Obregon . . . SS Mike Page RF Mike de la Hoz . . . 3B April 12, 1983 April 7, 1990 April 3, 1997 Bob Beall 1B Brian Asselstine . . . CF Albert Hall CF Gerald Perry 1B Marty Malloy 2B Ed Giovanola S Damon Hollins . . . CF Greg Tubbs LF Tommy Hinzo 2B Ed Whited 3B Geronimo Berroa .RF Francisco Cabrera 1B Brad Komminsk Brad Konfillinisk. L.F. Larry Whisenton RF Brook Jacoby. 3B Leo Vargas DH Paul Runge 2B Matt Sinatro. C Paul Zuvella. SS Bob Walk. P Tommy Gregg RF Randall Simon 1B Hal Breeden. 1B Jack Damaska . . . 2B Wes Helms 3B Brad Tyler LF Fausto Tejero C Brian Hunter ... DH Greg Olson ... C Dennis Hood ... CF Dave Adlesh C Adrian Garrett LF Chico Ruiz 2B Jimmy Collins LF Paul Doyle P L 4-2 vs. Syracuse Pat Rockett SS Frank LaCorte P Ken Dowell SS Rusty Richards . . . P Brad Woodall.... W 17-1 vs. Syracuse L 9-5 @ Scranton/WB L 10-4 vs. Toledo L 4-3 vs. Columbus April 17, 1970 April 15, 1977 April 10, 1984 Milt Thompson..... CF Dusty Baker RF Oscar Brown CF Bob Beall 1B Chico Ruiz 2B April 10, 1991 April 9, 1998 April 10, 1991 Rioo Rossy SS John Alva 2B Mike Bell 1B Brian Hunter LF Tracy Woodson 3B Andy Tomberlin CF Glenn Wilson DH Kelly Mann C Mike Warner CF Marty Malloy 2B Damon Hollins RF Chico Ruiz 2B Jimmy Collins RF Jeff Geach LF Jim Breazeale DH Dale Murphy C Barry Bonnell CF Jerry Maddox 3B Poch Belloir SS Tom Hayes 3B Darrell Evans 3B Jim Breazeale 1B Larry Whisenton . . . DH Brad Komminsk LF Randall Simon 1B Gene Schall LF Wes Helms 3B Ray Holbert SS Shaun Fitzmaurice... LF Jack Crist. 2B Buddy Booker C Frank Obregon SS Rufino Linares RF Ken Smith 1B Paul Zuvella SS Roger LaFrancois . . C Julio Navarro P L 2-1 vs. Toledo Kelly Mann. C Mike Loggins RF Randy Kramer . . . P Rob Belloir...... SS Fausto Tejero C Chico Ruiz 2B Tony Brizzolara P L 10-0 @ Columbus Al Autry P L 5-1 vs. Toledo Paul Byrd..... P L 7-3 vs. Charlotte L 5-3 @ Columbus April 17, 1971 April 14, 1978 April 9, 1992 Bobby Moore RF Sean Ross CF Jeff Manto 3B Boi Rodriguez DH April 11, 1985 Milt Thompson..... CF Randy Johnson..... 3B Guy Rose. . . . CF Oscar Brown RF Eddie Miller CF Rob Belloir SS April 8, 1999 Lonell Roberts CF Marty Malloy 3E Tommie Aaron 3B Darrell Evans LF Mike Macha DH Larry Whisenton . . . LF 3B Brad Tyler DH Gene Schall 1B Jim Breazeale 1B Jerry Maddox..... 3B Glenn Hubbard 2B Van Kelly 2B Francisco Cabrera.....C George Lombard LF Hank Small 1B Bruce Benedict C Fred Velazquez Steve Sisco 2B Gabe Whatley . . . RF Mark DeRosa . . . SS Pascual Matos . . . C Ryan Klesko 1B Keith Mitchell LF Leo Foster SS Jim Arline..... RF Larry McWilliams.... P Vinny Castilla..... SS Keith Smith 2B Gary Neibauer Carlos Rios SS W 5-3 vs. Toledo Larry Owen C Steve Shields. . . . P W 3-2 vs. Rochester Armando Revnoso Micah Bowie L 2-1 @ Durham L 9-1 @ Syracuse W 10-1 vs. Columbus April 11, 1979 Eddie Miller ... CF Chico Ruiz ... 28 Larry Whisenton ... LF Hank Small ... 18 Terry Harper ... RF Jerry Maddox ... 38 Jim Arline ... DH Larry Owen ... C Pat Rockett ... SS April 11, 1986 April 8, 1993 April 6, 2000 Albert Hall CF Paul Zuvella SS Ramon Caraballo. 2B George Lombard . . . LF Steve Sisco 2B Tim Unroe RF Brian Hunter 1B Tony Tarasco. RF Paul Zuvella. SS Gerald Perry 1B Brad Komminsk 3B Doc Estes LF Paul Runge 2B John Rabb DH Lee Graham RF Chipper Jones SS Ryan Klesko 1B Melvin Nieves LF 1B

Larry Owen C

W 12-2 vs. Rochester

Steve Shields. . .

Wes Helms 3B Mark DeRosa. SS

Tyrone Pendergrass . . CF

Pascual Matos......

L 5-2 vs. Indianapolis

Javy Lopez C Mike Kelly CF

Jose Oliva 3B Mike Birkbeck P

Pat Rockett SS Tony Brizzolara P

L 3-2 vs. Toledo (11 in.)

Bob Didier

L 5-4 vs. Toledo (10 .)

Leo Foster SS

Rick Kester P

April 5, 2001	April 8, 2005	April 9, 2009	April 5, 2013	April 6, 2017
Pedro Swann LF	Esix Snead CF	Gregor Blanco CF	Jose ConstanzaLF	Ozzie Albies 2B
Mark DeRosa SS	Jason Bourgeois 2B	Diory Hernandez SS	Tyler PastornickySS	Johan Camargo SS
Mike Robertson RF	John Barnes RF	Brandon Jones LF	Joey Terdoslavich RF	Mel Rojas Jr RF
Chan Perry 1B	James Jurries DH	Barbaro Canizares 1B	Ernesto Mejia 1B	Matt Tuiasosopo 1B
Howard Battle DH	Andy Marte 3B	Brooks Conrad 2B	Blake DeWitt 2B	Rio Ruiz 3B
Marcus Giles 2B	Carlos Mendez 1B	Joe Borchard DH	Todd CunninghamCF	Adam Brett Walker LF
Jesse Levis C	Bill McCarthy LF	Van Pope 3B	Joe Leonard3B	Blake Lalli C
Jesse Garcia 3B	Brayan Pena C	J.C. Boscan C	Jordan Parraz DH	Kyle Kubitza DH
Michael Carter CF	Tony Pena SS	Reid Gorecki RF	Matt Pagnozzi C	Xavier Avery CF
Damian Moss P	Kyle Davies P	Tommy Hanson P	Sean GilmartinP	Aaron Blair P
L 1-0 @ Durham	W 5-4 @ Buffalo	W 9-1 @ Charlotte	W 5-4 vs. Charlotte	L 10-8 vs. Durham
April 4, 2002	April 6, 2006	April 8, 2010	April 3, 2014	April 6, 2018
Damon Hollins CF	Caesar Crespo CF	Gregor Blanco CF	Jose Constanza LF	Danny Santana CF
Ramon Castro SS	Bryan Pena C	Matt YoungLF	Todd Cunningham CF	Ronald Acuna JrLF
Matt Franco DH	James Jurries 2B	Joe Thurston 2B	Joey Terdoslavich RF	Jaff Decker DH
Ozzie Timmons RF	Bill McCarthy LF	Barbaro Canizares DH	Ernesto Meija 1B	Carlos Franco 1B
Tim Unroe 1B	Scott Thorman DH	Freddie Freeman 1B	Tommy La Stella 2B	Dustin Peterson RF
Travis Wilson LF	David Kelton RF	Brent Clevlen RF	Edward Salcedo 3B	Rio Ruiz3B
Mike Hessman3B	Wes Timmons 3B	Brandon Hicks SS	Mark Hamilton DH	Sean Kazmar Jr SS
Steve Torrealba C	Jonathan Schuerholz 2B	Clint Sammons C	Christian Bethancourt C	Rob Brantly C
Chris Petersen2B	Tony Pena SS	Wes Timmons 3B	Tyler Greene SS	Christian Colon 2B
Doug Linton P	Anthony Lerew P	James Parr P	Gavin Floyd P	Mike Soroka P
W 5-3 vs. Durham	W 5-4 @ Buffalo	W 8-6 vs. Charlotte	L 7-6 @ Durham	W 3-1 @ Norfolk
April 3, 2003	April 9, 2007	A		4 11 4 0040
April 3, 2003	April 3, 2007	April 7, 2011	April 9, 2015	April 4, 2019
Donzell McDonaldCF	Willie Harris LF	April 7, 2011 Jordan Schafer CF	April 9, 2015 Todd CunninghamCF	Rafael Ortega CF
Donzell McDonaldCF Jesse Garcia SS Wilson Betemit3B	Willie Harris LF	Jordan Schafer CF Jose Constanza LF Willie Cabrera RF	Todd CunninghamCF Jose Peraza 2B Eury Perez RF	Rafael Ortega CF Andres Blanco 2B Austin Riley 3B
Donzell McDonald CF Jesse Garcia SS Wilson Betemit 3B Mike Hessman 1B	Willie Harris LF Martin Prado 2B Yunel Escobar SS Doug Clark DH	Jordan Schafer	Todd Cunningham CF Jose Peraza 2B Eury Perez RF Pedro Ciriaco 3B	Rafael Ortega
Donzell McDonald CF Jesse Garcia SS Wilson Betemit 3B Mike Hessman 1B Johnny Estrada C	Willie Harris LF Martin Prado 2B Yunel Escobar SS Doug Clark DH T.J. Bohn RF	Jordan Schafer CF Jose Constanza LF Willie Cabrera RF Ed Lucas	Todd Cunningham CF Jose Peraza 2B Eury Perez RF Pedro Ciriaco 3B Cedric Hunter DH	Rafael Ortega CF Andres Blanco 2B Austin Riley 3B Adam Duvall LF Alex Jackson C
Donzell McDonald CF Jesse Garcia SS Wilson Betemit 3B Mike Hessman 1B Johnny Estrada C Travis Wilson DH	Willie Harris LF Martin Prado 2B Yunel Escobar SS Doug Clark DH T.J. Bohn RF Barbaro Canizares 1B	Jordan Schafer CF Jose Constanza LF Willie Cabrera RF Ed Lucas SS Diory Hernandez . 2B Joe Mather 1B	Todd Cunningham CF Jose Peraza 2B Eury Perez RF Pedro Ciriaco 3B Cedric Hunter DH Joe Benson LF	Rafael Ortega CF Andres Blanco 2B Austin Riley 3B Adam Duvall LF Alex Jackson C Pedro Florimon DH
Donzell McDonald CF Jesse Garcia SS Wilson Betemit 3B Mike Hessman 1B Johnny Estrada C Travis Wilson DH Damon Hollins RF	Willie Harris LF Martin Prado 2B Yunel Escobar SS Doug Clark DH T.J. Bohn RF Barbaro Canizares 1B Corky Miller C	Jordan Schafer	Todd Cunningham CF Jose Peraza. 2B Eury Perez RF Pedro Ciriaco. 3B Cedric Hunter DH Joe Benson LF Elmer Reyes SS	Rafael Örtega CF Andres Blanco 2B Austin Riley 3B Adam Duvall LF Alex Jackson C Pedro Florimon DH Ryan LaMarre RF
Donzell McDonald CF Jesse Garcia SS Wilson Betemit 3B Mike Hessman 1B Johnny Estrada C Travis Wilson DH Damon Hollins RF Nick Green 2B	Willie Harris LF Martin Prado 2B Yunel Escobar SS Doug Clark DH T.J. Bohn	Jordan Schafer CF Jose Constanza LF Willie Cabrera RF Ed Lucas SS Diory Hemandez 2B Joe Mather 1B Mauro Gomez DH Shawn Bowman 3B	Todd Cunningham .CF Jose Peraza. .2B Eury Perez. .RF Pedro Ciriaco. .3B Cedric Hunter .DH Joe Benson .LF Elmer Reyes .SS Sean Kazmar Jr. .1B	Rafael Örtega CF Andres Blanco 2B Austin Riley 3B Adam Duvall LF Alex Jackson C Pedro Florimon DH Ryan LaMarre RF Sean Kazmar Jr 1B
Donzell McDonald .CF Jesse Garcia SS Wilson Betemit 3B Mike Hessman 1B Johnny Estrada C Travis Wilson DH Damon Hollins RF Nick Green 2B Stubby Clapp LF	Willie Harris LF Martin Prado 2B Yunel Escobar SS Doug Clark DH T.J. Bohn RF Barbaro Canizares 1B Corky Miller C Gregor Blanco CF Wes Timmons 3B	Jordan Schafer CF Jose Constanza LF Willie Caborera RF Ed Lucas SS Diory Hermandez 2B Joe Mather 1B Mauro Gomez DH Shawn Bowman 3B Wilkin Castillo C	Todd Cunningham CF Jose Peraza 2B Eury Perez RF Pedro Ciriaco 3B Cedric Hunter DH Joe Benson LF Elmer Reyes SS Sean Kazmar Jr 1B Braeden Schlehuber C	Rafael Örtega CF Andres Blanco 2B Austin Riley 3B Adam Duvall LF Alex Jackson C Pedro Florimon DH Ryan LalMarre RF Sean Kazmar Jr 1B Luis Marte SS
Donzell McDonald CF Jesse Garcia SS Wilson Betemit .3B Mike Hessman .1B Johnny Estrada C C Travis Wilson DH Damon Hollins RF Nick Green 2B Stubby Clapp LF Ryan Glynn P	Willie Harris LF Martin Prado 2B Yunel Escobar	Jordan Schafer	Todd Cunningham CF Jose Peraza 2B Eury Perez RF Pedro Ciriaco 3B Cedric Hunter DH Joe Benson LF Elmer Reyes SS Sean Kazmar Jr 1B Braeden Schlehuber C Mike Foltynewicz P	Rafael Örtega CF Andres Blanco 2B Austin Riley 3B Adam Duvall LF Alex Jackson C Pedro Florimon DH Ryan LaMarre RF Sean Kazmar Jr 1B Luis Marte SS Mike Foltynewicz P
Donzell McDonald .CF Jesse Garcia SS Wilson Betemit 3B Mike Hessman 1B Johnny Estrada C Travis Wilson DH Damon Hollins RF Nick Green 2B Stubby Clapp LF	Willie Harris LF Martin Prado 2B Yunel Escobar SS Doug Clark DH T.J. Bohn RF Barbaro Canizares 1B Corky Miller C Gregor Blanco CF Wes Timmons 3B	Jordan Schafer CF Jose Constanza LF Willie Caborera RF Ed Lucas SS Diory Hermandez 2B Joe Mather 1B Mauro Gomez DH Shawn Bowman 3B Wilkin Castillo C	Todd Cunningham CF Jose Peraza 2B Eury Perez RF Pedro Ciriaco 3B Cedric Hunter DH Joe Benson LF Elmer Reyes SS Sean Kazmar Jr 1B Braeden Schlehuber C	Rafael Örtega CF Andres Blanco 2B Austin Riley 3B Adam Duvall LF Alex Jackson C Pedro Florimon DH Ryan LalMarre RF Sean Kazmar Jr 1B Luis Marte SS
Donzell McDonald	Willie Harris LF Martin Prado 2B Yunel Escobar	Jordan Schafer	Todd Cunningham CF Jose Peraza 2B Eury Perez RF Pedro Ciriaco 3B Cedric Hunter DH Joe Benson LF Elmer Reyes SS Sean Kazmar Jr 1B Braeden Schlehuber C Mike Foltynewicz P L 1-0 vs. Durham April 7, 2016	Rafael Ortega
Donzell McDonald	Willie Harris LF Martin Prado	Jordan Schafer CF Jose Constanza LF Willie Cabrera RF Ed Lucas SS Diory Hernandez 2B Joe Mather 1B Mauro Gomez DH Shawn Bowman 3B Wilkin Castillo C Rodrigo Lopez P W 2-1 vs. Durham April 5, 2012 Luis Durango CF	Todd Cunningham CF Jose Peraza 2B Eury Perez RF Pedro Ciriaco 3B Cedric Hunter DH Joe Benson LF Elmer Reyes SS Sean Kazmar Jr 1B Braeden Schlehuber C Mike Foltynewicz P L 1-0 vs. Durham April 7, 2016 Mallex Smith CF	Rafael Örtega CF Andres Blanco 2B Austin Riley 3B Adam Duvall LF Alex Jackson C Pedro Florimon DH Ryan LaMarre RF Sean Kazmar Jr 1B Luis Marte SS Mike Foltynewicz P W 3-11 vs. Noriolk May 4, 2021 Drew Waters CF
Donzell McDonald	Willie Harris LF Martin Prado	Jordan Schafer CF Jose Constanza LF Willie Cabrera RF Ed Lucas SS Diory Hemandez 2B Joe Mather 1B Mauro Gomez DH Shawn Bowman 3B Wilkin Castillo C Rodrigo Lopez P W 2-1 vs. Durham April 5, 2012 Luis Durango CF Jordan Parraz RF	Todd Cunningham	Rafael Ortega
Donzell McDonald	Willie Harris LF	Jordan Schafer CF Jose Constanza LF Willie Cabrera RF Ed Lucas SS Diory Hemandez 2B Joe Mather 1B Mauro Gomez DH Shawn Bowman 3B Wilkin Castillo C Rodrigo Lopez P W 2-1 vs. Durham April 5, 2012 Luis Durango CF Jordan Parraz RF Stefan Gartrell LF	Todd CunninghamCF Jose Peraza2B Eury Perez	Rafael Ortega
Donzell McDonald	Willie Harris LF Martin Prado	Jordan Schafer	Todd Cunningham CF Jose Peraza 2B Eury Perez RF Pedro Ciriaco 3B Cedric Hunter DH Joe Benson LF Elmer Reyes SS Sean Kazmar Jr 1B Braeden Schlehuber CF Mike Foltynewicz P L 1-0 vs. Durham April 7, 2016 Mallex Smith CF Daniel Castro SS Reid Brignac 2B Tyler Moore DH	Rafael Ortega
Donzell McDonaldCF Jesse Garcia	Willie Harris LF	Jordan Schafer CF Jose Constanza LF Willie Cabrera RF Ed Lucas SS Diory Hemandez 2B Joe Mather 1B Mauro Gomez DH Shawn Bowman 3B Wilkin Castillo C Rodrigo Lopez P W 2-1 vs. Durham April 5, 2012 Luis Durango CF Jordan Parraz RF Stefan Gartrell LF Ernesto Mejia 1B Joey Terdoslavich 3B	Todd CunninghamCF Jose Peraza2B Eury PerezRF Pedro Ciriaco3B Cedric HunterDH Joe BensonLF Elmer ReyesSS Sean Kazmar Jr1B Braeden SchlehuberC Mike FoltynewiczP L 1-0 vs. Durham April 7, 2016 Mallex SmithCF Daniel CastroSS Reid Brignac2B Tyler MooreDH Matt TuiasosopoLF	Rafael Ortega
Donzell McDonald CF Jesse Garcia SS Wilson Betemit. 3B Mike Hessman. 1B Johnny Estrada C Travis Wilson. DH Damon Hollins. RF Nick Green. 2B Stubby Clapp. LF Ryan Glynn. P L 7-6 @ Charlotte April 8, 2004 Ryan Langerhans CF Jorge Velandia. SS Ryan Jackson. 1B Damon Hollins. RF Wilson Betemit. 3B Joe DePastino. C	Willie Harris LF	Jordan Schafer CF Jose Constanza LF Willie Cabrera RF Ed Lucas SS Diory Hernandez 2B Joe Mather 1B Mauro Gomez DH Shawn Bowman 3B Wilkin Castillo C Rodrigo Lopez P W 2-1 vs. Durham April 5, 2012 Luis Durango CF Jordan Parraz RF Stefan Gartrell LF Ernesto Mejia 1B Joey Terdoslavich 3B Christian Marrero DH	Todd Cunningham	Rafael Ortega
Donzell McDonaldCF Jesse Garcia	Willie Harris LF	Jordan Schafer	Todd Cunningham	Rafael Ortega
Donzell McDonald	Willie Harris LF	Jordan Schafer	Todd Cunningham	Rafael Ortega
Donzell McDonald	Willie Harris LF Martin Prado	Jordan Schafer CF Jose Constanza LF Willie Cabrera RF Ed Lucas SS Diory Hemandez 2B Joe Mather 1B Mauro Gomez DH Shawn Bowman 3B Wilkin Castillo C Rodrigo Lopez P W 2-1 vs. Durham April 5, 2012 Luis Durango CF Jordan Parraz RF Stefan Gartrell LF Ernesto Mejia 1B Joey Terdoslavich 3B Christian Marrero DH Josh Wilson 2B Greg Paiml SS J.C. Boscan C	Todd Cunningham	Rafael Ortega
Donzell McDonald	Willie Harris LF	Jordan Schafer	Todd CunninghamCF Jose Peraza2B Eury Perez	Rafael Ortega
Donzell McDonald	Willie Harris LF Martin Prado	Jordan Schafer CF Jose Constanza LF Willie Cabrera RF Ed Lucas SS Diory Hemandez 2B Joe Mather 1B Mauro Gomez DH Shawn Bowman 3B Wilkin Castillo C Rodrigo Lopez P W 2-1 vs. Durham April 5, 2012 Luis Durango CF Jordan Parraz RF Stefan Gartrell LF Ernesto Mejia 1B Joey Terdoslavich 3B Christian Marrero DH Josh Wilson 2B Greg Paiml SS J.C. Boscan C	Todd Cunningham	Rafael Ortega

IME RICHMOND & GWINNETT ROSTER



Aardsma, David (15) Aaron, Tommie (66-67, 71-72) Abbott, Kurt (01) Abreu, Juan (11) Abreu, Winston (00) Acker, Jim (81) Acosta, Manny (06-09) Acuna Jr., Ronald (17-18) Adams, Lane (17-18) Adlesh, Dave (69) Aguilar, Ray (03-04) Akins, Sidney (88) Alba, Gibson (90-91) Albers, Andrew (17) Alberts, Butch (80) Albies, Ozzie (16-17) Alcarez, Luis (80) Alexander, Roger (75, 77-79) Alicea, Edwin (88-89) Allard, Kolby (18-19) Allen, Hank (71) Allred, Beau (94) Almanza, Armando (04) Almanzer, Carlos (06) Almonte, Abraham (21) Almonte, Hector (05) Alomar, Sandy (66) Alva, John (90-91) Alvarez, Dario (16) Alvarez, Jose (81-83, 86-88, 95) Amaral, Rich (00) Anderson, Ian (19, 21) Anderson, Josh (08, 10) Anderson, Larry (79) Angelini, Norm (76-77) Arano, Victor (21) Arcia, Orlando (21)

Arlich, Don (68-69) Arline, Jim (78-79) Armas, Tony (09) Arnold, Derrick (08) Arnold, Jamie (98) Aro, Jonathan (19) Arrigo, Gerry (71) Arteaga, Josh (05) Asencio, Jairo (09, 11) Asselstine, Brian (75-77, 79) Atkins, Mitch (14) Autry, Al (76-77) Avery, Steve (90, 00) Avery, Xavier (17-18) Avilan, Luis (14) Avala, Luis (13) Aybar, Erick (16)

Aybar, Willy (06)

Ayrault, Joe (96-97)

Baerlocher, Ryan (07) Baker, Brad (06) Baker, Dusty (69-71) Bales, Lee (66) Baller, Jay (93) Banuelos, Manny (15-16) Barber, Steve (70) Bark, Brian (92-95) Barker, Brandon (15) Barkett, Andy (00, 05) Barnes, John (05) Barnowski, Ed (68) Barreda, Manny (17) Barry, Kevin (04-07) Barry, Rich (72) Barton, Brian (09) Basner, Ryan (05-08) Bass, Jayson (99) Bates, Del (67-68) Batista, Miguel (12) Battle, Howard (99, 01) Bautista, Danny (97) Bautista, Jose (18) Beachy, Brandon (10-11, 13) Beall, Bob (74-77, 79-80) Beard, Dave (86) Beard, Mike (71-73, 75-76) Beasley, Raymond (98, 00-02) Beato, Pedro (14)

Beauchamp, Jim (66-67) Beauchamp, Kash (88-89) Bechtold, George (69) Beckham, Gordon (16) Bedrosian, Steve (81) Behenna, Rick (83) Beimel, Joe (13) Belisle, Matt (03) Bell, Chad (18) Bell. Mike (91) Bell, Terry (88-89) Belliard Rafael (98) Belloir, Rob (75-78) Beltre, Esteban (96) Benbow, Lou (96) Benedict, Bruce (78, 80) Bennett, Jeff (07, 09) Bennett, Paul (08) Benson, Joe (15) Bernard, Miguel (05) Bernero, Adam (05) Berroa, Geronimo (90) Betemit, Wilson (02-04) Bethancourt, Christian (14-15)

Biddle, Jesse (18-19, 21) Bigbie, Larry (07) Birkbeck, Mike (93-94) Bisenius, Joe (13) Blackaby, Ethan (66) Blair, Aaron (16-18) Blair, Dirk (95) Blanco, Andres (19) Blanco, Gregor (06-07, 09-10)

Blanks, Larvell (73-74) Blasingame, Wade (66) Blauser, Jeff (87-88) Blefary, Curt (73) Blocker, Terry (88-89) Bockhorn, Glen (82) Boever, Joe (87-88) Boggs, Brandon (13-14) Boggs, Mitchell (15) Boggs, Tommy

(78-79, 82-83) Bohn, T.J. (07) Bolivar, Luis (10) Bong, Jung Keun (03) Bonifacio, Emilio (16) Bonnell, Barry (76-77) Booker, Buddy (69-70) Borbon, Pedro (93-94, 98) Borchard, Joe (08-09) Boris, Paul (84) Borkovich, Walter (19) Borowski, Joe (96-97) Boscan, J.C. (02-05, 09-12) Boscan, Wilfredo (16) Bourgeois, Jason (05) Bourjos, Peter (18) Bowie Micah (99) Bowman, Ernie (68) Bowman, Shawn (11) Boyer, Blaine (07) Bradford, Chasen (21) Bradford, Larry (77-79, 84) Bradley, Jed (16) Bragg, Darren (02) Brantly, Rob (18)

Branyan, Russell (04) Breazeale, Jim (70-71, 73-77) Breeden, Hal (69-70) Breeding, Marv (66-67) Briggs, Anthony (98) Brigham, Jake (15) Brignac, Reid (16) Britton, Jim A. (66-67) Britton. Jimmy (71, 73) Brizzolara, Tony (78-85) Broadway, Michael (10) Brock, Chris (95-97) Brooks, Antone (99) Brooks, Frank (05) Brothers, Rex (17-18) Brow, Scott (97) Brower, Jim (05) Brown, Jarvis (94) Brown, Jeff (95) Brown, Mike (87) Brown, Oscar (69-72, 74) Brownlie, Bobby (09) Bruce, Bob (67) Brugman, Jaycob (21)

Buchter, Ryan (12-14)

Buckley, Travis (98) Bueno, Francisley (07-09) Bullard, Jason (98) Bullock, Billy (11-12) Burawa, Danny (15-16) Burgos, Enrique (17) Burke, Chris (09) Burlingame, Dennis (93) Burnett, Sean (16) Burrows, Thomas (19, 21) Burrus, Josh (05) Bush, Paul (06-07) Butler, Adam (98-99) Butler, Brett (81-82) Byrd, Paul (97-98, 04)

Cabrera, Francisco

Cabrera, Mauricio (17)

Cabrera, Willie (10-11)

(89-92, 95)

Cador, Roger (77)

Calais, Ian (00)

Calzado Napoleon (04) Camargo, Johan (17-19, 21) Cambero, Alberto (68) Camp, Rick (76, 79) Campbell, Dave (77) Campillo, Jorge (08-09) Canizares, Barbaro (07-10) Cann, Stu (72) Cannizzaro, Chris (66) Canellan Jose (04) Capra, Buzz (76) Caraballo, Ramon (92-94) Carden, Jay (68) Carle, Shane (18-19) Carlyle, Buddy (07-09, 12) Carlyle, Kenny (97-98) Carpenter, David (13-14) Carpenter, David L. (15) Carrasco D.I (12) Carrera, Ezequiel (18) Carrithers, Alden (13) Carroll, Clay (67) Carter, Chris (11) Carter, Michael (01) Cary, Chuck (87-88) Casarotti, Rich (91) Casteel, Ryan (21) Castiglione, Bob (68-70) Castilla, Vinny (91-92) Castillo, Frank (03) Castillo, Tony (90-91) Castillo, Wilkin (11) Castro, Daniel (15-16) Castro, Ramon (01-03) Cather, Michael (97-99) Cedeno, Juan (13) Ceneda Jose (00) Cervenka, Hunter (15) Chacin, Jhoulys (16) Champion, Bill (76) Chance, Bob (69) Chapman, Jave (11-12) Chapman, Kevin (17) Charlton, Norm (98) Chavez, Jesse (21) Cheadle, Dave (74, 76) Chen, Bruce (98-00) Chiffer, Floyd (86-87) Childers, Jason (05) Childers, Matt (05) Childress, Chip (87) Christopher, Joe (66) Cicterna, Joe (66, 68-69) Ciriaco, Pedro (15) Clapp, Stubby (03) Clark, Dera (94) Clark, Doug (07) Clark, Terry (94) Clary, Marty (85-89) Clay, David (84-85) Cleto, Maikel (16) Clevlen, Brent (10) Cliburn, Stan (87) Click, Paul (73) Cline, Ty (66) Cloninger, Tony (72) Clontz, Brad (94, 97) Closter, AI (74-75) Clouse, Corbin (18-19)

Coffman, Kevin (88, 92, 95)

Colbern, Mike (82)

Colina, Alvin (09) Collins, Don (76-79) Collins, Jimmy (76-77) Collmenter, Josh (17) Colon, Christian (18) Colon, Roman (04-05, 13) Colver, Steve (07) Conrad, Brooks (09) Constanza, Jose (11-14) Contreras, William (21) Corcoran, Tim (13) Cordier, Erik (10-12) Cormier, Lance (06-07) Cormier, Rheal (07) Cornely, John (15) Cortes, David (98-99) Cowan, Billy (66) Cowley, Joe (81-83) Cox, Bobby (67) Cox. Darron (96) Crabbe, Bruce (90-91) Creasy, Jason (19) Crespo, Caesar (06) Crist, Jack (68-71) Cruz. Enrique (08) Cruz, Rafael (09) Cruz, Rhiner (17) Cuevas, John (92) Cullen, Jack (69-70) Cumberland, Chris (01) Cummings, Mike (75) Cunnane, Will (03-04) Cunniff, Brandon (15-16) Cunningham, Todd (13-15) Curry, Steve (81-82, 85-86) Curtis, Daniel (04-06) Czarnik, Chris (90)

Cole, Tim (82)

U

D'Acquisto, John (82) D'Allessandro, Sal (87) d'Arnaud, Chase (16) d'Arnaud, Travis (21) Damaska, Jack (69-71) Davey, Mike (77-78) Davidson, Ted (68) Davidson, Tucker (19, 21) Davies, Kyle (04-07) Davis, John (91) Davis, Trench (87) Davis, Vic (66) Dawley, Joe (99, 01-03) Dayley, Ken (81-84) Dayton, Grant (19) De La Cruz, Jasseel (21) De La Cruz, Joel (16-17) de la Hoz, Mike (68-69) De Paula, Rafael (19) Deak Brian (92) Dean, Kevin (89) Decker, Jaff (18) Dedmon, Jeff (83-85) Dedrick, Jim (98) Dehart, Casey (05) Deitz, Tim (89) Delgado, Randall (11-12) DeLome, Collin (12) Demeritte Travis (19 21) Denson, Drew (89-90) DePastino, Joe (04) DeRosa, Mark (99-02) DeSalvo, Matt (08) Dettmer, John (96) Devine, Adrian (73-74) Devine, Joey (05-07) Dewey, Todd (88) DeWitt, Blake (13) Diamond, Scott (10) Diaz, Carlos (81-82) Diaz, Matt (08, 10) Didier, Bob (70-73, 76) DiLauro, Jack (71) Dillon, Russ (72) Dirks, Caleb (17) Dishman, Richard (00) Dowell Ken (90) Doyle, Paul (69) Doyle, Terry (14) Dozier, Tom (88) Drew, Tim (04)

Duda, Lucas (19)

Dukes, Tom (66)

Duliba, Bob (70-71)

Dunbar, Tommy (88-89) Dunn, Michael (10) Duran, Carlos (05-06) Durango, Luis (12) Duvall, Adam (19) Dye, Jermaine (95-96) Dyer, Mike (97)

Earley, Arnold (66) Easterly, Jamie (74-76, 79) Eave, Gary (88-89) Ebert, Derrin (98-00) Eden. Mike (76-77) Edge Butch (80) Edwards Jr., Carl (21) Egan, Pat (13) Eichelberger, Juan (85-88) Eichhorn, Mark (89) Elder, Bryce (21) Elliott, Donnie (93) Ellis, Chris (16) Emiliano, Jamie (03) Ennis, John (03) Ervin, Phillip (21) Esasky, Nick (92) Escobar, Yunel (07, 10) Espino, Juan (88) Estes. Doc (85-86) Estrada, Johnny (03) Evans, Darrell (69-71) Evans, Lee (03-04) Eveland, Dana (15) Evert, Brett (04)

Farmer, Bryan (89) Farrell, Dick (70) Fasano, Sal (08) Feial, Brady (15) Ferguson, Vince (66-68) Fesh, Sean (04) Field, Greg (80, 82-83) Fields, Bruce (91) Figueroa, Dom (72, 75, 77) Finlay, Andy (67) Fiore, Mike (73) Fiorentino, Jeff (11) Fischlin Mike (87-88) Fisher, Brian (84) Fisher, Carlos (14-15) Fitzgerald, Jason (03) Fitzmaurice, Shaun (69-73) Flaa, Jay (21) Flach, Jason (00) Flaherty, Ryan (18) Flande, Yohan (11-13) Florimon, Pedro (19) Flowers, Tyler (16, 18) Floyd, Gavin (14) Foltynewicz, Mike (15-16, 19) Ford, Wenty (73-74) Fore, Chuck (82-83) Foreman, Greg (74) Foster, John (02, 05) Foster, Leo (71-73) Fox Chad (96-97) Frachiseur, Zach (00) Franco, Carlos (17-18) Franco, Enderson (17-18) Franco, Iker (05, 07) Franco, Julio (07) Franco, Maikel (21) Franco, Matt (02) Franklin, Wayne (06) Freeman Freddie (10, 13, 15, 17) Freeman, Jimmy (72-75) Freeman, Marvin (90, 93) Freeman, Sam (17-18) Freitas, David (17) French, Jim (71) Friday, Brian (12) Fried, Max (17-18) Fuller, John (72-74) Funk, Frank (66-67) Fussell, Chris (03)

<u>G</u>

Galasso, Bob (84) Gallagher, Al (74-75) Gamble, Jerome (08-09) Gant, John (16) Gant Ron (88-89) Garcia, Adonis (15-17) Garcia, Damaso (87) Garcia, Freddy (13) Garcia, Jesse (01-04) Garcia, Omar (96) Garnell, Gene (67) Garr, Ralph (69-70) Garrett, Adrian (66-69) Garrido, Gil (66-68. 73) Gartrell, Stefan (11-13) Gaston, Cito (68) Gatewood, Aubrey (70) Gattis, Evan (13-14) Gausman, Kevin (19) Gawer, Matt (00) Gaylor, Stephen (16-17) Geach, Jeff (75-77) Gearrin, Cory (10-13) Giardina, Sal (17-19) Gibson, Derrick (05) Gibson, James "Hoot" (82) Gilbreath, Rod (73-74) Giles, Marcus (01-02) Gilkey, Bernard (01) Gilmartin, Sean (12-13) Giovanola, Ed (94-97) Glaus, Troy (10) Glavine, Mike (01) Glavine, Tom (86-87, 09) Glynn, Ryan (03-04) Gnacinski, Paul (86) Gohara, Luiz (17-18) Goins, Ryan (21) Golson, Greg (13) Gomez, Mariano (09-10) Gomez Mauro (11) Gomez, Pat (90-92) Gonder, Jesse (68) Gonzalez, Mike (08) Gore, Terrance (21) Gorecki, Reid (08-09) Gosselin, Phil (13-14, 18) Gotay, Ruben (08, 11-12) Gourieux, Dave (70-73) Graffanino, Tony (95-96) Graham, Lee (85-86) Granger, Jeff (00) Grant, Mark (91) Green, Nick (01, 03-04) Greene, Charlie (01) Greene, Shane (21) Greene, Tommy (88-90) Greene, Tyler (13-14) Gregg, Tommy (91-92, 97) Greisinger, Seth (05) Griffin, Dave (87-88) Griffith, Derrell (67) Grijak, Kevin (95-96) Grubb, John (88) Gryboski, Kevin (02) Grzenda, Joe (74) Guerrero, Inocencio (85, 87) Guinn Skin (67-68) Gulliver, Glenn (85) Gunderson, Kevin (09)

H

Gustafson, Tim (10)

Haas, Bill (66) Halama John (09) Hale, David (13) Hall, Albert (82-83, 85-86) Halla, Ryan (00) Hamilton, Mark (14) Hammond, Chris (01) Hammond, Steve (80, 82) Hampton, Mlke (05, 08) Hancock, Bill (66) Hanson, Tommy (09, 12) Hanel, Marcus (98) Hanna, Preston (75-77) Hardin, Jim (72) Hardy, Rowdy (11) Harper, Terry (78-82, 84) Harrell, Lucas (16) Harrilchak, Cory (12) Harris, Reggie (00) Harris Willie (07) Harrison, Chuck (68)

Harrison, Jordan (19) Harrison, Tom (95-00) Hartgraves, Dean (96-97) Hatcher, Jon (87) Hayes, Tom (84) Heath, Deunte (09) Heath, Kelly (86-87) Heath, Lee (94) Heierle, Tom (68) Helms, Wes (97-98, 00, 11) Henry, Dwayne (89-90) Hensley, Chuck (87) Heredia, Guillermo (21) Hermann, Ed (68) Hermoso, Angel (67) Hernandez, Buddy

(03-05, 07) Hernandez, David (17) Hernandez, Daysbel (21) Hernandez, Diory (08-11) Hernandez, Luis (06) Hernandez, Moises (07) Hernandez, Roberto M. (03) Hernandez, Roberto (16) Hernstein, John (66) Herrera, Alex (05) Hessman, Mike (02-04) Heyward, Jason (09, 11, 13) Hicks, Brandon (10-11) Hill, Garry (68-70) Hinzo, Tommy (90) Hippauf, Herb (66) Hodge, Ed (86) Hodges, Trey (02, 04-05, 07) Hoekstra, Kurt (19) Hoffman, John (67-68) Holbert, Ray (98) Holifield, Rick (98) Hollins, Damon

Hollins, Damon (96-98, 01-04) Holman, Dale (86-87) Holman, Shawn (91, 93) Hold, J.C. (07-10) Hood, Dennis (90) Hoover, J.J. (11) Horacek, Mitch (21) Horn, Jeff (00) Hostetler, Mike

(93-94, 96-97) House, Pat (66) House, Tom (67-72) Houston, Tyler (93-95) Howard, Larry (73-74) Howard, Ryan (17) Howard, Steve (92) Hovt. James (14) Hriniak, Walt (67) Hubbard, Glenn (78-80) Hubbard, Mike (00, 03) Huber, Jon (09) Hudek, John (99) Hudson, Tim (09, 12) Hughes, Dusty (12-13) Hughes, Troy (94) Hunter, Brian

(90-91, 93, 00) Hunter, Cedric (15) Hursh, Jason (15-18) Hyams, Levi (16) Hyde, Lee (07, 10)

1

Iglesias, Mike (99) Inciarte, Ender (16, 19, 21) Infante, Alexis (90) Infante, Omar (08-09, 16) Ingle, Randy (86)

.1

Jackson, Alex (18-19, 21) Jackson, Luke (17-18) Jackson, Ryan (04) Jackson, Sonny (72, 74) Jacobs, Rvan (98) Jacoby, Brook (82-83) Jaime, Juan (14-15) James, Chuck (05-06, 08) Janas, Stephen (16) Janish, Paul (13) Jarvis, Pat (66) Jaster, Larry (70-74) Jenkins, Tyrell (15-16) Johnson, Adam (99) Johnson, Benji (09) Johnson, Chris (15) Johnson, Don (69)

Johnson, Jim (16) Johnson, Joe (83-85) Johnson, Jonathan (06-07) Johnson, Judd (92-94) Johnson, Kelly

Johnson, Keily (04-06, 09, 15) Johnson, Micah (17) Johnson, Randy (81-82, 85) Johnson, Rontrez (03) Johnstone, Connor

(18-19, 21)Jones, Andruw (96) Jones, Barry (88-90, 93) Jones, Bobby M. (03) Jones Brandon (07-09) Jones, Chipper (93) Jones, Chris (01) Jones, Craig (82, 84) Jones, Mike (86) Jones, Mitch (10) Jones, Monk (77) Jones, Mycal (14-15) Jones, Nate (21) Jones, Ron (93) Jordan, Brian (06) Jordan, Ricardo (00) Joseph, Ricardo (72) Julio, Jorge (08) Junge, Eric (12) Jurich, Mark (08) Jurries, James (04-06) Jurrjens, Jair (10-12) Justice, David (88-90)

Kawakami, Kenshin (10)

K

Kazmar Jr., Sean (13-19, 21) Keller, Jerry (78-82) Keller, Kris (02) Kelley, Dick (66) Kelley, Tom (70, 73-75) Kelley, Trevor (21) Kelly, Casey (16) Kelly, Mike (93-95) Kelly, Pat (92, 94-95) Kelly, Ryan (15) Kelly, Van (68-69, 71-73) Kelton, David (06) Kemp, Matt (17) Kennedy, Jon (18) Kennelly, Matt (11, 13, 15) Kent, Steve (16) Kerfeld, Charlie (90) Kester, Rich (68-73) Kilner, John (89) Kimbrel, Craig (09-10) King, Doug (68) King, Richard (95) Kingham, Nolan (21) Kipnis, Jason (21) Kirkland, Cody (09) Kleinknecht, Barrett (15) Klesko, Ryan (92-93) Kline, Steve (77) Kohn, Michael (15) Komminsk, Brad (82-84, 86) Koonce, Don (74) Koonce, Graham (07) Kopacz, George (66-67, 69) Kotchman, Casey (09) Kottaras, George (16) Kowitz, Brian (93-95) Kramer, Randy (91) Kremers, Jimmy (90) Kreutzer, Frank (68) Kroeger, Josh (12) Krol. lan (16-17) Kubitza, Kyle (16-17) Kurcz, Aaron (15)

l

Lacey, John (76)
LaCorte, Frank (75-78)
LaFrancois, Roger (84)
Laird, Gerald (13)
Laill, Blake (16-17)
LaMare, Ryan (19)
Lambson, Mitch (15)
Lamm, Mark (13-14)
Lamont, Gene (73)
Landis, Craig (81-82)
Landoni, Emerson (16-17)
Langeliers, Shea (21)
Langethans, Ryan (03-04)
LaPlante, Michel (00)
LaRoche, Adam (03-04)

LaRose, Vic (70) LaRussa, Tony (72) Laskey, Bill (90) La Stella, Tommy (14) Lavarnway, Ryan (15-16) Lawrence, Brian (08) Leach, Brent (12) Leach, Terry (79, 84) Lee, Dylan (21) Lee, Garrett (00, 02) Lee, Mark (96) Lee, Michael (13) Leggat, Rich (85) Lemasters, Jim (89) Lemke, Mark (89) Lennerton, Jordan (15) Leon, Max (73-74, 78) Leonard, Joe (13-14) Lerew, Anthony (05-08) Lersch, Barry (74) Lerud, Steve (14) Levis, Jesse (01) Lewis, Derrick (01-03) Lewis, T.R. (97) Leyva, Elian (18-19) Lickert, John (85) Lien, Connor (19) Ligtenberg, Kerry (97, 00-01) Lillibridge, Brent (07-08) Lilliquist, Derek (88, 90) Linares, Rufino

(78-80, 83-84) Linton, Doug (02) Lipka, Matt (16) Lisi. Ric (84) Livingstone, Stu (79) Loadenthal, Carl (08) Lobb. David (71-72) Loe, Kameron (13-14) Logan, Boone (09) Loggins, Mike (91) Lombard, George (99-02) Lomon, Kevin (94-96) Loney, James (17) Long, Robert (86) Lopez, Fred (91) Lopez, Jack (19) Lopez, Javy (93) Lopez, Luis (94, 04) Lopez, Pee Wee (02) Lopez, Raffy (19) Lopez, Rodrigo (11) Lopez, Yoan (21) Lovelace, Vance (93) Loynd, Mike (93) Lucas, Ed (11) Lucroy, Jonathan (21) Luebbers, Larry (97) Luecken, Rick (90) Lugo, Jose (11-12) Lugo, Julio (11) Lum. Mike (66-67) Lusic, George (77-78) Lyman, Jeff (09-10)

M

Macha, Mike (78-79) Maddox, Jerry (76-79) Mader, Michael (18) Magdaleno, Ricky (98) Mahler, Mickey (75-77) Mahler, Rick (77-80, 83) Mahoney, Mike (98-99) Maldonado, Phil (88-90) Malloy, Marty (96-99) Mann. Kelly (90-91) Manto, Jeff (92) Marak, Paul (89-91) Marek, Stephen (09-11) Marimon, Sugar Ray (15) Marksberry, Matt (15-16) Marquis, Jason (00, 02-03) Marrero, Christian (12) Marrero, Eli (04) Marte, Andy (05) Marte, Luis (18-19) Martin, Al (91) Martin, Chris (21) Martin, Cody (13-15) Martin, Joe (74) Martin, Tom (95) Martinez, Carlos (21) Martinez, Cristhian (10-11) Martinez, Louis (00-02) Martinez, Ozzie (14) Martinez, Pablo (95-00) Martz, Randy (84)

Mateo, Jose (98)

Mateo, Luis (15) Mateo, Victor (15-16) Mather, Joe (11) Mathews, Eddie (89) Matos, Pascual (99-00) Matthews Kevin (17) Matula, Rick (78, 81) Matzek, Tyler (19) Maxie, Larry (66-71) May, Darrell (95) Mava, Yunesky (14) Mazzaro, Vin (15) McBride, Macay (04-07) McCann, Brian (09, 11, 13) McCarthy, Bill (04-07) McCarthy, Brandon (18) McCarthy, Tom (91-92) McClendon, Matt (01) McConnell, Sam (03-05) McCreery, Adam (18) McCurry, Cole (12-13) McDonald, Donzell (03) McDonald, Jerry (80) McGill, Shawn (11-12) McGlinchy, Kevin (00) McGraw, Hank (71) McKean, Pat (73) McKenry, Michael (16) McKeon, Joel (89) McKirahan, Andrew (15) McLaughlin, Bo (80) McLaughlin, Joey (76-79) McLouth, Nate (10-11) McMichael, Greg (92) McMurtry, Craig (82, 85) McNabb, Buck (99) McQueen, Mike (70-74) McWilliams, Larry (78, 81) Mears, Chris (05) Medlen, Kris (09, 12, 17) Mejia, Ernesto (12-14) Melson, Gary (80) Mendez, Carlos (05-07) Mercado, Orlando (10) Mercker, Kent (89-90) Metzger, Butch (80) Meyer, Dan (04) Millan, Felix (66-67) Miller, Corky (07-08) Miller, David (88) Miller, Ed (78-80) Miller, Mike (81) Millwood, Kevin (97) Miner, Zach (05) Minor, Mike (10-11, 14) Minter, A.J. (17, 19, 21) Minutelli, Gino (95) Miranda, Art (74) Mitchell, Derrick (14) Mitchell, Keith (91-93) Mix, Greg (98) Mizerock, John (87-90) Molina, Gabe (00) Moore, Alvin "Junior" (74-76) Moore. Bobby (92-96) Moore, Curtis (71) Moore, Donnie (82-83) Moore, Mike (00) Moore, Trey (01) Moore, Tyler (16) Moorhead, Bob (66) Morales, Jonathan (18-19, 21) Moran, Al (66) Moran, Brian (16) Mordecai, Mike (92-94, 96-97) Moreno, Carlos (68)

Moreno, Carlos (68) Morogiello, Dan (79-80, 85) Morris, Akeel (17) Morris, Rick (90) Mortimer, Mark (00) Morton, Charlie (08-09) Moss, Damian (00-01, 06, 08)

Motley, Darryl (87) Motte, Jason (17) Moylan, Peter (06-07, 11-12, 15, 18) Mullen, Scott (06) Muller, Kyle (21)

Muller, Kyle (21)
Munoz, Jose (95)
Murphy, Dale (76-77)
Murphy, Donnie (14)
Murphy, John Ryan (19)
Murphy, Marlan (70-72, 75)
Murray, Matt (95-96)
Murrell, Ivan (75)
Mustelier, Ronnier (16)

N

Navarro, Julio (67-71) Neibauer, Gary (67-71, 73-74) Nelson, Brad (07-08) Nelson, Brian (70-71) Nelson, Bubba (03) Nelson, Dan (10-11) Nelson, Jerome (91) Nelson, Joe (99, 01) Nelson, Mel (70) Newcomb, Sean (17, 19, 21) Newsom, Gary (87) Newson, Mike (71, 74) Nezelek, Andy (89-90, 92) Nichols, Rod (95-96) Nicholson, Dave (67-68) Nied, David (92) Niekro, Joe (74) Niekro, Phil (66) Nieves, Melvin (93) Nieves, Wil (11, 15) Nilsson, Dave (04) Nix Michael (08) Nixon, Ken (66) Noessel, Conrad (68-69) Nolan, Joe (75-76) Nordhagen, Wayne (73-75) Norris, Dax (01-02, 06) North, Roy (83) Northcraft, Aaron (14) Norton, Greg (09) Nunez Franklin (06) Nunez, Luis (13) Nunez, Vladimir (08-10)

0

O'Brien, Dan (80) O'Connor, Brian (05-06) O'Connor, Kevin (95) O'Day, Darren (19) O'Flaherty, Eric (10, 16-17) O'Keefe, Mike (05) O'Neal, Randy (87) O'Riley, Don (72-73) Obermueller, Wes (06) Obispo, Wirfin (13-14) Obregan, Frank (69-70, 73) Odom, Joe (17) Odom, John (76) Office, Rowland (73) Okazaki, Yuta (18) Oliva, Jose (93-94) Olivera, Hector (15-16) Olivo, Federico (66) Olmeda, Jose (94-95, 98) Olson, Greg (90) Olson, Gregg (94) Olwine, Ed (86-88, 90) Orr, Pete (04, 07) Ortega, Rafael (19) Ortegano, Jose (10) Orton, John (94-95) Osborn, Dan (76-77) Osting, Jimmy (00) Overbay, Lyle (12) Owen, Larry (78-79, 82, 84-86)

P

Pache, Cristian (19, 21) Pacheco, Delvis (00-01) Pacheco, Ed (67-68) Pacheco, Jordan (16) Pacho, Juan (88) Paciorek, Tom (76) Page, Mike (67-69) Pagnozzi, Matt (13) Paiml, Grea (12) Panther, Jim (73) Pardo, Al (87) Paronto, Chad (05-07) Parr. James (08-10) Parraz, Jordan (12-13) Parrett, Jeff (91) Parsons, Wes (17-19) Pastornicky, Tyler (11-14) Patterson, Scott (82) Payne, Mike (84-85) Pecorilli, Aldo (95-96) Pegues, Steve (96) Pena, Brayan (05-07) Pena, Tony (05-06)

Pendergrass, Tyrone (00) Peraza, Jose (15) Perez, Antonio (09) Perez, Eddie (94) Perez, Eury (15) Perez, Juan (09) Perez, Odalis (98, 01) Perez, Pascual (82) Perez, Williams (15-16) Perez. Yorkis (91) Perry, Chan (01) Perry, Gerald (82-83, 86) Perry, Jason (08) Peterek, Jeff (91) Petersen, Chris (00, 02) Peterson, David (15-18) Peterson, Dustin (17-18) Peterson, Jace (16-17) Pettaway, Ike (82) Pfeifer, Philip (17-19) Phillips, Evan (17-18) Phillips, Jason (08) Phelps, Travis (03) Phoebus, Tom (73) Pie, Felix (12) Pierce, Jack (73) Pineda, Izzy (04) Pisciotta, Marc (99) Plumb, David (89) Pocoroba, Biff (72) Polley, Dale (90-93, 95) Pope, Van (09) Porter, Bo (02-03) Porter, Bob (81-83) Porter, J.W. (66) Portuondo, Carlos (16) Porzio, Mlke (05) Potts, Michael (94-95) Poveda, Omar (13) Powell, Grover (69) Prado, Martin (06-07, 10-11) Pratt, Andy (02-03) Pratt. Scott (05) Pride, Curtis (98) Proctor, Scott (10-11) Pugh, Tim (00) Puleo, Charlie (85-86, 89) Pulliam, Harvey (00) Purdy, Shawn (98) Pyzik, Steve (05)

Quevedo, Ruben (99)

R

Rabb, John (85-87) Rakow, Ed (67-68) Ramirez, Horacio (04, 06) Ramirez, Jose (16, 18) Ramirez, Rafael (80) Ramirez, Wilkin (10-11) Ramos, Pedro (71) Rasmus, Cory (13) Ratliff, Jon (98-99) Ravin, Josh (18) Ray, Ken (05) Recker, Anthony (16-17) Redman, Mark (07) Redmond, Todd (09-12) Reed, Darren (95) Reed, Michael (18) Reed, Ron (66-67) Reid, Roger (68) Reiter, Gary (83-85) Resop, Chris (08, 10) Reyes, Carlos (93) Reyes, Elmer (14-15) Reves, Jo-Jo (07-10) Reyes, Jorge (14-15) Reynolds, Danny (17) Reynolds, Mike

(78-80, 82, 84)
Reynoso, Armando (90-92)
Reynoso, Armando (90-92)
Reynoso, Ryne (09-10)
Rice, Jason (12)
Richards, Rusty (89-91)
Richards, Rusty (89-91)
Richardson, Dustin (11)
Richardson, Antoan (10-11)
Ridgeway, Jeff (08)
Riley, Austin (18-19)
Ring, Royce (07-08)
Rios, Carlos (83, 85, 87-89)
Ritchie, Jay (66, 69-70)
Rivera, German (89)
Rivera, Luis (00)
Roa Hector (95)

Roark, Tanner (21) Robbins, Jake (01-02) Roberts, Dale (68) Roberts, Lonell (99) Robertson, Andre (86) Robertson, Mike (01) Robertson, Rich (72) Robinson, Bill (66) Robinson, Craig (76) Robinson, Kerry (05) Robinson, Napoleon (92-93) Roby, Ellis (88) Rocker, John (98, 00) Rockett, Pat (76, 78-79) Rodarte Raul (96-97) Rodriguez, Boi (91-93) Rodriguez, Daniel (12-14) Rodriguez, Jose (21) Rodriguez, Ricardo (06) Rodriguez, Sean (17) Roe, Chaz (17) Rogers, Bryan (97) Rogers, Chad (16) Rogers, Kevin (97) Rojas Jr., Mel (16-17) Romano, Mike (03-04) Romero, Alex (10) Roney, Bradley (16) Roof, Gene (85) Rosamond Jr., Michael (05) Rosario, Eddie (21) Rosario, Santiago (68-69) Rosario Victor (91) Rose, Guy (71-73) Ross, Jason (01) Ross, Mark (91) Ross, Sean (92) Rossy, Rico (90-91) Rouwenhorst, Jonathon (08) Rowen, Ben (19) Rozema, Mike (07-08) Ruiz, Chico (73-74, 76-84) Ruiz, Rio (16-18) Rumfield, Toby (99-00) Runge, Paul (81-84, 86-87) Russell, Adam (12) Russell, Andrew (12-14) Ryal, Rusty (12) Ryan, Michael (06)

S

Sadowski, Ed (66) Saferight, Harry (80-81) Saipe, Mike (02) Saito, Takashi (10) Salas, Fernando (18) Salazar, Alejandro (18) Salcedo, Edward (14) Sammons, Clint (08-10) Samuel, Amado (66) Sanchez, Anibal (18) Sanchez, Yolmer (21) Sanders, Deion (91) Sanders, Reggie (75-76) Santana, Danny (17-18) Santana, Edgar (21) Santana, Ervin (14) Santiago, Andres (17-19) Santiago, Roberto (73) Santorini, Al (67) Sauget, Rich (67-68, 70) Scalamandre, Rich (06-07) Schafer, Jordan (09-11, 13) Schall, Gene (98-99) Schiell, Jason (06) Schlehuber, Braeden (15-17) Schlosser, Gus (14) Schmidt, Jason (95-96) Schmitt, Eric (06) Schneider, Danny (66) Schrader, Jacob (15) Schreiber, Zach (07-08) Schueler, Ron (68, 71) Schuerholz, Jonathan (05-07)

Schuerholz, Jonathan (05-07)
Schuerholz, Jonathan (05-07)
Schuler, Dave (85, 87)
Schulz, Carl (96-97)
Schwall, Don (67)
Schwalz, Jeff (96)
Scivicque, Kade (17-18)
Scott, Gary (95)
Seanez, Rudy (98)
Seelbach, Chris (94, 99-01)
Serrano, Ray (07-08)
Severino, Atahualpa (14)
Shaddy, Chris (89)
Sharperson, Mike (95)
Shell, Steven (11)

Smith, Zane (84) Smoltz, John (87-88) Smothers, Stewart (00, 02) Snead, Esix (05) Snider, Travis (21) Snitker, Brian (78) Snyder, Brandon (16) Snyder, Brian (90) Sobkowiak, Scott (02) Sobotka, Chad (18-19) Socolovich, Miguel (18) Soderholm, Dale (75) Solomon, Eddie (77) Soria, Zack (19) Soroka, Mike (18-19) Sosa, Miguel (83-85) Southworth, Billy (66) Speck, Cliff (86-87) Speed, Horace (80) Spehr, Tim (97) Speier, Justin (99) Spiezio, Scott (08) Spooneybarger, Tim (01-02) Springer, Russ (99) St. Claire, Randy (91-93) Stanton, Mike (90) Startup, Will (06-07) Steph, Rod (96) Stephenson, Earl (75) Stern, Adam (04) Stevens, Dave (00-01) Stevens, Jake (07) Stewart, Chris (18) Stewart, John (68-69) Stewart, Zach (14) Stockman, Phil (06-08) Stone, George (67-68) Strange, Don (93-94) Strider, Spencer (21) Stringfellow, Bean (87-88) Strong, Jamal (06) Strucher, Mark (86-87) Stull, Everett (99) Sturtze, Tanyon (07) Sutton, Drew (12) Swaggerty, Ben (11-12) Swann, Pedro (95-96, 00-01) Swanson, Dansby (17) Swisher, Steve (83) Sylvester, Billy (01-03)

Shibilo, Andrew (08)

Shields, Steve (84-86)

Shreve, Chasen (14)

Shumpert, Nick (18)

Sims, Lucas (16-18)

Simunic, Andy (14)

Sisco, Steve (99-00)

Skok, Craig (78-80)

Slusarski, Joe (01)

Small, Aaron (01-02)

Small, Hank (77-78)

Smith, Alex (88-89)

Smith, Dan (00)

Smith, Dan (07)

Smith, Greg (15)

Smith, Keith (92)

Smith, Ken (80-85)

Smith, Lonnie (88)

Smith, Mike (82)

Smith, Tyler (18)

Smith, Mallex (15-16)

Smith, Pete (91-92)

Smith, Robert (96-97

Smith, Travis (04, 06)

Smith, Chuck (03-04)

Sisk, Doug (91)

Simmons, Shae (14, 16)

Sinatro, Matt (81-83, 85-86)

Simon, Randall (97-99)

Shields, Mike (80)

T

Takeoka, Kazuhiro (02-03)
Tarasco, Tony (93)
Taveras, Willy (10)
Taylor, Bill (90, 92-93)
Taylor, Dwight (90)
Taylor, Reggie (08)
Tebbs, Nate (01)
Teheran, Julio (11-12, 16)
Tejero, Fausto (97-98)
Tefford, Anthony (94)
Tepedino, Frank (75)
Terrusen, Bryce (04)
Texeira, Kanekoa (14-16)
Thayer, Dale (16)

Szekely, Joe (91-92)

Theiss, Duane (78-79) Thielbar, Caleb (19) Thobe, Tom (95-97) Thomas, Andres (85) Thomas, Charles (04) Thomas, Ian (14-15) Thomas, Royal (95) Thompson, Bobby (77) Thompson, Milt (82-85) Thompson, Tommy (85) Thompson, Jacob (11) Thomson, John (05) Thorman, Scott (05-06, 08) Thornton, Andre (72-73) Thurston, Joe (10) Tiant, Luis (71) Tiburcio, Freddie (85-86) Tice, Ty (21) Tiffee, Terry (12) Timmons, Ozzie (02) Timmons, Wes (05-10) Tingley, Ron (86) Tomberlin, Andy (90-92, 98) Tomlin, Josh (21) Tompkins, Ron (69-70) Toney, Bob (69) Torrealba, Pablo (68, 73-75) Torrealba, Steve (02) Toth. David (95, 97) Toussaint, Touki (18-19, 21) Treadway, Andre (85-86) Trejo, Jaime (06) Tromp, Chadwick (21) Tubbs, Greg (88-90) Tucker, Glenn (05) Tucker, Preston (18) Tucker, Scooter (95) Tuiasosopo, Matt (16-17) Tumpane, Bob (85-87) Turner, Matt (90-91) Turzilli, Bob (67, 69-70) Twardoski, Mike (95) Twitty, Jeff (82) Tyler, Brad (97, 99) Tyner, Jason (04)



Uggla, Dan (13) Umbach, Arnie (66) Unroe, Riley (19, 21) Unroe, Tim (00, 02) Upshaw, Cecil (66-67) Upshaw, Lee (90) Upton. B.J. (13)



Valdes, Marc (01) Valdespino, Sandy (68) Valenzuela, Luis (17) Valle, Dave (97) VanHekken, Andy (05) Vargas, Leo (82-85) Varney, Pete (76-77) Varvaro, Anthony (11-12) Vasquez, Jorge (05) Vasquez, Kelvin (18) Vasquez, Luis (14) Vaughan, Charlie (67-68, 70) Veal, Donnie (15) Velandia, Jorge (04) Velazquez, Fred (71-72, 76) Velazquez, Juan (04) Venters, Jonny (09, 12, 19) Veres, Randy (91) Villanueva, Hector (95) Villegas, Ismael (99-01) Vizcaino, Arodys (11, 15, 17-18)



Waddell, Tom (83)
Wadde, Terrell (94-95)
Waggoner, Aubrey (92)
Wagner, Paul (98)
Walden, Jordan (13-14)
Walk, Bob (81, 83)
Walker, Adam Brett (17)
Walker, Jeremy (18-19)
Walseth, Mike (72)
Walton, Jerome (96)
Wang, Chien-Ming (15)
Ward, Duane (85-86)
Ward, Jeremy (05)
Warner, Mike (95-96, 98)

Waters, Drew (19, 21)
Watkins, Darren (91)
Watkins, Darren (91)
Watts, Ed (74)
Weaver, Roger (82)
Webb, Jacob (18-19, 21)
Weber, Ryan (15-16)
Weigel, Patrick (17, 19)
Wendell, Turk (91)
Wengert, Don (99-00)
Wensinger, Jim (78-80)
Wessinger, Jim (78-80)
West, Matt (85-87)
Wetherby, Jeff (88-89)
Whalen, Rob (16)
Whatley, Gabe (98-99)
Wheeler, Dan (02)
Whisenton, Larry
(76-81, 83-85)

White, Alex (15)
White, Ron (68)
White, Ed (89-90)
Whiteside, Matt (01, 04)
Whiteside, Matt (01, 04)
Whiteside, Matt (01, 04)
Whitley, Chase (18)
Williams, Earl (70)
Williams, Eddie (92)
Williams, Josephan (95-96)
Williams, Josett (08)
Willoughby, Justin (99)
Wilson, Brooks (21)
Wilson, Broye (18-19, 21)
Wilson, Glenn (91)
Wilson, Glenn (91)
Wilson, Josh (12)
Wilson, Travis (01-03)
Wilnoberly, Corey (13)

Wine, Rob (88-89)
Winkelsas, Joe (00, 02, 07)
Winkler, Dan (17, 19)
Wise, Dewayne (04)
Wisler, Matt (15-18)
Withrow, Chris (16)
Wohlers, Mark (91-93, 98)
Wood, Alex (13-14)
Woodsll, Brad (93-97)
Woods, Ken (01)
Woodson, Dick (75)
Woodson, Tracy (91)
Wooten, Rob (16)
Wright, Kyle (18-19, 21)
Wright, Matt (06)

<u>X</u>

None

Y

Yankosky, L.J. (02) Yates, Tyler (06) Yepez, Jose (12-15) Ynoa, Huascar (19, 21) Yoder, Kris (78) Yost, Ned (86-87) Young, Bobby (71-72) Young Jr., Eric (15) Young, Matt (09-11) Younginer, Madison (16) Z

Zabala, Tino (71) Zapp, A.J. (02) Zawadzki, Lance (12) Ziem, Steve (86-90) Zuvella, Paul (82-86)

derson, Josh 2008 2010 nnet, Jeff 2007 2009 rchard, Joe 2008, 2007 2009, 2010 rchard, Joe 2002, 2003, 2004, 2005 2009, 2010, 2011, 2012 eno, Francisley 2007, 2008 2009 mpillo, Jorge 2008 2009 mpillo, Jorge 2008 2009 milzarez, Barbaro 2007, 2008 2009, 2010 rlyle, Buddy 2007, 2008 2009, 2012 lon, Roman 2004, 2005 2013 tz, Matt 2008 2010 mble, Jerome 2008 2010 mble, Jerome 2008 2009 avine, Tom 1986, 1987 2009 avice, Reid 2008 2009 tay, Ruben 2008 2011 Ims, Wes 1997, 1998, 2000 2011 Ims, Wes 1997, 1998, 2000 2011 Ims, Lee 2007, 2008 2009, 2010, 2011 It, J.C. 2007, 2008 2009, 2010 de, Lee 2007	PLAYER	PLAYERS WHO APPEARED WITH BOTH YEARS WITH RICHMOND	YEARS WITH GWINNETT
mett, Jeff 2007 2009 mnco, Gregor 2006, 2007 2009, 2010 mco, Gregor 2006, 2007 2009, 2010 mco, Gregor 2008 2009 scan, J.C. 2002, 2003, 2004, 2005 2009 mpillo, Jorge 2008 2009 mpillo, Jorge 2008 2009 mpillo, Jorge 2008 2009 millo, Jorge 2008 2009, 2010 myle, Buddy 2007, 2008 2009, 2010 myle, Buddy 2007, 2008 2009, 2012 lon, Roman 2004, 2005 2013 az, Matt 2008 2010 mble, Jerome 2008 2010 mble, Jerome 2008 2009 millo, Jorge 2008 2010 mble, Jerome 2008 2010 mble, Jerome 2008 2010 mble, Jerome 2008 2009 millo, Jorge 2010 mole, Tom 1986, 1987 2009 metcki, Reid 2008 2009 millo, Jorge 2008 2011 mrandez, Diory 2008 2011 mrandez, Diory 2008 2011 mrandez, Diory 2008 2009, 2010 millo, J.C. 2007, 2008 2009, 2010 millo, J.C. 2007, 2008 2009, 2010 millo, J.C. 2007, 2008 2009, 2016 mnson, Kelly 2004, 2005, 2006 2009, 2015 mes, Brandon 2007, 2008 2009 mrton, Charlie 2008 2009 mrton, Charlie 2008 2009 mrton, Charlie 2008 2009, 2010 mez, Vladimir 2008 2009, 2010 mes, Jo-Jo 2007, 2008 2009, 2010 menons, Clint 2008 mmons, Clint 2009, 2010	Acosta, Manny	2006, 2007, 2008	2009
Inco, Gregor 2006, 2007 2009, 2010 rchard, Joe 2008 2009 scan, J.C. 2002, 2003, 2004, 2005 2009 mpillo, Jorge 2008 2009 mpillo, Jorge 2008 2009 mizarez, Barbaro 2007, 2008 2009, 2010 rtyle, Buddy 2007, 2008 2009, 2012 lon, Roman 2004, 2005 2013 azı, Matt 2008 2010 cobar, Yunel 2007 2010 mble, Jerome 2008 2009 avine, Tom 1986, 1987 2009 tay, Ruben 2008 2009 laty, Ruben 2008 2011 mrandez, Diory 2008 2009 laty, Cobar, Yunel 2008 2009 laty, Ruben 2008 2009 laty, Ruben 2008 2011 latt, J.C. 2007, 2008 2009, 2010 latt, J.C. 2007, 2008 2009, 2010 det, Lee 2007 2010 ante, Ornar 2008 2009 ante, Ornar 2008 2009 ante, Cheric 2009 ante, Ornar 2008 2009 ante, Charlie 2008 2009 ante, Ornar 2008 2009 ante, Orlarie 2008 2009 ante, Charlie 2008 2009 ante, Orlarie 2008 and, Martin 2006, 2007 2011, 2012, 2015, 2018 and, Martin 2006, 2007 ante, Orlarie 2008 and, Martin 2006, 2007 ante, Orlarie 2008 and, Martin 2006, 2007 ante, Orlarie 2008 and, Martin 2008 and, Anter Ante	Anderson, Josh	2008	2010
rchard, Joe 2008 2009 scan, J.C. 2002, 2003, 2004, 2005 2009, 2010, 2011, 2012 eno, Francisley 2007, 2008 2009 mizarez, Barbaro 2007, 2008 2009, 2010 rlyle, Buddy 2007, 2008 2009, 2010 rlyle, Buddy 2007, 2008 2009, 2012 lon, Roman 2004, 2005 2013 azz, Matt 2008 2010 cobar, Yunel 2007 2010 mble, Jerome 2008 2009 avine, Tom 1986, 1987 2009 recki, Reid 2008 2009 tay, Ruben 2008 2011, 2012 lms, Wes 1997, 1998, 2000 2011 rmandez, Diory 2008 2009, 2010 ante, Omar 2008 2009, 2010 de, Lee 2007 2010 ante, Omar 2008 2009 ante, Omar 2008 2009, 2016 ante, Omar 2008 2009 ante, Omar 2008 2009, 2016 ante, Omar 2008 2009 ante, Charlie 2008 anson, Kelly 2004, 2005, 2006 2009 ante, Charlie 2008 ante, Omar 2008 2009 ante, Otheria 2008 anson, Kelly 2004, 2005, 2006 anson, Kelly 2004, 2005, 2006 anson, Kelly 2004, 2005, 2006 anson, Kelly 2009, 2010 ante, Omar 2008 anson, Kelly 2004, 2005, 2006 anson, Kelly 2009, 2010 ante, Omar 2008 anson, Kelly 2009, 2010 ante, Omar 2008 anson, Kelly 2004, 2005, 2006 anson, Kelly 2009, 2010 ante, Omar 2008 anson, Kelly 2004, 2005, 2006 anson, Kelly 2009, 2016 anson, Kelly 2004, 2005, 2006 anson, Kelly 2009, 2016 anson, Kelly 2004, 2005, 2006 anson, Kelly 2004, 2005, 2006 anson, Kelly 2009, 2016 anson, Kelly 2004, 2005, 2006 anson, Kelly 2009, 2016 anson, Kelly 2	Bennett, Jeff	2007	2009
sean, J.C. 2002, 2003, 2004, 2005 2009, 2010, 2011, 2012 eno, Francisley 2007, 2008 2009 mizarez, Barbaro 2007, 2008 2009, 2010 ctyle, Buddy 2007, 2008 2013 2013 2013 2013 2014 2005 2013 2010 2015 2010 2010 2010 2010 2010 2010	Blanco, Gregor	2006, 2007	2009, 2010
eno, Francisley 2007, 2008 2009 mpillo, Jorge 2008 2009 nriversez, Barbaro 2007, 2008 2009, 2010 riyle, Buddy 2007, 2008 2009, 2012 lon, Roman 2004, 2005 2013 az, Matt 2008 2010 mble, Jerome 2008 2009 millo, Form 1986, 1987 2009 melck, Reid 2008 2009 atine, Tom 1986, 1987 2009 recki, Reid 2008 2011, 2012 llms, Wes 1997, 1998, 2000 2011 mandez, Diory 2008 2009, 2010 tlt, J.C. 2007, 2008 2009, 2010 de, Lee 2007 2010 ante, Omar 2008 ante, Omar 2009, 2015 ante, Omar 2009, 2015 ante, Diary 2008 2009 ante, Omar 2009, 2015 ante, Omar 2009, 2010 ante, Omar 2008 ante, Omar 2009, 2015 ante, Drain 2009 ante, Omar 2009, 2016 ante, Omar 2009	orchard, Joe	2008	2009
mpillo, Jorge 2008 2009 nizarez, Barbaro 2007, 2008 2009, 2010 rtyle, Buddy 2007, 2008 2009, 2012 lon, Roman 2004, 2005 2013 iz, Matt 2008 2010 cobar, Yunel 2007 2010 mble, Jerome 2008 2009 avine, Tom 1986, 1987 2009 recki, Reid 2008 2009 tay, Ruben 2008 2011, 2012 Ims, Wes 1997, 1998, 2000 2011 rmandez, Diory 2008 2009, 2010, 2011 It, J.C. 2007, 2008 2009, 2010 de, Lee 2007 2010 ante, Omar 2008 2009, 2016 anson, Kelly 2004, 2005, 2006 2009, 2015 nes, Brandon 2007, 2008 2009 viton, Charlie 2008 2009 viton, Charlie 2008 2009 viton, Charlie 2008 2009 viton, Charlie 2008 2009, 2010 <td>oscan, J.C.</td> <td>2002, 2003, 2004, 2005</td> <td>2009, 2010, 2011, 2012</td>	oscan, J.C.	2002, 2003, 2004, 2005	2009, 2010, 2011, 2012
nizarez, Barbaro 2007, 2008 2009, 2010 riyle, Buddy 2007, 2008 2009, 2012 Jon, Roman 2004, 2005 2013 az, Matt 2008 2010 cobar, Yunel 2007 2010 mble, Jerome 2008 2009 avine, Tom 1986, 1987 2009 recki, Reid 2008 2011, 2012 Ims, Wes 1997, 1998, 2000 2011 rmandez, Diory 2008 2009, 2010, 2011 It, J.C. 2007, 2008 2009, 2010 de, Lee 2007 2010 ante, Omar 2008 2009, 2016 anson, Kelly 2004, 2005, 2006 2009, 2015 nes, Brandon 2007, 2008 2009 vylan, Peter 2006, 2007 2011, 2012, 2015, 2018 nez, Vladimir 2008 2009, 2010 vrton, Charlie 2008 2009, 2010 vrton, Charlie 2008 2009, 2010 vrton, Charlie 2006, 2007 2011, 2012, 2015, 2018	ueno, Francisley	2007, 2008	
rtyle, Buddy 2007, 2008 2009, 2012 Ion, Roman 2004, 2005 2013 Iz, Matt 2008 2010 Iz, Matt 2008 2010 Imble, Jerome 2008 2009 Ivine, Tom 1986, 1987 2009 Ivine, Tom 1986, 1987 2009 Ivine, Tom 2008 2011, 2012 Illms, Wes 1997, 1998, 2000 2011 Irmandez, Diory 2008 2009, 2010 It, J.C. 2007, 2008 2009, 2010 It, J.C. 2007, 2008 2009, 2010 It, J.C. 2007, 2008 2009, 2010 Inson, Kelly 2004, 2005, 2006 2009, 2015 Ines, Brandon 2007, 2008 2009 Ivine, Charlie 2008 2009 Ivine, Wes 2009, 2016 Ivine, Wes 2009, 2016 Ivine, Wes 2009, 2016 Ivine, Wes 2009, 2016 Ivine, Brandon 2007, 2008 2009, 2015 Ivine, Brandon 2007, 2008 2009 Ivine, Brandon 2007, 2008 2009 Ivine, Charlie 2008 2009 Ivine, Charlie 2008 2009 Ivine, Vladimir 2008 2009, 2010 Ivine, John 2008	ampillo, Jorge	2008	2009
Jon, Roman 2004, 2005 2013 uz, Matt 2008 2010 cobar, Yunel 2007 2010 mble, Jerome 2008 2009 avine, Tom 1986, 1987 2009 recki, Reid 2008 2019 tay, Ruben 2008 2011, 2012 Ims, Wes 1997, 1998, 2000 2011 rnandez, Diory 2008 2009, 2010, 2011 It, J.C. 2007, 2008 2009, 2010 de, Lee 2007 2010 anse, Relly 2004, 2005, 2006 2009, 2016 anson, Kelly 2004, 2005, 2006 2009, 2015 nes, Brandon 2007, 2008 2009 vlan, Peter 2006, 2007 2011, 2012, 2015, 2018 nez, Vladimir 2008 2009, 2010 rr, James 2008 2009, 2010 ado, Martin 2006, 2007 2010, 2011 sep, Chris 2008 2010 sep, Jo-Jo 2007, 2008 2009, 2010 rmons, Clint 2008 <td>anizarez, Barbaro</td> <td>2007, 2008</td> <td>2009, 2010</td>	anizarez, Barbaro	2007, 2008	2009, 2010
xz, Matt 2008 2010 cobar, Yunel 2007 2010 mble, Jerome 2008 2009 avine, Tom 1986, 1987 2009 recki, Reid 2008 2009 tay, Ruben 2008 2011, 2012 Ims, Wes 1997, 1998, 2000 2011 rnandez, Diory 2008 2009, 2010, 2011 It, J.C. 2007, 2008 2009, 2010 de, Lee 2007 2010 ante, Omar 2008 2009, 2016 anson, Kelly 2004, 2005, 2006 2009, 2015 nes, Brandon 2007, 2008 2009 viton, Charlie 2008 2009 vylan, Peter 2006, 2007 2011, 2012, 2015, 2018 nez, Vladimir 2008 2009, 2010 ado, Martin 2006, 2007 2010, 2011 sop, Chris 2008 2009 sop, Chris 2008 2010 mmons, Clint 2008 2009, 2010	arlyle, Buddy	2007, 2008	2009, 2012
cobar, Yunel 2007 2010 mble, Jerome 2008 2009 avine, Tom 1986, 1987 2009 recki, Reid 2008 2009 tay, Ruben 2008 2011, 2012 Ims, Wes 1997, 1998, 2000 2011 rmandez, Diory 2008 2009, 2010, 2011 It, J.C. 2007, 2008 2009, 2010 de, Lee 2007 2010 ante, Omar 2008 2009, 2016 anson, Kelly 2004, 2005, 2006 2009, 2015 nes, Brandon 2007, 2008 2009 vylan, Peter 2006, 2007 2011, 2012, 2015, 2018 nez, Vladimir 2008 2009, 2010 rr, James 2008 2009, 2010 ado, Martin 2006, 2007 2010, 2011 sop, Chris 2008 2010 sop, Chris 2008 2010 sop, Chris 2008 2010 sop, Chris 2008 2009, 2010 sop, Chris 2008 2009, 2010	olon, Roman	2004, 2005	2013
mble, Jerome 2008 2009 avine, Tom 1986, 1987 2009 reckl, Reid 2008 2009 teckl, Reid 2008 2009 teckl, Reid 2008 2011, 2012 Ims, Wes 1997, 1998, 2000 2011 rmandez, Diory 2008 2009, 2010, 2011 tt, J.C. 2007, 2008 2009, 2010 de, Lee 2007 2010 ante, Omar 2008 2009, 2016 anson, Kelly 2004, 2005, 2006 2009, 2015 nes, Brandon 2007, 2008 2009 rton, Charlie 2008 2009 ylan, Peter 2006, 2007 2011, 2012, 2015, 2018 nez, Vladimir 2008 2009, 2010 rr, James 2008 2009, 2010 sop, Chris 2008 2009 gves, Jo-Jo 2007, 2008 2010 gves, Jo-Jo 2007, 2008 2010 gves, Jo-Jo 2007, 2008 2009, 2010 gres, Jo-Jo 2007, 2008 2009, 2010 gves, Jo-Jo 2007, 2008 2009, 2010 gres, Jo-Jo 2007, 2008 2009, 2010 gres, Jo-Jo 2007, 2008 2009, 2010 gres, Jo-Jo 2007, 2008 2009, 2010	iaz, Matt	2008	2010
avine, Tom 1986, 1987 2009 recki, Reid 2008 2009 tay, Ruben 2008 2011, 2012 Ilms, Wes 1997, 1998, 2000 2011 rnandez, Diory 2008 2009, 2010, 2011 It, J.C. 2007, 2008 2009, 2010 de, Lee 2007 2010 ante, Omar 2008 2009, 2016 antson, Kelly 2004, 2005, 2006 2009, 2016 rnson, Kelly 2004, 2005, 2006 2009, 2015 res, Brandon 2007, 2008 2009 rton, Charlie 2008 2009, 2010 rton, John 2007, 2008 2010 ges, Jo-Jo 2007, 2008 2009, 2010 rmmons, Clint 2008 2009, 2010	scobar, Yunel	2007	2010
recki, Reid 2008 2009 tay, Ruben 2008 2011, 2012 Ims, Wes 1997, 1998, 2000 2011 It, J.C. 2007, 2008 2009, 2010 de, Lee 2007 2010 ante, Omar 2008 2009, 2016 ante, Omar 2008 2009, 2016 anson, Kelly 2004, 2005, 2006 2009, 2015 aes, Brandon 2007, 2008 2009 ylan, Peter 2006, 2007 2011, 2012, 2015, 2018 nez, Vladimir 2008 2009 ylan, Peter 2006, 2007 2011, 2012, 2015, 2018 nez, Vladimir 2008 2009, 2010 ante, Omar 2008 2009, 2010 sey, John 2008 2009 ylan, Peter 2006, 2007 2011, 2012, 2015, 2018 nez, Vladimir 2008 2009, 2010 sey, John 2006, 2007 2010, 2011 ges, Jo-Jo 2007, 2008 2010 yes, Jo-Jo 2007, 2008 2009, 2010 mmons, Clint 2008 2009, 2010	amble, Jerome	2008	2009
tay, Ruben 2008 2011, 2012 Ilms, Wes 1997, 1998, 2000 2011 rmandez, Diory 2008 2009, 2010, 2011 It, J.C. 2007, 2008 2009, 2010 de, Lee 2007 2010 ante, Omar 2008 2009, 2016 ante, Omar 2008 2009 ante, Omar 2009, 2016 ante, Omar 2009 ante, Official 2008 ante, Omar 2009 ante, Official 2008 ante, Omar 2009, 2010	avine, Tom	1986, 1987	2009
Ims, Wes 1997, 1998, 2000 2011 rnandez, Diory 2008 2009, 2010, 2011 It, J.C. 2007, 2008 2009, 2010 de, Lee 2007 ante, Omar 2008 2009, 2016 anson, Kelly 2004, 2005, 2006 2009, 2015 ness, Brandon 2007, 2008 2009 rton, Charlie 2008 2009 spylan, Peter 2006, 2007 2011, 2012, 2015, 2018 nez, Vladimir 2008 2009, 2010 rr, James 2008 2009, 2010 spy, Jo-Jo 2007, 2008 2010 yes, Jo-Jo 2007, 2008 2010 yes, Jo-Jo 2007, 2008 2009, 2010 mmons, Clint 2008 2009, 2010	orecki, Reid	2008	2009
rmandez, Diory 2008 2009, 2010, 2011 It, J.C. 2007, 2008 2009, 2010 de, Lee 2007 2010 ante, Omar 2008 2009, 2016 nnson, Kelly 2004, 2005, 2006 2009, 2015 nes, Brandon 2007, 2008 2009 rton, Charlie 2008 2009, 2010 rr, James 2008 2009, 2010 rr, James 2008 2009, 2010 sop, Chris 2008 2010 yes, Jo-Jo 2007, 2008 2010 yes, Jo-Jo 2007, 2008 2009, 2010	otay, Ruben	2008	2011, 2012
It, J.C. 2007, 2008 2009, 2010 de, Lee 2007 2010 ante, Omar 2008 2009, 2016 anson, Kelly 2004, 2005, 2006 2009, 2015 ses, Brandon 2007, 2008 2009 vrton, Charlie 2008 2009 vylan, Peter 2006, 2007 2011, 2012, 2015, 2018 nez, Vladimir 2008 2009, 2010 rr, James 2008 2009, 2010 ado, Martin 2006, 2007 2011, 2011, 2011 sop, Chris 2008 2010 yes, Jo-Jo 2007, 2008 2009, 2010 mmons, Clint 2008 2009, 2010	elms, Wes	1997, 1998, 2000	2011
Jee, Lee 2007 2010 Jante, Omar 2008 2009, 2016 Jante, Omar 2004, 2005, 2006 2009, 2015 Jees, Brandon 2007, 2008 2009 Jees, Brandon 2008 2009 Jylan, Peter 2006, 2007 2011, 2012, 2015, 2018 Jeez, Vladimir 2008 2009, 2010 Jerr, James 2008 2009, 2010 Jodo, Martin 2006, 2007 2011, 2011, 2011 Jespe, Chris 2008 2010 Jees, Jo-Jo 2007, 2008 2010 Jess, Jo-Jo 2007, 2008 2009, 2010 Jemmons, Clint 2008 2009, 2010	rnandez, Diory	2008	2009, 2010, 2011
ante, Omar 2008 2009, 2016 anson, Kelly 2004, 2005, 2006 2009, 2015 es, Brandon 2007, 2008 2009 ryton, Charlie 2008 2009 rylan, Peter 2006, 2007 2011, 2012, 2015, 2018 nez, Vladimir 2008 2009, 2010 rr, James 2008 2009, 2010 ado, Martin 2006, 2007 2010, 2011 sop, Chris 2008 2010 yes, Jo-Jo 2007, 2008 2009, 2010 mmons, Clint 2008 2009, 2010	olt, J.C.	2007, 2008	2009, 2010
2009, 2015 2009, 2015 2009, 2015 2009, 2015 2009, 2015 2009 2015 2009 2015 2009 2010 2009 2010 2009 2010 2011, 2012, 2015, 2018 2009, 2010 2011, 2012, 2015, 2018 2009, 2010 2010, 2011 2010, 2011 2010, 2011 2010, 2011 2010, 2011 2010, 2011 2010, 2011 2010	yde, Lee	2007	2010
nes, Brandon 2007, 2008 2009 Irton, Charlie 2008 2009 Iylan, Peter 2006, 2007 2011, 2012, 2015, 2018 nez, Vladimir 2008 2009, 2010 Irr, James 2008 2009, 2010 ado, Martin 2006, 2007 2010, 2011 sop, Chris 2008 2010 yes, Jo-Jo 2007, 2008 2009, 2010 mmons, Clint 2008 2009, 2010	fante, Omar	2008	2009, 2016
rton, Charlie 2008 2009 ylan, Peter 2006, 2007 2011, 2012, 2015, 2018 nez, Vladimir 2008 2009, 2010 rr, James 2008 2009, 2010 ado, Martin 2006, 2007 2010, 2011 sop, Chris 2008 2010 yes, Jo-Jo 2007, 2008 2009, 2010 mmons, Clint 2008 2009, 2010	hnson, Kelly	2004, 2005, 2006	2009, 2015
ylan, Peter 2006, 2007 2011, 2012, 2015, 2018 nez, Vladimir 2008 2009, 2010 rr, James 2008 2009, 2010 ddo, Martin 2006, 2007 2010, 2011 sop, Chris 2008 2010 yes, Jo-Jo 2007, 2008 2009, 2010 mmons, Clint 2008 2009, 2010	ones, Brandon	2007, 2008	2009
nez, Vladimir 2008 2009, 2010 rr, James 2008 2009, 2010 ado, Martin 2006, 2007 2010, 2011 sop, Chris 2008 2010 yes, Jo-Jo 2007, 2008 2009, 2010 mmons, Clint 2008 2009, 2010	orton, Charlie	2008	2009
rr, James 2008 2009, 2010 ado, Martin 2006, 2007 2010, 2011 sop, Chris 2008 2010 yes, Jo-Jo 2007, 2008 2009, 2010 mmons, Clint 2008 2009, 2010	oylan, Peter	2006, 2007	2011, 2012, 2015, 2018
sdo, Martin 2006, 2007 2010, 2011 sop, Chris 2008 2010 yes, Jo-Jo 2007, 2008 2009, 2010 mmons, Clint 2008 2009, 2010	unez, Vladimir	2008	2009, 2010
sop, Chris 2008 2010 yes, Jo-Jo 2007, 2008 2009, 2010 mmons, Clint 2008 2009, 2010	arr, James	2008	2009, 2010
yes, Jo-Jo 2007, 2008 2009, 2010 mmons, Clint 2008 2009, 2010	ado, Martin	2006, 2007	2010, 2011
mmons, Clint 2008 2009, 2010	esop, Chris	2008	2010
7.2	eyes, Jo-Jo	2007, 2008	2009, 2010
nmons, Wes 2005, 2006, 2007, 2008 2009, 2010	mmons, Clint	2008	2009, 2010
	nmons, Wes	2005, 2006, 2007, 2008	2009, 2010

RICHMOND & GWINNETT MANAGERS RANKED BY GAMES							
RANK	MANAGER	YEAR(S)	GAMES	RECORD	PCT	PLAYOFFS	TITLES
1.	Dave Brundage	2007-12	856	433-423	.506	2 (2007, 2009)	1 (2007)
2.	Eddie Haas	1968, 1981-84	659	351-308	.533	3 (1981, 1982, 1983)	0
3.	Brian Snitker	2006, 2014-16	468	218-250	.466	0	0
4.	Jim Beauchamp	1988-90	432	218-214	.505	1 (1989)	1 (1989)
5.	Pat Kelly	2003-05	428	199-229	.465	1 (2004)	0
6.	Grady Little	1993-95	424	235-189	.554	3 (1993, 1994, 1995)	1 (1994)
7.	Damon Berryhill	2017-19	420	221-199	.527	1 (2019)	0
8.	Roy Majtyka	1985-87	419	211-208	.504	1 (1986)	1 (1986)
9.	Randy Ingle	1999-2000	285	115-170	.404	0	0
10.	Clint Courtney	1973-75	284	139-145	.489	1 (1974)	0
T-11.	Bill Dancy	1996-97	283	132-151	.466	0	0
T-11.	Clyde King	1971-72	283	134-149	.473	0	0
T-13.	Tommie Aaron	1977-78	279	142-137	.509	2 (1977, 1978)	1 (1978)
T-13.	Mickey Vernon	1969-70	279	129-150	.448	0	0
15.	Bill Adair	1966	147	75-72	.510	1 (1966)	0
T-16.	Chris Chambliss	1992	144	73-71	.507	1 (1992)	0
T-16.	Jeff Cox	1998	144	64-80	.444	0	0
T-16.	Phil Niekro	1991	144	65-79	.451	0	0
T-16.	Randy Ready	2013	144	60-84	.417	0	0
T-16.	Carlos Tosca	2001	144	68-76	.472	0	0
21.	Fredi Gonzalez	2002	142	75-67	.528	0	0
22.	Luman Harris	1967	141	81-60	.574	1 (1967)	0
T-23.	Tom Burgess	1979	140	76-64	.543	1 (1979)	0
T-23.	Fred Hatfield	1980	140	69-71	.493	1 (1980)	0
T-23.	Jack McKeon	1976	140	69-71	.493	1 (1976)	0
26.	Matt Tuiasosopo	2021	129	71-58	.550	0	0
27.	John Moses	2016	81	36-45	.444	1 (2016)	0
28.	Bob Lemon	1975	78	33-45	.423	0	0
29.	Bobby Hofman	1973	61	18-43	.295	0	0
30.	Bobby Dews	1984	43	19-24	.442	0	0
31.	Rick Albert	2016	23	10-13	.435	0	0

BOLD=National Baseball Hall of Famer

RICHMOND & GWINNETT COACHES

Albert, Rick (1987, 2003-06)
Alvarez, Mike (2000, 2005, 2016)
Berg, Rick (1990-91)
Botehlo, Derek (2006, 2009-10)
Boyer, Clete (1979)
Contreras, Nardi (1987)
Cornelius, Reid (2017-18)
Dal Canton, Bruce (1984-86, 1990-93)
Diaz, Einar (2019)
Dismuke, Jaime (2009-13)
Fischer, Bill (1994-00)
Garr, Ralph (1985-87)
Goodman, Billy (1974)

Grubb, John (1988-91) Hansen, Guy (2001-04, 2007) Ingram, Garey (2014)
Jackson, Sonny (1989-92)
Jones, Clarence (1988)
Kimm, Bruce (1994)
Magallanes, Bobby (2019)
Maroth, Mike (2019, 2021)
Mazzone, Leo (1988-90)
Meleski, Mark (2001-02)
Mendez, Carlos (2021)
Moses, John (2015-18)
Mota, Jose (2014, 2016-18)
Nevarez, Wigberto (2021)
Nicholson, Billy (2010-17)
Olwine, Ed (1990)

Hubbard, Glenn (1993, 1995-96)

Reed, Marty (2011-16) Roberts, Leon (2007) Roberts, Mel (1999-2000) Robinson, Craig (1981-84) Sain, John (1976, 1978-84) Snyder, Jim (1993) Szekely, Joe (1992) Trucks, Virgil (1970) Turley, Bob (1966) Venable, Max (1997-98) Westrom, Wes (1977) Wilson, Tack (1994)

RICHMOND & GWINNETT TEAM AWARDS

MOST VALUABLE PLAYER

M	AWARD
YEAR	PLAYER
1977	Dale Murphy / Mickey Mahler
1978	Hank Small
1979 1980	Jerry Keller Terry Harper
1981	Brett Butler
1982	Gerald Perry
1983	Brad Komminsk
1984	Paul Zuvella
1985	Doc Estes
1986 1987	Gerald Perry Mike Fischlin
1988	Dave Griffin
1989	Greg Tubbs
1990	Geronimo Berroa
1991	Tracy Woodson
1992	Jeff Manto
1993	Chipper Jones
1994 1995	Luis Lopez Jose Munoz
1996	Tony Graffanino
1997	Randall Simon
1998	Wes Helms
1999	Steve Sisco
2000	Wes Helms
2001 2002	Howard Battle Mike Hessman
2002	Johnny Estrada
2004	Ryan Langerhans
2005	Andy Marte
2006	Scott Thorman
2007	Doug Clark
2008 2009	Josh Anderson Wes Timmons
2010	Freddie Freeman
2011	Stefan Gartrell
2012	Ernesto Mejia
2013	Joey Terdoslavich
2014	Phil Gosselin
2015 2016	Cedric Hunter Emilio Bonifacio
2010	Ozzie Albies / Sean Kazmar Jr.
2018	Rio Ruiz
2019	Adam Duvall
2021	Johan Camargo

MOST COMPETITIVE PLAYER

COMMUNITY SERVICE AWARD

/E A D	DI AVED
/EAR	PLAYER
1977	Chico Ruiz
1978	Chico Ruiz
1979	Chico Ruiz
1980	Craig Skok
1981	Mike Miller
1982	Larry Owen
1983	Gerald Perry / Bob Porter
1984	Larry Bradford
1985	Larry Owen
1986	Marty Clary / Doc Estes
1987	Marty Clary
1988	Carlos Rios
1989	Carlos Rios
1990	Rusty Richards
1990	
1991	Tracy Woodson Greg McMichael
	Tony Tarasco
1993	
1994	Mike Mordecai Tom Thobe
1995	
1996	Lou Benbow
1997	Tom Thobe
1998	Marcus Hanel
1999	Antone Brooks / Toby Rumfield
2000	Wes Helms
2001	Chan Perry
2002	Ozzie Timmons
2003	Stubby Clapp
2004	Buddy Hernandez
2005	John Barnes
2006	Will Startup
2007	Ryan Basner
2008	Matt DeSalvo
2009	Van Pope
2010	Cory Gearrin
2011	Jaye Chapman
2012	None
2013	Ryan Buchter
2014	Todd Cunningham
2015	Kanekoa Texeira
2016	Kanekoa Texeira
2017	Matt Tuiasosopo
2018	Chris Stewart
2019	Thomas Burrows
2021	Drew Waters
-021	Diew Waters

MOST OUTSTANDING PITCHER

	AWARD
YEAR	PLAYER
1987	Marty Clary
1988	John Smoltz
1989	Gary Eave
1990	Paul Marak
1991	Armando Reynoso
1992	David Nied
1993 1994	Mike Birkbeck Brad Woodall
1994	Matt Murray
1995	Rod Nichols
1997	Scott Brow
1998	Jon Ratliff
1999	David Cortes
2000	Damian Moss / Chris Seelbach
2001	Trey Moore
2002	Trey Hodges
2003	Joe Dawley
2004	Matt Whiteside
2005	Kyle Davies
2006	Manny Acosta
2007	Buddy Hernandez / Jeff Bennett
2008	Jonathon Rouwenhorst
2009 2010	Vladimir Nunez
2010	Stephen Marek / Craig Kimbrel Julio Teheran
2011	Cory Gearrin
2013	Omar Poveda
2014	Cody Martin
2015	Greg Smith
2016	Tyrell Jenkins
2017	Andrew Albers
2018	Kolby Allard
2019	Bryse Wilson
2021	Kyle Wright

MOST OUTSTANDING RELIEF

PITCHER AWARD			
YEAR	PLAYER		
2014 2015 2016 2017 2018 2019 2021	Juan Jaime David Carpenter Rob Wooten Rhiner Cruz Jacob Webb Ben Rowen Dylan Lee		

FAN FAVORITE PLAYER

	AWARD
YEAR	PLAYER
2000	Mike Hubbard
2001	Pedro Swann
2002	Mike Hessman
2003	Jamie Emiliano
2004 2005	Pete Orr / Charles Thomas
2005	Andy Marte Will Startup
2007	Gregor Blanco
2008	Wes Timmons
2009	Brooks Conrad
2010	Barbaro Canizares / Matt Young
2011	Matt Young
2012	Stefan Gartrell
2013	Jose Constanza
2014	Joey Terdoslavich
2015 2016	Barrett Kleinknecht Rio Ruiz
2010	Xavier Avery
2017	Sean Kazmar Jr.
2019	Sean Kazmar Jr.
2021	Sean Kazmar Jr.

CHMOND & GWINNETT LEAGUE & MILB AWARDS

FRONT OFFICE AWARDS International League Executive of the Year Hillman Lyons (1966, 1967) Roger Bortoff (1974) Richard Andersen (1981, 1985)

Bruce Baldwin (1989)

Minor League Executive of the Year

Hillman Lyons (1967)

Larry MacPhail Promotional Trophy

Richard Andersen (1985) Bruce Baldwin (1990)

Bob Freitas Award (Outstanding Long-Term Operation)

Richmond Braves (1993)

John H. Johnson President's Trophy (Outstanding Minor League Operation)

Richmond Braves (1997)

Baseball America Triple-A Team of the Year

Richmond Braves (2004)

International League Sports Turf Manager of the Year

Barney Lopas (1992) Chris Ball (2013)

STMA Triple-A Sports Turf Manager of the Year

Chris Ball (2013)

MiLB Golden Bobblehead Awards

Best In-Game Promotion (2019, "Beat the Fridge Race")

PLAYER & COACH AWARDS

International League Most Valuable Player

Tommie Aaron (1967) Brett Butler (1981)

International League Most Valuable Pitcher

Craig McMurtry (1982) Brad Woodall (1994) Julio Teheran (2011)

Triple-A All-Star Game IL MVP

Mark Lemke (1989) Dale Polley (1990, Most Valuable Pitcher) Ryan Klesko (1993) Luis Lopez (1994) Doug Linton (2002) Johnny Estrada (2003)

International League Rookie of the Year

Dale Murphy (1977) Glenn Hubbard (1978) Brook Jacoby (1982) Brad Komminsk (1983) Chipper Jones (1993) Freddie Freeman (2010) Julio Teheran (2011) Ernesto Mejia (2012)

International League Manager of the Year

Eddie Haas (1981, 1982) Grady Little (1994) Damon Berryhill (2019)

LEAGUE PLAYERS OF THE WEEK (GWINNETT HISTORY)

RHP Charlie Morton (4/12/09) 1B Wes Timmons (6/7/09)

2010:

RHP Chris Resop (5/16/10) OF Matt Young (6/17/10) RHP Todd Redmond (7/4/10) DH Barbaro Canizares (8/15/10) OF Matt Young (8/22/10) RHP Todd Redmond (8/29/10)

2011:

LHP Mike Minor (4/25/11) RHP Julio Teheran (5/2/11) RHP Todd Redmond (5/23/11) LHP Mike Minor (6/6/11) OF Jose Constanza (6/13/11) RHP Julio Teheran (6/27/11) 1B Mauro Gomez (8/29/11)

2012:

OF Stefan Gartrell (5/6/12) 1B Ernesto Mejia (5/20/12) RHP Todd Redmond (5/20/12)

2013:

RHP Tim Corcoran (5/28/13) LHP Yohan Flande (8/6/13)

2014:

1B Ernesto Mejia (4/7/14) OF Joey Terdoslavich (4/28/14) INF Phil Gosselin (7/14/14) 1B Joey Terdoslavich (8/25/14) RHP Zach Stewart (9/2/14)

<u> 2015:</u>

RHP Matt Wisler (5/11/15) RHP Matt Wisler (6/1/15)

2016:

RHP Aaron Blair (4/25/16) RHP Williams Perez (5/9/16)

OF Lane Adams (4/17/17) RHP Lucas Sims (4/24/17) LHP Andrew Albers (7/17/17) OF Ronald Acuna Jr. (8/21/17) RHP Manny Barreda (9/5/17)

2018: OF Dustin Peterson (4/30/18) OF Danny Santana (5/28/18) RHP Lucas Sims (7/9/18) RHP Bryse Wilson (8/20/18) RHP Touki Toussaint (8/27/18)

2019:

RHP Mike Soroka (4/8/19) INF Andres Blanco (4/15/19) OF Austin Riley (5/13/19) INF Jack Lopez (6/24/19) OF Adam Duvall (9/3/19)

RHP Bryse Wilson (7/5/21) C William Contreras (7/19/21) RHP Kyle Wright (9/20/21)

RICHMOND & GWINNETT ALL-STARS

TRIPLE-A MIDSEASON ALL-STARS

1988: Joe Boever-P Tommy Greene-P 1989: Mark Lemke-2B Kent Mercker-P Jim Beauchamp-COACH 1990: Dale Polley-P

Yorkis Perez-P 1991: Armando Reynoso-P David Nied-P

Boi Rodriguez-INF Pete Smith-P Chris Chambliss-MGR 1993: Ryan Klesko-1B

Chipper Jones-SS Javy Lopez-C Bill Taylor-P Terry Clark-P

Luis Lopez-DH Brad Woodall-P Matt Murray-P 1995:

Eddie Perez-C Dale Polley-P 1996: Brad Woodall-P

1997: Randall Simon-INF 1998: Fausto Tejero-C Micah Bowie-P

Bruce Chen-P David Cortes-P 2000: Damian Moss-P 2001: Trey Moore-P Dax Norris-C

2002: Doug Linton-P Trey Hodges-P 2003: Johnny Estrada-C Jesse Garcia-INF

Andy Pratt-P Matt Whiteside-P 2004: Charles Thomas-OF

2005: Brayan Pena-C 2006: Carlos Mendez-1B 2007: Manny Acosta-P 2008: Barbaro Canizares-1B 2009: Barbaro Canizares-DH

Jairo Asencio-F Wes Timmons-1B Brooks Conrad-2B

1997: Tommy Gregg (.332)

2010: Barbaro Canizares-DH Mike Dunn-P Wes Timmons-3B Jose Constanza-OF Stefan Gartrell-OF Mauro Gomez-1B Julio Teheran-P 2012: Cory Gearrin-P

Ernesto Mejia-1B 2013: Ernesto Mejia-1B Joey Terdoslavich-OF 2014: Phil Gosselin-3B

Juan Jaime-P 2015: Manny Banuelos-P Carlos Fisher-P Ronnier Mustelier-OF 2016: 2017: Ozzie Albies-2B

Lucas Sims-P Kolby Allard-P 2018: Carlos Franco-1B Evan Phillips-P

Travis Demeritte-OF Ben Rowen-P

LEAGUE POSTSEASON ALL-STARS

1966: Bill Robinson-OF 1967: Jim Beauchamp-1B Felix Millan-2B Tommie Aaron-OF Ron Reed-P

Gil Garrido-SS 1968 Ralph Garr-OF 1969: 1970: Ralph Garr-OF Bob Beall-1B 1974: 1977: Dale Murphy-C

Mickey Mahler-P Hank Small-1B 1978: Glenn Hubbard-2B 1979-Tommy Boggs-P

1981: Brett Butler-OF Eddie Haas-MGR 1982: Craig McMurtry-P

Eddie Haas-MGR 1983: Gerald Perry-1B Brook Jacoby-3B Brad Komminsk-OF

Paul Zuvella-1B 1984: Milt Thompson-OF 1985

Larry Owen-C Gerald Perry-OF 1986: 1988: Dave Griffin-1B Lonnie Smith-DH

Mark Lemke-2B Greg Tubbs-OF Mark Eichhorn-P 1989: 1993: Ryan Klesko-1B

Chipper Jones-SS

Grady Little-MGR

Javy Lopez-C Tony Tarasco-OF Bill Taylor-P Luis Lopez-DH Brad Woodall-P

1995: Rod Nichols-RP 1997: Randall Simon-UTL Johnny Estrada-C 2003: Pete Orr-2B Matt Whiteside-P 2007: Martin Prado-2B 2009: Barbaro Canizares-DH Jairo Asencio-RP 2010: Freddie Freeman-1B Barbaro Canizares-DH 2011: Stefan Gartrell-OF Julio Teheran-SP

2013: Joey Terdoslavich-OF 2014: Phil Gosselin-UTL 2017: Ozzie Albies-2B 2019: Adam Duvall-OF Damon Berryhill-MGR

2012: Ernesto Mejia-1B

MLB FUTURES GAME SELECTIONS (GWN)

2009: Barbaro Canizares-1B (World) 2010: Mike Minor-LHP (USA)

2011: Julio Teheran-RHP (World) 2013: Joey Terdoslavich-OF (USA) 2014: Christian Bethancourt-C (World) 2018: Touki Toussaint-RHP (World)

2021: Drew Waters (National League)

RICHMOND ALL-STAR GAME HOSTING HISTORY

July 3, 1967 at Parker Field (Richmond, VA) South 4, North 3 (11 Innings); Attendance: 7,011

July 1, 1974 at Parker Field (Richmond, VA) New York Mets 2, IL All-Stars 1; Attendance: 6,593 July 25, 1985 at The Diamond (Richmond, VA) Game Cancelled due to rain

July 15, 1992 at The Diamond (Richmond, VA) AL Affiliates 2, NL Affiliates 1; Attendance: 12,186

LEAGUE ERA CHAMPIONS

RICHMOND & GWINNETT PLAYERS IN TRIPLE CROWN CATEGORIES

LEAGUE BATTING CHAMPIONS

1969: Ralph Garr (.329) 2010: Barbaro Canizares (.341) 1970: Ralph Garr (.386) 2012: Jose Constanza (.314)

1975: Pablo Torrealba (1.45) 1990: Paul Marak (2.49)

1995: Jason Schmidt (2.25) 2019: Bryse Wilson (3.42) 1991: Armando Revnoso (2.61) 2021: Kyle Wright (3.02) 1994: Brad Woodall (2.38)

LEAGUE HOME RUN CHAMPIONS

1967: Jim Beauchamp (25) 1978: Hank Small (25) 1968: Dave Nicholson (34) 1988: Dave Griffin (21) 1970: Hal Breeden (37)

LEAGUE VICTORY LEADERS

1981: Ken Dayley (13) 1993: Mike Birkbeck (13)* 1982: Craig McMurtry (17) 1994: Brad Woodall (15) 1983: Larry McWilliams (13)* 1995: Jimmy Williams (12)*^ 1986: Charlie Puleo (14) 2002: Trey Hodges (15) 2011: Julio Teheran (15) 1989: Gary Eave (13)* 1992: David Nied (14) 2019: Kyle Wright (11)

LEAGUE RBI CHAMPIONS

1968: Dave Nicholson (86) 2011: Stefan Gartrell (94)& 2012: Ernesto Mejia (92) 2013: Ernesto Mejia (83) 1977: Dale Murphy (90) 1978: Hank Small (101) 1979: Jerry Keller (75)* 1997: Randall Simon (102)

LEAGUE STRIKEOUT LEADERS

1979: Tommy Boggs (138) 1993: Mike Birkbeck (136)* 1981 Ken Dayley (162) Charlie Puleo (124) 2002: Doug Linton (160) 2003: Andy Pratt (161) 1986: 1989: Kent Mercker (144) 2004: Chuck Smith (129)* David Nied (159) 2021: Kyle Wright (137) 1992:

*Finished tied for IL lead &Split season between Charlotte and Gwinnett Split season between Norfolk and Richmond

FROM GWINNETT TO "THE SHOW"

The all-time list of players to make Major League debuts following their debuts with Gwinnett. This list does not include players who had previous Major League experience prior to playing for Gwinnett.

106 Players as of October 2021

2009 Debuts (6):

SS Diory Hernandez (5/21/09 with Atlanta)

P Kris Medlen (5/21/09 with Atlanta)

P Tommy Hanson (6/7/09 with Atlanta)

1B/DH Barbaro Canizares (6/11/09 with Atlanta)

P Jairo Asencio (7/12/09 with Atlanta)

OF Reid Gorecki (8/17/09 with Atlanta)

2010 Debuts (8):

OF Jason Heyward (4/5/10 with Atlanta)

P Jonny Venters (4/17/10 with Atlanta)

3B Brandon Hicks (5/5/10 with Atlanta)

P Craig Kimbrel (5/7/10 with Atlanta)

P Mike Minor (8/9/10 with Atlanta)

1B Freddie Freeman (9/1/10 with Atlanta)

P Brandon Beachy (9/20/10 with Atlanta)

C J.C. Boscan (10/1/10 with Atlanta)

2011 Debuts (8):

OF Matt Young (4/3/11 with Atlanta)

P Cory Gearrin (4/25/11 with Atlanta)

P Julio Teheran (5/7/11 with Atlanta)

P Scott Diamond (7/18/11 with Minnesota)

OF Jose Constanza (7/29/11 with Atlanta)

P Arodys Vizcaino (8/10/11 with Atlanta) P Juan Abreu (8/29/11 with Houston)

OF Antoan Richardson (9/4/11 with Átlanta)

2012 Debuts (6):

SS Tyler Pastornicky (4/5/12 with Atlanta)

P J.J. Hoover (4/25/12 with Cincinnati)

1B Mauro Gomez (5/13/12 with Boston)

P Todd Redmond (8/18/12 with Cincinnati)

P Deunte Heath (9/1/12 with Chicago White Sox)

P Jaye Chapman (9/4/12 with Chicago Cubs)

2013 Debuts (6):

P Cory Rasmus (5/22/13 with Atlanta)

SS Ed Lucas (5/30/13 with Miami)

OF Joey Terdoslavich (7/4/13 with Atlanta)

OF Todd Cunningham (7/30/13 with Atlanta)

2B Phil Gosselin (8/16/13 with Atlanta)

P David Hale (9/13/13 with Atlanta)

2014 Debuts (5):

2B Tommy La Stella (5/28/14 with Atlanta)

P Ryan Buchter (6/20/14 with Atlanta)

P Juan Jaime (6/20/14 with Atlanta)

P Yohan Flande (6/25/14 with Colorado)

P Erik Cordier (9/3/14 with San Francisco

2015 Debuts (16):

P Cody Martin (4/7/15 with Atlanta)

P Sean Gilmartin (4/10/15 with New York Mets)

P Sugar Ray Marimon (4/14/15 with Atlanta)

P John Cornely (4/29/15 with Atlanta)

P Williams Perez (5/8/15 with Atlanta)

3B Adonis Garcia (5/19/15 with Atlanta)

P Michael Broadway (6/13/15 with San Francisco)

SS Daniel Castro (6/17/15 with Atlanta)

P Matt Wisler (6/19/15 with Atlanta)

P Jake Brigham (6/30/15 with Atlanta)

P Ryan Kelly (6/30/15 with Atlanta) P Manny Banuelos (7/2/15 with Atlanta)

P Matt Marksberry (7/31/15 with Atlanta)

2B Jose Peraza (8/10/15 with Los Angeles Dodgers)

3B Hector Olivera (9/1/15 with Atlanta)

P Ryan Weber (9/8/15 with Atlanta)

2016 Debuts (11):

OF Mallex Smith (4/11/16 with Atlanta)

P Hunter Cervenka (4/12/16 with Atlanta)

P Aaron Blair (4/24/16 with Atlanta)

P Tyrell Jenkins (6/22/16 with Atlanta)

P Joel De La Cruz (6/29/16 with Atlanta)

P James Hoyt (8/3/16 with Houston)

P Rob Whalen (8/3/16 with Atlanta)

P Madison Younginer (8/7/16 with Atlanta)

P Jason Hursh (8/13/16 with Atlanta)

P Jed Bradley (9/3/16 with Atlanta)

3B Rio Ruiz (9/18/16 with Atlanta)

2017 Debuts (7):

INF Johan Camargo (4/11/17 with Atlanta)

P Sean Newcomb (6/10/17 with Atlanta)

2B Ozzie Albies (8/1/17 with Atlanta)

P Lucas Sims (8/1/17 with Atlanta)

P A.J. Minter (8/23/17 with Atlanta)

C David Freitas (8/30/17 with Atlanta) P Luiz Gohara (9/6/17 with Atlanta)

2018 Debuts (12):

P Jesse Biddle (4/21/18 with Atlanta)

OF Ronald Acuna Jr. (4/25/18 with Atlanta)

P Mike Soroka (5/1/18 with Atlanta)

OF Dustin Peterson (5/28/18 with Atlanta)

P Evan Phillips (7/3/18 with Atlanta)

P Kolby Allard (7/31/18 with Atlanta)

P Adam McCreery (8/9/18 with Atlanta) P Wes Parsons (8/9/18 with Atlanta)

P Chad Sobotka (8/10/18 with Atlanta)

P Touki Toussaint (8/13/18 with Atlanta)

P Bryse Wilson (8/20/18 with Atlanta)

P Kyle Wright (9/4/18 with Atlanta)

2019 Debuts (9):

P Chris Ellis (3/31/19 with Kansas City)

C Alex Jackson (4/7/19 with Atlanta)

P Jacob Webb (4/16/19 with Atlanta)

3B/LF Austin Riley (5/15/19 with Atlanta) P Huascar Ynoa (6/16/19 with Atlanta)

P Jeremy Walker (7/26/19 with Atlanta)

OF Travis Demeritte (8/2/19 with Detroit)

P Brian Moran (9/5/19 with Miami)

P Enderson Franco (9/18/19 with San Francisco)

2020 Debuts (5):

C Joseph Odom (7/28/20 with Seattle)

OF Cristian Pache (8/21/20 with Atlanta)

P Ian Anderson (8/26/20 with Atlanta)

P Patrick Weigel (9/4/20 with Atlanta)

P Tucker Davidson (9/26/20 with Atlanta)

2021 Debuts (7):

P Aaron Northcraft (4/24/21 with San Diego)

INF Luis Marte (6/1/21 with Miami)

P Kyle Muller (6/16/21 with Atlanta)

INF Jack Lopez (9/2/21 with Boston)

P Manny Barreda (9/8/21 with Baltimore) P Spencer Strider (10/1/21 with Atlanta)

P Dylan Lee (10/1/21 with Atlanta)

FRANCHISE HALL-OF-FAMERS

INTERNATIONAL LEAGUE

Atlanta Crackers

Joe Morgan (INF/OF) - Elected 2008 Bobby Tiefenauer (P) - Elected 2008 Harry "The Hat" Walker (MGR) - Elected 2009

Richmond Braves

Tommie Aaron (OF/MGR) - Elected 2008 Ralph Garr (OF) - Elected 2008 Jeff Manto (INF/OF) - Elected 2014 Mike Hessman INF/OF) - Elected 2018 Bobby Cox (3B) - Elected 2019 Chipper Jones (SS) - Elected 2020

MAJOR LEAGUE BASEBALL

Richmond Braves

Bob Lemon (MGR) - Elected 1975 Phil Niekro (P/MGR) - Elected 1991 Bobby Cox (3B) - Elected 2014 Tony LaRussa (INF) - Elected 2014 John Smoltz (P) - Elected 2015 Chipper Jones (SS) - Elected 2018


Gwinnett Braves/Stripers

Tom Glavine (Richmond/Gwinnett P) - Elected 2014

RETIRED NUMBERS

23 - TOMMIE AARON

The only man in the International League since 1935 to earn Most Valuable Player honors and manage a Governors' Cup champion, Tommie Aaron played for the Richmond Braves for four seasons (1966-67, 1971-72) and managed the club for two seasons (1977-78). He hit .309 as the IL MVP in 1967, helping the Braves capture the IL pennant. Ten seasons later, he became the league's first African-American manager, and in just his second season at the helm, led Richmond to the Governors' Cup Championship in 1978. Aaron's number 23 was originally retired at "The Diamond" in Richmond in 1985, shortly after his passing in 1984.



42 - JACKIE ROBINSON

Retired by all of professional baseball in 1997, the number 42 worn by trailblazer and Baseball Hall-of-Famer Jackie Robinson was added to the Coolray Field outfield wall on April 15, 2012 to honor "Jackie Robinson Day."

Additionally, no Gwinnett players wear any of the 10 numbers retired by the Atlanta Braves:

3 - DALE MURPHY
6 - BOBBY COX
10 - CHIPPER JONES
21 - WARREN SPAHN
29 - JOHN SMOLTZ
31 - GREG MADDUX
35 - PHIL NIEKRO
41 - EDDIE MATHEWS
44 - HANK AARON
47- TOM GLAVINE



Pictured: Baseball Hall of Famer Tom Glavine wore No. 47 while making two starts with Gwinnett in 2009.



ATLANTA BRAVES ORGANIZATION

Acquired from Cleveland at the trade deadline, outfielder Eddie Rosario made his Atlanta organization debut on a rehab assignment with Gwinnett in August. He went on to star for the Braves in the 2021 Postseason, earning MVP honors for the National League Championship Series.



ATLANTA BRAVES



Established	1871 (Member of the National League Since 1876)
	1914, 1957, 1995, 2021
Ballpark	Truist Park (Opened 2017)
Address	1100 Circle 75 Parkway SE, Atlanta, GA 30339
Phone	
Website / Twitter	braves.com / @Braves
2021 Record	88-73 (Won NL East, National League Pennant, World Series)

2021 REGULAR SEASON TEAM RANKINGS

Batting: .244 (12th of 30 Teams) **ERA:** 3.88 (8th of 30 Teams) **Fielding:** .988 (2nd of 30 Teams)

2021 REGULAR SEASON BATTING																
	AVG	G	AB	R	Н	ТВ	2B	3B	HR	RBI	BB	SO	SB/CS	ОВР	SLG	OPS
Acuna Jr., Ronald	.283	82	297	72	84	177	19	1	24	52	49	85	17/6	.394	.596	.990
Adrianza, Ehire	.247	109	182	32	45	73	9	2	5	28	21	42	0/0	.327	.401	.728
Albies, Ozzie	.259	156	629	103	163	307	40	7	30	106	47	128	20/4	.310	.488	.799
Almonte, Abraham	.216	64	148	20	32	59	12	0	5	19	26	38	1/1	.331	.399	.730
Anderson, lan	.054	22	37	0	2	3	1	0	0	0	1	29	0/0	.079	.081	.160
Arcia, Orlando	.214	32	70	9	15	24	3	0	2	13	7	16	1/0	.282	.343	.625
Camargo, Johan	.000	15	16	1	0	0	0	0	0	0	2	6	0/0	.111	.000	.111
Chavez, Jesse	.000	30	3	0	0	0	0	0	0	0	0	3	0/0	.000	.000	.000
Contreras, William	.215	52	163	19	35	65	4	1	8	23	19	54	0/0	.303	.399	.702
d'Arnaud, Travis	.220	60	209	21	46	81	14	0	7	26	17	53	0/0	.284	.388	.671
Davidson, Tucker	.000	4	6	0	0	0	0	0	0	0	0	6	0/0	.000	.000	.000
Duvall, Adam	.226	55	199	26	45	102	7	1	16	45	14	69	0/0	.287	.514	.800
Freeman, Freddie	.300	159	600	120	180	302	25	2	21	83	85	107	8/3	.393	.503	.896
Fried, Max	.273	31	55	7	15	18	3	0	0	5	4	18	0/0	.322	.327	.649
Heredia, Guillermo	.220	120	305	46	67	108	26	0	5	26	32	81	0/0	.311	.354	.665
Inciarte, Ender	.215	52	79	11	17	25	2	0	2	10	7	22	1/0	.276	.316	.592
Jackson, Alex	.043	10	23	2	1	1	0	0	0	0	2	13	0/0	.214	.043	.258
Kazmar Jr., Sean	.000	3	2	0	0	0	0	0	0	0	0	0	0/0	.000	.000	.000
Lucroy, Jonathan	.200	2	5	2	1	1	0	0	0	1	3	2	0/0	.500	.200	.700
Mathis, Jeff	.000	3	9	0	0	0	0	0	0	0	0	5	0/0	.000	.000	.000
Minter, A.J.	.000	57	1	0	0	0	0	0	0	0	0	1	0/0	.000	.000	.000
Morton, Charlie	.127	31	55	5	7	8	1	0	0	1	0	31	0/0	.127	.145	.273
Muller, Kyle	.091	9	11	0	1	1	0	0	0	0	1	7	0/0	.167	.091	.258
Newcomb, Sean	.000	29	1	0	0	0	0	0	0	0	0	1	0/0	.000	.000	.000
Ozuna, Marcell	.213	48	188	21	40	67	6	0	7	26	19	46	0/0	.288	.356	.645
Pache, Cristian	.111	22	63	6	7	13	3	0	1	4	2	25	0/0	.152	.206	.358
Pederson, Joc	.249	64	173	20	43	74	8	1	7	22	17	43	0/0	.325	.428	.752
Riley, Austin	.303	160	590	91	179	313	33	1	33	107	52	168	0/1	.367	.531	.898
Rosario, Eddie	.271	33	96	13	26	55	_ 4	2	7	16	9	14	2/1	.330	.573	.903
Sandoval, Pablo	.178	69	73	11	13	25	0	0	4	11	11	25	0/0	.302	.342	.645
Santana, Edgar	.000	38	1	0	0	0	0	0	0	0	0	1	0/0	.000	.000	.000
Smith, Kevin	.165	30	91	6	15	18	3	0	0	3	10	29	0/0	.248	.198	.445
Smyly, Drew	.073	29	41	0	3	3	0	0	0	0	0	19	0/0	.073	.073	.146
Soler, Jorge	.269	55	208	36	56	109	11	0	14	33	29	45	0/0	.358	.524	.882
Strider, Spencer	.000	2	1	0	0	0	0	0	0	0	0	1	0/0	.000	.000	.000
Swanson, Dansby	.248	160	588	78	146	264	33	2	27	88	52	167	9/3	.311	.449	.760
Tomlin, Josh	.333	35	3	0	1	1	0	0	0	0	1	1	0/0	.500	.333	.833
Toussaint, Touki	.000	10	15	1	0	0	0	0	0	0	2	9	0/0	.118	.000	.118
Vogt, Stephen	.167	26	78	7	13	19	0	0	2	8	- 8	20	0/0	.241	.244	.485
Webb, Jacob	.000	32	2	0	0	0	0	0	0	0	0	2	0/0	.000	.000	.000
Wilson, Bryse	.083	8	12	0	1	1	0	0	0	0	0	5	0/0	.154	.083	.237
Wright, Kyle	.333	2	3	1	1	2	1	0	0	0	0	1	0/0	.333	.667	1.000
Ynoa, Huascar	.219	18	32	3	7	14	1	0	2	6	0	15	0/0	.219	.438	.656
TEAM TOTALS	.244	161	5363	790	1307	2333	269	20	239	762	549	1453	59/19	.319	.435	.754

								_	CHING								
	W-L	ERA	G	GS	CG	SHO	GF	HLD	SV/OP	IP	Н	R	ER	HR	BB	SO	BAA
Anderson, lan	9-5	3.58	24	24	0	0	0	0	0/0	128.1	105	51	51	_16	53	124	.221
Biddle, Jesse	0-0	8.44	8	0	0	0	0	0	0/0	10.2	10	10	10	1	- 8	11	.263
Chavez, Jesse	3-2	2.14	30	4	0	0	- 6	2	0/1	33.2	23	9	8	0	11	36	.192
Davidson, Tucker	0-0	3.60	4	4	0	0	0	0	0/0	20.0	15	8	8	_ 3	_ 8	18	.205
Dayton, Grant	0-0	6.23	13	0	0	0	3	1	0/0	13.0	15	10	9	2	6	14	.283
Edwards Jr., Carl	0-0	81.00	1	0	0	0	0	0	0/0	0.1	3	3	3	1	1	1	.750
Flaa, Jay	0-0	27.00	1	0	0	0	0	0	0/0	1.1	3	4	4	2	1	2	.429
Fried, Max	14-7	3.04	28	28	2	2	0	0	0/0	165.2	139	61	56	15	41	158	.227
Greene, Shane	0-1	8.47	19	0	0	0	5	2	0/1	17.0	22	16	16	5	9	17	.301
Jackson, Luke	2-2	1.98	71	0	0	0	5	31	0/4	63.2	45	15	14	6	29	70	.198
Jones, Nate	0-2	3.48	12	0	0	0	4	3	0/1	10.1	8	6	4	3	10	7	.205
Lee, Dylan	0-0	9.00	2	0	0	0	0	0	0/0	2.0	3	2	2	1	0	3	.333
Martin, Chris	2-4	3.95	46	0	0	0	- 8	13	1/5	43.1	49	20	19	4	6	33	.290
Matzek, Tyler	0-4	2.57	69	0	0	0	13	24	0/1	63.0	40	19	18	3	37	77	.182
Minter, A.J.	3-6	3.78	61	0	0	0	4	23	0/6	52.1	44	27	22	2	20	57	.226
Morton, Charlie	14-6	3.34	33	33	0	0	0	0	0/0	185.2	136	77	69	16	58	216	.203
Muller, Kyle	2-4	4.17	9	8	0	0	0	0	0/0	36.2	26	17	17	2	20	37	.202
Newcomb, Sean	2-0	4.73	32	0	0	0	5	2	1/2	32.1	28	17	17	1	27	43	.235
Rodriguez, Richard	1-2	3.12	27	0	0	0	3	8	0/0	26.0	23	9	9	6	5	9	.230
Santana, Edgar	3-0	3.59	41	0	0	0	13	3	0/0	42.2	37	20	17	0	12	33	.228
Smith, Will	3-7	3.44	71	0	0	0	60	0	37/43	68.0	49	27	26	11	28	87	.198
Smyly, Drew	11-4	4.48	29	23	0	0	2	0	0/0	126.2	133	69	63	27	41	117	.269
Strider, Spencer	1-0	3.86	2	0	0	0	0	0	0/0	2.1	2	1	1	1	1	0	.250
Tice, Ty	0-0	0.00	1	0	0	0	1	0	0/0	1.0	1	0	0	0	1	0	.250
Tomlin, Josh	4-0	6.57	35	0	0	0	6	1	0/0	49.1	69	36	36	10	5	37	.327
Toussaint, Touki	3-3	4.50	11	10	0	0	1	0	0/0	50.0	43	28	25	11	22	48	.234
Webb, Jacob	5-4	4.19	34	0	0	0	15	0	1/3	34.1	38	22	16	4	14	33	.279
Wilson, Bryse	2-3	5.88	8	8	0	0	0	0	0/0	33.2	45	23	22	7	12	23	.328
Wright, Kyle	0-1	9.95	2	2	0	0	0	0	0/0	6.1	7	7	7	2	5	6	.292
Ynoa, Huascar	4-6	4.05	18	17	0	0	0	0	0/0	9.10	76	42	41	14	25	100	.224
TEAM TOTALS	88-73	3.88	161	161	2	18	159	113	40/67	3.88	1237	656	608	183	516	1417	.234

				7	2021 F	POSTS	FASO	N STA	TISTICS	:							
HITTERS	AVG	G	AB	R	Н	ТВ	2B			RBI	BB	SO	SB/C	s	OBP	SLG	OPS
Adrianza, Ehire	.100	10	10	1	1	2	1	0		0	0	2	0/0	-	.100	.200	.300
Albies, Ozzie	.254	16	63	12	16	19	3	0	0	2	6	14	3/0		.319	.302	.620
Anderson, lan	.000	4	4	0	0	0	0	0	0	0	0	3	0/0		.000	.000	.000
Arcia, Orlando	.000	6	4	0	0	0	0	0	0	0	1	1	0/0		.200	.000	.200
Camargo, Johan	.000	4	4	0	0	0	0	0	0	0	0	2	0/0		.000	.000	.000
Contreras, William	.000	1	1	0	0	0	- 0	0	0	0	0	-0	0/0		.000	.000	.000
d'Arnaud, Travis	.236	16	55	7	13	20	1	0	2	3	-6	23	0/0		.311	.364	.675
Davidson, Tucker	.000	1	1	0	0	0	0	0	0	0	0	1	0/0		.000	.000	.000
Duvall, Adam	.220	16	59	4	13	24	0	1	3	10	3	16	0/0		.266	.407	.672
Freeman, Freddie	.304	16	56	8	17	35	3	0		11	12	17	1/0		.420	.625	1.045
Fried, Max	.000	3	5	0	0	0	0	0		0	0	5	0/0		.000	.000	.000
Gore, Terrance	.000	1	0	0	0	0	0	0	0	0	0	0	0/0		.000		
Heredia, Guillermo	.000	10	3	0	0	0	0	0	0	0	0	0	0/0		.250	.000	.250
Minter, A.J.	.000	7	1	0	0	0	0	- 0	0	0	0	0	0/0		.000	.000	.000
Morton, Charlie	.000	3	5	0	0	0	0	- 0		0	0	3	0/0		.000	.000	.000
Pache, Cristian	.000	2	0	0	0	0	0	0	0	0	0	0	0/0		.000	.000	000
Pederson, Joc	.205	15	44	4	9	18	0	0		9	2	12	0/0		.271	.409	.680
	.205	16	65	7	18	29	5	0	2	8	3	25	0/0		.309	.446	.755
Riley, Austin	.383	16	60	11	23	37	3	1	3	11	8	10	1/1		.456	.617	1.073
Rosario, Eddie						0											
Smyly, Drew	.000	2	1	0	0		0	0	0	0	0	0	0/0		.000	.000	.000
Soler, Jorge	.242	11	33	5	8	20	3	0		6	5	12	0/0		.342	.606	.948
Swanson, Dansby	.224	16	58	6	13	20	1	0		4	3	15	1/0		.262	.345	.607
Wright, Kyle	.000	1	1	0	0	0	0	0	0	0	0	1	0/0		.000	.000	.000
TEAM TOTALS	.246	16	533	65	131	224	20		23	64	49	162	6/1		.313	.420	.733
PITCHERS	W-L	ERA	G	GS	CG	SHO	GF	HLD	SV/OP	IP	Н	R	ER	HR		so	BAA
Anderson, Ian	2-0	1.59	4	4	0	0	0	0	0/0	17.0	9	3	3	1	7	16	.153
Chavez, Jesse	0-0	0.00	7	1	0	0	1	1	0/0	6.1	5	0	0	0	3	2	.217
Davidson, Tucker	0-0	9.00	1	1	0	0	0	0	0/0	2.0	2	4	2	0	3	1	.286
Fried, Max	2-2	4.23	5	5	0	0	0	0	0/0	27.2	30	13	13	3	3	29	.275
Jackson, Luke	0-1	5.19	11	0	0	0	0	4	0/1	8.2	11	5	5	1	4	9	.314
Lee, Dylan	0-0	6.00	3	1	0	0	0	0	0/0	3.0	4		2	1	2	4	.286
Martin, Chris Matzek, Tyler	0-0 3-0	2.08	5 13	0	0	0	1	5	0/0	4.1 15.2	10	1 3	3	0	0	3 24	.235
Minter, A.J.	1-1	3.00	8	0	0	0	0	3	0/0	12.0	8	4	4	0	4	18	.182
Morton, Charlie	0-1	3.24	4	4	0	0	0	0	0/1	16.2	 11		6	2	10	22	.183
Smith, Will	2-0	0.00	11	0	0	0	11	0	6/6	11.0	 5	0	0	0	3	8	.139
Smyly, Drew	1-0	6.14	3	0	0	0	1	0	0/0	7.1	9	-5	5	1	2	- 8	.139
Webb, Jacob	0-0	21.60	2	0	0	0	1	0	0/0	1.2	4	4	4	1	1	3	.444
Wright, Kyle	0-0	1.59	2	0	0	0	_ <u>-</u>	0	0/0	5.2	_ - _	1	1	1	3	6	.227
Ynoa, Huascar	0-0	18.00	1	0	0	0	0	0	0/0	1.0			2	1	1	2	.400
TEAM TOTALS	11-5	3.28	16	16	0	4	16	13	6/8	140.0	119	53	51	13	50	155	.226

ATLANTA BRAVES 40-MAN ROSTER (AS OF MARCH 22, 2022) HT WT WT PITCHERS (26) B/T DOB CATCHERS (4) B/T HT DOB R/R 5/2/98 12/24/97 Ian Anderson 6-3 170 William Contreras R/R 6-0 180 Tucker Davidson L/L 6-2 215 3/25/96 16 Travis d'Arnaud R/R 6-2 210 2/10/89 54 Max Fried L/L 6-4 190 1/18/94 9 Manny Piña R/R 6-0 222 6/5/87 77 Luke Jackson R/R 6-2 210 8/24/91 Chadwick Tromp R/R 5-8 221 3/21/95 Jay Jackson (IL-60) R/R 6-1 195 10/27/87 45 74 Kenley Jansen S/R 6-5 265 9/30/87 **INFIELDERS (5)** HT WT DOB B/T 89 Dylan Lee L/L 6-3 214 8/1/94 Ozzie Albies S/R 5-8 165 1/7/97 68 Tyler Matzek L/L 6-3 230 10/19/90 Orlando Arcia R/R 6-0 11 187 8/4/94 Collin McHugh 32 R/R 6-2 191 6/19/87 28 Matt Olson L/R 6-5 225 3/29/94 33 A.J. Minter L/L 6-0 215 9/2/93 R/R Austin Riley 6-3 240 4/2/97 R/R 50 Charlie Morton 6-5 215 11/12/83 **Dansby Swanson** R/R 6-1 190 2/11/94 R/L 66 Kyle Muller 6-7 250 10/7/97 15 Sean Newcomb L/L 6-5 255 6/12/93 **OUTFIELDERS (8)** HT WT DOB B/T Alan Rangel R/R 6-2 170 8/21/97 13 Ronald Acuña Jr. R/R 6-0 205 12/18/97 51 Will Smith R/L 6-5 255 7/10/89 Travis Demeritte R/R 9/30/94 6-0 180 40 Mike Soroka (IL-60) R/R 6-5 225 8/4/97 25 Alex Dickerson L/L 6-2 226 5/26/90 Spencer Strider R/R 6-0 10/28/98 65 195 14 Adam Duvall R/R 6-1 215 9/4/88 Freddy Tarnok R/R 6-3 185 11/24/98 67 38 Guillermo Heredia R/L 5-10 195 1/31/91 Tyler Thornburg R/R 5-11 190 63 9/29/88 20 Marcell Ozuna 225 11/12/90 R/R 6-1 62 Touki Toussaint R/R 6-3 215 6/20/96 Eddie Rosario L/R 6-1 190 9/28/91 6-2 Jacob Webb R/R 210 8/15/93 61 Drew Waters S/R 6-2 12/30/98 185 73 Brooks Wilson L/R 6-2 205 3/15/96 78 William Woods R/R 6-3 190 12/29/98 Kyle Wright R/R 6-4 215 10/2/95 49 Kirby Yates (IL-60) L/R 5-10 205 3/25/87 19 Huascar Ynoa R/R 6-2 220 5/28/98

	ATLA	NTA E	RAVI	ES NO	IN-ROS	TER I	NVITEES (as of ma	RCH 22	, 2022)		
#	PITCHERS (15)	B/T	HT	WT	DOB	#	INFIELDERS (9)	B/T	HT	WT	DOB
52	R.J. Alaniz	R/R	6-4	220	6/14/91	29	Jordan Cowan	L/R	6-0	160	4/13/95
53	Brad Brach	R/R	6-6	215	4/12/86	18	Ryan Goins	L/R	5-10	180	2/13/88
79	Jasseel De La Cruz	R/R	6-1	195	6/26/97	34	Yariel Gonzalez	S/R	6-1	190	6/1/94
83	Indigo Diaz	R/R	6-5	250	10/14/98	23	Phil Gosselin	R/R	6-1	188	10/3/88
84	Bryce Elder	R/R	6-2	220	5/19/99	86	Vaughn Grissom	R/R	6-3	180	1/5/01
70	Tyler Ferguson	R/R	6-4	225	10/5/93	17	Brock Holt	L/R	5-10	180	6/11/88
26	Jake Higginbotham	L/L	6-0	190	1/11/96	69	John Nogowski	R/L	6-0	245	1/5/93
15	Odalvi Javier	R/R	6-0	180	9/4/96	75	Braden Shewmake	L/R	6-4	190	11/19/97
56	Darren O'Day	R/R	6-4	220	10/22/82	46	Pat Valaika	R/R	6-0	200	9/9/92
91	Brandyn Sittinger	R/R	6-1	200	6/6/94						
95	Michael Tonkin	R/R	6-7	220	11/19/89	#	OUTFIELDERS (3)	B/T	HT	WT	DOB
55	Nick Vincent	R/R	5-10	185	7/12/86	30	Justin Dean	R/R	5-8	185	12/6/96
87	Darius Vines	R/R	6-1	190	4/30/98	88	Jesse Franklin V	L/L	6-1	215	12/1/98
81	Victor Vodnik	R/R	6-0	200	10/9/99	76	Michael Harris II	L/L	6-0	195	3/7/01
75	Brandon White	R/R	6-2	215	12/21/94						
#	CATCHERS (4)	B/T	HT	WT	DOB						
80	Logan Brown	L/R	6-0	195	9/14/96						
82	Hendrik Clementina	R/R	6-0	250	6/17/97						
58	Arden Pabst	R/R	6-1	205	3/14/95						
14	Javier Valdes	R/R	5-10	195	11/19/98						

ATLANTA BRAVES 2022 COACHING STAFF

Manager:Brian SnitkerBench Coach:Walt WeissPitching Coach:Rick KranitzHitting Coach:Kevin SeitzerFirst Base Coach:Eric YoungThird Base Coach:Ron WashingtonBullpen Coach:Drew French

Catching Coach:
Assistant Hitting Coach:
Assistant Hitting Coach:
Hitting Consultant:
Bullpen Catcher:
Bullpen Catcher:
Batting Practice Pitcher:

Sal Fasano Jose Castro Bobby Magallanes Chipper Jones Jimmy Leo Jose Yepez Tomas Perez



Pictured: Atlanta Braves skipper and 2018 National League Manager of the Year Brian Snitker went 161-164 (.495) in 325 games as Gwinnett's manager from 2014 until early 2016 (Taylor Botta).

ADDITIONAL STAFF

ADDITIONAL STAIT	
Director of Equipment & Clubhouse Services	
Assistant Manager, Equipment & Clubhouse Services	Eric Durban
Assistant Manager, Equipment & Clubhouse Services	Chris Hunter
Manager, Visiting Clubhouse	Fred Stone
Director of Player Health/Head Athletic Trainer	
Head Physical Therapist	Pete Cicinelli
Assistant Physical Therapist	Nick Valencia
Massage Therapist	Nate Leet
Head Strength & Conditioning Coach	Brad Scott
Assistant Strength & Conditioning Coach	Jordan Wolf
Assistant Athletic Trainer	Jeff Stevenson
Manager, Video Operations	Rob Smith
Manager, Video Operations	Braeden Schlehuber

ATLANTA BRAVES EXECUTIVES & BASEBALL OPERATIONS STAFF

Persident & CEO, Allanta Braves Derek Schiller	EXECUTIVES	
President & CEO, Braves Development Company		Terry McGuirk
President, Baseball Operations & General Manager. Executive Vice President, Chief Financial Officer. Executive Vice President, Chief Financial Officer. Executive Vice President, Chief Financial Officer. Baseball Operations. Chief Culture Officer. Baseball Operations. Vice Chairman, Emeritus. Dana Brown Vice President, Minor League Affaitats & Strategic Planning. Chief Culture Officer. Baseball Operations. Vice President, Esouting. Dana Brown Vice President, Baseball Development. Mike Fast Sacial States of the States of States		
Executive Vice President, Chief Legal Officer		
Executive Vice President, Chief Financial Officer Executive Vice President, Chief Culture Officer DeRetta Rhodes, Ph.D. John Schuerholz BASEBALL OPERATIONS Vice President, Scouling Dana Brown Vice President, Scouling Dana Brown Vice President, Scouling Mike Fast Assistant General Manager, Research & Development Jason Paré Assistant General Manager, Player Development Baseball Agentation Jason Paré Assistant General Manager, Player Development Beneral Manager, Major League Operations Beneral Manager, Player Beneral Manager, Player		
Executive Vice President, Minor League Affiliates & Strategic Planning. DeRetta Rhodes, PhD. Vice Chairman, Emeritus. John Schuerhotz Scheman, Emeritus. John Schuerhotz Scheman, Emeritus. John Schuerhotz Scheman, Emeritus. John Schuerhotz Scheman, Emeritus. John Schuerhotz Jason Paris Assistant General Manager, Player Development. Ben Sestanovich Special Assistant of the General Manager (Player Development. Ben Sestanovich Special Assistant to the General Manager (Player Development. Director, Minor League Operations. Director, Minor League Operations. Director, Minor League Operations. John American Operations John Manager, Baseball Asystems. Geraret Wilson Lead Developer, Baseball Systems. Geraret Wilson John Schuerhotz Senior Data Scientist Lead Developer, Baseball Systems. Senior Data Scientist Lead Developer (League Operations) John Scientist Lead Developer (League Operations) Lead Developer (League Operations) Lead Developer (League Operations) League Operations John Manager, Major League Operations League Operations John Manager, Major League Operations John Manager, Pamily Relations John Major League Operations John	Executive Vice President, Chief Eigencial Officer	Greg Heller
Executive Vice President, Chief Culture Officer BASEBALL OPERATIONS Vice President, Scouling Assistant General Manager, Research & Development Jason Paré Assistant General Manager, Player Development Ben Sestanovich Ben Sestanovich Special Assistant to the General Manager Bobby Cox Senior Director, Baseball Administration Director, Minor League Operations Jordan Assistant Development Jordan Manager, Baseball Systems General Manager, Baseball Systems General Manager, Baseball Systems Jordan Manager, Baseball Systems General Wilson Gener		
Vice President, Scotting Vice President, Sassball Development Vice President, Baseball Development Vice President, Baseball Development Mike Fast Assistant General Manager, Player Development Special Assistant to the General Manager Ben Sestanovich Special Assistant to the General Manager Bibly Cox Bibly		
Vice President, Scoutling Vice President, Baseball Development Milke Fast Assistant General Manager, Research & Development. Ben Sestand General Manager, Player Development. Ben Sestand General Manager, Player Development. Ben Sestandvich Special Assistant to the General Manager and Special Assistant to General Manager and Special Assistant Major League Operations Manager Assistant Special Assistant Major League Operations Doug Wachter Special Assistant Major League Operations Dougland Special Assistant Director, Baseball Development Assistant Director, Baseball Development Special Assistant Director, Baseball Development Special Assistant Director, Baseball Development Special Special Special Assistant Director, Special Assistant Director, Special Assistant Director, Special Assistant Director, Special Special Assistant Director, Special Assistant Director, Special Development Special Sp		
Vice President, Scoutling Vice President, Baseball Development Milke Fast Assistant General Manager, Research & Development. Ben Sestand General Manager, Player Development. Ben Sestand General Manager, Player Development. Ben Sestandvich Special Assistant to the General Manager and Special Assistant to General Manager and Special Assistant Major League Operations Manager Assistant Special Assistant Major League Operations Doug Wachter Special Assistant Major League Operations Dougland Special Assistant Director, Baseball Development Assistant Director, Baseball Development Special Assistant Director, Baseball Development Special Assistant Director, Baseball Development Special Special Special Assistant Director, Special Assistant Director, Special Assistant Director, Special Assistant Director, Special Special Assistant Director, Special Assistant Director, Special Development Special Sp		
Vice President, Basebail Development. Jason Paré Assistant General Manager, Research & Development. Ben Sestanovich Special Assistant to the General Manager Bobby Cox Senior Director, Basebail Administration Director, Basebail Operations. Administration Director, Basebail Operations. Administration Director, Latin American Operations. Administration Director, Latin American Operations. Jorathan Cruz		5 5
Assistant General Manager, Research & Development. Ben Sestanovich Special Assistant to the General Manager Senior Director, Basebal Individual Senior Director, Basebal Operations Director, Basebal Operations Director, Basebal Operations Director, Basebal Operations John Adam Sonaberd Director, Basebal Operations John American Operations John Anderson Operations John American Operations John Manager, Basebal Systems Garrett Wilson Developer, Basebal Systems Michael Copeland Developer, Basebal Systems Senior Data Scientist Coordinator, Research & Development. Coordinator, Research & Development. System Senior Data Scientist Coordinator, Research & Development. System Senior Data Scientist Special Assistant, Major League Operations Dougl Wachter Special Assistant, Major League Operations Dougl Wachter Special Assistant, Major League Operations Dougl Wachter Special Assistant Director, Major League Operations Dougle Manager, Major League Operations Development Major League Operations Development Development Major League Operations Development Development Major League Operations Data Scientist Dougle League Operations Data Scientist Data		
Assistant General Manager, Player Development. Ben Sestanovich Special Assistant to the General Manager Bobby Cox Senior Director, Baseball Administration. Dixis Keller Director, Baseball Administration. Dixis Keller Director, Minor League Operations. Anan Sonabend Director, Minor League Operations. Assistant Director, Research & Development Lead Developer, Baseball Systems. Lead Coordinator, Research & Development Lead Scientist Lead Developer, Baseball Systems. Lead Developer, Baseball Development Lead Lead Systems. Lead Developer Systems		
Special Assistant to the Ğeneral Manager. Bobby Cox Senior Director, Baseball Administration. Dick Relier Director, Baseball Administration. Adam Sonabend Director, Baseball Operations. Adam Sonabend Director, Latin American Operations. Jonathan Cruz Assistant Director, Leadin American Operations. Jonathan Cruz Josh Malek Special Assistant, Scouling Operations. Jonathan Cruz Josh Malek Special Assistant, Scouling Operations. Jonathan Cruz Lead Developer, Baseball Systems. Senior Data Scientist Evan Tucker, PhD. Coordinator, Research & Development. Kyle Sargent Analyst, Research & Development. Kyle Sargent Special Assistant, Major League Operations. Joughant Developer, Baseball Systems. Special Assistant, Major League Operations. Tyler Flowers Manager, Major League Operations. Caelan Collins Coordinators, Major League Operations. Tyler Flowers Manager, Major League Operations. Caelan Collins Coordinators, Major League Operations. Joughant Major League Operations. Caelan Collins Coordinators, Major League Operations. Joughant Major League Operations Caelan Collins Coordinators. Gaelan Collins Coordinators. Joughant Major League Operations Josh Major League Operations Josh Major League Operations Caelan Collins Coordinators. Joughant Major League Operations Josh Major League Operations Coordinator, Major League Operations Josh Major League Operations Josh Major League Operations Coordinator, Major League Operations Josh Major League Operations Josh Major League Operations Coordinator, Major League Operations Josh Major League Operations Josh Major League Operations Caelan Collins Coordinator Coordinator, Coordinator Coordinator, Coordinator Josh Major League Operations Coordinator Coordinator Josh Major League Operations Josh Major Le		
Senior Director, Baseball Administration. Director, Baneball Operations. Adam Sonabend Director, Minor League Operations. Annothan Cruz. Assistant Director, Into American Operations. Josh Malek Special Assistant, Scouting Operations. Josh Malek Special Assistant, Scouting Operations. Josh Malek Special Assistant, Scouting Operations. Josh Malek Developer, Baseball Systems. Lead Developer, Baseball Systems. Lead Developer, Baseball Systems. Lead Developer, Baseball Systems. Senior tata to Developer, Baseball Systems. Lead Developer, Baseball Development. Lead Developerations. Lea		
Director, Minor League Operations		
Director, Latin American Operations Assistant Director, Research & Development Josh Malek Special Assistant, Scouting Operations Josh Malek Special Assistant, Scouting Operations Josh Malek Special Assistant, Scouting Operations Bowleoper, Baseball Systems Baseball Systems Saseball Systems Sase Lee Senior Data Scientist Evan Tucker, PhD Coordinator, Research & Development Mysle Systems Special Assistant, Major League Operations Mysless Agriculture, Special Assistant, Major League Operations Marager, Major League Operations Massistant Director, Marateur Scouting Ronit Shah Assistant Director, Marateur Scouting Ronit Shah Assistant, Plany Relations Rafael Becera Coordinator, David League Video Coordinator Ronit Shah Ronit Sh		
Assistant Director, Research & Development. Josh Malek Special Assistant, Scouting Operations. Jonathan Schuerber. Michael Copeland Developer, Baseball Systems. Michael Copeland Developer, Baseball Systems. Senior Data Scientist. Evan Tucker, PhD. Coordinator, Research & Development. Analyst, Research & Development. Special Assistant, Major League Operations. Tyler Flowers. Manager, Major League Operations. Special Assistant, Major League Operations. Michael Copeland Manager, Major League Operations. Special Assistant, Major League Operations. Coordinators, Major League Operations. Manager, Major League Operations. Jeremy Dorsey, Robert Sanders, Will Siskel, Matt Winn Video Coordinator. Trainee, Advance Scouting. Analysts, Major League Operations. Jeremy Dorsey, Robert Sanders, Will Siskel, Matt Winn Winder Coordinator. Trainee, Advance Scouting. Jack Byrme Assistant Director, Baseball Development Analytics. Coordinator, Baseball Development Analytics. Coordinator, Baseball Development Assistant, Baseball Development Manager, Family Relations. Rafale Becerra Seth Heizer Manager, Minor League Video & Technology. Will Clauser Fellow. Coutlurial Development Coordinator Fernando Pinsere Manager, Minor League Video & Technology. Will Clements Sean Reagan Assistant, Injear Development Technology. Will Clements Minor League Video & Technology. Will Clements Manager, Minor League Video & Technology. Will Clements Minor League Video & Technology. Will Clements Sean Reagan Assistant, Injear Development. Revin Hooper Paul Davis Minor League Video & Technology. Minor League Video & Technology. Will Clements Sean Reagan Assistant, International Player Development. Revin Hooper Minor League Video & Technology. Minor League Video & Technology. Minor League Video & Technology. Coordinator Paul Davis Doug Mansolino Jordan Sidusel Minor League Video & Technology. Min		
Special Assistant, Scouting Operations Manager, Baseball Systems Garrett Wilson Developer, Baseball Systems Isaac Lee Senior Data Scientist Evan Tucker, PhD Coordinator, Research & Development Kyle Sarget Analyst, Research & Development Evan Olawsky, Assistant Director, Major League Operations Doug Wachter Special Assistant, Major League Operations Manager, Major League Operations Coordinators, Major League Operations Manager, Major League Operations Cordinators, Major League Operations Manager, Major League Operations Manager, Major League Operations Manager, Major League Operations Marchaysts, Major League Operations Manager, Major League Operations Manager, Major League Operations Marchaysts, Major League Operations Marchaysts, Major League Operations Manager, Major League Operations Marchaysts, Major League Operations Marchaysts, Major League Operations Manager, Major League Operations Marchaysts, Marchaysts, Marchaysts, Marchaysts, Major League Operations Marchaysts, Marchaysts, Marchaysts, Marchaysts, Major League Operations Marchaysts, Marchays		
Manager, Baseball Systems. Michael Copeloper, Baseball Systems. Michael Copeloper, Baseball Systems. Senior Data Scientists. Evan Tucker, PLC Coordinator, Research & Development. Kyle Sargent Analyst, Research & Development. Special Assistant, Major League Operations. Tyler Flowers Special Assistant, Major League Operations. Coordinators, Major League Operations. Michael Copelinator, Major League Operations. Manager, Major League Operations. Menny Dorian, Tom O'Donnell Analysts, Major League Orgenations. Menny Dorian, Tom O'Donnell Analysts, Major League Orgenations. Menny Dorian, Tom O'Donnell Analysts, Major League Orgenations. Menny Dorian, Major League O'Readue, Major League, Major		
Lead Developer, Baseball Systems. Isaac Lee Senior Data Scientist. Evan Tucker, PhD. Coordinator, Research & Development. Kyle Sargent Analyst, Research & Development. Evan Olawsky, Research & Development. Evan Olawsky, Research & Development. Evan Olawsky, Resident & Development. Evan Olawsky, Resident & Development. Evan Olawsky, Resident & Development. Evan Olawsky, Saistant, Major League Operations. Tyler Flowers Gaelan Collins Coordinators, Major League Operations. Evan Olawsky, Major League Operations. Jeremy Dorsey, Robert Sanders, Will Siskel, Matt Winn Video Coordinators. Trevor Andresen Trainee, Advance Scouting. Jack Byrne Assistant Director, Anateur Scouting. Assistant Director, Baseball Development Analytics. Evan Olawsky, Major League Operations. Evan Olawsky, Maj		
Developer, Baseball Systems. Isaac Lee Senior Data Scientist Evan Tucker, PhD. Coordinator, Research & Development. Kyle Sargent Analyst, Research & Development. Evan Olawsky Assistant Director, Major League Operations Doug Wachter Special Assistant, Major League Operations Tyler Flowers Manager, Major League Operations Coordinators, Major League Operations Kenny Dorian, Tom O'Donnell Analysts, Major League Operations Kenny Dorian, Tom O'Donnell Analysts, Major League Operations Jeremy Dorsey, Robert Sanders, Will Siskel, Matt Winn Assistant Director, Anateur Scouting. Ronit Shah Assistant Director, Anateur Scouting. Ronit Shah Assistant Director, Baseball Development Analytics Colin Wyers David Lee Manager, Family Relations Rafael Becerra Coordinator, Family Relations. Rafael Becerra Coordinator, Family Relations. Rafael Becerra Coordinator, Family Relations Rafael Becerra Manager, Minor League Video & Technology Minor League Video Coordinator Sean Reagan Minor League Video Coordinator Massistant, Player Development Assistant, Player Development Assistant, International Player Development Ryan Tyler MINOR LEAGUE COORDINATORS Director of Player Development Paul Davis Player Development Ryan Tyler MINOR LEAGUE COORDINATORS Director of Player Development Ryan Tyler Minor League Video Coordinator Sean Reagan Infeld Instructor Gerg Walker Rovin Infeld Instructor Gerg Walker Rovin Infeld Instructor Jol Conser Greg Walker Rovin Infeld Instructor Jol Conser Jol Conser Colar Jordan Sidwell Ferromance Dieticining Coordinator Revin Hooper Ferromance Dieticining Coordinator Sean Reagan Revin Mocardinator Ferromance Dieticining Coordinator Revin Hooper Minor League Video Coordinator Sean Reagan Ferromance Dieticining Coordinator Sean Reagan Ferromance Dieticining Coordinator Ferromance Die		
Senior Data Scientist. Evan Tucker, PhD. Coordinator, Research & Development. Kyle Sargent Analyst, Research & Development. Senior Coordinator, Research & Development. Senior Carlandor Coordinator Senior Seni		
Analyst, Research & Development. Assistant Director, Major League Operations Doug Wachter Special Assistant, Major League Operations. Caelan Collins Coordinators, Major League Operations Caelan Collins Coordinators, Major League Operations Analysts, Major League Operations Description of Polymore Coordinator Trevor Andresen Jack Bymne Assistant Director, Amateur Scouting Assistant Director, Baseball Development Analytics Colin Wyers Data Scientist Christina Zaccardi Christina Zaccardi Coordinator, Family Relations Coordinator, Family Relations Assistant Director, Baseball Development David Lee Manager, Family Relations Seth Heizer Bill Lucas Fellow Coultural Development Coordinator Fernando Pineres Manager, Minor League Video & Technology Assistant, Player Development Technology Assistant, Player Development Technology Minor League Video Coordinator Sean Reagan Assistant, Player Development Dylan Quantz Assistant, Player Development Tucker Meredith Assistant, Player Development Dylan Quantz Assistant, Player Development Trever Meredith Assistant, Player Development Dylan Quantz Assistant, Player Development Assistant, Player Development Tucker Meredith Assistant, Player Development Dylan Quantz Assistant, Player Development Assistant, Player Development Assistant, Player Development Trever Archiver Assistant, Player Development Dylan Quantz Assistant, Player Development Assistant, Player Development Dylan Quantz Assistant, Player Development Assistant, Player Development Assistant Strength & Conditioning Doug Manasolino Carlong Coordinator Jordan Sidwell Assistant Strength & Conditioning Coordinator Toby Williams Assistant Strength & Conditioning	Senior Data Scientist	Evan Tucker, PhD.
Assistant Director, Major League Operations. Special Assistant, Major League Operations. Tyler Flowers Manager, Major League Operations Caelan Collins Coordinators, Major League Operations Menny Dorian, Tom O'Donnell Analysts, Major League Operations Jeremy Dorsey, Robert Sanders, Will Siskel, Matt Winn Treord Andressen Trainee, Advance Scouting Assistant Director, Materia Scouting Ronit Shah Assistant Director, Baseball Development Analytics Colin Wyers Data Scientist Christina Zaccardi Assistant, Baseball Development Manager, Family Relations Refael Becerra Coordinator, Family Relations Seth Heizer Bill Lucas Fellow Cultural Development Coordinator Sean Reagan Minor League Video & Technology Minor League Video & Technology Minor League Video & Technology Minor League Video Coordinator Sean Reagan Assistant, Player Development Dylan Quantz Assistant, International Player Development MINOR LEAGUE COORDINATORS Director of Player Development MINOR LEAGUE COORDINATORS Director of Player Development MINOR LEAGUE COORDINATORS MINOR LEAGUE COORDINATORS Director of Player Development Gerg Walker Roving Instructor Journal Coordinator Journal Coor		
Special Assistant, Major League Operations. Caelan Collins Coordinators, Major League Operations Coordinators, Major League Operations Coordinators, Major League Operations Server Serv		
Manager, Major League Operations Caelan Collins Coordinators, Major League Operations Kenny Dornay, Tom O'Donnell Analysts, Major League Operations Video Coordinator. Jeremy Dorsey, Robert Sanders, Will Siskel, Matt Winn Video Coordinator. Trevor Andresen Trainee, Advance Scouting. Ronit Shah Assistant Director, Baseball Development Analytics. Colin Wyers Data Scientist Christina Zaccardi Assistant, Baseball Development David Lee Manager, Family Relations. Rafael Becerra Coordinator, Family Relations. Seth Helzer Coordinator, Family Relations. Seth Helzer Bill Lucas Fellow Terrence Pinkston Cultural Development Coordinator Fernando Pineres Minor League Video & Technology Kyle Clements Minor League Video & Technology Tucker Meredith Assistant, Player Development Technology Tucker Meredith Assistant, International Player Development. Rylan Taylor MINOR LEAGUE COORDINATORS Dispar Development Kevin Hooper Director of Player Development. Kevin Hooper Paul Davis Player Development Advisor Doug Mansolino Jonath		
Coordinators, Major League Operations Jeremy Dorsey, Robert Sanders, Will Siskel, Matt Winn Video Coordinator Trainee, Advance Scouting Jeremy Dorsey, Robert Sanders, Will Siskel, Matt Winn Video Coordinator Trainee, Advance Scouting Jack Byrne Assistant Director, Amateur Scouting Rohi Sanders Williams Scientist Colin Wyers State Scientist Christina Zaccardi Assistant Director, Baseball Development Analytics Colin Wyers Manager, Family Relations Rafael Becerra Coordinator, Family Relations Rafael Becerra Coordinator, Family Relations Scientist Scient		
Analysts, Major League Operations Jeremy Dorsey, Robert Sanders, Will Siskel, Matt Winn Video Coordinator Trevor Andresen Trainee, Advance Scouting Jack Byrne Assistant Director, Amateur Scouting Roini Shah Assistant Director, Baseball Development Analytics Colin Wyers Data Scientist Christina Zaccardi Assistant, Baseball Development Analytics Cordinator, Family Relations Rafael Becerra Scordinator, Family Relations Seth Heizer Bill Lucas Fellow Seth H		
Video Coordinator Trainee, Advance Scouting. Assistant Director, Amateur Scouting. Ronit Shah Assistant Director, Baseball Development Analytics Colin Wyers Data Scientist Christina Zaccardi Assistant, Baseball Development Statistina, Baseball Development Searily Relations Rafael Becerra Coordinator, Family Relations Seth Heizer Coordinator, Family Relations Seth Heizer Seth Heizer Seth Heizer Fernando Pineres Manager, Barellow Terrence Pinkston Terr		
Assistant Director, Amateur Scouting. Assistant Director, Baseball Development Analytics Data Scientist Colin Wyers Data Scientist Assistant, Baseball Development Assistant, Baseball Development Assistant, Baseball Development Coordinator, Family Relations Sath Heizer Bill Lucas Fellow Terrence Pinkston Cultural Development Coordinator Fernando Pineres Manager, Minor League Video & Technology Kyle Clements Minor League Video Coordinator Sean Reagan Assistant, Player Development Technology Tucker Meredith Assistant, Player Development Assistant, International Player Development Dylan Quantz Assistant, International Player Development Ryan Taylor MINOR LEAGUE COORDINATORS Director of Player Development Kevin Hooper Pitching Coordinator Paul Davis Doug Mansolino Catching Coordinator Doug Mansolino Catching Coordinator Untifield/Baserunning Coordinator Wichael Saunders Hitting Instructor JD Closser Untifield/Baserunning Coordinator JD Closser Pliching Instructor JD Closser Tiom Goodwin Infield Instructor Jay Pryor Complex Coordinator Cordinator Jordinator Jordinat		
Assistant Director, Baseball Development Analytics Data Scientist Data Scientist Data Scientist Data Scientist David Lee Manager, Family Relations Seth Heizer Bill Lucas Fellow Terrence Pinkston Condinator, Family Relations Seth Heizer Bill Lucas Fellow Terrence Pinkston Fernando Pineres Manager, Minor League Video & Technology Mipur League Video Coordinator Sean Reagan Assistant, Player Development Technology Tucker Meredith Assistant, Player Development Technology Tucker Meredith Assistant, Player Development Sessistant, Sessi	Trainee, Advance Scouting	Jack Byrne
Data Scientist Christina Zaccardi Assistant, Baseball Development David Lee Manager, Family Relations Rafael Becerra Coordinator, Family Relations Seth Helzer Bill Lucas Fellow Terrence Pinkston Cultural Development Coordinator Fernando Pineres Manager, Minor League Video Coordinator Sean Reagan Assistant, Player Development Technology Tucker Meredith Assistant, Player Development Dylan Quantz Assistant, International Player Development Ryan Taylor MINOR LEAGUE COORDINATORS Sean Reagan Director of Player Development Kevin Hooper Player Development Advisor Paul Davis Diagram Advisor Doug Mansolino Catching Coordinator Jo Closser Untifield/Baserunning Coordinator Jo Closser Untifield/Baserunning Coordinator Michael Saunders Hothig Instructor Tom Goodwin Infield Instructor Tom Goodwin Unfield/Baserunning Coordinator Cale Johnson Rehard Pitching Coach Kevin McAvoy Medical Coordinator Cale Johnson Rehard Pitching Coach		
Assistant, Baseball Development. Rafael Becerra Coordinator, Family Relations. Seth Heizer Bill Lucas Fellow. Terrence Pinkston Cultural Development Coordinator Fernando Pineres Manager, Minor League Video & Technology Minor League Video Coordinator Sean Reagan Assistant, Player Development Technology. Tucker Meredith Assistant, Player Development Technology. Tucker Meredith Assistant, International Player Development Dylan Quantz Assistant, International Player Development Ryan Taylor MINOR LEAGUE COORDINATORS Director of Player Development. Revin Hooper Pitching Coordinator Revin Hooper Pitching Coordinator Paul Davis Player Development Advisor Doug Mansolino Catching Coordinator JD Closser Outfield/Baserunning Coordinator Michael Saunders Hitting Instructor Gorglex Coordinator Journal Michael Saunders Howing Instructor Gomplex Coordinator Journal Michael Saunders Hitting Instructor Journal Michael Saunders Complex Coordinator Journal Michael Saunders Hitting Instructor Journal Michael Saunders Complex Coordinator Journal Michael Saunders Journal Michael Saunders Hitting Instructor Journal Michael Saunders Jay Pryor Complex Coordinator Journal Michael Saunders Jay Pryor Complex Coordinator Journal Michael Saunders Jay Pryor Complex Coordinator Journal Michael Saunders Journal Michael Science Journ		
Manager, Family Relations. Rafael Becerra Coordinator, Family Relations Seth Heizer Bill Lucas Fellow. Terrence Pinkston Cultural Development Coordinator Fernando Pineres Manager, Minor League Video & Technology Kyle Clements Minor League Video Coordinator. Sean Reagan Assistant, Player Development Technology Tucker Meredith Assistant, International Player Development. Dylan Quantz Assistant, International Player Development. Ryan Taylor MINOR LEAGUE COORDINATORS Intercor of Player Development. Director of Player Development. Revin Hooper Pitching Coordinator Paul Davis Player Development Advisor Doug Mansolino Catching Coordinator JD Closser Unified Maserunning Coordinator Michael Saunders Roving Instructor Greg Walker Roving Instructor Tom Goodwin Complex Coordinator Tom Goodwin Infield Instructor Jay Pryor Complex Coordinator Cale Johnson Rehab Pitching Coach Kevin McAvoy Medical Coordinator Serie Hyroko Strength & Condi		
Coordinator, Family Relations Bill Lucas Fellow Cultural Development Coordinator Cultural Development Coordinator Cultural Development Coordinator Sean Reagan Assistant, Player Development Technology Assistant, Player Development Technology Assistant, Player Development Technology Assistant, International Player Development Coordinator Coordinator Catching Coordinator Courteled/Baserunning Coordinator Courteled/Baserunning Coordinator Courteled/Baserunning Coordinator Hitting Instructor Complex Coordinator Coordinator Coordinator Coordinator Coordinator Coordinator Coordinator Coordinator Coordinator Courteled/Baserunning Coordinator Courteled/Baserunning Coordinator Co		
Bill Lucas Fellow Terrence Pinkston Cultural Development Coordinator Fernando Pineres Manager, Minor League Video & Technology Kyle Clements Minor League Video Coordinator Sean Reagan Assistant, Player Development Technology Tucker Meredith Assistant, International Player Development Dylan Quantz Assistant, International Player Development Ryan Taylor MINOR LEAGUE COORDINATORS Director of Player Development Director of Player Development Kevin Hooper Player Development Advisor Doug Mansolino Catching Coordinator JD Closser Utfield/Baserunning Coordinator Michael Saunders Hitting Instructor Greg Walker Roving Instructor Tom Goodwin Infield Instructor Jay Pryor Complex Coordinator Chris Swauger Pitching Strategist Cale Johnson Rehab Pitching Coach Kevin McAvoy Medical Coordinator Eric Hyrcko Strength & Conditioning Coordinator Jordan Sidwell Assistant Medical Coordinator Toby Williams Assistant Medical Coordinator Ryan Meehan <td< td=""><td></td><td></td></td<>		
Cultural Development Coordinator Fernando Pineres Manager, Minor League Video & Technology Kyle Clements Minor League Video Coordinator Sean Reagan Assistant, Player Development Technology Tucker Meredith Assistant, International Player Development Dylan Quantz Assistant, International Player Development Ryan Taylor MINOR LEAGUE COORDINATORS Sean Reagan Director of Player Development Kevin Hooper Player Development Advisor Doug Mansolino Cathing Coordinator JD Closser Player Development Advisor Doug Mansolino Cutfield/Baserunning Coordinator Michael Saunders Flitting Instructor Greg Walker Roving Instructor Tom Goodwin Infield Instructor Jay Pryor Complex Coordinator Cale Johnson Rehab Pitching Coach Kevin McAvoy Medical Coordinator Cale Johnson Rehab Pitching Coach Kevin McAvoy Medical Coordinator Jordan Sidwell Assistant Medical Coordinator Jordan Sidwell Assistant Strength & Conditioning Coordinator Jordan Sidwell Perfor		
Minor League Video Coordinator. Assistant, Player Development Technology Minor League Video Coordinator Minor League Video Coordinator Minor League Coordinator Minor League Coordinator Director of Player Development Minor League Coordinator Paul Davis Paul Davi		
Assistant, Player Development Technology. Assistant, Player Development. Dylan Quantz Assistant, International Player Development. Ryan Taylor MINOR LEAGUE COORDINATORS Director of Player Development. Even Indoor Player Development. Kevin Hooper Pitching Coordinator Paul Davis Player Development Advisor Catching Coordinator. Doug Mansolino Catching Coordinator. JD Closser Outfield/Baserunning Coordinator Michael Saunders Hitting Instructor Greg Walker Roving Instructor Tom Goodwin Infield Instructor Complex Coordinator. Jay Pryor Complex Coordinator. Chris Swauger Pitching Strategist Cale Johnson Rehab Pitching Coach. Medical Coordinator Kevin McAvoy Medical Coordinator Strategist & Conditioning Coordinator Strategist & Conditioning Coordinator Sasistant Medical Coordinator Assistant Medical Coordinator Sasistant Strength & Conditioning Coordinator Assistant Medical Coordinator Sasistant Strength & Conditioning Coordinator Assistant Strength & Conditioning Coordinator Assistant Medical Coordinator Sasistant Strength & Conditioning Coordinator Ryan Meehan Physical Therapist Johnny Passarelli Performance Dietician Eric Tucker Mental Skills Coordinator Zach Sorensen COMMUNICATIONS Vice President, Communications Sarit Babboni Senior Coordinator, Corporate Communications Sarit Babboni Senior Coordinator, Corporate Communications Jonathan Kerber Jonathan Kerber Manager, Player Relations Franco Garcia	Manager, Minor League Video & Technology	Kyle Clements
Assistant, Player Development. Assistant, International Player Development. MINOR LEAGUE COORDINATORS Director of Player Development. Evin Hooper Pitching Coordinator Paul Davis Player Development Advisor Catching Coordinator Doug Mansolino Catching Coordinator Catching Coordinator JD Closser Untifield/Baserunning Coordinator Michael Saunders Hitting Instructor Greg Walker Roving Instructor Tom Goodwin Infield Instructor Complex Coordinator. Day Pryor Complex Coordinator. Chris Swauger Pitching Strategist. Cale Johnson Kevin McAvoy Medical Coordinator Strength & Conditioning Coordinator Strength & Conditioning Coordinator Toby Williams Assistant Medical Coordinator Assistant Medical Coordinator Toby Williams Assistant Strength & Conditioning Coordinator Ryan Meehan Physical Therapist Johnny Passarelli Performance Dietician Eric Tucker Mental Skills Coordinator. Zach Sorensen COMMUNICATIONS Vice President, Communications Senito Coordinator, Corporate Communications Sarit Babboni Senior Coordinator, Corporate Communications Jonathan Kerber Manager, Player Relations Franco Garcia Franco Garcia Franco Garcia		
Assistant, International Player Development		
MINOR LEAGUE COORDINATORS Director of Player Development Kevin Hooper Pitching Coordinator Paul Davis Player Development Advisor Doug Mansolino Catching Coordinator JD Closser Outfield/Baserunning Coordinator Michael Saunders Hitting Instructor Greg Walker Roving Instructor Tom Goodwin Infield Instructor Jay Pryor Complex Coordinator Chris Swauger Pitching Strategist Cale Johnson Rehab Pitching Coach Kevin McAvoy Medical Coordinator Eric Hyrcko Strength & Conditioning Coordinator Jordan Sidwell Assistant Medical Coordinator Toby Williams Assistant Strength & Conditioning Coordinator Ryan Meehan Physical Therapist Johnny Passarelli Performance Dietician Eric Tucker Mental Skills Coordinator Zach Sorensen COMMUNICATIONS Vice President, Communications Sarit Babboni Senior Coordinator, Corporate Communications Sarit Babboni Senior Coordinator, Corporate Communications Jared Burleyson Manager, Play		
Director of Player Development. Kevin Hooper Pitching Coordinator Paul Davis Slayer Development Advisor Doug Mansolino Catching Coordinator JD Closser Outfield/Baserunning Coordinator Michael Saunders Hitting Instructor Greg Walker Roving Instructor Tom Goodwin Complex Coordinator Jay Pryor Complex Coordinator Cale Johnson Rehab Pitching Coach Kevin McAvoy Medical Coordinator Eric Hyrcko Strength & Conditioning Coordinator Jordan Sidwell Assistant Medical Coordinator Toby Williams Assistant Strength & Conditioning Coordinator Ryan Meehan Physical Therapist Johnny Passarelli Performance Dietician Eric Tucker Mental Skills Coordinator Zach Sorensen COMMUNICATIONS Sarit Babboni Vice President, Communications Sarit Babboni Senior Coordinator, Corporate Communications Jaret Burleyson Manager, Baseball Communications Jaret Burleyson Manager, Player Relations Franco Garcia	Assistant, international Player Development	Ryan Taylor
Pitching Coordinator	MINOR LEAGUE COORDINATORS	
Player Development Advisor Doug Mansolino Catching Coordinator JD Closser Outfield/Baserunning Coordinator Michael Saunders Hitting Instructor Greg Walker Roving Instructor Tom Goodwin Infield Instructor Jay Pryor Complex Coordinator Chris Swauger Pitching Strategist Cale Johnson Rehab Pitching Coach Kevin McAvoy Medical Coordinator Eric Hyrcko Strength & Conditioning Coordinator Jordan Sidwell Assistant Medical Coordinator Jordan Sidwell Assistant Medical Coordinator Toby Williams Assistant Strength & Conditioning Coordinator Ryan Meehan Physical Therapist Johnny Passarelli Performance Dietician Eric Tucker Mental Skills Coordinator Zach Sorensen COMMUNICATIONS Vice President, Communications Senior Coordinator Sarit Babboni Senior Coordinator, Corporate Communications Sarit Babboni Coordinator Asar Sarit Babboni Senior Coordinator, Corporate Communications Jared Burleyson Manager, Player Relations Franco Garcia		
Catching Coordinator JD Closser Outfield/Baserunning Coordinator Michael Saunders Ritting Instructor Greg Walker Roving Instructor Tom Goodwin Complex Coordinator Loris Swauger Pitching Strategist Cale Johnson Rehab Pitching Coach Kevin McAvoy Medical Coordinator Eric Hyrcko Strength & Conditioning Coordinator Jordan Sidwell Assistant Medical Coordinator Toby Williams Assistant Strength & Conditioning Coordinator Ryan Meehan Assistant Strength & Conditioning Coordinator Ryan Meehan Performance Dietician Eric Tucker Mental Skills Coordinator Zach Sorensen COMMUNICATIONS Vice President, Communications Beth Marshall Director, Communications Sarit Babboni Senior Coordinator, Corporate Communications Sarit Babboni Senior Coordinator, Corporate Communications Jonathan Kerber Manager, Baseball Communications Jared Burleyson Manager, Player Relations Franco Garcia	Pitching Coordinator	Paul Davis
Outfield/Baserunning Coordinator Michael Saunders Hitting Instructor Greg Walker Roving Instructor Tom Goodwin Infield Instructor Jay Pryor Complex Coordinator Chris Swauger Pitching Strategist Cale Johnson Rehab Pitching Coach Kevin McAvoy Medical Coordinator Eric Hyrcko Strength & Conditioning Coordinator Jordan Sidwell Assistant Medical Coordinator Toby Williams Assistant Strength & Conditioning Coordinator Ryan Meehan Performance Dietician Eric Tucker Mental Skills Coordinator Zach Sorensen COMMUNICATIONS Vice President, Communications Beth Marshall Director, Communications Sarit Babboni Senior Coordinator, Corporate Communications Sarit Babboni Senior Coordinator, Corporate Communications Jarat Zoellner Manager, Baseball Communications Jared Burleyson Manager, Player Relations Franco Garcia		
Hitting Instructor		
Roving Instructor		
Infield Instructor		
Pitching Strategist Cale Johnson Rehab Pitching Coach Kevin McAvoy Medical Coordinator Eric Hyrcko Strength & Conditioning Coordinator Jordan Sidwell Assistant Medical Coordinator Ryan Meehan Physical Therapist Johnny Passarelli Performance Dietician Eric Tucker Mental Skills Coordinator Zach Sorensen COMMUNICATIONS Vice President, Communications Beth Marshall Director, Communications Sarit Babboni Senior Coordinator, Corporate Communications Kara Zoellner Director, Baseball Communications Jonathan Kerber Manager, Baseball Communications Jared Burleyson Manager, Player Relations Franco Garcia		
Rehab Pitching Coach Kevin McAvoy Medical Coordinator Eric Hyrcko Strength & Conditioning Coordinator Jordan Sidwell Assistant Medical Coordinator		
Medical Coordinator Eric Hyrcko Strength & Conditioning Coordinator Jordan Sidwell Assistant Medical Coordinator Toby Williams Assistant Strength & Conditioning Coordinator Ryan Meehan Physical Therapist Johnny Passarelli Performance Dietician Eric Tucker Mental Skills Coordinator Zach Sorensen COMMUNICATIONS Sarit Babboni Vice President, Communications Sarit Babboni Director, Communications Sarit Babboni Senior Coordinator, Corporate Communications Kara Zoellner Director, Baseball Communications Jonathan Kerber Manager, Baseball Communications Jared Burleyson Manager, Player Relations Franco Garcia		
Strength & Conditioning Coordinator. Assistant Medical Coordinator. Assistant Strength & Conditioning Coordinator Ryan Meehan Physical Therapist. Johnny Passarelli Performance Dietician Eric Tucker Mental Skills Coordinator. Zach Sorensen COMMUNICATIONS Vice President, Communications. Beth Marshall Director, Communications Senior Coordinator, Corporate Communications. Senior Coordinator, Corporate Communications. Sarit Babboni Senior Coordinator, Corporate Communications. Jared Burleyson Manager, Player Relations. Jared Burleyson Manager, Player Relations. Franco Garcia		
Assistant Medical Coordinator		
Assistant Strength & Conditioning Coordinator Physical Therapist. Johnny Passarelli Performance Dietician Eric Tucker Mental Skills Coordinator. Zach Sorensen COMMUNICATIONS Vice President, Communications Director, Communications Senior Coordinator, Corporate Communications Senior Coordinator, Corporate Communications Jonathan Kerber Manager, Baseball Communications Jared Burleyson Manager, Player Relations Franco Garcia		
Physical Therapist Johnny Passarelli Performance Dictician Eric Tucker Mental Skills Coordinator Zach Sorensen COMMUNICATIONS Beth Marshall Vice President, Communications Sarit Babboni Senior Coordinator, Corporate Communications Kara Zoellner Director, Baseball Communications Jonathan Kerber Manager, Baseball Communications Jared Burleyson Manager, Player Relations Franco Garcia	Assistant Strength & Conditioning Coordinator	Rvan Meehan
Performance Dietician Éric Tucker Mental Skills Coordinator. Zach Sorensen COMMUNICATIONS Vice President, Communications. Beth Marshall Director, Communications Sarit Babboni Senior Coordinator, Corporate Communications. Kara Zoellner Director, Baseball Communications Jonathan Kerber Manager, Baseball Communications Jared Burleyson Manager, Player Relations Franco Garcia Franco Garcia	Physical Therapist	Johnny Passarelli
Mental Skills Coordinator		
Vice President, Communications Beth Marshall Director, Communications Sarit Babboni Senior Coordinator, Corporate Communications Kara Zoellner Director, Baseball Communications Jonathan Kerber Manager, Baseball Communications Jared Burleyson Manager, Player Relations Franco Garcia		
Vice President, Communications Beth Marshall Director, Communications Sarit Babboni Senior Coordinator, Corporate Communications Kara Zoellner Director, Baseball Communications Jonathan Kerber Manager, Baseball Communications Jared Burleyson Manager, Player Relations Franco Garcia	COMMUNICATIONS	
Director, Communications Sarit Babboni Senior Coordinator, Corporate Communications Kara Zoellner Director, Baseball Communications Jonathan Kerber Manager, Baseball Communications Jared Burleyson Manager, Player Relations Franco Garcia	Vice President Communications	Rath Marshall
Senior Coordinator, Corporate Communications		
Director, Baseball Communications Jonathan Kerber Manager, Baseball Communications Jared Burleyson Manager, Player Relations Franco Garcia		
Manager, Baseball Communications		
	Manager, Baseball Communications	Jared Burleyson
Coordinator, Baseball Communications		
	Coordinator, Baseball Communications	Mitch George

ATLANTA BRAVES MINOR LEAGUE SYSTEM 2021 RECAP


2021 FINAL STANDINGS										
TEAM (LEVEL)	MANAGER	RECORD	PCT.	GA/GB	FINISH					
Gwinnett (AAA)	Matt Tuiasosopo	71-58	.550	14.5 GB	3rd in AAA East/Southeast					
Mississippi (AA)	Wyatt Toregas/Dan Meyer	67-44	.604	8.0 GA	1st in AA South/South					
Rome (High-A)	Kanekoa Texeira	56-60	.483	25.0 GB	4th in Hi-A East/South					
Augusta (Low-A)	Michael Saunders	54-66	.450	28.0 GB	3rd in Lo-A East/South					
FCL Braves (FCL)	Nestor Perez Jr.	25-31	.446	16.5 GB	5th in FCL South					
	OVERALL RECORD:	273-259	.513							

	2021 BATTING LEA	DERS			2021 PITCHING	LEADERS	
	PLAYER	TEAM	NO.		PLAYER	TEAM	NO.
Average*	Johan Camargo	GWN	.326	ERA*	Joey Estes	AUG	2.91
OBP*	Vaughn Grissom	AUG	.402	WHIP*	Joey Estes	AUG	0.96
SLG*	Johan Camargo	GWN	.557	BAA*	Joey Estes	AUG	.184
OPS*	Johan Camargo	GWN	.958	Wins	Bryce Elder	ROM/MIS/GWN	11
At-Bats	Drew Waters	GWN	404	Strikeouts	Bryce Elder	ROM/MIS/GWN	155
Hits	Johan Camargo	GWN	126	Games	Brooks Wilson	MIS/GWN	39
Doubles	Cade Bunnell	AUG	26	Innings	Bryce Elder	ROM/MIS/GWN	137.2
	Michael Harris II	ROM	26	Starts	Bryce Elder	ROM/MIS/GWN	25
Triples	Several Tied		4	CG	Kyle Wright	GWN	2
Homers	Jesse Franklin V	ROM	24	Shutouts	Kyle Wright	GWN	2
Runs	Cade Bunnell	AUG	78	Holds	Jesse Biddle	GWN	8
RBI	Willie Carter	AUG	68	Saves	Brandon White	MIS	7
	Landon Stephens	AUG	68		Peyton Williams	AUG	7
Steals	Braulio Vasquez	AUG	40		,		
			*Qualifying			*(Qualifying
			Qualityirig				

2021 ATLANTA BRAVES ORGANIZATION AWARDS

Bobby Cox Minor League Manager of the Year Award	Nestor Perez Jr. (FCL Braves)
Hank Aaron Minor League Player of the Year Award	Shea Langeliers (MIS/GWN)
Phil Niekro Minor League Pitcher of the Year Award	Bryce Elder (ROM/MIS/GWN)
Bill Lucas Community Service Award	Joey Estes (AUG)

2021 POSTSEASON ALL-STARS



Pictured: The Mississippi Braves celebrate winning the Double-A South championship with a 2-1 victory over Montgomery on September 27, 2021 (Photo: Tate Nations).



ATLANTA'S TRIPLE-A **AFFILIATE SINCE 2009**

LEAGUE: International (Southeast Division)

CHAMPIONSHIPS: None



Ballpark	Coolray Field (Opened 2009)
	2500 Buford Drive, Lawrenceville, GA 30043
Phone	678-277-0300
Website	gostripers.com
Twitter	@GoStripers
Vice President & General Manager	Erin McCormick
Media Contact/Broadcaster	Dave Lezotte (dave.lezotte@braves.com)

STRIPERS 2022 FIELD STAFF							
Manager							
	Mike Maroth						
Hitting Coach	Carlos Mendez						
Coaches	Wigberto Nevarez, Devon Travis						
Athletic Trainers	Drew Garner, Dan Gaertner						
Strength Coach	Paul Howey						
-	-						



ATLANTA'S DOUBLE-A **AFFILIATE SINCE 2005**

LEAGUE: Southern (South Division)

CHAMPIONSHIPS: 2 (2008, 2021)

MISSISSIPPI BRAVES



	M-BRAVES 20	22 FIELD STAFF
P H C A	Manager	Bruce Crabbe (1st Season, 0-0)
	Pitching Coach	Bo Henning
		Mike Bard
	Coach	Angel Flores
	Athletic Trainer	Dan Leja
		Tyler Enns



ATLANTA'S HIGH-A **AFFILIATE SINCE 2021**

LEAGUE: South Atlantic (South Division)

CHAMPIONSHIPS: 2 (2003, 2016)

ROME BRAVES

HI-A

Ballpark	State Mutual Stadium (Opened 2003)
Address	
Phone	706-378-5100
Website	romebraves.com
Twitter	@TheRomeBraves
Vice President & General Manager	David Cross
Media Contact	

R-BRAVES 2022 FIELD STAFF

Manager	Kanekoa Texeira (2nd Season, 56-60)
Pitching Coach	
Hitting Coach	
Coach	
Athletic Trainer	



ATLANTA'S LOW-A **AFFILIATE SINCE 2021**

LEAGUE: Carolina (South Division)

CHAMPIONSHIPS: 4 (1989, 1995, 1999, 2008)

AUGUSTA GREENJACKETS

IN-A

AddressPhone	SRP Park (Opened 2018)187 Railroad Avenue, North Augusta, SC 29841803-349-9467 greenjacketsbaseball.com .@GreenJackets Jeff Eiseman
General Manager	Tom DenlingerBrandon Greene Catie Jagodzinski (catiej@greenjacketsbaseball.com)
GREENJACH	KETS 2022 FIELD STAFF

GREENJACKETS 2022 FIELD STAFF					
Manager	Nestor Perez (1st Season, 0-0)				
Pitching Coach	Mike Steed				
Hitting Coach	Connor Narron				
Coach	Myles Schroder				
Athletic Trainer	Austin Smith				
Strength Coach	Kyle Hegedus				



ATLANTA'S ROOKIE AFFILIATE SINCE 1966

CHAMPIONSHIPS: 2 (1964, 2003)

FLORIDA COMPLEX LEAGUE BRAVES

GCL BR	AVES 2022 FIELD STAFF
Pitching Coach Hitting Coach Coaches	
	Tom Adams, Joel Wiggins

ATLANTA BRAVES MINOR LEAGUE AFFILIATE HISTORY (SINCE 1966)

AAA

Gwinnett Stripers (2009-Current) Richmond Braves (1966-2008) Mississippi Braves (2005-Current) Greenville Braves (1984-2004) Savannah Braves (1971-1983) Shreveport Braves (1968-70) Austin Braves (1966-67) Rome Braves (2021-Current)
Florida FireFrogs (2017-19)
Carolina Mudcats (2015-16)
Lynchburg Hillcats (2011-14)
Myrtle Beach Pelicans (1999-2010)
Danville 97s (1998)
Durham Bulls (1990-97)

High-A

Low-A

Augusta GreenJackets (2021-Current)
Rome Braves (2003-19)
Macon Braves (1991-2002)
Burlington Braves (1988-90)
Sumter Braves (1985-90)
Durham Bulls (1980-89)
Anderson Braves (1980-84)
Greenwood Braves (1968-79)
West Palm Beach Braves (1966-68)
Lexington Braves (1967)

Kinston Eagles (1966-67)

Short Season-A

Jamestown Jammers (1999-2001) Eugene Emeralds (1995-98) Jamestown Braves (1967) Yakima Braves (1966) Rookie

Danville Braves (1993-2019) Idaho Falls Braves (1986-94) Pulaski Braves (1982-92) Kingsport Braves (1974-79) Wytheville Braves (1971-73) Magic Valley Cowboys (1968-70)

Complex Rookie

GCL/FCL Braves (1966-67, 1976-Current)

Foreign Rookie

Dominican Summer League Braves (1992-Current)

	anaa Mi Diy	AINOD I FACUE AFI	THE PHART	
		11NOR LEAGUE AFI		
MLB TEAM	AAA	AA	High-A	Low-A
Arizona Diamondbacks	Reno Aces	Amarillo Sod Poodles	Hillsboro Hops	Visalia Rawhide
Atlanta Braves	Gwinnett Stripers	Mississippi Braves	Rome Braves	Augusta GreenJackets
Baltimore Orioles	Norfolk Tides	Bowie Baysox	Aberdeen IronBirds	Delmarva Shorebirds
Boston Red Sox	Worcester Red Sox	Portland Sea Dogs	Greenville Drive	Salem Red Sox
Chicago Cubs	Iowa Cubs	Tennessee Smokies	South Bend Cubs	Myrtle Beach Pelicans
Chicago White Sox	Charlotte Knights	Birmingham Barons	Winston-Salem Dash	Kannapolis Cannon Baller
Cincinnati Reds	Louisville Bats	Chattanooga Lookouts	Dayton Dragons	Daytona Tortugas
Cleveland Guardians	Columbus Clippers	Akron RubberDucks	Lake County Captains	Lynchburg Hillcats
Colorado Rockies	Albuquerque Isotopes	Hartford Yard Goats	Spokane Indians	Fresno Grizzlies
Detroit Tigers	Toledo Mud Hens	Erie Sea Wolves	West Michigan Whitecaps	Lakeland Flying Tigers
Houston Astros	Sugar Land Space Cowboys	Corpus Christi Hooks	Asheville Tourists	Fayetteville Woodpeckers
Kansas City Royals	Omaha Storm Chasers	NW Arkansas Naturals	Quad Cities River Bandits	Columbia Fireflies
Los Angeles Angels	Salt Lake Bees	Rocket City Trash Pandas	Tri-City Dust Devils	Inland Empire 66ers
Los Angeles Dodgers	Oklahoma City Dodgers	Tulsa Drillers	Great Lakes Loons	Rancho Cucamonga Quakes
Miami Marlins	Jacksonville Jumbo Shrimp	Pensacola Blue Wahoos	Beloit Sky Carp	Jupiter Hammerheads
Milwaukee Brewers	Nashville Sounds	Biloxi Shuckers	Wisconsin Timber Rattlers	Carolina Mudcats
Minnesota Twins	St. Paul Saints	Wichita Wind Surge	Cedar Rapids Kernels	Fort Myers Mighty Mussel
New York Mets	Syracuse Mets	Binghamton Rumble Ponies	Brooklyn Cyclones	St. Lucie Mets
New York Yankees	Scranton/WB RailRiders	Somerset Patriots	Hudson Valley Renegades	Tampa Tarpons
Oakland Athletics	Las Vegas Aviators	Midland RockHounds	Lansing Lugnuts	Stockton Ports
Philadelphia Phillies	Lehigh Valley IronPigs	Reading Fightin' Phils	Jersey Shore BlueClaws	Clearwater Threshers
Pittsburgh Pirates	Indianapolis Indians	Altoona Curve	Greensboro Grasshoppers	Bradenton Marauders
San Diego Padres	El Paso Chihuahuas	San Antonio Missions	Fort Wayne TinCaps	Lake Elsinore Storm
San Francisco Giants	Sacramento River Cats	Richmond Flying Squirrels	Eugene Emeralds	San Jose Giants
Seattle Mariners	Tacoma Rainiers	Arkansas Travelers	Everett AquaSox	Modesto Nuts
St. Louis Cardinals	Memphis Redbirds	Springfield Cardinals	Peoria Chiefs	Palm Beach Cardinals
Tampa Bay Rays	Durham Bulls	Montgomery Biscuits	Bowling Green Hot Rods	Charleston RiverDogs
Texas Rangers	Round Rock Express	Frisco RoughRiders	Hickory Crawdads	Down East Wood Ducks
Toronto Blue Jays	Buffalo Bisons	New Hampshire Fisher Cats	Vancouver Canadians	Dunedin Blue Jays
Washington Nationals	Rochester Red Wings	Harrisburg Senators	Wilmington Blue Rocks	Fredericksburg Nationals

	A1	LANTA BRAVES 20:	21 FIF	IST-YEAR PLAYER DRAFT	SELE	CTIONS	
RD.	PICK	PLAYER	POS	SCHOOL	B/T	HT/WT	DOB
1	24	Ryan Cusick	Р	Wake Forest (NC)	R/R	6-6, 235	11/12/99
2	59	Spencer Schwellenbach	Р	Nebraska	R/R	6-1, 200	5/31/00
3	96	Dylan Dodd	Р	Southeast Missouri State	L/L	6-3, 210	6/6/98
4	126	Cal Conley	SS	Texas Tech	S/R	5-10, 185	7/17/99
5	157	Luke Waddell	SS	Georgia Tech	L/R	5-9, 180	7/13/98
6	187	Justyn-Henry Malloy	1B	Georgia Tech	R/R	6-2, 212	2/19/00
7	217	AJ Smith-Shawver	Р	Colleyville Heritage HS (TX)	R/R	6-3, 205	11/20/02
8	247	Tyler Collins	OF	McKinney Boyd HS (TX)	L/R	5-11, 180	3/6/03
9	277	Liam McGill	С	Bryant University (RI)	R/R	6-4, 225	12/19/97
10	307	Dylan Spain	Р	University of Hawaii at Hilo	R/R	6-6, 205	6/21/98
11	337	Adam Shoemaker	Р	St. Benedict Catholic (ON)	L/L	6-6, 205	8/24/02
12	367	Andrew Hoffmann	Р	Illinois	R/R	6-5, 210	2/2/00
13	397	Adam Zebrowski	С	St. John Fisher College (NY)	R/R	6-3, 230	9/28/00
14	427	Caleb Durbin	SS	Washington University (MO)	R/R	5-8, 175	2/22/00
15	457	Christian Robinson	OF	Stanford	L/L	6-2, 211	11/23/99
16	487	Kris Anglin	Р	Howard College (TX)	L/L	5-11, 175	8/9/01
17	517	Tyler Tolve	С	Kennesaw State (GA)	L/R	6-2, 180	7/16/00
18	547	Austin Smith	Р	Arizona	R/R	6-3, 198	6/22/99
19	577	Samuel Strickland	Р	Samford University (AL)	R/L	6-2, 218	3/26/99
20	607	Ty Evans	OF	Lakeland Christian School (FL)	R/R	6-2, 195	3/25/03

ATLANTA BRAVES 2020 FIRST-YEAR PLAYER DRAFT SELECTIONS							
RD.	PICK	PLAYER	POS	SCHOOL	B/T	HT/WT	DOB
1	25	Jared Shuster	Р	Wake Forest (NC)	L/L	6-3 / 210	8/3/98
3	97	Jesse Franklin V	OF	Michigan	L/L	6-1 / 215	12/1/98
4	126	Spencer Strider	Р	Clemson (SC)	R/R	6-0 / 195	10/28/98
5	156	Bryce Elder	Р	Texas	R/R	6-2 / 220	5/19/99

TOP 30 BRAVES PROSPECTS (MLB.COM)						
#	PLAYER	POS.	AGE	TOP 100	ETA	
1.	Michael Harris II	OF	21	65	2023	
2.	Spencer Strider	RHP	23		2022	
3.	Drew Waters	OF	23		2022	
4.	Kyle Muller	LHP	24		2022	
5.	Bryce Elder	RHP	22		2022	
6.	Braden Shewmake	SS	24		2022	
7.	Vaughn Grissom	SS	21		2023	
8.	Tucker Davidson	LHP	25		2022	
9.	Freddy Tarnok	RHP	23		2022	
10.	Jared Shuster	LHP	23		2023	
11.	Jesse Franklin V	OF	23		2023	
12.	Spencer Schwellenbach	RHP	21		2025	
13.	Victor Vodnik	RHP	22		2023	
14.	Darius Vines	RHP	23		2023	
15.	Indigo Diaz	RHP	23		2022	
16.	Ambioris Tavarez	SS	18		2026	
17.	AJ Smith-Shawver	RHP	19		2025	
18.	Cal Conley	SS	22		2024	
19.	Diego Benitez	SS	17		2026	
20.	Brooks Wilson	RHP	26		2022	
21.	William Woods	RHP	23		2023	
22.	Alan Rangel	RHP	24		2023	
23.	Dylan Dodd	LHP	23		2024	
24.	Tyler Collins	OF	19		2025	
25.	Andrew Hoffmann	RHP	22		2024	
26.	Adam Shoemaker	LHP	19		2025	
27.	Luke Waddell	SS	23		2023	
28.	Jared Johnson	RHP	21		2024	
29.	Douglas Glod	OF	17		2026	
30.	Trey Harris	OF	26		2022	



INTERNATIONAL LEAGUE INFORMATION

Kyle Wright led all of Triple-A Baseball in both ERA (3.02) and strikeouts (137), going 10-5 in 24 starts with the Stripers. He is the second Gwinnett pitcher to win a league ERA title, joining Bryse Wilson (3.42 ERA in 2019).

E INTERNATIONAL LEAGUE



Years Active	1884-2020, 2022-Present
Roster Limit	
Number of Games	150
Playoffs	TBD
Regional SupervisorF	Ronnie Richardson (ronnie.richardson@mlb.com)

The current 20-team form of the International League was launched in 2021 as the Triple-A East (returned to the IL name in 2022). It includes the 14 members of the IL as it existed in 2020, plus four former members of the Triple-A Pacific Coast League (Iowa, Memphis, Nashville, and Omaha), one former member of the Double-A Southern League (Jacksonville), and one former member of the independent American Association (St. Paul).



Northeast Division	MLB Affiliate	City	Stadium
Buffalo Bisons	Toronto Blue Jays	Buffalo, NY	Sahlen Field
Lehigh Valley IronPigs	Philadelphia Phillies	Allentown, PA	Coca-Cola Park
Rochester Red Wings	Washington Nationals	Rochester, NY	Frontier Field
Scranton/WB RailRiders	New York Yankees	Moosic, PA	PNC Field
Syracuse Mets	New York Mets	Syracuse, NY	NBT Bank Stadium
Worcester Red Sox	Boston Red Sox	Worcester, MA	Polar Park
Midwest Division	MLB Affiliate	City	Stadium
Columbus Clippers	Cleveland Indians	Columbus, OH	Huntington Park
Indianapolis Indians	Pittsburgh Pirates	Indianapolis, IN	Victory Field
Iowa Cubs	Chicago Cubs	Des Moines, IA	Principal Park
Louisville Bats	Cincinnati Reds	Louisville, KY	Louisville Slugger Field
Omaha Storm Chasers	Kansas City Royals	Omaha, NE	Werner Park
St. Paul Saints	Minnesota Twins	St. Paul, MN	CHS Field
Toledo Mud Hens	Detroit Tigers	Toledo, OH	Fifth Third Field
Southeast Division	MLB Affiliate	City	Stadium
Charlotte Knights	Chicago White Sox	Charlotte, NC	Truist Field
Durham Bulls	Tampa Bay Rays	Durham, NC	Durham Bulls Athletic Park
Gwinnett Stripers	Atlanta Braves	Lawrenceville, GA	Coolray Field
Jacksonville Jumbo Shrimp	Miami Marlins	Jacksonville, FL	Baseball Grounds of Jacksonville
Memphis Redbirds	St. Louis Cardinals	Memphis, TN	Autozone Park
Nashville Sounds	Milwaukee Brewers	Nashville, TN	First Tennessee Park
Norfolk Tides	Baltimore Orioles	Norfolk, VA	Harbor Park

GWINNETT VS. LEAGUE OPPONENTS

REGULAR SEASON (SINCE 2009)				
OPPONENT	RECORD AGAINST	PCT	HOME*	ROAD^
Buffalo Bisons	48-31	.608	23-17	25-14
Charlotte Knights	138-128	.519	68-59	70-69
Columbus Clippers	39-53	.424	15-28	24-25
Durham Bulls	117-141	.453	63-59	54-82
Indianapolis Indians	51-45	.531	31-21	20-24
Iowa Cubs	0-0		0-0	0-0
Jacksonville Jumbo Shrimp	4-7	.364	4-7	0-0
Lehigh Valley IronPigs	34-48	.415	16-26	18-22
Louisville Bats	53-46	.535	28-21	25-25
Memphis Redbirds	15-9	.625	8-4	7-5
Nashville Sounds	11-18	.379	8-9	3-9
Norfolk Tides	139-114	.549	79-51	60-63
Omaha Storm Chasers	0-0		0-0	0-0
Rochester Red Wings	39-43	.476	23-18	16-25
Scranton/Wilkes-Barre RailRiders	33-46	.418	13-27	20-19
St. Paul Saints	0-0		0-0	0-0
Syracuse Mets	37-43	.463	22-19	15-24
Toledo Mud Hens	57-32	.640	26-15	31-17
Worchester Red Sox	37-40	.481	20-18	17-22
TOTALS:	852-844	.502	447-399 (.528)	405-445 (.476)

^{*}Record includes games played as the home team in road stadiums.

^Record includes games played as the road team in home stadium.

	POSTSEASON (SINCE 200	19)		
OPPONENT	RECORD AGAINST	PCT	HOME*	ROAD^
Columbus Clippers	4-4	.500	2-2	2-2
Scranton/Wilkes-Barre RailRiders	2-6	.250	0-4	2-2
TOTALS:	6-10	.375	2-6	4-4

	TRIPLE-A NATIONAL CHAMPIONSHIP RESULTS (SINCE 2006)				
YEAR	CHAMPION	RUNNER-UP	YEAR	CHAMPION	RUNNER-UP
2006	Tucson	Toledo	2014	Omaha	Pawtucket
2007	Sacramento	Richmond	2015	Fresno	Columbus
2008	Sacramento	Scranton/WB	2016	Scranton/WB	El Paso
2009	Durham	Memphis	2017	Durham	Memphis
2010	Columbus	Tacoma	2018	Memphis	Durham
2011	Columbus	Omaha	2019	Sacramento	Columbus
2012	Reno	Pawtucket	2020	No Game	
2013	Omaha	Durham	2021	No Game (Durl	nam had best Triple-A record)



MI B Affiliation	Toronto Blue Jays (Since 2013)
	One James D. Griffin Plaza, Buffalo, NY 14203
Phone	
Website / Twitter	bisons.com / @BuffaloBisons
Years in Triple-A	
Triple-A Titles (7)	1933, 1936, 1957, 1961, 1997, 1998, 2004
2021 Record	79-47, 1st in Northeast (4.5 GA)

Opened	20	16,600 00,752 (3,187 average)
GWI	NNETT VS. BUFFALO IN 2	2022
Home (0G) Road (6G)		
BISONS COACHING STAFF		
Manager:	Casey Candaele	2nd Season
Pitching Coach:	Jeff Ware	2nd Season
Hitting Coach:	Corey Hart	4th Season
Position Coach:	Devon White	5th Season
Development Coach:	Jake McGuiggan	2nd Season
Athletic Trainer:	Caleb Daniel	2nd Season
Strength Coach:	Justin Batcher	2nd Season

SAHLEN FIELD

SEASON	W/L	HOME	ROAD
2009	4-4	2-2	2-2
2010	3-5	2-2	1-3
2011	4-4	3-1	1-3
2012	2-6	1-3	1-3
2013	5-3	2-2	3-1
2014	6-1	3-1	3-0
2015	5-1	2-1	3-0
2016	7-0	3-0	4-0
2017	4-2	2-1	2-1
2018	4-3	2-2	2-1
2019	4-2	1-2	3-0
2021	[Did Not Face	Э
TOTAL:	48-31	23-17	25-14
GWN Sweeps BUF Sweeps Overall Streal			Noné

Home Streak..... Lost 1 (Since 5/9/19) Road Streak......Won 4 (Since 8/9/18)

Mike Buczkowski Anthony Sprague General Manager: Broadcasters: Pat Malacaro, Duke McGuire Media Contact: Pat Malacaro (pmalacaro@bisons.com)

BISONS FRONT OFFICE STAFF



President:

MLB Affiliation	Chicago White Sox (Since 1999)
	324 South Mint Street, Charlotte, NC 28202
Phone	
Website / Twitter	charlotteknights.com / @KnightsBaseball
Years in Triple-A	1993-
	1993, 1999

TRU	IIST FIELD	
Opened	2014	
Capacity	10,200	
2021 Attendance	345,305 (5,569 average)	
Dimensions	330 (LF), 400 (CF), 315 (RF)	
GWINNETT VS CHADI OTTE IN 2022		

OFFICIAL TOS. CHARLOTTE	11 ZVZZ
Home (12G)	. 5/3-8 (6G), 7/4-10 (6G
Road (6G)	8/2-7 (6G

KNIGHTS COACHING STAFF Manager: Wes Helms 2nd Season Pitching Coach: Matt Zaleski 2nd Season Hitting Coach: Chris Johnson 2nd Season Athletic Trainer: Cory Barton 2nd Season Performance Coach: Shawn Powell 6th Season

KNIGHTS	FRONT OF	FICE STAFF

COO: Dan Rajkowski General Manager: Rob Egan Matt Swierad, Mike Pacheco Broadcasters: Tommy Viola (tommyv@charlotteknights.com) Media Contact:

GWINNETT VS. CHARLOTTE ALL-TIME			
SEASON	W/L	HOME	ROAD
2009	10-11	5-6	5-5
2010	8-14	5-6	3-8
2011	13-8	8-2	5-6
2012	11-11	6-5	5-6
2013	13-9	6-5	7-4
2014	13-9	7-4	6-5
2015	9-14	5-6	4-8
2016	11-16	6-8	5-8
2017	14-11	6-5	8-6
2018	11-11	6-5	5-6
2019	9-12	3-6	6-6
2021	16-2	5-1	11-1
TOTAL:	138-128	68-59	70-69

GWN Sweeps....11x, last: 7/13-18, 2021 (6G) CLT Sweeps......13x, last: 6/26-27, 2019 (2G) Overall Streak......Won 3 (Since 8/6/21) Home Streak......Won 3 (Since 8/6/21) Road Streak......Won 10 (Since 5/6/21)



COLUMBUS CLIPPERS

MLB Affiliation	
	330 Huntington Park Lane, Columbus, OH 43215
Phone	
Website / Twitter	clippersbaseball.com / @CLBClippers
Years in Triple-A	
Triple-A Titles (11)	1979-81, 1987, 1991-92, 1996, 2010-11, 2015, 2019
2021 Record	59-68, 5th in Midwest (13.5 GB)

HUN I ING I ON PARK		
Opened	2009	
Capacity	10,100	
	393,879 (6,457 average)	
Dimensions	325 (LF), 404 (CF), 318 (RF)	

G	WINNETT VS. COLUMBUS IN 20	022
Road (0G)		Will not face
	CLIPPERS COACHING STAFF	•
Manager:	Andy Tracy	2nd Season
manager.	7 tildy Ilady	Zila ocason

Pitching Coach: Rigo Beltran 3rd Season Hitting Coach: Jason Esposito 2nd Season Bench Coach: Kyle Lundquist 1st Season Pitching Strategist: Cody Buckel 1st Season Athletic Trainer: Jeremy Heller 3rd Season Strength Coach: Trent Kaltenbach 1st Season

CLIPPERS FRONT OFFICE STAFF

President/GM: Ken Schnacke
Broadcasters: Ryan Mitchell, Scott Leo
Media Contact: Anthony Slosser (aslosser@clippersbaseball.com)

	59-00, 50	i iii iviiuwes	t (13.3 Gb)
GWINNE	TT VS. COL	UMBUS ALL-	TIME
SEASON	W/L	HOME	ROAD
2009	5-3	1-3	4-0
2010	3-5	1-3	2-2
2011	3-5	0-4	3-1
2012	3-5	1-3	2-2
2013	3-5	2-2	1-3
2014	2-6	1-3	1-3
2015	6-4	3-0	3-4
2016	0-6	0-3	0-3
2017	1-5	1-2	0-3
2018	5-5	4-3	1-2
2019	3-3	1-2	2-1
2021	5-1	0-0	5-1
TOTAL:	39-53	15-28	24-25

GWN Sweeps	2x, last: 5/29-31, 2015 (3G)
COL Sweeps	4x, last: 6/16-18, 2017 (3G)
Overall Streak	
Home Streak	Lost 2 (Since 8/15/19)
Road Streak	Won 1 (Since 9/12/21)

POSTSEASON	MEETINGS
2016 Semifinals	GWN won 3-1
2019 Semifinals	



DURHAM BULLS

MLB Affiliation	Tampa Bay Rays (Since 1998)
	919-687-6500
Website / Twitter	durhambulls.com / @DurhamBulls
Years in Triple-A	1998-
Triple-A Titles (7)	
2021 Record	

DURHAM BULLS ATHLETIC PARK		
Opened	1995	
Capacity	10,000	
2021 Attendance	320,873 (5,093 average)	
Dimensions	303 (LF), 395 (CF), 323 (RF)	

	BULLS COACHING STAFF	
Manager:	Brady Williams	3rd Season
Pitching Coach:	Brian Reith	1st Season
Hitting Coach:	Will Bradley	1st Season
Bench Coach:	Reinaldo Ruiz	2nd Season
Athletic Trainer:	Scott Thurston	4th Season
Athletic Trainer:	Kris Russell	2nd Season
Conditioning Coach:	Carlos Gonzalez	1st Season

DIII	10	FDO	\mathbf{u}	OFFI	CF	CT	100

VP, Baseball Ops: Mike Birling
Broadcaster: Patrick Kinas
Media Contact: Andrew Green (agreen@durhambulls.com)

			-
GWINI	IETT VS. DUI	RHAM ALL-T	IME
SEASON	W/L	HOME	ROAD
2009	11-11	6-5	5-6
2010	12-9	6-4	6-5
2011	10-11	4-6	6-5
2012	11-10	7-4	4-6
2013	6-15	5-6	1-9
2014	9-12	6-5	3-7
2015	12-9	6-4	6-5
2016	9-13	4-5	5-8
2017	8-14	3-8	5-6
2018	11-11	6-4	5-7
2019	13-14	6-6	7-8
2021	5-12	4-2	1-10
TOTAL:	117-141	63-59	54-82

GWN Sweeps	7x, last: 4/14-16, 2017 (3G)
DUR Sweeps	13x, last: 9/22-26 (5G)
Overall Streak	Lost 7 (Since 8/14/21)
Home Streak	Lost 2 (Since 8/14/21)
Road Streak	Lost 9 (Since 7/1/21)
	·



INDIANAPOLIS INDIANS

Pittsburgh Pirates (Since 2005)
501 West Maryland Street, Indianapolis, IN 46225
317-269-3542
indyindians.com / @IndyIndians
1946-
1963, 2000
61-67, 4th in Midwest (12.0 GB)

VICTORY FIELD			
Opened	1996		
	13,750		
	353,729 (5,799 average)		
Dimensions	320 (LF), 402 (CF), 320 (RF)		
GWINNETT VS. INDIANAPOLIS IN 2022			
Home (6G)	6/14-19 (6G)		
Road (OG)	Will not face		
INDIANS COACUING STAFE			

INDIANS COACHING STAFF			
Manager:	Miguel Perez	1st Season	
Pitching Coach:	Dan Meyer	1st Season	
Hitting Coach:	Eric Munson	1st Season	
Bench Coach:	Gary Green	1st Season	
Performance Coach:	Brady Conlan	1st Season	
Athletic Trainer:	Tyler Brooks	1st Season	
Strength Coach:	Alan Burr	5th Season	

INDIANS FRONT OFFICE STAFF

CEO/Chairman: Bruce Schumacher
President/GM: Randy Lewandowski
Broadcasters: Howard Kellman
Media Contacts: Cheyne Reiter (creiter@indyindians.com)

Anna Kayser (akayser@indyindians.com)

61-67, 4th in Midwest (12.0 GB)			
GWINNET	T VS. INDIA	NAPOLIS AL	L-TIME
SEASON	W/L	HOME	ROAD
2009	6-2	3-1	3-1
2010	4-4	2-2	2-2
2011	4-4	2-2	2-2
2012	2-6	0-4	2-2
2013	3-5	3-1	0-4
2014	3-5	2-2	1-3
2015	4-4	3-1	1-3
2016	5-5	4-3	1-2
2017	4-6	3-4	1-2
2018	8-3	3-1	5-2
2019	8-1	6-0	2-1
2021	[Did Not Fac	е
TOTAL:	51-45	31-21	20-24
GWN Sweeps IND Sweeps Overall Streat Home Streak. Road Streak	2x, las	st: 4/27-30, .Won 5 (Sin Von 6 (Sinc	2013 (4G) ice 6/1/19) e 4/23/19)



IOWA CUBS

MLB Affiliation	Chicago Cubs (Since 1981)
	One Line Drive, Des Moines, IA 50309
	515-243-6111
Website / Twitter	iowacubs.com / @IowaCubs
	1969-
	1993
	51-78 7th in Midwest (22.5 GB)

Sam Bernabe

Colin Connolly (colinc@iowacubs.com)

Alex Cohen

PRINCIPAL PARK			
2021 Attendance	335 (LF	314,749 (5,246)	
GWINNETT VS. IOWA IN 2022			
CUBS COACHING STAFF			
Manager:	Marty Pevey	10th Season	
Pitching Coach:	Ron Villone	3rd Season	
Hitting Coach:	Desi Wilson	6th Season	
Bench Coach:	Griffin Benedict	2nd Season	
Development Coach:	Thomas Boucher	2nd Season	
Trainer:	Ed Halbur	5th Season	
Trainer:	Logan Severson	1st Season	
Strength Coach:	Matt Hall	1st Season	
CUBS FRONT OFFICE STAFF			

GWINNETT V3. IOWA ALL-TIME
Never faced entering 2022

GWN Sweeps0
IOW Sweeps
Overall StreakN/A
Home Streak N/A
Road StreakN/A

President/GM:

Media Contact:

Broadcaster:



JACKSONVILLE JUMBO SHRIMP

MLB Affiliation	Miami Marlins (Since 2009, Triple-A Since 2021)
Address	301 A. Philip Randolph Blvd., Jacksonville, FL 32202
Website / Twitter	jaxshrimp.com / @JaxShrimp
	1968
2021 Becord	

121 FINANCIAL BALLPARK			
Opened	2003		
	11,000		
2021 Attendance	242,667 (4,184 average)		
Dimensions	321 (LF), 420 (CF), 317 (RF)		
GWINNETT VS TACKSONVILLE IN 2022			

Home (12G)	7/26-31 (6G), 8/30-9/4 (6G)
Road (12G)	4/19-24 (6G), 6/7-12 (6G)

IUMBO	SHRIMP	COACHING STAFF

Manager:	Daren Brown	1st Season
Pitching Coach:	Jeremy Powell	2nd Season
Hitting Coach:	Phil Plantier	2nd Season
Defensive Coach:	Jose Ceballos	4th Season
Athletic Trainer:	Eric Reigelsberger	1st Season
Strength Coach:	Tim Rodmaker	1st Season

JUMBO SHRIMP FRONT OFFICE STAFF

Executive VP/GM: Harold Craw
Broadcasters: Scott Kornberg, Matt Present
Media Contact: Scott Kornberg (scott@jaxshrimp.com)

	73)-55, ZIIU	iii Soutileasi	t (11.0 GB)
	GWINNETT	VS. IACK	SONVILLE AL	L-TIME
L	SEASON	W/L	HOME	ROAD
Γ	2021	4-7	4-7	0-0
	TOTAL:	4-7	4-7	0-0
	GWN Sweeps JAX Sweeps Overall Streak Home Streak Road Streak		Lost 1 (Sinc	None e 10/3/21) e 10/3/21)



LEHIGH VALLEY IRONPIGS

MLB Affiliation	Philadelphia Phillies (Since 2008)
Address	Philadelphia Phillies (Since 2008) 1050 IronPigs Way, Allentown, PA 1810S 610-841-7447 ironpigsbaseball.com / @IronPigs 2008 None
Phone	
Website / Twitter	ironpigsbaseball.com / @IronPigs
Years in Triple-A	2008
Triple-A Titles (0)	None
2021 Record	53-75 Ath in Northeast (27.0 GR)

COCA-COLA PARK		
Opened	2008	
Capacity	10,100	
2021 Attendance	356,355 (5,842 average)	
Dimensions	336 (LF), 400 (CF), 325 (RF)	

GWINNETT VS. LEHIGH VALLEY IN 2022		
Home (0G)		
Road (6G)	8/23-28 (6G)	

IRONPIGS COACHING STAFF			
Manager:	Anthony Contreras	1st Season	
Pitching Coach:	Cesar Ramos	1st Season	
Hitting Coach:	Joe Thurston	1st Season	
Bench Coach:	Greg Brodzinski	1st Season	
Development Coach:	Billy Greenfield	1st Season	
Athletic Trainer:	Elliot Diehl	1st Season	
Athletic Trainer:	Meaghan Flaherty	3rd Season	
Strength Coach: Mike Lidge 3rd S			

IRONPIGS FRONT OFFICE STAFF

President/GM: Kurt Landes
Broadcasters: Pat McCarthy, Mike Ventola
Media Contact: Mike Ventola (mventola@ironpigsbaseball.com)

GWINNETT VS. LEHIGH VALLEY ALL-TIME			
SEASON	W/L	HOME	ROAD
2009	6-2	3-1	3-1
2010	6-2	2-2	4-0
2011	3-5	1-3	2-2
2012	2-6	2-2	0-4
2013	2-6	1-3	1-3
2014	2-6	0-4	2-2
2015	5-2	3-1	2-1
2016	2-5	2-2	0-3
2017	2-5	0-3	2-2
2018	1-5	0-3	1-2
2019	3-4	2-2	1-2
2021		Did Not Face	Э
TOTAL:	34-48	16-26	18-22
GWN Sweeps1x, 8/5-8, 2010 (4G)			

GWN Sweeps	1x, 8/5-8, 2010 (4G)
LHV Sweeps	5x, last: 6/5-7, 2018 (4G)
Overall Streak	Won 2 (Since 7/17/19)
Home Streak	Won 2 (Since 7/17/19)
Road Streak	Won 1 (Since 6/13/19)





LOUISVILLE BATS

MLB Affiliation	Cincinnati Reds (Since 2000)
Phone	502-212-2287
Website / Twitter	batsbaseball.com / @LouisvilleBats
Years in Triple-A	
	2001
2021 Record	

LOUISVILLE SLUGGER FIELD		
2000		
13,131		
269,338 (4,565 average)		
. 325 (LF), 405 (CF), 340 (RF)		

CUIINMETT VC	LOUISVILLE IN 2022
GIVIIIVIVE I I V.S.	LUUISVILLE IIV ZUZZ

BATS COACHING STAFF

Manager:	Pat Kelly	3rd Season
Pitching Coach:	Seth Etherton	2nd Season
Hitting Coach:	Alex Pelaez	2nd Season
Bench Coach:	Dick Schofield	3rd Season
Outfield Coach:	Mike Jacobs	1st Season
Athletic Trainer:	Steve Gober	7th Season
Strength Coach:	Kenny Matanane	1st Season

BATS FRONT OFFICE STAFF

President: Greg Galiette
Broadcaster: Nick Curran

Media Contact: Chris Robinson (crobinson@batsbaseball.com)

55-73, out in widwest (16.0 GB)			
GWINNETT VS. LOUISVILLE ALL-TIME			
SEASON	W/L	HOME	ROAD
2009	4-4	2-2	2-2
2010	2-5	0-3	2-2
2011	5-3	2-2	3-1
2012	4-4	3-1	1-3
2013	4-4	1-3	3-1
2014	3-5	2-2	1-3
2015	6-4	4-3	2-1
2016	3-4	1-2	2-2
2017	4-3	4-0	0-3
2018	3-3	3-0	0-3
2019	6-4	2-1	4-3
2021	9-3	4-2	5-1
TOTAL:	53-46	28-21	25-25

GWN Sweeps3x, last: 8/13-15, 2018 (3G) LOU Sweeps4x, last: 6/1-3, 2018 (3G) Overall Streak Lost 1 (Since 8/22/21) Home Streak Won 3 (Since 5/14/21) Road Streak Lost 1 (Since 8/22/21)



<u>Memphis redbirds</u>

IVILD AIIIIIauon	St. Louis Cardinais (Since 1996)
	198 Union Avenue, Memphis, TN 38103
Phone	
Website / Twitter	memphisredbirds.com / @MemphisRedBirds
	1998-
	2000, 2009, 2017, 2018
	61-67, 5th in Southeast (24.0 GB)

AUTOZONE PARK		
Opened	2000	
Capacity		
2021 Attendance	183,217 (3,054 average)	
Dimensions	. 319 (LF), 400 (CF), 322 (RF)	

GWINNETT VS. MEMPHIS IN 2022		
Home (12G)		
Road (15G).	4/5-10 (6G), 7/22-24 (3G), 9/20-25 (6G)	

REDBIRDS COACHING STAFF

Manager:Ben Johnson4th SeasonPitching Coach:Dernier Orozco4th SeasonHitting Coach:Brandon Allen2nd Season

GWINNETT VS. MEMPHIS ALL-TIME				
SEASON	W/L	HOME	ROAD	
2021	15-9	8-4	7-5	
TOTAL:	15-9	8-4	7-5	
GWN Sweeps MEM Sweeps Overall Streak Home Streak. Road Streak	 (. Lost 1 (Sin . Lost 1 (Sin	None ce 9/5/21) ce 9/5/21)	

REDBIRDS FRONT OFFICE STAFF

President/GM: Craig Unger
Broadcaster: Alex Coil
Media Contact: Alex Coil (acoil@memphisredbirds.com)

162



Manager:

NASHVILLE SOUNDS

MID Affiliation	Milweyless Provers (Cines 2021)
	Milwaukee Brewers (Since 2021)
Address	19 Junior Gilliam Way, Nashville, TN 37219
Website / Twitter	nashvillesounds.com / @NashvilleSounds
Years in Triple-A	1985-
	2005
2021 Record	

FIRST HORIZON PARK		
Opened	2015	
Capacity	10,000	
2021 Attendance	436,868 (6,721 average)	
Dimensions	330 (LF), 403 (CF), 310 (RF)	
GWINNETT VS. NASHVILLE IN 2022		
Home (6G)	4/12-17 (6G)	
Road (12G)	6/21-26 (6G), 8/9-14 (6G)	

	6 (6G), 8/9-14 (6G)
SOUNDS COACHING STAFF	
Rick Sweet	3rd Season
	4 4 0

Pitching Coach: 1st Season Jeremy Accardo Hitting Coach: Al LeBoeuf 3rd Season Coach: Ned Yost IV 2nd Season **Development Coach:** Sean Isaac 1st Season Athletic Trainer: Jeff Paxson 6th Season Assistant Trainer: Myles Fish 1st Season Strength Coach: Andrew Emmick 7th Season

SOUNDS FRONT OFFICE STAFF

GM & COO Adam English Broadcaster: Jeff Hem

Media Contact: Chad Seely (chads@nashvillesounds.com)

GWINNETT VS. NASHVILLE ALL-TIME				
SEASON	W/L	HOME	ROAD	
2021	11-18	8-9	3-9	
TOTAL:	11-18	8-9	3-9	
GWN Sweeps				



NORFOLK TIDES

 MLB Affiliation
 Baltimore Orioles (Since 2007)

 Address
 .150 Park Avenue, Norfolk, VA 23510

 Phone
 757-622-2222

 Website / Twitter
 norfolktides.com / @NorfolkTides

 Years in Triple-A
 1969

 Triple-A Titles (5)
 1972, 1975, 1982-83, 1985

 2021 Record
 52-78, 6th in Southeast (34.0 GB)

HARBOR PARK		
Opened	1993	
Capacity	11,856	
2021 Attendance	262,496 (4,303 average)	
Dimensions	333 (LF), 400 (CF), 318 (RF)	

GWINNETT VS. NORFOLK IN 2022		
Home (6G)	4/26-5/1 (6G)	
Road (12G)	5/24-29 (6G), 6/28-7/3 (6G)	

	TIDES COACHING STAFF	
Manager:	Buck Britton	1st Season
Pitching Coach:	Justin Ramsey	2nd Season
Hitting Coach:	Tim Gibbons	2nd Season
Coach:	Ramon Sambo	3rd Season
Coach:	Joshua Rodrigues	1st Season
Athletic Trainer:	Alan Rail	1st Season
Strength Coach:	Jon Medici	1st Season

TIDES FRONT OFFICE STAFF

President: Ken Young
General Manager: Joe Gregory
Broadcaster: Pete Michaud
Media Contact: John Stanley (jstanley@norfolktides.com)

GWINNETT VS. NORFOLK ALL-TIME			
SEASON	W/L	HOME	ROAD
2009	11-10	5-5	6-5
2010	11-10	7-4	4-6
2011	14-7	8-3	6-4
2012	10-11	5-5	5-6
2013	7-14	4-6	3-8
2014	11-10	7-3	4-7
2015	12-10	6-6	6-4
2016	17-6	11-2	6-4
2017	13-10	6-6	7-4
2018	13-11	7-4	6-7
2019	14-9	8-6	6-3
2021	6-6	5-1	1-5
TOTAL:	139-114	79-51	60-63



OMAHA STORM CHASERS

Kansas City Royals (Since 1969)
12356 Ballpark Way, Papillion, NE 68046
. omahastormchasers.com / @OMAStormChasers
1969-
2011, 2013-14
73-56, 2nd in Midwest (0.5 GB)

WERNER PARK			
Opened2011			
Capacity		9,023	
	245		
Dimensions	310 (LF)), 402 (CF), 315 (RF)	
GWINNETT VS. OMAHA IN 2022			
Home (0G)		Will not face	
Road (0G)		Will not face	
STORM CHASERS COACHING STAFF			
Manager:	Scott Thorman	1st Season	
Pitching Coach:	Dane Johnson	2nd Season	
Hitting Coach:	Brian Buchanan	4th Season	
Bench Coach:	Tommy Shields	1st Season	
Asst. Hitting Coach:	Ryan Powers	1st Season	
Athletic Trainer:	James Stone	3rd Season	
Strength Coach:	Yannick Plante	2nd Season	
STORM CHASERS FRONT OFFICE STAFF			

73-56, 2nd in Midwest (0.5 GB)		
GWINNETT VS. OMAHA ALL-TIME		
Never faced entering 2022		
GWN Sweeps 0 OMA Sweeps 0 Overall Streak N/A Home Streak N/A Road Streak N/A		



President:

General Manager: Broadcaster:

Media Contact:

HOCHESTER RED WINGS

Justin Rolfes (justinr@omahastormchasers.com)

Martie Cordaro Laurie Schlender

Jake Eisenberg

MLB Affiliation	
Address	One Morrie Silver Way, Rochester, NY 14608
Phone	
Website / Twitter	redwingsbaseball.com / @RocRedWings
Years in Triple-A	
Triple-A Titles (10)	1939, 1952, 1955-56, 1964, 1971, 1974, 1988, 1990, 1997
2021 Record	

FKUNI IEK FIELD		
1997		
10,840		
1 (3,728 average)		
02 (CF), 322 (RF)		

 GWINNETT VS. ROCHESTER IN 2022

 Home (0G)
 Will not face

 Road (0G)
 Will not face

RED WINGS COACHING STAFF			
Manager:	Matt LeCroy	2nd Season	
Pitching Coach:	Rafael Chaves	1st Season	
Hitting Coach:	Brian Daubach	2nd Season	
Development Coach:	Billy McMillon	1st Season	
Athletic Trainer:	Eric Montague	2nd Season	
Strength Coach:	Mike Warren	2nd Season	

RED WINGS FRONT OFFICE STAFF

President & CEO: Naomi Silver
General Manager: Dan Mason
Broadcaster: Josh Whetzel
Media Contact: Morrie Silver (msilver@redwingsbaseball.com)

GWINNET	TT VS. ROC	HESTER ALL	-TIME
SEASON	W/L	HOME	ROAD
2009	5-3	2-2	3-1
2010	5-3	4-0	1-3
2011	4-4	2-2	2-2
2012	5-3	3-1	2-2
2013	1-7	1-3	0-4
2014	3-5	2-2	1-3
2015	5-3	3-1	2-2
2016	2-5	1-2	1-3
2017	3-3	2-1	1-2
2018	2-5	0-4	2-1
2019	4-2	3-0	1-2
2021	[Did Not Face	е
TOTAL:	39-43	23-18	16-25
GWN Sweeps2x. last: 7/19-21, 2019 (3G)			

GWN Sweeps.....2x, last: 7/19-21, 2019 (3G) ROC Sweeps.....2x, last: 4/12-14, 2018 (3G) Overall Streak.......Lost 1 (Since 8/8/19) Home Streak......Won 3 (Since 7/19/19) Road Streak.....Lost 1 (Since 8/8/19)



SCRANTON/WB RAILRIDERS

MLB Affiliation	New York Yankees (Since 2007)
	235 Montage Mountain Road, Moosic, PA 18507
	570-969-2255
Website / Twitter	swbrailriders.com / @SWBRailRiders
	1989-
Triple-A Titles (2)	2008, 2016
2021 Record	75-52. 2nd in Northeast (4.5 GB)

PNC FIELD			
Opened	1989 (Renovated 2013)		
Capacity	10,000		
2021 Attendance	236,559 (4,079 average)		
Dimensions	326 (LF), 408 (CF), 330 (RF)		

 SCDANTON IN 2022	
 326 (LF), 40	J8 (CF), 33

RAILRIDERS COACHING STAFF	
Road (0G)Will no	t face
Home (0G)Will no	t face

Manager:	Doug Davis	2nd Season	
Pitching Coach:	Graham Johnson	1st Season	
Hitting Coach:	Trevor Amicone	1st Season	
Defensive Coach:	Lino Diaz	1st Season	
Defensive Coach:	Raul Dominguez	2nd Season	
Athletic Trainer:	Jimmy Downam	1st Season	
Strength Coach:	Larry Adegoke	2nd Season	

RAILRIDERS FRONT OFFICE STAFF

President:	John Adams
General Manager:	Katie Beekman
Broadcasters:	Adam Marco, Steve Granado
Media Contact:	Adam Marco (amarco@swbrailriders.com)

GWINNE	TT VS. SCI	RANTON ALL-	TIME
SEASON	W/L	HOME	ROAD
2009	3-5	1-3	2-2
2010	5-3	2-2	3-1
2011	5-3	2-2	3-1
2012	1-7	1-3	0-4
2013	2-6	0-4	2-2
2014	2-6	0-4	2-2
2015	4-2	2-1	2-1
2016	1-6	0-4	1-2
2017	2-4	0-3	2-1
2018	4-2	3-0	1-2
2019	4-2	2-1	2-1
2021		Did Not Face	9
TOTAL:	33-46	13-27	20-19
GWN Sweeps			
PΩ	CTCEACO	N MEETINGS	

	FUJ I JERJUN MILE I II			
2009	Semifinals	SWB	won,	3-1
2016	Finals	SWB	won,	3-1



MLB Affiliation	Minnesota Twins (Since 2021)
	360 Broadway Street, St. Paul, MN 55101
Phone	
Website / Twitter	saintsbaseball.com / @StPaulSaints
Years in Triple-A	2021-
	None
	67-63, 3rd in Midwest (7.0 GB)

CHS FIELD		
Opened	2015	
Capacity		
2021 Attendance	393,394 (6,052 average)	
Dimensions	. 330 (LF), 405 (CF), 320 (RF)	

GWINNETT VS. ST. PAUL IN 2022	
Home (0G)	Will not face
Road (0G)	Will not face

SAINTS COACHING STAFF			
Manager:	Toby Gardenhire	2nd Season	
Pitching Coach:	Cibney Bello	2nd Season	
Pitching Coach:	Virgil Vasquez	1st Season	
Hitting Coach:	Ryan Smith	1st Season	
Defensive Coach:	Tyler Smarslok	2nd Season	
Athletic Trainer:	Ben Myers	1st Season	
Strength Coach:	Cody Drouin	1st Season	

SAINTS FRONT OFFICE STAFF

Executive VP/GM:	Derek Sha	rre
Broadcasters:	Sean Aronson, JW (ഹ

Media Contact: Sean Aronson (saronson@saintsbaseball.com)

	I ALL-TIME

Never faced entering 2022

GWN SweepsSTP Sweeps	0
STP Sweeps	0
Overall Streak	N/A
Home Streak	N/A
Home StreakRoad Streak	N/A



MLB Affiliation	New York Mets (Since 2019)
Phone	
Website / Twitter	syracusemets.com / @SyracuseMets
Years in Triple-A	1885-89, 1891-92, 1894-1901, 1918, 1920-27, 1934-55, 1961-
Triple-A Titles (8)	
2021 Record	50-75, 5th in Northeast (28.5 GB)

NBT BANK STADIUM		
Opened	1997	
Capacity	10,815	
2021 Attendance	215,336 (3,845 average)	
Dimensions	330 (LF), 400 (CF), 330 (RF)	
GWINNETT VS. SYRACUSE IN 2022		
	Will not faceWill not face	

	OFFIRE IT VS. STRACOSE IN 2022
,)Will not face
)	Will not face
,	

	METS COACHING STAFF	
Manager:	Kevin Boles	1st Season
Pitching Coach:	Steve Schrenk	2nd Season
Hitting Coach:	Joel Chimelis	3rd Season
Bench Coach:	Jay Pecci	1st Season
Development Coach:	Chris Jacobs	1st Season
Athletic Trainer:	Hiroto Kawamura	2nd Season
Athletic Trainer:	Anthony Olivieri	1st Season
Performance Coach:	Alex Tavarez	1st Season

METS FRONT OFFICE STAFF

General Manager: Jason Smorol Michael Tricarico Broadcaster:

Media Contact: Michael Tricarico (mtricarico@syracusemets.com)

50-75, 5th in Northeast (28.5 GB)			
GWINNE	TT VS. SYR	ACUSE ALL-	TIME
SEASON	W/L	HOME	ROAD
2009	5-3	3-1	2-2
2010	3-5	2-2	1-3
2011	4-4	2-2	2-2
2012	2-6	2-2	0-4
2013	6-2	3-1	3-1
2014	3-4	1-3	2-1
2015	2-6	1-3	1-3
2016	1-5	0-3	1-2
2017	5-2	4-0	1-2
2018	3-3	2-1	1-2
2019	3-3	2-1	1-2
2021		Did Not Face	
TOTAL:	37-43	22-19	15-24
GWN Sweeps SYR Sweeps Overall Streak Home Streak Road Streak	2x, la	st: 5/27-29, Won 2 (Sinc Won 2 (Sinc	2016 (3G) e 6/22/19) e 6/22/19)



MLB Affiliation	Detroit Tigers (Since 1987)
	406 Washington Street, Toledo, OH 43604
Phone	419-725-4367
Website / Twitter	mudhens.com / @MudHens
Years in Triple-A	1889, 1965-
Triple-A Titles (3)	1967, 2005-06
	74-56, 1st in Midwest (0.5 GA)

1st Season

FIFTH	I THIRD FIELD
Opened	2002
Capacity	10,300
2021 Attendance	300,063 (4,763 average)
Dimensions	320 (LF), 408 (CF), 315 (RF)
GWINNETT	US TOLEDO IN 2022

Home (0G).....Will not face

Road (0G)		Will not face
	MUD HENS COACHING STAFF	
Manager:	Lloyd McClendon	1st Season
Pitching Coach:	Doug Bochtler	2nd Season
Hitting Coach:	Adam Melhuse	1st Season
Bench Coach:	Tony Cappucilli	1st Season
Athletic Trainer:	Jason Schwartzman	2nd Season

Phil Hartt
MUD HENS FRONT OFFICE STAFF

President/CEO:	Joe Napoli
Exec. VP/GM:	Erik Ibsen
Broadcasters:	Jim Weber, Matt Melzak
Media Contact:	Matt Melzak (mmelzak@mudhens.com)

GWINN	ETT VS. T	OLEDO ALL-TII	ИE
SEASON	W/L	HOME	ROAD
2009	5-3	4-0	1-3
2010	6-2	2-2	4-0
2011	5-3	1-3	4-0
2012	7-1	3-1	4-0
2013	6-2	4-0	2-2
2014	5-3	2-2	3-1
2015	5-4	3-1	2-3
2016	5-4	1-2	4-2
2017	7-4	3-1	4-3
2018	2-4	1-2	1-2
2019	4-2	2-1	2-1
2021		Did Not Face	
TOTAL:	57-32	26-15	31-17

	last: 6/13-15, 2017 (3G)
Overall Streak	Won 2 (Since 5/29/19)
	Lost 1 (Since 4/28/19) Won 2 (Since 5/29/19)
rtodd Otrodit	

Strength Coach:



WORCESTER RED SOX

MLB Affiliation	Boston Red Sox (Since 1970)
Address	100 Madison St., Worcester, MA 01610
Phone	508-500-8888
Website / Twitter	woosox.com / @WooSox
	1973-
Triple-A Titles (4 as Pawtucket)	1973, 1984, 2012, 2014
2021 Record	

	POLAR PARK	
Capacity 2021 Attendance	362, 330 (LF)	9,508 ,559 (6,145 average)
GWINN	IETT VS. WORCESTER IN 2	022
RI	ED SOX COACHING STAFF	
Manager:	Chad Tracy	1st Season
Manager: Pitching Coach:	Chad Tracy Paul Abbott	1st Season 3rd Season
•	,	
Pitching Coach:	Paul Abbott	3rd Season
Pitching Coach: Hitting Coach:	Paul Abbott Rich Gedman	3rd Season 8th Season
Pitching Coach: Hitting Coach: Bench Coach:	Paul Abbott Rich Gedman Jose Flores	3rd Season 8th Season 1st Season

Exec. VP/GM: Dan Rea III
Broadcasters: Jim Cain, Mike Antonellis, Jay Burnham
Media Contact: Bill Wanless (bwanless@woosox.com)

74-54, 3rd in Northeast (6.0 GB)			
GWINNETT VS. WORCESTER ALL-TIME			
SEASON	W/L	HOME	ROAD
2009	6-2	4-0	2-2
2010	4-4	3-1	1-3
2011	4-4	1-3	3-1
2012	2-6	0-4	2-2
2013	2-6	0-4	2-2
2014	3-5	1-3	2-2
2015	2-4	1-2	1-2
2016	2-3	1-1	1-2
2017	4-2	3-0	1-2
2018	3-3	3-0	0-3
2019	5-1	3-0	2-1
2021	Did Not Face		
TOTAL:	37-40	20-18	17-22
GWN Sweeps4x, last: 5/10-12, 2019 (3G) WOR Sweeps3x, last: 4/20-22, 2018 (3G) Overall Streak Lost 1 (Since 5/19/19) Home Streak			

DIVE IN 22

