
Game Notes

DCUNITED^{\sim} =



=



D.C. United vs. (3-5-6, 15 points)

Chicago Fire (6-3-4, 22 points)

Match Information

Date: Saturday, July 12, 2003 Time: 8:30 p.m. ET Location: Cardinal Stadium; Naperville, IL

TV: Comcast SportsNet, Fox Sports World

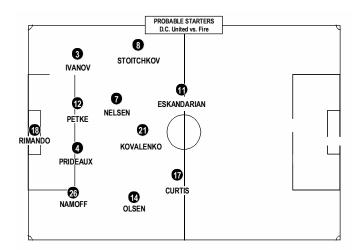
Radio: English – WMET 1150 AM; Spanish – Radio America 1540 AM, Radio Fiesta 1480 AM, Latino Mix 1350

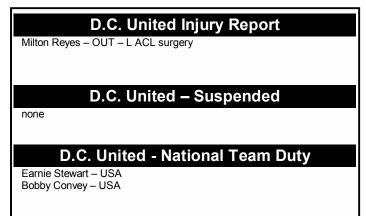
Referee: Brian Hall Referee's Assistants: Steven Davidson, Kermit Quisenberry Fourth Official: Marcel Yonan

United Uniforms: white shirts – black shorts – white socks **Fire Uniforms**: red shirts – red shorts – red socks

D.C. United Media Contact: Doug Hicks (o: 703-397-5448) Fire Media Contact: Diana Lopez: (o: 312-705-7272) John Koluder: (o:312-705-7271)

Overall N	ILS Reco	rd: 3-5-6 (15 points	5)	
Home: 2-			vertime: 0-2-6	
DATE	DAY	OPPONENT	TIME/RESUL	т ту
April 12	Sat.	at Kansas City	L 3-2 (OT)	
April 19	Sat.	Chicago	T 0-0 (OT)	
April 26	Sat.	at Colorado	T 1-1 (OT)	
May 3	Sat.	Dallas	T 0-0 (OT)	
May 10	Sat.	at MetroStars	L 1-0	
May 14	Wed.	Tottenham %	W 1-0	
May 17	Sat.	Kansas City	T 1-1 (OT)	
May 31	Sat.	at Dallas	L 3-2	
June 7	Sat.	Chicago	W 2-0	
June 11	Wed.	at Colorado	T 0-0 (OT)	
June 14	Sat.	Columbus	W 3-0	
June 21	Sat.	New England	T 1-1 (OT)	
June 28	Sat.	at Columbus	L 3-0	
July 2	Wed.	at Dallas	W 3-1	
July 5	Sat.	MetroStars	L 3-2 (OT)	
July 12	Sat.	at Chicago	8:30 p.m.	CSN, FSW
	Wed.	Pittsburgh*	7:30 p.m.	-
July 19	Sat.	San Jose	4:00 p.m.	ESPN2
July 23	Wed.	Blackburn %	7:30 p.m.	-
July 27	Sun.	at New England	4:00 p.m.	CSN
Aug. 9	Sat.	New England	7:30 p.m.	FSW
7.u.g	Wed.	Colorado	7:30 p.m.	CSN
Aug. 16	Sat.	at Chicago	8:30 p.m.	HDNet
Aug. 24	Sun.	at San Jose	6:00 p.m.	CSN
Aug. 30		El Salvador %	7:30 p.m.	-
Sept. 6	Sat.	Los Angeles	7:30 p.m.	CSN, FSW
Sept. 13		San Jose	7:30 p.m.	CSN
Sept. 20		at Los Angeles	10:00 p.m.	CSN, HDNet
Sept. 25	Thurs.	at MetroStars	7:30 p.m.	ESPN2
Sept. 28		MetroStars	4:00 p.m.	-
Oct. 4	Sat.	at Columbus	7:30 p.m.	HDNet
Oct. 11	Sat.	at New England	4:00 p.m.	
Oct. 19	Sun.	Columbus	4:00 p.m.	ESPN2
Oct. 25	Sat.	Kansas City	7:30 p.m.	FSW
All times l	EDT/EST			
% Friendl	y #CO	NCACAF Champio	ns Cup * U.S	. Open Cup
		I	,	. ,





2003 Team Records

D.C. UNITED

Overall: 3-5-6 Points: 15 Place in Standings: 5th in East Home: 2-1-4 Away: 1-4-2 Within Division: 2-2-2 Outside Division: 1-3-4 Overtime: 0-2-6

CHICAGO FIRE

Overall: 6-3-4 Points: 22 Place in Standings: 2nd in East Home: 3-0-2 Away: 3-3-2 Within Division: 2-2-2 Outside Division: 4-1-2 Overtime: 1-0-4

United vs. Fire

Overall: 6-5-3 Home: 5-2-1 Away: 1-3-2 Shootout: 0-0-0 (1996-99) Overtime: 0-0-3 (2000+)

<u>Date</u>	Result	Loc.	Note
5-2-98	W 3-1	А	
7-18-98	W 4-1	Н	
5-1-99	L 2-3	А	
5-29-99	W 3-1	Н	
4-8-00	W 3-2	Н	
6-17-00	L 2-3	А	
4-14-01	L 0-2	А	
6-2-01	L 1-2	Н	
3-30-02	W 2-0	Н	
5-4-02	L 0-3	Н	
7-20-02	Т 0-0	Α	
7-31-02	Т 0-0	А	
4-19-03	Т 0-0	Н	
6-7-03	W 2-0	Н	

MLS Table (through Wednesday, July 9, 2003)

Eastern Conference	GP	W	L	т	PTS	GF	GA	STREAKS LAST 10
MetroStars	14	7	4	3	24	22	18	Won 1 5-3-2
Chicago Fire	13	6	3	4	22	23	17	Tied 1 5-3-2
New England Revolution	13	5	3	5	20	22	20	Tied 1 4-2-4
Columbus Crew	14	5	5	4	19	19	18	Tied 1 3-4-3
D.C. United	14	3	5	6	15	17	17	Lost 1 3-4-3
Western Conference	GP	W	L	т	PTS	GF	GA	STREAKS LAST 10
San Jose Earthquakes	14	6	2	6	24	20	17	Tied 3 3-2-5
Kansas City Wizards	14	5	3	6	21	26	22	Lost 1 4-2-4
Los Angeles Galaxy	16	3	6	7	16	17	18	Lost 1 3-4-3
Colorado Rapids	15	4	8	3	15	17	26	Won 2 4-4-2
Dallas Burn	13	2	7	4	10	14	24	Tied 1 2-6-2

Next Match: July 12 vs. Chicago Fire

Last Meeting: United Douses Fire 2-0

WASHINGTON, DC (June 7, 2003) – It took nearly two months, but D.C. United finally broke into the win column Saturday, shutting down Chicago Fire while using a two-goal burst in an eight-minute span late in the first half for a 2-0 victory at RFK Stadium.

Marco Etcheverry finally scored in a match between the two teams when his 37th-minute penalty kick put United (1-3-4, 7 pts.) ahead, then Dema Kovalenko scored just before the break while the United defense was rarely threatened by the attack of the Fire (3-2-3, 12 pts.), which had scored four goals in each of their last two games.

"This is what Heaven feels like; this is what Heaven looks like," said United Head Coach Ray Hudson. "It is truly a great feeling. It's a win that is absolutely, unequivocally deserved."

From the outset United was the better side, constructing cohesive attacks and pinning Chicago into their own end with a fluent passing game, despite a newly-laid RFK Stadium field left in poor condition by heavy rains in the Washington area.

In the 19th minute, Eliseo Quintanilla was put in alone on Zach Thornton, but the Fire 'keeper made a fine save coming off his line. Thornton then again robbed Quintanilla, cutting out a low cross at the last second a few minutes later.

As has so often been the case for United this season, the goal seemed certain to come, and finally it did in the 36th minute when the Black-and-Red won a penalty. A corner swung in from the right was met with an overhead kick from Kovalenko, and Orlando Perez was ruled to have used his arm in turning away the effort on the line. Etcheverry narrowly slipped the resulting spot kick past Thornton inside the right post.

The goal snapped a 367-minute scoreless streak in matches between the two teams, and was the first in 469 minutes scored by United against Thornton, an MLS record. But it would take another eight minutes for a goal to come from the run of play halting a streak of 379 minutes.

Ben Olsen - who won the battle with DaMarcus Beasley on United's right flank on the night - whipped in a high cross to the far post. Kovalenko brought it down with his chest and lashed a drive inside Thornton's left-hand post to double United's lead.

Thornton made an incredible save to keep United from scoring a third after the break, Kovalenko's powerful header on a Brandon Prideaux cross just turned around the post at full stretch by the U.S. international. But United was rarely troubled at the other end, and eventually ran out comfortable winners for the first time this season.

United faces a busy week, traveling to Colorado for a midweek match against the Rapids (7:30 p.m. MT Wednesday) before

returning to RFK Stadium to face Columbus Crew next Saturday night (7:30 p.m. ET). Chicago hit the road again next weekend, playing MetroStars at the Meadowlands, the match to be televised on ESPN2 (4 p.m. ET).

	1	2	F
D.C. United	2	0	2
Fire	0	0	0

Starters

D.C. United: Nick Rimando, Galin Ivanov, Mike Petke, Brandon Prideaux, Ben Olsen (Jose Alegria 75), Marco Etcheverry, Dema Kovalenko, Ryan Nelsen, Bobby Convey, Ali Curtis, Eliseo Quintanilla (Alecko Eskandarian 62).

Fire: Zach Thornton, Evan Whitfield, C.J. Brown, Jim Curtin, Orlando Perez (Andy Williams 62), Logan Pause, Kelly Gray, Justin Mapp, DaMarcus Beasley, Damani Ralph (Nate Jaqua 58), Ante Razov.

Scoring Summary

DC – Marco Etcheverry 3 (penalty kick) 37 DC – Dema Kovalenko 1 (Ben Olsen 1, Ali Curtis 1) 45

Statistics

	DC	<u>CHI</u>
Shots	10	4
Shots On Goal	7	3
Saves	3	5
Corners	11	1
Fouls	31	24
Offside	4	4

Cautions

DC – Galin Ivanov (caution; Reckless Foul) 20 CHI – Orlando Perez (caution; Deliberate Handball) 36 DC – Marco Etcheverry (caution; Reckless Foul) 42 DC – Bobby Convey (caution; Reckless Foul) 54 CHI – Kelly Gray (caution; Reckless Foul) 56

Ejections

none

Referee: Jair Marrufo Referee's Assistants: George Vergara; Francisco Sanchez 4th Official: Erich Simmons Attendance: 11,807 Time of Game: 1:53 Weather: Cloudy-and-66-degrees

Last Match: OT Strike Stuns United

WASHINGTON, DC (July 5, 2003) – A 10-man MetroStars survived a man disadvantage for 64 minutes before substitute Eddie Gaven - who had come on as a substitute goalkeeper to start extra-time - scored a golden goal for a dramatic 3-2 victory against D.C. United on Saturday afternoon at RFK Stadium.

"Awful loss, awful," said United Head Coach Ray Hudson. "From the first minute right up until they got the winner.

Especially down a man; we couldn't take them in the central field, which is where I thought we'd hurt them."

Goals from Jaime Moreno and Ricardo Clark had answered a Marco Etcheverry penalty after just eight minutes, but when Kenny Arena was sent off in the 35th minute - in his first game at a stadium where he had spent many nights in the stands watching United - the match turned.

Dema Kovalenko pulled United (3-4-7, 16 pts.) level again just before the halftime break, but neither team could hit home in the second half or extra time until Gaven's stunning match-winner for MetroStars (6-4-4, 22 pts.), just a week after they had lost in overtime to Chicago Fire and playing their third extra-time match in succession.

Building off their 3-1 victory at Dallas on Tuesday night, United came out the aggressor, and nearly went ahead twice in first five minutes, first Ryan Nelsen, then Marco Etcheverry going just wide from close range.

The pace of Curtis was a threat from the outset, and it brought United the lead in the eighth minute. Etcheverry nicked the ball from Mark Lisi in the United end, and found Stoitchkov, who immediately played the ball over the top where Curtis had raced past the Metro back four.

Edgar Bartolomeu tried in vain to catch him over 40 yards, finally left with little option but to trip Curtis up from behind in the area, referee Kevin Terry making no hesitation in pointing to the spot. Etcheverry sent Tim Howard the wrong way in converting from the spot.

MetroStars nearly drew level when a first-time Richie Williams shot from 25 yards beat Rimando, only to come back off the face of the post. Then on 20 minutes, then did equalize, Jaime Moreno taking a pass from Lisi and allowed to run into the area, beating Rimando cleanly with an angled shot from the right.

Six minutes later MetroStars stunningly took the lead. A loose header from Mike Petke landed at Clark's feet, and he dribbled forward before letting fly from some 30 yards from goal. Rimando dove but could only parry the shot, unable to scramble back and keep it out before it bounded over the line.

Curtis's pace left MetroStars a man down just after the halfhour. Kenny Arena - making his first MLS appearance in the stadium where his father Bruce had coached D.C. United for four seasons - was sent off for two bookable offenses in five minutes, the second one pulling down Curtis just outside the area after he again raced past the Metro back line with the ball on his foot.

United then pulled level on a lightning-quick break out of the back. Stoitchkov set Olsen free down the right flank, and the livewire United winger pulled a low cross back from the edge of the byeline. Kovalenko took a quick touch to elude a defender before hammering a drive high past Howard's dive from 15 yards.

The match lost its way after the break, MetroStars dropping eight men behind the ball in trying to protect against the man disadvantage. United nearly broke then deadlock when Ryan Nelsen broke through in the area on the right and hitting an angled shot that beat Howard and might have snuck inside the post, but Juan Forchetti came sliding in in the goal area to turn it away.

United then came close before the end of regulation time, both from the creative genius of Etcheverry. In the 88th minute he played a high ball over the top where substitute Santino Quaranta ran onto it and looped a little volley over Howard from outside the area, the Metro 'keeper able to just reach it and tip over the bar from almost at the goal line. Etcheverry then found Alecko Eskandarian screaming down the center of the box with a cross from the left, but the rookie United striker put his clear header over the bar from the top of the six.

United almost scored first in extra-time, again a Metro defender coming to save the day. Forchetti slipped in the box, allowing Quaranta to punch a bouncing ball past Howard, but Chris Leitch was able to hook it off the line.

Having come on in a switch of goalkeepers, Gaven coming in at the beginning of extra-time for Mark Lisi after he had moved between the posts and Tim Howard into the field during the changeover, the move paid tremendous dividends for Bradley. He ran onto to a ball from Amado Guevara in the inside-left channel and held off Nelsen before hooking a shot past Rimando inside the far corner.

Both teams hit the road next weekend for vital matches against Eastern Conference opposition. United heads to Chicago to face the Fire (7:30 p.m. CT), while MetroStars take on New England Revolution in Foxboro (7:30 p.m. ET).

	1	2	OT1	OT2	F
D.C. United	2	0	0	0	2
MetroStars	2	0	0	1	3

Starters

D.C. United – Nick Rimando, Bryan Namoff, Mike Petke, Galin Ivanov, Ben Olsen (Devin Barclay 73), Jose Alegria, Marco Etcheverry, Ryan Nelsen, Dema Kovalenko, Ali Curtis (Alecko Eskandarian 81), Hristo Stoitchkov (Santino Quaranta 66).

MetroStars – Tim Howard, Craig Ziadie, Kenny Arena, Juan Forchetti, Edgar Bartolomeu (Tim Regan 76), Ricardo Clark, Amado Guevara, Richie Williams, Mark Lisi (Eddie Gaven 90), Mike Magee (Chris Leitch 41), Jaime Moreno (John Wolyniec 53).

Scoring Summary

DC – Marco Etcheverry 4 (penalty kick) 10 MET – Jaime Moreno 2 (Mark Lisi 6) 20 MET – Ricardo Clark 2 (unassisted) 26 DC – Dema Kovalenko 3 (Ben Olsen 6, Hristo Stoitchkov 2) 43 MET – Eddie Gaven 1 (Amado Guevara 6) 99

Statistics

	DC	MET
Total Shots	14	7
Shots on Goal	7	5
Fouls	24	11
Offsides	4	2
Corner Kicks	8	3
Saves	2	5

Cautions

MET – Craig Ziadie (caution; Reckless Foul) 24 MET – Kenny Arena (caution; Professional Foul) 30 MET – Kenny Arena (caution; Professional Foul) 35 DC – Bryan Namoff (caution; Tackle from Behind) 49 DC – Galin Ivanov (caution: Reckless Foul) 56

Ejections

MET - Kenny Arena (ejection; Second Caution) 35

Referee: Kevin Terry Referee's Assistants: Steven Taylor; Bahij Salman 4th Official: Alex Prus Attendance: 13,715 Time of Game: 2:06 Weather: Sunny-and-93-degrees

Series History

D.C. United has a winning record overall against the Chicago Fire, but the club has struggled to pick up points against this conference rival in games away from RFK Stadium.

United is 5-2-1 at home and only 1-3-2 away. That lone win came the very first time these two teams met in 1998 when United came out 3-1 victors.

Marco Etcheverry is the All-Time series leader in points with 14, and he will look to add to that total on Saturday.

This will be the third meeting between these two sides this season, but the first away from RFK Stadium. Chicago came to D.C. for the 2003 home opener, which ended in a 0-0 draw. A rematch on June 7th saw United capture all three points for the first time this season in a 2-0 win on goals from Etcheverry and Dema Kovalenko.

The final match-up between Chicago and D.C. will be August 16th at Cardinal Stadium.

Tying the Record for Ties

United has already registered 6 ties this season, equaling a team high set in 2000 and matched in 2002. With 16 league matches still to go this season, including this game against Chicago, United has a high probability of establishing a new record in ties for a season this year.

Stingy Defense

D.C. United has had one of the strongest defenses in the league this season. Through 14 games, United has only allowed 17 goals, tied with 3 other teams for tops in MLS. United's goals against average is 1.15. Chicago, San Jose, and Los Angeles have also only allowed 17 goals, though Chicago has only played 13 games and L.A. has played 15.

Corner Kick Curse Nearing Century Mark

D.C. United's corner kick curse continues, as the team is approaching the 100 mark for the season. So far, the team has taken 92 corners, more than any other team in MLS, and is yet to find the net on one of them. San Jose and Los Angeles are the closest competitors when it comes to corners taken, both sides having attempted 85. Kansas City has taken the fewest with only 48.

Line-up Changes...Again

United has started with the same line-up in two consecutive games only once so far this season (6-14 and 6-21). With the return of defender Brandon Prideaux from suspension, it is likely that Saturday's line-up against Chicago will be different from the line-up that took the field against the MetroStars last weekend.

Trial Updates

English forward Jamie Cureton, who recently had a week-long trial with the club, has signed a contract to play in South Korea next year. Uruguayan Silvio Fernandez and Columbian Diego Serna also tried out, though no decision has been made on either of them. Should Serna attempt to return to MLS, the New England Revolution would have the first opportunity to sign him. A Romanian, Petrus Manta also tried out for the club this week and discussions have also been held with Roger Suarez of Bolivian club Oriente Petrolero.

Road Warriors

D.C. United has been struggling on the road again this season, though their last away game was arguably their best performance of the year so far. United exploded offensively to sink Dallas 3-1 on July 2^{nd} , notching a win away from home for the first time this season.

D.C. Scoring Trends

D.C. United has a record of 0-1-6 when the score is tied at halftime. That lone loss came Saturday when the MetroStars finished United off in the last minute of overtime. Saturday's loss was also the first time United has lost after scoring the first goal of the game. D.C. is 3-1-1 when scoring first. On the other hand, D.C. is winless when allowing their opponent to score first with a record of 0-4-2.

Olsen Racks Up Starts, Minutes

Ben Olsen and Nick Rimando are the only players for D.C. United to start every game this season. Rimando has played all 1331 minutes so far, while Olsen has played 1289.

New Sheriff In Town

The captain's armband for D.C. United has been passed to New Zealand international midfielder/defender Ryan Nelsen. Marco Etcheverry had been United's captain for the past five seasons, but Nelsen's improved play and impressive consistency have earned him the right to be the new leader the Black-and-Red.

Rimando is On Fire

Nick Rimando has registered four consecutive shutouts against the Chicago Fire. The final two meetings between the two sides in 2002 ended in scoreless draws, as did the first meeting of 2003. D.C. United won the last meeting 2-0. Rimando has not allowed a goal to the Fire in 420 minutes. The last time Chicago scored against United was on May 4, 2002. The Fire won that meeting by a 3-0 score.

Repeat Performance

When Dema Kovalenko scored against the MetroStars last Saturday, he became the first D.C. United player to score a goal in back-to-back games this year. Kovalenko notched a goal on July 2nd against Dallas and got D.C.'s second score against the MetroStars.

New Look for United

D.C. United will wear an unfamiliar uniform of white shirts, black shorts, and white socks for the next two matches, first away at Chicago and back home against San Jose on July 19th. This new "third strip" will be a departure from United's conventional solid uniforms of home black and away white.

Broadcasting and Public Address Request

When referring to the team, please call us either "D.C. United" or "United", but not "*the* D.C. United" or "*the* United." We appreciate your cooperation.

Head Coach Ray Hudson

A South Florida soccer legend for more than 20 years, Ray Hudson was named the head coach of D.C. United on January 8, 2002. Hudson joins United from Fusion F.C., where, in his first full year as head coach of the club, he led them to the best regular season record in MLS and to the semifinals of the 2001 MLS Cup.

Hudson was named head coach of the Fusion on May 8, 2000 and instilled an exciting offensive attack that netted more than two goals per game and narrowly missed the playoffs by two points. The team that had just one win in its first eight games of the season before Hudson's hiring, immediately recorded three straight victories on its way to an 11-12-1 mark the remainder of the year. The team also advanced to the 2000 Lamar Hunt U.S. Open Cup final, winning four consecutive contests before falling to the Chicago Fire 2-1 in the Championship game on October 21.

In 2001, Hudson molded Fusion F.C. into a championship contender by bringing in talented players such as Carlos Llamosa, Chris Henderson, Preki, Ian Bishop and Alex Pineda Chacon. The results were new Fusion club records for wins (16), points (53), goals (57), assists (89) and fewest goals allowed (36) in a season that also netted the first division title in club history and the 2001 MLS Supporters Shield.

Known as one of the most quotable personalities in American sports, the colorful Hudson previously served as Fusion F.C.'s television color analyst on Sunshine Network from its inception in 1998 until he took the reigns as head coach. He also worked in the office as the community outreach manager for seven months.

Hudson, 47, brings to United an unparalleled level of passion, grit and determination gained over a long and stellar relationship with the world's most popular sport. As a crafty playmaker, his list of teammates and opponents reads as a "who's who" of soccer history. German World Cup hero Gerd Muller, English goalkeeper Gordon Banks and Peruvian legend "Nene" Cubillas all played with him. The great Brazilian Pele, Dutchman Johan Cruyff and Ireland's George Best battled against the native of Newcastle England.

"Rocky," as he was affectionately known during his playing days, captured the hearts of South Florida sports fans as captain of the Fort Lauderdale Strikers from 1977-84. He was a five-time NASL All-Star midfielder who led the Strikers to the Soccer Bowl in 1980. Former Strikers and Kansas City Wizards head coach Ron Newman said in 1978, "Ray is the finest midfielder in the league. I wouldn't trade him for Franz Beckenbauer or any other midfielder in the NASL."

When the team moved to Minneapolis, Hudson played three years for the club (1984-87) and finished his NASL career with 197 games played, 44 goals and 99 assists (third in NASL history). He then returned to South Florida to play for the Fort Lauderdale Strikers of the APSL (1988-91).

Hudson began his professional career with Newcastle United of the English Premier League in 1973 at the age of 17. He made over 40 appearances for the first division club from 1973-77 before joining the Strikers.

After retiring from soccer in 1992, Hudson stayed active in the sport as director of coaching for the Hollywood Wildcats youth program (1993-97) and coach at University High School at Nova Southeastern (1998) in Davie.

Hudson returned to Lockhart Stadium in 1998 as the Fusion's color commentator on Sunshine Network. As a television analyst, his enthusiasm and knowledge of the game earned him critical praise. *City Link* magazine named him the area's best color analyst, and a CNN/SI web site poll selected him the best analyst in MLS. As the Fusion's community outreach manager, Hudson entertained an average of 20,000 children a month with energetic soccer assemblies at elementary schools and clinics involving local youth teams.

CLUB GF POSITION YEAR w т GA 3rd East 2000 Miami Fusion 11 12 1 54 56 1st East 5 57 36 2001 Miami Fusion 16 5 5th East 5 D.C. United 9 14 31 40 2002 5 East D.C. United 3 5 6 17 17 2003 **MLS Coaching Totals:** 39 36 17

MLS Coaching Career:

Doug Warren GK Ht: 6'0"Wt: 197Dob: 3.18.81

A 2003 SuperDraft pick, Doug Warren was a standout goalkeeper at Clemson University where he earned NSCAA All-American first team honors and posted a 1.33 goals against average. He has not yet made an appearance during the 2003 season.

2 David Stokes D Ht: 6'3" Wt: 203 Dob: 5.28.82

A hard-working defender, David Stokes was selected fifth overall in the 2003 MLS SuperDraft. Stokes was one of the top defenders at the University of North Carolina, winners of the College Cup in 2001. He has not yet made an appearance during the 2003 season.

3 Galin Ivanov D Ht: 6'1" Wt: 170 Dob: 6.4.75

Galin Ivanov is a very talented defender who spent the past six years with CSKA Sofia in his native land. One of the game's most astute defenders, the Bulgarian international's presence in the D.C. United back line will be a key element in the team's success in 2003.

YEAR TEAM GP GS MIN G A PTS SHT SOG BLK FC FS G 2003 D.C. United 9 9 849 0 1 1 5 2 0 12 4	CK C E 0 3 0
OPPONENT GP GS MIN G A PTS SHT SOG BLK FC FS (CK C E
Chicago 1 1 90 0 0 0 1 0 0 1 1	0 1 0
Columbus 2 2 180 0 0 0 0 0 1	0 0 0
Colorado 1 1 100 0 0 1 0 0 2 0	0 1 0
Dallas 2 2 180 0 0 0 2 1 0 4 0	0 0 0
Kansas City 1 1 100 0 0 0 0 0 0 0 0	0 0 0
MetroStars 1 1 99 0 0 0 1 1 0 1 1	0 1 0
New England 1 1 100 0 1 1 0 0 0 4 1	0 0 0
MONTH GP GS MIN G A PTS SHT SOG BLK FC FS (СК С Е
May 2 2 190 0 0 0 2 1 0 1 0	0 0 0
June 5 5 470 0 1 1 2 0 0 7 3	0 2 0
July 2 2 189 0 0 0 1 1 0 4 1	0 1 0

Regular-Season	Game	Highs:	

1

Goals	0		
Assists	1,	June 21, 2003, DC vs. NE	
Points	1,	June 21, 2003, DC vs. NE	
Shots on Goal	1,	2 times, last: July 5, 2003,	DC vs. MET
Shots	2,	May 31, 2003, DC at DAL	
Fouls Committed	4,	June 21, 2003, DC vs. NE	
Fouls Suffered	1,	4 times, last: July 5, 2003,	DC vs. MET

4 Brandon Prideaux

Ht: 6'0" Wt: 170 Dob: 8.18.76

Brandon Prideaux returns for his second season at D.C. United after playing three seasons with the Kansas City Wizards. Prideaux is a strong defender who will be called upon to mark some of the toughest opposition that MLS has to offer.

YEAR	TEAM	GP	GS	MIN	G	A	PTS	SHT	SOG	BLK	FC	FS	CK	С	Е
1999	Kansas City	15	8	937	0	1	1	2	0	0	10	16	0	1	0
2000	Kansas City	31	31	2809	0	0	0	3	2	0	38	58	0	4	0
2001	Kansas City	23	22	2028	0	1	1	0	0	2	31	27	0	5	0
2002	D.C. United	27	26	2389	0	0	0	3	1	1	36	26	0	6	0
2003	D.C. United	12	11	1095	0	0	0	0	0	1	14	11	0	1	0
	Totals	108	98	9258	0	2	2	8	3	4	129	138	0	17	0
YEAR	POSTSEASON	GP	GS	MIN	G	A	PTS	SHT	SOG	BLK	FC	FS	CK	С	Е
2000	Kansas City	7	7	659	0	0	0	2	0	0	11	15	0	0	0
	OPPONENT	GP	GS	MIN	G	A	PTS	SHT	SOG	BLK	FC	FS	CK	С	Е
	Chicago	11	11	927	0	0	0	4	2	0	16	14	0	2	0
	Columbus	11	9	912	0	0	0	0	0	0	12	6	0	0	0
	Colorado	12	11	1085	0	0	0	1	0	1	19	18	0	3	0
	Dallas	8	8	740	0	0	0	1	1	0	10	12	0	2	0
	D.C. United	5	5	387	0	0	0	0	0	0	7	7	0	0	0
	Kansas City	5	5	472	0	0	0	1	0	0	3	6	0	1	0
	Los Angeles	13	11	1076	0	1	1	0	0	1	11	17	0	2	0
	MetroStars	12	12	1090	0	0	0	0	0	1	19	17	0	2	0
	Miami	6	4	468	0	0	0	0	0	1	1	7	0	0	0
	New England	8	8	714	0	1	1	0	0	0	7	13	0	1	0
	San Jose	12	9	927	0	0	0	1	0	0	14	16	0	4	0
	Tampa Bay	5	5	460	0	0	0	0	0	0	10	5	0	0	0
	MONTH	GP	GS	MIN	G	A	PTS	SHT		BLK	FC	FS	CK	С	Е
	March	3	3	272	0	0	0	0	0	1	1	6	0	0	0

D

April	19	17	1678	0	0	0	0	0	0	22	34	0	2	0
Мау	18	17	1543	0	0	0	1	0	1	21	15	0	3	0
June	21	18	1697	0	0	0	2	2	1	20	24	0	1	0
July	19	18	1688	0	2	2	2	1	1	29	25	0	2	0
August	18	16	1537	0	0	0	3	0	0	23	25	0	5	0
September	9	9	798	0	0	0	0	0	0	12	9	0	3	0
October	1	0	45	0	0	0	0	0	0	1	0	0	1	0

Regular-Season Game Highs:

Goals	0													
Assists	1,	2 times, last: July 29, 2001, KC vs. NE												
Points	1,	2 times, last: July 29, 2001, KC vs. NE												
Shots on Goal	1,	3 times, last: July 20, 2002, DC at CHI												
Shots	1,	8 times, last: Aug. 10, 2002, DC vs. KC												
Fouls Committed	4,	4 times, last: July 2, 2003, DC at DAL												
Fouls Suffered	6,	Apr. 1, 2000, KC vs. COL												

5 Milton Reyes D Ht: 5'10" Wt: 166 Dob: 5.2.74

Milton Reyes proved himself to be one of United's best defenders in the 2002 season, using his speed and strength to patrol the entire right side of the field. Reyes has been a staple on the Honduran National Team since 1999. Reyes suffered a torn ACL and meniscus in a preseason match against the Richmond Kickers and is expected to miss most of the 2003 season.

7	Ryan Nelsen	D	Ht: 6'1"	Wt: 196	Dob: 10.18.77	
A strong,	aggressive defensive minded player,	Ryan N	Velsen was initially	penciled in as a o	defensive midfielder in 20	01, yet has made the transition to a
defender.	Nelsen has international experience	with tl	ne New Zealand nat	ional team to cor	npliment his tactical know	ledge and distribution skills.

Recently named the new team captain by Head Coach Ray Hudson.

YEAR	TEAM	GP	GS	MIN	G	Α	PTS	SHT	SOG	BLK	FC	FS	CK	С	Е
2001	D.C. United	19	19	1643	0	2	2	11	4	1	33	12	0	4	0
2002	D.C. United	20	17	1596	4	3	11	15	12	3	28	14	0	2	0
2003	D.C. United	11	11	1005	1	0	2	18	7	1	22	11	0	1	1
	Totals	50	47	4244	5	5	15	44	23	5	83	37	0	7	1
	OPPONENT	GP	GS	MIN	G	А	PTS	SHT	SOG	BLK	FC	FS	CK	С	Е
	Chicago	7	6	602	0	0	0	7	3	1	12	5	0	1	0
	Columbus	6	5	473	0	0	0	6	3	2	10	4	0	0	0
	Colorado	4	4	380	1	0	2	6	2	0	6	2	0	1	0
	Dallas	2	2	190	1	0	2	3	2	0	4	1	0	0	0
	Kansas City	5	5	426	0	0	0	4	3	0	5	4	0	0	1
	Los Angeles	4	3	315	0	0	0	1	1	0	6	2	0	0	0
	MetroStars	7	7	639	0	1	1	8	3	1	16	12	0	1	0
	Miami	3	3	203	0	1	1	1	0	0	5	2	0	1	0
	New England	7	7	556	2	1	5	6	5	1	13	3	0	3	0
	San Jose	4	4	370	1	1	3	2	1	0	5	2	0	0	0
	Tampa Bay	1	1	90	0	1	1	0	0	0	1	0	0	0	0
	MONTH	GP	GS	MIN	G	A	PTS	SHT	SOG	BLK	FC	FS	CK	С	Е
	March	2	0	69	0	0	0	0	0	1	1	0	0	0	0
	April	8	7	665	0	0	0	6	2	0	14	2	0	0	0
	Мау	11	11	929	0	1	1	8	4	1	30	9	0	4	1
	June	7	7	648	3	1	7	13	6	1	11	8	0	1	0
	July	10	10	929	1	0	2	9	7	1	15	8	0	1	0
	August	9	9	840	1	2	4	7	4	1	10	9	0	1	0
	September	3	3	164	0	1	1	1	0	0	2	1	0	0	0

Regular-Season Game Highs:											
Goals	2,	June 8, 2002, DC vs. NE									
Assists	1,	5 times, last: Aug. 31, 2002, DC vs. SJ									
Points	5,	June 8, 2002, DC vs. NE									
Shots on Goal	З,	June 8, 2002, DC vs. NE									
Shots	З,	4 times, last: July 5, 2003, DC vs. MET									
Fouls Committed	6,	May 12, 2002, DC vs. CLB									
Fouls Suffered	4,	Aug. 25, 2002, DC at MET									

8 Hristo Stoitchkov F Ht: 5'9" Wt: 181 Dob: 2.8.66 Hristo Stoitchkov comes to D.C. United after spending three years with the Chicago Fire. A legend in the world of soccer, Stoitchkov was one of the top players in the world in the mid 1990s. He captured the Golden Boot at the 1994 World Cup when he led the Bulgarian team to a fourth place finish in the tournament.

YEAR 2000 2001 2002 2003	TEAM Chicago Chicago Chicago D.C. United	GP 18 17 16 11	GS 12 10 6 4	MIN 987 916 693 418	G 9 6 2 2	A 7 5 3 2 17	25 17 7 6	SHT 54 53 39 14	SOG 24 28 18 5 75	BLK 0 0 0 0	FC 14 14 11 9	FS 31 27 17 14	CK 57 48 25 6 136	C 3 4 4 3	E 1 0 0
YEAR	Totals POSTSEASON	62 GP	32 GS	3014 MIN	19 G	17 A	55 PTS	160 SHT		0 BLK	48 FC	89 FS	L36 CK	14 C	1 E
2000	Chicago	7	7	605	4	5	13	2.7	13	0	9	16	29	3	0
2000	Chicago	3	0	97	4	0	10	27	2	0	2	4	29	1	0
2001	Chicago	3	2	198	0	0	0	8	2	0	4	1	6	2	0
2002	Totals	13	9	900	4	5	13	42	17	0	15	21	41	6	0
	OPPONENT	GP	GS	MIN	G	A	PTS	SHT	SOG	BLK	FC	FS	CK	С	E
	Columbus	7	6	478	1	4	6	17	7	0	6	16	16	2	0
	Colorado	5	1	210	1	1	3	12	8	0	3	7	7	1	0
	Dallas	9	3	421	5	3	13	23	11	0	4	18	26	1	0
	D.C. United	5	2	187	1	0	2	7	5	0	4	3	5	3	0
	Kansas City	7	5	349	4	2	10	18	10	0	12	11	11	0	1
	Los Angeles	4	3	273	2	1	5	13	6	0	3	9	9	1	0
	MetroStars	7	1	203	1	1	3	12	2	0	5	3	11	0	0
	Miami	4	3	210	1	0	2	14	6	0	3	2	9	1	0
	New England	5	4	302	1	2	4	17	8	0	2	12	9	3	0
	San Jose	3	2	194	0	1	1	8	2	0	2	3	14	1	0
	Tampa Bay	6	2	187	2	2	6	19	10	0	4	5	19	0	0
	MONTH	GP	GS	MIN	G	A	PTS	SHT	SOG	BLK	FC	FS	CK	С	Е
	March	2	2	146	2	0	4	4	3	0	3	5	10	0	1
	April	6	3	261	2	0	4	16	10	0	5	3	7	1	0
	May	13	5	623	1	3	5	25	9	0	14	24	37	2	0
	June	8	6	332	2	1	5	12	4	0	5	12	6	3	0
	July	11	2	366	6	3	15	32	19	0	4	7	20	1	0
	August	16	9	839	5	5	15	53	22	0	10	25	40	4	0
	September	6	5	447	1	5	7	18	8	0	7	13	16	2	0

Regular-Season Game Highs:

Goals	2,	2 times,	last:	July 4, 2001, CHI at KC
Assists	2,	Sept. 6,	2000,	CHI vs. CLB
Points	4,	3 times,	last:	July 4, 2001, CHI at KC
Shots on Goal	4,	4 times,	last:	Aug. 14, 2002, CHI vs. KC
Shots	9,	July 21,	2001,	CHI vs. DAL
Fouls Committed	З,	2 times,	last:	May 17, 2003, DC vs. KC
Fouls Suffered	6,	2 times,	last:	May 30, 2001, CHI vs. LA

9 Earnie Stewart M/F Ht: 5'9" Wt: 162 Dob: 3.28.69

A modern U.S. soccer legend, Earnie Stewart comes to MLS for his first season after spending over a decade playing in Holland. A versatile player with the ability to change a game in the blink of an eye, Stewart comes in as a natural leader for a United team that has struggled in recent years. Stewart has earned 85 caps for the U.S. National Team and appeared in the 1994, 1998, and 2002 World Cups for the Red, White, and Blue.

YEAR 2003	TEAM D.C. United	GP 9	GS 9	MIN 831	G O	A 0	PTS 0	SHT 12	SOG 3	BLK O	FC 9	FS 5	CK 10	C 1	E 0
	OPPONENT	GP	GS	MIN	G	A	PTS	SHT	SOG	BLK	FC	FS	CK	С	Е
	Chicago	1	1	100	0	0	0	2	0	0	1	0	0	0	0
	Columbus	1	1	90	0	0	0	3	1	0	1	0	0	0	0
	Colorado	1	1	100	0	0	0	0	0	0	1	0	0	0	0
	Dallas	3	3	259	0	0	0	3	0	0	3	2	6	0	0
	Kansas City	2	2	192	0	0	0	4	2	0	2	3	4	0	0
	MetroStars	1	1	90	0	0	0	0	0	0	1	0	0	1	0
	MONTH	GP	GS	MIN	G	A	PTS	SHT	SOG	BLK	FC	FS	CK	С	Е
	April	3	3	292	0	0	0	3	0	0	3	1	0	0	0
	Мау	4	4	359	0	0	0	5	2	0	4	3	7	1	0
	June	1	1	90	0	0	0	3	1	0	1	0	0	0	0
	July	1	1	90	0	0	0	1	0	0	1	1	3	0	0

Regular-Season Game Highs:

Goals	0
Assists	0
Points	0
Shots on Goal	2, May 17, 2003, DC vs. KC
Shots	3, 2 times, last: June 28, 2003, DC at CLB
Fouls Committed	1, 9 times, last: July 2, 2003, DC at DAL
Fouls Suffered	2, May 17, 2003, DC vs. KC

|--|

As one of D.C. United's leaders in the center of the field, Marco Etcheverry's cultured left foot has carried D.C. to three MLS Championships. Etcheverry possesses the innate ability to alter the outcome of any match with his vision and skill.

YEAR 1996 1997 1998 1999 2000 2001	TEAM D.C. United D.C. United D.C. United D.C. United D.C. United	GP 26 20 29 22 22 23	GS 23 19 29 22 20 23	MIN 2144 1695 2590 1890 1810 2024	G 4 3 10 4 4 0	A 19 11 19 17 8 12	PTS 27 17 39 25 16 12	SHT 51 45 72 37 34 27	SOG 30 19 37 18 16 11	BLK 0 0 0 0 0 0	FC 36 20 33 22 25 21	FS 50 54 67 54 39 63	CK 77 74 198 122 141 115	C 7 4 9 8 6 7	E 0 1 0 1 1
2002	D.C. United	24	23	2146	3	8	14	26	12	1	22	54	139	9	0
2003	D.C. United	12	12	1135	4	4	12	17	8	0	16	33	60	4	0
	Totals	178	171	15434	32	98	162	309	151	1	195	414	926	54	4
YEAR	POSTSEASON	GP	GS	MIN	G	A		SHT		BLK	FC	FS	CK	С	Ε
1996	D.C. United	6	6	519	1	3	5	13	6	0	9	9	28	2	0
1997	D.C. United	4	4	360	0	2	2	7	5	0	1	8	27	0	0
1998	D.C. United	5	5	450	1	2	4	19	3	0	8	15	36	2	0
1999	D.C. United	6	6	540	1	6	8	6	3	0	3	17	24	1	0
	Totals	21	21	1869	3	13	19	45	17	0	21	49	115	5	0
	OPPONENT	GP	GS	MIN	G	А	PTS	SHT	SOG	BLK	FC	FS	CK	С	Е
	Chicago	13	13	1121	4	6	14	21	10	0	15	27	71	7	1
	Columbus	19	17	1570	1	11	13	28	11	0	18	53	90	5	0
	Colorado	13	13	1180	2	8	12	26	15	0	8	21	74	2	0
	Dallas	13	12	1129	4	6	14	24	14	0	9	28	81	4	1
	Kansas City	15	14	1265	4	5	13	32	17	0	21	39	69	3	0
	Los Angeles	15	14	1231	0	6	6	17	7	1	17	31	52	5	2
	MetroStars	28	28	2550	8	14	30	52	30	0	32	65	152	9	0
	Miami	12	12	1032	1	10	12	22	6	0	18	27	78	4	0
	New England	21	21	1863	2	14	18	31	17	0	22	60	106	4	0
	San Jose	13	12	1123	1	6	8	24	10	0	18	31	49	5	0
	Tampa Bay	16	15	1370	5	12	22	32	14	0	17	32	104	6	0
	MONTH	GP	GS	MIN	G	A	PTS	SHT		BLK	FC	FS	CK	С	Е
	March	8	7	623	1	7	9	17	7	1	12	23	35	4	1
	April	27	27	2460	6	14	26	51	27	0	36	66	129	13	1
	Мау	35	33	2947	7	23	37	65	27	0	37	84	158	11	0
	June	30	30	2649	3	15	21	42	17	0	29		169	7	1
	July	27	25	2290	6	7	19	45	24	0	22	57	118	4	1
	August	30	29	2649	6	21	33	62	35	0	39	71	172	9	0
	September	19	18	1636	3	11	17	25	13	0	16	42	130	5	0
	October	2	2	180	0	0	0	2	1	0	4	5	15	1	0

Regular-Season Game Highs:

Goals	2,	3 times, last: Apr. 22, 2000, DC vs. MET											
Assists	З,	4 times, last: May 6, 2000, DC at COL											
Points	4,	5 times, last: Apr. 22, 2000, DC vs. MET											
Shots on Goal	4,	2 times, last: Aug. 27, 1997, DC vs. NE											
Shots	6,	June 5, 1999, DC vs. CLB											
Fouls Committed	4,	3 times, last: Aug. 25, 2002, DC at MET											
Fouls Suffered	8,	May 2, 1997, DC vs. LA											

11 Alecko Eskandarian F Ht: 5'9" Wt: 165 Dob: 7.9.82

The first overall pick of the 2003 MLS SuperDraft, Alecko Eskandarian is a slippery forward with a knack for finding the back of the net. He won the MAC Herman Trophy Award in his third and final season at the University of Virginia in 2002, distinguishing him as the top collegiate player in the nation.

YEAR 2003	TEAM D.C. United	GP 12	GS 3	MIN 425	G 2	A 1	PTS 5	SHT 8	SOG 4	BLK O	FC 6	FS 12	CK 0	C 1	Е 0
	OPPONENT	GP	GS	MIN	G	A	PTS	SHT		BLK	FC	FS	CK	С	Ε
	Chicago	2	0	44	0	0	0	0	0	0	2	0	0	0	0
	Columbus	2	0	29	2	0	4	3	2	0	0	1	0	0	0
	Colorado	1	0	18	0	0	0	1	1	0	0	0	0	0	0
	Dallas	3	1	136	0	1	1	1	0	0	1	7	0	1	0
	Kansas City	1	1	90	0	0	0	0	0	0	2	3	0	0	0
	MetroStars	2	1	78	0	0	0	3	1	0	0	1	0	0	0
	New England	1	0	30	0	0	0	0	0	0	1	0	0	0	0
	MONTH	GP	GS	MIN	G	A	PTS	SHT	SOG	BLK	FC	FS	CK	С	Е
	April	1	0	16	0	0	0	0	0	0	0	0	0	0	0
	Мау	4	3	261	0	1	1	3	1	0	2	11	0	0	0
	June	5	0	105	2	0	4	4	3	0	3	1	0	0	0
	July	2	0	43	0	0	0	1	0	0	1	0	0	1	0

Regular-Season Game Highs:

Goals	2,	June 14, 2003, DC vs. CLB
Assists	1,	May 31, 2003, DC at DAL
Points	4,	June 14, 2003, DC vs. CLB
Shots on Goal	2,	June 14, 2003, DC vs. CLB
Shots	2,	2 times, last: June 14, 2003, DC vs. CLB
Fouls Committed	2,	2 times, last: June 7, 2003, DC vs. CHI
Fouls Suffered	7,	May 31, 2003, DC at DAL

12 Mike Petke D Ht: 6'2" Wt: 199 Dob: 1.30.76

A fierce defender for the MetroStars for five seasons, Mike Petke joins United for his first season with the Black-And-Red. His aggressiveness and effort are sure to win him many fans at RFK this season.

YEAR 1998 1999 2000 2001 2002 2003	TEAM MetroStars MetroStars MetroStars MetroStars D.C. United Totals	GP 27 25 30 25 27 13 147	GS 25 23 29 25 27 13 142	MIN 2234 2022 2672 2194 2398 1231 12751	G 1 3 0 2 7	A 1 1 1 0 4	PTS 3 7 1 0 4 18	SHT 17 30 19 5 8 4 83	SOG 4 10 0 2 4 28	BLK 3 1 5 1 1 0 11	FC 21 24 40 48 41 27 201	FS 27 20 24 19 35 3 128	CK 0 0 0 0 0 0	C 1 5 4 5 6 4 25	E 0 1 1 1 0 4
YEAR 1998 2000 2001	POSTSEASON MetroStars MetroStars MetroStars Totals	GP 1 5 3 9	GS 1 5 3 9	MIN 90 460 235 785	G 0 0 0	A 0 2 0 2	PTS 0 2 0 2	SHT 1 3 3 7	SOG 1 1 0 2	BLK 0 0 1 1	FC 2 6 5 13	FS 2 6 1 9	CK 0 0 0	C 0 2 1 3	E 0 0 0
	OPPONENT Chicago Columbus Colorado Dallas D.C. United Kansas City Los Angeles MetroStars Miami New England San Jose Tampa Bay	GP 13 12 14 18 12 7 2 15 19 7 13	GS 11 15 12 14 18 11 7 2 13 19 7 13	MIN 1066 1325 1100 1081 1563 1033 630 189 1258 1672 650 1184	G 0 2 1 0 1 1 0 0 1 1 0 0	A 0 0 1 0 0 0 0 0 0 2 1 0	PTS 0 4 2 1 2 2 0 0 2 4 1 0	SHT 4 11 7 6 10 7 4 0 8 13 4 9	SOG 1 5 1 1 3 4 1 0 3 8 0 1	BLK 1 0 3 1 3 0 0 0 0 0 1 0 2	FC 19 18 22 21 23 11 15 4 27 21 6 14	FS 13 12 18 8 20 6 3 0 9 19 8 12	CK 0 0 0 0 0 0 0 0 0 0	C 3 4 2 5 1 3 0 1 3 2 0	E 0 2 1 0 0 1 0 0
	MONTH March April May June July August September October	GP 5 22 27 29 24 22 17 1	GS 5 22 26 29 21 21 17 1	MIN 450 2033 2350 2630 1869 1807 1522 90	G 1 2 0 2 0 1 1 0	A 2 1 0 0 0	PTS 2 6 1 5 0 2 2 0	SHT 7 14 15 17 5 9 13 3	SOG 3 6 3 5 1 4 4 2	BLK 0 1 1 3 2 3 1 0	FC 8 22 29 40 44 33 25 0	FS 3 25 21 30 16 20 12 1	CK 0 0 0 0 0 0 0	C 0 4 2 9 4 4 2 0	E 0 1 0 1 2 0 0

Regular-Season Game Highs:

Goals	1,	7	times,	last:	June 14, 2003, DC vs. CLB
Assists	1,	4	times,	last:	Apr. 28, 2001, MET vs. DAL
Points	2,	7	times,	last:	June 14, 2003, DC vs. CLB
Shots on Goal	2,	3	times,	last:	Sept. 5, 2000, MET vs. MIA
Shots	4,	2	times,	last:	Aug. 23, 2000, MET vs. KC
Fouls Committed	4,	9	times,	last:	July 5, 2003, DC vs. MET
Fouls Suffered	4,	2	times,	last:	July 31, 2002, MET vs. CLB

13 Jose Alegria M Ht: 5'8" Wt: 155 Dob: 10.5.80

Jose Alegria is a talented midfielder looking to improve on an impressive season in 2002. He can play attacking or defensive midfield. That versatility will surely come in handy during the long MLS season.

YEAR	TEAM	GP	GS	MIN	G	А	PTS	SHT	SOG	BLK	FC	FS	CK	С	Е
2001	D.C. United	7	2	277	1	1	3	4	3	0	7	3	1	1	1
2002	D.C. United	14	11	900	0	1	1	19	11	1	23	14	7	5	0
2003	D.C. United	12	10	872	0	0	0	10	5	0	23	15	0	4	0
	Totals	33	23	2049	1	2	4	33	19	1	53	32	8	10	1
	OPPONENT	GP	GS	MIN	G	A	PTS	SHT	SOG	BLK	FC	FS	СК	С	Е
	Chicago	5	3	289	0	0	0	6	3	0	6	5	5	1	0
	Columbus	4	2	220	0	0	0	3	2	0	3	6	0	0	0
	Colorado	3	3	243	0	0	0	3	0	0	6	3	0	2	0
	Dallas	5	5	314	0	0	0	6	4	1	4	3	0	1	0
	Kansas City	4	3	262	0	1	1	2	1	0	13	5	1	3	0
	MetroStars	5	4	344	0	0	0	4	2	0	11	4	0	2	1
	Miami	1	0	45	0	0	0	0	0	0	1	0	0	0	0
	New England	5	3	294	0	1	1	7	5	0	9	6	2	1	0
	Tampa Bay	1	0	38	1	0	2	2	2	0	0	0	0	0	0
	MONTH	GP	GS	MIN	G	A	PTS	SHT	SOG	BLK	FC	FS	CK	С	Е
	March	1	1	90	0	0	0	1	1	0	1	2	1	1	0
	April	5	4	298	0	0	0	2	1	0	12	5	0	3	0
	May	7	5	456	0	1	1	6	3	0	11	5	5	1	0
	June	9	7	583	0	0	0	6	3	0	19	10	0	3	1
	July	7	4	413	0	1	1	10	6	0	6	8	2	1	0
	August	1	0	13	0	0	0	1	0	0	0	0	0	0	0
	September	3	2	196	1	0	2	7	5	1	4	2	0	1	0

Regular-Season Game Highs:

Goals	1,	Sept. 1,	2001,	DC vs. TB
Assists	1,	2 times,	last:	July 4, 2002, DC at KC
Points	2,	Sept. 1,	2001,	DC vs. TB
Shots on Goal	2,	5 times,	last:	July 2, 2003, DC at DAL
Shots	З,	4 times,	last:	July 2, 2003, DC at DAL
Fouls Committed	5,	2 times,	last:	June 21, 2003, DC vs. NE
Fouls Suffered	4,	June 21,	2003,	DC vs. NE

14 Ben Olsen M Ht: 5'8'' Wt: 156 Dob: 5.3.77 A tireless worker on either flank for United, Ben Olsen loves to take on defenders with his dribbling ability and pace. While injuries limited Olsen's playing time the past two seasons, he is healthy again and will be a very important part of this rebuilt D.C. United team.

YEAR	TEAM	GP	GS	MIN	G	Α	PTS	SHT	SOG	BLK	FC	FS	CK	С	E
1998	D.C. United	31	24	2107	4	8	16	44	25	0	48	39	7	2	1
1999	D.C. United	28	26	2292	5	11	21	43	26	1	65	59	35	3	0
2000	D.C. United	13	13	1020	1	3	5	19	9	0	21	28	30	0	0
2002	D.C. United	10	7	718	0	1	1	12	8	1	19	28	3	3	0
2003	D.C. United	14	14	1289	0	6	6	13	5	0	31	43	5	1	0
	Totals	96	84	7426	10	29	49	131	73	2	184	197	80	9	1
YEAR	POSTSEASON	GP	GS	MIN	G	A	PTS	SHT	SOG	BLK	FC	FS	CK	С	Ε
1998	D.C. United	6	6	475	0	1	1	5	4	0	15	14	2	0	0
1999	D.C. United	6	6	532	2	0	4	13	5	0	13	15	0	2	0
	Totals	12	12	1007	2	1	5	18	9	0	28	29	2	2	0
	OPPONENT	GP	GS	MIN	G	A	PTS	SHT	SOG	BLK	FC	FS	CK	С	Е
	Chicago	8	6	551	3	4	10	15	11	0	14	14	3	0	0
	Columbus	10	9	814	0	4	4	15	9	0	15	17	7	0	0
	Colorado	6	5	481	1	3	5	8	4	0	8	8	10	0	0
	Dallas	9	9	816	0	2	2	16	12	0	20	24	4	1	0

Kansas City	8	7	673	0	2	2	12	6	0	14	20	6	2	0
Los Angeles	5	5	411	0	3	3	2	1	0	9	8	10	0	0
MetroStars	14	11	1036	2	3	7	16	8	2	24	37	10	2	0
Miami	10	9	749	2	1	5	11	7	0	23	21	3	1	1
New England	11	9	781	1	2	4	16	8	0	20	20	12	1	0
San Jose	7	7	493	1	1	3	6	2	0	19	13	10	2	0
Tampa Bay	8	7	621	0	4	4	14	5	0	18	15	5	0	0
MONELL	0.5			G		DEG	0.110		DT 17	-	ПО		~	-
MONTH	GP	GS	MIN	G	A		SHT	SOG	BLK	FC	FS	CK	С	Е
March	5	4	367	0	2	2	7	3	0	8	6	7	1	0
April	14	11	956	1	3	5	19	11	0	24	22	13	2	0
May	19	16	1502	3	6	12	23	12	0	40	40	18	1	0
June	16	16	1410	2	8	12	18	11	0	27	40	13	0	0
July	13	11	999	0	5	5	19	6	0	29	20	25	0	0
August	17	15	1233	3	3	9	29	19	0	36	38	3	4	0
September	10	9	779	1	2	4	13	9	2	16	27	1	1	1
October	2	2	180	0	0	0	3	2	0	4	4	0	0	0

Regular-Season Game Highs:

Goals	1,	10 times, last: Apr. 8, 2000, DC vs. CHI
Assists	2,	2 times, last: June 14, 2003, DC vs. CLB
Points	З,	3 times, last: Apr. 8, 2000, DC vs. CHI
Shots on Goal	4,	2 times, last: Aug. 7, 1998, DC at DAL
Shots	5,	2 times, last: July 18, 1998, DC vs. CHI
Fouls Committed	6,	July 7, 1999, DC at CLB
Fouls Suffered	8,	Sept. 12, 2002, DC at MET

15 Bobby Convey M Ht: 5'9" Wt: 160 Dob: 5.27.83

A left-footed midfielder with pace and skill, Bobby Convey can play wide on the left or as an attacking midfielder. He has shown poise beyond his years and has matured not only at the club level but also as a member of the U.S. National team.

YEAR 2000 2001 2002 2003	TEAM D.C. United D.C. United D.C. United D.C. United	GP 22 12 26 9	GS 18 11 25 9	MIN 1614 992 2248 839	G 0 1 5 2	A 2 7 3 0	PTS 2 9 13 4	SHT 38 22 39 15	SOG 20 11 25 6	BLK 0 0 0 0	FC 30 24 35 20	FS 20 26 26 27	CK 16 1 22 11	C 5 4 3 4	E 0 1 0
	Totals	69	63	5693	8	12	28	114	62	0	109	99	50	16	1
	OPPONENT Chicago Columbus Colorado Dallas Kansas City Los Angeles MetroStars Miami New England San Jose Tampa Bay	GP 79568665953	GS 7 7 6 8 5 6 4 8 4 3	MIN 660 719 461 555 632 399 550 387 712 383 235	G 0 1 0 3 1 1 0 0 1 0	A 1 1 0 1 0 2 0 4 0 2	PTS 1 3 1 6 3 2 4 0 4 2 2	SHT 8 14 9 17 12 5 11 9 17 3 9	SOG 3 5 6 6 1 8 5 11 3 6	BLK 0 0 0 0 0 0 0 0 0 0 0 0	FC 14 13 10 10 11 10 12 3 14 6 6	FS 10 17 5 20 7 5 6 10 11 5 3	CK 12 11 7 4 1 9 0 3 2 0 1	C 2 4 1 2 2 0 2 1 1 1 0	E 0 0 0 0 1 0 0 0 0
	MONTH March April May June July August September	GP 2 11 16 12 11 10 7	GS 1 10 15 10 11 9 7	MIN 55 927 1336 921 977 885 592	G 0 1 2 1 1 1 2	A 0 2 4 1 1 3	PTS 0 4 3 3 3 7	SHT 0 18 29 12 24 18 13	SOG 0 14 7 15 11 10	BLK 0 0 0 0 0 0 0	FC 1 17 26 25 17 15 8	FS 0 20 36 18 8 9 8	CK 2 5 11 15 10 0 7	C 0 2 4 5 1 4 0	E 0 0 0 0 0

Regular-Season Game Highs:

Goals	2,	May 31, 2003, DC at DAL
Assists	З,	May 9, 2001, DC vs. NE
Points	4,	May 31, 2003, DC at DAL
Shots on Goal	4,	May 31, 2003, DC at DAL
Shots	8,	May 31, 2003, DC at DAL
Fouls Committed	4,	7 times, last: June 7, 2003, DC vs. CHI
Fouls Suffered	7,	May 3, 2003, DC vs. DAL

16 Brian Carroll

A solid midfield player from Wake Forest University, Brian Carroll earned All-American honors and considered one of the best college prospects in the country. Carroll has not yet made an appearance during the 2003 season.

Wt: 152

Dob: 7.20.81

17 Ali Curtis F Ht: 5'10" Wt: 190 Dob: 12.18.78

Μ

Ht: 5'10"

The former #2 overall pick in the 2001 MLS draft, Ali Curtis will add depth to United's frontline. Curtis is very athletic and has a great burst of speed. He has provided added firepower off of the bench for the three-time MLS champion.

YEAR 2001 2002 2003	TEAM Tampa Bay D.C. United D.C. United	GP 20 20 11	GS 12 6 7	MIN 1211 806 596	G 2 5 0	A 1 1 3	5 11 3	SHT 30 25 10	SOG 12 12 2	0 0 0	FC 23 16 17	FS 24 25 25	CK 2 1 0	C 0 1 0	E 0 0
	Totals	51	25	2613	7	5	19	65	26	0	56	74	3	1	0
	OPPONENT	GP	GS	MIN	G	А	PTS	SHT	SOG	BLK	FC	FS	СК	С	Е
	Chicago	9	5	474	0	1	1	7	1	0	15	16	0	0	0
	Columbus	9	7	530	0	0	0	9	1	0	9	10	2	1	0
	Colorado	4	3	224	0	0	0	4	1	0	1	6	0	0	0
	Dallas	6	2	309	2	3	7	10	3	0	6	11	1	0	0
	D.C. United	2	0	56	0	0	0	1	1	0	1	3	0	0	0
	Kansas City	8	2	345	2	0	4	18	8	0	8	5	0	0	0
	Los Angeles	3	2	184	1	1	3	5	4	0	2	3	0	0	0
	MetroStars	5	1	153	2	0	4	8	5	0	8	5	0	0	0
	Miami	2	1	149	0	0	0	1	0	0	4	3	0	0	0
	New England	2	2	167	0	0	0	2	2	0	2	12	0	0	0
	San Jose	1	0	22	0	0	0	0	0	0	0	0	0	0	0
	MONTH	GP	GS	MIN	G	A	PTS	SHT	SOG	BLK	FC	FS	CK	С	Е
	March	2	0	60	1	0	2	3	2	0	2	1	0	0	0
	April	10	4	448	3	1	7	16	8	0	11	13	0	0	0
	Мау	10	4	423	0	1	1	4	2	0	8	8	0	0	0
	June	12	9	775	0	1	1	19	6	0	17	29	0	0	0
	July	8	5	496	1	2	4	11	2	0	11	17	0	1	0
	August	5	2	238	0	0	0	7	2	0	5	1	0	0	0
	September	4	1	173	2	0	4	5	4	0	2	5	3	0	0

Regular-Season Game Highs:

Goals	1,	7 times, last: Sept. 19, 2002, DC vs. DAL
Assists	2,	July 2, 2003, DC at DAL
Points	2,	8 times, last: July 2, 2003, DC at DAL
Shots on Goal	З,	2 times, last: June 2, 2001, TB vs. KC
Shots	8,	June 2, 2001, TB vs. KC
Fouls Committed	5,	June 7, 2003, DC vs. CHI
Fouls Suffered	8,	June 7, 2003, DC vs. CHI

18 Nick Rimando GK Ht: 5'10" Wt: 201 Dob: 6.17.79

A talented young goalkeeper who has already proven himself as an All-Star, Nick Rimando is known for his quick reflexes and his ability to make acrobatic saves. He has the ability to organize the backline through his great communication skills.

YEAR	TEAM	GP	GS	MIN	SOG	SV	C/P	SHO	GA	GAA	ΡK	PKA	W	L	Т
2000	Miami	22	22	2002	150	102	75	2	41	1.84	3	5	10	11	1
2001	Miami	25	25	2300	155	116	107	5	33	1.29	3	5	15	5	5
2002	D.C. United	28	28	2588	183	131	85	7	40	1.39	5	6	9	14	5
2003	D.C. United	14	14	1331	68	49	45	5	17	1.15	3	3	3	5	6
	Totals	89	89	8221	556	398	312	19	131	1.43	14	19	37	35	17
YEAR	POSTSEASON	GP	GS	MIN	SOG	sv	C/P	SHO	GA	GAA	עס	PKA	W	T.	Т
							- /							_	
2001	Miami	6	6	499	36	26	27	2	9	1.62	1	1	3	3	0
	OPPONENT	GP	GS	MIN	SOG	SV	C/P	SHO	GA	GAA	ΡK	PKA	W	L	Т
	Dallas	9	9	836	61	42	26	1	18	1.94	3	3	3	4	2
	D.C. United	7	7	652	45	34	31	1	9	1.24	0	1	5	1	1
	Colorado	10	10	920	59	49	44	4	9	0.88	1	1	6	2	2
	Columbus	9	9	830	46	28	23	2	15	1.63	0	0	1	6	2
	Chicago	10	10	930	52	41	31	5	9	0.87	1	2	5	2	3
	Tampa Bay	4	4	360	27	22	13	1	5	1.25	1	3	3	1	0
	San Jose	5	5	470	36	26	16	0	9	1.72	1	1	2	1	2
	Los Angeles	4	4	380	33	23	19	1	8	1.89	2	2	1	2	1
	Kansas City	9	9	834	59	45	19	1	13	1.40	1	1	З	4	2

New England MetroStars	10 12	10 12	920 1089	61 77	44 44	51 39	2 1	13 23	1.27 1.90	0 4	0 5	4 4	4 8	2 0
MONTH	GP	GS	MIN	SOG	SV	C/P	SHO	GA	GAA	ΡK	PKA	W	L	Т
March	2	2	182	19	14	8	1	2	0.99	1	1	1	1	0
April	12	12	1104	64	48	43	3	14	1.14	1	1	5	5	2
May	16	16	1488	93	72	54	6	18	1.09	4	6	8	4	4
June	18	18	1658	108	77	63	5	27	1.47	1	3	9	6	3
July	17	17	1589	111	77	55	2	30	1.70	3	3	2	10	5
August	16	16	1474	116	81	64	1	26	1.59	1	2	7	6	3
September	8	8	726	45	29	25	1	14	1.74	3	3	5	3	0

Regular-Season Game Highs:

Goals Allowed4, 3 times, last: Sept. 19, 2002, DC vs. DALSaves10, June 21, 2000, MIA at TBCatches/Punches10, Sept. 7, 2002, DC at NE

19Devin BarclayM/FHt: 5'11"Wt: 165Dob: 4.9.83Devin Barclay enters his third year in MLS after spending 2002 with the San Jose Earthquakes. He is a hard working and versatile player who will look to make an impact on the team this season.

YEAR 2001 2002 2003	TEAM Tampa Bay San Jose D.C. United Totals	GP 23 12 2 37	GS 12 2 0 14	MIN 1324 321 53 1698	G 3 0 3 3	A 2 0 2 2	PTS 8 0 0 8	SHT 24 2 0 26	SOG 15 1 0 16	BLK 0 0 0 0	FC 12 2 1 15	FS 35 10 1 46	CK 5 0 5	C 2 0 2 2	E 0 0 0
YEAR	POSTSEASON	GP	GS	MIN	G	А	PTS	SHT	SOG	BLK	FC	FS	СК	С	Е
2002	San Jose	1	0	6	0	0	0	0	0	0	0	0	0	0	0
	OPPONENT	GP	GS	MIN	G	A		SHT		BLK	FC	FS	CK	С	Ε
	Chicago	5	3	332	0	0	0	7	5	0	7	11	1	1	0
	Columbus	3	1	104	1	0	2	1	1	0	1	3	0	0	0
	Colorado	4	0	86	0	0	0	1	1	0	0	4	0	0	0
	Dallas	5	2	213	1	0	2	3	3	0	1	5	1	0	0
	D.C. United	3	1	145	1	1	3	3	1	0	2	8	0	0	0
	Kansas City	4	2	171	0	0	0	2	1	0	1	4	0	0	0
	Los Angeles	3	1	133	0	1	1	2	0	0	0	3	0	0	0
	MetroStars	3	0	75	0	0	0	0	0	0	0	1	0	0	0
	Miami	2	2	173	0	0	0	2	2	0	3	2	1	1	0
	New England	3	0	108	0	0	0	3	1	0	0	0	2	0	0
	San Jose	2	2	158	0	0	0	2	1	0	0	5	0	0	0
	MONTH	GP	GS	MIN	G	A	PTS	SHT	SOG	BLK	FC	FS	CK	С	Ε
	March	1	0	9	0	0	0	0	0	0	0	2	0	0	0
	April	4	0	76	0	0	0	2	2	0	1	3	0	0	0
	Мау	7	4	397	0	0	0	7	5	0	7	11	1	1	0
	June	8	3	360	1	0	2	5	2	0	2	10	1	0	0
	July	9	4	507	0	0	0	6	3	0	2	10	1	0	0
	August	6	2	236	1	1	3	4	3	0	2	5	2	1	0
	September	2	1	113	1	1	3	2	1	0	1	5	0	0	0

Regular-Season Game Highs:

Goals	1,	3 times, last: Sept. 9, 2001, TB vs. CLB
Assists	1,	2 times, last: Sept. 1, 2001, TB at DC
Points	2,	3 times, last: Sept. 9, 2001, TB vs. CLB
Shots on Goal	З,	May 5, 2001, TB at CHI
Shots	З,	2 times, last: July 7, 2001, TB vs. CHI
Fouls Committed	З,	2 times, last: May 19, 2001, TB at MIA
Fouls Suffered	5,	June 23, 2001, TB vs. DC

20	Eliseo Quintanilla	M/F	Ht: 5'6"	Wt: 155	Dob: 2.5.83
TT1 1			,	(T)	· · · ·

The left-footed Eliseo Quintanilla is one of El Salvador's most promising young prospects. He is a dynamic player, with great technical ability. Quintanilla can play as a left-sided striker or as a playmaker in the middle of the park.

YEAR	TEAM	GP	GS	MIN	G	Α	PTS	SHT	SOG	BLK	FC	FS	CK	С	E
2002	D.C. United	9	9	726	2	2	6	19	11	0	11	18	0	1	0
2003	D.C. United	6	4	354	0	1	1	6	2	0	7	7	0	0	0
	Totals	15	13	1080	2	3	7	25	13	0	18	25	0	1	0

OPPONENT	GP	GS	MIN	G	Α	PTS	SHT	SOG	BLK	FC	FS	CK	С	Е
Chicago	3	3	220	0	0	0	4	3	0	2	5	0	0	0
Colorado	2	1	98	0	0	0	2	0	0	2	1	0	0	0
Dallas	2	2	167	0	3	3	2	0	0	5	3	0	0	0
Kansas City	1	1	81	0	0	0	1	0	0	1	1	0	0	0
MetroStars	3	3	233	0	0	0	6	4	0	7	3	0	1	0
New England	2	1	104	0	0	0	4	2	0	0	1	0	0	0
San Jose	2	2	177	2	0	4	6	4	0	1	11	0	0	0
MONTH	GP	GS	MIN	G	Α	PTS	SHT	SOG	BLK	FC	FS	CK	С	Ε
April	2	1	106	0	0	0	1	0	0	3	3	0	0	0
Мау	1	1	90	0	1	1	2	0	0	3	2	0	0	0
June	3	2	158	0	0	0	3	2	0	1	2	0	0	0
July	2	2	158	0	0	0	6	3	0	0	2	0	0	0
August	4	4	319	2	0	4	8	4	0	3	13	0	0	0
September	3	3	249	0	2	2	5	4	0	8	3	0	1	0

Regular-Season Game Highs: -----

Goals	2,	Aug. 17, 2002, DC at SJ
Assists	2,	Sept. 19, 2002, DC vs. DAL
Points	4,	Aug. 17, 2002, DC at SJ
Shots on Goal	З,	Aug. 17, 2002, DC at SJ
Shots	4,	2 times, last: Aug. 17, 2002, DC at SJ
Fouls Committed	4,	Sept. 12, 2002, DC at MET
Fouls Suffered	6,	Aug. 17, 2002, DC at SJ

21 Dema Kovalenko M **Ht: 5'8"** Wt: 160 **Dob: 8.28.77** Dema Kovalenko joins D.C. United for his first season in the Nation's Capital after four seasons with the Chicago Fire. The ultra-talented Ukrainian tallied one goal and eight assists in the 2003 season for the Fire. His reliable first touch and good decisions will be a great asset to the D.C. United midfield.

YEAR 1999 2000 2001 2002 2003	TEAM Chicago Chicago Chicago D.C. United Totals	GP 11 31 25 23 13 103	GS 1 28 25 23 13 90	MIN 291 2429 2311 2034 1200 8265	G 3 10 8 1 3 25	A 0 5 7 8 0 20	PTS 6 25 23 10 6 70	SHT 8 52 45 38 14 157	SOG 7 35 21 12 9 84	BLK 0 0 2 0 2	FC 5 45 35 41 22 148	FS 11 51 49 48 32 191	CK 0 3 0 4 0 7	C 0 8 6 0 22	E 0 0 1 0 1
YEAR 1999 2000 2001 2002	POSTSEASON Chicago Chicago Chicago Chicago Totals	GP 2 7 6 3 18	GS 0 7 6 3 16	MIN 63 609 571 269 1512	G 1 3 1 0 5	A 0 2 1 0 3	PTS 2 8 3 0 13	SHT 2 10 17 2 31	SOG 2 5 5 1 13	BLK 0 0 0 0 0	FC 4 14 13 4 35	FS 3 12 15 5 35	CK 0 1 3 0 4	C 1 3 2 1 7	E 0 0 0 0
	OPPONENT Chicago Columbus Colorado Dallas D.C. United Kansas City Los Angeles MetroStars Miami New England San Jose Tampa Bay	GP 2 13 10 13 7 8 8 8 10 8 10 7 7	GS 2 11 9 10 7 8 6 9 5 9 7 7 7	MIN 190 1013 838 1009 625 731 522 854 433 765 657 628	G 1 2 3 2 3 0 4 2 2 2 1	A 0 2 2 1 2 3 3 1 2 0 1	PTS 2 7 8 8 5 8 3 11 5 6 4 3	SHT 2 15 18 9 11 10 8 27 11 14 14 18	SOG 2 7 9 5 5 4 15 4 10 9 9	BLK 0 0 0 0 0 1 0 0 1 0 0	FC 5 23 6 19 12 15 17 12 10 12 9 8	FS 4 30 18 31 16 18 9 17 6 20 13 9	CK 0 1 0 1 0 2 1 0 1 0	C 0 2 1 3 3 1 2 0 4 2	E 0 0 0 0 1 0 0 0 0
	MONTH March April May June July August September October	GP 4 16 16 17 16 22 11 1	GS 3 15 14 16 16 18 8 0	MIN 279 1278 1250 1445 1509 1733 746 25	G 1 2 4 6 4 4 4 0	A 0 4 5 3 3 2 0	PTS 2 8 13 15 11 11 10 0	SHT 6 22 27 24 32 32 32 14 0	SOG 4 16 16 15 18 7 0	BLK 0 0 0 0 1 1 0	FC 11 19 35 24 23 16 1	FS 6 35 32 24 31 40 23 0	CK 1 0 2 4 0 0 0	C 2 3 5 4 2 3 0	E 0 0 0 0 0 1 0

Regular-Season Game Highs:

Goals	2, 2 times, last: Sept. 3, 2000, CHI vs. COL
Assists	2, May 30, 2001, CHI vs. LA
Points	4, 2 times, last: Sept. 3, 2000, CHI vs. COL
Shots on Goal	4, 2 times, last: Aug. 26, 2000, CHI at TB
Shots	5, 3 times, last: July 27, 2002, CHI vs. MET
Fouls Committed	5, 4 times, last: May 30, 2001, CHI vs. LA
Fouls Suffered	5, 3 times, last: July 2, 2003, DC at DAL

22 Jorge Geddes GK Ht: 5'10" Wt: 170 Dob: 4.14.80

Jorge Geddes was signed to a developmental player contract on June 20th, 2003. Geddes is a skillful goalkeeper who earned All-American honors twice during his three seasons at West Virginia Wesleyan College in the NCAA's Division II. The African-born player will look to hone his skills this season as one of Nick Rimando's back-ups. Geddess has not made an appearance yet during the 2003 season.

25 Santino Quaranta F/M Ht: 6'1" Wt: 185 Dob: 10.14.84

Santino Quaranta is one of the great young talents in MLS. After a breakout rookie year in 2001, the talented teenager was a steady offensive contributor during the 2002 season. He has a strong athletic build making him a dominant offensive force. Possessing a wicked shot, he can strike the ball with either foot with the same power and velocity.

YEAR	TEAM	GP	GS	MIN	G	A	PTS	SHT	SOG	BLK	FC	FS	CK	С	Е
2001	D.C. United	16	10	949	5	1	11	34	18	0	21	39	0	1	0
2002	D.C. United	11	11	949	3	4	10	24	11	0	24	24	0	6	0
2003	D.C. United	8	5	468	1	2	4	12	7	0	6	11	0	0	0
	Totals	35	26	2366	9	7	25	70	36	0	51	74	0	7	0
	OPPONENT	GP	GS	MIN	G	А	PTS	SHT	SOG	BLK	FC	FS	СК	С	E
	Chicago	3	3	246	0	0	0	1	0	0	6	4	0	1	0
	Columbus	4	2	226	2	1	5	5	4	0	3	5	0	2	0
	Colorado	3	3	190	0	1	1	5	3	0	3	3	0	0	0
	Dallas	3	2	215	1	0	2	5	4	0	3	8	0	1	0
	Kansas City	3	3	263	3	0	6	13	8	0	7	7	0	0	0
	Los Angeles	4	3	266	0	1	1	3	0	0	5	15	0	2	0
	MetroStars	6	5	464	0	3	3	17	9	0	11	14	0	0	0
	Miami	1	1	82	0	0	0	2	1	0	2	2	0	0	0
	New England	5	2	250	3	1	7	12	4	0	8	7	0	1	0
	San Jose	2	1	91	0	0	0	5	3	0	3	3	0	0	0
	Tampa Bay	1	1	73	0	0	0	2	0	0	0	6	0	0	0
	MONTH	GP	GS	MIN	G	A	PTS	SHT	SOG	BLK	FC	FS	СК	С	Е
	March	2	2	171	0	1	1	1	0	0	5	6	0	1	0
	April	7	7	576	2	1	5	15	9	0	13	14	0	1	0
	May	8	5	511	2	2	6	11	7	0	7	11	0	3	0
	June	9	6	504	3	3	9	23	10	0	10	19	0	2	0
	July	5	3	315	2	0	4	12	8	0	8	10	0	0	0
	August	4	3	289	0	0	0	8	2	0	8	14	0	0	0

Regular-Season Game Highs:

Goals Assists		2 times, last: July 14, 2001, DC at NE May 18, 2002, DC vs. MET
Points		2 times, last: July 14, 2001, DC at NE
Shots on Goal	4,	June 16, 2001, DC at KC
Shots	6,	2 times, last: May 18, 2002, DC vs. MET
Fouls Committed	5,	May 18, 2002, DC vs. MET
Fouls Suffered	8,	Aug. 11, 2001, DC at LA

26 Bryan Namoff D/M Ht: 5'10" Wt: 176 Dob: 5.28.79

Bryan Namoff had a strong showing in a variety of roles for United during the 2002 season. He has the ability to play defense or in the midfield. His presence will give depth to United's defensive schemes.

YEAR	TEAM	GP	GS	MIN	G	Α	PTS	SHT	SOG	BLK	FC	FS	CK	С	Е
2001	D.C. United	15	13	1152	0	7	7	9	4	0	39	8	0	2	0
2002	D.C. United	11	5	442	0	0	0	1	0	0	12	9	0	1	0
2003	D.C. United	8	6	604	0	0	0	2	1	0	12	3	0	1	0
	Totals	34	24	2198	0	7	7	12	5	0	63	20	0	4	0
	OPPONENT	GP	GS	MIN	G	A	PTS	SHT	SOG	BLK	FC	FS	CK	С	Е
	Chicago	3	1	107	0	0	0	0	0	0	5	1	0	0	0
	Columbus	4	4	299	0	0	0	2	0	0	7	4	0	0	0

	_	-		-	-		-		-	_	_		-	-
Colorado	5	2	227	0	1	1	2	1	0	5	3	0	0	0
Dallas	3	3	286	0	0	0	2	1	0	9	2	0	1	0
Kansas City	2	2	182	0	2	2	1	0	0	2	1	0	0	0
Los Angeles	2	2	165	0	0	0	1	0	0	10	1	0	0	0
MetroStars	7	5	425	0	1	1	2	1	0	8	6	0	2	0
Miami	2	2	190	0	0	0	0	0	0	7	0	0	0	0
New England	3	1	115	0	1	1	0	0	0	3	0	0	0	0
San Jose	1	0	22	0	0	0	0	0	0	0	0	0	0	0
Tampa Bay	2	2	180	0	2	2	2	2	0	7	2	0	1	0
MONTH	GP	GS	MIN	G	Α	PTS	SHT	SOG	BLK	FC	FS	CK	С	Ε
March	1	0	15	0	0	0	0	0	0	2	0	0	0	0
April	3	1	129	0	0	0	0	0	0	1	1	0	0	0
May	3	2	155	0	0	0	1	1	0	4	3	0	0	0
June	7	6	565	0	4	4	5	2	0	13	2	0	1	0
July	11	7	657	0	2	2	3	1	0	18	5	0	1	0
August	4	4	310	0	0	0	1	0	0	11	2	0	0	0
September	5	4	367	0	1	1	2	1	0	14	7	0	2	0

Regular-Season Game Highs:

Coole

Goals	0	
Assists	2, June 16, 2001,	DC at KC
Points	2, June 16, 2001,	DC at KC
Shots on Goal	1, 5 times, last:	May 3, 2003, DC vs. DAL
Shots	2, 2 times, last:	July 21, 2001, DC at MET
Fouls Committed	6, 2 times, last:	Sept. 1, 2001, DC vs. TB

2003 D.C. United Regular Season Highs & Lows

D.C. United Individual High Games (2003)

=======================================						
Points		Bobby Convey Alecko Eskandarian		05/31/2003 06/14/2003		
Goals		Bobby Convey Alecko Eskandarian		05/31/2003 06/14/2003		
Assists	2	Marco Etcheverry Ben Olsen Ali Curtis		06/14/2003 06/14/2003 07/02/2003	vs. CLB	W 3-0
Shots	8	Bobby Convey		05/31/2003	at DAL	L 2-3
Shots on Goal	4	Bobby Convey		05/31/2003	at DAL	L 2-3
Fouls Committed	5 5	Ali Curtis Ben Olsen Jose Alegria Ben Olsen		06/07/2003 06/07/2003 06/21/2003 07/02/2003	vs. CHI vs. NE	W 2-0 T 1-1
Fouls Suffered	8	Ali Curtis		06/07/2003	vs. CHI	W 2-0
Blocked Shots		Brandon Prideaux Ryan Nelsen		05/10/2003 06/28/2003		
Saves	8	Nick Rimando		04/26/2003	at COL	T 1-1
Catches & Punches	7	Nick Rimando		06/11/2003	at COL	T 0-0
Shots Faced	9	Nick Rimando		04/26/2003	at COL	т 1-1
Goals Allowed	3 3	Nick Rimando Nick Rimando Nick Rimando Nick Rimando		04/12/2003 05/31/2003 06/28/2003 07/05/2003	at DAL at CLB	L 2-3 L 0-3
D.C. United Team Hi	2					
Points	11	06/14/2003 vs. CLB	W 3-0			
Goals		06/14/2003 vs. CLB 07/02/2003 at DAL				
Assists	5	06/14/2003 vs. CLB	W 3-0			
Shots	15	07/05/2003 vs. MET	L 2-3			
Shots on Goal	9	06/14/2003 vs. CLB	W 3-0			
Fouls Committed	31	06/07/2003 vs. CHI	W 2-0			
Fouls Suffered	30	06/21/2003 vs. NE	т 1-1			
Blocked Shots	1 1	05/10/2003 at MET 06/28/2003 at CLB				

Corner Kicks 12 04/19/2003 vs. CHI T 0-0

Catches & Punches 7 06/11/2003 at COL T 0-0

Offside

Shots Faced Goals Allowed

Saves

5 05/17/2003 vs. KC T 1-1

8 04/26/2003 at COL T 1-1

9 04/26/2003 at COL T 1-1

 3
 04/12/2003
 at
 KC
 L
 2-3

 3
 05/31/2003
 at
 DAL
 L
 2-3

 3
 06/28/2003
 at
 CLB
 L
 0-3

 3
 07/05/2003
 vs.
 MET
 L
 2-3

2003 D.C. United Regular Season Stats-At-A-Glance

	D.C. UNITED GOALS SCORED INTERVALS:													
TEAM	1-15	15-30	31-45	46-60	61-75	76-90	от	Total						
D.C. United Opponents	2 3	1 6	8 2	1 1	0 3	5 0	0 2	17 17 17						

2003 CATEGORICAL WON-LOSS:

0 "	Home	Road	Overall
Overall:	2-1-4	1-4-2	3-5-6
Overtime:	0-1-4	0-1-2	0-2-6
vs. East:	2-1-2	0-2-0	2-3-2
vs. West:	0-0-2	1-2-2	1-2-4
Scoring First:	2-1-0	1-0-1	3-1-1
Opp. Scoring First:	0-0-2	0-4-0	0-4-2
Leading at Half:	2-0-0	1-1-0	3-1-0
Trailing at Half:	0-0-0	0-3-0	0-3-0
Tied at Half:	0-1-4	0-0-2	0-1-6
Leading at 75':	2-0-0	0-0-0	2-0-0
Trailing at 75':	0-0-0	0-4-0	0-4-0
Tied at 75':	0-1-4	1-1-2	1-2-6
Out-Shooting Opp.:	2-1-1	0-3-1	2-4-2
Out-Shot by Opp.:	0-0-3	1-1-1	1-1-4
Shots Even:	0-0-0	0-0-0	0-0-0
One-Goal Games:	0-1-0	0-3-0	0-4-0
Day Games:	0-1-0	0-0-0	0-1-0
Night Games:	2-0-4	1-4-2	3-4-6
In Black Uniforms:	2-1-4	0-1-0	2-2-4
In White Uniforms:	0-0-0	1-3-2	1-3-2
In Third Strip:	0-0-0	0-0-0	0-0-0
On National TV:	1-1-3	0-2-1	1-3-4
On CSN:	1-0-3	1-2-1	2-2-4
Only Opp.'s Local TV:	0-0-0	0-1-0	0-1-0
No TV:	0-0-0	0-0-0	0-0-0
In April:	0-0-1	0-1-1	0-1-2
In May:	0-0-2	0-2-0	0-2-2
In June:	2-0-1	0-1-1	2-1-2
In July:	0-1-0	1-0-0	1-1-0
In August:	0-0-0	0-0-0	0-0-0
In September:	0-0-0	0-0-0	0-0-0
In October:	0-0-0	0-0-0	0-0-0

PENALTY KICKS FOR: Player Opponent/Date Goalkeeper Result Etcheverry Kansas City/5-17 Meola Scored Thornton Etcheverry Chicago/6-7 Scored Etcheverry MetroStars/7-5 Howard Scorec Total 3-3 PENALTY KICKS AGAINST: Goalkeeper Player Team/Date Result Spencer Colorado/4-26 Rimando Scored Cerritos Dallas/5-31 Rimando Scored Dallas/7-2 Kreis Rimando Scored Total 3-3 **MISCELLANEOUS STATS:**

2003 INDIVIDUAL AWARDS/HONORS:

Nick Rimando, MLS Player of the Week, Week 11

No. Name	Pos.	Ht.	Wt.	DOB	Hometown	College
l Doug Warren	GK	6-0	197	3-18-81	Palatine, IL	Clemson University
2 David Stokes (P)	D	6-3	203	5-28-82	Dumfries, VA	University of North Carolina
3 Galin Ivanov (S)	D	6-1	170	6-4-75	Sofia, Bulgaria	
4 Brandon Prideaux	D	6-0	170	8-18-76	Renton, WA	University of Washington
5 Milton Reyes (G)	D/M	5-10	166	5-2-74	Jocon Yoro, Honduras	
7 Ryan Nelsen (S)	M/D	6-1	196	10-18-77	Christchurch, New Zeal.	Stanford University
B Hristo Stoitchkov (S)	F	5-9	181	2-8-66	Chicago, IL	
9 Earnie Stewart	F	5-9	162	3-28-69	Point Arena, CA	
10 Marco Etcheverry (G)	М	5-9	190	9-26-70	Santa Cruz, Bolivia	
11 Alecko Eskandarian (P)	F	5-9	165	7-9-82	Montvale, NJ	University of Virginia
12 Mike Petke	D	6-2	199	1-30-76	Bohemia, NY	Southern CT State
13 Jose Alegria (T)	М	5-8	155	10-5-80	Springfield, VA	
14 Ben Olsen	М	5-8	156	5-3-77	Middletown, PA	University of Virginia
15 Bobby Convey	М	5-9	160	5-27-83	Philadelphia, PA	
16 Brian Carroll (P)	М	5-10	152	7-20-81	Springfield, VA	Wake Forest University
17 Ali Curtis	F	5-10	190	12-18-78	Ann Arbor, MI	Duke University
18 Nick Rimando	GK	5-10	201	6-17-79	Montclair, CA	UCLA
19 Devin Barclay (P)	F/M	5-11	165	4-9-83	Annapolis, MD	
20 Eliseo Quintanilla (T)	F/M	5-6	155	2-5-83	Santa Tecla, El Salvador	
21 Dema Kovalenko (G)	М	5-8	160	8-28-77	Rochester, NY	Indiana University
22 Jorge Geddes (D)	G	5-10	170	4-14-80	Blantyre, Malawi	West Virginia Wesleyan Col
25 Santino Quaranta	F	6-1	185	10-14-84	Baltimore, MD	
26 Bryan Namoff	M/D	5-10	176	5-28-79	Rockford, IL	Bradley University

P: Project 40 D: developmental player S: senior international G: United States green card T: transitional international

No.	Name	Age	Pronunciation	Birthplace	Previous Club
13	Jose Alegria	22	ah-leh-GREE-uh	Lima, Peru	Washington Diplomats (USYSA)
19	Devin Barclay	20	BAR-clay	Annapolis, MD	San Jose Earthquakes (MLS)
16	Brian Carroll	21	CARE-uhl	Springfield, VA	Wake Forest University
15	Bobby Convey	20	CON-vay	Philadelphia, PA	U.S. U-17 National Team
17	Ali Curtis	24	KUR-tis	Philadelphia, PA	Tampa Bay Mutiny (MLS)
11	Alecko Eskandarian	20	es-can-DARE-ee-un	Montvale, NJ	University of Virginia
10	Marco Etcheverry	32	ETCH-uh-VARE-ee	Santa Cruz, Bolivia	CD America [Cali] (COL/1)
22	Jorge Geddes	23	George GED-eez	Blantyre, Malawi	West Virginia Wesleyan College
3	Galin Ivanov	28	gah-LEEN e-VAHN-ov	Dobrich, Bulgaria	CSKA Sofia (BUL/1)
21	Dema Kovalenko	25	kov-a-LAINE-ko	Kiev, Ukraine	Chicago Fire (MLS)
26	Bryan Namoff	24	NAME-off	Carson City, NV	Bradley University
7	Ryan Nelsen	25	NEL-sun	Christchurch, New Zeal.	Stanford University
14	Ben Olsen	26	OLE-sen	Harrisburg, PA	University of Virginia
12	Mike Petke	27	PET-kee	Bohemia, NY	MetroStars (MLS)
4	Brandon Prideaux	26	pruh-DOH	Seattle, WA	Kansas City Wizards (MLS)
25	Santino Quaranta	18	sann-TEE-no qwa-RAHN-ta	Baltimore, MD	U.S. U-17 National Team
20	Eliseo Quintanilla	20	eh-lee-SAY-o KIN-tah-KNEE-ya	La Libertad, El Salvador	C.D. Aguila (El Salvador/1)
5	Milton Reyes	29	MIL-ton RAY-ez	Jocon Yoro, Honduras	C.D. Motagua (Honduras/1)
18	Nick Rimando	24	REE-mann-do	Montclair, CA	Fusion F.C. (MLS)
9	Earnie Stewart	34	STU-ert	Veghel, Holland	NAC Breda (HOL/1)
8	Hristo Stoitchkov	37	KREES-to STOYCH-kov	Plovdiv, Bulgaria	Chicago Fire (MLS)
2	David Stokes	21	STOKES	Dumfries, VA	University of North Carolina
1	Doug Warren	22	WAR-en	Palatine, IL	Clemson University

Technical Director: Dave Kasper Head Coach: Ray Hudson Assistant Coaches: John Trask, Hristo Stoitchkov Goalkeeping Coach: David Vanole Strength and Conditioning Coach: Greg Petrosian Director of Team Administration: Ray Trifari Athletic Trainer: Brian Goodstein Equipment Manager: Francisco Tobar Sr. Vice President and General Manager: Stephen Zack Vice President of Communications: Doug Hicks

2003 D. C. United Game-by-Game

Date	Game	Scoring	Goals (Assists)	GK (W-L-T)	Pts/Pos	Rec
Att 4/12 22,403	United at Kansas City	2-0-0=2 1-1-1=3	 KC: Preki (Taley) 3' DC: Petke (unassisted) 36' DC: Quaranta (Etcheverry, Convey) 46' KC: Klein (Gomez) 61' KC: Brown (Wolff, Fabbro) 92' 	Rimando(0-1-0)	0/4 th	0-1-0
4/19 17,321	United vs. Chicago	0-0-0=0 0-0-0=0	none	Rimando (0-1-1)	1/4 th	0-1-1
4/26 21,518	United at Colorado	1-0-0=1 1-0-0=1	DC: Etcheverry (Quaranta, Olsen) 7'	Rimando (0-1-2)	2/5 th COL: Sp	0-1-2 encer (pen.) 24'
5/3 12,758	United vs. Dallas	0-0-0=0 0-0-0=0	none	Rimando (0-1-3)	3/5 th	0-1-3
5/10 17,934	United at MetroStars	0-0=0 1-0=1	MET: Mathis (Guevera, Lisi) 42'	Rimando (0-2-3)	3/5 th	0-2-3
5/14 14,028	United vs. Tottenham Hotspur	1-0=1 0-0=0	DC: own goal (Carr) 30'	Rimando	-	International Friendly
5/17 21,859	United vs. Kansas City	1-0-0=1 1-0-0=1	KC: Preki (unassisted) 6' DC: Etcheverry (PK) 31'	Rimando (0-2-4)	4/5 th	0-2-4
5/31 7,617	United at Dallas	0-2=2 2-1=3	DAL: Kreis (Davis) 16' DAL: Gbandi (Davis) 41' DC: Convey (Eskandarian) 51' DAL: Cerritos (PK.) 75' DC: Convey (Stoitchkov, Quintanilla) 89'	Rimando (0-3-4)	4/5 th	0-3-4
6/7 11,807	United vs. Chicago	2-0=2 0-0=0	DC: Etcheverry (pen.) 37' DC: Kovalenko (Olsen, Curtis) 45'	Rimando (1-3-4)	7/5 th	1-3-4
6/11 7,614	United at Colorado	0-0-0=0 0-0-0=0	none	Rimando (1-3-5)	8/5 th	1-3-5
6/14 13,907	United vs. Columbus	1-2=3 0-0=0	 DC: Petke (Etcheverry) 43' DC: Eskandarian (Etcheverry, Curtis) 79' DC: Eskandarian (Quaranta, Olsen) 85' 	Rimando (2-3-5)	11/5 th	2-3-5
6/21 11,022	United vs. New England	1-0-0=1 1-0-0=1	NE: Kamler (Franchino) 24' DC: Stoitchkov (Ivanov, Etcheverry) 31'	Rimando (2-3-6)	12/5 th	2-3-6
6/28 16,489	United at Columbus	0-0=0 2-1=0	CLB: West (unassisted) 8' CLB: McBride (West, Paule) 25' CLB: Walsh (Dunseth) 60'	Rimando (2-4-6)	12/5 th	2-4-6

2003 D. C. United Game-by-Game (Cont.)

Date Att	Game	Scoring	Goals (Assists)	GK (W-L-T)	Pts/Pos	Rec
7/2 6,075	United at Dallas	1-2=3 0-1=1	DC: Nelsen (Curtis) 29' DAL: Kreis (PK) 74' DC: Kovalenko (Olsen, Curtis) 78' DC: Stoitchkov (unassisted) 86'	Rimando (3-4-6)	15/5 th	3-4-6
7/5 13,715	United vs. MetroStars	2-0-0=2 2-0-1=3	DC: Etcheverry (PK) 10' MET: Moreno (Lisi) 20' MET: Clark (unassisted) 26' DC: Kovalenko (Olsen, Stoitchkov) 43' MET: Gaven (Guevara) 99'	Rimando (3-5-6)	15/5 th	3-5-6

2003 D. C. United Line-ups

4-12-03	4-19-03	4-26-03	5-3-03
at Kansas City, L 3-1 (OT)	vs. Chicago Fire, T 0-0 (OT)	vs. Colorado Rapids, T 1-1 (OT)	vs. Dallas Burn, T 0-0 (OT)
G Rimando	G Rimando	G Rimando	G Rimando
D Namoff	D Prideaux	D Prideaux	D Namoff
D Nelsen	D Nelsen	D Nelsen	D Nelsen
D Petke	D Petke	D Petke	D Prideaux
M Alegria	M Convey	M Convey	M Convey
M Convey	M Kovalenko	M Olsen	M Olsen
M Kovalenko	M Etcheverry	M Alegria (Namoff 77')	M Etcheverry
M Etcheverry	M Stewart	M Etcheverry (Quintanilla 84')	M Kovalenko
M Olsen	M Olsen	M Kovalenko	M Alegria (Stoitchkov 64')
F Quaranta (Curtis 84')	F Quaranta (Eskandarian 66', Alegria 82')	F Quaranta (Stoitchkov 67')	F Stewart (Eskandarian 79')
F Stewart	F Quintanilla (Curtis 90')	F Stewart	F Quaranta
5-10-03	5-14-03	5-17-03	5-31-03
at MetroStars, L 1-0	vs. Tottenham Hotspur	vs. Kansas City, T 1-1 (OT)	at Dallas Burn, L 3-2
G Rimando	G Rimando	G Rimando	G Rimando
D Nelsen	D Ivanov (Prideaux 64')	D Ivanov	D Ivanov
D Petke	D Ivanov (Fildeaux 04) D Nelsen	D Petke	D Petke
D Prideaux	D Petke	D Prideaux	D Prideaux
D Alegria (Namoff 80')	M Olsen (Alegria 64')	M Convey (Stoitchkov 87')	M Olsen
M Olsen (Curtis 89')	M Harkes (Namoff 78')	M Olsen	M Kovalenko
M Etcheverry	M Convey (Quintanilla 70')	M Etcheverry	M Alegria (Stoitchkov 72')
•	M Etcheverry	M Nelsen	M Stewart
M Convey F Quaranta	M Kovalenko	M Kovalenko	M Convey
F Eskandarian (Stoitchkov 60'			F Eskandarian
		F Eskandarian (Curtis 90') F Stewart	F Ouintanilla
F Stewart	F Stoitchkov (Curtis 67')	r Stewart	r Quintanna
6-7-03	6-11-03	6-14-03	6-21-03
vs. Chicago Fire, W 2-0 G Rimando	at Colorado Rapids, T 0-0 (O T G Rimando	(F) vs. Columbus Crew, W 3-0 G Rimando	vs. N.E. Revolution, T 1-1 (OT) G Rimando
D Ivanov	D Ivanov	D Ivanov	D Ivanov
D Petke	D Petke	D Petke	D Petke
D Prideaux	D Prideaux	D Prideaux	D Prideaux
M Olsen (Alegria 75')	M Nelsen	M Namoff	M Namoff
M Etcheverry	M Alegria		IVI INAIIIOII
WI LICING VOILY		M Alegria	M Alegria
M Kovalenko	e	M Alegria M Etcheverry	M Alegria M Etcheverry
M Kovalenko M Nelsen	M Etcheverry	M Etcheverry	M Etcheverry
M Nelsen	M Etcheverry M Olsen	M Etcheverry M Olsen	M Etcheverry M Olsen
M Nelsen M Convey	M Etcheverry M Olsen M Kovalenko	M Etcheverry M Olsen M Kovalenko	M Etcheverry M Olsen M Kovalenko (Quintanilla 86')
M Nelsen	M Etcheverry M Olsen M Kovalenko F Curtis (Stoitchkov 73')	M Etcheverry M Olsen M Kovalenko F Curtis (Quaranta 85')	M Etcheverry M Olsen M Kovalenko (Quintanilla 86') F Curtis (Quaranta 77')
M Nelsen M Convey F Curtis F Quintanilla (Eskandarian 62	M Etcheverry M Olsen M Kovalenko F Curtis (Stoitchkov 73') ') F Quintanilla (Eskandarian 82')	M Etcheverry M Olsen M Kovalenko F Curtis (Quaranta 85') F Stoitchkov (Eskandarian 69')	M Etcheverry M Olsen M Kovalenko (Quintanilla 86') F Curtis (Quaranta 77')
M Nelsen M Convey F Curtis	M Etcheverry M Olsen M Kovalenko F Curtis (Stoitchkov 73')	M Etcheverry M Olsen M Kovalenko F Curtis (Quaranta 85')	M Etcheverry M Olsen M Kovalenko (Quintanilla 86') F Curtis (Quaranta 77')
M Nelsen M Convey F Curtis F Quintanilla (Eskandarian 62	M Etcheverry M Olsen M Kovalenko F Curtis (Stoitchkov 73') ') F Quintanilla (Eskandarian 82')	M Etcheverry M Olsen M Kovalenko F Curtis (Quaranta 85') F Stoitchkov (Eskandarian 69')	M Etcheverry M Olsen M Kovalenko (Quintanilla 86') F Curtis (Quaranta 77')
M Nelsen M Convey F Curtis F Quintanilla (Eskandarian 62 6-28-03	M Etcheverry M Olsen M Kovalenko F Curtis (Stoitchkov 73') ') F Quintanilla (Eskandarian 82') 7-2-03	M Etcheverry M Olsen M Kovalenko F Curtis (Quaranta 85') F Stoitchkov (Eskandarian 69') 7-5-03	M Etcheverry M Olsen M Kovalenko (Quintanilla 86') F Curtis (Quaranta 77')
M Nelsen M Convey F Curtis F Quintanilla (Eskandarian 62 6-28-03 at Columbus Crew, L 3-0	M Etcheverry M Olsen M Kovalenko F Curtis (Stoitchkov 73') ') F Quintanilla (Eskandarian 82') 7-2-03 at Dallas Burn, W 3-1	M Etcheverry M Olsen M Kovalenko F Curtis (Quaranta 85') F Stoitchkov (Eskandarian 69') 7-5-03 vs. MetroStars, L 3-2 (OT)	M Etcheverry M Olsen M Kovalenko (Quintanilla 86') F Curtis (Quaranta 77')
M Nelsen M Convey F Curtis F Quintanilla (Eskandarian 62 6-28-03 at Columbus Crew, L 3-0 G Rimando D Nelsen D Petke	M Etcheverry M Olsen M Kovalenko F Curtis (Stoitchkov 73') F Quintanilla (Eskandarian 82') 7-2-03 at Dallas Burn, W 3-1 G Rimando D Namoff D Petke	M Etcheverry M Olsen M Kovalenko F Curtis (Quaranta 85') F Stoitchkov (Eskandarian 69') 7-5-03 vs. MetroStars, L 3-2 (OT) G Rimando D Namoff D Petke	M Etcheverry M Olsen M Kovalenko (Quintanilla 86') F Curtis (Quaranta 77')
M Nelsen M Convey F Curtis F Quintanilla (Eskandarian 62 6-28-03 at Columbus Crew, L 3-0 G Rimando D Nelsen D Petke D Ivanov	M Etcheverry M Olsen M Kovalenko F Curtis (Stoitchkov 73') F Quintanilla (Eskandarian 82') 7-2-03 at Dallas Burn, W 3-1 G Rimando D Namoff D Petke D Prideaux	M Etcheverry M Olsen M Kovalenko F Curtis (Quaranta 85') F Stoitchkov (Eskandarian 69') 7-5-03 vs. MetroStars, L 3-2 (OT) G Rimando D Namoff D Petke D Ivanov	M Etcheverry M Olsen M Kovalenko (Quintanilla 86') F Curtis (Quaranta 77')
M Nelsen M Convey F Curtis F Quintanilla (Eskandarian 62 6-28-03 at Columbus Crew, L 3-0 G Rimando D Nelsen D Petke	M Etcheverry M Olsen M Kovalenko F Curtis (Stoitchkov 73') F Quintanilla (Eskandarian 82') 7-2-03 at Dallas Burn, W 3-1 G Rimando D Namoff D Petke	M Etcheverry M Olsen M Kovalenko F Curtis (Quaranta 85') F Stoitchkov (Eskandarian 69') 7-5-03 vs. MetroStars, L 3-2 (OT) G Rimando D Namoff D Petke D Ivanov M Olsen (Barclay 73')	M Etcheverry M Olsen M Kovalenko (Quintanilla 86') F Curtis (Quaranta 77')
M Nelsen M Convey F Curtis F Quintanilla (Eskandarian 62 6-28-03 at Columbus Crew, L 3-0 G Rimando D Nelsen D Petke D Ivanov M Olsen M Convey	M Etcheverry M Olsen M Kovalenko F Curtis (Stoitchkov 73') F Quintanilla (Eskandarian 82') 7-2-03 at Dallas Burn, W 3-1 G Rimando D Namoff D Petke D Prideaux	M Etcheverry M Olsen M Kovalenko F Curtis (Quaranta 85') F Stoitchkov (Eskandarian 69') 7-5-03 vs. MetroStars, L 3-2 (OT) G Rimando D Namoff D Petke D Ivanov	M Etcheverry M Olsen M Kovalenko (Quintanilla 86') F Curtis (Quaranta 77')
M Nelsen M Convey F Curtis F Quintanilla (Eskandarian 62 6-28-03 at Columbus Crew, L 3-0 G Rimando D Nelsen D Petke D Ivanov M Olsen M Convey M Etcheverry	M Etcheverry M Olsen M Kovalenko F Curtis (Stoitchkov 73') F Quintanilla (Eskandarian 82') 7-2-03 at Dallas Burn, W 3-1 G Rimando D Namoff D Petke D Prideaux D Ivanov M Nelsen M Alegria (Eskandarian 65')	M Etcheverry M Olsen M Kovalenko F Curtis (Quaranta 85') F Stoitchkov (Eskandarian 69') 7-5-03 vs. MetroStars, L 3-2 (OT) G Rimando D Namoff D Petke D Ivanov M Olsen (Barclay 73') M Alegria M Etcheverry	M Etcheverry M Olsen M Kovalenko (Quintanilla 86') F Curtis (Quaranta 77')
M Nelsen M Convey F Curtis F Quintanilla (Eskandarian 62 6-28-03 at Columbus Crew, L 3-0 G Rimando D Nelsen D Petke D Ivanov M Olsen M Convey	M Etcheverry M Olsen M Kovalenko F Curtis (Stoitchkov 73') F Quintanilla (Eskandarian 82') 7-2-03 at Dallas Burn, W 3-1 G Rimando D Namoff D Petke D Prideaux D Ivanov M Nelsen	M Etcheverry M Olsen M Kovalenko F Curtis (Quaranta 85') F Stoitchkov (Eskandarian 69') 7-5-03 vs. MetroStars, L 3-2 (OT) G Rimando D Namoff D Petke D Ivanov M Olsen (Barclay 73') M Alegria	M Etcheverry M Olsen M Kovalenko (Quintanilla 86') F Curtis (Quaranta 77')
M Nelsen M Convey F Curtis F Quintanilla (Eskandarian 62 6-28-03 at Columbus Crew, L 3-0 G Rimando D Nelsen D Petke D Ivanov M Olsen M Convey M Etcheverry M Stewart M Kovalenko (Barclay 63')	M Etcheverry M Olsen M Kovalenko F Curtis (Stoitchkov 73') F Quintanilla (Eskandarian 82') 7-2-03 at Dallas Burn, W 3-1 G Rimando D Namoff D Petke D Prideaux D Ivanov M Nelsen M Alegria (Eskandarian 65') M Olsen M Kovalenko	M Etcheverry M Olsen M Kovalenko F Curtis (Quaranta 85') F Stoitchkov (Eskandarian 69') 7-5-03 vs. MetroStars, L 3-2 (OT) G Rimando D Namoff D Petke D Ivanov M Olsen (Barclay 73') M Alegria M Etcheverry	M Etcheverry M Olsen M Kovalenko (Quintanilla 86') F Curtis (Quaranta 77')
M Nelsen M Convey F Curtis F Quintanilla (Eskandarian 62 6-28-03 at Columbus Crew, L 3-0 G Rimando D Nelsen D Petke D Ivanov M Olsen M Convey M Etcheverry M Stewart M Kovalenko (Barclay 63') F Curtis (Eskandarian 82')	M Etcheverry M Olsen M Kovalenko F Curtis (Stoitchkov 73') F Quintanilla (Eskandarian 82') 7-2-03 at Dallas Burn, W 3-1 G Rimando D Namoff D Petke D Prideaux D Ivanov M Nelsen M Alegria (Eskandarian 65') M Olsen	M Etcheverry M Olsen M Kovalenko F Curtis (Quaranta 85') F Stoitchkov (Eskandarian 69') 7-5-03 vs. MetroStars, L 3-2 (OT) G Rimando D Namoff D Petke D Ivanov M Olsen (Barclay 73') M Alegria M Etcheverry M Nelsen M Kovalenko F Curtis (Eskandarian 81')	M Etcheverry M Olsen M Kovalenko (Quintanilla 86') F Curtis (Quaranta 77')
M Nelsen M Convey F Curtis F Quintanilla (Eskandarian 62 6-28-03 at Columbus Crew, L 3-0 G Rimando D Nelsen D Petke D Ivanov M Olsen M Convey M Etcheverry M Stewart M Kovalenko (Barclay 63')	M Etcheverry M Olsen M Kovalenko F Curtis (Stoitchkov 73') F Quintanilla (Eskandarian 82') 7-2-03 at Dallas Burn, W 3-1 G Rimando D Namoff D Petke D Prideaux D Ivanov M Nelsen M Alegria (Eskandarian 65') M Olsen M Kovalenko	M Etcheverry M Olsen M Kovalenko F Curtis (Quaranta 85') F Stoitchkov (Eskandarian 69') 7-5-03 vs. MetroStars, L 3-2 (OT) G Rimando D Namoff D Petke D Ivanov M Olsen (Barclay 73') M Alegria M Etcheverry M Nelsen M Kovalenko	M Etcheverry M Olsen M Kovalenko (Quintanilla 86') F Curtis (Quaranta 77')
M Nelsen M Convey F Curtis F Quintanilla (Eskandarian 62 6-28-03 at Columbus Crew, L 3-0 G Rimando D Nelsen D Petke D Ivanov M Olsen M Convey M Etcheverry M Stewart M Kovalenko (Barclay 63') F Curtis (Eskandarian 82')	M Etcheverry M Olsen M Kovalenko F Curtis (Stoitchkov 73') F Quintanilla (Eskandarian 82') 7-2-03 at Dallas Burn, W 3-1 G Rimando D Namoff D Petke D Prideaux D Ivanov M Nelsen M Alegria (Eskandarian 65') M Olsen M Kovalenko F Curtis (Stoitchkov 79')	M Etcheverry M Olsen M Kovalenko F Curtis (Quaranta 85') F Stoitchkov (Eskandarian 69') 7-5-03 vs. MetroStars, L 3-2 (OT) G Rimando D Namoff D Petke D Ivanov M Olsen (Barclay 73') M Alegria M Etcheverry M Nelsen M Kovalenko F Curtis (Eskandarian 81')	M Etcheverry M Olsen M Kovalenko (Quintanilla 86') F Curtis (Quaranta 77')

D.C. UNITED - INDIVIDUAL STATS (Through Games of July 5, 2003)

UNF 1	POS PLAYER	GP	GS	MIN	G	Α	PTS	SHT	SOG	BLK	FC	FS	OFF	CK	С	Е
10 1	MID Marco Etcheverry	12	12	1135	4	4	12	17	8	0	16	33	3	60	4	0
21 I	MID Dema Kovalenko	13	13	1200	3	0	6	14	9	0	22	32	1	0	0	0
14 1	MID Ben Olsen	14	14	1289	0	6	6	13	5	0	31	43	3	5	1	0
8 1	FWD Hristo Stoitchkov	11	4	418	2	2	6	14	5	0	9	14	5	6	3	0
11 1	FWD Alecko Eskandarian	12	3	425	2	1	5	8	4	0	6	12	2	0	1	0
15 I	MID Bobby Convey	9	9	839	2	0	4	15	6	0	20	27	2	11	4	0
12 I	DEF Mike Petke	13	13	1231	2	0	4	4	4	0	27	3	0	0	4	0
25 1	FWD Santino Quaranta	8	5	468	1	2	4	12	7	0	6	11	4	0	0	0
17 1	FWD Ali Curtis	11	7	596	0	3	3	10	2	0	17	25	4	0	0	0
7 1	D/M Ryan Nelsen	11	11	1005	1	0	2	18	7	1	22	11	0	0	1	1
3 1	DEF Galin Ivanov	9	9	849	0	1	1	5	2	0	12	4	1	0	3	0
20 1	F/M Eliseo Quintanilla	6	4	354	0	1	1	6	2	0	7	7	3	0	0	0
13 I	MID Jose Alegria	12	10	872	0	0	0	10	5	0	23	15	0	0	4	0
19 1	F/M Devin Barclay	2	0	53	0	0	0	0	0	0	1	1	1	0	0	0
	DEF Bryan Namoff	8	6	604	0	0	0	2	1	0	12	3	0	0	1	0
4 1	DEF Brandon Prideaux	12	11	1095	0	0	0	0	0	1	14	11	1	0	1	0
18 (GK Nick Rimando	14	14	1331	0	0	0	0	0	0	1	3	0	0	0	0
9 1	FWD Earnie Stewart	9	9	831	0	0	0	12	3	0	9	5	3	10	1	0
	Team totals	14	14	1331	17	20	54	160	70	2	255	267	33	92	28	1
	Opponent totals	14	14	1331	17	12	46	155	68	2	268	250	40	54	28	2
CAME.	-WINNING GOALS: Mike Petke	1 Dema	Kova	lenko	1 Mar	CO E	tchev	orry	1							
	-WINNING ASSISTS: Ben Olsen				-			-	-							
	LTY KICK GOALS/ATTEMPTS: Ma					1111	CULCI	5 1								
1 11111		100 1001	ICVCL	-y 0 0												
D.C.	UNITED INDIVIDUAL GOALKEEP	TNG													ОТ	
UNF	POS GOALKEEPER	GP	GS	MIN	SHTS	SV	C/P	GA	GAA	PG	PA	W	г т	SO	RECO	RD
18 (14	14	1331	68	49	45	17	1.15	3	3	3	5 6		0-2	
10 (Team totals	14	14	1331	68	51	45	17	1.15	3	3	3	5 6		0-2	
	Opponent totals	14	14	1331	70	53	45	17	1.15	3	3	5	3 6	-	2-0	
	opponent cocurb			1001	. 0	00	10	± /		0	9	0	0 0	0	2 0	Ŭ