# NEW YORK JETS GAME INFORMATION





## **TABLE OF CONTENTS**



5-9

#### **GAME INFORMATION** GAME NOTES ......4 COMMUNITY NOTES .......7 GAMF PREVIEW 9 MATCHUP HISTORY ......10 PROBABLE STARTERS ......11 BY THE NUMBERS ......13 **STAFF BIOS** ADAM GASE......17 COACHING CAPSULES ......19 **STATS PACK** SEASON STATISTICS......23 DEFENSIVE STATISTICS ......24 PLAYER PARTICIPATION......25 GAME-BY-GAME STARTERS ......26 SEASON SUPERLATIVES ......27 **ROSTER BREAKDOWN** BUILDING THE JETS......32 HOMETOWN BREAKDOWN......33 PERSONNEL MOVES ......34 HEADSHOT ROSTER ......37 DEPTH CHART 45 ALPHABETICAL ROSTER......46 NUMERICAL ROSTER ......47

COMMUNICATIONS	CONTACTS
Twitter:	@NYJetsPR
Instagram:	@nyjetspr
Main: newyorkjets-ı	mediarelations@jets.nfl.com
Eric Gelfand	egelfand@jets.nfl.com
Jared Winley	jwinley@jets.nfl.com
Meghan Gilmore	mgilmore@jets.nfl.com
Nikolaos Filis	nfilis@jets.nfl.com
Danielle Bonnett	dbonnett@jets.nfl.com
Morgan Evans	mevans@jets.nfl.com
Rebekah Katz	rkatz@jets.nfl.com
Victoria Monica	vmonica@jets.nfl.com
Ryan Perez	rperez@jets.nfl.com

#### **GAMEDAY PRESENTING PARTNER**















18-26



34-27



W

34-17





HOME

Weeks 5-16 subject to NFL Flex schedule

# GAME INFORMATION



## **GAME NOTES**



#### HEADLINES

**NON-OFFENSIVE SCORES:** This season, the Jets defense and special teams have scored 43 points, the second most in the league and the most by the franchise since 2000. They are one of just six teams with multiple scores on both interception and fumble recovery returns this season and the only team in the league with at least two safeties, two interception returns for scores and two fumble recovery returns for scores.

			Non-Offensive Points • 201							
Rank	Team	Pts	INT TD	FR TD	Safety					
1.	$NE^1$	51	3	2	1					
2.	Jets <sup>2</sup>	43	3	2	2					
3.	TB	36	2	3	0					
4.	BLT	35	2	3	0					
5t.	SF	29	2	2	0					
5t.	$TEN^3$	29	1	2	1					

<sup>1</sup>Total includes blocked punt and blocked field goal returned for TDs.

<sup>2</sup>Total includes blocked punt returned for a TD.

<sup>3</sup>Total includes blocked field goal returned for a TD.

#### Non-Offensive Scores • 2019 New York Jets

Player	Game	Туре
C.J. Mosley	vs. BUF (9/8)	17-yard INT Ret.
Brian Poole	vs. BUF (9/8)	Safety (-2-yard TFL)
Arthur Maulet	at NE (9/22)	0-yard Fumble Ret.
Jamal Adams	at NE (9/22)	61-yard INT Ret.
James Burgess	at MIA (11/3)	Safety (-1-yard TFL)
Jamal Adams	vs. NYG (11/10)	25-yard Fumble Ret.
Brian Poole	vs. OAK (11/24)	15-yard INT Ret.
B.J. Bello	at BLT (12/12)	14-yard Blocked Punt Ret.

#### Non-Offensive Points • New York Jets History

(since 2000 • according to Radar360)

Rank	Year	Pts	ST Ret.	INT TD	FR TD	Safety
1.	2019	43	1	3	2	2
2t.	2001	42	2	2	2	0
2t.	2008	42	1	3	2	0
4.	2010	39	2	3	0	2
5.	2012	37	2	2	1	1

**ROBBY ANDERSON:** After totaling 66 receiving yards last week at BLT (12/12), wide receiver **Robby Anderson** became the fifth undrafted free agent since the merger to gain 3,000 receiving yards in his first four seasons.

#### Undrafted FAs w/ 3,000+ Rec. Yards • First Four Seasons

(since the 1970 AFL/NFL merger)

		(Since the	i // o / ii L/ i ii L i ii ci gci /
Player	Team	Games	<b>Receiving Yards</b>
Victor Cruz	NYG	49	3,626
Wayne Chrebet	Jets	64	3,517
Antonio Gates	SD	61	3,378
Drew Pearson	DAL	56	3,103
Robby Anderson	Jets	60	3,009

**BRAXTON BERRIOS:** Wide receiver/punt returner **Braxton Berrios**, a waiver claim at final cutdowns this season, leads all qualified punt returners (minimum 1.25 returns per game) in punt return average this season. **Berrios**, in his first season playing after missing all of his rookie year with an injury, has averaged 11.1 yards per punt return this season, including 12 returns of at least 10 yards, tied for the second most in the league.

#### Punt Return Leaders • 2019 Season

(among qualified returners)

Rk	Player	Team	PR	Yds.	Avg.	10+ Ret.
1.	<b>Braxton Berrios</b>	Jets	19	211	11.1	12
2.	Deonte Harris	NO	27	269	10.0	9
3.	DeAndre Carter	HST	19	179	9.4	11
4.	Tarik Cohen	CHI	31	258	9.2	12
5.	Gunner Olszewski	NE	20	179	9.0	9

**SAM DARNOLD:** Over his last seven games (Weeks 9-15), quarterback **Sam Darnold** has produced 1,825 yards on 61.9% passing with 12 touchdowns and four interceptions for a 94.4 rating. **Darnold** ranks in the top third in yards per attempt (7.5), touchdown percentage (4.9%), interception percentage (1.6%) and quarterback rating (94.4) over that span.

#### Sam Darnold Number & Rankings • Since Nov. 1

(among quarterbacks with at least 150 attempts)

Category	No.	Rank
Yards/Per Attempt	7.5	12th
TD Percentage	4.9	11th
INT Percentage	1.6	10th
Quarterback Rating	94.4	10th

#### **PRONUNCIATION GUIDE**

TARELL BASHAM	tuh-RELL BASH-em
LE'VEON Bell	LAY-vee-on
Chuma <b>EDOGA</b>	ee-DOH-gah
LACHLAN Edwards	LOCK-lan
MATTHIAS Farley	mah-THY-iss
FOLORUNSO FATUKASI	foe-luh-RUN-sho faa-too-KAH-see
JONOTTHAN Harrison	Jonathan
	kah-low-uh-mah-tong-ee
Harvey LANGI	laun-GEE
Frankie <b>LUVU</b>	lou-Voo
Arthur <b>MAULET</b>	mah-LETT
Steve McLENDON	mah-CLEN-duhn
BILAL Powell	buh-LAHL
Brent QVALE	KWAH-lee
<b>DEMARYIUS</b> Thomas	duh-MARE-ee-us
	tray-V0N
QUINNEN Williams	quinn-EN
Paul <b>WORRILOW</b>	worr-low



## **GAME NOTES**

#### **WALTER PAYTON**

## MAN OF THE YEAR

JONOTTHAN HARRISON: The New York Jets announced Jonotthan Harrison as its nominee for the WALTER PAYTON NFL MAN OF THE YEAR AWARD. Considered one of the league's most prestigious honors, the Walter Payton NFL Man of the Year Award recognizes an NFL player for outstanding community service activities off the field, as well as excellence on the field.

**Harrison** has continuously shown his commitment to the nation's bullying crisis through his willingness to reflect on his own experiences of being bullied and raising awareness about this issue through social media and speaking engagements. As a result, **Harrison** has helped bring the conversation about bullying to the forefront and encourage youth to become educated on the signs of bullying and what they can do to help prevent it from happening to their peers. Harrison's passion for this campaign led him to become a Global Ambassador for Stomp Out Bullying, the leading national nonprofit dedicated to changing the culture for all students. Through this partnership, he has been able to reach those who need to hear his story the most by regularly speaking with kids at schools.

"I am humbled to be amongst this contingent of selfless honorees," said **Harrison**. "The opportunity to represent the Jets organization, my family and my community means so much to me. Growing up, I was an easy target for bullies. The daily harassment I endured helped shape me to become who I am today."

"Jonotthan's strength and vulnerability to speak out about his personal struggles growing up, has brought awareness to our community and young students who are experiencing similar hardships," said New York Jets President **Hymie Elhai**. "We are extremely honored to have Jonotthan as a part of our organization and proud of him as he continues to serve as a role model through our STOMP Out Bullying program."

As a nominee, **Harrison** will wear a Walter Payton NFL Man of the Year helmet decal through the end of the season in recognition of his accomplishments on and off the field. In addition, Harrison will receive a donation of \$40,000 in his name to the charity of choice. Harrison has chosen to support STOMP Out Bullying. The winner of the Walter Payton NFL Man of the Year award will receive a \$250,000 donation to the charity of their choice.

For the second year in a row, all 32 team winners will be highlighted as nominees and recognized for their important work during the weekend leading up to Super Bowl LIV. The 2019 Walter Payton NFL Man of the Year will be announced during NFL Honors, a two-hour primetime awards special to air nationally on Feb. 1, the eve of Super Bowl LIV, on FOX. NFL Honors will be at the Adrienne Arsht Center in downtown Miami.

Fans are encouraged to participate in the fifth annual Charity Challenge, a social media campaign designed to support and promote team nominees. Fans can vote on Twitter by using #WPMOYChallenge followed by their favorite nominee's last name. The player whose unique hashtag is used the most between Dec. 12 and Jan. 12 will receive a \$25,000 contribution to their charity of choice, while the second and third place finishers will receive \$10,000 and \$5,000 donations. Hashtag information and official rules can be found at www.nfl.com/manoftheyear.

More information about the Walter Payton NFL Man of the Year Award can be found at <a href="https://www.nfl.com/manoftheyear">www.nfl.com/manoftheyear</a>.

#### **GAME THEME**

**FAN APPRECIATION:** The Jets will host their annual Fan Appreciation Day during Sunday's matchup against the Steelers. Additionally, the Jets will induct new members into the Fan Fall of Fame, presented by IdentoGO with a special on-field ceremony during the first quarter. The Jets Fan Hall of Fame honors ultimate Jets fans for their dedication to the organization.

#### **GAME AT A GLANCE**

All-Time Record vs. PIT:

All-Time H0ME Record vs. PIT:

Last Time vs. PIT:

First Time vs. PIT:

Current Streak:

Most Points Scored:

5-18 (0-2 Postseason)

4-10

L, 13-31 at PIT (10/9/16)

L, 17-21 at PIT (11/08/70)

Lost One

Coach	<b>HC Experience</b>	W/L	Postseason
Adam Gase	4th Season	28-34	0-1
	NYJ (2019- )	5-9	0-0
	MIA (2016-18)	23-25	0-1
Mike Tomlin	13th Season	133-72-1	8-7

0, vs. PIT (12/14/03)

7, vs. PIT (11/09/14)

## BROADCAST COVERAGE

#### **Television: CBS**

Play-by-play: Ian Eagle Analyst: Dan Fouts

**Sideline:** Evan Washburn

Fewest Points Allowed:

Largest Margin of Victory:

**Producer:** Mark Wolff **Director:** Bob Fishman

#### Jets Radio: 98.7 FM WEPN (ESPN Radio)

Play-by-play: Bob Wischusen Analyst: Marty Lyons

Producer: Joe Loughran

Pre- and Post-Game: Dan Graca, Greg Buttle & Anthony Becht

#### En Español Radio: WADO 1280

Play-by-play: Clemson Smith-Muñiz

Analyst: Oscar Benítez

#### **National Radio: ESPN**

Play-by-play: Marc Kestecher Analyst: Ben Hartsock

**Sideline:** Anita Marks **Producer:** Beth Faber

**Jets Radio Network:** WCHR - 105.7FM - Ocean, NJ; WHTK - 107.3FM/1280AM - Rochester, NY; WTMM - 104.5FM - Albany, NY

## **GAME NOTES**



#### **GAME DAY POSTER SERIES**


The Game Day Poster Series is a season-long feature where the Jets partner with local artists to help showcase their interpretation of the Jets brand by creating limited-edition game day posters. Artists from the tri-state area were selected out of over 200 submissions.

This final poster was designed by Dana Jefferson, an NYC-based motion designer, art director and a digital illustrator, specializing in comic style athlete portraits and sneaker sketches. She joined the Creative Shop at Facebook and Instagram and currently supports their global small business team with design and motion strategy, after previously working with MTV's Brand Creative Group.

A total of 200 individually-numbered posters will be sold for \$25 at the Jets Flagship Store at MetLife Stadium and all proceeds will benefit The Jets Foundation.



















## **COMMUNITY NOTES**

#### JETS HOST HOLIDAY SHOPPING SPREE AT DICK'S SPORTING GOODS

In an effort to strengthen community bonds, the New York Jets will host a holiday shopping spree at Dick's Sporting Goods in East Hanover, NJ on Tuesday, December 17th at 7:00 p.m. Jets players and NYPD officers from the 75th Precinct in Brooklyn, NY, will shop with 25 students from Brooklyn Community Services Jets Academy. Each student will receive a \$250 gift card, provided by the New York Jets to shop for the holidays. The 25 students are receiving the opportunity to participate in the event for their performance at Jets Academy.

WHAT: New York Jets & Dick's Sporting Goods Holiday

Shopping Spree

WHO: Jets players Josh Adams, Robby Anderson, Dan

Brown, Tom Compton, Matthias Farley, Nate Hairston, Bennett Jackson, Bronson Kaufusi, Corbin Kaufusi, Jimmy Murray, Brent Qvale and Demaryius

Thomas

NYPD Officers from the 75th Precinct in Brooklyn,

NY

25 Brooklyn Community Services Jets Academy

Students

WHEN: December 17, 2019

**TIME:** 7:00 p.m.

WHERE: Dick's Sporting Goods at the Hanover Commons

**Shopping Center** 

240 NJ-10

East Hanover, NJ 07936

**RSVP:** Media interested in covering the event must email

newyorkjets-mediarelations@jets.nfl.com.

#### *50/50 RAFFLE*

Presented by Florida Tech

**THIS WEEK:** The Jets 50/50 Raffle presented by Florida Tech will benefit the **Jets Foundation.** Tickets can be purchased at MetLife Stadium through the end of the third quarter from 50/50 Raffle staff members wearing neon green shirts or from kiosks throughout the building.



#### **COACH OF THE YEAR**

of Tilden Educational Campus in

Brooklyn, NY the recipient of the New York Jets High School
Coach of the Year award presented by Gatorade. Through
Gatorade's partnership, the monetary award to benefit the
school's football program has doubled to \$4,000. Coach
Warren will receive a Gatorade kit, containing a cooler, fuel
bars, Gatorade powder mix, squeeze bottles and much more.
Along with this award, Tilden Educational Campus receives
an automatic bid to compete in the 2020 New York Jets 7on7
Tournament. In addition, he is invited to watch the Jets take
on the Pittsburgh Steelers on December 22nd, from a luxury
suite at MetLife Stadium, where he will be presented with a
certificate and an award ball.



In its 24th year, the Coach of the Year award is given to a coach in the Tri-state area who serves the best interests of the game through the teaching of sound football fundamentals, the motivation of young players to achieve

and the promotion of youth football by way of dedication to their community, their school and their student-athletes.

Additionally, the Jets have nominated **Coach Warren** for the Don Shula NFL High School Coach of the Year award. Don Shula NFL High School Coach of the Year nominees demonstrate a commitment to the health and safety of their players as well as the exemplary characteristics of Coach Don Shula. As the Jets nominee, **Coach Warren** will be invited to the 2020 Pro Bowl in Orlando, FL, where the winner will be announced.

Coach Warren played quarterback and wide receiver while in college at Indiana State University. He began coaching in 2003 at Pebblebrook High School in Mableton, GA as an assistant. In 2009, Warren became the head coach at Franklin K. Lane High School in Brooklyn, NY. During his time at Franklin K. Lane, Coach Warren won the 2012 PSAL City Championships. In 2019, Coach Warren was named head football coach of Tilden Educational Campus. In addition to his coaching duties, Warren serves as a career and technical education teacher at Transit Tech High School in Brooklyn, NY.



Coach of the Year:
Nga Warren - Tilden Educational Campus in Brooklyn, NY.

# **COMMUNITY NOTES**



#### **UPSTANDER OF THE WEEK**

The New York Jets, STOMP Out Bullying and Bethpage Federal Credit Union have named **Sarah A**. of Monmouth Junction School in Monmouth Junction, NJ, this week's Jets Upstander of the Week.




For each of the 16 weeks during the season, the Jets have asked schools to submit a photo and description of a student that is an Upstander.

"Sarah always has everyone's best interest in mind and is a kind friend to everyone,"

said educator, Lynne Scaglia. "She has stood up for two students in her class most recently that were being hurt by their peers."

Through the organization's collaboration with STOMP Out Bullying, along with support from Bethpage Federal Credit Union, the Jets have provided educator prevention toolkits to over 1,500 schools in the tri-state area at no cost, conducted an annual Jets Tackle Bullying Symposium, created awareness through a robust PSA campaign and annually host an antibullying awareness day at MetLife Stadium on game day. To help the Jets tackle bullying please go to <a href="https://www.nyjets.com/community/tackle-bullying">www.nyjets.com/community/tackle-bullying</a>.



Week 16 Upstander of the Week:

Sarah A. - Monmouth Junction School in Monmouth Junction, NJ.

# TONY RICHARDSON BULLYING PREVENTION SCHOOL VISIT

The New York Jets and STOMP Out Bullying, through the Jets Tackle Bullying program presented by Bethpage Federal Credit Union, will honor M.S. 256 – Lafayette Academy in Manhattan, NY for their commitment to preventing bullying. Jets Legend **Tony Richardson** will visit M.S. 256 – Lafayette Academy with a fun and informative presentation for students. This recognition is a result of Lafayette Academy's educators' dedication in completing the New York City Department of Education's Building Respect: RFA Conversation Skills online training simulations.

In 2018, the Jets along with STOMP Out Bullying and the New York City Department of Education announced details of an online training simulation for all New York City public school educators during Respect for All (RFA) Week. The Jets contributed \$200,000 to create Building Respect: RFA Conversation Skills online training simulations that are designed to enable New York City school communities to identify and address best practices in creating bias and bullying-free environments. Throughout the school year, New York City Department of Education schools, educators and administrators are incentived to complete the simulation. P.S. 256 – Lafayette Academy had the highest completion percentage for May.

WHAT: Jets, STOMP Out Bullying and Bethpage Federal

Credit Union to honor M.S. 256 - Lafayette Academy

for Commitment to Bullying Prevention

**WHO:** Jets Legend Tony Richardson

Jazz Jenkins, STOMP Out Bullying Youth Leader

Robert Suarez, Bethpage Federal Credit Union, AVP

Community Development

Students & Educators from M.S. 256 - Lafayette

Academy

WHEN: Thursday, December 19, 2019

**TIME:** 10:45 a.m.

WHERE: M.S. 256 - Lafayette Academy, 154 W 93rd St, New

York, NY 10025

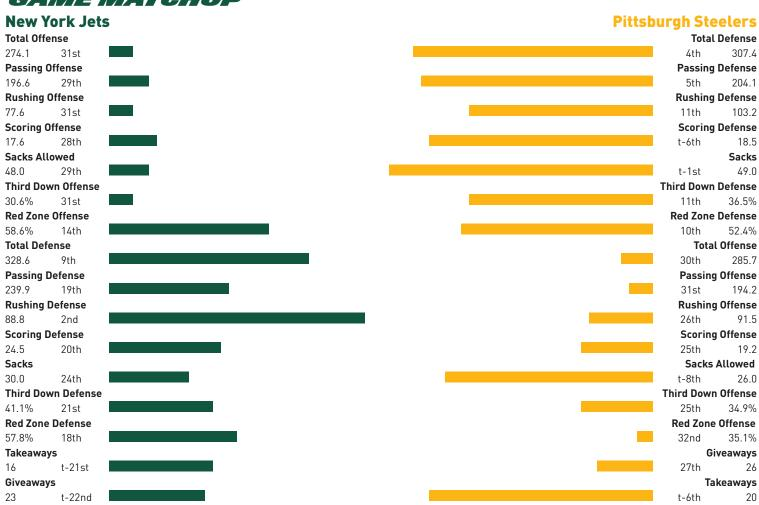
**RSVP:** Media interested in covering the event must email

newyorkjets-mediarelations@jets.nfl.com



## **GAME PREVIEW**

#### **GAME MATCHUP**



#### STATISTICAL LEADERS

Category	Jets	No.	Category	Steelers	No.
Completion Percentage	S. Darnold	61.7%	Completion Percentage	D. Hodges	67.8%
Passing Yards	S. Darnold	2,642	Passing Yards	M. Rudolph	1,636
Passer Rating	S. Darnold	84.3	Passer Rating	D. Hodges	82.7
Rushing Yards	L. Bell	676	Rushing Yards	J. Conner	432
Rushing Touchdowns	L. Bell	3	Rushing Touchdowns	J. Conner	4
Receptions	J. Crowder	66	Receptions	D. Johnson	47
Receiving Yards	R. Anderson	729	Receiving Yards	J. Washington	694
Receiving Touchdowns	J. Crowder • R. Griffin	5	Receiving Touchdowns	D. Johnson	4
Yards From Scrimmage	L. Bell	1,080	Yards From Scrimmage	J. Washington	694
First Downs	L. Bell	47	First Downs	J. Conner	38
Tackles	J. Adams	77	Tackles	T. Edmunds	94
Sacks	J. Jenkins	7.0	Sacks	T. Watt	13.0
Interceptions	N. Hewitt	2	Interceptions	M. Fitzpatrick	5
Forced Fumbles	J. Adams	2	Forced Fumbles	T. Watt	6
Special Teams Tackles	D. Brown	11	Special Teams Tackles	T. Matakevich	14
Punt Return Average	B. Berrios	11.1	Punt Return Average	D. Johnson	12.3
Kick Return Average	V. Smith	31.4	Kick Return Average	K. Whyte	19.4
Scoring • Non-Kicking	R. Griffin	32	Scoring • Non-Kicking	J. Conner	42
Scoring	S. Ficken	63	Scoring	C. Boswell	107

# **MATCHUP HISTORY**





<b>OVERALL:</b> 5-18 (0-2 F	ostseason)			<b>HOME:</b> 4-10				<b>AWAY:</b> 1-8 (0-2 F	Postseason)		
11/08/70	at Pittsburgh	L	17-21	12/10/89	PITTSBURGH	L	0-13	12/19/10	at Pittsburgh	W	22-17
10/21/73	at Pittsburgh	L	14-26	11/25/90	PITTSBURGH	L	7-24	01/23/11	at Pittsburgh	L	19-24
11/30/75	PITTSBURGH	L	7-20	09/13/92	at Pittsburgh	L	10-27		(AFC Champion	ship Gam	e)
11/27/77	PITTSBURGH	L	20-23	10/08/00	PITTSBURGH	L	3-20	09/16/12	at Pittsburgh	L	10-27
10/01/78	PITTSBURGH	L	17-28	12/09/01	at Pittsburgh	L	7-18	10/13/13	PITTSBURGH	L	6-19
09/20/81	at Pittsburgh	L	10-38	12/14/03	PITTSBURGH	W	6-0	11/09/14	PITTSBURGH	W	20-13
12/10/83	PITTSBURGH	L	7-34	12/12/04	at Pittsburgh	L	6-17	10/09/16	at Pittsburgh	L	13-31
09/06/84	PITTSBURGH	L	17-23	01/15/05	at Pittsburgh	L	17-20 (OT)		-		
12/13/86	PITTSBURGH	L	24-45		(AFC Divisional	Playoff)					
10/30/88	PITTSBURGH	W	24-20	11/18/07	PITTSBURGH	W	19-16				

SINGI F-GAME RECORDS	I ONGEST PLAYS

2/2

10/09/16

SINGLE-GAR	ME RECO	PRDS		LONGEST PLAYS
PASSING YARDS				LONGEST PASSING PLAY
Player  1. Ryan Fitzpatrick  2. Mark Sanchez <sup>POST</sup>	Cmp/Att 25/38 20/33	<b>Yds</b> 255 233	<b>Date</b> 10/09/16 01/23/11	Player Yds Date 1. Michael Vick to T.J. Graham 67t 11/09/14 2. Kellen Clemens to Laveranues Coles 56 11/18/07
PASSING TOUCHDOWNS	-	200	01/20/11	LONGEST RUSHING PLAY
Player  1t. Mark Sanchez <sup>POST</sup> Michael Vick		<b>TDs</b> 2 2	<b>Date</b> 01/23/11 11/09/14	Player         Yds         Date           1. Curtis Martin         56         12/14/03           2. Matt Forté         28         10/09/16
RUSHING YARDS				THE LAST TIME
Player  1. Curtis Martin  2. Freeman McNeil	Att 30 23	<b>Yds</b> 174 137	<b>Date</b> 12/14/03 12/13/86	300-YARD PASSER By JETS: Never By OPP: 380 (34-47   4 TD   0 INT), Ben Roethlisberger, 10/09/16
RUSHING TOUCHDOWNS Player	•	TDs	Date	100+ QUARTERBACK RATING
1t. Seven Tied, Most Recer Mark Sanchez	ntly	1	12/19/10	<b>By JETS:</b> 102.2 (20-33   2 TD   0 INT), Mark Sanchez <sup>POST</sup> , 01/23/11 <b>By OPP:</b> 124.4 (34-47   4 TD   0 INT), Ben Roethlisberger, 10/09/16
RECEPTIONS				(min. 20 attempts)
Player  1t. Four Tied, Most Recent Brandon Marshall	tly	Rec 8	<b>Date</b> 10/09/16	<b>100-YARD RUSHER By JETS:</b> 117 (30 att.   0 TD), Thomas Jones, 11/18/07 <b>By OPP:</b> 121 (27 att.   1 TD), Rashard Mendenhall <sup>POST</sup> , 01/23/11
RECEIVING YARDS				100-YARD RECEIVER
Player  1. Lam Jones	<b>Rec</b> 7	<b>Yds</b> 146	<b>Date</b> 12/10/83	By JETS:       114 (8 rec.   1 TD), Brandon Marshall, 10/09/16         By OPP:       139 (6 rec.   2 TD), Sammie Coates, 10/09/16
2. Brandon Marshall	8	114	10/09/16	MULTI-TOUCHDOWN PERFORMANCE
RECEIVING TOUCHDOWN Player	NS	TDs	Date	By JETS: Never By OPP: 2 (2 rec. TDs), Sammie Coates, 10/09/16
1t. 20 Tied, Most Recently				SPECIAL TEAMS RETURN TOUCHDOWNS
Brandon Marshall		1	10/09/16	<b>By JETS:</b> 97-yard kickoff return, Brad Smith, 12/19/10
MOST FIELD GOALS				By OPP: Never
Player  1. Mike Nugent 2. Seven Tied, Most Recer	ntly	<b>FG</b> 4/4	<b>Date</b> 11/18/07	P <sup>OST</sup> Postseason

Nick Folk



## PROBABLE STARTERS

#### OFFENSE

#### *KEY RESERVES*

#### **ROBBY ANDERSON** 4th Season WR 11

Registered the second-longest offensive play in franchise history with a 92-yard touchdown catch and run vs. DAL (10/13). Became the fifth player in the league since 1970 to reach 3,000+ career receiving yards in his first four seasons after going undrafted.

#### **KELVIN BEACHUM** LT 8th Season

Team captain who has started 44 games at left tackle since joining the Jets (2017). Helped protect Sam Darnold at WAS (11/17), as the QB threw four touchdown passes, a new career high.

#### LG **ALEX LEWIS** 4th Season

Acquired via trade during training camp, has started at left guard since Week Five. Part of an offensive line that helped pave the way for the consecutive 400-vard efforts at WAS (11/17) and vs. OAK (11/24).

#### **JONOTTHAN HARRISON** C 3rd Season

Veteran center who joined the Jets as a free agent in 2017. Has played in 82 career games, including 39 starts. Has appeared in all 14 games this season (eight starts). Helped protect QB Sam Darnold vs. OAK (11/24), who recorded 315 passing yards.

#### TOM COMPTON RG 7th Season

Veteran offensive lineman who joined the Jets this year. Has played in 99 career games, including 35 starts. Has appeared in all 14 games this season, including starting in the win vs. OAK (11/24) when the offense produced a season high 401 total yards.

#### RT CHUMA EDOGA Rookie

Third-round selection who started every game from Week Five to 12, splitting his starts between right and left tackle. Helped protect Sam Darnold, who returned after missing three games and threw for 338 yards vs. DAL (10/13). Missed the last three weeks due to an injury.

#### TE **DANIEL BROWN** 5th Season

Has totaled four receptions for 40 yards and one touchdown after appearing in all 14 games this season.

#### WR **JAMISON CROWDER** 82 5th Season

Has registered 707 receiving yards on a team-high 66 receptions. Only the second player to produce 75+ receiving yards and a receiving TD in three consecutive games (Week 9-11) this season.

#### **DEMARYIUS THOMAS** 10th Season

Recorded first touchdown as a Jet vs. MIA (12/8). The four-time Pro Bowler ranks third in receiving yards (9,763) and third in receiving touchdowns (63) among active wide receivers in the league. Missed last week at BLT (12/12) due to an injury.

#### SAM DARNOLD 2nd Season

Since Week 10, the team captain ranks in the top 10 across the league in passing yards (1,565), passing touchdowns (11) and QB rating (96.1). Has thrown multiple touchdowns in four of the last five games.

#### RB 26 LE'VEON BELL 6th Season

Became the fastest player (63 career games) to reach 8,000 yards from scrimmage when he surpassed the total in his first play as a Jet. Has averaged 121.0 yards per game played in his career, the third best in NFL history among all players with at least 50 games played. Rushed for a season-high 87 yards last week at BLT (12/12).

#### **TY MONTGOMERY WR/RB 88** 5th Season

Unrestricted free agent signing who has seen action at both running back and wide receiver in his career. Has averaged 4.63 yards per carry since entering the league (2015).

#### RB **BILAL POWELL** 9th Season

The team's longest-tenured player. Moved into eighth place on the franchise's all-time rushing list vs. MIA (12/8). Among all the rushers in the franchise's top 10 all-time rushing list, his 4.33 yards per carry rank second. Missed last week at BLT (12/12) due to an injury.

#### **BRANDON SHELL**

Has started nine of 13 games this season at right tackle, playing left tackle following an injury to Kelvin Beachum vs. DAL (10/13). For his career, has seen action in 47 games (38 starts). Replaced an injured Chuma Edoga in the victory vs. OAK (11/24).

#### SPECIALISTS

#### LACHLAN EDWARDS 4th Season

Set single-season franchise records in net punting average in each of the last two seasons (40.5 and 40.8), opening the 2019 season vs. BUF (9/8) by matching his single-game best with five punts inside the 20-yard line, including one downed at the two-yard line which led to a safety on the ensuing play. Has registered 104 punts inside the 20 since entering the league, tied for the seventh most among all NFL punters.

#### K SAM FICKEN 1st Season

Connected on a 44-yard walkoff field goal vs. MIA (12/8), winning the game 22-21. At home vs. NYG (11/10), converted a 53-yard field goal, marking the longest of his career.

#### LS THOMAS HENNESSY 3rd Season

Appeared in all 46 games since joining the team via trade (2017). Helped Jason Myers convert 91% of his field goal attempts en route to Myers' Pro Bowl season (2018) and helped Lachlan Edwards establish a franchise record in net punting average for the second straight season. Tied for fifth on the team in special teams tackles this season with six.

## PROBABLE STARTERS



#### DEFENSE

#### DL 96 HENRY ANDERSON 5th Season CB 31

Has started every game since Week Nine at MIA (11/3) after missing three games due to injury. Recorded his first sack of the season at WAS (11/17) and his eighth QB hit this season vs. OAK (11/24).

#### DL 99 STEVE McLENDON 10th Season

Veteran leader, two-time team captain and the team's most experienced defensive player, who signed a contract extension prior to the Week Six game vs. DAL (10/13) has started every game this season. Recovered a fumble to end the opening drive vs. BUF (9/8) and has totaled the third most sacks on the team (2.5).

#### DL 95 QUINNEN WILLIAMS Rookie

Entered the league as the third-overall pick by the Jets in the 2019 NFL Draft. Has recorded 28 tackles, 1.5 sacks, seven tackles for loss, a pass defensed, five quarterback hits and a fumble recovery in 11 games (six starts) this season. Missed last week at BLT (12/12) due to an injury.

#### OLB 48 JORDAN JENKINS 4th Season

Registered 2.0 sacks in the win vs. MIA (12/8) to become the team leader this season with 7.0 total sacks. Since entering the league in 2016, is one of just 11 players with at least 10.0 sacks, five forced fumbles and five fumble recoveries.

#### ILB 58 JAMES BURGESS 4th Season

Started the last seven games after being elevated from the practice squad. Second on the team in total tackles (70), including five for loss, a half sack and a safety at MIA (11/3).

#### ILB 46 NEVILLE HEWITT 5th Season

Has totaled 64 tackles this season, third on team, including a career best 16 at PHI (10/6). Registered an interception vs. BUF (9/8), sacks vs. CLV (9/16) and at NE (9/22). Recorded his second interception of the season at WAS (11/17).

#### OLB 51 BRANDON COPELAND 5th Season

Has played both inside and outside linebacker this season, registering 37 tackles, 1.5 sacks and three tackles for loss in the last nine games, including a career best nine tackles at MIA (11/3).

#### CB 27 DARRYL ROBERTS 5th Season

Leads the team in passes defensed (eight) and ranks fourth on the team in tackles (62). Recorded the third interception of his career vs. CLV (9/16).

#### CB 21 NATE HAIRSTON 3rd Season

Acquired via trade before the start of the regular season. Has seen action in 10 games this season including six starts. Recorded his second career interception vs. MIA (12/8).

#### S 33 JAMAL ADAMS 3rd Season

The 2018 Curtis Martin Team MVP and Pro Bowl selection leads the team with 77 tackles this season. Scored his first career touchdown on a 61-yard interception return at NE [9/22]. Has recorded 6.5 sacks, including becoming one of just eight defensive backs in league history with a 3.0 sack performance (at WAS 11/17). Missed the last two weeks due to an injury (vs. MIA, 12/8 and at BLT, 12/12).

#### S 20 MARCUS MAYE 3rd Season

Has started all 36 games he's appeared in, including all 14 this season. Has posted 53 tackles and four passes defensed in 2019.

#### KEY RESERVES

#### CB 31 BLESS AUSTIN Rookie

Drafted by the Jets in the sixth round of the 2019 NFL Draft. Was activated from reserve/NFl vs. NYG (11/10) and has started every game since Week 11 at WAS (11/17). Has 20 tackles and five passes defensed in five games.

#### LB 93 TARELL BASHAM 3rd Season

Joined the team as a waiver claim last season (2018). Has appeared in all 14 games (two starts) and posted 34 tackles, including seven for loss, 2.0 sacks and six quarterback hits this season. Recorded his first career punt block at BLT (12/12), which was returned for a touchdown by B.J. Bello.

#### DL 94 FOLORUNSO FATUKASI 2nd Season

Drafted in the sixth round of the 2018 NFL Draft. Through his 12 appearances this season, has produced 29 tackles, 11 tackles for loss, four quarterback hits and one pass defensed.

#### DL 23 ARTHUR MAULET 3rd Season

In his first year as a Jet, has totaled 24 tackles in 10 games, including three tackles for loss vs. OAK (11/24). Missed the last two weeks (vs. MIA, 12/8 and at BLT, 12/12) due to an injury.

#### DL 98 KYLE PHILLIPS Rookie

Entered the league as an undrafted rookie free agent (2019). Leads the team with 15 tackles for loss (according to coaches stats). According to Radar360, ranks tied for sixth among all rookies in tackles for loss with six.

#### CB 34 BRIAN POOLE 4th Season

Free agent signing this offseason, who is one of just five defensive backs with 25+ passes defensed, 12+ quarterback hits and 12+ tackles for loss since 2016 (according to Radar360). Has scored twice on defense this year, first a safety vs. BUF (9/8) and later on his first career pick-six vs. OAK (11/24). Missed last week at BLT (12/12) due to an injury.

#### RETURNERS

#### KR 17 VYNCINT SMITH 2nd Season

Joined the Jets from the HST practice squad prior to Week Four. In his Jets debut at PHI (10/6), scored on a 19-yard run, which was the first rushing touchdown by a Jets wide receiver since 2014. At MIA (11/3), Smith returned a kickoff for 78 yards, a career long and the longest return by a Jet this season.

#### PR 10 BRAXTON BERRIOS 2nd Season

Waiver claim at final cutdowns who made his NFL debut vs. BUF (9/8) after missing his rookie season with an injury. Ranks first in the league among qualified punt returners with an average of 11.1 yards this season including a season-long 26-yard return vs. OAK (11/24). On offense, reeled in a 69-yard reception vs. OAK (11/24), which set up a one-yard touchdown the following play.



## BY THE NUMBERS

3.34

Ranked first in the league in yards allowed per carry, the Jets defense has allowed an average of just 3.34 yards this season.

4

After recording a 61-yard interception return at NE (9/22), safety **Jamal Adams** scored his second touchdown of the season vs. NYG (11/10) when he strip sacked Daniel Jones. The team captain is the fourth player in franchise history to register a fumble recovery touchdown and an interception return touchdown in the same season.

5

Cornerback **Brian Poole** is one of only five defensive backs in the league with 25+ passes defensed, 12+ tackles for loss and 12+ quarterback hits since 2016.

6

The Jets defense held MIA to no touchdowns on six red zone possessions in Week 14, becoming only the fourth team in the NFL since 2000 to hold an opponent without a touchdown in at least six red zone opportunities.

10

For the month of November, team captain and quarterback **Sam Darnold** ranked in the top 10 league wide in completion percentage (66.4%), passing yards per game (274.5), yards per attempt (8.6) and passer rating (107.5) while throwing eight touchdowns and running for two others.

11

Since entering the league in 2016, linebacker **Jordan Jenkins** is one of just 11 players in the league with at least 10.0 sacks, five forced fumbles and five fumble recoveries.

11.1

Wide receiver and punt returner **Braxton Berrios** leads the league in average punt return yards with 11.1 yards among qualified punt returners. **Berrios** has totaled 211 yards on 19 punt returns this season.

**15** 

Undrafted rookie defensive lineman **Kyle Phillips** leads the team with 15 tackles for loss this season (according to coaches stats). Additionally, **Phillips** is one of just eight rookies (according to Radar360) in the league with at least six tackles for loss in 2019.

**27.3**%

The Jets defense has surrendered three fourth down conversions on 11 opposing attempts this season. Their 27,3% conversion percentage allowed is tied for the fourth lowest in the league.

21

The Jets defense surrendered its first rushing touchdown in the second quarter at CIN (12/1) after not allowing a rushing touchdown since Week Seven, equivalent to 21 quarters, the longest streak in the NFL this season.

23

During Week 10, the Jets held NYG (11/10) to 23 yards rushing on 17 carries (1.4 yard average). The 23 yards allowed are the fewest given up by the Jets since giving up a franchise-record low of 11 yards rushing at BLT (10/23/2016).

33

This season, the Jets have scored 33 points on their opening drives, with all six scores (four touchdowns and two field goals) coming between Week Eight-13. Their six-consecutive weeks scoring on an opening drive matches the franchise record set in 2008.

43

The Jets have scored 43 non-offensive points this season (five touchdowns and two safeties), the second most non-offensive points scored in the eague.

44

Kicker **Sam Ficken** coverted a walk-off, game-winning 44-yard field goal vs. MIA (12/8), which marks the 23rd walk-off field goal and the longest in franchise history.

**75+** 

Wide receiver **Jamison Crowder** is only the second player in the league this season to total 75+ receiving yards and one touchdown in three consecutive games and is just the 10th player in franchise history to do so.

92

Wide receiver **Robby Anderson** scored on a 92-yard catch and run vs. DAL (10/13), the second-longest offensive play in franchise history and the longest at home.

102

Defensive linemen Folorunso Fatukasi, Steve McLendon, Kyle Phillips, and Nathan Shepherd have each registered at least four tackles for loss (according to Radar360) this season as part of a defense that leads the league with 102 opposing rush attempts stopped for no gain or negative yardage (excluding kneeldowns).

104

Punter **Lachlan Edwards** has placed 104 punts inside the 20-yard line, which ranks tied for seventh in the league since 2016. In each of his four NFL seasons, **Edwards** has registered at least 20 punts inside the 20-yard line.

169

The Jets have scored 169 points over their last six contests, the seventh most in the NFL since Week Nine.

**700** 

After registering his 700th career reception vs. NE (10/21), wide receiver **Demaryius Thomas** now ranks 46th all-time in total receptions. **Thomas** has totaled 9,763 receiving yards and 63 touchdowns in his career.

2013

Last week at BLT (12/12), linebacker Tarell Basham blocked a punt, which was returned for a 14-yard touchdown by linebacker B.J. Bello, marking the first blocked punt returned for a touchdown by a Jet since 2013.

2014

Cornerback **Brian Poole** registered a two-yard tackle for loss resulting in a safety vs. BUF (9/8), marking the first Jets safety since 2014 (at MIN, 12/07/14). Linebacker **James Burgess** later registered a safety at MIA (11/3), marking only the third season in Jets history with at least two safeties.

3,009

Wide receiver **Robby Anderson** finished with 66 receiving yards last week at BLT (12/12), making him the fifth undrafted player since 1970 to reach 3,000 receiving yards in his first four seasons.

3,645

Running back **Bilal Powell** has rushed for 3,645 yards as a Jet and moved into eighth place on the franchise's all-time rushing list following a three-yard carry vs. MIA (12/8).

# STAFF BIOS





## JOE DOUGLAS

# MECHANICSVILLE, VA | RICHMOND

#### GENERAL MANAGER

**JOE DOUGLAS** was named general manager of the New York Jets by Christopher Johnson on June 7, 2019. In introducing him, Johnson stated that Douglas is, "The right person, at the right time," for the franchise, someone who shared Johnson's vision not just for the team, but the entire organization.

In his 20th season in the league, Douglas has put in the work and paid his dues, working as both a pro and college scout in Baltimore, Chicago and Philadelphia, and helping shape three different Super Bowl championship rosters.

"My first steps and priorities here are simply to engage and connect with the entire organization," Douglas said during his press conference. "Adam Gase and I share a vision of building a team and I look forward to partnering with him and getting this program to a place where we are consistently competing for championships each and every year.

"To Jets nation, you are getting a general manager that is a relentless worker, someone that understands a winning culture, someone that is going to strive to put a product on the field each Sunday that competes for greatness and that I hope will make you proud."

Before joining the Jets, Douglas spent the previous three seasons as the vice president of player personnel with the Eagles. In Philadelphia, he was a key component in acquiring many of the players that helped win Super Bowl LII, including the game's MVP, quarterback Nick Foles.

Using every avenue to help improve the team, Douglas was part of a front office that acquired the players who scored all but two of the team's postseason touchdowns, including four of the five touchdowns in the Super Bowl. A trio of 2017 unrestricted free agent signings - LeGarrette Blount, Foles and Alshon Jeffery - as well as a pair of street free agents - Patrick Robinson and Torrey Smith - all contributed scores on the team's title run. The Eagles' leading receiver in the Super Bowl, running back Corey Clement, was signed as an undrafted free agent, while the team's leading rusher in the game, running back Jay Ajayi, joined the club as a midseason trade.

Prior to joining the Eagles, Douglas spent a season as the director of college scouting for Chicago (2015), first working with Gase, the then offensive coordinator for the Bears.

Entering the NFL as a player personnel assistant (2000) the year Baltimore won Super Bowl XXXV, Douglas ascended within the Ravens organization, holding various posts in the organization's scouting department, serving as a national scout (2012-15), Southeast area scout (2009-11), East Coast area scout (2008) and Northeast area scout (2003-07), helping add a number of prominent players via the draft, including the Super Bowl XLVII MVP, quarterback Joe Flacco, as well as a number of Pro Bowl players – Ben Grubbs, C.J. Mosley, Justin Tucker and Marshal Yanda.

An All-Atlantic 10 selection, Douglas started 45 consecutive games at tackle for the University of Richmond. Following his collegiate playing career, he transitioned into a volunteer assistant coach role with the Spiders in 1999.

As an offensive and defensive lineman at Lee-Davis (VA) HS, Douglas was recognized as a two-time all-state honoree.

He and his wife, Shannon, have two daughters, Addison and Leighton, and a son, Thomas.

FLIGHT PATH	
New York Jets	2019-Present
General Manager	2019-Present
Philadelphia Eagles	2016-18
Vice President of Player Personnel	
Chicago Bears	2015
Director of College Scouting	
Baltimore Ravens	2000-14
National Scout	
Southeast Area Scout	2009-11
East Coast Area Scout	2008
Northeast Area Scout	2003-07
Player Personnel Assistant	2000-02
University of Richmond	1999
Volunteer Assistant Coach	1999

### **PLAYING CAREER**

University of Richmond (Tackle)

1995-98



# HYMIE ELHAI

# EXPERIENCE 20

#### PRESIDENT

**HYMIE ELHAI** is in his 20th year with the Jets and first as team president. Beginning with the Jets in 2000 as an intern, Elhai most recently served as the club's senior vice president, business affairs and general counsel where he was responsible for all legal aspects of the team, including sponsorship, licensing, event, digital media, production and broadcasting agreements, and all employment related matters.

"I am honored to be given this opportunity and thankful to The Johnson Family for entrusting me with the responsibility and all that comes along with it," said Elhai. "I have a deep appreciation and respect for this franchise, what it means to our fans, the communities we serve, as well as our business partners."

In his current role, Elhai will report directly to Chairman & CEO Christopher Johnson and oversee all team business operations, while working closely with both General Manager Joe Douglas and Head Coach Adam Gase to integrate football and business operations.

"For over 20 years Hymie has developed a deep level of respect from both sides of the building," said Johnson.

"Over that time, he has grown to be an invaluable and trusted confidant for many, including, in recent years, myself. Specifically, I witnessed first-hand, his leadership, communication and organizational acumen during our recent head coach and general manager searches. I expect Hymie to be a key unifier, working alongside Adam and Joe, for our organization moving forward."

For the past couple of seasons, Elhai has also provided counsel and guidance to football administration on all planning initiatives.

A Sports Business Journal Forty Under 40 honoree in 2016, Elhai is a graduate of Rutgers Law School and The Johns Hopkins University, where he played football and baseball. Elhai resides in Hoboken, NJ.



# ADAM GASE



#### HEAD GOACH

**ADAM GASE** was named the head coach of the New York Jets by Chairman & CEO Christopher Johnson on January 11, 2019. For Gase, he becomes the 17th full-time coach in franchise history.

Under Gase, starting quarterbacks have produced 38 games with a 100+ passer rating, a number that would tie him for 10th among all NFL franchises since 2013 – higher than the total of all three franchises he's worked with in that span. Additionally, every quarterback (Peyton Manning, Jay Cutler, Ryan Tannehill, Matt Moore and Brock Osweiler) who has started at least two games for him has produced a 100+ passer rating performance. Since 2013 (his first season calling plays), nine different running backs have produced 100-yard games under Gase, while in his three seasons as Miami's head coach, the Dolphins ground game averaged 4.36 yards per carry, the 10th best average in the league, and Miami running backs accounted for a 4.49 average, the third best in the league. Additionally, Dolphins running backs have 33 carries of 20+ yards in that span, tied for the fourth most in the league.

Beginning with his first season in Denver (2009), he has coached 16 different players to the Pro Bowl, including 12 offensive players — multiple players at offensive line, wide receiver and running back.

Prior to his appointment as Jets head coach, Gase spent 16 seasons as a coach in the NFL, the last six calling plays for three different franchises, including record-setting offensive output as the offensive coordinator of the Denver Broncos (2013), his first season calling plays in the NFL. In his last position, Gase spent three seasons (2016-18) as the head coach for the Miami Dolphins, where he compiled a 23-25 record and led the franchise to a postseason berth in his first season.

As the Dolphins head coach, he posted a 20-6 record in onescore games (+/- eight points), a .769 winning percentage, the best among any team in the league. Buoyed by the fact that his team registered the sixth most touchdowns in the fourth quarter of close games (+/- seven points), Gase also saw his quarterbacks post the 10th highest passer rating in those scenarios.

🕋 YPSILANTI, MI 🏻 🎏 MICHIGAN STATE

In his first season under Gase's leadership (2016), Tannehill posted the most efficient season of his NFL career, completing 67.1% of his passes for a 7.7 yards per attempt average and a 93.5 passer rating, all career highs, while also leading the league with a red zone passer rating of 119.7 as the Dolphins broke an eight-year playoff drought.

Before his time in South Florida, Gase spent a season as the offensive coordinator with the Chicago Bears (2015), improving the team's rushing yardage ranking from No. 27 the season before to No. 11. Under his tutelage, Cutler finished the season with the highest passer rating (92.3) of his career, threw seven fewer interceptions than the previous season, and posted a single-season-best 2.3 percent interception rate.

Prior to Chicago, Gase served on the Broncos staff in a variety of roles, including offensive coordinator (2013-14), quarterbacks coach (2011-12) and wide receivers coach (2009-10) as Denver won four AFC West titles, three playoff games and an AFC Championship.

In two seasons as the offensive coordinator (2013-14), Gase oversaw a record-setting offense that produced over 430 yards per game, including 315.8 yards per game passing and 34 points per game, all the best in the league over that span. In 2013, they set NFL single-season records for most points scored (606) and most passing yards (5,444), while five different players (three wide receivers, a tight end and a running back) all scored 10+touchdowns.

Additionally, Manning established single-season NFL records in passing yards (5,477) and passing touchdowns (55), earning NFL Most Valuable Player honors for his efforts. In three seasons under Gase (2012-14), Manning posted a 131-to-35 touchdown to interception ratio, completing 67.7% of his passes for a passer rating of 107.8.

## **ADAM GASE**



In his first season as the team's quarterbacks coach (2011), Gase oversaw quarterbacks Kyle Orton and Tim Tebow, as the latter helped guide the team to a division title and a postseason berth. Under Gase, Tebow ran for 660 yards and six touchdowns, at the time, the ninth-highest rushing total by a quarterback since the merger.

He initially served on Denver's staff as the team's wide receivers coach (2009-10). In those years, he coached a pair of Pro Bowlers, first wide receiver Brandon Marshall (2009), who produced 101 receptions for 1,120 yards and 10 touchdowns, and then wide receiver Brandon Lloyd (2010), who led the league with 1,448 yards on 77 receptions (18.8 average).

Before joining the Broncos staff, Gase spent one season with San Francisco as an offensive assistant under Offensive Coordinator Mike Martz, assisting an offense that saw running back Frank Gore produce over 1,000 yards rushing.

Gase entered the NFL ranks with the Detroit Lions in 2003, serving as scouting/coaching assistant for three seasons under Steve Mariucci before becoming an offensive quality control coach in 2006 and the quarterbacks coach in 2007 under Rod Marinelli. In his season as quarterbacks coach, Jon Kitna posted 4,068 passing yards, the second-highest total of his 14-year career, finishing sixth in the league in passing yards.

#### FLIGHT PATH

New York Jets 2019-Present
Head Coach 2019-Present
Miami Dolphins 2016-18

Miami Dolphins2016-18Head Coach2016-18

Chicago Bears 2015
Offensive Coordinator 2015

Denver Broncos2009-14Offensive Coordinator2013-14Quarterbacks2011-12

Quarterbacks2011-12Wide Receivers2009-10San Francisco 49ers2008

Offensive Assistant 2008

Detroit Lions 2003-07

Auarterbacks 2007 Offensive Quality Control 2006 Scouting/Coaching Assistant 2003-05

Scouting/Coaching Assistant 2003-05

Louisiana State University 2000-02

Recruiting Assistant 2001-02

Gase began his coaching career as a defensive graduate assistant at LSU in 2000. He spent the following two seasons on the recruiting staff for Head Coach Nick Saban, winning a Southeastern Conference championship in 2001 and helping recruit a group of players that won the BCS National Championship in 2003.

Gase attended Michigan State University from 1996-99 earning a bachelor's degree. He and his wife, Jennifer, have a daughter, McKenzie, and two sons, A.J. and Wyatt.





## **COACHING CAPSULES**



## **FRANK BUSH**

ASSISTANT HEAD COACH DEFENSE / INSIDE LINEBACKERS

- In his first season with the Jets and 28th year coaching in the NFI
- Last season with MIA, coached a pair of linebackers to 100+ tackle seasons, one of just seven combos to reach the milestone.
- Earned two Super Bowl rings (XXXII and XXXIII) while serving several different coaching roles with DEN.
- Selected in the fifth round of the 1985 NFL Draft and went on to earn All-Rookie honors before injuries ended his playing career the following season.



## SHAWN JEFFERSON

ASSISTANT HEAD COACH OFFENSE / WIDE RECEIVERS

- In his first season with the Jets and 15th year coaching in the NFL.
- During his three seasons in MIA, the wide receivers averaged
  the fifth-best yards after catch numbers in the league (4.9) as
  well as tied for sixth most touchdowns. The position group also
  accounted for 70.8% of the team's receptions which was the
  league's second highest over that span.
- Coached Calvin Johnson as the receiver set an NFL singleseason record with 1,964 yards receiving.
- Played in the NFL for 13 seasons after entering the league as a ninth-round selection in 1991.



## **BRANT BOYER**

#### **SPECIAL TEAMS COORDINATOR**

- In his fourth season as Jets special teams coordinator and eighth year coaching in the NFL.
- In his three seasons with the Jets, he has transformed a unit that in 2015 placed in the bottom 10 in special teams' rankings to the number one unit in the league in 2018 according to FootballOutsiders.com.
- The Jets special teams group finished in the top-five leaguewide in kickoff return average, punt return average and field goal percentage last season.
- Played in the NFL for 10 seasons after entering the league as a sixth-round draft pick in 1994.



## **DOWELL LOGGAINS**

**OFFENSIVE COORDINATOR / QUARTERBACKS** 

- In his first season with the Jets and 15th year coaching in the NFI
- Oversaw a MIA offense that ranked ninth in the NFL by averaging 4.68 yards per rush, while also ranking second in the league with 14 passing touchdowns of 20+ yards.
- With CHI, helped Jay Cutler to a career season as the quarterback posted then single-season bests in completion percentage, passer rating and yards per attempt.



## **GREGG WILLIAMS**

**DEFENSIVE COORDINATOR** 

- In his first season with the Jets and 29th year coaching in the NFL. Has served as a head coach for three seasons and a defensive coordinator for 17.
- His defenses have finished in the top five in total defense five times, including the top defense in the NFL in 2000, as well as two Super Bowl defenses (XXXIV and XLIV).
- Has helped 15 different defensive players earn trips to the Pro Bowl, 11 of whom made their first trip under him, including Aaron Donald, Myles Garrett and Sean Taylor.



## **ANDRE CARTER**

DEFENSIVE LINE

- In his first season with the Jets and third year coaching in the NFL.
- In his two seasons in MIA, the defensive line produced 140 quarterback hits, the seventh-best total in the NFL, including seasons of 10 or more by four different players.
- The seventh-overall selection in the 2001 NFL Draft, he spent 13 seasons in the NFL and was named to the 2011 Pro Bowl.

# **COACHING CAPSULES**





## **JIM BOB COOTER**

#### **RUNNING BACKS**

- In his first season with the Jets and 11th year coaching in the NFI
- While an offensive coordinator for DET (2015-18), his offense ranked in the top four league-wide in both receptions and receiving yards.
- First worked with Gase as an offensive assistant in DEN (2013). That season, the offense ranked first in the NFL in multiple categories, including total yards per game (465.3), total touchdowns (76) and points per game (37.9), and set an NFL single-season record with 606 points scored.



## **JOHN DUNN**

#### **TIGHT ENDS**

- In his first season with the Jets and third year coaching in the NFI.
- Returned to the NFL after spending the 2018 as the offensive coordinator at UConn as the offense produced two 1,000-yard rushers and the team saw a running back gain 1,000+ yards for the first time since 2011.
- Spent two seasons in CHI (2016-2017) as a football assistant and then offensive assistant working with the wide receivers and quarterbacks, as well as installing the offensive line protections.



## FRANK POLLACK

#### **OFFENSIVE LINE**

- In his first season with the Jets and 13th year coaching in the NFL.
- Spent one season with CIN as the offensive line finished in the top third of the league in sacks allowed while producing 4.69 yards per carry, the eight-best average in the league.
- In five seasons with DAL, developed an offensive line regarded as one of the league's best, helping pave the way for two different league-leading rushers, DeMarco Murray (2014) and Ezekiel Elliot (2016), and averaged 4.73 yards per carry in those seasons, the best in the league. Additionally, the pass protection allowed the sixth-fewest sacks in that span.
- A sixth-round selection in the 1990 draft, he played for eight seasons including Super Bowl XXIX with SF.



## **JOE VITT**

#### SENIOR DEFENSIVE ASSISTANT / OUTSIDE LINEBACKERS

- In his first season with the Jets and 40th year coaching in the NFL, including two separate stints as an interim head coach.
- Spent 11 seasons with NO where he coached six different linebackers with 90-tackle seasons.
- Also served on staffs in SL, KC, GB, PHI, SEA and BAL.
- Was a part of the 1976 Towson State University football team that went undefeated.



### **DENNARD WILSON**

PASSING GAME COORDINATOR / DEFENSIVE BACKS

- In his third season with the Jets and 12th year coaching in the NFL.
- Coached Jamal Adams to a Pro Bowl season and Curtis Martin Team Most Valuable Player honors from his teammates as he finished in the top three among all safeties in multiple defensive categories.
- His first season with the Jets, helped integrate the Jets firstand second-round draft picks at safety, Adams and Marcus Maye, as they became the first pair of rookie safeties in league history to start all 16 games.
- Oversaw an SL passing defense that improved from 23rd in 2015 to ninth overall in 2016.



## **DEREK FRAZIER**

#### **ASSISTANT OFFENSIVE LINE**

- In his first season with the Jets, and first in the NFL following a 20-year college coaching career.
- Coached at Central Michigan (2015-18), Colorado State (2012-14), Fresno State (2003-04, 2006-11), Northern Arizona (2005), Adams State (2001) and Nichols College.
- Has tutored Ty Sambrailo (Colorado State, 2012-14), Weston Richburg (Colorado State, 2012-13) and seven-time Pro Bowler Logan Mankins (Fresno State, 2003-04), all of whom were drafted in the second round or higher.



## **COACHING CAPSULES**



#### JEFF HAMMERSCHMIDT

#### **ASSISTANT SPECIAL TEAMS**

- Returns for his fourth season with the Jets following a 24-year college coaching career.
- In his three seasons with the Jets, the special teams unit has posted top 10 rankings in both kickoff return average (23.3) and field goal percentage (87.6%).
- In 2018, Lachlan Edwards, posted a franchise record in net punting average (40.8), the second-consecutive season he has done so.



## **ERIC SANDERS**

#### **DEFENSIVE ASSISTANT**

- In his first season with the Jets and ninth year coaching in the NFL.
- In CLV as a defensive quality control coach, helped Denzel Ward earn a Pro Bowl selection as a rookie, while fourth-round pick Joe Schobert, earned Pro Bowl honors in his second season after finishing in the top five in the NFL in tackles.
- Began NFL career with OAK where he was a quality control coach on offense (2010-11) and defense (2012-14), helping Zach Miller earn his first Pro Bowl selection.



## **STEVE JACKSON**

#### **ASSISTANT DEFENSIVE BACKS**

- Returns for his second season with the Jets and 16th year coaching in the NFL.
- Helped Jamal Adams to a Pro Bowl season as he finished in the top three among league safeties in tackles, tackles for loss, sacks, quarterback hits, passes defensed, forced fumbles and fumble recoveries.
- Spent time coaching with TEN (2016-2017), DET (2013), WAS (2004-11) and BUF (2001-03).
- Entering the league as a third-round selection in the 1991 NFL Draft, he spent his entire nine-year playing career with the Houston Oilers /Tennessee Titans organization, amassing career totals of 14 interceptions and nine sacks, and ending his playing career in Super Bowl XXXIV.



## **MACK BROWN**

#### **DEFENSIVE ASSISTANT**

- In the first season with the Jets and his first position in the NFL after an eight-year college coaching career.
- Spent the last three seasons as the offensive coordinator and quarterbacks coach at Missouri State, after spending time at the University of Missouri as a recruiting assistant before adding the role of offensive quality control and graduate assistant.



## **BO HARDEGREE**

#### **OFFENSIVE ASSISTANT**

- In his first season with the Jets and sixth year coaching in the NEI
- Spent three seasons in MIA as the quarterbacks coach, as Ryan Tannehill completed 65.9 percent of his passes, the ninth best among qualified quarterbacks in that span.
- Served on multiple staffs with Adam Gase including MIA (2016-18), CHI (2015) and DEN (2014).



## **HINES WARD**

#### **OFFENSIVE ASSISTANT**

- In his first season with the Jets after initially joining the staff as part of the NFL Bill Walsh Diversity Coaching Fellowship program.
- Served as the player relations executive for the Alliance of America Football after working as a coaching intern for PIT (2017)
- A former Pro Bowl wide receiver, he spent 14 years with PIT, finishing as the team's all-time leading receiver with over 12,000 yards.



## **TODD WASHINGTON**

#### **OFFENSIVE ASSISTANT**

- In his first season with the Jets and seventh year coaching in the NFL.
- Part of the BLT Super Bowl XLVII-winning coaching staff that finished with the six-most rushing touchdowns in the league.
- Over his six seasons in BLT, three different offensive linemen were selected to the Pro Bowl.
- An eight-year NFL veteran, he entered the league as a fourthround selection (1998) and was a member of the Super Bowl XXXVII-winning team.



## **BLAKE WILLIAMS**

#### **DEFENSIVE ASSISTANT**

- In his first season with the Jets and 10th year coaching in the NFL.
- Served as the interim defensive coordinator in CLV last season.
- With CLV in 2017, coached Joe Schobert to a Pro Bowl season as he tied for first in the league for total tackles with 144.
- Was an offensive assistant with NO for their Super Bowl XLIV win.

# STATS PACK





Won 5 • Lost 9

# **SEASON STATISTICS**

N.Hewitt 2.0, B.Copeland 1.5, Q.Williams 1.5, F.Luvu 1.0, H.Anderson 1.0, J.Willis 1.0, J.Burgess 0.5, B.Kaufusi 0.5, B.Cashman 0.5, K.Phillips 0.5 **Team: 30.0, Opponents: 48.0** 

									N.Hewitt 2.0, B.C								
Date	٧	V/L		Sc	ore		0	pponent	J.Burgess 0.5, B.I	Kaufusi	0.5, B.Cas	shman 0.5	, K.Phillips (	0.5 <b>Team: 3</b>	0.0, Opp	onents	s: 48.0
9/8/2019		L		16	- 17		Bι	ıffalo Bills	Rushing			No.	Yds	Avg	Lo	na	TD
9/16/2019		L		3	- 23		Clevelar	nd Browns	L.Bell			204	676	3.3		19	3
9/22/2019		L		14	- 30	at Ne	w Englan	nd Patriots	B.Powell			51	199	3.9		17	0
10/6/2019		L		6	- 31		-	hia Eagles	T.Montgomery			30	96	3.2		15	0
10/13/2019		W		24	- 22		Dallas	s Cowboys	S.Darnold			26	61	2.3		24	2
10/21/2019		L		0	- 33	Ne		nd Patriots	V.Smith			2	32	16.0		24 19t	1
10/27/2019		L			- 29			le Jaguars									
11/3/2019		L			- 26			i Dolphins	J.Adams			8	12	1.5		10	0
11/10/2019		W			- 27			ork Giants	R.Anderson			1	4	4.0		4	0
11/17/2019		W			- 17	at \//		Redskins	J.Crowder			1	4	4.0		4	0
11/24/2019		W			4 - 3	at w		nd Raiders	T.Wesco			1	2	2.0		2	0
						-4			Team			324	1086	3.4		24	6
12/1/2019		L W			- 22	aı		ti Bengals	Opponents			372	1243	3.3		66	12
12/8/2019					- 21			i Dolphins	Receiving			No.	Yds	Avg	Lo	na	TD
12/12/2019		L			- 42	а		re Ravens	J.Crowder			66	707	10.7	LUI	41	5
			N	ew Yoı	rk Jets		0	pponent	L.Bell			57	404	7.1		23	1
Total First Downs					208			246									4
Total First Downs					221			269	R.Anderson			47	729	15.5		92t	
Rushing					49			66	D.Thomas			36	433	12.0		47	1
Passing					145			166	R.Griffin			34	320	9.4		45	5
Penalty					27			37	T.Montgomery			12	89	7.4		21	0
3rd Down: Made/Att					56/183			81/197	V.Smith			11	157	14.3		37	0
3rd Down Pct.					30.6%			41.1%	B.Powell			6	28	4.7		9	0
4th Down: Made/Att					6/18			3/11	B.Berrios			5	104	20.8		69	0
4th Down Pct.					33.3%			27.3%	D.Brown			4	40	10.0		20t	1
Possession Avg.					28:44			31:16	J.Bellamy			2	20	10.0		15	0
Total Net Yards					3838			4601	T.Wesco			1	15	15.0		15	0
Avg. Per Game					274.1			328.6	J.Smith			1	12	12.0		12	0
Total Plays					831			910	C.Herndon			1	7	7.0		7	0
Avg. Per Play					4.6			5.1	Q.Enunwa			1	-4	-4.0		8	0
Net Yards Rushing					1086			1243	Team			284	3061	10.8		92t	17
Avg. Per Game					77.6			88.8	Opponents			317	3551	11.2		89t	24
Total Rushes					324			372				NI -	W-I-				
Net Yards Passing					2752			3358	Interceptions			No.	Yds	Avg	LO	ng	TD
Avg. Per Game					196.6			239.9	N.Hewitt			2	13	6.5		9	0
Sacked/Yards Lost					48/309			30/193	J.Adams			1	61	61.0		61t	1
Gross Yards					3061			3551	C.Mosley			1	17	17.0		17t	1
Attempts/Completions					459/284			508/317	B.Poole			1	15	15.0		15t	1
Completion Pct.					61.9%			62.4%	D.Roberts			1	13	13.0		13	0
Had Intercepted					15			8	T.Johnson			1	3	3.0		3	0
Punts/Average					76/46.1			69/44.1	N.Hairston			1	0	0.0		0	0
Net Punting Avg.					41.8			39	N.Hairston <b>Team</b>			1 <b>8</b>	0 <b>122</b>	0.0 <b>15.3</b>		0 <b>61t</b>	
Net Punting Avg. Penalties/Yards					41.8 10/1062			39 98/828									0
Net Punting Avg. Penalties/Yards Fumbles/Ball Lost					41.8 10/1062 17/8			39 98/828 25/8	Team Opponents	No	Vda	8 15	122 230	15.3 15.3		61t 51t	0 <b>3</b> <b>1</b>
Net Punting Åvg. Penalties/Yards Fumbles/Ball Lost Touchdowns					41.8 10/1062 17/8 29			39 98/828 25/8 38	Team Opponents <b>Punting</b>	No.	Yds	8 15 <b>Avg</b>	122 230 <b>Net</b>	15.3 15.3 <b>TB</b>	In	61t 51t <b>Lg</b>	0 3 1
Net Punting Avg. Penalties/Yards Fumbles/Ball Lost Touchdowns Rushing					41.8 10/1062 17/8 29			39 98/828 25/8 38 12	Team Opponents Punting L.Edwards	76	3502	8 15 <b>Avg</b> 46.1	122 230 <b>Net</b> 41.8	15.3 15.3 TB	<b>In</b> 24	61t 51t Lg 63	0 3 1 <b>B</b>
Net Punting Ävg. Penalties/Yards Fumbles/Ball Lost Touchdowns Rushing Passing					41.8 10/1062 17/8 29 6 17			39 98/828 25/8 38 12 24	Team Opponents Punting L.Edwards Team	76 <b>76</b>	3502 <b>3502</b>	8 15 <b>Avg</b> 46.1 <b>46.1</b>	122 230 <b>Net</b> 41.8 41.8	15.3 15.3 <b>TB</b> 3 3	In 24 24	61t 51t <b>Lg</b> 63 63	0 3 1 <b>B</b> 0
Net Punting Avg. Penalties/Yards Fumbles/Ball Lost Touchdowns Rushing					41.8 10/1062 17/8 29			39 98/828 25/8 38 12	Team Opponents Punting L.Edwards	76	3502	8 15 <b>Avg</b> 46.1	122 230 <b>Net</b> 41.8 41.8	15.3 15.3 TB	<b>In</b> 24	61t 51t Lg 63	0 3 1 <b>B</b>
Net Punting Avg. Penalties/Yards Fumbles/Ball Lost Touchdowns Rushing Passing Returns	Q	1	Q2	11	41.8 10/1062 17/8 29 6 17	<b>Q4</b>	ОТ	39 98/828 25/8 38 12 24	Team Opponents Punting L.Edwards Team Opponents	76 <b>76</b>	3502 <b>3502</b> <b>3040</b>	8 15 <b>Avg</b> 46.1 46.1 44.1	122 230 <b>Net</b> 41.8 41.8 39.0	15.3 15.3 <b>TB</b> 3 3	In 24 24 35	61t 51t <b>Lg</b> 63 63 60	0 3 1 <b>B</b> 0 0
Net Punting Ävg. Penalties/Yards Fumbles/Ball Lost Touchdowns Rushing Passing Returns Score by Quarter				11	41.8 10/1062 17/8 29 6 17 6		<b>OT</b>	39 98/828 25/8 38 12 24 2	Team Opponents Punting L.Edwards Team Opponents Punt Returns	76 <b>76</b>	3502 <b>3502</b> <b>3040</b> Ret	8 15 <b>Avg</b> 46.1 46.1 <b>FC</b>	122 230 <b>Net</b> 41.8 41.8 39.0 <b>Yds</b>	15.3 15.3 <b>TB</b> 3 3 7 <b>Avg</b>	In 24 24 35	61t 51t Lg 63 63 60	0 3 1 <b>B</b> 0
Net Punting Avg. Penalties/Yards Fumbles/Ball Lost Touchdowns Rushing Passing Returns Score by Quarter Team	5	3	72	11	41.8 10/1062 17/8 29 6 17 6	71	0	39 98/828 25/8 38 12 24 2 Pts 247	Team Opponents  Punting L.Edwards Team Opponents  Punt Returns B.Berrios	76 <b>76</b>	3502 <b>3502</b> <b>3040</b> <b>Ret</b> 19	8 15 <b>Avg</b> 46.1 46.1 44.1 <b>FC</b> 23	122 230 Net 41.8 41.8 39.0 Yds 211	15.3 15.3 TB 3 7 Avg 11.1	In 24 24 35	61t 51t Lg 63 63 60 ong 26	0 3 1 <b>B</b> 0 0 1 <b>TD</b>
Net Punting Ävg. Penalties/Yards Fumbles/Ball Lost Touchdowns Rushing Passing Returns Score by Quarter Team Opponents	5 8	3 9	72 104	11	41.8 10/1062 17/8 29 6 17 6 03 51 70	71 80	0 0	39 98/828 25/8 38 12 24 2 Pts 247 343	Team Opponents  Punting L.Edwards Team Opponents  Punt Returns B.Berrios Team	76 <b>76</b>	3502 <b>3502</b> <b>3040</b> <b>Ret</b> 19	8 15 Avg 46.1 46.1 44.1 FC 23 23	122 230 Net 41.8 41.8 39.0 Yds 211 211	15.3 15.3 <b>TB</b> 3 3 7 <b>Avg</b> 11.1 11.1	In 24 24 35	61t 51t <b>Lg</b> 63 63 60 ong 26 26	0 3 1 <b>B</b> 0 0 1 <b>TD</b> 0
Net Punting Avg. Penalties/Yards Fumbles/Ball Lost Touchdowns Rushing Passing Returns Score by Quarter Team Opponents Scoring TD	5 8 <b>Ru</b>	3 9 <b>Pa</b>	72 104 <b>Rt</b>	11	41.8 10/1062 17/8 29 6 17 6 Q3 51 70	71 80 <b>2pt</b>	0 0 <b>Sfty</b>	39 98/828 25/8 38 12 24 2 Pts 247 343 Pts	Team Opponents  Punting L.Edwards Team Opponents  Punt Returns B.Berrios Team Opponents	76 <b>76</b> <b>69</b>	3502 <b>3502</b> <b>3040</b> <b>Ret</b> 19	8 15 Avg 46.1 46.1 44.1 FC 23 23 12	122 230 Net 41.8 41.8 39.0 Yds 211 211 265	15.3 15.3 TB 3 7 Avg 11.1 11.1 6.6	In 24 24 35 Lo	61t 51t Lg 63 63 60 ong 26 26 26	0 3 1 <b>B</b> 0 0 1 <b>TD</b> 0
Net Punting Avg. Penalties/Yards Fumbles/Ball Lost Touchdowns Rushing Passing Returns  Score by Quarter Team Opponents  Scoring S.Ficken 0	5 8 <b>Ru</b> 0	3 9 <b>Pa</b> 0	72 104 <b>Rt</b> 0	PAT 21/24	41.8 10/1062 17/8 29 6 17 6 Q3 51 70 FG 14/20	71 80 <b>2pt</b> 0	0 0 <b>Sfty</b> 0	39 98/828 25/8 38 12 24 2 Pts 247 343 Pts 63	Team Opponents  Punting L.Edwards Team Opponents  Punt Returns B.Berrios Team Opponents  Kickoff Return	76 <b>76</b> <b>69</b>	3502 <b>3502</b> <b>3040</b> <b>Ret</b> 19	8 15 Avg 46.1 46.1 44.1 FC 23 23 12 No.	122 230 Net 41.8 41.8 39.0 Yds 211 211 265 Yds	15.3 15.3 TB 3 3 7 Avg 11.1 11.1 6.6	In 24 24 35 Lo	61t 51t <b>Lg</b> 63 63 60 <b>Ong</b> 26 26 24	0 3 1 <b>B</b> 0 0 1 <b>TD</b> 0 0
Net Punting Avg. Penalties/Yards Fumbles/Ball Lost Touchdowns Rushing Passing Returns  Score by Quarter Team Opponents  Scoring S.Ficken 0 R.Griffin 5	5 8 <b>Ru</b> 0 0	3 9 <b>Pa</b> 0 5	72 104 <b>Rt</b> 0 0	PAT 21/24 0/0	41.8 10/1062 17/8 29 6 17 6 17 6 Q3 51 70 FG 14/20 0/0	71 80 <b>2pt</b> 0 1	0 0 <b>Sfty</b> 0 0	39 98/828 25/8 38 12 24 2 Pts 247 343 Pts 63 32	Team Opponents Punting L.Edwards Team Opponents Punt Returns B.Berrios Team Opponents Kickoff Return T.Montgomery	76 <b>76</b> <b>69</b>	3502 <b>3502</b> <b>3040</b> <b>Ret</b> 19	8 15 Avg 46.1 46.1 44.1 FC 23 23 12 No.	122 230 Net 41.8 41.8 39.0 Yds 211 211 265	15.3 15.3 TB 3 7 Avg 11.1 11.1 6.6	In 24 24 35 Lo	61t 51t <b>Lg</b> 63 63 60 <b>Ong</b> 26 26 24	0 3 1 <b>B</b> 0 0 1 <b>TD</b> 0
Net Punting Avg. Penalties/Yards Fumbles/Ball Lost Touchdowns Rushing Passing Returns  Score by Quarter Team Opponents  Scoring TD S.Ficken 0 R.Griffin 5 J.Crowder 5	5 8 <b>Ru</b> 0 0	3 9 <b>Pa</b> 0 5 5	72 104 <b>Rt</b> 0 0 0	PAT 21/24 0/0 0/0	41.8 10/1062 17/8 29 6 17 6 23 51 70 FG 14/20 0/0 0/0	71 80 <b>2pt</b> 0 1	0 0 <b>Sfty</b> 0 0	39 98/828 25/8 38 12 24 2 Pts 247 343 Pts 63 32 30	Team Opponents  Punting L.Edwards Team Opponents  Punt Returns B.Berrios Team Opponents  Kickoff Return	76 <b>76</b> <b>69</b>	3502 <b>3502</b> <b>3040</b> <b>Ret</b> 19	8 15 Avg 46.1 46.1 44.1 FC 23 23 12 No.	122 230 Net 41.8 41.8 39.0 Yds 211 211 265 Yds	15.3 15.3 TB 3 3 7 Avg 11.1 11.1 6.6	In 24 24 35 Lo	61t 51t <b>Lg</b> 63 63 60 <b>ong</b> 26 26 24	0 3 1 <b>B</b> 0 0 1 <b>TD</b> 0 0
Net Punting Avg. Penalties/Yards Fumbles/Ball Lost Touchdowns Rushing Passing Returns  Score by Quarter Team Opponents  Scoring TD S.Ficken 0 R.Griffin 5 J.Crowder 5 L.Bell 4	5 8 <b>Ru</b> 0 0 0 3	3 9 <b>Pa</b> 0 5 5	72 104 <b>Rt</b> 0 0 0	PAT 21/24 0/0 0/0 0/0	41.8 10/1062 17/8 29 6 17 6 03 51 70 FG 14/20 0/0 0/0	71 80 <b>2pt</b> 0 1 0	0 0 <b>Sfty</b> 0 0 0	39 98/828 25/8 38 12 24 2 Pts 247 343 Pts 63 32 30 26	Team Opponents Punting L.Edwards Team Opponents Punt Returns B.Berrios Team Opponents Kickoff Return T.Montgomery	76 <b>76</b> <b>69</b>	3502 <b>3502</b> <b>3040</b> <b>Ret</b> 19	8 15 Avg 46.1 46.1 44.1 FC 23 23 12 No.	122 230 Net 41.8 41.8 39.0 Yds 211 211 265 Yds 352	15.3 15.3 TB 3 3 7 Avg 11.1 11.1 6.6 Avg 20.7	In 24 24 35 Lo	61t 51t Lg 63 63 60 ong 26 26 24	0 3 1 <b>B</b> 0 0 0 1 <b>TD</b> 0 0 <b>TD</b> 0
Net Punting Avg. Penalties/Yards Fumbles/Ball Lost Touchdowns Rushing Passing Returns  Score by Quarter Team Opponents  Scoring S.Ficken 0 R.Griffin 5 J.Crowder L.Bell 4 R.Anderson 4	5 8 <b>Ru</b> 0 0 0 0 3 0	3 9 <b>Pa</b> 0 5 5	72 104 <b>Rt</b> 0 0 0 0	PAT 21/24 0/0 0/0 0/0 0/0 0/0	41.8 10/1062 17/8 29 6 17 6 17 6 Q3 51 70 FG 14/20 0/0 0/0 0/0	71 80 <b>2pt</b> 0 1 0 1	0 0 <b>Sfty</b> 0 0 0 0	39 98/828 25/8 38 12 24 2 Pts 247 343 Pts 63 32 30 26 26	Team Opponents  Punting L.Edwards Team Opponents  Punt Returns B.Berrios Team Opponents  Kickoff Return T.Montgomery V.Smith	76 <b>76</b> <b>69</b>	3502 <b>3502</b> <b>3040</b> <b>Ret</b> 19	8 15 Avg 46.1 46.1 44.1 FC 23 23 12 No.	122 230 Net 41.8 41.8 39.0 Yds 211 211 265 Yds 352 283	15.3 15.3 TB 3 3 7 Avg 11.1 16.6 Avg 20.7 31.4	In 24 24 35 Lo	61t 51t Lg 63 63 60 ong 26 26 24	0 3 1 B 0 0 1 TD 0 0 TD
Net Punting Avg. Penalties/Yards Fumbles/Ball Lost Touchdowns Rushing Passing Returns  Score by Quarter Team Opponents  Scoring TD S.Ficken 0 R.Griffin 5 J.Crowder 5 L.Bell 4 R.Anderson 4 J.Adams 2	5 8 <b>Ru</b> 0 0 0 0 3 0	3 9 <b>Pa</b> 0 5 5 1 4	72 104 <b>Rt</b> 0 0 0 0 0	PAT 21/24 0/0 0/0 0/0 0/0 0/0 0/0 0/0	41.8 10/1062 17/8 29 6 17 6 17 6 Q3 51 70 FG 14/20 0/0 0/0 0/0 0/0	71 80 <b>2pt</b> 0 1 0 1 1	0 0 <b>Sfty</b> 0 0 0 0	39 98/828 25/8 38 12 24 2 Pts 247 343 Pts 63 32 30 26 26 12	Team Opponents  Punting L.Edwards Team Opponents  Punt Returns B.Berrios Team Opponents  Kickoff Return T.Montgomery V.Smith T.Cannon	76 <b>76</b> <b>69</b>	3502 <b>3502</b> <b>3040</b> <b>Ret</b> 19	8 15 Avg 46.1 46.1 44.1 FC 23 23 12 No. 17 9 5	122 230 Net 41.8 41.8 39.0 Yds 211 211 265 Yds 352 283 96	15.3 15.3 TB 3 3 7 Avg 11.1 11.1 6.6 Avg 20.7 31.4 19.2 16.0	In 24 24 35 Lo	61t 51t Lg 63 60 0ng 26 26 24	0 3 1 8 0 0 1 TD 0 0 TD
Net Punting Avg. Penalties/Yards Fumbles/Ball Lost Touchdowns Rushing Passing Returns  Score by Quarter Team Opponents  Scoring TD S.Ficken 0 R.Griffin 5 J.Crowder 5 L.Bell 4 R.Anderson 4 J.Adams 2 S.Darnold 2	5 8 <b>Ru</b> 0 0 0 0 3 0 0 0 2	9 <b>Pa</b> 0 5 5 1 4 0 0	72 104 <b>Rt</b> 0 0 0 0 0 0	PAT 21/24 0/0 0/0 0/0 0/0 0/0 0/0 0/0 0/0	41.8 10/1062 17/8 29 6 17 6 03 51 70 FG 14/20 0/0 0/0 0/0 0/0	71 80 <b>2pt</b> 0 1 0 1 1 0	0 0 <b>Sfty</b> 0 0 0 0 0	39 98/828 25/8 38 12 24 2 Pts 247 343 Pts 63 32 30 26 26 12 12	Team Opponents  Punting L.Edwards Team Opponents  Punt Returns B.Berrios Team Opponents  Kickoff Return T.Montgomery V.Smith T.Cannon B.Berrios Team	76 <b>76</b> <b>69</b>	3502 <b>3502</b> <b>3040</b> <b>Ret</b> 19	8 15 Avg 46.1 46.1 44.1 FC 23 23 12 No. 17 9 5 3 34	122 230 Net 41.8 41.8 39.0 Yds 211 211 265 Yds 352 283 96 48 779	15.3 15.3 TB 3 3 7 Avg 11.1 11.1 6.6 Avg 20.7 31.4 19.2 16.0 22.9	In 24 24 35 Long 34 78 28 25 78	61t 51t Lg 63 60 0ng 26 26 24	0 3 1 8 0 0 1 TD 0 0 TD
Net Punting Avg. Penalties/Yards Fumbles/Ball Lost Touchdowns Rushing Passing Returns  Score by Quarter Team Opponents  Scoring TD S.Ficken 0 R.Griffin 5 J.Crowder 5 L.Bell 4 R.Anderson 4 J.Adams 2 S.Darnold 2 B.Poole 1	5 8 <b>Ru</b> 0 0 0 3 0 0 2	3 9 <b>Pa</b> 0 5 5 1 4 0 0	72 104 <b>Rt</b> 0 0 0 0 0 0 2 0	PAT 21/24 0/0 0/0 0/0 0/0 0/0 0/0 0/0 0/0 0/0 0/	41.8 10/1062 17/8 29 6 17 6 17 6 0 0 0/0 0/0 0/0 0/0 0/0 0/0	71 80 <b>2pt</b> 0 1 0 1 1 0 0 0	0 0 <b>Sfty</b> 0 0 0 0 0 0	39 98/828 25/8 38 12 24 2 Pts 247 343 Pts 63 32 30 26 26 26 12 12 8	Team Opponents  Punting L.Edwards Team Opponents  Punt Returns B.Berrios Team Opponents  Kickoff Return T.Montgomery V.Smith T.Cannon B.Berrios Team Opponents	76 <b>76</b> <b>69</b>	3502 <b>3502</b> <b>3040</b> <b>Ret</b> 19	8 15 Avg 46.1 46.1 44.1 FC 23 23 12 No. 17 9 5 3 34 27	122 230 Net 41.8 41.8 39.0 Yds 211 265 Yds 352 283 96 48 779 506	15.3 15.3 TB 3 3 7 Avg 11.1 11.1 6.6 Avg 20.7 31.4 19.2 16.0 22.9 18.7	In 24 24 35 Lo	61t 51t Lg 63 60 ong 26 26 24	0 3 1 B 0 0 1 TD 0 0 TD 0 0
Net Punting Avg. Penalties/Yards Fumbles/Ball Lost Touchdowns Rushing Passing Returns  Score by Quarter Team Opponents  Scoring TD S.Ficken 0 R.Griffin 5 J.Crowder 5 L.Bell 4 R.Anderson 4 J.Adams 2 S.Darnold 2 B.Poole 1 D. Thomas 1	5 8 <b>Ru</b> 0 0 0 3 0 0 2 0 0	9 <b>Pa</b> 0 5 5 1 4 0 0	72 104 <b>Rt</b> 0 0 0 0 0 2 0 1	PAT 21/24 0/0 0/0 0/0 0/0 0/0 0/0 0/0 0/0 0/0 0/	41.8 10/1062 17/8 29 6 17 6 17 6 003 51 70 FG 14/20 0/0 0/0 0/0 0/0 0/0 0/0	71 80 <b>2pt</b> 0 1 0 1 1 0 0 0	0 0 <b>Sfty</b> 0 0 0 0 0 0 0	39 98/828 25/8 38 12 24 2 Pts 247 343 Pts 63 32 30 26 26 12 12 8 6	Team Opponents  Punting L.Edwards Team Opponents  Punt Returns B.Berrios Team Opponents  Kickoff Return T.Montgomery V.Smith T.Cannon B.Berrios Team Opponents  Field Goals	76 <b>76</b> <b>69</b>	3502 <b>3502</b> <b>3040</b> <b>Ret</b> 19	8 15 Avg 46.1 46.1 44.1 FC 23 23 12 No. 17 9 5 3 34 27	122 230 Net 41.8 41.8 39.0 Yds 211 211 265 Yds 352 283 96 48 779 506	15.3 15.3 TB 3 3 7 Avg 11.1 11.1 6.6 Avg 20.7 31.4 19.2 16.0 22.9 18.7 30-39	In 24 24 35 Long 32 78 25 36 40-45	61t 51t Lg 63 60 ong 26 26 24	0 3 1 B 0 0 1 TD 0 0 0 TD 0 0 0 0 0 0 0 0 0 0 0 0 0 0
Net Punting Avg. Penalties/Yards Fumbles/Ball Lost Touchdowns Rushing Passing Returns  Score by Quarter Team Opponents  Scoring TD S.Ficken 0 R.Griffin 5 J.Crowder 5 L.Bell 4 R.Anderson 4 J.Adams 2 S.Darnold 2 B.Poole 1 D.Thomas 1 D.Brown 1	5 8 <b>Ru</b> 0 0 0 3 0 0 2 0 0	3 9 <b>Pa</b> 0 5 5 1 4 0 0	72 104 <b>Rt</b> 0 0 0 0 0 0 2 0 1 0	PAT 21/24 0/0 0/0 0/0 0/0 0/0 0/0 0/0 0/0 0/0 0/	41.8 10/1062 17/8 29 6 17 6 17 6 00 14/20 0/0 0/0 0/0 0/0 0/0 0/0 0/0 0/0	71 80 <b>2pt</b> 0 1 0 1 1 0 0 0 0	0 0 <b>Sfty</b> 0 0 0 0 0 0	39 98/828 25/8 38 12 24 2 Pts 247 343  Pts 63 32 30 26 26 12 12 8 6 6	Team Opponents  Punting L.Edwards Team Opponents  Punt Returns B.Berrios Team Opponents  Kickoff Return T.Montgomery V.Smith T.Cannon B.Berrios Team Opponents  Field Goals S.Ficken	76 <b>76</b> <b>69</b>	3502 <b>3502</b> <b>3040</b> <b>Ret</b> 19	8 15 Avg 46.1 46.1 44.1 FC 23 23 12 No. 17 9 5 3 34 27	122 230 Net 41.8 41.8 39.0 Yds 211 211 265 Yds 352 283 96 48 779 506 20-29 2/2	15.3 15.3 TB 3 7 Avg 11.1 11.1 6.6 Avg 20.7 31.4 19.2 16.0 22.9 18.7 30-39 5/5	In 24 24 35 Lo Company 24 25 78 30 40-45 5/9	61t 51t Lg 63 63 60 ong 26 26 24 4 8 8 8 8 9	0 3 1 <b>B</b> 0 0 1 <b>TD</b> 0 0 0 <b>TD</b> 0 0 0 0 0 0 0 0 0 0 0 0 0 0 0 0 0 0 0
Net Punting Avg. Penalties/Yards Fumbles/Ball Lost Touchdowns Rushing Passing Returns  Score by Quarter Team Opponents  Scoring TD S.Ficken 0 R.Griffin 5 J.Crowder 5 L.Bell 4 R.Anderson 4 R.Anderson 4 J.Adams 2 S.Darnold 2 B.Poole 1 D. Thomas 1 D.Brown 1 C.Mosley 1	5 8 <b>Ru</b> 0 0 0 3 0 0 2 0 0 0	3 9 <b>Pa</b> 0 5 5 1 4 0 0 0	72 104 <b>Rt</b> 0 0 0 0 0 2 0 1 0 0	PAT 21/24 0/0 0/0 0/0 0/0 0/0 0/0 0/0 0/0 0/0 0/	41.8 10/1062 17/8 29 6 17 6 03 51 70 FG 14/20 0/0 0/0 0/0 0/0 0/0 0/0 0/0 0/0 0/0	71 80 <b>2pt</b> 0 1 0 1 1 0 0 0 0 0 0 0 0 0 0 0 0 0 0	0 0 0 0 0 0 0 0 0 0 0	39 98/828 25/8 38 12 24 2 Pts 247 343  Pts 63 32 30 26 26 12 12 8 6 6 6	Team Opponents  Punting L.Edwards Team Opponents  Punt Returns B.Berrios Team Opponents  Kickoff Return T.Montgomery V.Smith T.Cannon B.Berrios Team Opponents  Field Goals S.Ficken K.Vedvik	76 <b>76</b> <b>69</b>	3502 <b>3502</b> <b>3040</b> <b>Ret</b> 19	8 15 Avg 46.1 46.1 44.1 FC 23 23 12 No. 17 9 5 3 34 27 1-19 0/0 0/0	122 230 Net 41.8 41.8 39.0 Yds 211 265 Yds 352 283 96 48 779 506 20-29 2/2 0/0	15.3 15.3 TB 3 3 7 Avg 11.1 16.6 Avg 20.7 31.4 19.2 16.0 22.9 18.7 30-39 5/5 0/0	In 24 24 35 Lo 25 25 25 25 6 / 0 / 0 / 0 / 0	61t 551t Lg 63 63 60 00 00 26 26 24 24 4 4 3 3 3 5 5 7 9 9 1	0 3 1 B 0 0 1 TD 0 0 0 0 0 0 0 0 0 0 0 0 0 0 0 0 0 0
Net Punting Avg. Penalties/Yards Fumbles/Ball Lost Touchdowns Rushing Passing Returns  Score by Quarter Team Opponents  Scoring TD S.Ficken 0 R.Griffin 5 J.Crowder 5 L.Bell 4 R.Anderson 4 J.Adams 2 S.Darnold 2 B.Poole 1 D. Thomas 1 D.Brown 1 C.Mosley 1 V.Smith 1	5 8 <b>Ru</b> 0 0 0 3 0 0 2 0 0 0 0	3 9 Pa 0 5 5 1 4 0 0 0 1 1 0 0 0	72 104 <b>Rt</b> 0 0 0 0 0 2 0 1 0 0	PAT 21/24 0/0 0/0 0/0 0/0 0/0 0/0 0/0 0/0 0/0 0/	41.8 10/1062 17/8 29 6 17 6 03 51 70 FG 14/20 0/0 0/0 0/0 0/0 0/0 0/0 0/0 0/0 0/0	71 80 <b>2pt</b> 0 1 0 1 0 0 0 0 0 0 0 0	0 0 0 0 0 0 0 0 0 0 0 0	39 98/828 25/8 38 12 24 2 Pts 247 343 Pts 63 32 30 26 26 12 12 12 8 6 6 6	Team Opponents  Punting L.Edwards Team Opponents  Punt Returns B.Berrios Team Opponents  Kickoff Return T.Montgomery V.Smith T.Cannon B.Berrios Team Opponents  Field Goals S.Ficken K.Vedvik Team	76 <b>76</b> <b>69</b>	3502 <b>3502</b> <b>3040</b> <b>Ret</b> 19	8 15 Avg 46.1 46.1 44.1 FC 23 12 No. 17 9 5 3 3 4 27 1-19 0/0 0/0 0/0	122 230 Net 41.8 41.8 39.0 Yds 211 265 Yds 352 283 96 48 779 506 20-29 2/2 0/0 2/2	15.3 15.3 TB 3 3 7 Avg 11.1 11.1 6.6 Avg 20.7 31.4 19.2 16.0 22.9 18.7 30-39 5/5 0/0 5/5	Long 24 24 35 Lo 26 27 28 29 40-49 5/10	61t 551t Lg 63 63 60 conng 26 26 224 24	0 3 1 B 0 0 1 TD 0 0 0 TD 0 0 0 0 5 0 0 0 0 0 0 0 0 0 0 0 0 0 0
Net Punting Avg. Penalties/Yards Fumbles/Ball Lost Touchdowns Rushing Passing Returns  Score by Quarter Team Opponents  Scoring TD S.Ficken 0 R.Griffin 55 J.Crowder 5 L.Bell 4 R.Anderson 4 J.Adams 2 S.Darnold 2 B.Poole 1 D. Thomas 1 D.Brown 1 C.Mosley 1 A.Maulet 1	5 8 <b>Ru</b> 0 0 0 3 0 0 2 0 0 0 0 0 1 0 0 0 0 0 0 0 0 0 0 0	3 9 Pa 0 5 5 1 4 0 0 0 1 1 0 0 0 0	72 104 <b>Rt</b> 0 0 0 0 0 2 0 1 0 0 1	PAT 21/24 0/0 0/0 0/0 0/0 0/0 0/0 0/0 0/0 0/0 0/	41.8 10/1062 17/8 29 6 17 6 03 51 70 FG 14/20 0/0 0/0 0/0 0/0 0/0 0/0 0/0 0/0 0/0	71 80 2pt 0 1 0 1 1 0 0 0 0 0 0	0 0 0 0 0 0 0 0 0 0 0 0 0	39 98/828 25/8 38 12 24 2 Pts 247 343 Pts 63 32 30 26 26 12 12 8 6 6 6 6	Team Opponents  Punting L.Edwards Team Opponents  Punt Returns B.Berrios Team Opponents  Kickoff Return T.Montgomery V.Smith T.Cannon B.Berrios Team Opponents  Field Goals S.Ficken K.Vedvik	76 <b>76</b> <b>69</b>	3502 <b>3502</b> <b>3040</b> <b>Ret</b> 19	8 15 Avg 46.1 46.1 44.1 FC 23 23 12 No. 17 9 5 3 34 27 1-19 0/0 0/0	122 230 Net 41.8 41.8 39.0 Yds 211 265 Yds 352 283 96 48 779 506 20-29 2/2 0/0	15.3 15.3 TB 3 3 7 Avg 11.1 16.6 Avg 20.7 31.4 19.2 16.0 22.9 18.7 30-39 5/5 0/0	In 24 24 35 Lo 25 25 25 25 6 / 0 / 0 / 0 / 0	61t 551t Lg 63 63 60 conng 26 26 224 24	0 3 1 B 0 0 1 TD 0 0 0 0 0 0 0 0 0 0 0 0 0 0 0 0 0 0
Net Punting Ävg. Penalties/Yards Fumbles/Ball Lost Touchdowns Rushing Passing Returns  Score by Quarter Team Opponents  Scoring TD S.Ficken 0 R.Griffin 5 J.Crowder 5 L.Bell 4 R.Anderson 4 J.Adams 2 S.Darnold 2 B.Poole 1 D. Thomas 1 D.Brown 1 C.Mosley 1 V.Smith 1 A.Maulet 1 J.Burgess 0	5 8 <b>Ru</b> 0 0 0 0 3 0 0 2 0 0 0 0 0 0 0 0 0 0 0 0	3 9 Pa 0 5 5 1 4 0 0 0 1 1 0 0 0 0 0 0	72 104 <b>Rt</b> 0 0 0 0 0 2 0 1 0 0 1 0 0	PAT 21/24 0/0 0/0 0/0 0/0 0/0 0/0 0/0 0/0 0/0 0/	41.8 10/1062 17/8 29 6 17 6 17 6  Q3 51 70  FG 14/20 0/0 0/0 0/0 0/0 0/0 0/0 0/0 0/0 0/0	71 80 2pt 0 1 0 1 1 0 0 0 0 0 0 0 0	0 0 0 0 0 0 0 0 0 0 0 0 0 0 0 0 0 0 0	39 98/828 25/8 38 12 24 2 Pts 247 343  Pts 63 32 30 26 26 12 12 8 6 6 6 6 6	Team Opponents  Punting L.Edwards Team Opponents  Punt Returns B.Berrios Team Opponents  Kickoff Return T.Montgomery V.Smith T.Cannon B.Berrios Team Opponents  Field Goals S.Ficken K.Vedvik Team Opponents	76 <b>76</b> <b>69</b> s	3502 3502 3040 Ret 19 19 40	8 15 Avg 46.1 46.1 44.1 FC 23 12 No. 17 9 5 3 34 27 1-19 0/0 0/0 0/0	122 230 Net 41.8 41.8 39.0 Yds 211 265 Yds 352 283 96 48 779 506 20-29 2/2 0/0 2/2 9/10	15.3 15.3 15.3 TB 3 7 Avg 11.1 11.1 6.6 Avg 20.7 31.4 19.2 16.0 22.9 18.7 30-39 5/5 0/0 5/5 5/6	Long 34 78 25 78 30 40-45 5/10 8/12	61t 55t Lg 63 63 60 Png 26 26 22 4 4 4 8 8 8 8 9 9 9 1 1 0 0 2 2 6 2 6 7 7 9 9 9 9 1 1 9 1 9 1 9 1 9 1 1 9 1 9	0 3 1 <b>B</b> 0 0 1 <b>TD</b> 0 0 0 0 0 0 0 0 50+ 2/4 0/0 2/4 3/3
Net Punting Avg. Penalties/Yards Fumbles/Ball Lost Touchdowns Rushing Passing Returns  Score by Quarter Team Opponents  Scoring TD S.Ficken 0 R.Griffin 5 J.Crowder 5 L.Bell 4 R.Anderson 4 R.Anderson 4 J.Adams 2 S.Darnold 2 B.Poole 1 D. Thomas 1 D. Brown 1 C.Mosley 1 V.Smith 1 A.Maulet 1 J.Burgess 0 Team 29	5 8 <b>Ru</b> 0 0 0 3 3 0 0 2 0 0 0 0 0 0 0 0 0 0 0 0	3 9 <b>Pa</b> 0 5 5 1 4 0 0 0 1 1 0 0	72 104 <b>Rt</b> 0 0 0 0 0 2 0 1 0 0 1 0 0 0 6	PAT 21/24 0/0 0/0 0/0 0/0 0/0 0/0 0/0 0/0 0/0 0/	41.8 10/1062 17/8 29 6 17 6 17 6  Q3 51 70  FG 14/20 0/0 0/0 0/0 0/0 0/0 0/0 0/0 0/0 0/0	71 80 2pt 0 1 0 1 1 0 0 0 0 0 0 0 0 0 0 0 0 0 0	0 0 0 5fty 0 0 0 0 0 0 0 0 0 0 0 0 0	39 98/828 25/8 38 12 24 2 Pts 247 343  Pts 63 32 30 26 26 12 12 8 6 6 6 6 6 2 247	Team Opponents  Punting L.Edwards Team Opponents  Punt Returns B.Berrios Team Opponents  Kickoff Return T.Montgomery V.Smith T.Cannon B.Berrios Team Opponents  Field Goals S.Ficken K.Vedvik Team Opponents  Fumbles Lost:	76 76 69 s	3502 3502 3040 Ret 19 19 40	8 15 Avg 46.1 46.1 44.1 FC 23 12 No. 17 9 5 3 34 27 1-19 0/0 0/0 0/0	122 230 Net 41.8 41.8 39.0 Yds 211 265 Yds 352 283 96 48 779 506 20-29 2/2 0/0 2/2 9/10	15.3 15.3 15.3 TB 3 7 Avg 11.1 11.1 6.6 Avg 20.7 31.4 19.2 16.0 22.9 18.7 30-39 5/5 0/0 5/5 5/6	Long 34 78 25 78 30 40-45 5/10 8/12	61t 55t Lg 63 63 60 Png 26 26 22 4 4 4 8 8 8 8 9 9 9 1 1 0 0 2 2 6 2 6 7 7 9 9 9 9 1 1 9 1 9 1 9 1 9 1 1 9 1 9	0 3 1 <b>B</b> 0 0 1 <b>TD</b> 0 0 0 0 0 0 0 0 50+ 2/4 0/0 2/4 3/3
Net Punting Ävg. Penalties/Yards Fumbles/Ball Lost Touchdowns Rushing Passing Returns  Score by Quarter Team Opponents  Scoring TD S.Ficken 0 R.Griffin 5 J.Crowder 5 L.Bell 4 R.Anderson 4 J.Adams 2 S.Darnold 2 B.Poole 1 D. Thomas 1 D.Brown 1 C.Mosley 1 V.Smith 1 A.Maulet 1 J.Burgess 0	5 8 <b>Ru</b> 0 0 0 0 3 0 0 2 0 0 0 0 0 0 0 0 0 0 0 0	3 9 Pa 0 5 5 1 4 0 0 0 1 1 0 0 0 0 0 0	72 104 <b>Rt</b> 0 0 0 0 0 2 0 1 0 0 1 0 0	PAT 21/24 0/0 0/0 0/0 0/0 0/0 0/0 0/0 0/0 0/0 0/	41.8 10/1062 17/8 29 6 17 6 17 6  Q3 51 70  FG 14/20 0/0 0/0 0/0 0/0 0/0 0/0 0/0 0/0 0/0	71 80 2pt 0 1 0 1 1 0 0 0 0 0 0 0 0	0 0 0 0 0 0 0 0 0 0 0 0 0 0 0 0 0 0 0	39 98/828 25/8 38 12 24 2 Pts 247 343  Pts 63 32 30 26 26 12 12 8 6 6 6 6 6	Team Opponents  Punting L.Edwards Team Opponents  Punt Returns B.Berrios Team Opponents  Kickoff Return T.Montgomery V.Smith T.Cannon B.Berrios Team Opponents  Field Goals S.Ficken K.Vedvik Team Opponents	76 76 69 s	3502 3502 3040 Ret 19 19 40	8 15 Avg 46.1 46.1 44.1 FC 23 12 No. 17 9 5 3 34 27 1-19 0/0 0/0 0/0	122 230 Net 41.8 41.8 39.0 Yds 211 265 Yds 352 283 96 48 779 506 20-29 2/2 0/0 2/2 9/10	15.3 15.3 15.3 TB 3 7 Avg 11.1 11.1 6.6 Avg 20.7 31.4 19.2 16.0 22.9 18.7 30-39 5/5 0/0 5/5 5/6	Long 34 78 25 78 30 40-45 5/10 8/12	61t 55t Lg 63 63 60 Png 26 26 22 4 4 4 8 8 8 8 9 9 9 1 1 0 0 2 2 6 2 6 7 7 9 9 9 9 1 1 9 1 9 1 9 1 9 1 1 9 1 9	0 3 1 <b>B</b> 0 0 1 <b>TD</b> 0 0 0 0 0 0 0 0 50+ 2/4 0/0 2/4 3/3
Net Punting Ävg. Penalties/Yards Fumbles/Ball Lost Touchdowns Rushing Passing Returns  Score by Quarter Team Opponents  Scoring TD S.Ficken 0 R.Griffin 5 J.Crowder 5 L.Bell 4 R.Anderson 4 J.Adams 2 S.Darnold 2 B.Poole 1 D. Thomas 1 D.Brown 1 C.Mosley 1 V.Smith 1 J.Burgess 0 Team 29 Opponents 38 2-Pt. Conversions:	5 8 <b>Ru</b> 0 0 0 0 3 3 0 0 2 0 0 0 0 0 0 0 0 0 0 0	3 9 <b>Pa</b> 0 5 5 1 4 0 0 0 1 1 0 0 0 7 24 /4, Opp	72 104 <b>Rt</b> 0 0 0 0 0 2 0 1 0 0 1 0 0 0 0 0 0 0 0 0	PAT 21/24 0/00 0/0 0/0 0/0 0/0 0/0 0/0 0/0 0/0 0	41.8 10/1062 17/8 29 6 17 6 17 6  Q3 51 70  FG 14/20 0/0 0/0 0/0 0/0 0/0 0/0 0/0 0/0 0/0	71 80 2pt 0 1 0 1 1 0 0 0 0 0 0 0 0 0 0 0 0 0 0	0 0 0 0 0 0 0 0 0 0 0 0 0 0 0 0 0 0 0	39 98/828 25/8 38 12 24 2 Pts 247 343  Pts 63 32 30 26 26 12 12 8 6 6 6 6 6 2 247 343	Team Opponents  Punting L.Edwards Team Opponents  Punt Returns B.Berrios Team Opponents  Kickoff Return T.Montgomery V.Smith T.Cannon B.Berrios Team Opponents  Field Goals S.Ficken K.Vedvik Team Opponents  Fumbles Lost: V.Smith 1 Total: Opponent Fum	76 76 69 s S. Darr 8 ble Re	3502 3502 3040 Ret 19 19 40	8 15 Avg 46.1 46.1 44.1 FC 23 12 No. 17 9 5 3 34 27 1-19 0/0 0/0 0/0 0/0	122 230 Net 41.8 41.8 39.0 Yds 211 265 Yds 352 283 96 48 779 506 20-29 2/2 0/0 2/2 9/10 sunwa 1, J.B	15.3 15.3 15.3 TB 3 7 Avg 11.1 11.1 6.6 Avg 20.7 31.4 19.2 16.0 22.9 18.7 30-39 5/5 0/0 5/5 5/6 curgess 1, L	In 24 24 35 Lo 25 25 78 30 40-45 5/10 8/13.Falk 1, E	61t 51t Lg 63 63 60 00 26 26 24 3 4 4 8 8 8 9 9 1 1 0 2 8 8 8 8 8 8 8 8 8 8 8 8 8	0 3 1 B 0 0 1 TD 0 0 0 0 0 0 0 50+ 2/4 0/0 2/4 3/3 ios 1,
Net Punting Avg. Penalties/Yards Fumbles/Ball Lost Touchdowns Rushing Passing Returns  Score by Quarter Team Opponents  Scoring TD S.Ficken 0 R.Griffin 5 L.Bell 4 R.Anderson 4 J.Adams 2 S.Darnold 2 B.Poole 1 D. Thomas 1 D.Brown 1 C.Mosley 1 V.Smith 1 J.Burgess 0 Team 29 Opponents 38 2-Pt. Conversions: Sacks: J. Jenkins 7.0,	5 8 <b>Ru</b> 0 0 0 0 3 3 0 0 2 0 0 0 0 0 0 0 0 0 0 0	Pa 0 5 5 5 1 4 4 0 0 0 0 1 1 1 0 0 0 1 7 24 //4, Oppn 6.5,	72 104 <b>Rt</b> 0 0 0 0 0 2 0 1 1 0 0 1 0 0 0 0 0 0 0 0	PAT 21/24 0/00 0/0 0/0 0/0 0/0 0/0 0/0 0/0 0/0 0	41.8 10/1062 17/8 29 6 17 6 03 51 70 FG 14/20 0/0 0/0 0/0 0/0 0/0 0/0 0/0 0/0 0/0	71 80 <b>2pt</b> 0 1 0 1 0 0 0 0 0 0 0 0 0 0 3 3	0 0 0 0 0 0 0 0 0 0 0 0 0 0 0 0 0 0 0	39 98/828 25/8 38 12 24 2 Pts 247 343  Pts 63 32 30 26 26 12 12 8 6 6 6 6 6 2 247 343	Team Opponents  Punting L.Edwards Team Opponents  Punt Returns B.Berrios Team Opponents  Kickoff Return T.Montgomery V.Smith T.Cannon B.Berrios Team Opponents  Field Goals S.Ficken K.Vedvik Team Opponents  Fumbles Lost: V.Smith 1 Total: Opponent Fum J.Adams 1, T.Can	76 76 69 s S. Darr 8 ble Re non 1, E	3502 3502 3040 Ret 19 19 40	8 15 Avg 46.1 46.1 44.1 FC 23 12 No. 17 9 5 3 34 27 1-19 0/0 0/0 0/0 0/0 0/0	122 230 Net 41.8 39.0 Yds 211 265 Yds 352 283 96 48 779 506 20-29 2/2 9/10 ounwa 1, J.B	15.3 15.3 15.3 TB 3 7 Avg 11.1 16.6 Avg 20.7 31.4 19.2 16.0 22.9 18.7 30-39 5/5 0/0 5/5 5/6 curgess 1, L	In 24 24 35 Lo 25 25 78 30 40-45 5/10/5/11.Falk 1, Eurgess 1	61t 51t Lg 63 63 60 Png 26 26 26 24 3 3 3 3 5 5 5 5 8 8 9 9 1 0 0 2 8 8 8 8 8 8 8 8 8 8 8 8 8 8 8 8 8	0 3 1 B 0 0 1 TD 0 0 0 TD 0 0 0 50+ 2/4 0/0 2/4 3/3 ios 1, ulet 1,
Net Punting Ävg. Penalties/Yards Fumbles/Ball Lost Touchdowns Rushing Passing Returns  Score by Quarter Team Opponents  Scoring TD S.Ficken 0 R.Griffin 5 J.Crowder 5 L.Bell 4 R.Anderson 4 R.Anderson 4 R.Anderson 1 D.Brown 1 D.Thomas 1 D.Brown 1 C.Mosley 1 V.Smith 1 A.Maulet 1 J.Burgess 0 Team 29 Opponents 38 2-Pt. Conversions: Sacks: J. Jenkins 7.0, Passing	5 8 <b>Ru</b> 0 0 0 0 3 3 0 0 2 0 0 0 0 0 0 0 0 0 0 0	Pa 0 5 5 5 1 4 0 0 0 0 1 1 1 0 0 0 0 17 24 1/4, Oppms 6.5, Att	72 104 <b>Rt</b> 0 0 0 0 0 2 0 1 1 0 0 1 0 0 0 0 0 0 0 0	PAT 21/24 0/0 0/0 0/0 0/0 0/0 0/0 0/0 0/0 0/0 0/	41.8 10/1062 17/8 29 6 17 6 03 51 70 FG 14/20 0/0 0/0 0/0 0/0 0/0 0/0 0/0 0/0 0/0	71 80 2pt 0 1 0 1 1 0 0 0 0 0 0 0 0 0 0 0 0 0 0	0 0 0 0 0 0 0 0 0 0 0 0 0 0 0 0 0 0 0	39 98/828 25/8 38 12 24 2 Pts 247 343  Pts 63 32 30 26 26 12 12 8 6 6 6 6 2 247 343	Team Opponents  Punting L.Edwards Team Opponents  Punt Returns B.Berrios Team Opponents  Kickoff Return T.Montgomery V.Smith T.Cannon B.Berrios Team Opponents  Field Goals S.Ficken K.Vedvik Team Opponents  Fumbles Lost: V.Smith 1 Total: Opponent Fum J.Adams 1, T.Cant TD TD%	76 76 69 s S. Darr 8 ble Re non 1, E	3502 3502 3040 Ret 19 19 40	8 15 Avg 46.1 46.1 44.1 FC 23 12 No. 17 9 5 3 34 27 1-19 0/0 0/0 0/0 0/0 0/0 0/0 0/0 0/0 0/0 0/	122 230 Net 41.8 39.0 Yds 211 265 Yds 352 283 96 48 779 506 20-29 2/2 9/10 2/2 9/10 unwa 1, J.B	15.3 15.3 15.3 TB 3 7 Avg 11.1 16.6 Avg 20.7 31.4 19.2 16.0 22.9 18.7 30-39 5/5 0/0 5/5 5/6 urgess 1, L	In 24 24 35 Long 34 78 28 25 78 30 40-45 5/ 10 8/ 11: Falk 1, I	61t Lg 63 63 60 00 00 26 26 22 24 33 33 35 55 55 55 57 99 10 00 20 20 20 20 20 20 20 20 2	0 3 1 B 0 0 1 TD 0 0 TD 0 0 0 TD 0 0 0 50+ 2/4 0/0 2/4 3/3 ios 1, utlet 1, Rating
Net Punting Avg. Penalties/Yards Fumbles/Ball Lost Touchdowns Rushing Passing Returns  Score by Quarter Team Opponents  Scoring TD S.Ficken 0 R.Griffin 5 J.Crowder 5 L.Betl 4 R.Anderson 4 J.Adams 2 S.Darnold 2 B.Poole 1 D.Thomas 1 D.Brown 1 C.Mosley 1 V.Smith 1 A.Maulet 1 J.Burgess 0 Team 29 Opponents 38 2-Pt. Conversions: Sacks: J. Jenkins 7.0, Passing S.Darnold	5 8 <b>Ru</b> 0 0 0 0 3 3 0 0 2 0 0 0 0 0 0 0 0 0 0 0	Pa 0 5 5 5 1 4 0 0 0 0 1 1 0 0 0 0 1 7 24 /4, Oppms 6.5, Att 379	72 104 <b>Rt</b> 0 0 0 0 0 2 0 1 1 0 0 1 0 0 0 0 0 0 0 0	PAT 21/24 0/0 0/0 0/0 0/0 0/0 0/0 0/0 0/0 0/0 0/	41.8 10/1062 17/8 29 6 17 6 03 51 70 FG 14/20 0/0 0/0 0/0 0/0 0/0 0/0 0/0 0/0 0/0	71 80 2pt 0 1 0 1 1 1 0 0 0 0 0 0 0 0 0 0 0 0 0	0 0 0 0 0 0 0 0 0 0 0 0 0 0 0 0 0 0 0	39 98/828 25/8 38 12 24 2 Pts 247 343  Pts 63 32 30 26 26 12 12 8 6 6 6 6 6 7 2 247 343	Team Opponents  Punting L.Edwards Team Opponents  Punt Returns B.Berrios Team Opponents  Kickoff Return T.Montgomery V.Smith T.Cannon B.Berrios Team Opponents  Field Goals S.Ficken K.Vedvik Team Opponents  Fumbles Lost: V.Smith 1 Total: Copponent Fum J.Adams 1, T.Can TD TD% 17 4.5%	76 76 69 s S. Darr 8 ble Re non 1, E	3502 3502 3040 Ret 19 19 40	8 15 Avg 46.1 46.1 44.1 FC 23 12 No. 17 9 5 3 44 27 1-19 0/ 0 0/ 0 0/ 0 0/ 0 0/ 0 0/ 0 0/ 0 0/	122 230 Net 41.8 41.8 39.0 Yds 211 211 265 Yds 352 283 96 48 779 506 20-29 2/2 9/10 2/2 9/10 aunwa 1, J.B	15.3 15.3 15.3 TB 3 7 Avg 11.1 16.6 Avg 20.7 31.4 19.2 16.0 22.9 18.7 30-39 5/5 0/0 5/5 5/6 curgess 1, L psley 1, J.Butale 8 Sack 29/	In 24 24 35 Long 34 78 28 25 78 30 40-45 5/10 8/1: Falk 1, L	61t Lg 63 63 60 00 00 26 26 24 1 1 1 1 1 1 1 1 1 1 1 1 1	0 3 1 B 0 0 1 TD 0 0 TD 0 0 0 TD 0 0 0 0 50+ 2/4 0/0 2/4 3/3 ios 1, ulet 1, tating 84.3
Net Punting Avg. Penalties/Yards Fumbles/Ball Lost Touchdowns Rushing Passing Returns  Score by Quarter Team Opponents  Scoring TD S.Ficken 0 R.Griffin 5 J.Crowder 5 L.Bell 4 R.Anderson 4 J.Adams 2 S.Darnold 2 B.Poole 1 D. Thomas 1 D.Brown 1 C.Mosley 1 V.Smith 1 A.Maulet 1 J.Burgess 0 Team 29 Opponents 38 2-Pt. Conversions: Sacks: J. Jenkins 7.0, Passing S.Darnold L.Falk	5 8 <b>Ru</b> 0 0 0 0 3 3 0 0 2 0 0 0 0 0 0 0 0 0 0 0	Pa 0 5 5 1 4 0 0 0 1 1 1 0 0 0 0 1 7 24 4 (/4, Oppmark) Att 379 73	72 104 <b>Rt</b> 0 0 0 0 0 2 0 1 1 0 0 1 0 0 0 0 0 0 0 0	PAT 21/24 0/0 0/0 0/0 0/0 0/0 0/0 0/0 0/0 0/0 0/	41.8 10/1062 17/8 29 6 17 6 03 51 70 FG 14/20 0/0 0/0 0/0 0/0 0/0 0/0 0/0 0/0 0/0	71 80  2pt 0 1 0 1 1 0 0 0 0 0 0 0 0 0 0 0 0 0 0	0 0 0 0 0 0 0 0 0 1 0 0 0 0 0 0 0 0 0 2 2 2	39 98/828 25/8 38 12 24 2 Pts 247 343  Pts 63 32 30 26 26 12 12 12 8 6 6 6 6 6 7 343	Team Opponents  Punting L.Edwards Team Opponents  Punt Returns B.Berrios Team Opponents  Kickoff Return T.Montgomery V.Smith T.Cannon B.Berrios Team Opponents  Field Goals S.Ficken K.Vedvik Team Opponents  Fumbles Lost: V.Smith 1 Total: Opponent Fum J.Adams 1, T.Cann TD TD% 17 4.5% 0 0.0%	76 76 69 s S. Darr 8 ble Re non 1, E	3502 3502 3040 Ret 19 19 40	8 15 Avg 46.1 46.1 44.1 FC 23 12 No. 17 9 5 3 3 4 27 1-19 0/0 0/0 0/0 0/0 0/0 0/0 0/0 0/0 0/0 0/	122 230 Net 41.8 41.8 39.0 Yds 211 265 Yds 352 283 96 48 779 506 20-29 2/2 9/10 2/2 9/10 aunwa 1, J.B	15.3 15.3 15.3 TB 3 3 7 Avg 11.1 11.1 6.6 Avg 20.7 31.4 19.2 16.0 22.9 18.7 30-39 5/5 0/0 5/5 5/6 curgess 1, L postey 1, J.Bustes 16.8	In 24 24 35 Lo 25 25 78 30 40-49 5/10 8/12 Falk 1, E Los 18 9	61t Lg 63 63 60 ong 26 26 24 3 3 3 5 7 9 9 1 1 0 2 B.B.Berrr , A.Ma	0 3 1 B 0 0 1 TD 0 0 TD 0 0 0 TD 0 0 0 50+ 2/4 4 3/3 ios 1, which should be shown as a second should be shown as a second shown as a secon
Net Punting Avg. Penalties/Yards Fumbles/Ball Lost Touchdowns Rushing Passing Returns  Score by Quarter Team Opponents  Scoring TD S.Ficken 0 R.Griffin 55 J.Crowder 5 L.Bell 4 R.Anderson 4 J.Adams 2 S.Darnold 2 B.Poole 1 D. Thomas 1 D.Brown 1 C.Mosley 1 L.Smith 1 A.Maulet 1 J.Burgess 0 Team 29 Opponents 38 2-Pt. Conversions: Sacks: J. Jenkins 7.0, Passing S.Darnold L.Falk T.Siemian	5 8 <b>Ru</b> 0 0 0 0 3 3 0 0 2 0 0 0 0 0 0 0 0 0 0 0	3 3 9 Pa 0 5 5 5 1 4 0 0 0 1 1 1 0 0 0 0 1 7 24 /4, Opt. 5 Att 379 73 6	72 104 <b>Rt</b> 0 0 0 0 0 2 0 1 1 0 0 1 0 0 0 0 0 0 0 0	PAT 21/24 0/0 0/0 0/0 0/0 0/0 0/0 0/0 0/0 0/0 0/	41.8 10/1062 17/8 29 6 17 6 03 51 70 FG 14/20 0/0 0/0 0/0 0/0 0/0 0/0 0/0 0/0 0/0	71 80  2pt 0 1 0 0 1 1 0 0 0 0 0 0 0 0 0 0 0 0 0	0 0 0 0 0 0 0 0 0 1 0 0 0 0 0 0 0 0 0 0	39 98/828 25/8 38 12 24 2 Pts 247 343  Pts 63 32 30 26 26 12 112 8 6 6 6 6 6 7 343	Team Opponents  Punting L.Edwards Team Opponents  Punt Returns B.Berrios Team Opponents  Kickoff Return T.Montgomery V.Smith T.Cannon B.Berrios Team Opponents  Field Goals S.Ficken K.Vedvik Team Opponents  Fumbles Lost: V.Smith 1 Total: Opponent Fum J.Adams 1, T.Can TD TD% 17 4.5% 0 0.0% 0 0.0%	76 76 69 s S. Darr 8 ble Re non 1, E	3502 3502 3040 Ret 19 19 40 anold 2, L.B acoveries 3.Cashman Int 12 3 0	8 15 Avg 46.1 46.1 44.1 FC 23 12 No. 17 9 5 3 34 27 1-19 0/0 0/0 0/0 0/0 0/0 0/0 1, Q.En 1, Q.	122 230 Net 41.8 41.8 39.0 Yds 211 265 Yds 352 283 96 48 779 506 20-29 2/2 9/10 sunwa 1, J.B andon 1, C.Ma itams 1 Tota Long 92t 36 36 3	15.3 15.3 15.3 TB 3 3 7 Avg 11.1 11.1 6.6 Avg 20.7 31.4 19.2 16.0 22.9 18.7 30-39 5/5 0/0 5/5 5/6 curgess 1, L postey 1, J.Bustes 29/ 16/ 2/	In 24 24 35 Lo 25 25 78 30 40-4\$ 18 Los 18 18 9 1	61t 51t Lg 63 63 60 00 26 26 24 3 3 3 5 5 8 9 9 1 1 0 0 2 8 8 8 8 8 8 8 8 8 8 8 8 8	0 3 1 B 0 0 1 TD 0 0 0 TD 0 0 0 50+ 2/4 0/0 2/4 3/3 ios 1, which is 1, Rating 84.3 62.4 56.3
Net Punting Avg. Penalties/Yards Fumbles/Ball Lost Touchdowns Rushing Passing Returns  Score by Quarter Team Opponents  Scoring TD S.Ficken 0 R.Griffin 55 J.Crowder 5 L.Bell 4 R.Anderson 4 J.Adams 2 S.Darnold 2 S.Darnold 2 B.Poole 1 D. Thomas 1 D.Brown 1 C.Mosley 1 V.Smith 1 J.Burgess 0 Team 29 Opponents 38 2-Pt. Conversions: Sacks: J. Jenkins 7.0, Passing S.Darnold L.Falk T.Siemian B.Powell	5 8 <b>Ru</b> 0 0 0 0 3 3 0 0 2 0 0 0 0 0 0 0 0 0 0 0	Pa 0 5 5 5 1 4 0 0 0 0 1 1 1 0 0 0 0 1 7 24 //4, Oppms 6.5, 73 6 1	72 104 <b>Rt</b> 0 0 0 0 0 2 0 1 1 0 0 1 0 0 0 0 0 0 0 0	PAT 21/24 0/00 0/0 0/0 0/0 0/0 0/0 0/0 0/0 0/0 0	41.8 10/1062 17/8 29 6 17 6 17 6  Q3 51 70  FG 14/20 0/0 0/0 0/0 0/0 0/0 0/0 0/0 0/0 0/0	71 80  2pt 0 1 0 1 0 0 0 0 0 0 0 0 0 0 0 0 0 0 0	0 0 0 0 0 0 0 0 0 0 0 0 0 0 0 0 0 0 0	39 98/828 25/8 38 12 24 2 Pts 247 343  Pts 63 32 30 26 26 12 112 8 6 6 6 6 6 7 7 343	Team Opponents  Punting L.Edwards Team Opponents  Punt Returns B.Berrios Team Opponents  Kickoff Return T.Montgomery V.Smith T.Cannon B.Berrios Team Opponents  Field Goals S.Ficken K.Vedvik Team Opponents  Fumbles Lost: V.Smith 1 Total: Opponent Fum J.Adams 1, T.Cant TD TD% 17 4.5% 0 0.0% 0 0.0% 0 0.0%	76 76 69 s S. Darr 8 ble Re non 1, E	3502 3502 3040 Ret 19 19 40 anold 2, L.B scoveries 3.Cashmar Int 12 3 0	8 15 Avg 46.1 46.1 44.1 FC 23 12 No. 17 9 5 3 34 27 1-19 0/0 0/0 0/0 0/0 0/0 0/0 0/0 0.0 0/0 0.0 0/0 0.0 0/0 0.0 0.	122 230 Net 41.8 39.0 Yds 211 265 Yds 352 283 96 48 779 506 20-29 2/2 9/10 ounwa 1, J.B ndon 1, C.Mo iams 1 Tota Long 92t 36 36 37	15.3 15.3 15.3 TB 3 7 Avg 11.1 11.1 6.6 Avg 20.7 31.4 19.2 16.0 22.9 18.7 30-39 5/5 0/0 5/5 5/6 curgess 1, L costey 1, J.Buthelies 16/2 2/2 0/2	In 24 24 35 Long 32 78 30 40-45 57 0/ 5/ 10 8/ 11: Falk 1, Lurgess 1 Los 18 9 1	61t Lg 63 63 60 0ng 26 24 4 3 4 3 3 3 5 5 9 9 1 0 0 2 B.Berr , A.Ma	0 3 1 B 0 0 1 TD 0 0 0 TD 0 0 0 50+ 2/4 0/0 2/4 3/3 ios 1, lating 84.3 62.4 56.3 39.6
Net Punting Avg. Penalties/Yards Fumbles/Ball Lost Touchdowns Rushing Passing Returns  Score by Quarter Team Opponents  Scoring TD S.Ficken 0 R.Griffin 55 J.Crowder 5 L.Bell 4 R.Anderson 4 J.Adams 2 S.Darnold 2 B.Poole 1 D. Thomas 1 D.Brown 1 C.Mosley 1 L.Smith 1 A.Maulet 1 J.Burgess 0 Team 29 Opponents 38 2-Pt. Conversions: Sacks: J. Jenkins 7.0, Passing S.Darnold L.Falk T.Siemian	5 8 <b>Ru</b> 0 0 0 0 3 3 0 0 2 0 0 0 0 0 0 0 0 0 0 0	3 3 9 Pa 0 5 5 5 1 4 0 0 0 1 1 1 0 0 0 0 1 7 24 /4, Opt. 5 Att 379 73 6	72 104 <b>Rt</b> 0 0 0 0 0 2 0 1 1 0 0 1 0 0 0 0 0 0 0 0	PAT 21/24 0/0 0/0 0/0 0/0 0/0 0/0 0/0 0/0 0/0 0/	41.8 10/1062 17/8 29 6 17 6 03 51 70 FG 14/20 0/0 0/0 0/0 0/0 0/0 0/0 0/0 0/0 0/0	71 80  2pt 0 1 0 0 1 1 0 0 0 0 0 0 0 0 0 0 0 0 0	0 0 0 0 0 0 0 0 0 0 0 0 0 0 0 0 0 0 0	39 98/828 25/8 38 12 24 2 Pts 247 343  Pts 63 32 30 26 26 12 112 8 6 6 6 6 6 7 343	Team Opponents  Punting L.Edwards Team Opponents  Punt Returns B.Berrios Team Opponents  Kickoff Return T.Montgomery V.Smith T.Cannon B.Berrios Team Opponents  Field Goals S.Ficken K.Vedvik Team Opponents  Fumbles Lost: V.Smith 1 Total: Opponent Fum J.Adams 1, T.Can TD TD% 17 4.5% 0 0.0% 0 0.0%	76 76 69 s S. Darr 8 ble Re non 1, E	3502 3502 3040 Ret 19 19 40 anold 2, L.B acoveries 3.Cashman Int 12 3 0	8 15 Avg 46.1 46.1 44.1 FC 23 12 No. 17 9 5 3 34 27 1-19 0/0 0/0 0/0 0/0 0/0 0/0 1, Q.En 1, Q.	122 230 Net 41.8 41.8 39.0 Yds 211 265 Yds 352 283 96 48 779 506 20-29 2/2 9/10 sunwa 1, J.B andon 1, C.Ma itams 1 Tota Long 92t 36 36 3	15.3 15.3 15.3 TB 3 3 7 Avg 11.1 11.1 6.6 Avg 20.7 31.4 19.2 16.0 22.9 18.7 30-39 5/5 0/0 5/5 5/6 curgess 1, L postey 1, J.Bustes 29/ 16/ 2/	In 24 24 35 Long 32 78 30 40-45 57 0/ 5/ 10 8/ 11: Falk 1, Lurgess 1 Los 18 9 1	61t 51t Lg 63 63 60 00 26 26 24 3 3 3 5 5 8 9 9 1 1 0 0 2 8 8 8 8 8 8 8 8 8 8 8 8 8	0 3 1 B 0 0 1 TD 0 0 0 TD 0 0 0 50+ 2/4 0/0 2/4 3/3 ios 1, which is 1, Rating 84.3 62.4 56.3

17

24

6.7

3.7%

4.7%

15

8

3.3%

48/

92t

80.2

309

193

284

317

459

508

**Opponents** 

Team

3061

61.9%

62.4%

# **DEFENSIVE STATISTICS**



#### **DEFENSIVE STATISTICS**

Player	Total	Solo	<b>Assists</b>	TFL	Sacks	Yards	QH	INT	Yards	PD	FF	FR	Yards
Jamal Adams	77	66	11	10	6.5	45.5	14	1	61	7	2	1	25
James Burgess	70	56	14	5	0.5	5.0	1	-	-	5	1	1	-4
Neville Hewitt	64	52	12	3	2.0	9.0	5	2	13	3	-	-	-
Darryl Roberts	62	56	6	-	-	-	2	1	13	8	-	-	-
Brian Poole	54	47	7	4	-	-	4	1	15	5	1	-	-
Marcus Maye	53	39	14	1	-	-	-	-	-	4	-	-	-
Kyle Phillips	41	29	12	15	0.5	0.0	4	-	-	-	-	-	-
Blake Cashman	40	34	6	4	0.5	4.0	3	-	-	1	-	1	0
Brandon Copeland	37	26	11	3	1.5	8.5	3	-	-	-	-	-	-
Tarell Basham	34	21	13	7	2.0	10.0	6	-	-	6	-	-	-
Steve McLendon	34	24	10	14	2.5	23.0	7	-	-	-	-	1	0
Henry Anderson	30	19	11	4	1.0	3.0	13	-	-	1	-	-	-
Folorunso Fatukasi	29	19	10	11	-	-	4	-	-	1	-	-	-
Quinnen Williams	28	16	12	7	1.5	7.0	6	-	-	1	-	1	0
Nate Hairston	25	22	3	2	-	-	-	1	0	2	-	-	-
Jordan Jenkins	25	13	12	3	7.0	41.0	12	-	-	2	1	-	-
Trumaine Johnson	25	23	2	1	-	-	-	1	3	3	-	-	-
Arthur Maulet	24	17	7	3	-	-	-	-	-	1	-	-	-
Leonard Williams	23	13	10	2	-	-	10	-	-	-	-	-	-
Bless Austin	20	16	4	-	-	-	-	-	-	5	1	-	-
C.J. Mosley	12	7	5	-	-	-	1	1	17	2	-	1	0
Nathan Shepherd	12	7	5	5	2.0	23.0	6	-	-	-	-	-	-
Maurice Canady	11	9	2	-	-	-	-	-	-	1	-	-	-
Harvey Langi	9	5	4	2	-	-	-	-	-	2	-	-	-
Frankie Luvu	7	1	6	-	1.0	9.0	1	-	-	-	-	-	-
Kyron Brown	5	5	0	-	-	-	-	-	-	-	-	-	-
Albert McClellan	5	3	2	-	-	-	-	-	-	-	-	-	-
Bronson Kaufusi	4	1	3	1	0.5	4.0	-	-	-	-	-	-	-
Jordan Willis	4	3	1	1	1.0	1.0	2	-	-	-	1	-	-
Rontez Miles	2	2	0	-	-	-	-	-	-	-	-	-	-
Totals	866	651	215	108	30.0	193.0	99	8	122	60	7	6	21

Touchdowns:

#### SPECIAL TEAMS TACKLES

OF LUIAL II			
Player	Totals	Tackles	Assists
Daniel Brown	11	8	3
Harvey Langi	10	7	3
B.J. Bello	9	3	6
Frankie Luvu	9	5	4
Tarell Basham	7	5	2
Rontez Miles	7	6	1
Josh Bellamy	6	3	3
Matthias Farley	6	4	2
Thomas Hennessy	6	2	4
Brandon Copeland	6	4	2
Trenton Cannon	5	4	1
Albert McClellan	5	5	0
Ryan Griffin	4	3	1
Arthur Maulet	4		1
Maurice Canady	3	3 3 2 3 2	0
Sam Ficken	3	2	1
Neville Hewitt	3	3	0
Ty Montgomery	3	2	1
Vyncint Šmith	3	1	2
Marcus Maye	2	2	0
Darryl Roberts	2	2	0
Josh Adams	1	0	1
Lachlan Edwards	1	0	1
Bennett Jackson	1	1	0
Jordan Jenkins	1	0	1
Brian Poole	1	1	0
	119	79	40

#### **ADDITIONAL STATISTICS**

Touchdowns:	4	C. Mosley (INT) vs. BUF, 9.8
		J. Adams (INT) at NE, 9.22
		J. Adams (FR) vs. NYG, 11/10
		B. Poole (INT) vs. OAK, 11/17
Safety:	2	B. Poole vs. BUF, 9.8
		J. Burgess at MIA, 11.3

#### SPECIAL TEAMS STATISTICS

2 A. Maulet (FR) at NE, 9.22

		B. Bello (Blk Punt Ret.) at BLT, 12.12
Blocked Punt:	1	T. Basham at BLT, 12.12
Blocked Field Goal:	0	
Blocked FG Return:	0	
Blocked Extra Point:	0	
Forced Fumbles:	2	B. Copeland at JAX, 10.27
		T. Montgomery at WAS, 11.17
Fumble Recoveries:	2	A. Maulet at NE, 9.22
		T. Cannon at PHI, 10.6

**Key:** TFL = Tackles for Loss, QH = Quarterback Hits, INT = Interception, FF = Forced Fumbles, FR = Fumble Recovery, PD = Pass Defensed

IR Injured Reserve • NWT Not With Team



# PLAYER PARTICIPATION

No.	Pos.	Name	01 02 03 05 06 07 08 09 10 11 12 13 14 15 16 17	GP	GS	DNP	IA
33 36	S RB	Jamal Adams Josh Adams	SS         IA         IA           PS         PS         PS         PS         PS         PS         X         X         X         IA         DNP         DNP	12 3	12 0	2	2
76	T	Calvin Anderson	PS PS NWT	-	-	-	
96 11	DL WR	Henry Anderson Robby Anderson	DL DL DL IA IA IA DL DL DL DL DL DL DL WR	11 14	11 13	0	<u>3</u>
31	CB	Bless Austin	R/NFI R/NFI R/NFI R/NFI R/NFI R/NFI R/NFI X CB CB CB CB	6	5	0	0
93	LB T	Tarell Basham	X	14 11	2	0	0
68 26	RB	Kelvin Beachum Le'Veon Bell	LT LT LT LT IA IA IA LT LT LT LT LT LT RB	13	11 13	0	<del>3</del>
15	WR	Josh Bellamy	X X X X X X X IA IR IR IR IR IR	7	0	0	1
49 10	<u>LB</u> WR	B.J. Bello Braxton Berrios	NWT NWT NWT NWT NWT NWT NWT X NWT X X X X X X X X X X X X X X X X X X X	<u>6</u> 14	0	0	<u>0</u>
69	0L	Ben Braden	PS NWT NWT NWT NWT NWT NWT NWT PS PS PS PS	-	-	-	
87 35	TE CB	Daniel Brown Kyron Brown	X X TE X X X X X X X TE X TE PS PS PS PS PS PS PS PS X X IA CB IR	14 2	3	0	<u>0</u>
86	TE	lan Bunting	PS PS NWT	-	-	-	<u> </u>
<u>58</u> 37	LB CB	James Burgess Maurice Canady	NWT PS PS PS PS ILB ILB ILB ILB ILB ILB ILB ILB ILB NWT NWT NWT NWT NWT NWT NWT NWT NWT X X X X CB	8	8	0	0
25	RB	Trenton Cannon	X X X X IA IA IA IR IR IR IR IR IR	4	0	0	3
53	LB	Blake Cashman	X ILB ILB X ILB ILB IR IR IR IR IR IR	7 14	5	0	0
77 51	G LB	Tom Compton Brandon Copeland	X X X X X X X X X RG RG RG RG RG RG R/SUS R/SUS R/SUS R/SUS R/SUS X X X ILB ILB X X X X X X	10	<u>5</u> 2	0	0
32	S	Blake Countess	NWT NWT NWT NWT NWT X X X IA X X IA X DNP	6	0	1	2
82 63	WR OL	Jamison Crowder Ryan Crozier	WR WR WR X WR X X WR WR WR X WR WR NWT NWT NWT NWT NWT NWT NWT NWT NWT PS PS PS	14	10	0 -	0
14	QB	Sam Darnold	QB IA IA IA QB QB QB QB QB QB QB QB	11	11	0	3
16 75	WR T	Greg Dortch Chuma Edoga	PS PS PS PS NWT	- 8	- 8	1	<del>-</del> 5
4	P	Lachlan Edwards	P P P P P P P P P P P P	14	0	Ö	0
<u>81</u> 3	WR QB	Quincy Enunwa David Fales	WR IR	1 2	1 0	9	<u>0</u>
8	QB	Luke Falk	PS X QB QB NWT NWT NWT NWT NWT NWT NWT NWT NWT	3	2	0	0
41 94	S DL	Matthias Farley	X X X X X X X X X X IA IA X IA X IA X I	11 12	0	0	3
94	K	Folorunso Fatukasi Sam Ficken		13	0	0	
56	LB/DL	John Franklin-Myers	IA IA IA IR	0	0	0	3
84 21	TE CB	Ryan Griffin Nate Hairston	TE T	13 10	13	0	<u>0</u> 4
78	0L	Jonotthan Harrison	X X X X FB X C C C C C	14	8	0	0
<u>42</u> 89	LS TE	Thomas Hennessy Chris Herndon	LS L	14	0	<u>0</u> 1	0
46	LB	Neville Hewitt	ILB ILB ILB ILB IA IA IA IA ILB ILB ILB ILB	10	10	0	4
66 39	OL RB/WR	Brandon Hitner Valentine Holmes	NWT NWT NWT NWT PS PS/IR PS/IR PS/IR PS/IR PS/IR PS/IR NWT NWT PS PS PS PS PS PS PS PS PS NWT NWT NWT NWT	-	-	-	
32	S	Bennett Jackson	IA NWT PS PS PS NWT NWT NWT NWT NWT NWT X X	2	0	0	1
48 22	LB CB	Jordan Jenkins Trumaine Johnson	X OLB IA IA OLB	12 7	<u>11</u> 5	0	<u>2</u>
55	С	Ryan Kalil	C C C C C C IA IA IR IR IR IR	7	7	0	
91 65	DL OL	Bronson Kaufusi Corbin Kaufusi	DL X X NWT PS	3	11	0	0
63	0L	Leo Koloamatangi	NWT NWT NWT NWT NWT NWT NWT PS PS IA IA DNP DNP DNP	0	0	3	<del>-</del>
71	LB OL	Harvey Langi Alex Lewis	OLB X OLB X X X OLB X X X X X X X X X X X X X X X X X X X	14	3 11	0	0
64	C	Lundblade, Brad	X X X LG NWT	<u>14</u> -		-	0
50	LB	Frankie Luvu	X X X X PS PS X X X X X X X X X X X X X	12	0	0	0
<u>83</u> 23	WR CB	Josh Malone Arthur Maulet	PS         PS<	10	4	0	
20	S	Marcus Maye	FS	14	14	0	0
<u>47</u> 69	LB OL	Albert McClellan Conor McDermott	X X X X IA IA IR IR IR IR IR IR IR NWT NWT NWT IA IA DNP DNP DNP IA X X X X X	<u>5</u> 5	0	<u>0</u> 3	<del>2</del> 3
99	DL	Steve McLendon	DL	14	14	0	0
45 88	S WR/RB	Rontez Miles Ty Montgomery	X X X X X X X IA IR IR IR IR IR IR X X X X X RB X X X X X RB	8 14	2	0	0
30	RB	Jalin Moore	R/NFI	-	-	-	_
<u>57</u> 43	<u>LB</u> LB	C.J. Mosley Jamey Mosley	ILB IA IA IA IA ILB IA IA IA IA IA IA IR IR PS PS PS PS NWT NWT NWT PS PS PS PS NWT NWT NWT	2	2	0	10
61	0L	James Murray	NWT NWT NWT NWT NWT NWT NWT PS PS PS PS PS	-	-	-	
70 98	G DL	Kelechi Osemele Kyle Phillips	LG LG LG IA IA IA NWT NWT NWT NWT NWT NWT NWT NWT NWT IA X X DL X DL DL X X X X X X DL	3 13	3 4	0	3
34	CB	Brian Poole	X CB X CB CB CB X CB CB CB IA IA	12	9	0	<u> </u>
<u>29</u> 79	RB	Bilal Powell	IA IA X X X X X X X X X RB IA	11	1	0	3
43	OL LB	Brent Qvale Wyatt Ray	IR X NWT	1 -	0	0 -	0
27	CB	Darryl Roberts	CB CB CB CB CB CB CB IA IA X SS SS	11	10	0	3
72 97	T DL	Brandon Shell Nathan Shepherd	RT RT RT IA X RT RT RT X X X RT RT RT IA R/SUS R/SUS R/SUS R/SUS R/SUS X X X X X X X X X X X X X X X X X X	13 7	9	0	<del></del> 1
19	QB	Trevor Siemian	DNP QB IR	1	1	1	0
17	WR WR	Jeff Smith Vyncint Smith	PS X  NWT NWT NWT X X WR WR X X X X X X X	1 11	2	0	0
18	WR	Demaryius Thomas	NWT WR IA WR WR WR X WR WR WR WR WR IA	11	10	0	2
<u>6</u> 85	K TE	Kaare Vedvik Trevon Wesco	K NWT	1 14	0	0	0
5	QB	Mike White	NWT NWT NWT PS	-	-	-	-
92 95	DL DL	Leonard Williams Quinnen Williams	DL DL DL DL DL DL NWT	7 11	7	0	<u>0</u> 3
54	LB	Avery Williamson	IR	-	-	-	
60 67	DL	Jordan Willis	NWT IA IA X X X X X IA IA IA X X X	8	0	0	<u>5</u>
40	G LB	Brian Winters Paul Worrilow	RG RG RG RG RG RG RG RG IR IR IR IR NWT NWT NWT NWT NWT NWT NWT NWT NWT X IA IA IA X	9 2	9	0	<u>U</u>
							_

# **GAME-BY-GAME STARTERS**



# OFFENSI

Opp.	Date	QB	RB	Æ	₩R	WR	WR	5	LG	C	RG	R
vs. BUF	9/8	Darnold	Bell	Griffin	R. Anderson	Enunwa	Crowder	Beachum	0semele	Kalil	Winters	Shell
vs. CLV	9/16	Siemian	Bell	Griffin	R. Anderson	Thomas	Crowder	Beachum	0semele	Kalil	Winters	Shell
at NE	9/22	Falk	Bell	Griffin	R. Anderson	$Brown^{TE}$	Crowder	Beachum	0semele	Kalil	Winters	Shell
 at PHI	10/6	Falk	Bell	Griffin	R. Anderson	Thomas	$Wesco^TE$	Beachum	Lewis	Kalil	Winters	Edoga
vs. DAL	10/13	Darnold	Bell	Griffin	R. Anderson	Thomas	Crowder	Beachum	Lewis	Kalil	Winters	Edoga
vs. NE	10/21	Darnold	Bell	Griffin	V. Smith	Thomas	J. Harrison <sup>FB</sup>	Edoga	Lewis	Kalil	Winters	Shell
at JAX	10/27	Darnold	Bell	Griffin	R. Anderson	Montgomery <sup>RB</sup>	V. Smith	Edoga	Lewis	Kalil	Winters	Shell
at MIA	11/3	Darnold	Bell	Griffin	R. Anderson	Thomas	Crowder	Edoga	Lewis	Harrison	Winters	Shell
vs. NYG	11/10	Darnold	Bell	Griffin	R. Anderson	Thomas	Crowder	Beachum	Lewis	Harrison	Winters	Edoga
at WAS	11/17	Darnold	Bell	Griffin	R. Anderson	Thomas	Crowder	Beachum	Lewis	Harrison	Compton	Edoga
vs. OAK	11/24	Darnold	Bell	Griffin	R. Anderson	Thomas	Crowder	Beachum	Lewis	Harrison	Compton	Edoga
at CIN	12/1	Darnold	Bell	Griffin	R. Anderson	Thomas	$Brown^{TE}$	Beachum	Lewis	Harrison	Compton	Shell
vs. MIA	12/8	Darnold	Powell	Griffin	R. Anderson	Thomas	Crowder	Beachum	Lewis	Harrison	Compton	Shell
at BLT	12/12	Darnold	Bell	Brown	R. Anderson	Montgomery <sup>RB</sup> Crowder	Crowder	Beachum	Lewis	Harrison	Compton	Shell
vs. PIT	12/22											
at BUF	12/29											
DE	NEF	FENSIVE S	TART	<b>77.5</b>								
Opp.	Date	ᄆ	ᄆ	무	0LB	ILB	EB	0LB	СВ	СВ	S	S
vs. BUF	9/8	L. Williams	McLendon	H. Anderson	Kaufusi <sup>DL</sup>	Mosley	Hewitt	Langi	Johnson	Roberts	Adams	Maye
vs. CLV	9/16	L. Williams	McLendon	H. Anderson	Jenkins	Cashman	Hewitt	Poole <sup>CB</sup>	Hairston	Roberts	Adams	Maye
at NE	9/22	L. Williams	McLendon	H. Anderson	Basham	Cashman	Hewitt	Langi	Hairston	Roberts	Adams	Maye
at PHI	10/6	L. Williams	McLendon	H. Anderson	Basham	Poole <sup>CB</sup>	Hewitt	Phillips <sup>DL</sup>	Johnson	Roberts	Adams	Maye
vs. DAL	10/13	L. Williams	McLendon	Q. Williams	Jenkins	Cashman	Hewitt	Poole <sup>CB</sup>	Johnson	Roberts	Adams	Maye
vs. NE	10/21	L. Williams	McLendon	Phillips	Jenkins	Mosley	Cashman	Poole <sup>CB</sup>	Johnson	Roberts	Adams	Maye
at JAX	10/27	L. Williams	McLendon	Phillips	Jenkins	Cashman	Burgess	Poole <sup>CB</sup>	Johnson	Roberts	Adams	Maye
at MIA	11/3	Q. Williams	McLendon	H. Anderson	Jenkins	Copeland	Burgess	Langi	Hairston	Roberts	Adams	Maye
vs. NYG	11/10	Q. Williams	McLendon	H. Anderson	Jenkins	Copeland	Burgess	Poole <sup>CB</sup>	Hairston	Maulet	Adams	Maye
at WAS	11/17	Q. Williams	McLendon	H. Anderson	Jenkins	Hewitt	Burgess	Poole <sup>CB</sup>	Austin	Maulet	Adams	Maye
vs. OAK	11/24	Q. Williams	McLendon	H. Anderson	Jenkins	Hewitt	Burgess	Poole <sup>CB</sup>	Austin	Maulet	Adams	Мауе
at CIN	12/1	Q. Williams	McLendon	H. Anderson	Jenkins	Hewitt	Burgess	Poole <sup>CB</sup>	Austin	Maulet	Adams	Мауе
vs. MIA	12/8	Q. Williams	McLendon	H. Anderson	Jenkins	Hewitt	Burgess	Brown <sup>CB</sup>	Austin	Hairston	Roberts	Maye
at BLT	12/12	Phillips	McLendon	H. Anderson	Jenkins	Hewitt	Burgess	Hewitt	Austin	Hairston	Roberts	Maye
vs. PIT	12/22											
at BUF	12/29											



# **SEASON SUPERLATIVES**

#### SINGLE-GAME TEAM HIGHS AND LOWS

	- ILAM MGMS	NEW YORK JETS		OPPONENTS
YARDS/FIRST DOWNS	HIGH	LOW	HIGH	LOW
Total Net Yards	401 vs. OAK 11/24	105 at NE 9/22	430 at BLT 12/12	208 vs. OAK 11/24
Total Plays	69 2X, last vs. MIA 12/8	47 at NE 9/22	79 vs. NE 10/21	57 vs. OAK 11/24
First Downs	23 at WAS 11/17	6 at NE 9/22	26 vs. DAL 10/13	10 vs. 0AK 11/24
RUSHING				
	HIGH	LOW	HIGH	LOW
Rushing Yards	115 at WAS 11/17	36 vs. NE 9/22	218 at BLT 12/12	23 vs. NYG 11/10
Rushing Attempts	33 at WAS 11/17	15 at JAX 10/27	34 4X, last at BLT 12/12	17 vs. NYG 11/10
Average Gain/Rush <b>PASSING</b>	4.3 at BLT 12/12	1.8 vs. NE 9/22	6.4 at BLT 12/12	1.4 vs. NYG 11/10
PASSING	HIGH	LOW	HIGH	LOW
Net Passing Yards	326 vs. DAL 10/13	61 at PHI 10/6	313 at NE 9/22	140 vs. OAK 11/24
Pass Attempts	48 at CIN 12/1	22 at NE 9/22	45 2X, last vs. NE 10/21	29 at PHI 10/6
Pass Completions	28 2X, last at CIN 12/1	11 vs. NE 10/21	31 vs. NE 10/21	17 at PHI 10/6
Yards/Attempt	10.6 vs. DAL 10/13	2.3 vs. NE 10/21	9.3 vs. CLV 9/16	4.0 vs. OAK 11/24
Interceptions Thrown	4 vs. NE 10/21	0 5X, last at CIN 12/1	2 vs. BUF 9/8	0 6X, last at CIN 12/1
Sacks Allowed	10.0 at PHI 10/6	1.0 4X, last vs. BLT 12/12	6.0 2X, last at WAS 11/17	0.0 vs. NE 10/21
FUMBLES				
	HIGH	LOW	HIGH	LOW
Fumbles Lost	2 vs. NE 10/21	0 5X, last vs. MIA 12/8	2 2X, last vs. NYG 11/10	0 7X, last at BLT 12/12
PENALTIES		1.004		
Danakiaa	HIGH	LOW	HIGH	LOW
Penalties Penalized	12 vs. CLV 9/16 106 at CIN 12/1	4 vs. OAK 11/24 37 vs. OAK 11/24	11 at WAS 11/17 92 vs. NE 10/21	2 at CIN 12/1 15 at CIN 12/1
POINTS • TIME OF POSSESSI		37 VS. UAN 11/24	72 VS. INE 10/21	15 at CIN 12/1
1 011173 1 11112 01 1 0332331	HIGH	LOW	HIGH	LOW
Points	34 3X, last vs. OAK 11/24	0 vs. NE 10/21	42 at BLT 12/12	3 vs. OAK 11/24
Touchdowns	4 2X, last vs. OAK 11/24	0 3X, last at CIN 12/1	6 at BLT 12/12	0 2X, last vs. MIA 12/8
Time of Possession	32:19 at WAS 11/17	21:33 vs. NE 10/21	38:27 vs. NE 10/21	27:41 at WAS 11/17
SINGLE-GAME	E INDIVIDUAL	BESTS		
		NEW YORK JETS		OPPONENTS
RUSHING				511 511
Yards Rushing	87l	Le'Veon Bell, at BLT 12/12	105 Ez	rekiel Elliott, vs. DAL 10/13
Rushing Attempts		_e'Veon Bell, at BLT 12/12		ekiel Elliott, vs. DAL 10/13
Longest Run	24Sa			rd Fournette, at JAX 10/27
Longest TD Run	19t <sup>\</sup>	Vyncint Smith, at PHI 10/6	19t	Nick Chubb, vs. BUF 9/8
PASSING				
Yards Passing (gross)	338Sa			aker Mayfield, vs. CLV 9/16
Passes Attempted	48			Tom Brady, vs. NE10/21
Passes Completed	282X, last			Tom Brady, vs. NE 10/21
TD Passes RECEIVING	4 Sa	am Darnold, at WAS 11/17	5La	mar Jackson, at BLT 12/12
Yards Receiving	125Robby	ν Anderson vs DAI 10/13	161 Odell	Beckham, Jr., vs. CLV 9/16
Receptions	14Jami			rius Slayton,vs. NYG 11/10
Longest Reception	92tRobby		89t Odell	Beckham, Jr., vs. CLV 9/16
Longest TD Reception	92t Robby	y Anderson, vs. DAL 10/13		Beckham, Jr., vs. CLV 9/16
SPECIAL TEAMS • DEFENSE				
Longest Kick Return	78\	Vyncint Smith, at MIA 11/3	30	Steven Sims at WAS 11/17
Longest Punt	63Lachl	lan Edwards, vs. NE 10/21	603X, la	st Tress Way at WAS 11/17
Longest Punt Return	26Braxt	on Berrios, vs. OAK 11/24	22 Gunn	er Olszewski, vs. NE 10/21
Longest Field Goal	53S			Brett Maher, vs. DAL 10/13
Longest FG Att.		Sam Ficken, at PHI 10/6		Brett Maher, vs. DAL 10/13
Most Tackles		Neville Hewitt, at PHI 10/6		Joe Schobert, vs. CLV 9/16
QB Sacks	3.0 Ja	•		Carlos Dunlap at CIN 12/1
Pass Intercepted	1	Many	1	Many

# THE LAST TIME...



TEAM		PASSING
Won in Overtime  JETS: 23-20 vs. JAX (41-yd FG by Chandler Catanzaro)  OPP: 44-38, vs. GB (16-yd TD by Davante Adams)	10/01/17 12/23/18	100+ Passer Rating (Individual)         JETS: Sam Darnold (127.8) vs. OAK       11/24/19         OPP: Lamar Jackson (134.4), at BLT       12/12/19
Won in Last 2:00 of Regulation  JETS: 22-21 (Sam Ficken 44-yd FG; 0:03 in 4Q) vs. MIA  OPP: 31-28 (Cody Parkey 39-yd FG; 0:22 in 4Q), at MIA	<b>12/08/19</b> 10/22/17	400+ Net Passing Yards (Team)         JETS: 473 (69 att) at BLT       12/24/00         OPP: 413 (55), vs. GB       12/23/18
Tied Game in Last 2:00  JETS: 38-38 (Jason Myers 33-yd FG) vs. GB  OPP: 20-20 (Jason Myers 22-yd FG), vs. JAX	12/23/18 10/01/17	300+ Net Passing Yards (Team)         JETS:       313 (29 att) vs. OAK       11/24/19         OPP:       313 (45), at NE       09/22/19
Shutout           JETS:         37-0 vs. CIN           OPP:         33-0, vs. NE	01/03/10 <b>10/21/19</b>	400+ Passing Yards (Individual)JETS:Vinny Testaverde (481 yards) at BLT12/24/00OPP:Aaron Rodgers (442), vs. GB12/23/18
Won by Three-or-Less Points JETS: 22-21 vs. MIA OPP: 17-16, vs. BUF	12/08/19 09/08/19	300+ Passing Yards (Individual)         JETS: Sam Darnold (315 yards) vs. OAK       11/24/19         OPP: Daniel Jones (308), vs. NYG       11/10/19
Won by Eight-or-Less Points JETS: 22-21 vs. MIA OPP: 26-18, at MIA	12/08/19 11/03/19	50+ Passing Attempts (Individual)JETS:Ryan Fitzpatrick (50 att.) at NYG12/06/15OPP:Aaron Rodgers (55), vs. GB12/23/18
Won by 20+ Points  JETS: 34-3 vs. OAK  OPP: 33-0, vs. NE	11/24/19 10/21/19	40+ Passing Attempts (Individual)JETS:Sam Darnold (48 att.) at CIN12/01/19OPP:Daniel Jones (40), vs. NYG11/10/19
Won after Trailing by 20+ Points  JETS: 40-37 (Trailed 30-7 with 00:12 in 3Q) vs. MIA  OPP: 31-27 (Trailed 21-0 with 5:53 in 2Q), vs. NE	10/23/00 11/10/96	30+ Pass Completions (Individual)         JETS: Josh McCown (31 cmp.) vs. NE       10/15/17         OPP: Tom Brady (31), vs. NE       10/21/19
Won after Trailing by 10+ Points  JETS: 27-23 (Trailed 14-3 with 11:13 in 2Q) at BUF  OPP: 17-16 (Trailed 16-0 with 3:52 in 3Q), vs. BUF	12/09/18 <b>09/08/19</b>	25+ Pass Completions (Individual)  JETS: Sam Darnold (28 cmp.) at CIN 12/01/19  OPP: Daniel Jones (26), vs. NYG 11/10/19
Won after Trailing in the Fourth Quarter JETS: 22-21 (Trailed 19-21 with 1:33 in 4Q) vs. MIA OPP: 17-16 (Trailed 16-3 in 4Q), vs. BUF	12/08/19 09/08/19	Six+ Touchdown Passes (Individual)JETS:Brett Favre (6*) vs. ARZ09/28/08OPP:Dan Marino (6), vs. MIA09/21/86
Won after Trailing at Halftime  JETS: 27-23 (Trailed 13-17 at Half) at BUF  OPP: 17-16 (Trailed 8-0 at Half), vs. BUF	12/09/18 <b>09/08/19</b>	*Tied Franchise Record  Five+ Touchdown Passes (Individual)  JETS: Brett Favre (6*) vs. ARZ 09/28/08  OPP: Lamar Jackson (5), at BLT 12/12/19  *Tied Franchise Record
<b>500+ Total Net Yards (Team)</b> JETS: 512 (323 rush, 189 pass) vs. DEN OPP: 540 (127 rush, 413 pass), vs. GB	10/07/18 12/28/18	Four+ Touchdown Passes (Individual)  JETS: Sam Darnold (4) at WAS 11/17/19  OPP: Lamar Jackson (5), at BLT 12/12/19
400+ Total Net Yards (Team)  JETS: 401 (88 rush, 313 pass) vs. OAK  OPP: 430 (218 rush, 212 pass), at BLT	11/24/19 12/12/19	RUSHING 300+ Rushing Yards (Team)
50+ Points Scored (Team)  JETS: 56 vs. ARZ  OPP: 52, at MIA	09/28/08 09/03/95	JETS: 323 (38 att.) vs. DEN 10/07/18 OPP: 328 (47 att.), at NE 09/18/83  200+ Rushing Yards (Team)
40+ Points Scored (Team) JETS: 42 vs. IND	10/14/18	JETS:       323 (38 att.) vs. DEN       10/07/18         OPP:       218 (34 att.), at BLT       12/12/19
OPP: 42, at BLT  No Turnovers  JETS: at CIN  OPP: at BLT	12/12/19 12/01/19 12/12/19	200+ Rushing Yards (Individual)  JETS: Isaiah Crowell (219 yds*) vs. DEN 10/07/18  OPP: Thurman Thomas (214 yds), vs. BUF 09/24/90  *Franchise Record
No Sacks Allowed JETS: at BUF OPP: vs. NE	12/09/18 <b>10/21/19</b>	100+ Rushing Yards (Individual)  JETS: Isaiah Crowell (219 yds*) vs. DEN 10/07/18  OPP: Ezekiel Elliott (105 yds), vs. DAL 10/13/19  *Franchise Record



# THE LAST TIME...

BU	SHING (CONTINUED)		Two+ F	Receiving Touchdowns (Individual)	12/12/19
Conse	cutive 100-Yard Rush Performances (Individu	al)	JE15: OPP:	Jamison Crowder (2) at BLT Darius Slayton (2), vs. NYG	12/12/19
JETS:	Chris Ivory (166 yds) at MIA (London)	10/04/15	0111	Golden Tate (2)	11,10,17
000	Chris Ivory (146 yds) vs. WAS	10/18/15	Multip	le Receivers with Multiple Receiving TDs	
OPP:	LeSean McCoy (113 yds), vs. BUF Sony Michel (133 yds), vs. NE	11/11/18 11/25/18	JETS:	Laveranues Coles (3) vs. ARZ	09/28/08
EO. Di	ushing Attempts (Team)	11/25/10		Jerricho Cotchery (2)	
JETS:	52 (177 yds) vs. NE	10/20/13	OPP:	Darius Slayton (2), vs. NYG	11/10/19
OPP:	50 (151 yds), vs. NE	12/26/05		Golden Tate (2)	
40+ Rı	ıshing Attempts (Team)		Pass R JETS:	Reception of 70 Yards or More Robby Anderson (92t yds) vs. DAL	10/13/19
JETS:	49 (157 yds) vs. KC	12/03/17	0PP:	Chris Conley (70t), at JAX	10/13/19
OPP:	46 (212 yds), vs. BUF	11/11/18		Reception of 40 Yards or More	10,27,1
30+ Ru	ıshing Attempts (Individual)		JETS:	Robby Anderson (41 yds) at BLT	12/12/19
JETS:	Matt Forté (30 att.) vs. BLT	10/23/16		Jamison Crowder (41)	,, .
OPP:	Clinton Portis (36), vs. WAS	11/04/07	OPP:	Derrius Guice (45t), at WAS	11/17/19
	+ Rushing Touchdowns (Individual)			Terry McLaurin (41)	
JETS: Opp:	Matt Forté (3) at BUF Sony Michel (3), vs. NE	09/15/16 <b>10/21/19</b>		<i>FENSE</i>	
		10/21/17	Shutou		
IWO+ I JETS:	Rushing Touchdowns (Individual) Isaiah Crowell (2) at CLV	09/20/18	JETS:	37-0 vs. CIN	01/03/10
0PP:	Sony Michel (3), vs. NE	10/21/19	OPP:	33-0, vs. NE	10/21/19
	of 70 Yards or More (Individual)	,,	Game v	without Allowing an Offensive Touchdown (To	eam)
JETS:	Isaiah Crowell (77t) vs. DEN	10/07/18	JETS:	22-21 vs. MIA	12/08/19
DPP:	Alex Smith (70), vs. KC	12/03/17	OPP:	22-6, vs. CIN	12/01/19
Rush (	of 40 Yards or More (Individual)		Under	200 Total Yards Allowed (Team)	
JETS:	Isaiah Crowell (77t) vs. DEN	10/07/18	JETS:	168 at MIA	11/04/18
	Isaiah Crowell (54)		OPP:	154, vs. NE	10/21/19
OPP:	Leonard Fournette (66), at JAX	10/27/19		100 Net Passing Yards Allowed (Team)	10/00/11
BE	<i>CEIVING</i>		JETS: <b>OPP:</b>	56 vs. ARZ <b>73, vs. NE</b>	12/02/12 <b>10/21/1</b> 9
10+ Re	eceptions (Individual)				10/21/17
JETS:	Le'Veon Bell (10 rec.) vs. CLV	09/16/19	JETS:	etion Percentage under 50.0% (Team) 48.6% (J. Allen & Z. Jones: 18/37), at BUF	12/09/18
OPP:	Darius Slayton (10), vs. NYG	11/10/19	OPP:	34.4% (S. Darnold: 11/32) vs. NE	10/21/19
200+ F	Receiving Yards (Individual)		Passer	r Rating under 50 (Team)	
JETS:	Eric Decker (221 yds) at MIA	12/28/14	JETS:	43.3 (J. Allen & Z. Jones), at BUF	12/09/18
OPP:	Jordy Nelson (209), at GB	09/14/14	OPP:	3.6 (S. Darnold) vs. NE	10/21/19
	Receiving Yards (Individual)		Under	50 Rushing Yards Allowed (Team)	
JETS: OPP:	Robby Anderson (116 yds) vs. MIA Darius Slayton (121), vs. NYG	12/08/19 11/10/19	JETS:	44 (25 att.) at CIN	12/12/19
	•	11/10/19	OPP:	46 (14), at JAX	10/27/19
Conse JETS:	cutive 100-Yard Receiving Games (Individual) Robby Anderson (101 yds) at CIN	12/01/19		Takeaways (Team)	/ /
JE13:	Robby Anderson (116) vs. MIA	12/01/17	JETS: <b>OPP:</b>	5 (5 INTs) at DET	09/10/18
OPP:	John Brown (123), vs. BUF	09/08/19		6 (4 INTs, 2 FRs), vs. NE	10/21/19
	Odell Beckham, Jr. (161), vs. CLV	09/16/19	Four+	Takeaways (Team) 4 (2 INTs, 2 FR) vs. BUF	09/08/19
Two 1	00-Yard Receivers in Same Game		0PP:	6 (4 INTs, 2 FRs), vs. NE	10/21/19
JETS:	Robby Anderson (107 yds) vs. KC	12/03/17		(Individual)	
000	Jermaine Kearse (157 yds)	00/00/10	JETS:	James Burgess Tackle (R. Fitzpatrick -1yd Run) at MIA	11/03/19
OPP:	Dede Westbrook (130 yds), at JAX Donte Moncrief (109 yds)	09/30/18 09/30/18	OPP:	Aborted Snap (J. Harrison) Out of End Zone, at MIA	11/03/19
	•	07/30/10		acks (Team)	
There a	. Desciving Tauchdeurne (Individual)			·	44/45/4
	+ Receiving Touchdowns (Individual)	10/22/11	JETS:	6.0 at WAS	11/17/19
JETS:	Plaxico Burress (3) vs. SD	10/23/11 09/17/17	JETS: OPP:	8.0, at JAX	11/17/19 10/27/19
Three JETS: OPP:		10/23/11 09/17/17	OPP:		
JETS:	Plaxico Burress (3) vs. SD		OPP:	8.0, at JAX	

# THE LAST TIME...



DEFENSE (CONTINUED)		SPECIAL TEAMS
Two+ Sacks (Individual)  JETS: Jordan Jenkins (2.0) vs. MIA  OPP: Carlos Dunlap (3.0), at CIN	12/08/19 12/01/19	Blocked Punt (Individual)JETS:Tarell Basham (S. Koch) at BLT12/12/19OPP:Walt Aikens (L. Edwards), vs. MIA12/17/16
Three+ Interceptions (Team) JETS: 3 vs. IND OPP: 3, at JAX	10/14/18 <b>10/27/19</b>	Blocked Punt Returned for a Touchdown (Individual)JETS:B.J. Bello (14t yds; S. Koch) at BLT12/12/19OPP:Walt Aikens (11t yds; L. Edwards), vs. MIA12/17/16
Two+ Interceptions (Individual)  JETS: Trumaine Johnson (2) at BUF  OPP: Tre Herndon (2), at JAX	12/09/18 <b>10/27/19</b>	Blocked Field Goal (Individual)JETS:Henry Anderson (49 yds; S. Hauschka) at BUF12/09/18OPP:Patrick Ricard (49 yds; S. Ficken), at BLT12/12/19
Interception Returned for a Touchdown (Individual) JETS: Brian Poole (Derek Carr) 15 yds vs. OAK OPP: Jerome Baker (Sam Darnold) 25 yds, at MIA	<b>11/24/19</b> 11/04/18	Blocked FG Returned for a Touchdown (Individual)JETS:Ray Mickens (72t yds; C. Ford) vs. OAK09/21/97OPP:Mike Haynes (65t yds; P. Leahy), vs. NE10/05/80
Three+ Fumble Recoveries (Team)  JETS: 3 vs. BUF  OPP: 3, at NE	11/02/17 12/30/18	Missed FG Returned for a Touchdown (Individual)  JETS: Aaron Glenn (104t yds) at IND 11/15/98  (Vanderjagt 63-yard FG attempt)
Two+ Forced Fumbles (Individual) JETS: Jamal Adams (2) vs. NYG OPP: Orlando Scandrick (2), at PHI	11/10/19 10/06/19	OPP: Never  Blocked Extra Point (Individual)  JETS: Henry Anderson (R. Succop) at TEN 12/02/18  OPP: Antwan Odom (M. Nugent), at TEN 12/23/07
Two+ Fumble Recoveries (Individual)  JETS: Darrelle Revis (2) at IND  OPP: Bashaud Breeland (2), vs. WAS	09/21/15 10/18/15	Missed Extra Point (Individual) JETS: Sam Ficken at BLT 12/12/19 OPP: Justin Tucker, at BLT 12/12/19
Fumble Rec. Returned for a Touchdown (Individual) JETS: Jamal Adams (25 yds) vs. NYG OPP: Orlando Scandrick (44 yds), at PHI	11/10/19 10/06/19	Kickoff Return for a Touchdown (Individual)  JETS: Andre Roberts (99t yds) vs. GB 12/23/18  OPP: Kenyan Drake (96t yds), at MIA 11/06/16
		Kickoff Return of 40+ Yards           JETS:         Vyncint Smith (78 yds) at MIA         11/03/19           OPP:         Kenyan Drake (96t yds), at MIA         11/06/16
		Punt Return for a Touchdown (Individual)JETS:Andre Roberts (78 yds) at DET09/10/18OPP:Kaelin Clay (60 yds), vs. CAR11/26/17
		Punt Return of 20+ Yards (Individual)JETS:Braxton Berrios (21 yds) at BLT12/12/19OPP:Dede Westbrook (24 yds), at JAX10/27/19
		Game-Winning Field Goal (Last 2:00 of 4Q or 0T)         JETS:       Sam Ficken (44 yds; 0:03 in 4Q) vs. MIA       12/08/19         OPP:       Cody Parkey (39 yd; 0:22 in 4Q), at MIA       10/22/17
		Five+ Field Goals AttemptedJETS:Jason Myers (5/5) at TEN12/02/18OPP:Jason Sanders (7/7), vs. MIA12/08/19
		Four+ Field Goals Made           JETS:         Jason Myers (5/5) at TEN         12/02/18           OPP:         Jason Sanders (7/7), vs. MIA         12/08/19
		Successful Onsides KickJETS:Chandler Catanzaro (M. Maye recovered), vs. LAC12/24/17OPP:Stephen Hauschka (S. Thomas recovered), vs. BUF11/02/17
		Failed Onsides KickJETS:Sam Ficken (J. Richards recovered) at BLT12/12/19OPP:Dustin Hopkins (Illegal Touch Pen.), at WAS11/17/19

# ROSTER BREAKDOWN



# **BUILDING THE JETS**



Free Agent

Free Agent

Free Agent

DRA	FT SELECTIONS	<i>13</i>	FRE	E AGENTS	<b>23</b>
Year	Player	<b>Draft Round</b>	Year	Player	<b>How Acquired</b>
2011	Bilal Powell	4	2014	Brent Qvale	Free Agent
2016	Jordan Jenkins	3	2016	Steve McLendon	Unrestricted FA • PIT
	Brandon Shell	5	2017	Kelvin Beachum	Unrestricted FA • JAX
	Lachlan Edwards	7a		Jonotthan Harrison	Free Agent
2017	Jamal Adams	1	2018	Brandon Copeland	Free Agent
	Marcus Maye	2		Neville Hewitt	Free Agent
2018	Sam Darnold	1		Harvey Langi	Free Agent
	Nathan Shepherd	3	2019	Josh Adams	Free Agent
	Folorunso Fatukasi	6b		Le'Veon Bell	Unrestricted FA • PIT
2019	Quinnen Williams	1		B.J. Bello	Free Agent
	Chuma Edoga	3b		Daniel Brown	Unrestricted FA • CHI
	Trevon Wesco	4		Tom Compton	Unrestricted FA • MIN
	Bless Austin	6		Blake Countess	Free Agent
				Jamison Crowder	Unrestricted FA • WAS
				David Fales	Free Agent
UND	RAFTED FREE AG	ENTS 4		Matthias Farley	Free Agent
Year	Player			Sam Ficken	Free Agent
2016	Robby Anderson			Leo Koloamatangi	Free Agent
2018	Frankie Luvu			Arthur Maulet	Free Agent
2019	Kyle Phillips			Ty Montgomery	Unrestricted FA • BLT
	1 (( 6 '				

TRAL	DE & WAIVER C	LAIMS 13
Year	Player	<b>Previous Team</b>
2016	Darryl Roberts	Claimed • NE
2017	Thomas Hennessey	Trade • IND
2018	Henry Anderson	Trade • IND
	Tarell Basham	Claimed • IND
2019	Braxton Berrios	Claimed • NE
	James Burgess	Claimed • MIA
	Maurice Canady	Claimed • BLT
	Nate Hairston	Trade • IND
	Bennett Jackson	Claimed • BLT
	Alex Lewis	Trade • BLT
	Conor McDermott	Claimed • BUF
	Demaryius Thomas	Trade • NE
	Jordan Willis	Claimed • CIN

Jeff Smith

### RESERVE LIST

Brian Poole

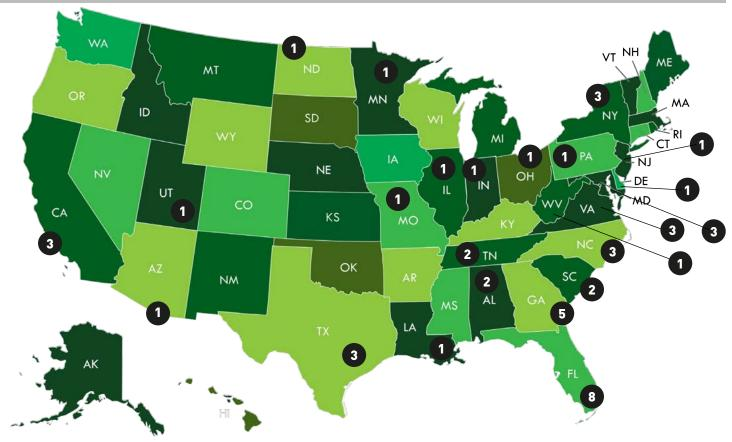
Vyncint Smith

Paul Worrilow

Player	Acquired	List
Josh Bellamy	UFA '19	Reserve/Injured
Kyron Brown	UFA '19	Reserve/injured
Trenton Cannon	D6c '18	Reserve/Injured
Blake Cashman	D5 '19	Reserve/Injured
Quincy Enunwa	D6b '14	Reserve/Injured
John Franklin-Myers	W '19	Reserve/Injured
Ryan Griffin	FA' 19	Reserve/Injured
Chris Herndon	D4 '18	Reserve/Injured
Trumaine Johnson	UFA '18	Reserve/Injured
Ryan Kalil	FA'19	Reserve/Injured
Albert McClellan	FA '19	Reserve/Injured
Rontez Miles	UdFA '13	Reserve/Injured
Jalin Moore	UdFA '19	Reserve/NFI
C.J. Mosley	UFA '19	Reserve/Injured
Brent Qvale	UdFA '14	Reserve/Injured
Trevor Siemian	UFA '19	Reserve/Injured
Avery Williamson	UFA '18	Reserve/Injured
Brian Winters	D3 '13	Reserve/Injured



## **HOMETOWN BREAKDOWN**



#### FLORIDA

Robby Anderson James Burgess Jonotthan Harrison Marcus Maye Brian Poole Bilal Powell Darryl Roberts Jeff Smith

#### GEORGIA

Henry Anderson Chuma Edoga Neville Hewitt Jordan Jenkins Demaryius Thomas

#### **CALIFORNIA**

Sam Darnold David Fales Leo Koloamatangi

#### MARYLAND

Brandon Copeland Blake Countess Nate Hairston

#### NEW YORK

Bless Austin Folorunso Fatukusi Thomas Hennessy

#### **NORTH CAROLINA**

**Braxton Berrios** Jamison Crowder Matthias Farley

Ft. Lauderdale Florida City Groveland Melbourne Bradenton Lakeland Lakeland St. Petersburg

## 5

Atlanta Atlanta Conyers Hamilton Montrose

3

Capistrano Beach

Salinas East Palo Alto

> 3 Sykesville Olney Frederick

3 Queens Far Rockaway Bardonia

3

Raleigh

Monroe

Charlotte

#### TEXAS

Jamal Adams Kelvin Beachum Ty Montgomery

#### VIRGINIA

Tarell Basham Daniel Brown Maurice Canady

#### ALABAMA

Steve McLendon Quinnen Williams

#### **SOUTH CAROLINA**

Brandon Shell Vyncint Smith

#### TENNESSEE

Conor McDermott Kyle Phillips

#### ARIZONA

Alex Lewis

#### DELAWARE

Paul Worrilow

#### ILLINOIS B.J. Bello

#### INDIANA

Sam Ficken

#### LOUISIANA

Lewisville Mexia Dallas

3

2

2

Ozark

Rocky Mount

Birmingham

Goose Creek

Columbus

Tempe

Wilmington

New Lenox

Valparaiso

1

Windsor

Richmond

MISSOURI

#### OHIO

Le'Veon Bell Reynoldsburg

#### PENNSYLVANIA

#### Nashville Nashville

Trevon Wesco

#### INTERNATIONAL

Lachlan Edwards Frankie Luvu Nathan Shepherd

Hastings, Australia Tafuna, American Samoa Ajax, Canada

Arthur Maulet MINNESOTA

## Tom Compton

#### Jordan Willis

#### **NEW JERSEY**

Bennett Jackson

#### NORTH DAKOTA

## Brent Qvale

Josh Adams UTAH

## Harvey Langi

WEST VIRGINIA

New Orleans

Rosemount

Kansas City

Hazlet

Williston

Warrington

West Jordan

Martinsburg

3

# **PERSONNEL MOVES**



-//4		JARY		27	СВ	Blessuan Austin	Selected in the NFL Draft (6)
		Name	Transaction		LB	Blake Cashman	Selected in the NFL Draft (5)
í í	CB	Tevaughn Campbell	Signed, Reserve/Future		TE	Trevon Wesco	Selected in the NFL Draft (4
•	DL	Charles Tapper	Signed, Reserve/Future		AY		
	WR	Stacy Coley	Signed, Reserve/Future			Name	Transaction
	LB	Harvey Langi	Signed, Reserve/Future	2	QB	Luke Falk	Claimed (MIA
	WR	Tim White	Signed, Reserve/Future	6	QB	Brandon Silvers	Waived
9	СВ	Arthur Maulet	Signed, Reserve/Future	10	DL	Justin Alexandre	Signed, Undrafted FA
			- · g,	. •	LB	Jeff Allison	Signed, Undrafted FA
		RUARY	Tuonoostion		S	John Battle	Signed, Undrafted FA
-		Name	Transaction	10	СВ	Kyron Brown	Signed, Undrafted FA
	С	Spencer Long	Released	. •	WR	Stacy Coley	Waived
	G	Jordan Morgan	Signed, FA		WR	Greg Dortch	Signed, Undrafted FA
11	AR	rch .			DL	Fred Jones	Signed, Undrafted FA
ay	Pos.	Name	Transaction		0L	Tyler Jones	Signed, Undrafted FA
3	RB	Isaiah Crowell	Released		C	Toa Lobendahn	Signed, Undrafted FA
	С	Jonotthan Harrison	Re-Signed, Unrestricted FA		T	Wyatt Miller	Signed, Undrafted FA
	DL	Steve McLendon	Re-Signed, Unrestricted FA		r RB	Jalin Moore	Signed, Undrafted FA
	G	Kelechi Osemele	Acquired via Trade (OAK)		LB	Jamey Mosley	Signed, Undrafted FA
	СВ	Darryl Roberts	Re-Signed, Unrestricted FA		SL	Kyle Phillips	Signed, Undrafted FA
5	DL	Henry Anderson	Re-Signed, Unrestricted FA		S	Santos Ramirez	Signed, Undrafted FA
	RB	Le'Veon Bell	Signed, Unrestricted FA (PIT)		CB	Rashard Robinson	Signed, Undrafted FA
	WR	Josh Bellamy	Signed, Unrestricted FA (CHI)		DL	Trevon Sanders	Signed, Undrafted FA
	K	Chandler Catanzaro	Signed, Unrestricted FA (CAR)		WR	Jeff Smith	Signed, Undrafted FA
	WR	Jamison Crowder	Signed, Unrestricted FA (WAS)		DL	Myquon Stout	Signed, Undrafted FA
	LB	C.J. Mosley	Signed, Unrestricted FA (BLT)		DL	Charles Tapper	Waived
	CB	Brian Poole	Signed, FA	14	T	Calvin Anderson	Claimed (NE
3	G	Tom Compton	Signed, Unrestricted FA (MIN)	14	T T	Dieugot Joseph	Waived
	LB	Neville Hewitt	Re-Signed, Unrestricted FA		WR	Xavier Ubosi	Claimed (NE
)	TE	Daniel Brown	Signed, Unrestricted FA (CHI)		WR	DeAngelo Yancey	Waived Waived
	T	Brent Qvale	Re-Signed, Unrestricted FA	16	WR	Robby Anderson	Re-Signed, Restricted FA
	TE	Eric Tomlinson	Re-Signed, FA	10	LB	Darron Lee	Traded (KC
l	QB	Trevor Siemian	Signed, Unrestricted FA (MIN)	20	Р	Matt Darr	Signed, FA
5	LB	Brandon Copeland	Re-Signed, Unrestricted FA	20	TE	Jordan Leggett	Waived
•	TE	Neal Sterling	Re-Signed, Unrestricted FA	21		Deonte Thompson	Signed, FA
3	WR	Deontay Burnett	Re-Signed, Exc. Rights FA	Ζ.Ι	WR WR	Xavier Ubosi	Signed, FA Waived
,	S	Jeremy Clark	Re-Signed, Exc. Rights FA	28	LB	James Burgess	Claimed (MIA
	QB	Davis Webb	Re-Signed, Exc. Rights FA	20	RB	Jalin Moore	Placed on Reserve/NF
9	G	Ben Braden	Re-Signed, Exc. Rights FA				rtaced on iteserve/ivi
,	S	Doug Middleton	Re-Signed, Exc. Rights FA				
		•	ne signed, Exc. riights i / r	Day		Name	Transaction
				10	RB	Bilal Powell	Re-Signed, FA
ay		Name	Transaction	11	TE	Neal Sterling	Released
	RB	De'Angelo Henderson	Re-Signed, Exc. Rights FA	12	S	Montrel Meander	Claimed (OAK
	LB	Frankie Luvu	Re-Signed, Exc. Rights FA	13	S	John Battle	Waived
	WR	Quadree Henderson	Claimed (NYG)		CB	Mark Myers	Signed, FA
	DL	Bronson Kaufusi	Re-Signed, Exc. Rights FA			•	
	LB	Anthony Wint	Re-Signed, Exc. Rights FA			Name	Transaction
)	QB	Brandon Silvers	Signed, FA	23	TE	Ryan Griffin	Signed, FA
2		3 Ty Montgomery	Signed, Unrestricted FA (BLT)	20	RB	De'Angelo Henderson	Waive
<b>,</b>	RB/WR		cated via International Player Pathway	24	TE	Temuchin Hodges	Signed, FA
5	DL		ected in the NFL Draft (Round 1)	26	DL	Fred Jones	Waived
6	Τ	Chuma Edoga	Selected in the NFL Draft (3b)	20	DL	1 1 EU JUNE3	vvalvec
	LD	laabai Dalita	Calcatad in the NEL Draft (2a)				

Selected in the NFL Draft (3a)

LB

Jachai Polite



# PERSONNEL MOVES

Day   Pos.   Name   Transaction   Waived   C   Ryan Maderson   Signed, FA   C   Tos Lobendahn   Waived   C   Ryan Kailt   Signed, FA   So davin liquebulike   Waived   C   Ryan Kailt   Signed, FA   So davin liquebulike   Waived   C   Ryan Kailt   Signed, FA   So davin liquebulike   Waived   C   Ryan Kailt   Signed, FA   So davin liquebulike   C   Waived   C   Ryan Kailt   Signed, FA   So davin liquebulike   C   Waived   C   Ryan Kailt   Signed, FA   So davin liquebulike   C   Ryan Kailt   Signed, FA   Signed,			-		31	Р	Matt Darr	Waived
C					01			
C   Ryan Anderson   Signed, FA   S   C   Gewin Ingrebulke   Waived   C   Toal Lobendahn   Waived   S   Derrick Kindred   Waived   C   Ryan Kalit   Signed, FA   S   Derrick Kindred   Waived   C   Ryan Kalit   Signed, FA   S   Derrick Kindred   Waived   C   Ryan Kalit   Signed, FA   S   Derrick Kindred   Waived   C   Ryan Kalit   Signed, FA   S   Derrick Waived   C   Ryan Kalit   Signed, FA   D. T   Trevon Sanders   Waived   T   Nick Truesdell   Signed, FA   D. T   Trevon Sanders   Waived   T   E   Nick Truesdell   Waived   T   E   Nick Truesde	-							
CB Dee Delaney Signed, FA Signed,	30							•
Tale Lobendahn Waived C Tale Lobendahn Waived C Tale Lobendahn Waived C Tale Lobendahn Waived C Tale Market C Tale Lobendahn Waived C Ryan Kalil Signed, FA S Jerremy Clark Waived S Godwin I gwebuike C Loimed [PHI] WR C Charone Peake Waived L S Jerremy Clark Waived C Tale Nick Truesdell Signed, FA S C B Alex Brown C Loimed [RLT] T E Nick Truesdell Signed, FA S C B Derrick Jones T E Nick Truesdell Waived C D Lake Lewis Acquired via Trade [BLT] T E Nick Truesdell Signed, FA S C B Derrick Jones T E Nick Truesdell Waived C D Lake Lewis Acquired via Trade [BLT] T E Nick Truesdell Waived C D Derrick Jones T E Nick Truesdell Waived C D Derrick Jones T E Nick Truesdell Waived C D Derrick Jones T E Nick Truesdell Waived C D Derrick Jones T E Nick Truesdell Waived C D Derrick Jones T E Nick Truesdell Waived C D Derrick Jones T E Nick Truesdell Waived C D Derrick Jones T E Nick Truesdell Waived C D Derrick Jones T E Nick Truesdell Waived C D Derrick Jones Waived C D Derrick Jones T E Nick Truesdell Waived C D Derrick Jones Waived C D Derrick Jones T E Nick Truesdell Waived C D Derrick Jones T E Nick Truesdell Waived C D Derrick Jones T E Nick Truesdell Waived C D Derrick Jones T E Nick Truesdell Waived C D Derrick Jones T E Nick Truesdell Waived C D Derrick Jones T E Nick Truesdell Waived C D Derrick Jones T E Nick Truesdell Waived C D Derrick Jones T E Nick Truesdell Waived C D Derrick Jones T E Nick Truesdell Waived C D Derrick Jones T E Nick Truesdell Waived C D Derrick Jones T E Nick Truesdell Waived C D Derrick Kindred C D Derrick Waived C D Derrick Kindred C D Derri			•	_				
Pos. Name   Transaction   Tr			•	3			•	
Day Pos, Name  Transaction  TE Temuchin Hodges  Waived C Ryan Kalil  Signed, FA S Jermy Clark S Godwin Igwebuike Claimed [PHI] UT Jer Jones TE Nick Truesdell Signed, FA C B Mark Myers TE Nick Truesdell Signed, FA C B Mark Myers TE Nick Truesdell Signed, FA C B Mark Myers TE Nick Truesdell Signed, FA C B Mark Myers TE Nick Truesdell Signed, FA C B Mark Myers TE Nick Truesdell Signed, FA TE N		С	Toa Lobendahn	Waived				
Day Pos. Name  Transaction 3 TE Temuchin Hodges C Ryan Kalit Signed, FA S Jeremy Clark Waived OL Tyler Jones Waived OL Tyler Jones Waived OL Tyler Jones Waived OL Tyler Jones Waived OL Alex Lewis Acquired via Trade (BLT) TE Nick Truesdelt TE Nick	AU		<b>UST</b>				•	
3 TE Temuchin Hodges (C Ryan Kalit (C Ryan K	Day	Pos.	Name	Transaction			•	
C Ryan Kalil Signed, FA S Jeremy Clark Waived S Godwin Igwebuike Claimed [PHI] OL Tyler Jones Waived TE Nick Truesdell Signed, FA CL Reversed Signed, FA Santos Ramirez Waived S Derrick Kindred Claimed (IND) S Santos Ramirez Signed, FA Signed,	3	TE	Temuchin Hodges	Waived		LB	_	
4 S Jeremy Clark Waived Claimed (PHI) WR Charone Peake Waived CL Tyler Jones Waived CL Tyler Jones Waived CL Waived		С	Ryan Kalil	Signed, FA				
S Godwin tgwebuike	4	S	Jeremy Clark	Waived			•	
TE Nick Truesdelt Signed, FA Kaylore de La Bachard Polite Waived WR Quadree Henderson Waived BC La Back Brown Claimed (PHI)  TE Nick Truesdelt Waived TE Nick Truesdelt Waived TE Nick Truesdelt Signed, FA TE Nick Truesde		S	•	Claimed (PHI)			-	
TE Nick Truesdelt Waived WR Quadree Henderson Waived WR Quadree Henderson Waived OF Description of the Waived WR Quadree Henderson Waived NR Quadree Henderson Waived OF Description of De		0L	•	Waived				
Section		TE	•	Signed, FA				
WR Quadree Henderson Waived 6 OL Alex Lewis Acquired via Trade (BLT) 10 C8 Derrick Jones 11 K Chandler Catanzaro Retired K Taylor Bertolet 11 K Chandler Catanzaro Retired K Taylor Bertolet 12 Signed, FA TE Nick Truesdell Waived K Taylor Bertolet Signed, FA TE Nick Truesdell Waived TE	5	СВ	Alex Brown	_				
TE Nick Truesdell Waived Derrick Jones Waived TE Nick Truesdell Signed, FA TE Nick Truesdell Waived Waived Waived TE Nick Truesdell Waived TE Nick Truesdell Waived Waived Waived Waived Waived Waived Waived TE Nick Truesdell Waived Waived Waived Waived Waived Waived Waived Waived DL Justin Alexandre Waived DL Ryan Anderson Waived DL Ben Braden Waived DL Waived Waived DL		WR	Quadree Henderson	Waived		-		
TE Nick Truesdell Waived TE Nick Truesdell Signed, FA TE Nick Truesdell Waived TE Nick Truesdell Signed, FA TE Nick Truesdell Waived TE Nick Truesdell Signed, FA TE Nick Truesdell Waived Waived Signed, FA TE Fic Tombinson Released Waived Waived Waived Waived Waived Waived Waived Signed, FA Te Waived Te Nick Truesdell Waived Waived Waived Waived Signed, FA Te Vick Maived Waived Waived Waived Waived Waived Waived DL Justin Alexandre Waived DL Ryan Anderson Waived DL Stephone Anthony Released DL Ben Braden Waived DL Waived	6	0L	Alex Lewis	Acquired via Trade (BLT)				
TE Nick Truesdell Signed, FA Retired K Taylor Bertolet Signed, FA Signed, FA LB Avery Williamson Placed on Reserve/Injured Santos Ramirez Waived WR J.J. Jones Waived WR J.J. Jones Waived S Santos Ramirez Signed, FA GE Dee Delaney Signed, FA Santos Ramirez Signed, FA Santos Ramirez Waived S Santos Ramirez Waived S Santos Ramirez Waived WR DL Justin Alexandre Waived T Calvin Anderson Waived A Bless Austin Placed on Reserve/NFI OL Ben Braden Waived CB Ryon Brown Waived CB Kyron Brown Waived CB Cootag Burnett Waived CB Tevaughn Campbell CB Tevaughn Campbell CB Tevaughn Canpbell Waived CB Cootag Burnett Waived CB Tevaughn Canpbell Waived CB Cootag Burnett Waived CB Cootag Burnett Waived CB Cootag Burnett Waived CB Cootag Burnett Waived CB Tevaughn Canpbell CB Randon Coneland Placed on Reserve/Suspended CB Bless Austin Placed on Reserve/Suspended CB Bl							•	
TE Nick Truesdelt Signed, FA C Jon Toth Waived K Taylor Bertolet Signed, FA C Jon Toth Waived LB Avery Wiltlamson Placed on Reserve/Injured Signed, FA C Signed, FA LB Avery Wiltlamson Placed on Reserve/Injured Signed, FA C Signed, FA LB Avery Wiltlamson Placed on Reserve/Injured Signed, FA C Calvin Anderson Signed, FA WR Signed, FA C Calvin Anderson Signed, FA C Calvin Anderson Signed, FA C Calvin Anderson Signed, FA C C Signed, FA C Sig	10			Waived			· ·	
K Chandler Catanzaro   Retired K Taylor Bertolet   Signed, FA								
K Taylor Bertolet Signed, FA TE Nick Truesdell Te Nathony Maived Te Nathone Signed, Practice Squad Te Nick Te Nathone Te Nick Truesdell Te	11			3				
13 CB Marcus Cooper TE Nick Truesdell Waived LB Albert McClellan Signed, FA Waived Signed, FA Avery Williamson Signed, FA Avery Williamson Signed, FA Avery Williamson Signed, FA Santos Ramirez Waived S Montrel Meander Waived S Montrel Meander Waived WR J. J Jones Waived WR J. Jones Waived S Santos Ramirez Signed, FA Santos Ramirez Waived S Santos Ramirez Waived S Santos Ramirez Signed, FA Santos Ramirez Waived WR J. J Jones Waived S Santos Ramirez Signed, FA Santos Ramirez Waived S Santos Ramirez Waived S Santos Ramirez Waived S Santos Ramirez Waived DL Justin Alexandre Waived DL Justin Alexandre Waived DL Stephone Anthony Released LB Stephone Anthony Released CB Kyron Brown Waived LB James Burgess Waived CB Kyron Brown Waived CB Kyron Brown Waived CB Kyron Brown Waived CB Tevaughn Campbell CB Tevaughn Campbell CB Tevaughn Campbell CB Marcus Cooper Released CB Released CB Marcus Cooper Reserve/Suspended LB James Burgess Signed, Practice Squad Signed, Practice Squad CB Banes Burgess Signed, Cooper Released CB Marcus Cooper Reserve/Suspended LB James Burgess Signed, Practice Squad Signed, Practice Squad CB Banes Banden Signed, Practice Squad CB Banes Banden Cooper Released CB Marcus Cooper Reserve/Suspended LB James Burgess Signed, Practice Squad Signed, Practice Squad Signed, Practice Squad CB Banes Banden Signed, Practice Squad Signed, Practice Squad CB Banes Banden Signed, Practice Squad CB Banes Banden Signed, Practice Squad CB Banes Banden Signed, Practice Squad CB Banes B								
TE Nick Truesdell Signed, FA LB Abert McClellan Stephone Anthony Signed, FA Calimed (IND) Signed, FA Wontrel Meander Waived WR J.J. Jones Waived Santos Ramirez Signed, FA WR J.J. Jones Waived Santos Ramirez Signed, FA Santos Ramirez Signed, FA WR J.J. Jones Waived Santos Ramirez Signed, FA Santos Ramirez Signed, FA WR J.J. Jones Waived Santos Ramirez Signed, FA Santos Ramirez Waived DL Justin Alexandre Waived DL Justin Alexandre Waived T Calvin Anderson Waived DL Ryan Anderson Waived LB Stephone Anthony Released LB James Burgess Waived LB James Burgess Waived LB James Burgess Waived CB Tevaughn Campbell CB Marcus Cooper Released RB Randon Conceland Placed on Reserve/Suspended LB James Burgess Waived CB Marcus Cooper Released CB Marcus Cooper Released LB James Burgess Signed, Practice Squad Signed, Practice Squad CB James Burgess Signed, Practice Squad CB Marcus Cooper Released LB James Burgess Signed, Practice Squad CB Marcus Cooper Released LB James Burgess Signed, Practice Squad CB Marcus Cooper Released LB James Burgess Signed, Practice Squad Signed, Practice Squad CB Marcus Cooper Released LB James Burgess Signed, Practice Squad Signed, Practice	13		•	3				
Albert McClellan	. •		•	_			•	walveu
LB Avery Williamson 20 LB Stephone Anthony 20 LB Stephone Anthony 21 S Santos Ramirez 22 WR Quincy Adeboyejo 23 CB Deer Delaney 24 CB Dee Delaney 25 Santos Ramirez 26 CB Nate Hairston 27 S Santos Ramirez 28 WR Quincy Adeboyejo 39 S Santos Ramirez 30 S Matthias Farley 30 S Matthias Farley 30 S Santos Ramirez 31 WR Quincy Adeboyejo 31 WR Quincy Adeboyejo 32 WR Quincy Adeboyejo 33 WR Quincy Adeboyejo 34 WR Quincy Adeboyejo 35 Santos Ramirez 36 S Santos Ramirez 37 Santos Ramirez 38 WR Quincy Adeboyejo 39 Waived 40 L Justin Alexandre 40 Calvin Anderson 40 Acquired via Trade (BLT) 40 S Santos Ramirez 41 WR Quincy Adeboyejo 42 WR Quincy Adeboyejo 43 WR Quincy Adeboyejo 44 WR Quincy Adeboyejo 45 Santos Ramirez 46 CB Ryron Brown 47 Calvin Anderson 48 Law Brown 48 Law Brown 48 Albert McClellan 48 Albert McClellan 49 Jeff Smith 40 Signed, Practice Squad 40 LB James Muried 40 LB James Muried 40 RB James Burgess 40 WR J.J. Jones 40 CB Alex Brown 40 Alex Brown 41 Denotay Burnett 41 DL Alexandre 42 WR J.J. Jones 44 Albert McClellan 45 Signed, Practice Squad 46 CB Alex Brown 47 Calvin Anderson 48 Paratton Berrios 48 Claimed (IND) 48 Paratton Berrios 48 Claimed (IND) 49 Ben Braden 40 CB Alex Brown 40 Alex Brown 40 Albert McClellan 40 Albert McClellan 41 Claimed (IND) 40 Ben Braden 41 DL Brent Quale 41 DL Brent Quale 42 WR J.J. Jones 43 WR Quincy Adeboyejo 44 WR J.J. Jones 45 Signed, Practice Squad 46 CB Alex Brown 47 Calvin Anderson 48 Paratton Berrios 48 Claimed (IND) 48 Craulined (IND) 48 Paratton Berrios 48 Claimed (IND) 49 Ben Braden 59 Claimed (ILAR) 69 Bennett Jackson 60 Claimed (ILAR) 69 Luke Falk 60 Bennett Jackson 60 Claimed (ILAR) 61 Bennett Jackson 61 Claimed (ILAR) 61 Bennett Jackson 61 Claimed (ILAR) 61 Bennett Jackson 61 Cl	17							
LB Stephone Anthony Signed, FA S Santos Ramirez Waived S Derrick Kindred Claimed (IND) S Montrel Meander Waived WW J.J. Jones Waived WW J.J. Jones Waived S Santos Ramirez Signed, FA Waived WW J.J. Jones Waived S Santos Ramirez Signed, FA Waived S Santos Ramirez Waived S Santos Ramirez Waived DL Justin Alexandre Waived DL Justin Alexandre Waived LB Stephone Anthony Released LB Stephone Anthony Relased CB Bless Austin Placed on Reserve/NFI OL Ben Braden Waived CB Kyron Brown Waived CB Kyron Brown Waived CB Kyron Brown Waived CB Kyron Brown Waived CB Alex Brown Waived CB Tevaughn Campbell CB Marcus Cooper LB Randon Coneland Placed on Reserve/Suspended CB Randon Coneland Placed on Reserve/Suspended LB James Burgess Signed, Practice Squad Rived Waived CB Randon Coneland Placed on Reserve/Suspended CB Bandon Coneland Placed on Reserve/Suspended CB Randon Coneland Placed on Reserve/Suspended CB Bandon Coneland Placed on Rese	• •			_	Day			
S Santos Ramirez Waived S Derrick Kindred Claimed (IND) S Montrel Meander Waived WR J.J. Jones Waived WR J.J. Jones Waived S Santos Ramirez Signed, FA WR J.J. Jones Waived S Santos Ramirez Signed, FA S Santos Ramirez Waived S Santos Ramirez Waived D S Brandon Bryant Waived D S Matthias Farley Signed, FA S Santos Ramirez Waived D L Justin Alexandre Waived D L Justin Alexandre Waived D L Ryan Anderson Waived D L Ben Braden Signed, FA S Santos Ramirez Waived D L Ben Braden Waived D L Ben Braden Waived D Ryan Anderson Waived D Ryan Braden Waived D Ryan Braden Waived D Ryan Braden Waived D Ryan Braden Campland Waived D Ryan Braden Placed on Reserve/NFI D Released D Ryron Brown Waived D Ryan Braden Signed, Practice Squad D Ryan Braden Reserve/NFI D Ryan Braden Ryaived D Ryan Braden Ryaived D Ryan Braden Ryaived D Ryan Braden Ryaived D Ryan Braden Signed, Practice Squad D Ryan Braden Ryaived D Ryan Braden Ryaived D Ryan Anderson Ryaived D Ryan Braden Ryai	20		•	-	1			
S Derrick Kindred S Montrel Meander Waived S Montrel Meander Waived WR J.J. Jones Waived WR J.J. Jones Waived S Santos Ramirez Signed, FA S Santos Ramirez Signed, Practice Squad Signed, Practice Squad Signed, Practice Squad Signed, Practice Squad Signed,				_				
S Montrel Meander  Waived  WR J.J. Jones  Dee Delaney S Santos Ramirez  Signed, FA  Waived S Santos Ramirez  Signed, FA  WR Greg Dortch Waived S Santos Ramirez  Signed, FA  WR Greg Dortch WR Greg Dortch Waived S Santos Ramirez  Signed, FA  LEVIL John Franklin-Myers Claimed (LAR)  REWR Valentine Holmes Signed, Practice Squad  WR Quincy Adeboyejo DL Justin Alexandre T Calvin Anderson UR Ryan Anderson Waived LB Stephone Anthony Released CB Alex Brown CB Kyron Brown Waived LB James Burgess Waived CB Kyron Brown Signed, Practice Squad CB Kyron Brown Signed, Practice Squad CB Kyron Brown Waived CB Marcus Cooper Released CB Brandon Copeland CB Ward Quincy Adeboyejo Claimed (LAR) CB Kyron Brown Waived WR Jeff Smith Signed, Practice Squad K Kaare Vedvik Claimed (MIN) Claimed (BLT) CLAPI	20						•	
WR Quincy Adeboyejo   Signed, FA   WR Quincy Adeboyejo   Waived   Santos Ramirez   Signed, FA   Signed, FA   Signed, FA   Santos Ramirez   Signed, FA   Signed, Factice Squad   S								
WR J.J. Jones Waived 26 CB Dee Delaney Waived S Santos Ramirez Signed, FA S Brandon Bryant Waived S Santos Ramirez Signed, FA S Brandon Bryant Waived S Santos Ramirez Waived DL Justin Alexandre Waived DL Justin Alexandre Waived LB Stephone Anthony Released CB Bless Austin Placed on Reserve/NFI OL Ben Braden Waived LB James Burgess Waived LB James Burgess Waived CB Kyron Brown Waived LB James Burgess Waived CB Marcus Cooper Released LB Brandon Coneland Placed on Reserve/Suspended LB Brandon Coneland Placed on Reserve/Suspended LB Brandon Coneland Placed on Reserve/Suspended LB James Burgess Signed, Practice Squad Reserve/Suspended LB James Burgess Signed, Practice Squad Released LB Brandon Coneland Placed on Reserve/Suspended LB James Burgess Signed, Practice Squad Released LB Brandon Coneland Placed on Reserve/Suspended LB James Burgess Signed, Practice Squad Released LB James Burgess Signed, Practice Squad Released Released From Practice Squad Released LB James Burgess Signed, Practice Squad Released Released From Practice Squad Released LB James Burgess Signed, Practice Squad Released Released From Practice Squad Released Signed, Practice Squad Released Released From Practice Squad Released Signed, Practice Squad Released Signed, Practice Squad Released Released From Practice Squad Released Signed, Practice Squad Released Signed, Practice Squad Released From Practice Squad Released Signed, Practice Squad Released From Practice Squad Released Signed, Practice Squad Released From Practice Squad Released From Practice Squad Released Signed, Practice Squad Released From Practice Squad Released From Practice Squad Released Signed, Practice Squad Released From Practice Squad Released From Practice Squad Released From Practice Squad Released Signed, Practice Squad Released From Practi	22						•	
26 CB Dee Delaney Signed, FA S Santos Ramirez Signed, FA 27 CB Nate Hairston Acquired via Trade (BLT) S Brandon Bryant Waived S Santos Ramirez Signed, FA S Brandon Bryant Waived S Santos Ramirez Waived DL Justin Alexandre Waived DL Ryan Anderson Waived LB Stephone Anthony Released CB Bless Austin Placed on Reserve/NFI OL Ben Braden Waived CB Kyron Brown Waived CB Tevaughn Campbell CB Marcus Cooper CB Marcus				_			_	
S Santos Ramirez Signed, FA 29 CB Nate Hairston Acquired via Trade (BLT) S Brandon Bryant Waived 30 S Matthias Farley Signed, FA S Santos Ramirez Waived DL Justin Alexandre Waived DL Ryan Anderson Waived LB Stephone Anthony Released LB Stephone Anthony Released CB Bless Austin Placed on Reserve/NFI OL Ben Braden Waived CB Kyron Brown Waived CB Marcus Cooper Released CB Waived C	26							
RBWR Valentine Holmes Signed, Practice Squad Matthias Farley Signed, FA Signed, Practice Squad LB Albert McClellan Released LB Jamey Mosley Signed, Practice Squad K Kaare Vedvik Claimed (MIN) Signed, Practice Squad K Kaare Vedvik Signed, Practice Squad WR Greg Dortch Signed, Practice Squad WR Greg Dortch Signed, Practice Squad WR Greg Dortch Signed, Practice Squad WR Jeff Smith Signed, Practice Squad K Kaare Vedvik Signed, Practice Squad WR Greg Dortch Signed, Practice Squad WR Josh Malone Signed, Practice Squad VR Greg Dortch Signed, Practice Squad V			•				•	
S Brandon Bryant Waived S Matthias Farley Signed, FA S Santos Ramirez Waived DL Justin Alexandre Waived T Calvin Anderson Waived LB Stephone Anthony Released CB Bless Austin Placed on Reserve/NFI OL Ben Braden CB Kyron Brown Waived CB Kyron Brown Waived LB James Burgess Waived CB Tevaughn Campbell CB Marcus Cooper CB Marcus Maived CB Marcus Cooper CB Marcus Coo	29							
S Matthias Farley Signed, FA S Santos Ramirez Waived DL Justin Alexandre Waived DL Ryan Anderson OL B Stephone Anthony Released CB Alex Brown CB Alex Brown CB Kyron Brown LB James Burgess WR Deontay Burnett CB Tevaughn Campbell CB Marcus Cooper Released LB B Randon Coneland Placed on Reserve/Suspended LB Signed, FA S Doug Middleton Waived LB Jamey Mosley Signed, Practice Squad K Kaare Vedvik Claimed [MIN] Signed, Practice Squad K Kaare Vedvik Claimed [MIN] Signed, Practice Squad K Kaare Vedvik Claimed [MIN] Signed, Practice Squad WR Greg Dortch Signed, Practice Squad UR B Albert McClellan Signed, Practice Squad VR Deontay Burnett Waived CB Marcus Cooper Released LB B Rrandon Coneland Placed on Reserve/Suspended LB James Burgess Signed, Practice Squad II OL Ben Braden Released LB James Burgess Signed, Practice Squad Released LB James Burgess Signed, Practice Squad Released Signed, Practice Squad Released II OL Ben Braden Released Released LB James Burgess Signed, Practice Squad Released II OL Ben Braden Released Released II OL Ben Braden Released Signed, Practice Squad Signed, Practice Squad II OL Ben Braden Released Released II OL Ben Braden Released Signed, Practice Squad Signed, Practice Squad II OL Ben Braden Released II OL Ben Brade				·				
S Santos Ramirez  Waived  DL Justin Alexandre  T Calvin Anderson  OL Ryan Anderson  UB Stephone Anthony  CB Bless Austin  CB Alex Brown  CB Kyron Brown  LB James Burgess  WR Deontay Burnett  CB Tevaughn Campbell  CB Marcus Cooper  Released  LB Santos Ramirez  Waived  Waived  Waived  WR Jeff Smith  Signed, Practice Squad  K Kaare Vedvik  Claimed (MIN)  Released  WR Josh Adams  Signed, Practice Squad  WR Greg Dortch  Signed, Practice Squad  UB Rent Qvale  WR Josh Malone  Signed, Practice Squad  WR Josh Malone  Signed, Practice Squad  UB Rent Qvale  WR Josh Malone  Signed, Practice Squad  UB Rent Qvale  WR Josh Malone  Signed, Practice Squad  UB Rent Qvale  WR Josh Malone  Signed, Practice Squad  UB Rent Qvale  WR Josh Malone  Signed, Practice Squad  UB Rent Qvale  WR Josh Malone  Signed, Practice Squad  UB Rent Qvale  Placed on Reserve/Suspended  UB WR Josh Malone  Signed, Practice Squad  UB Rent Qvale  Placed on Reserve/Suspended  UB WR Josh Malone  Signed, Practice Squad  UB Rent Qvale  UB WR Josh Malone  Signed, Practice Squad  UB Rent Qvale  UB WR Josh Malone  Signed, Practice Squad  UB WR Josh Malone  Signed, Practice Squad  UB Rent Qvale  UB WR Josh Malone  Signed, Practice Squad  UB Rent Qvale  UB WR Josh Malone  Signed, Practice Squad  UB Rent Qvale  UB WR Josh Malone  Signed, Practice Squad  UB Rent Qvale  UB WR Josh Malone  Signed, Practice Squad  UB WR Josh Malone  Signed, Practice Squad  UB Rent Qvale  UB WR Josh Malone  Signed, Practice Squad  UB WR Josh Malone  Signed Practice Squad  UB WR Josh Malone  Signed Practice Squad  UB WR Josh Malone	30		•					
31 WR Quincy Adeboyejo Waived DL Justin Alexandre Waived T Calvin Anderson Waived LB Stephone Anthony Released CB Bless Austin Placed on Reserve/NFI OL Ben Braden CB Kyron Brown LB James Burgess WR Deontay Burnett CB Tevaughn Campbell CB Marcus Cooper Released LB Brandon Coneland Placed on Reserve/Suspended LB Brandon Coneland Placed on Reserve/Suspended LB James Burgess Signed Practice Squad WR Jeff Smith Signed, Practice Squad K Kaare Vedvik Claimed (MIN) Signed, Practice Squad K Kaare Vedvik Claimed (MIN) Signed, Practice Squad K Kaare Vedvik Claimed (MIN) Signed, Practice Squad WR Greg Dortch Signed, Practice Squad UR Benery Valved WR Josh Malone Signed, Practice Squad UR WR Josh Malone Signed, Practice Squad DL Nathan Shepherd Placed on Reserve/Suspended LB James Burgess Signed, Practice Squad Signed, Practice Squad DL Ben Braden Released From Practice Squad LB James Burgess Signed, Practice Squad Signed, Practice Squad DL Ben Braden Released From Practice Squad LB James Burgess Signed, Practice Squad Signed, Practice Squad DL Ben Braden Released From Practice Squad LB James Burgess Signed, Practice Squad Signed, Practice Squad DL Ben Braden Released From Practice Squad Signed, Practice Squad Signed, Practice Squad DL Ben Braden Released From Practice Squad Signed, Practice Squad Signed, Practice Squad Signed, Practice Squad Signed, Practice Squad DL Ben Braden Released From Practice Squad Signed, Practice Squad Signed, Practice Squad Signed, Practice Squad Signed, Practice Squad RB From Practice Squad Signed, Practice			•	_			•	
DL Justin Alexandre Waived T Calvin Anderson Waived OL Ryan Anderson Waived LB Stephone Anthony Released CB Bless Austin Placed on Reserve/NFI OL Ben Braden Waived CB Kyron Brown Waived LB James Burgess Waived WR Deontay Burnett Waived CB Marcus Cooper Released LB Brandon Copeland Placed on Reserve/Suspended  Waived WR Greg Dortch Signed, Practice Squad WR Josh Malone Signed, Practice Squad WR Josh Malone Signed, Practice Squad WR Josh Malone Signed, Practice Squad UR Signed, Practice Squad WR Greg Dortch Signed, Practice Squad WR Josh Malone Signed, Practice Squad UR Scam Ficken Signed, Practice Squad UR Scam Ficken Signed, Practice Squad UR Sam Ficken Signed, Practice Squad UR Scam Ficken Signed, Practice Squad UR Scame Vedvik Scam Ficken Signed, Practice Squad UR Scame Vedvik S	31							
T Calvin Anderson Waived OL Ryan Anderson Waived LB Stephone Anthony Released CB Bless Austin Placed on Reserve/NFI OL Ben Braden Waived CB Kyron Brown Waived LB James Burgess Waived WR Deontay Burnett Waived CB Marcus Cooper Released LB Brandon Copeland Placed on Reserve/Suspended  K Kaare Vedvik Claimed [MIN]  Released Waived WR Greg Dortch Signed, Practice Squad WR Greg Dortch Signed, Practice Squad UR Greg Dortch Signed, Practice Squad WR Greg Dortch Signed, Practice Squad UR Sam Ficken Signed, Practice Squad UR Sam Fic	•							
OL Ryan Anderson  Bless Austin  CB Bless Austin  CB Alex Brown  CB Kyron Brown  LB James Burgess  WR Deontay Burnett  CB Tevaughn Campbell  CB Marcus Cooper  CB Marcus Cooper  CB Marcus Cooper  CB Ryan Anderson  Waived  CB Released  CB Stephone Anthony  Released  CB Stephone Anthony  Released  WR Greg Dortch  LB Albert McClellan  Signed, Practice Squad  WR Greg Dortch  Signed, Practice Squad  UR WR Josh Malone  Signed, Practice Squad  VR Sam Ficken  K Kaare Vedvik  DL Nathan Shepherd  Placed on Reserve/Suspended  Nathan Shepherd  Placed on Reserve/Suspended  DL Nathan Shepherd  Placed on Reserve/Suspended  Nathan Shepherd  Nathan Shepherd  Placed on Reserve/Suspended  Nathan Shepherd  Nath								
LB Stephone Anthony CB Bless Austin CB Alex Brown CB Kyron Brown LB James Burgess WR Deontay Burnett CB Tevaughn Campbell CB Marcus Cooper CB Marcus Cooper CB Marcus Cooper CB Marcus Cooper CB Released CB Stephone Anthony Released CB Bless Austin CP Placed on Reserve/NFI CB Alex Brown Waived WR Greg Dortch Signed, Practice Squad WR Greg Dortch CB Albert McClellan CB Albert McClellan CB Albert McClellan CD Brent Qvale CD WR Josh Malone CD WR Sam Ficken CD Nathan Shepherd CD Nathan Shepherd CD Ben Braden CD Brent Qvale CD Brent Qvale CD Braced on Reserve/Suspended CD Braced on Reserv					2			
CB Bless Austin Placed on Reserve/NFI OL Ben Braden Waived CB Alex Brown Waived LB James Burgess Waived WR Deontay Burnett CB Marcus Cooper Released LB Brandon Copeland Placed on Reserve/Suspended WR Brandon Copeland Placed on Reserve/Suspended WR Greg Dortch Signed, Practice Squad LB Albert McClellan Signed, FA OL Brent Qvale Placed on Reserve/Injured WR Josh Malone Signed, Practice Squad WR Josh Malone Signed, Practice Squad WR Sam Ficken Signed, Practice Squad WR Kaare Vedvik DL Nathan Shepherd Placed on Reserve/Suspended LB James Burgess Signed, Practice Squad LB James Burges Signed, Practice Squad LB James			,				_	
OL Ben Braden Waived CB Alex Brown Waived CB Kyron Brown Waived LB James Burgess Waived WR Deontay Burnett Waived CB Tevaughn Campbell CB Marcus Cooper Released LB Brandon Copeland Placed on Reserve/Suspended  Waived LB Albert McClellan Signed, FA  OL Brent Qvale Placed on Reserve/Injured  WR Josh Malone Signed, Practice Squad  K Kaare Vedvik Waived  DL Nathan Shepherd Placed on Reserve/Suspended  10 K Sam Ficken Signed, Free Agent  K Kaare Vedvik Placed on Reserve/Suspended  DL Nathan Shepherd Released From Practice Squad  DL Ben Braden Signed, FA  OL Brent Qvale Placed on Reserve/Injured  WR Josh Malone Signed, Practice Squad  K Kaare Vedvik Placed on Reserve/Suspended  DL Nathan Shepherd Released From Practice Squad  DL Ben Braden Signed, FA  UR Josh Malone Signed, Practice Squad  K Kaare Vedvik Suspended  DL Ben Braden Signed, Practice Squad  Signed, FA  UR Josh Malone Signed, FA  UR Josh Malone Signed, Practice Squad  K Kaare Vedvik Suspended  DL Nathan Shepherd Released Signed, Practice Squad  DL Ben Braden Signed, FA  UR Josh Malone Signed, FR  UR Jos			'				•	
CB Alex Brown CB Kyron Brown LB James Burgess WR Deontay Burnett CB Tevaughn Campbell CB Marcus Cooper CB Marcus Cooper CB Alex Brown CB Alex Brown Waived CB Tevaughn Campbell CB Marcus Cooper								3
CB Kyron Brown LB James Burgess Waived WR Deontay Burnett Waived CB Tevaughn Campbell Waived CB Marcus Cooper Released LB Brandon Copeland Placed on Reserve/Suspended Waived LB Brandon Copeland Placed on Reserve/Suspended Waived UL Nathan Shepherd DL Nathan Shepherd Placed on Reserve/Suspended UB James Burgess Signed, Practice Squad DL Nathan Shepherd Released from Practice Squad LB James Burgess Signed, Practice Squad DL Nathan Shepherd Signed, Practice Squad								•
LB James Burgess Waived Waived Waived CB Tevaughn Campbell Waived CB Marcus Cooper Released LB Brandon Copeland Placed on Reserve/Suspended LB Brandon Copeland Placed on Reserve/Suspended LB James Burgess Signed, Free Agent K Kaare Vedvik Waived DL Nathan Shepherd Placed on Reserve/Suspended LB James Burgess Signed, Practice Squad								
WR Deontay Burnett  CB Tevaughn Campbell  CB Marcus Cooper  Released  LB Brandon Copeland  Placed on Reserve/Suspended  K Kaare Vedvik  DL Nathan Shepherd  Placed on Reserve/Suspended  11 OL Ben Braden  Released  LB James Burgess  Signed, Practice Squad					10			Signed, Free Agent
CB Tevaughn Campbell Waived CB Marcus Cooper Released LB Brandon Copeland Placed on Reserve/Suspended LB James Burgess Signed, Practice Squad			_					
CB Marcus Cooper Released I OL Ben Braden Released from Practice Squad  LB Brandon Copeland Placed on Reserve/Suspended LB James Burgess Signed, Practice Squad							·	•
LB Brandon Coneland Placed on Reserve/Suspended LB James Burgess Signed, Practice Squad					11			Released from Practice Squad
WR Quincy Enunwa Placed on Reserve/Injured			•				•	Signed, Practice Squad
		_5	2. and on coperand	. tada dii itada ve, dadpenata		WR	Quincy Enunwa	Placed on Reserve/Injured

# **PERSONNEL MOVES**



#### SEPTEMBER CONTINUED

Day	Pos.	Name	Transaction
11	WR	Demaryius Thomas	Acquired via Trade (NE)
	DL	Jordan Willis	Claimed (CIN)
16	QB	Luke Falk	Signed from Practice Squad
	S	Bennett Jackson	Waived
17	S	Bennett Jackson	Signed, Practice Squad
18	QB	David Fales	Signed, Free Agent
	QB	Trevor Siemian	Placed on Reserve/Injured
23	QB	David Fales	Released
	WR	Vyncint Smith	Signed from HST Practice Squad
25	TE	lan Bunting	Released from Practice Squad
	QB	Mike White	Signed, Practice Squad

00		)BER	
Day	Pos.	Name	Transaction
1	OL	Calvin Anderson	Signed from Jets Practice Squad (DEN)
	OL	Brandon Hitner	Signed, Practice Squad
4	DL	John Franklin-Mye	rs Placed on Reserve/Injured
	QB	David Fales	Signed, Free Agent
	DL	Bronson Kaufusi	Waived
	OL	Conor McDermott	Claimed (BUF)
5	LS	Thomas Hennessy	Signed, Contract Extension
7	DL	Bronson Kaufusi	Signed, Practice Squad
	LB	Jamey Mosley	Released from Practice Squad
12	LB	Brandon Copeland	Returned from Suspension
	QB	Luke Falk	Waived
	DL	Steve McLendon	Signed, Contract Extension
14	LB	Frankie Luvu	Waived
	TE	Chris Herndon	Returned from Suspension
15	S	Bennett Jackson	Signed from Jets Practice Squad (BLT)
	0L	Corbin Kaufusi	Signed, Practice Squad
	СВ	Arthur Maulet	Waived
	S	Blake Countess	Signed, Free Agent
16	WR		ned from Jets Practice Squad (CAR)
	LB	Frankie Luvu	Signed, Practice Squad
17	OL		aced on Practice Squad Reserve/Injured
	СВ	Arthur Maulet	Signed, Practice Squad
26	LB	James Burgess	Signed from Practice Squad
	OL	Kelechi Osemele	Waived
	LB	Ukeme Eligwe	Signed to Practice Squad
29	DL	Leonard Williams	Traded (NYG)
30	LB	B.J. Bello	Signed, Free Agent
	0L	Leo Koloamatangi	Signed to Practice Squad
	LB	Albert McClellan	Placed on Reserve/Injured
	CB	Arthur Maulet	Signed from Practice Squad

#### NOVEMBER

Day	Pos.	Name	Transaction
1	RB	Trenton Cannon	Placed on Reserve/Injured
	LB	Blake Cashman	Placed on Reserve/Injured
	LB	Frankie Luvu	Signed from Practice Squad
	LB	Jamey Mosley	Signed, Practice Squad
	DL	Nathan Shepherd	Returned from Suspension
5	RB	Josh Adams	Signed from Practice Squad
	WR	Josh Bellamy	Placed on Reserve/Injured
	СВ	Trumaine Johnson	Placed on Reserve/Injured
	LB	Paul Worrilow	Signed, Free Agent
6	СВ	Maurice Canady	Claimed (BLT)
	S	Rontez Miles	Placed on Reserve/Injured
	OL	James Murray	Signed, Practice Squad
8	СВ	Bless Austin	Activated from Reserve/NFI
	LB	B.J. Bello	Waived
12	LB	B.J. Bello	Signed, Free Agent
	СВ	Kyron Brown	Signed from Practice Squad
	TE	Chris Herndon	Placed on Reserve/Injured
	OL	Brian Winters	Placed on Reserve/Injured
16	С	Ryan Kalil	Placed on Reserve/Injured
	OL	Leo Koloamatangi	Signed from Practice Squad
20	OL	Ryan Crozier	Signed, Practice Squad
22	RB/WR	Nalentine Holmes	Released from Practice Squad
23	TE	Ryan Griffin	Signed, Contract Extension
25	LB	Jamey Mosley	Released from Practice Squad
	LB	Wyatt Ray	Signed, Practice Squad
		<b></b>	

#### 

Day	Pos.	Name	Transaction
3	S	Bennett Jackson	Claimed (BLT)
	LB	C.J. Mosley	Placed on Reserve/Injured
9	СВ	Kyron Brown	Placed on Reserve/Injured
	OL	Brad Lundblade	Signed, Practice Squad
	WR	Jeff Smith	Signed from Practice Squad
12	TE	Ryan Griffin	Placed on Reserve/Injured
	0L	Brent Qvale	Returned from Reserve/Injured



#### **QUARTERBACKS · 2**





SAM **DARNOLD** 

#### RUNNING BACKS • 4



LE'VEON **BELL** 

**FALES** 



POWELL 36



JOSH **ADAMS** 





#### WIDE RECEIVERS • 6



**BRAXTON BERRIOS** 



**ROBBY ANDERSON** 




Jeff 16 **SMITH** 



VYNCINT **SMITH** 



**DEMARYIUS THOMAS** 



**JAMISON CROWDER** 

TIGHT ENDS • 2



**TREVON WESCO** 



**BROWN** 



#### OFFENSIVE LINE • 9



LE0 63 KOLOAMATANGI



**KELVIN** 68 **BEACHUM** 



**CONOR McDERMOTT** 



LEWIS 72



SHELL 75



CHUMA **EDOGA** 



COMPTON



HARRISON 79



**BRENT QVALE** 



#### CORNERBACKS • 6



NATE **HAIRSTON** 



ARTHUR **MAULET** 



27 DARRYL **ROBERTS** 



AUSTIN 34





POOLE 37



**MAURICE CANADY** 



#### SAFETIES • 5



MAYE 32



countess 33



**JAMAL ADAMS** 



BENNETT 39 **JACKSON** 



**FARLEY** 



#### LINEBACKERS • 9



40 WORRILOW




4 LANGI



46 HEWITT



48 JENKINS



49 BELLO 50



T FRANKIE LUYU



COPELAND



58 BURGESS



93

TARELL **BASHAM** 



#### **DEFENSIVE LINE • 7**



60



94

**WILLIS** 



**FOLORUNSO FATUKASI** 



QUINNEN 95 **WILLIAMS** 



**HENRY** 96 **ANDERSON** 



**NATHAN** 97 **SHEPHERD** 



**KYLE** 98 **PHILLIPS** 



43



#### SPECIALISTS · 3





### **DEPTH CHART**

Depth Chart was compiled by the New York Jets Communications Department

OFF	<b>4</b> /4	SE.					
WR	11	Robby Anderson	17	Vyncint Smith			
LT	68	Kelvin Beachum	69	Conor McDermott			
LG	71	Alex Lewis	69	Conor McDermott			
С	78	Jonotthan Harrison	63	Leo Koloamatangi			
RG	77	Tom Compton	79	Brent Qvale			
RT	75	<u>Chuma Edoga</u>	72	Brandon Shell	79	Brent Qvale	
TE	87	Daniel Brown	85	<u>Trevon Wesco</u>			
WR	82	Jamison Crowder	10	Braxton Berrios			
WR	18	Demaryius Thomas	16	<u>Jeff Smith</u>			
QB	14	Sam Darnold	3	David Fales			
RB	26	Le'Veon Bell	88	Ty Montgomery	29	Bilal Powell	
					36	Josh Adams	
DEF	<i>4</i>	SE					
DL	96	Henry Anderson	97	Nathan Shepherd	60	Jordan Willis	
DL	99	Steve McLendon	94	Folorunso Fatukasi			
DL	95	<b>Quinnen Williams</b>	98	Kyle Phillips			
OLB	48	Jordan Jenkins	93	Tarell Basham			
ILB	58	James Burgess	49	B.J. Bello			
ILB	46	Neville Hewitt	40	Paul Worrilow			
OLB	51	Brandon Copeland	44	Harvey Langi	50	Frankie Luvu	
CB	21	Nate Hairston	23	Arthur Maulet	31	Bless Austin	
СВ	27	Darryl Roberts	34	Brian Poole	37	Maurice Canady	
SS	33	Jamal Adams	41	Matthias Farley			
FS	20	Marcus Maye	32	Blake Countess	39	Bennett Jackson	
SPE	CIA	L TEAMS					
K	9	Sam Ficken					
Р	4	Lachlan Edwards					
Н	4	Lachlan Edwards					
PR	10	Braxton Berrios	82	Jamison Crowder			
KR	17	Vyncint Smith	88	Ty Montgomery			
LS	42	Thomas Hennessy					
		•					

**KEY:** ROOKIE

# **ALPHABETICAL ROSTER**



	NA NA P					<b>-</b> 1/-	0011555		11614 : 5 5
NO.	NAME	POS	HT	WT	AGE	EXP	COLLEGE	HOMETOWN	HOW ACQ.
33	Adams, Jamal	S	6-1	213	24	3	LSU	Lewisville, TX	D1-17
36	Adams, Josh	RB	6-2	225	23	2	Notre Dame	Warrington, PA	FA-19
96	Anderson, Henry	DL	6-6	301	28	5	Stanford	Atlanta, GA	T-18 (IND)
11	Anderson, Robby	WR CB	6-3 6-1	190 198	26 23	4 R	Valencia College	Ft. Lauderdale, FL	FA-16
31 93	Austin, Bless Basham. Tarell	LB	6-4	266	23 25	3	Rutgers Ohio	Queens, NY Rocky Mount, VA	D6-19 W-18 (IND)
68	Beachum, Kelvin	T	6-3	308	30	8	Southern Methodist	Mexia, TX	UFA-17 (JAX)
26	Bell, Le'Veon	RB	6-3 6-1	225	27	6	Michigan State	Reynoldsburg, OH	UFA-17 (JAX)
49	Bello, B.J.	LB	6-3	229	25	2	Illinois State	New Lenox, IL	FA-19
10	Berrios, Braxton	WR	5-9	190	24	2	Miami (FL)	Raleigh, NC	W-19 (NE)
87	Brown, Daniel	TE	6-5	247	27	5	James Madison	Windsor, VA	UFA-19 (CHI)
58	Burgess, James	ĹB	6-0	230	25	3	Louisville	Florida City, FL	W-19 (MIA)
37	Canady, Maurice	CB	6-1	193	25	4	Virginia	Richmond, VA	W-19 (BLT)
77	Compton, Tom	G	6-6	315	30	7	South Dakota	Rosemount, MN	UFA-19 (MIN)
51	Copeland, Brandon	LB	6-3	263	28	5	Pennsylvania	Sykesville, MD	FA-18
32	Countess, Blake	S	5-10	191	26	4	Auburn	Olney, MD	FA-19
82	Crowder, Jamison	WR	5-9	177	26	5	Duke	Monroe, NC	UFA-19 (WAS)
14	Darnold, Sam	QB	6-3	225	22	2	Southern California	Capistrano Beach, CA	D1-18
75	Edoga, Chuma	Т	6-3	308	22	R	Southern California	Atlanta, GA	D3b-19
4	Edwards, Lachlan	Р	6-4	209	27	4	Sam Houston State	Hastings, Australia	D7a-16
3	Fales, David	QB	6-1	210	29	5	San Jose State	Salinas, CA	FA-19
41	Farley, Matthias	S	5-11	204	27	4	Notre Dame	Charlotte, NC	FA-19
94	Fatukasi, Folorunso	DL	6-4	318	24	2	Connecticut	Far Rockaway, NY	D6b-18
9	Ficken, Sam	K	6-1	192	27	1	Penn State	Valparaiso, IN	FA-19
21	Hairston, Nate	CB	6-0	185	25	3	Temple	Frederick, MD	T-19 (IND)
78	Harrison, Jonotthan	OL	6-4	300	28	6	Florida	Groveland, FL	FA-17
42	Hennessy, Thomas	LS	6-2	246	25	3	Duke	Bardonia, NY	T-17 (IND)
46	Hewitt, Neville	LB	6-2	234	26	5	Marshall	Conyers, GA	FA-18
39	Jackson, Bennett	S	6-0	192	28	2	Notre Dame	Hazlet, NJ	W-19 (BLT)
48	Jenkins, Jordan	LB	6-3	259	25	4	Georgia	Hamilton, GA	D3-16
63	Koloamatangi, Leo	OL	6-4	310	25	1	Hawaii	East Palo Alto, CA	FA-19
44	Langi, Harvey	LB	6-2	250	27	2	BYU	West Jordan, UT	FA-18
71	Lewis, Alex	0L	6-6	305	27	4	Nebraska	Tempe, AZ	T-19 (BLT)
50	Luvu, Frankie	LB	6-3	236	23	2	Washington State	Tafuna, American Samoa	FA-18
23	Maulet, Arthur	CB	5-10	190	26	3	Memphis	New Orleans, LA	FA-18
20	Maye, Marcus	S	6-0	207	26	3	Florida	Melbourne, FL	D2-17
69	McDermott, Conor	0L	6-8	310	27	3	UCLA	Nashville, TN	W-19 (BUF)
99 88	McLendon, Steve	DL WR/RB	6-3 6-0	310 216	33 26	10 5	Troy	Ozark, AL	UFA-16 (PIT) UFA-19 (BLT)
98	Montgomery, Ty	WK/KB DL	6-U 6-4	277	26	R	Stanford Tennessee	Dallas, TX	FA-19 (BL1)
34	Phillips, Kyle Poole, Brian	CB	5-10	217	27	4	Florida	Nashville, TN Bradenton, FL	FA-19
29	Powell, Bilal	RB	5-10	204	31	9	Louisville	Lakeland, FL	D4-11
79	Qvale, Brent	0L	6-7	315	28	5	Nebraska	Williston, ND	FA-14
27	Roberts, Darryl	CB	6-0	182	29	5	Marshall	Lakeland, FL	W-16 (NE)
72	Shell, Brandon	T	6-5	324	27	4	South Carolina	Goose Creek, SC	D5-16
97	Shepherd, Nathan	DL.	6-4	315	26	2	Fort Hays State	Ajax, Canada	D3-18
16	Smith, Jeff	WR	6-1	195	22	R	Boston College	St. Petersburg, FL	FA-19
17	Smith, Vyncint	WR	6-3	202	23	2	Limestone College	Columbia, SC	FA-19
18	Thomas, Demaryius	WR	6-3	225	31	10	Georgia Tech	Montrose, GA	T-19 [NE]
85	Wesco, Trevon	TE	6-3	267	24	R	West Virginia	Martinsburg, WV	D4-19
95	Williams, Quinnen	DL	6-3	303	21	R	Alabama	Birmingham, AL	D1-19
60	Willis, Jordan	DL	6-4	270	24	3	Kansas State	Kansas City, MO	W-19 (CIN)
40	Worrilow, Paul	LB	6-0	230	29	6	Delaware	Wilmington, DE	FA-19
DD 4 63					RO	STER - 53			
<b>PRAC</b> 1 70	<b>FICE SQUAD</b> Braden, Ben	0L	6-6	329	25	2	Michigan	Rockford, MI	FA-19
62	Crozier, Ryan	0L	6-4	294	24	R	Connecticut	Plantation, FL	FA-19
52	Eligwe, Ukeme	LB	6-2	239	25	3	Georgia Southern	Stone Mountain, GA	FA-19
91	Kaufusi, Bronson	DL	6-6	275	28	3	BYU	Provo. UT	FA-18
65	Kaufusi, Corbin	0L	6-9	275	26	R	BYU	Provo, UT	FA-19
64	Lundblade, Brad	0L	6-3	305	24	1	Oklahoma State	Argyle, TX	FA-19
83	Malone, Josh	WR	6-3	205	23	3	Tennessee	Gallatin, TN	FA-19
61	Murray, Jimmy	OL	6-5	305	24	2	Holy Cross	Wilmette, IL	FA-19
43	Ray, Wyatt	LB	6-3	257	23	R	Boston College	Boca Raton, FL	FA-19
5	White, Mike	QB	6-5	218	24	2	Western Kentucky	Pembroke Pines, FL	FA-19
RESER	RVE/INJURED						•		
15	Bellamy, Josh	WR	6-0	208	30	5	Louisville	St. Petersburg, FL	UFA-19 (CHI)
35	Brown, Kyron	CB	6-1	195	23	Ř	Akron	Boynton Beach, FL	FA-19
25	Cannon, Trenton	RB	5-11	185	25	2	Virginia State	Hampton, VA	D6c-18
53	Cashman, Blake	LB	6-1	237	23	R	Minnesota	Eden Prairie, MN	D5-19
81	Enunwa, Quincy	WR	6-2	225	27	5	Nebraska	Moreno Valley, CA	D6b-14
56	Franklin-Myers, John	LB/DL	6-4	288	23	2	Stephen F. Austin	Greenville, TX	W-19 (LAR)
84	Griffin, Ryan	TE	6-6	255	29	7	Connecticut	Londonderry, NH	FA-19
89	Herndon, Chris	TE	6-4	253	23	2	Miami (FL)	Norcross, GA	D4-18
22	Johnson, Trumaine	CB	6-2	213	29	8	Montana	Stockton, CA	UFA-18 (LAR)
55	Kalil, Ryan	С	6-2	300	34	13	Southern California	Corona, CA	FA-19
47 /5	McClellan, Albert	LB	6-2	235	33	8 5	Marshall	Lakeland, FL	FA-19
45 57	Miles, Rontez	S LB	6-0 6-2	203 250	31 27	5 6	California (PA) Alabama	Braddock, PA	FA-13 UFA-19 (BLT)
57 19	Mosley, C.J. Siemian, Trevor	QB	6-2 6-3	250 220	27 27	6 5	Alabama Northwestern	Mobile, AL Windermere, FL	UFA-19 (BLI)
54	Williamson, Avery	LB	6-3 6-1	246	27	6	Kentucky	Milan, TN	UFA-18 (TEN)
67	Winters, Brian	G	6-4	320	28	7	Kent State	Hudson, OH	D3-13
	RVE/NON-FOOTBALL INJURY	Ü	~ ~	520	_0	•	. tot otato		20 10
30	Moore, Jalin	RB	5-10	212	23	R	Appalachian State	Shelby, NC	FA-19
30	MODIE, Janii	ΝD	J-10	Z 1 Z	۷3	14	Apparacman State	Siletby, NO	FA-19



# **NUMERICAL ROSTER**

NO.	NAME	POS	HT	WT	AGE	EXP	COLLEGE		GP/GS/DNP/IA
3 4	David Fales Lachlan Edwards	QB P	6-1 6-4	210 209	29 27	5 4	San Jose State Sam Houston State	Salinas, CA Hastings, Australia	2/0/10/0 14/0/0/0
9	Sam Ficken	ĸ	6-1	192	27	1	Penn State	Valparaiso, IN	13/0/0/0
10	Braxton Berrios	WR	5-9	190	24	2	Miami (FL)	Raleigh, NC	14/0/0/0
11	Robby Anderson	WR	6-3	190	26	4	Valencia College	Ft. Lauderdale, FL	14/13/0/0
14 16	Sam Darnold Jeff Smith	QB WR	6-3 6-1	225 195	22 22	2 R	Southern California Boston College	Capistrano Beach, CA St. Petersburg, FL	11/11/0/3 1/0/0/0
17	Vyncint Smith	WR	6-3	202	23	2	Limestone College	Columbia, SC	11/2/0/0
18	Demaryius Thomas	WR	6-3	225	31	10	Georgia Tech	Montrose, GA	11/10/0/2
20	Marcus Maye	S	6-0	207	26	3	Florida	Melbourne, FL	14/14/0/0
21	Nate Hairston	CB	6-0	185	25	3	Temple	Frederick, MD	10/6/0/4
23 26	Arthur Maulet Le'Veon Bell	CB RB	5-10 6-1	190 225	26 27	3 6	Memphis Michigan State	New Orleans, LA Revnoldsburg, OH	10/4/0/2 13/13/0/1
27	Darryl Roberts	CB	6-0	182	29	5	Marshall	Lakeland, FL	11/10/0/3
29	Bilal Powell	RB	5-10	204	31	9	Louisville	Lakeland, FL	11/1/0/3
31	Bless Austin	CB	6-1	198	23	R	Rutgers	Queens, NY	6/5/0/0
32	Blake Countess	S	5-10	191	26	4	Auburn	Olney, MD	6/0/1/2
33	Jamal Adams	S CB	6-1	213	24	3	LSU	Lewisville, TX	12/12/0/2
34 36	Brian Poole Josh Adams	RB	5-10 6-2	213 225	27 23	4 2	Florida Notre Dame	Bradenton, FL Warrington, PA	12/9/0/2 3/0/2/1
37	Maurice Canady	CB	6-1	193	25	4	Virginia	Richmond, VA	6/1/0/0
39	Bennett Jackson	S	6-0	192	28	2	Notre Dame	Hazlet, NJ	2/0/0/1
40	Paul Worrilow	LB	6-0	230	29	6	Delaware	Wilmington, DE	2/0/0/4
41	Matthias Farley	S	5-11	204	27	4	Notre Dame	Charlotte, NC	12/0/0/2
42	Thomas Hennessy	LS	6-2	246	25 27	3	Duke	Bardonia, NY	14/0/0/0
44 46	Harvey Langi Neville Hewitt	LB LB	6-2 6-2	250 234	26	2 5	BYU Marshall	West Jordan, UT Conyers, GA	14/3/0/0 10/10/0/4
48	Jordan Jenkins	LB	6-3	259	25	4	Georgia	Hamilton, GA	12/11/0/2
49	B.J. Bello	LB	6-3	229	25	2	Illinois State	New Lenox, IL	6/0/0/0
50	Frankie Luvu	LB	6-3	236	23	2	Washington State	Tafuna, American Samoa	
51	Brandon Copeland	LB	6-3	263	28 25	5	Pennsylvania	Sykesville, MD	10/2/0/0 8/8/0/0
58 60	James Burgess Jordan Willis	LB DL	6-0 6-4	230 270	25 24	3 3	Louisville Kansas State	Florida City, FL Kansas City, MO	8/8/0/0 8/0/0/5
63	Leo Koloamatangi	OL.	6-4	310	25	1	Hawaii	East Palo Alto, CA	0/0/3/2
68	Kelvin Beachum	T	6-3	308	30	8	Southern Methodist	Mexia, TX	11/11/0/3
69	Conor McDermott	OL	6-8	310	27	3	UCLA	Nashville, TN	5/0/3/3
71	Alex Lewis	οL	6-6	305	27	4	Nebraska	Tempe, AZ	14/11/0/0
72 75	Brandon Shell Chuma Edoga	T T	6-5 6-3	324 308	27 22	4 R	South Carolina Southern California	Goose Creek, SC Atlanta, GA	13/9/0/1 8/8/1/5
73 77	Tom Compton	Ġ	6-6	315	30	7	South Dakota	Rosemount, MN	14/5/1/0
78	Jonotthan Harrison	0L	6-4	300	28	6	Florida	Groveland, FL	14/8/0/0
79	Brent Qvale	OL	6-7	315	28	5	Nebraska	Williston, ND	1/0/0/0
82	Jamison Crowder	WR	5-9	177	26	5	Duke	Monroe, NC	14/11/0/0
85 87	Trevon Wesco Daniel Brown	TE TE	6-3 6-5	267 247	24 27	R 5	West Virginia James Madison	Martinsburg, WV Windsor, VA	14/1/0/0 14/2/0/0
88	Ty Montgomery	WR/RB	6-0	216	26	5	Stanford	Dallas, TX	14/2/0/0
93	Tarell Basham	LB	6-4	266	25	3	Ohio	Rocky Mount, VA	14/3/0/0
94	Folorunso Fatukasi	DL	6-4	318	24	2	Connecticut	Far Rockaway, NY	12/0/0/2
95	Quinnen Williams	DL	6-3	303	21	R	Alabama	Birmingham, AL	11/7/0/3
96 97	Henry Anderson Nathan Shepherd	DL DL	6-6 6-4	301 315	28 26	5 2	Stanford Fort Hays State	Atlanta, GA Ajax, Canada	11/11/0/3 7/0/0/1
98	Kyle Phillips	DL	6-4	277	22	R	Tennessee	Nashville, TN	13/4/0/1
99	Steve McLendon	DL	6-3	310	33	10	Troy	Ozark, AL	14/14/0/0
					R	OSTER - 53	•		
PRAC 5	TICE SQUAD Mike White	QB	6-5	218	24	2	Western Kentucky	Pembroke Pines, FL	0/0/0/0
43	Wyatt Ray	LB	6-3	257	23	R	Boston College	Boca Raton, FL	0/0/0/0
52	Ukeme Eligwe	LB	6-2	239	25	3	Georgia Southern	Stone Mountain, GA	0/0/0/0
61	Jimmy Murray	OL	6-5	305	24	2	Holy Cross	Wilmette, IL	0/0/0/0
62	Ryan Crozier	0L	6-4	294	24	R	Connecticut	Plantation, FL	0/0/0/0
64 45	Brad Lundblade	0L	6-3	305	24	1 R	Oklahoma State	Argyle, TX	0/0/0/0
65 70	Corbin Kaufusi Ben Braden	OL OL	6-9 6-6	275 329	26 25	2 2	BYU Michigan	Provo, UT Rockford, MI	0/0/0/0 0/0/0/0
83	Josh Malone	WR	6-3	205	23	3	Tennessee	Gallatin, TN	0/0/0/0
91	Bronson Kaufusi	DL	6-6	275	28	3	BYU	Provo, UT	3/1/0/0
RESE	RVE/INJURED								
15	Josh Bellamy	WR	6-0	208	30	5	Louisville	St. Petersburg, FL	7/0/0/1
19	Trevor Siemian	QB	6-3	220	27	5	Northwestern	Windermere, FL	1/1/1/0
22 25	Trumaine Johnson Trenton Cannon	CB RB	6-2 5-11	213 185	29 25	8 2	Montana Virginia State	Stockton, CA Hampton, VA	7/5/0/1 4/0/0/3
25 35	Kyron Brown	CB	6-1	195	23	Z R	Akron	Boynton Beach, FL	3/1/0/1
45	Rontez Miles	S	6-0	203	31	5	California (PA)	Braddock, PA	7/0/0/1
47	Albert McClellan	LB	6-2	235	33	8	Marshall	Lakeland, FL	5/0/0/2
53	Blake Cashman	LB	6-1	237	23	R	Minnesota	Eden Prairie, MN	7/5/0/0
54 55	Avery Williamson	LB	6-1	246	27	6	Kentucky	Milan, TN	0/0/0/0
55 56	Ryan Kalil John Franklin-Myers	C LB/DL	6-2 6-4	300 288	34 23	13 2	Southern California Stephen F. Austin	Corona, CA Greenville, TX	7/7/0/2 0/0/0/3
56 57	C.J. Mosley	LB/DL LB	6-4 6-2	250	23 27	6	Alabama	Mobile, AL	2/2/0/10
67	Brian Winters	G	6-4	320	28	7	Kent State	Hudson, OH	9/9/0/0
81	Quincy Enunwa	WR	6-2	225	27	5	Nebraska	Moreno Valley, CA	1/1/0/0
84	Ryan Griffin	TE	6-6	255	29	7	Connecticut	Londonderry, NH	13/13/0/0
89 DECE:	Chris Herndon	TE	6-4	253	23	2	Miami (FL)	Norcross, GA	1/0/1/2
RESE	RVE/NON-FOOTBALL INJURY  Jalin Moore	RB	5-10	212	23	R	Annalachian Stata	Shelby, NC	0/0/0/0
JU	Jaliii Moore	ΠĎ	J-10	212	۷3	П	Appalachian State	Strewy, INC	0/0/0/0

