

SUNDAY, OCTOBER 27, 2020

4:05PM | LUCAS OIL STADIUM | CBS WEEK 03 | GAME 03



TABLE OF CONTENTS

| GAME INFO | |
|---|----------------|
| GAME NOTES PLAYER NOTES GAME PREVIEW MATCHUP HISTORY PROBABLE STARTERS BY THE NUMBERS | 3 6 7 |
| STAFF BIOS | |
| CHRISTOPHER JOHNSON JOE DOUGLAS HYMIE ELHAI ADAM GASE COACHING CAPSULES | 14 16 17 |
| STATS PACK | |
| SEASON STATISTICS DEFENSIVE STATISTICS PLAYER PARTICIPATION GAME-BY-GAME STARTERS LAST TIME IT HAPPENED | 26 27 28 |
| ROSTER BREAKDOWN | |
| BUILDING THE JETS HOMETOWN BREAKDOWN PERSONNEL MOVES | 34 |
| HEADSHOT ROSTER PRACTICE SQUAD ROSTER | 37 45 |
| DEPTH CHARTALPHABETICAL ROSTER | 48 |
| NUMERICAL ROSTER | 49 |

COMMUNICATIONS CENTER

To assist in covering the team, the Jets have launched the **New York** Jets Communications Center (https://jets.1rmg.com/). A convenient, easy-to-use resource for media, the Communications Center will provide regularly updated access to:

- Schedules
- Press Releases
- Jets in the Community News
- Rosters & Pronunciations
- Player & Coach Bios
- New York Jets Media Guide
- NFL Record & Fact Book
- Transcripts
- Player/Coach Availability Video
- Statistics
- Game Releases
- Injury Reports

The **Communications Center** also serves as a gameday resource, where media can access flip cards, in-game stats as well as gamebooks, postgame notes and quotes.

CONTACTS

| Instagram: | @NYJetsPR @nyjetspr newyorkjets-mediarelations@jets.nfl.com |
|------------------|---|
| Eric Gelfand | egelfand@jets.nfl.com |
| Jared Winley | jwinley@jets.nfl.com |
| Meghan Gilmore | <u>mgilmore@jets.nfl.com</u> |
| Nikolaos Filis | <u>nfilis@jets.nfl.com</u> |
| Danielle Bonnett | dbonnett@jets.nfl.com |
| Rebekah Katz | rkatz@jets.nfl.com |
| Joseph Hooven | jhooven@jets.nfl.com |







18-16

1_1



EADLINES

BACKFIELD DISRUPTION: Through two weeks this season, the Jets defense ranks in the top five in the league in sacks, tackles for loss and quarterback hits. Since the start of the 2019 season, the defense has produced 112 tackles for loss, tied for the most in the league, and 114 quarterback hits, the seventh most of any team.

Totals & Ranks in Sacks, TFLs and QBHs • New York Jets

(2020 season • according to Radar360)

| | , | | , |
|------------------|---|-----|-------|
| Category | | No. | No. |
| Sacks | | 6.0 | t-5th |
| Tackles for Loss | | 15 | 3rd |
| Quarterback Hits | | 15 | 4th |

Through the first two weeks of the season, the Jets defense has totaled 15 tackles for loss, tied for the most in the first two weeks of the season by a Jets defense since 2008.

Last week vs. SF (9/20), the Jets defense recorded 11 quarterback hits, the the 15th time since the start of 2006 that they recorded at least 11 quarterback hits.

Single-Game Quarterback Hits • New York Jets

(since 2006 • according to Radar 360)

| Opp. | Date | QBHs |
|---------|----------|------|
| vs. BUF | 09/22/13 | 17 |
| vs. JAX | 11/08/15 | 15 |
| at MIA | 10/22/17 | 13 |
| vs. MIA | 10/17/11 | 12 |
| at GB | 09/14/14 | 12 |
| at MIA | 12/28/14 | 12 |
| at BUF | 12/09/18 | 12 |
| vs. GB | 12/23/18 | 12 |
| vs. MIA | 12/08/19 | 12 |
| vs. NE | 12/21/14 | 11 |
| at IND | 09/21/15 | 11 |
| vs. BUF | 11/02/17 | 11 |
| at CLV | 09/20/18 | 11 |
| vs. HST | 12/15/18 | 11 |
| vs. SF | 09/20/20 | 11 |

QUINNEN WILLIAMS: With 2.0 sacks last week vs. SF (9/20), second-year defensive lineman Quinnen Williams became just the seventh New York Jets defensive lineman with a multi-sack game in the first 16 games of his career. Williams also became just the second interior defensive lineman in team history to accomplish the feat.

2.0+ Sacks in First 16 Career Games • New York Jets

(since 1982 • according to Radar360)

| Player | Pos. | Career Gm | Sacks |
|------------------|-------|-----------|-------|
| Shaun Ellis | DE | 2 | 2.0 |
| Hugh Douglas | DE | 3 | 3.0 |
| John Abraham | DE/LB | 6 | 2.0 |
| Quinton Coples | DL/LB | 6 | 2.0 |
| Bobby Hamilton | DE | 6 | 2.0 |
| Dennis Byrd | DT | 14 | 2.5 |
| Quinnen Williams | DL | 15 | 2.0 |

GAME AT A GLANCE

All-Time Record vs. IND: 29-41 (3-1 Postseason)

All-Time ROAD Record vs. IND: 15-19 [1-1 Postseason]

Last Time vs. IND: W. 42-34 vs. IND (10/14/18) W. 16-7 vs. BAL (01/12/69)* First Time vs. IND:

Current Streak: Won One

Most Points Scored: 45, at BAL (12/15/74) 0, three times, last vs. IND (01/04/03)** Fewest Points Allowed:

41, vs. IND (01/04/03)** Largest Margin of Victory:

Coach **HC Experience** W/L Postseason Adam Gase 5th Season 30-36 NYJ (2019-) 7-11 0-0 MIA (2016-18) 23-25 0-1 Frank Reich

BROADCAST COVERAGE

3rd Season

Television: CBS

Play-by-Play: **Kevin Harlan** Analyst: Trent Green

Sideline: Melanie Collins

Producer: Ken Mack Director: Suzanne Smith

Jets Radio: 98.7 FM WEPN (ESPN Radio)

Play-by-Play: **Bob Wischusen** Analyst: Marty Lyons

Producer: Joe Loughran

Pre- and Post-Game: Anthony Becht, Greg Buttle & Dan Graca

En Español Radio: WADO 1280 AM

Streaming: Jets App | NFL League Pass

Play-by-play: Clemson Smith-Muñiz

Analyst: Roberto Abramowitz

Jets Radio Network: WHTK - 107.3FM/1280AM - Rochester.

NY; WTMM - 104.5FM - Albany, NY

PRONUNCIATION GUIDE

| tuh-RELL BASH-em |
|---------------------------------|
| Ma-kai BECK-tin |
| duh-ZEER |
| chu-MA ee-doe-GAH |
| mah-THY-iss |
| foe-luh-RUNE-so faa-too-KAH-see |
| gidrey |
| hern-DUHN |
| cow-F00-see |
| cow-F00-see |
| laun-GEE |
| lou-Voo |
| mah-LETT |
| mick-D00-gull |
| mah-CLEN-duhn |
| la-MICHAEL PEE-rhyne |
| VAN ROE-ten |
| tray-V0N |
| quinn-EN |
| |

PLAYER NOTES



TARELL BASHAM: Last season (2019), linebacker **Tarell Basham** tied for third on the team in passes defensed (according to Radar360), the first passes defensed of his three-year career. **Basham** joined just four other Jets linebackers that finished the season in the top three on the team in passes defensed since 2000.

Top Three Finish in Passes Defensed • Jets LBs

(since 2000 • according to radar360)

| | | | • |
|---------------|------|-----|---------|
| Player | Year | PDs | Team Rk |
| Tarell Basham | 2019 | 6 | t-3rd |
| David Harris | 2011 | 8 | 3rd |
| Sam Cowart | 2002 | 8 | t-3rd |
| James Farrior | 2001 | 9 | 3rd |

BRAXTON BERRIOS: Wide receiver/punt returner **Braxton Berrios**, a waiver claim at final cutdowns by the Jets last season (2019), appeared in his first 16 career games after missing his rookie year with injury. **Berrios** finished with an 11.4 punt return average, the second best among all qualified punt returners, marking the second consecutive season a Jet has finished in the top two in punt return average after Andre Roberts did so in his 2018 Pro Bowl season.

2019 Punt Return Leaders

(among qualified players • min. 1.25 returns per game)

| | , | | , | , | 9, |
|----|------------------------|------|------|-------|------|
| Rk | Player | Team | Ret. | Yards | Avg. |
| 1. | Diontae Johnson | PIT | 20 | 248 | 12.4 |
| 2. | Braxton Berrios | Jets | 21 | 240 | 11.4 |
| 3. | DeAndre Carter | HST | 22 | 214 | 9.7 |
| 4. | Deonte Harris | NO | 36 | 338 | 9.4 |
| 5. | Tarik Cohen | CHI | 33 | 302 | 9.2 |

Berrios was a consistent returner all season for the Jets as 13 of his 21 punt returns went for 10+ yards, tied for the second highest total returns of 10+ yards in the league in 2019.

Punt Returns of 10+ Yards • 2019

| Rk | Player | Team | Returns |
|-----|------------------------|------|---------|
| 1. | DeAndre Carter | HST | 14 |
| 2t. | Braxton Berrios | Jets | 13 |
| 2t. | Tarik Cohen | CHI | 13 |
| 2t. | Deonte Harris | NO | 13 |
| 2t. | Richie James | SF | 13 |

JAMISON CROWDER: Last season (2019), his first with the Jets, wide receiver **Jamison Crowder** finished sixth among all AFC wide receivers with a single-season best 78 receptions, and was one of just 17 wide receivers with 75+ catches this season. **Crowder** added 833 yards (14 shy of his season high) and a team-leading six touchdowns (one shy of his season high).

| | | 2019 Red | eption Leaders • AFC |
|-----|------------------------|----------|----------------------|
| Ran | k Player | Team | Rec |
| 1t. | DeAndre Hopkins | HST | 104 |
| 1t. | Keenan Allen | LAC | 104 |
| 3. | Julian Edelman | NE | 100 |
| 4. | Tyler Boyd | CIN | 90 |
| 5. | Jarvis Landry | CLV | 83 |
| 6. | Jamison Crowder | Jets | 78 |
| 7. | Odell Beckham | CLV | 74 |

5-10 AND UNDER: Crowder, listed at 5-9, ranks among the league's best receivers under 5-10. **Crowder**, who registered a single-season best 78 catches in his first season with the Jets, ranks in the top five in receptions (78), receiving yards (833) and touchdowns (six) among all wide receivers 5-10 or under.

2019 Reception Leaders • Wide Receivers under 5-10

(height according to radar360)

| Rk | Player | Team | Rec | Rec Yds | Rec TD |
|----|------------------------|------|-----|----------------|--------|
| 1. | Julian Edelman | NE | 100 | 1,117 | 6 |
| 2. | Tyler Lockett | SEA | 82 | 1,057 | 8 |
| 3. | Jamison Crowder | Jets | 78 | 833 | 6 |
| 4. | Cole Beasley | BUF | 67 | 778 | 6 |
| 5. | Diontae Johnson | PIT | 59 | 680 | 5 |

FRANK GORE: Ranked third on the NFL's all-time rushing list, running back Frank Gore, signed by the Jets this offseason, trails only Hall of Famers Emmitt Smith and Walter Payton. Since 2017, he has passed former Jet Curtis Martin as well as Barry Sanders, both also Hall of Fame players.

NFL All-Time Rushing List

| Rk | Player | Years | Rushing Yards |
|-----|------------------------------|-----------|----------------------|
| 1. | Emmitt Smith HOF | 1990-2004 | 18,355 |
| 2. | Walter Payton HOF | 1975-87 | 16,726 |
| 3. | Frank Gore | 2005- | 15,434 |
| 4. | Barry Sanders HOF | 1989-98 | 15,269 |
| 5. | Adrian Peterson | 2007- | 14,350 |
| 6. | Curtis Martin HOF | 1995-2005 | 14,101 |
| 7. | LaDainian Tomlinson HOF | 2001-11 | 13,684 |
| 8. | Jerome Bettis ^{HOF} | 1993-2005 | 13,662 |
| 9. | Eric Dickerson HOF | 1983-93 | 13,259 |
| 10. | Tony Dorsett HOF | 1977-88 | 12,739 |

HOF Selected to the Pro Football Hall of Fame



PLAYER NOTES

RYAN GRIFFIN: Signed by the Jets prior to the start of training camp last season (2019), tight end **Ryan Griffin** caught 34 passes for 320 yards and five touchdowns. His five scores, a single-season best, tied for the second most on the team and third among all AFC tight ends in 2019.

| Rk | Player | Team | Rec TD |
|-----|---------------|------|--------|
| 1. | Mark Andrews | BLT | 10 |
| 2. | Darren Fells | HST | 7 |
| 3t. | Mike Gesicki | MIA | 5 |
| 3t. | Ryan Griffin | Jets | 5 |
| 3t. | Hunter Henry | LAC | 5 |
| 3t. | Travis Kelce | KC | 5 |
| 3t. | Foster Moreau | OAK | 5 |
| | | | |

NEVILLE HEWITT: Last season (2019), linebacker **Neville Hewitt** posted a single-season career best with 3.0 sacks and two interceptions, making him one of seven players in the league to record at least 3.0 sacks and two interceptions.

Players with 3.0+ Sacks and 2+ INTs • 2019 Season

| , | , | | | | | |
|-----------------------|------|-------|-----|--|--|--|
| Player | Team | Sacks | INT | | | |
| Jamie Collins | NE | 7.0 | 3 | | | |
| Neville Hewitt | Jets | 3.0 | 2 | | | |
| Darius Leonard | IND | 5.0 | 5 | | | |
| Cory Littleton | LAR | 3.5 | 2 | | | |
| Whitney Mercilus | HST | 7.5 | 2 | | | |
| Logan Ryan | TEN | 4.5 | 4 | | | |
| T.J. Watt | PIT | 14.5 | 2 | | | |

BRADEN MANN: In his junior season at Texas A&M (2018), established an NCAA record with a 51.0 punt average, winning the nation's Ray Guy Award and was recognized as SEC Special Teams Player of the Year • Despite four years with the Aggies, was the punter as only a junior and senior, recording two punting averages in the Top 36 in NCAA history.

NCAA Single Season Punting Leaders (according to Sports Reference)

| Rank | Name | School | Year | Avg. |
|------|-----------------|--------------|------|------|
| 1. | Braden Mann | Texas A&M | 2018 | 51.0 |
| 2. | Tom Malone | USC | 2003 | 49.0 |
| 3. | Ryan Stonehouse | Colorado St. | 2018 | 48.3 |
| 4. | Brandon Wright | Georgia St. | 2018 | 48.2 |
| 5. | Max Duffy | Kentucky | 2019 | 48.1 |

JORDAN JENKINS: In each of his four seasons with the Jets, linebacker **Jordan Jenkins** has increased his sack total from the previous year, producing 8.0 last season (2019). After recording 7.0 in 2018, **Jenkins** became one of just eight players in franchise history with 7.0+ sacks in consecutive years, and the first since Calvin Pace did so in 2008-09.

| Cor | secutive 7. | 0+ Sack Seas | ons • New \ | ork Jets |
|----------------|-------------|--------------|-------------|----------|
| Player | Pos. | Years | Seasons | High |
| Mark Gastineau | DE | 1983-85 | 3 | 22.0 |
| Dennis Byrd | DE | 1989-91 | 3 | 13.0 |
| Hugh Douglas | DE | 1995-96 | 2 | 10.0 |
| Mo Lewis | LB | 1997-98 | 2 | 8.0 |
| John Abraham | DE | 2001-02 | 2 | 13.0 |
| Shaun Ellis | DE | 2003-04 | 2 | 12.5 |
| John Abraham | DE | 2004-05 | 2 | 10.5 |
| Calvin Pace | LB | 2008-09 | 2 | 8.0 |
| Jordan Jenkins | LB | 2018- | 2 | 8.0 |

Jenkins is one of seven linebackers with at least 7.0 sacks in each of the last two seasons. Of the seven players to do so, five were selected to at least one Pro Bowl each of the last two seasons.

| Linebackers w/ Consecutive 7.0+ Sack Seasons • 2018-19 | | | | |
|--|------|-------------|--|--|
| Player | Team | Total Sacks | | |
| T.J. Watt 🚨 | PIT | 27.5 | | |
| Von Miller 🚨 | DEN | 22.5 | | |
| Za'Darius Smith 🚨 | GB | 22.0 | | |

Selected to the Pro Bowl

ARTHUR MAULET: Over his final four games in 2019, produced 28 tackles (according to Radar360, tied for the ninth most in the league among cornerbacks over the final six weeks (missed two games with an injury) • His seven tackles per game were the most of any corner with four games played in that span, while his five tackles for loss were tied for the most among all defensive backs.

Most Tackles over Final Six Weeks (2019) • CBs (according to radar360)

| Rk | Player | Tm | Gms | Tackles 7 | Γkls/Gm | TFL |
|-----|------------------|------|-----|-----------|---------|-----|
| 1. | Logan Ryan | NYG | 6 | 39 | 6.5 | 1 |
| 2. | Julian Love | NYG | 6 | 35 | 5.8 | 5 |
| 3. | Tre Flowers | SEA | 6 | 33 | 5.5 | 1 |
| 4. | Taron Johnson | BUF | 6 | 32 | 5.3 | 0 |
| 5t. | Chidobe Awuzie | DAL | 6 | 30 | 5.0 | 0 |
| 5t. | Chris Harris | LAC | 6 | 30 | 5.0 | 0 |
| 5t. | Patrick Peterson | ARZ | 5 | 30 | 6.0 | 3 |
| 8. | Marlon Humphrey | BLT | 6 | 29 | 4.8 | 1 |
| 9t. | Arthur Maulet | Jets | 4 | 28 | 7.0 | 5 |
| 9t. | Eric Rowe | MIA | 6 | 28 | 4.7 | 0 |

PLAYER NOTES



MARCUS MAYE: Safety **Marcus Maye**, named a captain by his teammates at the start of the season, ranks in the top five among all league safeties in a number of categories, including tackles, sacks, passes defensed, tackles for loss and quarterback hits.

Marcus Maye Numbers & Ranks • Among Safeties

(2020 season • according to Radar360)

| Category | No. | Rank |
|------------------|-----|-------|
| Tackles | 17 | t-4th |
| Sacks | 2.0 | t-1st |
| Passes Defensed | 3 | t-1st |
| Tackles for Loss | 2 | t-3rd |
| Quarterback Hits | 2 | t-2nd |

BRADLEY McDOUGALD: Since 2014, his second season in the league, has produced 41 passes defensed, the fourth most in the league among active safeties.

Passes Defensed Leaders • Active Safeties

(since 2014 • according to Radar360)

| | | (311100 2014 - 4000 | runing to Madarooo, |
|------|--------------------------|---------------------|---------------------|
| Rank | Player | Team | PDs |
| 1. | Malcolm Jenkins | NO | 60 |
| 2. | Tyrann Mathieu | KC | 50 |
| 3. | Harrison Smith | MIN | 43 |
| 4. | Bradley McDougald | Jets | 41 |
| 5t. | Kevin Byard | TEN | 37 |
| 5t. | Landon Collins | WAS | 27 |
| 5t. | D.J. Swearinger | NO | 37 |
| 8. | Rodney McLeod | PHI | 36 |
| 9. | Tre Boston | CAR | 34 |
| 10. | Justin Simmons | DEN | 28 |
| | | (cinco 201/ • 2000 | rding to Padar2401 |

(since 2014 • according to Radar360)

STEVE McLENDON: Since joining the Jets in 2016, has ranked in the top 10 in tackles for loss on rushing plays among active NFL defensive linemen • Additionally, over his time with the Jets (since 2016), the team has allowed just 3.89 yards per carry, the third lowest average in the league.

Tackles for Loss • Rushing Plays

(defensive linemen between 2016-19 • according to Radar360)

| | (deteriore unterner | Detween Zoro 17 | according to Madaroco, |
|------|---------------------|-----------------|------------------------|
| Rank | Player | Team | TFLs |
| 1. | Aaron Donald | LAR | 35 |
| 2. | Brandon Graham | PHI | 33 |
| 3. | Calais Campbell | BLT | 25 |
| 4. | Joey Bosa | LAC | 22 |
| 5t. | Grady Jarrett | ATL | 21 |
| 5t. | Jerry Hughes | BUF | 21 |
| 7t. | Cameron Jordan | NO | 20 |
| 7t. | Steve McLendon | Jets | 20 |
| 9t. | Jadeveon Cloweny | TEN | 19 |
| 9t. | Demarcus Lawrence | DAL | 19 |
| 9t. | Kawann Short | CAR | 19 |

BRESHAD PERRIMAN: In addition to ranking in the top five among all qualified receivers with a 17.9 average and a second with a 14.4 yards at catch average in 2019, finished with one of the top five-week stretches to close the 2019 season • From Week 13 to Week 17, ranked in the top five league-wide in receiving yards, receiving touchdowns, per catch average, 100-yard games and receptions of both 30+ and 20+ yards.

Breshad Perriman Stats & Ranks • Weeks 13-17

(2019 season • according to radar360)

| Category | No. | NFL Rank |
|------------------------|------|----------|
| Receiving Yards | 506 | 3rd |
| Receiving Touchdowns | 5 | t-1st |
| Receiving Average | 20.2 | 5th |
| Yards at Catch Average | 16.2 | 3rd |
| 30+ Yard Receptions | 6 | 1st |
| 20+ Yard Receptions | 13 | 1st |
| 100+ Yard Games | 2 | t-2nd |

KYLE PHILLIPS: As an undrafted rookie, led the team with 18 tackles for loss in 2019 (according to coaches' stats), one of five Jet defenders with at least 10 TFLs for a defense that led the league with 117 opposing carries for zero or negative yards in 2019.

2019 Tackles for Loss • New York Jets

(according to Coaches' Stats)

| Rank | Player | Pos. | TFLs |
|------|--------------------|------|------|
| 1. | Kyle Phillips | DL | 18 |
| 2. | Steve McLendon | DL | 15 |
| 3t. | Jamal Adams | S | 12 |
| 3t. | Folorunso Fatukasi | DL | 12 |
| 5. | James Burgess | LB | 10 |
| | | _ | |

BRIAN POOLE: Since entering the league as an undrafted free agent in 2016, is one of four defensive backs with 25+ passes defensed, 15+ quarterback hits and 15+ tackles for loss (according to Radar360).

Players w/ 25+ PDs, 15+ TFLs & 15+ QBHs • DBs

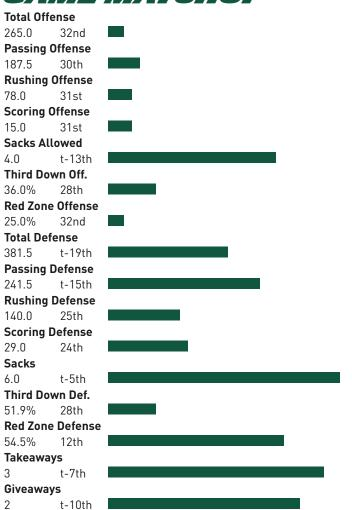
(since 2016 • according to Radar360)

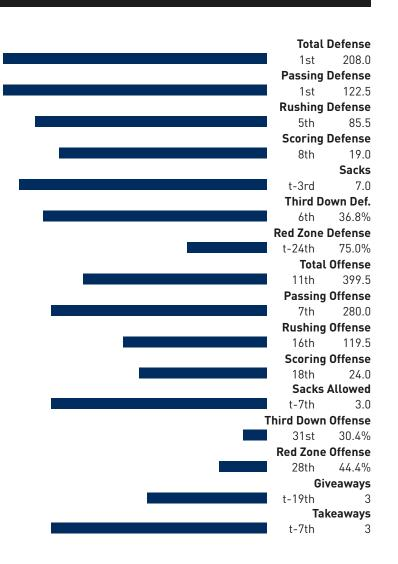
| Player | Team | PDs | QBHs | TFLs |
|-----------------|------|-----|------|------|
| Jamal Adams | SEA | 25 | 27 | 31 |
| Mike Hilton | PIT | 27 | 22 | 25 |
| Malcolm Jenkins | NO | 35 | 16 | 21 |
| Brian Poole | Jets | 27 | 16 | 17 |



GAME PREVIEW

GAME MATCHUP





STATISTICAL LEADERS

| Category | Jets | No. | Category | Colts | No. |
|-----------------------|-------------------------|-------|-----------------------|----------------------|-------|
| Completion Percentage | S. Darnold | 62.7% | Completion Percentage | P. Rivers | 77.5% |
| Passing Yards | S. Darnold | 394 | Passing Yards | P. Rivers | 577 |
| Passer Rating | S. Darnold | 75.3 | Passer Rating | P. Rivers | 92.3 |
| Rushing Yards | F. Gore | 87 | Rushing Yards | J. Taylor | 123 |
| Rushing Touchdowns | J. Adams | 1 | Rushing Touchdowns | N. Hines • J. Taylor | 1 |
| Receptions | three tied | 7 | Receptions | N. Hines | 9 |
| Receiving Yards | J. Crowder | 115 | Receiving Yards | M. Alie-Cox | 131 |
| Receiving Touchdowns | J. Crowder • B. Berrios | 1 | Receiving Touchdowns | N. Hines • Z. Pascal | 1 |
| Yards From Scrimmage | J. Crowder | 115 | Yards From Scrimmage | J. Taylor | 199 |
| First Downs | C. Hogan | 5 | First Downs | J. Taylor | 9 |
| Tackles | M. Maye | 17 | Tackles | D. Leonard | 16 |
| Sacks | M. Maye • Q. Williams | 2.0 | Sacks | D. Autry | 2.0 |
| Interceptions | P. Desir | 1 | Interceptions | three tied | 1 |
| Passes Defensed | M. Maye | 3 | Passes Defensed | K. Moore | 3 |
| Forced Fumbles | three tied | 1 | Forced Fumbles | n/a | - |
| Special Teams Tackles | R. Griffin • F. Luvu | 2 | Special Teams Tackles | Z. Franklin | 2 |
| Punt Return Average | n/a | - | Punt Return Average | N. Hines | 10.0 |
| Kick Return Average | J. Malone | 21.7 | Kick Return Average | A. Dulin | 30.0 |
| Scoring • Non-Kicking | three tied | 6 | Scoring • Non-Kicking | N. Hines | 12 |
| Scoring | S. Ficken | 12 | Scoring | R. Blankenship | 22 |

MATCHUP HISTORY



Yds

Date

09/20/98

formerly **BALTIMORE COLTS** [1953-83]

| | RALL: 3-1 Postseason) | | HOM 14-22 (1-0 | | son) | AWA 15-19 (1- | 7: 1 Postseaso | n) | NEUTRAL: 1-0: Super Bowl III | | | |
|----------|--------------------------|---|--------------------------|----------|-----------------|-------------------------|--------------------------|----------|--|---|-------|--|
| 01/12/69 | BALTIMORE | W | 16-7 | 11/21/82 | BALTIMORE | W | 37-0 | 10/29/95 | at Indianapolis | L | 10-17 | |
| | Super Bowl III at Miami | | | 11/06/83 | BALTIMORE | L | 14-17 | 09/08/96 | INDIANAPOLIS | L | 7-21 | |
| 10/18/70 | BALTIMORE | L | 22-29 | 12/04/83 | at Baltimore | W | 10-6 | 11/17/96 | at Indianapolis | L | 29-34 | |
| 12/19/70 | at Baltimore | L | 20-35 | 09/02/84 | at Indianapolis | W | 23-14 | 10/05/97 | at Indianapolis | W | 16-12 | |
| 09/19/71 | at Baltimore | L | 0-22 | 11/11/84 | INDIANAPOLIS | L | 5-9 | 12/07/97 | INDIANAPOLIS | L | 14-22 | |
| 11/14/71 | BALTIMORE | L | 13-14 | 09/29/85 | INDIANAPOLIS | W | 25-20 | 09/20/98 | INDIANAPOLIS | W | 44-6 | |
| 09/24/72 | at Baltimore | W | 44-34 | 11/03/85 | at Indianapolis | W | 35-17 | 11/15/98 | at Indianapolis | L | 23-24 | |
| 10/22/72 | BALTIMORE | W | 24-20 | 09/28/86 | at Indianapolis | W | 26-7 | 10/17/99 | INDIANAPOLIS | L | 13-16 | |
| 09/23/73 | at Baltimore | W | 34-10 | 11/16/86 | INDIANAPOLIS | W | 31-16 | 11/28/99 | at Indianapolis | L | 6-13 | |
| 12/02/73 | BALTIMORE | W | 20-17 | 10/11/87 | at Indianapolis | L | 0-6 | 11/12/00 | at Indianapolis | L | 15-23 | |
| 10/20/74 | BALTIMORE | L | 20-35 | 11/01/87 | INDIANAPOLIS | L | 14-19 | 12/03/00 | INDIANAPOLIS | W | 27-17 | |
| 12/15/74 | at Baltimore | W | 45-38 | 11/06/88 | at Indianapolis | L | 14-38 | 09/09/01 | INDIANAPOLIS | L | 24-45 | |
| 10/26/75 | BALTIMORE | L | 28-45 | 12/10/88 | INDIANAPOLIS | W | 34-16 | 12/23/01 | at Indianapolis | W | 29-28 | |
| 11/16/75 | at Baltimore | L | 19-52 | 10/01/89 | INDIANAPOLIS | L | 10-17 | 01/04/03 | INDIANAPOLIS | W | 41-0 | |
| 10/24/76 | BALTIMORE | L | 0-20 | 11/19/89 | at Indianapolis | L | 10-27 | | (AFC Playoffs) | | | |
| 11/28/76 | at Baltimore | L | 16-33 | 11/18/90 | at Indianapolis | L | 14-17 | 11/16/03 | at Indianapolis | L | 31-38 | |
| 09/25/77 | BALTIMORE | L | 12-20 | 12/16/90 | INDIANAPOLIS | L | 21-29 | 10/01/06 | INDIANAPOLIS | L | 28-31 | |
| 11/20/77 | at Baltimore | L | 12-33 | 10/20/91 | at Indianapolis | W | 17-6 | 12/27/09 | at Indianapolis | W | 29-15 | |
| 10/15/78 | at Baltimore | W | 33-10 | 11/10/91 | INDIANAPOLIS | L | 27-28 | 01/24/10 | at Indianapolis | L | 17-30 | |
| 12/03/78 | BALTIMORE | W | 24-16 | 10/11/92 | at Indianapolis | L | 3-6 (OT) | | (AFC Championship) | | | |
| 10/07/79 | at Baltimore | L | 8-10 | 12/13/92 | INDIANAPOLIS | L | 6-10 | 01/08/11 | at Indianapolis | W | 17-16 | |
| 12/02/79 | BALTIMORE | W | 30-17 | 11/14/93 | at Indianapolis | W | 31-17 | | (AFC Wild Card) | | | |
| 09/07/80 | BALTIMORE | L | 14-17 | 12/05/93 | INDIANAPOLIS | L | 6-9 | 10/14/12 | INDIANAPOLIS | W | 35-9 | |
| 09/28/80 | at Baltimore | L | 21-35 | 10/09/94 | INDIANAPOLIS | W | 16-6 | 09/21/15 | at Indianapolis | W | 20-7 | |
| 11/08/81 | at Baltimore | W | 41-14 | 10/30/94 | at Indianapolis | L | 25-28 | 12/05/16 | INDIANAPOLIS | L | 10-41 | |
| 11/29/81 | BALTIMORE | W | 25-0 | 09/10/95 | INDIANAPOLIS | L | 24-27 (OT) | 10/14/18 | INDIANAPOLIS | W | 42-34 | |

| SING | AME | DECO | |
|------|-----|------|--|
| | | | |

| | | JE RECU | | |
|----|------------------------------|-------------|------|--------------------|
| PA | SSING YARDS | | | |
| | Player | Cmp/Att | Yds | Date |
| | Joe Namath | 15/28 | 496 | 09/24/7 |
| | Joe Namath | 34/62 | 397 | 10/18/7 |
| PA | SSING TOUCHDOWNS | | | |
| | Player | | TDs | Date |
| | Joe Namath | | 6* | 09/24/7 |
| | Vinny Testaverde | | 4 | 09/20/9 |
| ΡI | JSHING YARDS | | *Fra | anchise Reco |
| Ne | Player | Att | Yds | Dat |
| | Curtis Martin | 30 | 203 | 12/03/0 |
| | Shonn Greene | 32 | 161 | 10/14/1 |
| Rl | SHING TOUCHDOWN | | | |
| | Player | | TDs | Dat |
| | Shonn Greene | | 3 | 10/14/1 |
| t. | 10 Tied, Most Recently | | | |
| | LaDainian Tomlinson POST | | 2 | 01/08/1 |
| RE | CEPTIONS | | | |
| | Player | | Rec | Dat |
| | Al Toon | | 13 | 11/06/8 |
| | Eddie Bell | | 12 | 10/18/7 |
| RE | CEIVING YARDS | | | |
| | Player | Rec | Yds | Dat |
| | Rich Caster | 6 | 204 | 09/24/7 |
| _ | Eddie Bell | 7 | 197 | 09/24/7 |
| ΚE | CEIVING TOUCHDOWNS | | | |
| | Player | | TDs | Dat |
| t. | Rich Caster | | 3 | 09/24/7 11/16/8 |
| | Wesley Walker Jeff Graham | | 3 | 11/16/8 |
| Μí | DST FIELD GOALS | | 3 | 11/17/7 |
| | Player | ··········· | FGs | Dat |
| | Jason Myers | | 7/7 | 10/14/1 |
| - | John Hall | | .,. | . 5, . 4, 1 |

LONGEST PLAYS

1. Vinny Testaverde to Leon Johnson

PASSING PLAY Player

| 2t. | Joe Namath to Rich | Caster | 80t | 09/24/72 |
|------|---------------------|-------------------------------|------------|--------------------|
| | Mark Sanchez to Bra | aylon Edwards ^{POST} | 80t* | 01/24/10 |
| | | | *Franchise | Postseason Record |
| RU | JSHING PLAY | | | |
| | Player | | Yds | Date |
| 1. | Joe McKnight | | 61 | 10/14/12 |
| 2. | Curtis Martin | | 55 | 12/03/00 |
| | HE I AC | TTIME | | |
| | | | | |
| 30 | 0-YARD PASSE | ? | | |
| | | Player | Date | Yards |
| • | ETS: | Frank Reich | 11/17/96 | 352 (3 TDs) |
| By 0 | | Andrew Luck | 10/14/18 | 301 (4 TDs) |
| 10 | 0+ QUARTERBA | CK RATING | | |
| | | Player | Date | Rating |
| By J | ETS: | Sam Darnold | 10/14/18 | 113.9 (2 TDs) |
| By 0 | PP: | Andrew Luck | 12/05/16 | 147.6 (4 TDs) |
| | | | | (min. 20 attempts) |
| 10 | 0-YARD RUSHE | R | | |
| | | Player | Date | Yards |
| • | ETS: | Shonn Greene | 10/14/12 | 161 (3 TDs) |
| By 0 | | Dominic Rhodes | 12/23/01 | 126 (1 TD) |
| 10 | 0-YARD RECEIV | ER | | |
| | | Player | Date | Yards |
| By J | ETS: | Jerricho Cotchery POST | 01/24/10 | 102 |
| | | Braylon Edwards POST | 01/24/10 | 100 (1 TD) |
| By 0 | | T.Y. Hilton | 12/05/16 | 146 |
| MU | ULTI-TOUCHDOV | VN PERFORMANCE | | |
| | | Player | Date | TDs |
| | ETS: | Shonn Greene | 10/14/12 | 3 TDs (Rush) |
| By 0 | | Dwayne Allen | 12/05/16 | 3 TDs (Rec.) |
| SP | PECIAL TEAMS R | RETURN TOUCHDOWN | | |
| | | Player | Date | Туре |
| • | ETS: | Brad Smith | 12/27/09 | KR (106 yds) |
| By 0 | PP: | Terrence Wilkins | 09/09/01 | PR (78 yds) |
| | | | | POST Postseason |
| | | | | |

PROBABLE STARTERS

9 BRESHAD PERRIMAN

6th Season

First Jets season after signing as an UFA (TB) this offseason • Over the final five weeks of 2019, ranked in the top five league-wide in receiving yards, receiving touchdowns, per catch average and 100-yard games.

77 MEKHI BECTON

Rookie

Selected in the First Round (11th overall) • Became the first rookie offensive lineman to start for the Jets on Kickoff Weekend since D'Bricksahw Ferguson and Nick Mangold (2006) • Named the ACC Jacobs Blocking Trophy winner as a senior with Louisville (2019).

7 ALEX LEWIS

5th Season

Second Jets season after re-signing during the offseason • Entered the starting lineup in Week Five and was part of an offensive line that helped allowed just 15 sacks over the final eight games in 2019, the ninth fewest in the league.

6 CONNOR McGOVERN

5th Season

First Jets season after signing as an UFA (DEN) this offseason • Helped pave the way for a 1,000-yard rusher each of the last two seasons (2018-19) with DEN, as the offense averaged 4.85 yards per carry since 2018, the fourth best in the league.

RG 🔀 GREG VAN ROTEN

6th Season

First Jets season after signing as an UFA (CAR) this offseason • The former CFL all-star helped CAR rank ninth in the league in rushing in the games he played (first 11 weeks) last season (2019), while CAR led the league in rushing avg. (5.13) in 2018 when he started all 16 games.

76 GEORGE FANT

5th Season

Team captain in his first Jets season after signing as an UFA (SEA) this offseason • Made starts at both left tackle and right tackle, helping a SEA offense finish top five in rushing and top 10 in scoring from 2016-19.

TE B CHRIS HERNDON

3rd Season

Third Jets season • Returned from an injury in 2019 that limited him to one game • Recorded 502 receiving yards as a rookie (2018), a top 10 total for the Jets and the second most by a rookie TE in franchise history.

WR L CHRIS HOGAN

First Jets season after signing as a FA during Training Camp • Local product (Wyckoff, NJ) has been a part of every team in the AFC East • Appeared in three consecutive Super Bowls, winning two (LI and LIII).

WR 12 JAMISON CROWDER

6th Season

Second Jets season • On Kickoff Weekend at BUF (9/13), registered his first 100-yard game as a Jet when he caught six passes for 115 yards, including a 69-yard touchdown • Led the team in receptions, receiving yards and touchdowns last season (2019).

4 SAM DARNOLD

3rd Season

Team captain in his third Jets season • Compiled season highs in every category last season, leading the team to a 6-2 record over the final eight weeks and a 7-6 record as a starter in 2019 • The youngest starting QB in NFL history after starting the season opener in 2018.

PI FRANK GORE

16th Season

First Jets season after signing as an UFA (BUF) this offseason • Ranks third on the NFL's all-time rushing list with 15,434 yards, moving into third for the most games played by a running back (227) with his start on Kickoff Weekend at BUF (9/13), including 122 consecutive starts.

KEY RESERVES

WR BRAXTON BERRIOS

3rd Season

Second Jets season • Registered a single game high with six catches, including his first career touchdown, a 30-yard reception last week vs. SF (9/20) • Primary punt returner who finished second in the league with an 11.4 punt return average last season (2019).

TE 84 RYAN GRIFFIN

8th Season

Second Jets season after signing an extension during the 2019 season Became one of just eight tight ends in team history with five+ touchdown receptions last season (2019).

SPECIALISTS

9 SAM FICKEN

2nd Season

Second Jets season • Connected on all six kicks this season, including three-for-three on field goal attempts • Last season (2019), took over as the kicker in Week Two and connected on 19 field goals, including a 44-yard game-winning kick vs. MIA (12/08/19) as time expired.

7 BRADEN MANN

Selected in the Sixth Round • Logged a 58-yard punt on the first play of his career at BUF (9/13), the longest punt by a Jet in their first career game since 2000 (according to Radar360) and the ninth longest punt in league (since 2000) among players in their first career game • Established an NCAA record with a 51.0 punting average during his junior season and earned the Ray Guy Award as the nation's top punter.

42 THOMAS HENNESSY

4th Season

Fourth Jets season • Has snapped in every game (50) since being acquired in a trade during the 2017 preseason.

PROBABLE STARTERS



DEFENSE

95 QUINNEN WILLIAMS

2nd Season

Second Jets season • Recorded his first multi-sack performance after registering 2.0 sacks vs. SF (9/20), only the sixth Jets defensive lineman with a 2.0+ sack contest in their first 16 career games.

99 STEVE McLENDON

11th Season

Team captain in his fifth Jets season • Has appeared in every game since 2017, helping a run defense that finished second in the league last season (2019) • In his previous 10 NFL seasons, has been a part of six different top 10 rushing defenses.

DL 5 HENRY ANDERSON

6th Season

Third Jets season • In his three seasons with the Jets (2018-20), has registered 8.0 sacks and eight passes defensed • Has blocked three kicks in his career, including two in 2018, his first season with the Jets.

48 JORDAN JENKINS

5th Season

Fifth Jets season after re-signing during the offseason • Recorded his first sack in 2020 vs. SF (9/20) after he led the team in sacks (8.0) last year (2019) for the second consecutive season • Since entering the league (2016), is one of just 12 players with at least five forced fumbles and five fumble recoveries.

IB 54 AVERY WILLIAMSON

7th Season

Third Jets season • Missed the 2019 season with an injury suffered in preseason • One of just 13 players in the league with 450+ tackles and 10.0+ sacks since 2014 (according to Radar360).

LB 46 NEVILLE HEWITT

6th Season

Third Jets season after re-signing in the offseason • One of seven players in the league with 3.0 sacks and two interceptions last season (2019) after starting every game he played, a single season best 12.

93 TARELL BASHAM

4th Season

Third Jets season • Produced single season highs in tackles (36) and passes defensed (nine) last season (2019), including a sack, fumble recovery, an interception and a blocked punt over the last three weeks, the only Jet since 1991 to record all four in the same season.

35 PIERRE DESIR

7th Season

First Jets season after signing as a FA this offseason • Recorded his first interception as a Jet and sixth of his career vs. SF (9/20) • Last season (2019) with IND, registered single season best with three interceptions and 11 passes defensed.

34 BLESS AUSTIN

2nd Season

Second Jets season • Registered a single game high eight tackles and a forced fumble at BUF (9/13) • Last season (2019), finished in the top 10 among all rookie corners in tackles and passes defensed over the season's final eight weeks after making his debut in Week 10 (NFI).

21 MARCUS MAYE

4th Season

Team captain in his fourth Jets season • On Kickoff Weekend at BUF (9/13), registered single game bests in tackles (10), sacks (2.0) and passes defensed (two) while also forcing a fumble • Of his four career interceptions, three have come in the red zone, tied for the most in the league since 2017.

30 BRADLEY McDOUGALD

8th Season

First Jets season after being acquired in a trade (SEA) • Registered eight tackles, a pass defensed and fumble recovery in his first game as a Jet at BUF (9/13) • Since 2018, has registered five interceptions and 16 passes defensed • His 41 passes defensed since 2014 rank fourth among NFL safeties.

KEY RESERVES

32 ASHTYN DAVIS

Rookie

Selected with the first of two third round picks • Former walk-on at Cal who started 24 games in his final two years, and registered six interceptions, nine passes defensed, two forced fumbles and three fumble recoveries.

4 MATTHIAS FARLEY

5th Season

Team captain in his second Jets season • Registered 21 career special teams tackles • Appeared in 52 career games, producing three interceptions and 11 passes defensed.

DL **94** FOLORUNSO FATUKASI

Third Jets season • Helped the run defense finish second in the league last season (2019), and finished third on the team with 12 tackles for loss (according to coaches' stats).

98 KYLE PHILLIPS

2nd Season

Second Jets season • Undrafted rookie free agent (2019) who finished first in tackles for loss with 18 last season (according to coaching stats) as part of a defense that finished second in rushing average allowed in 2019.

CB 34 BRIAN POOLE

5th Season

Second Jets season after re-signing during the offseason • Produced nine tackles, a sack and a pass defensed on Kickoff Weekend at BUF (9/13) • One of four defensive backs with 25+ passes defensed, 15+ quarterback hits and 15+ tackles for loss (according to Radar360) since entering the league as an undrafted free agent in 2016.

JETS

BY THE NUMBERS

3

Since entering the league in 2017, safety **Marcus Maye** has registered three interceptions in the red zone, tied for the most in the NFL, while his seven passes defensed in the red zone are tied for the fourth most in the league.

3.5

Since the start of 2019, the Jets defense has held running backs to 3.5 yards per carry, the second-lowest average in the league.

4

The Jets have allowed only four sacks through the first two weeks of the 2020 season, a four sack improvement compared to the eight sacks allowed in Weeks One and Two of the 2019 season.

5

Tight end **Ryan Griffin** recorded five touchdown catches in 2019, one of just eight tight ends in franchise history to record at least five receiving touchdowns in a season.

7

Jets defensive backs have combined for seven tackles for loss through the first two weeks of the season, the most among defensive back units in the NFL (according to Radar360).

7th

The Jets defense, led by Defensive Coordinator **Gregg Williams**, finished the 2019 season seventh in total defense • Williams' defenses have finished in the top 10 eight times in his 21 seasons as a head coach or defensive coordinator.

9.5

With 3.0 sacks by defensive backs in Week One at BUF [9/13] (2.0 by **Marcus Maye** and 1.0 by **Brian Poole**), the Jets lead the NFL with 9.5 sacks by defensive backs since the start of the 2019 season.

11

The Jets defense registered 11 quarterback hits in Week Two vs. SF (9/20), only the 15th time since 2006 that the team registered 11+ QBHs in a game.

11.4

Wide receiver **Braxton Berrios** finished with an 11.4 punt return average in 2019, the second-best average among all qualified punt returners, and the second consecutive season a Jet has finished in the top two in punt return average.

12.5

Wide Receiver **Chris Hogan** led the team with 75 receiving yards on six catches (12.5 avg.) vs. SF (9/20). His 12.5 yards per catch was his highest average since Week Two of 2017 (min. five receptions).

14

Linebacker **Frankie Luvu** led the team with a career high 14 special teams tackles (according to coaches' stats) in 2019.

15

The Jets defense has posted 15 tackles for loss through Week Two, the third most in the league and tied for the most in the first two weeks of a season in franchise history [15, 2008].

17

Safety **Marcus Maye** has led or tied the team lead in tackles each of the first two weeks, totaling 17 tackles on the season, which is tied for the fourth most among defensive backs in the NFL.

17.8

Since 2018, wide receiver **Breshad Perriman** has averaged 17.8 yards per catch, tied for the third best average in the league among all receivers with at least 50 receptions.

21.5

Linebacker **Jordan Jenkins** notched his first sack of the season against SF (9/20). He now owns 21.5 sacks since entering the league in 2016, the eighth most among AFC linebackers over that span.

>30

In Week One at BUF [9/13], the defense didn't allow a single play of 30 yards or more, one of just eight teams on Kickoff Weekend to do so.

40+

Kicker **Sam Ficken** has converted on all three of his field goal attempts this season, including a 41-yarder in Week Two vs. SF (9/20). **Ficken** has made 11 field goals of 40+ yards since joining the Jets in 2019, tied for the 11th most in the NFL over that span.

41

After registering one pass defensed in his Jets debut at BUF (9/13), safety **Bradley McDougald** has now recorded 41 since 2014, the 10th most among all NFL safeties.

58

Rookie punter **Braden Mann** logged a 58-yard punt on the first play of his NFL career, which is the ninth-longest punt in league history among players in their first career game and the longest punt by a Jet in their first career game since 2000 (according to Radar 360).

69t

Wide receiver **Jamison Crowder** registered a 69-yard touchdown reception Week One at BUF (9/13), his longest touchdown reception as a Jet and the second longest of his career.

128

Wide receiver **Chris Hogan** posted 128 receiving yards in Super Bowl LII, the eighth most by any player in a Super Bowl since 2000.

227

In his Jets debut at BUF (9/13), running back **Frank Gore** broke a tie with Emmitt Smith, appearing in the 227th game of his career, the third most in NFL history among running backs, behind a pair of fullbacks and former Jets. Lorenzo Neal (239) and Tony Richardson (234).

265

Cornerback **Brian Poole** has registered 265 tackles since entering the league in 2016, the second most in the NFL among cornerbacks (according to Radar360).

554

Through his first 19 career games, tight end **Chris Herndon** has totaled 554 receiving yards, the third most in Jets history among tight ends through their first 19 games.





CHRISTOPHER WOLD JOHNSON, an owner of the New York Jets since 2000, enters his fourth season as chairman & CEO. A fourth-generation member of the founding family of Johnson & Johnson, he has overseen pivotal changes within the organization, key additions both on and off the field, and an update to the club's brand and uniform for the first time in 20 years.

Last season, Johnson oversaw the hiring of Head Coach Adam Gase and General Manager Joe Douglas as well as the appointment of Hymie Elhai as team president. With the three in place, Johnson established a foundation based on his vision of a winning culture throughout the franchise, showing his commitment to building a durable, successful and united organization.

Before a 6-2 finish to the 2019 season, the unity of the team throughout their tough start resonated with Johnson. "The thing that's so encouraging is that there has never been a moment when somebody casts blame on somebody else," Johnson said in November of 2019. "I think that speaks very highly of the character of this team."

Since Week 10 of 2019, Gase has overseen on-field improvements on both sides of the ball as the Jets improved in almost every major offensive and defensive category. Douglas, hired in June of 2019, added 10 new players prior to the start of last season and has begun to overhaul a roster that currently has over 55 new players from the one he inherited.

Throughout his tenure as chairman & CEO, Johnson has developed a strong bond with his players, working closely with them to advance programs and initiatives important to them. Following the death of George Floyd, Johnson joined the team's virtual team meeting, addressing the group and discussing how they all – Johnson, coaches, executives and players – could use their powerful platform to impact positive change. A message that resonated with players like C.J. Mosley.

"That meant a lot to me and I'm sure to everybody else for him to talk to us," said Mosley of Johnson addressing the team. "He pretty much let us know that anything we needed, he was there to help. He gave out his personal information and he said any guy who wants to call, get together to work something out, he would help."

In a statement, Johnson's Jets expressed, "We will not waste this opportunity to create programs and partnerships of which we, along with the community, can look back on years from now and be proud."

In December of 2018, Johnson donated to five non-profit social justice organizations that aim to combat social inequality and reduce barriers to opportunity. Additionally, he matched donations by Jets players and coaches for charities focused on education, community/police relations, criminal justice reform, as well as other initiatives, including reducing poverty, racial equality and workforce development.

In 2017, Johnson regularly met with the team's leadership council to discuss social justice matters and serve as a resource. Moreover, he accompanied players to the Bronx public defender's office to learn about challenges facing the criminal justice system. In February 2018, he joined the players in sending a letter to New York Governor Andrew Cuomo advocating for bail reform.

As part of the response to the COVID-19 pandemic, Johnson, his family, and the Jets donated \$3 million to support those in need in the New York and New Jersey areas. In March of 2020, they pledged \$1 million to support the United Way of New York City's COVID-19 Community Fund, the United Way of Northern New Jersey's ALICE Recovery Fund and the United Way of Long Island's United Together: A Response Fund for COVID-19. A month later, they donated \$2 million to organizations focused primarily on food insecurity, first responders and regional relief.

CHRISTOPHER JOHNSON



"No region in the country has been affected by COVID-19 more than ours and because of that, our resolve has only grown," Johnson said of the donations. "We would like to extend our support to these organizations who battle daily against an unprecedented challenge. At no time has being a good teammate ever mattered more."


In April of 2019, the organization unveiled three new uniforms, along with a refreshed logo, the first changes to both in over 20 years. "Our goal was to create a modern and innovative look for the future of our franchise," said Johnson. "We believe these uniforms will appeal to fans of all ages and the design is one that both fans and players would be extremely proud to wear. I am extremely excited to usher in the next generation of the New York Jets." In addition to the uniforms and logo, the team also added noticeable changes to the Atlantic Health Jets Training Center to reflect the re-brand and modified fan elements at MetLife Stadium for the 2019 season.

While engaged in all aspects of the organization, Johnson places an emphasis on the team's year-round commitment to the community, primarily through the New York Jets Foundation. The Foundation funds programs that look to

positively influence the lives of young men and women in the tri-state area through the promotion of fitness, youth football support and the prevention of bullying, particularly in disadvantaged communities. Among the charities supported by the Foundation is the club's trail-blazing anti-bullying program, Jets Tackle Bullying. The program aims to tackle all forms of bullying by raising awareness, providing tools for educators and preventing bullying for kids and teens.

A dedicated proponent of autism research and awareness, Johnson works closely with the Johnson Center for Child Health & Development. The center, named for his mother, the late Betty Wold Johnson, aims to advance the understanding of childhood development through clinical care, research and education, as well as raise awareness on Autism Spectrum Disorder and identify medical research to unlock better treatments for children and young adults affected by this condition.

Johnson is also active in various educational endeavors and local philanthropy, supporting a range of initiatives, including charter school construction, as well as encouraging public discourse and exchange of ideas through debating societies.





JOE DOUGLAS begins his second season as general manager of the New York Jets after being named to the position in June of 2019. Now in his 21st season working in the league, Douglas continues to build a roster that includes over 55 new players from the one he inherited.

"A general manager must be more than just a talent evaluator. He must be able to build and sustain a winning culture," Chairman & CEO Christopher Johnson said after announcing Douglas' hire. "That includes a commitment to collaboration and earning the trust of his collogues."

After engaging with the entire organization, Douglas set expectations for his personnel staff, but has also joined with President Hymie Elhai and Head Coach Adam Gase to build the foundation Johnson envisioned in hiring the three.

"You better know what you're looking for and know what you're looking at."

That was advice Douglas recalled from his mentor Ozzie Newsome and he knew what he was looking for from the beginning, making his priorities known the day he was hired.

"This is a game of wills and we are going to try to build a team that can impose their will on other teams and to do that you have to be strong up front," Douglas said when introduced as the team's GM, a point he echoed at the end of the 2019 season. "The line of scrimmage is always going to be a priority here and so it's definitely going to be something that we're going to look to improve every year."

Since becoming GM, Douglas has added over 14 offensive linemen, including free agents George Fant, Connor McGovern and Greg Van Roten, as well as Alex Lewis, a trade acquisition during 2019 training camp and 2020 draft picks Mekhi Becton (first round) and Cameron Clark (fourth round).

The offensive line overhaul was just an element of his first free agency for the Jets. Douglas took a strategic and disciplined approach to filling the team's holes, adding to the depth with players that could not only come in and contribute immediately, but would also fit the team's culture. In addition to the offensive linemen acquired, he brought a

pair of veterans with a combined 27 years of NFL experience, reaching into his past with Super Bowl XLVII MVP Joe Flacco, while also adding the NFL's third all-time leading rusher, Frank Gore.

Douglas also signed cornerback Pierre Desir, linebacker Patrick Onwuasor and wide receiver Breshad Perriman, while retaining key contributors on every level of the defense: linebacker Jordan Jenkins, cornerback Brian Poole and team captain and leader, defensive lineman Steve McLendon, who was extended during the 2019 season.

"It was important for us to bring in those quality players that have the right level of toughness, intelligence, versatility," Douglas said in his recap of the team's free agency decisions. "And then, bring them in on fair market deals."

Despite the added wrinkle that his first draft as general manager was also the NFL's first ever virtual draft as a result of COVID-19 global pandemic, Douglas showed no signs of being a rookie, while drafting from his home. He turned his seven draft picks in 2020, Leonard Williams' expiring contract and a sixth-round pick the team previously acquired into 13 players, including 12 currently on the 2020 roster.

As a result of Douglas' movement in the draft, nine draft picks joined the Jets in 2020 – Becton, wide receiver Denzel Mims, safety Ashtyn Davis, defensive lineman Jabari Zuniga, running back La'Mical Perine, quarterback James Morgan, Clark, cornerback Bryce Hall and punter Braden Mann. Of the nine, five were team captains in college, yet another illustration of Douglas' commitment to character and culture.

Additionally, Douglas added four veteran players with his draft capital, including Lewis, cornerback Nate Hairston and wide receiver Demaryius Thomas during 2019 and defensive back Quincy Wilson during the draft.

While Douglas' first season with the Jets did not end with the desired result, the roster showed resiliency as several players took on unexpected roles for a team that saw just two players start 16 games. The 2019 Jets were forced to use 73 players, including 15 different offensive starting lineups and 14 different defensive starting lineup combinations. Despite the injuries, Douglas buoyed a roster that finished 6-2 over the final eight weeks by acquiring players, in every available avenue possible, throughout the year.

JOE DOUGLAS



In adding three 10+ game starters after June, Douglas was true to his word that the search for players never stops. He added tight end Ryan Griffin as a free agent signing the day before training camp, Lewis in a 2019 training camp trade and Thomas in a Week Two trade with New England, the first such trade between the two franchises in over 25 years.

Lewis, who was re-signed in the 2020 offseason, went on to start 12 games in his first season with the Jets, as part of an offensive line that allowed the 10th fewest sacks in the league over the last eight games. Griffin, who earned a contract extension during the 2019 season, stabilized the tight end position after expected starter Chris Herndon was limited to just one game. Griffin caught five touchdown passes, tied for third in the conference and one of just eight tight ends in franchise history with at least five TD catches. Thomas became the team's third receiver, catching 36 passes for 433 yards while also providing valuable veteran leadership.

Douglas also brought in a number of other key contributors for the 2019 Jets, claiming wide receiver/punt returner Braxton Berrios – who saw action in all 16 games and ranked second in the league in punt return average – following roster reductions. He added Vyncint Smith from the Texans practice squad as the second-year wide receiver would make contributions receiving, running and returning in 13 games as a Jets. Safety Matthias Farley, a free agent signing prior to the start of the season, was a key contributor on special teams, while Hairston, a trade prior to the first game, started six games at cornerback.

Perhaps Douglas' biggest move during his first season with the Jets was the trade of Leonard Williams. Moved to the Giants at the trade deadline, the Jets received a third-round pick in the 2020 NFL Draft and ultimately a fifth-round choice in 2021.

"To Jets nation, you are getting a general manager that is a relentless worker, someone that understands a winning culture, someone that is going to strive to put a product on the field each Sunday that competes for greatness and that I hope will make you proud."

-Joe Douglas

Throughout his time in the league, Douglas has put in the work and paid his dues, working as both a pro and college scout in Baltimore, Chicago and Philadelphia, and helping shape three different Super Bowl championship rosters. Before joining the Jets, he spent the previous three seasons as the vice president of player personnel with the Eagles. In Philadelphia, he was a key component in acquiring many of the players that helped win Super Bowl LII, including the game's MVP, quarterback Nick Foles.

Using every avenue to help improve the team, Douglas was part of a front office that acquired the players who scored all but two of the team's postseason touchdowns, including four of the five scores in the Super Bowl. A trio of 2017 unrestricted free agent signings - LeGarrette Blount, Foles and Alshon Jeffery - as well as a pair of street free agents - Patrick Robinson and Torrey Smith - all contributed scores on the team's title run. The Eagles' leading receiver in the Super Bowl, running back Corey Clement, was signed as an undrafted free agent, while the team's leading rusher in the game, running back Jay Ajayi, joined the club as a midseason trade.

Prior to joining the Eagles, Douglas spent a season as the director of college scouting for Chicago (2015), first working with Gase, the then offensive coordinator for the Bears.

Entering the NFL as a player personnel assistant (2000) the year Baltimore won Super Bowl XXXV, Douglas ascended within the Ravens organization, holding various posts in the organization's scouting department, serving as a national scout (2012-15), Southeast area scout (2009-11), East Coast area scout (2008) and Northeast area scout (2003-07), helping add a number of prominent players via the draft, including the Super Bowl XLVII MVP, Flacco, as well as a number of Pro Bowl players – Ben Grubbs, C.J. Mosley, Justin Tucker and Marshal Yanda.

An All-Atlantic 10 selection, Douglas started 45 consecutive games at tackle for the University of Richmond. Following his collegiate playing career, he transitioned into a volunteer assistant coach role with the Spiders in 1999.

As an offensive and defensive lineman at Lee-Davis (VA) HS, Douglas was recognized as a two-time all-state honoree.

He and his wife, Shannon, have two daughters, Addison and Leighton, and a son, Thomas.

| FLIGHT PATH | |
|------------------------------------|--------------|
| New York Jets | 2019-Present |
| General Manager | |
| Philadelphia Eagles | 2016-18 |
| Vice President of Player Personnel | |
| Chicago Bears | 2015 |
| Director of College Scouting | |
| Baltimore Ravens | 2000-14 |
| National Scout | |
| Southeast Area Scout | 2009-11 |
| East Coast Area Scout | 2008 |
| Northeast Area Scout | 2003-07 |
| Player Personnel Assistant | 2000-02 |
| University of Richmond | 1999 |
| Volunteer Assistant Coach | |

PLAYING CAREER University of Richmond (Tackle) 1995-98

15



HYMIE ELHAI begins his second season as the president of the New York Jets after his appointment by Chairman & CEO Christopher Johnson in 2019. Now in his 21st year with the organization, Elhai has ascended to his role as a result of hard work, dedication and a commitment to the New York Jets.

Overseeing all team business operations, Elhai brings his balance and perspective to those various departments, including Communications, Community Relations, Corporate & Premium Partnerships, Events & Game Operations, Facilities, Finance, Information Technology, Legal & Human Resources, Marketing, Security and Ticketing. "For over 20 years Hymie has developed a deep level of respect from both sides of the building," said Johnson. Specifically, I witnessed first-hand, his leadership, communication and organizational acumen."

To that end, a key element of Elhai's role is working closely with General Manager Joe Douglas and Head Coach Adam Gase to integrate football and business operations, providing support and guidance to help both navigate their responsibilities. The relationship between the three form the foundation of Johnson's vision for a unified franchise, one positioning itself for long term success.

During the COVID-19 outbreak, Elhai and his staff have worked closely with New Jersey Governor Phil Murphy's office and the NFL to develop the proper protocols for the Jets. His communication with staff helped manage the unprecedented uncertainty of a global pandemic.

Beginning his Jets career in 2000 as an intern, Elhai previously served as the club's senior vice president, business affairs and general counsel where he was responsible for all legal aspects of the team, including sponsorship, licensing, event, digital media, production and broadcasting agreements, and all employment related matters. Additionally, Elhai provided counsel and guidance to football administration on all planning initiatives prior to his current role.

Born in Queens, NY, Elhai grew up a Jets fan, attending games at Shea Stadium. Those roots run deep in Elhai who is driven to bring success to the Jets, not just for the organization, but for the fans.

"I have a deep appreciation and respect for this franchise and for what it means to our fans," Elhai stated after his appointment.

A Sports Business Journal Forty Under 40 honoree, Elhai is a graduate of Rutgers Law School and The Johns Hopkins University, where he played football and baseball. Elhai resides in Hoboken, NJ.



ADAM GASE begins his second season as the head coach of the New York Jets after posting a 6-2 record over the final eight games, tied for the third most wins in the league over that span. Overall, he led the team to a 7-9 record, a three-win improvement from 2018.

Under Gase, starting quarterbacks have registered a 100+ passer rating 41 times, a number that would tie him for 10th among all NFL franchises since 2013. Additionally, six different quarterbacks (Sam Darnold, Peyton Manning, Jay Cutler, Ryan Tannehill, Matt Moore and Brock Osweiler) have produced a 100+ passer rating performance.

Beginning with his first season in Denver (2009), Gase has coached 17 different players to the Pro Bowl – a list includes 12 offensive players, with multiple players at offensive line, wide receiver and running back.

In his first season as the Jets head coach, Gase led a roster that used the third-most players in the league as a result of injury. Despite the consistent roster change, he oversaw improvements in almost every major category – offensively and defensively – over the season's final eight weeks. In that span (Weeks Nine-17), the offense increased their third-down efficiency by a league-best 15%, allowing just 15 sacks (ninth best), a 22-sack improvement from the first eight weeks. Additionally, the Jets committed just eight turnovers in the last eight games, the 10th fewest in the league.

One of his main charges, quarterback Sam Darnold, improved in every category, as the second-year pro posted highs in completion percentage, yards per attempt, touchdown percentage, while decreasing his interception percentage and recording the league's 10th best passer rating in compiling a 6-2 record to close the second half.

On opening drives, the Jets offense was one of the most proficient in the league, as Gase's script helped the team score 40 points in 2019, tied for ninth in the league, with all 40 points

coming over the season's final 10 weeks. On opening drives, Darnold finished top five in the league in completion percentage, yards per game, touchdowns, sacks taken and passer rating, while wide receiver Jamison Crowder tied for the league lead in receptions on opening drives.

Prior to his appointment as Jets head coach, Gase brought 16 seasons of experience as a coach in the NFL, the last six calling plays for three different franchises, including record-setting offensive output as the offensive coordinator of the Denver Broncos (2013), his first season calling plays in the NFL. In his last position, Gase spent three seasons (2016-18) as the head coach for the Miami Dolphins, where he compiled a 23-25 record and led the franchise to a postseason berth in his first season.

In his first season under Gase's leadership (2016), quarterback Ryan Tannehill completed 67.1% of his passes for a 7.7 yards per attempt average and a 93.5 passer rating, all then career highs, while also leading the league with a red zone passer rating of 119.7 as the Dolphins broke an eight-year playoff drought. Before his time in South Florida, Gase spent a season as the offensive coordinator with the Chicago Bears (2015), improving the team's rushing yardage ranking from No. 27 the season before to No. 11. Under his tutelage, quarterback Jay Cutler finished the season with the highest passer rating (92.3) of his career, threw seven fewer interceptions than the previous season, and posted a single-season-best 2.3 percent interception rate.

Prior to Chicago, Gase served on the Broncos staff in a variety of roles, including offensive coordinator (2013-14), quarter-backs coach (2011-12) and wide receivers coach (2009-10) as Denver won four AFC West titles, three playoff games and an AFC Championship.

In two seasons as the offensive coordinator, Gase oversaw a record-setting offense that produced over 430 yards per game, including 315.8 yards per game passing and 34 points per game, all the best in the league over that span. In 2013, they

ADAM GASE



set NFL single-season records for most points scored (606) and most passing yards (5,444), while five different players (three wide receivers, a tight end and a running back) all scored 10+ touchdowns.

Additionally, Manning established single-season NFL records in passing yards (5,477) and passing touchdowns (55), earning NFL Most Valuable Player honors for his efforts. In three seasons under Gase (2012-14), Manning posted a 131-to-35 touchdown to interception ratio, completing 67.7% of his passes for a passer rating of 107.8.

In his first season as the team's quarterbacks coach (2011), Gase oversaw quarterbacks Kyle Orton and Tim Tebow, as the latter helped guide the team to a division title and a postseason berth. Under Gase, Tebow ran for 660 yards and six touchdowns, at the time, the ninth-highest rushing total by a quarterback since the merger.

He initially served on Denver's staff as the team's wide receivers coach (2009-10). In those years, he coached a pair of Pro Bowlers, first wide receiver Brandon Marshall (2009), who produced 101 receptions for 1,120 yards and 10 touchdowns, and then wide receiver Brandon Lloyd (2010), who led the league with 1,448 yards on 77 receptions (18.8 average).

Before joining the Broncos staff, Gase spent one season with San Francisco as an offensive assistant under Offensive Coordinator Mike Martz, assisting an offense that saw running back Frank Gore produce over 1,000 yards rushing.

Gase entered the NFL ranks with the Detroit Lions in 2003, serving as scouting/coaching assistant for three seasons under Steve Mariucci before becoming an offensive quality control coach in 2006 and the quarterback's coach in 2007 under Rod Marinelli. In his season as quarterbacks coach, Jon Kitna posted 4,068 passing yards, the second-highest total of his 14-year career, finishing sixth in the league in passing yards.

Gase began his coaching career as a defensive graduate assistant at LSU in 2000. He spent the following two seasons on the recruiting staff for Head Coach Nick Saban, winning a Southeastern Conference championship in 2001 and helping recruit a group of players that won the BCS National Championship in 2003.

Gase attended Michigan State University from 1996-99 earning a bachelor's degree. He and his wife, Jennifer, have a daughter, McKenzie, and two sons, A.J. and Wyatt.

FLIGHT PATH

New York Jets
Head Coach
Miami Dolphins
Head Coach
Chicago Bears

Offensive Coordinator

Denver Broncos

Offensive Coordinator

Quarterbacks

wide Receivers

San Francisco 49ers

Offensive Assistant

Detroit Lions

Quarterbacks

Offensive Quality Control

Scouting/Coaching Assistant

Louisiana State University

Recruiting Assistant

2007 2006 2003-05 **2000-02** 2001-02 2000

2019-Present

2016-18

2003-07







FRANK BUSH

Assistant Head Coach Defense/Inside Linebackers

- In his second season with the New York Jets, he returns as the team's assistant head coach defense/linebackers. This season marks his 29th season coaching in the NFL, continuing a career that began as a player in 1985.
- In his first season with the Jets, his group saw just two games combined from presumptive starters C.J. Mosley and Avery Williamson due to injuries. As a result, the unit saw five different starters in 2019, receiving the biggest contributions from James Burgess and Neville Hewitt.
- Hewitt, in his second season with the Jets, started all 12 games that he played and finished third on the team with 78 tackles and as one of just seven players with two+ interceptions and two+ sacks last season after posting career highs in both.



SHAWN JEFFERSON

Assistant Head Coach Offense/Wide Receivers

- In his second season with the New York Jets as the team's assistant head coach/wide receivers. 2020 marks his 16th season as a coach in the league, following a 13-year playing career.
- In his first season with the Jets, oversaw a group led by Robby Anderson and Jamison Crowder, as the pair was one of just seven duos league-wide to each post 50+ receptions, 700+ yards and five+ touchdowns. Anderson averaged 15.0 yards per catch, one of just 20 receivers in the league to do so, while Crowder posted a new single season best in reception (78), leading the team with six touchdown receptions. Additionally, Vyncint Smith, added by the Jets from the HST practice squad in-season, became one of just nine wide receivers in the league with at least three receptions of 20+ yards and at least two runs of 10+ yards.



BRANT BOYER

Special Teams Coordinator

- In his fifth season as the special teams coordinator of the New York Jets. In his four seasons guiding the Jets special teams, he has transformed a unit considered by multiple metrics as one of the bottom third in the league to a top five unit in each of the last two seasons, according to FootballOutsiders.com, which compiles the numbers in five key elements of special teams.
- The Jets have had a different primary player at kick returner, punt returner and kicker, as well as a different leading special teams tackler in each of his four seasons as coordinator. Despite the change, his unit has committed just 61 penalties, tied for the fourth fewest of any team in the league, while also posting top 10 rankings in total touchdowns (five), blocked punts (two), forced fumbles (three), kickoff return average (22.9) and kickoff return average against (21.3). His group is also one of just two in the league with an interception.
- Last season (2019), his group finished fourth in the league in special teams DVOA according to FootballOutsiders.com, their second consecutive season in the top five, despite new primary players at kicker (Sam Ficken), punt returner (Braxton Berrios) and kick returner (Ty Montgomery & Vyncint Smith). Overall, the group ranked in the top five in coverage touchdowns (two), punt return average (11.4), kickoff return average against (19.3) and fumble recoveries (two).



DOWELL LOGGAINS

Offensive Coordinator/Quarterbacks

- Returns for his second season with the New York Jets as the team's offensive coordinator/quarterbacks coach, his 15th season as an NFL coach, serving as either an offensive coordinator or quarterbacks coach since 2010.
- Last season (2019), quarterback Sam Darnold improved his numbers from his rookie season, increasing his win total, completion percentage, passing yards, touchdown passes and passer rating, while lowering his interceptions. Darnold finished the final eight games with a 93.3 passer rating, the 10th best in the league among qualified passers in that span. Over the same period, Darnold posted the 11th-highest touchdown percentage and the 10th-lowest interception percentage.
- Additionally, the offense was among the most proficient on opening drives. The Jets offense scored 40 points on their initial possession, tied for the ninth most in the league.
- In compiling a 6-2 record over the final eight games, the offense improved in several key categories, including increasing their scoring by over 10 points per game and ranking top 10 in the league in both sacks allowed (ninth) and giveaways (10th).





GREGG WILLIAMS

Defensive Coordinator

- Returns for his second season with the New York Jets, leading the defense as the team's defensive coordinator. Now in his 30th season coaching in the league, he has served as a head coach for three years and a defensive coordinator for 18.
- His defenses have finished in the top 10 in total defense eight times in his 21 seasons as a head coach or defensive coordinator, including finishing seventh overall in his first season leading the Jets defense (2019). His defenses have twice made the Super Bowl, winning Super Bowl XLIV with the Saints, after holding a Colts team that finished seventh in the league in scoring to just 17 points. He also oversaw a defense that held a Rams offense that led the league in scoring and was the third-highest scoring offense in league history at the time to 10 points less than their season average in Super Bowl XXXIV. Additionally, he has helped 16 different defensive players earn trips to the Pro Bowl, 11 of whom made their first trips under him, including Myles Garrett, Aaron Donald and Sean Taylor.
- In addition to the seventh overall finish in total defense in his first season as Jets defensive coordinator (2019), the defense finished second in the league in rushing defense, allowing just 3.34 yards per carry, a franchise record for a 16-game season. The defense held opponents to zero or negative yards an NFL-high 117 times in 2019. He received contributions from every level on defense as 11 different players registered interceptions, the most in the league and the second most in franchise history. Additionally, 16 different players registered at least a half-sack in 2019, the third most in a season in franchise history. Lastly, 10 different defensive players recorded at least five tackles for loss in 2019 (according to Radar360), the most in the league. Of those 10 players with at least five tackles for loss in 2019, seven registered singleseason highs under him, while undrafted rookie free agent Kyle Phillips, the team's leader in tackles for loss (according to coaches' stats), finished in the top 10 among all rookies.
- Contributing to the franchise single-season best 43 non-offensive points scored by the Jets, his defense scored via interception return (C.J. Mosley, Jamal Adams & Brian Poole), fumble recovery return (Adams) and safety (Poole & James Burgess). Those defensive scores were nothing new, as over his last 10 seasons as a defensive coordinator (2008-11, 14-19), his defenses have provided 35 defensive scores, tied for the seventh most of any team in the league.
- As the team compiled a 6-2 record over their last eight games, the defense ranked in the top six league-wide in scoring defense (18.5), total defense (294.0), third-down defense (33.0%) and red zone touchdown defense (40.9%). The defense also increased their sack total over the final eight weeks.



MACK BROWN

Defensive Assistant

- Returns for his second season with the New York Jets as a
 defensive assistant working with Frank Bush and the team's
 inside linebackers. This marks his second season on the
 defensive side of the ball after previously coaching offense in
 college and high school.
- In his first season with the Jets, helped linebackers James Burgess and Neville Hewitt finish second and third on the team in total tackles respectively. Additionally, he was part of a defensive staff that ranked second in the league with just 3.34 yards per rush allowed, the lowest 16-game average in franchise history. Over the season's final eight games, the defense ranked in the top 10 league-wide in scoring defense (18.5 allowed), total defense (294.0), third-down defense (33.0%), red zone defense (40.9%) and sacks (22).



ANDRE CARTER

Defensive Line

- Returns for his second season with the New York Jets as the team's defensive line coach. A Pro Bowl 13-year veteran as a player, he enters his fourth season as a coach.
- In his first season with the Jets, oversaw a defensive line that was an integral part of the league's number two ranked run defense. The defense, which held opposing ball carriers to just 3.34 yards a carry, forced 117 opposing carries of zero or negative yards, the most in the league.
- Several defensive linemen saw an increase in their production under him, including 10-year veteran Steve McLendon who posted single-season bests in tackles for loss and quarterback hits (according to Radar360), while Folorunso Fatukasi and Nathan Shepherd, both second-year players, saw increased playtime, with Fatukasi finishing third on the team in tackles for loss and Shepherd finishing top five on the team in both tackles for loss and quarterback hits after his return in Week Nine
- Additionally, he helped undrafted rookie Kyle Phillips finish first on the team in tackles for loss, while Phillips finished in the top 10 in tackles for loss among all rookies and sixth among rookie d-linemen in total tackles (stats according to Radar360).





JIM BOB COOTER

Running Backs

- Returns for his second season with the New York Jets as the team's running backs coach. He has been an offensive coach in the league for the past 11 seasons, including three-anda-half years as an offensive coordinator. He has been part of two staffs that reached the Super Bowl, the Denver Broncos in 2013 and the 2009 Indianapolis Colts.
- In his first season with the Jets, helped free agent signing Le'Veon Bell produce 1,250 yards from scrimmage, one of just six Jets rushers with a 1,200+ scrimmage yards season in the last 20 years. Bell also finished as one of just 10 NFL running backs with 600+ rushing yards and 400+ receiving yards in 2019, while pulling in 66 receptions, one of just seven running backs with 65+ catches in 2019.



JOHN DUNN

Tight Ends

- Returns for his second season with the New York Jets as the team's tight ends coach, his fourth season in the NFL.
- In his first season with the Jets, was without presumptive starter Chris Herndon for all but one game, while veteran Ryan Griffin, signed by the team prior to training camp, posted 34 receptions for 320 yards and a single-season best five touchdowns. In addition to tying for third in the AFC with those five scores, Griffin also became the eighth tight end in franchise history with a season of at least five touchdowns.



DEREK FRAZIER

Assistant Offensive Line

- Returns for his second season with the New York Jets as the team's assistant offensive line coach. After a 20-year college coaching career, he begins his second season in the NFL.
- Last season, he and Offensive Line Coach Frank Pollack oversaw a group that was forced to use 11 different starters and nine different line combinations as a result of injury. Despite the consistent change, the offensive line allowed the ninth-fewest sacks in the league over the last eight games, a 22-sack difference from the season's first eight weeks.



JEFF HAMMERSCHMIDT

Assistant Special Teams

- Returns for his fifth season with the New York Jets as the team's assistant special teams coach. Over the last two seasons, he and Special Teams Coordinator Brant Boyer have helped the special teams to a pair of top five rankings according to FootballOutsiders.com, which compiles the numbers in five key elements of special teams.
- Over the last four seasons, the special teams unit has committed just 61 penalties, tied for the fourth fewest of any team in the league, while also posting top 10 rankings in total touchdowns (five), blocked punts (two), forced fumbles (three), kickoff return average (22.9) and kickoff return average against (21.3). The group is also one of just two in the league with an interception.
- Last season, the special teams finished fourth in the league in special teams DVOA according to FootballOutsiders.com, their second consecutive season in the top five, despite new primary players at kicker (Sam Ficken), punt returner (Braxton Berrios) and kick returner (Ty Montgomery & Vyncint Smith). Overall, the group ranked in the top five in coverage touchdowns (two), punt return average (11.4), kickoff return average against (19.3) and fumble recoveries (two).



BO HARDEGREE

Offensive Assistant

- Returns for his second season with the New York Jets as an offensive assistant, his seventh season as a coach in the league.
- In his first season with the Jets, he was part of an offensive staff that was among the most proficient on opening drives. The Jets offense scored 40 points on their initial possession, tied for the ninth most in the league. Additionally, over the last eight games, the offense improved in several key categories, including increasing their scoring by over 10 points per game and ranking top 10 in the league in both sacks allowed (ninth) and giveaways (10th).





FRANK POLLACK

Offensive Line

- Returns for his second season as the offensive line coach with the New York Jets. After playing the position for eight years in the league, he has been guiding NFL offensive lines for the last 14 seasons, helping to produce All-Pros at center, guard and tackle.
- In his first season with the Jets, the offensive was forced to use 11 different starters and nine different offensive line combinations as a result of injury. The 11 different starting linemen were the second most in the league in 2019, while they had eight different linemen play at least 300 offensive snaps, tied for the most in the league. Despite the consistent change throughout the season, the line allowed the ninth fewest sacks over the season's final eight games, a 22-sack improvement from the first eight weeks.



LEIGH TORRENCE

Assistant Defensive Backs

 Begins his first season with the New York Jets after joining Adam Gase's staff as the assistant defensive backs coach on February 10, 2020. He previously spent four seasons with New Orleans, initially as a Bill Walsh Diversity Coaching Fellow in 2015.



CHIP VAUGHN

Defensive Assistant

 Begins his first season with the New York Jets after joining Adam Gase's staff as a defensive assistant on February 16, 2020. This is his first full-time coaching position in the NFL following five years in college football working with defensive backs at Air Force, Fayetteville State and Winston-Salem State.



JOE VITT

Senior Defensive Assistant/Outside Linebackers

- An NFL coaching veteran for over 40 years, he returns for his second season with the New York Jets as the team's senior defensive assistant/outside linebackers coach. This is the ninth franchise he has worked with in the league after beginning his career in 1979 with the Baltimore Colts.
- In his first season with the Jets, his group saw a career year from both Jordan Jenkins and Tarrell Basham. Jenkins, the fourth-year pro, led the team with a single-season high 8.0 sacks in 2019, becoming one of just eight players in franchise history with consecutive 7.0+ sack seasons. Basham, the third-year pro, saw his most extensive play time in 2019 as he set single-season bests in games played (16), games started (2) and total tackles (36), while registering the first interception, passes defensed (team-leading nine), and fumble recovery of his career. In addition, Basham became one of just the only Jet since 1991 to register a sack, fumble recovery, an interception and blocked punt in the same season, when he accomplished the feat over his final three games.



HINES WARD

Wide Receivers

- Returns for his second season with the New York Jets, and his
 first as the team's wide receivers coach after being promoted
 from offensive assistant this season. Initially joining the team
 during 2019 training camp as part of the NFL Bill Walsh
 Diversity Coaching Fellowship program, he was hired before
 the start of last season as an offensive assistant and is now in
 his third season as a coach in the NFL, following a 14-year Pro
 Bowl career as a wide receiver.
- In his first season with the Jets, he was part of an offensive staff that saw improvement in several categories over the last eight games, including increasing their scoring by over 10 points per game. Additionally, wide receivers Robby Anderson and Jamison Crowder became only the third duo in the AFC to each register 50+ receptions and 700+ receiving yards.





TODD WASHINGTON

Offensive Assistant

- Returns for his second season with the New York Jets as an
 offensive assistant. For Washington, this season marks his eighth
 season coaching in the NFL, following eight years as a player. As
 a coach, he has spent time in three other professional leagues,
 including this iteration of the XFL (prior to the league's start), the
 AAF and the UFL.
- In his first season with the Jets, he was part of an offensive staff that was among the most proficient on opening drives. The Jets offense scored 40 points on their initial possession, tied for the ninth most in the league. Additionally, over the last eight games, the offense improved in several key categories, including increasing their scoring by over 10 points per game and ranking top 10 in the league in both sacks allowed (ninth) and giveaways (10th).



BLAKE WILLIAMS

Defensive Assistant

- Returns for his second season with the New York Jets as a
 defensive assistant working with Andre Carter and the team's
 defensive line. 2020 marks his 14th year coaching football,
 including 11 as a coach in the NFL.
- In his first season with the Jets, he helped defensive linemen Kyle Phillips, Steve McLendon and Folorunso Fatukasi each finish in the top three in tackles for loss, as a key part of a defense that forced 117 opposing carries of zero or negative yards, the most in the league. Additionally, the defensive line was a key contributor to a defense that ranked second in the league with just 3.34 yards per rush allowed, the lowest 16game average in franchise history.



DENNARD WILSON

Passing Game Coordinator/Defensive Backs

- Returns for his fourth season with the New York Jets and his second as the team's passing game coordinator/defensive backs.
- Last season, he again oversaw a Pro Bowl season from Jamal Adams as the third-year safety led the team in tackles, quarterback hits, forced fumbles, fumble recoveries and defensive touchdowns. Additionally, safety Marcus Maye returned from injury the previous season and started all 16 games, one of just two defensive players to start every game. Both Adams and Maye finished among the top six in completion percentage allowed among safeties with at least 300 coverage snaps last season (according to Next Gen Stats). Cornerback Brian Poole, signed by the team in the offseason, ranked in the top 20 among all NFL corners with at least 400 coverage in both passer rating and completion percentage allowed, while finishing with the seventh best coverage success rate as the nearest defender (according to Next Gen Stats).
- Additionally, over the last seven weeks of 2019, his group saw increased contributions from cornerbacks Arthur Maulet (six defensive snaps prior to Week 10), Bless Austin (returned from NFI in Week 10) and Maurice Canady (claimed in Week 10). In that stretch, the Jets defense ranked in the top third of the league in completion percentage allowed (59.2%), passing yards per game allowed (227.4) and passer rating allowed (83.1).



SEASON STATISTICS



| Won 0 • Lost 2 | 2 | | | | | Rus | hing | | | No. | Yds | Avg | Long | TD |
|---------------------------------|----------|----------------|---------------|---------------|----------------|----------------------|-----------|---------------|----------|---------------------|---------------------|---------------------|---------------------|---------------------|
| Date | W/L | Sco | re | (| Opponent | F.Go | re | | | 27 | 87 | 3.2 | 13 | 3 0 |
| 9/13/2020 | L | 17-2 | 27 | at But | falo Bills | L.Pe | rine | | | 3 | 17 | 5.7 | 10 | 0 |
| 9/20/2020 | L | 13 - 3 | 31 | San Francis | sco 49ers | L.Be | ll | | | 6 | 14 | 2.3 | 7 | 0 |
| | | Maran Warda | | • | | | rnold | | | 3 | 13 | 4.3 | 8 | |
| | | New York | | U | pponent | J.Ma | | | | 1 | 12 | 12.0 | 12 | |
| Total First Downs | | | 32 | | 48 | J.Ad | | | | 3 | 8 | 2.7 | 6 | |
| Rushing | | | 9 | | 11 | | ıllage | | | 1 | 5 | 5.0 | 5 | _ |
| Passing | | | 18 | | 29 | Tean | | | | 44 | 156 | 3.5 | 13 | |
| Penalty | | | 5 | | 17/27 | Oppo | onents | | | 61 | 280 | 4.6 | 801 | t 3 |
| 3rd Down: Made/At 3rd Down Pct. | Π | 2 | 9/25 6.0% | | 14/27 51.9% | Rec | eiving | | | No. | Yds | Avg | Long | TD |
| 4th Down: Made/At | .+ | 3 | 0/2 | | 1/1 | J.Crd | owder | | | 7 | 115 | 16.4 | 69 | |
| 4th Down Pct. | | | 0.0% | | 100.0% | C.Ho | gan | | | 7 | 75 | 10.7 | 2' | 7 0 |
| Possession Avg. | | | 23:15 | | 36:45 | C.He | rndon | | | 7 | 42 | 6.0 | 18 | 8 0 |
| Total Net Yards | | - | 531 | | 763 | B.Be | errios | | | 6 | 59 | 9.8 | 30 | t 1 |
| Avg. Per Game | | | 265.5 | | 381.5 | B.Pe | rriman | | | 5 | 29 | 5.8 | 13 | |
| Total Plays | | • | 115 | | 140 | J.Ma | | | | 4 | 16 | 4.0 | 13 | |
| Avg. Per Play | | | 4.6 | | 5.5 | L.Be | | | | 2 | 32 | 16.0 | 30 | |
| Net Yards Rushing | | | 156 | | 280 | J.Ad | | | | 2 | 14 | 7.0 | | 7 0 |
| Avg. Per Game | | | 78.0 | | 140.0 | | ıllage | | | 2 | 12 | 6.0 | | 8 0 |
| Total Rushes | | | 44 | | 61 | F.Go | | | | 0 | 0 | 0.0 | | 0 0 |
| Net Yards Passing | | | 375 | | 483 | Tean | | | | 42 | 394 | 9.4 | 69 | |
| Avg. Per Game | | • | 187.5 | | 241.5 | Oppo | onents | | | 55 | 514 | 9.3 | 29 | 9 4 |
| Sacked/Yards Lost | | | 4/19 | | 6/31 | Inte | rception | S | | No. | Yds | Avg | Long | g TD |
| Gross Yards | | | 394 | | 514 | P.De | sir | | | 1 | 23 | 23.0 | 23 | 3 0 |
| Attempts/Completi | ons | | 67/42 | | 73/55 | Tean | n | | | 1 | 23 | 23.0 | 23 | 3 0 |
| Completion Pct. | | 6 | 2.7% | | 75.3% | Oppo | onents | | | 1 | 0 | 0.0 | (| 0 0 |
| Had Intercepted | | | 1 | | 1 | Pun | ting | No. | Yds | Avg | Net | TB | In I | Lg B |
| Punts/Average | | 11, | /45.5 | | 5/50.4 | B.Ma | _ | 11 | 500 | | | 1 | | 58 0 |
| Net Punting Avg. | | | 37.5 | | 46.4 | Tean | n | 11 | 500 | 45.5 | 37.5 | 1 | 1 | 58 0 |
| Penalties/Yards | | 14 | 160 | | 12/138 | Орро | onents | 5 | 252 | 50.4 | 46.4 | 1 | 2 | 59 0 |
| Fumbles/Ball Lost Touchdowns | | | 1/1 | | 4/2 7 | Pun | t Return | 5 | Ret | FC | Yds | Avg | Long | g TD |
| | | | 3 1 | | 3 | C.Ho | | • | 0 | 1 | 0 | 0.0 | | 0 0 |
| Rushing | | | 2 | | 3 4 | | rrios | | 0 | 3 | 0 | 0.0 | | 0 0 |
| Passing Returns | | | 0 | | 0 | Tean | | | Ö | 4 | Ö | 0.0 | | 0 0 |
| | | | _ | | • | Орро | onents | | 5 | 4 | 68 | 13.6 | | 3 0 |
| Score by Quarter | | | 13 | Q4 OT | | | off Retu | rne | • | No. | Yds | Avg | Long | TD |
| Team | 3 | | 10 | 14 0 | | J.Ma | | 11113 | • | 3 | 65 | 21.7 | 32 | 0 |
| Opponents | 21 | 21 | 3 | 13 0 | 58 | A.Da | | | | 2 | 43 | 21.7 | 27 | 0 |
| Scoring TD | Ru Pa | Rt PAT | FG | 2pt Sfty | Pts | Tean | | | | 5 | 108 | 21.6 | 32 | 0 |
| S.Ficken 0 | 0 0 | 0 3/3 | 3/3 | 0 0 | 12 | | nents | | | 4 | 102 | 25.5 | 31 | Ö |
| B.Berrios 1 | 0 1 | 0 0/0 | 0/0 | 0 0 | 6 | | d Goals | | | | 20-29 | 30-39 | 40-49 | 50+ |
| J.Adams 1 | 1 0 | 0 0/0 | 0/0 | 0 0 | 6 | | | | | | | | | |
| J.Crowder 1 | 0 1 | 0 0/0 | 0/0 | 0 0 | 6 | S.Fid Tean | | | | 0/ 0 0/ 0 | 1/ 1 1/ 1 | 1/ 1 1/ 1 | 1/ 1 1/ 1 | 0/ 0 0/ 0 |
| Team 3 | 1 2 | 0 3/3 | 3/3 | 0 0 | 30 | | | | | 1/1 | 1/ 1 | 0/2 | 1/ 1 | 0/ 0 0/ 0 |
| Opponents 7 | 3 4 | 0 7/7 | 3/5 | 0 0 | 58 | | onents | | | | | 0/ 2 | 1/ 1 | 0/ 0 |
| 2-Pt. Conversion | ıs: Team | 0/0, Oppone | nts: 0/0 |) | | Fum | ibles Los | 5 t: (| C.Herndo | n 1 Tota | l: 1 | | | |
| Sacks: Q.Williams | 2.0. M.N | lave 2.0. J.Je | nkins 1. | 0. B.Poole 1. | 0 Team: | 0pp | onent Fu | ımb | le Reco | veries | B.McDo | ugald 1, | J.Willis 1 | Total: 2 |
| 6.0, Opponents: 4.0 | | ,, - 130 | | , | | | | | | | | | | |
| Passing | Att | Cmp | Yds | Cmp% Yds | /Att | TD | TD% | | Int I | nt% | Long | Sack | Lost | Rating |
| S.Darnold | 67 | 42 | 394 | 62.7% | 5.9 | 2 | 3.0% | | 1 | 1.5% | 69t | 4/ | 19 | 82.5 |
| Team | 67 | 42 | 394 | 62.7% | 5.9 | 2 | 3.0% | | | 1.5% | 69t | 4/ | 19 | 82.5 |
| Opponents | 73 | 55 | 514 | 75.3% | 7.0 | 4 | 5.5% | | 1 ' | 1.4% | 29 | 6/ | 31 | 106.8 |

JETS

DEFENSIVE STATISTICS

DEFENSIVE STATISTICS

| Player | Total | Solo | Asts | TFL | Sacks | Yards | QH | INT | Yards | PD | FF | FR | Yards |
|---------------------|-------|------|------|-----|-------|-------|----|-----|-------|----|----|----|-------|
| Marcus Maye | 17 | 10 | 7 | 2 | 2 | 6 | 2 | 0 | 0 | 3 | 1 | 0 | 0 |
| Brian Poole | 15 | 13 | 1 | 2 | 1 | 0 | 0 | 0 | 0 | 2 | 0 | 0 | 0 |
| Neville Hewitt | 13 | 8 | 5 | 0 | 0 | 0 | 1 | 0 | 0 | 1 | 0 | 0 | 0 |
| Bradley McDougald | 13 | 9 | 3 | 0 | 0 | 0 | 0 | 0 | 0 | 1 | 0 | 1 | -2 |
| Blessuan Austin | 10 | 8 | 1 | 1 | 0 | 0 | 1 | 0 | 0 | 0 | 1 | 0 | 0 |
| Quinnen Williams | 10 | 4 | 6 | 2 | 2 | 20 | 2 | 0 | 0 | 0 | 1 | 0 | 0 |
| Pierre Desir | 8 | 6 | 2 | 0 | 0 | 0 | 0 | 1 | 23 | 1 | 0 | 0 | 0 |
| Harvey Langi | 6 | 4 | 1 | 0 | 0 | 0 | 0 | 0 | 0 | 1 | 0 | 0 | 0 |
| Nate Hairston | 5 | 4 | 1 | 1 | 0 | 0 | 0 | 0 | 0 | 0 | 0 | 0 | 0 |
| Jordan Jenkins | 5 | 2 | 3 | 1 | 1 | 5 | 2 | 0 | 0 | 0 | 0 | 0 | 0 |
| Steve McLendon | 5 | 3 | 2 | 0 | 0 | 0 | 0 | 0 | 0 | 0 | 0 | 0 | 0 |
| Tarell Basham | 4 | 4 | 0 | 1 | 0 | 0 | 3 | 0 | 0 | 0 | 0 | 0 | 0 |
| Folorunso Fatukasi | 4 | 2 | 2 | 1 | 0 | 0 | 0 | 0 | 0 | 0 | 0 | 0 | 0 |
| Kyle Phillips | 4 | 3 | 1 | 1 | 0 | 0 | 1 | 0 | 0 | 0 | 0 | 0 | 0 |
| Henry Anderson | 3 | 0 | 2 | 0 | 0 | 0 | 0 | 0 | 0 | 0 | 0 | 0 | 0 |
| Frankie Luvu | 3 | 2 | 1 | 0 | 0 | 0 | 0 | 0 | 0 | 0 | 0 | 0 | 0 |
| Avery Williamson | 3 | 2 | 1 | 0 | 0 | 0 | 0 | 0 | 0 | 0 | 0 | 0 | 0 |
| Alec Ogletree | 2 | 2 | 0 | 2 | 0 | 0 | 0 | 0 | 0 | 0 | 0 | 0 | 0 |
| John Franklin-Myers | 1 | 0 | 1 | 0 | 0 | 0 | 3 | 0 | 0 | 0 | 0 | 0 | 0 |
| Nathan Shepherd | 1 | 0 | 1 | 0 | 0 | 0 | 0 | 0 | 0 | 0 | 0 | 0 | 0 |
| Quincy Wilson | 1 | 1 | 0 | 1 | 0 | 0 | 0 | 0 | 0 | 0 | 0 | 0 | 0 |
| Jordan Willis | 0 | 0 | 0 | 0 | 0 | 0 | 0 | 0 | 0 | 0 | 0 | 1 | 0 |
| Totals | 133 | 87 | 41 | 15 | 6 | 31 | 15 | 1 | 23 | 9 | 3 | 2 | -2 |

SPECIAL TEAMS TACKLES ADDITIONAL STATS

| Player | Totals | Tackles | Assists | Touchdowns: | 0 |
|-----------------|--------|---------|---------|----------------------|---------------|
| Ryan Griffin | 2 | 1 | 1 | Safety: | 0 |
| Frankie Luvu | 2 | 0 | 2 | , | |
| Josh Adams | 1 | 1 | 0 | | |
| Tarell Basham | 1 | 1 | 0 | | |
| Blake Cashman | 1 | 0 | 1 | | |
| Ashtyn Davis | 1 | 1 | 0 | | |
| Matthias Farley | 1 | 1 | 0 | SPECIAL | L TEAMS STATS |
| Thomas Hennessy | 1 | 0 | 1 | Touchdowns: | 0 |
| Neville Hewitt | 1 | 1 | 0 | Blocked Punt: | 0 |
| Harvey Langi | 1 | 1 | 0 | Blocked Field Goal: | 0 |
| Arthur Maulet | 1 | 0 | 1 | Blocked FG Return: | 0 |
| Totals | 13 | 7 | 6 | Blocked Extra Point: | 0 |
| | | | | Forced Fumbles: | 0 |
| | | | | Fumble Recoveries | Π |

Key: TFL = Tackles for Loss, QH = Quarterback Hits, INT = Interception, FF = Forced Fumbles, FR = Fumble Recovery, PD = Pass Defensed

IR Reserve/Injured ▮ NWT Not With Team

PLAYER PARTICIPATION



| | | | | 9 10 12 13 14 15 16 17 S S S S S S S S S S S S S S S S S S S | Н | OME | ROA | D |
|----------|----------|-------------------------------------|--|---|--------|--------|--------|--------|
| No. | Pos. | Name | 0/13 9/20 9/27 10/1 10/11 10/18 10/25 11/1 | 11/9 11/15 11/29 12/6 12/13 12/20 12/27 1/3 | GP | GS | DNP | IA |
| 36 | RB | Adams, Josh | X X | | 2 | 0 | 0 | 0 |
| 96 68 | DL OL | Anderson, Henry Andrews, Josh | X DL X X | | 2 2 | 1 | 0 | 0 0 |
| 31 | CB | Austin, Bless | CB CB | | 2 | 2 | 0 | 0 |
| 29 | RB | Ballage, Kalen | NWT X | | 1 | 0 | 0 | 0 |
| 93 | LB | Basham, Tarell | DLB X | | 2 | 1 | 0 | 0 |
| 77 | T | Becton, Mekhi | LT LT | | 2 | 2 | 0 | 0 |
| 26 10 | RB WR | Bell, Le'Veon Berrios, Braxton | RB IR X X | | 1 2 | 1 0 | 0 | 0 0 |
| 87 | TE | Brown, Daniel | XX | | 2 | 0 | 0 | 0 |
| 35 | CB | Brown, Kyron | PUP PUP | | 0 | 0 | 0 | 0 |
| 86 | WR | Cager, Lawrence | PS PS | | 0 | 0 | 0 | 0 |
| 53 72 | LB OL | Clark Camaran | ILB IR IR IR | | 1 0 | 1 0 | 0 0 | 0 0 |
| 82 | WR | Clark, Cameron Crowder, Jamison | WR IA | | 1 | 1 | 0 | 1 |
| 14 | QB | Darnold, Sam | QB QB | | 2 | 2 | 0 | 0 |
| 32 | S | Davis, Ashtyn | X S | | 2 | 1 | 0 | 0 |
| 35 | CB | Desir, Pierre | CB X | | 2 | 1 | 0 | 0 |
| 75 3 | T QB | Edoga, Chuma Fales, David | DNP DNP PS PS | | 0 0 | 0 | 2 | 0 0 |
| 76 | T | Fant, George | RT RT | | 2 | 2 | 0 | 0 |
| 41 | S | Farley, Matthias | X X | | 2 | 0 | 0 | 0 |
| 94 | DL | Fatukasi, Folorunso | X X | | 2 | 0 | 0 | 0 |
| 9 5 | K | Ficken, Sam | K K IA IA | | 2 0 | 0 | 0 0 | 0 2 |
| 91 | QB DL | Flacco, Joe Franklin-Myers, John | IA IA IA X | | 1 | 0 | 0 | 1 |
| 21 | RB | Gore, Frank | RB RB | | 2 | 2 | 0 | 0 |
| 84 | TE | Griffin, Ryan | X X | | 2 | 0 | 0 | 0 |
| 40 | CB | Guidry, Javelin | PS PS | | 0 | 0 | 0 | 0 |
| 25 37 | CB CB | Hairston, Nate Hall, Bryce | X IA NFI NFI | | 1 0 | 0 | 0 | 1 0 |
| 42 | LS | Hennessy, Thomas | LS LS | | 2 | 0 | 0 | 0 |
| 89 | TE | Herndon, Chris | TE TE | | 2 | 2 | 0 | 0 |
| 46 | LB | Hewitt, Neville | ILB ILB | | 2 | 2 | 0 | 0 |
| 15 | WR | Hogan, Chris | X WR | | 2 | 1 | 0 | 0 |
| 47 38 | DL CB | Huff, Bryce Jackson, Lamar | IA IA PS PS | | 0 0 | 0 | 0 | 2 |
| 39 | S | Jackson, Bennett | PS PS | | 0 | 0 | 0 | 0 |
| 48 | LB | Jenkins, Jordan | OLB OLB | | 2 | 2 | 0 | 0 |
| 45 | TE | Kaufusi, Bronson | PS PS | | 0 | 0 | 0 | 0 |
| 65 44 | OL LB | Kaufusi, Corbin | PS PS X X | | 0 2 | 0 | 0 | 0 0 |
| 71 | 0L | Langi, Harvey Lewis, Alex | LG LG | | 2 | 2 | 0 | 0 |
| 33 | CB | Lewis, Zane | PS PS | | 0 | 0 | 0 | 0 |
| 50 | LB | Luvu, Frankie | X X | | 2 | 0 | 0 | 0 |
| 83 | WR P | Malone, Josh | X X P P | | 2 | 0 | 0 | 0 |
| 7 23 | CB | Mann, Braden Maulet, Arthur | X X | | 2 | 0 | 0 | 0 0 |
| 20 | S | Maye, Marcus | S S | | 2 | 2 | 0 | 0 |
| 69 | OL | McDermott, Conor | X X | | 2 | 0 | 0 | 0 |
| 30 | S | McDougald, Bradley | S S | | 2 | 2 | 0 | 0 |
| 60 99 | OL DL | McGovern, Connor McLendon, Steve | C C DL DL | | 2 | 2 | 0 | 0 0 |
| 11 | WR | Mims, Denzel | IA IR | | 0 | 0 | 0 | 1 |
| 18 | WR | Moncrief, Donte | S/IR PS/IR | | 0 | 0 | 0 | 0 |
| 81 | WR | Montgomery, D.J. | PS PS | | 0 | 0 | 0 | 0 |
| 4 41 | QB OL | Morgan, James Murray, Jimmy | IA IA PS PS | | 0 0 | 0 | 0 | 2 0 |
| 61 52 | LB | Ogletree, Alec | PS ILB | | 1 | 1 | 0 | 0 |
| 51 | LB | Onwuasor, Patrick | IR IR | | 0 | 0 | 0 | 0 |
| 22 | RB | Perine, La'Mical | IA X | | 1 | 0 | 0 | 1 |
| 19 | WR | Perriman, Breshad | WR WR | | 2 | 2 | 0 | 0 |
| 98 34 | DL CB | Phillips, Kyle Poole, Brian | X X CB X | | 2 | 0 1 | 0 | 0 0 |
| 1 | WR | Scott, Jaleel | PS PS | | 0 | 0 | 0 | 0 |
| 97 | DL | Shepherd, Nathan | X X | | 2 | 0 | 0 | 0 |
| 16 | WR | Smith, Jeff | IR IR | | 0 | 0 | 0 | 0 |
| 17 43 | WR TE | Smith, Vyncint Travis, Ross | IR IR PS PS | | 0 0 | 0 | 0 0 | 0 0 |
| 43 62 | G | Van Roten, Greg | RG RG | | 2 | 2 | 0 | 0 |
| 85 | TE | Wesco, Trevon | X TE | | 2 | 1 | 0 | 0 |
| 8 | QB | White, Mike | DNP DNP | | 0 | 0 | 2 | 0 |
| 95 | DL | Williams, Quinnen | DL DL | | 2 | 2 | 0 | 0 |
| 54 55 | LB LB | Williamson, Avery Willis, Jordan | IA X X IA | | 1 1 | 0 | 0 | 1 1 |
| 27 | CB | Willson, Quincy | X CB | | 2 | 1 | 0 | 0 |
| 92 | DL | Zuniga, Jabari | IR IR | | 0 | 0 | 0 | 0 |



at IND
vs. DEN
vs. ARZ
at LAC
vs. BUF
at KC
vs. NE
at MIA
vs. NE
at SEA
at LAR
vs. CLV
at NE

9/27 10/11 10/11 10/18 10/25 11/1 11/9 11/15 11/29 11/29 12/6 12/13 TBD

GAME-BY-GAME STARTERS

OFFENSIVE STARTER

| at BUF vs. SF | Opp. | | at NE | vs. CLV | at LAR | at SEA | vs. LV | vs. MIA | at MIA | vs. NE | at KC | vs. BUF | at LAC | vs. ARZ | vs. DEN | at IND | vs. SF | at BUF | Opp. |
|---------------------------------|------|--------------------|-------|---------|--------|--------|--------|---------|--------|--------|-------|---------|--------|---------|---------|--------|---------------|-----------|------|
| 9/13 9/20 | Date | EE. | 1/3 | TBD | TBD | 12/13 | 12/6 | 11/29 | 11/15 | 11/9 | 11/1 | 10/25 | 10/18 | 10/11 | 10/1 | 9/27 | 9/20 | 9/13 | Date |
| McLendon McLendon | P. | NSIV | | | | | | | | | | | | | | | Darnold | Darnold | QB |
| Williams Williams | 모 | EST | | | | | | | | | | | | | | | Gore | Bell | RB |
| Poole ^{CB} Anderson | PL | DEFENSIVE STARTERS | | | | | | | | | | | | | | | Herndon | Herndon | Æ |
| Jenkins Jenkins | 0LB | RS | | | | | | | | | | | | | | | Perriman | Perriman | ₩R |
| Hewitt Hewitt | EB | | | | | | | | | | | | | | | | Hogan | Crowder | ₩R |
| Cashman Ogletree | ILB | | | | | | | | | | | | | | | | Wesco TE | Gore RB | ₩R |
| Basham Davis ^s | OLB | | | | | | | | | | | | | | | | Becton | Becton | 딕 |
| Desir Wilson | СВ | | | | | | | | | | | | | | | | Lewis | Lewis | LG |
| Austin Austin | СВ | | | | | | | | | | | | | | | | McGovern | McGovern | С |
| McDougald McDougald | S | | | | | | | | | | | | | | | | Van Roten | Van Roten | RG |
| Maye Maye | S | | | | | | | | | | | | | | | | Fant | Fant | RT |

LAST TIME IT HAPPENED



| TEAM | | | irnovers | _ |
|---|----------------------|----------------------|---|-----------------------------|
| Won in Overtime | | JETS: OPP: | vs. SF at BLT | 09/20/20 12/12/19 |
| JETS: 23-20 vs. JAX (41-yd FG by Chandler Catanzaro) | 10/01/17 | | ncks Allowed | 12/12/17 |
| OPP: 44-38, vs. GB (16-yd TD by Davante Adams) | 12/23/18 | JETS: | at BUF | 12/09/18 |
| Won in Last 2:00 of Regulation | | 0PP: | vs. NE | 10/21/19 |
| JETS: 22-21 (Sam Ficken 44-yd FG; 0:03 in 4Q) vs. MIA | 12/08/19 | 011. | V5. 112 | 10/21/17 |
| OPP: 31-28 (Cody Parkey 39-yd FG; 0:22 in 4Q), at MIA | 10/22/17 | PA | <i>SSING</i> | |
| Tied Game in Last 2:00 | | 100+ | Passer Rating (Individual) | |
| JETS: 38-38 (Jason Myers 33-yd FG) vs. GB | 12/23/18 | JETS: | Sam Darnold (127.8) vs. OAK | 11/24/19 |
| OPP: 20-20 (Jason Myers 22-yd FG), vs. JAX | 10/01/17 | OPP: | Jimmy Garoppolo (140.4), vs. SF | 09/20/20 |
| Shutout | | 400+ | Net Passing Yards (Team) | |
| JETS: 37-0 vs. CIN | 01/03/10 | JETS: | 473 (69 att) at BLT | 12/24/00 |
| OPP: 33-0, vs. NE | 10/21/19 | OPP: | 413 (55), vs. GB | 12/23/18 |
| Won by Three-or-Less Points | 40/00/40 | 300+ | Net Passing Yards (Team) | |
| JETS: 22-21 vs. MIA DPP: 17-16, vs. BUF | 12/08/19 09/08/19 | JETS: | 313 (29 att) vs. OAK | 11/24/19 |
| · | 07/00/17 | OPP: | 306 (46), at BUF | 09/13/20 |
| Won by Eight-or-Less Points | 10/00/10 | 400+ | Passing Yards (Individual) | |
| JETS: 13-6 at BUF OPP: 26-18, at MIA | 12/29/19 11/03/19 | JETS: | Vinny Testaverde (481 yards) at BLT | 12/24/00 |
| Won by 20+ Points | 11/00/17 | OPP: | Aaron Rodgers (442), vs. GB | 12/23/18 |
| JETS: 34-3 vs. OAK | 11/24/19 | | Passing Yards (Individual) | |
| 0PP: 33-0, vs. NE | 10/21/19 | JETS: | Sam Darnold (315 yards) vs. OAK | 11/24/19 |
| Won after Trailing by 20+ Points | 10/21/17 | OPP: | Josh Allen (312), at BUF | 09/13/20 |
| JETS: 40-37 (Trailed 30-7 with 00:12 in 3Q) vs. MIA | 10/23/00 | | assing Attempts (Individual) | |
| OPP: 31-27 (Trailed 21-0 with 5:53 in 2Q), vs. NE | 11/10/96 | JETS: 0PP: | Ryan Fitzpatrick (50 att.) at NYG | 12/06/15 |
| Won after Trailing by 10+ Points | , ., | | Aaron Rodgers (55), vs. GB | 12/23/18 |
| JETS: 27-23 (Trailed 14-3 with 11:13 in 2Q) at BUF | 12/09/18 | | assing Attempts (Individual) | 10/01/10 |
| OPP: 17-16 (Trailed 16-0 with 3:52 in 3Q), vs. BUF | 09/08/19 | JETS: OPP: | Sam Darnold (48 att.) at CIN Josh Allen (46), at BUF | 12/01/19 09/13/20 |
| Won after Trailing in the Fourth Quarter | | | ass Completions (Individual) | 07/13/20 |
| JETS: 22-21 (Trailed 19-21 with 1:33 in 4Q) vs. MIA | 12/08/19 | JETS: | Josh McCown (31 cmp.) vs. NE | 10/15/17 |
| OPP: 17-16 (Trailed 16-3 in 4Q), vs. BUF | 09/08/19 | OPP: | Josh Allen (33), at BUF | 09/13/20 |
| Won after Trailing at Halftime | | | ass Completions (Individual) | ,, |
| JETS: 27-23 (Trailed 13-17 at Half) at BUF | 12/09/18 | JETS: | Sam Darnold (28 cmp.) at CIN | 12/01/19 |
| OPP: 17-16 (Trailed 8-0 at Half), vs. BUF | 09/08/19 | OPP: | Daniel Jones (26), vs. NYG | 11/10/19 |
| OFFENCE | | Six+ | Touchdown Passes (Individual | .) |
| OFFENSE | | JETS: | Brett Favre (6*) vs. ARZ | 09/28/08 |
| 500+ Total Net Yards (Team) | | OPP: | Dan Marino (6), vs. MIA | 09/21/86 |
| JETS: 512 (323 rush, 189 pass) vs. DEN | 10/07/18 | | *T | ied Franchise Record |
| OPP: 540 (127 rush, 413 pass), vs. GB | 12/28/18 | Five+ | · Touchdown Passes (Individua | al) |
| 400+ Total Net Yards (Team) | | JETS: | Brett Favre (6*) vs. ARZ | 09/28/08 |
| JETS: 401 (88 rush, 313 pass) vs. OAK | 11/24/19 | OPP: | Lamar Jackson (5), at BLT | 12/12/19 |
| OPP: 404 (98 rush, 306 pass), at BUF | 09/13/20 | | | ied Franchise Record |
| 50+ Points Scored (Team) | 00/00/00 | | + Touchdown Passes (Individu | • |
| JETS: 56 vs. ARZ DPP: 52, at MIA | 09/28/08 09/03/95 | JETS: | Sam Darnold (4) at WAS | 11/17/19 |
| 40+ Points Scored (Team) | 07/03/73 | OPP: | Lamar Jackson (5), at BLT | 12/12/19 |
| JETS: 42 vs. IND | 10/14/18 | | ISHING | |
| DPP: 42, at BLT | 10/14/18 | | | |
| 51 1 . 42, QC DE1 | 14/14/1/ | | Rushing Yards (Team) | 10/05/1 |
| | | JETS: | 323 (38 att.) vs. DEN | 10/07/18 |
| | | OPP: | 328 (47 att.), at NE | 09/18/83 |



LAST TIME IT HAPPENED

| RUSHING continued | | Consecutive 100-Yard Rec. Games (Individual) | | | |
|-------------------|--|--|--------|--|----------|
| | | | JETS: | Robby Anderson (101 yds) at CIN | 12/01/19 |
| | Rushing Yards (Team) | 40/07/40 | | Robby Anderson (116) vs. MIA | 12/08/19 |
| JETS: 0PP: | 323 (38 att.) vs. DEN 218 (34 att.), at BLT | 10/07/18 | OPP: | John Brown (123), vs. BUF | 09/08/19 |
| | | 12/12/19 | T.u.s. | Odell Beckham, Jr. (161), vs. CLV | 09/16/19 |
| | Rushing Yards (Individual) | 40/05/40 | | 100-Yard Receivers in Same Game | |
| JETS: 0PP: | Isaiah Crowell (219 yds*) vs. DEN | 10/07/18 09/24/90 | JETS: | Robby Anderson (107 yds) vs. KC Jermaine Kearse (157 yds) | 12/03/17 |
| UPP: | Thurman Thomas (214 yds), vs. BUF | *Franchise Record | OPP: | Dede Westbrook (130 yds), at JAX | 09/30/18 |
| 100+ | Rushing Yards (Individual) | Transmise Record | 011. | Donte Moncrief (109 yds) | 09/30/18 |
| JETS: | Isaiah Crowell (219 yds*) vs. DEN | 10/07/18 | Three | e+ Receiving Touchdowns (Individu | |
| OPP: | Ezekiel Elliott (105 yds), vs. DAL | 10/13/19 | JETS: | Plaxico Burress (3) vs. SD | 10/23/11 |
| | | *Franchise Record | OPP: | Michael Crabtree (3), at OAK | 09/17/17 |
| Cons | ecutive 100-Yard Rushers (Indi | ividual) | Two+ | Receiving Touchdowns (Individua | il) |
| JETS: | Chris Ivory (166 yds) at MIA (London) | 10/04/15 | JETS: | Jamison Crowder (2) at BLT | 12/12/19 |
| | Chris Ivory (146 yds) vs. WAS | 10/18/15 | OPP: | Jordan Reed (2), vs. SF | 09/20/20 |
| OPP: | LeSean McCoy (113 yds), vs. BUF | 11/11/18 | Multi | ple Receivers with Multiple Receivers | ving TDs |
| | Sony Michel (133 yds), vs. NE | 11/25/18 | JETS: | Laveranues Coles (3) vs. ARZ | 09/28/08 |
| 50+ R | Rushing Attempts (Team) | | | Jerricho Cotchery (2) | |
| JETS: | 52 (177 yds) vs. NE | 10/20/13 | OPP: | Darius Slayton (2), vs. NYG | 11/10/19 |
| OPP: | 50 (151 yds), vs. NE | 12/26/05 | _ | Golden Tate (2) | |
| | Rushing Attempts (Team) | | Pass | Reception of 70 Yards or More | |
| JETS: | 49 (157 yds) vs. KC | 12/03/17 | JETS: | Robby Anderson (92t yds) vs. DAL | 10/13/19 |
| OPP: | 46 (212 yds), vs. BUF | 11/11/18 | OPP: | Chris Conley (70t), at JAX | 10/27/19 |
| | Rushing Attempts (Individual) | | | Reception of 40 Yards or More | |
| JETS: | Matt Forté (30 att.) vs. BLT | 10/23/16 | JETS: | Jamison Crowder (69t yds) at BUF | 09/13/20 |
| OPP: | Clinton Portis (36), vs. WAS | 11/04/07 | OPP: | Duke Williams (41), at BUF | 12/29/19 |
| | e+ Rushing Touchdowns (Indivi | | | FENSE | |
| JETS: 0PP: | Matt Forté (3) at BUF | 09/15/16 | Shute | | |
| | Sony Michel (3), vs. NE | 10/21/19 | JETS: | 37-0 vs. CIN | 01/03/10 |
| | Rushing Touchdowns (Individu | | OPP: | 33-0, vs. NE | 10/21/19 |
| JETS: 0PP: | Isaiah Crowell (2) at CLV Sony Michel (3), vs. NE | 09/20/18 10/21/19 | | without Allowing an Offensive TD | |
| | of 70 Yards or More (Individua | | JETS: | 13-6 at BUF | 12/29/19 |
| | | 10/07/18 | OPP: | 22-6, vs. CIN | 12/01/19 |
| JETS: OPP: | Isaiah Crowell (77t) vs. DEN Raheem Mostert (80t), vs. SF | 09/20/20 | | r 200 Total Yards Allowed (Team) | |
| | of 40 Yards or More (Individua | | JETS: | 168 at MIA | 11/04/18 |
| JETS: | Isaiah Crowell (77t) vs. DEN | 10/07/18 | OPP: | 154, vs. NE | 10/21/19 |
| JEIS: | Isaiah Crowell (771) vs. DEN | 10/07/10 | Unde | r 100 Net Passing Yards Allowed (| Teaml |
| OPP: | Raheem Mostert (80t), vs. SF | 09/20/20 | JETS: | 56 vs. ARZ | 12/02/12 |
| | Jerick McKinnon (55), vs. SF | | OPP: | 73, vs. NE | 10/21/19 |
| | | | Comr | oletion Percentage under 50.0% (T | 'eam) |
| | CEIVING | | JETS: | 48.6% (J. Allen & Z. Jones: 18/37), at BUF | 12/09/18 |
| 10+ R | Receptions (Individual) | | OPP: | 34.4% (S. Darnold: 11/32) vs. NE | 10/21/19 |
| JETS: | Le'Veon Bell (10 rec.) vs. CLV | 09/16/19 | Pass | er Rating under 50 (Team) | |
| OPP: | Darius Slayton (10), vs. NYG | 11/10/19 | JETS: | 49.7 (J. Allen & M. Barkley), at BUF | 12/29/19 |
| | Receiving Yards (Individual) | | OPP: | 3.6 (S. Darnold) vs. NE | 10/21/19 |
| JETS: | Eric Decker (221 yds) at MIA | 12/28/14 | Unde | r 50 Rushing Yards Allowed (Team | n) |
| OPP: | Jordy Nelson (209), at GB | 09/14/14 | JETS: | 44 (25 att.) at CIN | 12/12/19 |
| | Receiving Yards (Individual) | | OPP: | 46 (14), at JAX | 10/27/19 |
| JETS: | Jamison Crowder (115 yds) at BUF | 09/13/20 | | | |
| OPP: | Darius Slayton (121), vs. NYG | 11/10/19 | | | |

LAST TIME IT HAPPENED



| <u> </u> | FENSE continued | | | red Field Goal (Individual) | |
|-----------------------|---|----------------|-------|---|------------|
| | Takeaways (Team) | | JETS: | Henry Anderson (49 yds; S. Hauschka) at BUF | 12/09/18 |
| JETS: | 5 (5 INTs) at DET | 09/10/18 | OPP: | Patrick Ricard (49 yds; S. Ficken), at BLT | 12/12/19 |
| 0PP: | 6 (4 INTs, 2 FRs), vs. NE | 10/21/19 | | (ed FG Returned for a TD (Individual) | 00/04/07 |
| | + Takeaways (Team) | 10/21/17 | JETS: | Ray Mickens (72t yds; C. Ford) vs. OAK | 09/21/97 |
| JETS: | 4 (2 INTs, 2 FR) vs. BUF | 09/08/19 | OPP: | Mike Haynes (65t yds; P. Leahy), vs. NE | 10/05/80 |
| 0PP: | 6 (4 INTs, 2 FRs), vs. NE | 10/21/19 | | ed FG Returned for a Touchdown (Indi | • |
| | y (Individual) | . 0, 2 . , | JETS: | Aaron Glenn (104t yds) at IND | 11/15/98 |
| JETS: | James Burgess Tackle (R. Fitzpatrick -1yd Run) at MIA | 11/03/19 | OPP: | (Vanderjagt 63-yard FG attempt) Never | |
| 0PP: | Aborted Snap (J. Harrison) Out of End Zone, at MIA | 11/03/17 | | xed Extra Point (Individual) | |
| | Sacks (Team) | | JETS: | Henry Anderson (R. Succop) at TEN | 12/02/18 |
| JETS: | 6.0 at WAS | 11/17/19 | 0PP: | Antwan Odom (M. Nugent), at TEN | 12/02/10 |
| OPP: | 8.0, at JAX | 10/27/19 | | ed Extra Point (Individual) | 12/20/07 |
| | e+ Sacks (Individual) | , , | JETS: | Sam Ficken at BLT | 12/12/19 |
| JETS: | Jamal Adams (3.0) at WAS | 11/17/19 | 0PP: | Justin Tucker, at BLT | 12/12/19 |
| OPP: | Carlos Dunlap (3.0), at CIN | 12/01/19 | | off Return for a Touchdown (Individual | |
| | Sacks (Individual) | / 0 . / . / | JETS: | Andre Roberts (99t yds) vs. GB | 12/23/18 |
| JETS: | Quinnen Williams (2.0) vs. SF | 09/20/20 | 0PP: | Kenyan Drake (96t yds), at MIA | 11/06/16 |
| OPP: | Carlos Dunlap (3.0), at CIN | 12/01/19 | | off Return of 40+ Yards | 11/00/10 |
| | e+ Interceptions (Team) | , , | JETS: | Vyncint Smith (78 yds) at MIA | 11/03/19 |
| JETS: | 3 vs. IND | 10/14/18 | 0PP: | Kenyan Drake (96t yds), at MIA | 11/03/19 |
| OPP: | 3, at JAX | 10/14/10 | | Return for a Touchdown (Individual) | 11/00/10 |
| | Interceptions (Individual) | . 0, 2 , , . , | JETS: | Andre Roberts (78 yds) at DET | 09/10/18 |
| JETS: | Trumaine Johnson (2) at BUF | 12/09/18 | 0PP: | Kaelin Clay (60 yds), vs. CAR | 11/26/17 |
| OPP: | Tre Herndon (2), at JAX | 10/27/19 | | Return of 20+ Yards (Individual) | 11/20/17 |
| | eturned for a Touchdown (Individual) | | JETS: | Braxton Berrios (20 yds) vs. PIT | 12/22/19 |
| JETS: | Brian Poole (Derek Carr) 15 yds vs. OAK | 11/24/19 | OPP: | · · · · · · · · · · · · · · · · · · · | 09/13//20 |
| OPP: | Jerome Baker (Sam Darnold) 25 yds, at MIA | 11/04/18 | | e-Winning Field Goal (Last 2:00 of 40 of | |
| | e+ Fumble Recoveries (Team) | | JETS: | Sam Ficken (44 yds; 0:03 in 4Q) vs. MIA | 12/08/19 |
| JETS: | 3 vs. BUF | 11/02/17 | 0PP: | Cody Parkey (39 yd; 0:22 in 4Q), at MIA | 10/22/17 |
| OPP: | 3, at NE | 12/30/18 | | Field Goals Attempted | 10/22/17 |
| | Forced Fumbles (Individual) | | JETS: | Jason Myers (5/5) at TEN | 12/02/18 |
| JETS: | Jamal Adams (2) vs. NYG | 11/10/19 | 0PP: | Jason Sanders (7/7), vs. MIA | 12/02/16 |
| OPP: | Orlando Scandrick (2), at PHI | 10/06/19 | | Field Goals Made | 12/00/17 |
| | Fumble Recoveries (Individual) | , , | JETS: | Jason Myers (5/5) at TEN | 12/02/18 |
| JETS: | Darrelle Revis (2) at IND | 09/21/15 | 0PP: | Jason Sanders (7/7), vs. MIA | 12/02/18 |
| OPP: | Bashaud Breeland (2), vs. WAS | 10/18/15 | | essful Onsides Kick | 12/00/17 |
| | ole Rec. Returned for a TD (Individual) | | JETS: | Chandler Catanzaro (M. Maye recovered), vs. LAC | 12/24/17 |
| JETS: | Jamal Adams (25 yds) vs. NYG | 11/10/19 | 0PP: | Stephen Hauschka (S. Thomas recovered), vs. BUI | |
| OPP: | Orlando Scandrick (44 yds), at PHI | 10/06/19 | | d Onsides Kick | 11/02/17 |
| | | , , | JETS: | Sam Ficken (M. Hyde recovered) at BUF | 09/13/20 |
| 57 | PECIAL TEAMS | | 0PP: | Dustin Hopkins (Illegal Touch Pen.), at WAS | 11/17/19 |
| Block | red Punt (Individual) | | 011. | Sustain Hopkins (Megat Todell Fell.), at WAS | 11,17,17 |
| JETS: | Tarell Basham (S. Koch) at BLT | 12/12/19 | | BOLD Happened During the 20 |)20 Season |
| OPP: | Walt Aikens (L. Edwards), vs. MIA | 12/17/16 | | | |
| | ed Punt Returned for a TD (Individual | 11 | | | |
| Block | rea Lalif Vefal lied for a 10 fillatainna | ., | | | |
| Block JETS: | B.J. Bello (14t yds; S. Koch) at BLT | 12/12/19 | | | |



BUILDING THE JETS



How Acquired

Trade • IND

Trade • IND

Claimed • IND

Claimed • NE

DRAFT SELECTIONS 15 TRADES & CLAIMS

Year

2017

2018

2019

2020

Player

Ross Travis

| Year | Player | Draft Round |
|------|--------------------|--------------------|
| 2016 | Jordan Jenkins | 3 |
| | Marcus Maye | 2 |
| 2018 | Sam Darnold | 1 |
| | Nathan Shepherd | 3 |
| | Chris Herndon | 4 |
| | Folorunso Fatukasi | 6b |
| 2019 | Quinnen Williams | 1 |
| | Chuma Edoga | 3 |
| | Trevon Wesco | 4 |
| | Bless Austin | 6 |
| 2020 | Mekhi Becton | 1 |
| | Ashtyn Davis | 3a |
| | La'Mical Perine | 4a |
| | James Morgan | 4b |
| | Braden Mann | 6 |

Nate Hairston Trade • IND John Franklin-Myers Claimed • LAR Alex Lewis Trade • BLT Conor McDermott Claimed • BUF Jordan Willis Claimed • CIN

PRACTICE SQUAD

Bradley McDougald

Quincy Wilson

Player

Thomas Hennessey

Henry Anderson

Tarell Basham

Braxton Berrios

Acquired FA-19

W-19 (IND)

10

Trade • SEA

Trade • IND

UNDRAFTED FAS

| Year | Player |
|------|---------------|
| 2018 | Frankie Luvu |
| 2019 | Kyle Phillips |
| 2020 | Bryce Huff |

FREE AGENTS 23

| | LAULITIO | 20 |
|------------------|---------------------------------|---|
| Year 2016 | Player Steve McLendon | How Acquired Unrestricted FA • PIT |
| 2018 | Neville Hewitt | Free Agent |
| | Harvey Langi | Free Agent |
| | Avery Williamson | Unrestricted FA • TEN |
| 2019 | Daniel Brown | Unrestricted FA • CHI |
| | Jamison Crowder | Unrestricted FA • WAS |
| | Matthias Farley | Free Agent |
| | Sam Ficken | Free Agent |
| | Ryan Griffin | Free Agent |
| | Arthur Maulet | Free Agent |
| | Brian Poole | Free Agent |
| | Mike White | FA-19 |
| 2020 | Josh Andrews | Unrestricted FA • IND |
| | Kalen Ballage | Free Agent 2020 |
| | Pierre Desir | Free Agent |
| | George Fant | Unrestricted FA • SEA |
| | Joe Flacco | Free Agent |
| | Frank Gore | Free Agent |
| | Chris Hogan | Free Agent |
| | Connor McGovern | Unrestricted FA • DEN |
| | Alec Ogletree | Free Agent |
| | Breshad Perriman | Unrestricted FA • TB |
| | Greg Van Roten | Unrestricted FA • CAR |

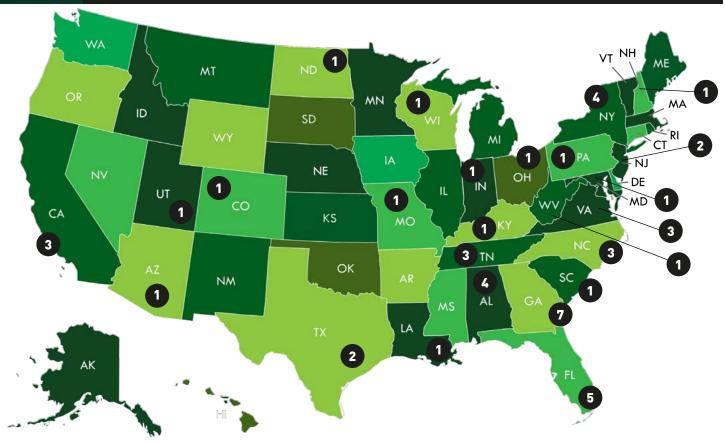
| Josh Adams | FA-19 |
|-----------------|------------|
| Lawrence Cager | UdFA-20 |
| David Fales | FA-19 |
| Javelin Guidry | UdFA-20 |
| Bennett Jackson | W-19 (BLT) |
| Lamar Jackson | UdFA-20 |
| Corbin Kaufusi | FA-19 |
| Bronson Kaufusi | FA-18 |
| Zane Lewis | W-20 (ARZ) |
| Josh Malone | FA-19 |
| D.J. Montgomery | W-20 (CLV) |
| Jimmy Murray | FA-19 |
| Jaleel Scott | FA-20 |

RESERVE LIST

| Player | Acquired | List |
|------------------|--------------|-----------------|
| Le'Veon Bell | UFA-19(PIT) | Reserve/Injured |
| Kyron Brown | FA-19 | Reserve/PUP |
| Blake Cashman | D5-19 | Reserve/Injured |
| Cameron Clark | D4-20 | Reserve/Injured |
| Bryce Hall | D5-20 | Reserve/NFI |
| Denzel Mims | D2-20 | Reserve/Injured |
| Patrick Onwuasor | UFA-20 (BLT) | Reserve/Injured |
| Jeff Smith | UDFA-19 | Reserve/Injured |
| Vyncint Smith | FA-19 | Reserve/Injured |
| Jabari Zuniga | D3-20 | Reserve/Injured |



HOMETOWN BREAKDOWN



GEORGIA

Henry Anderson Chuma Edoga Chris Herndon Neville Hewitt Jordan Jenkins Alec Ogletree **Breshad Perriman**

FLORIDA

Frank Gore Marcus Maye Brian Poole Mike White Quincy Wilson

ALABAMA

Bryce Huff Steve McLendon Quinnen Williams La'Mical Perine

NEW YORK

Bless Austin Folorunso Fatukusi Thomas Hennessy Greg Van Roten

CALIFORNIA

Josh Andrews Sam Darnold Ashtyn Davis

NORTH CAROLINA

Braxton Berrios Jamison Crowder Matthias Farley

Atlanta Atlanta Norcross Conyers Hamilton Newnan Lithonia

5

Coral Gables Melbourne Bradenton Pembrooke Pines Ft. Lauderdale

4

Mobile Ozark Birmingham Mobile

4

Queens Far Rockaway Bardonia Mineola

3

Los Angeles Capistrano Beach Santa Cruz

3

Raleigh Monroe Charlotte

TENNESSEE

Conor McDermott Kyle Phillips Avery Williamson

TEXAS

John Franklin-Myers Braden Mann

VIRGINIA

Tarell Basham Mekhi Becton Daniel Brown

NEW JESREY

Joe Flacco Chris Hogan

OHIO

Bradley McDougald

ARIZONA

Alex Lewis

COLORADO

Kalen Ballage

KENTUCKY

George Fant

INDIANA

Sam Ficken

LOUISIANA

Arthur Maulet

3 Nashville

Nate Hairston Nashville MISSOURI Milan

Greenville

Houston 3 Rocky Mount

Highland Springs Windsor

2 Audubon

Wyckoff

Columbus

1

Tempe

1 Denver

Bowling Green

Valparaiso

New Orleans

MARYLAND

Jordan Willis

NEW HAMPSHIRE

Ryan Griffin

NORTH DAKOTA

Connor McGovern

UTAH

Harvey Langi

WEST VIRGINIA

Trevon Wesco

Wisconsin

James Morgan

INTERNATIONAL

Pierre Desir Frankie Luvu

Nathan Shepherd

Port-au-Prince, Haiti Tafuna, American Samoa

Ajax, Canada

Frederick

Kansas City

Londonderry

West Jordan

Martinsburg

Green Bay

Fargo

PERSONNEL MOVES



FEBRUARY

| Day | PUS. | Naille |
|-----|------|----------------|
| 14 | S | Anthony Cioffi |

TF Daniel Brown

Blake Countess

Darryl Roberts

Bennett Jackson

Neville Hewitt

Alex Lewis

Brian Poole

WR Josh Doctson 24

March

Day Pos. Name

SS

CB

CB

FS

II B

G

11

21

25

Transaction

Transaction

Re-Signed, UFA

Re-Signed, UFA

Re-Signed, FA

Transaction

Signed, FA

Re-Signed, FA

Re-Signed, Exc. Rights

Re-Signed, Exc. Rights

Re-Signed, Exc. Rights

Re-Signed, Exc. Rights

Drafted (Round One)

Drafted (Round Two)

Drafted (Round Three)

Drafted (Round Three)

Drafted (Round Four)

Drafted (Round Four)

Drafted (Round Four)

Drafted (Round Five)

Drafted (Round Six)

Re-Signed, UFA

Re-Signed, UFA

Released

Released

Signed, FA

Re-Signed, Contract Ext. Signed, FA

JULY

RB

CB

QB

27

Day Pos. Name

S 25 Bradley McDougald S Jamal Adams

Jalin Moore

Kyron Brown

Ian Berryman

Joe Flacco

28 С Leo Koloamatangi 29 RB Jalin Moore

30 DT Domenique Davis

Transaction

Signed, FA

Waived

Acquired via Trade (SEA) Traded (SEA)

Placed on Reserve/NFI

Placed on Reserve/PUP

Placed on Reserve/Opt-Out

Retired

Waived

APRIL

Day Pos. Name

OLB James Burgess

Pierre Desir

23 MI B B.J. Bello Sam Ficken

Κ С Leo Koloamatangi

LB Frankie Luvu

Τ Mekhi Becton

QB David Fales

LB Jordan Jenkins

24 WR Denzel Mims

> DB Ashtyn Davis

DE Jabari Zuniga

25 RB La'Mical Perine

> QB James Morgan

Т Cameron Clark

DB Bryce Hall

Ρ Braden Mann

CB Quincy Wilson

Acquired via Trade (IND)

AUGUST Re-Signed, UFA

Day Pos. Name LB 3 C.J. Mosley

3 G **Brian Winters** WR Quincy Enunwa G Ben Braden

RB Trenton Cannon

DE Wyatt Ray

6 WR Josh Doctson ΙB 15 Ahmad Gooden

ΤE Connor Davis 16 S Anthony Cioffi

19 WR Chris Hogan RB Kenneth Dixon

22 S Anthony Cioffi

ΤE Connor Davis 25 RB Pete Guerriero

S Anthony Cioffi

27 RB Pete Guerriero 30 WR D.J. Montgomery

31 WR **Donte Moncrief**

Κ Brett Maher

Transaction

Placed on Reserve/Opt-Out

Released

Released Waived

Waived Waived

Placed on Reserve/Opt-Out

Waived

Signed, FA

Waived Signed, FA

Released

Signed, FA

Waived

Signed, UdFA Waived

Waived

Waived

Claimed (CLV)

Signed, FA

MAY

Day Pos. Name

Josh Bellamy WR Quincy Enunwa WR Keon Hatcher

WR Lawrence Cager WR George Campbell

> DB Shyheim Carter

DT Domenique Davis RB Frank Gore

DB Javelin Guidry Τ

DE Bryce Huff

DB Lamar Jackson NT

Jared Hilbers

Sterling Johnson CB Arthur Maulet

Transaction

Placed on Reserve/PUP Placed on Reserve/PUP

Waived Signed, UdFA Signed, UdFA

Signed, UdFA Signed, UdFA

Signed, UFA Signed, UdFA

Signed, UdFA Signed, UdFA

Signed, UdFA Signed, UdFA Re-Signed, FA

SEPTEMBER

Day Pos. Name

TE

QB

1

2

CB Zane Lewis RB Pete Guerriero ΙB B.J. Bello

DL Sterling Johnson 3 RB Pete Guerriero

5 RB Josh Adams 0LJosh Andrews

> LB James Burgess WR Lawrence Cager

Daniel Brown

WR George Campbell S Shyheim Carter

WR Jehu Chesson David Fales

Transaction

Claimed (ARZ) Signed, FA

Waived Waived

Waived Waived

Released Released

Waived Waived

Waived Waived

> Released 35

Waived



5

PERSONNEL MOVES

EPTEMBEB continued **Transaction** Day Pos. Name S Matthias Farley Released СВ Javelin Guidry Waived Bryce Hall Placed on Reserve/NFI CB Nate Hairston Waived 0L Jonotthan Harrison Released Jared Hilbers Waived 0L S Bennett Jackson Released Lamar Jackson Waived CB Bronson Kaufusi Released TE OΙ Corbin Kaufusi Waived OΙ Brad Lundblade Waived WR Donte Moncrief Released Waived D.J. Montgomery James Murray Waived 0L ΤE Ross Travis Released QB Mike White Waived Josh Adams RB Signed, Practice Squad WR Lawrence Cager Signed, Practice Squad QB David Fales Signed, Practice Squad CB Javelin Guidry Signed, Practice Squad S Bennett Jackson Signed, Practice Squad CB Lamar Jackson Signed, Practice Squad TF Bronson Kaufusi Signed, Practice Squad 0L Corbin Kaufusi Signed, Practice Squad CR 7ane Lewis Signed, Practice Squad Josh Malone Signed, Practice Squad WR Donte Moncrief Signed, Practice Squad D.J. Montgomery Signed, Practice Squad WR Jimmy Murray Signed, Practice Squad ΤE Ross Travis Signed, Practice Squad ΩB Mike White Signed, Practice Squad Josh Andrews Signed, FA 0L 0L Cameron Clark Placed on Reserve/Injured TF Daniel Brown Signed, FA S Matthias Farley Signed, FA Nate Hairston CB Signed, FA ΙB Patrick Onwuasor Placed on Reserve/Injured

Placed on Reserve/Injured

Placed on Reserve/Injured Placed on Reserve/Injured

Signed, Practice Squad

Signed, Practice Squad

Signed, Free Agent

Placed on Practice Squad/Injured

Signed from Practice Squad

Placed on Reserve/Injured

Placed on Reserve/Injured

Placed on Reserve/Injured

Released

| 16 | LB | Paul Worrilow | |
|----|----|---------------|------|
| 19 | LB | Alec Ogletree | Sign |

Signed, Practice Squad Signed from Practice Squad

7

8

10

12

15

WR Jeff Smith

DL

WR

QB

RB

RB

LB

WR

WR Vyncint Smith

WR Josh Bellamy

WR Jaleel Scott

Jabari Zuniga

Alec Ogletree

Donte Moncrief

Kalen Ballage

Blake Cashman

Le'Veon Bell

Denzel Mims

Mike White



QUARTERBACKS







FLACCO



4 DARNOLD



RUNNING BACKS





21 **GORE**

55

LA'MICAL PERINE

BALLAGE


WIDE RECEIVERS




BRAXTON BERRIOS



CHRIS 15 **HOGAN**



BRESHAD 19 **PERRIMAN**



CROWDER



OFFENSIVE LINE



CONNOR 60 **MCGOVERN**



GREG **VAN ROTEN**



JOSH 68 **ANDREWS**



McDERMOTT 71 69



LEWIS 75



CHUMA **EDOGA**




FANT



BECTON

GHT ENDS



84

RYAN GRIFFIN



85 **TREVON WESCO**



DANIEL 87 **BROWN**



89 **HERNDON**

SPECIALISTS



BRADEN **MANN**



SAM **FICKEN**



HENNESSY



CORNERBACKS



23 ARTHUR MAULET



25 HAIRSTON



WILSON



BLESS AUSTIN




4 POOLE 35



5 DESIR



SAFETIES



MAYE 30



MCDOUGALD 32



ASHTYN DAVIS





LINEBACKERS



NEVILLE

46

LANGI

LUVU



HEWITT



48 **JORDAN JENKINS**



50



52



OGLETREE



54 AVERY **WILLIAMSON**



WILLIS




93

BASHAM

DEFENSIVE LINE



47 HUFF



JOHN FRANKLIN-MYERS



94 FATUKASI



95 WILLIAMS



96 ANDERSON



SHEPHERD



98 PHILLIPS




39 McLENDON

PRACTICE SQUAD ROSTER





JALEEL **SCOTT**



DAVID FALES



33 ZANE **LEWIS**




JOSH ADAMS 36



38 LAMAR **JACKSON**



BENNETT 39 **JACKSON**



JAVELIN GUIDRY



ROSS TRAVIS 43



BRONSON **KAUFUSI**



PRACTICE SQUAD ROSTER







65 KAUFUSI



BI MONTGOMERY



83 MALONE



B6 CAGER

DEPTH CHART



Depth Chart was compiled by the New York Jets Communications Department

OFFENSE

| WR | 19 | Breshad Perriman | | | | |
|----|----|---------------------|----|------------------------|----|---------------------|
| LT | 77 | <u>Mekhi Becton</u> | 75 | Chuma Edoga | | |
| LG | 71 | Alex Lewis | 69 | Conor McDermott | | |
| C | 60 | Connor McGovern | 68 | Josh Andrews | | |
| RG | 62 | Greg Van Roten | 69 | Conor McDermott | | |
| RT | 76 | George Fant | 75 | Chuma Edoga | | |
| TE | 89 | Chris Herndon | 84 | Ryan Griffin | 85 | Trevon Wesco |
| | | | | | 87 | Daniel Brown |
| WR | 82 | Jamison Crowder | 10 | Braxton Berrios | | |
| WR | 15 | Chris Hogan | | | | |
| QB | 14 | Sam Darnold | 5 | Joe Flacco | 8 | Mike White |
| | | | | | 4 | <u>James Morgan</u> |
| RB | 21 | Frank Gore | 22 | <u>La'Mical Perine</u> | 29 | Kalen Ballage |
| | | | | | | |

DEFENSE

| DL | 95 | Quinnen Williams | 97 | Nathan Shepherd | 47 | Bryce Huff |
|-----|----|-------------------|----|---------------------|----|---------------------|
| DL | 99 | Steve McLendon | 94 | Folorunso Fatukasi | | |
| DL | 96 | Henry Anderson | 98 | Kyle Phillips | 91 | John Franklin-Myers |
| OLB | 48 | Jordan Jenkins | 50 | Frankie Luvu | | |
| ILB | 54 | Avery Williamson | 52 | Alec Ogletree | | |
| ILB | 46 | Neville Hewitt | 44 | Harvey Langi | | |
| OLB | 93 | Tarell Basham | 55 | Jordan Willis | | |
| CB | 35 | Pierre Desir | 34 | Brian Poole | 23 | Arthur Maulet |
| CB | 31 | Bless Austin | 27 | Quincy Wilson | 25 | Nate Hairston |
| S | 30 | Bradley McDougald | 32 | <u>Ashtyn Davis</u> | | |
| S | 20 | Marcus Maye | 41 | Matthias Farley | | |

SPECIAL TEAMS

| K | 9 | Sam Ficken | | |
|----|----|-----------------|----|---------------------|
| P | 7 | Braden Mann | | |
| Н | 7 | Braden Mann | | |
| PR | 10 | Braxton Berrios | 82 | Jamison Crowder |
| KR | 10 | Braxton Berrios | 32 | <u>Ashtyn Davis</u> |
| LS | 42 | Thomas Hennessy | | |

KEY: Rookie



ALPHABETICAL ROSTER

| NO. | NAME | POS | HT | WT | AGE | EXP | COLLEGE | HOMETOWN | HOW ACQ. |
|----------|----------------------------------|-----------|-------------|------------|----------|-----------|--------------------------------|---|-----------------------|
| 96 | Anderson, Henry | DL | 6-6 | 301 | 29 | 6 | Stanford | Atlanta, GA | T-18 (IND) |
| 68 | Andrews, Josh | OL | 6-2 | 298 | 29 | 5 | Oregon State | Los Angeles, CA | UFA-20 (IND) |
| 31 | Austin, Bless | СВ | 6-1 | 198 | 24 | 2 | Rutgers | Queens, NY | D6-19 |
| 29 | Ballage, Kalen | RB | 6-2 | 231 | 24 | 3 | Arizona State | Denver, CO | FA-20 |
| 93 | Basham, Tarell | LB | 6-4 | 266 | 26 | 4 | Ohio | Rocky Mount, VA | W-18 (IND) |
| 77 | Becton, Mekhi | T | 6-7 | 363 | 21 | R | Louisville | Highland Springs, VA | D1-20 |
| 10 | Berrios, Braxton | WR | 5-9 | 190 | 24 | 3 | Miami (FL) | Raleigh, NC | W-19 (NE) |
| 87 | Brown, Daniel | TE | 6-5 | 247 | 28 | 6 | James Madison | Windsor, VA | UFA-19 (CHI) |
| 82 14 | Crowder, Jamison | WR | 5-9 6-3 | 177 225 | 27 23 | 6 | Rutgers Southern California | Monroe, NC | UFA-19 (WAS) D1-18 |
| 32 | Darnold, Sam Davis, Ashtyn | QB S | 6-3 6-1 | 202 | 23 23 | 3 R | California | Capistrano Beach, CA | D1-18 D3a-20 |
| 32 35 | Desir, Pierre | CB | 6-1 6-1 | 192 | 30 | 7 | Lindenwood | Santa Cruz, CA Port-au-Prince, Haiti | FA-20 |
| 75 | Edoga, Chuma | T | 6-3 | 308 | 23 | 2 | Southern California | Atlanta, GA | D3b-19 |
| 76 | Fant, George | Ť | 6-5 | 322 | 28 | 5 | Western Kentucky | Bowling Green, KY | UFA-20 (SEA) |
| 41 | Farley, Matthias | Ś | 5-11 | 204 | 28 | 5 | Notre Dame | Charlotte, NC | FA-19 |
| 94 | Fatukasi, Folorunso | DL | 6-4 | 318 | 25 | 3 | Connecticut | Far Rockaway, NY | D6b-18 |
| 9 | Ficken, Sam | K | 6-1 | 192 | 27 | 2 | Penn State | Valparaiso, IN | FA-19 |
| 5 | Flacco, Joe | QB | 6-6 | 245 | 35 | 13 | Delaware | Audubon, NJ | FA-20 |
| 91 | Franklin-Myers, John | DL | 6-4 | 288 | 23 | 3 | Stephen F. Austin | Greenville, TX | W-19 (LAR) |
| 21 | Gore, Frank | RB | 5-9 | 212 | 37 | 16 | Miami (FL) | Coral Gables, FL | FA-20 |
| 84 | Griffin, Ryan | TE | 6-6 | 255 | 30 | 8 | Connecticut | Londonderry, NH | FA-19 |
| 25 | Hairston, Nate | CB | 6-0 | 185 | 26 | 4 | Temple | Frederick, MD | T-19 (IND) |
| 42 | Hennessy, Thomas | LS | 6-2 | 246 | 26 | 4 | Duke | Bardonia, NY | T-17 (IND) |
| 89 | Herndon, Chris | TE | 6-4 | 253 | 24 | 3 | Miami (FL) | Norcross, GA | D4-18 |
| 46 | Hewitt, Neville | LB | 6-2 | 234 | 27 | 6 | Marshall | Conyers, GA | FA-18 |
| 15 | Hogan, Chris | WR | 6-1 | 210 | 30 | 8 | Monmouth | Wyckoff, NJ | FA-20 |
| 47 | Huff, Bryce | DL | 6-3 | 255 | 22 | R | Memphis | Mobile, AL | UdFA-20 |
| 48 | Jenkins, Jordan | LB | 6-3 | 259 | 26 | 5 | Georgia | Hamilton, GA | D3-16 |
| 44 | Langi, Harvey | LB | 6-2 | 250 | 27 | 3 | BYU | West Jordan, UT | FA-18 |
| 71 | Lewis, Alex | 0L | 6-6 | 305 | 28 | 5 | Nebraska | Tempe, AZ | T-19 (BLT) |
| 50 | Luvu, Frankie | LB | 6-3 | 236 | 24 | 3 | Washington State | Tafuna, American San | |
| 7 | Mann, Braden | Р | 5-11 | 198 | 22 | R | Texas A&M | Houston, TX | D6-20 |
| 23 20 | Maulet, Arthur | CB S | 5-10 6-0 | 190 207 | 27 27 | 3 4 | Memphis Florida | New Orleans, LA Melbourne, FL | FA-18 D2-17 |
| 69 | Maye, Marcus McDermott, Conor | OL | 6-8 | 310 | 27 | 4 | UCLA | Nashville, TN | W-19 (BUF) |
| 30 | McDougald, Bradley | S | 6-1 | 215 | 29 | 8 | Kansas | Columbus, OH | T-20 (SEA) |
| 60 | McGovern, Connor | 0L | 6-4 | 306 | 27 | 5 | Missouri | Fargo, ND | UFA-20 (DEN) |
| 99 | McLendon, Steve | DL | 6-3 | 310 | 34 | 11 | Troy | Ozark, AL | UFA-16 (PIT) |
| 4 | Morgan, James | QB | 6-4 | 229 | 23 | R | Florida International | Green Bay, WI | D4b-20 |
| 52 | Ogletree, Alec | LB | 6-3 | 250 | 28 | 8 | Georgia | Newnan, GA | FA-20 |
| 22 | Perine, La'Mical | RB | 5-11 | 216 | 22 | R | Florida | Mobile, AL | D4a-20 |
| 19 | Perriman, Breshad | WR | 6-1 | 215 | 27 | 6 | UCF | Lithonia, GA | UFA-20 (TB) |
| 98 | Phillips, Kyle | DL | 6-4 | 277 | 23 | 2 | Tennessee | Nashville, TN | UdFA-19 |
| 34 | Poole, Brian | CB | 5-10 | 213 | 27 | 5 | Florida | Bradenton, FL | FA-19 |
| 97 | Shepherd, Nathan | DL | 6-4 | 315 | 26 | 3 | Fort Hays State | Ajax, Canada | D3-18 |
| 62 | Van Roten, Greg | G | 6-3 | 305 | 30 | 6 | Pennsylvania | Mineola, NY | UFA-20 (CAR) |
| 85 | Wesco, Trevon | TE | 6-3 | 267 | 25 | 2 | West Virginia | Martinsburg, WV | D4-19 |
| 8 | White, Mike | QB | 6-5 | 218 | 25 | 2 | Western Kentucky | Pembroke Pines, FL | FA-19 |
| 95 | Williams, Quinnen | DL | 6-3 | 303 | 22 | 2 | Alabama | Birmingham, AL | D1-19 |
| 54 | Williamson, Avery | LB | 6-1 | 246 | 28 | 7 | Kentucky | Milan, TN | UFA-18 (TEN) |
| 55 | Willis, Jordan | LB | 6-4 | 270 | 25 | 4 | Kansas State | Kansas City, MO | W-19 (CIN) |
| 27 | Wilson, Quincy | СВ | 6-2 | 193 | 24 | 4 | Florida | Ft. Lauderdale, FL | T-20 (IND) |
| DDA | CTICE SQUAD | | | | ROS | STER - 52 | | | |
| 36 | Adams. Josh | RB | 6-2 | 225 | 23 | 3 | Notre Dame | Warrington, PA | FA-19 |
| 86 | Cager, Lawrence | WR | 6-5 | 220 | 23 | R | Georgia | Baltimore, MD | UdFA-20 |
| 3 | Fales, David | QB | 6-1 | 210 | 29 | 6 | San Jose State | Salinas, CA | FA-19 |
| 40 | Guidry, Javelin | CB | 5-9 | 191 | 22 | Ř | Utah | Murietta, CA | UdFA-20 |
| 39 | Jackson, Bennett | S | 6-0 | 192 | 29 | 3 | Notre Dame | Hazlet, NJ | W-19 (BLT) |
| 38 | Jackson, Lamar | СВ | 6-2 | 208 | 22 | R | Nebraska | Elk Grove, CA | UdFA-20 |
| 45 | Kaufusi, Bronson | TE | 6-6 | 275 | 29 | 3 | BYU | Provo, UT | FA-18 |
| 65 | Kaufusi, Corbin | OL | 6-9 | 275 | 27 | 1 | BYU | Provo, UT | FA-19 |
| 33 | Lewis, Zane | CB | 6-1 | 190 | 22 | R | Air Force | Richmond, VA | W-20 (ARZ) |
| 83 | Malone, Josh | WR | 6-3 | 205 | 24 | 3 | Tennessee | Gallatin, TN | FA-19 |
| 81 41 | Montgomery, D.J. | WR | 6-1 | 201 | 23 | 2 | Austin Peay State | Durant, MS | W-20 (CLV) |
| 61 1 | Murray, Jimmy Scott, Jaleel | OL WR | 6-5 6-5 | 305 210 | 25 25 | 2 3 | Holy Cross New Mexico State | Wilmette, IL | FA-19 FA-20 |
| 1 43 | Travis, Ross | VVR TE | 6-5 6-6 | 248 | 25 31 | 3 4 | Penn State | Rock Hill, SC Chaska, MN | W-19 (IND) |
| 43 58 | Worrilow, Paul | LB | 6-0 | 230 | 30 | 8 | Delaware | Wilmington, DE | FA-19 |
| 30 | From How, I dut | בט | 5 0 | 200 | 50 | U | Detawale | TTIGHTINGTON, DE | 1 A-17 |

NUMERICAL ROSTER



| NO. | NAME | POS | НТ | WT | AGE | EXP | COLLEGE | HOMETOWN GP/GS | /DNP/IA |
|----------|-----------------------------------|----------|--------------|------------|----------|-----------|--------------------------|--------------------------------|--------------------|
| 4 | James Morgan | QB | 6-4 | 229 | 23 | R | Florida International | Green Bay, WI | 0/0/0/2 |
| 5 | Joe Flacco | QB | 6-6 | 245 | 35 | 13 | Delaware | Audubon, NJ | 0/0/0/2 |
| 7 | Braden Mann | Р | 5-11 | 198 | 22 | R | Texas A&M | Houston, TX | 2/0/0/0 |
| 8 | Mike White | QB | 6-5 | 218 | 25 | 2 | Western Kentucky | Pembroke Pines, FL | 0/0/2/0 |
| 9 | Sam Ficken | K | 6-1 | 192 | 27 | 2 | Penn State | Valparaiso, IN | 2/0/0/0 |
| 10 | Braxton Berrios | WR | 5-9 | 190 | 24 | 3 | Miami (FL) | Raleigh, NC | 2/0/0/0 |
| 14 | Sam Darnold | QB | 6-3 | 225 | 23 | 3 | Southern California | Capistrano Beach, CA | 2/2/0/0 |
| 15 | Chris Hogan | WR | 6-1 | 210 | 30 | 8 | Monmouth | Wyckoff, NJ | 2/1/0/0 |
| 19 | Breshad Perriman | WR | 6-1 | 215 | 27 | 6 | UCF | Lithonia, GA | 2/2/0/0 |
| 20 | Marcus Maye | S | 6-0 | 207 | 27 | 4 | Florida | Melbourne, FL | 2/2/0/0 |
| 21 22 | Frank Gore | RB RB | 5-9 5-11 | 212 216 | 37 22 | 16 R | Miami (FL) Florida | Coral Gables, FL | 2/2/0/0 1/0/0/1 |
| 23 | La'Mical Perine Arthur Maulet | CB | 5-11 5-10 | 216 190 | 22 27 | 3 | Memphis | Mobile, AL New Orleans, LA | 2/0/0/1 |
| 25 | Nate Hairston | СВ | 6-0 | 185 | 26 | 4 | Temple | Frederick, MD | 1/0/0/1 |
| 27 | Quincy Wilson | CB | 6-2 | 193 | 24 | 4 | Florida | Ft. Lauderdale, FL | 2/1/0/0 |
| 29 | Kalen Ballage | RB | 6-2 | 231 | 24 | 3 | Arizona State | Denver, CO | 1/0/0/0 |
| 30 | Bradley McDougald | S | 6-1 | 215 | 29 | 8 | Kansas | Columbus, OH | 2/2/0/0 |
| 31 | Bless Austin | CB | 6-1 | 198 | 24 | 2 | Rutgers | Queens, NY | 2/2/0/0 |
| 32 | Ashtvn Davis | S | 6-1 | 202 | 23 | R | California | Santa Cruz, CA | 2/1/0/0 |
| 34 | Brian Poole | СВ | 5-10 | 213 | 27 | 5 | Florida | Bradenton, FL | 2/1/0/0 |
| 35 | Pierre Desir | CB | 6-1 | 192 | 30 | 7 | Lindenwood | Port-au-Prince, Haiti | 2/1/0/0 |
| 41 | Matthias Farley | S | 5-11 | 204 | 28 | 5 | Notre Dame | Charlotte, NC | 2/0/0/0 |
| 42 | Thomas Hennessy | LS | 6-2 | 246 | 26 | 4 | Duke | Bardonia, NY | 2/0/0/0 |
| 44 | Harvey Langi | LB | 6-2 | 250 | 27 | 3 | BYU | West Jordan, UT | 2/0/0/0 |
| 46 | Neville Hewitt | LB | 6-2 | 234 | 27 | 6 | Marshall | Conyers, GA | 2/2/0/0 |
| 47 | Bryce Huff | DL | 6-3 | 255 | 22 | R | Memphis | Mobile, AL | 0/0/0/2 |
| 48 | Jordan Jenkins | LB | 6-3 | 259 | 26 | 5 | Georgia | Hamilton, GA | 2/2/0/0 |
| 50 | Frankie Luvu | LB | 6-3 | 236 | 24 | 3 | Washington State | Tafuna, American Samoa | 2/0/0/0 |
| 52 | Alec Ogletree | LB | 6-3 | 250 | 28 | 8 | Georgia | Newnan, GA | 1/0/0/0 |
| 54 | Avery Williamson | LB | 6-1 | 246 | 28 | 7 | Kentucky | Milan, TN | 1/0/0/1 |
| 55 | Jordan Willis | LB | 6-4 | 270 | 25 27 | 4 5 | Kansas State | Kansas City, MO | 1/0/0/1 2/2/0/0 |
| 60 62 | Connor McGovern Greg Van Roten | OL G | 6-4 6-3 | 306 305 | 30 | 5 6 | Missouri Pennsylvania | Fargo, ND Mineola, NY | 2/2/0/0 2/2/0/0 |
| 68 | Josh Andrews | 0L | 6-2 | 298 | 29 | 5 | Oregon State | Los Angeles, CA | 2/2/0/0 |
| 69 | Conor McDermott | 0L | 6-8 | 310 | 27 | 4 | UCLA | Nashville, TN | 2/0/0/0 |
| 71 | Alex Lewis | 0L | 6-6 | 305 | 28 | 5 | Nebraska | Tempe, AZ | 2/2/0/0 |
| 75 | Chuma Edoga | T | 6-3 | 308 | 23 | 2 | Southern California | Atlanta, GA | 0/0/2/0 |
| 76 | George Fant | Ť | 6-5 | 322 | 28 | 5 | Western Kentucky | Bowling Green, KY | 2/2/0/0 |
| 77 | Mekhi Becton | Т | 6-7 | 363 | 21 | R | Louisville | Highland Springs, VA | 2/2/0/0 |
| 82 | Jamison Crowder | WR | 5-9 | 177 | 27 | 6 | Rutgers | Monroe, NC | 1/1/0/1 |
| 84 | Ryan Griffin | TE | 6-6 | 255 | 30 | 8 | Connecticut | Londonderry, NH | 2/0/0/0 |
| 85 | Trevon Wesco | TE | 6-3 | 267 | 25 | 2 | West Virginia | Martinsburg, WV | 2/1/0/0 |
| 87 | Daniel Brown | TE | 6-5 | 247 | 28 | 6 | James Madison | Windsor, VA | 2/0/0/0 |
| 89 | Chris Herndon | TE | 6-4 | 253 | 24 | 3 | Miami (FL) | Norcross, GA | 2/2/0/0 |
| 91 | John Franklin-Myers | DL | 6-4 | 288 | 23 | 3 | Stephen F. Austin | Greenville, TX | 1/0/0/1 |
| 93 | Tarell Basham | LB | 6-4 | 266 | 26 | 4 | Ohio | Rocky Mount, VA | 2/1/0/0 |
| 94 | Folorunso Fatukasi | DL | 6-4 | 318 | 25 | 3 | Connecticut | Far Rockaway, NY | 2/0/0/0 |
| 95 | Quinnen Williams | DL | 6-3 | 303 | 22 | 2 | Alabama | Birmingham, AL | 2/2/0/0 |
| 96 | Henry Anderson | DL | 6-6 | 301 | 29 | 6 | Stanford | Atlanta, GA | 2/1/0/0 |
| 97 | Nathan Shepherd | DL | 6-4 | 315 | 26 | 3 | Fort Hays State | Ajax, Canada | 2/0/0/0 |
| 98 99 | Kyle Phillips | DL DL | 6-4 6-3 | 277 310 | 23 | 2 | Tennessee | Nashville, TN | 2/0/0/0 |
| 77 | Steve McLendon | DL | 0-3 | 310 | 34 | 11 | Troy | Ozark, AL | 2/2/0/0 |
| | | | | | RUS | STER - 52 | 1 | | |
| PRA | CTICE SQUAD | | | | | | | | |
| 1 | Jaleel Scott | WR | 6-5 | 210 | 25 | 3 | New Mexico State | Rock Hill, SC | 0/0/0/0 |
| 3 | David Fales | QB | 6-1 | 210 | 29 | 6 | San Jose State | Salinas, CA | 0/0/0/0 |
| 33 | Zane Lewis | CB | 6-1 | 190 | 22 | R | Air Force | Richmond, VA | 0/0/0/0 |
| 36 | Josh Adams | RB | 6-2 | 225 | 23 | 3 | Notre Dame | Warrington, PA | 2/0/0/0 |
| 38 | Lamar Jackson | СВ | 6-2 | 208 | 22 | R | Nebraska | Elk Grove, CA | 0/0/0/0 |
| 39 | Bennett Jackson | S | 6-0 5-0 | 192 | 29 | 3 | Notre Dame | Hazlet, NJ | 0/0/0/0 |
| 40 43 | Javelin Guidry Ross Travis | CB TE | 5-9 6-6 | 191 248 | 22 31 | R 4 | Utah Penn State | Murietta, CA Chaska, MN | 0/0/0/0 0/0/0/0 |
| 43 45 | Bronson Kaufusi | TE | 6-6 | 248 275 | 31 29 | 3 | BYU | Provo, UT | 0/0/0/0 |
| 45 58 | Paul Worrilow | LB | 6-0 | 275 | 30 | 8 | Delaware | Wilmington, DE | 0/0/0/0 |
| 61 | Jimmy Murray | 0L | 6-5 | 305 | 25 | 2 | Holy Cross | Wilmington, DE Wilmette, IL | 0/0/0/0 |
| 65 | Corbin Kaufusi | 0L | 6-9 | 275 | 27 | 1 | BYU | Provo, UT | 0/0/0/0 |
| 81 | D.J. Montgomery | WR | 6-1 | 201 | 23 | 2 | Austin Peay State | Durant, MS | 0/0/0/0 |
| 83 | Josh Malone | WR | 6-3 | 205 | 24 | 3 | Tennessee | Gallatin, TN | 2/0/0/0 |
| 86 | Lawrence Cager | WR | 6-5 | 220 | 23 | R | Georgia | Baltimore, MD | 0/0/0/0 |
| | | | | | | | | | |

49

