SUNDAY, OCTOBER 25, 2020 1:00PM | METLIFE STADIUM | CBS WEEK 07 | GAME 07

15

NEW YORK

-(())-



TABLE OF CONTENTS

GAME INFO

GAME NOTES	2
PLAYER NOTES	
GAME PREVIEW	6
MATCHUP HISTORY	7
PROBABLE STARTERS	8
BY THE NUMBERS	10

STAFF BIOS

CHRISTOPHER JOHNSON	12
JOE DOUGLAS	14
HYMIE ELHAI	16
ADAM GASE	17
COACHING CAPSULES	19

STATS PACK

SEASON STATISTICS	25
DEFENSIVE STATISTICS	26
PLAYER PARTICIPATION	27
GAME-BY-GAME STARTERS	
SEASON SUPERLATIVES	29
LAST TIME IT HAPPENED	

ROSTER BREAKDOWN

BUILDING THE JETS	34
HOMETOWN BREAKDOWN	35
PERSONNEL MOVES	36
HEADSHOT ROSTER	38
PRACTICE SQUAD ROSTER	46
DEPTH CHART	48
ALPHABETICAL ROSTER	49
NUMERICAL ROSTER	50

NEWYORKJETS.COM 🔰 🖸 @NYJETS 🔰 🗿 @NYJETSPR

COMMUNICATIONS CENTER

To assist in covering the team, the Jets have launched the **New York** Jets Communications Center (<u>https://jets.1rmg.com/</u>). A convenient, easy-to-use resource for media, the Communications Center will provide regularly updated access to:

- Schedules
- Press Releases
- Jets in the Community News
- Rosters & Pronunciations
- Player & Coach Bios
- New York Jets Media Guide
- NFL Record & Fact Book
- Transcripts
- Player/Coach Availability Video
- Statistics
- Game Releases
- Injury Reports

The **Communications Center** also serves as a gameday resource, where media can access flip cards, in-game stats as well as gamebooks, postgame notes and quotes.

CONTACTS

	@NYJetsPR @nyjetspr
	<u>newyorkjets-mediarelations@jets.nfl.com</u>
Eric Gelfand	<u>egelfand@jets.nfl.com</u>
Jared Winley	j <u>winley@jets.nfl.com</u>
Meghan Gilmore	<u>mgilmore@jets.nfl.com</u>
Nick Filis	<u>nfilis@jets.nfl.com</u>
Danielle Bonnett	<u>dbonnett@jets.nfl.com</u>
Rebekah Katz	<u>rkatz@jets.nfl.com</u>
Joseph Hooven	jhooven@jets.nfl.com

PRESENTING PARTNER

Bethpage 3







JETS TACKLE BULLYING



The New York Jets and STOMP Out Bullying will continue their campaign against bullying on October 24 at the fifth annual Jets Tackle Bullying Educators Symposium presented by Bethpage Federal Credit Union. Typically held at MetLife Stadium during the pre-season, this year's symposium is a virtual event due to the constraints of the COVID-19 pandemic. More than 250 educators

from across the tri-state area are scheduled to login to the trailblazing event beginning at 10:00 a.m. the day prior to the team's Anti-Bullying Awareness game against the Buffalo Bills.

Co-Director of the Cyberbullying Research Center, Dr. Sameer Hinduja, will deliver the keynote address to the educators. Dr. Hinduja is a Professor in the School of Criminology and Criminal Justice at Florida Atlantic University and is recognized internationally for his groundbreaking work on cyberbullying and safe social media use. Following the keynote presentation, CBS 2 Reporter Alice Gainer will host a panel discussion with Dr. Hinduja and Ross Ellis, founder and CEO of STOMP Out Bullying on the importance of empathy and resilience.

Through the organization's collaboration with STOMP Out Bullying, the Jets and Bethpage Federal Credit Union have made available a Jets branded STOMP Out Bullying Educator's Prevention Toolkit at no cost to schools in the tri-state area. This toolkit enables educators to create meaningful dialogue, educate students through proven Social and Emotional Learning methods, foster character building in schools and involve both students and faculty in working together to change school climate.

Media interested in covering the event should register at: <u>https://hopin.to/</u> <u>events/jets-tackle-bullying-educators-symposium?code=976023f2-</u> <u>3904-4ca7-ac29-df18ba337e2a</u>

Jets Tackle Bullying Stats:

- 25 School Visits since 2015 reaching over 10,615 students
- Four Educator Symposiums with over 850 educators attending
- 1,750 Toolkits donated with the potential to reach 787,500 students
- Over \$270,000 dollars donated to STOMP Out Bullying
- Over 27,000 tickets donated as incentives to schools for Upstanders
- \$200,000 Donated to the New York City Department of Education to create online Respect for All training modules for teachers.

HEADLINES

FRANCHISE RECORD: With at least seven receptions in all four games he has played this season, wide receiver **Jamison Crowder** has now produced seven+ catches in his last five games dating back to the 2019 season finale, the longest such streak in franchise history • **Crowder** has also caught at least two passes in every game as a Jet, a streak of 20 consecutive games played, one of just 10 active streaks of at least 20 games played in the league.

Consecutive Games w	/ 7+ Receptions • New	w York Jets

Rank	Player	Streak	Dates
1.	Jamison Crowder	5	12/29/19-10/18/20
2.	Brandon Marshall	4	09/21/15-10/18/15
3t.	Don Maynard	3	12/17/67-09/15/68
3t.	Laveranues Coles	3	11/17/02-12/02/02
3t.	Al Toon	3	09/21/86-10/05/86
3t.	Keyshawn Johnson	3	09/29/96-10/27/96
3t.	Al Toon	3	11/19/89-12/03/89

GAME AT A GLANCE

Caach	UC Experience	W/I Destancer	
Largest Ma	rgin of Victory:	39, vs. BUF (09/15/85)	
Fewest Poir	nts Allowed:	3, 4X last vs. BUF (10/12/03)	
Most Points	Scored:	48, vs. BUF (09/09/12)	
Current Str	eak:	Lost One	
First Time v	rs. BUF:	W, 27-3 vs. BUF (09/11/60)	
Last Time v	s. BUF:	L, 17-27 at BUF (09/13/20)	
All-Time HO	ME Record at BUF:	30-29 (0-1 Postseason)	
All-Time	Record vs. BUF:	56-63 (0-1 Postseason)	

Coach	HC Experience	W/L	Postseason
Adam Gase	5th Season	30-40	0-1
	NYJ (2019-)	7-15	0-0
	MIA (2016-18)	23-25	0-1
Sean McDermo	tt 4th Season	29-25	0-0

BROADCAST COVERAGE

Television: CBS

Play-by-Play: Greg Gumbel	Analyst: Rich Gannon
Sideline: AJ Ross	
Producer: Jonathan Segal	Director: Mark Grant

Jets Radio: 98.7 FM WEPN (ESPN Radio)

Play-by-Play: Bob Wischusen	Analyst: Marty Lyons
Producer: Joe Loughran	
Pre- and Post-Game: Anthony Becht	, Greg Buttle & Dan Graca

Los Jets En Español: 1280 AM WADO

Streaming: Jets App | NFL League Pass Play-by-play: Clemson Smith-Muñiz Analyst: Robert Abramowitz

Jets Radio Network: WHTK - 107.3FM/1280AM - Rochester, NY; WTMM - 104.5FM - Albany, NY

PRONUNCIATION GUIDE

TARELL BASHAM	tuh-RELL BASH-em
MEKHI BECTON	Ma-kai BECK-tin
Pierre DESIR	duh-ZEER
CHUMA EDOGA	chu-MA ee-doe-GAH
MATTHIAS Farley	mah-THY-iss
FOLORUNSO FATUKASI	foe-luh-RUNE-so faa-too-KAH-see
Javelin GUIDRY	gidrey
Chris HERNDON	hern-DUHN
Bronson KAUFUSI	cow-F00-see
	cow-F00-see
Harvey LANGI	laun-GEE
	mick-D00-gull
LA'MICAL PERINE	la-MICHAEL PEE-rhyne
VYNCINT Smith	Vincent
Greg VAN ROTEN	VAN ROE-ten
TREVON Wesco	tray-VON
QUINNEN Williams	quinn-EN

PLAYER NOTES



BRAXTON BERRIOS: Wide receiver/punt returner **Braxton**

Berrios, a waiver claim at final cutdowns by the Jets last season (2019), finished with an 11.4 punt return average, the second best among all gualified punt returners • Since the start of the 2019 season, Berrios is second among all NFL players with an 11.3 punt return average.

		Punt Return Leaders • Since 2019 (among players with at least 20 punt returns				
Rk	Player	Team	Ret.	Yards	Avg.	
1.	Nyhiem Hines	IND	21	399	19.0	
2.	Braxton Berrios	Jets	23	260	11.3	
3.	Diontae Johnson	PIT	27	298	11.0	
4.	Deonte Harris	NO	43	444	10.3	
5.	Jamal Agnew	DET	21	210	10.0	
			,			

JAMISON CROWDER: This season, wide receiver Jamison Crowder has registered 29 receptions for 383 yards and two touchdowns in four games played this season • His average of 95.8 yards per game ranks fourth in the NFL so far this season.

		NFL Receiving Leaders • 2020 Season (min. 20 receptions)				
Rk	Player	Team	Rec.	Yds.	Yds./Rec.	'
1.	DeAndre Hopkins	ARZ	45	528	11.7	105.6
2.	Stefon Diggs	MIN	36	509	14.1	101.8
3.	DK Metcalf	SEA	22	496	22.5	99.2
4.	Jamison Crowder	Jets	29	383	13.2	95.8
5.	George Kittle	SF	30	380	12.7	95.0

Crowder has also logged five straight games with 7+ receptions, dating back to Week 12 of 2019 (12/29 at BUF) • His five game streak is the longest active streak in the NFL and the longest streak in franchise history.

Consecutive Games with 7+ Receptions• Jets History

Imin	throa	ctraight	anmo

	(11111. 01	ree straight games)
Player Games	Year	Games
Jamison Crowder	2020	5
Brandon Marshall	2015	4
Five Tied	-	3

Additionally, Crowder produced seven+ receptions and 100+ receiving yards in his first three games this season • He is only the third player in Jets history to post three consecutive games with seven+ receptions and 100+ receiving yards.

Consecutive Games, 7+ Rec. and 100+ yards • Jets History

	(min. three straight game			
Player Games	Year	Games		
Jamison Crowder	2020	3		
Brandon Marshall	2015	4		
Don Maynard	1967	3		

His streak of three straight 100-yard performances is tied for the longest streak in the NFL this season • Only Crowder and Cavlin Ridley have logged three straight 100-yard games this season.

SAM FICKEN: Kicker Sam Ficken has converted nine of 10 field goal attempts and all six of his extra point attempts this season • His 90.0 field goal percentage is eighth in the league among kickers with at least 10 attempts.

		Kicking Percentage • 2020 Season				
				(min. 10 FG	attempts)
Rk	Player	Team	FGM	FG%	XPM	XP%
1.	Jason Sanders	MIA	15	100.0	13	100.0
2.	Younghoe Koo	ATL	15	93.8	11	84.6
3.	Graham Gano	NYG	15	93.8	6	100.0
4.	Justin Tucker	BLT	13	92.9	20	100.0
5.	Brandon McManus	DEN	12	92.3	8	100.0
6.	Daniel Carlson	LV	11	91.7	16	94.1
7.	Ka'imi Fairbairn	HOU	10	90.9	14	93.3
8.	Sam Ficken	Jets	9	90.0	6	100.0
9t.	Joey Slye	CAR	16	88.9	10	83.3
9t.	Rodrigo Blankenship	IND	16	88.9	15	100.0

Ficken started the season with nine consecutive field goal makes, joining Pat Leahy (1986) and Nick Folk (2011-13) as the only three kickers in franchise history to start a season 9-for-9 on field goal attempts.

Consecuti	ve Field Goals to Sta	rt Season • Jets History (since 1970)
Player	Year	FGM/FGA*
Nick Folk	2013	23/23
Nick Folk	2012	12/12
Pat Leahy	1986	10/10
Nick Folk	2011	10/10
Sam Ficken	2020	9/9

FRANK GORE: Ranked third on the NFL's all-time rushing list, running back Frank Gore, signed by the Jets this offseason, trails only Hall of Famers Emmitt Smith and Walter Payton. Since 2017, he has passed former Jet Curtis Martin as well as Barry Sanders, both also Hall of Fame players.

		NFL All-1	Time Rushing List			
Rk	Player	Years	Rushing Yards			
1.	Emmitt Smith HOF	1990-2004	18,355			
2.	Walter Payton ^{HOF}	1975-87	16,726			
3.	Frank Gore	2005-	15,597			
4.	Barry Sanders HOF	1989-98	15,269			
5.	Adrian Peterson	2007-	14,461			
6.	Curtis Martin ^{HOF}	1995-2005	14,101			
7.	LaDainian Tomlinson ^{HOF}	2001-11	13,684			
8.	Jerome Bettis ^{HOF}	1993-2005	13,662			
9.	Eric Dickerson ^{HOF}	1983-93	13,259			
10.	Tony Dorsett HOF	1977-88	12,739			

^{HOF} Selected to the Pro Football Hall of Fame





BRADEN MANN: In his junior season at Texas A&M (2018), punter Braden Mann, the Jets sixth-round selection in the 2020 NFL Draft established an NCAA record with a 51.0 punt average, winning the nation's Ray Guy Award and was recognized as SEC Special Teams Player of the Year • In his rookie season with the Jets, Mann is averaging 45.1 yards per punt, the ninth best average among all rookie punters over the last five seasons.

		NCAA Single Seas	on Punting I	
Rank	Name	School	Year	Avg.
1.	Braden Mann	Texas A&M	2018	51.0
2.	Tom Malone	USC	2003	49.0
3.	Ryan Stonehouse	Colorado St.	2018	48.3
4.	Brandon Wright	Georgia St.	2018	48.2
5.	Max Duffy	Kentucky	2019	48.1

MARCUS MAYE: Safety **Marcus Maye**, named a captain by his teammates at the start of the season, ranks in the top 10 among all league safeties in a number of categories, including sacks, passes defensed, tackles for loss, quarterback hits, defensive stops and stuffs.

Marcus Maye Numbers & Ranks • Among Safeties

	(2020 season • according to Radar360)				
Category	No.	Rank			
Sacks	2.0	t-1st			
Passes Defensed	4	t-9th			
Tackles for Loss	3	t-3rd			
Quarterback Hits	2	t-7th			
Defensive Stops	23	1st			
Stuffs	9	1st			

Additionally, since entering the league in 2017, **Maye** has registered three interceptions in the red zone, tied for the most in the league in that span • **Maye** has also recorded seven passes defensed in the red zone (according to Radar360), tied for fourth most among all NFL safeties over that span.

Red	Zone	Int	erce	ptions	; •	Sin	ce	20)17	

	(passes defensed according to Radar360)				
Player	Team	INTs	Yds	PD	
Duron Harmon	DET	3	0	5	
Xavien Howard	MIA	3	0	4	
Marcus Maye	Jets	3	116	7	
Josh Norman	BUF	3	74	3	
Denzel Ward	CLV	3	0	9	

BRADLEY McDOUGALD: Since 2014, his second season in the league, has produced 42 passes defensed, the fifth most in the league among active safeties.

Passes Defensed Leaders • Active Safeties (since 2014 • according to Radar360)				
Rank	Player	Team	PDs	
1.	Malcolm Jenkins	NO	62	
2.	Tyrann Mathieu	KC	54	
3.	Harrison Smith	MIN	45	
4.	Micah Hyde	BUF	44	
5.	Bradley McDougald	Jets	42	
6.	Tre Boston	CAR	41	
7.	Kevin Byard	TEN	40	
8t.	Rodney McLeod	PHI	39	
9.	D.J. Swearinger	NO	38	
10t.	Landon Collins	WAS	37	
10t.	Tashaun Gipson	CHI	37	

BRESHAD PERRIMAN: Among active players, wide receiver **Breshad Perriman's** 15.9 yards per receptions is the eighth best among all receivers with at least 100 receptions.

Receiving Average Leaders • Active Players

	j _	(r.	ninimum 100 receptions)
Rank	Player	Team	Rec. Avg.
1.	DeSean Jackson	PHI	17.3
2.	Josh Gordon	SEA	17.2
3.	Mike Williams	LAC	17.1
4.	Michael Gallup	DAL	16.8
5.	Kenny Golladay	DET	16.7
6.	Tyrell Williams	LV	16.1
7.	Courtland Sutton	DEN	16.1
8.	Breshad Perriman	Jets	15.9
9.	Kenny Stills	HST	15.6
10.	Mike Evans	ТВ	15.5

PLAYER NOTES



BRIAN POOLE: Since entering the league as an undrafted free agent in 2016, is one of six defensive backs with 25+ passes defensed, 15+ quarterback hits and 15+ tackles for loss (according to Radar360).

Players w/ 25+ PDs, 15+ TFLs & 15+ QBHs • DBs (since 2016 • according to Radar360)

		(SIIICE 20	$r o \bullet accorunity to$	i Naŭal 500j
Player	Team	PDs	QBHs	TFLs
Jamal Adams	SEA	26	28	31
Mike Hilton	PIT	28	23	27
Malcolm Jenkins	NO	36	17	22
Brian Poole	Jets	28	16	17
Harrison Smith	MIN	33	15	25
Kenny Vaccaro	TEN	25	21	22

Additionally, since 2016 Poole has registered seven interceptions and six sacks • Only one other cornerback in the NFL has logged at least six interceptions and six sacks over that span.

6+ Interceptions & 6+ Sacks • Since 2016

		(among cornerbacks • according to Radar360)				
Rank	Player	Team	INTs	Sacks		
1.	Brian Poole	Jets	7	6.0		
2.	Logan Ryan	NYG	6	9.5		

This season, Poole has recorded one interception and one sack, one of only eight cornerbacks in the league with an interception and a sack in 2020.

1+ Interceptions & 1+ Sacks • 2020 Season

-(among corportbacks + according to Podor?/0)

		lamong cornerbacks • according to Rada			
Rank	Player	Team	INTs	Sacks	
1.	Marcus Peters	BLT	2	1.0	
2.	Jaire Alexander	GB	1	1.0	
3.	Kristian Fulton	TEN	1	1.0	
4.	Mike Hilton	PIT	1	3.0	
5.	Marlon Humphrey	BLT	1	2.5	
6.	Kenny Moore	IND	1	1.0	
7.	Brian Poole	Jets	2	1.0	
8.	Cameron Sutton	PIT	1	1.0	

QUINNEN WILLIAMS: Defensive lineman **Quinnen Williams**, the team's first-round pick in 2019, ranks second among all NFL defensive linemen (with at least 100 defensive snaps) in successful stop percentage according to Next Gen Stats • Stops are defined by NGS as tackles that result in a successful play for the defense based on the yards to go by down: 40%+ on 1st Down, 50%+ on 2nd Down, conversion on 3rd/4th Down • **Williams** has had successful stops on 8.7% of his snaps this season.

	Successful Stop Percentage • 2020 Sea (according to Next Gen				
Rk	Player	Team	Snaps	Stop%	
1.	Brent Urban	CHI	104	9.6%	
2.	Quinnen Williams	Jets	230	8.7 %	
3.	Tyson Alualu	PIT	130	8.5%	
4t.	P.J. Hall	HOU	214	7.9%	
4t.	Derek Wolfe	BLT	152	7.9%	
4t.	Deatrich Wise	NE	140	7.9%	

AVERY WILLIAMSON: Despite missing the entire 2019 season, linebacker **Avery Williamson** is one of just 10 active players to register at least 10.0 sacks and 500 total tackles (stats according to Radar360), since entering the league in 2014.

500+ Tackles & 10.0+ Sacks • Since 2014

(stats according to radar360)

		isials according to	rauar360)
Player	Team	Tkls	Sks
Mark Barron	DEN	524	10.0
Jamie Collins	DET	560	25.5
Lavonte David	TB	770	15.0
Thomas Davis	WAS	580	14.0
Demario Davis	NO	695	23.5
Blake Martinez	NYG	570	12.0
Benardrick McKinney	HST	525	11.5
Harrison Smith	MIN	518	12.0
Bobby Wagner	SEA	867	12.5
Avery Williamson	Jets	527	14.5



GAME PREVIEW

GAME MATCHUP



STATISTICAL LEADERS

Category	Jets	No.	Category	BUF	No.
Completion Percentage	S. Darnold	59.4%	Completion Percentage	J. Allen	67.1%
Passing Yards	S. Darnold	792	Passing Yards	J. Allen	1,711
Passer Rating	S. Darnold	70.7	Passer Rating	J. Allen	108.0
Rushing Yards	F. Gore	250	Rushing Yards	D. Singletary	270
Rushing Touchdowns	J. Adams • S. Darnold	1	Rushing Touchdowns	J. Allen	3
Receptions	J. Crowder	29	Receptions	S. Diggs	42
Receiving Yards	J. Crowder	383	Receiving Yards	S. Diggs	555
Receiving Touchdowns	B. Berrios • J. Crowder	2	Receiving Touchdowns	S. Diggs	3
Yards From Scrimmage	J. Crowder	383	Yards From Scrimmage	S. Diggs	555
First Downs	J. Crowder	16	First Downs	S. Diggs	25
Tackles	N. Hewitt	44	Tackles	J. Poyer	50
Sacks	M. Maye • Q. Williams	2.0	Sacks	M. Addison	3.0
Interceptions	P. Desir	3	Interceptions	M. Milano • L. Wallace	1
Passes Defensed	B. Poole	6	Passes Defensed	T. White	4
Forced Fumbles	three tied	1	Forced Fumbles	many	1
Special Teams Tackles	M. Farley	4	Special Teams Tackles	T. Jones	3
Punt Return Average	B. Berrios	10.0	Punt Return Average	A. Roberts	14.7
Kick Return Average	A. Davis	21.5	Kick Return Average	A. Roberts	27.1
Scoring • Non-Kicking	B. Berrios • J. Crowder	12	Scoring • Non-Kicking	J. Allen • S. Diggs	18
Scoring	S. Ficken	33	Scoring	T. Bass	36

MATCHUP HISTORY



	BALL -1 Postsea					HO 30-29	// <i>==</i> 0-1 Posts	season)				26-34	9 <i>Y:</i>		
09/11/60	BUFFALO	W	27-3	11/02/75	BUFFALO	L	23-24	09/15/91	BUFFALO	L	20-23	12/10/06	BUFFALO	L	13-31
10/16/60	at Buffalo	W	17-13	10/10/76	BUFFALO	W	17-14	12/01/91	at Buffalo	L	13-24	09/30/07	at Buffalo	L	14-17
09/17/61	BUFFALO	L	31-41	10/31/76	at Buffalo	W	19-14	10/26/92	BUFFALO	L	20-24	10/28/07	BUFFALO	L	3-13
11/23/62	BUFFALO	W	21-14	10/09/77	at Buffalo	W	24-19	12/06/92	at Buffalo	W	24-17	11/02/08	at Buffalo	W	26-17
09/22/62	at Buffalo	W	17-6	11/06/77	BUFFALO	L	10-14	10/24/93	BUFFALO	L	10-19	12/14/08	BUFFALO	W	31-27
12/08/62	BUFFALO	L	3-20	10/08/78	BUFFALO	W	45-14	12/26/93	at Buffalo	L	14-16	10/18/09	BUFFALO	L	13-16 (OT)
12/08/63	at Buffalo	L	14-45	09/10/78	at Buffalo	W	21-20	09/04/94	at Buffalo	W	23-3	12/03/09	at Buffalo	W	19-13
12/14/63	BUFFALO	L	10-19	09/23/79	at Buffalo	L	31-46	11/06/94	BUFFALO	W	22-17		(Toronto)		
10/24/64	at Buffalo	L	24-34	11/11/79	BUFFALO	L	12-14	10/08/95	at Buffalo	L	10-29	10/03/10	at Buffalo	W	38-14
11/08/64	BUFFALO	L	7-20	09/14/80	at Buffalo	L	10-20	11/19/95	BUFFALO	L	26-28	01/02/11	BUFFALO	W	38-7
09/26/65	at Buffalo	L	21-33	11/09/80	BUFFALO	L	24-31	10/20/96	BUFFALO	L	22-25	11/06/11	at Buffalo	W	27-11
12/19/65	BUFFALO	W	14-12	09/06/81	at Buffalo	L	0-31	11/24/96	at Buffalo	L	10-35	11/27/11	BUFFALO	W	28-24
10/30/66	BUFFALO	L	23-33	10/18/81	BUFFALO	W	33-14	09/07/97	BUFFALO	L	22-28	09/09/12	BUFFALO	W	48-28
11/13/66	at Buffalo	L	3-14	12/27/81	BUFFALO	L	27-31	11/30/97	at Buffalo	L	10-20	12/30/12	at Buffalo	L	9-28
09/10/67	at Buffalo	L	17-20		(AFC Wild C	ard Playof	if)	11/08/98	BUFFALO	W	34-12	09/22/13	BUFFALO	W	27-20
11/12/67	BUFFALO	W	20-10	10/03/83	at Buffalo	W	34-10	12/19/98	at Buffalo	W	17-10	11/17/13	at Buffalo	L	14-37
09/29/68	at Buffalo	L	35-37	11/13/83	BUFFALO	L	17-24	09/19/99	at Buffalo	L	13-17	10/26/14	BUFFALO	L	23-43
11/03/68	BUFFALO	W	25-21	09/23/84	at Buffalo	W	28-26	11/21/99	BUFFALO	W	17-7	11/24/14	at Buffalo	L	3-38
09/14/69	at Buffalo	W	33-19	12/08/84	BUFFALO	W	21-17	09/17/00	BUFFALO	W	27-14		(Detroit)		
11/09/69	BUFFALO	W	16-6	09/15/85	BUFFALO	W	42-3	10/29/00	at Buffalo	L	20-23	11/12/15	BUFFALO	L	17-22
10/04/70	at Buffalo	L	31-34	12/08/85	at Buffalo	W	27-7	10/07/01	at Buffalo	W	42-36	01/03/16	at Buffalo	L	17-22
10/25/70	BUFFALO	L	6-10	09/07/86	at Buffalo	W	28-24	12/30/01	BUFFALO	L	9-14	09/15/16	at Buffalo	W	37-31
10/17/71	BUFFALO	W	28-17	10/05/86	BUFFALO	W	14-13	09/08/02	at Buffalo	W	37-31 (OT)	01/01/17	BUFFALO	W	30-10
11/21/71	at Buffalo	W	20-7	09/13/87	at Buffalo	W	31-28	11/24/02	BUFFALO	W	31-13	09/10/17	at Buffalo	L	12-21
09/17/72	at Buffalo	W	41-24	11/22/87	BUFFALO	L	14-17	10/12/03	BUFFALO	W	30-3	11/02/17	BUFFALO	W	34-21
11/12/72	BUFFALO	W	41-3	10/17/88	BUFFALO	L	14-37	12/07/03	at Buffalo	L	6-17	11/11/18	BUFFALO	L	10-41
09/30/73	at Buffalo	L	7-9	11/20/88	at Buffalo	L	6-9 (OT)	10/10/04	BUFFALO	W	16-14	12/09/18	at BUFFALO	W	27-23
12/16/73	BUFFALO	L	14-34	10/22/89	at Buffalo	L	3-34	11/07/04	at Buffalo	L	17-22	09/08/19	BUFFALO	L	16-17
09/29/74	at Buffalo	L	12-16	12/23/89	BUFFALO	L	0-37	10/16/05	at Buffalo	L	17-27	12/29/19	at BUFFALO	W	13-6
12/08/74	BUFFALO	W	20-10	09/24/90	BUFFALO	L	7-30	01/01/06	BUFFALO	W	30-26	09/13/20	at BUFFALO	L	17-27
09/21/75	at Buffalo	L	14-42	10/21/90	at Buffalo	L	27-30	09/24/06	at Buffalo	W	28-20				

SINGLE GAME RECORDS

PASSING YARDS		
PlayerCmp/Att1.Richard Todd28/512.Ryan Fitzpatrick24/34	Yds 377 374	Date 12/27/81 09/15/16
PASSING TOUCHDOWNS		
Player 1t. Three Tied, Most Recently Mark Sanchez	TDs 4	Date 11/27/11
RUSHING YARDS		
PlayerAtt1.Thomas Jones222.Freeman McNeil18	Yds 210 192	Date 10/18/09 09/15/85
RUSHING TOUCHDOWN		
Player 1t. Kevin Long Matt Forté	TDs 3 3	Date 10/08/78 09/15/16
RECEPTIONS		
Player 1. Jamison Crowder 2. Clark Gaines	Rec 14 12	Date 09/08/19 09/14/80
RECEIVING YARDS		
Player 1. Don Maynard 2. George Sauer	Yds 180 170	Date 12/19/65 11/12/67
RECEIVING TOUCHDOWNS		
Player 1. Wesley Walker 2t. 12 Tied, Most Recently	TDs 3	Date 09/23/84
Stephen Hill	2	09/09/12
MOST FIELD GOALS		
Player 1. Jim Turner 2t. Four Tied, Most Recently	FGs 6/8	Date 11/03/68
Jay Feely	4/4	12/03/09

LONGEST PLAYS

PA	PASSING PLAY							
	Player	Yds	Date					
1.	Ken O'Brien to Wesley Walker	96t	12/08/85					
2t.	Ken O'Brien to Wesley Walker	71t	09/07/86					
	Vinny Testaverde to Dedric Ward	71t	12/19/98					
RU	ISHING PLAY							
	Player	Yds	Date					
1.	Thomas Jones	71t	10/18/09					
2t.	Freeman McNeil	69	09/15/85					
	Chris Ivory	69	11/17/13					

THE LAST TIME

300-YARD PASSER			
By JETS: By OPP:	Player Ryan Fitzpatrick Josh Allen	Date 09/15/16 09/13/20	374 (1 TD)
100+ QUARTERBACK R	ATING		
By JETS: By OPP:	Player Josh McCown Josh Allen	Date 11/02/17 09/13/20	106.3 (1 TD)
100-YARD RUSHER			
By JETS: By OPP:	Player Matt Forté Josh Allen	Date 09/15/16 12/09/18	100 (3 TDs)
100-YARD RECEIVER			
By JETS: By OPP:	Player Jamison Crowder Duke Williams	Date 09/13/20 12/29/19	115
MULTI-TOUCHDOWN P	ERFORMANCE		
By JETS: By OPP:	Player Matt Forté LeSean McCoy	Date 11/02/17 11/11/18	2 TDs (Rush)
SPECIAL TEAMS RETU	RN TOUCHDOWN		
By JETS: By OPP:	Player Jeremy Kerley Manny Lawson	Date 09/09/12 11/24/14 Block	Type PR (68 Yds.) ked Punt Ret. (0 Yds.)



PROBABLE STARTERS

OFFENSE WR 19 BRESHAD PERRIMAN

6th Season

First Jets season after signing as an UFA (TB) this offseason • Returned at MIA (10/18) after missing the previous three games • Has averaged 15.9 yards per catch since entering the league (2016), the eight best among active players.

LT 77 MEKHI BECTON

Rookie

5th Season

5th Season

6th Season

5th Season

3rd Season

2nd Season

6th Season

Selected in the First Round (11th overall) • Missed last two games • Became the first rookie offensive lineman to start for the Jets on Kickoff Weekend since D. Ferguson and N. Mangold (2006).

LG 7 ALEX LEWIS

Second Jets season after re-signing during the offseason • Has started every game this season at left guard.

C **E** CONNOR McGOVERN

First Jets season after signing as an UFA (DEN) this offseason • Has started every game this season at center.

RG 62 GREG VAN ROTEN

First Jets season after signing as an UFA (CAR) this offseason \bullet Has started every game this season at right guard, playing 100% of the snaps.

RT **76** GEORGE FANT

Team captain in his first Jets season after signing as an UFA (SEA) this offseason • Has started games at right tackle and left tackle this season.

TE **39** CHRIS HERNDON

Third Jets season • Has totaled 98 yards on 13 receptions • Recorded 502 receiving yards as a rookie (2018), a top 10 total for the Jets and the second most by a rookie TE in franchise history.

WR | **G** JEFF SMITH

Second Jets season after joining the team as an undrafted free agent (2019) • Returned from IR after missing the first three games and recorded single-game bests with seven receptions and 81 yards vs. DEN (10/1).

WR **12** JAMISON CROWDER

Second Jets season • Missed two games with injury but registered seven+ receptions in all 4 games he played this season and in five straight games as a Jet, establishing a franchise record • Among the leaders in receptions per game in the AFC since joining the Jets (2019).

QB 4 SAM DARNOLD

3rd Season

Team captain in his third Jets season • Missed the last two weeks with injury • Has completed 117 consecutive home passes without an interception, the 6th longest active streak in the league • Recorded a 46-yard touchdown run vs. DEN (10/1), the fourth-longest TD run by a QB in the last five seasons.

RB 2 FRANK GORE

16th Season

First Jets season after signing as an UFA (BUF) this offseason • Ranks third on the NFL's all-time rushing list with 15,597 yards, moving into third for the most games played by a running back (now 232 for his career) with his start on Kickoff Weekend at BUF (9/13).

WR 1 BRAXTON BERRIOS



Second Jets season • Second on the team in receiving yards (141) and tied for first on the team in touchdowns (two) • Primary punt returner who ranks second in the league with an 11.3 punt return average since joining the Jets in 2019.

T 75 CHUMA EDOGA

2nd Season

Second Jets season after being drafted in the third round of the 2019 NFL Draft • Started in 12 career games at both left and right tackle, including four games this season.

QB 5 JOE FLACCO

1	31		C				
	-51	488	5	66	5	•] •	I

First Jets season after signing as a free agent this offseason • Started in Week Five and Six for an injured Sam Darnold • Owns one Super Bowl victory and was awarded Super Bowl XLVII MVP and has amassed 40,464 passing yards and 219 passing touchdowns over his 13-year career.

TE **84** RYAN GRIFFIN



Rookie

2nd Season

Second Jets season after signing an extension during the 2019 season • Became one of just eight tight ends in team history with five+ touchdown receptions last season (2019).

RB 22 LA'MICAL PERINE

Selected in the fourth round • Has totaled 83 yards on 22 carries.

SPECIALISTS

K SAM FICKEN

Second Jets season • Connected on nine consecutive field goals to start the season, one of just three kickers in franchise history to do so.

P 7 BRADEN MANN

Rookie

Selected in the Sixth Round • Logged a 58-yard punt on the first play of his career at BUF (9/13), the longest punt by a Jet in their first career game since 2000 (according to Radar360) and the ninth longest punt in league (since 2000) among players in their first career game • Established an NCAA record with a 51.0 punting average during his

junior season and earned the Ray Guy Award as the nation's top punter.

LS 42 THOMAS HENNESSY

4th Season

Fourth Jets season • Has snapped in every game (54) since being acquired in a trade during the 2017 preseason.

PROBABLE STARTERS



DEEENSE

95 QUINNEN WILLIAMS

Second Jets season • Recorded his first multi-sack performance after registering 2.0 sacks vs. SF (9/20), only the sixth Jets defensive lineman with a 2.0+ sack contest in their first 16 career games.

94 FOLORUNSO FATUKASI וח

Brd	Season

2nd Season

Third Jets season • Helped the run defense finish second in the league last season (2019), and finished third on the team with 12 tackles for loss (according to coaches' stats).

96 HENRY ANDERSON DL



Third Jets season • In his three seasons with the Jets (2018-20), has registered 8.0 sacks and eight passes defensed • Has blocked three kicks in his career, including two in 2018, his first season with the Jets.

LB **4** JORDAN JENKINS

5th Season Fifth Jets season after re-signing during the offseason • Recorded his

first sack in 2020 vs. SF (9/20) after he led the team in sacks (8.0) last year (2019) for the second consecutive season • Since entering the league (2016), has recorded six forced fumbles and five fumble recoveries.

LB 54 AVERY WILLIAMSON

7th Season

6th Season

Third Jets season • Registered an interception vs. ARZ (10/11) returning the ball 21 yards • One of just 10 players in the league with 500+ tackles and 10.0+ sacks since 2014 (according to Radar360).

LB **45** NEVILLE HEWITT

Third Jets season after re-signing in the offseason • Leads the team with 44 total tackles • One of seven players in the league with 3.0 sacks and two interceptions last season (2019) after starting every game he played, a single season best 12.

LB **S** TARELL BASHAM



Third Jets season • Produced single season highs in tackles (36) and passes defensed (nine) last season (2019), including a sack, fumble recovery, an interception and a blocked punt over the last three weeks, the only Jet since 1991 to record all four in the same season.

35 PIERRE DESIR CB

7th Season

First Jets season after signing as a FA this offseason • Tied for second in the league in interceptions (three) after recording two vs. DEN (10/1), including his first career touchdown (35 yards) • Tied for second in the league with six interceptions since the start of the 2019 season.

BLESS AUSTIN CB

2nd Season

Second Jets season • Registered a single game high eight tackles and a forced fumble at BUF (9/13) • Returned last week after missing Week Five.

20 MARCUS MAYE S



Team captain in his fourth Jets season • On Kickoff Weekend at BUF (9/13), registered single game bests in tackles (10), sacks (2.0) and passes defensed (two) while also forcing a fumble • Of his five career interceptions, three have come in the red zone, tied for the most in the league since 2017.

BRADLEY McDOUGALD S



First Jets season after being acquired in a trade (SEA) • Registered eight tackles, a pass defensed and fumble recovery in his first game as a Jet at BUF (9/13) • Since 2018, has registered five interceptions and 17 passes defensed • His 42 passes defensed since 2014 rank fifth among NFL safeties.

KEY BESERVES LB 53 BLAKE CASHMAN



5th Season

Second Jets season • Returned from injured reserve last week at MIA (10/18).

S 4 MATTHIAS FARLEY

Team captain in his second Jets season • Registered 24 career special teams tackles • Has produced three interceptions and 11 passes defensed in his career.

DL **S** KYLE PHILLIPS



Second Jets season • Undrafted rookie free agent (2019) who finished first in tackles for loss with 18 last season (according to coaching stats) as part of a defense that finished second in rushing average allowed in 2019.

CB 34 BRIAN POOLE



Second Jets season after re-signing during the offseason • One of just eight cornerbacks with both a sack and an interception this season • Has recorded interceptions in two of the last three weeks • One of six defensive backs with 25+ passes defensed, 15+ guarterback hits and 15+ tackles for loss (according to Radar360) since entering the league as an undrafted free agent in 2016.

BY THE NUMBERS



2020 NEW YORK JETS GAME INFORMATION

10



CHRISTOPHER JOHNSON

CHRISTOPHER WOLD JOHNSON, an owner of the New York Jets since 2000, enters his fourth season as chairman & CEO. A fourth-generation member of the founding family of Johnson & Johnson, he has overseen pivotal changes within the organization, key additions both on and off the field, and an update to the club's brand and uniform for the first time in 20 years.

A KE FLIGHT

Last season, Johnson oversaw the hiring of Head Coach Adam Gase and General Manager Joe Douglas as well as the appointment of Hymie Elhai as team president. With the three in place, Johnson established a foundation based on his vision of a winning culture throughout the franchise, showing his commitment to building a durable, successful and united organization.

Before a 6-2 finish to the 2019 season, the unity of the team throughout their tough start resonated with Johnson. "The thing that's so encouraging is that there has never been a moment when somebody casts blame on somebody else," Johnson said in November of 2019. "I think that speaks very highly of the character of this team."

Since Week 10 of 2019, Gase has overseen on-field improvements on both sides of the ball as the Jets improved in almost every major offensive and defensive category. Douglas, hired in June of 2019, added 10 new players prior to the start of last season and has begun to overhaul a roster that currently has over 55 new players from the one he inherited.

Throughout his tenure as chairman & CEO, Johnson has developed a strong bond with his players, working closely with them to advance programs and initiatives important to them. Following the death of George Floyd, Johnson joined the team's virtual team meeting, addressing the group and discussing how they all – Johnson, coaches, executives and players – could use their powerful platform to impact positive change. A message that resonated with players like C.J. Mosley. "That meant a lot to me and I'm sure to everybody else for him to talk to us," said Mosley of Johnson addressing the team. "He pretty much let us know that anything we needed, he was there to help. He gave out his personal information and he said any guy who wants to call, get together to work something out, he would help."

experience

In a statement, Johnson's Jets expressed, "We will not waste this opportunity to create programs and partnerships of which we, along with the community, can look back on years from now and be proud."

In December of 2018, Johnson donated to five non-profit social justice organizations that aim to combat social inequality and reduce barriers to opportunity. Additionally, he matched donations by Jets players and coaches for charities focused on education, community/police relations, criminal justice reform, as well as other initiatives, including reducing poverty, racial equality and workforce development.

In 2017, Johnson regularly met with the team's leadership council to discuss social justice matters and serve as a resource. Moreover, he accompanied players to the Bronx public defender's office to learn about challenges facing the criminal justice system. In February 2018, he joined the players in sending a letter to New York Governor Andrew Cuomo advocating for bail reform.

As part of the response to the COVID-19 pandemic, Johnson, his family, and the Jets donated \$3 million to support those in need in the New York and New Jersey areas. In March of 2020, they pledged \$1 million to support the United Way of New York City's COVID-19 Community Fund, the United Way of Northern New Jersey's ALICE Recovery Fund and the United Way of Long Island's United Together: A Response Fund for COVID-19. A month later, they donated \$2 million to organizations focused primarily on food insecurity, first responders and regional relief.

CHRISTOPHER JOHNSON



"No region in the country has been affected by COVID-19 more than ours and because of that, our resolve has only grown," Johnson said of the donations. "We would like to extend our support to these organizations who battle daily against an unprecedented challenge. At no time has being a good teammate ever mattered more."

In April of 2019, the organization unveiled three new uniforms, along with a refreshed logo, the first changes to both in over 20 years. "Our goal was to create a modern and innovative look for the future of our franchise," said Johnson. "We believe these uniforms will appeal to fans of all ages and the design is one that both fans and players would be extremely proud to wear. I am extremely excited to usher in the next generation of the New York Jets." In addition to the uniforms and logo, the team also added noticeable changes to the Atlantic Health Jets Training Center to reflect the re-brand and modified fan elements at MetLife Stadium for the 2019 season.

While engaged in all aspects of the organization, Johnson places an emphasis on the team's year-round commitment to the community, primarily through the New York Jets Foundation. The Foundation funds programs that look to positively influence the lives of young men and women in the tri-state area through the promotion of fitness, youth football support and the prevention of bullying, particularly in disadvantaged communities. Among the charities supported by the Foundation is the club's trail-blazing anti-bullying program, Jets Tackle Bullying. The program aims to tackle all forms of bullying by raising awareness, providing tools for educators and preventing bullying for kids and teens.

A dedicated proponent of autism research and awareness, Johnson works closely with the Johnson Center for Child Health & Development. The center, named for his mother, the late Betty Wold Johnson, aims to advance the understanding of childhood development through clinical care, research and education, as well as raise awareness on Autism Spectrum Disorder and identify medical research to unlock better treatments for children and young adults affected by this condition.

Johnson is also active in various educational endeavors and local philanthropy, supporting a range of initiatives, including charter school construction, as well as encouraging public discourse and exchange of ideas through debating societies.





JOE DOUGLAS begins his second season as general manager of the New York Jets after being named to the position in June of 2019. Now in his 21st season working in the league, Douglas continues to build a roster that includes over 55 new players from the one he in-

"A general manager must be more than just a talent evaluator. He must be able to build and sustain a winning culture," Chairman & CEO Christopher Johnson said after announcing Douglas' hire. "That includes a commitment to collaboration and earning the trust of his collogues."

After engaging with the entire organization, Douglas set expectations for his personnel staff, but has also joined with President Hymie Elhai and Head Coach Adam Gase to build the foundation Johnson envisioned in hiring the three.

"You better know what you're looking for and know what you're looking at."

That was advice Douglas recalled from his mentor Ozzie Newsome and he knew what he was looking for from the beginning, making his priorities known the day he was hired.

"This is a game of wills and we are going to try to build a team that can impose their will on other teams and to do that you have to be strong up front," Douglas said when introduced as the team's GM, a point he echoed at the end of the 2019 season. "The line of scrimmage is always going to be a priority here and so it's definitely going to be something that we're going to look to improve every year."

Since becoming GM, Douglas has added over 14 offensive linemen, including free agents George Fant, Connor McGovern and Greg Van Roten, as well as Alex Lewis, a trade acquisition during 2019 training camp and 2020 draft picks Mekhi Becton (first round) and Cameron Clark (fourth round).

The offensive line overhaul was just an element of his first free agency for the Jets. Douglas took a strategic and disciplined approach to filling the team's holes, adding to the depth with players that could not only come in and contribute immediately, but would also fit the team's culture. In addition to the offensive linemen acquired, he brought a

pair of veterans with a combined 27 years of NFL experience, reaching

into his past with Super Bowl XLVII MVP Joe Flacco, while also adding the NFL's third all-time leading rusher, Frank Gore.

Douglas also signed cornerback Pierre Desir, linebacker Patrick Onwuasor and wide receiver Breshad Perriman, while retaining key contributors on every level of the defense: linebacker Jordan Jenkins, cornerback Brian Poole and team captain and leader, defensive lineman Steve McLendon, who was extended during the 2019 season.

"It was important for us to bring in those quality players that have the right level of toughness, intelligence, versatility," Douglas said in his recap of the team's free agency decisions. "And then, bring them in on fair market deals."

Despite the added wrinkle that his first draft as general manager was also the NFL's first ever virtual draft as a result of COVID-19 global pandemic, Douglas showed no signs of being a rookie, while drafting from his home. He turned his seven draft picks in 2020, Leonard Williams' expiring contract and a sixth-round pick the team previously acquired into 13 players, including 12 currently on the 2020 roster.

As a result of Douglas' movement in the draft, nine draft picks joined the Jets in 2020 - Becton, wide receiver Denzel Mims, safety Ashtyn Davis, defensive lineman Jabari Zuniga, running back La'Mical Perine, quarterback James Morgan, Clark, cornerback Bryce Hall and punter Braden Mann. Of the nine, five were team captains in college, yet another illustration of Douglas' commitment to character and culture.

Additionally, Douglas added four veteran players with his draft capital, including Lewis, cornerback Nate Hairston and wide receiver Demaryius Thomas during 2019 and defensive back Quincy Wilson during the draft.

While Douglas' first season with the Jets did not end with the desired result, the roster showed resiliency as several players took on unexpected roles for a team that saw just two players start 16 games. The 2019 Jets were forced to use 73 players, including 15 different offensive starting lineups and 14 different defensive starting lineup combinations. Despite the injuries, Douglas buoyed a roster that finished 6-2 over the final eight weeks by acquiring players, in every available avenue possible, throughout the year.

herited.

JOE DOUGLAS



In adding three 10+ game starters after June, Douglas was true to his word that the search for players never stops. He added tight end Ryan Griffin as a free agent signing the day before training camp, Lewis in a 2019 training camp trade and Thomas in a Week Two trade with New England, the first such trade between the two franchises in over 25 years.

Lewis, who was re-signed in the 2020 offseason, went on to start 12 games in his first season with the Jets, as part of an offensive line that allowed the 10th fewest sacks in the league over the last eight games. Griffin, who earned a contract extension during the 2019 season, stabilized the tight end position after expected starter Chris Herndon was limited to just one game. Griffin caught five touchdown passes, tied for third in the conference and one of just eight tight ends in franchise history with at least five TD catches. Thomas became the team's third receiver, catching 36 passes for 433 yards while also providing valuable veteran leadership.

Douglas also brought in a number of other key contributors for the 2019 Jets, claiming wide receiver/punt returner Braxton Berrios – who saw action in all 16 games and ranked second in the league in punt return average - following roster reductions. He added Vyncint Smith from the Texans practice squad as the second-year wide receiver would make contributions receiving, running and returning in 13 games as a Jets. Safety Matthias Farley, a free agent signing prior to the start of the season, was a key contributor on special teams, while Hairston, a trade prior to the first game, started six games at cornerback.

Perhaps Douglas' biggest move during his first season with the Jets was the trade of Leonard Williams. Moved to the Giants at the trade deadline, the Jets received a third-round pick in the 2020 NFL Draft and ultimately a fifth-round choice in 2021.

"To Jets nation, you are getting a general manager that is a relentless worker, someone that understands a winning culture, someone that is going to strive to put a product on the field each Sunday that competes for greatness and that I hope will make you proud."

-Joe Douglas

Throughout his time in the league, Douglas has put in the work and paid his dues, working as both a pro and college scout in Baltimore, Chicago and Philadelphia, and helping shape three different Super Bowl championship rosters. Before joining the Jets, he spent the previous three seasons as the vice president of player personnel with the Eagles. In Philadelphia, he was a key component in acquiring many of the players that helped win Super Bowl LII, including the game's MVP, quarterback Nick Foles.

Using every avenue to help improve the team, Douglas was part of a front office that acquired the players who scored all but two of the team's postseason touchdowns, including four of the five scores in the Super Bowl. A trio of 2017 unrestricted free agent signings - LeGarrette Blount, Foles and Alshon Jeffery – as well as a pair of street free agents – Patrick Robinson and Torrey Smith – all contributed scores on the team's title run. The Eagles' leading receiver in the Super Bowl, running back Corey Clement, was signed as an undrafted free agent, while the team's leading rusher in the game, running back Jay Ajayi, joined the club as a midseason trade.

Prior to joining the Eagles, Douglas spent a season as the director of college scouting for Chicago (2015), first working with Gase, the then offensive coordinator for the Bears.

Entering the NFL as a player personnel assistant (2000) the year Baltimore won Super Bowl XXXV, Douglas ascended within the Ravens organization, holding various posts in the organization's scouting department, serving as a national scout (2012-15), Southeast area scout (2009-11), East Coast area scout (2008) and Northeast area scout (2003-07), helping add a number of prominent players via the draft, including the Super Bowl XLVII MVP, Flacco, as well as a number of Pro Bowl players – Ben Grubbs, C.J. Mosley, Justin Tucker and Marshal Yanda.

An All-Atlantic 10 selection, Douglas started 45 consecutive games at tackle for the University of Richmond. Following his collegiate playing career, he transitioned into a volunteer assistant coach role with the Spiders in 1999.

As an offensive and defensive lineman at Lee-Davis (VA) HS, Douglas was recognized as a two-time all-state honoree.

He and his wife, Shannon, have two daughters, Addison and Leighton, and a son, Thomas.

FLIGHT PATH

New York Jets	2019-Present
General Manager	
Philadelphia Eagles	2016-18
Vice President of Player Personnel	
Chicago Bears	2015
Director of College Scouting	
Baltimore Ravens	2000-14
	2009-11
	2008
	2003-07
Player Personnel Assistant	2000-02
University of Richmond	1999
Volunteer Assistant Coach	1999

PLAYING CAREER

University of Richmond (Tackle)

1995-98



HYMIE ELHAI begins his second season as the president of the New York Jets after his appointment by Chairman & CEO Christopher Johnson in 2019. Now in his 21st year with the organization, Elhai has ascended to his role as a result of hard work, dedication and a commitment to the New York Jets.

Overseeing all team business operations, Elhai brings his balance and perspective to those various departments, including Communications, Community Relations, Corporate & Premium Partnerships, Events & Game Operations, Facilities, Finance, Information Technology, Legal & Human Resources, Marketing, Security and Ticketing.

"For over 20 years Hymie has developed a deep level of respect from both sides of the building," said Johnson. Specifically, I witnessed first-hand, his leadership, communication and organizational acumen."

To that end, a key element of Elhai's role is working closely with General Manager Joe Douglas and Head Coach Adam Gase to integrate football and business operations, providing support and guidance to help both navigate their responsibilities. The relationship between the three form the foundation of Johnson's vision for a unified franchise, one positioning itself for long term success.

During the COVID-19 outbreak, Elhai and his staff have worked closely with New Jersey Governor Phil Murphy's office and the NFL to develop the proper protocols for the Jets. His communication with staff helped manage the unprecedented uncertainty of a global pandemic. Beginning his Jets career in 2000 as an intern, Elhai previously served as the club's senior vice president, business affairs and general counsel where he was responsible for all legal aspects of the team, including sponsorship, licensing, event, digital media, production and broadcasting agreements, and all employment related matters. Additionally, Elhai provided counsel and guidance to football administration on all planning initiatives prior to his current role.

Born in Queens, NY, Elhai grew up a Jets fan, attending games at Shea Stadium. Those roots run deep in Elhai who is driven to bring success to the Jets, not just for the organization, but for the fans.

"I have a deep appreciation and respect for this franchise and for what it means to our fans," Elhai stated after his appointment.

A Sports Business Journal Forty Under 40 honoree, Elhai is a graduate of Rutgers Law School and The Johns Hopkins University, where he played football and baseball. Elhai resides in Hoboken, NJ.

ADAM GASE

EXPERIENCE

Coming over the season's final 10 weeks. On opening drives

ADAM GASE begins his second season as the head coach of the New York Jets after posting a 6-2 record over the final eight games, tied for the third most wins in the league over that span. Overall, he led the team to a 7-9 record, a three-win improvement from 2018.

Under Gase, starting quarterbacks have registered a 100+ passer rating 41 times, a number that would tie him for 10th among all NFL franchises since 2013. Additionally, six different quarterbacks (Sam Darnold, Peyton Manning, Jay Cutler, Ryan Tannehill, Matt Moore and Brock Osweiler) have produced a 100+ passer rating performance.

Beginning with his first season in Denver (2009), Gase has coached 17 different players to the Pro Bowl – a list includes 12 offensive players, with multiple players at offensive line, wide receiver and running back.

In his first season as the Jets head coach, Gase led a roster that used the third-most players in the league as a result of injury. Despite the consistent roster change, he oversaw improvements in almost every major category – offensively and defensively – over the season's final eight weeks. In that span (Weeks Nine-17), the offense increased their third-down efficiency by a league-best 15%, allowing just 15 sacks (ninth best), a 22-sack improvement from the first eight weeks. Additionally, the Jets committed just eight turnovers in the last eight games, the 10th fewest in the league.

One of his main charges, quarterback Sam Darnold, improved in every category, as the second-year pro posted highs in completion percentage, yards per attempt, touchdown percentage, while decreasing his interception percentage and recording the league's 10th best passer rating in compiling a 6-2 record to close the second half.

On opening drives, the Jets offense was one of the most proficient in the league, as Gase's script helped the team score 40 points in 2019, tied for ninth in the league, with all 40 points coming over the season's final 10 weeks. On opening drives, Darnold finished top five in the league in completion percentage, yards per game, touchdowns, sacks taken and passer rating, while wide receiver Jamison Crowder tied for the league lead in receptions on opening drives.

Prior to his appointment as Jets head coach, Gase brought 16 seasons of experience as a coach in the NFL, the last six calling plays for three different franchises, including record-setting offensive output as the offensive coordinator of the Denver Broncos (2013), his first season calling plays in the NFL. In his last position, Gase spent three seasons (2016-18) as the head coach for the Miami Dolphins, where he compiled a 23-25 record and led the franchise to a postseason berth in his first season.

In his first season under Gase's leadership (2016), quarterback Ryan Tannehill completed 67.1% of his passes for a 7.7 yards per attempt average and a 93.5 passer rating, all then career highs, while also leading the league with a red zone passer rating of 119.7 as the Dolphins broke an eight-year playoff drought. Before his time in South Florida, Gase spent a season as the offensive coordinator with the Chicago Bears (2015), improving the team's rushing yardage ranking from No. 27 the season before to No. 11. Under his tutelage, quarterback Jay Cutler finished the season with the highest passer rating (92.3) of his career, threw seven fewer interceptions than the previous season, and posted a single-season-best 2.3 percent interception rate.

Prior to Chicago, Gase served on the Broncos staff in a variety of roles, including offensive coordinator (2013-14), quarterbacks coach (2011-12) and wide receivers coach (2009-10) as Denver won four AFC West titles, three playoff games and an AFC Championship.

In two seasons as the offensive coordinator, Gase oversaw a record-setting offense that produced over 430 yards per game, including 315.8 yards per game passing and 34 points per game, all the best in the league over that span. In 2013, they

ADAM GASE



set NFL single-season records for most points scored (606) and most passing yards (5,444), while five different players (three wide receivers, a tight end and a running back) all scored 10+ touchdowns.

Additionally, Manning established single-season NFL records in passing yards (5,477) and passing touchdowns (55), earning NFL Most Valuable Player honors for his efforts. In three seasons under Gase (2012-14), Manning posted a 131-to-35 touchdown to interception ratio, completing 67.7% of his passes for a passer rating of 107.8.

In his first season as the team's quarterbacks coach (2011), Gase oversaw quarterbacks Kyle Orton and Tim Tebow, as the latter helped guide the team to a division title and a postseason berth. Under Gase, Tebow ran for 660 yards and six touchdowns, at the time, the ninth-highest rushing total by a quarterback since the merger.

He initially served on Denver's staff as the team's wide receivers coach (2009-10). In those years, he coached a pair of Pro Bowlers, first wide receiver Brandon Marshall (2009), who produced 101 receptions for 1,120 yards and 10 touchdowns, and then wide receiver Brandon Lloyd (2010), who led the league with 1,448 yards on 77 receptions (18.8 average).

Before joining the Broncos staff, Gase spent one season with San Francisco as an offensive assistant under Offensive Coordinator Mike Martz, assisting an offense that saw running back Frank Gore produce over 1,000 yards rushing.


Gase entered the NFL ranks with the Detroit Lions in 2003, serving as scouting/coaching assistant for three seasons under Steve Mariucci before becoming an offensive quality control coach in 2006 and the quarterback's coach in 2007 under Rod Marinelli. In his season as quarterbacks coach, Jon Kitna posted 4,068 passing yards, the second-highest total of his 14-year career, finishing sixth in the league in passing yards.

Gase began his coaching career as a defensive graduate assistant at LSU in 2000. He spent the following two seasons on the recruiting staff for Head Coach Nick Saban, winning a Southeastern Conference championship in 2001 and helping recruit a group of players that won the BCS National Championship in 2003.

Gase attended Michigan State University from 1996-99 earning a bachelor's degree. He and his wife, Jennifer, have a daughter, McKenzie, and two sons, A.J. and Wyatt.

FLIGHT PATH

New York Jets	2019-Present
Miami Dolphins	2016-18
Chicago Bears	2015
Offensive Coordinator	
Denver Broncos	2009-14
Offensive Coordinator	
Quarterbacks	
Wide Receivers	2009-10
San Francisco 49ers	2008
Offensive Assistant	2008
Detroit Lions	2003-07
Quarterbacks	2007
Offensive Quality Control	2006
Scouting/Coaching Assistant	2003-05
Louisiana State University	2000-02
Recruiting Assistant	
Graduate Assistant	2000





FRANK BUSH

Assistant Head Coach Defense/Inside Linebackers

- In his second season with the New York Jets, he returns as the team's assistant head coach defense/linebackers. This season marks his 29th season coaching in the NFL, continuing a career that began as a player in 1985.
- In his first season with the Jets, his group saw just two games combined from presumptive starters C.J. Mosley and Avery Williamson due to injuries. As a result, the unit saw five different starters in 2019, receiving the biggest contributions from James Burgess and Neville Hewitt.
- Hewitt, in his second season with the Jets, started all 12 games that he played and finished third on the team with 78 tackles and as one of just seven players with two+ interceptions and two+ sacks last season after posting career highs in both.

SHAWN JEFFERSON

Assistant Head Coach Offense/Wide Receivers

- In his second season with the New York Jets as the team's assistant head coach/wide receivers. 2020 marks his 16th season as a coach in the league, following a 13-year playing career.
- In his first season with the Jets, oversaw a group led by Robby Anderson and Jamison Crowder, as the pair was one of just seven duos league-wide to each post 50+ receptions, 700+ yards and five+ touchdowns. Anderson averaged 15.0 yards per catch, one of just 20 receivers in the league to do so, while Crowder posted a new single season best in reception (78), leading the team with six touchdown receptions. Additionally, Vyncint Smith, added by the Jets from the HST practice squad in-season, became one of just nine wide receivers in the league with at least three receptions of 20+ yards and at least two runs of 10+ yards.



Special Teams Coordinator

- In his fifth season as the special teams coordinator of the New York Jets. In his four seasons guiding the Jets special teams, he has transformed a unit considered by multiple metrics as one of the bottom third in the league to a top five unit in each of the last two seasons, according to FootballOutsiders.com, which compiles the numbers in five key elements of special teams.
- The Jets have had a different primary player at kick returner, punt returner and kicker, as well as a different leading special teams tackler in each of his four seasons as coordinator. Despite the change, his unit has committed just 61 penalties, tied for the fourth fewest of any team in the league, while also posting top 10 rankings in total touchdowns (five), blocked punts (two), forced fumbles (three), kickoff return average (22.9) and kickoff return average against (21.3). His group is also one of just two in the league with an interception.
- Last season (2019), his group finished fourth in the league in special teams DVOA according to FootballOutsiders.com, their second consecutive season in the top five, despite new primary players at kicker (Sam Ficken), punt returner (Braxton Berrios) and kick returner (Ty Montgomery & Vyncint Smith). Overall, the group ranked in the top five in coverage touchdowns (two), punt return average (11.4), kickoff return average against (19.3) and fumble recoveries (two).



Offensive Coordinator/Quarterbacks

- Returns for his second season with the New York Jets as the team's offensive coordinator/quarterbacks coach, his 15th season as an NFL coach, serving as either an offensive coordinator or quarterbacks coach since 2010.
- Last season (2019), quarterback Sam Darnold improved his numbers from his rookie season, increasing his win total, completion percentage, passing yards, touchdown passes and passer rating, while lowering his interceptions. Darnold finished the final eight games with a 93.3 passer rating, the 10th best in the league among qualified passers in that span. Over the same period, Darnold posted the 11th-highest touchdown percentage and the 10th-lowest interception percentage.
- Additionally, the offense was among the most proficient on opening drives. The Jets offense scored 40 points on their initial possession, tied for the ninth most in the league.
- In compiling a 6-2 record over the final eight games, the offense improved in several key categories, including increasing their scoring by over 10 points per game and ranking top 10 in the league in both sacks allowed (ninth) and giveaways (10th).



- Returns for his second season with the New York Jets, leading the defense as the team's defensive coordinator. Now in his 30th season coaching in the league, he has served as a head coach for three years and a defensive coordinator for 18.
- His defenses have finished in the top 10 in total defense eight times in his 21 seasons as a head coach or defensive coordinator, including finishing seventh overall in his first season leading the Jets defense (2019). His defenses have twice made the Super Bowl, winning Super Bowl XLIV with the Saints, after holding a Colts team that finished seventh in the league in scoring to just 17 points. He also oversaw a defense that held a Rams offense that led the league in scoring and was the third-highest scoring offense in league history at the time to 10 points less than their season average in Super Bowl XXXIV. Additionally, he has helped 16 different defensive players earn trips to the Pro Bowl, 11 of whom made their first trips under him, including Myles Garrett, Aaron Donald and Sean Taylor.
- In addition to the seventh overall finish in total defense in his first season as Jets defensive coordinator (2019), the defense finished second in the league in rushing defense, allowing just 3.34 yards per carry, a franchise record for a 16-game season. The defense held opponents to zero or negative yards an NFL-high 117 times in 2019. He received contributions from every level on defense as 11 different players registered interceptions, the most in the league and the second most in franchise history. Additionally, 16 different players registered at least a half-sack in 2019, the third most in a season in franchise history. Lastly, 10 different defensive players recorded at least five tackles for loss in 2019 (according to Radar360), the most in the league. Of those 10 players with at least five tackles for loss in 2019, seven registered singleseason highs under him, while undrafted rookie free agent Kyle Phillips, the team's leader in tackles for loss (according to coaches' stats), finished in the top 10 among all rookies.
- Contributing to the franchise single-season best 43 nonoffensive points scored by the Jets, his defense scored via interception return (C.J. Mosley, Jamal Adams & Brian Poole), fumble recovery return (Adams) and safety (Poole & James Burgess). Those defensive scores were nothing new, as over his last 10 seasons as a defensive coordinator (2008-11, 14-19), his defenses have provided 35 defensive scores, tied for the seventh most of any team in the league.
- As the team compiled a 6-2 record over their last eight games, the defense ranked in the top six league-wide in scoring defense (18.5), total defense (294.0), third-down defense (33.0%) and red zone touchdown defense (40.9%). The defense also increased their sack total over the final eight weeks.

MACK BROWN

Defensive Assistant

- Returns for his second season with the New York Jets as a defensive assistant working with Frank Bush and the team's inside linebackers. This marks his second season on the defensive side of the ball after previously coaching offense in college and high school.
- In his first season with the Jets, helped linebackers James Burgess and Neville Hewitt finish second and third on the team in total tackles respectively. Additionally, he was part of a defensive staff that ranked second in the league with just 3.34 yards per rush allowed, the lowest 16-game average in franchise history. Over the season's final eight games, the defense ranked in the top 10 league-wide in scoring defense (18.5 allowed), total defense (294.0), third-down defense (33.0%), red zone defense (40.9%) and sacks (22).

Defensive Line

ANDRE CARTER

- Returns for his second season with the New York Jets as the team's defensive line coach. A Pro Bowl 13-year veteran as a player, he enters his fourth season as a coach.
- In his first season with the Jets, oversaw a defensive line that was an integral part of the league's number two ranked run defense. The defense, which held opposing ball carriers to just 3.34 yards a carry, forced 117 opposing carries of zero or negative yards, the most in the league.
- Several defensive linemen saw an increase in their production under him, including 10-year veteran Steve McLendon who posted single-season bests in tackles for loss and quarterback hits (according to Radar360), while Folorunso Fatukasi and Nathan Shepherd, both second-year players, saw increased playtime, with Fatukasi finishing third on the team in tackles for loss and Shepherd finishing top five on the team in both tackles for loss and quarterback hits after his return in Week Nine.
- Additionally, he helped undrafted rookie Kyle Phillips finish first on the team in tackles for loss, while Phillips finished in the top 10 in tackles for loss among all rookies and sixth among rookie d-linemen in total tackles (stats according to Radar360).





JIM BOB COOTER Running Backs

- Returns for his second season with the New York Jets as the team's running backs coach. He has been an offensive coach in the league for the past 11 seasons, including three-anda-half years as an offensive coordinator. He has been part of two staffs that reached the Super Bowl, the Denver Broncos in 2013 and the 2009 Indianapolis Colts.
- In his first season with the Jets, helped free agent signing Le'Veon Bell produce 1,250 yards from scrimmage, one of just six Jets rushers with a 1,200+ scrimmage yards season in the last 20 years. Bell also finished as one of just 10 NFL running backs with 600+ rushing yards and 400+ receiving yards in 2019, while pulling in 66 receptions, one of just seven running backs with 65+ catches in 2019.



JOHN DUNN Tight Ends

- Returns for his second season with the New York Jets as the team's tight ends coach, his fourth season in the NFL.
- In his first season with the Jets, was without presumptive starter Chris Herndon for all but one game, while veteran Ryan Griffin, signed by the team prior to training camp, posted 34 receptions for 320 yards and a single-season best five touchdowns. In addition to tying for third in the AFC with those five scores, Griffin also became the eighth tight end in franchise history with a season of at least five touchdowns.



DEREK FRAZIER

Assistant Offensive Line

- Returns for his second season with the New York Jets as the team's assistant offensive line coach. After a 20-year college coaching career, he begins his second season in the NFL.
- Last season, he and Offensive Line Coach Frank Pollack oversaw a group that was forced to use 11 different starters and nine different line combinations as a result of injury. Despite the consistent change, the offensive line allowed the ninth-fewest sacks in the league over the last eight games, a 22-sack difference from the season's first eight weeks.

JEFF HAMMERSCHMIDT

Assistant Special Teams

- Returns for his fifth season with the New York Jets as the team's assistant special teams coach. Over the last two seasons, he and Special Teams Coordinator Brant Boyer have helped the special teams to a pair of top five rankings according to FootballOutsiders.com, which compiles the numbers in five key elements of special teams.
- Over the last four seasons, the special teams unit has committed just 61 penalties, tied for the fourth fewest of any team in the league, while also posting top 10 rankings in total touchdowns (five), blocked punts (two), forced fumbles (three), kickoff return average (22.9) and kickoff return average against (21.3). The group is also one of just two in the league with an interception.
- Last season, the special teams finished fourth in the league in special teams DVOA according to FootballOutsiders.com, their second consecutive season in the top five, despite new primary players at kicker (Sam Ficken), punt returner (Braxton Berrios) and kick returner (Ty Montgomery & Vyncint Smith). Overall, the group ranked in the top five in coverage touchdowns (two), punt return average (11.4), kickoff return average against (19.3) and fumble recoveries (two).



BO HARDEGREE Offensive Assistant

- Returns for his second season with the New York Jets as an offensive assistant, his seventh season as a coach in the league.
- In his first season with the Jets, he was part of an offensive staff that was among the most proficient on opening drives. The Jets offense scored 40 points on their initial possession, tied for the ninth most in the league. Additionally, over the last eight games, the offense improved in several key categories, including increasing their scoring by over 10 points per game and ranking top 10 in the league in both sacks allowed (ninth) and giveaways (10th).



FRANK POLLACK Offensive Line

- Returns for his second season as the offensive line coach with the New York Jets. After playing the position for eight years in the league, he has been guiding NFL offensive lines for the last 14 seasons, helping to produce All-Pros at center, guard and tackle.
- In his first season with the Jets, the offensive was forced to use 11 different starters and nine different offensive line combinations as a result of injury. The 11 different starting linemen were the second most in the league in 2019, while they had eight different linemen play at least 300 offensive snaps, tied for the most in the league. Despite the consistent change throughout the season, the line allowed the ninth fewest sacks over the season's final eight games, a 22-sack improvement from the first eight weeks.



LEIGH TORRENCE

Assistant Defensive Backs

• Begins his first season with the New York Jets after joining Adam Gase's staff as the assistant defensive backs coach on February 10, 2020. He previously spent four seasons with New Orleans, initially as a Bill Walsh Diversity Coaching Fellow in 2015.



CHIP VAUGHN

Defensive Assistant

• Begins his first season with the New York Jets after joining Adam Gase's staff as a defensive assistant on February 16, 2020. This is his first full-time coaching position in the NFL following five years in college football working with defensive backs at Air Force, Fayetteville State and Winston-Salem State.

JOE VITT

Senior Defensive Assistant/Outside Linebackers

- An NFL coaching veteran for over 40 years, he returns for his second season with the New York Jets as the team's senior defensive assistant/outside linebackers coach. This is the ninth franchise he has worked with in the league after beginning his career in 1979 with the Baltimore Colts.
- In his first season with the Jets, his group saw a career year from both Jordan Jenkins and Tarrell Basham. Jenkins, the fourth-year pro, led the team with a single-season high 8.0 sacks in 2019, becoming one of just eight players in franchise history with consecutive 7.0+ sack seasons. Basham, the third-year pro, saw his most extensive play time in 2019 as he set single-season bests in games played (16), games started (2) and total tackles (36), while registering the first interception, passes defensed (team-leading nine), and fumble recovery of his career. In addition, Basham became one of just the only Jet since 1991 to register a sack, fumble recovery, an interception and blocked punt in the same season, when he accomplished the feat over his final three games.



- Returns for his second season with the New York Jets, and his first as the team's wide receivers coach after being promoted from offensive assistant this season. Initially joining the team during 2019 training camp as part of the NFL Bill Walsh Diversity Coaching Fellowship program, he was hired before the start of last season as an offensive assistant and is now in his third season as a coach in the NFL, following a 14-year Pro Bowl career as a wide receiver.
- In his first season with the Jets, he was part of an offensive staff that saw improvement in several categories over the last eight games, including increasing their scoring by over 10 points per game. Additionally, wide receivers Robby Anderson and Jamison Crowder became only the third duo in the AFC to each register 50+ receptions and 700+ receiving yards.

Offensive Assistant





- Returns for his second season with the New York Jets as an offensive assistant. For Washington, this season marks his eighth season coaching in the NFL, following eight years as a player. As a coach, he has spent time in three other professional leagues, including this iteration of the XFL (prior to the league's start), the AAF and the UFL.
- In his first season with the Jets, he was part of an offensive staff that was among the most proficient on opening drives. The Jets offense scored 40 points on their initial possession, tied for the ninth most in the league. Additionally, over the last eight games, the offense improved in several key categories, including increasing their scoring by over 10 points per game and ranking top 10 in the league in both sacks allowed (ninth) and giveaways (10th).



BLAKE WILLIAMS **Defensive Assistant**

- Returns for his second season with the New York Jets as a defensive assistant working with Andre Carter and the team's defensive line. 2020 marks his 14th year coaching football, including 11 as a coach in the NFL.
- In his first season with the Jets, he helped defensive linemen Kyle Phillips, Steve McLendon and Folorunso Fatukasi each finish in the top three in tackles for loss, as a key part of a defense that forced 117 opposing carries of zero or negative yards, the most in the league. Additionally, the defensive line was a key contributor to a defense that ranked second in the league with just 3.34 yards per rush allowed, the lowest 16game average in franchise history.

DENNARD WILSON

Passing Game Coordinator/Defensive Backs

- Returns for his fourth season with the New York Jets and his second as the team's passing game coordinator/defensive backs.
- Last season, he again oversaw a Pro Bowl season from Jamal Adams as the third-year safety led the team in tackles. quarterback hits, forced fumbles, fumble recoveries and defensive touchdowns. Additionally, safety Marcus Maye returned from injury the previous season and started all 16 games, one of just two defensive players to start every game. Both Adams and Maye finished among the top six in completion percentage allowed among safeties with at least 300 coverage snaps last season (according to Next Gen Stats). Cornerback Brian Poole, signed by the team in the offseason, ranked in the top 20 among all NFL corners with at least 400 coverage in both passer rating and completion percentage allowed, while finishing with the seventh best coverage success rate as the nearest defender (according to Next Gen Stats).
- Additionally, over the last seven weeks of 2019, his group saw increased contributions from cornerbacks Arthur Maulet (six defensive snaps prior to Week 10), Bless Austin (returned from NFI in Week 10) and Maurice Canady (claimed in Week 10). In that stretch, the Jets defense ranked in the top third of the league in completion percentage allowed (59.2%), passing yards per game allowed (227.4) and passer rating allowed (83.1).



SEASON STATISTICS

Won 0 • Lost	t 6									Rushing			No.	Yds	Avg	Long	TD
Date		V	V/L		Sc	ore		(Opponent	F.Gore			75	250	3.3	14	0
9/13/2020			Ĺ		17	-27			ffalo Bills	S.Darnold			14	117	8.4	46t	1
9/20/2020			L		13 -	- 31	9	San Francis	sco 49ers	L.Perine			22	83	3.8	13	0
9/27/2020			L			- 36	a	t Indianap	olis Colts	L.Bell			19	74	3.9	13	0
10/1/2020			L		28 -	- 37		Denver	Broncos	T.Johnson			3	42	14.0	34	0
10/11/2020			L		10	-30		Arizona (Cardinals	J.Flacco			5	20	4.0	9	0
10/18/2020			L		0	-24		at Miami	Dolphins	K.Ballage			3	13	4.3	5	0
										B.Berrios			1	13	13.0	13	0
				Ne	w Yor			Op	ponent	J.Malone			1	12	12.0	12	0
Total First Down	ns					99			136	J.Adams			3	8	2.7	6	1
Rushing						35			34	T.Wesco			1	0	0.0	0	0
Passing						51			82	Team			147	632	4.3	46t	2
Penalty						13			20	Opponents			179	753	4.2	80t	9
3rd Down: Made,	/Att					26/86			29/70	Receiving			No.	Yds	Avg	Long	TD
3rd Down Pct.	/					30.2%			41.4%	J.Crowder			29	383	13.2	69t	
4th Down: Made/	/Att					2/10			3/3	C.Hogan			14	118	8.4	27	0
4th Down Pct.						20.0%			100.0%	C.Herndon			13	98	7.5	18	0
Possession Avg.	•					27:24			32:36	B.Berrios			11	141	12.8	30t	
Total Net Yards						1660			2273	J.Smith			11	112	10.2	21	0
Avg. Per Game						276.7 382			378.8 383	B.Perriman			9	91	10.1	22	0
Total Plays						4.3			303 5.9	K.Ballage			9	67	7.4	21	0
Avg. Per Play Net Yards Rushi	ina					4.3 632			753	F.Gore			6	35	5.8	9	0
Avg. Per Game	ing					105.3			125.5	R.Griffin			5	27	5.4	9	0
Total Rushes						105.3			125.5	J.Malone			4	16	4.0	13	0
Net Yards Passi	na					1028			1520	L.Perine			4	8	2.0	7	0
Avg. Per Game	iig					171.3			253.3	L.Bell			3	39	13.0	30	0
Sacked/Yards Lo	net					18/161			9/50	L.Cager			2	35	17.5	19	0
Gross Yards	550					1189			1570	J.Adams			2	14	7.0	7	0
Attempts/Compl	letions				2	17/123			195/140	T.Wesco			1	5	5.0	5	0
Completion Pct.					-	56.7%			71.8%	Team			123	1189	9.7	69t	
Had Intercepted						5			7	Opponents			140	1570	11.2	48t	11
Punts/Average					:	35/45.6			21/44.0	Interception	S		No.	Yds	Avg	Long	TD
Net Punting Avg	J.					37.2			42.1	P.Desir	-		3	58	19.3	35t	
Penalties/Yards	5					45/445			39/356	B.Poole			2	15	7.5	13	0
Fumbles/Ball Lo	ost					2/1			5/2	A.Williamson			1	21	21.0	21	0
Touchdowns						7			22	M.Maye			1	0	0.0	0	0
Rushing						2			9	Team			7	94	13.4	35t	1
Passing						4			11	Opponents			5	91	18.2	47t	2
Returns		•		•••		1	•		2	Punting	No.	Yds	Avg		ТВ	In L	
Score by Qua	rter	Q		Q2		Q3	Q4	ОТ	Pts	B.Mann	35	1597	45.6		3		i9 0
Team		1		12		20	26	0	75	Team	35	1597	45.6		3		9 0
Opponents		- 4		69		34	37	0	185	Opponents	21	925	44.0	42.1	1	11 5	i9 O
Scoring S.Ficken	TD 0	Ru 0	Pa 0	Rt 0	PAT 6/6	FG 9/9	2pt	Sfty 0	Pts 33	Punt Returns	5	Ret	FC	Yds	Avg	Long	
B.Berrios	-	0	2	0	0/0	0/0	0	0	12	B.Berrios		2	11	20	10.0	11	
J.Crowder	2 2	0	2	0	0/0	0/0	0	0	12	C.Hogan		0	5	0	0.0	0	-
P.Desir	2	0	2	1	0/0	0/0	0	0	6	Team		2	16	20	10.0	11	
	1	1	0	0	0/0	0/0	0	0		Opponents		18	8	234	13.0	41	0
J.Adams	1	1	0	0	0/0	0/0	0	0	6	Kickoff Retu	rns		No.	Yds	Avg	Long	TD
S.Darnold Team	7	2	4	1	6/6	9/9	0	0	6 75	J.Malone			7	140	20.0	40	0
Opponents	22	9	11		21/21		0	1	185	A.Davis			2	43	21.5	27	Ŭ
opponents	22	7		2	21/21	10/13	U	1	100	L.Perine			2	22	11.0	18	Ũ
2-Pt. Convers	sions	: Tear	n 0/1	, Oppo	nents:	0/1				B.Berrios			1	13	13.0	13	0 0
Cocker OWILL				0 1 5		10 70	. 1	о I I I .	1.0	J.Crowder			1	8	8.0	8	Ū
Sacks: Q.Willia							snam I.	u, J.Jenkin	is I.U,	V.Smith			1	7	7.0	7	0
B.Huff 1.0, B.Poc	ole I.U	геап	1: 9.0,	Uppo	nents: 1	8.0				Team			14	233	16.6	40	0
										Opponents			8	181	22.6	31	0
										Field Goals			1-19	20-29	30-39	40-49	50+
										S.Ficken			0/0	3/3	4/4	1/1	1/2
										Team			0/0	3/3	4/4	1/1	1/2
										Onnonents			1/1	2/2	0/2	5/6	2/2

Fumbles Lost: C.Herndon 1 Total: 1

Opponent Fumble Recoveries: B.McDougald 1, J.Willis 1 Total: 2

1/1

2/2

0/2

5/6

Passing	Att	Cmp	Yds	Cmp%	Yds/Att	TD	TD%	Int	Int%	Long	Sack	Lost	Rating
S.Darnold	138	82	792	59.4%	5.7	3	2.2%	4	2.9%	69t	12/	90	70.7
J.Flacco	79	41	397	51.9%	5.0	1	1.3%	1	1.3%	52	5/	55	65.2
J.Smith	0	0	0	0.0%	0.0	0	0.0%	0	0.0%	0	1/	16	0.0
Team	217	123	1189	56.7%	5.5	4	1.8%	5	2.3%	69t	18/	161	68.7
Opponents	195	140	1570	71.8%	8.0	11	5.6%	7	3.6%	48t	9/	50	99.3

Team Opponents

2/2



DEFENSIVE STATISTICS

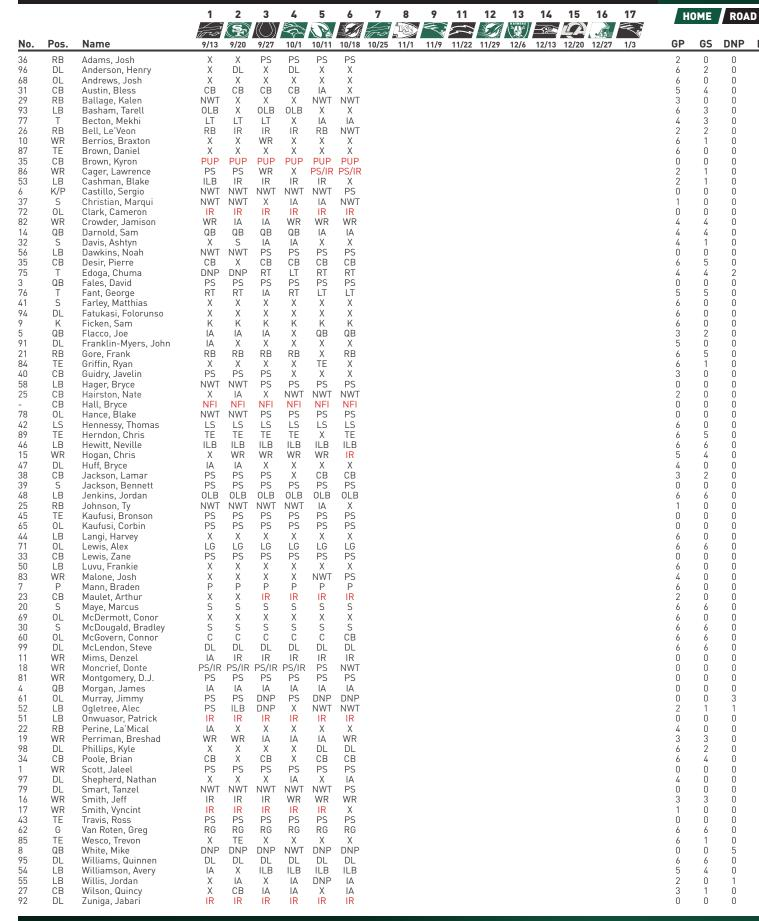
DEFENSIVE STATISTICS

Player	Total	Solo	Asts	TFL	Sacks	Yards	QH	INT	Yards	PD	FF	FR	Yards
Neville Hewitt	44	25	19	1	0.0	0.0	2	0	0	2	0	0	0
Avery Williamson	37	27	10	0	0.0	0.0	0	1	21	3	0	0	0
Pierre Desir	34	26	8	1	0.0	0.0	0	3	58	4	0	0	0
Marcus Maye	34	20	14	3	2.0	6.0	2	1	0	4	1	0	0
Bradley McDougald	33	21	12	0	0.0	0.0	0	0	0	2	0	1	-2
Brian Poole	33	28	5	2	1.0	0.0	1	2	15	6	0	0	0
Quinnen Williams	24	13	11	4	2.0	20.0	2	0	0	1	1	0	0
Bless Austin	21	16	5	1	0.0	0.0	1	0	0	0	1	0	0
Steve McLendon ^{NWT}	14	8	6	0	0.0	0.0	0	0	0	0	0	0	0
Kyle Phillips	11	7	4	3	0.0	0.0	1	0	0	0	0	0	0
Tarell Basham	9	7	2	2	1.0	7.0	6	0	0	1	0	0	0
Lamar Jackson	9	9	0	1	0.0	0.0	0	0	0	1	0	0	0
Jordan Jenkins	9	6	3	1	1.0	5.0	2	0	0	0	0	0	0
Henry Anderson	8	4	4	0	0.0	0.0	0	0	0	0	0	0	0
Folorunso Fatukasi	7	3	4	1	0.0	0.0	0	0	0	1	0	0	0
John Franklin-Myers	7	3	4	1	1.0	11.0	6	0	0	1	0	0	0
Harvey Langi	6	5	1	0	0.0	0.0	0	0	0	1	0	0	0
Nate Hairston NWT	5	4	1	1	0.0	0.0	0	0	0	0	0	0	0
Bryce Huff	4	3	1	2	1.0	1.0	1	0	0	1	0	0	0
Frankie Luvu ^{IR}	4	2	2	0	0.0	0.0	0	0	0	0	0	0	0
Alec Ogletree ^{NWT}	3	3	0	3	0.0	0.0	0	0	0	0	0	0	0
Ashtyn Davis	2	0	2	0	0.0	0.0	0	0	0	0	0	0	0
Matthias Farley	1	1	0	0	0.0	0.0	0	0	0	0	0	0	0
Nathan Shepherd	1	0	1	0	0.0	0.0	1	0	0	0	0	0	0
Quincy Wilson	1	1	0	1	0.0	0.0	0	0	0	0	0	0	0
Jordan Willis	0	0	0	0	0.0	0.0	0	0	0	0	0	1	0
	361	242	119	28	9.0	50.0	25	7	94	28	3	2	-2

SPECIAL	TEAMS	TACK	(LES	ADDITIONAL STATS
Player	Totals	Tackles	Assists	Touchdowns: 1 INT (P. Desir vs. DEN, 10.1)
Matthias Farley	4	4	0	Safety: 0
Ryan Griffin	3	1	2	
Thomas Hennessy	3	2	1	
Neville Hewitt	3	3	0	
Frankie Luvu ^{IR}	3	0	3	
Josh Adams	2	1	1	
Tarell Basham	2	1	1	SPECIAL TEAMS STATS
Daniel Brown	2	2	0	Touchdowns: 0
Blake Cashman	2	1	1	Blocked Punt: 0
Ashtyn Davis	2	2	0	Blocked Field Goal: 0
Javelin Guidry	1	0	1	Blocked FG Return: 0
Nate Hairston ^{NWT}	1	1	0	Blocked Extra Point: 0
Harvey Langi	1	1	0	Forced Fumbles: 0
Braden Mann	1	0	1	Fumble Recoveries: 0
Arthur Maulet ^{IR}	1	1	0	
Bradley McDougald	1	1	0	Key: TFL = Tackles for Loss, QH = Quarterback Hits, INT =
Totals	32	21	11	Interception, FF = Forced Fumbles, FR = Fumble Recovery, PD = Pass Defensed

Reserve/Injured Not With Team

PLAYER PARTICIPATION



IA

Ο

Ο

Ο

Ο

0

Ο

2

Ω

Ō

0

Ο

Ο

0

Ο

Ō

GAME-BY-GAME STARTERS



at NE

1/3

WR Gore ^{Re} Wesco Hogan Hogan Hogan J. Smit	WR Gore ^{RB} Wesco ^{TE} Hogan Hogan Hogan Hogan Fant J. Smith Fant	F ■ Becton Becton Edoga Fant h Fant	LT LG Becton Lewis Becton Lewis Edoga Lewis Fant Lewis h Fant Lewis
	Becton Becton Edoga Fant Fant	Lewis Lewis Lewis s	Lewis McGovern Lewis McGovern Lewis McGovern Lewis McGovern Lewis McGovern

SEASON SUPERLATIVES

SINGLE GAME TEAM HIGH & LOWS **NEW YORK JETS**

YAR

YARDS/FIRST DOWN	IS			
	HIGH	LOW	HIGH	LOW
Total Net Yards	321 vs. DEN (10/1)	254 at BUF (9/13)	496 vs. ARZ (10/11)	302 at MIA (10/18)
Total Plays	74 vs. DEN (10/1)	53 at BUF (9/13)	81 at BUF (9/13)	56 at IND (9/27)
First Downs	21 vs. ARZ (10/11)	13 at MIA (10/18)	31 at BUF (9/13)	17 vs. SF (9/20)
RUSHING				
	HIGH	LOW	HIGH	LOW
Rushing Yards	129 vs. DEN (10/1)	52 at BUF (9/13)	182	98 at BUF (9/13)
Rushing Attempts	29 2X, last at IND (9/27)	15 at BUF (9/13)	32 2X, last vs. DEN (10/1)	25 at MIA (10/18)
Rushing Average	5.38 vs. DEN (10/1)	3.47 at BUF (9/13)	6.28	3.06 at BUF (9/13)
PASSING				
	HIGH	LOW	HIGH	LOW
Net Passing Yards	202 at BUF (9/13)	148 at MIA (10/18)	369 vs. ARZ (10/11)	177 vs. SF (9/20)
Pass Attempts	44 vs. DEN (10/1)	29 at IND (9/27)	46 at BUF (9/13)	25 at IND (9/27)
Pass Completions	25 vs. DEN (10/1)	17 at IND (9/27)	33 at BUF (9/13)	19 2X, last vs. DEN (10/1)
Yards/Attempt	6.1 at BUF (9/13)	4.2 at MIA (10/18)	10.3 vs. ARZ (10/11)	6.8 at BUF (9/13)
Interceptions Thrown	3 at IND (9/27)	0 2X, last vs. DEN (10/1)	3 vs. DEN (10/1)	0 2X, last at IND (9/27)
Sacks Allowed	6 vs. DEN (10/1)	1 vs. SF (9/20)	3 2X, last vs. SF (9/20)	0 2X, last vs. DEN (10/1)
FUMBLES • PENALT	IES			
	HIGH	LOW	HIGH	LOW
Fumbles Lost	1 at BUF (9/13)	0 many times	2 at BUF (9/13)	0 many times
Penalties	11 vs. DEN (10/1)	5 vs. SF (9/20)	10 vs. ARZ (10/11)	4 at IND (9/27)
Penalty Yards	118 vs. DEN (10/1)	30 vs. ARZ (10/11)	94 vs. DEN (10/1)	25 at MIA (10/18)
POINTS • TIME OF PO	DSSESSION			
	HIGH	LOW	HIGH	LOW
Points	28 vs. DEN (10/1)	0 at MIA (10/18)	37 vs. DEN (10/1)	24 at MIA (10/18)
Touchdowns	2 2X, last vs. DEN (10/1)	0 at MIA (10/18)	4 4X, last vs. ARZ (10/11)	3 2X, last at MIA (10/18)
Time of Possession	29:52 at IND (9/27)	31:55 at MIA (10/18)	41:17 at BUF (9/13)	28:05 at MIA (10/18)

SINGLE GAME INDIVIDUAL BESTS **NEW YORK JETS**

RUSHING

Yards Rushing	84	.Sam Darnold vs. DEN (10/1)
Rushing Attempts	21	Frank Gore vs. SF (9/20)
Longest Run	46	.Sam Darnold vs. DEN (10/1)
Longest TD Run	46	.Sam Darnold vs. DEN (10/1)

PASSING

Yards Passing (gross)	230	Sam Darnold vs. DEN (10/1)
Passes Attempted	44	Joe Flacco at MIA (10/18)
Passes Completed	23	Sam Darnold vs. DEN (10/1)
TD Passes	1	many times
Yards Receiving	116	Jamison Crowder vs. ARZ (10/11)
Receptions	8	Jamison Crowder vs. ARZ (10/11)
Longest Reception	69	Jamison Crowder at BUF (9/13)
Longest TD Reception	69	Jamison Crowder at BUF (9/13)

SPECIAL TEAMS • DEFENSE

0 0 0		
Longest Kick Return	40Josh Malone at IN	ID (9/27)
Longest Punt	59Braden Mann vs. ARZ	Z (10/11)
Longest Punt Return	11Braxton Berrios vs. DE	EN (10/1)
Longest Field Goal	54Sam Ficken vs. DE	EN (10/1)
Longest FG Att.	55Sam Ficken at MIA	4 (10/18)
Most Tackles	12 Pierre Desir vs. ARZ	Z (10/11)
QB Sacks	2.0 twice, last Quinnen Williams vs. S	SF (9/20)
Pass Intercepted	2 Pierre Desir vs. DE	N (10/1)

OPPONENTS

23 80	
380	Kyler Murray, vs. ARZ (10/11)
46	Josh Allen, at BUF (9/13)
33	Josh Allen, at BUF (9/13)
3	Ryan Fitzpatrick, at MIA (10/18)
131	DeAndre Hopkins, vs. ARZ (10/11)
8	Stefon Diggs, at BUF (9/13)
48	Jerry Jeudy, vs. DEN (10/1)

31 twice	e, last Chase Edmonds, vs. ARZ (10/11)
59	Mitch Wishnowsky, vs. SF (9/20)
41	Diontae Spencer, vs. DEN (10/1)
54	Brandon McManus, vs. DEN (10/1)
54	Brandon McManus, vs. DEN (10/1)
12	Fred Warner, vs. SF (9/20)
2.5	Bradley Chubb, vs. DEN (10/1)
2	Xavier Rhodes, at IND (9/27)

48 Jerry Jeudy, vs. DEN (10/1)

2020 NEW YORK JETS GAME INFORMATION



OPPONENTS



LAST TIME IT HAPPENED

No Turnovers

	AM	
Won	in Overtime	
JETS: 0PP:	23-20 vs. JAX (41-yd FG by Chandler Catanzaro) 44-38, vs. GB (16-yd TD by Davante Adams)	10/01/17 12/23/18
Won	in Last 2:00 of Regulation	
JETS:	22-21 (Sam Ficken 44-yd FG; 0:03 in 4Q) vs. MIA	12/08/19
OPP:	31-28 (Cody Parkey 39-yd FG; 0:22 in 4Q), at MIA	10/22/17
	Game in Last 2:00	10/00/10
JETS: 0PP:	38-38 (Jason Myers 33-yd FG) vs. GB 20-20 (Jason Myers 22-yd FG), vs. JAX	12/23/18 10/01/17
Shute		10,01,17
JETS:	37-0 vs. CIN	01/03/10
OPP:	24-0, at MIA	10/18/20
Won	by Three-or-Less Points	
JETS:	22-21 vs. MIA	12/08/19
OPP:	17-16, vs. BUF	09/08/19
	by Eight-or-Less Points	10/00/10
JETS: 0PP:	13-6 at BUF 26-18, at MIA	12/29/19 11/03/19
	by 20+ Points	11/03/17
JETS:	34-3 vs. OAK	11/24/19
OPP:	24-0, at MIA	10/18/20
Wona	after Trailing by 20+ Points	
JETS:	40-37 (Trailed 30-7 with 00:12 in 3Q) vs. MIA	10/23/00
OPP:	31-27 (Trailed 21-0 with 5:53 in 2Q), vs. NE	11/10/96
	after Trailing by 10+ Points	
JETS: 0PP:	27-23 (Trailed 14-3 with 11:13 in 2Q) at BUF 17-16 (Trailed 16-0 with 3:52 in 3Q), vs. BUF	12/09/18 09/08/19
	after Trailing in the Fourth Quarter	07/00/17
JETS:	22-21 (Trailed 19-21 with 1:33 in 4Q) vs. MIA	12/08/19
OPP:	37-28 (Trailed 28-27 in 4Q), vs. DEN	10/01/20
Wona	after Trailing at Halftime	
JETS:	27-23 (Trailed 13-17 at Half) at BUF	12/09/18
OPP:	17-16 (Trailed 8-0 at Half), vs. BUF	09/08/19
OF	FENSE	
500+	Total Net Yards (Team)	
JETS:	512 (323 rush, 189 pass) vs. DEN	10/07/18
OPP:	540 (127 rush, 413 pass), vs. GB	12/28/18
	Total Net Yards (Team)	11/0//10
JETS: OPP:	401 (88 rush, 313 pass) vs. OAK 496 (127 rush, 396 pass), vs. ARZ	11/24/19 10/11/20
	Points Scored (Team)	10/11/20
JETS:	56 vs. ARZ	09/28/08
OPP:	52, at MIA	09/03/95
40+ P	oints Scored (Team)	
JETS:	42 vs. IND	10/14/18
OPP:	42, at BLT	12/12/19

JETS:	vs. ARZ	10/11/20
OPP:	at IND Acks Allowed	09/27/20
JETS:	at BUF	12/09/18
OPP:	vs. DEN	10/01/20
PA	SSING	
100+	Passer Rating (Individual)	
JETS: OPP:	Sam Darnold (127.8) vs. OAK Kyler Murray (103.4), vs. ARZ	11/24/19 10/11/20
	Net Passing Yards (Team)	10/11/20
JETS:	473 (69 att) at BLT	12/24/00
OPP:	413 (55), vs. GB	12/23/18
	Net Passing Yards (Team)	11/0//10
JETS: OPP:	313 (29 att) vs. OAK 369 (37), vs. ARZ	11/24/19 10/11/20
400+	Passing Yards (Individual)	
JETS:	Vinny Testaverde (481 yards) at BLT	12/24/00
OPP:	Aaron Rodgers (442), vs. GB	12/23/18
JETS:	Passing Yards (Individual) Sam Darnold (315 yards) vs. OAK	11/24/19
OPP:	Kyler Murray (380), vs. ARZ	10/11/20
	assing Attempts (Individual)	
JETS: 0PP:	Ryan Fitzpatrick (50 att.) at NYG Aaron Rodgers (55), vs. GB	12/06/15 12/23/18
	Passing Attempts (Individual)	12/23/10
JETS:	Sam Darnold (42 att.) vs. DEN	10/01/20
OPP:	Josh Allen (46), at BUF	09/13/20
30+ P JETS:	Pass Completions (Individual) Josh McCown (31 cmp.) vs. NE	10/15/17
OPP:	Josh Allen (33), at BUF	10/15/17 09/13/20
25+ P	ass Completions (Individual)	
JETS:	Sam Darnold (28 cmp.) at CIN	12/01/19
OPP:	Kyler Murray (27), vs. ARZ Touchdown Passes (Individual)	10/11/20
JETS:		09/28/08
OPP:	Dan Marino (6), vs. MIA	09/21/86
		d Franchise Record
	 Touchdown Passes (Individual Brett Favre (6*) vs. ARZ 	.) 09/28/08
OPP:		12/12/19
		d Franchise Record
	+ Touchdown Passes (Individua	
JETS: 0PP:		11/17/19 12/12/19
		12/12/17
	SHING	
300+	Rushing Yards (Team)	10/07/10

2020 NEW YORK JETS GAME INFORMATION

JETS: 323 (38 att.) vs. DEN OPP: 328 (47 att.), at NE 10/07/18

09/18/83

LAST TIME IT HAPPENED



		Consecutive 100-Yard Rec		ecutive 100-Yard Rec.
			JETS:	Jamison Crowder (104 yds)
	Rushing Yards (Team)	/ /		Jamison Crowder (116 yds)
JETS: 0PP:	323 (38 att.) vs. DEN 218 (34 att.), at BLT	10/07/18 12/12/19	OPP:	Tim Patrick (113 yds), vs. DI DeAndre Hopkins (131 yds),
	Rushing Yards (Individual)		Two 1	100-Yard Receivers in
JETS:	Isaiah Crowell (219 yds*) vs. DEN	10/07/18	JETS:	Robby Anderson (107 yds) vs.
OPP:	Thurman Thomas (214 yds), vs. BUF	09/24/90	JEIJ.	Jermaine Kearse (157 yds)
	-	Franchise Record	OPP:	Dede Westbrook (130 yds), at
100+	Rushing Yards (Individual)			Donte Moncrief (109 yds)
JETS:	Isaiah Crowell (219 yds*) vs. DEN	10/07/18	Three	e+ Receiving Touchdov
OPP:	Melvin Gordon (107 yds), vs. DEN	10/01/20	JETS:	Plaxico Burress (3) vs. SD
	*	Franchise Record	OPP:	Michael Crabtree (3), at OAK
Cons	ecutive 100-Yard Rushers (Indivi	dual)	Two+	Receiving Touchdown
JETS:	Chris Ivory (166 yds) at MIA (London)	10/04/15	JETS:	Jamison Crowder (2) at BLT
	Chris Ivory (146 yds) vs. WAS	10/18/15	OPP:	Jordan Reed (2), vs. SF
OPP:	LeSean McCoy (113 yds), vs. BUF	11/11/18	Multi	ple Receivers with Mu
	Sony Michel (133 yds), vs. NE	11/25/18	JETS:	Laveranues Coles (3) vs. ARZ
50+ R	ushing Attempts (Team)			Jerricho Cotchery (2)
JETS:	52 (177 yds) vs. NE	10/20/13	OPP:	Darius Slayton (2), vs. NYG
OPP:	50 (151 yds), vs. NE	12/26/05		Golden Tate (2)
40+ R	ushing Attempts (Team)		Pass	Reception of 70 Yards
JETS:	49 (157 yds) vs. KC	12/03/17	JETS:	Robby Anderson (92t yds) vs.
OPP:	46 (212 yds), vs. BUF	11/11/18	OPP:	Chris Conley (70t), at JAX
30+ R	ushing Attempts (Individual)		Pass	Reception of 40 Yards
JETS:	Matt Forté (30 att.) vs. BLT	10/23/16	JETS:	Jamison Crowder (52 yds) v
OPP:	Clinton Portis (36), vs. WAS	11/04/07	OPP:	Adam Shaheen (43 yds), at N
Three	e+ Rushing Touchdowns (Individu	ial)		
JETS:	Matt Forté (3) at BUF	09/15/16		
OPP:	Sony Michel (3), vs. NE	10/21/19	Shuto	
Two+	Rushing Touchdowns (Individua	U)	JETS:	37-0 vs. CIN
JETS:	Isaiah Crowell (2) at CLV	09/20/18	OPP:	24-0, at MIA
OPP:	Melvin Gordon (2), vs. DEN	10/01/20		e without Allowing an (
Rush	of 70 Yards or More (Individual)		JETS:	13-6 at BUF
JETS:	Isaiah Crowell (77t) vs. DEN	10/07/18	OPP:	24-0, at MIA
	Raheem Mostert (80t), vs. SF		Unde	r 200 Total Yards Allov
OPP:	Raheem Mostert (80t), vs. SF of 40 Yards or More (Individual)	09/20/20	JETS:	168 at MIA
^{OPP:} Rush	of 40 Yards or More (Individual)	09/20/20		
OPP: Rush JETS:	of 40 Yards or More (Individual) Sam Darnold (46t) vs. DEN	09/20/20 10/01/20	JETS: 0PP:	168 at MIA
OPP: Rush JETS: OPP:	of 40 Yards or More (Individual) Sam Darnold (46t) vs. DEN Melvin Gordon (43t), vs. DEN	09/20/20	JETS: 0PP:	168 at MIA 154, vs. NE
OPP: Rush JETS: OPP:	of 40 Yards or More (Individual) Sam Darnold (46t) vs. DEN	09/20/20 10/01/20	JETS: OPP: Unde	168 at MIA 154, vs. NE r 100 Net Passing Yard
OPP: Rush JETS: OPP:	of 40 Yards or More (Individual) Sam Darnold (46t) vs. DEN Melvin Gordon (43t), vs. DEN	09/20/20 10/01/20	JETS: OPP: Unde JETS: OPP:	168 at MIA 154, vs. NE r 100 Net Passing Yaro 56 vs. ARZ
OPP: Rush JETS: OPP:	of 40 Yards or More (Individual) Sam Darnold (46t) vs. DEN Melvin Gordon (43t), vs. DEN	09/20/20 10/01/20	JETS: OPP: Unde JETS: OPP:	168 at MIA 154, vs. NE r 100 Net Passing Yard 56 vs. ARZ 73, vs. NE Dietion Percentage und 48.6% (J. Allen & Z. Jones: 13
OPP: Rush JETS: OPP: ADF 10+ R	of 40 Yards or More (Individual) Sam Darnold (46t) vs. DEN Melvin Gordon (43t), vs. DEN ECENTING Receptions (Individual)	09/20/20 10/01/20 10/01/20	JETS: OPP: Unde JETS: OPP: Comp	168 at MIA 154, vs. NE r 100 Net Passing Yard 56 vs. ARZ 73, vs. NE Dietion Percentage und 48.6% (J. Allen & Z. Jones: 13
OPP: Rush JETS: OPP: (7) (E) (7) (E) (of 40 Yards or More (Individual) Sam Darnold (46t) vs. DEN Melvin Gordon (43t), vs. DEN CEEVING Receptions (Individual) Le'Veon Bell (10 rec.) vs. CLV	09/20/20 10/01/20 10/01/20 09/16/19	JETS: OPP: Unde JETS: OPP: Comp JETS: OPP:	168 at MIA 154, vs. NE r 100 Net Passing Yard 56 vs. ARZ 73, vs. NE Dietion Percentage und
OPP: Rush JETS: OPP: 10+ R JETS: OPP: 200+	of 40 Yards or More (Individual) Sam Darnold (46t) vs. DEN Melvin Gordon (43t), vs. DEN CEEVING Receptions (Individual) Le'Veon Bell (10 rec.) vs. CLV Darius Slayton (10), vs. NYG	09/20/20 10/01/20 10/01/20 09/16/19	JETS: OPP: Unde JETS: OPP: Comp JETS: OPP:	168 at MIA 154, vs. NE r 100 Net Passing Yard 56 vs. ARZ 73, vs. NE Stetion Percentage und 48.6% (J. Allen & Z. Jones: 18 47.7% (J. Flacco: 21/44) at N
OPP: Rush JETS: OPP: (7) (E) (7) (E) (of 40 Yards or More (Individual) Sam Darnold (46t) vs. DEN Melvin Gordon (43t), vs. DEN CEENTING Receptions (Individual) Le'Veon Bell (10 rec.) vs. CLV Darius Slayton (10), vs. NYG Receiving Yards (Individual)	09/20/20 10/01/20 10/01/20 09/16/19 11/10/19	JETS: OPP: Unde JETS: OPP: Comp JETS: OPP: Passe	168 at MIA 154, vs. NE r 100 Net Passing Yard 56 vs. ARZ 73, vs. NE Diletion Percentage und 48.6% (J. Allen & Z. Jones: 18 47.7% (J. Flacco: 21/44) at N er Rating under 50 (Te
OPP: Rush JETS: OPP: 10+ R JETS: OPP: 200+ JETS: OPP:	of 40 Yards or More (Individual) Sam Darnold (46t) vs. DEN Melvin Gordon (43t), vs. DEN CEEVING (Individual) Le'Veon Bell (10 rec.) vs. CLV Darius Slayton (10), vs. NYG Receiving Yards (Individual) Eric Decker (221 yds) at MIA Jordy Nelson (209), at GB	09/20/20 10/01/20 10/01/20 09/16/19 11/10/19 12/28/14	JETS: OPP: JETS: OPP: Comp JETS: OPP: Passo JETS: OPP:	168 at MIA 154, vs. NE r 100 Net Passing Yard 56 vs. ARZ 73, vs. NE Dietion Percentage und 48.6% (J. Allen & Z. Jones: 18 47.7% (J. Flacco: 21/44) at N er Rating under 50 (Te 49.7 (J. Allen & M. Barkley), a
OPP: Rush JETS: OPP: 10+ R JETS: OPP: 200+ JETS: OPP:	of 40 Yards or More (Individual) Sam Darnold (46t) vs. DEN Melvin Gordon (43t), vs. DEN CEENTING Receptions (Individual) Le'Veon Bell (10 rec.) vs. CLV Darius Slayton (10), vs. NYG Receiving Yards (Individual) Eric Decker (221 yds) at MIA	09/20/20 10/01/20 10/01/20 09/16/19 11/10/19 12/28/14	JETS: OPP: JETS: OPP: Comp JETS: OPP: Passo JETS: OPP:	168 at MIA 154, vs. NE r 100 Net Passing Yard 56 vs. ARZ 73, vs. NE eletion Percentage und 48.6% (J. Allen & Z. Jones: 18 47.7% (J. Flacco: 21/44) at N er Rating under 50 (Te 49.7 (J. Allen & M. Barkley), a 47.0 (S. Darnold) at IND

-100 V-. . . Games (Individual)

2020 NEW YORK	JETS GAME	INFORMATION
---------------	------------------	-------------

• • • • • • • • • • • • • • • • • • • •)/01/20)/11/20
OPP: Tim Patrick (113 yds), vs. DEN 10)/01/20)/01/20)/11/20
Two 100-Yard Receivers in Same Game	
JETS: Robby Anderson (107 yds) vs. KC 12 Jermaine Kearse (157 yds)	2/03/17
OPP: Dede Westbrook (130 yds), at JAX 09	9/30/18
Donte Moncrief (109 yds) 09	9/30/18
Three+ Receiving Touchdowns (Individual)	
JETS: Plaxico Burress (3) vs. SD 10	0/23/11
OPP: Michael Crabtree (3), at OAK 09	9/17/17
Two+ Receiving Touchdowns (Individual)	
JETS: Jamison Crowder (2) at BLT 12	2/12/19
OPP: Jordan Reed (2), vs. SF 09	7/20/20
Multiple Receivers with Multiple Receiving T	Ds
JETS: Laveranues Coles (3) vs. ARZ 09 Jerricho Cotchery (2)	9/28/08
OPP: Darius Slayton (2), vs. NYG 1' Golden Tate (2)	1/10/19
Pass Reception of 70 Yards or More	
JETS: Robby Anderson (92t yds) vs. DAL 10	0/13/19
OPP: Chris Conley (70t), at JAX 10	0/27/19
Pass Reception of 40 Yards or More	
)/11/20)/18/20

Shuto	 put	
JETS:	37-0 vs. CIN	01/03/10
OPP:	24-0, at MIA	10/18/20
Game	without Allowing an Offensive TD (1	[eam]
JETS:	13-6 at BUF	12/29/19
OPP:	24-0, at MIA	10/18/20
Unde	r 200 Total Yards Allowed (Team)	
JETS:	168 at MIA	11/04/18
OPP:	154, vs. NE	10/21/19
Unde	r 100 Net Passing Yards Allowed (Te	am)
JETS:	56 vs. ARZ	12/02/12
OPP:	73, vs. NE	10/21/19
Comp	letion Percentage under 50.0% (Tea	m)
JETS:	48.6% (J. Allen & Z. Jones: 18/37), at BUF	12/09/18
OPP:	47.7% (J. Flacco: 21/44) at MIA	10/18/20
Passe	er Rating under 50 (Team)	
JETS:	49.7 (J. Allen & M. Barkley), at BUF	12/29/19
OPP:	47.0 (S. Darnold) at IND	09/27/20
Unde	r 50 Rushing Yards Allowed (Team)	
JETS:	44 (25 att.) at CIN	12/12/19

10/27/19



LAST TIME IT HAPPENED

DEFENSE continued Five+ Takeawavs (Team) JETS: 5 (5 INTs) at DET 09/10/18 OPP: 6 (4 INTs, 2 FRs), vs. NE 10/21/19 Four+ Takeaways (Team) JETS: 4 (2 INTs. 2 FR) vs. BUE 09/08/19 6 (4 INTs, 2 FRs), vs. NE OPP: 10/21/19 Safety (Individual) **JETS** James Burgess Tackle (R. Fitzpatrick -1yd Run) at MIA 11/03/19 OPP: Justin Houston -6yd Sack (Sam Darnold), at IND 09/27/20 Six+ Sacks (Team) JETS: 6.0 at WAS 11/17/19 OPP: 6.0, vs. DEN 10/01/20 Three+ Sacks (Individual) JETS: Jamal Adams (3.0) at WAS 11/17/19 OPP: Carlos Dunlap (3.0), at CIN 12/01/19 Two+ Sacks (Individual) JETS: Quinnen Williams (2.0) vs. SF 09/20/20 Emmanuel Ogbah (2.0), at MIA OPP: 10/18/20 **Three+ Interceptions (Team)** JETS: 3 vs. DEN 10/01/20 OPP: 3, at IND 09/27/20 Two+ Interceptions (Individual) Pierre Desir (2) vs. DEN JETS: 10/01/20 OPP: Xavier Rhodes (2), at IND 09/27/20 INT Returned for a Touchdown (Individual) JETS: Pierre Desir (Brett Rypien) 35 yds vs. DEN 10/01/20 OPP: Xavier Rhodes (Sam Darnold) 44 yds, at IND 09/27/20 T.J. Carrie (Sam Darnold) 47 vds Three+ Fumble Recoveries (Team) JETS: 3 vs. BUF 11/02/17 OPP: 3, at NE 12/30/18 Two+ Forced Fumbles (Individual) JFTS: Jamal Adams (2) vs. NYG 11/10/19 OPP: Orlando Scandrick (2), at PHI 10/06/19 Two+ Fumble Recoveries (Individual) JETS: Darrelle Revis (2) at IND 09/21/15 OPP: Bashaud Breeland (2), vs. WAS 10/18/15 Fumble Rec. Returned for a TD (Individual) **IFTS** Jamal Adams (25 yds) vs. NYG 11/10/19 OPP: Orlando Scandrick (44 yds), at PHI 10/06/19 SPEGIALTEAMS

Blocked Punt (Individual)

Blocked Punt Returned for a TD (Individual)		
OPP:	Walt Aikens (L. Edwards), vs. MIA	12/17/16
JETS:	Tarell Basham (S. Koch) at BLT	12/12/19

JETS:	B.J. Bello (14t yds; S. Koch) at BLT	12/12/19
OPP:	Walt Aikens (11t yds; L. Edwards), vs. MIA	12/17/16

Block	ed Field Goal (Individual)	
JETS:	Henry Anderson (49 yds; S. Hauschka) at BUF	12/09/18
OPP:	Patrick Ricard (49 yds; S. Ficken), at BLT	12/12/19
Block	ed FG Returned for a TD (Individual)	
JETS:	Ray Mickens (72t yds; C. Ford) vs. OAK	09/21/97
OPP:	Mike Haynes (65t yds; P. Leahy), vs. NE	10/05/80
Misse	d FG Returned for a Touchdown (Indiv	/idual)
JETS:	Aaron Glenn (104t yds) at IND (Vanderjagt 63-yard FG attempt)	11/15/98
OPP:	Never	
Block	ed Extra Point (Individual)	
JETS:	Henry Anderson (R. Succop) at TEN	12/02/18
OPP:	Antwan Odom (M. Nugent), at TEN	12/23/07
Misse	d Extra Point (Individual)	
JETS:	Sam Ficken at BLT	12/12/19
OPP:	Justin Tucker, at BLT	12/12/19
Kicko	ff Return for a Touchdown (Individual)
JETS:	Andre Roberts (99t yds) vs. GB	12/23/18
OPP:	Kenyan Drake (96t yds), at MIA	11/06/16
Kicko	ff Return of 40+ Yards	
JETS:	Josh Malone (40 yds) at IND	09/20/20
OPP:	Kenyan Drake (96t yds), at MIA	11/06/16
Punt	Return for a Touchdown (Individual)	
JETS:	Andre Roberts (78 yds) at DET	09/10/18
OPP:	Kaelin Clay (60 yds), vs. CAR	11/26/17
Punt	Return of 20+ Yards (Individual)	
JETS:	Braxton Berrios (20 yds) vs. PIT	12/22/19
OPP:	Jakeem Grant (30 yds), at MIA	10/18/20
Game	-Winning Field Goal (Last 2:00 of 4Q o	r OT)
JETS:	Sam Ficken (44 yds; 0:03 in 4Q) vs. MIA	12/08/19
OPP:	Cody Parkey (39 yd; 0:22 in 4Q), at MIA	10/22/17
Five+	Field Goals Attempted	
JETS:	Sam Ficken (5/5) vs. DEN	10/01/20
OPP:	Jason Sanders (7/7), vs. MIA	12/08/19
Four-	· Field Goals Made	
JETS:	Sam Ficken (5/5) vs. DEN	10/01/20
OPP:	Jason Sanders (7/7), vs. MIA	12/08/19
Succe	ssful Onsides Kick	
JETS:	Chandler Catanzaro (M. Maye recovered), vs. LAC	12/24/17
OPP:	Stephen Hauschka (S. Thomas recovered), vs. BUF	11/02/17
Failed	l Onsides Kick	
JETS:	Sam Ficken (M. Hyde recovered) at BUF	09/13/20

BOLD Happened During the 2020 Season





BUILDING THE JETS

FT SELECTIONS 16 TRADES & CLAIMS **Draft Round** Year Plaver 2016 Jordan Jenkins 3 Marcus Maye 2 2018 Sam Darnold 1 Nathan Shepherd 3 Chris Herndon 4 Folorunso Fatukasi 6b 2019 Quinnen Williams 1 Chuma Edoga 3 Trevon Wesco 4 Blake Cashman 5 **Bless Austin** 6 2020 Mekhi Becton 1 Ashtyn Davis 3a La'Mical Perine 4a James Morgan 4b Braden Mann 6

19

UNDRAFTED FAs

Year	Player
2019	Kyle Phillips
	Jeff Smith
2020	Bryce Huff
	Javelin Guidry
	Lamar Jackson

FREE AGENTS

Year Player **How Acquired** 2018 Neville Hewitt Free Agent Harvey Langi Free Agent Avery Williamson Unrestricted FA • TEN Daniel Brown Unrestricted FA • CHI 2019 Jamison Crowder Unrestricted FA • WAS Matthias Farley Free Agent Sam Ficken Free Agent Ryan Griffin Free Agent Jimmy Murray Free Agent Brian Poole Free Agent **Vyncint Smith** Free Agent • HST PS 2020 Josh Andrews Unrestricted FA • IND Pierre Desir Free Agent Unrestricted FA • SEA George Fant Joe Flacco Free Agent Frank Gore Free Agent Connor McGovern Unrestricted FA • DEN **Breshad Perriman** Unrestricted FA • TB Greg Van Roten Unrestricted FA • CAR

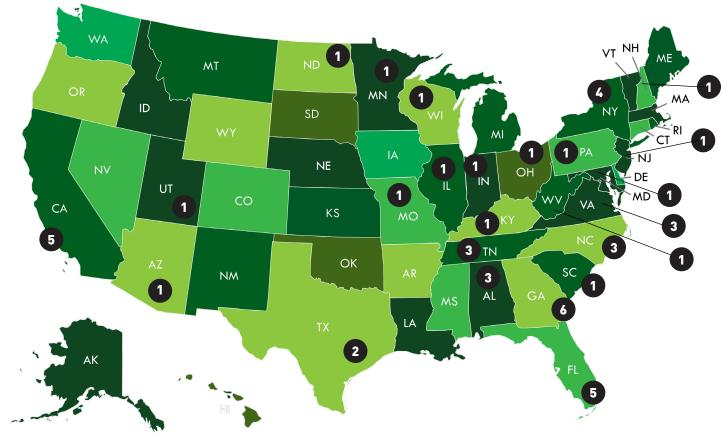
Year 2017	Player	How Acquired Trade • IND
2017	Thomas Hennessey Henry Anderson	Trade • IND
2010	Tarell Basham	Claimed • IND
2019	Braxton Berrios	Claimed • NE
	John Franklin-Myers	Claimed • LAR
	Alex Lewis	Trade • BLT
	Conor McDermott Jordan Willis	Claimed • BUF Claimed • CIN
2020	Bradley McDougald	Trade • SEA
2020	Ty Johnson	Claimed • DET
	Quincy Wilson	Trade • IND
PB	ACTICE SQU/	4 <i>D</i> 16
Player		Acquired
Josh Ada		FA-19
Sergio Ca		FA-20
Noah Dav		FA-20
David Fal		FA-19
Bryce Ha	•	FA-20
Blake Ha		FA-20
Bennett .		W-19 (BLT)
Bronson Corbin K		FA-18 FA-19
Zane Lev		W-20 (ARZ)
Josh Mal		FA-19
D.J. Mon		W-20 (CLV)
Jaleel Sc	•	FA-20
Tanzel Sr		FA-20
Ross Tra	vis	W-19 (IND)
Mike Whi	te	FA-19
RE	SERVE LIST	10
Plaver	Acquired	l ist

Player	Acquired
Kyron Brown	FA-19
Lawrence Cager	UdFA-20
Cameron Clark	D4-20
Bryce Hall	D5-20
Chris Hogan	FA-20
Frankie Luvu	UdFA-18
Arthur Maulet	FA-19
Denzel Mims	D2-20
Patrick Onwuasor	UFA-20 (BLT)
Jabari Zuniga	D3-20

List Reserve/PUP PS Reserve/Injured Reserve/Injured Reserve/Injured Reserve/Injured Reserve/Injured Reserve/Injured Reserve/Injured Reserve/Injured

HOMETOWN BREAKDOWN





GEORGIA

Henry Anderson Chuma Edoga Chris Herndon Neville Hewitt Jordan Jenkins **Breshad Perriman**

CALIFORNIA

Josh Andrews Sam Darnold Ashtyn Davis Javelin Guidry Lamar Jackson

FLORIDA

Frank Gore Marcus Maye Brian Poole Jeff Smith Quincy Wilson

NEW YORK

Bless Austin Folorunso Fatukusi Thomas Hennessy Greg Van Roten

ALABAMA

Brvce Huff Quinnen Williams La'Mical Perine

NORTH CAROLINA **Braxton Berrios** Jamison Crowder Matthias Farley

TENNESSEE Conor McDermott Kyle Phillips Avery Williamson

6

Atlanta

Atlanta

Norcross

Conyers

Hamilton

Los Angeles

Santa Cruz

Murietta

Elk Grove

Coral Gables

Melbourne

Bradenton

St. Petersburg

Ft. Lauderdale

Far Rockaway

Capistrano Beach

Lithonia

5

5

4

3

Queens

Bardonia

Mineola

Mobile

Mobile

Birmingham

VIRGINIA Tarell Basham Mekhi Becton

TEXAS John Franklin-Myers Braden Mann

Daniel Brown

ARIZONA Alex Lewis

KENTUCKY George Fant

ILLINOIS Jimmy Murray

INDIANA Sam Ficken

MARYLAND Ty Johnson

MINNESOTA Blake Cashman

3 MASSOURI Raleigh Jordan Willis Kansas City Monroe NEW HAMPSHIRE Charlotte Ryan Griffin Londonderry

3 NEW JESREY Nashville Joe Flacco Nashville Milan

1

1

1

1

1

Wilmette

Valparaiso

Cumberland

Eden Prairie

Tempe

Bowling Green

NORTH DAKOTA 3 Connor McGovern Rocky Mount

0410 **Highland Springs** Bradley McDougald Windsor

Columbus

1

1

1

1

1

2

Fargo

Audubon

SOUTH CAROLINA 2 Vyncint Smith Greenville Houston

UTAH Harvey Langi West Jordan

Martinsburg

Columbia

WEST VIRGINIA Trevon Wesco

WISCONSIN James Morgan

Green Bay

INTERNATIONAL Pierre Desir Nathan Shepherd

Port-au-Prince, Haiti Ajax, Canada



PERSONNEL MOVES

Dav Pos. Name

,		
14	S	Anthony Cioffi
	ΤE	Daniel Brown
24	WR	Josh Doctson

=???!!??

MARCH

Day Pos. Name

11	SS	Blake Countess	
21	СВ	Darryl Roberts	
	G	Alex Lewis	
	СВ	Brian Poole	
25	FS	Bennett Jackson	

ILB Neville Hewitt

APRIL

Day Pos. Name

2	OLB	James Burgess
	СВ	Pierre Desir
23	MLB	B.J. Bello
	Κ	Sam Ficken
	С	Leo Koloamatangi
	LB	Frankie Luvu
	Т	Mekhi Becton
	QB	David Fales
	LB	Jordan Jenkins
24	WR	Denzel Mims
	DB	Ashtyn Davis
	DE	Jabari Zuniga
25	RB	La'Mical Perine
	QB	James Morgan
	Т	Cameron Clark
	DB	Bryce Hall
	Ρ	Braden Mann
	СВ	Quincy Wilson

Day Pos. Name 5 WR Josh Bellamy

5	VVR	Josh Bellamy
	WR	Quincy Enunwa
	WR	Keon Hatcher
6	WR	Lawrence Cager
	WR	George Campbell
	DB	Shyheim Carter
	DT	Domenique Davis
	RB	Frank Gore
	DB	Javelin Guidry
	Т	Jared Hilbers
	DE	Bryce Huff
	DB	Lamar Jackson
	NT	Sterling Johnson

- NT Sterling Johnson
- CB Arthur Maulet

Transaction

Signed, FA Re-Signed, Contract Ext. Signed, FA

Transaction

Released Released Re-Signed, UFA Re-Signed, UFA Re-Signed, UFA

Transaction

Re-Signed, FA Signed, FA Re-Signed, Exc. Rights Re-Signed, Exc. Rights Re-Signed, Exc. Rights Re-Signed, Exc. Rights Drafted (Round One) Re-Signed, UFA Re-Signed, UFA Drafted (Round Two) Drafted (Round Three) Drafted (Round Three) Drafted (Round Four) Drafted (Round Four) Drafted (Round Four) Drafted (Round Five) Drafted (Round Six) Acquired via Trade (IND)

Transaction

Placed on Reserve/PUP
Placed on Reserve/PUP
Waived
Signed, UdFA
Signed, UdFA
Signed, UdFA
Signed, UdFA
Signed, UFA
Signed, UdFA
Re-Signed, FA

RB	Jalin Moore
СВ	Kyron Brown
QB	Joe Flacco

P lan Berryman

JULY

27

Day Pos. Name

25	S	Bradley McDougald
	S	Jamal Adams
28	С	Leo Koloamatangi
29	RB	Jalin Moore
30	DT	Domenique Davis

AUGUST

Day	Pos.	Name	
3	LB	C.J. Mosley	Placed on Rese
3	G	Brian Winters	
	WR	Quincy Enunwa	
	G	Ben Braden	
	RB	Trenton Cannon	
	DE	Wyatt Ray	
6	WR	Josh Doctson	Placed on Rese
15	LB	Ahmad Gooden	
16	ΤE	Connor Davis	
	S	Anthony Cioffi	
19	WR	Chris Hogan	
	RB	Kenneth Dixon	
22	S	Anthony Cioffi	
	ΤE	Connor Davis	
25	RB	Pete Guerriero	S
	S	Anthony Cioffi	
27	RB	Pete Guerriero	
30	WR	D.J. Montgomery	С
31	WR	Donte Moncrief	
	Κ	Brett Maher	

SEPTEMBER

Dav Pos. Name СВ 1 Zane Lewis 2 RB Pete Guerriero LB B.J. Bello DL Sterling Johnson 3 Pete Guerriero RB 5 RB Josh Adams 0L Josh Andrews TE Daniel Brown LB James Burgess WR Lawrence Cager WR George Campbell S Shyheim Carter WR Jehu Chesson QB David Fales

Placed on Reserve/NFI Placed on Reserve/PUP Signed, FA Waived

Transaction

Acquired via Trade (SEA) Traded (SEA) Placed on Reserve/Opt-Out Retired Waived

Transaction

II ansaction
laced on Reserve/Opt-Out
Released
Released
Waived
Waived
Waived
laced on Reserve/Opt-Out
Waived
Signed, FA
Waived
Signed, FA
Released
Signed, FA
Waived
Signed, UdFA
Waived
Waived
Claimed (CLV)
Signed, FA
Waived

Transaction

Claimed (ARZ) Signed, FA Waived Waived Waived Released Released Waived Waived Waived Waived Waived Released

PERSONNEL MOVES

SEPTENBER continued

Name Da ---5

Day	Pos.	Name	Transaction
5	S	Matthias Farley	Released
	СВ	Javelin Guidry	Waived
	СВ	Bryce Hall	Placed on Reserve/NFI
	СВ	Nate Hairston	Waived
	OL	Jonotthan Harriso	on Released
	OL	Jared Hilbers	Waived
	S	Bennett Jackson	Released
	СВ	Lamar Jackson	Waived
	TE	Bronson Kaufusi	Released
	OL	Corbin Kaufusi	Waived
	OL	Brad Lundblade	Waived
	WR	Donte Moncrief	Released
	WR	D.J. Montgomery	Waived
	OL	James Murray	Waived
	TE	Ross Travis	Released
,	QB	Mike White	Waived
6	RB	Josh Adams	Signed, Practice Squad
	WR QB	Lawrence Cager David Fales	Signed, Practice Squad
	CB	Javelin Guidry	Signed, Practice Squad
	S	Bennett Jackson	Signed, Practice Squad Signed, Practice Squad
	CB	Lamar Jackson	Signed, Practice Squad
	TE	Bronson Kaufusi	Signed, Practice Squad
	OL	Corbin Kaufusi	Signed, Practice Squad
	CB	Zane Lewis	Signed, Practice Squad
	WR	Josh Malone	Signed, Practice Squad
	WR	Donte Moncrief	Signed, Practice Squad
	WR	D.J. Montgomery	Signed, Practice Squad
	OL	Jimmy Murray	Signed, Practice Squad
	ΤE	Ross Travis	Signed, Practice Squad
	QB	Mike White	Signed, Practice Squad
7	OL	Josh Andrews	Signed, FA
	OL	Cameron Clark	Placed on Reserve/Injured
	ΤE	Daniel Brown	Signed, FA
	S	Matthias Farley	Signed, FA
	СВ	Nate Hairston	Signed, FA
	LB	Patrick Onwuasor	·)
	WR	Jeff Smith	Placed on Reserve/Injured
	WR	Vyncint Smith	Placed on Reserve/Injured
	DL	Jabari Zuniga	Placed on Reserve/Injured
8	WR	Josh Bellamy	Released
10	LB	Alec Ogletree	Signed, Practice Squad
	WR	Jaleel Scott	Signed, Practice Squad
10	WR	Donte Moncrief	Placed on Practice Squad/Injured
12	QB	Mike White	Signed from Practice Squad
15	RB RB	Kalen Ballage Le'Veon Bell	Signed, Free Agent
	кв LB	Blake Cashman	Placed on Reserve/Injured
	LB WR	Denzel Mims	Placed on Reserve/Injured
	71 9 9	Denzet MIIIIS	Placed on Reserve/Injured

saction eleased Waived rve/NFI Waived eleased Waived eleased	16 19 22 23	LB LB LB OL WR CB LB S	Paul Worrilow Alec Ogletree Noah Dawkins Bryce Hager Blake Hance Josh Malone Arthur Maulet Paul Worrilow Marqui Christian	Signed, Practice Squad Signed from Practice Squad Signed, Practice Squad Signed, Practice Squad Signed, Practice Squad Signed from Practice Squad Placed on Reserve/Injured Terminated from Practice Squad Signed from CHI Practice Squad
Waived		FI	OB = R	
eleased Waived Waived Waived Waived eleased Waived eleased Waived squad	Day 1 3 5 7 10 13 13 14	QB CB CB WR RB QB WR WR CB WR CB WR CB WR CB WR CB WR CB WR CB UL LB	Name Mike White Nate Hairston Javelin Guidry Jeff Smith Ty Johnson Kallen Ballage Mike White Lawrence Cager Donte Moncrief Le'Veon Bell Jimmy Murray Josh Malone Alec Ogletree Chris Hogan Lamar Jackson Josh Malone Le'Veon Bell Sergio Castillo Donte Moncrief Tanzel Smart Blake Cashman	Transaction Waived Released Signed from Practice Squad Activated from Injured Reserve Claimed (DET) Released Signed, Practice Squad Placed on Practice Squad/Injured Returned from Practice Squad/IR Activated from Injured Reserve Signed from Practice Squad Released Placed on Reserve/Injured Signed, Practice Squad Signed, Practice Squad
ned, FA Injured ned, FA ned, FA	20	S WR LB DL	Marqui Christian Vyncint Smith Frankie Luvu Steve McLendon	Released Activated from Injured Reserve Placed on Reserve/Injured Traded (TB)











WIDE RECEIVERS





JAMISON

CROWDER

2020 NEW YORK JETS GAME INFORMATION

BRESHAD


PERRIMAN

19

82







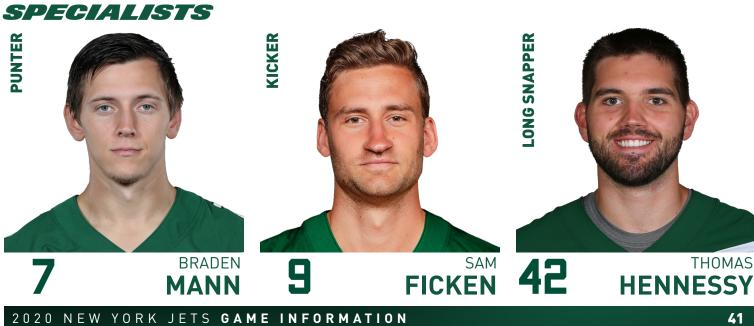


















GUIDRY



DAVIS

SAFETIES



MCDOUGALD 32 MARCUS MAYE 30





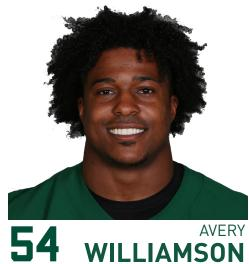






HEWITT 48 JORDAN









DEFENSIVE LINE





QUINNEN



BRYCE JOHN 94 **G** FRANKLIN-MYERS HUFF





96

ANDERSON

NATHAN **SHEPHERD**

FATUKASI



PRACTICE SQUAD ROSTER



PRACTICE SQUAD ROSTER







DEPTH CHART

Depth Chart was compiled by the New York Jets Communications Department

OFFENSE

WR LT LG C RG	19 77 71 60 62	Breshad Perriman <u>Mekhi Becton</u> Alex Lewis Connor McGovern Greg Van Roten	17 75 69 68 69	Vyncint Smith Chuma Edoga Conor McDermott Josh Andrews Conor McDermott	61	Jimmy Murray
RT	76	George Fant	75	Chuma Edoga		
TE	89	Chris Herndon	84	Ryan Griffin	85 87	Trevon Wesco Daniel Brown
WR	82	Jamison Crowder	10	Braxton Berrios		
WR	16	Jeff Smith	17	Vyncint Smith		
QB	14	Sam Darnold	5	Joe Flacco	4	<u>James Morgan</u>
RB	21	Frank Gore	22	La'Mical Perine	25	Ty Johnson

DEFENSE

DL	95	Quinnen Williams	91	John Franklin-Myers	47	Bryce Huff
DL	94	94 Folorunso Fatukasi		Nathan Shepherd		
DL	96	Henry Anderson	98	Kyle Phillips		
OLB	48	Jordan Jenkins				
ILB	54	Avery Williamson	53	Blake Cashman		
ILB	46	Neville Hewitt	44	Harvey Langi		
OLB	93	Tarell Basham	55	Jordan Willis		
CB	35	Pierre Desir	34	Brian Poole	40	<u>Javelin Guidry</u>
CB	31	Bless Austin	38	<u>Lamar Jackson</u>	27	Quincy Wilson
S	30	Bradley McDougald	32	<u>Ashtyn Davis</u>		
S	20	Marcus Maye	41	Matthias Farley		

SYAH		L TEAMS
κ	9	Sam Ficken
Ρ	7	<u>Braden Mann</u>
н	7	<u>Braden Mann</u>
PR	10	Braxton Berrios
KR	32	<u>Ashtyn Davis</u>
LS	42	Thomas Hennessy

25 Ty Johnson

KEY: Rookie

ALPHABETICAL ROSTER



NO.	NAME	POS	HT	WT	AGE	EXP	COLLEGE	HOMETOWN	HOW ACQ.
96	Anderson, Henry	DL	6-6	301	29	6	Stanford	Atlanta, GA	T-18 (IND)
68	Andrews, Josh	OL	6-2	298	29	5	Oregon State	Los Angeles, CA	UFA-20 (IND)
31	Austin, Bless	CB	6-1	198	24	2	Rutgers	Queens, NY	D6-19
93	Basham, Tarell	LB	6-4	266	26	4	Ohio	Rocky Mount, VA	W-18 (IND)
77	Becton, Mekhi	Т	6-7	363	21	R	Louisville	Highland Springs, VA	D1-20
10	Berrios, Braxton	WR	5-9	190	25	3	Miami (FL)	Raleigh, NC	W-19 (NE)
87	Brown, Daniel	TE	6-5	247	28	6	James Madison	Windsor, VA	UFA-19 (CHI)
53	Cashman, Blake	LB	6-1	237	24	2	Minnesota	Eden Prairie, MN	D5-19
82	Crowder, Jamison	WR	5-9	177	27	6	Rutgers	Monroe, NC	UFA-19 (WAS)
14	Darnold, Sam	QB	6-3	225	23	3	Southern California	Capistrano Beach, CA	D1-18
32	Davis, Ashtyn	S	6-1	202	24	R	California	Santa Cruz, CA	D3a-20
35	Desir, Pierre	СВ	6-1	192	30	7	Lindenwood	Port-au-Prince, Haiti	FA-20
75	Edoga, Chuma	Т	6-3	308	23	2	Southern California	Atlanta, GA	D3b-19
76	Fant, George	Т	6-5	322	28	5	Western Kentucky	Bowling Green, KY	UFA-20 (SEA)
41	Farley, Matthias	S	5-11	204	28	5	Notre Dame	Charlotte, NC	FA-19
94	Fatukasi, Folorunso	DL	6-4	318	25	3	Connecticut	Far Rockaway, NY	D6b-18
9	Ficken, Sam	K	6-1	192	27	2	Penn State	Valparaiso, IN	FA-19
5	Flacco, Joe	QB	6-6	245	35	13	Delaware	Audubon, NJ	FA-20
91	Franklin-Myers, John	DL	6-4	288	24	3	Stephen F. Austin	Greenville, TX	W-19 (LAR)
21	Gore, Frank	RB	5-9	212	37	16	Miami (FL)	Coral Gables, FL	FA-20
84	Griffin, Ryan	TE	6-6	255	30	8	Connecticut	Londonderry, NH	FA-19
40	Guidry, Javelin	СВ	5-9	191	22	R	Utah	Murietta, CA	UdFA-20
42	Hennessy, Thomas	LS	6-2	246	26	4	Duke	Bardonia, NY	T-17 (IND)
89	Herndon, Chris	TE	6-4	253	24	3	Miami (FL)	Norcross, GA	D4-18
46	Hewitt, Neville	LB	6-2	234	27	6	Marshall	Conyers, GA	FA-18
47	Huff, Bryce	DL	6-3	255	22	R	Memphis	Mobile, AL	UdFA-20
38	Jackson, Lamar	СВ	6-2	208	22	R	Nebraska	Elk Grove, CA	UdFA-20
48	Jenkins, Jordan	LB	6-3	259	26	5	Georgia	Hamilton, GA	D3-16
25	Johnson, Ty	RB	5-10	215	23	2	Maryland	Cumberland, MD	W-20 (DET)
44	Langi, Harvey	LB	6-2	250	28	3	BYU	West Jordan, UT	FA-18
71	Lewis, Alex	OL	6-6	305	28	5	Nebraska	Tempe, AZ	T-19 (BLT)
7	Mann, Braden	Р	5-11	198	22	R	Texas A&M	Houston, TX	D6-20
20	Maye, Marcus	S	6-0	207	27	4	Florida	Melbourne, FL	D2-17
69	McDermott, Conor	OL	6-8	310	28	4	UCLA	Nashville, TN	W-19 (BUF)
30	McDougald, Bradley	S	6-1	215	29	8	Kansas	Columbus, OH	T-20 (SEA)
60	McGovern, Connor	0L OD	6-4	306 229	27 23	5 R	Missouri Flanida International	Fargo, ND	UFA-20 (DEN)
4	Morgan, James	QB	6-4 6-5	305	23 25		Florida International	Green Bay, WI	D4b-20 FA-19
61 22	Murray, Jimmy Perine, La'Mical	OL RB	6-5 5-11	305 216	25	2 R	Holy Cross Florida	Wilmette, IL Mabile, Al	D4a-20
19	Perriman, Breshad	WR	6-1	218	22	к 6	UCF	Mobile, AL Lithonia, GA	UFA-20 (TB)
98	Phillips, Kyle	DL	6-4	213	27	2	Tennessee	Nashville, TN	UdFA-19
70 34	Poole, Brian	CB	8-4 5-10	217	23	2 5	Florida	Bradenton, FL	FA-19
97	Shepherd, Nathan	DL	6-4	315	20	3	Fort Hays State	Ajax, Canada	D3-18
16	Smith, Jeff	WR	6-1	195	23	1	Boston College	St. Petersburg, FL	UdFA-19
17	Smith, Vyncint	WR	6-3	202	23	3	Limestone College	Columbia, SC	FA-19
62	Van Roten, Greg	G	6-3	305	30	6	Pennsylvania	Mineola, NY	UFA-20 (CAR)
85	Wesco, Trevon	TE	6-3	267	25	2	West Virginia	Martinsburg, WV	D4-19
95	Williams, Quinnen	DL	6-3	303	22	2	Alabama	Birmingham, AL	D1-19
54	Williamson, Avery	LB	6-1	246	28	7	Kentucky	Milan, TN	UFA-18 (TEN)
55	Willis, Jordan	LB	6-4	270	25	4	Kansas State	Kansas City, MO	W-19 (CIN)
27	Wilson, Quincy	CB	6-2	193	24	4	Florida	Ft. Lauderdale, FL	T-20 (IND)
27	Witson, dunicy	OD	0 2	170		5TER - 51	1 torida		1 20 (1110)
	CTICE SQUAD				RUS	DIEK-JI			
36	Adams, Josh	RB	6-2	225	23	3	Notre Dame	Warrington, PA	FA-19
6	Castillo, Sergio	K/P	5-11	184	29	1	West Texas A&M	La Joya, TX	FA-20
56	Dawkins, Noah	LB	6-1	235	23	2	The Citadel	Spartanburg, SC	FA-20
3	Fales, David	QB	6-1	210	30	6	San Jose State	Salinas, CA	FA-19
58	Hager, Bryce	LB	6-1	237	28	6	Baylor	Austin, TX	FA-20
78	Hance, Blake	OL	6-5	310	24	1	Northwestern	Jacksonville, IL	FA-20
39	Jackson, Bennett	S	6-0	192	29	3	Notre Dame	Hazlet, NJ	W-19 (BLT)
45 65	Kaufusi, Bronson Kaufusi, Corbin	TE OL	6-6 6-9	275 275	29 27	3 1	BYU BYU	Provo, UT Provo, UT	FA-18 FA-19
33	Lewis, Zane	CB	6-1	190	27	R	Air Force	Richmond, VA	W-20 (ARZ)
83	Malone, Josh	WR	6-3	205	24	3	Tennessee	Gallatin, TN	FA-19
81	Montgomery, D.J.	WR	6-1	201	23	2	Austin Peay State	Durant, MS	W-20 (CLV)
1	Scott, Jaleel	WR	6-5	210	25	3	New Mexico State	Rock Hill, SC	FA-20
79	Smart, Tanzel	DL	6-1	295	25	4	Tulane	Baton Rouge, LA	FA-20
43 8	Travis, Ross White Mike	TE	6-6 4 5	248	31 25	4 2	Penn State Western Kontucky	Chaska, MN Pombroko Pinos, El	W-19 (IND)
0	White, Mike	QB	6-5	218	20	Z	Western Kentucky	Pembroke Pines, FL	FA-19



NUMERICAL ROSTER

NO.	NAME	POS	HT	WT	AGE	EXP	COLLEGE	HOMETOWN	GP/GS/DNP/IA	
4	James Morgan	QB	6-4	229	23	R	Florida International	Green Bay, WI	0/0/0/6	
5	Joe Flacco	QB	6-6	245	35	13	Delaware	Audubon, NJ	3/2/0/3	
7	Braden Mann	Р	5-11	198	22	R	Texas A&M	Houston, TX	6/0/0/0	
9	Sam Ficken	K	6-1	192	27	2	Penn State	Valparaiso, IN	6/0/0/0	
10	Braxton Berrios	WR	5-9	190	25	3	Miami (FL)	Raleigh, NC	6/1/0/0	
14	Sam Darnold	QB	6-3	225	23	3	Southern California	Capistrano Beach,		
16	Jeff Smith	WR	6-1	195	23	1	Boston College	St. Petersburg, FL	3/3/0/0	
17	Vyncint Smith	WR	6-3	202	24	3	Limestone College	Columbia, SC	1/0/0/0	
19	Breshad Perriman	WR	6-1	215	27	6	UCF	Lithonia, GA	3/3/0/3	
20	Marcus Maye	S	6-0	207	27	4	Florida	Melbourne, FL	6/6/0/0	
21	Frank Gore	RB	5-9	212	37	16	Miami (FL)	Coral Gables, FL	6/5/0/0	
22	La'Mical Perine	RB	5-11 5-10	216	22	R	Florida	Mobile, AL	5/0/0/1	
25 27	Ty Johnson Quincy Wilson	RB CB	5-10 6-2	215 193	23 24	2 4	Maryland Florida	Cumberland, MD	1/0/0/1 3/1/0/3	
30	Bradley McDougald	S	6-2 6-1	215	24	4 8	Kansas	Ft. Lauderdale, FL Columbus, OH	6/6/0/0	
31	Bless Austin	CB	6-1	198	24	2	Rutgers	Queens, NY	5/4/0/1	
32	Ashtyn Davis	S	6-1	202	24	R	California	Santa Cruz, CA	4/1/0/2	
34	Brian Poole	CB	5-10	213	28	5	Florida	Bradenton, FL	6/4/0/0	
35	Pierre Desir	CB	6-1	192	30	7	Lindenwood	Port-au-Prince, Ha		
38	Lamar Jackson	CB	6-2	208	22	R	Nebraska	Elk Grove, CA	3/2/0/0	
40	Javelin Guidry	CB	5-9	191	22	R	Utah	Murietta, CA	3/0/0/0	
41	Matthias Farley	S	5-11	204	28	5	Notre Dame	Charlotte, NC	6/0/0/0	
42	Thomas Hennessy	LS	6-2	246	26	4	Duke	Bardonia, NY	6/0/0/0	
44	Harvey Langi	LB	6-2	250	28	3	BYU	West Jordan, UT	6/0/0/0	
46	Neville Hewitt	LB	6-2	234	27	6	Marshall	Conyers, GA	6/6/0/0	
47	Bryce Huff	DL	6-3	255	22	R	Memphis	Mobile, AL	4/0/0/2	
48	Jordan Jenkins	LB	6-3	259	26	5	Georgia	Hamilton, GA	6/6/0/0	
53	Blake Cashman	LB	6-1	237	24	2	Minnesota	Eden Prairie, MN	2/1/0/0	
54	Avery Williamson	LB	6-1	246	28	7	Kentucky	Milan, TN	5/4/0/1	
55	Jordan Willis	LB	6-4	270	25	4	Kansas State	Kansas City, MO	2/0/1/3	
60	Connor McGovern	OL	6-4	306	27	5	Missouri	Fargo, ND	6/6/0/0	
61	Jimmy Murray	OL	6-5	305	25	2	Holy Cross	Wilmette, IL	0/0/3/0	
62	Greg Van Roten	G	6-3	305	30	6	Pennsylvania	Mineola, NY	6/6/0/0	
68 69	Josh Andrews	OL OL	6-2 6-8	298 310	29 28	5 4	Oregon State UCLA	Los Angeles, CA	6/0/0/0	
69 71	Conor McDermott Alex Lewis	0L 0L	6-8 6-6	305	28 28	4 5	Nebraska	Nashville, TN	6/0/0/0 6/6/0/0	
75	Chuma Edoga	T	6-3	305	28	2	Southern California	Tempe, AZ Atlanta, GA	4/4/2/0	
76	George Fant	T	6-5	322	28	5	Western Kentucky	Bowling Green, KY	5/5/0/1	
77	Mekhi Becton	Ť	6-7	363	20	R	Louisville	Highland Springs, \		
82	Jamison Crowder	WR	5-9	177	27	6	Rutgers	Monroe, NC	4/4/0/2	
84	Ryan Griffin	TE	6-6	255	30	8	Connecticut	Londonderry, NH	6/1/0/0	
85	Trevon Wesco	TE	6-3	267	25	2	West Virginia	Martinsburg, WV	6/1/0/0	
87	Daniel Brown	TE	6-5	247	28	6	James Madison	Windsor, VA	6/0/0/0	
89	Chris Herndon	TE	6-4	253	24	3	Miami (FL)	Norcross, GA	6/5/0/0	
91	John Franklin-Myers	DL	6-4	288	24	3	Stephen F. Austin	Greenville, TX	5/0/0/1	
93	Tarell Basham	LB	6-4	266	26	4	Ohio	Rocky Mount, VA	6/3/0/0	
94	Folorunso Fatukasi	DL	6-4	318	25	3	Connecticut	Far Rockaway, NY	6/0/0/0	
95	Quinnen Williams	DL	6-3	303	22	2	Alabama	Birmingham, AL	6/6/0/0	
96	Henry Anderson	DL	6-6	301	29	6	Stanford	Atlanta, GA	6/2/0/0	
97	Nathan Shepherd	DL	6-4	315	27	3	Fort Hays State	Ajax, Canada	4/0/0/2	
98	Kyle Phillips	DL	6-4	277	23	2	Tennessee	Nashville, TN	6/2/0/0	
	ROSTER - 51									
PRA	CTICE SQUAD			010	05	0			0/0/0/0	
3	Jaleel Scott David Fales	WR QB	6-5 6-1	210 210	25 30	3 6	New Mexico State San Jose State	Rock Hill, SC Salinas, CA	0/0/0/0 0/0/0/0	
6	Sergio Castillo	K/P	5-11	184	29	0	West Texas A&M	La Joya, TX	0/0/0/0	
8	Mike White	QB	6-5	218	25	2	Western Kentucky	Pembroke Pines, F		
33	Zane Lewis	CB	6-1	190	22	R	Air Force	Richmond, VA	0/0/0/0	
36	Josh Adams	RB	6-2	225	23	3	Notre Dame	Warrington, PA	2/0/0/0	
39	Bennett Jackson	S	6-0	192	29	3	Notre Dame	Hazlet, NJ	0/0/0/0	
43 45	Ross Travis Bronson Kaufusi	TE TE	6-6 6-6	248 275	31 29	4 3	Penn State BYU	Chaska, MN Provo, UT	0/0/0/0 0/0/0/0	
45 56	Noah Dawkins	LB	6-0 6-1	275	29	2	The Citadel	Spartanburg, SC	0/0/0/0	
58	Bryce Hager	LB	6-1	233	28	6	Baylor	Austin, TX	0/0/0/0	
65	Corbin Kaufusi	ŌĹ	6-9	275	27	1	BYU	Provo, UT	0/0/0/0	
78	Blake Hance	OL	6-5	310	24	1	Northwestern	Jacksonville, IL	0/0/0/0	
79	Tanzel Smart		6-1	295	25	4	Tulane	Baton Rouge, LA	0/0/0/0	
81 83	D.J. Montgomery Josh Malone	WR WR	6-1 6-3	201 205	23 24	2 3	Austin Peay State Tennessee	Durant, MŠ Gallatin, TN	0/0/0/0 4/0/0/0	
00	South Matorie	4417	0-0	200	24	5	Termessee		4/0/0/0	

