



M A T

 \simeq

0

Ш

 \sum

MONDAY, NOVEMBER 9, 2020

8:15PM | METLIFE STADIUM | ESPN WEEK 09 | GAME 09



SALUTE TO SERVICE

LMILITARY APPRECIATION I



TABLE OF CONTENTS

GAME INFO	
GAME NOTES	
STAFF BIOS	
CHRISTOPHER JOHNSON	15 17 18
STATS PACK	
SEASON STATISTICS DEFENSIVE STATISTICS PLAYER PARTICIPATION GAME-BY-GAME STARTERS SEASON SUPERLATIVES LAST TIME IT HAPPENED	
ROSTER BREAKDOWN	
BUILDING THE JETS HOMETOWN BREAKDOWN PERSONNEL MOVES HEADSHOT ROSTER PRACTICE SQUAD ROSTER	36 37
DEPTH CHART	
ALPHABETICAL ROSTER NUMERICAL ROSTER	

COMMUNICATIONS CENTER

To assist in covering the team, the Jets have launched the **New York** Jets Communications Center (https://jets.1rmg.com/). A convenient, easy-to-use resource for media, the Communications Center will provide regularly updated access to:

- Schedules
- Press Releases
- Jets in the Community News
- Rosters & Pronunciations
- Player & Coach Bios
- New York Jets Media Guide
- NFL Record & Fact Book
- Transcripts
- Player/Coach Availability Video
- Statistics
- Game Releases
- · Injury Reports

The Communications Center also serves as a gameday resource, where media can access flip cards, in-game stats as well as gamebooks, postgame notes and quotes.

CONTACTS

Twitter:	@NYJetsPR
Instagram:	<u>@</u> nyjetspr
	newyorkjets-mediarelations@jets.nfl.com
Eric Gelfand	<u>egelfand@jets.nfl.com</u>
Jared Winley	jwinley@jets.nfl.com
Meghan Gilmore	<u>mgilmore@jets.nfl.com</u>
	<u>nfilis@jets.nfl.com</u>
Danielle Bonnett	<u>dbonnett@jets.nfl.com</u>
Rebekah Katz	rkatz@jets.nfl.com
Joseph Hooven	jhooven@jets.nfl.com

PRESENTING PARTNER











GAME NOTES



SALUTE TO SERVICE

The New York Jets will host their 21st annual Salute to Service game vs the New England Patriots on Monday Night Football, November 9th. As part of the organization's long-time commitment to honoring our armed forces, the Jets will feature a variety of events leading up to the game including

the second annual Soldiers to Sidelines program.

The Jets and Soldiers to Sidelines will host over 50 veterans and active military members for a virtual coaching certification seminar throughout the entire week leading up to the game. To kick off the week of festivities, New York Jets General Manager Joe Douglas addressed the participants. Over the

course of six day program, the Solider Coaches will learn the process of becoming a football coach and will be given coaching knowledge and techniques along with connections to the athletic community. Following the seminar's conclusion, each participant is given a coaching certificate. Last year, the seminar was held at the Atlantic Health Jets Training Center.

Additionally, during the holiday season, two flag football games will be hosted oversees, which marks the 20th Salute to Service Bowl. Previous bowl games have been in Afghanistan, Djibouti, Florham Park, Fort Hamilton, Iraq, MetLife, Turkey and Yokosuka, Japan and participating branches have included the Air Force, Army, Coast Guard Marines, NATO Forces and Navy. Previous opening kickoffs have been done in a Nuclear Submarine, USS Providence (SSN-719) an Air Craft Carrier and various overseas bases. As part of the Salute to Service bowl games, custom STS Jets jerseys, flag kits, footballs, Jets team flags and other team branded items are sent to bases.

For gameday, due to the COVID-19 pandemic and fans not being allowed at MetLife Stadium, the Jets and military personnel have created multiple virtual features including a National Anthem chorus video, Joint Services Color Guard and a video of **West Point's Black Knights** jumping into MetLife Stadium. **Command Sergeant Major Latosha J. Ravenell, U.S. Army** and **Master Sergeant David G. Tingle**, U.S. Air Force will serve as the game's virtual honorary captains.

The National Anthem will be performed as a video montage with cut throughs to multiple service members across the country, while a Joint Services Color Guard will be displayed. The names of musicians and their order of appearance are listed below.

- Musician 1st Class Megan Weikleenget: U.S. Coast Guard Band, United States Coast Guard
- Master Sgt. Julie Bradley: U.S. Air Force Academy Band, United States Air Force
- Musician 2nd Class Rachel Vennel: Navy Band Northeast, United States Navy
- Master Gunnery Sgt. Kevin Bennear: U.S. Marine Band, "The President's Own," United States Marine Corps
- Staff Sgt. Francisco Aisporna: West Point Band, United States Army

GAME AT A GLANCE

 All-Time Record vs. NE:
 53-65-1 (1-2 Postseason)

 All-Time HOME Record vs. NE:
 29-30 (0-1 Postseason)

 Last Time vs. NE:
 L, 0-33 vs. NE (10/21/19)

 First Time vs. NE:
 L, 24-28 vs. BPA (09/17/60)

 Current Streak:
 Lost Eight

 Most Points Scored:
 (9 vs. RPA (10/27/49)

Most Points Scored:48 vs. BPA (10/27/68)Fewest Points Allowed:0 at NE (11/28/93)Largest Margin of Victory:38 vs. NE (09/26/93)

Coach	HC Experience	W/L	Postseason
Adam Gase	5th Season	30-42	0-1
	NYJ (2019-)	7-17	0-0
	MIA (2016-18)	23-25	0-1
Bill Belichick	26th Season	275-132	31-12
	NE (2000-)	239-88	30-11
	CLE (1991-95)	36-44	1-1

BROADCAST COVERAGE

Television: ESPN

Broadcast Booth: Brian Griese, Steve Levy and Louis Riddick

Sideline: **Lisa Salters**

Producer: Phil Dean Director: Jimmy Platt

Jets Radio: 98.7 FM WEPN (ESPN Radio)

Play-by-Play: **Bob Wischusen** Analyst: **Marty Lyons**

Producer: Joe Loughran

Pre- and Post-Game: Anthony Becht, Greg Buttle & Dan Graca

Los Jets En Español: 1280 AM WADO

Streaming: Jets App | NFL League Pass

Play-by-play: Clemson Smith-Muñiz

Analyst: **Nelson Fernández**

National Radio:

Play-by-Play: Ian Eagle Analyst: Ron Jaworski

Producer: Howard Deneroff

Jets Radio Network: WHTK - 107.3FM/1280AM - Rochester, NY; WTMM - 104.5FM - Albany, NY

PRONUNCIATION GUIDE

TARELL BASHAM	tuh-RELL BASH-em
MEKHI BECTON	Ma-kai BECK-tin
Pierre DESIR	duh-ZEER
CHUMA EDOGA	chu-MA ee-doe-GAH
MATTHIAS Farley	mah-THY-iss
	foe-luh-RUNE-so faa-too-KAH-see
Javelin GUIDRY	gidrey
	hern-DUHN
Bronson KAUFUSI	cow-F00-see
Corbin KAUFUSI	cow-F00-see
Harvey LANGI	laun-GEE
LA'MICAL PERINE	la-MICHAEL PEE-rhyne
VYNCINT Smith	Vincent
Greg VAN ROTEN	VAN ROE-ten
TREVON Wesco	tray-VON
QUINNEN Williams	quinn-EN



HENRY ANDERSON: Since entering the league in 2018, defensive lineman **Henry Anderson** has totaled 141 tackles, 11.0 sacks, 20 tackles for loss, 42 quarterback hits, one forced fumble, one fumble recovery and eight passes defensed • This season, **Anderson** has stopped opposing runs for zero or negative yards on 9.9% of his snaps, a league-high rate among players with at least 200 snaps • His nine run stuffs this season are also tied for the third most in the NFL.

Run Stuff Rate (Zero or Negative Yards) • 2020 Season

(min. 200 snaps • according to Next Gen Stats)

		(IIIIII. 200 Silaps	according to rie.	At Och Stats)
Rk	Player	Team	Stuffs	Stuff%
1.	Henry Anderson	Jets	9	9.9%
2.	Quinnen Williams	Jets	10	7.8%
3.	Dalvin Tomlinson	NYG	11	7.0%
4.	Tyrell Adams	HOU	5	6.3%
5.	Derrick Brown	CAR	9	6.1%
6.	T.J. Watt	PIT	9	6.0%
7t.	Myles Jack	JAX	8	5.9%
7t.	Lavonte David	TB	9	5.9%
7t.	Montez Sweat	WAS	8	5.9%
10.	Calais Campbell	BLT	5	5.8%
		_		

BRAXTON BERRIOS: Wide receiver/punt returner **Braxton Berrios**, a waiver claim at final cutdowns by the Jets last season (2019), finished with an 11.4 punt return average, the second best among all qualified punt returners • Since the start of the 2019 season, Berrios is second among all NFL players with an 11.3 punt return average.

Punt Return Leaders • Since 2019

(among players with at least 20 punt returns)

Rk	Player	Team	Ret.	Yards	Avg.
1.	Nyhiem Hines	IND	22	411	18.7
2.	Braxton Berrios	Jets	23	260	11.3
3.	Jakeem Grant	MIA	21	233	11.1
4.	Diontae Johnson	PIT	27	298	11.0
5.	Deonte Harris	NO	47	515	11.0

JAMISON CROWDER: This season, wide receiver Jamison Crowder has registered 29 receptions for 383 yards and two touchdowns in four games played • His average of 95.8 yards per game ranks fifth in the NFL so far this season.

NFL Receiving Leaders • 2020 Season

(min. 20 receptions)

					(,,,,,,,,,,,,,,,,,,,,,,,,,,,,,,,,,,,,,,	00,0110110,
Rk	Player	Team	Rec.	Yds.	Yds./Rec.	Yds./G
1.	DeAndre Hopkins	ARZ	57	704	12.4	100.6
2.	Davante Adams	GB	43	502	11.7	100.4
3.	Julio Jones	ATL	38	584	15.4	97.3
4.	DK Metcalf	SEA	36	680	18.9	97.1
5 .	Jamison Crowder	Jets	29	383	13.2	95.8

Crowder has also logged 7+ receptions in his last five games dating back to Week 12 of 2019 (12/29 at BUF) • His five-game streak is the longest active streak in the NFL and the longest streak in franchise history.

Consecutive Games with 7+ Receptions• Jets History

(min. three straight games)

Player Games	Year	Games	
Jamison Crowder	2020	5	
Brandon Marshall	2015	4	
Five Tied	-	3	

Additionally, **Crowder** produced seven+ receptions and 100+ receiving yards in his first three games this season • He is only the third player in Jets history to post three consecutive games with seven+ receptions and 100+ receiving yards.

Consecutive Games, 7+ Rec. and 100+ yards • Jets History

(min. three straight games)

		<i>J J</i>
Player Games	Year	Games
Jamison Crowder	2020	3
Brandon Marshall	2015	4
Don Maynard	1967	3

His streak of three straight 100-yard performances is tied for the longest streak in the NFL this season • Only Crowder and Calvin Ridley have logged three straight 100-yard games this season.



SAM FICKEN: Kicker **Sam Ficken** has converted nine of 10 field goal attempts and all six of his extra point attempts this season • His 90.0 field goal percentage is tied for 10th in the league among kickers with at least 10 attempts.

Kicking Percentage • 2020 Season

(min. 10 FG attempts)

				(111111. 1010	attempts)
Rk	Player	Team	FGM	FG%	XPM	XP%
1t.	Jason Sanders	MIA	15	100.0	17	100.0
3t.	Younghoe Koo	ATL	19	95.0	14	82.4
3t.	Graham Gano	NYG	15	93.8	9	100.0
1t.	Wil Lutz	NO	15	93.0	23	100.0
5t.	Brandon McManus	DEN	14	93.3	13	92.9
5t.	Justin Tucker	BLT	14	93.3	23	100.0
5t.	Harrison Butker	KC	13	92.9	24	82.8
8t.	Cody Parkey	CLV	10	90.9	22	95.7
8t.	Robbie Gould	SF	10	90.9	22	95.7
10t.	. Sam Ficken	Jets	9	90.0	6	100.0
10t.	Randy Bullock	CIN	18	90.0	20	100.0

Ficken started the season with nine consecutive field goal makes, joining Pat Leahy (1986) and Nick Folk (2011-13) as the only three kickers in franchise history to start a season 9-for-9 on field goal attempts.

Consecutive Field Goals to Start Season • Jets History

(since 1970)

Year	FGM/FGA*
2013	23/23
2012	12/12
1986	10/10
2011	10/10
2020	9/9
	2013 2012 1986 2011

FRANK GORE: Ranked third on the NFL's all-time rushing list, running back Frank Gore, signed by the Jets this offseason, trails only Hall of Famers Emmitt Smith and Walter Payton. Since 2017, he has passed former Jet Curtis Martin as well as Barry Sanders, both also Hall of Fame players.

NFL All-Time Rushing List

Rk	Player	Years	Rushing Yards
1.	Emmitt Smith HOF	1990-2004	18,355
2.	Walter Payton HOF	1975-87	16,726
3.	Frank Gore	2005-	15,687
4.	Barry Sanders HOF	1989-98	15,269
5.	Adrian Peterson	2007-	14,461
6.	Curtis Martin HOF	1995-2005	14,101
7.	LaDainian Tomlinson HOF	2001-11	13,684
8.	Jerome Bettis HOF	1993-2005	13,662
9.	Eric Dickerson HOF	1983-93	13,259
10.	Tony Dorsett HOF	1977-88	12,739

^{HOF} Selected to the Pro Football Hall of Fame

BRADEN MANN: In his junior season at Texas A&M (2018), punter Braden Mann, the Jets sixth-round selection in the 2020 NFL Draft established an NCAA record with a 51.0 punt average, winning the nation's Ray Guy Award and was recognized as SEC Special Teams Player of the Year • In his rookie season with the Jets, Mann is averaging 45.1 yards per punt, the ninth best average among all rookie punters over the last five seasons.

NCAA Single Season Punting Leaders

(according to Sports Reference)

Rank	Name	School	Year	Avg.
1.	Braden Mann	Texas A&M	2018	51.0
2.	Tom Malone	USC	2003	49.0
3.	Ryan Stonehouse	Colorado St.	2018	48.3
4.	Brandon Wright	Georgia St.	2018	48.2
5.	Max Duffy	Kentucky	2019	48.1

NEVILLE HEWITT: After setting career highs in almost every category last season, linebacker **Neville Hewitt**, a former undrafted free agent, has started every game for the Jets this season, and ranks in the top 10 in the NFL in total tackles.

2020 Tackles Leaders

(according to Radar360)

Rank	Player	Team	Tackles
1.	Jaylon Smith	DAL	82
2.	Eric Kendricks	MIN	78
3.	Bobby Wagner	SEA	74
4.	Blake Martinez	NYG	73
5t.	Roquan Smith	CHI	71
5t.	Zach Cunningham	HST	71
7t.	Jeremy Chinn	CAR	66
7t.	Shaq Thompson	CAR	66
7t.	Jordan Poyer	BUF	66
10.	Neville Hewitt	Jets	65

Since joining the Jets in 2018, **Hewitt** has totaled 165 tackles, the seventh most in the NFL among undrafted players over that span • His 65 tackles this season lead undrafted players.

Tackles Leaders • Undrafted Players

(since 2018 • according to Radar 360)

Rank	Player	Team	Tackles
1.	Cory Littleton	LV	299
2.	Todd Davis	MIN	253
3.	Bradley McDougald	Jets	183
4.	Brian Poole	Jets	171
5.	Josh Bynes	CIN	170
6.	Kenny Moore	IND	166
7.	Neville Hewitt	Jets	165
8.	Wesley Woodyard	TEN	154
9.	A.J. Johnson	DEN	149
10.	Jeff Heath	IV	148



MARCUS MAYE: Safety **Marcus Maye**, named a captain by his teammates at the start of the season, ranks in the top 10 among all league safeties in a number of categories, including tackles, sacks, passes defensed, tackles for loss, quarterback hits, defensive stops and stuffs.

Marcus Maye Numbers & Ranks • Among Safeties

(2020 season • according to Radar360)

Category	No.	Rank
Tackles	47	t-8th
Sacks	2.0	t-2nd
Passes Defensed	4	t-10th
Tackles for Loss	3	t-7th
Quarterback Hits	2	t-10th
Defensive Stops	24	1st
Stuffs	9	1st

Additionally, since entering the league in 2017, **Maye** has registered three interceptions in the red zone, tied for the most in the league in that span • **Maye** has also recorded seven passes defensed in the red zone (according to Radar360), tied for fourth most among all NFL safeties over that span.

Red Zone Interceptions • Since 2017

(passes defensed according to Radar360)

	(passes as remova asserting to made ess)			
Player	Team	INTs	Yds	PD
Duron Harmon	DET	3	0	5
Xavien Howard	MIA	3	0	4
Marcus Maye	Jets	3	116	7
Josh Norman	BUF	3	74	3
Denzel Ward	CLV	3	0	12

La'MICAL PERINE: Rookie running back **La'Mical Perine** has totaled 180 scrimmage yards and one touchdown in six games played this season • **Perine** has gained 13 first downs on 49 offensive touches this season, for a first down rate of 29.3 percent, the second best rate in the league among rookie running backs (min. 10 touches).

First Down Percentage • Rookie Running Backs (minimum 10 offensive touches)

Rk.	Player	Touches	1st Downs	1st Down %
1.	J.K. Dobbins	52	14	30.0%
2.	La'Mical Perine	49	13	29.3%
3t.	Ke'Shawn Vaughn	12	4	25.0%
3t.	J.J. Taylor	17	4	25.0%
5.	D'Andre Swift	64	17	24.4%
6.	Johnathan Taylor	118	31	24.0%

BRESHAD PERRIMAN: Since entering the league in 2016, wide receiver **Breshad Perriman** has totaled 106 receptions for 1,679 yards and 11 touchdowns • Among active players, **Perriman's** 15.8 yards per receptions is the ninth best among all receivers with at least 100 receptions.

Receiving Average Leaders • Since 2016

(minimum 100 receptions)

		(iiiiiiiiiiiiiiiiiiiiiiiiiiiiiiiiiiiii
Player	Team	Rec. Avg.
Mike Williams	LAC	17.1
Kenny Golladay	DET	16.8
Marquise Goodwin	PHI	16.5
Michael Gallup	DAL	16.4
DeSean Jackson	PHI	16.3
Courtland Sutton	DEN	16.1
Rob Gronkowski	TB	15.9
Tyrell Williams	LV	15.9
Breshad Perriman	Jets	15.8
Julio Jones	ATL	15.5
Mike Evans	TB	15.4
	Mike Williams Kenny Golladay Marquise Goodwin Michael Gallup DeSean Jackson Courtland Sutton Rob Gronkowski Tyrell Williams Breshad Perriman Julio Jones	Mike Williams Kenny Golladay DET Marquise Goodwin Michael Gallup DeSean Jackson Courtland Sutton Rob Gronkowski TB Tyrell Williams LV Breshad Perriman Jets Julio Jones LAC DET THE THE THE THE THE THE THE THE THE T

Additionally, **Perriman** has averaged 17.5 yards per reception since 2018, the third best average in the league among receivers with at least 50 receptions over that span.

Receiving Average Leaders • Since 2018

(minimum 50 receptions)

Rank	Player	Team	Rec. Avg.
1.	Mike Williams	LAC	18.0
2.	A.J. Brown	TEN	17.8
3.	Breshad Perriman	Jets	17.5
4.	DeSean Jackson	PHI	17.3
5.	Josh Gordon	SEA	17.1
6t.	Mike Evans	TB	16.8
6t.	DK Metcalf	SEA	16.8
6t.	David Moore	SEA	16.8
9.	Kenny Golladay	DET	16.7
10.	Michael Gallup	DAL	16.4



BRIAN POOLE: Since entering the league as an undrafted free agent in 2016, is one of six defensive backs with 25+ passes defensed, 15+ quarterback hits and 15+ tackles for loss (according to Radar360).

Players w/ 25+ PDs, 15+ TFLs & 15+ QBHs • DBs

(since 2016 • according to Radar 360)

		• • • • • • • • • • • • • • • • • • • •		
Player	Team	PDs	QBHs	TFLs
Jamal Adams	SEA	26	28	31
Mike Hilton	PIT	28	23	27
Malcolm Jenkins	NO	39	18	23
Brian Poole	Jets	32	18	17
Harrison Smith	MIN	34	15	25
Kenny Vaccaro	TEN	25	21	22

Additionally, since 2016 **Poole** has registered seven interceptions and six sacks • Only one other cornerback in the NFL has logged at least six interceptions and six sacks over that span.

6+ Interceptions & 6+ Sacks • Since 2016

(among cornerbacks • according to Radar360)

Rank	Player	Team	INTs	Sacks
1.	Brian Poole	Jets	7	6.0
2.	Logan Ryan	NYG	6	9.5

This season, **Poole** has recorded one interception and one sack, one of only 10 cornerbacks in the league with an interception and a sack in 2020.

One+ Interceptions & One+ Sacks • 2020 Season

[among cornerbacks • according to Radar360]

	tarrioring corner backs - according to Madarot		
Player	Team	INTs	Sacks
Jaire Alexander	GB	1	1.0
Trevon Diggs	DAL	2	1.0
Kristian Fulton	TEN	1	1.0
Mike Hilton	PIT	1	3.0
Marlon Humphrey	BLT	1	2.5
Kenny Moore	IND	2	1.0
Marcus Peters	BLT	2	1.0
Brian Poole	Jets	2	1.0
Cameron Sutton	PIT	1	1.0
Jamar Taylor	SF	2	1.0

Poole has totaled 292 tackles since entering the league as an undrafted free agent in 2016, tied for the fifth most in the NFL among undrafted free agents over that span.

Tackles Leaders • Undrafted Players

(since 2016 • according to Radar360)

Rank	Player	Team	Tackles
1.	Todd Davis	NO	432
2.	Bradley McDougald	Jets	341
3.	Cory Littleton	MIN	340
4.	Wesley Woodyard	TEN	328
5t.	Damon Harrison	Jets	292
5t.	Brian Poole	Jets	292
7.	Malcolm Butler	PHI	273
8.	Daniel Sorenson	KC	267
9.	Tony Jefferson	NO	266
10.	Jahleel Addae	CHI	264

QUINNEN WILLIAMS: Defensive lineman **Quinnen Williams**, the team's first-round pick in 2019, is second among all NFL defensive linemen (with at least 300 defensive snaps) in successful stop percentage according to Next Gen Stats • Stops are defined by NGS as tackles that result in a successful play for the defense based on the yards to go by down: 40%+ on 1st Down, 50%+ on 2nd Down, conversion on 3rd/4th Down • **Williams** has had successful stops on 7.6% of his snaps this season.

Successful Stop Percentage • 2020 Season

(min. 300 snaps • according to Next Gen Stats)

Rk	Player	Team	Snaps	Stop%
1.	Demarcus Lawrence	DAL	300	8.0%
2.	Quinnen Williams	Jets	314	7.6%
3.	Dalvin Tomlinson	NYG	335	7.5%
4.	Cameron Jordan	NO	370	6.5%
5t.	Jonathan Allen	WAS	302	6.3%
5t.	Dexter Lawrence	NYG	316	6.3%

Additionally, **Williams** has registered four tackles for loss this season on run plays, tied for the third most in the NFL among defensive linemen.

Tackles For Loss Leaders • Run Plays

(2020 season • according to Radar360)

		(2020 0000011	according to ridder coo,
Rank	Player	Team	TFLs
1.	Derrick Brown	CAR	6
2.	Brandon Graham	PHI	5
3t.	Joey Bosa	LAC	4
3t.	Fletcher Cox	PHI	4
3t.	Akiem Hicks	CHI	4
3t.	Demarcus Lawrence	DAL	4
3t.	Quinnen Williams	Jets	4
3t.	Chase Young	WAS	4

Williams has also has stopped opposing runs for zero or negative yards on 7.8% of his snaps this season, a rate that leads all NFL defenders with at least 250 snaps • Additionally, his 10 run stuffs this season are the second most in the NFL.

Run Stuff Rate (Zero or Negative Yards) • 2020 Season


(min. 250 snaps • according to Next Gen Stats)

Rk	Player	Team	Stuffs	Stuff%
1.	Quinnen Williams	Jets	10	7.8%
2.	Dalvin Tomlinson	NYG	13	7.5%
3.	Derrick Brown	CAR	9	6.1%
4.	T.J. Watt	PIT	9	6.0%
5t.	Myles Jack	JAX	8	5.9%
5t.	Montez Sweat	WAS	8	5.9%

GAME PREVIEW



GAME MATCHUP



STATISTICAL LEADERS

Category	Jets	No.	Category	NE	No.
Completion Percentage	S. Darnold	58.6%	Completion Percentage	C. Newton	66.0%
Passing Yards	S. Darnold	1,045	Passing Yards	C. Newton	1,143
Passer Rating	S. Darnold	65.9	Passer Rating	C. Newton	73.2
Rushing Yards	F. Gore	340	Rushing Yards	C. Newton	298
Rushing Touchdowns	three tied	1	Rushing Touchdowns	C. Newton	6
Receptions	J. Crowder	29	Receptions	three tied	21
Receiving Yards	J. Crowder	383	Receiving Yards	J. Edelman	315
Receiving Touchdowns	B. Berrios • J. Crowder	2	Receiving Touchdowns	three tied	1
Yards From Scrimmage	J. Crowder	383	Yards From Scrimmage	J. Edelman	337
First Downs	F. Gore	18	First Downs	C. Newton	26
Tackles	N. Hewitt	65	Tackles	A. Phillips	46
Sacks	Q. Williams	3.0	Sacks	C. Winovich	2.5
Interceptions	P. Desir	3	Interceptions	J. Jackson	4
Passes Defensed	P. Desir • B. Poole	7	Passes Defensed	J. Jackson	8
Forced Fumbles	five tied	1	Forced Fumbles	S. Calhoun	2
Special Teams Tackles	B. Cashman	5	Special Teams Tackles	C. Davis	3
Punt Return Average	B. Berrios	10.0	Punt Return Average	G. Olszewski	13.5
Kick Return Average	A. Davis	21.5	Kick Return Average	G. Olszewski	23.8
Scoring • Non-Kicking	B. Berrios • J. Crowder	12	Scoring • Non-Kicking	C. Newton	36
Scoring	S. Ficken	33	Scoring	N. Folk	44



MATCHUP HISTORY

formerly **BOSTON PATRIOTS** (1960-70)

AWAY:

24-35-1 (1-1 Postseason)

OVERALL:

53-65-1 (1-2 Postseason)

HOME:

29-30 (0-1 Postseason)

09/17/60	BOSTON	L	24-28	12/07/75	at New England W	30-28	11/17/91	at New England W	28-21	01/07/07	at New England L 16-37
11/11/60	at Boston	L	21-38	10/18/76	at New England L	7-41	12/15/91	NEW ENGLAND L	3-6		(AFC Wild Card Playoff)
09/09/61	at Boston	W	21-20	11/21/76	NEW ENGLAND L	24-38	10/04/92	NEW ENGLAND W	30-21	09/09/07	NEW ENGLAND L 14-38
10/01/61	BOSTON	W	37-30	10/02/77	NEW ENGLAND W	30-27	11/22/92	at New England L	3-24	12/16/07	at New England L 10-20
10/06/62	BOSTON	L	14-43	10/30/77	at New England L	13-24	09/26/93	NEW ENGLAND W	45-7	09/14/08	NEW ENGLAND L 10-19
11/30/62	at Boston	L	17-24	10/21/78	at New England L	21-55	11/28/93	at New England W	6-0	11/13/08	at New England W 34-31 (OT)
09/08/63	at Boston	L	14-38	11/19/78	NEW ENGLAND L	17-19	10/16/94	NEW ENGLAND W	24-17	09/20/09	NEW ENGLAND W 16-9
10/05/63	BOSTON	W	31-24	09/09/79	at New England L	3-56	12/04/94	at New England L	13-24	11/22/09	at New England L 14-31
09/27/64	at Boston	L	10-26	12/09/79	NEW ENGLAND W	27-26	11/05/95	NEW ENGLAND L	7-20	09/19/10	NEW ENGLAND W 28-14
10/31/64	BOSTON	W	35-14	10/05/80	NEW ENGLAND L	11-21	12/10/95	at New England L	28-31	12/06/10	at New England L 3-45
11/14/65	at Boston	W	30-20	11/02/80	at New England L	21-34	11/10/96	NEW ENGLAND L	27-31	01/16/11	at New England W 28-21
11/28/65	BOSTON	L	23-27	10/11/81	NEW ENGLAND W	28-24	12/08/96	at New England L	10-34		(AFC Divisional Playoff)
10/02/66	at Boston	Т	24-24	11/15/81	at New England W	17-6	09/14/97	at New England L	24-27 (OT)	10/09/11	at New England L 21-30
12/17/66	BOSTON	W	38-28	09/19/82	at New England W	31-7	10/19/97	NEW ENGLAND W	24-19	11/13/11	NEW ENGLAND L 16-37
10/29/67	BOSTON	W	30-23	09/18/83	at New England L	13-23	10/19/98	at New England W	24-14	10/21/12	at New England L 26-29 (OT)
11/19/67	at Boston	W	29-24	11/27/83	NEW ENGLAND W	26-3	12/27/98	NEW ENGLAND W	31-10	11/22/12	NEW ENGLAND L 19-49
09/22/68	at Boston	W	47-31	09/30/84	NEW ENGLAND L	21-28	09/12/99	NEW ENGLAND L	28-30	09/17/13	at New England L 10-13
	(at Birminghar	m, AL)		10/28/84	at New England L	20-30	11/15/99	at New England W	24-17	10/20/13	NEW ENGLAND W 30-27 (OT)
10/27/68	BOSTON	W	48-14	10/20/85	at New England L	13-20	09/11/00	NEW ENGLAND W	20-19	10/16/14	at New England L 25-27
10/05/69	at Boston	W	23-14	11/24/85	NEW ENGLAND W 16	6-13 (OT)	10/15/00	at New England W	34-17	12/21/14	NEW ENGLAND L 16-17
10/26/69	BOSTON	W	23-17	12/28/85	NEW ENGLAND L	14-26	09/23/01	at New England W	10-3	10/25/15	at New England L 23-30
09/27/70	at Boston	W	31-21		(AFC Wild Card Playoff)	12/02/01	NEW ENGLAND L	16-17	12/27/15	NEW ENGLAND W 26-20 (OT)
11/22/70	BOSTON	W	17-3	09/11/86	NEW ENGLAND L	6-20	09/15/02	NEW ENGLAND L	7-44	11/27/16	NEW ENGLAND L 17-22
10/10/71	at New Englan	nd L	0-20	10/12/86	at New England W	31-24	12/22/02	at New England W	30-17	12/24/16	at New England L 3-41
12/12/71	NEW ENGLAN	ID W	13-6	09/21/87	NEW ENGLAND W	43-24	09/21/03	at New England L	16-23	10/15/17	NEW ENGLAND L 17-24
10/15/72	at New Englan	nd W	41-13	12/13/87	at New England L	20-42	12/20/03	NEW ENGLAND L	16-21	12/31/17	at New England L 6-26
10/29/72	NEW ENGLAN	ID W	34-10	09/04/88	at New England L	3-28	10/24/04	at New England L	7-13	11/25/18	NEW ENGLAND L 13-27
10/14/73	at New Englan	nd W	9-7	11/13/88	NEW ENGLAND L	13-14	12/26/04	NEW ENGLAND L	7-23	12/30/18	at New England L 3-38
11/11/73	NEW ENGLAN	ID W	33-13	09/10/89	NEW ENGLAND L	24-27	12/04/05	at New England L	3-16	09/22/19	at New England L 14-30
10/13/74	NEW ENGLAN	ID L	0-24	11/05/89	at New England W	27-26	12/26/05	NEW ENGLAND L	21-31	10/21/19	NEW ENGLAND L 0-33
11/17/74	at New Englan	nd W	21-16	09/30/90	at New England W	37-13	09/17/06	NEW ENGLAND L	17-24		
10/05/75	NEW ENGLAN	ID W	36-7	12/23/90	NEW ENGLAND W	42-7	11/12/06	at New England W	17-14		

SINGLE GAME RECORDS

	Player	Cmp/Att	Yds	Date
١.	Ken O'Brien	22/29	386	11/05/89
2.	Joe Namath	22/43	362	10/29/67
P	ASSING TOUCHDOWNS			
	Player		TDs	Date
t.	Three Tied, Most Recently			
	Vinny Testaverde		4	12/27/98
Rl	JSHING YARDS			
	Player	Att	Yds	Date
	John Riggins	32	168	10/15/72
	John Riggins	20	152	12/07/75
RU	JSHING TOUCHDOWN			
	Player		TDs	Date
t.	Five Tied, Most Recently		•	40/45/00
	Curtis Martin		3	10/15/00
RI	ECEPTIONS			
	Player		Rec	Date
	Art Powell		11	10/06/62
	Bake Turner		11	10/31/64
RI	ECEIVING YARDS			
	Player	Rec	Yds	Date
	Keyshawn Johnson		194	09/12/99
2.	Rob Moore	ıe	175	09/30/90
RI	ECEIVING TOUCHDOWN	15		
	Player		TDs	Date
t.	Nine Tied, Most Recently		0	40/08/4
	Brandon Marshall		2	12/27/15
M	OST FIELD GOALS			
	Player		FGs	Date
t.	Five Tied, Most Recently			

LONGEST PLAYS

PA	SSING PLAY		
1. 2.	Player Ken O'Brien to Wesley Walker Chad Pennington to Jerricho Cotchery ^{POST}	Yds 88t 77t	Date 11/24/85 01/07/07
RU	SHING PLAY		
1.	Player Mark Smolinski Leon Washington	Yds 56 49	Date 09/08/63 12/16/07

THE LAST TIME

By JETS: By OPP:

300-YARD PASSER			
By JETS:	Player Josh McCown	Date 10/15/17	Yards 354 (2 TDs)
By OPP: 100+ QUARTERBACK	Tom Brady	09/22/19	306 (2 TDs)
100+ GOARTERBACK			
By JETS: By OPP:	Player Ryan Fitzpatrick Tom Brady	Date 11/27/16 09/22/19	Rating 115.2 (2 TDs) 103.9 (2 TDs) (min. 20 attempts)
100-YARD RUSHER			
	Player	Date	Yards
By JETS: By OPP:	Chris Ivory Sony Michel	10/16/14 11/25/18	107 (1 TD) 133 (2 TDs)
100-YARD RECEIVER	₹		
By JETS: By OPP:	Player Quincy Enunwa Rob Gronkowski	Date 11/27/16 10/25/15	Yards 109 (1 TD) 108 (1 TD)
MULTI-TOUCHDOWN	I PERFORMAN	CE	
By JETS: By OPP:	Player Brandon Marshall Dion Lewis	Date 12/27/15 12/31/17	TDs 2 (2 Rec.) 2 (1 Rec., 1 Rush)
SPECIAL TEAMS RET	TURN TOUCHD	OWN	
	Plaver	Date	Type

0-yd FR (muffed punt)

Arthur Maulet

Devin McCourty

09/22/19

10/21/12

PROBABLE STARTERS



OFFENSE

WR | BRESHAD PERRIMAN

6th Season

First Jets season after signing as an UFA (TB) this offseason • Owns 118 yards on 11 receptions this season • Has averaged 15.8 yards per catch since entering the league (2016), the ninth best average among active players.

LT 77 MEKHI BECTON

Rookie

Selected in the First Round (11th overall) • Started in five of eight games this season at left tackle • Became the first rookie offensive lineman to start for the Jets on Kickoff Weekend since D. Ferguson and N. Mangold (2006).

LG 7 ALEX LEWIS

5th Season

Second Jets season after re-signing during the offseason • Started in seven of eight games this season at left guard.

C GONNOR McGOVERN

5th Season

First Jets season after signing as an UFA (DEN) this offseason • Has started every game this season at center.

RG 62 GREG VAN ROTEN

6th Season

First Jets season after signing as an UFA (CAR) this offseason \bullet Has started every game this season at right guard, playing 100% of the snaps.

RT **76** GEORGE FANT



5th Season

Team captain in his first Jets season after signing as an UFA (SEA) this offseason • Has started games at right tackle and left tackle this season

TE 89 CHRIS HERNDON

3rd Season

Third Jets season • Has totaled 108 yards on 14 receptions this season • Recorded 502 receiving yards as a rookie (2018), a top 10 total for the Jets and the second most by a rookie TE in franchise history.

WR | | JEFF SMITH

2nd Season

Second Jets season after joining the team as an undrafted free agent (2019) • Returned from IR after missing the first three games and recorded single-game bests with seven receptions and 81 yards vs. DEN (10/1).

WR **B2** JAMISON CROWDER

6th Season

Second Jets season • Missed four games with an injury but has registered 7+ receptions in all 4 games played this season and in five straight games as a Jet, establishing a franchise record • Among the leaders in receptions per game in the AFC since joining the Jets (2019).

QB 4 SAM DARNOLD

3rd Season

Team captain in his third Jets season • Has thrown for 1,045 yards and three touchdowns while rushing for 138 yards and one touchdown in six games this season (missed Weeks Five & Six) • Recorded a 46-yard touchdown run vs. DEN (10/1), the longest TD run by a QB in Jets history.

RB 2 FRANK GORE

16th Season

First Jets season after signing as an UFA (BUF) this offseason • Ranks third on the NFL's all-time rushing list with 15,687 yards, moving into third for the most games played by a running back (now 234 for his career) with his start on Kickoff Weekend at BUF (9/13).

KEY RESERVES

WR | BRAXTON BERRIOS

3rd Season

Second Jets season • Second on the team in receiving yards (210) and receptions (23) and is tied for first on the team in touchdowns (two) • Primary punt returner who ranks second in the league with an 11.3 punt return average since joining the Jets in 2019.

T 75 CHUMA EDOGA

2nd Season

Second Jets season after being drafted in the third round of the 2019 NFL Draft • Started in 13 career games at both left and right tackle, including five games this season.

QB 5 JOE FLACCO

13th Season

First Jets season after signing as a free agent this offseason • Started in Week Five and Six for an injured Sam Darnold • Owns one Super Bowl victory and was awarded Super Bowl XLVII MVP and has amassed 40,464 passing yards and 219 passing touchdowns over his 13-year career.

TE 84 RYAN GRIFFIN

8th Season

Second Jets season after signing an extension during the 2019 season • Became one of just eight tight ends in team history with five+ touchdown receptions last season (2019).

WR DENZEL MIMS

Rookie

Selected in the second round • Made his NFL debut vs. BUF (10/25) with four receptions for 42 yards to lead the team • Has totaled 84 yards on six receptions (14.0 avg.) in two games this season.

RB 22 LA'MICAL PERINE

Rookie

Selected in the fourth round • Notched his first NFL touchdown on a fiveyard rush in Week Seven vs. BUF (10/25) • Has totaled 179 total offensive yards this season • Ranks second among rookie running backs in first down percentage (min. 10 touches), gaining first downs on 29.3% of his touches.

SPECIALISTS

SAM FICKEN

2nd Season

Second Jets season • Missed the last two weeks with an injury • Connected on nine consecutive field goals to start the season, one of just three kickers in franchise history to do so.

P 7 BRADEN MANN

Rookie

Selected in the Sixth Round • Notched a season-long 60-yard punt at KC (11/1), the longest punt by a rookie in Jets history • Established an NCAA record with a 51.0 punting average during his junior season and earned the Ray Guy Award as the nation's top punter.

LS 42 THOMAS HENNESSY

4th Season

Fourth Jets season • Has snapped in every game (56) since being acquired in a trade during the 2017 preseason.

K/P **6** SERGIO CASTILLO

1st Season

First Jets season • Served as the kicker the past two weeks (vs. BUF, 10/25 and at KC, 11/1), connecting on four of five field goal attempts including a long of 55, the longest made FG by a Jets kicker since 2018 • Has spent time in the CFL, AAF and XFL before signing with the Jets practice squad in Week Five.

NEW YORK JETS

PROBABLE STARTERS

DEFENSE

DL **95** QUINNEN WILLIAMS

2nd Season

Second Jets season • Recorded his first multi-sack performance after registering 2.0 sacks vs. SF (9/20), only the sixth Jets defensive lineman with a 2.0+ sack contest in their first 16 career games • Ranks second in the NFL with 10 run stuffs this season.

DL **94** FOLORUNSO FATUKASI

3rd Season

Third Jets season • Stopped runs for zero or negative yards on 5.2% of defensive snaps since 2019, the fourth-best rate in the NFL among defensive tackles with at least 300 snaps • Owns 16 tackles, one tackle for loss and one pass defensed this season.

DL **56** HENRY ANDERSON

6th Season

Third Jets season • In his three seasons with the Jets (2018-20), has registered 8.0 sacks and eight passes defensed • Has blocked three kicks in his career, including two in 2018, his first season with the Jets.

LB 48 JORDAN JENKINS

5th Season

Fifth Jets season after re-signing during the offseason • Recorded his first sack in 2020 vs. SF (9/20) after he led the team in sacks (8.0) last year (2019) for the second consecutive season • Since entering the league (2016), has recorded six forced fumbles and five fumble recoveries.

LB 53 BLAKE CASHMAN

2nd Season

Second Jets season • Despite only playing in three games this season, leads the team with five special teams tackles • Returned from Injured Reserve in Week Six at MIA (10/18).

LB 46 NEVILLE HEWITT

6th Season

Third Jets season after re-signing in the offseason • Leads the team with 65 total tackles this season, which ranks 10th in the NFL and first among all undrafted players • One of seven players in the league with 3.0 sacks and two interceptions last season (2019) after starting every game he played, a single season best 12.

LB 55 TARELL BASHAM

4th Season

Third Jets season • Registered his second career strip sack in Week Seven vs. BUF (10/25) • Has matched his single-season career high with 2.0 sacks this season.

CB 35 PIERRE DESIR

7th Season

First Jets season after signing as a FA this offseason • Tied for fifth in the league in interceptions (three) after recording two vs. DEN (10/1), including his first career touchdown (35 yards) • Tied for fifth in the league with six interceptions since the start of the 2019 season.

CB BLESS AUSTIN

2nd Season

Second Jets season • Notched his first game with multiple passes defensed vs. BUF (10/25) •Registered 31 tackles, two passes defensed and a forced fumble in seven games this season.

S 21 MARCUS MAYE

4th Season

Team captain in his fourth Jets season • On Kickoff Weekend at BUF (9/13), registered single game bests in tackles (10), sacks (2.0) and passes defensed (two) while also forcing a fumble • Of his five career interceptions, three have come in the red zone, tied for the most in the league since 2017.

S 32 ASHTYN DAVIS

Rookie

Selected in the Third Round (68th overall) • Appeared in six games this season (two starts) and has registered nine tackles on defense and one special teams tackle while returning two kicks for 43 yards.

KEY RESERVES

S 4 MATTHIAS FARLEY



5th Season

Team captain in his second Jets season • Has registered 24 career special teams tackles • Has produced three interceptions and 11 passes defensed in his career.

CB 34 BRIAN POOLE

5th Season

Second Jets season after re-signing during the offseason • One of just nine cornerbacks with both a sack and an interception this season • One of six defensive backs with 25+ passes defensed, 15+ quarterback hits and 15+ tackles for loss (according to Radar360) since entering the league as an undrafted free agent in 2016 • Tied for fifth in the NFL among undrafted players with 292 tackles since 2016.

BY THE NUMBERS



Cornerback **Pierre Desir** is tied for fifth in the league with three interceptions on the season, including two interceptions vs. DEN (10/1). **Desir** is one of only seven NFL defenders to post multiple interceptions in a single game this season.

Since entering the league in 2017, safety **Marcus Maye** has registered three interceptions in the red zone, tied for the most in the NFL, while his seven passes defensed in the red zone are the most among safeties.

Since the start of 2019, the Jets defense has held running backs to 3.6 yards per carry, the second lowest average in the league over that span.

Kicker **Sam Ficken** connected all five of his field goal attempts vs. DEN (10/1), matching his career-long with a 54-yard make. His five field goals vs. DEN (10/1) were a career high and tied for the second most in a single game in Jets history.

The Jets defense has now scored six touchdowns over the last two seasons under Defensive coordinator **Gregg Williams**, tied for the fourth most in the league behind only BLT (eight), TB (seven) and NE (seven).

Wide receiver **Jamison Crowder** has logged 7+ receptions in his last five games dating back to Week 17 of 2019 (12/29 at BUF). His five game streak is the longest active streak in the NFL and the longest streak in Jets history.

Defensive lineman **Quinnen Williams** has logged eight straight games with three+ tackles. He is the only defensive lineman in the NFL to record at least three tackles in every game this season.

Safety **Marcus Maye** has registered nine run stuffs this season, which is tied for third in the NFL and the most among defensive backs (according to Next Gen Stats).

With 3.0 sacks by defensive backs this season (2.0 by **Marcus Maye** and 1.0 by **Brian Poole**), the Jets are tied for fourth in the NFL with 9.5 sacks by defensive backs since the start of the 2019 season.

Defensive lineman **Henry Anderson** has registered a run stuff on 9.9% of his snaps, the best stuff rate in the league among defenders with at least 250 defensive snaps. His 9 run stuffs are also tied for the third most in the NFL. (according to Next Gen Stats).

Jets defensive backs have combined for 12 tackles for loss through the first eight weeks of the season, the second most among defensive back units in the NFL (according to Radar360).

Since joining the Jets in 2019, wide receiver/punt returner **Braxton Berrios** is averaging 11.3 yards per punt return, the second best average in the league among players with at least 20 punt returns.

17.5

Since 2018, wide receiver **Breshad Perriman** has averaged 17.5 yards per catch, the third best average in the league among all receivers with at least 50 receptions over that span.

24

Safety **Marcus Maye** leads all NFL defensive backs with 24 defensive stops according to Next Gen Stats. Defensive stops are defined as a tackle resulting in a successful play for the defense based on the yards to go by down.

29.3

Rookie running back **La'Mical Perine** has recorded a first down on 29.3 percent of his offensive touches this season, the second best first-down percentage in the league among rookie running backs this season.

46

Quarterback **Sam Darnold** registered a 46-yard rushing touchdown vs. DEN (10/1), the longest rush by quarterback in Jets history. **Darnold** joins Deshaun Watson and Lamar Jackson as the only QBs in the NFL with a 40+ yard rushing touchdown in the last five seasons.

51.6%

Opposing teams have scored touchdowns on just 51.6% of their red zone possessions against the Jets, the fourth best percentage in the league.

60

Rookie punter **Braden Mann** notched a season-long 60-yard punt in Week Eight at KC (11/1), the longest punt by a rookie in franchise history.

65

Linebacker **Neville Hewitt** leads the team with 65 tackles this season, which is 10th among all NFL players and leads the league among undrafted players.

95.8

Wide receiver **Jamison Crowder** is averaging 95.8 yards per game, the fifth-best average in the league.

100+

Wide Receiver **Jamison Crowder** registered 100+ receiving yards in his first three games this season (Weeks 1, 4-5), becoming the seventh player in franchise history to notch three consecutive 100-yard performances.

133

The Jets defense has registered 133 tackles for loss over the last two seasons under Defensive coordinator **Gregg Williams**, the second most in the league over that span.

234

Running back **Frank Gore** has now appeared in the 234 career games since entering the league in 2005, the third most in NFL history among running backs, behind a pair of fullbacks, and former Jets, Lorenzo Neal (239) and Tony Richardson (234).

292

Cornerback **Brian Poole** has registered 292 tackles since entering the league in 2016, the second most in the NFL among cornerbacks over that span (according to Radar360).

12

9.5

3

5

6





CHRISTOPHER WOLD JOHNSON, an owner of the New York Jets since 2000, enters his fourth season as chairman & CEO. A fourth-generation member of the founding family of Johnson & Johnson, he has overseen pivotal changes within the organization, key additions both on and off the field, and an update to the club's brand and uniform for the first time in 20 years.

Last season, Johnson oversaw the hiring of Head Coach Adam Gase and General Manager Joe Douglas as well as the appointment of Hymie Elhai as team president. With the three in place, Johnson established a foundation based on his vision of a winning culture throughout the franchise, showing his commitment to building a durable, successful and united organization.

Before a 6-2 finish to the 2019 season, the unity of the team throughout their tough start resonated with Johnson. "The thing that's so encouraging is that there has never been a moment when somebody casts blame on somebody else," Johnson said in November of 2019. "I think that speaks very highly of the character of this team."

Since Week 10 of 2019, Gase has overseen on-field improvements on both sides of the ball as the Jets improved in almost every major offensive and defensive category. Douglas, hired in June of 2019, added 10 new players prior to the start of last season and has begun to overhaul a roster that currently has over 55 new players from the one he inherited.

Throughout his tenure as chairman & CEO, Johnson has developed a strong bond with his players, working closely with them to advance programs and initiatives important to them. Following the death of George Floyd, Johnson joined the team's virtual team meeting, addressing the group and discussing how they all – Johnson, coaches, executives and players – could use their powerful platform to impact positive change. A message that resonated with players like C.J. Mosley.

"That meant a lot to me and I'm sure to everybody else for him to talk to us," said Mosley of Johnson addressing the team. "He pretty much let us know that anything we needed, he was there to help. He gave out his personal information and he said any guy who wants to call, get together to work something out, he would help."

In a statement, Johnson's Jets expressed, "We will not waste this opportunity to create programs and partnerships of which we, along with the community, can look back on years from now and be proud."

In December of 2018, Johnson donated to five non-profit social justice organizations that aim to combat social inequality and reduce barriers to opportunity. Additionally, he matched donations by Jets players and coaches for charities focused on education, community/police relations, criminal justice reform, as well as other initiatives, including reducing poverty, racial equality and workforce development.

In 2017, Johnson regularly met with the team's leadership council to discuss social justice matters and serve as a resource. Moreover, he accompanied players to the Bronx public defender's office to learn about challenges facing the criminal justice system. In February 2018, he joined the players in sending a letter to New York Governor Andrew Cuomo advocating for bail reform.

As part of the response to the COVID-19 pandemic, Johnson, his family, and the Jets donated \$3 million to support those in need in the New York and New Jersey areas. In March of 2020, they pledged \$1 million to support the United Way of New York City's COVID-19 Community Fund, the United Way of Northern New Jersey's ALICE Recovery Fund and the United Way of Long Island's United Together: A Response Fund for COVID-19. A month later, they donated \$2 million to organizations focused primarily on food insecurity, first responders and regional relief.



CHRISTOPHER JOHNSON

"No region in the country has been affected by COVID-19 more than ours and because of that, our resolve has only grown," Johnson said of the donations. "We would like to extend our support to these organizations who battle daily against an unprecedented challenge. At no time has being a good teammate ever mattered more."


In April of 2019, the organization unveiled three new uniforms, along with a refreshed logo, the first changes to both in over 20 years. "Our goal was to create a modern and innovative look for the future of our franchise," said Johnson. "We believe these uniforms will appeal to fans of all ages and the design is one that both fans and players would be extremely proud to wear. I am extremely excited to usher in the next generation of the New York Jets." In addition to the uniforms and logo, the team also added noticeable changes to the Atlantic Health Jets Training Center to reflect the re-brand and modified fan elements at MetLife Stadium for the 2019 season.

While engaged in all aspects of the organization, Johnson places an emphasis on the team's year-round commitment to the community, primarily through the New York Jets Foundation. The Foundation funds programs that look to

positively influence the lives of young men and women in the tri-state area through the promotion of fitness, youth football support and the prevention of bullying, particularly in disadvantaged communities. Among the charities supported by the Foundation is the club's trail-blazing anti-bullying program, Jets Tackle Bullying. The program aims to tackle all forms of bullying by raising awareness, providing tools for educators and preventing bullying for kids and teens.

A dedicated proponent of autism research and awareness, Johnson works closely with the Johnson Center for Child Health & Development. The center, named for his mother, the late Betty Wold Johnson, aims to advance the understanding of childhood development through clinical care, research and education, as well as raise awareness on Autism Spectrum Disorder and identify medical research to unlock better treatments for children and young adults affected by this condition.

Johnson is also active in various educational endeavors and local philanthropy, supporting a range of initiatives, including charter school construction, as well as encouraging public discourse and exchange of ideas through debating societies.





JOE DOUGLAS begins his second season as general manager of the New York Jets after being named to the position in June of 2019. Now in his 21st season working in the league, Douglas continues to build a roster that includes over 55 new players from the one he inherited.

"A general manager must be more than just a talent evaluator. He must be able to build and sustain a winning culture," Chairman & CEO Christopher Johnson said after announcing Douglas' hire. "That includes a commitment to collaboration and earning the trust of his collogues."

After engaging with the entire organization, Douglas set expectations for his personnel staff, but has also joined with President Hymie Elhai and Head Coach Adam Gase to build the foundation Johnson envisioned in hiring the three.

"You better know what you're looking for and know what you're looking at."

That was advice Douglas recalled from his mentor Ozzie Newsome and he knew what he was looking for from the beginning, making his priorities known the day he was hired.

"This is a game of wills and we are going to try to build a team that can impose their will on other teams and to do that you have to be strong up front," Douglas said when introduced as the team's GM, a point he echoed at the end of the 2019 season. "The line of scrimmage is always going to be a priority here and so it's definitely going to be something that we're going to look to improve every year."

Since becoming GM, Douglas has added over 14 offensive linemen, including free agents George Fant, Connor McGovern and Greg Van Roten, as well as Alex Lewis, a trade acquisition during 2019 training camp and 2020 draft picks Mekhi Becton (first round) and Cameron Clark (fourth round).

The offensive line overhaul was just an element of his first free agency for the Jets. Douglas took a strategic and disciplined approach to filling the team's holes, adding to the depth with players that could not only come in and contribute immediately, but would also fit the team's culture. In addition to the offensive linemen acquired, he brought a

pair of veterans with a combined 27 years of NFL experience, reaching into his past with Super Bowl XLVII MVP Joe Flacco, while also adding the NFL's third all-time leading rusher, Frank Gore.

Douglas also signed cornerback Pierre Desir, linebacker Patrick Onwuasor and wide receiver Breshad Perriman, while retaining key contributors on every level of the defense: linebacker Jordan Jenkins, cornerback Brian Poole and team captain and leader, defensive lineman Steve McLendon, who was extended during the 2019 season.

"It was important for us to bring in those quality players that have the right level of toughness, intelligence, versatility," Douglas said in his recap of the team's free agency decisions. "And then, bring them in on fair market deals."

Despite the added wrinkle that his first draft as general manager was also the NFL's first ever virtual draft as a result of COVID-19 global pandemic, Douglas showed no signs of being a rookie, while drafting from his home. He turned his seven draft picks in 2020, Leonard Williams' expiring contract and a sixth-round pick the team previously acquired into 13 players, including 12 currently on the 2020 roster.

As a result of Douglas' movement in the draft, nine draft picks joined the Jets in 2020 – Becton, wide receiver Denzel Mims, safety Ashtyn Davis, defensive lineman Jabari Zuniga, running back La'Mical Perine, quarterback James Morgan, Clark, cornerback Bryce Hall and punter Braden Mann. Of the nine, five were team captains in college, yet another illustration of Douglas' commitment to character and culture.

Additionally, Douglas added four veteran players with his draft capital, including Lewis, cornerback Nate Hairston and wide receiver Demaryius Thomas during 2019 and defensive back Quincy Wilson during the draft.

While Douglas' first season with the Jets did not end with the desired result, the roster showed resiliency as several players took on unexpected roles for a team that saw just two players start 16 games. The 2019 Jets were forced to use 73 players, including 15 different offensive starting lineups and 14 different defensive starting lineup combinations. Despite the injuries, Douglas buoyed a roster that finished 6-2 over the final eight weeks by acquiring players, in every available avenue possible, throughout the year.



JOE DOUGLAS

In adding three 10+ game starters after June, Douglas was true to his word that the search for players never stops. He added tight end Ryan Griffin as a free agent signing the day before training camp, Lewis in a 2019 training camp trade and Thomas in a Week Two trade with New England, the first such trade between the two franchises in over 25 years.

Lewis, who was re-signed in the 2020 offseason, went on to start 12 games in his first season with the Jets, as part of an offensive line that allowed the 10th fewest sacks in the league over the last eight games. Griffin, who earned a contract extension during the 2019 season, stabilized the tight end position after expected starter Chris Herndon was limited to just one game. Griffin caught five touchdown passes, tied for third in the conference and one of just eight tight ends in franchise history with at least five TD catches. Thomas became the team's third receiver, catching 36 passes for 433 yards while also providing valuable veteran leadership.

Douglas also brought in a number of other key contributors for the 2019 Jets, claiming wide receiver/punt returner Braxton Berrios – who saw action in all 16 games and ranked second in the league in punt return average – following roster reductions. He added Vyncint Smith from the Texans practice squad as the second-year wide receiver would make contributions receiving, running and returning in 13 games as a Jets. Safety Matthias Farley, a free agent signing prior to the start of the season, was a key contributor on special teams, while Hairston, a trade prior to the first game, started six games at cornerback.

Perhaps Douglas' biggest move during his first season with the Jets was the trade of Leonard Williams. Moved to the Giants at the trade deadline, the Jets received a third-round pick in the 2020 NFL Draft and ultimately a fifth-round choice in 2021.

"To Jets nation, you are getting a general manager that is a relentless worker, someone that understands a winning culture, someone that is going to strive to put a product on the field each Sunday that competes for greatness and that I hope will make you proud."

-Joe Douglas

Throughout his time in the league, Douglas has put in the work and paid his dues, working as both a pro and college scout in Baltimore, Chicago and Philadelphia, and helping shape three different Super Bowl championship rosters. Before joining the Jets, he spent the previous three seasons as the vice president of player personnel with the Eagles. In Philadelphia, he was a key component in acquiring many of the players that helped win Super Bowl LII, including the game's MVP, quarterback Nick Foles.

Using every avenue to help improve the team, Douglas was part of a front office that acquired the players who scored all but two of the team's postseason touchdowns, including four of the five scores in the Super Bowl. A trio of 2017 unrestricted free agent signings - LeGarrette Blount, Foles and Alshon Jeffery – as well as a pair of street free agents – Patrick Robinson and Torrey Smith – all contributed scores on the team's title run. The Eagles' leading receiver in the Super Bowl, running back Corey Clement, was signed as an undrafted free agent, while the team's leading rusher in the game, running back Jay Ajayi, joined the club as a midseason trade.

Prior to joining the Eagles, Douglas spent a season as the director of college scouting for Chicago (2015), first working with Gase, the then offensive coordinator for the Bears.

Entering the NFL as a player personnel assistant (2000) the year Baltimore won Super Bowl XXXV, Douglas ascended within the Ravens organization, holding various posts in the organization's scouting department, serving as a national scout (2012-15), Southeast area scout (2009-11), East Coast area scout (2008) and Northeast area scout (2003-07), helping add a number of prominent players via the draft, including the Super Bowl XLVII MVP, Flacco, as well as a number of Pro Bowl players – Ben Grubbs, C.J. Mosley, Justin Tucker and Marshal Yanda.

An All-Atlantic 10 selection, Douglas started 45 consecutive games at tackle for the University of Richmond. Following his collegiate playing career, he transitioned into a volunteer assistant coach role with the Spiders in 1999.

As an offensive and defensive lineman at Lee-Davis (VA) HS, Douglas was recognized as a two-time all-state honoree.

He and his wife, Shannon, have two daughters, Addison and Leighton, and a son, Thomas.

FLIGHT PATH	
New York Jets	2019-Present
General Manager	
Philadelphia Eagles	2016-18
Vice President of Player Personnel	
Chicago Bears	2015
Director of College Scouting	
Baltimore Ravens	2000-14
National Scout	
Southeast Area Scout	2009-11
East Coast Area Scout	2008
Northeast Area Scout	2003-07
Player Personnel Assistant	2000-02
University of Richmond	1999
Volunteer Assistant Coach	

PLAYING CAREER

University of Richmond (Tackle)

1995-9



HYMIE ELHAI begins his second season as the president of the New York Jets after his appointment by Chairman & CEO Christopher Johnson in 2019. Now in his 21st year with the organization, Elhai has ascended to his role as a result of hard work, dedication and a commitment to the New York Jets.

Overseeing all team business operations, Elhai brings his balance and perspective to those various departments, including Communications, Community Relations, Corporate & Premium Partnerships, Events & Game Operations, Facilities, Finance, Information Technology, Legal & Human Resources, Marketing, Security and Ticketing. "For over 20 years Hymie has developed a deep level of respect from both sides of the building," said Johnson. Specifically, I witnessed first-hand, his leadership, communication and organizational acumen."

To that end, a key element of Elhai's role is working closely with General Manager Joe Douglas and Head Coach Adam Gase to integrate football and business operations, providing support and guidance to help both navigate their responsibilities. The relationship between the three form the foundation of Johnson's vision for a unified franchise, one positioning itself for long term success.

During the COVID-19 outbreak, Elhai and his staff have worked closely with New Jersey Governor Phil Murphy's office and the NFL to develop the proper protocols for the Jets. His communication with staff helped manage the unprecedented uncertainty of a global pandemic.

Beginning his Jets career in 2000 as an intern, Elhai previously served as the club's senior vice president, business affairs and general counsel where he was responsible for all legal aspects of the team, including sponsorship, licensing, event, digital media, production and broadcasting agreements, and all employment related matters. Additionally, Elhai provided counsel and guidance to football administration on all planning initiatives prior to his current role.

Born in Queens, NY, Elhai grew up a Jets fan, attending games at Shea Stadium. Those roots run deep in Elhai who is driven to bring success to the Jets, not just for the organization, but for the fans.

"I have a deep appreciation and respect for this franchise and for what it means to our fans," Elhai stated after his appointment.

A Sports Business Journal Forty Under 40 honoree, Elhai is a graduate of Rutgers Law School and The Johns Hopkins University, where he played football and baseball. Elhai resides in Hoboken, NJ.



ADAM GASE begins his second season as the head coach of the New York Jets after posting a 6-2 record over the final eight games, tied for the third most wins in the league over that span. Overall, he led the team to a 7-9 record, a three-win improvement from 2018.

Under Gase, starting quarterbacks have registered a 100+ passer rating 41 times, a number that would tie him for 10th among all NFL franchises since 2013. Additionally, six different quarterbacks (Sam Darnold, Peyton Manning, Jay Cutler, Ryan Tannehill, Matt Moore and Brock Osweiler) have produced a 100+ passer rating performance.

Beginning with his first season in Denver (2009), Gase has coached 17 different players to the Pro Bowl – a list includes 12 offensive players, with multiple players at offensive line, wide receiver and running back.

In his first season as the Jets head coach, Gase led a roster that used the third-most players in the league as a result of injury. Despite the consistent roster change, he oversaw improvements in almost every major category – offensively and defensively – over the season's final eight weeks. In that span (Weeks Nine-17), the offense increased their third-down efficiency by a league-best 15%, allowing just 15 sacks (ninth best), a 22-sack improvement from the first eight weeks. Additionally, the Jets committed just eight turnovers in the last eight games, the 10th fewest in the league.

One of his main charges, quarterback Sam Darnold, improved in every category, as the second-year pro posted highs in completion percentage, yards per attempt, touchdown percentage, while decreasing his interception percentage and recording the league's 10th best passer rating in compiling a 6-2 record to close the second half.

On opening drives, the Jets offense was one of the most proficient in the league, as Gase's script helped the team score 40 points in 2019, tied for ninth in the league, with all 40 points

coming over the season's final 10 weeks. On opening drives, Darnold finished top five in the league in completion percentage, yards per game, touchdowns, sacks taken and passer rating, while wide receiver Jamison Crowder tied for the league lead in receptions on opening drives.

Prior to his appointment as Jets head coach, Gase brought 16 seasons of experience as a coach in the NFL, the last six calling plays for three different franchises, including record-setting offensive output as the offensive coordinator of the Denver Broncos (2013), his first season calling plays in the NFL. In his last position, Gase spent three seasons (2016-18) as the head coach for the Miami Dolphins, where he compiled a 23-25 record and led the franchise to a postseason berth in his first season.

In his first season under Gase's leadership (2016), quarterback Ryan Tannehill completed 67.1% of his passes for a 7.7 yards per attempt average and a 93.5 passer rating, all then career highs, while also leading the league with a red zone passer rating of 119.7 as the Dolphins broke an eight-year playoff drought. Before his time in South Florida, Gase spent a season as the offensive coordinator with the Chicago Bears (2015), improving the team's rushing yardage ranking from No. 27 the season before to No. 11. Under his tutelage, quarterback Jay Cutler finished the season with the highest passer rating (92.3) of his career, threw seven fewer interceptions than the previous season, and posted a single-season-best 2.3 percent interception rate.

Prior to Chicago, Gase served on the Broncos staff in a variety of roles, including offensive coordinator (2013-14), quarter-backs coach (2011-12) and wide receivers coach (2009-10) as Denver won four AFC West titles, three playoff games and an AFC Championship.

In two seasons as the offensive coordinator, Gase oversaw a record-setting offense that produced over 430 yards per game, including 315.8 yards per game passing and 34 points per game, all the best in the league over that span. In 2013, they

ADAM GASE



set NFL single-season records for most points scored (606) and most passing yards (5,444), while five different players (three wide receivers, a tight end and a running back) all scored 10+ touchdowns.

Additionally, Manning established single-season NFL records in passing yards (5,477) and passing touchdowns (55), earning NFL Most Valuable Player honors for his efforts. In three seasons under Gase (2012-14), Manning posted a 131-to-35 touchdown to interception ratio, completing 67.7% of his passes for a passer rating of 107.8.

In his first season as the team's quarterbacks coach (2011), Gase oversaw quarterbacks Kyle Orton and Tim Tebow, as the latter helped guide the team to a division title and a postseason berth. Under Gase, Tebow ran for 660 yards and six touchdowns, at the time, the ninth-highest rushing total by a quarterback since the merger.

He initially served on Denver's staff as the team's wide receivers coach (2009-10). In those years, he coached a pair of Pro Bowlers, first wide receiver Brandon Marshall (2009), who produced 101 receptions for 1,120 yards and 10 touchdowns, and then wide receiver Brandon Lloyd (2010), who led the league with 1,448 yards on 77 receptions (18.8 average).

Before joining the Broncos staff, Gase spent one season with San Francisco as an offensive assistant under Offensive Coordinator Mike Martz, assisting an offense that saw running back Frank Gore produce over 1,000 yards rushing.


Gase entered the NFL ranks with the Detroit Lions in 2003, serving as scouting/coaching assistant for three seasons under Steve Mariucci before becoming an offensive quality control coach in 2006 and the quarterback's coach in 2007 under Rod Marinelli. In his season as quarterbacks coach, Jon Kitna posted 4,068 passing yards, the second-highest total of his 14-year career, finishing sixth in the league in passing yards.

Gase began his coaching career as a defensive graduate assistant at LSU in 2000. He spent the following two seasons on the recruiting staff for Head Coach Nick Saban, winning a Southeastern Conference championship in 2001 and helping recruit a group of players that won the BCS National Championship in 2003.

Gase attended Michigan State University from 1996-99 earning a bachelor's degree. He and his wife, Jennifer, have a daughter, McKenzie, and two sons, A.J. and Wyatt.

FLIGHT PATH

New York Jets	2019-Prese
Miami Dolphins	2016-
Chicago Bears	20
Offensive Coordinator	
Denver Broncos	2009-
Offensive Coordinator	
Quarterbacks	
Wide Receivers	2009-
San Francisco 49ers	20
Offensive Assistant	
Detroit Lions	2003-
Quarterbacks	
Offensive Quality Control	
Scouting/Coaching Assistant	2003-
Louisiana State University	2000-







FRANK BUSH

Assistant Head Coach Defense/Inside Linebackers

- In his second season with the New York Jets, he returns as the team's assistant head coach defense/linebackers. This season marks his 29th season coaching in the NFL, continuing a career that began as a player in 1985.
- In his first season with the Jets, his group saw just two games combined from presumptive starters C.J. Mosley and Avery Williamson due to injuries. As a result, the unit saw five different starters in 2019, receiving the biggest contributions from James Burgess and Neville Hewitt.
- Hewitt, in his second season with the Jets, started all 12 games that he played and finished third on the team with 78 tackles and as one of just seven players with two+ interceptions and two+ sacks last season after posting career highs in both.



SHAWN JEFFERSON

Assistant Head Coach Offense/Wide Receivers

- In his second season with the New York Jets as the team's assistant head coach/wide receivers. 2020 marks his 16th season as a coach in the league, following a 13-year playing career.
- In his first season with the Jets, oversaw a group led by Robby Anderson and Jamison Crowder, as the pair was one of just seven duos league-wide to each post 50+ receptions, 700+ yards and five+ touchdowns. Anderson averaged 15.0 yards per catch, one of just 20 receivers in the league to do so, while Crowder posted a new single season best in reception [78], leading the team with six touchdown receptions. Additionally, Vyncint Smith, added by the Jets from the HST practice squad in-season, became one of just nine wide receivers in the league with at least three receptions of 20+ yards and at least two runs of 10+ yards.



BRANT BOYER

Special Teams Coordinator

- In his fifth season as the special teams coordinator of the New York Jets. In his four seasons guiding the Jets special teams, he has transformed a unit considered by multiple metrics as one of the bottom third in the league to a top five unit in each of the last two seasons, according to FootballOutsiders.com, which compiles the numbers in five key elements of special teams.
- The Jets have had a different primary player at kick returner, punt returner and kicker, as well as a different leading special teams tackler in each of his four seasons as coordinator. Despite the change, his unit has committed just 61 penalties, tied for the fourth fewest of any team in the league, while also posting top 10 rankings in total touchdowns (five), blocked punts (two), forced fumbles (three), kickoff return average (22.9) and kickoff return average against (21.3). His group is also one of just two in the league with an interception.
- Last season (2019), his group finished fourth in the league in special teams DVOA according to FootballOutsiders.com, their second consecutive season in the top five, despite new primary players at kicker (Sam Ficken), punt returner (Braxton Berrios) and kick returner (Ty Montgomery & Vyncint Smith). Overall, the group ranked in the top five in coverage touchdowns (two), punt return average (11.4), kickoff return average against (19.3) and fumble recoveries (two).



DOWELL LOGGAINS

Offensive Coordinator/Quarterbacks

- Returns for his second season with the New York Jets as the team's offensive coordinator/quarterbacks coach, his 15th season as an NFL coach, serving as either an offensive coordinator or quarterbacks coach since 2010.
- Last season (2019), quarterback Sam Darnold improved his numbers from his rookie season, increasing his win total, completion percentage, passing yards, touchdown passes and passer rating, while lowering his interceptions. Darnold finished the final eight games with a 93.3 passer rating, the 10th best in the league among qualified passers in that span. Over the same period, Darnold posted the 11th-highest touchdown percentage and the 10th-lowest interception percentage.
- Additionally, the offense was among the most proficient on opening drives. The Jets offense scored 40 points on their initial possession, tied for the ninth most in the league.
- In compiling a 6-2 record over the final eight games, the offense improved in several key categories, including increasing their scoring by over 10 points per game and ranking top 10 in the league in both sacks allowed (ninth) and giveaways (10th).





GREGG WILLIAMS

Defensive Coordinator

- Returns for his second season with the New York Jets, leading the defense as the team's defensive coordinator. Now in his 30th season coaching in the league, he has served as a head coach for three years and a defensive coordinator for 18.
- His defenses have finished in the top 10 in total defense eight times in his 21 seasons as a head coach or defensive coordinator, including finishing seventh overall in his first season leading the Jets defense (2019). His defenses have twice made the Super Bowl, winning Super Bowl XLIV with the Saints, after holding a Colts team that finished seventh in the league in scoring to just 17 points. He also oversaw a defense that held a Rams offense that led the league in scoring and was the third-highest scoring offense in league history at the time to 10 points less than their season average in Super Bowl XXXIV. Additionally, he has helped 16 different defensive players earn trips to the Pro Bowl, 11 of whom made their first trips under him, including Myles Garrett, Aaron Donald and Sean Taylor.
- In addition to the seventh overall finish in total defense in his first season as Jets defensive coordinator (2019), the defense finished second in the league in rushing defense, allowing just 3.34 yards per carry, a franchise record for a 16-game season. The defense held opponents to zero or negative yards an NFL-high 117 times in 2019. He received contributions from every level on defense as 11 different players registered interceptions, the most in the league and the second most in franchise history. Additionally, 16 different players registered at least a half-sack in 2019, the third most in a season in franchise history. Lastly, 10 different defensive players recorded at least five tackles for loss in 2019 (according to Radar360), the most in the league. Of those 10 players with at least five tackles for loss in 2019, seven registered singleseason highs under him, while undrafted rookie free agent Kyle Phillips, the team's leader in tackles for loss (according to coaches' stats), finished in the top 10 among all rookies.
- Contributing to the franchise single-season best 43 non-offensive points scored by the Jets, his defense scored via interception return (C.J. Mosley, Jamal Adams & Brian Poole), fumble recovery return (Adams) and safety (Poole & James Burgess). Those defensive scores were nothing new, as over his last 10 seasons as a defensive coordinator (2008-11, 14-19), his defenses have provided 35 defensive scores, tied for the seventh most of any team in the league.
- As the team compiled a 6-2 record over their last eight games, the defense ranked in the top six league-wide in scoring defense (18.5), total defense (294.0), third-down defense (33.0%) and red zone touchdown defense (40.9%). The defense also increased their sack total over the final eight weeks.



MACK BROWN

Defensive Assistant

- Returns for his second season with the New York Jets as a
 defensive assistant working with Frank Bush and the team's
 inside linebackers. This marks his second season on the
 defensive side of the ball after previously coaching offense in
 college and high school.
- In his first season with the Jets, helped linebackers James Burgess and Neville Hewitt finish second and third on the team in total tackles respectively. Additionally, he was part of a defensive staff that ranked second in the league with just 3.34 yards per rush allowed, the lowest 16-game average in franchise history. Over the season's final eight games, the defense ranked in the top 10 league-wide in scoring defense (18.5 allowed), total defense (294.0), third-down defense (33.0%), red zone defense (40.9%) and sacks (22).



ANDRE CARTER

Defensive Line

- Returns for his second season with the New York Jets as the team's defensive line coach. A Pro Bowl 13-year veteran as a player, he enters his fourth season as a coach.
- In his first season with the Jets, oversaw a defensive line that was an integral part of the league's number two ranked run defense. The defense, which held opposing ball carriers to just 3.34 yards a carry, forced 117 opposing carries of zero or negative yards, the most in the league.
- Several defensive linemen saw an increase in their production under him, including 10-year veteran Steve McLendon who posted single-season bests in tackles for loss and quarterback hits (according to Radar360), while Folorunso Fatukasi and Nathan Shepherd, both second-year players, saw increased playtime, with Fatukasi finishing third on the team in tackles for loss and Shepherd finishing top five on the team in both tackles for loss and quarterback hits after his return in Week Nine.
- Additionally, he helped undrafted rookie Kyle Phillips finish first on the team in tackles for loss, while Phillips finished in the top 10 in tackles for loss among all rookies and sixth among rookie d-linemen in total tackles (stats according to Radar360).





JIM BOB COOTER

Running Backs

- Returns for his second season with the New York Jets as the team's running backs coach. He has been an offensive coach in the league for the past 11 seasons, including three-anda-half years as an offensive coordinator. He has been part of two staffs that reached the Super Bowl, the Denver Broncos in 2013 and the 2009 Indianapolis Colts.
- In his first season with the Jets, helped free agent signing Le'Veon Bell produce 1,250 yards from scrimmage, one of just six Jets rushers with a 1,200+ scrimmage yards season in the last 20 years. Bell also finished as one of just 10 NFL running backs with 600+ rushing yards and 400+ receiving yards in 2019, while pulling in 66 receptions, one of just seven running backs with 65+ catches in 2019.



JOHN DUNN

Tight Ends

- Returns for his second season with the New York Jets as the team's tight ends coach, his fourth season in the NFL.
- In his first season with the Jets, was without presumptive starter Chris Herndon for all but one game, while veteran Ryan Griffin, signed by the team prior to training camp, posted 34 receptions for 320 yards and a single-season best five touchdowns. In addition to tying for third in the AFC with those five scores, Griffin also became the eighth tight end in franchise history with a season of at least five touchdowns.



DEREK FRAZIER

Assistant Offensive Line

- Returns for his second season with the New York Jets as the team's assistant offensive line coach. After a 20-year college coaching career, he begins his second season in the NFL.
- Last season, he and Offensive Line Coach Frank Pollack oversaw a group that was forced to use 11 different starters and nine different line combinations as a result of injury. Despite the consistent change, the offensive line allowed the ninth-fewest sacks in the league over the last eight games, a 22-sack difference from the season's first eight weeks.



JEFF HAMMERSCHMIDT

Assistant Special Teams

- Returns for his fifth season with the New York Jets as the team's assistant special teams coach. Over the last two seasons, he and Special Teams Coordinator Brant Boyer have helped the special teams to a pair of top five rankings according to FootballOutsiders.com, which compiles the numbers in five key elements of special teams.
- Over the last four seasons, the special teams unit has committed just 61 penalties, tied for the fourth fewest of any team in the league, while also posting top 10 rankings in total touchdowns (five), blocked punts (two), forced fumbles (three), kickoff return average (22.9) and kickoff return average against (21.3). The group is also one of just two in the league with an interception.
- Last season, the special teams finished fourth in the league in special teams DVOA according to FootballOutsiders.com, their second consecutive season in the top five, despite new primary players at kicker (Sam Ficken), punt returner (Braxton Berrios) and kick returner (Ty Montgomery & Vyncint Smith). Overall, the group ranked in the top five in coverage touchdowns (two), punt return average (11.4), kickoff return average against (19.3) and fumble recoveries (two).



BO HARDEGREE

Offensive Assistant

- Returns for his second season with the New York Jets as an offensive assistant, his seventh season as a coach in the league.
- In his first season with the Jets, he was part of an offensive staff that was among the most proficient on opening drives. The Jets offense scored 40 points on their initial possession, tied for the ninth most in the league. Additionally, over the last eight games, the offense improved in several key categories, including increasing their scoring by over 10 points per game and ranking top 10 in the league in both sacks allowed (ninth) and giveaways (10th).





FRANK POLLACK

Offensive Line

- Returns for his second season as the offensive line coach with the New York Jets. After playing the position for eight years in the league, he has been guiding NFL offensive lines for the last 14 seasons, helping to produce All-Pros at center, guard and tackle.
- In his first season with the Jets, the offensive was forced to use 11 different starters and nine different offensive line combinations as a result of injury. The 11 different starting linemen were the second most in the league in 2019, while they had eight different linemen play at least 300 offensive snaps, tied for the most in the league. Despite the consistent change throughout the season, the line allowed the ninth fewest sacks over the season's final eight games, a 22-sack improvement from the first eight weeks.



LEIGH TORRENCE

Assistant Defensive Backs

 Begins his first season with the New York Jets after joining Adam Gase's staff as the assistant defensive backs coach on February 10, 2020. He previously spent four seasons with New Orleans, initially as a Bill Walsh Diversity Coaching Fellow in 2015.



CHIP VAUGHN

Defensive Assistant

 Begins his first season with the New York Jets after joining Adam Gase's staff as a defensive assistant on February 16, 2020. This is his first full-time coaching position in the NFL following five years in college football working with defensive backs at Air Force, Fayetteville State and Winston-Salem State.



JOE VITT

Senior Defensive Assistant/Outside Linebackers

- An NFL coaching veteran for over 40 years, he returns for his second season with the New York Jets as the team's senior defensive assistant/outside linebackers coach. This is the ninth franchise he has worked with in the league after beginning his career in 1979 with the Baltimore Colts.
- In his first season with the Jets, his group saw a career year from both Jordan Jenkins and Tarrell Basham. Jenkins, the fourth-year pro, led the team with a single-season high 8.0 sacks in 2019, becoming one of just eight players in franchise history with consecutive 7.0+ sack seasons. Basham, the third-year pro, saw his most extensive play time in 2019 as he set single-season bests in games played (16), games started (2) and total tackles (36), while registering the first interception, passes defensed (team-leading nine), and fumble recovery of his career. In addition, Basham became one of just the only Jet since 1991 to register a sack, fumble recovery, an interception and blocked punt in the same season, when he accomplished the feat over his final three games.



HINES WARD

Wide Receivers

- Returns for his second season with the New York Jets, and his
 first as the team's wide receivers coach after being promoted
 from offensive assistant this season. Initially joining the team
 during 2019 training camp as part of the NFL Bill Walsh
 Diversity Coaching Fellowship program, he was hired before
 the start of last season as an offensive assistant and is now in
 his third season as a coach in the NFL, following a 14-year Pro
 Bowl career as a wide receiver.
- In his first season with the Jets, he was part of an offensive staff that saw improvement in several categories over the last eight games, including increasing their scoring by over 10 points per game. Additionally, wide receivers Robby Anderson and Jamison Crowder became only the third duo in the AFC to each register 50+ receptions and 700+ receiving yards.





TODD WASHINGTON

Offensive Assistant

- Returns for his second season with the New York Jets as an
 offensive assistant. For Washington, this season marks his eighth
 season coaching in the NFL, following eight years as a player. As
 a coach, he has spent time in three other professional leagues,
 including this iteration of the XFL (prior to the league's start), the
 AAF and the UFL.
- In his first season with the Jets, he was part of an offensive staff that was among the most proficient on opening drives. The Jets offense scored 40 points on their initial possession, tied for the ninth most in the league. Additionally, over the last eight games, the offense improved in several key categories, including increasing their scoring by over 10 points per game and ranking top 10 in the league in both sacks allowed (ninth) and giveaways (10th).



BLAKE WILLIAMS

Defensive Assistant

- Returns for his second season with the New York Jets as a
 defensive assistant working with Andre Carter and the team's
 defensive line. 2020 marks his 14th year coaching football,
 including 11 as a coach in the NFL.
- In his first season with the Jets, he helped defensive linemen Kyle Phillips, Steve McLendon and Folorunso Fatukasi each finish in the top three in tackles for loss, as a key part of a defense that forced 117 opposing carries of zero or negative yards, the most in the league. Additionally, the defensive line was a key contributor to a defense that ranked second in the league with just 3.34 yards per rush allowed, the lowest 16-game average in franchise history.



DENNARD WILSON

Passing Game Coordinator/Defensive Backs

- Returns for his fourth season with the New York Jets and his second as the team's passing game coordinator/defensive backs.
- Last season, he again oversaw a Pro Bowl season from Jamal Adams as the third-year safety led the team in tackles, quarterback hits, forced fumbles, fumble recoveries and defensive touchdowns. Additionally, safety Marcus Maye returned from injury the previous season and started all 16 games, one of just two defensive players to start every game. Both Adams and Maye finished among the top six in completion percentage allowed among safeties with at least 300 coverage snaps last season (according to Next Gen Stats). Cornerback Brian Poole, signed by the team in the offseason, ranked in the top 20 among all NFL corners with at least 400 coverage in both passer rating and completion percentage allowed, while finishing with the seventh best coverage success rate as the nearest defender (according to Next Gen Stats).
- Additionally, over the last seven weeks of 2019, his group saw increased contributions from cornerbacks Arthur Maulet (six defensive snaps prior to Week 10), Bless Austin (returned from NFI in Week 10) and Maurice Canady (claimed in Week 10). In that stretch, the Jets defense ranked in the top third of the league in completion percentage allowed (59.2%), passing yards per game allowed (227.4) and passer rating allowed [83.1].

SALUTE TO SERVICE



SEASON STATISTICS

Won 0 • Lost 8									Rushing			No.	Yds	Avg	Long	TD
Date	٧	V/L		Sc	ore		(Opponent	F.Gore			96	340	3.5	14	0
9/13/2020		L			7-27			ffalo Bills	L.Perine			41	150	3.7	20	1
9/20/2020		L			- 31		San Francis		S.Darnold			18	138	7.7	46t	1
9/27/2020		L			- 36	а	t Indianap		L.Bell T.Johnson			19 6	74 57	3.9 9.5	13 34	0 0
10/1/2020		L			- 37			r Broncos	J.Flacco			5	20	4.0	9	0
10/11/2020 10/18/2020		L)-30)-24			Cardinals	K.Ballage			3	13	4.3	5	0
10/16/2020		L			- 18			Dolphins ffalo Bills	B.Berrios			1	13	13.0	13	0
11/1/2020		Ĺ			- 35	at	: Kansas C		J.Malone			1	12	12.0	12	0
.,,,,====		_	NI -					,	J.Adams T.Wesco			3 1	8 0	2.7 0.0	6 0	1 0
T-4-1 Fi4 D			Ne	W YOR	k Jets		Up	ponent	Team			194	825	4.3	46t	3
Total First Downs Rushing					129 48			187 46	Opponents			226	929	4.1	80t	9
Passing					64			119	Receiving			No.	Yds	Avg	Long	TD
Penalty					17			22	J.Crowder			29	383	13.2	69t	2
3rd Down: Made/Att					30/106			39/94	B.Berrios			23	210	9.1	30t	2
3rd Down Pct.					28.3%			41.5%	J.Smith			14	141	10.1	21	0
4th Down: Made/Att					4/13			4/6	C.Hogan			14	118 101	8.4	27 18	0 0
4th Down Pct.					30.8%			66.7%	C.Herndon B.Perriman			14 11	118	7.2 10.7	22	0
Possession Avg. Total Net Yards					27:18 2072			32:43 3191	K.Ballage			9	67	7.4	21	Ö
Avg. Per Game					259.0			398.9	L.Perine			8	30	3.8	9	0
Total Plays					489			522	D.Mims			6	84	14.0	27	0
Avg. Per Play					4.2			6.1	F.Gore R.Griffin			6 5	35 27	5.8 5.4	9 9	0 0
Net Yards Rushing					825			929	J.Malone			4	16	4.0	13	0
Avg. Per Game					103.1			116.1	L.Bell			3	39	13.0	30	Ö
Total Rushes					194 1247			226	L.Cager			2	35	17.5	19	0
Net Yards Passing Avg. Per Game					155.9			2262 282.8	J.Adams			2 1	14	7.0	7	0
Sacked/Yards Lost					25/195			11/61	V.Smith T.Johnson			1	13 6	13.0 6.0	13 6	0 0
Gross Yards					1442			2323	T.Wesco			i	5	5.0	5	Ö
Attempts/Completio	ns			:	270/153			285/205	Team			153	1442	9.4	69t	4
Completion Pct. Had Intercepted					56.7% 7			71.9% 7	Opponents			205	2323	11.3	48t	16
Punts/Average					44/45.3			24/43.6	Interceptions	,		No.	Yds	Avg	Long	TD
Net Punting Avg.					37.8			41.1	P.Desir B.Poole			3 2	58 15	19.3 7.5	35t 13	1 0
Penalties/Yards					54/519			57/523	A.Williamson			1	21	21.0	21	0
Fumbles/Ball Lost					4/2			8/3	M.Maye			1	0	0.0	0	Ō
Touchdowns					8			27 9	Team			7	94	13.4	35t	1
					3			7				7				
Rushing Passing					4			16	Opponents			,	94	13.4	47t	2
Rushing Passing Returns					4			16 2	Punting	No.	Yds	Avg	Net	ТВ	in Lg	В
Passing Returns	r 0′	ı	02	•	1	04	ОТ	2	Punting B.Mann	44	1992	Avg 45.3	Net 37.8	TB 3	In Lg 8 60	B 0
Passing Returns Score by Quarte			Q2 2!		1 Q3	Q4 26	OT	2 Pts	Punting B.Mann Team	44 44	1992 1992	Avg 45.3 45.3	Net 37.8 37.8	TB 3 3	In Lg 8 60 8 60	B 0 0
Passing Returns	r Q 1	3	Q2 25 82	5	1	Q4 26 50		2	Punting B.Mann Team Opponents	44 44 24	1992 1 992 1 047	Avg 45.3 45.3	Net 37.8 37.8 41.1	TB 3 3 2	In Lg 8 60 8 60 12 59	B 0 0
Passing Returns Score by Quarter Team Opponents	2: 5:	3 9	25 82	5	20 1	26 50	0	2 Pts 94	Punting B.Mann Team Opponents Punt Returns	44 44 24	1992 1992 1047 Ret	Avg 45.3 45.3 43.6	Net 37.8 37.8 41.1 Yds	TB 3 3 2 Avg	In Lg 8 60 8 60	B 0 0
Passing Returns Score by Quarter Team Opponents	2: 5: Ru	3	25	5	1 Q3 20 47	26	0	2 Pts 94 238	Punting B.Mann Team Opponents	44 44 24	1992 1 992 1 047	Avg 45.3 45.3	Net 37.8 37.8 41.1	TB 3 3 2	In Lg 8 60 8 60 12 59 Long	B 0 0 0 TD 0
Passing Returns Score by Quarter Team Opponents Scoring TD S.Ficken C S.Castillo C	2: 5: Ru 0 0	Pa 0 0	25 82 Rt 0 0	PAT 6/6 1/1	1 Q3 20 47 FG 9/10 4/5	26 50 2pt 0	0 0 Sfty 0 0	2 Pts 94 238 Pts 33 13	Punting B.Mann Team Opponents Punt Returns B.Berrios C.Hogan Team	44 44 24	1992 1992 1047 Ret 2 0 2	Avg 45.3 45.3 43.6 FC 13 5	Net 37.8 37.8 41.1 Yds 20 0 20	TB 3 2 Avg 10.0 0.0 10.0	In Lg 8 60 8 60 12 59 Long	B 0 0 0 TD 0
Passing Returns Score by Quarter Team Opponents Scoring S.Ficken S.Castillo B.Berrios	2: 5: Ru 0 0	Pa 0 0 2	25 82 Rt 0 0 0	PAT 6/6 1/1 0/0	1 Q3 20 47 FG 9/10 4/5 0/0	26 50 2pt 0 0	0 0 Sfty 0 0	2 Pts 94 238 Pts 33 13 12	Punting B.Mann Team Opponents Punt Returns B.Berrios C.Hogan Team Opponents	44 44 24	1992 1992 1047 Ret	Avg 45.3 45.3 43.6 FC 13 5 18	Net 37.8 37.8 41.1 Yds 20 0 20 271	TB 3 3 2 Avg 10.0 0.0 10.0 11.8	In Lg 8 60 8 60 12 59 Long 11 0 11 41	B 0 0 0 TD 0 0
Passing Returns Score by Quarter Team Opponents Scoring TD S.Ficken C S.Castillo C B.Berrios 2 J.Crowder 22	2: 50 Ru 0 0 0 0	Pa 0 0 2 2 2	25 82 Rt 0 0 0	PAT 6/6 1/1 0/0 0/0	1 Q3 20 47 FG 9/10 4/5 0/0 0/0	26 50 2pt 0 0 0	0 0 Sfty 0 0 0	2 Pts 94 238 Pts 33 13 12 12	Punting B.Mann Team Opponents Punt Returns B.Berrios C.Hogan Team	44 44 24	1992 1992 1047 Ret 2 0 2	Avg 45.3 45.3 43.6 FC 13 5	Net 37.8 37.8 41.1 Yds 20 0 20 271	TB 3 2 Avg 10.0 0.0 10.0 11.8 Avg	In Lg 8 60 8 60 12 59 Long 11 0 11 41 Long	B 0 0 0 TD 0
Passing Returns Score by Quarter Team Opponents Scoring TD S.Ficken C S.Castillo C B.Berrios 2 J.Crowder 2 P.Desir 1	25 54 Ru 0 0 0 0 0	Pa 0 0 2 2 0 0	25 82 Rt 0 0 0 0	PAT 6/6 1/1 0/0 0/0 0/0	1 Q3 20 47 FG 9/10 4/5 0/0 0/0 0/0	26 50 2pt 0 0 0 0	0 0 Sfty 0 0 0	2 Pts 94 238 Pts 33 13 12 12 6	Punting B.Mann Team Opponents Punt Returns B.Berrios C.Hogan Team Opponents Kickoff Retur J.Malone	44 44 24	1992 1992 1047 Ret 2 0 2	Avg 45.3 45.3 43.6 FC 13 5 18 11	Net 37.8 37.8 41.1 Yds 20 0 20 271 Yds 140	TB 3 2 Avg 10.0 0.0 10.0 11.8 Avg 20.0	In Lg 8 60 8 60 12 59 Long 11 0 11 41 Long	B 0 0 0 TD 0 0 0 TD
Passing Returns Score by Quarter Team Opponents Scoring TD S.Ficken C S.Castillo C B.Berrios 2 J.Crowder 2 P.Desir 1 J.Adams 1	2: 50 Ru 0 0 0 0	Pa 0 0 2 2 2	25 82 Rt 0 0 0	PAT 6/6 1/1 0/0 0/0 0/0 0/0	1 Q3 20 47 FG 9/10 4/5 0/0 0/0 0/0 0/0 0/0	26 50 2pt 0 0 0	0 0 Sfty 0 0 0	2 Pts 94 238 Pts 33 13 12 12 6 6	Punting B.Mann Team Opponents Punt Returns B.Berrios C.Hogan Team Opponents Kickoff Return J.Malone T.Johnson	44 44 24	1992 1992 1047 Ret 2 0 2	Avg 45.3 45.3 43.6 FC 13 5 18 11 No.	Net 37.8 37.8 41.1 Yds 20 0 20 271 Yds 140 83	TB 3 3 2 Avg 10.0 0.0 11.8 Avg 20.0 20.8	In Lg 8 60 8 60 12 59 Long 11 0 41 Long 40 25	B 0 0 0 TD 0 0 0 0
Passing Returns Score by Quarter Team Opponents Scoring TD S.Ficken C S.Castillo C B.Berrios 2 J.Crowder 2 P.Desir 1	2: 50 Ru 0 0 0 0 0	Pa 0 0 2 2 2 0 0 0	25 82 Rt 0 0 0 0 1	PAT 6/6 1/1 0/0 0/0 0/0	1 Q3 20 47 FG 9/10 4/5 0/0 0/0 0/0	26 50 2pt 0 0 0 0	0 0 Sfty 0 0 0 0	2 Pts 94 238 Pts 33 13 12 12 6	Punting B.Mann Team Opponents Punt Returns B.Berrios C.Hogan Team Opponents Kickoff Retur J.Malone T.Johnson A.Davis	44 44 24	1992 1992 1047 Ret 2 0 2	Avg 45.3 43.6 FC 13 5 18 11 No. 7	Net 37.8 37.8 41.1 Yds 20 0 20 271 Yds 140 83 43	TB 3 3 2 Avg 10.0 0.0 11.8 Avg 20.0 20.8 21.5	In Lg 8 60 8 60 12 59 Long 11 0 11 41 Long 40 25 27	B 0 0 0 TD 0 0 0 TD
Passing Returns Score by Quarter Team Opponents Scoring TD S.Ficken C S.Castillo C B.Berrios J.Crowder 2 P.Desir 1 J.Adams 1 S.Darnold 1 L.Perine 1 Team 8	23 55 Ru 0 0 0 0 0 0 1 1 1 1 3	Pa 0 0 0 2 2 0 0 0 0 0 4	25 82 Rt 0 0 0 0 1 0 0 0	PAT 6/6 1/1 0/0 0/0 0/0 0/0 0/0 0/0 7/7	1 Q3 20 47 FG 9/10 4/5 0/0 0/0 0/0 0/0 0/0 13/15	26 50 2pt 0 0 0 0 0 0	Sfty 0 0 0 0 0 0 0 0 0	2 Pts 94 238 Pts 33 13 12 12 6 6 6 6 94	Punting B.Mann Team Opponents Punt Returns B.Berrios C.Hogan Team Opponents Kickoff Return J.Malone T.Johnson	44 44 24	1992 1992 1047 Ret 2 0 2	Avg 45.3 45.3 43.6 FC 13 5 18 11 No.	Net 37.8 37.8 41.1 Yds 20 0 20 271 Yds 140 83	TB 3 3 2 Avg 10.0 0.0 11.8 Avg 20.0 20.8	In Lg 8 60 8 60 12 59 Long 11 0 41 Long 40 25	B 0 0 0 TD 0 0 0 0
Passing Returns Score by Quarte Team Opponents Scoring TD S.Ficken CO S.Castillo CO B.Berrios 2 J.Crowder 2 P.Desir 1 J.Adams 1 S.Darnold 1 L.Perine 1	23 55 Ru 0 0 0 0 0 0 1 1 1 1 3	Pa 0 0 0 2 2 0 0 0 0 0 0 0 0 0 0 0 0 0 0	25 82 Rt 0 0 0 0 1 0 0	PAT 6/6 1/1 0/0 0/0 0/0 0/0 0/0 0/0 0/0 0/0	1 Q3 20 47 FG 9/10 4/5 0/0 0/0 0/0 0/0 0/0 0/0 0/0 0/0 0/0	26 50 2pt 0 0 0 0 0 0	0 0 Sfty 0 0 0 0 0	2 Pts 94 238 Pts 33 13 12 12 6 6 6 6	Punting B.Mann Team Opponents Punt Returns B.Berrios C.Hogan Team Opponents Kickoff Return J.Malone T.Johnson A.Davis L.Perine B.Berrios J.Crowder	44 44 24	1992 1992 1047 Ret 2 0 2	Avg 45.3 45.3 43.6 FC 13 5 18 11 No. 7 4 2 2 1 1 1	Net 37.8 37.8 41.1 Yds 20 0 20 271 Yds 140 83 43 22 13 8	TB 3 3 2 Avg 10.0 0.0 11.8 Avg 20.0 20.8 21.5 11.0 13.0 8.0	In Lg 8 60 8 60 12 59 Long 11 0 11 41 Long 40 25 27 18 13 8	## O O O O O O O O O O O O O O O O O O
Passing Returns Score by Quarter Team Opponents Scoring S.Ficken S.Castillo B.Berrios J.Crowder P.Desir J.Adams S.Darnold L.Perine Team Opponents 27	23 55 Ru 0 0 0 0 0 1 1 1 1 3 9	Pa 0 0 0 2 2 0 0 0 0 4 16	25 82 Rt 0 0 0 0 1 0 0 0 1 2	PAT 6/6 1/1 0/0 0/0 0/0 0/0 0/0 0/0 7/7 26/26	1 Q3 20 47 FG 9/10 4/5 0/0 0/0 0/0 0/0 0/0 0/0 13/15 16/21	26 50 2pt 0 0 0 0 0 0	0 0 Sfty 0 0 0 0 0 0	2 Pts 94 238 Pts 33 13 12 12 6 6 6 6 94	Punting B.Mann Team Opponents Punt Returns B.Berrios C.Hogan Team Opponents Kickoff Retur J.Malone T.Johnson A.Davis L.Perine B.Berrios J.Crowder V.Smith	44 44 24	1992 1992 1047 Ret 2 0 2	Avg 45.3 45.3 43.6 FC 13 5 18 11 No. 7 4 2 2 1 1	Net 37.8 37.8 41.1 Yds 20 0 20 271 Yds 140 83 43 22 13 8 7	TB 3 3 2 Avg 10.0 0.0 11.8 Avg 20.0 20.8 21.5 11.0 13.0 8.0 7.0	In Lg 8 60 8 60 12 59 Long 11 0 11 41 Long 40 25 27 18 13 8 7	## Company of the com
Passing Returns Score by Quarter Team Opponents Scoring S.Ficken S.Castillo B.Berrios J.Crowder P.Desir J.Adams S.Darnold L.Perine Team Opponents 27 2-Pt. Conversion	23 50 Ru 0 0 0 0 0 0 1 1 1 1 3 9	Pa 0 0 2 2 0 0 0 0 4 16 m 0/1,	28 82 Rt 0 0 0 0 1 0 0 0 1 2	PAT 6/6 1/1 0/0 0/0 0/0 0/0 0/0 0/0 7/7 26/26	1 Q3 20 47 FG 9/10 4/5 0/0 0/0 0/0 0/0 0/0 13/15 16/21 0/1	26 50 2pt 0 0 0 0 0 0 0 0 0 0 0 0	0 0 Sfty 0 0 0 0 0 0 0 0 0	2 Pts 94 238 Pts 33 13 12 12 6 6 6 94 238	Punting B.Mann Team Opponents Punt Returns B.Berrios C.Hogan Team Opponents Kickoff Return J.Malone T.Johnson A.Davis L.Perine B.Berrios J.Crowder	44 44 24	1992 1992 1047 Ret 2 0 2	Avg 45.3 45.3 43.6 FC 13 5 18 11 No. 7 4 2 2 1 1 1	Net 37.8 37.8 41.1 Yds 20 0 20 271 Yds 140 83 43 22 13 8	TB 3 3 2 Avg 10.0 0.0 10.0 11.8 Avg 20.0 20.8 21.5 11.0 13.0 8.0 7.0 17.6	In Lg 8 60 8 60 12 59 Long 11 0 11 41 Long 40 25 27 18 13 8	## O O O O O O O O O O O O O O O O O O
Passing Returns Score by Quarter Team Opponents Scoring S.Ficken S.Castillo B.Berrios J.Crowder P.Desir J.Adams S.Darnold L.Perine Team Opponents 27	23 Ru 0 0 0 0 0 1 1 1 3 9 1 1 3 9	Pa 0 0 2 2 0 0 0 0 4 16 m 0/1, asham	28 82 Rt 0 0 0 0 1 0 0 0 1 2 0 0 0 0 1 2 0 0 0 0	PAT 6/6 1/1 0/0 0/0 0/0 0/0 0/0 0/0 7/7 26/26 M.Maye	1 Q3 20 47 FG 9/10 4/5 0/0 0/0 0/0 0/0 0/0 0/0 13/15 16/21 0/1 2.0, J.Fra	26 50 2pt 0 0 0 0 0 0 0 0 0 0 0 0	0 0 Sfty 0 0 0 0 0 0 0 0 0	2 Pts 94 238 Pts 33 13 12 12 6 6 6 94 238	Punting B.Mann Team Opponents Punt Returns B.Berrios C.Hogan Team Opponents Kickoff Retur J.Malone T.Johnson A.Davis L.Perine B.Berrios J.Crowder V.Smith Team Opponents Field Goals	44 44 24	1992 1992 1047 Ret 2 0 2	Avg 45.3 45.3 43.6 FC 13 5 18 11 No. 7 4 2 2 2 1 1 1 1 18 13	Net 37.8 37.8 41.1 Yds 20 0 20 271 Yds 140 83 43 22 13 8 7	TB 3 3 2 Avg 10.0 0.0 11.8 Avg 20.0 20.8 21.5 11.0 13.0 8.0 7.0	In Lg 8 60 8 60 12 59 Long 11 0 11 41 Long 40 25 27 18 13 8 7 40	## Company of the com
Passing Returns Score by Quarter Team Opponents Scoring TD S.Ficken C S.Castillo C B.Berrios 2 J.Crowder 2 J.Crowder 2 J.Adams 1 S.Darnold 1 L.Perine 1 Team 8 Opponents 27 2-Pt. Conversion Sacks: Q.Williams	23 Ru 0 0 0 0 0 1 1 1 3 9 1 1 3 9	Pa 0 0 2 2 0 0 0 0 4 16 m 0/1, asham	28 82 Rt 0 0 0 0 1 0 0 0 1 2 0 0 0 0 1 2 0 0 0 0	PAT 6/6 1/1 0/0 0/0 0/0 0/0 0/0 0/0 7/7 26/26 M.Maye	1 Q3 20 47 FG 9/10 4/5 0/0 0/0 0/0 0/0 0/0 0/0 13/15 16/21 0/1 2.0, J.Fra	26 50 2pt 0 0 0 0 0 0 0 0 0 0 0 0	0 0 Sfty 0 0 0 0 0 0 0 0 0	2 Pts 94 238 Pts 33 13 12 12 6 6 6 94 238	Punting B.Mann Team Opponents Punt Returns B.Berrios C.Hogan Team Opponents Kickoff Retur J.Malone A.Davis L.Perine B.Berrios J.Crowder V.Smith Team Opponents Field Goals S.Ficken	44 44 24	1992 1992 1047 Ret 2 0 2	Avg 45.3 45.3 43.6 FC 13 5 18 11 No. 7 4 2 2 1 1 1 18 13 18 10 0/0	Net 37.8 37.8 41.1 Yds 20 0 20 271 Yds 140 83 43 22 13 8 7 316 339 20-29 3/3	TB 3 3 2 Avg 10.0 0.0 10.0 11.8 Avg 20.0 20.8 21.5 11.0 13.0 8.0 7.0 17.6 26.1 30-39 4/4	In Lg 8 60 8 60 12 59 Long 11 0 11 41 Long 40 25 27 18 13 8 7 40 58 40-49 1/ 1	B 0 0 0 0 0 0 0 0 0 0 0 0 0 0 0 0 0 0 0
Passing Returns Score by Quarter Team Opponents Scoring TD S.Ficken C S.Castillo C B.Berrios 2 J.Crowder 2 J.Crowder 2 J.Adams 1 S.Darnold 1 L.Perine 1 Team 8 Opponents 27 2-Pt. Conversion Sacks: Q.Williams	23 Ru 0 0 0 0 0 1 1 1 3 9 1 1 3 9	Pa 0 0 2 2 0 0 0 0 4 16 m 0/1, asham	28 82 Rt 0 0 0 0 1 0 0 0 1 2 0 0 0 0 1 2 0 0 0 0	PAT 6/6 1/1 0/0 0/0 0/0 0/0 0/0 0/0 7/7 26/26 M.Maye	1 Q3 20 47 FG 9/10 4/5 0/0 0/0 0/0 0/0 0/0 0/0 13/15 16/21 0/1 2.0, J.Fra	26 50 2pt 0 0 0 0 0 0 0 0 0 0 0 0	0 0 Sfty 0 0 0 0 0 0 0 0 0 0	2 Pts 94 238 Pts 33 13 12 12 6 6 6 94 238	Punting B.Mann Team Opponents Punt Returns B.Berrios C.Hogan Team Opponents Kickoff Return J.Malone T.Johnson A.Davis L.Perine B.Berrios J.Crowder V.Smith Team Opponents Field Goals S.Ficken S.Castillo	44 44 24	1992 1992 1047 Ret 2 0 2	Avg 45.3 45.3 43.6 FC 13 5 18 11 No. 7 4 2 2 1 1 1 18 13 13 11 19 0/0 0/0	Net 37.8 37.8 41.1 Yds 20 0 20 271 Yds 140 83 43 22 13 8 7 316 339 20-29 3/3 1/1	TB 3 3 2 Avg 10.0 0.0 11.0 11.8 Avg 20.0 20.8 21.5 11.0 13.0 8.0 7.0 17.6 26.1 30-39 4/4 1/1	In Lg 8 60 8 60 12 59 Long 11 0 11 41 Long 40 25 27 18 13 8 7 40 58 40-49 1/1 1/2	B 0 0 0 0 0 0 0 0 0 0 0 0 0 0 0 0 0 0 0
Passing Returns Score by Quarter Team Opponents Scoring TD S.Ficken C S.Castillo C B.Berrios 2 J.Crowder 2 J.Crowder 2 J.Adams 1 S.Darnold 1 L.Perine 1 Team 8 Opponents 27 2-Pt. Conversion Sacks: Q.Williams	23 Ru 0 0 0 0 0 1 1 1 3 9 1 1 3 9	Pa 0 0 2 2 0 0 0 0 4 16 m 0/1, asham	28 82 Rt 0 0 0 0 1 0 0 0 1 2 0 0 0 0 1 2 0 0 0 0	PAT 6/6 1/1 0/0 0/0 0/0 0/0 0/0 0/0 7/7 26/26 M.Maye	1 Q3 20 47 FG 9/10 4/5 0/0 0/0 0/0 0/0 0/0 0/0 13/15 16/21 0/1 2.0, J.Fra	26 50 2pt 0 0 0 0 0 0 0 0 0 0 0 0	0 0 Sfty 0 0 0 0 0 0 0 0 0 0	2 Pts 94 238 Pts 33 13 12 12 6 6 6 94 238	Punting B.Mann Team Opponents Punt Returns B.Berrios C.Hogan Team Opponents Kickoff Retur J.Malone A.Davis L.Perine B.Berrios J.Crowder V.Smith Team Opponents Field Goals S.Ficken	44 44 24	1992 1992 1047 Ret 2 0 2	Avg 45.3 45.3 43.6 FC 13 5 18 11 No. 7 4 2 2 1 1 1 18 13 18 10 0/0	Net 37.8 37.8 41.1 Yds 20 0 20 271 Yds 140 83 43 22 13 8 7 316 339 20-29 3/3	TB 3 3 2 Avg 10.0 0.0 10.0 11.8 Avg 20.0 20.8 21.5 11.0 13.0 8.0 7.0 17.6 26.1 30-39 4/4	In Lg 8 60 8 60 12 59 Long 11 0 11 41 Long 40 25 27 18 13 8 7 40 58 40-49 1/ 1	B 0 0 0 0 0 0 0 0 0 0 0 0 0 0 0 0 0 0 0

Fumbles Lost: C.Herndon 2 Total: 2

Opponent Fumble Recoveries: B.McDougald 1, J.Willis 1, J.Franklin-Myers 1 **Total: 3**

Passing	Att	Cmp	Yds	Cmp%	Yds/Att	TD	TD%	Int	Int%	Long	Sack	Lost	Rating
S.Darnold	191	112	1045	58.6%	5.5	3	1.6%	6	3.1%	69t	19/	124	65.9
J.Flacco	79	41	397	51.9%	5.0	1	1.3%	1	1.3%	52	5/	55	65.2
J.Smith	0	0	0	0.0%	0.0	0	0.0%	0	0.0%	0	1/	16	0.0
Team	270	153	1442	56.7%	5.3	4	1.5%	7	2.6%	69t	25/	195	65.7
Opponents	285	205	2323	71.9%	8.2	16	5.6%	7	2.5%	48t	11/	61	104.5

DEFENSIVE STATISTICS



DEFENSIVE STATISTICS

Player	Total	Solo	Asts	TFL	Sacks	Yards	QH	INT	Yards	PD	FF	FR	Yards
Neville Hewitt	65	40	25	1	0.0	0.0	2	0	0	2	0	0	0
Avery Williamson NWT	59	36	23	0	0.0	0.0	0	1	21	3	0	0	0
Marcus Maye	47	27	20	3	2.0	6.0	2	1	0	4	1	0	0
Pierre Desir	44	35	9	2	0.0	0.0	0	3	58	7	1	0	0
Brian Poole	42	33	9	2	1.0	0.0	2	2	15	7	0	0	0
Bradley McDougald IR	35	22	13	0	0.0	0.0	0	0	0	3	0	1	-2
Bless Austin	31	25	6	2	0.0	0.0	1	0	0	2	1	0	0
Quinnen Williams	31	18	13	7	3.0	25.0	5	0	0	1	1	0	0
Henry Anderson	16	7	9	1	0.0	0.0	1	0	0	0	0	0	0
Folorunso Fatukasi	16	7	9	1	0.0	0.0	0	0	0	1	0	0	0
Steve McLendon NWT	14	8	6	0	0.0	0.0	0	0	0	0	0	0	0
Tarell Basham	13	9	4	2	2.0	13.0	7	0	0	1	1	0	0
John Franklin-Myers	11	4	7	2	1.0	11.0	6	0	0	1	0	1	0
Kyle Phillips ^{IR}	11	7	4	3	0.0	0.0	1	0	0	0	0	0	0
Ashtyn Davis	9	5	4	0	0.0	0.0	0	0	0	0	0	0	0
Bryce Huff	9	7	2	3	1.0	1.0	1	0	0	1	0	0	0
Lamar Jackson	9	9	0	1	0.0	0.0	0	0	0	1	0	0	0
Jordan Jenkins	9	6	3	1	1.0	5.0	2	0	0	0	0	0	0
Harvey Langi	6	5	1	0	0.0	0.0	0	0	0	1	0	0	0
Nate Hairston NWT	5	4	1	1	0.0	0.0	0	0	0	0	0	0	0
Frankie Luvu ^{IR}	4	2	2	0	0.0	0.0	0	0	0	0	0	0	0
Alec Ogletree	3	3	0	3	0.0	0.0	0	0	0	0	0	0	0
Nathan Shepherd	2	0	2	0	0.0	0.0	1	0	0	0	0	0	0
Matthias Farley	1	1	0	0	0.0	0.0	0	0	0	0	0	0	0
Quincy Wilson	1	1	0	1	0.0	0.0	0	0	0	0	0	0	0
Jabari Zuniga	1	0	1	0	0.0	0.0	0	0	0	0	0	0	0
Jordan Willis NWT	0	0	0	0	0.0	0.0	0	0	0	0	0	1	0
	494	321	173	36	11	61	31	7	94	35	5	3	-2

SPECIAL TEAMS TACKLES ADDITIONAL STATS

Player	Totals	Tackles	Assists
Blake Cashman	5	3	2
Matthias Farley	4	4	0
Ryan Griffin	4	2	2
Thomas Hennessy	3	2	1
Harvey Langi	3	3	0
Frankie Luvu ^{IR}	3	0	3
Braden Mann	3	3	0
Vyncint Smith	3	1	2
Tarell Basham	2	1	1
Daniel Brown	2	2	0
Neville Hewitt	2	1	1
Arthur Maulet	2	1	1
Josh Adams	1	1	0
Ashtyn Davis	1	1	0
Javelin Guidry	1	0	1
Bryce Hager	1	1	0
Nate Hairston NWT	1	1	0
Lamar Jackson	1	0	1
Bradley McDougald ^{IR}	1	1	0
Greg Van Roten	1	1	0
Totals	44	29	15

Touchdowns: 1 INT (P. Desir vs. DEN, 10.1) Safety: 0

SPECIAL TEAMS STATS

Touchdowns: 0
Blocked Punt: 0
Blocked Field Goal: 0
Blocked FG Return: 0
Blocked Extra Point: 0
Forced Fumbles: 0
Fumble Recoveries: 0

Key: TFL = Tackles for Loss, QH = Quarterback Hits, INT = Interception, FF = Forced Fumbles, FR = Fumble Recovery, PD = Pass Defensed

Reserve/Injured | NWT Not With Team



PLAYER PARTICIPATION

			1	2	3	4	5	6	7	8	9	11	12	13	14	15	16	17	Н	OME	ROA	D
No.	Pos.	Name	الاجة المال 9/13	9/20	9/27	10/1	10/11	10/18	100	11/1		11/22	11/29	(2.20)	12/13		12/27	1/3	GP	GS	DNP	IA
36 96	RB DL	Adams, Josh Anderson, Henry	X	X DL	PS X	PS DL	PS X	PS X	PS X	PS DL									2 8	0	0 0	0
68 31	OL CB	Andrews, Josh Austin, Bless	X CB	X CB	X CB	X CB	X IA	X	LG CB	X CB									8 7	1	0	0 1
29 93	RB LB	Ballage, Kalen Basham, Tarell	NWT OLB	X	X OLB	X OLB	NWT X	NWT X	NWT X	NWT X									3 8	0	0	0 0
77	Τ	Becton, Mekhi	LT	LT	LT	Χ	IA	IA	LT	LT									6	5	0	2
26 10	RB WR	Bell, Le'Veon Berrios, Braxton	RB X	IR X	IR WR	IR X	RB X	NWT X	NWT WR	NWT X									2 8	2	0 0	0
87 35	TE CB	Brown, Daniel Brown, Kyron	X PUP	X PUP	X PUP	X PUP	X PUP	X PUP	X PUP	X PUP									8 0	0	0 0	0 0
86	WR CB	Cager, Lawrence Campbell, Elijah	PS NWT	PS NWT	WR NWT	X NWT	PS/IR NWT	PS/IR NWT	PS/IR NWT	PS NWT									2	1	0	0
53	LB	Cashman, Blake	ILB	IR	IR	IR	IR	Χ	Χ	IA									3	1	0	1
6 37	K/P S	Castillo, Sergio Christian, Marqui	NWT NWT	NWT NWT	Χ	NWT IA	NWT IA	PS NWT	K NWT	K NWT									2	Ō	0	2
72 82	OL WR	Clark, Cameron Crowder, Jamison	IR WR	IR IA	IR IA	IR WR	IR WR	IR WR	IA IA	IA IA									0 4	0 4	0 0	2 4
14 32	QB S	Darnold, Sam Davis, Ashtyn	QB X	QB S	QB IA	QB IA	IA X	IA X	QB X	QB S									6	6 2	0	2
56 35	LB CB	Dawkins, Noah Desir, Pierre	NWT CB	NWT X	PS CB	PS CB	PS CB	PS CB	PS CB	PS CB									0	0 7	0	0
75	Т	Edoga, Chuma	DNP	DNP	RT	LT	RT	RT	Χ	DNP									5	4	3	0
3 76	QB T	Fales, David Fant, George	PS RT	PS RT	PS IA	PS RT	PS LT	PS LT	PS RT	NWT RT									0 7	0 7	0 0	0 1
41 94	S DL	Farley, Matthias Fatukasi, Folorunso	X X	X	X	X X	X	X X	X DL	X X									8 8	0 1	0 0	0
9	K LB	Ficken, Sam Finch, Sharif	K NWT	K NWT	K NWT	K NWT	K NWT	K NWT	IA NWT	IA NWT									6 0	0	0 0	2
5 91	QB DL	Flacco, Joe Franklin-Myers, John	IA IA	IA X	IA X	X	QB X	QB X	DNP X	DNP DL									3	2	2	3
21	RB	Gore, Frank	RB	RB	RB	RB	Χ	RB	RB	RB									8	7	0	0
84 40	TE CB	Griffin, Ryan Guidry, Javelin	X PS	X PS	X PS	X	TE X	X	X DNP	X									8 4	1 0	0 1	0 0
58 25	LB CB	Hager, Bryce Hairston, Nate	NWT X	NWT IA	PS X	PS NWT	PS NWT	PS NWT	X NWT	X NWT									2	0	0 0	0 1
37	CB S	Hall, Bryce Hampton, Saguan	NFI NWT	NFI NWT	NFI NWT	NFI NWT	NFI NWT	NFI NWT	NFI NWT	NFI NWT									0	0	0	0
78	OL LS	Hance, Blake	NWT LS	NWT LS	PS LS	PS LS	PS LS	PS LS	PS LS	PS LS									0	0	0	0
42 89	TE	Hennessy, Thomas Herndon, Chris	TE	TE	TE	TE	Χ	TE	TE	TE									8	7	0	0
46 15	LB WR	Hewitt, Neville Hogan, Chris	ILB X	ILB WR	ILB WR	ILB WR	ILB WR	ILB IR	ILB IR	ILB IR									8 5	8 4	0 0	0 0
47 38	DL CB	Huff, Bryce Jackson, Lamar	IA PS	IA PS	X PS	X	X CB	X CB	X X	X									6 5	0 2	0 0	2
39 48	S LB	Jackson, Bennett Jenkins, Jordan	PS OLB	PS OLB	PS OLB	PS OLB	PS OLB	PS OLB	PS OLB	PS OLB									0 8	0	0	0
25 45	RB TE	Johnson, Ty Kaufusi, Bronson	NWT PS	NWT PS	NWT PS	NWT PS	IA PS	X PS	X PS	X PS									3	0	0	1 0
65	OL	Kaufusi, Corbin	PS	PS	PS	PS	PS	PS	PS	PS									0	0	0	0
44 71	LB OL	Langi, Harvey Lewis, Alex	X LG	X LG	X LG	X LG	X LG	X LG	X IA	X LG									8 7	0 7	0 0	0 1
33 50	CB LB	Lewis, Zane Luvu, Frankie	PS X	PS X	PS X	PS X	PS X	PS X	PS IR	PS IR									0 6	0	0 0	0
83 7	WR P	Malone, Josh Mann, Braden	X P	X P	X P	X P	NWT P	PS P	PS P	PS P									4 8	0	0	0
23	ĊB S	Maulet, Arthur Maye, Marcus	X S	X S	IR S	IR S	IR S	IR S	IR S	X S									3	0	0	0
20 69	OL	McDermott, Conor	Χ	X	Χ	Χ	Χ	Χ	Χ	Χ									8	0	0	0
30 60	S OL	McDougald, Bradley McGovern, Connor	S C	S C	S C	S C	S C	S C	S C	IR C									7 8	7 8	0 0	0
99 11	DL WR	McLendon, Steve Mims, Denzel	DL IA	DL IR	DL IR	DL IR	DL IR	DL IR	NWT WR	NWT WR									6 2	6 2	0	0 1
18 81	WR WR	Moncrief, Donte Montgomery, D.J.	PS/IR PS				PS PS	NWT PS	NWT PS	NWT PS									0 0	0	0	0
4	QB	Morgan, James	IA	IA	IA	IA	IA	IA	IA	IA									0	0	0	8
61 52	OL LB	Murray, Jimmy Ogletree, Alec	PS PS	PS ILB	DNP DNP	PS X	DNP NWT	DNP NWT	DNP NWT	IA NWT									0 2	0	4	Ö
51 22	LB RB	Onwuasor, Patrick Perine, La'Mical	IR IA	IR X	IR X	IR X	IR X	IR X	IR X	IR X									0 7	0	0 0	0 1
19 98	WR DL	Perriman, Breshad Phillips, Kyle	WR X	WR X	IA X	IA X	IA DL	WR DL	WR DL	IA IR									4 7	4 3	0	4 0
34 18	CB WR	Poole, Brian	CB PS	X PS	CB PS	X PS	CB PS	CB PS	CB PS	CB DNP									8 0	6	0	0
97	DL	Scott, Jaleel Shepherd, Nathan	Χ	Χ	Χ	IA	Χ	IA	Χ	Χ									6	0	Ö	2
79 16	DL WR	Smart, Tanzel Smith, Jeff	NWT IR	NWT IR	NWT IR	NWT WR	NWT WR	PS WR	PS X	PS WR									0 5	0 4	0	0
17 43	WR TE	Smith, Vyncint Travis, Ross	IR PS	IR PS	IR PS	IR PS	IR PS	X PS	X PS	X PS									3 0	0 0	0 0	0
62 85	G TE	Van Roten, Greg Wesco, Trevon	RG X	RG TE	RG X	RG X	RG X	RG X	RG X	RG TE									8	8	0	0
8 95	QB DL	White, Mike Williams, Quinnen	DNP DL	DNP DL	DNP DL	NWT DL	DNP DL	DNP DL	PS DL	PS DL									0	0	5 0	0
54	LB	Williamson, Avery	IA	X	ILB	ILB	ILB	ILB	ILB	ILB									7	6	0	1
55 27	LB CB	Willis, Jordan Wilson, Quincy	X	IA CB	X IA	IA IA	DNP X	IA IA	IA IA	NWT DNP									2 3	0 1	1 1	4 4
92	DL	Zuniga, Jabari	IR	IR	IR	IR	IR	IR	IR	Χ									1	0	0	0

GAME-BY-GAME STARTERS



j	H
	Ш
)	3
J	S
	E
]	II
	Ŋ
1	3
	Ų
;	
•	h

vs. NE at LAC vs. MIA vs. LV at SEA at LAR vs. CLV at NE	Opp. at BUF vs. SF at IND vs. DEN vs. ARZ at MIA vs. BUF at KC	at BUF vs. SF at IND vs. DEN vs. ARZ at MIA vs. BUF at KC vs. NE at LAC vs. MIA vs. LV at SEA at LAR vs. CLV at NE
11/9 11/22 11/29 12/6 12/13 TBD TBD TBD		Pate 9/13 9/20 9/27 10/1 10/11 10/18 10/25 11/22 11/29 12/6 12/13 TBD TBD TBD 7/3
	Date DL DL 9/13 McLendon Williams 9/20 McLendon Williams 9/27 McLendon Williams 10/11 McLendon Williams 10/11 McLendon Williams 10/18 McLendon Williams 10/18 McLendon Williams 10/18 McLendon Williams 10/18 Fatukasi Williams	QB Darnold Darnold Darnold Flacco Flacco Darnold Darnold
		Bell Gore Gore Bell Gore Gore
	DL Poole CB Anderson Poole CB Anderson Phillips Phillips Phillips Anderson	Herndon Herndon Herndon Griffin Herndon Herndon
	OLB Jenkins Jenkins Jenkins Jenkins Jenkins Jenkins Jenkins Jenkins	WR Perriman Perriman Cager J. Smith J. Smith Perriman Perriman J. Smith
	Hewitt Hewitt Hewitt Hewitt Hewitt Hewitt Hewitt Hewitt	Crowder Hogan Berrios Crowder Crowder Crowder Mims
	ILB Cashman Ogletree Williamson Williamson Williamson Williamson Williamson Williamson	Gore RB Wesco TE Hogan Hogan Hogan J. Smith Mims Wesco TE
	OLB Basham Davis ⁵ Basham Basham Poole ^{CB} Poole ^{CB} Poole ^{CB}	Becton Becton Edoga Fant Fant Becton Becton
	CB Desir Wilson Desir Desir Desir Desir	Lewis Lewis Lewis Lewis Lewis Lewis Lewis Lewis
	CB Austin Austin Austin Austin L. Jackson L. Jackson Austin Austin	McGovern McGovern McGovern McGovern McGovern McGovern McGovern
	S McDougald McDougald McDougald McDougald McDougald McDougald	RG Van Roten
	Maye Maye Maye Maye Maye Maye Maye	RT Fant Edoga Fant Edoga Fant Edoga Fdoga Fdoga Fdoga



YARDS/FIRST DOWNS

SEASON SUPERLATIVES

OPPONENTS

SINGLE GAME TEAM HIGH & LOWS

IANDS/FINST DOWN				
	HIGH	LOW	HIGH	LOW
Total Net Yards	321 vs. DEN (10/1)	190 vs. BUF (10/25)	496 2X, last at KC (11/1)	302 at MIA (10/18)
Total Plays	74 vs. DEN (10/1)	51 vs. BUF (10/25)	81 at BUF (9/13)	56 at IND (9/27)
First Downs	21 vs. ARZ (10/11)	13 at MIA (10/18)	31 at BUF (9/13)	17 vs. SF (9/20)
RUSHING				
	HIGH	LOW	HIGH	LOW
Rushing Yards	129 vs. DEN (10/1)	52 at BUF (9/13)	182	50 at KC (11/1)
Rushing Attempts	29 2X, last at IND (9/27)	15 at BUF (9/13)	32 2X, last vs. DEN (10/1)	20 at KC (11/1)
Rushing Average	5.38 vs. DEN (10/1)	3.47 at BUF (9/13)	6.28	2.50 at KC (11/1)
-	0.00 V3. BEIV (10/1)	0.47	0.20	2.00
PASSING				
	HIGH	LOW	HIGH	LOW
Net Passing Yards	202 at BUF (9/13)	91 vs. BUF (10/25)	446 at KC (11/1)	177 vs. SF (9/20)
Pass Attempts	44 vs. DEN (10/1)	23 vs. BUF (10/25)	47 at KC (11/1)	25 at IND (9/27)
Pass Completions	25 vs. DEN (10/1)	12 vs. BUF (10/25)	35 at KC (11/1)	19 2X, last vs. DEN (10/1)
Yards/Attempt	6.1 at BUF (9/13)	4.2 at MIA (10/18)	10.3 vs. ARZ (10/11)	6.8 at BUF (9/13)
Interceptions Thrown			3 vs. DEN (10/1)	
		,		,
Sacks Allowed	6 2X, last vs. BUF (10/25)	1 2X, last at KC (11/1)	3 2X, last vs. SF (9/20)	0 many times
FUMBLES • PENALT	IES			
· OIIDEES · ENAE!	HIGH	LOW	HIGH	LOW
Frankland and				
Fumbles Lost	1 2X, last at KC (11/1)	0 many times		0 many times
Penalties	11 vs. DEN (10/1)	3 at KC (11/1)	11 vs. BUF (10/25)	4 at IND (9/27)
Penalty Yards	118 vs. DEN (10/1)	25 at KC (11/1)	106 vs. BUF (10/25)	25 at MIA (10/18)
POINTS • TIME OF PO	NSSESSION			
TOTAL OF THE	HIGH	LOW	HIGH	LOW
Deinte				
Points	28 vs. DEN (10/1)	0 at MIA (10/18)	37 vs. DEN (10/1)	18 vs. BUF (10/25)
Touchdowns	2 2X, last vs. DEN (10/1)	0 2X, last at KC (11/1)	5 at KC (11/1)	0 vs. BUF (10/25)
Time of Possession	29:52 at IND (9/27)	31:55 at MIA (10/18)	41:17 at BUF (9/13)	28:05 at MIA (10/18)
				28:05 at MIA (10/18)
	AME IND (9/2/)			28:03 at MIA (10/18)
		VIDUAL BE		
SINGLE G				OPPONENTS
		VIDUAL BE		
SINGLE G		VIDUAL BE NEW YORK JETS	STS	
SINGLE GO RUSHING Yards Rushing	AME IND 84s	NEW YORK JETS am Darnold vs. DEN (10/1)	107Me	OPPONENTS elvin Gordon, vs. DEN (10/1)
RUSHING Yards Rushing Rushing Attempts	84S 21	NEW YORK JETS am Darnold vs. DEN (10/1) Frank Gore vs. SF (9/20)	107 Me 23 Me	OPPONENTS elvin Gordon, vs. DEN (10/1) elvin Gordon, vs. DEN (10/1)
RUSHING Yards Rushing Rushing Attempts Longest Run	84S 2146S	NEW YORK JETS am Darnold vs. DEN (10/1) Frank Gore vs. SF (9/20) am Darnold vs. DEN (10/1)	107Me 23Me 80Ra	OPPONENTS elvin Gordon, vs. DEN (10/1) elvin Gordon, vs. DEN (10/1) heem Mostert, vs. SF (9/20)
RUSHING Yards Rushing Rushing Attempts Longest Run Longest TD Run	84S 21	NEW YORK JETS am Darnold vs. DEN (10/1) Frank Gore vs. SF (9/20) am Darnold vs. DEN (10/1)	107Me 23Me 80Ra	OPPONENTS elvin Gordon, vs. DEN (10/1) elvin Gordon, vs. DEN (10/1)
RUSHING Yards Rushing Rushing Attempts Longest Run	84S 2146S	NEW YORK JETS am Darnold vs. DEN (10/1) Frank Gore vs. SF (9/20) am Darnold vs. DEN (10/1)	107Me 23Me 80Ra	OPPONENTS elvin Gordon, vs. DEN (10/1) elvin Gordon, vs. DEN (10/1) heem Mostert, vs. SF (9/20)
RUSHING Yards Rushing Rushing Attempts Longest Run Longest TD Run PASSING	84	NEW YORK JETS am Darnold vs. DEN (10/1) Frank Gore vs. SF (9/20) am Darnold vs. DEN (10/1) am Darnold vs. DEN (10/1)	107	OPPONENTS elvin Gordon, vs. DEN (10/1) elvin Gordon, vs. DEN (10/1) heem Mostert, vs. SF (9/20) heem Mostert, vs. SF (9/20)
RUSHING Yards Rushing Rushing Attempts Longest Run Longest TD Run PASSING Yards Passing (gross)	84S 2146S	NEW YORK JETS am Darnold vs. DEN (10/1) Frank Gore vs. SF (9/20) am Darnold vs. DEN (10/1) am Darnold vs. DEN (10/1) am Darnold vs. DEN (10/1)	107	OPPONENTS elvin Gordon, vs. DEN (10/1) elvin Gordon, vs. DEN (10/1) heem Mostert, vs. SF (9/20)
RUSHING Yards Rushing Rushing Attempts Longest Run Longest TD Run PASSING Yards Passing (gross) Passes Attempted	84	NEW YORK JETS am Darnold vs. DEN (10/1) Frank Gore vs. SF (9/20) am Darnold vs. DEN (10/1) am Darnold vs. DEN (10/1) . Joe Flacco at MIA (10/18)	107	opponents elvin Gordon, vs. DEN (10/1) elvin Gordon, vs. DEN (10/1) heem Mostert, vs. SF (9/20) heem Mostert, vs. SF (9/20) crick Mahomes, at KC (11/1)Josh Allen, at BUF (9/13)
RUSHING Yards Rushing Rushing Attempts Longest Run Longest TD Run PASSING Yards Passing (gross) Passes Attempted Passes Completed	84 S 21 S 46 S 46 S 230 S 44 S	NEW YORK JETS am Darnold vs. DEN (10/1) Frank Gore vs. SF (9/20) am Darnold vs. DEN (10/1) am Darnold vs. DEN (10/1) Joe Flacco at MIA (10/18) am Darnold vs. DEN (10/1)	107	opponents elvin Gordon, vs. DEN (10/1) elvin Gordon, vs. DEN (10/1) heem Mostert, vs. SF (9/20) heem Mostert, vs. SF (9/20) crick Mahomes, at KC (11/1)Josh Allen, at BUF (9/13)Josh Allen, at BUF (9/13)
RUSHING Yards Rushing Rushing Attempts Longest Run Longest TD Run PASSING Yards Passing (gross) Passes Attempted Passes Completed TD Passes	84	NEW YORK JETS am Darnold vs. DEN (10/1) Frank Gore vs. SF (9/20) am Darnold vs. DEN (10/1) am Darnold vs. DEN (10/1) Joe Flacco at MIA (10/18) am Darnold vs. DEN (10/1) many times	107	opponents elvin Gordon, vs. DEN (10/1) elvin Gordon, vs. DEN (10/1) heem Mostert, vs. SF (9/20) heem Mostert, vs. SF (9/20) crick Mahomes, at KC (11/1)Josh Allen, at BUF (9/13)Josh Allen, at BUF (9/13) trick Mahomes at KC (11/1)
RUSHING Yards Rushing Rushing Attempts Longest Run Longest TD Run PASSING Yards Passing (gross) Passes Attempted Passes Completed TD Passes Yards Receiving	84	NEW YORK JETS am Darnold vs. DEN (10/1)Frank Gore vs. SF (9/20) am Darnold vs. DEN (10/1) am Darnold vs. DEN (10/1)Den Indian Darnold vs. DEN (10/1)	107	opponents elvin Gordon, vs. DEN (10/1) elvin Gordon, vs. DEN (10/1) heem Mostert, vs. SF (9/20) heem Mostert, vs. SF (9/20) crick Mahomes, at KC (11/1)Josh Allen, at BUF (9/13)Josh Allen, at BUF (9/13) trick Mahomes at KC (11/1) lre Hopkins, vs. ARZ (10/11)
RUSHING Yards Rushing Rushing Attempts Longest Run Longest TD Run PASSING Yards Passing (gross) Passes Attempted Passes Completed TD Passes Yards Receiving Receptions	84	NEW YORK JETS am Darnold vs. DEN (10/1)Frank Gore vs. SF (9/20) am Darnold vs. DEN (10/1) am Darnold vs. DEN (10/1)Der Flacco at MIA (10/18) am Darnold vs. DEN (10/1)	107	opponents elvin Gordon, vs. DEN (10/1) elvin Gordon, vs. DEN (10/1) heem Mostert, vs. SF (9/20) heem Mostert, vs. SF (9/20) rick Mahomes, at KC (11/1)Josh Allen, at BUF (9/13)Josh Allen, at BUF (9/13) trick Mahomes at KC (11/1) lre Hopkins, vs. ARZ (10/11) ble Beasley, vs. BUF (10/25)
RUSHING Yards Rushing Rushing Attempts Longest Run Longest TD Run PASSING Yards Passing (gross) Passes Attempted Passes Completed TD Passes Yards Receiving Receptions Longest Reception	84	NEW YORK JETS am Darnold vs. DEN (10/1)Frank Gore vs. SF (9/20) am Darnold vs. DEN (10/1) am Darnold vs. DEN (10/1)Der Flacco at MIA (10/18) am Darnold vs. DEN (10/1)	107	opponents elvin Gordon, vs. DEN (10/1) elvin Gordon, vs. DEN (10/1) heem Mostert, vs. SF (9/20) heem Mostert, vs. SF (9/20) rick Mahomes, at KC (11/1)Josh Allen, at BUF (9/13)Josh Allen, at BUF (9/13) trick Mahomes at KC (11/1) lre Hopkins, vs. ARZ (10/11) ble Beasley, vs. BUF (10/25) Jerry Jeudy, vs. DEN (10/1)
RUSHING Yards Rushing Rushing Attempts Longest Run Longest TD Run PASSING Yards Passing (gross) Passes Attempted Passes Completed TD Passes Yards Receiving Receptions Longest Reception Longest TD Reception	84	NEW YORK JETS am Darnold vs. DEN (10/1)Frank Gore vs. SF (9/20) am Darnold vs. DEN (10/1) am Darnold vs. DEN (10/1)Der Flacco at MIA (10/18) am Darnold vs. DEN (10/1)	107	opponents elvin Gordon, vs. DEN (10/1) elvin Gordon, vs. DEN (10/1) heem Mostert, vs. SF (9/20) heem Mostert, vs. SF (9/20) rick Mahomes, at KC (11/1)Josh Allen, at BUF (9/13)Josh Allen, at BUF (9/13) trick Mahomes at KC (11/1) lre Hopkins, vs. ARZ (10/11) ble Beasley, vs. BUF (10/25)
RUSHING Yards Rushing Rushing Attempts Longest Run Longest TD Run PASSING Yards Passing (gross) Passes Attempted Passes Completed TD Passes Yards Receiving Receptions Longest Reception	84	NEW YORK JETS am Darnold vs. DEN (10/1)Frank Gore vs. SF (9/20) am Darnold vs. DEN (10/1) am Darnold vs. DEN (10/1)Der Flacco at MIA (10/18) am Darnold vs. DEN (10/1)	107	opponents elvin Gordon, vs. DEN (10/1) elvin Gordon, vs. DEN (10/1) heem Mostert, vs. SF (9/20) heem Mostert, vs. SF (9/20) rick Mahomes, at KC (11/1)Josh Allen, at BUF (9/13)Josh Allen, at BUF (9/13) trick Mahomes at KC (11/1) lre Hopkins, vs. ARZ (10/11) ble Beasley, vs. BUF (10/25) Jerry Jeudy, vs. DEN (10/1)
RUSHING Yards Rushing Rushing Attempts Longest Run Longest TD Run PASSING Yards Passing (gross) Passes Attempted Passes Completed TD Passes Yards Receiving Receptions Longest TD Reception SPECIAL TEAMS • DI	84	NEW YORK JETS am Darnold vs. DEN (10/1) Frank Gore vs. SF (9/20) am Darnold vs. DEN (10/1) am Darnold vs. DEN (10/1) Joe Flacco at MIA (10/18) am Darnold vs. DEN (10/1) many times on Crowder vs. ARZ (10/11) raxton Berrios at KC (11/1) son Crowder at BUF (9/13) son Crowder at BUF (9/13)	107	opponents elvin Gordon, vs. DEN (10/1) elvin Gordon, vs. DEN (10/1) heem Mostert, vs. SF (9/20) heem Mostert, vs. SF (9/20) crick Mahomes, at KC (11/1)Josh Allen, at BUF (9/13) trick Mahomes at KC (11/1) lre Hopkins, vs. ARZ (10/11) lole Beasley, vs. BUF (10/25) Jerry Jeudy, vs. DEN (10/1) Jerry Jeudy, vs. DEN (10/1)
RUSHING Yards Rushing Rushing Attempts Longest Run Longest TD Run PASSING Yards Passing (gross) Passes Attempted Passes Completed TD Passes Yards Receiving Receptions Longest TD Reception SPECIAL TEAMS • DI Longest Kick Return	84	NEW YORK JETS am Darnold vs. DEN (10/1) Frank Gore vs. SF (9/20) am Darnold vs. DEN (10/1) am Darnold vs. DEN (10/1) Joe Flacco at MIA (10/18) am Darnold vs. DEN (10/1) Joe Flacco at MIA (10/18) am Darnold vs. DEN (10/1) many times on Crowder vs. ARZ (10/11) raxton Berrios at KC (11/1) son Crowder at BUF (9/13) son Crowder at BUF (9/13)	107	opponents elvin Gordon, vs. DEN (10/1) elvin Gordon, vs. DEN (10/1) heem Mostert, vs. SF (9/20) heem Mostert, vs. SF (9/20) rick Mahomes, at KC (11/1)Josh Allen, at BUF (9/13) trick Mahomes at KC (11/1) lre Hopkins, vs. ARZ (10/11) ple Beasley, vs. BUF (10/25) Jerry Jeudy, vs. DEN (10/1) Jerry Jeudy, vs. DEN (10/1)
RUSHING Yards Rushing Rushing Attempts Longest Run Longest TD Run PASSING Yards Passing (gross) Passes Attempted Passes Completed TD Passes Yards Receiving Receptions Longest Reception Longest TD Reception SPECIAL TEAMS • DI Longest Punt	84	NEW YORK JETS am Darnold vs. DEN (10/1) Frank Gore vs. SF (9/20) am Darnold vs. DEN (10/1) am Darnold vs. DEN (10/1) Joe Flacco at MIA (10/18) am Darnold vs. DEN (10/1) Joe Flacco at MIA (10/18) am Darnold vs. DEN (10/1) many times on Crowder vs. ARZ (10/11) raxton Berrios at KC (11/1) son Crowder at BUF (9/13) son Crowder at BUF (9/13) Josh Malone at IND (9/27) Braden Mann at KC (11/1)	107	opponents elvin Gordon, vs. DEN (10/1) elvin Gordon, vs. DEN (10/1) heem Mostert, vs. SF (9/20) heem Mostert, vs. SF (9/20) rick Mahomes, at KC (11/1)Josh Allen, at BUF (9/13)Josh Allen, at BUF (9/13) trick Mahomes at KC (11/1) lre Hopkins, vs. ARZ (10/11) ple Beasley, vs. BUF (10/25) Jerry Jeudy, vs. DEN (10/1) Jerry Jeudy, vs. DEN (10/1) dre Roberts, vs. BUF (10/25) h Wishnowsky, vs. SF (9/20)
RUSHING Yards Rushing Rushing Attempts Longest Run Longest TD Run PASSING Yards Passing (gross) Passes Attempted Passes Completed TD Passes Yards Receiving Receptions Longest Reception Longest TD Reception SPECIAL TEAMS • DI Longest Punt Longest Punt Longest Punt Longest Punt Return	84	NEW YORK JETS am Darnold vs. DEN (10/1) Frank Gore vs. SF (9/20) am Darnold vs. DEN (10/1) am Darnold vs. DEN (10/1) Joe Flacco at MIA (10/18) am Darnold vs. DEN (10/1) many times on Crowder vs. ARZ (10/11) raxton Berrios at KC (11/1) son Crowder at BUF (9/13) son Crowder at BUF (9/13) Josh Malone at IND (9/27) Braden Mann at KC (11/1) tton Berrios vs. DEN (10/1)	107	opponents elvin Gordon, vs. DEN (10/1) elvin Gordon, vs. DEN (10/1) heem Mostert, vs. SF (9/20) heem Mostert, vs. SF (9/20) crick Mahomes, at KC (11/1)Josh Allen, at BUF (9/13) trick Mahomes at KC (11/1) lre Hopkins, vs. ARZ (10/11) ble Beasley, vs. BUF (10/25) Jerry Jeudy, vs. DEN (10/1) Jerry Jeudy, vs. DEN (10/1) dre Roberts, vs. BUF (10/25) h Wishnowsky, vs. SF (9/20) tae Spencer, vs. DEN (10/1)
RUSHING Yards Rushing Rushing Attempts Longest Run Longest TD Run PASSING Yards Passing (gross) Passes Attempted Passes Completed TD Passes Yards Receiving Receptions Longest Reception Longest TD Reception SPECIAL TEAMS • DI Longest Punt Longest Punt Longest Punt Longest Field Goal	84	NEW YORK JETS am Darnold vs. DEN (10/1) Frank Gore vs. SF (9/20) am Darnold vs. DEN (10/1) am Darnold vs. DEN (10/1) Joe Flacco at MIA (10/18) am Darnold vs. DEN (10/1) many times on Crowder vs. ARZ (10/11) raxton Berrios at KC (11/1) son Crowder at BUF (9/13) son Crowder at BUF (9/13) Josh Malone at IND (9/27) Braden Mann at KC (11/1) tergio Castillo at KC (11/1)	107	opponents elvin Gordon, vs. DEN (10/1) elvin Gordon, vs. DEN (10/1) heem Mostert, vs. SF (9/20) heem Mostert, vs. SF (9/20) crick Mahomes, at KC (11/1)Josh Allen, at BUF (9/13) trick Mahomes at KC (11/1) lre Hopkins, vs. ARZ (10/11) le Beasley, vs. BUF (10/25) Jerry Jeudy, vs. DEN (10/1) Jerry Jeudy, vs. DEN (10/1) dre Roberts, vs. BUF (10/25) h Wishnowsky, vs. SF (9/20) tae Spencer, vs. DEN (10/1) on McManus, vs. DEN (10/1)
RUSHING Yards Rushing Rushing Attempts Longest Run Longest TD Run PASSING Yards Passing (gross) Passes Attempted Passes Completed TD Passes Yards Receiving Receptions Longest Reception Longest TD Reception SPECIAL TEAMS • DI Longest Punt Longest Punt Longest Field Goal Longest FG Att.	84	NEW YORK JETS am Darnold vs. DEN (10/1) Frank Gore vs. SF (9/20) am Darnold vs. DEN (10/1) am Darnold vs. DEN (10/1) Joe Flacco at MIA (10/18) am Darnold vs. DEN (10/1) Joe Flacco at MIA (10/18) am Darnold vs. DEN (10/1) many times on Crowder vs. ARZ (10/11) raxton Berrios at KC (11/1) son Crowder at BUF (9/13) Josh Malone at IND (9/27) Braden Mann at KC (11/1) tergio Castillo at KC (11/1) Gergio Castillo at KC (11/1)	107	opponents elvin Gordon, vs. DEN (10/1) elvin Gordon, vs. DEN (10/1) heem Mostert, vs. SF (9/20) heem Mostert, vs. SF (9/20) crick Mahomes, at KC (11/1)Josh Allen, at BUF (9/13) trick Mahomes at KC (11/1) lre Hopkins, vs. ARZ (10/11) ble Beasley, vs. BUF (10/25) Jerry Jeudy, vs. DEN (10/1) Jerry Jeudy, vs. DEN (10/1) dre Roberts, vs. BUF (10/25) h Wishnowsky, vs. SF (9/20) tae Spencer, vs. DEN (10/1) on McManus, vs. DEN (10/1)
RUSHING Yards Rushing Rushing Attempts Longest Run Longest TD Run PASSING Yards Passing (gross) Passes Attempted Passes Completed TD Passes Yards Receiving Receptions Longest Reception Longest TD Reception SPECIAL TEAMS • DI Longest Punt Longest Punt Longest Field Goal Longest FG Att. Most Tackles	84	NEW YORK JETS am Darnold vs. DEN (10/1) Frank Gore vs. SF (9/20) am Darnold vs. DEN (10/1) am Darnold vs. DEN (10/1) am Darnold vs. DEN (10/1) . Joe Flacco at MIA (10/18) am Darnold vs. DEN (10/1)	107	opponents elvin Gordon, vs. DEN (10/1) elvin Gordon, vs. DEN (10/1) heem Mostert, vs. SF (9/20) crick Mahomes, at KC (11/1)Josh Allen, at BUF (9/13) trick Mahomes at KC (11/1) lere Hopkins, vs. ARZ (10/11) le Beasley, vs. BUF (10/25) Jerry Jeudy, vs. DEN (10/1) Jerry Jeudy, vs. DEN (10/1) dre Roberts, vs. BUF (10/25) h Wishnowsky, vs. SF (9/20) tae Spencer, vs. DEN (10/1) on McManus, vs. DEN (10/1)Fred Warner, vs. SF (9/20)
RUSHING Yards Rushing Rushing Attempts Longest Run Longest TD Run PASSING Yards Passing (gross) Passes Attempted Passes Completed TD Passes Yards Receiving Receptions Longest Reception Longest TD Reception SPECIAL TEAMS • DI Longest Punt Longest Punt Longest FG Att. Most Tackles QB Sacks	84	NEW YORK JETS am Darnold vs. DEN (10/1) Frank Gore vs. SF (9/20) am Darnold vs. DEN (10/1) am Darnold vs. DEN (10/1) am Darnold vs. DEN (10/1) . Joe Flacco at MIA (10/18) am Darnold vs. DEN (10/1)	107	opponents elvin Gordon, vs. DEN (10/1) elvin Gordon, vs. DEN (10/1) heem Mostert, vs. SF (9/20) heem Mostert, vs. SF (9/20) crick Mahomes, at KC (11/1)Josh Allen, at BUF (9/13)Josh Allen, at BUF (9/13) trick Mahomes at KC (11/1) lre Hopkins, vs. ARZ (10/11) ble Beasley, vs. BUF (10/25) Jerry Jeudy, vs. DEN (10/1) Jerry Jeudy, vs. DEN (10/1) dre Roberts, vs. BUF (10/25) h Wishnowsky, vs. SF (9/20) tae Spencer, vs. DEN (10/1) on McManus, vs. DEN (10/1)Fred Warner, vs. SF (9/20) addey Chubb, vs. DEN (10/1)
RUSHING Yards Rushing Rushing Attempts Longest Run Longest TD Run PASSING Yards Passing (gross) Passes Attempted Passes Completed TD Passes Yards Receiving Receptions Longest Reception Longest TD Reception SPECIAL TEAMS • DI Longest Punt Longest Punt Longest Field Goal Longest FG Att. Most Tackles	84	NEW YORK JETS am Darnold vs. DEN (10/1) Frank Gore vs. SF (9/20) am Darnold vs. DEN (10/1) am Darnold vs. DEN (10/1) am Darnold vs. DEN (10/1) . Joe Flacco at MIA (10/18) am Darnold vs. DEN (10/1)	107	opponents elvin Gordon, vs. DEN (10/1) elvin Gordon, vs. DEN (10/1) heem Mostert, vs. SF (9/20) heem Mostert, vs. SF (9/20) crick Mahomes, at KC (11/1)Josh Allen, at BUF (9/13) trick Mahomes at KC (11/1) lre Hopkins, vs. ARZ (10/11) ble Beasley, vs. BUF (10/25) Jerry Jeudy, vs. DEN (10/1) Jerry Jeudy, vs. DEN (10/1) dre Roberts, vs. BUF (10/25) h Wishnowsky, vs. SF (9/20) tae Spencer, vs. DEN (10/1) on McManus, vs. DEN (10/1)Fred Warner, vs. SF (9/20)

NEW YORK JETS

LAST TIME IT HAPPENED



			No Tu	irnovers	
			JETS:	vs. ARZ	10/11/20
	in Overtime	40/04/45	OPP:	at KC	11/01/20
JETS: 0PP:	23-20 vs. JAX (41-yd FG by Chandler Catanzaro) 44-38, vs. GB (16-yd TD by Davante Adams)	10/01/17 12/23/18	No Sa	icks Allowed	
	in Last 2:00 of Regulation	12/23/10	JETS:	at BUF	12/09/18
JETS:	22-21 (Sam Ficken 44-yd FG; 0:03 in 4Q) vs. MIA	12/08/19	OPP:	at KC	11/01/20
0PP:	31-28 (Cody Parkey 39-yd FG; 0:22 in 4Q), at MIA	10/22/17	PA	<i>ISSING</i>	
Tied	Game in Last 2:00		100+	Passer Rating (Individual)	
JETS:	38-38 (Jason Myers 33-yd FG) vs. GB	12/23/18	JETS:	Sam Darnold (127.8) vs. OAK	11/24/19
OPP:	20-20 (Jason Myers 22-yd FG), vs. JAX	10/01/17	OPP:	Patrick Mahomes (144.4), at KC	11/01/20
Shut	out		400+	Net Passing Yards (Team)	
JETS:	37-0 vs. CIN	01/03/10	JETS:	473 (69 att) at BLT	12/24/00
OPP:	24-0, at MIA	10/18/20	OPP:	446 (47 att), at KC	11/01/20
	by Three-or-Less Points			Net Passing Yards (Team)	
JETS:	22-21 vs. MIA	12/08/19	JETS:	313 (29 att) vs. OAK	11/24/19
OPP:	17-16, vs. BUF	09/08/19	OPP:	446 (47 att), at KC	11/01/20
	by Eight-or-Less Points			Passing Yards (Individual)	
JETS:	13-6 at BUF	12/29/19	JETS:	Vinny Testaverde (481 yards) at BLT	12/24/00
OPP:	18-10, vs. BUF	10/25/20	OPP:	Patrick Mahomes (446), at KC	11/01/20
	by 20+ Points			Passing Yards (Individual)	
JETS: OPP:	34-3 vs. OAK	11/24/19	JETS:	Sam Darnold (315 yards) vs. OAK	11/24/19
	35-9, at KC	11/01/20	OPP:	Patrick Mahomes (446), at KC	11/01/20
	after Trailing by 20+ Points	10/00/00		assing Attempts (Individual)	10/0//15
JETS: 0PP:	40-37 (Trailed 30-7 with 00:12 in 3Q) vs. MIA 31-27 (Trailed 21-0 with 5:53 in 2Q), vs. NE	10/23/00 11/10/96	JETS: 0PP:	Ryan Fitzpatrick (50 att.) at NYG Aaron Rodgers (55), vs. GB	12/06/15 12/23/18
	after Trailing by 10+ Points	11/10/70		assing Attempts (Individual)	12/23/10
JETS:	27-23 (Trailed 14-3 with 11:13 in 2Q) at BUF	12/09/18	JETS:	Sam Darnold (42 att.) vs. DEN	10/01/20
OPP:	17-16 (Trailed 16-0 with 3:52 in 3Q), vs. BUF	09/08/19	OPP:	Patrick Mahomes (42), at KC	11/01/20
	after Trailing in the Fourth Quarter	,,		ass Completions (Individual)	
JETS:	22-21 (Trailed 19-21 with 1:33 in 4Q) vs. MIA	12/08/19	JETS:	Josh McCown (31 cmp.) vs. NE	10/15/17
OPP:	37-28 (Trailed 28-27 in 4Q), vs. DEN	10/01/20	OPP:	Patrick Mahomes (31), at KC	11/01/20
Won	after Trailing at Halftime		25+ P	ass Completions (Individual)	
JETS:	27-23 (Trailed 13-17 at Half) at BUF	12/09/18		Sam Darnold (28 cmp.) at CIN	12/01/19
OPP:	18-10 (Trailed 10-6 at Half), vs. BUF	10/25/20	OPP:	Patrick Mahomes (31), at KC	11/01/20
			Six+	Touchdown Passes (Individual)	
	FENSE		JETS:	Brett Favre (6*) vs. ARZ	09/28/08
500+	Total Net Yards (Team)		OPP:	Dan Marino (6), vs. MIA	09/21/86
JETS:	512 (323 rush, 189 pass) vs. DEN	10/07/18		*Tied	Franchise Record
OPP:	540 (127 rush, 413 pass), vs. GB	12/28/18	Five+	Touchdown Passes (Individual)	
400+	Total Net Yards (Team)		JETS:	Brett Favre (6*) vs. ARZ	09/28/08
JETS:	401 (88 rush, 313 pass) vs. OAK	11/24/19	OPP:	Patrick Mahomes (5), at KC	11/01/20
OPP:	496 (50 rush, 446 pass), at KC	11/01/20	_		Franchise Record
50+ F	Points Scored (Team)			+ Touchdown Passes (Individual)	
JETS:	56 vs. ARZ	09/28/08	JETS:	Sam Darnold (4) at WAS	11/17/19
OPP:	52, at MIA	09/03/95	OPP:	Patrick Mahomes (5), at KC	11/01/20
	Points Scored (Team)			<i>ISHING</i>	
JETS:	42 vs. IND	10/14/18			
OPP:	42, at BLT	12/12/19		Rushing Yards (Team)	40/05/40
			JETS: 0PP:	323 (38 att.) vs. DEN 328 (47 att.), at NE	10/07/18 09/18/83
			OFF:	020 (47 att.), at INE	07/10/03



LAST TIME IT HAPPENED

RI	ISHING continued		Cons	ecutive 100-Yard Rec. Games (Indi	vidual)
			JETS:	Jamison Crowder (104 yds) vs. DEN	10/01/20
	Rushing Yards (Team)	40/05/40		Jamison Crowder (116 yds) vs. ARZ	10/11/20
JETS: 0PP:	323 (38 att.) vs. DEN 218 (34 att.), at BLT	10/07/18 12/12/19	OPP:	Cole Beasley (112 yds), vs. BUF Travis Kelce (109), at KC	10/25/20 11/01/20
		12/12/17	Ture	•	11/01/20
	Rushing Yards (Individual)	40/07/40		100-Yard Receivers in Same Game	10/00/17
JETS:	Isaiah Crowell (219 yds*) vs. DEN	10/07/18	JETS:	Robby Anderson (107 yds) vs. KC Jermaine Kearse (157 yds)	12/03/17
OPP:	Thurman Thomas (214 yds), vs. BUF	09/24/90 *Franchise Record	OPP:	Dede Westbrook (130 yds), at JAX	09/30/18
100.	Duching Varde (Individual)	Franchise Record	011.	Donte Moncrief (109 yds)	09/30/18
	Rushing Yards (Individual)	10/07/10	Three	e+ Receiving Touchdowns (Individu	
JETS:	Isaiah Crowell (219 yds*) vs. DEN	10/07/18	JETS:	Plaxico Burress (3) vs. SD	10/23/11
OPP:	Melvin Gordon (107 yds), vs. DEN	10/01/20 *Franchise Record	0PP:	Michael Crabtree (3), at OAK	09/17/17
Conc	ocutive 100 Vard Buchers (Ind			Receiving Touchdowns (Individua	
	ecutive 100-Yard Rushers (Ind		JETS:	Jamison Crowder (2) at BLT	12/12/19
JETS:	Chris Ivory (1/6 yds) at MIA (London)	10/04/15 10/18/15	OPP:	Tyreek Hill (2), at KC	11/01/20
OPP:	Chris Ivory (146 yds) vs. WAS LeSean McCoy (113 yds), vs. BUF	11/11/18			
011.	Sony Michel (133 yds), vs. NE	11/25/18		ple Receivers with Multiple Receive	•
50± E	Rushing Attempts (Team)	11/20/10	JETS:	Laveranues Coles (3) vs. ARZ Jerricho Cotchery (2)	09/28/08
JETS:	52 (177 yds) vs. NE	10/20/13	OPP:	Darius Slayton (2), vs. NYG	11/10/19
0PP:	50 (151 yds), vs. NE	12/26/05	011.	Golden Tate (2)	11/10/17
		12/20/03	Page	Reception of 70 Yards or More	
	Rushing Attempts (Team)	10/00/17	JETS:	Robby Anderson (92t yds) vs. DAL	10/13/19
JETS: 0PP:	49 (157 yds) vs. KC 46 (212 yds), vs. BUF	12/03/17 11/11/18	0PP:	Chris Conley (70t), at JAX	10/13/17
		11/11/10		Reception of 40 Yards or More	10/27/17
	Rushing Attempts (Individual)	10/00/1	JETS:	•	10/11/20
JETS: 0PP:	Matt Forté (30 att.) vs. BLT Clinton Portis (36), vs. WAS	10/23/16 11/04/07	OPP:	Jamison Crowder (52 yds) vs. ARZ Tyreek Hill (41t), at KC	11/01/20
					11,01,20
	e+ Rushing Touchdowns (Indivi			FENSE	
JETS: 0PP:	Matt Forté (3) at BUF	09/15/16 10/21/19	Shute	out	
	Sony Michel (3), vs. NE		JETS:	37-0 vs. CIN	01/03/10
	Rushing Touchdowns (Individ		OPP:	24-0, at MIA	10/18/20
JETS:	Isaiah Crowell (2) at CLV	09/20/18	Game	without Allowing an Offensive TD	(Team)
OPP:	Melvin Gordon (2), vs. DEN	10/01/20	JETS:	10-18 vs. BUF	10/25/20
	of 70 Yards or More (Individua		OPP:	35-9, at KC	11/01/20
JETS:	Isaiah Crowell (77t) vs. DEN	10/07/18	Unde	r 200 Total Yards Allowed (Team)	
OPP:	Raheem Mostert (80t), vs. SF	09/20/20	JETS:	168 at MIA	11/04/18
	of 40 Yards or More (Individua	·	OPP:	190, vs. BUF	10/25/20
JETS:	Sam Darnold (46t) vs. DEN	10/01/20		r 100 Net Passing Yards Allowed (
OPP:	Melvin Gordon (43t), vs. DEN	10/01/20	JETS:	56 vs. ARZ	12/02/12
	CEIVING		OPP:	91, vs. BUF	10/25/20
				oletion Percentage under 50.0% (T	
	Receptions (Individual)	00/1//10	JETS:	48.6% (J. Allen & Z. Jones: 18/37), at BUF	12/09/18
JETS: OPP:	Le'Veon Bell (10 rec.) vs. CLV Cole Beasley (11 rec.), vs. BUF	09/16/19 10/25/20	OPP:	47.7% (J. Flacco: 21/44) at MIA	10/18/20
		10/25/20		er Rating under 50 (Team)	10, 10, 20
	Receiving Yards (Individual)	40 100 14 :	JETS:	49.7 (J. Allen & M. Barkley), at BUF	12/29/19
JETS:	Eric Decker (221 yds) at MIA	12/28/14	JE15: OPP:	31.1 (S. Darnold) vs. BUF	10/25/20
0PP:	Jordy Nelson (209), at GB	09/14/14			
	Receiving Yards (Individual)			r 50 Rushing Yards Allowed (Team	
JETS:	Jamison Crowder (116 yds) vs. ARZ	10/11/20	JETS:	44 (25 att.) at CIN	12/12/19
OPP:	Travis Kelce (109), at KC	11/01/20	OPP:	46 (14), at JAX	10/27/19

LAST TIME IT HAPPENED



DE	FENSE continued		Block	red Field Goal (Individual)	
			JETS:	Henry Anderson (49 yds; S. Hauschka) at BUF	12/09/18
	Takeaways (Team)	00/40/40	OPP:	Armani Watts (47 yds; S. Castillo), at KC	11/01/20
JETS: 0PP:	5 (5 INTs) at DET	09/10/18 10/21/19	Block	xed FG Returned for a TD (Individual)	
	6 (4 INTs, 2 FRs), vs. NE	10/21/19	JETS:	Ray Mickens (72t yds; C. Ford) vs. OAK	09/21/97
	+ Takeaways (Team)	00/00/40	OPP:	Mike Haynes (65t yds; P. Leahy), vs. NE	10/05/80
JETS:	4 (2 INTs, 2 FR) vs. BUF	09/08/19	Misse	ed FG Returned for a Touchdown (Indi	vidual)
OPP:	6 (4 INTs, 2 FRs), vs. NE	10/21/19	JETS:	Aaron Glenn (104t yds) at IND	11/15/98
	y (Individual)			(Vanderjagt 63-yard FG attempt)	
JETS:	James Burgess Tackle (R. Fitzpatrick -1yd Run) at MIA	11/03/19	OPP:	Never	
OPP:	Justin Houston -6yd Sack (Sam Darnold), at IND	09/27/20	Block	red Extra Point (Individual)	
	Sacks (Team)		JETS:	Henry Anderson (R. Succop) at TEN	12/02/18
JETS:	6.0 at WAS	11/17/19	OPP:	Antwan Odom (M. Nugent), at TEN	12/23/07
OPP:	6.0, vs. BUF	10/25/20	Misse	ed Extra Point (Individual)	
Three	e+ Sacks (Individual)		JETS:	Sam Ficken at BLT	12/12/19
JETS:	Jamal Adams (3.0) at WAS	11/17/19	OPP:	Justin Tucker, at BLT	12/12/19
OPP:	Carlos Dunlap (3.0), at CIN	12/01/19	Kicko	off Return for a Touchdown (Individua	l)
Two+	Sacks (Individual)		JETS:	Andre Roberts (99t yds) vs. GB	12/23/18
JETS:	Quinnen Williams (2.0) vs. SF	09/20/20	OPP:	Kenyan Drake (96t yds), at MIA	11/06/16
OPP:	Jerry Hughes (2.0), vs. BUF	10/25/20	Kicko	off Return of 40+ Yards	
Three	e+ Interceptions (Team)		JETS:	Josh Malone (40 yds) at IND	09/20/20
JETS:	3 vs. DEN	10/01/20	OPP:	Andre Roberts (58 yds), vs. BUF	10/25/20
OPP:	3, at IND	09/27/20	Punt	Return for a Touchdown (Individual)	
Two+	Interceptions (Individual)		JETS:	Andre Roberts (78 yds) at DET	09/10/18
JETS:	Pierre Desir (2) vs. DEN	10/01/20	OPP:	Kaelin Clay (60 yds), vs. CAR	11/26/17
OPP:	Xavier Rhodes (2), at IND	09/27/20	Punt	Return of 20+ Yards (Individual)	
INT R	eturned for a Touchdown (Individual)		JETS:	Braxton Berrios (20 yds) vs. PIT	12/22/19
JETS:	Pierre Desir (Brett Rypien) 35 yds vs. DEN	10/01/20	OPP:	Jakeem Grant (30 yds), at MIA	10/18/20
OPP:	Xavier Rhodes (Sam Darnold) 44 yds, at IND	09/27/20	Game	e-Winning Field Goal (Last 2:00 of 40 o	or OT)
	T.J. Carrie (Sam Darnold) 47 yds		JETS:	Sam Ficken (44 yds; 0:03 in 4Q) vs. MIA	12/08/19
Three	e+ Fumble Recoveries (Team)		OPP:	Cody Parkey (39 yd; 0:22 in 4Q), at MIA	10/22/17
JETS:	3 vs. BUF	11/02/17	Five+	Field Goals Attempted	
OPP:	3, at NE	12/30/18	JETS:	Sam Ficken (5/5) vs. DEN	10/01/20
Two+	Forced Fumbles (Individual)		OPP:	Tyler Bass (6/8), vs. BUF	10/25/20
JETS:	Jamal Adams (2) vs. NYG	11/10/19	Four-	+ Field Goals Made	
OPP:	Orlando Scandrick (2), at PHI	10/06/19	JETS:	Sam Ficken (5/5) vs. DEN	10/01/20
Two+	Fumble Recoveries (Individual)		OPP:	Tyler Bass (6/8), vs. BUF	10/25/20
JETS:	Darrelle Revis (2) at IND	09/21/15		essful Onsides Kick	
OPP:	Bashaud Breeland (2), vs. WAS	10/18/15	JETS:	Chandler Catanzaro (M. Maye recovered), vs. LAC	12/2/./17
Fumb	le Rec. Returned for a TD (Individual))	OPP:	Stephen Hauschka (S. Thomas recovered), vs. BU	
JETS:	Jamal Adams (25 yds) vs. NYG	11/10/19		d Onsides Kick	11,02,17
OPP:	Orlando Scandrick (44 yds), at PHI	10/06/19	JETS:	Sam Ficken (M. Hyde recovered) at BUF	09/13/20
	EOIAL TEAMS		OPP:	Dustin Hopkins (Illegal Touch Pen.), at WAS	11/17/19
	ECIAL TEAMS			-	
Block	red Punt (Individual)			BOLD Happened During the 20)20 Season
JETS:	Tarell Basham (S. Koch) at BLT	12/12/19			
OPP:	Walt Aikens (L. Edwards), vs. MIA	12/17/16			
Block	red Punt Returned for a TD (Individual	l)			
JETS:	B.J. Bello (14t yds; S. Koch) at BLT	12/12/19			
OPP:	Walt Aikens (11t yds; L. Edwards), vs. MIA	12/17/16			

SALUTE TO SERVICE

BUILDING THE JETS



DRAFT SELECTIONS 19 TRADES & CLAIMS

7	/	/

	ii i olledii			IDEO O OEAI	
Year	Player	Draft Round	Year	Player	How Acquired
2016	Jordan Jenkins	3	2017	Thomas Hennessy	Trade • IND
	Marcus Maye	2	2018	Henry Anderson	Trade • IND
2018	Sam Darnold	1		Tarell Basham	Claimed • IND
	Nathan Shepherd	3	2019	Braxton Berrios	Claimed • NE
	Chris Herndon	4		John Franklin-Myers	Claimed • LAR
	Folorunso Fatukasi	6b		Bennett Jackson	Claimed • BLT
2019	Quinnen Williams	1		Alex Lewis	Trade • BLT
	Chuma Edoga	3		Conor McDermott	Claimed • BUF
	Trevon Wesco	4	2020	Ty Johnson	Claimed • DET
	Blake Cashman	5		Quincy Wilson	Trade • IND
	Bless Austin	6			
2020	Mekhi Becton	1	PR	<i>ACTICE SQU</i>	AD 15
	Denzel Mims	2	Player		Acquired
	Ashtyn Davis	3a	Josh Ada	um c	FA-19
	Jabari Zuniga	3b			
	La'Mical Perine	4a	Lawrence	3	UdFA-20

UNDRAFTED FAS

James Morgan Cameron Clark

Braden Mann

4

4b

4c

6

Year	Player	
2019	Jeff Smith	
2020	Bryce Huff	
	Javelin Guidry	
	Lamar Jackson	

FREE AGENTS

7

Year	Player	How Acquired
2018	Neville Hewitt	Free Agent
	Harvey Langi	Free Agent
	Arthur Maulet	Reserve/Future
2019	Daniel Brown	Unrestricted FA • CHI
	Jamison Crowder	Unrestricted FA • WAS
	Matthias Farley	Free Agent
	Sam Ficken	Free Agent
	Ryan Griffin	Free Agent
	Brian Poole	Free Agent
	Vyncint Smith	Free Agent • HST PS
2020	Josh Andrews	Unrestricted FA • IND
	Sergio Castillo	Free Agent
	Pierre Desir	Free Agent
	George Fant	Unrestricted FA • SEA
	Joe Flacco	Free Agent
	Frank Gore	Free Agent
	Bryce Hager	Free Agent
	Connor McGovern	Unrestricted FA • DEN
	Breshad Perriman	Unrestricted FA • TB
	Greg Van Roten	Unrestricted FA • CAR

PRACTICE SQUAD	<i>15</i>
Player	Acquired
Josh Adams	FA-19
Lawrence Cager	UdFA-20
Elijah Campbell	FA-20
Noah Dawkins	FA-20
Sharif Finch	FA-20
Saquan Hampton	FA-20
Blake Hance	FA-20
Bronson Kaufusi	FA-18
Corbin Kaufusi	FA-19
Zane Lewis	W-20 (ARZ)
Josh Malone	FA-19
Jaleel Scott	FA-20
Tanzel Smart	FA-20
Ross Travis	W-19 (IND)
Mike White	FA-19

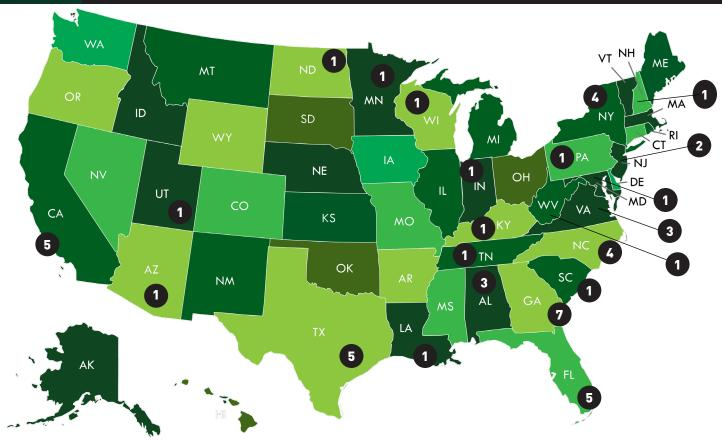
RESERVE LIST



Player	Acquired	List
Kyron Brown	FA-19	Reserve/PUP
Bryce Hall	D5-20	Reserve/NFI
Chris Hogan	FA-20	Reserve/Injured
Frankie Luvu	UdFA-18	Reserve/Injured
Bradley McDougald	Trade • SEA	Reserve/Injured
D.J. Montgomery	W-20 (CLV)	PS Injured
Patrick Onwuasor	UFA-20 (BLT)	Reserve/Injured
Kyle Phillips	UdFA-19	Reserve/Injured



HOMETOWN BREAKDOWN



GEORGIA

Henry Anderson Chuma Edoga Chris Herndon Neville Hewitt Jordan Jenkins **Breshad Perriman** Jabari Zuniga

CALIFORNIA

Josh Andrews Sam Darnold Ashtyn Davis Javelin Guidry Lamar Jackson

FLORIDA

Frank Gore Marcus Maye Brian Poole Jeff Smith Quincy Wilson

TEXAS

Sergio Castillo John Franklin-Myers Bryce Hager Braden Mann Denzel Mims

NEW YORK

Bless Austin Folorunso Fatukusi Thomas Hennessy Greg Van Roten

Atlanta Atlanta Norcross Conyers Hamilton Lithonia Marietta

5

Los Angeles Capistrano Beach Santa Cruz Murietta Elk Grove

5

Coral Gables Melbourne Bradenton St. Petersburg Ft. Lauderdale

5

La Joya Greenville Austin Houston Daingerfield

4

Queens Far Rockaway Bardonia Mineola

NORTH CAROLINA

Braxton Berrios Cameron Clark Jamison Crowder Matthias Farley

ALABAMA

Brvce Huff Quinnen Williams La'Mical Perine

VIRGINIA

Tarell Basham Mekhi Becton Daniel Brown

NEW JERSEY

Joe Flacco Bennett Jackson

ARIZONA

Alex Lewis

KENTUCKY

George Fant

INDIANA

Sam Ficken

LOUISIANA

Arthur Maulet

MARYLAND

Ty Johnson

MINNESOTA

Blake Cashman

4 **NEW HAMPSHIRE** Raleigh Ryan Griffin Londonderry

NORTH DAKOTA

SOUTH CAROLINA

Vyncint Smith

Connor McGovern

Mobile Birmingham TENNESSEE Mobile

Greensboro

Monroe

3

Charlotte

Rocky Mount

Windsor

Audubon

Hazlet

Tempe

Bowling Green

Valparaiso

New Orleans

Cumberland

Eden Prairie

2

Highland Springs

Conor McDermott

UTAH

Harvey Langi

WEST VIRGINIA

Trevon Wesco

Wisconsin

James Morgan

INTERNATIONAL

Pierre Desir Nathan Shepherd

West Jordan

Martinsburg

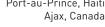
Green Bay

Fargo

Columbia

Nashville

Port-au-Prince, Haiti



PERSONNEL MOVES



FEBRUARY

υay	Pos.	Name
14	S	Anthony Cioffi
	TE	Daniel Brown
2/	\\/D	Jack Doctson

WR Josh Doctson

MARCH

Day	Pos.	Name
11	SS	Blake Countess
21	СВ	Darryl Roberts
	G	Alex Lewis
	СВ	Brian Poole
25	FS	Bennett Jackson
	ILB	Neville Hewitt

APRIL

Day	Pos.	Name
2	OLB	James Burgess
	СВ	Pierre Desir
23	MLB	B.J. Bello
	K	Sam Ficken
	С	Leo Koloamatangi
	LB	Frankie Luvu
	T	Mekhi Becton
	QB	David Fales
	LB	Jordan Jenkins
24	WR	Denzel Mims
	DB	Ashtyn Davis
	DE	Jabari Zuniga
25	RB	La'Mical Perine
	QB	James Morgan
	T	Cameron Clark
	DB	Bryce Hall
	Р	Braden Mann
	CB	Quincy Wilson

MAY

Day	Pos.	Name
5	WR	Josh Bellamy
	WR	Quincy Enunwa
	WR	Keon Hatcher
6	WR	Lawrence Cager
	WR	George Campbell
	DB	Shyheim Carter
	DT	Domenique Davis
	RB	Frank Gore
	DB	Javelin Guidry
	Τ	Jared Hilbers
	DE	Bryce Huff
	DB	Lamar Jackson
	NT	Sterling Johnson
	СВ	Arthur Maulet
	RB	Jalin Moore
	СВ	Kyron Brown
27	QB	Joe Flacco
	Р	lan Berryman

Transaction Signed, FA

Signed, 171
Re-Signed, Contract Ext.
Signed, FA
Transaction
Dalaaaad

Released Released Re-Signed, UFA Re-Signed, UFA Re-Signed, FA

Transaction

Re-Signed, UFA

iransaction
Re-Signed, FA
Signed, FA
Re-Signed, Exc. Rights
Drafted (Round One)
Re-Signed, UFA
Re-Signed, UFA
Drafted (Round Two)
Drafted (Round Three)
Drafted (Round Three)
Drafted (Round Four)
Drafted (Round Four)
Drafted (Round Four)
Drafted (Round Five)
Drafted (Round Six)
Acquired via Trade (IND)

Transaction
Placed on Reserve/PUP
Placed on Reserve/PUP
Waived
Signed, UdFA
Signed, UdFA
Signed, UdFA
Signed, UdFA
Signed, UFA
Signed, UdFA
Re-Signed, FA
Placed on Reserve/NFI
Placed on Reserve/PUP
Signed, FA

JULY

Day	Pos.	Name	Transaction
25	S	Bradley McDougald	Acquired via Trade (SEA)
	S	Jamal Adams	Traded (SEA)
28	С	Leo Koloamatangi	Placed on Reserve/Opt-Out
29	RB	Jalin Moore	Retired
30	DT	Domenique Davis	Waived

AUGUST

AU			
Day	Pos.	Name	Transaction
3	LB	C.J. Mosley	Placed on Reserve/Opt-Out
3	G	Brian Winters	Released
	WR	Quincy Enunwa	Released
	G	Ben Braden	Waived
	RB	Trenton Cannon	Waived
	DE	Wyatt Ray	Waived
6	WR	Josh Doctson	Placed on Reserve/Opt-Out
15	LB	Ahmad Gooden	Waived
16	TE	Connor Davis	Signed, FA
	S	Anthony Cioffi	Waived
19	WR	Chris Hogan	Signed, FA
	RB	Kenneth Dixon	Released
22	S	Anthony Cioffi	Signed, FA
	TE	Connor Davis	Waived
25	RB	Pete Guerriero	Signed, UdFA
	S	Anthony Cioffi	Waived
27	RB	Pete Guerriero	Waived
30	WR	D.J. Montgomery	Claimed (CLV)
31	WR	Donte Moncrief	Signed, FA
	K	Brett Maher	Waived

СВ

OL

0L

S

Waived

Nate Hairston

Jared Hilbers

Bennett Jackson

Jonotthan Harrison

5/	72	EN/BER	
Day	Pos.	Name	Transaction
1	СВ	Zane Lewis	Claimed (ARZ)
2	RB	Pete Guerriero	Signed, FA
	LB	B.J. Bello	Waived
	DL	Sterling Johnson	Waived
3	RB	Pete Guerriero	Waived
5	RB	Josh Adams	Waived
	OL	Josh Andrews	Released
	TE	Daniel Brown	Released
	LB	James Burgess	Waived
	WR	Lawrence Cager	Waived
	WR	George Campbell	Waived
	S	Shyheim Carter	Waived
	WR	Jehu Chesson	Waived
	QB	David Fales	Released
5	S	Matthias Farley	Released
	CB	Javelin Guidry	Waived
	СВ	Bryce Hall	Placed on Reserve/NFI

Waived

Waived

37

Released

Released



PERSONNEL MOVES

SEPTEMBER continued

			continued
Day	Pos.	Name	Transaction
5	СВ	Lamar Jackson	Waived
_	TE	Bronson Kaufusi	Released
	OL	Corbin Kaufusi	Waived
	0L	Brad Lundblade	Waived
	WR	Donte Moncrief	Released
	WR		Waived
		D.J. Montgomery	
	0L	James Murray	Waived
	TE	Ross Travis	Released
	QB	Mike White	Waived
6	RB	Josh Adams	Signed, Practice Squad
	WR	Lawrence Cager	Signed, Practice Squad
	QB	David Fales	Signed, Practice Squad
	CB	Javelin Guidry	Signed, Practice Squad
	S	Bennett Jackson	Signed, Practice Squad
	CB	Lamar Jackson	Signed, Practice Squad
	TE	Bronson Kaufusi	Signed, Practice Squad
	OL	Corbin Kaufusi	Signed, Practice Squad
	CB	Zane Lewis	Signed, Practice Squad
	WR	Josh Malone	Signed, Practice Squad
	WR	Donte Moncrief	Signed, Practice Squad
	WR	D.J. Montgomery	Signed, Practice Squad
	OL	Jimmy Murray	Signed, Practice Squad
	TE	Ross Travis	Signed, Practice Squad
	QB	Mike White	Signed, Practice Squad
7	OL	Josh Andrews	Signed, FA
	OL	Cameron Clark	Placed on Reserve/Injured
	TE	Daniel Brown	Signed, FA
	S	Matthias Farley	Signed, FA
	СВ	Nate Hairston	Signed, FA
	LB	Patrick Onwuasor	Placed on Reserve/Injured
	WR	Jeff Smith	Placed on Reserve/Injured
	WR	Vyncint Smith	Placed on Reserve/Injured
	DL	Jabari Zuniga	Placed on Reserve/Injured
8	WR	Josh Bellamy	Released
10	LB	•	Signed, Practice Squad
10	WR	Alec Ogletree Jaleel Scott	
			Signed, Practice Squad
10	WR	Donte Moncrief	Placed on Practice Squad/Injured
12	QB	Mike White	Signed from Practice Squad
15	RB	Kalen Ballage	Signed, Free Agent
	RB	Le'Veon Bell	Placed on Reserve/Injured
	LB	Blake Cashman	Placed on Reserve/Injured
	WR	Denzel Mims	Placed on Reserve/Injured
16	LB	Paul Worrilow	Signed, Practice Squad
19	LB	Alec Ogletree	Signed from Practice Squad
22	LB	Noah Dawkins	Signed, Practice Squad
	LB	Bryce Hager	Signed, Practice Squad
	OL	Blake Hance	Signed, Practice Squad
	WR	Josh Malone	Signed from Practice Squad
	СВ	Arthur Maulet	Placed on Reserve/Injured
	LB	Paul Worrilow	Terminated from Practice Squad
23	S	Marqui Christian	Signed from CHI Practice Squad
			·

OCTOBER


Day	Pos.	Name	Transaction
1	QB	Mike White	Waived
	СВ	Nate Hairston	Released
	СВ	Javelin Guidry	Signed from Practice Squad
	WR	Jeff Smith	Activated from Injured Reserve
3	RB	Ty Johnson	Claimed (DET)
5	RB	Kallen Ballage	Released
	QB	Mike White	Signed, Practice Squad
7	WR	Lawrence Cager	Placed on Practice Squad/Injured
	WR	Donte Moncrief	Returned from Practice Squad/IR
10	RB	Le'Veon Bell	Activated from Injured Reserve
	OL	Jimmy Murray	Signed from Practice Squad
	WR	Josh Malone	Waived
	LB	Alec Ogletree	Released
13	WR	Chris Hogan	Placed on Reserve/Injured
	CB	Lamar Jackson	Signed from Practice Squad
	WR	Josh Malone	Signed, Practice Squad
14	RB	Le'Veon Bell	Released
	K/P	Sergio Castillo	Signed, Practice Squad
	WR	Donte Moncrief	Terminated from Practice Squad
	DL	Tanzel Smart	Signed, Practice Squad
17	LB	Blake Cashman	Activated from Injured Reserve
	S	Marqui Christian	Released
	WR	Vyncint Smith	Activated from Injured Reserve
20	LB	Frankie Luvu	Placed on Reserve/Injured
	DL	Steve McLendon	Traded (TB)
24	0L	Cameron Clark	Activated from Injured Reserve
	WR	Denzel Mims	Activated from Injured Reserve
27	LB	Jordan Willis	Traded (SF)
28	WR	Lawrence Cager	Returned from Practice Squad/IR
	QB	David Fales	Released from Practice Squad
	DL	Kyle Phillips	Placed on Reserve/Injured
	DL	Jabari Zuniga	Activated from Injured Reserve
31	K/P	Sergio Castillo	Signed from Practice Squad
	СВ	Arthur Maulet	Activated from Injured Reserve
	S	Bradley McDougald	Placed on Reserve/Injured

NOVEMBER

Day	Pos.	Name	Transaction
2	LB	Avery Williamson	Traded (PIT)
3	СВ	Elijah Campbell	Signed, Practice Squad
	LB	Sharif Finch	Signed, Practice Squad
	LB	Bryce Hager	Signed from Practice Squad
	S	Saquan Hampton	Signed, Practice Squad
	S	Bennett Jackson	Signed from Practice Squad
	WR	D.J. Montgomery	Placed on Practice Squad/Injured
	OL	Jimmy Murray	Waived



QUARTERBACKS



JAMES MORGAN



J0E **FLACCO**



SAM **DARNOLD**

RUNNING BACKS



GORE




LA'MICAL PERINE



JOHNSON



VIDE RECEIVERS








DENZEL **MIMS**



JEFF 16 **SMITH**



VYNCINT **SMITH**



PERRIMAN



82 **JAMISON CROWDER**



OFFENSIVE LINE



CONNOR 60 **MCGOVERN**



VAN ROTEN



JOSH 68 **ANDREWS**




CONOR McDERMOTT 69



LEWIS 72



CAMERON **CLARK**



EDOGA



GEORGE 76 **FANT**



BECTON




TIGHT ENDS







TREVON WESCO



DANIEL **BROWN**





SPECIALISTS







THOMAS HENNESSY

2020 NEW YORK JETS GAME INFORMATION

CORNERBACKS



23



QUINCY WILSON



BLESS 31 **AUSTIN**



34



MAULET



PIERRE DESIR



38



LAMAR **JACKSON**



40

GUIDRY



SAFETIES







50

MARCUS 32

DAVIS 39

JACKSON



FARLEY



LINEBACKERS



44 HARVEY LANGI



46 HEWITT 48



48 JENKINS



53 CASHMAN



58 HAGER 93




BASHAM

HUFF



DEFENSIVE LINE





FRANKLIN-MYERS



JABARI 92 **ZUNIGA**



94




95



WILLIAMS



96 **HENRY ANDERSON**





PRACTICE SQUAD ROSTER




8 WHITE



B SCOTT



26 HAMPTON



29 CAMPBELL



33 LEWIS



36 ADAMS



43 TRAVIS



45 BRONSON KAUFUSI



54 SHARIF FINCH

PRACTICE SQUAD ROSTER







DEPTH CHART

Depth Chart was compiled by the New York Jets Communications Department

OFFENSE

WR	19	Breshad Perriman	17	Vyncint Smith		
LT	77	<u>Mekhi Becton</u>	69	Conor McDermott		
LG	71	Alex Lewis	72	<u>Cameron Clark</u>		
C	60	Connor McGovern	68	Josh Andrews		
RG	62	Greg Van Roten	72	<u>Cameron Clark</u>		
RT	76	George Fant	75	Chuma Edoga		
TE	89	Chris Herndon	84	Ryan Griffin	85	Trevon Wesco
					87	Daniel Brown
WR	82	Jamison Crowder	10	Braxton Berrios		
WR	16	Jeff Smith	11	Denzel Mims		
QB	14	Sam Darnold	5	Joe Flacco	4	<u>James Morgan</u>
RB	21	Frank Gore	22	<u>La'Mical Perine</u>	25	Ty Johnson

DEFENSE

DL	95	Quinnen Williams	91	John Franklin-Myers		
DL	94	Folorunso Fatukasi	97	Nathan Shepherd		
DL	96	Henry Anderson	92	<u>Jabari Zuniga</u>		
OLB	48	Jordan Jenkins	47	Bryce Huff		
ILB	53	Blake Cashman	58	Bryce Hager		
ILB	46	Neville Hewitt	44	Harvey Langi		
OLB	93	Tarell Basham	47	Bryce Huff		
CB	35	Pierre Desir	34	Brian Poole	23	Arthur Maulet
СВ	31	Bless Austin	38	<u>Lamar Jackson</u>	27	Quincy Wilson
					40	Javelin Guidry
S	32	<u>Ashtyn Davis</u>	39	Bennett Jackson		
S	20	Marcus Maye	41	Matthias Farley		

SPECIAL TEAMS

K	9	Sam Ficken	6	Sergio Castillo
P	7	Braden Mann	6	Sergio Castillo
Н	7	Braden Mann		
PR	10	Braxton Berrios		
KR	25	Ty Johnson	32	Ashtyn Davis
LS	42	Thomas Hennessy		

KEY: Rookie

ALPHABETICAL ROSTER



NO.	NAME	POS	HT	WT	AGE	EXP	COLLEGE	HOMETOWN	HOW ACQ.
96	Anderson, Henry	DL	6-6	301	29	6	Stanford	Atlanta, GA	T-18 (IND)
68	Andrews, Josh	OL	6-2	298	29	5	Oregon State	Los Angeles, CA	UFA-20 (IND)
31	Austin, Bless	СВ	6-1	198	24	2	Rutgers	Queens, NY	D6-19
93	Basham, Tarell	LB	6-4	266	26	4	Ohio	Rocky Mount, VA	W-18 (IND)
77 10	Becton, Mekhi	T	6-7 5-9	363	21 25	R 3	Louisville Miami (FL)	Highland Springs, VA	D1-20 W-19 (NE)
87	Berrios, Braxton Brown, Daniel	WR TE	5-9 6-5	190 247	25 28	6	James Madison	Raleigh, NC Windsor, VA	UFA-19 (CHI)
53	Cashman, Blake	LB	6-1	237	24	2	Minnesota	Eden Prairie, MN	D5-19
6	Castillo, Sergio	K/P	5-11	184	30	1	West Texas A&M	La Joya, TX	FA-20
72	Clark, Cameron	0L	6-4	308	22	R	Charlotte	Greensboro, NC	D4c-20
82	Crowder, Jamison	WR	5-9	177	27	6	Rutgers	Monroe, NC	UFA-19 (WAS)
14	Darnold, Sam	QB	6-3	225	23	3	Southern California	Capistrano Beach, CA	D1-18
32	Davis, Ashtyn	S	6-1	202	24	R	California	Santa Cruz, CA	D3a-20
35	Desir, Pierre	СВ	6-1	192	30	7	Lindenwood	Port-au-Prince, Haiti	FA-20
75	Edoga, Chuma	Т	6-3	308	23	2	Southern California	Atlanta, GA	D3b-19
76	Fant, George	T	6-5	322	28	5	Western Kentucky	Bowling Green, KY	UFA-20 (SEA)
41	Farley, Matthias	S	5-11	204	28	5	Notre Dame	Charlotte, NC	FA-19
94 9	Fatukasi, Folorunso Ficken, Sam	DL K	6-4 6-1	318 192	25 27	3 2	Connecticut Penn State	Far Rockaway, NY	D6b-18 FA-19
5	Flacco, Joe	QB	6-6	245	35	13	Delaware	Valparaiso, IN Audubon, NJ	FA-17 FA-20
91	Franklin-Myers, John	DL	6-4	288	24	3	Stephen F. Austin	Greenville. TX	W-19 (LAR)
21	Gore, Frank	RB	5-9	212	37	16	Miami (FL)	Coral Gables, FL	FA-20
84	Griffin, Ryan	TE	6-6	255	30	8	Connecticut	Londonderry, NH	FA-19
40	Guidry, Javelin	CB	5-9	191	22	R	Utah	Murietta, CA	UdFA-20
58	Hager, Bryce	LB	6-1	237	28	6	Baylor	Austin, TX	FA-20
42	Hennessy, Thomas	LS	6-2	246	26	4	Duke	Bardonia, NY	T-17 (IND)
89	Herndon, Chris	TE	6-4	253	24	3	Miami (FL)	Norcross, GA	D4-18
46	Hewitt, Neville	LB	6-2	234	27	6	Marshall	Conyers, GA	FA-18
47	Huff, Bryce	DL	6-3	255	22	R	Memphis	Mobile, AL	UdFA-20
39	Jackson, Bennett	S	6-0	192	29	3	Notre Dame	Hazlet, NJ	W-19 (BLT)
38	Jackson, Lamar	CB	6-2	208	22	R	Nebraska	Elk Grove, CA	UdFA-20
48 25	Jenkins, Jordan	LB	6-3 5-10	259	26 23	5 2	Georgia	Hamilton, GA	D3-16 W-20 (DET)
25 44	Johnson, Ty Langi, Harvey	RB LB	6-2	215 250	23 28	3	Maryland BYU	Cumberland, MD West Jordan, UT	W-20 (DE1) FA-18
71	Lewis, Alex	0L	6-6	305	28	5	Nebraska	Tempe, AZ	T-19 (BLT)
7	Mann, Braden	P	5-11	198	22	R	Texas A&M	Houston, TX	D6-20
23	Maulet, Arthur	CB	5-10	190	27	3	Memphis	New Orleans, LA	FA-18
20	Maye, Marcus	S	6-0	207	27	4	Florida	Melbourne, FL	D2-17
69	McDermott, Conor	OL	6-8	310	28	4	UCLA	Nashville, TN	W-19 (BUF)
60	McGovern, Connor	OL	6-4	306	27	5	Missouri	Fargo, ND	UFA-20 (DEN)
11	Mims, Denzel	WR	6-3	207	23	R	Baylor	Daingerfield, TX	D2-20
4	Morgan, James	QB	6-4	229	23	R	Florida International	Green Bay, WI	D4b-20
22	Perine, La'Mical	RB	5-11	216	22	R	Florida	Mobile, AL	D4a-20
19	Perriman, Breshad	WR	6-1	215	27	6	UCF	Lithonia, GA	UFA-20 (TB)
34 97	Poole, Brian Shepherd, Nathan	CB DL	5-10	213 315	28 27	5 3	Florida	Bradenton, FL	FA-19 D3-18
16	Smith, Jeff	WR	6-4 6-1	195	23	3 1	Fort Hays State Boston College	Ajax, Canada St. Petersburg, FL	UdFA-19
17	Smith, Vyncint	WR	6-3	202	24	3	Limestone College	Columbia, SC	FA-19
62	Van Roten, Greg	G	6-3	305	30	6	Pennsylvania	Mineola, NY	UFA-20 (CAR)
85	Wesco, Trevon	TE	6-3	267	25	2	West Virginia	Martinsburg, WV	D4-19
95	Williams, Quinnen	DL	6-3	303	22	2	Alabama	Birmingham, AL	D1-19
27	Wilson, Quincy	CB	6-2	193	24	4	Florida	Ft. Lauderdale, FL	T-20 (IND)
92	Zuniga, Jabari	DL	6-3	264	23	R	Florida	Marietta, GA	D3b-20
					ROS	STER - 53	}		
	CTICE SQUAD								
36	Adams, Josh	RB	6-2	225	24	3	Notre Dame	Warrington, PA	FA-19
86 29	Cager, Lawrence	WR CB	6-5 5-11	220 190	23 25	R 1	Georgia	Baltimore, MD	UdFA-20 FA-20
56	Campbell, Elijah Dawkins, Noah	LB	6-1	235	23	2	Northern Iowa The Citadel	St. Paul, MN Spartanburg, SC	FA-20 FA-20
54	Finch, Sharif	LB	6-4	250	25	3	Temple	Henrico, VA	FA-20
26	Hampton, Saquan	S	6-1	209	24	2	Rutgers	Hamilton Township, N	
78	Hance, Blake	OL	6-5	310	24	1	Northwestern	Jacksonville, IL	FA-20
45 45	Kaufusi, Bronson	TE	6-6	275 275	29 27	3 1	BYU	Provo, UT	FA-18
65 33	Kaufusi, Corbin Lewis, Zane	OL CB	6-9 6-1	275 190	22	r R	BYU Air Force	Provo, UT Richmond, VA	FA-19 W-20 (ARZ)
83	Malone, Josh	WR	6-3	205	24	3	Tennessee	Gallatin, TN	FA-19
18	Scott, Jaleel	WR	6-5	210	25	3	New Mexico State	Rock Hill, SC	FA-20
79	Smart, Tanzel	DL	6-1	295	25	4	Tulane	Baton Rouge, LA	FA-20
43 8	Travis, Ross White, Mike	TE QB	6-6 6-5	248 218	31 25	4 2	Penn State Western Kentucky	Chaska, MN Pembroke Pines, FL	W-19 (IND) FA-19
J	THIRE, MIKE	עש	5 5	210	23	۷	**COCCITI NOTICECKY	i chibione i liles, i L	1 A-17



NUMERICAL ROSTER

NO.	NAME	POS	НТ	WT	AGE	EXP	COLLEGE	HOMETOWN G	P/GS/DNP/IA
4	James Morgan	QB	6-4	229	23	R	Florida International	Green Bay, WI	0/0/0/8
5	Joe Flacco	QB	6-6	245	35	13	Delaware	Audubon, NJ	3/2/3/3
6	Sergio Castillo	K/P	5-11	184	30	1	West Texas A&M	La Joya, TX	2/0/0/0
7	Braden Mann	P	5-11	198	22	R	Texas A&M	Houston, TX	8/0/0/0
9	Sam Ficken	K	6-1	192	27	2	Penn State	Valparaiso, IN	6/0/0/2
10	Braxton Berrios	WR WR	5-9 6-3	190 207	25 23	3	Miami (FL)	Raleigh, NC	8/2/0/0
11 14	Denzel Mims Sam Darnold	WR QB	6-3 6-3	207	23	R 3	Baylor Southern California	Daingerfield, TX Capistrano Beach, C	2/2/0/1 A 6/6/0/2
16	Jeff Smith	WR	6-1	195	23	1	Boston College	St. Petersburg, FL	5/4/0/0
17	Vyncint Smith	WR	6-3	202	24	3	Limestone College	Columbia, SC	3/0/0/0
19	Breshad Perriman	WR	6-1	215	27	6	UCF	Lithonia, GA	4/4/0/4
20	Marcus Maye	S	6-0	207	27	4	Florida	Melbourne, FL	8/8/0/0
21	Frank Gore	RB	5-9	212	37	16	Miami (FL)	Coral Gables, FL	8/7/0/0
22	La'Mical Perine	RB	5-11	216	22	R	Florida	Mobile, AL	7/0/0/1
23	Arthur Maulet	CB	5-10	190	27	3	Memphis	New Orleans, LA	3/0/0/0
25	Ty Johnson	RB	5-10	215	23	2	Maryland	Cumberland, MD	3/0/0/1
27	Quincy Wilson	СВ	6-2	193	24	4	Florida	Ft. Lauderdale, FL	3/1/1/4
31	Bless Austin	CB	6-1	198	24	2	Rutgers	Queens, NY	7/6/0/1
32	Ashtyn Davis	S	6-1	202	24	R	California	Santa Cruz, CA	6/2/0/2
34	Brian Poole	СВ	5-10	213	28	5	Florida	Bradenton, FL	8/6/0/0
35	Pierre Desir Lamar Jackson	CB CB	6-1 6-2	192 208	30 22	7	Lindenwood	Port-au-Prince, Haiti	
38 39		S	6-2 6-0	208 192	22 29	R 3	Nebraska Notre Dame	Elk Grove, CA	5/2/0/0 0/0/0/0
39 40	Bennett Jackson Javelin Guidry	CB	6-0 5-9	192	29	R	Utah	Hazlet, NJ Murietta, CA	4/0/1/0
41	Matthias Farley	S	5-11	204	28	5	Notre Dame	Charlotte, NC	8/0/0/0
42	Thomas Hennessy	LS	6-2	246	26	4	Duke	Bardonia, NY	8/0/0/0
44	Harvey Langi	LB	6-2	250	28	3	BYU	West Jordan, UT	8/0/0/0
46	Neville Hewitt	LB	6-2	234	27	6	Marshall	Conyers, GA	8/8/0/0
47	Bryce Huff	DL	6-3	255	22	R	Memphis	Mobile, AL	6/0/0/2
48	Jordan Jenkins	LB	6-3	259	26	5	Georgia	Hamilton, GA	8/8/0/0
53	Blake Cashman	LB	6-1	237	24	2	Minnesota	Eden Prairie, MN	3/1/0/1
58	Bryce Hager	LB	6-1	237	28	6	Baylor	Austin, TX	2/0/0/0
60	Connor McGovern	OL	6-4	306	27	5	Missouri	Fargo, ND	8/8/0/0
62	Greg Van Roten	G	6-3	305	30	6	Pennsylvania	Mineola, NY	8/8/0/0
68	Josh Andrews	0L	6-2	298	29	5	Oregon State	Los Angeles, CA	8/1/0/0
69	Conor McDermott	0L	6-8	310	28	4	UCLA	Nashville, TN	8/0/0/0
71 72	Alex Lewis Cameron Clark	OL OL	6-6	305	28	5 R	Nebraska Charlotte	Tempe, AZ	7/7/0/1 0/0/0/2
72 75	Chuma Edoga	T	6-4 6-3	308 308	22 23	2	Southern California	Greensboro, NC Atlanta, GA	5/4/3/0
76	George Fant	, T	6-5	322	28	5	Western Kentucky	Bowling Green, KY	7/7/0/1
77	Mekhi Becton	, T	6-7	363	21	R	Louisville	Highland Springs, VA	
82	Jamison Crowder	WR	5-9	177	27	6	Rutgers	Monroe, NC	4/4/0/4
84	Ryan Griffin	TE	6-6	255	30	8	Connecticut	Londonderry, NH	8/1/0/0
85	Trevon Wesco	TE	6-3	267	25	2	West Virginia	Martinsburg, WV	8/2/0/0
87	Daniel Brown	TE	6-5	247	28	6	James Madison	Windsor, VA	8/0/0/0
89	Chris Herndon	TE	6-4	253	24	3	Miami (FL)	Norcross, GA	8/7/0/0
91	John Franklin-Myers	DL	6-4	288	24	3	Stephen F. Austin	Greenville, TX	7/1/0/1
92	Jabari Zuniga	DL	6-3	264	23	R	Florida	Marietta, GA	1/0/0/0
93	Tarell Basham	LB	6-4	266	26	4	Ohio	Rocky Mount, VA	8/3/0/0
94	Folorunso Fatukasi	DL	6-4	318	25	3	Connecticut	Far Rockaway, NY	8/1/0/0
95	Quinnen Williams	DL	6-3	303	22	2	Alabama	Birmingham, AL	8/8/0/0
96	Henry Anderson	DL	6-6	301	29	6	Stanford	Atlanta, GA	8/3/0/0
97	Nathan Shepherd	DL	6-4	315	27	3	Fort Hays State	Ajax, Canada	6/0/0/2
DDA	CTICE SQUAD				RUS	STER - 53	•		
PRA 8	Mike White	QB	6-5	218	25	2	Western Kentucky	Pembroke Pines, FL	0/0/5/0
o 18	Jaleel Scott	WR	6-5	210	25 25	2 3	New Mexico State	Rock Hill, SC	0/0/1/0
26	Saguan Hampton	S	6-1	209	24	2	Rutgers	Hamilton Township, I	
29	Elijah Campbell	CB	5-11	190	25	1	Northern Iowa	St. Paul, MN	0/0/0/0
33	Zane Lewis	СВ	6-1	190	22	R	Air Force	Richmond, VA	0/0/0/0
36 43	Josh Adams	RB TE	6-2 6-6	225	24 31	3 4	Notre Dame	Warrington, PA	2/0/0/0
43 45	Ross Travis Bronson Kaufusi	TE	6-6 6-6	248 275	31 29	3	Penn State BYU	Chaska, MN Provo, UT	0/0/0/0 0/0/0/0
54	Sharif Finch	LB	6-4	250	25	3	Temple	Henrico, VA	0/0/0/0
56	Noah Dawkins	LB	6-1	235	23	2	The Citadel	Spartanburg, SC	0/0/0/0
65	Corbin Kaufusi	OL	6-9	275	27	1	BYU	Provo, UT	0/0/0/0
78 70	Blake Hance	0L	6-5 4 1	310	24	1	Northwestern	Jacksonville, IL	0/0/0/0
79 83	Tanzel Smart Josh Malone	DL WR	6-1 6-3	295 205	25 24	4 3	Tulane Tennessee	Baton Rouge, LA Gallatin, TN	0/0/0/0 4/0/0/0
86	Lawrence Cager	WR	6-5	220	23	R	Georgia	Baltimore, MD	2/1/0/0
	J -	-		-			3	, - · -	, -, 0

