



# SUNDAY, DECEMBER 27, 2020

1:00PM | METLIFE STADIUM | CBS WEEK 16 | GAME 15



### TABLE OF CONTENTS

| JETS IN THE COMMUNITY  | 3                    |
|--|----------------------|
| GAME INFO  |                      |
| GAME NOTES  PLAYER NOTES  GAME PREVIEW  MATCHUP HISTORY  PROBABLE STARTERS  BY THE NUMBERS | 7<br>14<br>15        |
| STAFF BIOS   |                      |
| CHRISTOPHER JOHNSON  | 22<br>24<br>25       |
| STATS PACK   |                      |
| SEASON STATISTICS  DEFENSIVE STATISTICS  | 34<br>35<br>36<br>37 |
| ROSTER BREAKDOWN   |                      |
| BUILDING THE JETS  | 43<br>44<br>47       |
| ALPHABETICAL ROSTERNUMERICAL ROSTER  |                      |

### **COMMUNICATIONS CENTER**

To assist in covering the team, the Jets have launched the **New York** Jets Communications Center (https://jets.1rmg.com/). A convenient, easy-to-use resource for media, the Communications Center will provide regularly updated access to:

- Schedules
- Press Releases
- Jets in the Community News
- Rosters & Pronunciations
- Player & Coach Bios
- New York Jets Media Guide
- NFL Record & Fact Book
- Transcripts
- Player/Coach Availability Video
- Statistics
- Game Releases
- Injury Reports

The Communications Center also serves as a gameday resource, where media can access flip cards, in-game stats as well as gamebooks, postgame notes and quotes.

### **CONTACTS**

| Twitter:         | <u>@NYJetsPR</u>                               |
|------------------|--|
| Instagram:       | <u>@nyjetspr</u>                               |
|                  | <u>newyorkjets-mediarelations@jets.nfl.com</u> |
| Eric Gelfand     | <u>egelfand@jets.nfl.com</u>                   |
| Jared Winley     | jwinley@jets.nfl.com                           |
| Meghan Gilmore   | mgilmore@jets.nfl.com                          |
| Nick Filis       | nfilis@jets.nfl.com                            |
| Danielle Bonnett | dbonnett@jets.nfl.com                          |
| Rebekah Katz     | rkatz@jets.nfl.com                             |
| Joseph Hooven    | jhooven@jets.nfl.com                           |





# **JETS IN THE COMMUNITY**



### New York Jets Donate One Million Dollars to Social Justice Organizations

All Stars Project, Innocence Project, New York Urban League and Year Up to receive \$250,000 each

### Full Release | Video

The New York Jets announced today a \$1,000,000 donation to four partner organizations as part of the team's social justice, inclusion and diversity efforts. These organizations - All Stars Project, Innocence Project, New York Urban League and Year Up - all share the goal of reducing barriers and creating opportunities for individuals in need.

As part of the partnerships, each organization will receive \$250,000. Additionally, New York Jets players, coaches, and staff will have the opportunity to volunteer their time and expertise on various upcoming projects with each organization.

In August, the team released a video from players and leadership declaring the Jets' intentions to affect change in their community. Since then, the Jets Social Justice, Diversity and Inclusion Team (SJDIT), along with club ownership, senior executives, and player leadership identified four focus areas in which to make an impact: poverty, race equality, diversity and inclusion, criminal justice reform, police-community relations, access to education and healthcare.

In the future, the team plans to identify additional organizations to partner with, engage in meaningful conversations with community members, and identify legislation to help enact.

"We wanted to contribute to these organizations and help push our community forward. It is our hope through these partnerships that we can positively affect the access, equity and rights of those in need."

### Hymie Elhai

New York Jets President



# NEW YORK JETS DONATE ONE MILLION DOLLARS TO SOCIAL JUSTICE ORGANIZATIONS

All Stars Project, Innocence Project, New York Urban League and Year Up to receive \$250,000 each

**December 22, 2020** - The New York Jets announced today a \$1,000,000 donation to four partner organizations as part of the team's social justice, inclusion and diversity efforts. These organizations - All Stars Project, Innocence Project, New York Urban League and Year Up – all share the goal of reducing barriers and creating opportunities for individuals in need.

As part of the partnerships, each organization will receive \$250,000. Additionally, New York Jets players, coaches, and staff will have the opportunity to volunteer their time and expertise on various upcoming projects with each organization.

In August, the team released a video from players and leadership declaring the Jets' intentions to affect change in their community. Since then, the Jets Social Justice, Diversity and Inclusion Team (SJDIT), along with club ownership, senior executives, and player leadership identified four focus areas in which to make an impact: poverty, race equality, diversity and inclusion, criminal justice reform, police-community relations, access to education and healthcare.

In the future, the team plans to identify additional organizations to partner with, engage in meaningful conversations with community members, and identify legislation to help enact.

"WE WANTED TO CONTRIBUTE TO THESE ORGANIZATIONS AND HELP PUSH OUR COMMUNITY FORWARD. IT IS OUR HOPE THROUGH THESE PARTNERSHIPS THAT WE CAN POSITIVELY AFFECT THE ACCESS, EQUITY AND RIGHTS OF THOSE IN NEED."

**Hymie Elhai** New York Jets President



The New York Jets announce partnerships with four organizations to make an impact in their communities. Click the video above to learn more.

### ABOUT THE NEW YORK JETS SOCIAL JUSTICE, DIVERSITY AND INCLUSION TEAM:

- The New York Jets Social Justice, Diversity and Inclusion Team represents the entire organization and helps steer the Jets as it relates to the process and execution of the club's social justice efforts as well as internal diversity and inclusion practices.
- The group is comprised of **employees from across business and football staffs.** Each serves a **1-year** term.
- SJDIT meets regularly to evaluate and provide feedback on issues surrounding the organization as well as the team's social justice outreach.









# JETS IN THE COMMUNITY

### **HOLIDAY SHOPPING SPREE**

Earlier this month, the New York Jets hosted a virtual holiday shopping spree for Brooklyn Community Services' Jets Academy students. Jets players, including **Mekhi Becton**, **Blake Cashman**, **Jamison Crowder**, **Foley Fatukasi**, **Bronson Kaufusi**, **Corbin Kaufusi** and **Nathan Shepherd** were paired with 10 students to shop online together via Zoom. Each participating player shared their computer screen on sporting goods store websites in individual zoom breakout rooms and students had the opportunity to shop virtually with the players, using the \$250 dollar gift card the New York Jets provided. In past years, the event took place at stores and players and selected students had the opportunity to shop together in person.

### Full Release

### **Video**



# NEW YORK JETS HOST VIRTUAL ONLINE HOLIDAY SHOPPING SPREE FOR BROOKLYN COMMUNITY SERVICES' JETS ACADEMY STUDENTS

December 17, 2020 - Last Tuesday, the New York Jets hosted a virtual holiday shopping spree for Brooklyn Community Services' Jets Academy students. Jets players, including Mekhi Becton, Blake Cashman, Jamison Crowder, Foley Fatukasi, Bronson Kaufusi, Corbin Kaufusi and Nathan **Shepherd** were paired with 10 students to shop online together via Zoom. Each participating player shared their computer screen on sporting goods store websites in individual zoom breakout rooms and students had the opportunity to shop virtually with the players, using the \$250 dollar gift card the New York Jets provided. In past years, the event took place at stores and players and selected students had the opportunity to shop together in person.

# | DOT | The stream delay fragrang (as the control of the control o

Click the above video to watch the event b-roll and click <u>HERE</u> to download

# "IT MAKES YOU FEEL GOOD, IT BRINGS JOY TO YOUR HEART AND IT'S GREAT TO KNOW THAT I'M ABLE TO IN A WAY GIVE BACK AND HELP SOMEBODY ENJOY THEIR HOLIDAY SEASON."

-Blake Cashman, New York Jets Linebacker

### **ABOUT BCS:**

Brooklyn Community Services (BCS) empowers Brooklyn residents to maximize their potential. We strengthen families, educate children, and help adults dealing with poverty, homelessness, mental illness or disabilities become self-sufficient. With award-winning programs and 30 locations across Brooklyn, BCS serves over 20,000 individuals in need annually.

### **ABOUT JETS ACADEMY:**

Since its inception in 2002, Generation Jets Academy's primary goal is to provide elementary school students with enjoyable learning experiences that enhance their literacy, math skills, creativity, community awareness and self-esteem. The program provides students with personalized attention from caring and creative teachers, and a 50 percent increase in learning time each day. Generation Jets Academy is operated by the Brooklyn Community Services (BCS) Gary Klinsky Children's Centers and is located at the Ethan Allen School (P.S. 306) in East New York, Brooklyn.

### WWW.NEWYORKJETS.COM/COMMUNITY



# **GAME NOTES**



### HEADLINES

**FRANK GORE:** Running back **Frank Gore** has now played in 240 career games, passing Lorenzo Neal (239) for the most games played by a running back in NFL history • Last Week at LAR (12/20), **Gore** notched his 100th career touchdown tying Hall of Fame backs Franco Harris and former Jet, Curtis Martin, for the 11th most touchdowns by a running back in NFL history • His 100 touchdowns are also the third most among active players in the NFL.

### Touchdown leaders • Active Players

(according to Radar360)

| Rk  | Player           | Pos. | Total TDs |
|-----|------------------|------|-----------|
| 1.  | Adrian Peterson  | RB   | 123       |
| 2.  | Larry Fitzgerald | WR   | 121       |
| 3.  | Frank Gore       | RB   | 100       |
| 4.  | LeSean McCoy     | RB   | 89        |
| 5.  | Rob Gronkowski   | TE   | 85        |
| 6.  | Antonio Brown    | WR   | 81        |
| 7.  | Jimmy Graham     | TE   | 80        |
| 8.  | Todd Gurley      | RB   | 79        |
| 9.  | Dez Bryant       | WR   | 76        |
| 10. | Jason Witten     | TE   | 74        |



### 7.0+ Sacks in a Season • Jets History

(Since 1982 • 23 years old or younger)

| Player           | Year | Age | Sacks |
|------------------|------|-----|-------|
| John Abraham     | 2001 | 23  | 13.0  |
| Shaun Ellis      | 2000 | 23  | 8.5   |
| Dennis Byrd      | 1989 | 23  | 7.0   |
| Leonard Williams | 2016 | 22  | 7.0   |
| Quinnen Williams | 2020 | 23  | 7.0   |

**Williams** now owns 9.5 sacks in 26 career games, the fifth most by a Jets player in their first 26 career games.

### Sacks in First 26 Career Games • Jets History

| Rk        | Player           | Years   | Sacks |
|-----------|------------------|---------|-------|
| 1.        | John Abraham     | 2000-02 | 18.5  |
| 2.        | Hugh Douglas     | 1995-96 | 18.0  |
| 3.        | Dennis Byrd      | 1989-90 | 12.5  |
| 4.        | Shaun Ellis      | 2000-01 | 11.5  |
| <b>5.</b> | Quinnen Williams | 2019-20 | 9.5   |

### **GAME AT A GLANCE**

All-Time Record vs. CLV: 12-14 (0-1 Postseason)
All-Time HOME Record vs. CLV: 4-5

 Last Time vs. CLV:
 L, 3-23 vs. CLV (09/16/19)

 First Time vs. CLV:
 L, 21-31 at CLE (09/21/70)

 Current Streak:
 Lost Two

 Most Points Scored:
 37 vs. CLE (12/22/85)

Most Points Scored:37 vs. CLE (12/22/85)Fewest Points Allowed:0 vs. CLV (09/13/15)Largest Margin of Victory:31 vs. CLV (09/13/15)

| Coach                | HC Experience        | W/L   | Postseason |
|----------------------|----------------------|-------|------------|
| Adam Gase            | 5th Season           | 31-47 | 0-1        |
|                      | Jets (2019- )        | 8-22  | 0-0        |
|                      | MIA (2016-18)        | 23-25 | 0-1        |
| <b>Kevin Stefans</b> | <b>ki</b> 1st Season | 10-4  | 0-0        |

### BROADCAST COVERAGE

### **Television: CBS**

Play-by-Play: **Kevin Harlan** Analyst: **Trent Green** 

Sideline: Melanie Collins

Producer: **Ken Mack** Director: **Suzanne Smith** 

### Jets Radio: 98.7 FM WEPN (ESPN Radio)

Play-by-Play: **Bob Wischusen** Analyst: **Marty Lyons** 

Producer: Joe Loughran

Pre- and Post-Game: Anthony Becht, Greg Buttle & Dan Graca

### Los Jets En Español: 92.7 FM WQBU

Streaming: Jets App | NFL League Pass

 ${\sf Play-by-play:}~\textbf{Clemson}~\textbf{Smith-Mu\~niz}$ 

Analyst: Gerardo Torres

**Jets Radio Network:** WHTK - 107.3FM/1280AM - Rochester, NY; WTMM - 104.5FM - Albany, NY

### PRONUNCIATION GUIDE

|                      | tuh-RELL BASH-em                |
|----------------------|---------------------------------|
| MEKHI BECTON         | Ma-kai BECK-tin                 |
| TREVON Coley         | truh-VON                        |
| CHUMA EDOGA          | chu-MA ee-doe-GAH               |
| Pat ELFLEIN          | Elf-line                        |
| MATTHIAS Farley      | mah-THY-iss                     |
|                      | foe-luh-RUNE-so faa-too-KAH-see |
|                      | gidrey                          |
| Chris <b>HERNDON</b> | hern-DUHN                       |
| Bronson KAUFUSI      | cow-F00-see                     |
| Corbin KAUFUSI       | cow-F00-see                     |
| Harvey LANGI         | laun-GEE                        |
| Frankie <b>LUVU</b>  | lou-Voo                         |
| Arthur MAULET        | mah-LETT                        |
| VYNCINT Smith        | Vincent                         |
| TREVON Wesco         | tray-V0N                        |
|                      | quinn-EN                        |
|                      |                                 |



### HENRY ANDERSON

**RUN DEFENSE:** Since entering the league in 2015, defensive lineman **Henry Anderson** has totaled 160 tackles, 11.5 sacks, 22 tackles for loss, 44 quarterback hits, one forced fumble, one fumble recovery and eight passes defensed • This season, **Anderson** has stopped opposing runs for zero or negative yards on 6.5% of his run-defense snaps, the third best rate in the NFL among players with at least 200 snaps against the run • His 13 run stuffs this season are also tied for the sixth most among defensive lineman in the NFL.

### Run Stuff Rate (Zero or Negative Yards) • 2020 Season

(min. 200 run-defense snaps • according to Next Gen Stats)

| Rk  | Player                | Team | Stuffs | Stuff%       |
|-----|-----------------------|------|--------|--------------|
| 1.  | Quinnen Williams      | Jets | 15     | <b>7.</b> 1% |
| 2.  | Derek Wolfe           | BLT  | 15     | 6.9%         |
| 3.  | <b>Henry Anderson</b> | Jets | 13     | 6.5%         |
| 4.  | Vince Williams        | PIT  | 16     | 6.4%         |
| 5.  | Elandon Roberts       | MIA  | 14     | 6.2%         |
| 6.  | Dalvin Tomlinson      | NYG  | 16     | 6.0%         |
| 7t. | Folorunso Fatukasi    | Jets | 13     | <b>5.7</b> % |
| 7t. | Demarcus Lawrence     | DAL  | 14     | 5.7%         |
| 7t. | Brandon Graham        | PHI  | 16     | 5.7%         |
| 10. | T. J. Watt            | PIT  | 17     | 5.5%         |

**BLOCKED KICKS:** Additionally, **Anderson** owns four career blocked kicks (two field goals, one punt an one extra point), three of which are since he joined the Jets in 2018 • With his blocked punt in Week 11 at LAC (11/22), **Anderson** is the third player in franchise history to block a field goal, punt and an extra point as a member of the Jets and the first since 1979.

# Blocked Kicks Trifecta • Jets History (Career Blocks as a Jet)

| Player                | Yr. Completed | FG Blk | XP Blk | <b>Punt Blk</b> | Total |
|-----------------------|---------------|--------|--------|-----------------|-------|
| <b>Henry Andersor</b> | n 2020        | 1      | 1      | 1               | 3     |
| Donald Dykes          | 1979          | 1      | 1      | 2               | 4     |
| Joe Klecko            | 1979          | 2      | 2      | 1               | 5     |

### MEKHI BECTON

**ROOKIE STANDOUT:** Rookie tackle Mekhi Becton has appeared in 12 games (11 starts), all at left tackle this season • Becton became the first rooke offensive lineman to start on Kickoff Weekend for the Jets since D'Brickashaw Ferguson and Nick Mangold in 2006 • According to radar360, this season the Jets have recorded 348 yards and three touchdowns on 76 runs (4.6 avg.) to the outside left behind rookie tackle Mekhi Becton • The Jets 351 yards are the 10th most in the NFL, while the offense's 4.6 yards per carry average is tied for 11th • The Jets have also registered 11 rushes of 10+ yards when rushing outside left, tied for the 6th most in the NFL this season.

### Runs to the Outside Left • 2020 season

(Excluding QBs • according to Radar360)

| Rk  | Team | Att | Yds | Avg. | 10+ Rushes |
|-----|------|-----|-----|------|------------|
| 1.  | CLV  | 83  | 480 | 5.8  | 17         |
| 2.  | MIN  | 82  | 497 | 5.8  | 13         |
| 3.  | LAR  | 96  | 446 | 4.7  | 14         |
| 4   | BLT  | 60  | 430 | 7.2  | 10         |
| 5.  | NE   | 76  | 386 | 5.1  | 12         |
| 6.  | TEN  | 90  | 385 | 4.3  | 10         |
| 7.  | SF   | 88  | 359 | 4.1  | 11         |
| 8.  | GB   | 75  | 352 | 5.0  | 10         |
| 9.  | BUF  | 70  | 349 | 5.0  | 11         |
| 10. | Jets | 76  | 348 | 4.6  | 11         |

### BRAXTON BERRIOS

**PUNT RETURNS:** Wide receiver/punt returner **Braxton Berrios**, a waiver claim at final cutdowns by the Jets last season (2019), finished with an 11.4 punt return average, the second best among all qualified punt returners • Since the start of the 2019 season, Berrios ranks fourth among all NFL players with an 10.9 punt return average.

# Punt Return Leaders • Since 2019 (among players with at least 20 punt returns)

| Rk | Player                 | Team | Ret. | Yards | Avg. |
|----|------------------------|------|------|-------|------|
| 1. | Nyheim Hines           | IND  | 32   | 487   | 14.9 |
| 2. | Gunner Olszewski       | NE   | 36   | 484   | 13.4 |
| 3. | Diontae Johnson        | PIT  | 27   | 298   | 11.0 |
| 4. | <b>Braxton Berrios</b> | Jets | 28   | 305   | 10.9 |
| 5. | Diontae Spencer        | DEN  | 37   | 383   | 10.4 |



### JAMISON CROWDER

**100+ STREAK:** This season, wide receiver **Jamison Crowder** leads the team in receptions (48), receiving yards (576) and touchdowns (five) • He also started the season with three consecutive games of 100+ yards, tied for the longest streak in the NFL this season • Only **Crowder**, Calvin Ridley (twice), Travis Kelce and Tyreek Hill have logged three straight 100-yard games this season.

### Consecutive 100-Yard Games • 2020 Season

(min. three straight games)

| Player          | Team | Games | Start | End   |
|-----------------|------|-------|-------|-------|
| Jamison Crowder | Jets | 3     | 9/13  | 10/11 |
| Tyreek Hill     | KC   | 3     | 11/8  | 11/29 |
| Travis Kelce    | KC   | 3     | 11/1  | 11/22 |
| Calvin Ridley   | ATL  | 3     | 9/13  | 9/27  |
| Calvin Ridley   | ATL  | 3     | 12/6  |       |

**Crowder** also logged 7+ receptions in five straight games from Week 16 of 2019 (12/29 at BUF) to Week Six of 2020, marking the longest streak in franchise history • His four-game streak in 2020 is tied for the fourth-longest streak in the NFL this season.

### Consecutive Games with 7+ Receptions• Jets History

(min. three straight games)

| Player           | Year | Games |
|------------------|------|-------|
| Jamison Crowder  | 2020 | 5     |
| Brandon Marshall | 2015 | 4     |
| Five Tied        | -    | 3     |

Additionally, **Crowder** produced seven+ receptions and 100+ receiving yards in his first three games this season • He is only the third player in Jets history to post three consecutive games with seven+ receptions and 100+ receiving yards.

### Consecutive Games, 7+ Rec. and 100+ yards • Jets History

(min. three straight games)

|                  |      | 5 5   |
|------------------|------|-------|
| Player           | Year | Games |
| Jamison Crowder  | 2020 | 3     |
| Brandon Marshall | 2015 | 4     |
| Don Mavnard      | 1967 | 3     |

### FOLORUNSO FATUKASI

**TACKLE RATE:** Defensive lineman **Folorunso Fatukasi** has registered 37 tackles on 398 defensive snaps this season for a tackle rate of 9.3%, tied for the sixth best tackle rate among defensive lineman in the NFL (min. 350 snaps).

### Tackle Rate • Defensive Linemen

(min. 350 snaps • according to Next Gen Stats)

| Rank | Name               | Snaps | Tackles | Rate  |
|------|--------------------|-------|---------|-------|
| 1.   | Derrick Nnadi      | 407   | 45      | 11.1% |
| 2.   | Lawrence Guy       | 467   | 51      | 10.9% |
| 3.   | DeShawn Williams   | 356   | 36      | 10.1% |
| 4.   | Quinnen Williams   | 551   | 55      | 10.0% |
| 5.   | Sam Hubbard        | 556   | 53      | 9.5%  |
| 6t.  | Grover Stewart     | 493   | 46      | 9.3%  |
| 6t.  | Folorunso Fatukasi | 398   | 37      | 9.3%  |
| 6t.  | Zach Sieler        | 463   | 43      | 9.3%  |
| 9t.  | Demarcus Lawrence  | 554   | 50      | 9.0%  |
| 9t.  | Deatrich Wise      | 456   | 41      | 9.0%  |
| 9t.  | Josh Sweat         | 402   | 36      | 9.0%  |

**STUFF RATE:** Additionally, **Fatukasi** has stopped 13 opposing runs for zero or negative yards on his 228 snaps against the run this season, notching a run-stuff rate of 5.7%, the third-best rate in the NFL among interior defensive linemen (min. 200 run-defense snaps).

### Run Stuff Rate • Interior Defensive Linemen

(min. 200 run-defense snaps • according to Next Gen Stats)

| Rank | Name                    | Run D Snaps | Stuffs | Rate         |
|------|-------------------------|-------------|--------|--------------|
| 1.   | <b>Quinnen Williams</b> | 210         | 15     | <b>7.1</b> % |
| 2.   | Dalvin Tomlinson        | 242         | 16     | 6.0%         |
| 3.   | Folorunso Fatukasi      | 267         | 13     | <b>5.7</b> % |
| 4.   | Javon Hargrave          | 223         | 10     | 4.5%         |
| 5.   | Derrick Brown           | 253         | 11     | 4.3%         |

**STOP PERCENTAGE: Fatukasi** is also fourth among all NFL defensive linemen in successful stop percentage according to Next Gen Stats (min. 350 defensive snaps) • Stops are defined by NGS as tackles that result in a successful play for the defense based on the yards to go by down: 40%+ on 1st Down, 50%+ on 2nd Down, conversion on 3rd/4th Down.

### Successful Stop Percentage • 2020 Season

(DL with min. 350 snaps • according to Next Gen Stats)

| Rk | Player             | Team | Snaps | Stops | Stop%        |
|----|--------------------|------|-------|-------|--------------|
| 1. | Quinnen Williams   | Jets | 551   | 39    | <b>7.1</b> % |
| 2. | Demarcus Lawrence  | DAL  | 554   | 39    | 7.0%         |
| 3. | Josh Sweat         | PHI  | 402   | 28    | 7.0%         |
| 4. | Folorunso Fatukasi | Jets | 398   | 27    | 6.8%         |
| 5. | Derrrick Nnadi     | KC   | 407   | 27    | 6.6%         |



### SAM FICKEN

**KICKING BACK:** Returning from injured reserve last week at LAR (12/20), kicker Sam Ficken, who missed six of the last seven weeks with injury, made three-of-three field goal attempts to bring his season total to 12-of-13 this season • His 92.3% percentage ranks tied for 10th in the league among all kickers with at least 10 attempts.

# Field Goal Percentage • 2020 Season (min. 10 field goal attempts)

|       |                 |      | (IIIII. To field godt dittemp |     |       |
|-------|-----------------|------|-------------------------------|-----|-------|
| Playe | r               | Team | FGM                           | FGA | Pct.  |
| 1t.   | Jason Myers     | SEA  | 20                            | 20  | 100.0 |
| 1t.   | Mason Crosby    | GB   | 16                            | 16  | 100.0 |
| 3.    | Younghoe Koo    | ATL  | 35                            | 36  | 97.2  |
| 4.    | Graham Gano     | NYG  | 28                            | 29  | 96.6  |
| 5.    | Chris Boswell   | PIT  | 18                            | 19  | 94.7  |
| 6.    | Daniel Carlson  | LV   | 28                            | 30  | 93.3  |
| 7t.   | Cairo Santos    | CHI  | 25                            | 27  | 92.6  |
| 7t.   | Ryan Succop     | TB   | 25                            | 27  | 92.6  |
| 7t.   | Nick Folk       | NE   | 25                            | 27  | 92.6  |
| 10t.  | Harrison Butker | KC   | 24                            | 26  | 92.3  |
| 10t.  | Sam Ficken      | Jets | 12                            | 13  | 92.3  |

### FRANK GORE

**RUSHING TO CANTON:** Signed by the Jets this offseason, running back **Frank Gore** is currently ranked third on the NFL's all-time rushing list behind Hall of Famers Emmitt Smith and Walter Payton • Since 2017, he has passed former Jet Curtis Martin as well as Barry Sanders, both also Hall of Fame players.

### **NFL All-Time Rushing List**

| Rk  | Player                  | Years     | <b>Rushing Yards</b> |
|-----|-------------------------|-----------|----------------------|
| 1.  | Emmitt Smith HOF        | 1990-2004 | 18,355               |
| 2.  | Walter Payton HOF       | 1975-87   | 16,726               |
| 3.  | Frank Gore              | 2005-     | 15,952               |
| 4.  | Barry Sanders HOF       | 1989-98   | 15,269               |
| 5.  | Adrian Peterson         | 2007-     | 14,717               |
| 6.  | Curtis Martin HOF       | 1995-2005 | 14,101               |
| 7.  | LaDainian Tomlinson HOF | 2001-11   | 13,684               |
| 8.  | Jerome Bettis HOF       | 1993-2005 | 13,662               |
| 9.  | Eric Dickerson HOF      | 1983-93   | 13,259               |
| 10. | Tony Dorsett HOF        | 1977-88   | 12,739               |
|     |                         |           |                      |

HOF Selected to the Pro Football Hall of Fame

**HISTORIC CONSISTENCY:** Additionally, **Gore** has now logged at least 500 rushing yards in 16 consecutive seasons, dating back to 2005 • His streak of 16 seasons with 500+ rushing yards is the longest streak in NFL history.

### Consecutive 500-yard Seasons (Rushing) • NFL History

(according to Radar360)

| Rank | Player            | Streak | Start | Finish |
|------|-------------------|--------|-------|--------|
| 1.   | Frank Gore        | 16     | 2005  |        |
| 2.   | Walter Payton HOF | 13     | 1975  | 1987   |
| 3.   | Emmitt Smith HOF  | 13     | 1990  | 2002   |
| 4.   | Franco Harris HOF | 12     | 1972  | 1983   |
| 5.   | Jerome Bettis HOF | 12     | 1993  | 2004   |

**500+ RUSHING YARDS:** There have only been five seasons of 500+ rushing yards in NFL history that were recorded by a player over the age of 35, two of those seasons belong to Gore and the remaining three were recorded by Hall of Fame running backs.

### 500+ Rushing Yards in a Season • NFL History

(Players over the age of 35 • according to Radar360)

| Year | Player           | Team | Yards |
|------|------------------|------|-------|
| 2020 | Frank Gore       | Jets | 605   |
| 2019 | Frank Gore       | BUF  | 599   |
| 1997 | Marcus Allen HOF | KC   | 505   |
| 1996 | Marcus Allen HOF | KC   | 830   |
| 1985 | John Riggins HOF | WAS  | 677   |

### *JAVELIN GUIDRY*

FORCED FUMBLES: An undrafted rookie free agent this season, cornerback Javelin Guidry, who recorded the second-fastest 40-yard dash at the 2020 Scouting Combine (4.29 seconds), registered two forced fumbles vs. LV (12/6), becoming just the 11th rookie in the last 10 seasons with two+ forced fumbles in a game • Guidry is the only undrafted rookie since 2011 with two forced fumbles in a game.

### Single-Game Forced Fumbles • Rookies

(Since 2010 • according to Radar 360)

|                  |      | • | J        |     |
|------------------|------|---|----------|-----|
| Player           | Team | Draft                                   | Date     | FFs |
| Karl Klug        | TEN  | 5-142                                   | 09/18/11 | 2   |
| Ryan Kerrigan    | WAS  | 1-16                                    | 11/13/11 | 2   |
| Sam Acho         | ARZ  | 4-103                                   | 11/27/11 | 2   |
| Alec Ogletree    | SL   | 1-30                                    | 12/22/13 | 2   |
| Kyle Fuller      | CHI  | 1-14                                    | 09/22/14 | 2   |
| Preston Smith    | WAS  | 2-38                                    | 09/13/15 | 2   |
| Budda Baker      | ARZ  | 2-36                                    | 11/19/17 | 2   |
| Tre Flowers      | SEA  | 5-146                                   | 11/25/18 | 2   |
| Devin White      | TB   | 1-5                                     | 11/03/19 | 2   |
| Michael Ojemudia | DEN  | 3-77                                    | 10/18/20 | 2   |
| Javelin Guidry   | Jets |   | 12/06/20 | 2   |

Guidry is tied for first among all rookies and tied for 10th among all players this season with three forced fumbles • Among the seven rookies with at least two forced fumbles, three were selected in the draft's first 28 picks.

### Forced Fumbles Leaders • Rookies

(according to Radar 360)

| Rank | Player           | Draft | FFs |
|------|------------------|-------|-----|
| 1.   | Javelin Guidry   |       | 3   |
| 1t.  | A.J. Terrell     | 1-16  | 3   |
| 1t.  | Chase Young      | 1-2   | 3   |
| 4t.  | Jeremy Chinn     | 2-64  | 2   |
| 4t.  | Michael Ojemudia | 3-77  | 2   |
| 4t.  | Patrick Queen    | 1-28  | 2   |
| 4t.  | Antoine Winfield | 2-45  | 2   |

### *NEVILLE HEWITT*

**TACKLING MACHINE:** After setting career highs in almost every category last season, linebacker Neville Hewitt, a former undrafted free agent, leads the team and ranks eighth in the NFL with a single-season career high 120 total tackles.

### Tackles Leaders • 2020 Season

(2020 season • according to Radar360)

| Rank | Player                | Team | Tackles |
|------|-----------------------|------|---------|
| 1.   | Zach Cunningham       | HST  | 136     |
| 2.   | Jaylon Smith          | DAL  | 133     |
| 4t.  | Devin White           | TB   | 130     |
| 4t.  | Blake Martinez        | NYG  | 128     |
| 3.   | Roquan Smith          | CHI  | 128     |
| 6t.  | Bobby Wagner          | SEA  | 126     |
| 6t.  | Joe Schobert          | JAX  | 125     |
| 8.   | <b>Neville Hewitt</b> | Jets | 120     |
| 10.  | Jordan Poyer          | BUF  | 112     |
| 10.  | A.J. Johnson          | DEN  | 110     |

Additionally since 2000, **Hewitt** is only one of two undrafted free agents to register a 100+ tackle season with the Jets since 2000 (according to Radar360).

### **Jets Tackles Leaders • Undrafted Free Agents**

(Since 2000 • according to Radar360)

| Rank | Player                | Year | Tackles |
|------|-----------------------|------|---------|
| 1.   | Victor Green          | 2000 | 105     |
| 2.   | <b>Neville Hewitt</b> | 2020 | 101     |
| 3.   | Bart Scott            | 2009 | 92      |
| 4.   | Victor Green          | 2001 | 84      |
| 5.   | Bart Scott            | 2010 | 81      |
| 6.   | James Burgess         | 2019 | 80      |
| 7.   | Jim Leonhard          | 2009 | 76      |
| 8.   | Mark Brown            | 2005 | 74      |
| 9t.  | Damon Harrison        | 2015 | 72      |
| 9t.  | Neville Hewitt        | 2019 | 72      |

**Hewitt** is also one of only six players in the NFL this season with 120+ tackles and 2.0+ sacks

### 100+ Tackles & 2.0+ Sacks • 2020 Season

(according to Radar360)

| Player                | Team | Tackles | Sacks |
|-----------------------|------|---------|-------|
| Zach Cunningham       | HST  | 136     | 3.0   |
| Devin White           | TB   | 130     | 8.0   |
| Blake Martinez        | NYG  | 128     | 2.0   |
| Roquan Smith          | CHI  | 128     | 4.0   |
| Bobby Wagner          | SEA  | 126     | 3.0   |
| <b>Neville Hewitt</b> | Jets | 120     | 2.0   |



### BRADEN MANN

**NCAA RECORD:** In his junior season at Texas A&M (2018), punter Braden Mann, the Jets sixth-round selection in the 2020 NFL Draft established an NCAA record with a 51.0 punt average, winning the nation's Ray Guy Award and was recognized as SEC Special Teams Player of the Year • In his rookie season with the Jets, Mann is averaging 44.8 yards per punt.

# NCAA Single Season Punting Leaders (according to Sports Reference)

| Rank | Name            | School       | Year | Avg. |
|------|-----------------|--------------|------|------|
| 1.   | Braden Mann     | Texas A&M    | 2018 | 51.0 |
| 2.   | Tom Malone      | USC          | 2003 | 49.0 |
| 3.   | Ryan Stonehouse | Colorado St. | 2018 | 48.3 |
| 4.   | Brandon Wright  | Georgia St.  | 2018 | 48.2 |
| 5.   | Max Duffy       | Kentucky     | 2019 | 48.1 |

**ROOKIE RECORD:** In Week Eight at KC (11/1), **Mann** notched a season-long 60-yard punt, the longest punt by a Jets rookie since 2000 (according to Radar360).

# **Longest Punts • Jets Rookies** (since 2000 • according to Radar360)

| Rank | Name            | Year | Yards |
|------|-----------------|------|-------|
| 1.   | Braden Mann     | 2020 | 60    |
| 2.   | Ben Graham      | 2005 | 59    |
| 3.   | Braden Mann     | 2020 | 59    |
| 4.   | Lachlan Edwards | 2016 | 59    |

### MARCUS MAYE

**CAREER SEASON:** Through Week 14, safety **Marcus Maye** has already established single season career highs in sacks (2.0), forced fumbles (two), fumble recoveries (one), quarterback hits (two) and passes defensed (11), while matching his career high in interceptions (two) and adding 71 tackles • **Maye** is one of only three players in the NFL this season to register 60+ tackles, two interceptions and two forced fumbles.

### 60+ Tkls, 2+ INTs & 2+ FFs • 2020 Season

(according to Radar360)

| Player          | Team | Tkls | INTs | FFs |
|-----------------|------|------|------|-----|
| Marcus Maye     | Jets | 71   | 2    | 2   |
| Jordan Poyer    | BUF  | 112  | 2    | 2   |
| Daniel Sorensen | KC   | 84   | 3    | 2   |

Additionally, since 2000, **Maye** is only the second Jets defender - and the first since 2011 (David Harris) to register 60+ tackles, 2.0+ sacks and 2+ interceptions in a single season.

### 60+ Tkls, 2.0+ Sacks & 2+ INTs • Jets History

(Since 2000 • according to Radar360)

| Player       | Year | Tkls | Sacks | INTs |
|--------------|------|------|-------|------|
| Marcus Maye  | 2020 | 71   | 2.0   | 2    |
| David Harris | 2011 | 60   | 5.0   | 4    |

**SAFETY DANCE:** Safety **Marcus Maye**, named a captain by his teammates at the start of the season, ranks in the top 10 among safeties in the NFL in sacks, run stuffs, passes defensed and forced fumbles.

### Marcus Maye Numbers & Ranks • Among Safeties

(2020 season • according to Radar360 and Next Gen Stats)

| Category        | No. | Rank  |
|-----------------|-----|-------|
| Sacks           | 2.0 | t-6th |
| Run Stuffs      | 10  | 2nd   |
| Passes Defensed | 11  | t-3rd |
| Forced Fumbles  | 2   | t-4th |
| Defensive Stops | 30  | t-8th |

**RED ZONE SHUTDOWN:** Additionally, since entering the league in 2017, **Maye** has registered three interceptions in the red zone, tied for the second most in the league over that span, while his seven passes defensed in the red zone (according to Radar360) are tied for fifth among safeties.

### Red Zone Interceptions • Since 2017

(passes defensed according to Radar360)

| Player         | Team | INTs | Yds | PD |
|----------------|------|------|-----|----|
| Denzel Ward    | CLV  | 4    | 0   | 13 |
| Quandre Diggs  | SEA  | 3    | 32  | 4  |
| Duron Harmon   | DET  | 3    | 0   | 5  |
| Xavien Howard  | MIA  | 3    | 0   | 4  |
| Eric Kendricks | MIN  | 3    | 3   | 7  |
| Marcus Maye    | Jets | 3    | 116 | 7  |
| Josh Norman    | BUF  | 3    | 74  | 3  |

### DENZEL MIMS

**STARTING STRONG:** Rookie wide receiver **Denzel Mims** has totaled 342 receiving yards on 22 catches in seven games played this season • **Mims** also posted at least 40 receiving yards in each of his first six career games, becoming only the seventh receiver in the NFL since 1970 to start their career with six consecutive games of 40+ yards.

# Streak of Games with 40+ yards to Start a Career • Since 1970 (players with at least 5 straight games)

|                | ,    | •       | 5 5   |
|----------------|------|---------|-------|
| Player         | Team | Year    | Games |
| Michael Thomas | NO   | 2016-17 | 19    |
| Amari Cooper   | DAL  | 2015    | 9     |
| Stefon Diggs   | MIN  | 2015    | 7     |
| CeeDee Lamb    | DAL  | 2020    | 6     |
| Andre Johnson  | HST  | 2003    | 6     |
| Denzel Mims    | Jets | 2020    | 6     |
| Willie Snead   | BLT  | 2015    | 6     |
|                |      |         |       |

**AGAINST HIS DRAFT CLASS:** Among the 13 wide receivers selected in the first two rounds of the 2020 NFL Draft, **Mims** was the last selected at No. 59 overall, but currently ranks fifth in receiving yards per game with 54.0, while his 17.1 yards per catch average trails only Henry Ruggs III.

# Rookie Wide Receiver Leaders • 2020 Season (among players selected in the first two rounds)

| Rank | Player           | Team | Draft | Rec Yds/Game |
|------|------------------|------|-------|--------------|
| 1.   | Justin Jefferson | MIN  | 1-22  | 84.4         |
| 2.   | Brandon Aiyuk    | SF   | 1-25  | 66.6         |
| 3.   | CeeDee Lamb      | DAL  | 1-17  | 59.1         |
| 4.   | Tee Higgins      | CIN  | 2-33  | 57.8         |
| 5.   | Chase Claypool   | PIT  | 2-49  | 51.3         |
| 6.   | Denzel Mims      | Jets | 2-59  | 48.9         |
| 7.   | Jerry Jeudy      | DEN  | 1-15  | 46.8         |
| 8.   | Laviska Shenault | JAX  | 2-42  | 40.3         |
| 9.   | Michael Pittman  | IND  | 2-34  | 39.7         |
| 10.  | Jalen Reagor     | PHI  | 1-21  | 39.0         |
| 11.  | Henry Ruggs III  | LV   | 1-12  | 37.6         |
| 12.  | K.J. Hamler      | DEN  | 2-46  | 31.8         |
| 13.  | Van Jefferson    | LAR  | 2-57  | 12.1         |

### BRESHAD PERRIMAN

**RECEIVING AVERAGE:** Since entering the league in 2016, wide receiver **Breshad Perriman** has totaled 122 receptions for 1,982 yards and 14 touchdowns • Among active players, **Perriman's** 16.2 yards per reception is the seventh best over that span among all receivers with at least 100 receptions.

### Receiving Average Leaders • Active Players

(minimum 100 receptions)

| Rank      | Player                  | Team | Rec. | Rec. Avg. |
|-----------|-------------------------|------|------|-----------|
| 1.        | A.J. Brown              | TEN  | 103  | 17.9      |
| 2.        | DeSean Jackson          | PHI  | 611  | 17.3      |
| 3.        | Josh Gordon             | SEA  | 247  | 17.2      |
| 5.        | Kenny Golladay          | DET  | 183  | 16.8      |
| 4.        | Mike Williams           | LAC  | 141  | 16.7      |
| 6.        | Marquise Goodwin        | PHI  | 140  | 16.6      |
| <b>7.</b> | <b>Breshad Perriman</b> | Jets | 122  | 16.2      |
| 8.        | Tyrell Williams         | LV   | 197  | 16.1      |
| 9.        | Courtland Sutton        | DEN  | 117  | 16.1      |
| 10.       | DK Metcalf              | SEA  | 132  | 16.1      |

Additionally, **Perriman** has averaged 17.8 yards per reception since 2018, the second best average in the league over that span among receivers with at least 50 catches.

### Receiving Average Leaders • Since 2018

(minimum 50 receptions)

|      |                          |      | (IIIIIIIIIIIIIIIIIIIIIIIIIIIIIIIIIIIII | o receptions, |
|------|--------------------------|------|--|---------------|
| Rank | Player                   | Team | Rec.                                   | Rec. Avg.     |
| 1.   | A.J. Brown               | TEN  | 108                                    | 17.9          |
| 2.   | <b>Breshad Perriman</b>  | Jets | 79                                     | 17.8          |
| 3.   | Mike Williams            | LAC  | 130                                    | 17.4          |
| 4.   | DeSean Jackson           | PHI  | 63                                     | 17.3          |
| 5.   | Marquez Valdes-Scantling | GB   | 95                                     | 17.2          |
| 6.   | Josh Gordon              | SEA  | 68                                     | 17.1          |
| 7.   | Mecole Hardman           | KC   | 62                                     | 16.9          |
| 8.   | Kenny Golladay           | DET  | 155                                    | 16.7          |
| 9.   | Mike Evans               | TB   | 210                                    | 16.5          |
| 10.  | Justin Jefferson         | MIN  | 73                                     | 16.2          |



### QUINNEN WILLIAMS

**STOP PERCENTAGE:** Former third-overall selection in the 2019 NFL Draft, defensive lineman **Quinnen Williams**, leads the team in sacks (7.0), tackles for loss (10), and quarterback hits (14) this season • Additionally, **Williams** is tied for first among all NFL defensive linemen in defensive stops with 39 on his 551 defensive snaps for a stop percentage of 7.1%, the best rate among NFL defensive linemen according to Next Gen Stats (min. 500 defensive snaps) • Stops are defined by NGS as tackles that result in a successful play for the defense based on the yards to go by down: 40%+ on 1st Down, 50%+ on 2nd Down, conversion on 3rd/4th Down.

# Successful Stop Percentage • 2020 Season (DL with min. 500 snaps • according to Next Gen Stats)

| Rk | Player                  | Team | Snaps | Stops | Stop%        |
|----|-------------------------|------|-------|-------|--------------|
| 1. | <b>Quinnen Williams</b> | Jets | 551   | 39    | <b>7.</b> 1% |
| 2. | Demarcus Lawrence       | DAL  | 554   | 39    | 7.0%         |
| 3. | Derek Wolfe             | BLT  | 531   | 34    | 6.4%         |
| 4. | Dexter Lawrence         | NYG  | 523   | 33    | 6.3%         |
| 5. | Dalvin Tomlinson        | NYG  | 541   | 32    | 5.9%         |

**RUN STUFFS: Williams** has also has stopped opposing runs for zero or negative yards on 7.1% of his run defense snaps this season, leading the NFL among players with at least 200 snaps against the run • Additionally, his 15 run stuffs this season are tied for third in the NFL among defensive linemen.

### Run Stuff Rate (Zero or Negative Yards) • 2020 Season

(min. 200 run-defense snaps • according to Next Gen Stats)

| Rk | Player           | Team | Stuffs | Stuff%       |
|----|------------------|------|--------|--------------|
| 1. | Quinnen Williams | Jets | 15     | <b>7.</b> 1% |
| 2. | Derek Wolfe      | BLT  | 15     | 6.9%         |
| 3. | Henry Anderson   | Jets | 13     | 6.5%         |
| 4. | Vince Williams   | PIT  | 16     | 6.4%         |
| 5. | Elandon Roberts  | MIA  | 14     | 6.2%         |

**QUARTERBACK PRESSURES:** Additionally, **Williams** has registered 32 quarterback pressures on 332 pass rush snaps this season according to Next Gen Stats for a quarterback pressure rate of 9.6%, the fifth-best rate among interior defensive linemen with at least 300 snaps rushing the passer • His 32 pressures are also the sixth most among interior defensive linemen.

### **QB Pressure Rate • Interior D-Linemen**

(min. 300 pass-rush snaps • according to Next Gen Stats)

| Rk | Player           | Team | QBPs | QBP%  |
|----|------------------|------|------|-------|
| 1. | Aaron Donald     | LAR  | 61   | 13.5% |
| 2. | Ed Oliver        | BUF  | 33   | 10.7% |
| 3. | Chris Jones      | KC   | 36   | 10.3% |
| 4. | Cameron Heyward  | PIT  | 41   | 9.9%  |
| 5. | Quinnen Williams | Jets | 32   | 9.6%  |

**MULTI-FACETED: Williams** has been effective against both the run and the pass this season, notching 7.0 sacks and 15 run stuffs • He is one of only five defensive linemen in the NFL this season to register 7.0+ sacks and 10+ run stuffs.

### 5.0+ Sacks & 10+ Run Stuffs • 2020 Season

(Among defensive linemen • according to Next Gen Stats)

| Player           | Team | Sacks | Stuffs |
|------------------|------|-------|--------|
| Aaron Donald     | LAR  | 12.5  | 10     |
| Leonard Williams | NYG  | 8.5   | 10     |
| Joey Bosa        | LAC  | 7.5   | 11     |
| Brandon Graham   | PHI  | 7.0   | 16     |
| Quinnen Williams | Jets | 7.0   | 15     |

**SACK LEADERS:** According to Radar360, his 7.0 sacks this season are the fifth most among interior defensive linemen in the NFL.

### Sack Leaders • Interior D-Linemen (2020 season • according to Radar360) Plaver Rank Yards/Rec. Aaron Donald LAR 12.5 1 Leonard Williams NYG 8.5 2 3t DeForest Buckner IND 7.5 3t. Kerry Hyder SF 7.5 5. **Quinnen Williams** lets 7.0

**EARLY SUCCESS:** Williams registered 1.0 sack on his 23rd birthday vs. LAR (12/20), becoming only the fifth Jets player 23 or younger since 1982 to register 7.0+ sacks in a single season, the first since Leonard Williams in 2016 (7.0).

# 7.0+ Sacks in a Season • Jets History (Since 1982 • 23 years old or younger)

**Player** Year Age Sacks John Abraham 2001 23 13.0 Shaun Ellis 2000 23 8.5 Dennis Byrd 23 7.0 1989 Leonard Williams 2016 22 7.0 **Quinnen Williams** 2020 23 7 N

**SACK HISTORY:** Williams now owns 9.5 sacks in 26 career games, the fifth most by a Jets player in their first 26 career games.

### Sacks in First 26 Career Games • Jets History

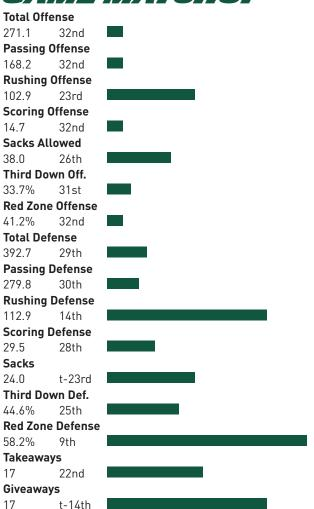
(according to Next Gen Stats)

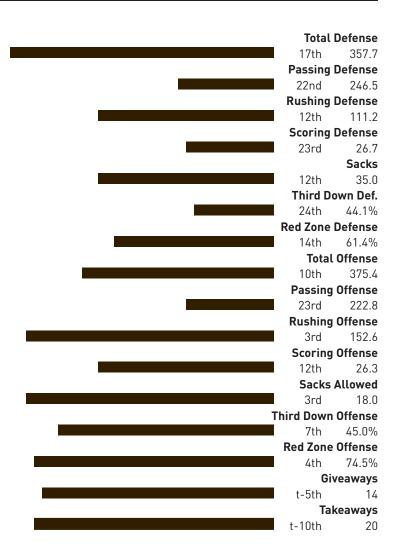
| Rk         | Player           | Years   | Sacks |
|------------|------------------|---------|-------|
| 1.         | John Abraham     | 2000-02 | 18.5  |
| 2.         | Hugh Douglas     | 1995-96 | 18.0  |
| 3.         | Dennis Byrd      | 1989-90 | 12.5  |
| 4.         | Shaun Ellis      | 2000-01 | 11.5  |
| <b>5</b> . | Quinnen Williams | 2019-20 | 9.5   |



# **GAME PREVIEW**

### **GAME MATCHUP**





### STATISTICAL LEADERS

| Category              | Jets          | No.   | Category              | CLV                  | No.   |
|-----------------------|---------------|-------|-----------------------|----------------------|-------|
| Completion Percentage | S. Darnold    | 59.7% | Completion Percentage | B. Mayfield          | 64.0% |
| Passing Yards         | S. Darnold    | 1,767 | Passing Yards         | B. Mayfield          | 3,082 |
| Passer Rating         | J. Flacco     | 80.6  | Passer Rating         | B. Mayfield          | 99.4  |
| Rushing Yards         | F. Gore       | 605   | Rushing Yards         | N. Chubb             | 931   |
| Rushing Touchdowns    | three tied    | 2     | Rushing Touchdowns    | N. Chubb             | 10    |
| Receptions            | J. Crowder    | 48    | Receptions            | J. Landry            | 67    |
| Receiving Yards       | J. Crowder    | 576   | Receiving Yards       | J. Landry            | 796   |
| Receiving Touchdowns  | J. Crowder    | 5     | Receiving Touchdowns  | K. Hunt              | 5     |
| Yards From Scrimmage  | F. Gore       | 689   | Yards From Scrimmage  | K. Hunt              | 1,052 |
| First Downs           | F. Gore       | 34    | First Downs           | K. Hunt              | 60    |
| Tackles               | N. Hewitt     | 120   | Tackles               | B. Goodson           | 91    |
| Sacks                 | Q. Williams   | 7.0   | Sacks                 | M. Garrett           | 11.0  |
| Interceptions         | P. Desir      | 3     | Interceptions         | B. Goodson • D. Ward | 2     |
| Passes Defensed       | M. Maye       | 11    | Passes Defensed       | D. Ward              | 15    |
| Forced Fumbles        | J. Guidry     | 3     | Forced Fumbles        | M. Garrett           | 4     |
| Special Teams Tackles | M. Farley     | 7     | Special Teams Tackles | S. Takitaki          | 12    |
| Punt Return Average   | B. Berrios    | 9.3   | Punt Return Average   | J. Natson            | 8.3   |
| Kick Return Average   | C. Ballentine | 29.0  | Kick Return Average   | J. Natson            | 31.0  |
| Scoring • Non-Kicking | J. Crowder    | 30    | Scoring • Non-Kicking | N. Chubb • K. Hunt   | 60    |
| Scoring               | S. Ficken     | 46    | Scoring               | C. Parkey            | 90    |

# MATCHUP HISTORY





| OVERALL:<br>12-14 (Postseason 0-1) |              |   |            | <b>HOME:</b> 4-5 | 7              |      | <b>AWAY:</b><br><b>8-9</b> (Postseason 0-1) |          |              |   |            |
|------------------------------------|--------------|---|------------|------------------|----------------|------|---|----------|--------------|---|------------|
| 09/21/70                           | at Cleveland | L | 21-31      | 01/03/86         | at Cleveland   | L :  | 20-23 (2 OT)                                | 12/09/07 | CLEVELAND    | L | 18-24      |
| 12/17/72                           | CLEVELAND    | L | 10-26      |                  | (AFC Playoff G | ame) |   | 11/14/10 | at Cleveland | W | 26-20 (OT) |
| 09/12/76                           | at Cleveland | L | 17-38      | 09/11/88         | at Cleveland   | W    | 23-3  | 12/22/13 | CLEVELAND    | W | 24-13      |
| 12/10/78                           | at Cleveland | L | 34-37 (OT) | 09/17/89         | at Cleveland   | L    | 24-38                                       | 09/13/15 | CLEVELAND    | W | 31-0       |
| 09/02/79                           | CLEVELAND    | L | 22-25 (OT) | 09/16/90         | CLEVELAND      | W    | 24-21                                       | 10/30/16 | at Cleveland | W | 31-28      |
| 12/07/80                           | at Cleveland | L | 14-17      | 10/06/91         | at Cleveland   | W    | 17-14                                       | 10/08/17 | at Cleveland | W | 17-14      |
| 12/12/81                           | at Cleveland | W | 14-13      | 10/02/94         | at Cleveland   | L    | 7-27  | 09/20/18 | at Cleveland | L | 17-21      |
| 10/09/83                           | at Cleveland | L | 7-10       | 10/27/02         | CLEVELAND      | L    | 21-24                                       | 09/16/19 | CLEVELAND    | L | 3-23       |
| 10/14/84                           | at Cleveland | W | 24-20      | 11/21/04         | at Cleveland   | W    | 10-7  |          |              |   |            |
| 12/22/85                           | CLEVELAND    | W | 37-10      | 10/29/06         | at Cleveland   | L    | 13-20                                       |          |              |   |            |

### SINGLE GAME RECORDS

| 5        | INGLE GAI                    | WE BE   | GUR               |                      |
|----------|------------------------------|---------|-------------------|----------------------|
| P/       | ASSING YARDS                 |         |                   |                      |
|          | Player                       | Cmp/Att | Yds               | Date                 |
| 1.       | Mark Sanchez                 | 27/44   | 299               | 11/14/10             |
| 2.       | Joe Namath                   | 18/31   | 298               | 09/21/70             |
| P/       | SSING TOUCHDOWNS             |         |                   |                      |
|          | Player                       |         | TDs               | Date                 |
| 1.       | Matt Robinson                |         | 3                 | 12/10/78             |
| 2t.      | Seven Tied, Most Rece        | ntly    |                   |                      |
|          | Josh McCown                  |         | 2                 | 10/08/17             |
| Rl       | JSHING YARDS                 |         |                   |                      |
|          | Player                       | Att     | Yds               | Date                 |
| 1.       | Chris Ivory                  | 20      | 109               | 12/22/13             |
| 2.       | Matt Snelĺ                   | 16      | 108               | 09/21/70             |
| RU       | JSHING TOUCHDOWN             |         |                   |                      |
|          | Player                       |         | TDs               | Date                 |
| 1.       | Six Tied, Most Recently      | У       |                   |                      |
|          | Matt Forté                   | ,       | 2                 | 10/30/16             |
| RE       | CEPTIONS                     |         |                   |                      |
|          | Player                       |         | Rec               | Date                 |
| 1t.      | George Sauer                 |         | 10                | 09/21/70             |
|          | Le'Veon Bell                 |         | 10                | 09/16/19             |
| RE       | CEIVING YARDS                |         |                   |                      |
|          | Player                       | Rec     | Yds               | Date                 |
| 1.       | George Sauer                 | 10      | 172               | 09/21/70             |
| 2.       | Jerricho Cotchery            | 6       | 119               | 12/09/07             |
| RE       | CEIVING TOUCHDOWN            | S       |                   |                      |
|          | Player                       |         | TDs               | Date                 |
| 1.       | Bruce Harper                 |         | 2                 | 12/10/78             |
|          | David Nelson                 |         | 2                 | 12/22/13             |
| M        | OST FIELD GOALS              |         |                   |                      |
|          | JOI I IEEE OOMEO             |         |                   |                      |
|          |                              |         | FGs               | Date                 |
| 1.       | <b>Player</b><br>Mike Nugent |         | <b>FGs</b><br>4/4 | <b>Date</b> 12/09/07 |
| 1.<br>2. | Player                       | ntly    |                   |                      |
|          | <b>Player</b><br>Mike Nugent | ntly    |                   |                      |

### **LONGEST PLAYS**

PASSING PLAY

|    | Player                            | Yds | Date     |
|----|-----------------------------------|-----|----------|
| 1. | Ken O'Brien to Freeman McNeil     | 59  | 09/16/90 |
| 2. | Ryan Fitzpatrick to Quincy Enunwa | 57  | 10/30/16 |
| Rl | JSHING PLAY                       |     |          |
|    | Player                            | Yds | Date     |
| 1. | Johnny Hector                     | 64  | 10/14/84 |
| 2. | Scott Dierking                    | 40  | 09/02/79 |

### THE LAST TIME

| 300-YARD P          | ASSER  |                                     |   |
|---------------------|--|-------------------------------------|---|
| By JETS:            | Player   | Date                                | <b>Yards</b><br>Never                                   |
| By OPP:             | Baker Mayfield                                       | 09/16/19                            | 325 (1 TD)  |
| 100+ QUART          | ERBACK RATING  |                                     |   |
| By JETS:<br>By OPP: | <b>Player</b><br>Chad Pennington<br>Baker Mayfield   | 09/20/18                            | <b>Rating</b><br>101.9 (2 TDs)<br>100.1<br>20 attempts) |
| 100-YARD RU         | USHER  |                                     |   |
| By JETS:<br>By OPP: | <b>Player</b><br>Chris Ivory<br>Jarvis Landry        | <b>Date</b> 12/22/13 09/20/18       | <b>Yards</b><br>109<br>103                              |
| 100-YARD RI         | ECEIVER  |                                     |   |
| By JETS:<br>By OPP: | <b>Player</b><br>Dustin Keller<br>Odell Beckham, Jr. | <b>Date</b><br>11/09/08<br>09/16/19 | <b>Yards</b><br>107 (1 TD)<br>161 (1 TD)                |
| MULTI-TOUCH         | DOWN PERFORMANCE                                     |                                     |   |
| By JETS:<br>By OPP: | <b>Player</b><br>Matt Forté<br>Carlos Hyde           | <b>Date</b> 10/30/16 09/20/18       | <b>TDs</b><br>2 Rush<br>2 Rush                          |
| SPECIAL TEA         | AMS RETURN TOUCHDO                                   | OWN                                 |   |
| By JETS:            | <b>Player</b><br>Justin Miller                       | <b>Date</b> 10/29/06                | Type<br>KOR (99 Yds)                                    |
| By OPP:             | Eric Metcalf   |                                     | KOR (98 Yds)  |

# PROBABLE STARTERS

### 777NSF

### **19** BRESHAD PERRIMAN

6th Season

First Jets season after signing as an UFA (TB) this offseason • With his 49-yard touchdown at LAC (11/22), now has three this season and 14 in his career • Second on the team in both receiving yards (421) and touchdowns (three) • Has averaged 17.8 yards per reception since 2018, the second-best average in the league among receivers with at least 50 catches.

### LT 77 MEKHI BECTON

Rookie

Selected in the First Round (11th overall) • Started in 11 games this season at left tackle . Became the first rookie offensive lineman to start for the Jets on Kickoff Weekend since D'Brickashaw Ferguson and Nick Mangold (2006).

### LG F7 PAT ELFLEIN

4th Season

First Jets season after being claimed off waivers in Week 11 • Started in four games this season at left guard.

### C CONNOR McGOVERN

5th Season

First Jets season after signing as an UFA (DEN) this offseason • The only offensive lineman to start every game this season for the Jets.

### RG 3 JOSH ANDREWS

5th Season

First Jets season after signing as an UFA (IND) this offseason • Has played in 14 games this season at center, left guard, right tackle and right guard, including three starts, two at RG and one at LG.

### **76** GEORGE FANT



**5th Season** 

Team captain in his first Jets season after signing as an UFA (SEA) this offseason • Has started all 12 games he has played games this season, playing right and left tackle, missing two weeks with injury.

### H9 CHRIS HERNDON

3rd Season

Third Jets season • Has totaled 190 yards on 20 receptions this season and a touchdown • Recorded 502 receiving yards as a rookie (2018), a top 10 total for the Jets and the second most by a rookie TE in franchise history.

### WR 12 JAMISON CROWDER

6th Season

Second Jets season • Missed four games with an injury but leads the team with 48 receptions for 576 yards and five touchdowns • Recorded 7+ receptions in five straight games as a Jet, establishing a franchise record.

### WR DENZEL MIMS

Rookie

Selected in the second round • Has totaled 342 yards on 22 receptions (15.5 avg.) in seven games this season (six starts) since returning from injured reserve.

### QB 4 SAM DARNOLD

□ 3rd Season

Team captain in his third Jets season • Has thrown for 1,767 yards and five touchdowns while rushing for 194 yards and two touchdowns in eight games this season (missed Weeks Five, Six, Nine and 11) • Recorded a 46-yard touchdown run vs. DEN (10/1), the longest TD run by a QB in Jets history.

### RB 2 FRANK GORE

16th Season

First Jets season after signing as an UFA (BUF) this offseason • Ranks third on the NFL's all-time rushing list with 15,952 yards • In his start last week at LAR (12/20), Gore passed Lorenzo Neal for most games played in NFL history by a running back (240) • Has run for 605 yards this season, his 16th-consecutive year with at least 500 yards.

### *KEY RESERVES*

### WR | BRAXTON BERRIOS

3rd Season

Second Jets season • Second on the team in receptions (31) and fourth on the team in receiving yards (314) • Primary punt returner who ranks fourth in the league with a 10.9 punt return average since joining the Jets in 2019.

### QB 5 JOE FLACCO

13th Season

First Jets season after signing as a free agent this offseason • Started in Weeks Five, Six, Nine and 11 for an injured Sam Darnold • Produced the 50th 100+ passer rating performance of his career in his start vs. NE, throwing for 262 yards and three touchdowns on Monday Night Football • Owns one Super Bowl victory and was awarded Super Bowl XLVII MVP.

### TE 84 RYAN GRIFFIN

8th Season

Second Jets season after signing an extension during the 2019 season • Has totaled nine receptions for 86 yards this season • Became one of just eight tight ends in team history with five+ touchdown receptions last season (2019).

### RB 25 TY JOHNSON

2nd Season

First Jets season after being claimed off waivers in Week Four • Has played in eight games this season • Recorded his first 100-yard rushing game vs. LV (12/6) with 104 rushing yards on 22 attempts and his first receiving touchdown last week at LAR (12/20), with an 18-yard touchdown pass on the opening drive.

### *SPECIALISTS*

### 7 BRADEN MANN

Rookie

Selected in the Sixth Round • Notched a season-long 60-yard punt at KC (11/1), the longest punt by a rookie in Jets history • Leads all rookies with 13 punts inside the 20 this season • Established an NCAA record with a 51.0 punting average during his junior season and earned the Ray Guy Award as the nation's top punter.

### LS 42 THOMAS HENNESSY

4th Season

Fourth Jets season • Has snapped in every game (62) since being acquired in a trade during the 2017 preseason.

### K/P SAM FICKEN

2nd Season

Second Jets season • Has connected on 12 of 13 field goals this season, missing one kick from 55 yards • His 92.3 field goal percentage is tied for 10th in the NFL this season (min. 10 attempts) • Has missed six games this season due to injury • Returned last week at LAR (12/20) and connected all three of his field goal attempts and two extra points.

# PROBABLE STARTERS



### DEFENSE

### 95 QUINNEN WILLIAMS

2nd Season

Second Jets season • Team leader in sacks (7.0), quarterback hits (14) and tackles for loss (10) • Recorded his first multi-sack performance after registering 2.0 sacks vs. SF (9/20), only the sixth Jets defensive lineman with a 2.0+ sack contest in their first 16 career games.

### **94** FOLORUNSO FATUKASI

3rd Season

Third Jets season • Stopped runs for zero or negative yards on 5.7% of defensive snaps this season, the third-best rate in the NFL among interior defensive linemen with at least 200 run defense snaps.

### 96 HENRY ANDERSON

6th Season

Third Jets season • Third in the NFL (among players with 200 run defense snaps) with a run stuff rate of 6.5% • Has blocked four kicks in his career, including three as a Jet, becoming the first Jet with a blocked punt, field goal and extra point since 1979.

### 50 FRANKIE LUVU

5th Season

Third Jets season • Has seen increased playing time the last two weeks with the injury to Jordan Jenkins • Has produced a tackle for loss and two quarterback hits the last two weeks.

### 46 NEVILLE HEWITT

6th Season

Third Jets season after re-signing in the offseason • Leads the team with 120 total tackles this season, eighth most in the league • One of only six players in the NFL to record 120+ tackles and 2.0+ sacks this season.

### LB 44 HARVEY LANGI

3rd Season

Third Jets season • Started the last five games, producing 51 total tackles, the 14th-most tackles per game (8.5) since Week Nine among players with at least six games.

### LB I TARELL BASHAM

4th Season

Third Jets season • Registered his second career strip sack in Week Seven vs. BUF (10/25), matching his season best with 2.0 sacks this season • Third on the team with nine quarterback hits.

### **37** BRYCE HALL

Rookie

Selected in the fifth round (158th overall) • Has appeared in the last five games (four starts) after returning from Reserve/NFI • Has recorded 28 tackles and his first career interception at LAR (12/20).

### 3 BLESS AUSTIN

2nd Season

Second Jets season • Notched his first game with multiple passes defensed vs. BUF (10/25) • Registered 56 tackles, three passes defensed, two tackles for loss and a forced fumble in 11 games this season.

### **20** MARCUS MAYE

4th Season

Team captain in his fourth Jets season • Leads all Jets DBs with 71 tackles and has produced two interceptions, two forced fumbles, two quarterback hits, a fumble recovery and a team-leading 11 passes defensed • Of his six career INTs, three have come in the red zone, tied for the second most in the league since 2017, while also forcing a fumble at the one-yard line at LAC (11/22).

### 23 ARTHUR MAULET

3rd Season

Second Jets season • Has started at both cornerback and safety this season • Has recorded 16 tackles, a sack, an interception and two passes defensed • Recorded his second career interception vs. LV (12/6).

### *KEY RESERVES*

### S 4 MATTHIAS FARLEY



5th Season

Team captain in his second Jets season • Leads the team with seven special teams tackles • Has played in all 14 games this season primarily on special teams, including one start at safety at SEA (12/13) • Has produced three interceptions and 11 passes defensed in his career.

### DL 9 JOHN FRANKLIN-MYERS

3rd Season

Second Jets season after being claimed at final cutdowns (2019) • Missed his first season with the Jets with an injury • Has appeared in 13 games this season (three starts) and is second on the team with 11 quarterback hits.

### CB 4 JAVELIN GUIDRY

Rookie

Undrafted rookie free agent • Has played in nine games after beginning the season on the practice squad • Has recorded 19 tackles and leads all NFL rookies with three forced fumbles.

### CB LAMAR JACKSON

Rookie

Undrafted rookie free agent • Has started five games after beginning the season on the practice squad • Has recorded 22 tackles, a tackle for loss and a pass defensed.

### 97 NATHAN SHEPHERD DL

3rd Season

Third Jets season • Has appeared in 12 games this season (one start at LAR 12/20) and has produced five quarterback hits and 1.5 sacks In his start at LAR (12/20), produced three tackles, a sack, two quarterback hits and two tackles for loss.

### NEW YORK JETS

# BY THE NUMBERS

In his Jets debut, S **J.T. Hassell** notched the second blocked punt by the Jets this season (Henry Anderson), the fourth time since 1991 and the first time since 2013 that the Jets have blocked multiple punts in a single season.

Since entering the league in 2017, safety **Marcus Maye** has registered three interceptions in the red zone, tied for the second most in the NFL, while his seven passes defensed in the red zone are the sixth most among safeties.

The Jets defense has held opponents to 3.97 yards per carry this season, the eighth best mark in the league.

Quarterback **Sam Darnold** is only the fourth Jets quarterback since the 1970 NFL merger to record multiple career games of two+ passing touchdowns and one+ rushing touchdowns

Quarterback **Joe Flacco** and wide receiver **Jamison Crowder**'s 20-yard touchdown pass in the second quarter vs, NE (11/9) had only a 6.2% completion probability according to Next Gen Stats, the most improbable completion in the NFL this season and the most improbable touchdown in the league since 2017.

Defensive lineman **Henry Anderson** has registered a run stuff on 6.5% of his snaps against the run, the third best stuff rate in the league among defenders with at least 200 run defense snaps. His 13 run stuffs are also tied for the sixth most among defensive linemen in the NFL (according to Next Gen Stats).

The Jets have now logged scores on eight consecutive opening drives, dating back to 10/25 vs BUF. The Jets eight-game streak of opening drive scores is the longest active streak of opening drive scores in the NFL, tied for the longest streak in the NFL this season and is the longest streak in franchise history.

Defensive lineman **Folorunso Fatukasi** has registered 37 tackles on 398 defensive snaps this season for a takle rate of 9.3%, tied for the sixth-best rate among NFL defensive linemen with at least 350 snaps (according to Next Gen Stats)

Safety **Marcus Maye** has registered 10 run stuffs this season, the second most among defensive backs in the NFL (according to Next Gen Stats).

With 4.0 sacks by defensive backs this season (2.0 by **Marcus Maye**, 1.0 by **Arthur Maulet** and 1.0 **Brian Poole**), the Jets are sixth in the NFL with 10.5 sacks by defensive backs since the start of the 2019 season.

Since joining the Jets in 2019, wide receiver/punt returner **Braxton Berrios** is averaging 10.9 yards per punt return, the fourth best average in the league among players with at least 20 punt returns.

Defensive lineman **Quinnen Williams** has logged 13 straight games with three+ tackles, the longest active streak in the NFL among defensive linemen and the longest streak by a Jets defensive lineman since 2000 and the longest since 2016 [Muhammad Wilkerson, 13 games].

Since 2018, wide receiver **Breshad Perriman** has averaged 17.8 yards per catch, the second best average in the league among all receivers with at least 50 receptions over that span.

Quarterback **Sam Darnold** registered a 46-yard rushing touchdown vs. DEN (10/1), the longest rush by quarterback in Jets history. **Darnold** joins Deshaun Watson and Lamar Jackson as the only QBs in the NFL with a 40+ yard rushing touchdown in the last five seasons.

Rookie punter **Braden Mann** notched a season-long 60-yard punt in Week Eight at KC (11/1), the longest punt by a Jets rookie Since 2000 (according to Radar360).

The Jets defense ranks second in the NFL in red zone defense, allowing scores on only 78.2% of opponent red zone opportunities this season (according to Radar360).

Kicker **Sam Ficken** has made 12 of 13 field goals this season, missing only one kick from 55 yards. His 92.3 FG% is tied for 10th in the NFL this season (min.10 attempts.)

The Jets defense has stopped 23.9% of opposing runs for zero or negative yards, a total of 95 run stuffs this season, the third most in the NFL.

Wide Receiver **Jamison Crowder** registered 100+ receiving yards in his first three games this season (Weeks 1, 4-5), becoming the seventh player in franchise history to notch three consecutive 100-yard performances.

In his 25th career game in Week 13 vs. LV (12/6), running back **Ty Johnson** logged 104 rushing yards, notching his first 100-yard performance. His 104 rushing yards were the most by a Jets running back in their first 25 career games since Bilal Powell posted 149 yards vs. BUF in 2013.

Linebacker **Neville Hewitt** ranks eighth in the NFL and leads the team with 120 tackles this season. He has notched his first season of 100+ tackles, only the second Jets undrafted free agent since 2000 to post 100+ tackles in a season.

The Jets defense has registered 160 tackles for loss over the last two seasons, tied for the fifth most in the league over that span.

Running back **Frank Gore** has now appeared in 240 career games since entering the league in 2005, the most most in NFL history among running backs.

DL **Henry Anderson** blocked a punt in the first quarter at LAC [11/22] notching his fourth career blocked kick and third as a Jet. **Anderson** is one of three players in Jets history and the first since Donald Dykes in 1979 to notch a blocked punt, blocked field goal and blocked extra point as a member of the Jets.

13

8

9.3

10

10.5





**CHRISTOPHER WOLD JOHNSON**, an owner of the New York Jets since 2000, enters his fourth season as chairman & CEO. A fourth-generation member of the founding family of Johnson & Johnson, he has overseen pivotal changes within the organization, key additions both on and off the field, and an update to the club's brand and uniform for the first time in 20 years.

Last season, Johnson oversaw the hiring of Head Coach Adam Gase and General Manager Joe Douglas as well as the appointment of Hymie Elhai as team president. With the three in place, Johnson established a foundation based on his vision of a winning culture throughout the franchise, showing his commitment to building a durable, successful and united organization.

Before a 6-2 finish to the 2019 season, the unity of the team throughout their tough start resonated with Johnson. "The thing that's so encouraging is that there has never been a moment when somebody casts blame on somebody else," Johnson said in November of 2019. "I think that speaks very highly of the character of this team."

Since Week 10 of 2019, Gase has overseen on-field improvements on both sides of the ball as the Jets improved in almost every major offensive and defensive category. Douglas, hired in June of 2019, added 10 new players prior to the start of last season and has begun to overhaul a roster that currently has over 55 new players from the one he inherited.

Throughout his tenure as chairman & CEO, Johnson has developed a strong bond with his players, working closely with them to advance programs and initiatives important to them. Following the death of George Floyd, Johnson joined the team's virtual team meeting, addressing the group and discussing how they all – Johnson, coaches, executives and players – could use their powerful platform to impact positive change. A message that resonated with players like C.J. Mosley.

"That meant a lot to me and I'm sure to everybody else for him to talk to us," said Mosley of Johnson addressing the team. "He pretty much let us know that anything we needed, he was there to help. He gave out his personal information and he said any guy who wants to call, get together to work something out, he would help."

In a statement, Johnson's Jets expressed, "We will not waste this opportunity to create programs and partnerships of which we, along with the community, can look back on years from now and be proud."

In December of 2018, Johnson donated to five non-profit social justice organizations that aim to combat social inequality and reduce barriers to opportunity. Additionally, he matched donations by Jets players and coaches for charities focused on education, community/police relations, criminal justice reform, as well as other initiatives, including reducing poverty, racial equality and workforce development.

In 2017, Johnson regularly met with the team's leadership council to discuss social justice matters and serve as a resource. Moreover, he accompanied players to the Bronx public defender's office to learn about challenges facing the criminal justice system. In February 2018, he joined the players in sending a letter to New York Governor Andrew Cuomo advocating for bail reform.

As part of the response to the COVID-19 pandemic, Johnson, his family, and the Jets donated \$3 million to support those in need in the New York and New Jersey areas. In March of 2020, they pledged \$1 million to support the United Way of New York City's COVID-19 Community Fund, the United Way of Northern New Jersey's ALICE Recovery Fund and the United Way of Long Island's United Together: A Response Fund for COVID-19. A month later, they donated \$2 million to organizations focused primarily on food insecurity, first responders and regional relief.

# **CHRISTOPHER JOHNSON**



"No region in the country has been affected by COVID-19 more than ours and because of that, our resolve has only grown," Johnson said of the donations. "We would like to extend our support to these organizations who battle daily against an unprecedented challenge. At no time has being a good teammate ever mattered more."


In April of 2019, the organization unveiled three new uniforms, along with a refreshed logo, the first changes to both in over 20 years. "Our goal was to create a modern and innovative look for the future of our franchise," said Johnson. "We believe these uniforms will appeal to fans of all ages and the design is one that both fans and players would be extremely proud to wear. I am extremely excited to usher in the next generation of the New York Jets." In addition to the uniforms and logo, the team also added noticeable changes to the Atlantic Health Jets Training Center to reflect the re-brand and modified fan elements at MetLife Stadium for the 2019 season.

While engaged in all aspects of the organization, Johnson places an emphasis on the team's year-round commitment to the community, primarily through the New York Jets Foundation. The Foundation funds programs that look to

positively influence the lives of young men and women in the tri-state area through the promotion of fitness, youth football support and the prevention of bullying, particularly in disadvantaged communities. Among the charities supported by the Foundation is the club's trail-blazing anti-bullying program, Jets Tackle Bullying. The program aims to tackle all forms of bullying by raising awareness, providing tools for educators and preventing bullying for kids and teens.

A dedicated proponent of autism research and awareness, Johnson works closely with the Johnson Center for Child Health & Development. The center, named for his mother, the late Betty Wold Johnson, aims to advance the understanding of childhood development through clinical care, research and education, as well as raise awareness on Autism Spectrum Disorder and identify medical research to unlock better treatments for children and young adults affected by this condition.

Johnson is also active in various educational endeavors and local philanthropy, supporting a range of initiatives, including charter school construction, as well as encouraging public discourse and exchange of ideas through debating societies.





**JOE DOUGLAS** begins his second season as general manager of the New York Jets after being named to the position in June of 2019. Now in his 21st season working in the league, Douglas continues to build a roster that includes over 55 new players from the one he inherited.

"A general manager must be more than just a talent evaluator. He must be able to build and sustain a winning culture," Chairman & CEO Christopher Johnson said after announcing Douglas' hire. "That includes a commitment to collaboration and earning the trust of his collogues."

After engaging with the entire organization, Douglas set expectations for his personnel staff, but has also joined with President Hymie Elhai and Head Coach Adam Gase to build the foundation Johnson envisioned in hiring the three.

"You better know what you're looking for and know what you're looking at."

That was advice Douglas recalled from his mentor Ozzie Newsome and he knew what he was looking for from the beginning, making his priorities known the day he was hired.

"This is a game of wills and we are going to try to build a team that can impose their will on other teams and to do that you have to be strong up front," Douglas said when introduced as the team's GM, a point he echoed at the end of the 2019 season. "The line of scrimmage is always going to be a priority here and so it's definitely going to be something that we're going to look to improve every year."

Since becoming GM, Douglas has added over 14 offensive linemen, including free agents George Fant, Connor McGovern and Greg Van Roten, as well as Alex Lewis, a trade acquisition during 2019 training camp and 2020 draft picks Mekhi Becton (first round) and Cameron Clark (fourth round).

The offensive line overhaul was just an element of his first free agency for the Jets. Douglas took a strategic and disciplined approach to filling the team's holes, adding to the depth with players that could not only come in and contribute immediately, but would also fit the team's culture. In addition to the offensive linemen acquired, he brought a

pair of veterans with a combined 27 years of NFL experience, reaching into his past with Super Bowl XLVII MVP Joe Flacco, while also adding the NFL's third all-time leading rusher, Frank Gore.

Douglas also signed cornerback Pierre Desir, linebacker Patrick Onwuasor and wide receiver Breshad Perriman, while retaining key contributors on every level of the defense: linebacker Jordan Jenkins, cornerback Brian Poole and team captain and leader, defensive lineman Steve McLendon, who was extended during the 2019 season.

"It was important for us to bring in those quality players that have the right level of toughness, intelligence, versatility," Douglas said in his recap of the team's free agency decisions. "And then, bring them in on fair market deals."

Despite the added wrinkle that his first draft as general manager was also the NFL's first ever virtual draft as a result of COVID-19 global pandemic, Douglas showed no signs of being a rookie, while drafting from his home. He turned his seven draft picks in 2020, Leonard Williams' expiring contract and a sixth-round pick the team previously acquired into 13 players, including 12 currently on the 2020 roster.

As a result of Douglas' movement in the draft, nine draft picks joined the Jets in 2020 – Becton, wide receiver Denzel Mims, safety Ashtyn Davis, defensive lineman Jabari Zuniga, running back La'Mical Perine, quarterback James Morgan, Clark, cornerback Bryce Hall and punter Braden Mann. Of the nine, five were team captains in college, yet another illustration of Douglas' commitment to character and culture.

Additionally, Douglas added four veteran players with his draft capital, including Lewis, cornerback Nate Hairston and wide receiver Demaryius Thomas during 2019 and defensive back Quincy Wilson during the draft.

While Douglas' first season with the Jets did not end with the desired result, the roster showed resiliency as several players took on unexpected roles for a team that saw just two players start 16 games. The 2019 Jets were forced to use 73 players, including 15 different offensive starting lineups and 14 different defensive starting lineup combinations. Despite the injuries, Douglas buoyed a roster that finished 6-2 over the final eight weeks by acquiring players, in every available avenue possible, throughout the year.

# JOE DOUGLAS



In adding three 10+ game starters after June, Douglas was true to his word that the search for players never stops. He added tight end Ryan Griffin as a free agent signing the day before training camp, Lewis in a 2019 training camp trade and Thomas in a Week Two trade with New England, the first such trade between the two franchises in over 25 years.

Lewis, who was re-signed in the 2020 offseason, went on to start 12 games in his first season with the Jets, as part of an offensive line that allowed the 10th fewest sacks in the league over the last eight games. Griffin, who earned a contract extension during the 2019 season, stabilized the tight end position after expected starter Chris Herndon was limited to just one game. Griffin caught five touchdown passes, tied for third in the conference and one of just eight tight ends in franchise history with at least five TD catches. Thomas became the team's third receiver, catching 36 passes for 433 yards while also providing valuable veteran leadership.

Douglas also brought in a number of other key contributors for the 2019 Jets, claiming wide receiver/punt returner Braxton Berrios – who saw action in all 16 games and ranked second in the league in punt return average – following roster reductions. He added Vyncint Smith from the Texans practice squad as the second-year wide receiver would make contributions receiving, running and returning in 13 games as a Jets. Safety Matthias Farley, a free agent signing prior to the start of the season, was a key contributor on special teams, while Hairston, a trade prior to the first game, started six games at cornerback.

Perhaps Douglas' biggest move during his first season with the Jets was the trade of Leonard Williams. Moved to the Giants at the trade deadline, the Jets received a third-round pick in the 2020 NFL Draft and ultimately a fifth-round choice in 2021.

"To Jets nation, you are getting a general manager that is a relentless worker, someone that understands a winning culture, someone that is going to strive to put a product on the field each Sunday that competes for greatness and that I hope will make you proud."

-Joe Douglas

Throughout his time in the league, Douglas has put in the work and paid his dues, working as both a pro and college scout in Baltimore, Chicago and Philadelphia, and helping shape three different Super Bowl championship rosters. Before joining the Jets, he spent the previous three seasons as the vice president of player personnel with the Eagles. In Philadelphia, he was a key component in acquiring many of the players that helped win Super Bowl LII, including the game's MVP, quarterback Nick Foles.

Using every avenue to help improve the team, Douglas was part of a front office that acquired the players who scored all but two of the team's postseason touchdowns, including four of the five scores in the Super Bowl. A trio of 2017 unrestricted free agent signings - LeGarrette Blount, Foles and Alshon Jeffery – as well as a pair of street free agents – Patrick Robinson and Torrey Smith – all contributed scores on the team's title run. The Eagles' leading receiver in the Super Bowl, running back Corey Clement, was signed as an undrafted free agent, while the team's leading rusher in the game, running back Jay Ajayi, joined the club as a midseason trade.

Prior to joining the Eagles, Douglas spent a season as the director of college scouting for Chicago (2015), first working with Gase, the then offensive coordinator for the Bears.

Entering the NFL as a player personnel assistant (2000) the year Baltimore won Super Bowl XXXV, Douglas ascended within the Ravens organization, holding various posts in the organization's scouting department, serving as a national scout (2012-15), Southeast area scout (2009-11), East Coast area scout (2008) and Northeast area scout (2003-07), helping add a number of prominent players via the draft, including the Super Bowl XLVII MVP, Flacco, as well as a number of Pro Bowl players – Ben Grubbs, C.J. Mosley, Justin Tucker and Marshal Yanda.

An All-Atlantic 10 selection, Douglas started 45 consecutive games at tackle for the University of Richmond. Following his collegiate playing career, he transitioned into a volunteer assistant coach role with the Spiders in 1999.

As an offensive and defensive lineman at Lee-Davis (VA) HS, Douglas was recognized as a two-time all-state honoree.

He and his wife, Shannon, have two daughters, Addison and Leighton, and a son, Thomas.

| FLIGHT PATH                        |              |
|------------------------------------|--------------|
| New York Jets                      | 2019-Present |
| General Manager                    |              |
| Philadelphia Eagles                | 2016-18      |
| Vice President of Player Personnel |              |
| Chicago Bears                      | 2015         |
| Director of College Scouting       |              |
| Baltimore Ravens                   | 2000-14      |
| National Scout                     |              |
| Southeast Area Scout               | 2009-11      |
| East Coast Area Scout              | 2008         |
| Northeast Area Scout               | 2003-07      |
| Player Personnel Assistant         | 2000-02      |
| University of Richmond             | 1999         |
| Volunteer Assistant Coach          |              |

# PLAYING CAREER University of Richmond (Tackle) 1995-98



**HYMIE ELHAI** begins his second season as the president of the New York Jets after his appointment by Chairman & CEO Christopher Johnson in 2019. Now in his 21st year with the organization, Elhai has ascended to his role as a result of hard work, dedication and a commitment to the New York Jets.

Overseeing all team business operations, Elhai brings his balance and perspective to those various departments, including Communications, Community Relations, Corporate & Premium Partnerships, Events & Game Operations, Facilities, Finance, Information Technology, Legal & Human Resources, Marketing, Security and Ticketing. "For over 20 years Hymie has developed a deep level of respect from both sides of the building," said Johnson. Specifically, I witnessed first-hand, his leadership, communication and organizational acumen."

To that end, a key element of Elhai's role is working closely with General Manager Joe Douglas and Head Coach Adam Gase to integrate football and business operations, providing support and guidance to help both navigate their responsibilities. The relationship between the three form the foundation of Johnson's vision for a unified franchise, one positioning itself for long term success.

During the COVID-19 outbreak, Elhai and his staff have worked closely with New Jersey Governor Phil Murphy's office and the NFL to develop the proper protocols for the Jets. His communication with staff helped manage the unprecedented uncertainty of a global pandemic.

Beginning his Jets career in 2000 as an intern, Elhai previously served as the club's senior vice president, business affairs and general counsel where he was responsible for all legal aspects of the team, including sponsorship, licensing, event, digital media, production and broadcasting agreements, and all employment related matters. Additionally, Elhai provided counsel and guidance to football administration on all planning initiatives prior to his current role.

Born in Queens, NY, Elhai grew up a Jets fan, attending games at Shea Stadium. Those roots run deep in Elhai who is driven to bring success to the Jets, not just for the organization, but for the fans.

"I have a deep appreciation and respect for this franchise and for what it means to our fans," Elhai stated after his appointment.

A Sports Business Journal Forty Under 40 honoree, Elhai is a graduate of Rutgers Law School and The Johns Hopkins University, where he played football and baseball. Elhai resides in Hoboken, NJ.



**ADAM GASE** begins his second season as the head coach of the New York Jets after posting a 6-2 record over the final eight games, tied for the third most wins in the league over that span. Overall, he led the team to a 7-9 record, a three-win improvement from 2018.

Under Gase, starting quarterbacks have registered a 100+ passer rating 41 times, a number that would tie him for 10th among all NFL franchises since 2013. Additionally, six different quarterbacks (Sam Darnold, Peyton Manning, Jay Cutler, Ryan Tannehill, Matt Moore and Brock Osweiler) have produced a 100+ passer rating performance.

Beginning with his first season in Denver (2009), Gase has coached 17 different players to the Pro Bowl – a list includes 12 offensive players, with multiple players at offensive line, wide receiver and running back.

In his first season as the Jets head coach, Gase led a roster that used the third-most players in the league as a result of injury. Despite the consistent roster change, he oversaw improvements in almost every major category – offensively and defensively – over the season's final eight weeks. In that span (Weeks Nine-17), the offense increased their third-down efficiency by a league-best 15%, allowing just 15 sacks (ninth best), a 22-sack improvement from the first eight weeks. Additionally, the Jets committed just eight turnovers in the last eight games, the 10th fewest in the league.

One of his main charges, quarterback Sam Darnold, improved in every category, as the second-year pro posted highs in completion percentage, yards per attempt, touchdown percentage, while decreasing his interception percentage and recording the league's 10th best passer rating in compiling a 6-2 record to close the second half.

On opening drives, the Jets offense was one of the most proficient in the league, as Gase's script helped the team score 40 points in 2019, tied for ninth in the league, with all 40 points

coming over the season's final 10 weeks. On opening drives, Darnold finished top five in the league in completion percentage, yards per game, touchdowns, sacks taken and passer rating, while wide receiver Jamison Crowder tied for the league lead in receptions on opening drives.

Prior to his appointment as Jets head coach, Gase brought 16 seasons of experience as a coach in the NFL, the last six calling plays for three different franchises, including record-setting offensive output as the offensive coordinator of the Denver Broncos (2013), his first season calling plays in the NFL. In his last position, Gase spent three seasons (2016-18) as the head coach for the Miami Dolphins, where he compiled a 23-25 record and led the franchise to a postseason berth in his first season.

In his first season under Gase's leadership (2016), quarterback Ryan Tannehill completed 67.1% of his passes for a 7.7 yards per attempt average and a 93.5 passer rating, all then career highs, while also leading the league with a red zone passer rating of 119.7 as the Dolphins broke an eight-year playoff drought. Before his time in South Florida, Gase spent a season as the offensive coordinator with the Chicago Bears (2015), improving the team's rushing yardage ranking from No. 27 the season before to No. 11. Under his tutelage, quarterback Jay Cutler finished the season with the highest passer rating (92.3) of his career, threw seven fewer interceptions than the previous season, and posted a single-season-best 2.3 percent interception rate.

Prior to Chicago, Gase served on the Broncos staff in a variety of roles, including offensive coordinator (2013-14), quarter-backs coach (2011-12) and wide receivers coach (2009-10) as Denver won four AFC West titles, three playoff games and an AFC Championship.

In two seasons as the offensive coordinator, Gase oversaw a record-setting offense that produced over 430 yards per game, including 315.8 yards per game passing and 34 points per game, all the best in the league over that span. In 2013, they

# **ADAM GASE**



set NFL single-season records for most points scored (606) and most passing yards (5,444), while five different players (three wide receivers, a tight end and a running back) all scored 10+ touchdowns.

Additionally, Manning established single-season NFL records in passing yards (5,477) and passing touchdowns (55), earning NFL Most Valuable Player honors for his efforts. In three seasons under Gase (2012-14), Manning posted a 131-to-35 touchdown to interception ratio, completing 67.7% of his passes for a passer rating of 107.8.

In his first season as the team's quarterbacks coach (2011), Gase oversaw quarterbacks Kyle Orton and Tim Tebow, as the latter helped guide the team to a division title and a postseason berth. Under Gase, Tebow ran for 660 yards and six touchdowns, at the time, the ninth-highest rushing total by a quarterback since the merger.

He initially served on Denver's staff as the team's wide receivers coach (2009-10). In those years, he coached a pair of Pro Bowlers, first wide receiver Brandon Marshall (2009), who produced 101 receptions for 1,120 yards and 10 touchdowns, and then wide receiver Brandon Lloyd (2010), who led the league with 1,448 yards on 77 receptions (18.8 average).

Before joining the Broncos staff, Gase spent one season with San Francisco as an offensive assistant under Offensive Coordinator Mike Martz, assisting an offense that saw running back Frank Gore produce over 1,000 yards rushing.

Gase entered the NFL ranks with the Detroit Lions in 2003, serving as scouting/coaching assistant for three seasons under Steve Mariucci before becoming an offensive quality control coach in 2006 and the quarterback's coach in 2007 under Rod Marinelli. In his season as quarterbacks coach, Jon Kitna posted 4,068 passing yards, the second-highest total of his 14-year career, finishing sixth in the league in passing yards.

Gase began his coaching career as a defensive graduate assistant at LSU in 2000. He spent the following two seasons on the recruiting staff for Head Coach Nick Saban, winning a Southeastern Conference championship in 2001 and helping recruit a group of players that won the BCS National Championship in 2003.

Gase attended Michigan State University from 1996-99 earning a bachelor's degree. He and his wife, Jennifer, have a daughter, McKenzie, and two sons, A.J. and Wyatt.

### FLIGHT PATH

New York Jets
Head Coach
Miami Dolphins
Head Coach
Chicago Bears
Offensive Coordinate
Denver Broncos

Offensive Coordinator

Quarterbacks
Wide Receivers

San Francisco 49ers

Offensive Assistant

**Detroit Lions** 

Quarterbacks

Offensive Quality Control
Scouting/Coaching Assistant

Louisiana State University

Recruiting Assistant


2019-Present 2019-Present 2016-18 2016-18

> 2015 2015 **2009-14**

2013-14 2011-12 2009-10

> **2008** 2008 **2003-07**

2007 2006 2003-05 **2000-02** 2001-02







### FRANK BUSH

Assistant Head Coach/Interim Defensive Coordinator

- Named the team's interim defensive coordinator (12/7) after beginning the season as the team's assistant head coach defense/inside linebackers. In his second season with the New York Jets, his 29th season coaching in the NFL, continuing a career that began as a player in 1985.
- From 2009-10, Bush served as the HST defensive coordinator as Mario Williams, DeMeco Ryans and Brian Cushing all were selected to the Pro Bowl, with Cushing earning Defensive Rookie of the Year Honors under him in 2009.
- In his first season with the Jets, his group saw just two games combined from presumptive starters C.J. Mosley and Avery Williamson due to injuries. As a result, the unit saw five different starters in 2019, receiving the biggest contributions from James Burgess and Neville Hewitt.
- Hewitt, in his second season with the Jets, started all 12 games that he played and finished third on the team with 78 tackles and as one of just seven players with two+ interceptions and two+ sacks last season after posting career highs in both.



### SHAWN JEFFERSON

Assistant Head Coach Offense/Wide Receivers

- In his second season with the New York Jets as the team's assistant head coach/wide receivers. 2020 marks his 16th season as a coach in the league, following a 13-year playing career
- In his first season with the Jets, oversaw a group led by Robby Anderson and Jamison Crowder, as the pair was one of just seven duos league-wide to each post 50+ receptions, 700+ yards and five+ touchdowns. Anderson averaged 15.0 yards per catch, one of just 20 receivers in the league to do so, while Crowder posted a new single season best in reception [78], leading the team with six touchdown receptions. Additionally, Vyncint Smith, added by the Jets from the HST practice squad in-season, became one of just nine wide receivers in the league with at least three receptions of 20+ yards and at least two runs of 10+ yards.



### BRANT BOYER

**Special Teams Coordinator** 

- In his fifth season as the special teams coordinator of the New York Jets. In his four seasons guiding the Jets special teams, he has transformed a unit considered by multiple metrics as one of the bottom third in the league to a top five unit in each of the last two seasons, according to FootballOutsiders.com, which compiles the numbers in five key elements of special teams.
- The Jets have had a different primary player at kick returner, punt returner and kicker, as well as a different leading special teams tackler in each of his four seasons as coordinator. Despite the change, his unit has committed just 61 penalties, tied for the fourth fewest of any team in the league, while also posting top 10 rankings in total touchdowns (five), blocked punts (two), forced fumbles (three), kickoff return average (22.9) and kickoff return average against (21.3). His group is also one of just two in the league with an interception.
- Last season (2019), his group finished fourth in the league in special teams DVOA according to FootballOutsiders.com, their second consecutive season in the top five, despite new primary players at kicker (Sam Ficken), punt returner (Braxton Berrios) and kick returner (Ty Montgomery & Vyncint Smith). Overall, the group ranked in the top five in coverage touchdowns (two), punt return average (11.4), kickoff return average against (19.3) and fumble recoveries (two).



### **DOWELL LOGGAINS**

Offensive Coordinator/Quarterbacks

- Returns for his second season with the New York Jets as the team's offensive coordinator/quarterbacks coach, his 15th season as an NFL coach, serving as either an offensive coordinator or quarterbacks coach since 2010.
- Last season (2019), quarterback Sam Darnold improved his numbers from his rookie season, increasing his win total, completion percentage, passing yards, touchdown passes and passer rating, while lowering his interceptions. Darnold finished the final eight games with a 93.3 passer rating, the 10th best in the league among qualified passers in that span. Over the same period, Darnold posted the 11th-highest touchdown percentage and the 10th-lowest interception percentage.
- Additionally, the offense was among the most proficient on opening drives. The Jets offense scored 40 points on their initial possession, tied for the ninth most in the league.
- In compiling a 6-2 record over the final eight games, the offense improved in several key categories, including increasing their scoring by over 10 points per game and ranking top 10 in the league in both sacks allowed (ninth) and giveaways (10th).





### MACK BROWN

### **Defensive Assistant**

- Returns for his second season with the New York Jets as a
  defensive assistant working with Frank Bush and the team's
  inside linebackers. This marks his second season on the
  defensive side of the ball after previously coaching offense in
  college and high school.
- In his first season with the Jets, helped linebackers James Burgess and Neville Hewitt finish second and third on the team in total tackles respectively. Additionally, he was part of a defensive staff that ranked second in the league with just 3.34 yards per rush allowed, the lowest 16-game average in franchise history. Over the season's final eight games, the defense ranked in the top 10 league-wide in scoring defense (18.5 allowed), total defense (294.0), third-down defense (33.0%), red zone defense (40.9%) and sacks (22).



### JIM BOB COOTER

### **Running Backs**

- Returns for his second season with the New York Jets as the team's running backs coach. He has been an offensive coach in the league for the past 11 seasons, including three-anda-half years as an offensive coordinator. He has been part of two staffs that reached the Super Bowl, the Denver Broncos in 2013 and the 2009 Indianapolis Colts.
- In his first season with the Jets, helped free agent signing Le'Veon Bell produce 1,250 yards from scrimmage, one of just six Jets rushers with a 1,200+ scrimmage yards season in the last 20 years. Bell also finished as one of just 10 NFL running backs with 600+ rushing yards and 400+ receiving yards in 2019, while pulling in 66 receptions, one of just seven running backs with 65+ catches in 2019.



### ANDRE CARTER

### **Defensive Line**

- Returns for his second season with the New York Jets as the team's defensive line coach. A Pro Bowl 13-year veteran as a player, he enters his fourth season as a coach.
- In his first season with the Jets, oversaw a defensive line that
  was an integral part of the league's number two ranked run
  defense. The defense, which held opposing ball carriers to
  just 3.34 yards a carry, forced 117 opposing carries of zero or
  negative yards, the most in the league.
- Several defensive linemen saw an increase in their production under him, including 10-year veteran Steve McLendon who posted single-season bests in tackles for loss and quarterback hits (according to Radar360), while Folorunso Fatukasi and Nathan Shepherd, both second-year players, saw increased playtime, with Fatukasi finishing third on the team in tackles for loss and Shepherd finishing top five on the team in both tackles for loss and quarterback hits after his return in Week Nine.
- Additionally, he helped undrafted rookie Kyle Phillips finish
  first on the team in tackles for loss, while Phillips finished
  in the top 10 in tackles for loss among all rookies and sixth
  among rookie d-linemen in total tackles (stats according to
  Radar360).



### JOHN DUNN

**Tight Ends** 

- Returns for his second season with the New York Jets as the team's tight ends coach, his fourth season in the NFL.
- In his first season with the Jets, was without presumptive starter Chris Herndon for all but one game, while veteran Ryan Griffin, signed by the team prior to training camp, posted 34 receptions for 320 yards and a single-season best five touchdowns. In addition to tying for third in the AFC with those five scores, Griffin also became the eighth tight end in franchise history with a season of at least five touchdowns.



### DEREK FRAZIER

### **Assistant Offensive Line**

- Returns for his second season with the New York Jets as the team's assistant offensive line coach. After a 20-year college coaching career, he begins his second season in the NFL.
- Last season, he and Offensive Line Coach Frank Pollack oversaw a group that was forced to use 11 different starters and nine different line combinations as a result of injury. Despite the consistent change, the offensive line allowed the ninth-fewest sacks in the league over the last eight games, a 22-sack difference from the season's first eight weeks.





### JEFF HAMMERSCHMIDT

### **Assistant Special Teams**

- Returns for his fifth season with the New York Jets as the team's assistant special teams coach. Over the last two seasons, he and Special Teams Coordinator Brant Boyer have helped the special teams to a pair of top five rankings according to FootballOutsiders.com, which compiles the numbers in five key elements of special teams.
- Over the last four seasons, the special teams unit has committed just 61 penalties, tied for the fourth fewest of any team in the league, while also posting top 10 rankings in total touchdowns (five), blocked punts (two), forced fumbles (three), kickoff return average (22.9) and kickoff return average against (21.3). The group is also one of just two in the league with an interception.
- Last season, the special teams finished fourth in the league in special teams DVOA according to FootballOutsiders.com, their second consecutive season in the top five, despite new primary players at kicker (Sam Ficken), punt returner (Braxton Berrios) and kick returner (Ty Montgomery & Vyncint Smith). Overall, the group ranked in the top five in coverage touchdowns (two), punt return average (11.4), kickoff return average against (19.3) and fumble recoveries (two).



### **BO HARDEGREE**

Offensive Assistant

- Returns for his second season with the New York Jets as an offensive assistant, his seventh season as a coach in the league.
- In his first season with the Jets, he was part of an offensive staff that was among the most proficient on opening drives. The Jets offense scored 40 points on their initial possession, tied for the ninth most in the league. Additionally, over the last eight games, the offense improved in several key categories, including increasing their scoring by over 10 points per game and ranking top 10 in the league in both sacks allowed (ninth) and giveaways (10th).



### FRANK POLLACK

Offensive Line

- Returns for his second season as the offensive line coach with the New York Jets. After playing the position for eight years in the league, he has been guiding NFL offensive lines for the last 14 seasons, helping to produce All-Pros at center, guard and tackle
- In his first season with the Jets, the offensive was forced to use 11 different starters and nine different offensive line combinations as a result of injury. The 11 different starting linemen were the second most in the league in 2019, while they had eight different linemen play at least 300 offensive snaps, tied for the most in the league. Despite the consistent change throughout the season, the line allowed the ninth fewest sacks over the season's final eight games, a 22-sack improvement from the first eight weeks.



### LEIGH TORRENCE

**Assistant Defensive Backs** 

 Begins his first season with the New York Jets after joining Adam Gase's staff as the assistant defensive backs coach on February 10, 2020. He previously spent four seasons with New Orleans, initially as a Bill Walsh Diversity Coaching Fellow in 2015.



### CHIP VAUGHN

**Defensive Assistant** 

29

 Begins his first season with the New York Jets after joining Adam Gase's staff as a defensive assistant on February 16, 2020. This is his first full-time coaching position in the NFL following five years in college football working with defensive backs at Air Force, Fayetteville State and Winston-Salem State.





### JOE VITT

### Senior Defensive Assistant/Outside Linebackers

- An NFL coaching veteran for over 40 years, he returns for his second season with the New York Jets as the team's senior defensive assistant/outside linebackers coach. This is the ninth franchise he has worked with in the league after beginning his career in 1979 with the Baltimore Colts.
- In his first season with the Jets, his group saw a career year from both Jordan Jenkins and Tarrell Basham. Jenkins, the fourth-year pro, led the team with a single-season high 8.0 sacks in 2019, becoming one of just eight players in franchise history with consecutive 7.0+ sack seasons. Basham, the third-year pro, saw his most extensive play time in 2019 as he set single-season bests in games played (16), games started (2) and total tackles (36), while registering the first interception, passes defensed (team-leading nine), and fumble recovery of his career. In addition, Basham became one of just the only Jet since 1991 to register a sack, fumble recovery, an interception and blocked punt in the same season, when he accomplished the feat over his final three games.



### HINES WARD

### **Wide Receivers**

- Returns for his second season with the New York Jets, and his
  first as the team's wide receivers coach after being promoted
  from offensive assistant this season. Initially joining the team
  during 2019 training camp as part of the NFL Bill Walsh
  Diversity Coaching Fellowship program, he was hired before
  the start of last season as an offensive assistant and is now in
  his third season as a coach in the NFL, following a 14-year Pro
  Bowl career as a wide receiver.
- In his first season with the Jets, he was part of an offensive staff that saw improvement in several categories over the last eight games, including increasing their scoring by over 10 points per game. Additionally, wide receivers Robby Anderson and Jamison Crowder became only the third duo in the AFC to each register 50+ receptions and 700+ receiving yards.



### TODD WASHINGTON

Offensive Assistant

- Returns for his second season with the New York Jets as an
  offensive assistant. For Washington, this season marks his eighth
  season coaching in the NFL, following eight years as a player. As
  a coach, he has spent time in three other professional leagues,
  including this iteration of the XFL (prior to the league's start), the
  AAF and the UFL.
- In his first season with the Jets, he was part of an offensive staff that was among the most proficient on opening drives. The Jets offense scored 40 points on their initial possession, tied for the ninth most in the league. Additionally, over the last eight games, the offense improved in several key categories, including increasing their scoring by over 10 points per game and ranking top 10 in the league in both sacks allowed (ninth) and giveaways (10th).



### **BLAKE WILLIAMS**

**Defensive Assistant** 

- Returns for his second season with the New York Jets as a
  defensive assistant working with Andre Carter and the team's
  defensive line. 2020 marks his 14th year coaching football,
  including 11 as a coach in the NFL.
- In his first season with the Jets, he helped defensive linemen Kyle Phillips, Steve McLendon and Folorunso Fatukasi each finish in the top three in tackles for loss, as a key part of a defense that forced 117 opposing carries of zero or negative yards, the most in the league. Additionally, the defensive line was a key contributor to a defense that ranked second in the league with just 3.34 yards per rush allowed, the lowest 16game average in franchise history.





### **DENNARD WILSON**

Passing Game Coordinator/Defensive Backs

- Returns for his fourth season with the New York Jets and his second as the team's passing game coordinator/defensive backs.
- Last season, he again oversaw a Pro Bowl season from Jamal Adams as the third-year safety led the team in tackles, quarterback hits, forced fumbles, fumble recoveries and defensive touchdowns. Additionally, safety Marcus Maye returned from injury the previous season and started all 16 games, one of just two defensive players to start every game. Both Adams and Maye finished among the top six in completion percentage allowed among safeties with at least 300 coverage snaps last season (according to Next Gen Stats). Cornerback Brian Poole, signed by the team in the offseason, ranked in the top 20 among all NFL corners with at least 400 coverage in both passer rating and completion percentage allowed, while finishing with the seventh best coverage success rate as the nearest defender (according to Next Gen Stats).
- Additionally, over the last seven weeks of 2019, his group saw increased contributions from cornerbacks Arthur Maulet (six defensive snaps prior to Week 10), Bless Austin (returned from NFI in Week 10) and Maurice Canady (claimed in Week 10). In that stretch, the Jets defense ranked in the top third of the league in completion percentage allowed (59.2%), passing yards per game allowed (227.4) and passer rating allowed (83.1).



# **SEASON STATISTICS**



| Won 1 • Lo                        | ct 12    |       |        |       |        |               |           |                   |                | Rushing          |      |        | No.               | Yds       | Avg            | Long           | TD  |
|-----------------------------------|----------|-------|--------|-------|--------|---------------|-----------|-------------------|----------------|------------------|------|--------|-------------------|-----------|----------------|----------------|-----|
|                                   | St 13    |       | . /1   |       |        |               |           | •                 |                | F.Gore           |      |        | <b>NO.</b><br>173 | 605       | <b>AV9</b> 3.5 | Long<br>17     | 2   |
| Date                              |          | V     | //L    |       |        | ore           |           |                   | ponent         | L.Perine         |      |        | 55                | 202       | 3.7            | 20             | 2   |
| 9/13/2020                         |          |       | L      |       |        | 7-27          |           |                   | ffalo Bills    | T.Johnson        |      |        | 41                | 196       | 4.8            | 34             | 1   |
| 9/20/2020                         |          |       | L<br>L |       |        | - 31          |           | San Franci        |                | S.Darnold        |      |        | 29                | 194       | 6.7            | 46t            | 2   |
| 9/27/2020                         |          |       | L      |       |        | - 36<br>- 37  |           | at Indianap       | r Broncos      | J.Adams          |      |        | 18                | 110       | 6.1            | 25             | 1   |
| 10/1/2020<br>10/11/2020           |          |       | L      |       |        | - 37<br>)-30  |           |                   | Cardinals      | L.Bell           |      |        | 19                | 74        | 3.9            | 13             | 0   |
| 10/11/2020                        |          |       | L      |       |        | )-30<br>)-24  |           |                   | i Dolphins     | J.Flacco         |      |        | 6                 | 22        | 3.7            | 9              | 0   |
| 10/25/2020                        |          |       | L      |       |        | - 18          |           |                   | iffalo Bills   | K.Ballage        |      |        | 3                 | 13        | 4.3            | 5              | 0   |
| 11/1/2020                         |          |       | L      |       |        | - 16<br>- 35  |           | ьи<br>at Kansas C |                | B.Berrios        |      |        | 1                 | 13        | 13.0           | 13             | 0   |
| 11/9/2020                         |          |       | Ĺ      |       |        | - 30          |           | lew Englan        |                | J.Malone         |      |        | 1                 | 12        | 12.0           | 12             | 0   |
| 11/22/2020                        |          |       | L      |       |        | - 34          |           | os Angeles        |                | T.Wesco          |      |        | 1                 | 0         | 0.0            | 0              | 0   |
| 11/29/2020                        |          |       | Ĺ      |       |        | - 34<br>- 20  | at L      |                   | i Dolphins     | Team             |      |        | 347               | 1441      | 4.2            | 46t            | 8   |
| 12/6/2020                         |          |       | Ĺ      |       |        | - 20<br>- 31  |           |                   | is Raiders     | Opponents        |      |        | 398               | 1581      | 4.0            | 80t            | 14  |
| 12/13/2020                        |          |       | L      |       |        | - 40          |           | at Seattle S      |                | Receiving        |      |        | No.               | Yds       | Avg            | Long           | TD  |
| 12/13/2020                        |          |       | W      |       |        | - 40<br>- 20  |           | Los Angel         |                | J.Crowder        |      |        | 48                | 576       | 12.0           | 69t            | 5   |
| 12/20/2020                        |          |       | vv     |       |        |               | at        | 3                 |                | B.Berrios        |      |        | 31                | 314       | 10.1           | 34             | 2   |
|                                   |          |       |        | Ne    | w Yor  | k Jets        |           | Op                | ponent         | B.Perriman       |      |        | 27                | 421       | 15.6           | 50t            | 3   |
| Total First Dow                   | ns       |       |        |       |        | 230           |           |                   | 335            | D.Mims           |      |        | 22                | 342       | 15.5           | 30             | 0   |
| Rushing                           |          |       |        |       |        | 81            |           |                   | 85             | C.Herndon        |      |        | 20                | 190       | 9.5            | 26             | 1   |
| Passing                           |          |       |        |       |        | 121           |           |                   | 208            | J.Smith          |      |        | 17                | 167       | 9.8            | 21             | 0   |
| Penalty                           |          |       |        |       |        | 28            |           |                   | 42             | F.Gore           |      |        | 15                | 84        | 5.6            | 9              | 0   |
| 3rd Down: Made                    | e/Att    |       |        |       |        | 60/178        |           |                   | 78/175         | C.Hogan          |      |        | 14                | 118       | 8.4            | 27             | 0   |
| 3rd Down Pct.                     |          |       |        |       |        | 33.7%         |           |                   | 44.6%          | T.Johnson        |      |        | 14                | 76        | 5.4            | 18t            | 1   |
| 4th Down: Made                    | e/Att    |       |        |       |        | 6/17          |           |                   | 5/11           | L.Perine         |      |        | 10                | 49        | 4.9            | 11             | 0   |
| 4th Down Pct.                     |          |       |        |       |        | 35.3%         |           |                   | 45.5%          | R.Griffin        |      |        | 9                 | 86        | 9.6            | 23             | 0   |
| Possession Avg                    |          |       |        |       |        | 27:13         |           |                   | 32:47          | K.Ballage        |      |        | 9                 | 67        | 7.4            | 21             | 0   |
| Total Net Yards                   |          |       |        |       |        | 3796          |           |                   | 5498           | J.Adams          |      |        | 4                 | 17        | 4.3            | 7              | 0   |
| Avg. Per Game                     |          |       |        |       |        | 271.1         |           |                   | 392.7          | J.Malone         |      |        | 4                 | 16        | 4.0            | 13             | 0   |
| Total Plays                       |          |       |        |       |        | 817           |           |                   | 943            | L.Bell           |      |        | 3                 | 39        | 13.0           | 30             | 0   |
| Avg. Per Play                     |          |       |        |       |        | 4.6           |           |                   | 5.8            | L.Cager          |      |        | 2                 | 35        | 17.5           | 19             | 0   |
| Net Yards Rush                    | iing     |       |        |       |        | 1441          |           |                   | 1581           | J.Scott          |      |        | 1                 | 16        | 16.0           | 16             | 0   |
| Avg. Per Game                     |          |       |        |       |        | 102.9         |           |                   | 112.9          | V.Smith          |      |        | 1                 | 13        | 13.0           | 13             | 0   |
| Total Rushes                      |          |       |        |       |        | 347           |           |                   | 398            | T.Wesco          |      |        | 1                 | 5         | 5.0            | 5              | 0   |
| Net Yards Passi                   | ıng      |       |        |       |        | 2355          |           |                   | 3917           | Team             |      |        | 252               | 2631      | 10.4           | 69t            | 12  |
| Avg. Per Game                     |          |       |        |       |        | 168.2         |           |                   | 279.8          | Opponents        |      |        | 368               | 4049      | 11.0           | 54             | 30  |
| Sacked/Yards L                    | .ost     |       |        |       |        | 38/276        |           |                   | 24/132         | Interceptions    | 2    |        | No.               | Yds       | Avg            | Long           | TD  |
| Gross Yards                       | . 1 . 42 |       |        |       |        | 2631          |           |                   | 4049           | P.Desir          | •    |        | 3                 | 58        | 19.3           | 35t            | 1   |
| Attempts/Comp                     |          |       |        |       |        | 432/252       |           |                   | 521/368        | B.Poole          |      |        | 2                 | 15        | 7.5            | 13             | 0   |
| Completion Pct                    |          |       |        |       |        | 58.3%         |           |                   | 70.6%          | M.Maye           |      |        | 2                 | 0         | 0.0            | 0              | 0   |
| Had Intercepted                   | u        |       |        |       |        | 12<br>70/45.0 |           |                   | 10<br>42/41.6  | A.Williamson     |      |        | 1                 | 21        | 21.0           | 21             | 0   |
| Punts/Average                     | ~        |       |        |       |        | 37.9          |           |                   | 38.2           | B.Hall           |      |        | 1                 | 20        | 20.0           | 20             | 0   |
| Net Punting Avg                   |          |       |        |       |        | 91/864        |           |                   | 38.2<br>87/801 | A.Maulet         |      |        | 1                 | 20        | 20.0           | 20             | 0   |
| Penalties/Yards<br>Fumbles/Ball L |          |       |        |       |        | 8/5           |           |                   | 17/7           | Team             |      |        | 10                | 134       | 13.4           | 35t            | 1   |
| Touchdowns                        | .051     |       |        |       |        | 21            |           |                   | 47             | Opponents        |      |        | 12                | 104       | 8.7            | 47t            | 3   |
| Rushing                           |          |       |        |       |        | 8             |           |                   | 14             |                  | N.   | Vda    |                   |           |                |                |     |
|                                   |          |       |        |       |        | 12            |           |                   | 30             | Punting          | No.  | Yds    | Avg               |           | ΤB             | In Lg          |     |
| Passing<br>Returns                |          |       |        |       |        | 1             |           |                   | 30             | B.Mann           | 70   | 3151   | 45.0              |           | 5              | 13 60          |     |
|                                   |          |       |        |       |        |               | 0.7       |                   |                | Team             | 70   | 3151   | 45.0              |           | 5              | 13 60          |     |
| Score by Qu                       | arter    | Q1    |        | Q2    |        | Q3            | Q4        | OT                | Pts            | Opponents        | 42   | 1749   | 41.6              |           | 4              | 18 59          |     |
| Team                              |          | 52    |        | 54    |        | 50            | 50        | 0                 | 206            | Punt Returns     | 5    | Ret    | FC                | Yds       | Avg            | Long           | TD  |
| Opponents                         |          | 90    |        | 141   |        | 89            | 93        | 0                 | 413            | B.Berrios        |      | 7      | 18                | 65        | 9.3            | 18             | 0   |
| Scoring                           | TD       | Ru    | Pa     | Rt    | PAT    | FG            | 2pt       | Sfty              | Pts            | C.Hogan          |      | 0      | 5                 | 0         | 0.0            | 0              | 0   |
| S.Ficken                          | 0        | 0     | 0      | 0     | 10/12  | 12/13         | 0         | 0                 | 46             | Team             |      | 7      | 23                | 65        | 9.3            | 18             | 0   |
| S.Castillo                        | 0        | 0     | 0      | 0     | 6/7    | 8/13          | 0         | 0                 | 30             | Opponents        |      | 33     | 16                | 397       | 12.0           | 41             | 0   |
| J.Crowder                         | 5        | 0     | 5      | 0     | 0/0    | 0/0           | 0         | 0                 | 30             | Kickoff Retur    | rns  |        | No.               | Yds       | Avg            | Long           | TD  |
| B.Perriman                        | 3        | 0     | 3      | Ō     | 0/0    | 0/0           | 0         | Ō                 | 18             | B.Berrios        |      |        | 9                 | 167       | 18.6           | 28             | 0   |
| F.Gore                            | 2        | 2     | Ō      | Ö     | 0/0    | 0/0           | Ö         | Ö                 | 12             | C.Ballentine     |      |        | 8                 | 232       | 29.0           | 66             | Ö   |
| B.Berrios                         | 2        | 0     | 2      | 0     | 0/0    | 0/0           | 0         | 0                 | 12             | J.Malone         |      |        | 7                 | 140       | 20.0           | 40             | 0   |
| S.Darnold                         | 2        | 2     | 0      | 0     | 0/0    | 0/0           | 0         | 0                 | 12             | T.Johnson        |      |        | 5                 | 94        | 18.8           | 25             | 0   |
| T.Johnson                         | 2        | 1     | 1      | Ö     | 0/0    | 0/0           | Ö         | Ö                 | 12             | A.Davis          |      |        | 2                 | 43        | 21.5           | 27             | Ö   |
| L.Perine                          | 2        | 2     | Ó      | 0     | 0/0    | 0/0           | 0         | 0                 | 12             | L.Perine         |      |        | 2                 | 22        | 11.0           | 18             | 0   |
| J.Adams                           | 1        | 1     | 0      | 0     | 0/0    | 0/0           | 0         | 0                 | 6              | J.Crowder        |      |        | 1                 | 8         | 8.0            | 8              | 0   |
| C.Herndon                         | 1        | Ó     | 1      | 0     | 0/0    | 0/0           | 0         | 0                 | 6              | V.Smith          |      |        | 1                 | 7         | 7.0            | 7              | 0   |
| P.Desir                           | 1        | 0     | Ó      | 1     | 0/0    | 0/0           | 0         | 0                 | 6              | D.Brown          |      |        | 1                 | 0         | 0.0            | 0              | 0   |
| F.Luvu                            | Ó        | 0     | 0      | Ó     | 0/0    | 0/0           | 0         | 1                 | 2              | Team             |      |        | 36                | 713       | 19.8           | 66             | Ö   |
| D.Mims                            | 0        | 0     | 0      | 0     | 0/0    | 0/0           | 1         | Ó                 | 2              | Opponents        |      |        | 21                | 536       | 25.5           | 58             | Ö   |
| Team                              | 21       | 8     | 12     | 1     | 16/19  | 20/26         | 1         | 1                 | 206            |                  |      |        |                   |           |                |                |     |
| Opponents                         | 47       | 14    | 30     | 3     | 45/46  | 28/33         | Ó         | 1                 | 413            | Field Goals      |      |        | 1-19              | 20-29     | 30-39          | 40-49          | 50+ |
|                                   |          |       |        |       |        |               | ·         | •                 | 7.5            | S.Castillo       |      |        | 0/0               | 1/2       | 3/4            | 2/5            | 2/2 |
| 2-Pt. Conve                       |          |       |        |       |        | -             |           |                   |                | S.Ficken         |      |        | 0/0               | 5/ 5      | 5/5            | 1/1            | 1/2 |
| Sacks: Q.Will                     |          |       |        |       |        |               |           |                   |                | Team             |      |        | 0/0               | 6/7       | 8/9<br>1//     | 3/6            | 3/4 |
| 2.0, F.Fatukasi 2                 |          |       |        |       |        | Maulet 1.0    | ), B.Huff | 1.0, B.Poole      | e 1.0,         | Opponents        |      |        | 1/1               | 6/6       | 1/4            | 14/ 16         | 6/6 |
| H.Anderson 0.5                    | Team:    | 24.0, | Oppo   | nents | : 38.0 |               |           |                   |                | Fumbles Los      |      |        |                   |           |                |                |     |
|                                   |          |       |        |       |        |               |           |                   |                | Opponent Fu      | mble | Recove | ries: B.I         | McDougald | 1, N.Hewit     | t 1, H.Langi 1 | 1,  |
|                                   |          |       |        |       |        |               |           |                   |                | M.Maye 1, J.Will |      |        |                   |           |                | . 3            |     |
|                                   |          |       |        |       |        |               |           |                   |                | . , ,            | , .  |        | J 11              |           |                |                |     |

| Passing   | Att | Cmp | Yds  | Cmp%  | Yds/Att | TD | TD%  | Int | Int% | Long | Sack | Lost | Rating |
|-----------|-----|-----|------|-------|---------|----|------|-----|------|------|------|------|--------|
| S.Darnold | 298 | 178 | 1767 | 59.7% | 5.9     | 6  | 2.0% | 9   | 3.0% | 69t  | 30/  | 191  | 70.7   |
| J.Flacco  | 134 | 74  | 864  | 55.2% | 6.4     | 6  | 4.5% | 3   | 2.2% | 52   | 7/   | 69   | 80.6   |
| J.Smith   | 0   | 0   | 0    | 0.0%  | 0.0     | 0  | 0.0% | 0   | 0.0% | 0    | 1/   | 16   | 0.0    |
| Team      | 432 | 252 | 2631 | 58.3% | 6.1     | 12 | 2.8% | 12  | 2.8% | 69t  | 38/  | 276  | 73.8   |
| Opponents | 521 | 368 | 4049 | 70.6% | 7.8     | 30 | 5.8% | 10  | 1.9% | 54   | 24/  | 132  | 104.5  |



# **DEFENSIVE STATISTICS**

### *DEFENSIVE STATISTICS*

| Player                          | Total | Solo | Asts | TFL | Sacks | Yds   | QH | INT | Yds | PD | FF | FR | Yds |
|---------------------------------|-------|------|------|-----|-------|-------|----|-----|-----|----|----|----|-----|
| Neville Hewitt                  | 120   | 81   | 39   | 6   | 2.0   | 14.0  | 4  | 0   | 0   | 2  | 1  | 1  | 17  |
| Marcus Maye                     | 71    | 41   | 30   | 3   | 2.0   | 6.0   | 2  | 2   | 0   | 11 | 2  | 1  | 0   |
| Avery Williamson NWT            | 59    | 36   | 23   | 0   | 0.0   | 0.0   | 0  | 1   | 21  | 3  | 0  | 0  | 0   |
| Harvey Langi                    | 57    | 34   | 23   | 0   | 0.0   | 0.0   | 1  | 0   | 0   | 1  | 0  | 1  | 0   |
| Bless Austin                    | 56    | 46   | 10   | 3   | 0.0   | 0.0   | 1  | 0   | 0   | 3  | 1  | 0  | 0   |
| Quinnen Williams                | 55    | 32   | 23   | 10  | 7.0   | 48.5  | 14 | 0   | 0   | 3  | 2  | 0  | 0   |
| Pierre Desir NWT                | 46    | 37   | 9    | 2   | 0.0   | 0.0   | 0  | 3   | 58  | 8  | 1  | 0  | 0   |
| Brian Poole <sup>IR</sup>       | 44    | 34   | 10   | 2   | 1.0   | 0.0   | 2  | 2   | 15  | 7  | 0  | 0  | 0   |
| Folorunso Fatukasi              | 37    | 19   | 18   | 5   | 2.0   | 7.0   | 4  | 0   | 0   | 2  | 1  | 0  | 0   |
| Henry Anderson                  | 35    | 14   | 21   | 3   | 0.5   | 4.5   | 3  | 0   | 0   | 0  | 0  | 0  | 0   |
| Ashtyn Davis <sup>IR</sup>      | 35    | 24   | 11   | 1   | 0.0   | 0.0   | 0  | 0   | 0   | 1  | 0  | 1  | 0   |
| Bradley McDougald <sup>IR</sup> | 35    | 22   | 13   | 0   | 0.0   | 0.0   | 0  | 0   | 0   | 3  | 0  | 1  | -2  |
| Jordan Jenkins <sup>IR</sup>    | 32    | 15   | 17   | 3   | 2.0   | 8.5   | 6  | 0   | 0   | 1  | 1  | 0  | 0   |
| Bryce Hall                      | 28    | 27   | 1    | 1   | 0.0   | 0.0   | 0  | 1   | 20  | 2  | 0  | 0  | 0   |
| Tarell Basham                   | 26    | 14   | 12   | 5   | 2.0   | 13.0  | 9  | 0   | 0   | 1  | 1  | 0  | 0   |
| Lamar Jackson                   | 22    | 21   | 1    | 1   | 0.0   | 0.0   | 0  | 0   | 0   | 1  | 0  | 0  | 0   |
| Javelin Guidry                  | 19    | 14   | 5    | 0   | 0.0   | 0.0   | 1  | 0   | 0   | 0  | 3  | 0  | 0   |
| Arthur Maulet                   | 16    | 14   | 2    | 0   | 1.0   | 3.0   | 1  | 1   | 20  | 2  | 0  | 0  | 0   |
| John Franklin-Myers             | 15    | 6    | 9    | 3   | 2.0   | 16.0  | 11 | 0   | 0   | 1  | 0  | 1  | 0   |
| Bryce Huff                      | 14    | 11   | 3    | 3   | 1.0   | 1.0   | 2  | 0   | 0   | 1  | 0  | 0  | 0   |
| Steve McLendon NWT              | 14    | 8    | 6    | 0   | 0.0   | 0.0   | 0  | 0   | 0   | 0  | 0  | 0  | 0   |
| Frankie Luvu                    | 12    | 8    | 4    | 2   | 0.0   | 0.0   | 2  | 0   | 0   | 0  | 0  | 0  | 0   |
| Kyle Phillips <sup>IR</sup>     | 11    | 7    | 4    | 3   | 0.0   | 0.0   | 1  | 0   | 0   | 0  | 0  | 0  | 0   |
| Nathan Shepherd                 | 10    | 3    | 7    | 2   | 1.5   | 10.5  | 5  | 0   | 0   | 0  | 0  | 0  | 0   |
| Matthias Farley                 | 9     | 4    | 5    | 0   | 0.0   | 0.0   | 1  | 0   | 0   | 0  | 0  | 0  | 0   |
| Nate Hairston NWT               | 5     | 4    | 1    | 1   | 0.0   | 0.0   | 0  | 0   | 0   | 0  | 0  | 0  | 0   |
| Jabari Zuniga                   | 4     | 2    | 2    | 0   | 0.0   | 0.0   | 0  | 0   | 0   | 0  | 0  | 0  | 0   |
| Alec Ogletree NWT               | 3     | 3    | 0    | 3   | 0.0   | 0.0   | 0  | 0   | 0   | 0  | 0  | 0  | 0   |
| Tanzel Smart                    | 2     | 1    | 1    | 0   | 0.0   | 0.0   | 0  | 0   | 0   | 0  | 0  | 0  | 0   |
| Quincy Wilson NWT               | 1     | 1    | 0    | 1   | 0.0   | 0.0   | 0  | 0   | 0   | 0  | 0  | 0  | 0   |
| Jordan Willis <sup>NWT</sup>    | 0     | 0    | 0    | 0   | 0.0   | 0.0   | 0  | 0   | 0   | 0  | 0  | 1  | 0   |
|                                 | 893   | 583  | 310  | 63  | 24.0  | 132.0 | 70 | 10  | 134 | 53 | 13 | 7  | 15  |

### SPECIAL TEAMS TACKLES

Totals

**Tackles** 

0

0

1

1

44

**Assists** 

1

1

0

0

0

22

### Matthias Farley Blake Cashman IR 2 6 4 Arthur Maulet 4 2 6 Bryce Hager 5 3 2 Thomas Hennessy 5 3 2 Daniel Brown 4 3 1 2 Ryan Griffin 4 Frankie Luvu 4 1 Braden Mann 4 4 0 3 3 Harvey Langi **Vyncint Smith** 3 1 Josh Adams 2 2 2 Tarell Basham 1 1 Neville Hewitt 2 1 1 1 Ashtyn Davis 0 1 Pierre Desir NWT 1 0 Javelin Guidry 1 U 1 Nate Hairston NWT 0 1 1

1

1

1

1

1

66

### ADDITIONAL STATS

Touchdowns: 1 INT (P. Desir vs. DEN, 10.1) Safety: F. Luvu at LAC, 11.22

### SPECIAL TEAMS STATS

Touchdowns: N

Blocked Punt: H. Anderson (at LAC, 11/22)

J. Hassell (at LAR, 12.20)

Blocked Field Goal: 0 Blocked FG Return: 0 Blocked Extra Point: 0 0 Forced Fumbles: 0

Fumble Recoveries:

Key: TFL = Tackles for Loss, QH = Quarterback Hits, INT = Interception, FF = Forced Fumbles, FR = Fumble Recovery, PD = Pass Defensed

Reserve/Injured | NWT Not With Team

Bryce Huff

Lamar Jackson

Bennett Jackson IR

Greg Van Roten IR

Bradley McDougald IR

**Player** 

# PLAYER PARTICIPATION



|          |          |   | 1           | 2           | 3           | 4           | 5            | 6          | 7            | 8          | 9           | 11           | 12         | 13          | 14         | 15<br>1      | 16       | 17  | Н        | OME      | ROA    | D       |
|----------|----------|---|-------------|-------------|-------------|-------------|--------------|------------|--------------|------------|-------------|--------------|------------|-------------|------------|--------------|----------|-----|----------|----------|--------|---------|
| No.      | Pos.     | Name                                    | 9/13        | 9/20        | 9/27        | 10/1        | 10/11        | 7 20.200   | الرية إلى    | 11/1       | 11/9        | 11/22        | 11/29      | 12/6        | 12/13      |              | * 4 N BH | 1/3 | GP       | GS       | DNP    | IA      |
| 36<br>96 | RB<br>DL | Adams, Josh<br>Anderson, Henry          | X           | X<br>DL     | PS<br>X     | PS<br>DL    | PS<br>X      | PS<br>X    | PS<br>X      | PS<br>DL   | PS<br>DL    | PS<br>X      | X          | X           | X<br>DL    | X<br>DL      |          |     | 6<br>14  | 0 6      | 0      | 0       |
| 68       | OL       | Andrews, Josh                           | Χ           | Χ           | X           | X           | Χ            | X          | LG           | X          | Χ           | X            | Χ          | Χ           | RG         | RG           |          |     | 14       | 3        | 0      | 0       |
| 31<br>29 | CB<br>RB | Austin, Bless<br>Ballage, Kalen         | CB<br>NWT   | CB<br>X     | CB<br>X     | CB<br>X     | IA<br>NWT    | X<br>NWT   | CB<br>NWT    | CB<br>NWT  | CB<br>NWT   | IR<br>NWT    | IR<br>NWT  | IR<br>NWT   | CB<br>NWT  | CB<br>NWT    |          |     | 10<br>3  | 9<br>0   | 0      | 1<br>0  |
| 27<br>93 | CB<br>LB | Ballentine, Corey<br>Basham, Tarell     | NWT<br>OLB  | NWT<br>X    | NWT<br>OLB  | NWT<br>OLB  | NWT<br>X     | NWT<br>X   | NWT<br>X     | NWT<br>X   | NWT<br>OLB  | DNP<br>X     | X<br>OLB   | X<br>OLB    | X<br>OLB   | X            |          |     | 4<br>14  | 0        | 1<br>0 | 0       |
| 77       | Т        | Becton, Mekhi                           | LT          | LT          | LT          | X           | IA           | IA         | LT           | LT         | LT          | LT           | LT         | LT          | LT         | LT           |          |     | 12       | 11       | Ō      | 2       |
| 26<br>10 | RB<br>WR | Bell, Le'Veon<br>Berrios, Braxton       | RB<br>X     | IR<br>X     | IR<br>WR    | IR<br>X     | RB<br>X      | NWT<br>X   | NWT<br>WR    | NWT<br>X   | NWT<br>X    | NWT<br>X     | NWT<br>X   | NWT<br>X    | NWT<br>X   | NWT<br>X     |          |     | 2<br>14  | 2        | 0<br>0 | 0<br>0  |
| 87<br>35 | TE<br>CB | Brown, Daniel<br>Brown, Kyron           | X<br>PUP    | X<br>PUP    | X<br>PUP    | X<br>PUP    | X<br>PUP     | X<br>PUP   | X<br>PUP     | X<br>PUP   | X<br>PUP    | X<br>PUP     | X<br>PUP   | TE<br>PUP   | X<br>PUP   | X<br>PUP     |          |     | 14<br>0  | 1<br>0   | 0      | 0       |
| 86<br>26 | WR<br>CB | Cager, Lawrence<br>Campbell, Elijah     | PS<br>NWT   | PS<br>NWT   | WR<br>NWT   | X<br>NWT    | PS/IR<br>NWT |            | PS/IR<br>NWT | PS<br>NWT  | PS<br>PS    | PS<br>PS     | PS<br>PS   | PS<br>X     | DNP<br>IA  | IA<br>IA     |          |     | 2        | 1        | 1      | 1 2     |
| 53       | LB       | Cashman, Blake                          | ILB         | IR          | IR          | IR          | IR           | X          | Χ            | IA         | IA          | IA           | Χ          | IR          | IR         | IR           |          |     | 4        | 1        | Ō      | 3       |
| 6<br>37  | K/P<br>S | Castillo, Sergio<br>Christian, Marqui   | NWT<br>NWT  | NWT<br>NWT  | NWT<br>X    | NWT<br>IA   | NWT<br>IA    | PS<br>NWT  | K<br>NWT     | K<br>NWT   | K<br>NWT    | IA<br>NWT    | K<br>NWT   | K<br>NWT    | K<br>NWT   | PS<br>NWT    |          |     | 6<br>1   | 0<br>0   | 0<br>0 | 1<br>2  |
| 72<br>70 | OL<br>DL | Clark, Cameron<br>Coley, Trevon         | IR<br>NWT   | IR<br>NWT   | IR<br>NWT   | IR<br>NWT   | IR<br>NWT    | IR<br>NWT  | IA<br>NWT    | IA<br>NWT  | IA<br>NWT   | IA<br>NWT    | DNP<br>NWT | IA<br>NWT   | IA<br>NWT  | IA<br>R/EXP  | Г        |     | 0        | 0        | 1<br>0 | 7<br>0  |
| 82<br>14 | WR<br>QB | Crowder, Jamison<br>Darnold, Sam        | WR<br>QB    | IA<br>QB    | IA<br>QB    | WR<br>QB    | WR           | WR         | IA<br>QB     | IA<br>QB   | X           | WR<br>IA     | X<br>QB    | X<br>QB     | X<br>QB    | WR<br>QB     |          |     | 10<br>10 | 6<br>10  | 0      | 4       |
| 32       | S        | Davis, Ashtyn                           | X           | S           | IA          | IA          | IA<br>X      | IA<br>X    | X            | S          | S           | S            | S          | S           | IR         | IR           |          |     | 10       | 6        | 0      | 2       |
| 88<br>56 | TE<br>LB | Davis, Connor<br>Dawkins, Noah          | NWT<br>NWT  | NWT<br>NWT  | NWT<br>PS   | NWT<br>PS   | NWT<br>PS    | NWT<br>PS  | NWT<br>PS    | NWT<br>PS  | NWT<br>PS   | PS<br>PS     | PS<br>PS   | PS<br>X     | PS<br>X    | PS<br>X      |          |     | 0<br>3   | 0        | 0      | 0       |
| 35<br>75 | CB<br>T  | Desir, Pierre<br>Edoga, Chuma           | CB<br>DNP   | X<br>DNP    | CB<br>RT    | CB<br>LT    | CB<br>RT     | CB<br>RT   | CB<br>X      | CB<br>DNP  | CB<br>X     | NWT<br>X     | NWT<br>IA  | NWT<br>DNP  | NWT<br>X   | NWT<br>X     |          |     | 9<br>8   | 8        | 0<br>4 | 0<br>1  |
| 67       | OL       | Elflein, Pat                            | NWT         | NWT         | NWT         | NWT         | NWT          | NWT        | NWT          | NWT        | NWT         | R/EXP1       | Γ LG       | LG          | LG         | LG           |          |     | 4        | 4        | Ö      | Ó       |
| 3<br>76  | QB<br>T  | Fales, David<br>Fant, George            | PS<br>RT    | PS<br>RT    | PS<br>IA    | PS<br>RT    | PS<br>LT     | PS<br>LT   | PS<br>RT     | NWT<br>RT  | NWT<br>RT   | NWT<br>RT    | NWT<br>IA  | NWT<br>RT   | NWT<br>RT  | NWT<br>RT    |          |     | 0<br>12  | 12       | 0<br>0 | 0<br>2  |
| 41<br>94 | S<br>DL  | Farley, Matthias<br>Fatukasi, Folorunso | X           | X           | X           | X           | X            | X          | X<br>DL      | X          | X<br>DL     | X<br>DL      | X<br>DL    | X<br>DL     | S<br>DL    | X<br>R/COVII | D        |     | 14<br>13 | 1<br>6   | 0      | 0       |
| 9<br>54  | K<br>LB  | Ficken, Sam<br>Finch, Sharif            | K<br>NWT    | K<br>NWT    | K<br>NWT    | K<br>NWT    | K<br>NWT     | K<br>NWT   | IA<br>NWT    | IA<br>NWT  | IA<br>PS    | K<br>PS      | IR<br>PS   | IR<br>PS    | IR<br>PS   | K            |          |     | 8        | 0        | 0      | 4<br>0  |
| 5        | QB       | Flacco, Joe                             | IA          | IA          | IA          | Χ           | QB           | QB         | DNP          | DNP        | QB          | QB           | DNP        | DNP         | DNP        | DNP          |          |     | 5        | 4        | 6      | 3       |
| 91<br>21 | DL<br>RB | Franklin-Myers, John<br>Gore, Frank     | IA<br>RB    | X<br>RB     | X<br>RB     | X<br>RB     | X            | X<br>RB    | X<br>RB      | DL<br>RB   | X<br>RB     | DL<br>RB     | X<br>RB    | X<br>RB     | X<br>RB    | X<br>RB      |          |     | 13<br>14 | 3<br>13  | 0<br>0 | 1<br>0  |
| 84<br>35 | TE<br>RB | Griffin, Ryan<br>Guerriero, Pete        | X<br>NWT    | X<br>NWT    | X<br>NWT    | X<br>NWT    | TE<br>NWT    | X<br>NWT   | X<br>NWT     | X<br>NWT   | TE<br>NWT   | TE<br>NWT    | TE<br>NWT  | TE<br>PS    | TE<br>PS   | X<br>PS      |          |     | 14<br>0  | 6<br>0   | 0      | 0       |
| 40       | CB       | Guidry, Javelin                         | PS          | PS          | PS          | Χ           | X            | Χ          | DNP          | X          | X           | Χ            | Χ          | Χ           | CB         | CB           |          |     | 10<br>8  | 2        | 1      | 0       |
| 58<br>25 | LB<br>CB | Hager, Bryce<br>Hairston, Nate          | NWT<br>X    | NWT<br>IA   | PS<br>X     | PS<br>NWT   | PS<br>NWT    | PS<br>NWT  | X<br>NWT     | X<br>NWT   | X<br>NWT    | X<br>NWT     | X<br>NWT   | X<br>NWT    | X<br>NWT   | X<br>NWT     |          |     | 2        | Ō        | 0<br>0 | 0<br>1  |
| 37<br>54 | CB<br>S  | Hall, Bryce<br>Hampton, Saguan          | NFI<br>NWT  | NFI<br>NWT  | NFI<br>NWT  | NFI<br>NWT  | NFI<br>NWT   | NFI<br>NWT | NFI<br>NWT   | NFI<br>NWT | X<br>PS     | CB<br>PS     | CB<br>PS   | CB<br>PS    | CB<br>X    | CB<br>IR     |          |     | 6<br>1   | 5<br>0   | 0      | 0       |
| 78<br>49 | OL<br>S  | Hance, Blake<br>Hassell, J.T.           | NWT<br>NWT  | NWT<br>NWT  | PS<br>NWT   | PS<br>NWT   | PS<br>NWT    | PS<br>NWT  | PS<br>NWT    | PS<br>NWT  | PS<br>NWT   | PS<br>NWT    | PS<br>NWT  | PS<br>NWT   | PS<br>IA   | PS<br>X      |          |     | 0        | 0        | 0      | 0       |
| 42       | LS       | Hennessy, Thomas                        | LS          | LS          | LS          | LS          | LS           | LS         | LS           | LS         | LS          | LS           | LS         | LS          | LS         | LS           |          |     | 14       | Ō        | Ō      | Ó       |
| 89<br>46 | TE<br>LB | Herndon, Chris<br>Hewitt, Neville       | TE<br>ILB   | TE<br>ILB   | TE<br>ILB   | TE<br>ILB   | X<br>ILB     | TE<br>ILB  | TE<br>ILB    | TE<br>ILB  | TE<br>ILB   | X<br>ILB     | TE<br>ILB  | TE<br>ILB   | X<br>ILB   | TE<br>ILB    |          |     | 14<br>14 | 11<br>14 | 0<br>0 | 0<br>0  |
| 15<br>47 | WR<br>DL | Hogan, Chris<br>Huff, Bryce             | X<br>IA     | WR<br>IA    | WR<br>X     | WR<br>X     | WR<br>X      | IR<br>X    | IR<br>X      | IR<br>X    | IR<br>X     | IR<br>X      | IR<br>X    | NWT<br>X    | NWT<br>X   | NWT<br>X     |          |     | 5<br>12  | 4<br>0   | 0      | 0<br>2  |
| 38<br>39 | CB<br>S  | Jackson, Lamar<br>Jackson, Bennett      | PS<br>PS    | PS<br>PS    | PS<br>PS    | X<br>PS     | CB<br>PS     | CB<br>PS   | X<br>PS      | X<br>PS    | X           | CB<br>X      | CB<br>X    | CB<br>X     | X<br>IR    | X<br>IR      |          |     | 11<br>4  | 5<br>0   | 0      | 0       |
| 48       | LB       | Jenkins, Jordan                         | OLB         | OLB         | OLB         | OLB         | OLB          | OLB        | OLB          | OLB        | OLB         | OLB          | OLB        | OLB         | IA         | IR           |          |     | 12       | 12       | Ö      | 1       |
| 25<br>45 | RB<br>TE | Johnson, Ty<br>Kaufusi, Bronson         | NWT<br>PS   | NWT<br>PS   | NWT<br>PS   | NWT<br>PS   | IA<br>PS     | X<br>PS    | X<br>PS      | X<br>PS    | X<br>PS     | X<br>PS      | X<br>PS    | X<br>PS     | X<br>PS    | X<br>PS      |          |     | 9<br>0   | 0<br>0   | 0<br>0 | 1<br>0  |
| 65<br>44 | OL<br>LB | Kaufusi, Corbin<br>Langi, Harvey        | PS<br>X     | PS<br>X     | PS<br>X     | PS<br>X     | PS<br>X      | PS<br>X    | PS<br>X      | PS<br>X    | PS<br>ILB   | PS<br>ILB    | PS<br>ILB  | PS<br>ILB   | PS<br>ILB  | PS<br>ILB    |          |     | 0<br>14  | 0<br>6   | 0      | 0       |
| 71<br>33 | OL<br>CB | Lewis, Alex<br>Lewis, Zane              | LG<br>PS    | LG<br>PS    | LG<br>PS    | LG<br>PS    | LG<br>PS     | LG<br>PS   | IA<br>PS     | LG<br>PS   | LG<br>PS    | LG<br>PS     | IA<br>PS   | R/NFI<br>PS |            | R/NFI<br>PS  |          |     | 9        | 9        | 0      | 2       |
| 50       | LB       | Luvu, Frankie                           | X           | Χ           | Χ           | X           | X            | X          | IR           | IR         | IR          | OLB          | X          | Χ           | Χ          | OLB          |          |     | 11       | 2        | Ō      | 0       |
| 83<br>7  | WR<br>P  | Malone, Josh<br>Mann, Braden            | X<br>P      | X<br>P      | X<br>P      | X<br>P      | NWT<br>P     | PS<br>P    | PS<br>P      | PS<br>P    | PS<br>P     | PS<br>P      | PS<br>P    | PS<br>P     | PS<br>P    | PS<br>P      |          |     | 4<br>14  | 0<br>0   | 0<br>0 | 0       |
| 23<br>20 | CB<br>S  | Maulet, Arthur<br>Mave. Marcus          | X<br>S      | X<br>S      | IR<br>S     | IR<br>S     | IR<br>S      | IR<br>S    | IR<br>S      | X<br>S     | X<br>S      | X<br>S       | CB<br>S    | CB<br>S     | X<br>S     | S<br>S       |          |     | 9<br>14  | 3<br>14  | 0      | 0       |
| 69<br>30 | OL<br>S  | McDermott, Conor<br>McDougald, Bradley  | X           | X           | X           | X           | X            | X          | X            | X<br>IR    | DNP<br>IR   | X<br>IR      | RT<br>IR   | X<br>IR     | X<br>IR    | X<br>IR      |          |     | 13<br>7  | 1        | 1      | 0       |
| 60       | OL       | McGovern, Connor                        | С           | С           | С           | C           | С            | С          | С            | С          | C           | С            | С          | С           | С          | С            | -        |     | 14       | 14       | 0      | 0       |
| 3<br>99  | K<br>DL  | McLaughlin, Chase<br>McLendon, Steve    | NWT<br>DL   | NWT<br>DL   | NWT<br>DL   | NWT<br>DL   | NWT<br>DL    | NWT<br>DL  | NWT<br>NWT   | NWT<br>NWT | NWT<br>NWT  | NWT<br>NWT   | NWT<br>NWT | NWT<br>NWT  | NWT        | R/EXPT       | l        |     | 0<br>6   | 0<br>6   | 0<br>0 | 0<br>0  |
| 11<br>18 | WR<br>WR | Mims, Denzel<br>Moncrief, Donte         | IA<br>PS/IR | IR<br>PS/IR | IR<br>PS/IR | IR<br>PS/IR | IR<br>PS     | IR<br>NWT  | WR<br>NWT    | WR<br>NWT  | WR<br>NWT   | WR<br>NWT    | WR<br>NWT  | X<br>NWT    | R/EXPT     | T WR<br>NWT  |          |     | 7<br>0   | 6<br>0   | 0      | 1<br>0  |
| 81<br>4  | WR<br>QB | Montgomery, D.J.<br>Morgan, James       | PS<br>IA    | PS<br>IA    | PS<br>IA    | PS<br>IA    | PS<br>IA     | PS<br>IA   | PS<br>IA     | PS<br>IA   | PS/IR<br>IA |              | PS<br>IA   | PS<br>IA    | PS<br>IA   | PS<br>IA     |          |     | 0        | 0        | 0      | 0<br>14 |
| 61       | OL       | Murray, Jimmy                           | PS          | PS          | DNP         | PS          | DNP          | DNP        | DNP          | IA         | PS          | PS           | DNP        | IA          | DNP        | DNP          |          |     | 0        | Ō        | 7      | 2       |
| 52<br>51 | LB<br>LB | Ogletree, Alec<br>Onwuasor, Patrick     | PS<br>IR    | ILB<br>IR   | DNP<br>IR   | X<br>IR     | NWT<br>IR    | NWT<br>IR  | NWT<br>IR    | NWT<br>IR  | NWT<br>IR   | NWT<br>X     | NWT<br>IR  | NWT<br>IR   | NWT<br>IR  | NWT<br>IR    |          |     | 2<br>1   | 1<br>0   | 1<br>0 | 0       |
| 22<br>19 | RB<br>WR | Perine, La'Mical<br>Perriman, Breshad   | IA<br>WR    | X<br>WR     | X           | X           | X            | X<br>WR    | X<br>WR      | X          | X<br>WR     | X<br>X<br>WR | IR<br>WR   | IR<br>WR    | IR<br>WR   | IR<br>WR     |          |     | 9<br>10  | 0<br>10  | 0      | 1       |
| 98       | DL       | Phillips, Kyle                          | Χ           | Χ           | Χ           | Χ           | DL           | DL         | DL           | IR         | IR          | IR           | IR         | IR          | IR         | IR           |          |     | 7        | 3        | Ō      | 0       |
| 34<br>18 | CB<br>WR | Poole, Brian<br>Scott, Jaleel           | CB<br>PS    | X<br>PS     | CB<br>PS    | X<br>PS     | CB<br>PS     | CB<br>PS   | CB<br>PS     | CB<br>DNP  | CB<br>PS    | IR<br>PS     | IR<br>PS   | IR<br>PS    | IR<br>WR   | IR<br>PS     |          |     | 8        | 6<br>1   | 0      | 0       |
| 55<br>97 | LB<br>DL | Sheldon, Brady<br>Shepherd, Nathan      | NWT<br>X    | NWT<br>X    | NWT<br>X    | NWT<br>IA   | NWT<br>X     | NWT<br>IA  | NWT<br>X     | NWT<br>X   | NWT<br>X    | NWT<br>X     | NWT<br>X   | NWT<br>X    | PS<br>X    | PS<br>DL     |          |     | 0<br>12  | 0<br>1   | 0      | 0<br>2  |
| 79<br>16 | DL<br>WR | Smart, Tanzel<br>Smith, Jeff            | NWT<br>IR   | NWT<br>IR   | NWT<br>IR   | NWT<br>WR   | NWT<br>WR    | PS<br>WR   | PS<br>X      | PS<br>WR   | X           | PS<br>X      | PS<br>X    | PS<br>DNP   | PS<br>X    | X            |          |     | 2        | 0<br>5   | 0      | 0       |
| 17       | WR       | Smith, Vyncint                          | IR          | IR          | IR          | IR          | IR           | X          | Χ            | X          | IA          | Χ            | Χ          | IA          | IA         | IA           |          |     | 4        | 0        | Ö      | 4       |
| 43<br>62 | TE<br>G  | Travis, Ross<br>Van Roten, Greg         | PS<br>RG    | PS<br>RG    | PS<br>RG    | PS<br>RG    | PS<br>RG     | PS<br>RG   | PS<br>RG     | PS<br>RG   | X<br>RG     | R/PS<br>RG   | IA<br>RG   | IA<br>RG    | IA<br>IR   | IA<br>IR     |          |     | 1<br>12  | 0<br>12  | 0<br>0 | 4<br>0  |
| 85<br>8  | TE<br>QB | Wesco, Trevon<br>White. Mike            | X<br>DNP    | TE<br>DNP   | X           | X<br>NWT    | X            | X<br>DNP   | X<br>PS      | TE<br>PS   | IR<br>DNP   | IR<br>DNP    | IR<br>PS   | IR<br>PS    | TE<br>PS   | X<br>PS      |          |     | 10<br>0  | 3        | 0<br>7 | 0       |
| 95       | DL       | Williams, Quinnen                       | DL          | DL          | DL          | DL          | DL           | DL         | DL           | DL         | IA          | DL           | DL         | DL          | DL         | DL           |          |     | 13       | 13       | Ô      | 1       |
| 54<br>55 | LB<br>LB | Williamson, Avery<br>Willis, Jordan     | IA<br>X     | IA          | ILB<br>X    | ILB<br>IA   | ILB<br>DNP   | ILB<br>IA  | ILB<br>IA    | ILB<br>NWT | NWT<br>NWT  | NWT<br>NWT   | NWT<br>NWT | NWT<br>NWT  | NWT<br>NWT | NWT<br>NWT   |          |     | 7        | 6        | 0      | 1       |
| 27<br>92 | CB<br>DL | Wilson, Quincy<br>Zuniga, Jabari        | X<br>IR     | CB<br>IR    | IA<br>IR    | IA<br>IR    | X<br>IR      | IA<br>IR   | IA<br>IR     | DNP<br>X   | NWT<br>X    | NWT<br>X     | NWT<br>X   | NWT<br>X    | NWT<br>X   | NWT<br>X     |          |     | 3<br>7   | 1<br>0   | 1<br>0 | 4<br>0  |
|          | =        | J                                       |             |             | •           |             |              | •          |              |            |             | •            |            |             |            |              |          |     |          |          |        |         |



# **GAME-BY-GAME STARTERS**

|     | vs. CLV | at LAR   | at SEA        | vs. LV    | vs. MIA         | at LAC    | vs. NE                 | at KC         | vs. BUF   | at MIA    | vs. ARZ   | vs. DEN   | at IND    | vs. SF        | at BUF    | Opp.     |   |
|-----|---------|----------|---------------|-----------|-----------------|-----------|------------------------|---------------|-----------|-----------|-----------|-----------|-----------|---------------|-----------|----------|---|
| 1/2 | 12/27   | 12/20    | 12/13         | 12/6      | 11/29           | 11/22     | 11/9                   |               |           |           |           | 10/1      | 9/27      | 9/20          | 9/13      | Date     |   |
|     |         | Darnold  | Darnold       | Darnold   | Darnold         | Flacco    | Flacco                 | Darnold       | Darnold   | Flacco    | Flacco    | Darnold   | Darnold   | Darnold       | Darnold   | QB       |   |
|     |         | Gore     | Gore          | Gore      | Gore            | Gore      | Gore                   | Gore          | Gore      | Gore      | Bell      | Gore      | Gore      | Gore          | Bell      | RB       | ( |
|     |         | Herndon  | Griffin       | Herndon   | Herndon         | Griffin   | Herndon                | Herndon       | Herndon   | Herndon   | Griffin   | Herndon   | Herndon   | Herndon       | Herndon   | ΤE       |   |
|     |         | Perriman | Perriman      | Perriman  | Perriman        | Perriman  | Perriman               | J. Smith      | Perriman  | Perriman  | J. Smith  | J. Smith  | Cager     | Perriman      | Perriman  | ₩R       |   |
|     |         | Crowder  | Scott         | Brown ™   | Mims            | Crowder   | Mims                   | Mims          | Berrios   | Crowder   | Crowder   | Crowder   | Berrios   | Hogan         | Crowder   | ₩R       |   |
|     |         | Mims     | Wesco $^{TE}$ | Griffin ™ | Griffin $^{TE}$ | Mims      | Griffin $^{\text{TE}}$ | Wesco $^{TE}$ | Mims      | J. Smith  | Hogan     | Hogan     | Hogan     | Wesco $^{TE}$ | Gore RB   | ₩R       |   |
|     |         | Becton   | Becton        | Becton    | Becton          | Becton    | Becton                 | Becton        | Becton    | Fant      | Fant      | Edoga     | Becton    | Becton        | Becton    | 5        |   |
|     |         | Elflein  | Elflein       | Elflein   | Elflein         | Lewis     | Lewis                  | Lewis         | Andrews   | Lewis     | Lewis     | Lewis     | Lewis     | Lewis         | Lewis     | <b>6</b> |   |
|     |         | McGovern | McGovern      | McGovern  | McGovern        | McGovern  | McGovern               | McGovern      | McGovern  | McGovern  | McGovern  | McGovern  | McGovern  | McGovern      | McGovern  | C        |   |
|     |         | Andrews  | Andrews       | Van Roten | Van Roten       | Van Roten | Van Roten              | Van Roten     | Van Roten | Van Roten | Van Roten | Van Roten | Van Roten | Van Roten     | Van Roten | RG       |   |
|     |         | Fant     | Fant          | Fant      | McDermott       | Fant      | Fant                   | Fant          | Fant      | Edoga     | Edoga     | Fant      | Edoga     | Fant          | Fant      | RT       |   |

| Opp.    | Date  | 믿              | 맡                   | ᄆ                    | 0LB                  | EB     | ILB        | 0LB                 | СВ     | СВ         | S         | S    |
|---------|-------|----------------|---------------------|----------------------|----------------------|--------|------------|---------------------|--------|------------|-----------|------|
| at BUF  | 9/13  | McLendon       | Williams            | Poole <sup>CB</sup>  | Jenkins              | Hewitt | Cashman    | Basham              | Desir  | Austin     | McDougald | Maye |
| vs. SF  | 9/20  | McLendon       | Williams            | Anderson             | Jenkins              | Hewitt | Ogletree   | Davis <sup>s</sup>  | Wilson | Austin     | McDougald | Maye |
| at IND  | 9/27  | McLendon       | Williams            | Poole <sup>CB</sup>  | Jenkins              | Hewitt | Williamson | Basham              | Desir  | Austin     | McDougald | Maye |
| vs. DEN | 10/1  | McLendon       | Williams            | Anderson             | Jenkins              | Hewitt | Williamson | Basham              | Desir  | Austin     | McDougald | Maye |
| vs. ARZ | 10/11 | McLendon       | Williams            | Phillips             | Jenkins              | Hewitt | Williamson | Poole <sup>CB</sup> | Desir  | L. Jackson | McDougald | Maye |
| at MIA  | 10/18 |                | Williams            | Phillips             | Jenkins              | Hewitt | Williamson | Poole <sup>CB</sup> | Desir  | L. Jackson | McDougald | Maye |
| vs. BUF | 10/25 | Fatukasi       | Williams            | Phillips             | Jenkins              | Hewitt | Williamson | Poole <sup>CB</sup> | Desir  | Austin     | McDougald | Maye |
| at KC   | 11/1  | Franklin-Myers | Williams            | Anderson             | Jenkins              | Hewitt | Williamson | Poole <sup>CB</sup> | Desir  | Austin     | Davis     | Maye |
| vs. NE  | 11/9  | Fatukasi       | Poole <sup>CB</sup> | Anderson             | Jenkins              | Hewitt | Langi      | Basham              | Desir  | Austin     | Davis     | Maye |
| at LAC  | 11/22 | Fatukasi       | Williams            | Franklin-Myers       | Jenkins              | Hewitt | Langi      | Luvu                | Hall   | L. Jackson | Davis     | Maye |
| vs. MIA | 11/29 | Fatukasi       | Williams            | Maulet <sup>CB</sup> | Jenkins              | Hewitt | Langi      | Basham              | Hall   | L. Jackson | Davis     | Maye |
| vs. LV  | 12/6  | Fatukasi       | Williams            | Maulet <sup>CB</sup> | Jenkins              | Hewitt | Langi      | Basham              | Hall   | L. Jackson | Davis     | Maye |
| at SEA  | 12/13 | Fatukasi       | Williams            | Anderson             | Guidry <sup>CB</sup> | Hewitt | Langi      | Basham              | Hall   | Austin     | Farley    | Maye |
| at LAR  | 12/20 | Shepherd       | Williams            | Anderson             | Guidry <sup>CB</sup> | Hewitt | Langi      | Luvu                | Hall   | Austin     | Maulet    | Maye |
| vs. CLV | 12/27 |                |                     |                      |                      |        |            |                     |        |            |           |      |
| at NE   | 1/3   |                |                     |                      |                      |        |            |                     |        |            |           |      |

# **SEASON SUPERLATIVES**



## SINGLE GAME TEAM HIGH & LOWS

|   | NEW YORK JET |
|---|--------------|
| - |              |

HIGH

### **OPPONENTS**

LOW

| <b>YARDS</b> | /FIRST | <b>DOWNS</b> |
|--------------|--------|--------------|
|--------------|--------|--------------|

| Total Net Yards        | 376 v  | rs. LV (11/22) | 185  | at SEA (12/13)    | 496 2   | (, last at KC (11/1) | 302  | at MIA (10/18)          |
|------------------------|--------|----------------|------|-------------------|---------|----------------------|------|-------------------------|
| Total Plays            | 74 vs  | s. DEN (10/1)  | 44   | vs. NE (11/9)     | 81      | at BUF (9/13)        | 56   | at IND (9/27)           |
| First Downs            |        | s. LV (11/22)  | 10   | vs. MIA (11/29)   | 31      | at BUF (9/13)        | 16   | at LAR (12/20)          |
|                        | 24 v   | J. LV (11/22)  | 10   | V3. IVIIA (11/27) | 31      | at BOT (7/10)        | 10   | at LAIT (12/20)         |
| RUSHING                |        |                |      |                   |         |                      |      |                         |
|                        | HIGH   |                | LOW  |                   | HIGH    |                      | LOW  |                         |
| Rushing Yards          | 206 v  | s. LV (11/22)  | 52   | at BUF (9/13)     | 182     | vs. SF (9/20)        | 29   | at LAC (11/22)          |
| Rushing Attempts       | 34 v   | s. LV (11/22)  | 15   | at BUF (9/13)     | 41      | vs. NE (11/9)        | 19   | at LAR (12/20)          |
| Rushing Average        | 6.06 v | s. LV (11/22)  | 3.00 | at LAR (12/20)    | 6.28    | vs. SF (9/20)        | 1.12 | at LAC (11/22)          |
| 3 3                    |        | 0. 2. (, 22,   | 0.00 | 31 27 (12,20)     | 0.20    | 10.0. (//20/         |      | u ( 1, 10 ( 1, 1, 12)   |
| PASSING                |        |                |      |                   |         |                      |      |                         |
|                        | HIGH   |                | LOW  |                   | HIGH    |                      | LOW  |                         |
| Net Passing Yards      | 257    | vs. NE (11/9)  | 91   | vs. BUF (10/25)   | 446     | at KC (11/1)         | 177  | vs. SF (9/20)           |
| Pass Attempts          | 44 vs  | s. DEN (10/1)  | 23   | vs. BUF (10/25)   | 49      | at LAC (11/22)       | 25   | at IND (9/27)           |
| Pass Completions       | 25 vs  | s. DEN (10/1)  | 12   | vs. BUF (10/25)   | 37      | at LAC (11/22)       | 19   | 2X, last vs. DEN (10/1) |
| Yards/Attempt          | 10.5   | vs. NE (11/9)  | 4.2  | at MIA (10/18)    | 10.3    | vs. ARZ (10/11)      | 6.1  | at LAR (12/20)          |
| Interceptions Thrown   | 3      | at IND (9/27)  | 0    | many times        | 3       | vs. DEN (10/1)       | 0    | many times              |
| Sacks Allowed          |        | BUF (10/25)    | 1    | many times        | 4       | vs. MIA (11/29)      | 0    | many times              |
|                        | •      | 1001 (10/20)   |      | many ames         | 7       | V3. 111A (11/27)     | O    | many mics               |
| <b>FUMBLES • PENAL</b> | TIES   |                |      |                   |         |                      |      |                         |
|                        | HIGH   |                | LOW  |                   | HIGH    |                      | LOW  |                         |
| Fumbles Lost           | 2      | s IV (11/22)   | Λ    | many times        | 2 2X la | astvs MIA (11/29)    | Λ    | many times              |

HIGH

LOW

|               | HIGH |                | LUW |              | HIGH                       | LUV | V                      |
|---------------|------|----------------|-----|--------------|----------------------------|-----|------------------------|
| Fumbles Lost  | 2    | vs. LV (11/22) | 0   | many times   | 2 2X, last vs. MIA (11/29) | 0   | many times             |
| Penalties     | 11   | vs. DEN (10/1) | 3   | at KC (11/1) | 11 vs. BUF (10/25)         | 3 2 | 2X, last vs. LV (12/6) |
| Penalty Yards | 118  | vs. DEN (10/1) | 25  | at KC (11/1) | 106 vs. BUF (10/25)        | 20  | vs. MIA (11/29)        |

### **POINTS • TIME OF POSSESSION**

|                    | HIGH                       | LOW                        | HIGH                      | LOW                  |
|--------------------|----------------------------|----------------------------|---------------------------|----------------------|
| Points             | 28 3X, last vs. LV (11/22) | 0 at MIA (10/18)           | 40 at SEA (12/13)         | 18 vs. BUF (10/25)   |
| Touchdowns         | 4 3X, last, vs. LV (11/22) | 0 4X, last vs. SEA (12/13) | 5 2X, last at SEA (12/13) | 0 vs. BUF (10/25)    |
| Time of Possession | 34:15 at LAR (12/20)       | 18:43 at BUF (9/13)        | 41:17 at BUF (9/13)       | 25:45 at LAR (12/20) |

## SINGLE GAME INDIVIDUAL BESTS

### **NEW YORK JETS**

### **OPPONENTS**

### **RUSHING** Yards Rushing

Rushing Attempts

| Longest Run           | 46Sam Darnold vs. DEN (10/1)              | 80 Raheem Mostert, vs. SF (9/20)  |
|-----------------------|---|-----------------------------------|
| Longest TD Run        | 46Sam Darnold vs. DEN (10/1)              | 80 Raheem Mostert, vs. SF (9/20)  |
| PASSING               |   |                                   |
| Yards Passing (gross) | 262 Joe Flacco vs. NE (11/9)              | 416Patrick Mahomes, at KC (11/1)  |
| Passes Attempted      | 44 Joe Flacco at MIA (10/18)              | 49Justin Herbert, at LAC (11/22)  |
| Passes Completed      | 23Sam Darnold vs. DEN (10/1)              | 37Justin Herbert, at LAC (11/22)  |
| TD Passes             | 3 Joe Flacco vs. NE (11/9)                | 5Patrick Mahomes at KC (11/1)     |
| Yards Receiving       | 116 Jamison Crowder vs. ARZ (10/11)       | 200 Darren Waller, vs. LV (11/22) |
| Receptions            | 8twice, last Braxton Berrios at KC (11/1) | 16Keenan Allen, at LAC (11/22)    |
| Longest Reception     | 69 Jamison Crowder at BUF (9/13)          | 54Tyron Johnson, at LAC (11/29    |
| Longest TD Reception  | 69Jamison Crowder at BUF (9/13)           | 48 Jerry Jeudy, vs. DEN (10/1)    |

104...... Ty Johnson vs. LV (12/6)

23.....Frank Gore at LAR (12/20)

### **SPECIAL TEAMS • DEFENSE**

| SI EVIAL I EARIS ' DI |  |
|-----------------------|--|
| Longest Kick Return   | 66 Corey Ballentine at SEA (12/13)                 |
| Longest Punt          | 60 Braden Mann at KC (11/1)                        |
| Longest Punt Return   | 18Braxton Berrios at LAR (12/20)                   |
| Longest Field Goal    | 55Sergio Castillo at KC (11/1)                     |
| Longest FG Att.       | 55twice, last Sergio Castillo at KC (11/1)         |
| Most Tackles          | 13twice, N. Hewitt & A. Williamson vs. BUF (10/25) |
| QB Sacks              | 2.0twice, last Quinnen Williams vs. SF (9/20)      |
| Pass Intercepted      | 2 Pierre Desir vs. DEN (10/1)                      |
|                       |  |

| 416 | Patrick Mahomes, at KC (11/1)  |
|-----|--------------------------------|
| 49  | Justin Herbert, at LAC (11/22) |
|     | Justin Herbert, at LAC (11/22) |
| 5   | Patrick Mahomes at KC (11/1)   |
| 200 | Darren Waller, vs. LV (11/22)  |
| 16  | Keenan Allen, at LAC (11/22)   |
| 54  | Tyron Johnson, at LAC (11/29   |
| 48  | Jerry Jeudy, vs. DEN (10/1)    |
|     |                                |

107 ...... Melvin Gordon, vs. DEN (10/1)

23 ..... Melvin Gordon, vs. DEN (10/1)

| 58      | Andre Roberts, vs. BUF (10/25)               |
|---------|--|
| 59 thre | ee times, last Johnny Hekker, at LAR (12/20) |
| 41      | Diontae Spencer, vs. DEN (10/1)              |
| 54      | twice, last Jason Sanders, vs. MIA (11/29)   |
| 54      | twice, last Jason Sanders, vs. MIA (11/29)   |
| 12      | Fred Warner, vs. SF (9/20)                   |
| 2.5     | Bradley Chubb, vs. DEN (10/1)                |
|         | Xavier Rhodes, at IND (9/27)                 |



# LAST TIME IT HAPPENED

|               | AM  |                             | No Tu         | irnovers  |                             |
|---------------|---|-----------------------------|---------------|---|-----------------------------|
|               | in Overtime   |                             | JETS:         | at LAR  | 12/20/20                    |
| WON I         |   | 10/01/17                    | OPP:          | vs. NE  | 11/09/20                    |
| OPP:          | 23-20 vs. JAX (41-yd FG by Chandler Catanzaro)<br>44-38, vs. GB (16-yd TD by Davante Adams) | 10/01/17<br>12/23/18        |               | icks Allowed  |                             |
|               | in Last 2:00 of Regulation  | 12/20/10                    | JETS:         | at BUF  | 12/09/18                    |
| JETS:         | 22-21 (Sam Ficken 44-yd FG; 0:03 in 4Q) vs. MIA   | 12/08/19                    | OPP:          | vs. NE  | 11/09/20                    |
| OPP:          | 31-28 (Henry Ruggs III 46-yd TD; 0:05 in 4Q), vs. LV  |                             | PA            | ISSING  |                             |
| Tied (        | Game in Last 2:00   |                             | 100+          | Passer Rating (Individual)  |                             |
| JETS:         | 38-38 (Jason Myers 33-yd FG) vs. GB   | 12/23/18                    | JETS:         | Joe Flacco (128.7) vs. NE   | 11/09/20                    |
| OPP:          | 27-27 (Cam Newton 1-yd TD run; 1:57 in 4Q), vs. NE  | 11/09/20                    | OPP:          | Russell Wilson (122.6), at SEA                                    | 12/13/20                    |
| Shuto         |   |                             | 400+          | Net Passing Yards (Team)  |                             |
| JETS:         | 37-0 vs. CIN  | 01/03/10                    | JETS:         | 473 (69 att) at BLT   | 12/24/00                    |
| OPP:          | 24-0, at MIA  | 10/18/20                    | OPP:          | 446 (47 att), at KC   | 11/01/20                    |
|               | by Three-or-Less Points   |                             |               | Net Passing Yards (Team)  |                             |
| JETS:         | 23-20 at LAR  | 12/20/20                    | JETS:         | 313 (29 att) vs. OAK  | 11/24/19                    |
| OPP:          | 31-28, vs. LV   | 12/06/20                    | 0PP:          | 368 (47 att), vs. LV  | 12/06/20                    |
|               | by Eight-or-Less Points   | 10/00/10                    |               | Passing Yards (Individual)  | 40/07/00                    |
| JETS:<br>OPP: | 13-6 at BUF<br><b>31-28, vs. LV</b>   | 12/29/19<br><b>12/06/20</b> | JETS:<br>OPP: | Vinny Testaverde (481 yards) at BLT  Patrick Mahomes (446), at KC | 12/24/00<br><b>11/01/20</b> |
|               | by 20+ Points   | 12/00/20                    |               | Passing Yards (Individual)  | 11/01/20                    |
| JETS:         | 34-3 vs. OAK  | 11/24/19                    | JETS:         | Sam Darnold (315 yards) vs. OAK                                   | 11/24/19                    |
| OPP:          | 40-3, at SEA  | 12/13/20                    | OPP:          | Derek Carr (381), vs. LV  | 12/06/20                    |
|               | after Trailing by 20+ Points  |                             |               | assing Attempts (Individual)                                      | , 00, _0                    |
| JETS:         | 40-37 (Trailed 30-7 with 00:12 in 3Q) vs. MIA   | 10/23/00                    | JETS:         | Ryan Fitzpatrick (50 att.) at NYG                                 | 12/06/15                    |
| OPP:          | 31-27 (Trailed 21-0 with 5:53 in 2Q), vs. NE  | 11/10/96                    | OPP:          | Aaron Rodgers (55), vs. GB  | 12/23/18                    |
| Won           | after Trailing by 10+ Points  |                             | 40+ P         | assing Attempts (Individual)                                      |                             |
| JETS:         | 27-23 (Trailed 14-3 with 11:13 in 2Q) at BUF  | 12/09/18                    | JETS:         | Sam Darnold (42 att.) vs. DEN                                     | 10/01/20                    |
| OPP:          | 30-27 (Trailed 27-17 with 6:07 in 4Q), vs. NE   | 11/09/20                    | OPP:          | Derek Carr (47), vs. LV   | 12/06/20                    |
| Won           | after Trailing in the Fourth Quarter  |                             | 30+ P         | ass Completions (Individual)                                      |                             |
| JETS:         | 22-21 (Trailed 19-21 with 1:33 in 4Q) vs. MIA   | 12/08/19                    | JETS:         | Josh McCown (31 cmp.) vs. NE                                      | 10/15/17                    |
| OPP:          | 31-28 (Trailed 28-24 with 0:13 in 4Q), vs. LV   | 12/06/20                    | OPP:          | Justin Herbert (37), at LAC                                       | 11/22/20                    |
| Won           | after Trailing at Halftime  |                             |               | ass Completions (Individual)                                      |                             |
| JETS:         |   |                             |               | Sam Darnold (28 cmp.) at CIN                                      | 12/01/19                    |
| OPP:          | 30-27 (Trailed 20-10 at Half), vs. NE   | 11/09/20                    | OPP:          | Derek Carr (28), vs. LV   | 12/06/20                    |
|               | FENSE   |                             |               | Fouchdown Passes (Individual)                                     | 00/00/00                    |
|               | Total Net Yards (Team)  |                             | JETS:<br>0PP: | Brett Favre (6*) vs. ARZ<br>Dan Marino (6), vs. MIA               | 09/28/08<br>09/21/86        |
| JETS:         | 512 (323 rush, 189 pass) vs. DEN  | 10/07/18                    | 011.          |   | Franchise Record            |
| 0PP:          | 540 (127 rush, 413 pass), vs. GB  | 12/28/18                    | Five          | Touchdown Passes (Individual)                                     |                             |
|               | Total Net Yards (Team)  | 12/20/10                    | JETS:         | Brett Favre (6*) vs. ARZ  | 09/28/08                    |
| JETS:         | 401 (88 rush, 313 pass) vs. OAK   | 11/24/19                    | OPP:          | Patrick Mahomes (5), at KC  | 11/01/20                    |
| OPP:          | 410 (174 rush, 236 pass), at SEA  | 12/13/20                    |               | ·   | Franchise Record            |
| 50+ P         | oints Scored (Team)   |                             | Four-         | F Touchdown Passes (Individual)                                   |                             |
| JETS:         | 56 vs. ARZ  | 09/28/08                    | JETS:         | Sam Darnold (4) at WAS  | 11/17/19                    |
| OPP:          | 52, at MIA  | 09/03/95                    | OPP:          | Russell Wilson (4), at SEA  | 12/13/20                    |
| 40+ P         | oints Scored (Team)   |                             |               |   |                             |
| JETS:         | 42 vs. IND  | 10/14/18                    |               | SHING   |                             |
| OPP:          | 40, at SEA  | 12/13/20                    |               | Rushing Yards (Team)  |                             |
|               |   |                             | JETS:         | 323 (38 att.) vs. DEN   | 10/07/18                    |
|               |   |                             | OPP:          | 328 (47 att.), at NE  | 09/18/83                    |

# LAST TIME IT HAPPENED



| RI            | <b>ISHING</b> continued  |                          | Cons          | ecutive 100-Yard Rec. Games (Indiv                              | /idual)                     |
|---------------|--|--------------------------|---------------|---|-----------------------------|
|               |  |                          | JETS:         | Jamison Crowder (104 yds) vs. DEN                               | 10/01/20                    |
|               | Rushing Yards (Team)   | 40/0//00                 |               | Jamison Crowder (116 yds) vs. ARZ                               | 10/11/20                    |
| JETS:<br>OPP: | <b>206 (34 att.) vs. LV</b><br>218 (34 att.), at BLT             | <b>12/06/20</b> 12/12/19 | OPP:          | Cole Beasley (112 yds), vs. BUF<br>Travis Kelce (109), at KC    | 10/25/20<br>11/01/20        |
|               | Rushing Yards (Individual)                                       | 12/12/17                 |               | Jakobi Meyers (169), vs. NE                                     | 11/09/20                    |
| JETS:         | Isaiah Crowell (219 yds*) vs. DEN                                | 10/07/18                 |               | Keenan Allen (145), at LAC                                      | 11/22/20                    |
| 0PP:          | Thurman Thomas (214 yds), vs. BUF                                | 09/24/90                 |               | Devante Parker (119), vs. MIA                                   | 11/29/20                    |
| 011.          | •  | anchise Record           | <b>T</b> (    | Darren Waller (200), vs. LV                                     | 12/06/20                    |
| 100+          | Rushing Yards (Individual)                                       |                          |               | 100-Yard Receivers in Same Game                                 | 12/03/17                    |
| JETS:         | Ty Johnson (104 yds) vs. LV                                      | 12/06/20                 | JETS:         | Robby Anderson (107 yds) vs. KC<br>Jermaine Kearse (157 yds)    | 12/03/17                    |
| OPP:          | Melvin Gordon (107 yds), vs. DEN                                 | 10/01/20                 | OPP:          | Dede Westbrook (130 yds), at JAX                                | 09/30/18                    |
| Cons          | ecutive 100-Yard Rushers (Individu                               | ual)                     |               | Donte Moncrief (109 yds)  | 09/30/18                    |
| JETS:         | Chris Ivory (166 yds) at MIA (London)                            | 10/04/15                 | Thre          | e+ Receiving Touchdowns (Individu                               | al)                         |
|               | Chris Ivory (146 yds) vs. WAS                                    | 10/18/15                 | JETS:         | Plaxico Burress (3) vs. SD                                      | 10/23/11                    |
| OPP:          | LeSean McCoy (113 yds), vs. BUF                                  | 11/11/18                 | OPP:          | Michael Crabtree (3), at OAK                                    | 09/17/17                    |
|               | Sony Michel (133 yds), vs. NE                                    | 11/25/18                 | Two+          | Receiving Touchdowns (Individual                                | .)                          |
|               | Rushing Attempts (Team)  |                          | JETS:         | Breshad Perriman (2) vs. NE                                     | 11/09/20                    |
| JETS:         | 52 (177 yds) vs. NE  | 10/20/13                 | OPP:          | Tyreek Hill (2), at KC  | 11/01/20                    |
| OPP:          | 50 (151 yds), vs. NE   | 12/26/05                 | Multi         | ple Receivers with Multiple Receiv                              | ing TDs                     |
|               | Rushing Attempts (Team)  |                          | JETS:         | Laveranues Coles (3) vs. ARZ                                    | 09/28/08                    |
| JETS:         | 49 (157 yds) vs. KC  | 12/03/17                 |               | Jerricho Cotchery (2)   |                             |
| OPP:          | 41 (159 yds), vs. NE   | 11/09/20                 | OPP:          | Darius Slayton (2), vs. NYG                                     | 11/10/19                    |
|               | Rushing Attempts (Individual)                                    | 10/00/11                 | _             | Golden Tate (2)   |                             |
| JETS:<br>0PP: | Matt Forté (30 att.) vs. BLT<br>Clinton Portis (36), vs. WAS     | 10/23/16<br>11/04/07     |               | Reception of 70 Yards or More                                   | 40/40/40                    |
|               |  |                          | JETS:<br>0PP: | Robby Anderson (92t yds) vs. DAL                                | 10/13/19<br>10/27/19        |
| JETS:         | e+ Rushing Touchdowns (Individua                                 |                          |               | Chris Conley (70t), at JAX                                      | 10/2//19                    |
| JE15:<br>0PP: | Matt Forté (3) at BUF<br>Sony Michel (3), vs. NE                 | 09/15/16<br>10/21/19     |               | Reception of 40 Yards or More                                   | 44/00/00                    |
|               | Rushing Touchdowns (Individual)                                  | 10/21/17                 | JETS:<br>OPP: | Breshad Perriman (49t yds) at LAC<br>Tyler Higbee (44), at LAR  | 11/22/20<br>12/20/20        |
| JETS:         | Isaiah Crowell (2) at CLV  | 09/20/18                 |               |   | 12/20/20                    |
| OPP:          | Cam Newton (2), vs. NE   | 11/09/20                 |               | FENSE   |                             |
|               | of 70 Yards or More (Individual)                                 | 11,07,20                 | Shute         | out   |                             |
|               | Isaiah Crowell (77t) vs. DEN                                     | 10/07/18                 | JETS:         | 37-0 vs. CIN  | 01/03/10                    |
| OPP:          | Raheem Mostert (80t), vs. SF                                     | 09/20/20                 | OPP:          | 24-0, at MIA  | 10/18/20                    |
| Rush          | of 40 Yards or More (Individual)                                 |                          | Game          | e without Allowing an Offensive TD                              | (Team)                      |
| JETS:         | Sam Darnold (46t) vs. DEN  | 10/01/20                 | JETS:         | 10-18 vs. BUF   | 10/25/20                    |
| OPP:          | Robert Woods (40), at LAR  | 12/20/20                 | OPP:          | 40-3, at SEA  | 12/13/20                    |
|               |  |                          | Unde          | r 200 Total Yards Allowed (Team)                                |                             |
|               | CEIVING  |                          | JETS:         | 168 at MIA  | 11/04/18                    |
| 10+ F         | Receptions (Individual)  |                          | OPP:          | 185, at SEA   | 12/13/20                    |
| JETS:         | Le'Veon Bell (10 rec.) vs. CLV                                   | 09/16/19                 |               | r 100 Net Passing Yards Allowed (1                              |                             |
| OPP:          | Darren Waller (13 rec.), vs. LV                                  | 12/06/20                 | JETS:         | 56 vs. ARZ  | 12/02/12                    |
|               | Receiving Yards (Individual)                                     |                          | OPP:          | 91, vs. BUF   | 10/25/20                    |
| JETS:         | Eric Decker (221 yds) at MIA                                     | 12/28/14                 | _             | oletion Percentage under 50.0% (Te                              |                             |
| OPP:          | Darren Waller (200), vs. LV                                      | 12/06/20                 | JETS:         | 48.6% (J. Allen & Z. Jones: 18/37), at BUF                      | 12/09/18                    |
|               | Receiving Yards (Individual)                                     | an la cinc               | OPP:          | 47.7% (J. Flacco: 21/44) at MIA                                 | 10/18/20                    |
| JETS:<br>OPP: | Jamison Crowder (116 yds) vs. ARZ<br>Darren Waller (200), vs. LV | 10/11/20<br>12/06/20     |               | er Rating under 50 (Team)                                       | 40/00/40                    |
| UPP:          | Parien Watter (200), Y5. LY                                      | 12/00/20                 | JETS:<br>OPP: | 49.7 (J. Allen & M. Barkley), at BUF  31.1 (S. Darnold) vs. BUF | 12/29/19<br><b>10/25/20</b> |
|               |  |                          | UFF:          | 5 1.1 (3. Dai Hota) VS. BUF                                     | 10/23/20                    |



# LAST TIME IT HAPPENED

|               | FENSE continued  |                             | Blocked Punt Returned for a TD (Individual)             |                      |
|---------------|--|-----------------------------|---|----------------------|
|               |  |                             | JETS: B.J. Bello (14t yds; S. Koch) at BLT              | 12/12/19             |
|               | r 50 Rushing Yards Allowed (Team)                            | 10/10/10                    | OPP: Walt Aikens (11t yds; L. Edwards), vs. MIA         | 12/17/16             |
| JETS:<br>OPP: | 44 (25 att.) at CIN <b>29 (26), at LAC</b>                   | 12/12/19<br><b>11/22/19</b> | Blocked Field Goal (Individual)                         |                      |
|               | · Takeaways (Team)   | 11/22/17                    |   | 12/09/18             |
| JETS:         | 5 (5 INTs) at DET  | 09/10/18                    | OPP: Armani Watts (47 yds; S. Castillo), at KC 1        | 1/01/20              |
| 0PP:          | 6 (4 INTs, 2 FRs), vs. NE                                    | 10/21/19                    | Blocked FG Returned for a TD (Individual)               |                      |
|               | + Takeaways (Team)   | . 0, 2 . , . ,              |   | 09/21/97             |
| JETS:         | 4 (2 INTs, 2 FR) vs. BUF                                     | 09/08/19                    |   | 10/05/80             |
| OPP:          | 6 (4 INTs, 2 FRs), vs. NE                                    | 10/21/19                    | Missed FG Returned for a Touchdown (Indivi              | •                    |
| Safet         | y (Individual)   |                             |   | 11/15/98             |
| JETS:         | T. Long pushed OB (F. Luvu) in the endzone for -28 yd at LAC | 11/22/20                    | (Vanderjagt 63-yard FG attempt)  OPP: Never             |                      |
| OPP:          | J. Houston -6yd Sack (S. Darnold), at IND                    | 09/27/20                    |   |                      |
| Six+          | Sacks (Team)   |                             | Blocked Extra Point (Individual)                        | 10/00/10             |
| JETS:         | 6.0 at WAS   | 11/17/19                    | ,                 | 12/02/18<br>12/23/07 |
| OPP:          | 6.0, vs. BUF   | 10/25/20                    | Missed Extra Point (Individual)                         | 12/23/07             |
| Thre          | e+ Sacks (Individual)  |                             | · · · · · · · · · · · · · · · · · · ·                   | 2/06/20              |
| JETS:         | Jamal Adams (3.0) at WAS                                     | 11/17/19                    | •   | 2/06/20<br>2/13/20   |
| OPP:          | Carlos Dunlap (3.0), at CIN                                  | 12/01/19                    | Kickoff Return for a Touchdown (Individual)             | 2, 10, 20            |
| Two+          | Sacks (Individual)   |                             |   | 12/23/18             |
| JETS:         | Quinnen Williams (2.0) vs. SF                                | 09/20/20                    | ·   | 11/06/16             |
| OPP:          | Clelin Ferrell (2.0), vs. LV                                 | 12/06/20                    | Kickoff Return of 40+ Yards                             | 11,00,10             |
| Thre          | e+ Interceptions (Team)                                      |                             |   | 2/13/20              |
| JETS:         | 3 vs. DEN  | 10/01/20                    |   | 0/25/20              |
| OPP:          | 3, at IND  | 09/27/20                    | Punt Return for a Touchdown (Individual)                | 0, 20, 20            |
| Two+          | Interceptions (Individual)                                   |                             | ·   | 09/10/18             |
| JETS:         | Pierre Desir (2) vs. DEN                                     | 10/01/20                    |   | 11/26/17             |
| OPP:          | Xavier Rhodes (2), at IND                                    | 09/27/20                    | Punt Return of 20+ Yards (Individual)                   |                      |
| INT R         | eturned for a Touchdown (Individual)                         |                             | ·   | 12/22/19             |
| JETS:         | Pierre Desir (Brett Rypien) 35 yds vs. DEN                   | 10/01/20                    |   | 2/20/20              |
| OPP:          | Tevaughn Campbell (Joe Flacco) 6yds, at LAC                  | 11/22/20                    | Game-Winning Field Goal (Last 2:00 of 40 or             | OTI                  |
|               | e+ Fumble Recoveries (Team)                                  |                             |   | 12/08/19             |
|               | 3 vs. BUF  | 11/02/17                    |   | 1/09/20              |
| OPP:          | 3, at NE   | 12/30/18                    | Five+ Field Goals Attempted                             |                      |
|               | Forced Fumbles (Individual)                                  |                             | •   | 0/01/20              |
| JETS:         | Javelin Guidry (2) vs. LV                                    | 12/06/20                    | OPP: Tyler Bass (6/8), vs. BUF                          | 0/25/20              |
| OPP:          | Orlando Scandrick (2), at PHI                                | 10/06/19                    | Four+ Field Goals Made                                  |                      |
|               | Fumble Recoveries (Individual)                               |                             | JETS: Sam Ficken (5/5) vs. DEN                          | 0/01/20              |
| JETS:         | Darrelle Revis (2) at IND                                    | 09/21/15                    | OPP: Tyler Bass (6/8), vs. BUF                          | 0/25/20              |
| OPP:          | Bashaud Breeland (2), vs. WAS                                | 10/18/15                    | Successful Onsides Kick                                 |                      |
|               | ole Rec. Returned for a TD (Individual                       | •                           | JETS: Chandler Catanzaro (M. Maye recovered), vs. LAC 1 | 12/24/17             |
| JETS:         | Jamal Adams (25 yds) vs. NYG                                 | 11/10/19                    | OPP: Stephen Hauschka (S. Thomas recovered), vs. BUF 1  | 11/02/17             |
| OPP:          | Orlando Scandrick (44 yds), at PHI                           | 10/06/19                    | Failed Onsides Kick                                     |                      |
| 54            | ECIAL TEAMS  |                             | JETS: Sam Ficken (M. Hyde recovered) at BUF 0           | 9/13/20              |
|               | xed Punt (Individual)  |                             | OPP: Dustin Hopkins (Illegal Touch Pen.), at WAS        | 11/17/19             |
| JETS:         | J. Hassell (J. Hekker) at LAR                                | 12/20/20                    |   |                      |
| OPP:          | Walt Aikens (L. Edwards), vs. MIA                            | <b>12/20/20</b> 12/17/16    | <b>BOLD</b> Happened During the 2020                    | ) Season             |
| 01 1':        | YYUK AINCIIS (L. LUWAI US), VS. MIA                          | 14/1/10                     |   |                      |





# **BUILDING THE JETS**

# DRAFT SELECTIONS 15 TRADES & CLAIMS 12

| Year | Player           | Draft Round | Year | Player              | <b>How Acquired</b> |
|------|------------------|-------------|------|---------------------|---------------------|
| 2017 | Marcus Maye      | 2           | 2017 | Thomas Hennessy     | Trade • IND         |
| 2018 | Sam Darnold      | 1           | 2018 | Henry Anderson      | Trade • IND         |
|      | Nathan Shepherd  | 3           |      | Tarell Basham       | Claimed • IND       |
|      | Chris Herndon    | 4           | 2019 | Braxton Berrios     | Claimed • NE        |
| 2019 | Quinnen Williams | 1           |      | John Franklin-Myers | Claimed • LAR       |
|      | Chuma Edoga      | 3           |      | Conor McDermott     | Claimed • BUF       |
|      | Trevon Wesco     | 4           |      | Ross Travis         | Claimed • IND       |
|      | Bless Austin     | 6           | 2020 | Corey Ballentine    | Claimed • NYG       |
| 2020 | Mekhi Becton     | 1           |      | Trevon Coley        | Claimed • ARZ       |
|      | Denzel Mims      | 2           |      | Pat Elflein         | Claimed • MIN       |
|      | Jabari Zuniga    | 3b          |      | Ty Johnson          | Claimed • DET       |
|      | James Morgan     | 4b          |      | Chase McLaughlin    | Claimed • JAX       |
|      | Cameron Clark    | 4c          |      |                     |                     |

20

## UNDRAFTED FAS

Bryce Hall Braden Mann

| Year | Player         |  |
|------|----------------|--|
| 2018 | Frankie Luvu   |  |
| 2019 | Jeff Smith     |  |
| 2020 | Lawrence Cager |  |
|      | Bryce Huff     |  |
|      | Javelin Guidry |  |
|      | Lamar Jackson  |  |

## FREE AGENTS

| Year | Player           | How Acquired          |
|------|------------------|-----------------------|
| 2018 | Neville Hewitt   | Free Agent            |
|      | Harvey Langi     | Free Agent            |
|      | Arthur Maulet    | Reserve/Future        |
| 2019 | Josh Adams       | Free Agent            |
|      | Daniel Brown     | Unrestricted FA • CHI |
|      | Jamison Crowder  | Unrestricted FA • WAS |
|      | Matthias Farley  | Free Agent            |
|      | Sam Ficken       | Free Agent            |
|      | Ryan Griffin     | Free Agent            |
|      | Jimmy Murray     | Free Agent            |
|      | Vyncint Smith    | Free Agent • HST PS   |
| 2020 | Josh Andrews     | Unrestricted FA • IND |
|      | Elijah Campbell  | Free Agent            |
|      | George Fant      | Unrestricted FA • SEA |
|      | Joe Flacco       | Free Agent            |
|      | Frank Gore       | Free Agent            |
|      | Bryce Hager      | Free Agent            |
|      | J.T. Hassell     | Free Agent            |
|      | Connor McGovern  | Unrestricted FA • DEN |
|      | Breshad Perriman | Unrestricted FA • TB  |

## **PRACTICE SQUAD**

15

FA-20 FA-20 FA-20 UdFA-20 FA-18 FA-19 W-20 (ARZ)

FA-19 W-20 (CLV) FA-20

FA-20

FA-20

FA-19

**Acquired** FA-20

| Player          |  |
|-----------------|--|
| Sergio Castillo |  |
| Connor Davis    |  |
| Noah Dawkins    |  |
| Sharif Finch    |  |
| Pete Guerriero  |  |
| Blake Hance     |  |
| Bronson Kaufusi |  |
| Corbin Kaufusi  |  |
| Zane Lewis      |  |
| Josh Malone     |  |
| D.J. Montgomery |  |
| Jaleel Scott    |  |

# RESERVE LIST

Brady Sheldon

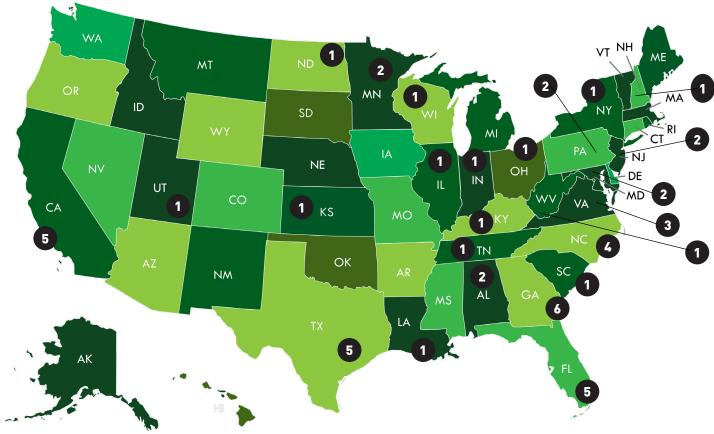
Tanzel Smart

Mike White

| Player             | Acquired     | List            |
|--------------------|--------------|-----------------|
| Kyron Brown        | UdFA-19      | Reserve/PUP     |
| Blake Cashman      | D5-19        | Reserve/Injured |
| Ashtyn Davis       | D3a-20       | Reserve/Injured |
| Folorunso Fatukasi | D6b-18       | Reserve/COVID   |
| Saquan Hampton     | FA-20        | Reserve/Injured |
| Bennett Jackson    | W-19 • BLT   | Reserve/Injured |
| Jordan Jenkins     | D3-16        | Reserve/Injured |
| Alex Lewis         | T-19 (BLT)   | Reserve/NFI     |
| Bradley McDougald  | T-20 (SEA)   | Reserve/Injured |
| Patrick Onwuasor   | UFA-20 • BLT | Reserve/Injured |
| La'Mical Perine    | D4a-20       | Reserve/Injured |
| Kyle Phillips      | UdFA-19      | Reserve/Injured |
| Brian Poole        | FA-19        | Reserve/Injured |
| Greg Van Roten     | UFA-20 ◆ CAR | Reserve/Injured |

# **HOMETOWN BREAKDOWN**





### **GEORGIA**

Henry Anderson Chuma Edoga Chris Herndon Neville Hewitt **Breshad Perriman** Jabari Zuniga

### FLORIDA

Trevon Coley Frank Gore J.T. Hassell Marcus Maye Jeff Smith

### TEXAS

John Franklin-Myers Bryce Hager Braden Mann Chase McLaughlin Denzel Mims

### **CALIFORNIA**

Josh Andrews Sam Darnold Javelin Guidry Lamar Jackson

### **NORTH CAROLINA**

Braxton Berrios Cameron Clark Jamison Crowder Matthias Farley

Atlanta Atlanta Norcross Conyers Lithonia Marietta

Miami, FL Coral Gables Astronaut Melbourne St. Petersburg

## 5

Greenville Austin Houston Cypress Daingerfield

### Los Angeles Capistrano Beach Murietta Elk Grove

### Raleigh Greensboro Monroe Charlotte

### VIRGINIA

Tarell Basham Mekhi Becton Daniel Brown

### ALABAMA

Bryce Huff Quinnen Williams

### MARYLAND

Lawrence Cager Ty Johnson

### MINNESOTA

Elijah Campbell Ross Travis

### NEW YORK

Bless Austin Thomas Hennessy

### PENNSYLVANIA

Josh Adams Bryce Hall

### ILLINOIS

Jimmy Murray

### INDIANA

Sam Ficken

### KANSAS

Corey Ballentine

### KENTUCKY

George Fant

### 3 LOUISIANA Rocky Mount

**Highland Springs** Windsor

Mobile Birmingham Joe Flacco

### Baltimore

Cumberland

# St. Paul

Chaska 2 Queens

Bardonia

## 2

Warrington Harrisburg

## Wilmette

Valparaiso

Topeka

### **Bowling Green**

Arthur Maulet

**NEW HAMPSHIRE** 

### Ryan Griffin Londonderry

**NEW JERSEY** 

# NORTH DAKOTA

Connor McGovern

# OHIO

Pat Elflein

### **SOUTH CAROLINA** Vyncint Smith

### TENNESSEE Conor McDermott

### UTAH Harvey Langi

### WEST VIRGINIA Trevon Wesco

## James Morgan

INTERNATIONAL Frankie Luvu

# Wisconsin

Nathan Shepherd

New Orleans

Audubon

Pickerington

Columbia

Nashville

West Jordan

Martinsburg

Fargo

Green Bay

Tafuna, American Samoa Ajax, Canada



# PERSONNEL MOVES

|        | $\sum_{i}$ |                            |  | 27  | QB         | Joe Flacco                  | Signed, FA                |
|--------|------------|----------------------------|--|-----|------------|-----------------------------|---------------------------|
|        |            | RUARY                      | <b>-</b>   | 21  | Р          | lan Berryman                | Signed, FA<br>Waived      |
| -      |            | Name                       | Transaction                                      |     |            | ŕ                           | vvalved                   |
| 14     | S          | Anthony Cioffi             | Signed, FA                                       |     |            |                             |                           |
| 0.7    | TE         | Daniel Brown               | Re-Signed, Contract Ext.                         | _   | Pos.       | . Name                      | Transaction               |
| 24     | WR         | Josh Doctson               | Signed, FA                                       | 25  | S          | Bradley McDougald           | Acquired via Trade (SEA)  |
|        | 4R         | CH                         |  |     | S          | Jamal Adams                 | Traded (SEA)              |
| Day    | Pos.       | Name                       | Transaction                                      | 28  | С          | Leo Koloamatangi            | Placed on Reserve/Opt-Out |
| 11     | SS         | Blake Countess             | Released   | 29  | RB         | Jalin Moore                 | Retired                   |
| 21     | CB         | Darryl Roberts             | Released   | 30  | DT         | Domenique Davis             | Waived                    |
|        | G          | Alex Lewis                 | Re-Signed, UFA                                   | 44  |            | UST                         |                           |
|        | CB         | Brian Poole                | Re-Signed, UFA                                   |     |            | . Name                      | Transaction               |
| 25     | FS         | Bennett Jackson            | Re-Signed, FA                                    | 3   | LB         | C.J. Mosley                 | Placed on Reserve/Opt-Out |
|        | ILB        | Neville Hewitt             | Re-Signed, UFA                                   | 3   | G          | Brian Winters               | Released                  |
| -      |            | <b>7/</b>                  | •  | S   | WR         |                             | Released                  |
|        |            | <del></del>                |  |     |            | Quincy Enunwa<br>Ben Braden | Waived                    |
| -      |            | Name                       | Transaction                                      |     | G          |                             |                           |
| 2      |            | James Burgess              | Re-Signed, FA                                    |     | RB         | Trenton Cannon              | Waived                    |
| 22     | CB         | Pierre Desir<br>B.J. Bello | Signed, FA                                       | ,   | DE         | Wyatt Ray                   | Waived                    |
| 23     | K          | Sam Ficken                 | Re-Signed, Exc. Rights<br>Re-Signed, Exc. Rights | 6   | WR         | Josh Doctson                | Placed on Reserve/Opt-Out |
|        | C          | Leo Koloamatangi           | Re-Signed, Exc. Rights                           | 15  | LB         | Ahmad Gooden                | Waived                    |
|        | LB         | Frankie Luvu               | Re-Signed, Exc. Rights                           | 16  | TE         | Connor Davis                | Signed, FA                |
|        | T          | Mekhi Becton               | Drafted (Round One)                              |     | S          | Anthony Cioffi              | Waived                    |
|        | QB         | David Fales                | Re-Signed, UFA                                   | 19  | WR         | Chris Hogan                 | Signed, FA                |
|        | LB         | Jordan Jenkins             | Re-Signed, UFA                                   |     | RB         | Kenneth Dixon               | Released                  |
| 24     | WR         | Denzel Mims                | Drafted (Round Two)                              | 22  | S          | Anthony Cioffi              | Signed, FA                |
|        | DB         | Ashtyn Davis               | Drafted (Round Three)                            |     | TE         | Connor Davis                | Waived                    |
|        | DE         | Jabari Zuniga              | Drafted (Round Three)                            | 25  | RB         | Pete Guerriero              | Signed, UdFA              |
| 25     | RB         | La'Mical Perine            | Drafted (Round Four)                             |     | S          | Anthony Cioffi              | Waived                    |
|        | QB         | James Morgan               | Drafted (Round Four)                             | 27  | RB         | Pete Guerriero              | Waived                    |
|        | Τ          | Cameron Clark              | Drafted (Round Four)                             | 30  | WR         | D.J. Montgomery             | Claimed (CLV)             |
|        | DB         | Bryce Hall                 | Drafted (Round Five)                             | 31  | WR         | Donte Moncrief              | Signed, FA                |
|        | Р          | Braden Mann                | Drafted (Round Six)                              |     | K          | Brett Maher                 | Waived                    |
|        | CB         | Quincy Wilson              | Acquired via Trade (IND)                         |     | <b>=</b> / |                             |                           |
|        | <b>4</b> Y |                            |  |     |            | TEMBER                      | Transaction               |
|        |            | Name                       | Transaction                                      | υay |            | Name                        | Claimed (ARZ)             |
| 5<br>5 | WR         | Josh Bellamy               | Placed on Reserve/PUP                            | 2   | СВ         | Zane Lewis                  | ·                         |
| 5      | WR         | Quincy Enunwa              | Placed on Reserve/PUP                            | Z   | RB         | Pete Guerriero              | Signed, FA                |
|        | WR         | Keon Hatcher               | Waived   |     | LB         | B.J. Bello                  | Waived                    |
| Z      | WR         | Lawrence Cager             | Signed, UdFA                                     | •   | DL         | Sterling Johnson            | Waived                    |
| 6      |            | •                          |  | 3   | RB         | Pete Guerriero              | Waived                    |
|        | WR         | George Campbell            | Signed, UdFA                                     | 5   | RB         | Josh Adams                  | Waived                    |
|        | DB         | Shyheim Carter             | Signed, UdFA                                     |     | 0L         | Josh Andrews                | Released                  |
|        | DT         | Domenique Davis            | Signed, UdFA                                     |     | TE         | Daniel Brown                | Released                  |
|        | RB         | Frank Gore                 | Signed, UFA                                      |     | LB         | James Burgess               | Waived                    |
|        | DB         | Javelin Guidry             | Signed, UdFA                                     |     | WR         | Lawrence Cager              | Waived                    |
|        | T          | Jared Hilbers              | Signed, UdFA                                     |     | WR         | George Campbell             | Waived                    |
|        | DE         | Bryce Huff                 | Signed, UdFA                                     |     | S          | Shyheim Carter              | Waived                    |
|        | DB         | Lamar Jackson              | Signed, UdFA                                     |     | WR         | Jehu Chesson                | Waived                    |
|        | NT         | Sterling Johnson           | Signed, UdFA                                     |     | QΒ         | David Fales                 | Released                  |
|        | CB         | Arthur Maulet              | Re-Signed, FA                                    | 5   | S          | Matthias Farley             | Released                  |
|        | RB         | Jalin Moore                | Placed on Reserve/NFI                            |     | СВ         | Javelin Guidry              | Waived                    |
|        | СВ         | Kyron Brown                | Placed on Reserve/PUP                            |     | CB         | Bryce Hall                  | Placed on Reserve/NFI     |
|        |            |                            |  |     |            | . ,                         |                           |

# PERSONNEL MOVES



Signed, Practice Squad

Signed from Practice Squad

### SEPTEMBEB continued

| SE  | P1   | <b>EMBER</b> co   | ntinued                          |
|-----|------|-------------------|----------------------------------|
| Day | Pos. | Name              | Transaction                      |
| 5   | CB   | Nate Hairston     | Waived                           |
|     | OL   | Jonotthan Harriso | n Released                       |
|     | OL   | Jared Hilbers     | Waived                           |
|     | S    | Bennett Jackson   | Released                         |
|     | CB   | Lamar Jackson     | Waived                           |
|     | TE   | Bronson Kaufusi   | Released                         |
|     | OL   | Corbin Kaufusi    | Waived                           |
|     | OL   | Brad Lundblade    | Waived                           |
|     | WR   | Donte Moncrief    | Released                         |
|     | WR   | D.J. Montgomery   | Waived                           |
|     | OL   | James Murray      | Waived                           |
|     | TE   | Ross Travis       | Released                         |
|     | QB   | Mike White        | Waived                           |
| 6   | RB   | Josh Adams        | Signed, Practice Squad           |
|     | WR   | Lawrence Cager    | Signed, Practice Squad           |
|     | QB   | David Fales       | Signed, Practice Squad           |
|     | СВ   | Javelin Guidry    | Signed, Practice Squad           |
|     | S    | Bennett Jackson   | Signed, Practice Squad           |
|     | СВ   | Lamar Jackson     | Signed, Practice Squad           |
|     | ΤE   | Bronson Kaufusi   | Signed, Practice Squad           |
|     | OL   | Corbin Kaufusi    | Signed, Practice Squad           |
|     | СВ   | Zane Lewis        | Signed, Practice Squad           |
|     | WR   | Josh Malone       | Signed, Practice Squad           |
|     | WR   | Donte Moncrief    | Signed, Practice Squad           |
|     | WR   | D.J. Montgomery   | Signed, Practice Squad           |
|     | OL   | Jimmy Murray      | Signed, Practice Squad           |
|     | TE   | Ross Travis       | Signed, Practice Squad           |
|     | QB   | Mike White        | Signed, Practice Squad           |
| 7   | OL   | Josh Andrews      | Signed, FA                       |
|     | OL   | Cameron Clark     | Placed on Reserve/Injured        |
|     | TE   | Daniel Brown      | Signed, FA                       |
|     | S    | Matthias Farley   | Signed, FA                       |
|     | СВ   | Nate Hairston     | Signed, FA                       |
|     | LB   | Patrick Onwuasor  |                                  |
|     | WR   | Jeff Smith        | Placed on Reserve/Injured        |
|     | WR   | Vyncint Smith     | Placed on Reserve/Injured        |
|     | DL   | Jabari Zuniga     | Placed on Reserve/Injured        |
| 8   | WR   | Josh Bellamy      | Released                         |
| 10  | LB   | Alec Ogletree     | Signed, Practice Squad           |
|     | WR   | Jaleel Scott      | Signed, Practice Squad           |
|     | WR   | Donte Moncrief    | Placed on Practice Squad/Injured |
| 12  | QB   | Mike White        | Signed from Practice Squad       |
| 15  | RB   | Kalen Ballage     | Signed, Free Agent               |
| . • | RB   | Le'Veon Bell      | Placed on Reserve/Injured        |
|     | LB   | Blake Cashman     | Placed on Reserve/Injured        |
|     | WR   | Denzel Mims       | Placed on Reserve/Injured        |
| 16  | LB   | Paul Worrilow     | Signed, Practice Squad           |
| 19  | LB   | Alec Ogletree     | Signed from Practice Squad       |
| 22  | LB   | Noah Dawkins      | Signed, Practice Squad           |
|     | LB   | Bryce Hager       | Signed, Practice Squad           |
|     | בט   | Di yee riagei     | Signed, i ractice Squad          |

|     | 00  | A II MA I I      | Signed from Fractice Squad       |
|-----|-----|------------------|----------------------------------|
|     | СВ  | Arthur Maulet    | Placed on Reserve/Injured        |
|     | LB  | Paul Worrilow    | Terminated from Practice Squad   |
| 23  | S   | Marqui Christian | Signed from CHI Practice Squad   |
|     |     | DBER             |                                  |
| Day |     | Name             | Transaction                      |
| 1   | QB  | Mike White       | Waived                           |
|     | CB  | Nate Hairston    | Released                         |
|     | CB  | Javelin Guidry   | Signed from Practice Squad       |
|     | WR  | Jeff Smith       | Activated from Injured Reserve   |
| 3   | RB  | Ty Johnson       | Claimed (DET)                    |
| 5   | RB  | Kallen Ballage   | Released                         |
|     | QB  | Mike White       | Signed, Practice Squad           |
| 7   | WR  | Lawrence Cager   | Placed on Practice Squad/Injured |
|     | WR  | Donte Moncrief   | Returned from Practice Squad/IR  |
| 10  | RB  | Le'Veon Bell     | Activated from Injured Reserve   |
|     | OL  | Jimmy Murray     | Signed from Practice Squad       |
|     | WR  | Josh Malone      | Waived                           |
|     | LB  | Alec Ogletree    | Released                         |
| 13  | WR  | Chris Hogan      | Placed on Reserve/Injured        |
|     | CB  | Lamar Jackson    | Signed from Practice Squad       |
|     | WR  | Josh Malone      | Signed, Practice Squad           |
| 14  | RB  | Le'Veon Bell     | Released                         |
|     | K/P | Sergio Castillo  | Signed, Practice Squad           |
|     | WR  | Donte Moncrief   | Terminated from Practice Squad   |
|     | DL  | Tanzel Smart     | Signed, Practice Squad           |
| 17  | LB  | Blake Cashman    | Activated from Injured Reserve   |
|     | S   | Marqui Christian | Released                         |
|     | WR  | Vyncint Smith    | Activated from Injured Reserve   |
| 20  | LB  | Frankie Luvu     | Placed on Reserve/Injured        |
|     | DL  | Steve McLendon   | Traded (TB)                      |
| 24  | OL  | Cameron Clark    | Activated from Injured Reserve   |
|     | WR  | Denzel Mims      | Activated from Injured Reserve   |
| 27  | LB  | Jordan Willis    | Traded (SF)                      |
| 28  | WR  | Lawrence Cager   | Returned from Practice Squad/IR  |
|     | QB  | David Fales      | Released from Practice Squad     |
|     | DL  | Kyle Phillips    | Placed on Reserve/Injured        |
|     | DL  | Jabari Zuniga    | Activated from Injured Reserve   |
| 31  | K/P | Sergio Castillo  | Signed from Practice Squad       |
|     | СВ  | Arthur Maulet    | Activated from Injured Reserve   |
|     | S   | Bradley McDouga  | ld Placed on Reserve/Injured     |
|     |     |                  |                                  |

0L

Blake Hance

WR Josh Malone



# PERSONNEL MOVES

### NOVEMBER

| Day | Pos. | Name             | Transaction                      |
|-----|------|------------------|----------------------------------|
| 2   | LB   | Avery Williamson | Traded (PIT)                     |
| 3   | CB   | Elijah Campbell  | Signed, Practice Squad           |
|     | LB   | Sharif Finch     | Signed, Practice Squad           |
|     | LB   | Bryce Hager      | Signed from Practice Squad       |
|     | S    | Saquan Hampton   | Signed, Practice Squad           |
|     | S    | Bennett Jackson  | Signed from Practice Squad       |
|     | WR   | D.J. Montgomery  | Placed on Practice Squad/Injured |
|     | 0L   | Jimmy Murray     | Waived                           |
| 6   | CB   | Quincy Wilson    | Waived                           |
| 9   | CB   | Bryce Hall       | Activated from Reserve/NFI       |
|     | TE   | Trevon Wesco     | Placed on Reserve/Injured        |
|     | QB   | Mike White       | Signed from Practice Squad       |
| 10  | QB   | Mike White       | Waived                           |
| 11  | CB   | Corey Ballentine | Claimed (NYG)                    |
|     | QB   | Mike White       | Signed, Practice Squad           |
| 16  | 0L   | Pat Elflein      | Claimed (MIN)                    |
| 17  | TE   | Connor Davis     | Signed, Practice Squad           |
|     | CB   | Pierre Desir     | Waived                           |
|     | CB   | Brian Poole      | Placed on Reserve/Injured        |
| 18  | LB   | Patrick Onwuasor | Signed from Practice Squad       |
| 21  | CB   | Bless Austin     | Placed on Reserve/Injured        |
|     | LB   | Frankie Luvu     | Activated from Injured Reserve   |
|     | QB   | Mike White       | Signed from Practice Squad       |
| 23  | QB   | Mike White       | Waived                           |
| 24  | RB   | Josh Adams       | Signed from Practice Squad       |
|     | K    | Sam Ficken       | Placed on Reserve/Injured        |
|     | RB   | La'Mical Perine  | Placed on Reserve/Injured        |
|     | TE   | Ross Travis      | Signed from Practice Squad       |
|     | QB   | Mike White       | Signed, Practice Squad           |
| 28  | OL   | Jimmy Murray     | Signed from Practice Squad       |
|     | LB   | Patrick Onwuasor | *                                |
| 30  | RB   | Pete Guerriero   | Signed, Practice Squad           |


## DECEMBER

| Day | Pos. | Name             | Transaction                    |
|-----|------|------------------|--------------------------------|
| 3   | LB   | Blake Cashman    | Placed on Reserve/Injured      |
| 4   | G    | Alex Lewis       | Placed on Reserve/NFI          |
| 5   | WR   | Chris Hogan      | Waived                         |
| 8   | CB   | Elijah Campbell  | Signed from Practice Squad     |
|     | LB   | Brady Sheldon    | Signed, Practice Squad         |
| 11  | S    | J.T. Hassell     | Signed, Free Agent             |
| 12  | CB   | Bless Austin     | Activated from Injured Reserve |
|     | WR   | Lawrence Cager   | Signed from Practice Squad     |
|     | S    | Ashtyn Davis     | Placed on Reserve/Injured      |
|     | S    | Saquan Hampton   | Signed from Practice Squad     |
|     | S    | Bennett Jackson  | Placed on Reserve/Injured      |
|     | OL   | Greg Van Roten   | Placed on Reserve/Injured      |
|     | TE   | Trevon Wesco     | Activated from Injured Reserve |
| 14  | DL   | Trevon Coley     | Claimed (ARZ)                  |
|     | K    | Chase McLaughlin | Claimed (JAX)                  |

| 15 | K/P | Sergio Castillo    | Waived                         |
|----|-----|--------------------|--------------------------------|
| 16 | K/P | Sergio Castillo    | Signed, Practice Squad         |
|    | S   | Saquan Hampton     | Placed on Reserve/Injured      |
|    | LB  | Jordan Jenkins     | Placed on Reserve/Injured      |
| 17 | DL  | Folorunso Fatukasi | Placed on Reserve/COVID        |
| 19 | Κ   | Sam Ficken         | Activated from Injured Reserve |
|    |     |                    |                                |



## **QUARTERBACKS**







**MORGAN** 

**FLACCO** 

SAM **DARNOLD** 









**GORE** 

JOHNSON 36

**ADAMS** 



## **WIDE RECEIVERS**



BERRIOS BERRIOS




DENZEL MIMS




I6 SMITH



17 SMITH



9 PERRIMAN



B2 CROWDER





## OFFENSIVE LINE



CONNOR 60 **MCGOVERN** 



JIMMY **MURRAY** 



**67** PAT **ELFLEIN** 




**JOSH** 68 **ANDREWS** 



McDERMOTT 72 69



CAMERON **CLARK** 



**EDOGA** 



GEORGE **76 FANT** 



**BECTON** 



## TIGHT ENDS




ROSS TRAVIS 43



RYAN GRIFFIN 84



**TREVON WESCO** 




**BROWN** 



**50** 



## **SPECIALISTS**







**McLAUGHLIN** 

**MANN** 

**FICKEN** 



42 **HENNESSY** 



## CORNERBACKS



27 BALLENTINE



29 CAMPBELL 31




AUSTIN



BRYCE HALL



38 JACKSON



40 JAVELIN GUIDRY



SAFETIES







ARTHUR **MAULET** 



**MATTHIAS FARLEY** 





# LINEBACKERS



HARVEY **LANGI** 



HEWITT 47 46



**BRYCE HUFF** 



FRANKIE **LUVU** 



HAGER 93 58



TARELL **BASHAM** 



## **DEFENSIVE LINE**



70 TREVON COLEY



JOHN FRANKLIN-MYERS




ZUNIGA



95 WILLIAMS



**96** ANDERSON



SHEPHERD



# PRACTICE SQUAD ROSTER



G CASTILLO



8 WHITE



IB SCOTT



33 LEWIS



35 GUERRIERO



45 BRONSON KAUFUSI



49 CONNOR DAVIS



4 SHARIF FINCH



55 SHELDON

# PRACTICE SQUAD ROSTER





56 NOAH **DAWKINS** 




**CORBIN** 65 **KAUFUSI** 



**BLAKE HANCE** 



TANZEL **SMART** 



MONTGOMERY



**JOSH MALONE** 



# **DEPTH CHART**

Depth Chart was compiled by the New York Jets Communications Department

## OFFENSE

| WR | 19 | Breshad Perriman | 17 | Vyncint Smith        |    |                     |
|----|----|------------------|----|----------------------|----|---------------------|
| LT | 77 | Mekhi Becton     | 69 | Conor McDermott      |    |                     |
| LG | 67 | Pat Elflein      | 72 | <u>Cameron Clark</u> |    |                     |
| C  | 60 | Connor McGovern  | 61 | Jimmy Murray         |    |                     |
| RG | 68 | Josh Andrews     | 72 | <u>Cameron Clark</u> |    |                     |
| RT | 76 | George Fant      | 75 | Chuma Edoga          |    |                     |
| TE | 89 | Chris Herndon    | 84 | Ryan Griffin         | 87 | Daniel Brown        |
|    |    |                  | 85 | Trevon Wesco         | 43 | Ross Travis         |
| WR | 82 | Jamison Crowder  | 10 | Braxton Berrios      |    |                     |
| WR | 11 | Denzel Mims      | 16 | Jeff Smith           | 86 | Lawrence Cager      |
| QB | 14 | Sam Darnold      | 5  | Joe Flacco           | 4  | <u>James Morgan</u> |
| RB | 21 | Frank Gore       | 25 | Ty Johnson           | 36 | Josh Adams          |

# DEFENSE

| DL  | 95 | Quinnen Williams | 70 | Trevon Coley         |    |                  |
|-----|----|------------------|----|----------------------|----|------------------|
| DL  | 97 | Nathan Shepherd  | 91 | John Franklin-Myers  |    |                  |
| DL  | 96 | Henry Anderson   | 92 | <u>Jabari Zuniga</u> |    |                  |
| OLB | 50 | Frankie Luvu     | 47 | Bryce Huff           |    |                  |
| ILB | 44 | Harvey Langi     | 58 | Bryce Hager          |    |                  |
| ILB | 46 | Neville Hewitt   |    |                      |    |                  |
| OLB | 93 | Tarell Basham    |    |                      |    |                  |
| СВ  | 31 | Bless Austin     | 40 | Javelin Guidry       | 27 | Corey Ballentine |
| СВ  | 37 | Bryce Hall       | 38 | <u>Lamar Jackson</u> | 26 | Elijah Campbell  |
| S   | 23 | Arthur Maulet    | 41 | Matthias Farley      |    |                  |
| S   | 20 | Marcus Mave      | 49 | J.T. Hassell         |    |                  |

## SPECIAL TEAMS

| K  | 9  | Sam Ficken      | 3  | Chase McLaughlin |
|----|----|-----------------|----|------------------|
| P  | 7  | Braden Mann     |    |                  |
| Н  | 7  | Braden Mann     |    |                  |
| PR | 10 | Braxton Berrios |    |                  |
| KR | 10 | Braxton Berrios | 27 | Corey Ballentine |
| LS | 42 | Thomas Hennessy |    |                  |

**KEY:** Rookie

# ALPHABETICAL ROSTER



| NO.       | NAME                                | POS      | HT          | WT         | AGE      | EXP       | COLLEGE                     | <b>HOMETOWN</b>                       | HOW ACQ.                  |
|-----------|-------------------------------------|----------|-------------|------------|----------|-----------|-----------------------------|---------------------------------------|---------------------------|
| 36        | Adams, Josh                         | RB       | 6-2         | 225        | 24       | 3         | Notre Dame                  | Warrington, PA                        | FA-19                     |
| 96        | Anderson, Henry                     | DL       | 6-6         | 301        | 29       | 6         | Stanford                    | Atlanta, GA                           | T-18 (IND)                |
| 68        | Andrews, Josh                       | OL       | 6-2         | 298        | 29       | 5         | Oregon State                | Los Angeles, CA                       | UFA-20 (IND)              |
| 31        | Austin, Bless                       | CB       | 6-1         | 198        | 24       | 2         | Rutgers                     | Queens, NY                            | D6-19                     |
| 27        | Ballentine, Corey                   | СВ       | 6-0         | 191        | 24       | 2         | Washburn                    | Topeka, KS                            | W-20 (NYG)                |
| 93        | Basham, Tarell                      | LB       | 6-4         | 266        | 26       | 4         | Ohio                        | Rocky Mount, VA                       | W-18 (IND)                |
| 77        | Becton, Mekhi                       | T        | 6-7         | 363        | 21       | R         | Louisville                  | Highland Springs, VA                  | D1-20                     |
| 10<br>87  | Berrios, Braxton                    | WR       | 5-9         | 190        | 25<br>28 | 3         | Miami (FL)<br>James Madison | Raleigh, NC                           | W-19 (NE)<br>UFA-19 (CHI) |
| 86        | Brown, Daniel<br>Cager, Lawrence    | TE<br>WR | 6-5<br>6-5  | 247<br>220 | 28       | 6<br>R    |                             | Windsor, VA                           | UdFA-19 (CHI)             |
| 26        | Campbell, Elijah                    | CB       | 5-11        | 190        | 25<br>25 | 1         | Georgia<br>Northern Iowa    | Baltimore, MD<br>St. Paul, MN         | FA-20                     |
| 72        | Clark, Cameron                      | OL.      | 6-4         | 308        | 23       | R         | Charlotte                   | Greensboro, NC                        | D4c-20                    |
| 70        | Coley, Trevon                       | DL       | 6-1         | 310        | 26       | 4         | Florida Atlantic            | Miami, FL                             | W-20 (ARZ)                |
| 82        | Crowder, Jamison                    | WR       | 5-9         | 177        | 27       | 6         | Duke                        | Monroe, NC                            | UFA-19 (WAS)              |
| 14        | Darnold, Sam                        | QB       | 6-3         | 225        | 23       | 3         | Southern California         | Capistrano Beach, CA                  |                           |
| 75        | Edoga, Chuma                        | T        | 6-3         | 308        | 23       | 2         | Southern California         | Atlanta, GA                           | D3b-19                    |
| 67        | Elflein, Pat                        | OL       | 6-3         | 303        | 26       | 4         | Ohio State                  | Pickerington, OH                      | W-20 (MIN)                |
| 76        | Fant, George                        | Т        | 6-5         | 322        | 28       | 5         | Western Kentucky            | Bowling Green, KY                     | UFA-20 (SEA)              |
| 41        | Farley, Matthias                    | S        | 5-11        | 204        | 28       | 5         | Notre Dame                  | Charlotte, NC                         | FA-19                     |
| 9         | Ficken, Sam                         | K        | 6-1         | 192        | 28       | 2         | Penn State                  | Valparaiso, IN                        | FA-19                     |
| 5         | Flacco, Joe                         | QB       | 6-6         | 245        | 35       | 13        | Delaware                    | Audubon, NJ                           | FA-20                     |
| 91        | Franklin-Myers, John                | DL       | 6-4         | 288        | 24       | 3         | Stephen F. Austin           | Greenville, TX                        | W-19 (LAR)                |
| 21        | Gore, Frank                         | RB       | 5-9         | 212        | 37       | 16        | Miami (FL)                  | Coral Gables, FL                      | FA-20                     |
| 84        | Griffin, Ryan                       | TE       | 6-6         | 255        | 30       | 8         | Connecticut                 | Londonderry, NH                       | FA-19                     |
| 40        | Guidry, Javelin                     | CB       | 5-9         | 191        | 22       | R         | Utah                        | Murietta, CA                          | UdFA-20                   |
| 58        | Hager, Bryce                        | LB       | 6-1         | 237        | 28       | 6         | Baylor                      | Austin, TX                            | FA-20                     |
| 37        | Hall, Bryce                         | CB       | 6-1         | 202        | 23       | R         | Virginia                    | Harrisburg, PA                        | D5-20                     |
| 49        | Hassell, J.T.                       | S        | 5-11        | 200        | 25       | 1         | Florida Tech                | Astronaut, FL                         | FA-20                     |
| 42        | Hennessy, Thomas                    | LS       | 6-2         | 246        | 26       | 4         | Duke                        | Bardonia, NY                          | T-17 (IND)                |
| 89        | Herndon, Chris                      | TE       | 6-4         | 253        | 24       | 3         | Miami (FL)                  | Norcross, GA                          | D4-18                     |
| 46        | Hewitt, Neville                     | LB       | 6-2         | 234        | 27       | 6         | Marshall                    | Conyers, GA                           | FA-18                     |
| 47        | Huff, Bryce                         | DL       | 6-3         | 255        | 22       | R         | Memphis                     | Mobile, AL                            | UdFA-20                   |
| 38<br>25  | Jackson, Lamar<br>Johnson, Ty       | CB<br>RB | 6-2<br>5-10 | 208<br>26  | 22<br>23 | R<br>2    | Nebraska<br>Maryland        | Elk Grove, CA<br>Cumberland, MD       | UdFA-20<br>W-20 (DET)     |
| 44        | Langi, Harvey                       | LB       | 6-2         | 250        | 28       | 3         | BYU                         | West Jordan, UT                       | FA-18                     |
| 50        | Luvu, Frankie                       | LB       | 6-3         | 236        | 24       | 3         | Washington State            | Tafuna, American San                  |                           |
| 7         | Mann, Braden                        | P        | 5-11        | 198        | 23       | R         | Texas A&M                   | Houston, TX                           | D6-20                     |
| 23        | Maulet, Arthur                      | DB       | 5-10        | 190        | 27       | 3         | Memphis                     | New Orleans, LA                       | FA-18                     |
| 20        | Maye, Marcus                        | S        | 6-0         | 207        | 27       | 4         | Florida                     | Melbourne, FL                         | D2-17                     |
| 69        | McDermott, Conor                    | OL       | 6-8         | 310        | 28       | 4         | UCLA                        | Nashville, TN                         | W-19 (BUF)                |
| 60        | McGovern, Connor                    | OL       | 6-4         | 306        | 27       | 5         | Missouri                    | Fargo, ND                             | UFA-20 (DEN)              |
| 3         | McLaughlin, Chase                   | K        | 6-0         | 190        | 24       | 2         | Illinois                    | Cypress, TX                           | W-20 (JAX)                |
| 11        | Mims, Denzel                        | WR       | 6-3         | 207        | 23       | R         | Baylor                      | Daingerfield, TX                      | D2-20                     |
| 4         | Morgan, James                       | QB       | 6-4         | 229        | 23       | R         | Florida International       | Green Bay, WI                         | D4b-20                    |
| 61        | Murray, Jimmy                       | OL       | 6-5         | 305        | 25       | 2         | Holy Cross                  | Wilmette, IL                          | FA-19                     |
| 19        | Perriman, Breshad                   | WR       | 6-1         | 215        | 27       | 6         | UCF                         | Lithonia, GA                          | UFA-20 (TB)               |
| 97        | Shepherd, Nathan                    | DL       | 6-4         | 315        | 27       | 3         | Fort Hays State             | Ajax, Canada                          | D3-18                     |
| 16        | Smith, Jeff                         | WR       | 6-1         | 195        | 23       | 1         | Boston College              | St. Petersburg, FL                    | UdFA-19                   |
| 17        | Smith, Vyncint                      | WR       | 6-3         | 202        | 24       | 3         | Limestone College           | Columbia, SC                          | FA-19                     |
| 43        | Travis, Ross                        | TE       | 6-6         | 248        | 31       | 4         | Penn State                  | Chaska, MN                            | W-19 (IND)                |
| 85        | Wesco, Trevon                       | TE       | 6-3         | 267        | 25       | 2         | West Virginia               | Martinsburg, WV                       | D4-19                     |
| 95        | Williams, Quinnen                   | DL       | 6-3         | 303        | 23       | 2         | Alabama                     | Birmingham, AL                        | D1-19                     |
| 92        | Zuniga, Jabari                      | DL       | 6-3         | 264        | 23       | R         | Florida                     | Marietta, GA                          | D3b-20                    |
| DDA       | CTICE COLLAD                        |          |             |            | ROS      | STER - 53 | •                           |                                       |                           |
|           | CTICE SQUAD Castillo, Sergio        | K/P      | 5-11        | 184        | 30       | 1         | West Texas A&M              | La Joya, TX                           | FA-20                     |
| 6<br>88   | Davis, Connor                       | TE       | 6-8         | 260        | 26       | 1         | Stony Brook                 | Falston, MD                           | FA-20<br>FA-20            |
| 56        | Dawkins, Noah                       | LB       | 6-1         | 235        | 23       | 2         | The Citadel                 | Spartanburg, SC                       | FA-20                     |
| 54        | Finch, Sharif                       | LB       | 6-4         | 250        | 25       | 3         | Temple                      | Henrico, VA                           | FA-20                     |
| 35        | Guerriero, Pete                     | RB       | 5-10        | 190        | 22       | R         | Monmouth                    | Lyndhurst, NJ                         | FA-20                     |
| 78<br>/ 5 | Hance, Blake                        | OL<br>TE | 6-5         | 310        | 24       | 1         | Northwestern                | Jacksonville, IL                      | FA-20                     |
| 45<br>65  | Kaufusi, Bronson<br>Kaufusi, Corbin | TE<br>OL | 6-6<br>6-9  | 275<br>275 | 29<br>27 | 3<br>1    | BYU<br>BYU                  | Provo, UT<br>Provo, UT                | FA-18<br>FA-19            |
| 33        | Lewis, Zane                         | CB       | 6-1         | 190        | 22       | R         | Air Force                   | Richmond, VA                          | W-20 (ARZ)                |
| 83        | Malone, Josh                        | WR       | 6-3         | 205        | 24       | 3         | Tennessee                   | Gallatin, TN                          | FA-19                     |
| 81        | Montgomery, D.J.                    | WR       | 6-1         | 201        | 24       | 2         | Austin Peay State           | Durant, MS                            | W-20 (CLV)                |
| 18        | Scott, Jaleel                       | WR       | 6-5         | 210        | 25       | 3         | New Mexico State            | Rock Hill, SC                         | FA-20                     |
| 55<br>70  | Sheldon, Brady                      | LB       | 6-5<br>4 1  | 231        | 27       | 1         | Ferris State                | Novi, MI                              | FA-20                     |
| 79<br>8   | Smart, Tanzel<br>White, Mike        | DL<br>QB | 6-1<br>6-5  | 295<br>218 | 26<br>25 | 4<br>2    | Tulane<br>Western Kentucky  | Baton Rouge, LA<br>Pembroke Pines, FL | FA-20<br>FA-19            |
| J         | TTILLE, ITING                       | QD       | 0-0         | 210        | ۷.5      | ۷         | Western Nemucky             | ו פוווטוטאפ ו־ווופט, ו"ב              | FA-17                     |
|           |                                     |          |             |            |          |           |                             |                                       |                           |



# NUMERICAL ROSTER

| NO.      | NAME                               | POS      | НТ           | WT         | AGE      | EXP         | COLLEGE                  | HOMETOWN GP/G                     | S/DNP/IA              |
|----------|------------------------------------|----------|--------------|------------|----------|-------------|--------------------------|-----------------------------------|-----------------------|
| 3        | Chase McLaughlin                   | K        | 6-0          | 190        | 24       | 2           | Illinois                 | Cypress, TX                       | 0/0/0/0               |
| 4        | James Morgan                       | QB       | 6-4          | 229        | 23       | R           | Florida International    | Green Bay, WI                     | 0/0/0/14              |
| 5        | Joe Flacco                         | QB       | 6-6          | 245        | 35       | 13          | Delaware                 | Audubon, NJ                       | 5/4/6/3               |
| 7<br>9   | Braden Mann<br>Sam Ficken          | P<br>K   | 5-11<br>6-1  | 198<br>192 | 23<br>28 | R<br>2      | Texas A&M<br>Penn State  | Houston, TX<br>Valparaiso, IN     | 14/0/0/0<br>8/0/0/3   |
| 10       | Braxton Berrios                    | WR       | 5-9          | 190        | 25       | 3           | Miami (FL)               | Raleigh, NC                       | 14/2/0/0              |
| 11       | Denzel Mims                        | WR       | 6-3          | 207        | 23       | R           | Baylor                   | Daingerfield, TX                  | 7/6/0/1               |
| 14       | Sam Darnold                        | QB       | 6-3          | 225        | 23       | 3           | Southern California      | Capistrano Beach, CA              | 10/10/0/4             |
| 16       | Jeff Smith                         | WR       | 6-1          | 195        | 23       | 1           | Boston College           | St. Petersburg, FL                | 10/4/1/0              |
| 17       | Vyncint Smith                      | WR       | 6-3          | 202        | 24       | 3           | Limestone College        | Columbia, SC                      | 5/0/0/4               |
| 19       | Breshad Perriman                   | WR       | 6-1          | 215        | 27       | 6           | UCF                      | Lithonia, GA                      | 10/10/0/4             |
| 20       | Marcus Maye                        | S        | 6-0          | 207        | 27       | 4           | Florida                  | Melbourne, FL                     | 14/14/0/0             |
| 21<br>23 | Frank Gore<br>Arthur Maulet        | RB<br>DB | 5-9<br>5-10  | 212<br>190 | 37<br>27 | 16<br>3     | Miami (FL)               | Coral Gables, FL                  | 14/13/0/0<br>9/3/0/0  |
| 25<br>25 | Ty Johnson                         | RB       | 5-10<br>5-10 | 215        | 23       | 2           | Memphis<br>Maryland      | New Orleans, LA<br>Cumberland, MD | 9/0/0/1               |
| 26       | Elijah Campbell                    | CB       | 5-11         | 190        | 25       | 1           | Northern Iowa            | St. Paul, MN                      | 1/0/0/2               |
| 27       | Corey Ballentine                   | CB       | 6-0          | 191        | 24       | 2           | Washburn                 | Topeka, KS                        | 4/0/1/0               |
| 31       | Bless Austin                       | CB       | 6-1          | 198        | 24       | 2           | Rutgers                  | Queens, NY                        | 10/9/0/1              |
| 36       | Josh Adams                         | RB       | 6-2          | 225        | 24       | 3           | Notre Dame               | Warrington, PA                    | 6/0/0/0               |
| 37       | Bryce Hall                         | CB       | 6-1          | 202        | 23       | R           | Virginia                 | Harrisburg, PA                    | 6/5/0/0               |
| 38       | Lamar Jackson                      | CB       | 6-2          | 208        | 22       | R           | Nebraska                 | Elk Grove, CA                     | 11/5/0/0              |
| 40       | Javelin Guidry                     | СВ       | 5-9          | 191        | 22       | R           | Utah                     | Murietta, CA                      | 10/2/1/0              |
| 41<br>42 | Matthias Farley<br>Thomas Hennessy | S<br>LS  | 5-11<br>6-2  | 204<br>246 | 28<br>26 | 5<br>4      | Notre Dame<br>Duke       | Charlotte, NC<br>Bardonia, NY     | 14/1/0/0<br>14/0/0/0  |
| 43       | Ross Travis                        | TE       | 6-6          | 248        | 31       | 4           | Penn State               | Chaska, MN                        | 1/0/0/4               |
| 44       | Harvey Langi                       | LB       | 6-2          | 250        | 28       | 3           | BYU                      | West Jordan, UT                   | 14/6/0/0              |
| 46       | Neville Hewitt                     | LB       | 6-2          | 234        | 27       | 6           | Marshall                 | Conyers, GA                       | 14/14/0/0             |
| 47       | Bryce Huff                         | DL       | 6-3          | 255        | 22       | R           | Memphis                  | Mobile, AL                        | 12/0/0/2              |
| 49       | J.T. Hassell                       | S        | 5-11         | 200        | 25       | 1           | Florida Tech             | Astronaut, FL                     | 1/0/0/1               |
| 50       | Frankie Luvu                       | LB       | 6-3          | 236        | 24       | 3           | Washington State         | Tafuna, American Samoa            | 11/2/0/0              |
| 58       | Bryce Hager                        | LB       | 6-1          | 237        | 28       | 6           | Baylor                   | Austin, TX                        | 8/0/0/0               |
| 60<br>61 | Connor McGovern<br>Jimmy Murray    | OL<br>OL | 6-4<br>6-5   | 306<br>305 | 27<br>25 | 5<br>2      | Missouri<br>Holy Cross   | Fargo, ND                         | 14/14/0/0<br>0/0/7/2  |
| 67       | Pat Elflein                        | OL<br>OL | 6-3          | 303        | 26       | 4           | Ohio State               | Wilmette, IL<br>Pickerington, OH  | 4/4/0/0               |
| 68       | Josh Andrews                       | 0L       | 6-2          | 298        | 29       | 5           | Oregon State             | Los Angeles, CA                   | 14/3/0/0              |
| 69       | Conor McDermott                    | 0L       | 6-8          | 310        | 28       | 4           | UCLA                     | Nashville, TN                     | 13/1/1/0              |
| 70       | Trevon Coley                       | DL       | 6-1          | 310        | 26       | 4           | Florida Atlantic         | Miami, FĹ                         | 0/0/0/0               |
| 72       | Cameron Clark                      | OL       | 6-4          | 308        | 23       | R           | Charlotte                | Greensboro, NC                    | 0/0/1/7               |
| 75       | Chuma Edoga                        | T        | 6-3          | 308        | 23       | 2           | Southern California      | Atlanta, GA                       | 9/4/4/1               |
| 76       | George Fant                        | T        | 6-5          | 322        | 28       | 5           | Western Kentucky         | Bowling Green, KY                 | 12/12/0/2             |
| 77<br>82 | Mekhi Becton                       | T<br>WR  | 6-7<br>5-9   | 363<br>177 | 21<br>27 | R<br>6      | Louisville               | Highland Springs, VA              | 12/11/0/2             |
| 84       | Jamison Crowder<br>Ryan Griffin    | TE       | 6-6          | 255        | 30       | 8           | Duke<br>Connecticut      | Monroe, NC<br>Londonderry, NH     | 10/6/0/4<br>14/6/0/0  |
| 85       | Trevon Wesco                       | TE       | 6-3          | 267        | 25       | 2           | West Virginia            | Martinsburg, WV                   | 10/3/0/0              |
| 86       | Lawrence Cager                     | WR       | 6-5          | 220        | 23       | R           | Georgia                  | Baltimore, MD                     | 2/1/1/1               |
| 87       | Daniel Brown                       | TE       | 6-5          | 247        | 28       | 6           | James Madison            | Windsor, VA                       | 14/1/0/0              |
| 89       | Chris Herndon                      | TE       | 6-4          | 253        | 24       | 3           | Miami (FL)               | Norcross, GA                      | 14/10/0/0             |
| 91       | John Franklin-Myers                | DL       | 6-4          | 288        | 24       | 3           | Stephen F. Austin        | Greenville, TX                    | 12/2/0/1              |
| 92       | Jabari Zuniga                      | DL       | 6-3          | 264        | 23       | R           | Florida                  | Marietta, GA                      | 7/0/0/0               |
| 93       | Tarell Basham                      | LB       | 6-4          | 266        | 26       | 4           | Ohio                     | Rocky Mount, VA                   | 14/7/0/0              |
| 95<br>96 | Quinnen Williams<br>Henry Anderson | DL<br>DL | 6-3<br>6-6   | 303<br>301 | 23<br>29 | 2<br>6      | Alabama<br>Stanford      | Birmingham, AL<br>Atlanta, GA     | 13/13/0/1<br>14/6/0/0 |
| 97       | Nathan Shepherd                    | DL       | 6-4          | 315        | 27       | 3           | Fort Hays State          | Ajax, Canada                      | 12/1/0/2              |
| //       | Nathan Shepherd                    | DL       | 0 4          | 010        |          | STER - 53   | •                        | Ajax, Carlada                     | 12/1/0/2              |
| PRA      | CTICE SQUAD                        |          |              |            | ROS      | ) I EK - 33 | •                        |                                   |                       |
| 6        | Sergio Castillo                    | K/P      | 5-11         | 184        | 30       | 1           | West Texas A&M           | La Joya, TX                       | 6/0/0/1               |
| 8        | Mike White                         | QB       | 6-5          | 218        | 25       | 2           | Western Kentucky         | Pembroke Pines, FL                | 0/0/6/0               |
| 18       | Jaleel Scott                       | WR       | 6-5          | 210        | 25       | 3           | New Mexico State         | Rock Hill, SC                     | 1/1/1/0               |
| 33<br>35 | Zane Lewis<br>Pete Guerriero       | CB<br>RB | 6-1<br>5-10  | 190<br>190 | 22<br>22 | R<br>R      | Air Force<br>Monmouth    | Richmond, VA<br>Lyndhurst, NJ     | 0/0/0/0<br>0/0/0/0    |
| 45       | Bronson Kaufusi                    | TE       | 6-6          | 275        | 29       | 3           | BYU                      | Provo, UT                         | 0/0/0/0               |
| 54       | Sharif Finch                       | LB       | 6-4          | 250        | 25       | 3           | Temple                   | Henrico, VA                       | 1/0/0/0               |
| 55       | Brady Sheldon                      | LB       | 6-5          | 231        | 27       | 1           | Ferris State             | Novi, MI                          | 0/0/0/0               |
| 56<br>65 | Noah Dawkins<br>Corbin Kaufusi     | LB<br>OL | 6-1<br>6-9   | 235<br>275 | 23<br>27 | 2<br>1      | The Citadel<br>BYU       | Spartanburg, SC<br>Provo, UT      | 3/0/0/0<br>0/0/0/0    |
| 78       | Blake Hance                        | 0L       | 6-5          | 310        | 24       | 1           | Northwestern             | Jacksonville, IL                  | 0/0/0/0               |
| 79       | Tanzel Smart                       | DL       | 6-1          | 295        | 26       | 4           | Tulane                   | Baton Rouge, LA                   | 2/0/0/0               |
| 81<br>92 | D.J. Montgomery                    | WR       | 6-1          | 201        | 24       | 2           | Austin Peay State        | Durant, MS                        | 0/0/0/0               |
| 83<br>88 | Josh Malone<br>Connor Davis        | WR<br>TE | 6-3<br>6-8   | 205<br>260 | 24<br>26 | 3<br>1      | Tennessee<br>Stony Brook | Gallatin, TN<br>Falston, MD       | 4/0/0/0<br>0/0/0/0    |
| 50       | _ 5                                |          | 5 5          | 200        | 20       |             | 5.5, 5.00k               | . attention, mile                 | 0, 0, 0, 0            |

