GAME INFORMATION



# WEEK 12 | METLIFE STADIUM SUNDAY, NOVEMBER 27, 2022

FOX | 1:00 P.M.

GAME INFO	4
BY THE NUMBERS	7
GAME PREVIEW	8
MATCHUP HISTORY	9
PROBABLE STARTERS	10
STAFF BIOS	
ROBERT WOOD JOHNSON	13
CHRISTOPHER W. JOHNSON	14
HYMIE ELHAI	15
JOE DOUGLAS	16
ROBERT SALEH	18
COACHING CAPSULES	20
PLAYER INFO	
PLAYER NOTES	28
STATS PACK	
2022 SEASON STATISTICS	
	45
2022 SEASON STATISTICS	45
2022 SEASON STATISTICS 2022 DEFENSIVE STATISTICS	45 46 47
2022 SEASON STATISTICS 2022 DEFENSIVE STATISTICS 2022 PLAYER PARTICIPATION	
2022 SEASON STATISTICS 2022 DEFENSIVE STATISTICS 2022 PLAYER PARTICIPATION PRONUNCIATION GUIDE	
2022 SEASON STATISTICS 2022 DEFENSIVE STATISTICS 2022 PLAYER PARTICIPATION PRONUNCIATION GUIDE 2022 GAME-BY-GAME STARTERS	
2022 SEASON STATISTICS 2022 DEFENSIVE STATISTICS	
2022 SEASON STATISTICS 2022 DEFENSIVE STATISTICS 2022 PLAYER PARTICIPATION PRONUNCIATION GUIDE 2022 GAME-BY-GAME STARTERS 2022 SEASON SUPERLATIVES THE LAST TIME	
2022 SEASON STATISTICS	

### **COMMUNICATIONS CENTER**

To assist in covering the team, the Jets communications staff established the NEW YORK JETS COMMUNICATIONS CENTER (<u>https://jets.1rmg.com/).</u>

A convenient, easy-to-use resource for media, the site will provide regularly updated access to:

- Media Schedules
- Press Releases
- Jets in the Community News
- Rosters & Pronunciations
- Player & Coach Bios
- New York Jets Media Information
- NFL Record & Fact Book
- Player/Coach Availability Video & Transcripts
- Statistics
- Game Releases
- Injury Reports

The Communications Center also serves as a gameday resource, where media can access flip cards, in-game stats as well as gamebooks, postgame notes and quotes.

### **COMMUNICATIONS STAFF**





RYAN

**STEFANACC** 

DANIELLE

**BONNET** 



### **PRESENTING PARTNER**

jetBlue



Weeks 5-15 & 17 Subject to NFL Flex Schedule. Week 18 Date and Time TBD.





2022 NEW YORK JETS

0-0

# GAME NOTES

### DARRELLE REVIS RING OF HONOR:



The New York Jets will induct former cornerback **Darrelle Revis** into the team's Ring of Honor presented by Webster Bank during a special halftime ceremony this Sunday.

All fans who scan their tickets will receive a complimentary Ring of Honor NFT courtesy of TicketMaster.

Revis, a first-round selection by the Jets in 2007, spent eight of 11 NFL seasons with the team and was a seven-time Pro Bowl selection (2008-11, 2013-15), four-time first team All Pro (2009-11, 2014) and a Super Bowl Champion (2014).

In his eight seasons with the Jets, Revis started all 108 games he appeared in and ranked third in franchise history with 25 interceptions. Revis was named Curtis Martin Team MVP twice in his career (2009, 2011).



#### THANKSGIVING FOOD BANK VISIT:

On Tuesday, the New York Jets partnered with Food Bank For New York City to serve meals at Food Bank's Community Kitchen and Pantry in West Harlem to give back to residents and families in need ahead of the holiday. Additionally, the Jets donated \$15,000 to Food Bank for New York City.

Jets players – Quincy Williams, Solomon Thomas, Braden Mann, Thomas Hennessy, Tanzel Smart, and Adam Pankey – unloaded turkeys and fixings from Food Bank's truck and served a grab and go Thanksgiving meal.

For more than fifteen years, Food Bank has partnered with the New York Jets to provide food for people in need during the Thanksgiving Holiday.





### **GAME AT A GLANCE**

All-Time Record	vs. CHI:		3-9	
All-Time HOME F	Record vs. CHI:		1-4	
First Time vs. CH	II:	W, 23-21 at	CHI (09/22/74)	
Last Time vs. CH	l:	L, 10-24 vs. CHI (10/28/18)		
Current Streak:			Lost Five	
Coach	Exp.	W/L	Post W/L	
Robert Saleh	2nd Season	10-17	0-0	

#### Matt Eberflus 1st Season 3-8 BROADCAST COVERAGE

#### **TELEVISION:** FOX

Play-by-Play: Joe Davis	Analyst: Daryl Johnston
Sideline: Pam Oliver	
Producer: Pete Macheska	Director: Artie Kempner

JETS RADIO: 98.7 FM WEPN (ESPN Radio) Play-by-Play: Bob Wischusen Analyst: Marty Lyons Producer: Joe Loughran

Pre-and Post-Game: Greg Buttle & Dan Graca

NATIONAL RADIO: Compass Media Network Play-by-Play: Chris Carrino Analyst: Bri

Chris Carrino Analyst: Brian Baldinger

LOS JETS EN ESPAÑOL: Official Jets App | ESPN New York App | 1050 AM Play-by-play: Clemson Smith-Muñiz Analyst: Robert Abramowitz

### PRE-AND POST-GAME PROGRAMMING:

Pregame Central presented by Bud Light (nyjets.com | Official Jets App | Facebook | Twitter | YouTube)

Jets Pre and Post Game (SNY)\* Jets Overtime presented by Sirius XM

(nyjets.com | Official Jets App | Facebook | Twitter | YouTube) \* Geographic and device restrictions apply

**PROTECTING THEIR OWN TERRITORY:** The Jets defense has continuted to make their presence known by opponents each week, ranking in the **top five** in a number of categories this season once opponents cross midfield.

Overall, the team has allowed just 3.76 yards per play in their own territory, the **lowest average in the League** and almost a full yard less than the League average.

Sacks/Attempt	2nd	12.1%	6.6%
4th Down Pct.	2nd	20.0%	47.4%
Def. Success	2nd	63.1%	55.9%
Yards/Att.	5th	5.48	6.10

**PROTECTION UPFRONT:** The Jets offensive line has allowed a sack on just 6.7% of offensive plays this season, the **eighth-best** mark in the NFL. Additionally, their 25 sacks allowed is the **10th-best** in the League through the first 11 weeks.

### **GAME NOTES**

### HEADLINES (CONT.)

**PASS RUSH:** The Jets are the **only team in the NFL** this season to record eight tackles for loss and six sacks in **multiple games** this season, after doing so Week Eight vs. NE (10/30) and Week 11 at NE (11/20).

Additionally, the Jets are **one of only three** teams in the League to have multiple games with **six or more sacks** and are **fourth in the NFL** this season with 32.0 sacks.

Since Week Four, the team is **first in the League** in quarterback hits (58), while their 27.0 sacks are the **third-most**.

#### QUARTERBACK HITS SINCE WEEK FOUR

(according to TruMedia)

QB Hits	Sacks
58	27.0
57	21.0
56	23.0
51	29.0
46	17.0
	<b>58</b> 57 56 51

The Jets have had **10 different players** record at least one sack since Week Four, **one of seven** teams in the NFL to do so.

#### New York Jets Sack Leaders Since Week Four:

Quinnen Williams (5.0), Carl Lawson (4.0), John Franklin-Myers (3.0), Bruce Huff (2.0), Jermaine Johnson (2.0), Micheal Clemons (2.0), Quincy Williams (1.0), C.J. Mosley (1.0), Nathan Shepherd (1.0), Sheldon Rankins (1.0).

In each of their last three games, the Jets have produced **5.0+ sacks** (**17.0 total**), the **longest such streak in the NFL** this season and the first of at least three+ games since PIT in 2020 (Weeks Two-Five).

**LEADING THE LEAGUE:** With his pass defensed in Week 11 at NE (11/20), rookie cornerback **Sauce Gardner leads the NFL** in passes defensed this season with 14. His 14 on the season are **tied for the second-most** by a rookie through Week 11 since 2000.

#### PASSES DEFENSED | 2022 SEASON

#### (according to TruMedia)

	_	
Player	Team	PDs
Sauce Gardner	Jets	14
Trevon Diggs	DAL	13
Patrick Peterson	MIN	12
James Bradberry	PHI	11
Jaire Alexander	GB	10

On the season, **Gardner** is **one of two rookies** in the NFL to record at least 45 tackles, three tackles for loss, two interceptions and a quarterback hit.

Among the rookies in the NGS era (since 2016), **Gardner** currently has the **sixth-best** passer rating allowed in coverage among the 69 players targeted at least 40 times in their rookie season.

Player	Team	Season	Tgs	Rate
J.C. Jackson	NE	2018	45	37.7
Marlon Humphrey	BLT	2017	67	50.0
Avonte Maddox	PHI	2018	41	55.1
Tariq Woolen	SEA	2022	45	58.5
Marshon Lattimore	NO	2017	71	58.7
Sauce Gardner	Jets	2022	55	59.9

**PRESSURE RATE:** This season, defensive lineman **Quinnen Williams** ranks in the **top 20** among all single seasons by defensive linemen with at least 200 pass rush snaps in a season since 2016 (465 players) in pressure percentage, hurry percentage, and sack percentage.

When comparing pressures, hurries and sacks, **Williams** has produced the **fifth-best** pass rushing season in the NGS era (since 2016).

Player	Team	Season	Press%	Rank	Hurry%	Rank	Sk%	Rank
A. Donald	LAR	2018	15.98	2	9.47	4	3.85	2
A. Donald	LAR	2019	15.29	3	10.03	1	2.63	16
A. Donald	LAR	2017	16.40	1	9.01	5	2.54	20
C. Campbell	JAX	2017	14.22	12	7.80	16	4.13	1
Q. Williams	Jets	2022	13.47	15	7.76	18	3.27	6

Over the first 10 games, **Williams** has posted 8.0 sacks, a new singleseason best, and tied for the **eighth-most** sacks in the first 10 games by a Jet since 1982.

Additionally, **Williams**' 68.5 sack yards are the **most by a Jet** through the first 11 weeks of season since 2000.

Of the 12 Jets players with at least 7.0 sacks through the first 10 games, only **Williams** is a full-time interior defensive lineman and not an edge rusher.

On the season, **Williams**' 8.0 sacks are **tied for the most** by an interior defensive lineman in the NFL.

**TOP OF THE LEAGUE:** Veteran linebacker and team captain **C.J. Mosley** has recorded the **fourth-most** total tackles in the NFL this season with 97. The total marks the most **Mosley** has posted in his career through the first 11 weeks of a season.

Additionally, with nine tackles in Week 11 at NE (11/20), **Mosley** has now recorded 42 games with nine or more tackles, the **fourth-most** among active players and only one game behind third-place Eric Kendricks.

Since entering the League in 2014, **Mosley** ranks **fifth in the NFL** in total tackles (848), despite missing all but two games in 2019 due to injury and opting out the entire 2020 season.

#### **LEAGUE LEADERS IN TACKLES SINCE 2014**

(according to TruMedia)

Player	Team	Games Played	Tackles
Bobby Wagner	LAR	131	1,203
Lavonte David	ТВ	127	1,007
Demario Davis	NO	139	949
Eric Kendricks	MIN	110	860
C.J. Mosley	Jets	105	848

"

The veterans, a guy like C.J. whose been around enough and seen it all, that's the advantage of a veteran. They've seen it. They've got scars. They understand the game, they can see the game, and knock-on wood with C.J. being a veteran, he still plays like he's 24-years-old. He's still fast, he still hits violently, and he still plays with a lot of enthusiasm and juice. Having guys like him are priceless.

- Head Coach Robert Saleh, 11.16



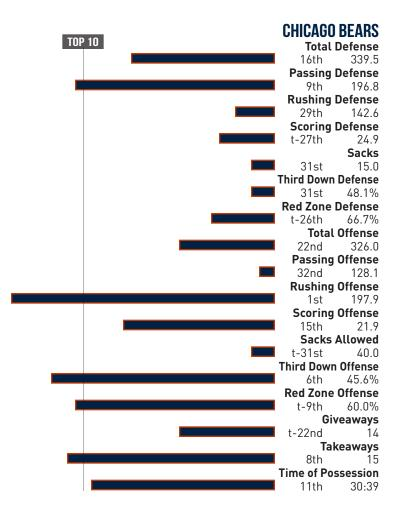
### **BY THE NUMBERS**



### **GAME PREVIEW**

### **GAME MATCHUP**

NEW YO	<b>RK JETS</b>	TO	P 10
Total Off	ense	10	
311.9	28th		
Passing	Offense		
201.5	25th		
Rushing	Offense		
110.3	20th		
Scoring	Offense		
19.0	20th		
Sacks Al	lowed		
25.0	t-16th		
Third Do	wn Offens	e	
32.4%	29th		
Red Zon	e Offense		
55.2%	16th		
Total De	fense		
310.5	8th		
Passing			
200.8	10th		
Rushing	Defense		
109.7	9th		
Scoring	Defense		
18.6	9th		
Sacks			
32.0	t-4th		
Third Do	wn Defens	ie de la constant de	
40.4%	17th		
Red Zon	e Defense		
53.8%	11th		
Takeawa	iys		
14	t-9th		
Giveawa	ys		
13	t-15th		
Time of	Possessior	n	
28:41	27th		



### **STATISTICAL LEADERS**

Statistic
-----------

Statistic	JLIJ	
Passing Yards	Z. Wilson	
Completion Pct. (qualified)	J. Flacco	
Passer Rating (qualified)	J. Flacco	
Passing Touchdowns	J. Flacco	
Rushing Yards	B. Hall	
Rushing Avg. (qualified)	B. Hall	
Rushing Touchdowns	B. Hall	
Receptions	G. Wilson	
Receiving Yards	G. Wilson	
Receiving Avg. (qualified)	C. Davis	
Receiving Touchdowns	T. Conklin	
Yards from Scrimmage	B. Hall	
Tackles	C. Mosley	
Sacks	Q. Williams	
Interceptions	L. Joyner	
Passes Defensed	S. Gardner	
Forced Fumbles	many	
Special Teams Tackles	J. Hardee	
Punt Return Avg. (qualified)	B. Berrios	
Kick Return Avg. (qualified)	B. Berrios	
Scoring • Non-Kicking	B. Hall	
Scoring	G. Zuerlein	

IFTS

1, 58.

No.	Statistic	BEARS	No.
1,279	Passing Yards	J. Fields	1,642
58.7%	Completion Pct. (qualified)	J. Fields	59.6%
77.9	Passer Rating (qualified)	J. Fields	86.2
5	Passing Touchdowns	J. Fields	13
463	Rushing Yards	J. Fields	834
5.8	Rushing Avg. (qualified)	J. Fields	6.8
4	Rushing Touchdowns	J. Fields	7
44	Receptions	D. Mooney	40
533	Receiving Yards	D. Mooney	493
18.5	Receiving Avg. (qualified)	D. Mooney	12.3
3	Receiving Touchdowns	C. Kmet	5
681	Yards from Scrimmage	J. Fields	834
97	Tackles	E. Jackson	77
8.0	Sacks	J. Brisker	3.0
3	Interceptions	E. Jackson	4
14	Passes Defensed	E. Jackson	5
1	Forced Fumbles	E. Jackson	2
11	Special Teams Tackles	D. Houston-Carson	8
11.0	Punt Return Avg. <i>(qualified)</i>	D. Pettis	8.1
23.6	Kick Return Avg. <i>(qualified)</i>	K. Herbert	29.2
30	Scoring • Non-Kicking	J. Fields	42
71	Scoring	C. Santos	65

### **MATCHUP HISTORY**

OVERALL: 3-9	:			<b>HOME:</b> 1-4				<b>AWAY:</b> 2-5			
09/22/74	at Chicago	W	23-21	11/16/97	at Chicago	W	23-15	12/26/10	at Chicago	L	34-38
11/18/79	at Chicago	L	13-23	11/26/00	CHICAGO	W	17-10	09/22/14	CHICAGO	L	19-27
12/14/85	CHICAGO	L	6-19	12/15/02	at Chicago	L	13-20	10/28/18	at Chicago	L	10-24
09/23/91	at Chicago	L	13-19 (OT)		(at Champaigr	n, IL)			5		
09/25/94	CHICAGO	L	7-19	11/19/06	CHICAGO	L	0-10				

### **SINGLE GAME RECORDS**

Pas	ising Yards			
	Player	Cmp/Att	Yds	Date
1.	Geno Smith	26/43	316	09/22/14
2.	Mark Sanchez	24/37	269	12/26/10
Pas	sing Touchdowns			
	Player		TDs	Date
1.	Vinny Testaverde		2	11/26/00
2t.	Seven Tied, Most Recently			
	Sam Darnold		1	10/28/18
Rus	shing Yards			
	Player	Att	Yds	Date
1.	Curtis Martin	21	127	12/15/02
2.	Johnny Johnson	12	126	09/25/94
Rus	shing Touchdowns			
	Player		TDs	Date
1t.	Six Tied, Most Recently			
	Shonn Greene		1	12/26/10
	LaDainian Tomlinson		1	12/26/10
Rec	eptions			
	Player		Rec	Date
1.	Laveranues Coles		8	11/19/06
2t.	Three Tied, Most Recently			
	Jeremy Kerley		7	09/22/14
Rec	eiving Yards:			
	Player		Yds	Date
1.	Bobby Jones	7	99	11/18/79
2.	Dedric Ward	6	93	11/26/00
Rec	eiving Touchdowns			
	Player		TDs	Date
1t.	Nine Tied, Most Recently			
	Chris Herndon		1	10/28/18
Mos	st Field Goals			
	Player		FGs	Date
1.	Nick Folk		4/4	09/22/14
2.	John Hall		3/4	11/16/97

### **LONGEST PLAYS**

Pas	sing Play			
	Player		Yds	Date
1.	Geno Smith to G	reg Salas	51	09/22/14
2.	Geno Smith to Ja	ace Amaro	43	09/22/14
Rus	shing Play			
	Player		Yds	Date
1.	Johnny Johnson		90	09/25/94
2.	Curtis Martin		35	12/15/02
Tŀ	IE LAST TIN	IE		
300	-Yard Passer			
		Player	Date	Yards
By.	JETS:	316 (26-43   1 TD   2 IN	NT), Geno Sm	nith, 09/22/14
By	OPP:	354 (32-60   2 TD   3 IN	T), Erik Kran	ner, 11/16/97
100	+ Quarterback Ra	ting		
		Player	Date	Rating
By.	JETS:	121.1 (16-23   1 TD   0 IN	T), Joe Nam	ath, 09/22/74
By	OPP:	102.7 (16-29   2 TD   0 INT), M	itchell Trubi	sky, 10/28/18

ate			(min. 20 at	tempts)
/06	100-Yard Rusher	Player	Date	Yards
11 1	By JETS:	127 (21 att.	0 TD), Curtis Martin, 7	12/15/02
/14	By OPP:	113 (19 att	t.   1 TD), Matt Forté, 1	12/26/10
ate	100-Yard Receiver			
/79		Player	Date	Yards
/00	By JETS:			Never
/00	By OPP:	105 (8 rec.   0	) TD), Alshon Jeffrey, (	09/22/14
ate	Multi-Touchdown Performance			
ate		Player	Date	TDs
/18	By JETS:			Never
/10	By OPP:		s), Mitchell Trubisky, ′	10/28/18
ate	Special Teams Return Touchdowr			
/14		Player	Date	Туре
/97	By JETS:			Never
, , ,	By OPP:			Never

PostPostseason

### **PROBABLE STARTERS**

#### OFFENSE WR 84 **COREY DAVIS**

6th Season

UFA Signing (2021) • Has missed the last three games with an injury • His 18.5 yards per catch is the fifth-best in the League (min. 15 rec.) • His two receiving touchdowns this season are tied for the second most on the team, both coming in crucial 4th quarter moments, including a 66-yard touchdown reception Week Two vs. CLV (9/18).

WR  7	GARRETT WILSON	Rookie
Salactad 10th	Overall (2022) • Team leader in recentions (44) -	and receiving varde

Selected 10th Overall (2022) • Team leader in receptions (44) and receiving yards (533) • Became the first Jets rookie since 1970 to record multiple 100+ yard receiving games in the first eight weks of a season after doing so Week Two and Week Eight • One of two rookies to register multiple 100+ yards receiving in a game this season • Voted Pepsi Rookie of the Week after Weeks Two and Eight.

Free Agent Signing (2022 Training Camp) • Made his Jets debut Week Five vs. MIA (10/9), starting at left tackle • Started all 203 games he appeared in for HST (2008-17) and SEA (2018-21), one of only five active players (three non-QBs) to have played and started in at least 200 games . The five-time Pro Bowler ranks in the top five among all active offensive linemen in Pro Bowl appearances.

78 LAKEN TOMLINSON 8th Season LG

UFA Signing (2022) • Has started 90 consecutive games at left guard, the secondlongest active streak among all guards • Selected to the Pro Bowl last season after blocking for an offense that ranked seventh in rushing yards (2,166) and tied for fifth in rushing touchdowns (22) • Has appeared in 119 out of 120 possible games throughout his career.

|--|

UFA Signing (2020) • Started all 10 games at center this season • Started all 15 games he appeared in at center last season • Graded by Pro Football Focus as the sixth-best center this season in pass blocking (73.2), minimum 400 snaps.

RG 65 NATE HERBIG	4th Season
-------------------	------------

Waiver Claim from PHI (2022 Offseason) . Made his Jets debut Week Four at PIT (10/2), starting at right guard • Did not play Week 11 at NE (11/20) due to injury • Has appeared in 39 career games (23 starts), making starts at both left and right guard.

appearea mer career	gamee (20 etal te), maning etal te at setti t	one and right gaar at
RT 70	CEDRIC OGBUEHI	8th Season

Signed off HST Practice Squad (2022) • Has appeared in four games (three starts) for the Jets this season • Former first-round draft selection by CIN (2015) who has appeared in 63 games (32 starts) in his career • Made his Jets debut Week Seven at DEN (10/23).

TE <b>I</b> TYLER CONKLIN	5th Season /
---------------------------	--------------

UFA Signing (2022) • Recorded a career-high 79 yards receiving during Week Eight vs. NE (10/30), including two touchdowns • Among all tight ends last season (2021), finished tied for the ninth most receptions (61), gaining 593 yards.

**ELIJAH MOORE** 



Ond Concern
2nd Season

Ρ

Κ

Second-Round Selection (2021) • Made starts at wide receiver in six games this season, totaling 220 receiving yards and 12.2 yards per reception • Led the team in receiving yards (538) last season, the first rookie to do so since 1995 (Wayne Chrebet), and receiving touchdowns (five).

#### 2 QB

ZACH WILSON 🛄 2nd Season /

Selected Second Overall (2021) • Named team captain by his teammates at the start of the 2022 season • Established a career-high passer rating (101.1) and completion percentage (72.0%) during Week Nine vs. BUF (11/6) • Threw for a career-high 355 passing yards Week Eight vs. NE (10/30).

Fourth-Round Selection (2021) • Second on the team in rushing yards this season (349) • His three rushing touchdowns are the second-most on the team • Since entering the League, has forced missed tackles on 26.3% of his rushing attempts, the fifth-best among all running backs with at least 200 carries since 2021.

#### **KEY RESERVES** WR 10 BRAXTON BERRIOS

RB

**5th Season** 

Waiver Claim from NE (2019 Cutdowns); UFA Re-Signing (2022) • Has recorded a passing and two rushing touchdowns this season . One of three active players with passing, rushing, receiving and special teams touchdowns in their careers, something only 12 players have done since 1970, while only five have done it in fewer games than him (52).

QB  9	JOE FLACCO	15th Season

Re-signed as an unrestricted free agent (2022) • Started at quarterback Weeks One-Four in place of an injured Wilson • Finished Weeks One and Two with 300+ passing yards • Became the first quarterback with two passing touchdowns in the final 2:00 of the fourth quarter during Week Two at CLV (9/25) • Super Bowl XLVII MVP.

25	TY JOHNSON	4th Season

Waiver Claim from DET (2020 Season) • Has appeared in 39 games (four starts) for the Jets since 2020, recording 525 rushing yards, 4.17 yards per carry and three touchdowns • Finished fourth in the NFL last season in average yards after catch (9.82).

WR	DENZEL MIMS	3rd Season	1

Second-Round Selection (2020) • Has appeared in 24 games for the Jets, recording 617 receiving yards on 37 receptions • Recorded a 63-yard reception Week Eight vs. NE (10/30), the longest of his career.

RB 23 JAMES ROBINSON 3rd Season

Acquired via Trade from JAX (2022 Season) • Has appeared in 38 career games (32 starts) for JAX and the Jets • Recorded his first touchdown with the Jets Week Nine vs. BUF (11/6) on a seven-yard reception to help give the Jets the lead entering the fourth quarter • Made his Jets debut Week Eight vs. NE (10/30) • From 2020-21, he was the 10th leading rusher in the NFL with 2,177 rushing yards.

TE 87		C.J.	UZOMAH	8th Season	]
	()			 	-

UFA Signing (2022) • Has appeared in nine games this season, recording 10 receptions for 82 yards • Started all 16 games he played last season for CIN and totaled career-bests in all receiving categories, including yards (493), touchdowns (five), and receptions (49) • Hauled in 15 receptions in the 2021 postseason, tied for the eighth most in a single postseason in the last decade by a tight end, as the team advanced to Super Bowl LVI.

QB	5	MIKE WHITE	4th Season
_	-		

Practice Squad FA (2019); RFA Re-Signing (2022) • Started three games at quarterback last season • Named AFC Offensive Player of the Week in Week Eight (2021) after he became the first player in NFL history with 300+ passing yards and a 75% comp. pct. in his first start, after throwing for 405 yards, the first Jet with 400+ yards since 2000.

#### SPECIALISTS LS 42 THOMAS HENNESSY 6th Season

Acquired via Trade from IND (2017 Preseason); Contract Extension (2019) • The longest tenured Jet, he has appeared in every game for the Jets since entering the league (2017), and leads all NFL long snappers in special teams tackles (19) in that span.

#### **BRADEN MANN 3rd Season**

Sixth-Round Selection (2020) • Recorded a 72-yard punt Week Seven at DEN (10/23) • Named AFC Special Teams Player of the Week in Week Two after he recorded a successful onside kick to help set up the game-winning touchdown drive and completed a fake-punt pass, becoming only the fifth punter in Jets history to record a completion in a regular season.

GREG ZUERLEIN Б 11th Season

UFA Signing (2022) • Finished Week Three vs. CIN (9/25) 4/4 on field goals, including two from 50+ yards, becoming just the 11th player in NFL history with at least 40 field goals of 50+ yards (41) • Converted a 57-yard field goal Week Two at CLV (9/18), tied for the longest in franchise history • Third-fastest kicker in NFL history to reach 250 field goals made • Since entering the NFL in 2012, his 281 field goals made rank second.

### **PROBABLE STARTERS**

### DEFENSE DL 95 QUINNEN WILLIAMS

4th Season

Selected Third Overall (2019) • Started in each game this season • Team leader in sacks [8.0] and quarterback hits [18]. Blocked a field goal Week Six at GB [10/16], the first Jets blocked kick since 2018 • Named **AFC Defensive Player of the Month** after October • Named **AFC Defensive Player of the Week** after Week Six • His 3.3% sack rate this season ranks second (behind Myles Garrett) among all defensive linemen this season (min. 220 pass rush snaps).

DL 98	SHELDON RANKINS	7th Season
	(1) - Ctantad alian annual this annual annual	

UFA Signing (2021) • Started nine games this season, recording 25 tackles, three TFL, four QB hits and two sacks • Missed Week 11 due to injury • Part of a defense that ranks fourth in the NFL in pressure rate this season (80.3), according to PFF.

EDGE 58 CARL LAWSON	6th Season
---------------------	------------

UFA Signing (2021) • Second on the team in sacks (5.0) and quarterback hits (17) • His quarterback hits are tied for the seventh-most in the NFL this season • His 13.8% pressure rate this season is the fourth-best in the NFL - among all defensive linemen with at least 220 pass rush snaps.

EDGE JOHN FRANKLIN-MYERS 5th Season /

Waiver Claim from LAR (2019 Cutdowns); Contract Extension (2021) • Started all 10 games this season, recording 22 tackles, 3.5 sacks and 14 quarterback hits • Led the team last year in quarterback hits (14) and QB pressures (43), while tied for the lead in sacks (6.0), posting a single-season best in all three • Since 2020, he is one of seven players to record a 9.0%+ pressure rate when rushing from both the outside and inside.

C.J. MOSLEY	🕒 8th Season /
-------------	----------------

UFA signing (2019) • Made his 100th career start Week Five vs. MIA (10/9) • Leads the team in tackles on the season with 97, the fourth-most in the NFL and highest of his career through Week 11 • Selected captain by his teammates for the third time • Voted by his teammates as the team's **2021 Curtis Martin Most Valuable Player** after he registered a single-season best 168 tackles.

LB 56	QUINCY WILLIAMS	4th Season /

Waiver Claim from JAX (2021 Cutdowns) • Started seven games this season, recording 55 tackles, two sacks, five tackles for loss, and three quarterback hits • One of five LBs from his draft class (2019) with a 100-tackle season • One of just 10 players in the NFL with 150 tackles, 10 TFLs and five passes defensed since 2021.

LB 9	KWON ALEXANDER	8th Season

Free Agent Signing (2022 Training Camp) • Has appeared in each game (eight starts) this season • Tied for fifth on the team in tackles this year (45) • Since entering the League in 2015, is one of only three players to record at least 500 tackles, 10.0 sacks, and five interceptions in 80 games or less.

CB 4



5th Season

UFA Signing (2022) • Has started each game this season, recording 48 tackles, a tackle for loss, an interception, seven passes defensed and a forced fumble, one of five players in the NFL to do so this season • His 79.3 coverage grade this season (according to PFF) is the fifth best in the NFL among defenders with a min. 400 coverage snaps.

СВ	SAUCE GARDNER	Rookie
recorded the r career interce at least one pa	th Overall (2022) • Made his NFL debut Week One v nost passes defensed in the NFL this season (14) ption Week Five vs. MIA (10/9) • The only rookie sir ass defensed in each of his first seven games • Vol	<ul> <li>Recorded his first ace 2000 to produce ed Pepsi Rookie of</li> </ul>

the Week after his Week Five, Week Seven and Week Nine performance, the only defensive player to earn the award this season.

NICKEL 30	MICHAEL CARTER II	2nd Season	

Fifth-Round Selection (2020) • Appeared in each game, registering 35 tackles and two interceptions, one of seven second-year players in the NFL to do so this season • The only nickel in the NFL with multiple TFLs and INTs this season.

S	3	JORDAN WHITEHEAD	5th Season

UFA Signing (2022) • Made his Jets debut Week One vs. BLT (9/11) • Started in each game this season • Third on the team in tackles (52), while also recording two interceptions and six passes defensed this season • Super Bowl LV Champion.

FA Signing [2021 Offseason] • Started in each game this season • Has recorded three interceptions on the season, tied for the eighth-most in the NFL • Recorded two interceptions Week Four at PIT (10/2), becoming the first Jets safety to do so since 2017 • One of just 16 active defensive backs with 20+ career tackles for loss, 30+ career passes defensed and at least seven interceptions.

### 2022 NEW YORK JETS GAME INFORMATION

### **KEY RESERVES**

DL

### DL 72 MICHEAL CLEMONS

MONS

Rookie

Fourth-Round Selection (2022) • Has recorded the fourth-highest PFF run defense grade among all edge rushers in the NFL this season (83.5) • Recorded a blocked punt Week Six at GB (10/16) • Has appeared in each game this season, recording 19 tackles, 2.0 sacks, two tackles for loss and four quarterback hits • Became just the 16th rookie since 2000 with both a sack and blocked punt and one of 10 to do so in their first eight games.

99	VINNY CURRY	11th Season
55	VINNY CURRY	11th Seaso

UFA Signing (2021); UFA Re-Signing (2022) • Made his Jets debut Week Six at GB (10/16), after spending the first five weeks of the season on Injured Reserve • Has recorded the third-fastest get-off this season (0.818), among players who were at least 33 years old on 9/1 • 11th-year defensive lineman who entered the League as a second-round selection by PHI (2012).

s 21	ASHTYN DAVIS	3rd Season	l

Third-Round Selection (2020) • Recorded an interception in Week Two at CLV (9/18) to seal the victory • Finished last season as the team co-leader in FFs (3), INTs (2) and was one of 11 players in the league with 50+ tackles, 2+ INTs and 2+ FFs.

CB 26 BRANDIN ECHOLS 2nd Season

Sixth-Round Selection (2021) • Has appeared in 24 career games (15 starts) for the Jets and registered 66 tackles, two interceptions - one returned 20 yards for a touchdown - 11 passes defensed and two tackles for loss.

DL 47	BRYCE HUFF	3rd Season	

Undrafted FA (2020) • Has appeared in seven games this season, recording 2.5 sacks, six QB hits and 14 pressures • His 0.67 average get-off time is tied for the best in the NFL among all defensive linemen.

EDGE 52	JERMAINE JOHNSON	Rookie
First-Round (26	6th) Selection (2022) • Has appeared in seven	games this season,

missing three due to injury • Recorded a sack in his first game back during Week Nine vs. BUF (11/6) • Has recorded 2.5 sacks, three tackles for loss and three QB hits this season • On a per snap basis, he is the best rookie edge rusher this season (min. 55 pass rush snaps) in sack rate, producing sacks on 4.2% of his rushes.

DL	94	SOLOMON THOMAS	6th Season /	
	-			

UFA Signing (2022) • Has appeared in each game this season, recording 11 tackles • Appeared in all 17 games last season and registered 34 tackles, as well as singleseason bests in sacks (3.5), quarterback hits (12), passes defensed (two), and forced fumbles (two).

### **SPECIAL TEAMS**

CB 34

JUSTIN HARDEE

🕒 6th Season /

UFA Signing (2021) • Recovered an onside kick in Week Two at CLV (9/18) to help set up the game-winning touchdown drive • Team leader in special teams tackles this season (11), tied for the second-most in the NFL • Forced a fumble on special teams Week Four at PIT (10/2) • Named team captain by his teammates at the start of the 2022 regular season.

### WR BRAXTON BERRIOS 5th Season

Waiver Claim from NE (2019 Cutdowns); UFA Re-Signing (2022) • Team's primary kick and punt returner, averaging 23.6 yards per kick return and 11.0 per punt return this season • Selected as a first-team All-Pro returner and named a Pro Bowl alternate last season • Finished first in the League with a 30.4 kickoff return average (28 returns for 852 yards and a touchdown) and second among all returners with at least 15 punt returns with a 13.4 punt return average.





2022 NEW YORK JETS

# ROBERT WOOD JOHNSON CHAIRMAN

**ROBERT WOOD JOHNSON**, a member of the founding family of Johnson & Johnson, has built upon his family's proud legacy of achievement as a successful businessman, compassionate philanthropist, civic leader, and diplomat.

Upon purchasing the team in 2000, Johnson established his commitment to a culture of success built on three key elements: passionate players, supportive fans, and a new stadium. Under his leadership, the Jets entered their new home field, MetLife Stadium, an award-winning arena that has been ranked as the #1 highest grossing venue in the world and most recently recognized by Billboard as stadium of the decade. He also moved the Jets into the Atlantic Health Jets Training Center, a world-class 224,000 square-foot complex that united the entire organization, and provided the perfect facility for everyone— players, coaches, and staff—to continually improve and excel.

In 2017, Johnson was appointed the U.S. Ambassador to the United Kingdom. As ambassador, he strengthened the 'Special Relationship' between the US and the UK, by promoting security and economic prosperity over a range of issues from trade to cyber security policies. While in London, the Ambassador resided in the historic Winfield House, receiving world leaders including Her Majesty Queen Elizabeth II and on multiple occasions, President Donald Trump. Ambassador Johnson led the relocation of over 1,000 employees from the Embassy's historic location at Grosvenor Square to a new state of the art headquarters at Nine Elms. When the pandemic struck London, he then directed those employees in the remote, effective and efficient operation of the Embassy to continue to serve and promote the United States' interests in the United Kingdom. Throughout his tenure at the Embassy, Ambassador Johnson engaged with government leaders and the British people, traveling extensively throughout the United Kingdom and Northern Ireland to hear local concerns and emphasize the 'Special Relationship.'

Beyond the field, Ambassador Johnson's philosophy of a successful team celebrates the crucial role of fans, as well as the significant role the team plays in the community. In this spirit, the team, through the New York Jets Foundation, positively influences the lives of young people in the area by expanding youth football, preventing bullying, and promoting social justice, particularly in disadvantaged communities. Among the Foundation's programs is the launch of the first Girls High School Flag Football League in New Jersey.

In 2022, the Jets announced a \$1 million donation to help aid the people of Ukraine, with the money distributed among various organizations, each receiving \$100,000, over the course of a year. For Johnson, the events in Ukraine are personal; his wife, Suzanne, grew up in a Ukrainian neighborhood in New York. Her mother, Marie, was born to Ukrainian immigrant parents while Suzanne's father, Stefan Ircha, was originally from Ternopil, a town outside of Kyiv, and immigrated to the United States after WWII. The Johnson family recently traveled to Poland to meet with Ukrainian refugees and understand firsthand how the unprovoked invasion has impacted their lives.

Chief among Ambassador Johnson's healthcare initiatives is the support for lupus research. In 1999, he founded the Alliance for Lupus Research (now the Lupus Research Alliance). This was the first organization devoted exclusively to finding new methods to prevent, treat, and ultimately cure lupus. Thanks to his leadership, the organization has dedicated more than \$214 million for research grants and achieved the major milestone of funding research which set the stage for the recent FDA approval of two new treatments for this autoimmune disease.

Over many years, Ambassador Johnson has been active in philanthropy and civic affairs, including past roles as an Honorary Trustee of the Wildlife Conservation Society and a past board member of the National September 11 Memorial & Museum at the World Trade Center and the Peregrine Fund. The Ambassador also served as a Trustee and a Trustee Emeritus of the Robert Wood Johnson Foundation, the nation's largest philanthropic organization devoted exclusively to promoting health and healthcare for Americans. Currently, the Ambassador is an active member of the NFL's Investment Committee and Stadium Committee.

## CHRISTOPHER W. JOHNSON VICE CHAIRMAN

**CHRISTOPHER WOLD JOHNSON**, a fourth-generation member of the founding family of Johnson & Johnson, has overseen pivotal changes within the organization, appointing the team's football and business management. A key part of the New York Jets leadership since 2000, Johnson begins his second season as vice chairman, working alongside his brother, Chairman Robert Wood Johnson.

In his new role, Johnson will provide continuity after overseeing the promotion of team President Hymie Elhai, and the hiring of General Manager Joe Douglas and Head Coach Robert Saleh in his time as chairman & CEO. In these three, Johnson is confident he found collaborative leaders who will unify the Jets in their shared goal of a sustained, winning franchise.

Previously serving as the Jets chairman & CEO (2017-21), Johnson has spent the past four years developing a strong bond with the players, working closely with them to advance the programs and initiatives they deem important. In 2020, Johnson addressed the team and discussed how they all— Johnson, coaches, executives, and players—could use their powerful platform to influence positive change.

To support this goal, Johnson and the Jets donated \$1 million to four partner organizations in December of 2020, with each organization—All Stars Project, Innocence Project, New York Urban League and Year Up—receiving \$250,000. These organizations mirror the Jets' and Johnson's focus on education, community/police relations, criminal justice reform, as well as other initiatives, including reducing poverty, racial equality, and workforce development. The players, coaches and staff will continue to work to reduce barriers and create opportunities for individuals in need on various upcoming volunteer projects championed by the organization. As part of the response to the COVID-19 pandemic, Johnson, his family, and the Jets donated \$3 million to support those in need in the New York and New Jersey areas. In March of 2020, they pledged \$1 million to support the United Way of New York City's COVID-19 Community Fund, the United Way of Northern New Jersey's ALICE Recovery Fund and the United Way of Long Island's United Together: A Response Fund for COVID-19. A month later, they donated \$2 million to organizations focused primarily on food insecurity, first responders and regional relief.

Johnson currently serves as an active member of the NFL's Media Owned and Operated committee.

A dedicated advocate of autism research and awareness, Johnson works closely with the Johnson Center for Child Health & Development. Named for his mother, the late Betty Wold Johnson, the Center aims to advance the understanding of childhood development through clinical care, research and education, as well as raise awareness on Autism Spectrum Disorder and identify medical research to unlock better treatments for children and young adults affected by this condition.

Johnson is also active in various educational endeavors and local philanthropy, supporting a range of initiatives, including charter school construction, as well as encouraging public discourse and exchange of ideas through debating societies.

# HYMIE ELHA PRESIDENT

**HYMIE ELHAI** (pronounced *HI-me EL-hi*) begins his fourth season as the president of the New York Jets after his appointment in 2019. Now in his 23rd year with the team, Elhai's impact has been felt throughout the organization and been defined by his unwavering commitment, a passionate goal to redefine the culture of the organization, and a steady hand of leadership and strategic planning.

Under Elhai, who has garnered league and industry respect by his peers during his tenure, the Jets have solidified their business staff's senior leadership, as he oversees all team business operations, bringing his balance and perspective to those various departments, including: Communications, Community Relations, Content, Corporate & Premium Partnerships, Events & Game Operations, Facilities, Finance, Information Technology, Legal & Human Resources, Marketing, Security and Ticketing.

Playing a key role in hiring of the football leadership, Elhai worked with Christopher W. Johnson to hire General Manager Joe Douglas in 2019, and with both Johnson and Douglas to hire Head Coach Robert Saleh in 2021.

The collaboration among Elhai, Douglas and Saleh forms the foundation that has moved the Jets toward their goal of being a sustained, winning, and innovative franchise on and off the field. Throughout his time as president, he has worked closely with the football staff, providing counsel and support for various organizational-encompassing objectives. Additionally, in his previous role as general counsel, he helped football administration on all planning initiatives.

Among the important initiatives under Elhai was the formation of the Social Justice, Diversity and Inclusion Team (SJDIT) and the expansion of the Jets Women's Organization (JWO).

The SJDIT helps steer the Jets as it relates to the process and execution of the team's Social Justice efforts as well as internal diversity and inclusion practices. The JWO now encompasses the many women affiliated with the organization, including staff members, wives and significant others of coaches, players, and football personnel, serving as a unique outlet to positively impact the workplace, industry, and community.

××××××××××

Х

 $\times \times \times \times \times \times \times$ 

During the COVID-19 outbreak, Elhai and his staff worked closely with New Jersey Governor Phil Murphy's office and the NFL, as the team developed their protocols. Prioritizing employee safety, his communication and direction helped manage the unprecedented uncertainty of a global pandemic, keeping the business staff optimized despite working remotely.

Elhai, who was born in Queens, NY and grew up a Jets fan often frequenting games at Shea Stadium, began his Jets career in 2000 as an intern. He previously served as the club's senior vice president, business affairs and general counsel, where he was responsible for all legal aspects of the team, including sponsorship, licensing, event, digital media, production and broadcasting agreements, and all employment related matters.

Elhai currently serves as a member of the NFL's CBA player benefits plan committee.

In October 2021, Elhai received the Distinguished Alumni Award from Rutgers School of Law at their 2021 Alumni Recognition Gala.

A Sports Business Journal Forty Under 40 honoree, Elhai is a graduate of Rutgers Law School and The Johns Hopkins University, where he played football and baseball. Elhai resides in Hoboken, NJ.

# JOE DOUGLAS GENERAL MANAGER

The sector of th

**JOE DOUGLAS** begins his fourth season as general manager of the New York Jets after being named to the position in June of 2019. Now in his 23rd season in the National Football League, Douglas, a three-time Super Bowl winning executive, continues to put his stamp on the organization.

The organization's vision for Douglas was not just about the ability to construct a roster. "A general manager must be more than just a talent evaluator. He must be able to build and sustain a winning culture," Vice Chairman Christopher W. Johnson said after announcing Douglas' hire. "That includes a commitment to collaboration and earning the trust of his colleagues."

Johnson's confidence in Douglas was on display as they, along with team president, Hymie Elhai, led the search for the team's new head coach. In hiring Robert Saleh, Johnson is confident that the first-year head coach will join with Douglas and Elhai to form the cohesive foundation that brings the Jets to their goal of a sustained, winning franchise.



"You better know what you're looking for and know what you're looking at."

That was advice Douglas recalled from his mentor, former Ravens General Manager Ozzie Newsome, and he has stayed true to his core principle that successful teams are built by people with the right level of commitment, character and competence, as Douglas looks to develop and sustain to what he characterizes as, "the best culture in sports."

Since taking the position, Douglas has shown that the search for players never stops. He has added starters and contributors in the NFL Draft and undrafted free agency, signed key free agents, both from the onset and throughout the year, and made steadying in-season moves via waiver claims and trades. Since his appointment just over two seasons ago, almost 97% of the roster was acquired or extended by him, with over 73% coming in the last two years.

For Douglas, roster construction isn't a quick fix. "Ultimately, I think when you look at successful organizations, no matter what the sport, you don't see a lot of teams that build long-term success by buying their way out of it," he said in 2020. "You see the teams, the organizations that have long-term success, they draft well, and they develop their players."

Since his hire, Douglas has improved the team's financial flexibility and added a number of draft assets, both by trading players with expiring contracts and draft-day deals. Through those deals, most notably the acquisition of two first-round picks and a third-round pick for safety Jamal Adams, as well as a second-round pick, fourth-round pick and sixth-round pick for quarterback Sam Darnold, the Jets have picked in the first two rounds of the 2021 and 2022 drafts seven times, including five first-round selections.

Entering any draft, the mission for Douglas is always the same – add difference makers that fit within the culture and scheme. Over his three drafts as the general manager (2020-22), he has done just that, using top 40 picks on both sides of the ball, selecting cornerback Sauce Gardner (No. 4, 2022), wide receiver Garrett Wilson (No. 10, 2022), edge Jermaine Johnson (No. 26, 2022), running back Breece Hall (No. 36, 2022), quarterback Zach Wilson (No. 2, 2021), Alijah Vera-Tucker (No. 14, 2021), wide receiver Elijah Moore (No. 34, 2021) and tackle Mekhi Becton (No. 11, 2020), while showing mobility in both drafts to target key players via moving up, first with Alijah Vera-Tucker and again this year with Jermaine Johnson.

Beyond the first and second rounds, Douglas has added starters and depth throughout the draft, notably the

### **JOE DOUGLAS**

team's leading rusher last year (2021) in fourth-round rookie running back Michael Carter as well as cornerback Bryce Hall, the first ever 17-game regular season starter for the Jets who finished sixth in the league in passes defensed in his second year (2021).

Despite the added wrinkle that his first draft as general manager (2020) was also the NFL's first ever virtual draft as a result of COVID-19 global pandemic, he showed no signs of being a rookie, despite drafting from his home, and turned eight draft picks and Leonard Williams' expiring contract into 13 players, while also adding key undrafted free agents.

As with the draft picks, matching character and talent has shown to be key when Douglas has used free agency to add to the roster. This offseason (2022), the Jets added multiple veterans with Super Bowl experience as cornerback D.J. Reed, Pro Bowl guard Laken Tomlinson, tight end C.J. Uzomah, and safety Jordan Whitehead have all played in one of the last three Super Bowls.

Among the priorities for Douglas has been remaking the offensive line and in addition to adding first-round picks in his first two drafts – Becton and Vera-Tucker – has signed three free agents, tackle George Fant and center Connor McGovern, who both graded as top 10 players at their position last season (2021) according to Pro Football Focus, and Tomlinson, who made the Pro Bowl in 2021.

Another key for Douglas in constructing the Jets has been waiver claims, using both at final cuts and the wire throughout the season to provide depth and reinforce the roster. Additionally, among his first claims (2019) were wide receiver/return specialist Braxton Berrios, a 2021 first-team All-Pro selection, and defensive lineman John Franklin-Myers, the team leader in pressures, hits and co-leader in sacks (2021) who signed a long-term extension last season. He has also added players like Quincy Williams (2021), the team's second-leading tackler in his first season with the Jets (2021) and Ty Johnson (2020) who has averaged over 4.25 yards per carry with 50 receptions since being claimed.

Throughout his time in the league, Douglas has put in the work and paid his dues, working as both a pro and college scout in Baltimore, Chicago and Philadelphia, and helping shape three different Super Bowl winning rosters. Before joining the Jets, he spent the previous three seasons as the vice president of player personnel with the Eagles. In Philadelphia, he was a key component in acquiring many of the players that helped win Super Bowl LII, including the game's MVP, quarterback Nick Foles.

Using every avenue to help improve the team, Douglas was part of a front office that acquired the players who scored all but two of the team's postseason touchdowns, including four of the five scores in the Super Bowl.

A trio of 2017 unrestricted free agent signings - LeGarrette Blount, Foles and Alshon Jeffery – as well as a pair of street free agents – Patrick Robinson and Torrey Smith – all contributed scores on the team's title run. The Eagles' leading receiver in the Super Bowl, running back Corey Clement, was signed as an undrafted free agent, while the team's leading rusher in the game, running back Jay Ajayi, joined the club as a midseason trade.

Prior to joining the Eagles, Douglas spent a season as the director of college scouting for Chicago (2015).

Entering the NFL as a player personnel assistant (2000) the year Baltimore won Super Bowl XXXV, Douglas ascended within the Ravens organization, holding various posts in the organization's scouting department, serving as a national scout (2012-15), Southeast area scout (2009-11), East Coast area scout (2008) and Northeast area scout (2003-07), helping add a number of prominent players via the draft, including the Super Bowl XLVII MVP, Flacco, as well as a number of Pro Bowl players – Ben Grubbs, C.J. Mosley, Justin Tucker and Marshal Yanda.

An All-Atlantic 10 selection, Douglas started 45 consecutive games at tackle for the University of Richmond. Following his collegiate playing career, he transitioned into a volunteer assistant coach role with the Spiders in 1999.

As an offensive and defensive lineman at Mechanicsville (VA) HS, formerly Lee-Davis, Douglas was recognized as a two-time all-state honoree.

He and his wife, Shannon, have two daughters, Addison and Leighton, and a son, Thomas.

## FLIGHT PATH

9-Present <b>2016-18</b> 2016-18
2016-18
2015
2015
2000-14
2012-14
2009-11
2008
2003-07
2000-02
1999
1999

### **PLAYING CAREER**

University of Richmond (Tackle)

1995-98

# ROBERT SALEH HEAD COACH

**ROBERT SALEH** (pronounced: SAH-luh) was named the head coach of the New York Jets on January 19, 2021. With Saleh and General Manager Joe Douglas, Chairman Robert Wood Johnson envisions a synergy that will bring the franchise to their ultimate goal.

"I think you have a synergy of people," Johnson said earlier this year. "Those two people particularly are on absolutely the same page. That's a positive. Joe knows exactly what Robert needs at every position and they have a long list and criteria that they're looking at."

"He is a collaborative leader," Vice Chairman Christopher W. Johnson said in a statement after Saleh's hiring. "I know he will develop the players on our roster, hold them accountable, and put them in a position to succeed. Most importantly, I believe they will connect with him."

Connecting with players has been a constant under Saleh. "They need a personal investment made into them so they can develop into being great football players," he said after being hired. "They want to be rewarded for what they've gone through, and so players should expect that from their coaches, and from the organization. It is an absolute joy to see them hit the pinnacle of their career, where they get rewarded for it. To give that and understand that part is just being human to me." "All Gas, No Brake," for Saleh, it is a mindset that goes beyond the team's practice and preparation to everything they do, on and off the field. More than just the players and coaches, it is about the entire organization stepping on the gas and getting better each and every day.

In his first season with the Jets (2021), Saleh oversaw the league's youngest roster with an opening day age of 25.13. Rookies played 5,675 snaps for the Jets and started a leaguehigh 76 games. They became only the second team since the merger led by rookies in passing yards, rushing yards and receiving yards. And while the results weren't always there, the scars and the experience gained through them were.

"These are all scars that they are getting," Saleh said during his first season. "They're learning. You have to learn not to lose first. Then, once you learn how not to lose, you figure out how to win. Then, once you learn how to win, you have to learn how to close games."  $\times \times \times$ 

As the season progressed, the young roster did just that. Seven of the final eight games were within a score in the fourth quarter, compared to four of the first nine games. Playing those close games against six teams that finished with winning records, including three playoff teams, the team also improved their numbers on defense in points per game, yards per play, pass yards per attempt and yards per rush over the final seven weeks. On offense, they averaged 5.19 yards per carry over the final eight weeks, the second best in the league.

"We were at least one or two most rookie snaps in the league," Douglas said speaking after the final day of the 2021 Draft. "That's a hard thing for a coaching staff to do with so many young players, I think we all realize that. No one dipped their toe in the water, they cannonballed in, they attacked it, the entire staff developed these young players and the whole plan for that is to benefit the future. So, now we have a group of young players that have played a lot of snaps, a lot of quality NFL snaps. When they're called on to help us again, they're going to be ready. What Coach and his staff did, I can't say enough positive things about that."

Before joining the Jets, Saleh spent four seasons as the defensive coordinator with San Francisco. Since 2017, his group ranked third in the league in passing yards allowed (211.4), holding opposing quarterbacks to the eighth lowest completion percentage (62.9%), while producing Pro Bowl players at linebacker (Fred Warner), cornerback (Richard Sherman) and defensive line (Nick Bosa & DeForest Buckner), while Bosa was also selected as the 2019 Defensive Player of the Year by the Associated Press.

The last two seasons under Saleh, the 49ers defense led the league in passing defense (188.6), ranking in the top 10 in passer rating allowed (85.8), completion percentage allowed (62.4%), tackles for loss (154) and defensive touchdowns (six), while also helping San Francisco advance to Super Bowl LIV.

### **ROBERT SALEH**

In his final season with the 49ers (2020), Saleh's unit still finished fifth in the league in total defense and fourth in passing defense, despite an injury-plagued season, getting career years from cornerback Jason Verrett, who started 13 games after playing in just six total the previous four seasons and defensive lineman Kerry Hyder, who started 14 games after logging more than 450 snaps in a season just once in his five previous years in the league. Hyder finished the season as one of just 11 defensive linemen with at least 8.0 sacks, 15 quarterback hits and 40 total tackles.

A key part of the team's Super Bowl LIV run (2019), Saleh's defense finished second in total defense, first in passing defense and third in third-down defense, while producing 48 sacks (tied for the fifth most in the league) and 28 takeaways (the sixth most). The San Francisco defensive line saw four players – Arik Armstead (10.0), Bosa (9.0), Buckner (7.5) and Dee Ford (6.5) – all produce at least 6.5 sacks, the only team in the NFL to have four-or-more players with 6.5-or-more sacks. In the postseason, the defense allowed just over 300 yards per game, holding opponents to just 31.4% on third down and producing seven total takeaways, including two interceptions of league MVP Patrick Mahomes in the Super Bowl, the only game Mahomes had more than one interception that season.

In Saleh's second season with the 49ers (2018), the defense was one of six to allow fewer net yards per game, rushing yards per game and passing yards per game than they did the previous season. In 2017, his first as a coordinator, San Francisco allowed .62 yards fewer per play, the third best improvement in the league. Over the final eight weeks, they ranked second in the league in rushing yards allowed and fourth in yards per carry.

### **FLIGHT PATH**

New York Jets	2021-Present
Head Coach	2021-Present
San Francisco 49ers	2017-20
Defensive Coordinator	2017-20
Jacksonville Jaguars	2014-16
Linebackers	2014-16
Seattle Seahawks	2011-13
Defensive Quality Control	2011-13
Houston Texans	2005-10
Linebackers	2009-10
Defensive Assistant	2006-08
Coaching Intern	2005
University of Georgia	2005
Defensive Assistant/Linebackers	2005
Central Michigan University	2004
Defensive Assistant/Defensive Line	2004
Michigan State University	2002-03
Defensive Assistant/Defensive Line	2003
Offensive Assistant/Tight Ends	2002

### **PLAYING CAREER**

Northern Michigan University (Tight End) 1997-2001

Coaching linebackers for three seasons in Jacksonville, Saleh oversaw a linebacker group that included Posluszny and Telvin Smith as the pair

each finished in the top five in the league in total tackles between 2015-16 (according to Radar360). The team's linebackers were also a key part of a Jaguars defense that ranked fifth in passing defense and sixth in opponent rushing average in 2016, and fifth in rushing average allowed in 2015.

Prior to his time in Jacksonville, Saleh spent three seasons in Seattle as a defensive quality control coach, responsible for assisting the defensive staff with day-to-day duties with a focus on the linebackers, while learning an important lesson from Head Coach Pete Carroll:

"The biggest influence I took from Coach Carroll is from a philosophy standpoint," Saleh said in 2017. "Understanding who you are as a person. Understanding what's important to you as a person. And, how to apply it to the message that you're trying to deliver. Understanding that everybody has a style and that every style is the right style provided you apply it in the right way. So, just from a philosophy standpoint, speaking to people, handling people is where I have my greatest growth from Coach Carroll."

In those three seasons, he helped develop linebackers Bobby Wagner (2012 second-round pick) and K.J. Wright (2011 fourthround pick) as the two became future Pro Bowl selections. A part of the Seahawks Super Bowl XLVIII winning staff, another of the team's linebackers, seventh-round pick Malcolm Smith, earned MVP honors after Smith registered nine tackles, a fumble recovery and a 69-yard interception returned for a touchdown.

Saleh began his NFL coaching career in Houston as a coaching intern (2005), becoming a defensive assistant (2006-08) and ultimately the linebackers coach (2009-10). Linebackers DeMeco Ryans (2006) and Brain Cushing (2009) each earned Associated Press Defensive Rookie of the Year honors while Saleh was there and were both selected to the Pro Bowl in 2009. That season, the tandem finished in the top 10 in the league in total tackles (according to Radar360).

Before his start as an NFL coach, Saleh spent four seasons coaching college football at Georgia (2005), Central Michigan (2004), beginning his coaching career at Michigan State (2002) as an offensive assistant/tight ends coach before becoming a defensive assistant/defensive line the following season.

A native of Dearborn, MI, Saleh attended Northern Michigan University where he started for four years at tight end. He earned his finance degree, beginning a career as a credit analyst before getting into coaching.

Saleh and his wife, Sanaa, have seven children, sons, Adam, Zane, Michael, Sam, and Jacob, and daughters, Mila and Ella. Born to Lebanese parents, Sam and Fatin, he is considered one of three Arab-American head coaches in NFL history and believed to be the first Muslim-American head coach.



## **BRANT BOYER**

SPECIAL TEAMS COORDINATOR

Brant Boyer returns for his seventh season as the special teams coordinator of the New York Jets, having been retained by Head Coach Robert Saleh in 2021. In his time with the Jets, Boyer has transformed the special teams into a top five unit in two of the last three seasons, according to FootballOutsiders.com, which compiles the numbers in five key elements of special teams.

🋍 11 <b>Jets</b> 7	FLIGHT PATH
<b>New York Jets</b>	<b>2016-Present</b>
Special Teams Coordinator	2016-Present
<b>Indianapolis Colts</b>	<b>2012-15</b>
Assistant Special Teams	2012-15
<b>New York Giants</b>	<b>2010</b>
Training Camp Intern	2010
<b>Cleveland Browns</b>	<b>2009</b>
Training Camp Intern	2009



### MIKE LAFLEUR OFFENSIVE COORDINATOR

Mike LaFleur is now in his second season as the offensive coordinator for the New York Jets after joining Robert Saleh's staff in 2021. In his first season, LaFleur oversaw one of the youngest offenses in the league and just the second team since 1970 with a rookie leader in passing, rushing and receiving yards.



New York Jets	2021-Present
Offensive Coordinator	2021-Present
<b>San Francisco 49ers</b>	<b>2017-20</b>
Passing Game Coordinator	2019-20
Wide Receivers/Passing Game Coo Wide Receivers/Passing Game Spe	
<b>Atlanta Falcons</b>	<b>2015-16</b>
Offensive Assistant/Wide Receivers	5 2016
Offensive Assistant/Tight Ends	2015
<b>Cleveland Browns</b>	<b>2014</b>
Offensive Intern (Offensive Line)	2014
Davidson College	2013
Offensive Coor./Quarterbacks/Wide	e Receivers 2013
Saint Joseph's College	2010-12
Offensive Coordinator	2011-12
Passing Game Coordinator/Quarte	rbacks 2010
Elmhurst College	2009
Offensive Assistant	2009
	2007



### JEFF ULBRICH DEFENSIVE COORDINATOR

#### (pronounced: ULL-brick)

Jeff Ulbrich returns for his second season as the defensive coordinator after initially joining the New York Jets as part of Robert Saleh's staff in 2021. Ulbrich, a 10-year NFL veteran linebacker, begins his 10th season as coach and second directing the Jets defense.

# Image: 10Image: 2FLIGHT PATHNew York Jets2021-PresentDefensive Coordinator2021-PresentAtlanta Falcons2015-20

<b>Atlanta Falcons</b>	<b>2015-20</b>
Interim Defensive Coordinator	2020
Assistant Head Coach / Linebackers	2020
Linebackers	2015-19
UCLA	<b>2012-14</b>
Defensive Coordinator	2014
Asst. Head Coach / LBs / Sp. Teams	2012-13
<b>Seattle Seahawks</b>	<b>2010-11</b>
Special Teams Assistant	2010-11





🉀 4 *JETS* 4



# MILES AUSTIN

WIDE RECEIVERS

Miles Austin returns for his second season as the wide receivers coach after initially joining the New York Jets as part of Robert Saleh's first staff in 2021. A former Pro Bowl wide receiver who played in the NFL for 10 seasons, Austin is in his third season coaching in the league after two seasons in scouting.

5 <b>JETS</b> 2	FLIGHT PATH
New York Jets	2021-Present
Wide Receivers	2021-Present
<b>San Francisco 49ers</b> Offensive Quality Control	<b>2019</b> 2019
Dallas Cowboys Pro & College Scouting Inter	n 2017-18



### **JOHN BENTON** OFFENSIVE LINE / RUN GAME COORDINATOR

John Benton returns for his second season as the offensive line coach and run game coordinator after initially joining the New York Jets as part of Robert Saleh's first staff in 2021. Benton has been directing offensive lines in the NFL since 2004, having blocked for top 10 rushing offenses seven times.

19 JETS 2 FLIGHT	PATH
	<b>1-Present</b> 1-Present
<b>San Francisco 49ers</b>	<b>2017-20</b>
Offensive Line	2017-20
Jacksonville Jaguars	<b>2016</b>
Assistant Offensive Line	2016
<b>Miami Dolphins</b>	<b>2014-15</b>
Offensive Line	2014-15
Houston Texans	<b>2006-13</b>
Offensive Line	2006-13
<b>St. Louis Rams</b>	<b>2004-05</b>
Offensive Line	2004-05
<b>California University of Pennsylvania</b>	<b>1990-94</b>
Offensive Line	1990-94
Colorado State University1987-90, 1Co-Offensive Coordinator/Offensive LineOffensive LineGraduate Assistant	<b>995-2003</b> 2000-03 1995-99 1987-90



# **ROB CALABRESE**

QUARTERBACKS

Rob Calabrese returns for his second season as the quarterbacks coach after initially joining the New York Jets as part of Robert Saleh's first staff in 2021. For Calabrese, he continues his work with the Jets quarterbacks after two seasons in Denver.

4 JETS 2 FLIGHT	PATH
	-Present
Quarterbacks 2027	1-Present
<b>Denver Broncos</b>	<b>2019-20</b>
Offensive Quality Control	2019-20
<b>Wagner College</b>	<b>2016-18</b>
Offensive Coordinator	2017-18
Running Backs/Asst. Special Teams Coor.	2016
<b>University of Central Florida</b>	<b>2014-15</b>
Graduate Assistant	2014-15
<b>Oviedo (FL) HS</b>	<b>2013</b>
Quarterbacks	2013



### TAYLOR EMBREE RUNNING BACKS

Taylor Embree returns for his second season as the running back coach after initially joining the New York Jets as part of Robert Saleh's first staff in 2021. For Embree, this is his sixth NFL season and second as a position coach.

6 JETS 2 FLIG	HT PATH
New York Jets	2021-Present
Running Backs	2021-Present
<b>Colorado University</b> Tight Ends	<b>2020</b> 2020
<b>San Francisco 49ers</b> Quality Control (Offense)	<b>2017-19</b> 2017-19
<b>Kansas City Chiefs</b> Defensive Assistant	<b>2016</b> 2016
UCLA	2013-14
Graduate Assistant (Offense)	2014
Graduate Assistant (Defense)	2013
UNLV	2012
Graduate Assistant (Offense)	2012



Marquand Manuel returns for his second season as the defensive backs/safeties coach after initially joining the New York Jets as part of Robert Saleh's first staff in 2021. Manuel has been in the NFL for 18 seasons as both a player and coach, earning trips to the Super Bowl as both.

10 JETS 2 FLIGHT	PATH
	<b>1-Present</b> 1-Present
<b>Philadelphia Eagles</b>	<b>2020</b>
Defensive Backs	2020
<b>Atlanta Falcons</b>	<b>2015-18</b>
Defensive Coordinator	2017-18
Secondary Coach/Senior Defensive Asst.	2015-16
<b>Seattle Seahawks</b>	<b>2012-14</b>
Assistant Secondary	2014
Defensive Assistant	2013
Special Teams Assistant	2012



RON MIDDLETON TIGHT ENDS

Ron Middleton returns for his second season as the tight ends coach after initially joining the New York Jets as part of Robert Saleh's first staff in 2021. An NFL tight end for 10 seasons, Middleton has been coaching since 1997, including 13 seasons at the NFL level.

13 JETS 2 FLIGHT	PATH
	<b>1-Present</b> 1-Present
<b>Jacksonville Jaguars</b>	<b>2013-20</b>
Tight Ends	2016-20
Tight Ends/Special Teams Assistant	2013-15
<b>Duke University</b>	<b>2008-12</b>
Associate Head Coach/Special Teams Coo	rdinator/
Tight Ends	2008-12
<b>University of Alabama</b>	<b>2007</b>
Tight Ends/Special Teams Coordinator	2007
<b>Tampa Bay Buccaneers</b>	<b>2003-06</b>
Tight Ends/Assistant Special Teams	2004-06
Bill Walsh Diversity Coaching Fellowship	2003
Running Backs/Special Teams Coordinato	999-2003 r 2002-03 1999-2001 <b>1997-98</b>
Tight Ends/Tackles (Restricted Earnings Coacl	1007 00



### **TONY ODEN** SENIOR DEFENSIVE ASSISTANT / CORNERBACKS

Tony Oden returns for his second season as senior defensive assistant/cornerbacks after initially joining the New York Jets as part of Robert Saleh's first staff in 2021. A coach in the NFL since 2004, Oden has coached multiple Pro Bowl cornerbacks and safeties over his time in the league.

19 JETS 2 FLIGH	T PATH
New York Jets 2	021-Present
Senior Def. Asst. / Cornerbacks 2	021-Present
San Francisco 49ers	2020
Defensive Backs/Cornerbacks	2020
Miami Dolphins	2018-19
Safeties	2019
Defensive Backs	2018
Detroit Lions	2014-17
Defensive Backs/Cornerbacks	2014-17
Tampa Bay Buccaneers	2013
Secondary/Cornerbacks	2013
Jacksonville Jaguars	2012
Secondary	2012
New Orleans Saints	2006-11
Secondary	2011
Assistant Secondary	2006-10
Houston Texans	2004-05
Defensive Asst./Asst. Defensive Backs	2004-05
Eastern Michigan University	2003
Defensive Backs	2003
East Carolina University	2000-02
Safeties	2002
Secondary Outside Linebackers	2001 2000
United States Military Academy Assistant Defensive Backs	<b>1998-99</b> 1998-99
<b>Boston College</b> Graduate Assistant	<b>1997</b> 1997
Millersville University	1996
Assistant Defensive Backs	1996



### **MIKE RUTENBERG**

LINEBACKERS

Mike Rutenberg returns for his second season as the linebackers coach after initially joining the New York Jets as part of Robert Saleh's first staff in 2021. For Rutenberg, 2022 marks his 13th season in the NFL and second as a position coach.

13 JETS 2 FLIGH	<b>T PATH</b>
	2021-Present
Linebackers	2021-Present
San Francisco 49ers	<b>2020</b>
Passing Game Specialist	2020
<b>Jacksonville Jaguars</b>	<b>2013-19</b>
Assistant Linebackers	2018-19
Defensive Assistant	2016-17
Assistant Defensive Backs	2013-15
<b>New Mexico State University</b>	<b>2009-12</b>
Passing Game Coordinator/Defensive I	Backs 2012
Defensive Backs	2009-11
<b>UCLA</b>	<b>2006-08</b>
Graduate Assistant/Defense	2007-08
Intern	2006
<b>Washington Football Team</b>	<b>2003-05</b>
Assistant to the Head Coach (Football)	2004-05
Player Personnel Intern	2003



### **GREG SCRUGGS**

**ASSISTANT DEFENSIVE LINE** 

Greg Scruggs begins his first season with the New York Jets after joining Robert Saleh's staff as the assistant defensive line coach on March 1, 2022. For Scruggs, this is his first coaching position in the NFL following a five-year NFL career where he won Super Bowls with two different teams.

🌐 1 <b>Jets</b> 1	FLIGHT PATH
New York Jets	2022-Present
Assistant Defensive Line	2022-Present
University of Cincinnati	2018-21
Defensive Line	2020-21
Director of Player Developmer	t/NFL Liaison 2018-19



### **DAN SHAMASH**

SITUATIONAL FOOTBALL/GAME MANAGEMENT COORDINATOR

Dan Shamash returns to the New York Jets after joining Robert Saleh's staff as the situational football/game management coordinator on February 1, 2022. Shamash, who first worked with the Jets in 2008, has been in the NFL for the last 14 seasons, coaching both sides of the ball.

### ILIGHT PATH

<b>New York Jets</b> Situational Football/Game Mgmt. Coor. Special Events & Game Ops. Intern	<b>2022-Present</b> 2022-Present 2008
Los Angeles Chargers	2017-21
Offensive Assistant	2021
Assistant Tight Ends	2018-20
Quality Control-Offense/Asst. WRs	2017
Jacksonville Jaguars	2014-16
Defensive Quality Control	2014-16
Tampa Bay Buccaneers	2012-13
Quality Control to the Head Coach	2012-13
Cleveland Browns	2009-10
Offensive Assistant	2009-10
Columbia University	2008
Defensive Assistant	2008

# AARON WHITECOTTON

Aaron Whitecotton returns for his second season as the defensive line coach after initially joining the New York Jets as part of Robert Saleh's first staff in 2021. Whitecotton is now in his 10th season as an NFL coach and second a position coach.

10 JETS 2 FLIGHT	PATH
	1-Present 1-Present
<b>San Francisco 49ers</b>	<b>2020</b>
Assistant Defensive Line	2020
<b>Buffalo Bills</b>	<b>2017-19</b>
Assistant Defensive Line	2018-19
Administrative Assistant to the Head Coac	:h 2017
<b>Jacksonville Jaguars</b>	<b>2013-16</b>
Assistant Defensive Line	2016
Defensive Assistant	2013-15
New Mexico State University	<b>2012</b>
Defensive Assistant	2012
<b>Myers Park (NC) High School</b>	<b>2005-11</b>
Def. Coordinator/Linebackers/Def. Line	2005-11



### BEN WILKERSON ASSISTANT OFFENSIVE LINE

Ben Wilkerson begins his first season with the New York Jets after joining Robert Saleh's staff as the assistant offensive line coach on February 16, 2022. For Wilkerson, this is his eighth season coaching in the league following a four-year playing career.

8 JETS 1 FLIGH	T PATH
New York Jets 20	022-Present
Assistant Offensive Line 2	022-Present
New York Giants	2018-21
Assistant Offensive Line	2018-21
Chicago Bears	2015-17
Assistant Offensive Line	2015-17
North Shore (TX) Senior HS	2014
Assistant Football & Track	2014
Grambling State University	2012-13
Assistant Offensive Line	2012-13
Pittsburgh Steelers	2012
Bill Walsh Diversity Coaching Fellowshi	p 2012
Louisiana State University	2010-11
Offensive Administrative Assistant	2011
Graduate Assistant	2010



### PAT BASTIEN OFFENSIVE ASSISTANT

Pat Bastien is in his first season with the New York Jets after joining Robert Saleh's staff as an offensive assistant in July 2022. This marks Bastien's first coaching experience in the NFL, following multiple years at the collegiate level.

1 JETS 1 FLIGHT	PATH
New York Jets 2022	2-Present
Offensive Assistant 202	2-Present
Toledo	2022
Linebackers Coach	2022
Western Kentucky	2021
Linebackers Coach	2021
Marshall	2020
Cornerbacks Coach	2020
Georgia	2018-19
Assistant Director of Player Development	2018-19
Southern	2018
Linebackers Coach	2018
Georgia Southern	2016-17
Linebackers Coach	2016-17
University of Central Florida	2014-15
Graduate Assistant Coach	2014-15



### MACK BROWN OFFENSIVE ASSISTANT

Mack Brown returns for his fourth season with the New York Jets, second as an offensive assistant, after two seasons as a defensive assistant. Brown, who initially joined the team in 2019, is now in his second season working with the team's receivers after two working with the linebackers.

🕅 4 JETS 4 FLIGHT	PATH
	<b>9-Present</b> 21-present 2019-20
<b>Missouri State University</b>	<b>2015-18</b>
Offensive Coordinator/Quarterbacks	2017-18
Co-Offensive Coordinator/Quarterbacks	2016
Wide Receivers	2015
<b>University of Missouri</b>	<b>2012-14</b>
Offensive Graduate Assistant/Tight Ends	2013-14
Recruiting Asst./Offensive QC Graduate As	sst. 2012
Lawrence (KS) HS	<b>2011</b>
Offensive Coordinator/Quarterbacks	2011
William Jewell (MO) College	<b>2010</b>
Wide Receivers	2010



## **BILLY VANDEMERKT**

**OFFENSIVE ASSISTANT** 

Billy Vandemerkt returns for his second season as an offensive assistant after initially joining the New York Jets as part of Robert Saleh's first staff in 2021. A coach at the college level for seven seasons, 2022 marks VandeMerkt's second in the NFL.

a 2 Jets 2 FLIGHT	<b>PATH</b>
	21-Present
Offensive Assistant 20	21-Present
<b>Lenoir-Rhyne University</b>	<b>2020</b>
Quarterbacks	2020
<b>Western Michigan University</b>	<b>2017-19</b>
Offensive Graduate Assistant	2017-19
<b>University of West Florida</b>	<b>2015-16</b>
Running Backs	2015-16
Southwest Minnesota State University	<b>2014</b>
Running Backs	2014
<b>St. Joseph's College</b>	<b>2014</b>
Student Assistant	2014

### RICKY MANNING, JR. DEFENSIVE ASSISTANT

Ricky Manning Jr. returns for his second season as a defensive assistant after initially joining the New York Jets as part of Robert Saleh's first staff in 2021. Manning, Jr. has now been a part of the NFL for 10 years, including six as a player and four as a coach.

4 JETS 2 FLIGHT	PATH
	1-Present
Clovis North (CA) HS	<b>2018-20</b>
Defensive Coordinator	2020
Defensive Backs	2018-19
<b>San Francisco 49ers</b>	<b>2018</b>
Bill Walsh Diversity Coaching Fellowship	2018
<b>Seattle Seahawks</b>	<b>2016-17</b>
Assistant Defensive Backs Coach	2016-17
<b>Fresno State University</b>	<b>2015</b>
Graduate Assistant	2015
<b>Denver Broncos</b>	<b>2014</b>
Bill Walsh Diversity Coaching Fellowship	2014
<b>Fresno City College</b>	<b>2013-14</b>
Defensive Backs/Special Teams	2013-14
<b>Edison (CA) HS</b>	<b>2012</b>
Head Coach	2012

# **NATHANIEL WILLINGHAM**DEFENSIVE ASSISTANT

Nathaniel Willingham begins his first season with the New York Jets after joining Robert Saleh's staff as the defensive assistant on February 1, 2022. For Willingham, this is his fourth season coaching in the NFL after five at the college level.

🛱 4 JETS 1 FLIG	HT PATH
New York Jets	2022-Present
Defensive Assistant	2022-Present
Denver Broncos	2019-21
Defensive Quality Control	2019-21
Stanford University	2015-18
Football Quality Control Analyst	2018
Defensive Assistant	2016-17
Recruiting Assistant	2015
Menlo College	2014
Tight Ends	2014
Skyline (WA) HS	2008-12
Defensive Line	2011-12
Assistant Linebackers	2010
Defensive Line/Offensive Line (J.V.)	2008-09

### MICHAEL GHOBRIAL SPECIAL TEAMS ASSISTANT


Michael Ghobrial returns for his second season as a special teams assistant after initially joining the New York Jets as part of Robert Saleh's first staff in 2021. A special teams coordinator for five seasons at the college level before joining the Jets, Ghobrial joins Special Teams Coordinator Brant Boyer and fellow Special Teams Assistant Leon Washington working with one of the NFL's best special teams units.

2 JETS 2 FLIGHT	PATH
New York Jets 202	1-Present
Assistant Special Teams 202	1-Present
<b>Washington State University</b>	<b>2020</b>
Special Teams Coordinator	2020
<b>University of Hawai'i</b>	<b>2018-19</b>
Special Teams Coordinator	2018-19
<b>Detroit Lions</b>	<b>2017</b>
Bill Walsh Diversity Coaching Fellowship	2017
<b>Tarleton State University</b>	<b>2016-17</b>
Special Teams Coordinator/Defensive Line	e/Outside
Linebackers	2016-17
<b>Colorado Mesa University</b> Co-Sp. Teams Coor./Def. Line/Outside LBs	<b>2015</b>
<b>Syracuse University</b>	<b>2014</b>
Graduate Assistant	2014
<b>UCLA</b>	<b>2009-13</b>
Graduate Assistant	2012-13
Quality Control	2011
Undergraduate Assistant	2009-10

### LEON WASHINGTON SPECIAL TEAMS ASSISTANT

Leon Washington returns for his second season as a special teams assistant after initially joining the New York Jets as part of Robert Saleh's first staff in 2021. For Washington, he returned to the Jets last season as a coach after four years as a player (2006-09).

🛍 4 JETS 2 FLIGHT F	PATH
	<b>Present</b> Present
<b>Detroit Lions</b>	<b>2019-20</b>
WCF Minority Coaching Assistantship	2020
WCF Minority Coaching Asst./Off. & Sp. Tear	ms 2019
<b>Atlanta Falcons</b>	<b>2018</b>
Bill Walsh Diversity Coaching Fellowship	2018
<b>Jacksonville Jaguars</b>	<b>2016</b>
Bill Walsh Diversity Coaching Fellowship	2016



### 2022 NEW YORK JETS GAME INFORMATION

# **PLAYER INFO**



2022 NEW YORK JETS



**RETURN "SPECIAL"IST:** Averaging 23.6 yards per kick return (fifth among all players with at least 10 kickoff returns) and 11.0 yards per punt return (third among player with five+ punt returns), he ranks in the top 10 in both and is one of 13 players with at least 10 kickoff returns and five punt returns, he is third in both kick and punt return average.

#### **DUAL RETURNER BREAKDOWN • 2022 Season**

(players w/ both 10+ KOR & 5+ PR • according to Tru Media)

Player	Team	KOR	Rank	PR	Rank
Marcus Jones	NE	24.3	3	16.7	1
KaVontae Turpin	DAL	24.1	4	12.4	2
<b>Braxton Berrios</b>	Jets	23.6	5	11.0	3
Ray-Ray McCloud	SF	20.3	9	10.9	4
DeAndre Carter	LAC	19.6	11	10.6	5
Montrell Washington	DEN	17.2	13	9.0	6
Brandon Powell	LAR	20.1	10	7.9	7
Dax Milne	WAS	20.5	8	7.8	8
Steven Sims	PIT	25.6	2	7.4	9
Jamal Agnew	JAX	26.3	1	7.1	10
Britain Covey	PHI	20.6	7	6.8	11
DeeJay Dallas	SEA	21.8	6	6.7	12
Greg Dortch	ARZ	19.5	12	6.1	13

**ALL PRO RETURNER:** Last season (2021), Berrios was selected as a first-team All Pro and first alternate for the Pro Bowl after he finished first (min. 20 kickoff returns) in kickoff return average (30.4) and second (min. 15 punt returns) in punt return average (13.4) last season. Since 1970, Berrios joins a list of only 10 players to finish in the top three in both kickoff and punt return average in the same season.

**TOP 3 FINISHES IN KOR & PR AVG.** • Since 1970 (\*among returners w/ 20+ KOR, 15+ PR • according to Tru Media)

( among rotamore	,	,				,
Player	Team	YearKR	Avg.	RankPR	Avg.	Rank
Braxton Berrios	Jets	2021	30.4	1st	13.4*	2nd
Andre Roberts PB	Jets	2018	29.4	2nd	14.1	1st
Pharoh Cooper	LAR	2017	27.4	1st	12.5	2nd
Adam Jones	CIN	2014	31.3	1st	12.0	2nd
Dwayne Harris	DAL	2013	30.6	2nd	12.8	3rd
Josh Cribbs PB	CLV	2007	30.7	1st	13.5	3rd
Eddie Drummond PB	DET	2004	26.6	2nd	13.2	1st
Tyrone Hughes PB	NO	1993	25.1	3rd	13.6	1st
Johnny Bailey PB	ARI	1992	24.6	3rd	13.2	1st
Mel Gray PB	DET	1991	25.8	1st	15.4	1st
Dave Meggett	NYG	1990	23.4	3rd	10.9	3rd
Billy Johnson PB	HOU	1977	25.2	3rd	15.4	1st
Terry Metcalf PB	STL	1975	27.4	3rd	12.4	3rd

PB Selected to the Pro Bowl that Season



**MISSED TACKLES FORCED:** Since entering the league in 2021, Michael Carter has been among the League's best at forcing missed tackles. Carter has forced missed tackles on 26.3% of his rushing attempts, the fifth-best among all running backs with at least 200 carries since 2021.

#### MISSED TACKLES PCT. • Since 2021

(among running backs • according to Pro Football Focus)

Rk	Player	Team	Att.	Missed	Pct.
1.	Javonte Williams	DEN	250	79	31.6%
2.	Josh Jacobs	LV	400	115	28.8%
3.	Nick Chubb	CLV	402	113	28.1%
4.	Aaron Jones	GB	314	83	26.4%
5.	Michael Carter	Jets	240	63	26.3%
6.	Devin Singletary	BUF	298	65	21.8%
7.	Tony Pollard	DAL	248	53	21.3%
8.	Jonathan Taylor	IND	483	101	20.9%
9.	Khalil Herbert	CHI	211	44	20.9%
10.	Rhamondre Stevenson	NE	278	57	20.5%
	_		_		

**FROM SCRIMMAGE:** Carter, who last season became the first rookie to lead the team in rushing since 2006, is one of 20 players in the league with 800+ yards rushing and 50 receptions since the start of 2021. Of those 20, Carter's 4.99 yards per touch ranks eighth, while his 6.8% percentage of explosive plays ranks 12th.

#### YARDS PER TOUCH • Since 2021

(among running backs • according to Tru Media)

Rk	Player	Team	Touch	Expl%	Yds/Play.
1.	Tony Pollard	DAL	247	10.3%	6.22
2.	Cordarrelle Patterson	ATL	267	10.4%	5.75
3.	Christian McCaffrey	SF	264	9.0%	5.75
4.	Austin Ekeler	LAC	413	8.3%	5.56
5.	D'Andre Swift	DET	248	10.4%	5.55
6.	Aaron Jones	GB	327	7.8%	5.50
7.	Jonathan Taylor	IND	479	9.8%	5.49
8.	Michael Carter	Jets	269	6.8%	4.99
9.	Josh Jacobs	LV	402	8.0%	4.96
10.	Devin Singletary	BUF	307	9.0%	4.95



**PLAYMAKER:** This season, cornerback **Michael Carter II** has registered two tackles for loss and two interceptions playing in the slot. He is the only nickel in the league with multiple TFLs and INTs this season, one of 14 in the last five years, and one of only five to do so in one of his first two seasons in the league . Additionally he is the only nickle cornerback this season to record 25+ tackles, 6+ passes defensed and 2+ INTs.

**SEASONS w/ MULTIPLE TFLs & INTs • Since 2018** (when playing in the slot • according to Tru Media & Next Gen Stats)

Player	Team	Season	TFLs	INTs
Bryce Callahan	CHI	2018	5	2
Michael Carter II	Jets	2022	2	2
Minkah Fitzpatrick	MIA	2018	2	2
Mike Hilton	PIT	2020	6	2
Micah Hyde	BUF	2021	2	2
C.J. Gardner-Johnson	NO	2021	2	3
Desmond King	LAC	2018	2	3
Jourdan Lewis	DAL	2019	4	2
Kenny Moore	IND	2020	2	3
Kenny Moore	IND	2018	3	3
Kenny Moore	IND	2021	3	4
Brian Poole	ATL	2018	4	2
Logan Ryan	TEN	2019	2	3
L'Jarius Sneed	KC	2021	2	2
M.J. Stewart	CLV	2020	2	2
Jamar Taylor	SF	2020	2	2

**RUN SUPPORT:** Against the run, **Carter II** has made 18 tackles since entering the league in 2021, tied-sixth most among defensive players in the slot.

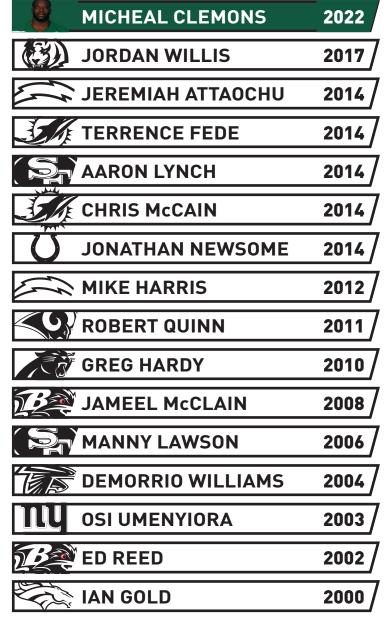
(when playing in the slot • according to Tru Media & Next Gen Stats)

	1 5 5	5		
Rk	Player	Team	Tackles	TFLs
1t.	Taron Johnson	BUF	29	2
1t.	Tavierre Thomas	HST	29	1
3t.	Nate Hobbs	LV	25	4
3t.	Kenny Moore II	IND	25	4
3t.	Mike Hilton	CIN	25	3
6t.	Troy Hill	LAR	18	2
6t.	Avonte Maddox	PHI	18	1
6t.	Arthur Maulet	PIT	18	2
6t.	Michael Carter II	Jets	18	2
10t.	Johnathan Abram	LV	15	0
10t.	K'Waun Williams	DEN	15	1
10t.	L'Jarius Sneed	KC	15	0



**MULTI-PHASE CONTRIBUTOR:** This season, defensive lineman Micheal Clemons, a fourth-round rookie, has recorded a sack and a blocked punt. He is just the 16th rookie since 2000 (first since 2017) with both a sack and blocked punt and one of 10 to do so in their first eight games.

#### ONE+ BLOCKED PUNT & ONE+ SACKS • Rookie Season (since 2000 • according to Tru Media)



**ROOKIE DIFFERENCE MAKER:** Rookie defensive lineman Micheal Clemons becomes the 10th Jet draft selection snce 2000 to register at least 18 defensive tackles, three special teams tackles, and two sacks in a season. He joins David Harris and Kerry Rhodes as the only three to do so by Week 11. Clemons and Harris are the only rookies to accomplish this feat in that time.

#### 18+ TACKLES, 2+ SACKS & 3 STTKLS •DRAFTED BY NEW YORK JETS

(since 2000 • according to Tru Media)

	MICHEAL CLEMONS	2022
JETS	JORDAN JENKINS	2017
JETS	ERIC SMITH	2011
NEW YORK	DREW COLEMAN	2010
JETS	DAVID HARRIS	2007
JETS	KERRY RHODES	2006
NEW YORK JETS	JONATHAN VILMA	2004
NEW YORK JETS	ERIK COLEMAN	2004
JETS	VICTOR HOBSON	2003
MEW YORK	RAY MICKENS	2002



**TOP 10 TIGHT END:** This season, his first with the Jets, tight end Tyler Conklin ranks among the top 10 tight ends in receiving touchdowns and yards after catch with a min. of 50 targets.

Conklin has had at least four receptions in five of 10 games this season, one of just 11 tight ends with four+ catches in at least five games through the first 10 week.

#### TIGHT END TOUCHDOWN LEADERS • 2022 Season

(min. 50 targets, according to Tru Media)

		· · · · · · · · · · · · · · · · · · ·	5
Rk	Player	Team	Rec TDs
1.	Travis Kelce	KC	11
2.	Mark Andrews	BLT	5
3.	Zach Ertz	ARZ	4
4t.	Tyler Conklin	Jets	3
4t.	Dallas Goedert	PHI	3
4t.	T.J. Hockenson	MIN	3
7t.	Gerald Everett	LAC	2
7t.	Kyle Pitts	ATL	2
7t.	Gerald Everett	LAC	2
10t.	Evan Engram	JAX	1
10t.	Pat Freiermuth	PIT	1

#### TIGHT END YAC LEADERS • 2022 Season

(min. 50 targets,according to Tru Media)

Rk	Player	Team	YAC
1.	Travis Kelce	KC	397
2.	Dallas Goedert	PHI	361
3.	Tyler Higbee	LAR	270
4.	T.J. Hockenson	MIN	265
5.	Tyler Conklin	Jets	182
6.	Robert Tonyan	GB	180
7.	Gerald Everett	LAC	179
8.	Evan Engram	JAX	176
9.	Pat Freiermuth	PIT	159
10.	Mark Andrews	BLT	157

**MULTIPLE TD GAME:** This season, Tyler Conklin is one of 10 tight ends to record 2 or more touchdowns in a game. He finished the Week Eight matchup vs NE (10/30) with six receptions, 79 yards and two touchdowns.

#### 2+ RECEIVING TOUCHDOWN GAME • Tight Ends

(2022,according to Tru Media)

		(2022)400001 41113	<i>y</i> to <i>i</i> i a i i o a i a j
Player	Team	RecTD	RECYds
Cole Kmet	CHI	4	115
Austin Hooper	TEN	2	36
Tyler Conklin	Jets	2	79
Juwan Johnson	NO	2	32
Mike Gesicki	MIA	2	69
Travis Kelce	KC	4	25
Mo Alie-Cox	IND	2	85
Mark Andrews	BLT	2	89
Jelani Woods	IND	2	13
O.J. Howard	HST	2	38



**STILL GOT IT:** Among the 19 players who were at least 33 years old on September 1st, defensive lineman Vinny Curry, returning after missing all of 2021 with with a medical issue, has the third fastest get-off time (seconds it takes to cross the line of scrimmage after the snap) this season.

#### AVERAGE GET OFF TIME • 2022 Season

(players 33 or older, according to Next Gen Stats)

	, ,		0	
Rank	Player	Team	Age	Get Off
1.	Justin Houston	BLT	33.61	0.74
2.	Von Miller	BUF	33.44	0.77
3.	Vinny Curry	Jets	34.17	0.82
4.	Bruce Irvin	SEA	34.83	0.83
5.	Melvin Ingram	MIA	33.35	0.84
6t.	Mario Addison	HST	34.99	0.86
6t.	Jerry Hughes	HST`	34.05	0.86
8.	Brandon Graham	PHI	34.41	0.87
9.	J. Pierre-Paul	BLT	33.67	0.88
10.	Carlos Dunlsp	KC	33.51	0.89



**MAKING PLAYS:** Safety **Ashtyn Davis** closed the Week Two vs. Cleveland (9/18) game with an interception on the Jets final defensive play (:12 remaining in the game), his only defensive snap of the game (per GSIS), marking his seventh interception, forced fumble or fumble recovery since joining the League. His interception was the first by a Jet in the final :30 seconds to secure a win in a one-score game was 2015.

(:30 remaining in 4Q leading by one score, according to Tru Media)							
Player	Season	Opp.	Time	Where			
Lamarcus Joyner	2022	PIT	:08	NYJ EZ			
Ashtyn Davis	2022	CLV	:12	NYJ 36			
Marcus Williams	2015	DAL	:24	NYJ 21			
Ellis Lankster	2012	JAX	:22	NYJ 4			
Kerry Rhodes	2008	BUF	:02	NYJ 2			
Darrelle Revis	2008	MIA	:10	NYJ EZ			
	_						

**RARE RUN:** Taking a direct snap on a fake punt vs. BUF (11/6), **Davis** gained four yards giving the Jets a first down, the first Jet defensive player with a rushing attempt since 2018 and one of just 10 since 1970.

#### **DEF. PLAYER RUSH ATT. • NYJ Since 1970**

(according to Tru Media)

			5	
Player	Pos.	Season	Rush	Yards
Ashtyn Davis	DB	2022	1	2
Rontez Miles	DB	2018	1	4
Sheldon Richardson	DL	2013	4	4
Antonio Cromartie	DB	2011	1	1
Mo Lewis	LB	2000	1	3
Jeff Lageman	DL	1989	1	-5
Bobby Humphery	DB	1985	1	10
Ron Crosby	LB	1983	1	5
Larry Keller	LB	1977	1	25
Greg Buttle	LB	1976	1	26



**VERTICAL THREAT:** This season, wide receiver **Corey Davis** ranks fifth in the league in yards per catch among qualified wide receivers (min. 15 receptions).

### YARDS PER CATCH AVERAGE • 2022 Season

(qualified wide receivers • according to Tru Media)

Rk	Player	Team	Rec	Yards	Yds/Rec
1.	Gabe Davis	BUF	29	612	21.1
2.	DeVante Parker	NE	17	340	20.0
3.	Rashod Bateman	BLT	15	285	19.0
4.	Terrace Marshall Jr.	CAR	17	320	18.8
5.	Corey Davis	Jets	19	351	18.5
6.	Jaylen Waddle	MIA	51	878	17.2
7.	Darius Slayton	NYG	24	413	17.2
8.	M. Valdes-Scantling	KC	27	459	17.0
9.	A.J. Brown	PHI	49	785	16.0
10.	Terry McLaurin	WAS	50	792	15.8
					1

**EXPLOSIVE RECEPTIONS:** Additionally, **Davis** has produced 10 explosive catches (receptions of 16+ yards) on his 19 receptions, the second-best percentage in the League among all WRs with at least 15 receptions.

#### **EXPLOSIVE RECEPTION PCT.** • 2022 Season

(WRs w/ min. 15 receptions • according to Tru Media)

Rk	Player	Team	Rec	Expl	Pct.
1.	Terrace Marshall	CAR	17	10	58.8%
2.	Corey Davis	Jets	19	10	<b>52.6%</b>
3.	Gabe Davis	BUF	29	15	51.7%
4.	Darius Slayton	NYG	24	12	50.0%
5.	DeVante Parker	NE	17	8	47.1%
6.	Jaylen Waddle	MIA	51	23	45.1%
7.	M. Valdes-Scantling	KC	27	12	44.4%
8.	Tre'Quan Smith	NO	17	7	41.2%
9.	Rashod Bateman	BLT	15	6	40.0%
10.	Terry McLaurin	WAS	50	19	38.0%

**Davis** produced at least one explosive reception in each of the his first six games played (injured in the second quarter in Week Seven) - one of just seven such players to open season with explosive receptions in their team's first six games.

#### EXPLOSIVE REC. STREAKS • To Begin 2022 Season

(according to Tru Media)

Rk	Player	Team	Start	End	No.
1t.	Stefon Diggs	BUF	W1	Current	10
1t.	CeeDee Lamb	DAL	W1	Current	10
2.	Jekobi Meyers	NE	W1	Current	8
3t.	Tyler Boyd	CIN	W1	W7	7
3t.	Mike Evans	TB	W1	W8	7
4t.	Marquise Brown	ARZ	W1	W6	6
4t.	Corey Davis	Jets	W1	<b>W6</b>	6



**PASSES DEFENSED:** The former sixth-round selection recorded two interceptions and 11 passes defensed, the seventh-most among all DBs drafted in the 2021 draft class • Additionally, following his 20-yard INT touchdown return at MIA (12/19), he was one of just three rookies with a defensive touchdown in the draft class.

#### **PASSES DEFENSED LEADERS • 2021 Rookies**

(since 2021 • according to TruMedia)

Rk	Player	Team	Draft	Snap	PDs	
1.	Pat Surtain II	DEN	1st	1,333	19	
2.	Asante Samuel Jr.	LAC	2nd	1,078	18	
3.	Tyson Campbell	JAX	2nd	1,344	17	
4.	Jevon Holland	MIA	2nd	1,349	15	
5.	Eric Stokes	GB	1st	1,343	14	
6.	Paulson Adebo	NO	3rd	1,043	11	
7.	Brandin Echols	NYJ	6th	770	11	
8.	Greg Newsome II	CLV	1st	1,066	10	
9t.	Caden Sterns	DEN	5th	553	9	
9t.	Marco Wilson	ARZ	4th	1,174	9	
9t.	Michael Carter	ΝΥͿ	5th	1,074	9	

**RARE SIXTH-ROUND STARTER:** Despite missing three games on injured reserve, the sixth-round selection, and former JuCo transfer, has started 14 games last season for the Jets, one of just 12 non offensive or defensive line rookies drafted in the sixth round or later to start at least 12 games since 2012 • In addition, he joined **Hamsah Nasirildeen** as the last two defensive players drafted in the sixth-round or later to start on Kickoff Weekend for the Jets since 1987.

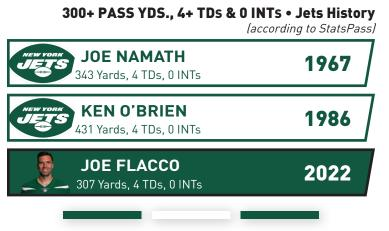
#### 12+ STARTS AS ROOKIE • Drafted 6th+ Rnd

(since 2012 • according to TruMedia)

		•		5		
Player	Pos.	Team	Year	Drft	GS	Snaps
Brandin Echols	CB	Jets	2021	6th	14	737
Jordan Fuller	S	LAR	2020	6th	12	702
James Robinson	RB	JAX	2020	UdFA	14	621
Gardner Minshew	QB	JAX	2019	6th	12	850
Andrew Adams	S	NYG	2016	UdFA	13	820
Delvin Breaux	СВ	NO	2015	UdFA	16	981
E.J. Gaines	CB	SL	2014	6th	15	1,000
Joplo Bartu	LB	ATL	2013	UdFA	13	898
Marlon Brown	WR	BLT	2013	UdFA	12	765
Paul Worrilow	LB	ATL	2013	UdFA	12	872
Alfred Morris	RB	WAS	2012	6th	16	699
Vontaze Burfict	LB	CIN	2012	UdFA	14	930



**RARE PERFORMANCE:** Finishing with 300+ yards, four touchdowns and zero interceptions vs. CLV (9/18) in Week Two, quarterback Joe Flacco became the third Jets quarterback to hit those thresholds in franchise history, joining Ken O'Brien (1986) and Joe Namath (1967).



**FANTASTIC FINISH:** In the final two minutes vs. CLV (9/18) in Week Two, Flacco led the Jets to a 13-point comeback, totaling 123 yards, two touchdowns and a 141.3 rating (all career bests). He became the first quarterback to throw two passing touchdowns in the final two minutes of the fourth quarter and win since 2010 and the first to do so this season.

#### TWO TDS IN THE FINAL 2:00 • QBs Since 2010 (according to Tru Media)

	(=====;
<b>JOE FLACCO</b> 09/18/22	2 TDs
JOSH ALLEN 01/23/22 (Postseason)	2 TDs
<b>ANDY DALTON</b> 12/22/19	2 TDs
<b>TOM BRADY</b> 12/08/13	2 TDs
SHAUN HILL 09/23/12	2 TDs



**ALL WE DO IS WIN:** This season, defensive lineman John Franklin-Myers has posted the best pass rush win rate (min. 150 snaps) on the team, according to Pro Football Focus, while also ranking in the top League-wide in pass rush wins.

HIGHEST PASS RUSH WIN RATE • 2022 Season

(min. 150 pass rush snaps • according to Pro Football Focus)

Rk	Player	Team	Snaps	Win Rate
1.	Myles Garrett	CLV	271	26.6
2.	Nick Bosa	SF	243	25.4
3.	Za'Darius Smith	MIN	302	24.0
4t.	Baron Browning	DEN	151	23.0
4t.	Micah Parsons	DAL	270	23.0
6.	Gregory Rousseau	BUF	170	22.6
7.	Charles Omenihu	SF	219	22.0
8.	Brandon Graham	PHI	166	21.7
9.	Rashan Gary	GB	204	20.9
10.	John Franklin-Myers	Jets	233	20.7

**DIVERSE PRESSURE:** Since his first season playing with the Jets (2020), Franklin-Myers is one of the 26 players with a 9.0%+ press rate rushing from the interior and one of 97 with the same 9.0%+ rate when rushing from the edge. (min. 250 pass rush snaps at each)

Only seven players since 2020 have posted 9.0%+ pressure rate at both locations, while Franklin-Myers' pressure has produced a takeaway when rushing from both, something only four of the seven have done.

<b>9%+</b>	INTERIOR	& EDGE PR	ESS RATES	• Since 2000
(min. 250	int. and edge	rusher snaps	<ul> <li>according to</li> </ul>	Next Gen Stats)

Player	Team	Int. Pct.	Edge Pct.	Total Pct.
Aaron Donald	LAR	10.1%	18.6%	14.37%
Charles Omenihu	SF	11.6%	10.5%	11.00%
John Franklin-Myers	Jets	11.6%	10.2%	10.91%
Denico Autry	TEN	11.9%	9.6%	10.80%
Tyquan Lewis	IND	9.1%	11.5%	10.59%
Dawuane Smoot	JAX	10.2%	9.9%	10.31%
Arden Key	JAX	11.8%	9.0%	10.22%



**STICKY SAUCE:** Rookie cornerback **Sauce Gardner** has allowed five receptions for 18 yards in 78 coverage snaps in man coverage this season. He ranks in the top 5 in receptions allowed, yards allowed, passes defensed, completion percentage, hawk percentage<sup>1</sup> and coverage success rate<sup>2</sup> among cornerbacks.

#### MAN COVERAGE NUMBERS & RANKS • 2022 Season

(min. 70 man coverage snaps • according to Next Gen Stats)

	÷ ,	-	
Stat	No.	Rank	Rookie Rk
Coverage Snaps	78	29th	3rd
Targets	15	t-29th	1st
Receptions Allowed	5	t-2nd	1st
Yards Allowed	18	1st	1st
Passes Defensed	5	t-1st	1st
Completion Pct. Allowed	33.3%	4th	1st
Hawk Percentage <sup>1</sup>	40.0%	2nd	1st
Coverage Success Rate <sup>2</sup>	80.0%	1st	1st

<sup>1</sup>The percentage of targets where the nearest defender made a play on the football (pass defensed or INT)

<sup>2</sup>The percentage of targets when the nearest defender that result in a successful play for the defense (negative EPA)



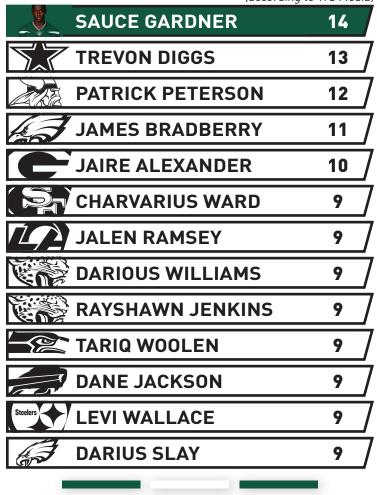
**AWARD WINNER:** Gardner was named the **AFC Defensive Player of the Week** in Week Seven following the win at DEN following his 10-tackle, three-passes defensed performance.

Additionally, he has been the **Pepsi Rookie of the Week** three times this season, the only defensive player to win the award in 2022 and joins teammates Breece Hall (twice) and Garrett Wilson (twice) as the only multiple winners this season.

**LEAGUE LEAD:** Gardner has recorded 13 passes defensed, the most in the NFL. Additionally, Gardner is the only rookie since 2000 to produce at least one passes defensed in each of his first seven games.

### PASSES DEFENSED • 2022 Season

(according to Tru Media)



**MAKING HIS MARK:** Among the rookies in the NGS era (since 2016), first-round pick Sauce Gardner currently has the sixth best passer rating allowed in coverage among the 69 players targeted at least 40 times in their rookie season.

#### **PASSER RATING ALLOWED • Rookies**

(since 2016, according to Next Gen Stats)

	(				
Player	Team	Season	Tgts	Ovr. Rate	
J.C. Jackson	NE	2018	45	37.7	
Marlon Humphrey	BLT	2017	67	50	
Avonte Maddox	PHI	2018	41	55.1	
Tariq Woolen	SEA	2022	45	58.5	
Marshon Lattimore	NO	2017	71	58.7	
Sauce Gardner	Jets	2022	55	59.9	
Patrick Surtain	DEN	2021	89	59.9	
Tre'Davious White	BUF	2017	85	65	
Derek Stingley	HST	2022	47	70.1	
Eric Stokes	GB	2021	102	71.8	



**EXTRA SPECIAL:** Since entering the league as an undrafted free agent in 2017, is one of just 15 players to register at least 40 special teams tackles.

#### SPECIAL TEAMS TACKLES LEADERS • Since 2017

(active players • according to Tru Media)

		,	,	5	-
Rk	Player	Team	Total	Solo	Assist
1.	Tyler Matakevich	BUF	66	48	18
2t.	Nick Dzubnar	TEN	63	34	29
2t.	Justin Bethel	MIA	63	49	14
4.	Nick Bellore	SEA	58	44	14
5.	Justin Hardee	Jets	55	38	15
6t.	Derek Watt	PIT	53	38	15
6t	J.T. Gray	NO	53	41	12
8t.	George Odum	SF	51	33	18
8t.	Miles Killebrew	PIT	51	40	11
8t.	Cody Davis	NE	51	30	21

**SINGLE-SEASON TOTALS:** In his second season with the Jets, Hardee, a two-time special teams captain, is tied fifth in the NFL with 9 total special teams tackles.

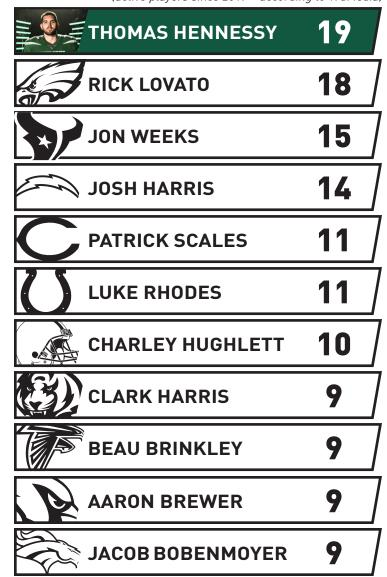
> SPECIAL TEAMS TACKLES • 2022 Season laccording to Tru Medial

			(according to the media)
Rk	Player	Team	ST Tackles
1.	Hassan Haskins	TEN	12
2t.	Justin Hardee	Jets	11
2t.	Andrew Wingard	JAX	11
2t.	Dylan Cole	TEN	11
2t.	Sam Franklin	CAR	11
6t.	Sean Chandler	CAR	10
6t.	M.J. Stewart	HST	10
6t.	Jeremy Reaves	WAS	10
9t.	J.T. Gray	NO	9
9t.	D. Flannigan-Fowles	SF	9
9t.	Giovanni Ricci	CAR	9
9t.	Josh Metellus	MIN	9

# THOMAS HENNESSY HT 6-2 WT 246 AGE 28 6 LONG SNAPPER JETS 6

**UNTIL THE WHISTLE:** Since he was acquired via trade prior to final cutdowns (2017), is first among all NFL long snappers in special teams tackles with 19 • Additionally, he has at least three special teams tackles in each of his full seasons, the only snapper with more than two such seasons since 2017.

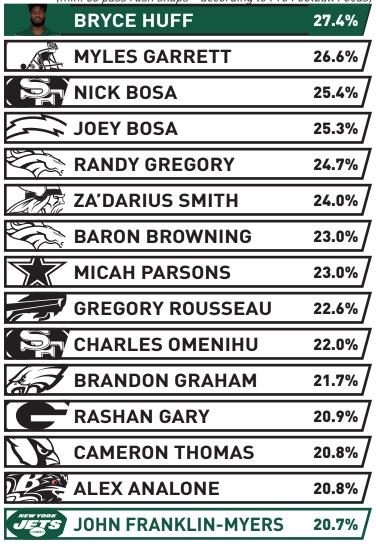
**SPECIAL TEAMS TACKLES** • Long Snappers (active players since 2017 • according to TruMedia)



### BRYCE HUFF HT 6-3 WT 255 AGE 24 3 DEFENSIVE LINE 3

**ALL WE DO IS WIN:** This season, defensive lineman Bryce Huff has posted the second best pass rush win rate (min. 50 snaps) according to Pro Football Focus.

#### **HIGHEST PASS RUSH WIN RATE • 2022 Season** (min. 50 pass rush snaps • according to Pro Football Focus)



### **PLAYER NOTES**

**DIFFERENCE MAKER:** Over the last two seasons, defensive lineman Bryce Huff has appeared in 16 games and been out of the lineup for 11. With Huff, the Jets pass rush averages almost a sack more per game and over 2.5 QB hits more. In the last two seasons, the Jets pass rush ranks 12th in sacks per game (2.41), 18th in snaps per sack (27.54), eighth in hits per game (5.85), and 12th in snaps per hit (11.33). Additionally, Huff's presence in the lineup has impacted the overall defense, as the team has allowed more than 0.75 yards per play less, over one fewer offensive TD per game, and averages 0.75 INTs per game with Huff compared to 0.55 without him.

### STATS W/ & W/O BRYCE HUFF IN THE LINEUP • NEW YORK JETS

	(Since 2020,according to Tru Media)		
Stat	W/Huff	W/O Huff	
Games	16	11	
W/L	7-9 (.438)	3-8 (.273)	
Sacks/Gm	2.75	1.91	
Snaps per Sack	25.00	32.86	
QB Hits/Gm	6.88	4.36	
Snaps per Hit	10.00	14.38	
Yards/Plat All.	5.22	5.98	
Off. TDs/Gm All.	2.25	3.64	
INTs/Gm	0.75	0.55	

**SHOT OUT OF A CANNON:** Huff's get-off time (defined by Next Gen Stats as the time - in seconds - it takes the defensive player to cross the line of scrimmage after the snap) is the fastest in the league this season among all players with at least 50 pass rush snaps.

#### AVERAGE GET-OFF TIME • 2022 Season

(min. 50 pass rush snaps • according to Next Gen Stats)

Rk	Player	Team	Press Pct.	Get-Off
1.	Bryce Huff	Jets	<b>18.9%</b>	0.67
2.	Myles Garrett	CLV	16.2%	0.72
3.	Josh Sweat	PHI	13.4%	0.74
4.	Carl Lawson	Jets	13.8%	0.75
5.	Trey Hendrickson	CIN	17.2%	0.76
6t.	Nick Bosa	SF	15.7%	0.79
6t.	Maxx Crosby	LV	8.5%	0.79
6t.	Yannick Ngakoue	IND	10.9%	0.79
9.	Marquis Haynes	CAR	13.9%	0.80
10.	A.J. Epenesa	BUF	12.6%	0.81

**CLUTCH:** Holding a three-point lead with 1:17 remaining vs. BUF (11/6), Huff stripped Josh Allen on a sack setting up a fourth-and-21 final play that was incomplete. Huff is one of 11 players this season with a strip-sack in the final 2:00 minutes of the fourth quarter.

#### STRIP SACKS IN THE FINAL 2:00 • 2022 Season

(according to Tru Media)

Rk	Player	Team	StripSack
1	Micah Parsons	DAL	2
2t.	Jonathan Allen	WAS	1
2t.	Bradley Chubb	MIA	1
2t.	Samson Ebukam	SF	1
2t.	Justin Hollins	LAR	1
2t.	Bryce Huff	Jets	1



**BALL HAWK:** Of the four Jets INTs in the team's win at PIT (10/2), safety Lamarcus Joyner recorded two – first off of Mitchell Trubisky and then, to seal the win, off Kenny Pickett. Since 2000, Joyner becomes the 15th different Jet with a two+INT game and just the fifth safety. He has the first two INT game since Pierre Desir (2020) and the first by a safety since Terrence Brooks (2017).

GAMES WITH 2+ INTS • New York Jet
-----------------------------------

Isince 2011	<ul> <li>according to</li> </ul>	o Tru Medial

<b>Player</b> Lamarcus Joyner	Pos. S	Date 10/02/22	Result W	INTs 2
Pierre Desir	СВ	10/01/20	L	2
Trumaine Johnson	СВ	12/09/18	W	2
Terrence Brooks	S	09/24/17	W	2
Marcus Williams	СВ	11/08/15	W	2
Jaiquawn Jarrett	S	11/09/14	W	2
Dee Milliner	СВ	12/29/13	W	2
Darrelle Revis	СВ	10/17/11	W	2
Antonio Cromartie	СВ	09/18/11	W	2

**SECURING THE WIN:** Joyner's second interception in Week Four at PIT (10/2), was the third game-sealing interception of the season, one of them being recorded by teammate Ashtyn Davis in Week Two at CLV (9/18).

#### **NEW YORK JETS GAME SEALING INTS • Since 2008**

(:30 remaining in 4Q leading by one score, according to Tru Media)

0			0	
Player	Season	Opp.	Time	Where
Lamarcus Joyner	2022	PIT	:08	NYJ EZ
Ashtyn Davis	2022	CLV	:12	NYJ 36
Marcus Williams	2015	DAL	:24	NYJ 21
Ellis Lankster	2012	JAX	:22	NYJ 4
Kerry Rhodes	2008	BUF	:02	NYJ 2
Darrelle Revis	2008	MIA	:10	NYJ EZ



**PREMIERE PRESSURE:** Returning from an injury that cost him the entire 2021 season (his first with the Jets), defensive lineman **Carl Lawson** ranks tied sixth in the league in quarterback hits.

#### QUARTERBACK HITS • 2022 Season

(according to Tru Media & Next Gen Stats)

Rk	Player	Team	Press	QBHits
1.	Nick Bosa	SF	34	24
2.	Montez Sweat	WAS	38	22
3.	Matt Judon	NE	36	21
4.	Micah Parsons	DAL	41	19
5t.	Trey Hendrickson	CIN	40	18
5t.	Quinnen Williams	Jets	33	18
7t.	Za'Darius Smith	MIN	40	17
7t.	Carl Lawson	Jets	34	17
7t.	Dexter Lawrence	NYG	34	17
10t.	Denico Autry	TEN	35	16
10t.	Maxx Crosby	LV	28	16

**COMING IN BUNCHES:** Despite missing the entire 2021 season, **Lawson** is one of just five players in the league with multiple games of 5+ quarterback hits since 2020 • Of the players in the top five, he reached that figure in 10+ fewer games than the rest.

#### 5+ QUARTERBACK HIT GAMES • Since 2020

(according to Tru Media)

		(accertaing to that found)
Player	Team	Count
Carl Lawson	Jets	4
T.J. Watt	PIT	4
Leonard Williams	NYG	4
Maxx Crosby	LV	3
Micah Parsons	DAL	3
Joey Bosa	LAC	2
Nick Bosa	SF	2
	<b>Carl Lawson</b> T.J. Watt Leonard Williams Maxx Crosby Micah Parsons Joey Bosa	Carl LawsonJetsT.J. WattPITLeonard WilliamsNYGMaxx CrosbyLVMicah ParsonsDALJoey BosaLAC

**ONE-TWO PUNCH:** While Lawson's 5.0 sacks this season are the second most on the Jets, they are the highest sack totals through 10 games by a Jets second-leading sacker since Jordan Jenkins (2019) and only the sixth time the Jets have had two players with 5.0+ sacks after 10 weeks.

#### SECOND-LEADING SACKER• All-Time New York Jets

(through 10 weeks,according to Tru Media)

Rk	Player	Season	Sacks
1t.	Calvin Pace	2013	6.0
1t.	John Abraham	2003	6.0
1t.	Two tied (team lead)	1991	6.0
4.	Barry Bennett	1985	5.5
5t.	Carl Lawson	2022	5.0
5t.	Jordan Jenkins	2019	5.0
7t.	Bryan Thomas	2008	4.5
7t.	Shaun Ellis	2000	4.5



**EARLY ON:** With his two touchdowns at IND (11/4) last season, became the 12th-youngest player in the league over the last 10 seasons (since 2012) with at least two receiving TDs in a game and the second-youngest player in franchise history (since 1970).


#### YOUNGEST ROOKIES w/ 2+ REC TDs GAME

(since 2012 • according to TruMedia)

(SIIICE 2012 • acc	5
MIKE EVANS	21.2
Season: 2014	YEARS OLD
<b>DONTE MONCRIEF</b>	21.3
Season: 2014	YEARS OLD
JUSTIN JEFFERSON	21.3
Season: 2020	YEARS OLD
SAMMY WATKINS	21.3
Season: 2014	YEARS OLD
STEPHEN HILL	21.4
Season: 2012	YEARS OLD
K.J. HAMLER	21.4
Season: 2020	YEARS OLD
V 2	TEARSOED
JOSH GORDON	21.5
Season: 2012	YEARS OLD
JOSH GORDON	21.5
JOSH GORDON Season: 2012	21.5 YEARS OLD 21.5
JOSH GORDON Season: 2012 CEEDEE LAMB Season: 2020 RAIDERS AMARI COOPER	21.5 YEARS OLD 21.5 YEARS OLD 21.5
JOSH GORDON Season: 2012 CEEDEE LAMB Season: 2020 RAIDERS AMARI COOPER Season: 2015 KENNY STILLS	21.5 YEARS OLD 21.5 YEARS OLD 21.5 YEARS OLD 21.5



**TRUE RARITY:** Since entering the league in 2014, C.J. Mosley is the only player to record 800+ tackles, 10+ sacks, 10+ interceptions and have 100 career starts.



**TOTAL TACKLES:** This season, Mosley is leading the Jets in tackles with 97, fourth-most in the NFL this season. Additionally, he has had six games this season with 10+ tackles.

#### **TOTAL TACKLES LEADERS • 2022 Season**

(according to Tru Media)

		(====;j
Player	Team	Tackles
Zaire Franklin	IND	108
Rashaan Evans	ATL	106
Jordyn Brooks	SEA	106
C.J. Mosley	Jets	97
T.J. Edwards	PHI	96
Roquan Smith	BLT	95
Foye Oluokun	JAX	95
Nick Bolton	KC	95
Bobby Okereke	IND	94
Derwin James	LAC	92
	Zaire Franklin Rashaan Evans Jordyn Brooks <b>C.J. Mosley</b> T.J. Edwards Roquan Smith Foye Oluokun Nick Bolton Bobby Okereke	Zaire FranklinINDRashaan EvansATLJordyn BrooksSEAC.J. MosleyJetsT.J. EdwardsPHIRoquan SmithBLTFoye OluokunJAXNick BoltonKCBobby OkerekeIND



**COVERAGE:** Among all players with at least 650 defensive snaps this season, cornerback D.J. Reed's 80.0 coverage grade, according to PFF, ranks third.

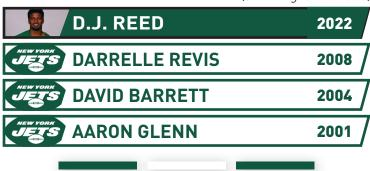
#### **COVERAGE GRADES • 2022 Season**

(according to Pro Football Focus)

	5	
Player	Team	Grade
Sauce Gardner	Jets	88.5
Patrick Peterson	MIN	83.9
D.J. Reed	Jets	79.3
Trevon Diggs	DAL	77.7
Steven Nelson	HST	77.3

**LOCKDOWN:** In his first game with the Jets, Reed, an offseason UFA signing, registered an interception and forced fumble. Additionally, Reed is the first Jet (any position) to accomplish the feat in his first game with the team and the first NFL cornerback to do so on kickoff weekend since 2017





**TACKLES: Reed** has been one of the best tackling corners in the League his 40 solo tackles are tied second in the League and his 47 total tackles are first in the League among all outside corners this season.

#### **TACKLES LEADERS • 2022 Outside Corners**

			(2022, according to Tru Media)		
Rk	Name	Team	Solo	Total	
1.	D.J. Reed	Jets	40	47	
2t.	Charvarius Ward	SF	31	46	
2t.	Jeff Okudah	DET	39	46	
4t.	Cameron Dantzler	MIN	41	45	
4t.	Martin Emerson	CLV	38	45	
6t.	Adoree' Jackson	NYG	34	44	
6t.	Sauce Gardner	Jets	30	44	
8t.	C.J. Henderson	CAR	38	43	
8t.	Mike Jackson	SEA	40	43	
10t.	Tyson Campbell	JAX	32	42	
10t.	Derek Stingley Jr.	HST	34	42	



**FIRST TWO SEASON:** Since 2020, newly acquired running back **James Robinson** is the NFL's 3rd leading running back in rushing yards with a max of 525 rushing attempts. Of the top 10, his 4.42 yards per carry ranks seventh.

#### **RUSHING YARDS • Running Backs**

(since 2020 • according to Tru Media)

Rk	Player	Team	Rush	Yds	Avg.
1.	Aaron Jones	GB	515	2,681	5.21
2.	Miles Sanders	PHI	457	2,378	5.20
3.	James Robinson	Jets	510	2,252	4.42
4.	Melvin Gordon	DEN	508	2,222	4.37
5.	Devin Singletary	BUF	454	2,037	4.49
6.	Damien Harris	NE	418	1,987	4.75
7.	Austin Ekeler	LAC	445	1,975	4.44
8.	Tony Pollard	DAL	349	1,855	5.32
9.	James Connor	ARZ	453	1,787	3.94
10.	Jamaal Williams	DET	431	1,774	4.12

#### 2022 NEW YORK JETS GAME INFORMATION



**MAKING PLAYS:** Since joining the Jets as a waiver claim prior to the start of the 2021 season, Williams is one of just 13 players in the league with 160 tackles, 10 tackles for loss and five passes defensed. Of the 10, he has played the fewest defensive snaps.

#### 160+ TACKLES, 10+ TFLs and 5+ PD • Since 2021

(according to Tru Media)

			• • • • • •	5	
Player	Team	Snap	Tkls	TFLs	PDs
Jordyn Brooks	SEA	1,715	289	11	8
De'Vondre Campbell	GB	1,374	209	12	7
Tremaine Edmunds	BUF	1,246	173	11	8
Derwin James	LAC	1,524	210	12	8
Eric Kendricks	MIN	1,621	221	12	8
Foye Oluokun	JAX	1,726	287	11	7
Roquan Smith	BLT	1,537	258	17	6
Shaq Thompson	CAR	1,426	187	16	9
Devin White	ТВ	1,652	204	16	7
Quincy Williams	Jets	1,240	162	14	5
Demario Davis	NO	1,675	171	22	9
T.J. Edwards	PHI	1,273	221	12	10
Christian Kirksey	HST	1,395	165	10	10



**PRO BOWL RESUME:** Defensive lineman Quinnen Williams ranks number one in sacks and QB hits. He ranks third in QB pressures by an interior defensive lineman. He also leads the Jets in sacks, TFLs and tackles by a defensive lineman.

#### SACKS • 2022 Season

(interior defensive linemen • according to Tru Media)

Rk	Player	Team	Sacks
1.	Quinnen Williams	Jets	8.0
2.	Javon Hargrave	PHI	7.0
3t.	Jeffery Simmons	TEN	6.5
3t.	Daron Payne	WAS	6.5
3t.	Jonathan Allen	WAS	6.5
6.	Vita Vea	ТВ	5.5

#### QB HITs • 2022 Season

(interior defensive linemen • according to Tru Media)

Rk	Player	Team	QB Hits
1.	Quinnen Williams	Jets	18
2.	Dexter Lawrence	NYG	17
3.	Jonathan Allen	WAS	15
4.	Daron Payne	WAS	13
5t.	DeForest Buckner	IND	11

#### **QB PRESSURE • 2022 Season**

(interior defensive linemen • according to Tru Media)

Rk	Player	Team	<b>QB</b> Pressure
1.	Jonathan Allen	WAS	39
2.	Dexter Lawrence	NYG	34
3.	Quinnen Williams	Jets	33
4.	Jeffery Simmons	TEN	31
5.	Javon Hargrave	PHI	26



QUINNEN WILLIAMS

#### **QUINNEN WILLIAMS (CONT.)**

SACK MACHINE: Over the first 10 games of 2022, defensive lineman Quinnen Williams has posted 8.0 sacks, a new singleseason best, and tied for the eighth most sacks in the first 10 games by a Jet since 1982. Additionally, the 68.5 sacks yards by Williams are the most by a Jet since 2000. Of the 12 players with at least 7.0 sacks through the first 10 games, only Williams is a full-time interior defensive lineman and not an edge rusher.

#### SACKS & Sacks Yards • Jets Defensive Lineman

(since 1982, according to Tru Media)

		• • • •	,	5	
Rank	Player	Pos.	Season	DSk	DskYd
1.	Mark Gastineau	EDGE	1984	17.5	-
2.	Mark Gastineau	EDGE	1983	12.0	-
3.	Shaun Ellis	EDGE	2003	10.5	46.5
4.	John Abraham	EDGE	2001	10.0	44.5
5.	John Abraham	EDGE	2004	9.5	60.0
6t.	Hugh Douglas	EDGE	1995	9.0	-
6t.	Mark Gastineau	EDGE	1985	9.0	-
8t.	Quinnen Williams	Int. DL	2022	8.0	68.5
8t.	M. Wilkerson	EDGE	2013	8.0	48.0
10t.	M. Wilkerson	EDGE	2015	7.0	52.5
10t.	Shaun Ellis	EDGE	2008	7.0	50.5
10t.	Mark Gastineau	EDGE	1988	7.0	-



ELITE COMPANY: Rookie wide receiver Garrett Wilson receiving yards (521) is the second most receiving yards by a Jets rookie ever through nine games • Additionally, he is the only rookie in franchise history to record multiple 100+ yard games in their first nine weeks.

#### **ROOKIES REC YARDS • New York Jets**

(first nine week since 1970, according to Tru Media)

				0		
Name	Year	100+	Rec	Yds	Avg.	Tds
Wesley Walker	1977	1	23	534	23.2	2
Garrett Wilson	2022	2	42	521	124	2
Keyshawn Johnson	1996	0	40	482	12.1	5
Derrick Gaffney	1978	1	21	418	19.9	2
Rob Moore	1990	1	25	417	16.7	2
Wayne Chrebet	1995	0	34	388	11.4	4
Denzel Mims	2020	0	22	342	15.6	0
Laveranues Coles	2000	1	19	322	17.0	1
Elijah Moore	2021	0	25	274	11.0	3
Dedric Ward	1997	1	16	202	12.6	1
	-					

YOUNGEST: Registering 100+ yards and two touchdowns, Wilson became the 16th youngest player in the last 25 seasons with 100+ yards and two touchdowns in a game and the fourth youngest Jet (since 1970) with 100+ yards in a game.

#### YOUNGEST w/ 100+ REC. YARDS • New York Jets

TOOROES	(since 19)	70, according to	
Player	GameAge	Rec	RecYd
Elijah Moore	21.65	8	141
Rich Caster	21.97	4	138
Rob Moore	22.01	9	175
Garrett Wilson	22.16	8	102
Jerome Barkum	22.21	6	102
Garrett Wilson	22.27	6	115

W2

Wesley Walker

Garrett Jerome **Garrett** Stephen Hill

Al Toon







22.41

22.41

22.53











3

4

10

108

178

156

NE NU

#### 

### PLAYER NOTES

#### **GARRETT WILSON (CONT.)**

**LATE TOUCHDOWN:** With :22 second remaining in the fourth quarter vs CLV (9/18), Wilson scored on a 15-yard touchdown reception to give the Jets the lead. Wilson is one of 23 rookies to accomplish this since 2000, and one of four to do so before Week Six.

#### GAME-WINNING TDs IN LAST :30 OF GAME • Rookies

		(according to	o Tru Media)
Player	Team	Year	Week
Garrett Wilson	Jets	2022	2
Amon-Ra St. Brown	DET	2021	13
Henry Ruggs III	LV	2020	13
K.J. Hamler	DEN	2020	8
Donovan Peoples-Jones	CLV	2020	7
Chris Godwin	ТВ	2017	17
Tyreek Hill	KC	2016	12
Ezekiel Elliott	DAL	2016	10
Sammy Watkins	BUF	2014	7
Marlon Brown	BLT	2013	14
Kenbrell Thompkins	NE	2013	6
Justin Hunter	TEN	2013	3
Torrey Smith	BLT	2011	9
Mike Wallace	PIT	2009	15
Louis Murphy	OAK	2009	13
Kenny Britt	TEN	2009	12
Brandon Pettigrew	DET	2009	11
Eddie Royal	DEN	2008	2
Kyle Eckel	NE	2007	6
Keary Colbert	CAR	2004	12
Larry Fitzgerald	ARZ	2004	9
Ernest Wilford	JAX	2004	1
Reche Caldwell	SD	2002	6

**SPECIAL TARGET:** In the win vs CLV (9/18), **Wilson** led all rookie receivers in targets with 14 and eight receptions, both being single-game highs among all rookies this season.

#### NYJ ROOKIES w/ 10+ TARGETS • Since 2000

(according to Tru Media)

		(	
Player	Pos.	Year	Tar
Garrett Wilson	WR	2022	14
Michael Carter	RB	2021	14
Elijah Moore	WR	2021	12
Robbie Anderson	WR	2016	12
Jace Amaro	ΤE	2014	12
Breece Hall	RB	2022	11
Elijah Moore	WR	2021	11
Robbie Anderson	WR	2016	11
Charone Peake	WR	2016	10



**GAME MANAGING:** The Jets offense has a time of possession of 7:35 in the fourth quarter in Wilson's games, the fifth best in the league (Weeks 4-11).

#### JETS LATE-GAME STATS & RANKS • 2022 SEASON

(according to TruMedia)

		,,
Stat	Number	Rank
Points Scored	61	3rd
Points Allowed	20	3rd
Margin	+41	1st
Turnovers	1	t-3rd
Takeaways	3	t-15th
Time of Possession	7:35	5th



**GREG THE LEG:** With his two field goals of 50+ yards Week Three vs. CIN (09/25), Greg Zuerlein became just the 11th player in NFL history with at least 40 FGs of 50+ yards. His 40 FGs came in his 154th game, the third fastest in league history.

### 50+ YARD FIELD GOALS • NFL History

			laccording to Tru	i Mediaj
Rk	Player	Season	GP	50+
1.	Matt Prater	07'-Pres(16)	226	66
2.	S. Janikowski	00'-2018(18)	284	58
3.	Justin Tucker	12'-Pres(11)	171	53
4t.	Mason Crosby	07'-Pres(16)	252	42
4t.	Phil Dawson	99'-2018(20)	305	42
4t.	Greg Zuerlein	12'-Pres(11)	161	42
7t.	Adam Vinatieri	96'-2019(22)	364	40
7t.	Matt Bryant	02'-2019(18)	241	40
9t.	Josh Brown	03'-2016(14)	201	37
9t.	Jason Hanson	92'-2012(21)	327	37
11t.	Graham Gano	09'-Pres(13)	177	36

**STILL KICKING:** With his two 50+ yard field goals in Week Three vs. CIN (09/25), **Zuerlein** became the fifth-oldest kicker this season to make a 50+ yard kick through the first seven weeks and the third oldest to make two.

#### KICKER'S AGE w/ 50+ YARD FG • 2022 Season

(according to Tru Media)

Team	Age	No.
SF	39	2
NE	38	2
TB	36	2
NYG	35	4
NYJ	34	4
BLT	33	5
DAL	33	7
	SF NE TB NYG NYJ BLT	SF     39       NE     38       TB     36       NYG     35       NYJ     34       BLT     33

**STILL KICKING:** This Season, in his 11th season kicker Greg Zuerlein, is ranked 10th among all kickers in field goal percentage (85.0%) w. a min. of 20 FG atteamts making.

#### **FG PERCENTAGE • 2022 Season** (min. 20 attemps, according to Tru Media)

Player	Team	FG%	FG Att.
Daniel Carlson	LV	95.5%	22
Jason Myers	SEA	95.0%	20
Justin Tucker	BLT	90.9%	22
Eddy Pineiro	CAR	90.5%	21
Brett Maher	DAL	90.5%	21
Ka'imi Fairbairn	HST	90.0%	20
Graham Gano	NYG	90.0%	20
Ryan Succop	ТВ	88.0%	25
Tyler Bass	BUF	87.5%	24
Greg Zuerlein	Jets	85.0%	20 🖁

#### 2022 NEW YORK JETS GAME INFORMATION



# **STATS PACK**



2022 NEW YORK JETS

### 2022 SFASON STATISTICS

Date         W/L         Score         Opponent         B-Hall         80         663         5.8         6.21           V1/2/022         U         31-30         vis. Baltimore Revens         Z.Garter         93         349	2022 30		20			10		)										
Date         W/L         Score         Opponent         B.Hall         80         643         5.8         6.21           V1/2/022         L         9 - 24         vs. Baltimore Ravens         Z. Milson         2.4         9.3         3.8         2.5           V1/2/022         W         31-30         vs. Baltimore Ravens         Z. Milson         2.4         9.3         3.8         2.5           V1/2/022         W         4.0         17         ws. Mami Dalphins         T. Johnson         9.3         3.0         3.3         1.2           V10/2/2022         W         4.0         7         at breen Bay Packers         J. Flacco         3.6         2.0         7         7           V10/2/2022         W         2.1         7         at breen Bay Packers         J. Flacco         3.6         2.0         7         7           V10/2/2022         L         10-3         at New England Packers         J. Flacco         3.6         2.0         0.0         3.6         2.0         0.2         1.0         1.0         1.0         1.0         1.0         1.0         1.0         1.0         1.0         1.0         1.0         1.0         1.0         1.0         1.0										Rushing			No.			Lo	ng	TD
V11/2022     W     9 - 24     vs. Batimore Revens     M.Carter     93     349     3.8     25       V12/2022     W     31-30     at Cleveland Brows     Z.Wilson     74     94     94     3.9     18       V12/2022     W     24     74	Date	W/I	L		Score				nent	B.Hall			80	463	5.8	6	52t	4
Y18/2022         W         31-30         at Cleveland Browns         XMilson         24         94         3.9         18           Y02/2022         W         22-27         vs. Mam Dusp Extens         J. Robinson         25         75         3.0         16           Y02/2022         W         24-17         vs. Mam Dusp Extens         G. Milson         25         75         3.0         16           Y02/2022         W         20-17         vs. Mam Dusp Extens         G. Milson         3         5         17         20         2	9/11/2022					VS.	Baltimo			M.Carter			93	349	3.8		25	3
2/25/2022       L       12.27       vs. Cincinnati Bengals       B. Berrios       7       82       11.7       25         0/07/2022       W       4017       vs. Mami Delphins       T. Johnson       9       30       3.3       12         0/07/2022       W       109       at Breuer Braccs       6       Wilson       3       5       1.7       7         0/07/2022       W       109       at Brever Braccs       6       Wilson       3       5       1.7       7         0/07/2022       W       109       at Brever Braccs       6       Wilson       1       1       1.0       1       1.0       1       1.0       1.0       1       1.0 </td <td></td> <td></td> <td></td> <td></td> <td></td> <td></td> <td></td> <td></td> <td></td> <td>Z.Wilson</td> <td></td> <td></td> <td>24</td> <td>94</td> <td>3.9</td> <td></td> <td></td> <td>1</td>										Z.Wilson			24	94	3.9			1
Dig/2022       W       24-20       at Priteburgh Steders       J. Rabinson       25       75       3.0       16         D/07/2022       W       40-17       vs. Main Uphins       J. Flacco       3       6       2.0       7         D/07/2022       W       27-10       at Green Bay Packers       J. Flacco       3       6       2.0       7         D/07/2022       L       17-22       vs. New England Patricis       A. Davis       1       2       2.0       2         D/02/2022       W       20-1       at New England Patricis       A. Davis       2       -2.0       -2.0       -2.0																		2
Up/P/2022         W         40-17         vs. Nami Delphins         T. Johnson         9         30         3.3         12           U0/32/2022         W         16-7         at Green Byperkers         J. Elacco         3         6         2.0         7         7         7           U0/32/2022         W         16-7         at Green Byperkers         J. Dovis         1         2         2.0         2         2         1         1.0         1         2         2.0         2         1         1.0         1         1         1         1         1         1         2.0         2         2.0         1         1.0         1         2         1									9									Ō
Dial/d2222         W         27-10         at Genere Bay Packers         J. Flacco         3         6         2.0         7           U0320222         U         17-22         vs. New England Patricts         A. Davis         1         2         2.0         2           U0302022         U         10-3         at New England Patricts         Conskiin         1         1         2.0         2           U1202022         U         0-3         at New England Patricts         EMoore         2.6         11.0         2.0         2           U120202         U         0-3         at New England Patricts         EMoore         2.6         11.0         2.0         2         1.0         3.6         2.0         2         1.6         2.0         2         1.6         2.0         2         1.6         2.0         2         1.6         2.0         2         1.6         2.0         2         1.6         3.6         3.1         1.6         3.6         3.1         1.6         3.6         3.1         1.6         3.6         2.0         2.1         1.6         1.6         1.6         1.6         1.6         1.6         1.6         1.6         1.6         1.6         1.6						au												Õ
0/23/2022         W         16 - 9         at Donver Bronces         6.Wilson         3         5         1.7         7           0/20/2022         L         17 - 9         vs. New England Patriots         L         L         2         3         3         1         5         3         1         5         3         1         5         3         1         5         3         1         5         3         1         5         3         1         5         3         1         5         1						2												Ő
0/20/2022         L         172         vs. Buffab Bits         A. Davis         1         2         2.0         2           1/20/202         L         10 - 3         at New England Patriots         E. Moore         2         -4         -2.0         2           fold First Downs         171         at New England Patriots         E. Moore         2         -4         -2.0         2           fold First Downs         174         Conklin         2         -4         628         103         4.4         628         1           Vashing         104         100         6         Receiving         No.         Ydis         Avg         Long         T           ird Down Pkd         32         57/141         T         Conklin         46         533         12.1         57         37         10         77         11         Conklin         531         15.5         57         77         10         74         Conklin         531         15.5         57         77         10         75         11         15.5         661         10         22.2         28.5         11         15.5         67         10         11         10         12         10						d												0
11/2/2022       V       20-17       vs. Burthalo Bills       T. Conklin       1 <td></td> <td>1</td> <td>2</td> <td></td> <td></td> <td></td> <td>0</td>													1	2				0
11/20/2022       L       10-3       at New England Patricis       E.Moore       2       -4       -2.0       2       1         Total First Downs       171       Opponents       733       1097       4.0       364       1         Total First Downs       104       100       4.0       364       1       4.0       364       1         Passing       104       100       Receiving       No.       Yds       Avg       Long       T         Passing       104       100       Receiving       No.       Yds       Avg       Long       T       T       S       31       12.1       54       Passing       109       55       37       T       T       T       T       T       T       T       T       S       31       12.1       54       P       P       P       S						VS. IN							1					
New York Jets         Opponent Passing         Team (y) Passing         248 (y) (y) (y) (y) (y) (y) (y) (y) (y) (y)													1					0
Total First Downs         Triangle in the Liss         Opponents         273         1097         4.0         36t         1           Tushing         10/2         10/2         10/2         10/2         Receiving         No.         Yes         Avg         Long         Ti           Ponalty         18         19         GWilson         4/4         5/3         331         9.5         2/7         5/7           Ard Down-Made/Att         25/1/39         57/1/11         T.Conklin         35         331         9.5         2/7         5/7         5/7           Ard Down-Made/Att         7/1/3         4/15         C.Davis         19         351         18.5         6/6         5/7         18.5         6/7         9/7         2/8         13         13         10/7         16/8         12/2         2/8         2/7         13.3         2/2         2/8         1/2         1/2         2/8         2/7         1/3         2/3         1/2         2/8         2/7         1/3         2/3         1/2         2/8         2/7         1/3         2/3         1/3         1/3         1/3         1/3         1/3         1/3         1/3         1/3         1/3         1/3	11/20/2022	L			10 - 3	at N	ew Engla	and Pati	riots							,		0
Nucley Part Structure         No.         Yds.         Avg.         Long         Tit           Passang         104         109         G.Wilson         44         533         12.1         54           Passang         104         109         G.Wilson         44         533         12.1         54           Passang         104         100         G.Wilson         44         533         12.1         54           Passang         26         140         7.7         37         140         5331         9.5         27         11           Passesion Avg.         26&41         31.19         E.Moore         18         220         12.2         28           Total Net Yards         3118         3105         E.Moore         18         220         12.2         28         13           Poscesion Avg.         26&41         31.19         2.00         2.00         5.8         13           Vag. Per Came         311.8         3105         D.Mims         6         127         2.1.2         63           Vag. Per Game         110.3         1097         T.Johnson         2         5         5         7         14         14         2.20				New \	fork Je	ts		Oppon	ient									10
Passing         104         100         Receiving         No.         Tots         Avg         Long         IL           Prenatty         18         19         GWIIson         44         53         331         9.5         27           ard Down: Made/Att         71/3         40.0%         M. Carter         26         194         7.5         35         12.5         54           ard Down: Made/Att         71/13         4/15         C.Davis         19         351         15.5         64           th Down: Made/Att         71/13         4/15         C.Davis         19         28.2         27         55           oftal Net Yards         3118         310.5         D.Winson         18         22.6         28.2         27           oftal Plays         6.19         4.45         J.Smith         4         57         14.3         23.5         7           toral Rushing         110.3         1097         Z.Wilson         2         5.2.5         7         14.3         10.5         0.0         0.0         0.0         0.0         0.0         0.0         0.0         0.0         0.0         0.0         0.0         0.0         0.0         0.0	Total First Downs									Opponents			273	1097	4.0	3	10	10
Passing         104         100         Reck rung         RC.         Res         Avg         Long         I           Prenatty         18         19         6 Wilson         44         533         9.5         27           Prid Down-Made/Att         32.4%         40.4%         M. Carter         29         331         9.5         27           Ard Down-Made/Att         7/13         4/15         B. Hais         19         218         18.5         64           Ath Down-Made/Att         7/13         4/15         B. Hais         19         218         18.5         64           Ath Down-Made/Att         7/13         4/15         B. Hais         19         218         12.2         28         12.2         28         12.2         28         12.2         43         12.4         43         13         105         C. Uzomah         10         82         8.2         12.7         14.3         14.3         14.3         10.5         0.         4.5         14.3         14.3         14.3         14.3         14.3         14.3         14.3         14.3         14.3         14.3         14.3         14.3         14.3         14.3         14.3         14.3         14.3	Rushing				2	49			69					N/ I				
Penalty         18         19         6.Wilson         44         b33         12.1         54           Prd Down, Made/Att         46/139         57/141         LConklin         35         331         9.5         27           ard Down, Made/Att         7/13         46/15         Dawns         19         351         18.5         66t           th Down, Made/Att         7/13         46/15         Dawns         19         231         18.5         66t           th Down, Made/Att         7/13         46/15         Dawns         19         231         18.5         79           State Mathematic         3118         3105         Bernics         12         62         5.6         17           Total Nay, Per Game         311.8         3105         Cluromah         10         82         2.2         2.0 <td< td=""><td>Passing</td><td></td><td></td><td></td><td>10</td><td>)4</td><td></td><td></td><td>100</td><td>· · · · · · · · · · · · · · · · · · ·</td><td></td><td></td><td></td><td></td><td></td><td>LO</td><td></td><td>TD</td></td<>	Passing				10	)4			100	· · · · · · · · · · · · · · · · · · ·						LO		TD
brd Down: Made/Att       45/139       57/141       1.Lonkun       35       331       7.5       27         pro Down: Made/Att       7/13       4/15       C. Davis       19       351       18.5       664         th Down: Made/Att       7/13       4/15       C. Davis       19       351       18.5       664         th Down: Made/Att       7/13       4/15       C. Davis       19       351       18.5       664         th Down Pct.       53.8%       26.7%       B. Hall       19       218       11.5       79         Possession Avg.       28.4.1       31.18       310.5       C. Lzomah       10       82       8.2       27         Total Net Yards       311.8       310.5       C. Lzomah       10       82       8.2       27         Vay. Per Game       110.3       1097       J. Robinson       2       10       5.0       6         Vay. Per Game       201.5       2008       L. Ruckert       0																		2
Jrd Down Pct.       32,4%       40,4%       M. Carter       20       194       1,35       37         th Down Pct.       53,8%       26,7%       B. Hall       19       311       15       79         Obsession Avg.       28,41       31,19       E.Moore       18       220       12.2       28         Total Net Yards       3118       3105       B.Berrios       12       69       5.8       13         Vog. Per Game       311.8       3105       C.Uzomah       10       82       8.2       277         Total Net Yards       619       665       D.Mims       6       127       21.2       63         Vog. Per Game       1103       1097       J.Robinson       2       10       5.0       6         Vog. Per Game       2015       2008       L.Cager       0       0       0.0       0         Vog. Per Game       2197       2211       Opponents       215       2211       10.3       254         Vog. Per Game       2197       214       Opponents       215       2211       10.3       254         Vards Rushes       2015       2008       J.Rucket       0       0       0.0								57/		T.Conklin								3
th Down: Made/Att 7/13 4/15 b. Davis 17 331 16.3 661 th Down Pct. 53.8% 26.7% B. Hall 17 212 238 Possession Ayg. 28:41 31:19 E. Moore 18 220 12.2 28 total Net Yards 3118 310.5 C. Uzomah 10 82 8.2 27 total Net Yards 311.8 310.5 C. Uzomah 10 82 8.2 27 Vag. Per Game 311.8 310.5 C. Uzomah 10 82 8.2 27 Vag. Per Game 311.8 310.5 C. Uzomah 10 82 8.2 27 Vag. Per Game 311.8 310.5 C. Uzomah 10 82 8.2 27 Vag. Per Game 311.8 310.5 C. Uzomah 10 82 8.2 27 Vag. Per Game 311.8 310.5 C. Uzomah 10 82 8.2 27 Vag. Per Game 311.8 310.5 C. Uzomah 10 82 8.2 27 Vag. Per Game 310.3 1097 J. Johnson 2 10 5.0 6 Vag. Per Game 310.3 1097 J. Johnson 2 10 5.0 6 Vag. Per Game 310.3 1097 J. Johnson 2 10 5.0 7 Vag. Per Game 310.3 1097 J. Johnson 2 10 5.0 7 Vag. Per Game 2015 2008 L. Cager 0 0 0.0 0 J.Ruckert 0 0 0.0 0 Vag. Per Game 2015 2008 L. Cager 0 0 0.0 0 J.Ruckert 0 0 0.0 0 Vag. Per Game 2119 9 2211 0.3 56t Interceptions 346/198 340/215 Interceptions 346/198 340/215 Interceptions 346/198 340/215 Interceptions 346/198 340/215 Interceptions 10.3 27 Vants/Average 53/47.3 44/44.40.3 J.Whitehead 2 5 5.5 5 Panalties/Yards 58/612 62/2469 M.Carter 2 0 0.0 0 Vag. Per Game 11 69 6.3 27 Vants/Average 53/47.3 44/4.40.3 J.Whitehead 2 5 5.5 5 Panalties/Yards 58/612 62/2469 M.Carter 2 0 0.0 0 Vants/Average 10 7 Vashing 10 7 Partiely Market 11/5 13/3 A.Davis 1 14 14.0 14 J.Rucher 1 0 0.0 27 Pasaing 10 7 Panmet 34 2507 47.3 44.1.1 4 15 772 Opponents 2 250 7 47.3 44.1.1 4 15 772 Opponents 2 250 10.4 84t J.Balm 53 2507 47.3 44.1.1 4 15 772 Opponents 2 250 10.4 84t J.Balm 53 2507 47.3 44.1.1 4 15 772 Opponents 2 2 0 0 0/0 0/0 0 18 B.Berrios 7 2 0 99 11.0 19 Team 9 20.99 11.0 19 Susion 2 0 10 0 0/0 0/0 0 18 B.Berrios 7 137 19.6 44 Varket 2 0 2 0 0/0 0/0 0 12 7 Johnson 3 3 39 13.0 19 Valison 2 0 10 0 0/0 0/0 0 18 B.Berrios 7 137 19.6 44 Varket 2 0 0 0 0 0/0 0/0 0 12 7 Valison 2 0 0 0/0 0/0 0 12 7 Valison 2 0 0 0/0 0/0 0 12 7 V					32 /	0/2											37	0
In Down Pet.       51/06       27/06       B. Hall       19       218       11.5       79         Possesion Arg.       28.41       311.9       310.5       B. Berrios       12       69       5.8       13       5         Vas. Per Game       311.8       310.5       C.Uzomah       10       82       8.2       27       2.8       13       C.Uzomah       10       82       8.2       27       2.8       1.3       1.3       2.3       2.6       1.3       1.3       2.3       2.6       1.3       1.3       2.3       2.6       1.3       1.3       2.3       2.6       1.3       2.3       1.3       1.3       2.3       2.3       1.3       1.3       2.3       2.3       1.3       1.3       2.3       2.3       2.3       1.3       1.3       2.3 <th2.3< th="">       2.3       2.3<td></td><td></td><td></td><td></td><td>52.4 7/</td><td>10</td><td></td><td></td><td></td><td>C. Davis</td><td></td><td></td><td>19</td><td>351</td><td>18.5</td><td></td><td>66t</td><td>2</td></th2.3<>					52.4 7/	10				C. Davis			19	351	18.5		66t	2
Dossession Avg.         28:41         31:19         E.Moore         18         2/20         12.2         28         13           vol. Per Game         311.8         310.5         D.Brrios         12         69         5.8         13           vol. Per Game         311.8         310.5         D.Brrios         10         82         8.2         27           vol. Per Play         5.0         4.8         J.Smith         4         57         14.3         23           vol. Per Play         5.0         4.8         J.Smith         4         57         14.3         23           vol. Per Game         110.3         109.7         J.Robinson         2         5         7.5         7           vala Rushes         248         273         Z.Wilson         1         2         2.0         21           valacked/Yards Lost         26/18         320.08         J.Ruckert         0					ر/ د د ع	0/							19	218	11.5		79	1
Cossistion Avg.         2644         3117         B.Berrios         12         69         5.8         13           Vag. Per Game         311.8         310.5         D. Mirns         6         127         21.2         63           Vag. Per Game         311.8         310.5         D. Mirns         6         127         21.2         63           Vag. Per Play         5.0         4.8         J.Smith         4         57         14.3         23           Vag. Per Game         110.3         109.7         J. Robinson         2         5         5.0         6           Vag. Per Game         201.5         2008         J.Ruckert         0         0         0.0         0										E.Moore			18	220				0
Out Per Game         311.8         310.5         C.Uzomah         10         82.2         2.7           ordal Plays         619         645         J.Smith         4         57         14.3         23           very. Per Play         5.0         4.8         T.Johnson         2         10         5.0         6           Very. Per Game         110.3         1097         J. Robinson         2         5.0         7.1           Very. Per Game         201.5         200.8         J.Ruckert         0         0         0.0         0           Very. Per Game         201.5         200.8         J.Ruckert         0         0         0.0         0           Very. Per Game         201.5         200.8         J.Ruckert         0         0         0.0         0           vacked/Vards Lost         2/51.84         32/213         Team         198         2199         11.1         179         11           Arostrate         2/19         2/211         Opponents         215         25.5         5         14           Juttempts/Completions         3/4/198         3/4/215         Interceptions         No.         Yds         Arogardner         2         0																		Ō
With Probleme         S11.5         S10.5         S10.5         D. Mims         6         127         21.2         6.3           Wig, Per Play         5.0         4.8         J.Smith         4         57         14.3         23           Wig, Per Play         5.0         4.8         T.Johnson         2         10         5.0         6           Wig, Per Game         110.3         109.7         Z.Wilson         1         2         2.5         7t           Vig, Per Game         201.5         2008         J.Ruckert         0         0         0.0         0           Vig, Per Game         201.5         2008         J.Ruckert         0         0         0.0         0           Vig, Per Game         201.5         2008         J.Ruckert         0         0         0.0         0           Vig, Per Game         201.5         2008         J.Ruckert         10         0.3         0 <td< td=""><td></td><td></td><td></td><td></td><td></td><td></td><td></td><td></td><td></td><td></td><td></td><td></td><td></td><td></td><td></td><td></td><td></td><td>Õ</td></td<>																		Õ
Old Party S         Oth         Data Str.         J.Smith         4         57         14.3         23           Ver Per Bay Ver Per Game         110.3         1097         J. Robinson         2         10         5.0         6           Ver Per Game         110.3         1097         J. Robinson         2         10         5.0         6           Ver Per Game         2015         2008         L.Cager         0         0         0.0         0           Ver Per Game         2015         2008         J.Ruckert         0         0         0.0         0 <td></td> <td>Ő</td>																		Ő
Will Filt Proy       100       400       TJohnson       2       10       5.0       6         Way, Per Game       1103       1097       J. Robinson       2       5       2.5       7t         Vay, Per Game       2015       2008       J. Ruckert       0       0       0.0       0         Vay, Per Game       2015       2008       J. Ruckert       0       0       0.0       0       0         Vay, Per Game       2015       2008       J. Ruckert       0       0       0.0       0																		0
No.         Yds.         Aug.         Part Same         10.3         109.7         J. Robinson         2         5         2.5         7t           Vol. Per Game         2015         2008         J. Ruckert         0         0         0.0         0           Vag. Per Game         2015         2008         J. Ruckert         0         0         0.0         0           Vag. Per Game         2015         2008         J. Ruckert         0         0         0.0         0           Sacked/Yards Lost         25/184         32/203         Team         198         2199         11.1         79         10           Acked/Yards Lost         25/184         32/203         M. Carter         2         10         9.5         16           Jacked/Yards         53/47.3         44/44.4         A. Gardner         2         19         9.5         16           Pantise/Nards         58/612         62/469         A. Davis         1         14         14.0         14           Couchdowns         21         20         Could own         1         16         6.3         27           Store by Quarter         01         02         03         0.0         0																		0
Aug. Fer Jointe       103       103       23       23       24       24       0       0       0       0       0         Vet Yards Passing       2015       2008       L.Cager       0	Net Yards Rushing				110	)3		1	097				2					
Vard With Spessing       2440       273       LCager       0       0       0.0       0         Vex Yard's Passing       2015       2008       J.Ruckert       0       0       0.0       0       0         Aver Per Game       2011.5       2008       J.Ruckert       0       0       0.0       0       0.0       0       0.0       0       0.0       0       0.0       0       0.0       0       0.0       0       0.0       0       0.0       0       0.0       0       0.0       0       0.0       0       0.0       0       0       0.0       0       0       0.0       0       0       0.0       0       0       0.0       0       0       0.0       0 <t< td=""><td>Avg. Per Game</td><td></td><td></td><td></td><td>110</td><td>.3</td><td></td><td>10</td><td>09.7</td><td></td><td></td><td></td><td>2</td><td></td><td></td><td></td><td></td><td>1</td></t<>	Avg. Per Game				110	.3		10	09.7				2					1
Vet Yards Passing         2015         2008         L.C.8ger         0         0         0.0         0         0.0         0           Avg. Per Game         201.5         200.8         201.8         32/203         3.Ruckert         0         0         0.0         0	Fotal Rushes				24	48			273									1
Avg. Per Game       201.5       200.8       J.Ruckert       0       0       0.0       0       0.0       0         Sacked/Aradis Lost       25/184       32/203       211       10.3       564         Gross Yards       2199       2211       0       0       0.0       0       0.0       0 <td>Net Yards Passing</td> <td></td> <td>-</td> <td>-</td> <td></td> <td></td> <td></td> <td>0</td>	Net Yards Passing												-	-				0
Sacked/Yards Lost         25/184         32/203         Team         198         2197         11.1         79         11.1         71         79         11.1         79         11.1         71         71         71         71         71         71         71         71					201	5												0
Gross Yards       2199       2211       Upper       2211       U.J. groents       215       2211       U.J. 3       bot         Attempts/Completions       346/198       340/215       Interceptions       No.       Yds       Avg       Long       T         Had Intercepted       8       11       A.Gardner       2       19       25       5       5         Punts/Average       53/47.3       44/44.4       40.3       J.Whitehead       2       5       2.5       5         Penatities/Yards       58/612       62/469       M.Carter       2       0.0       0																		10
Attempts/Completions       346/198       340/215       Interceptions       No.       Yds       Avg       Long       TI         Completion Pct.       57.2%       63.2%       11       A.Gardner       2       3       31       10.3       27         Punts/Average       53/47.3       44/44.4       A.Gardner       2       19       9.5       16         Net Punting Avg.       41.1       40.3       J.Whitehead       2       5       5         Penalties/Yards       58/612       62/469       J.Waitehead       2       0.00       0         Punts/solut Lost       11/5       13/3       D.Reed       1       4       40.0       10         Touchdowns       21       20       0.0       0 <th< td=""><td></td><td></td><td></td><td></td><td></td><td></td><td></td><td></td><td></td><td>Opponents</td><td></td><td></td><td>215</td><td>2211</td><td>10.3</td><td>ļ</td><td>56t</td><td>9</td></th<>										Opponents			215	2211	10.3	ļ	56t	9
Completion Pci.         57.2%         63.2%         Interceptions         No.         Yas         Avg         Long           Had intercepted         8         11         Ljoyner         3         31         10.3         27           Punts/Average         53/47.3         44/44.4         A.Gardner         2         19         9.5         16           Net Punting Avg.         41.1         40.3         J.Whitehead         2         5         2.5         5           Penatties/Yards         58/6/12         62/469         M.Carter         2         0         0.0         0           Fumbles/Ball Lost         11/5         13/3         D.Reed         1         0         0.0         0           Rushing         10         10         70         Pantis/Yards         8         178         22.3         41         15         72         7           Returns         10         9         Punting No.         Yds         Avg         Net         TB         In         Lg         I         B.Mann         53         2507         47.3         41.1         4         15         72         Team         53         2507         47.3         41.1         4		nc						3/0/	215									
Had Intercepted       8       11       L.Joyner       3       31       10.3       27         Punts/Average       53/47.3       44/44.4       A.Gardner       2       19       9.5       16         Punts/Average       53/47.3       44/44.4       J.Whitehead       2       5       2.5       5         Penatities/Yards       58/612       62/469       M.Carter       2       0       0.0       0         Fumbles/Ball Lost       11/5       13/3       D.Reed       1       0       0.0       0         Guchdowns       21       20       Opponents       8       178       22.3       41       4         Passing       10       10       10       Punting       No.       Yds       Avg       Net       TB       In       Lg       In         Returns       1       02       03       04       01       9       Punting       No.       Yds       Avg       No.       Yds       Avg       Log       In       Lg       In <td></td> <td>115</td> <td></td> <td></td> <td></td> <td></td> <td></td> <td></td> <td></td> <td>Interception</td> <td>5</td> <td></td> <td>No.</td> <td>Yds</td> <td>Avg</td> <td>Lo</td> <td>ng</td> <td>TD</td>		115								Interception	5		No.	Yds	Avg	Lo	ng	TD
Had intercepted       53/47.3       44/4.4       A.Gardner       2       19       9.5       16         Net Punts/Average       53/47.3       44/4.4       A.Gardner       2       19       9.5       16         Penalties/Yards       58/612       62/469       M.Carter       2       0       0.0       0         Penalties/Yards       58/612       62/469       M.Carter       2       0       0.0       0         Penalties/Yards       58/612       62/469       M.Carter       2       0       0.0       0         Punts/Average       11/5       13/3       D.Reed       1       14       14.0       14       14.0       14         Passing       10       10       Team       11       69       6.3       27       Passing         Returns       1       10       10       Punting No.       Yds       Avg       Net       TB       In       Lg       In       Lg       In       Lg       In       Lg       In       Lg       In       Lg       In       Bassing       2507       47.3       41.1       4       15       72       In       In       Encorte       In       Lg       In					J7.Z			03		L.Jovner			3	31	10.3		27	0
National System       Output Partial       Outp					E2//7									19	9.5		16	0
Viet Parting Ayg.       41.1       40.3       M.Carter       2       0       0.0       0         Fumbles/Ball Lost       11/5       13/3       M.Carter       2       0       0.0       0         Fumbles/Ball Lost       11/5       13/3       A.Davis       1       14       14.0       14         Touchdowns       21       20       D.Reed       1       0       0.0       0         Rushing       10       10       70       Puendities/Ball       No.       Yds. Avg       Net       TB       In       Lg       In <thin< th="">       In       &lt;</thin<>													2					Ō
Constructor         Construction         Constructin         Construction         Construction <td></td> <td>Õ</td>																		Õ
Concides/part Lost       1 rod       1 rod       1 rod       1 rod       0 ream       1 rod       0 rod       0 ream       1 rod       0 rod <t< td=""><td></td><td></td><td></td><td></td><td></td><td></td><td></td><td></td><td></td><td></td><td></td><td></td><td>1</td><td>-</td><td></td><td></td><td></td><td>Ő</td></t<>													1	-				Ő
Nuclear Rushing       21       20       Team       11       69       6.3       27       10         Passing       10       10       9       Opponents       8       178       22.3       41       10         Returns       1       9       Opponents       8       178       22.3       41       10         Returns       1       9       Opponents       8       178       22.3       41       10         Score by Quarter       01       02       03       04       OT       Pts       B.Mann       53       2507       47.3       41.1       4       15       72       15         Gamma       27       64       24       84       0       199       Opponents       44       1953       44.4       40.3       4       19       64         Feam       27       64       24       84       0       199       B.Berrios       9       20       99       11.0       19         G.Zuerlein       0       0       020/21117/20       71       Opponents       24       9       250       10.4       84t         B. Hall       5       4       0       0/0 </td <td></td> <td></td> <td></td> <td></td> <td></td> <td></td> <td></td> <td>1</td> <td></td> <td></td> <td></td> <td></td> <td>1</td> <td></td> <td></td> <td></td> <td></td> <td>0</td>								1					1					0
Non-sing       10	Touchdowns								20				11					
Returns       10       9       11       Punting       No.       Yds       Avg       Net       TB       In       Lg       In       Lg <thin< th="">       In<td>Rushing</td><td></td><td></td><td></td><td></td><td></td><td></td><td></td><td>10</td><td></td><td></td><td></td><td></td><td></td><td></td><td></td><td></td><td>0</td></thin<>	Rushing								10									0
Score by Quarter       O1       O2       O3       O4       OT       Pts         Score by Quarter       O1       O2       O3       O4       OT       Pts         Team       53       2507       47.3       41.1       4       15       72         Team       53       2507       47.3       41.1       4       15       72         Team       53       2507       47.3       41.1       4       15       72         Opponents       40       59       54       33       0       186       Punt Returns       Ret       FC       Yds       Avg Long       TI         Scoring       TD       Ru       Pa       Rt       PAT       FG       2pt       Pts       Team       9       20       99       11.0       19         Scoring       TD       Ru       Pa       Rt       PAT       FG       2pt       Pts       Team       9       20       99       11.0       19         Scoring       TD       Ru       Pa       Rt       PAT       FG       2pt       Pts       Team       9       20       99       11.0       19       92.0       19 <td>Passing</td> <td></td> <td></td> <td></td> <td></td> <td></td> <td></td> <td></td> <td>9</td> <td>••</td> <td>No</td> <td>Vde</td> <td></td> <td></td> <td></td> <td>In</td> <td></td> <td>0 <b>B</b></td>	Passing								9	••	No	Vde				In		0 <b>B</b>
Score by Quarter       Q1       Q2       Q3       Q4       OT       Pts       Team       53       2507       47.3       41.1       4       15       72       15         Team       27       64       24       84       0       199       9       100       11.0       19       64         Opponents       40       59       54       33       0       186       Punt Returns       Ret       FC       Yds       Avg Long       TI         Scoring       TD       Ru       Pa       Rt       PAT       FG       2pt       Pts       B.Berrios       9       20       99       11.0       19         Scoring       TD       Ru       Pa       Rt       PAT       FG       2pt       Pts       B.Berrios       9       20       99       11.0       19         G.Zuerlein       0       0/0       0/0       0       18       B.Berrios       14       330       23.6       42       9       250       10.4       84t         B. Berrios       2       0       0/0       0/0       12       T. Johnson       3       39       13.0       19         Z. Wilson	Returns					I			1								<b>Ly</b> 72	0
Score by Quarter         Q1         Q2         Q3         Q4         OT         Pts         Opponents         44         1953         44.4         40.3         4         19         64           Team         27         64         24         84         0         199         18         Opponents         44         1953         44.4         40.3         4         19         64           Opponents         40         59         54         33         0         186         Punt Returns         Ret         FC         Yds         Avg Long         TI           Scoring         TD         Ru         Pa         Rt         PAT         FG         2pt         Pts         Team         9         20         99         11.0         19           G.Zuerlein         0         0         0         0/0         0/0         30         Kickoff Returns         No.         Yds         Avg         Long         T           G.Zuerlein         3         0         0/0         0/0         18         B.Berrios         14         330         23.6         42           S. Wilson         2         0         0/0         0/0         12         E.M																		0
Team       27       64       24       84       0       199       Punt Returns       Ret       FC       Yds       Avg Long       TI         Opponents       40       59       54       33       0       186       Punt Returns       Ret       FC       Yds       Avg Long       TI         Scoring       TD       Ru       Pa       Rt       PAT       FG       2pt       Pts       Team       9       20       99       11.0       19         Scoring       TD       Ru       Pa       Rt       PAT       FG       2pt       Pts       Team       9       20       99       11.0       19         Scoring       TD       Ru       Pa       Rt       PAT       FG       2pt       Pts       Team       9       20       99       11.0       19         G.Zuerlein       0       0       0       0       0       0       30       30       30       30       30       30       30       30       30       30       30       30       30       30       30       10       19       44       43.02       44       43.02       44       43.02       44	Score by Quarter	01		02	03	04	0.	т	Ptc									1
Opponents         40         59         54         33         0         186         Punt Returns B.Berrios         Ret         FC         Yds         Avg Long         TI           Scoring         TD         Ru         Pa         Rt         PAT         FG         2pt         Pts         Team         9         20         99         11.0         19           G.Zuerlein         0         0         0         020/21         17/20         0         71         Opponents         24         9         250         10.4         84t           B.Hall         5         4         1         0         0/0         0/0         0         30         30         30         0         0/0         0         30           M. Carter         3         0         0         0/0         0         18         B.Berrios         14         330         23.6         42           B. Berrios         2         0         0/0         0         12         T. Johnson         3         39         13.0         19           Z. Wilson         2         0         2         0         0/0         0         12         Team         18         378										opponents	44	1953	44.4	40.3	4	17	04	
Scoring       TD       Ru       Pa       Rt       PAT       FG       2pt       Pts       Team       9       20       99       11.0       19         G.Zuerlein       0       0       0       020/2117/20       0       71       Opponents       24       9       250       10.4       84t         B.Hall       5       4       1       0       0/0       0       0       0       10.4       84t         B.Hall       5       4       1       0       0/0       0       30       0       0       10.4       84t         B.Berrios       24       9       250       10.4       84t       30       23.6       42       42         B.Berrios       2       2       0       0/0       0/0       18       B.Berrios       14       330       23.6       42         B.Wilson       2       1       0       0/0       0/0       12       T. Johnson       3       39       13.0       19         Z. Wilson       2       0       2       0       0/0       0/0       12       Team       18       378       21.0       42         Davis										D	_		D - 1	50	V-I-	A 1		TD
Scoring         TD         Ru         Pa         Rt         PAT         FG         2pt         Pts         Team         9         20         99         11.0         19           G.Zuerlein         0         0         0         20/21         17/20         0         71         Opponents         24         9         250         10.4         84t           3. Hall         5         4         1         0         0/0         0/0         30         Kickoff Returns         No.         Yds         Avg         Long         T           J. Conklin         3         0         0/0         0/0         0         18         B.Berrios         14         330         23.6         42           B. Berrios         2         2         0         0/0         0         12         T. Johnson         3         39         13.0         19           Z. Wilson         2         1         1         0         0/0         0         12         E. Moore         1         9         9.0         9           G. Wilson         2         0         2         0         0/0         0         12         Team         18         378	opponents	40		57	54	55		0	100		5							
G.Zuerlein       0       0       0       0       20/21 17/20       0       71       Opponents       24       9       250       10.4       84t         B. Hall       5       4       1       0       0/0       0/0       0       30       71       Opponents       24       9       250       10.4       84t         B. Hall       5       4       1       0       0/0       0/0       0       30       71       <				_	_													0
B. Hall       5       4       1       0       0/0       0/0       0       30         M. Carter       3       3       0       0       0/0       0       18       Kickoff Returns       No.       Yds       Avg       Long       T         T. Conklin       3       0       3       0       0/0       0/0       0       18       B.Berrios       14       330       23.6       42         B. Berrios       2       2       0       0/0       0/0       0       12       T. Johnson       3       39       13.0       19         Z. Wilson       2       1       1       0       0/0       0       12       E. Moore       1       9       9.0       9         G. Wilson       2       0       2       0       0/0       0       12       Team       18       378       21.0       42         C. Davis       2       0       2       0       0/0       0       12       Opponents       7       137       19.6       44         J. Robinson       1       0       10       0/0       0       6       Field Goals       1-19       20-29       30																		0
M. Carter       3       3       0       0       0/0       0/0       0       18       Kickoff Returns       No.       Yds       Avg       Long       T         T. Conklin       3       0       3       0       0/0       0/0       0       18       B.Berrios       14       330       23.6       42         B. Berrios       2       2       0       0/0       0/0       0       12       T, Johnson       3       39       13.0       19         Z. Wilson       2       1       1       0       0/0       0       12       T, Johnson       3       39       13.0       19         Z. Wilson       2       0       0       0/0       0       12       T. Moore       1       9       9.0       9         G. Wilson       2       0       2       0       0/0       0/0       12       Team       18       378       21.0       42         C. Davis       2       0       2       0       0/0       0       12       Opponents       7       137       19.6       44         J. Robinson       1       0       10/0       0/0       6 <td< td=""><td></td><td></td><td></td><td>0</td><td>0</td><td></td><td></td><td>0</td><td></td><td>Opponents</td><td></td><td></td><td>24</td><td>9</td><td>250</td><td>10.4</td><td>84t</td><td>1</td></td<>				0	0			0		Opponents			24	9	250	10.4	84t	1
T. Conklin       3       0       3       0       0/0       0/0       0       18       B. Berrios       14       330       23.6       42         B. Berrios       2       2       0       0/0       0/0       0       12       T, Johnson       3       39       13.0       19         Z. Wilson       2       1       1       0       0/0       0/0       0       12       T, Johnson       3       39       13.0       19         Z. Wilson       2       1       1       0       0/0       0       12       E. Moore       1       9       9.0       9         G. Wilson       2       0       2       0       0/0       0/0       12       Team       18       378       21.0       42         C. Davis       2       0       2       0       0/0       0       12       Opponents       7       137       19.6       44         J. Robinson       1       0       1       0       0/0       0       6       Field Goals       1-19       20-29       30-39       40-49       50         W. Parks       1       0       1       0/0	B. Hall			4	1	0 0/	0 0/0	0	30									
T. Conklin       3       0       3       0       0/0       0/0       0       18       B. Berrios       14       330       23.6       42         B. Berrios       2       2       0       0/0       0/0       0       12       T, Johnson       3       39       13.0       19         Z. Wilson       2       1       1       0       0/0       0/0       0       12       T, Johnson       3       39       13.0       19         Z. Wilson       2       1       1       0       0/0       0       12       E. Moore       1       9       9.0       9         G. Wilson       2       0       2       0       0/0       0/0       12       Team       18       378       21.0       42         C. Davis       2       0       2       0       0/0       0       12       Opponents       7       137       19.6       44         J. Robinson       1       0       1       0       0/0       0       6       Field Goals       1-19       20-29       30-39       40-49       50         W. Parks       1       0       1       0/0	M. Carter		3	3	0	0 0/	0 0/0	0	18	Kickoff Potu	nc		No	Vdc	٨va	Lon		TD
B. Berrios       2       2       0       0       0/0       0/0       0       12       T, Johnson       3       39       13.0       19         Z. Wilson       2       1       1       0       0/0       0/0       0       12       E. Moore       1       9       9.0       9         G. Wilson       2       0       2       0       0/0       0/0       12       E. Moore       1       9       9.0       9         G. Wilson       2       0       2       0       0/0       0/0       12       Team       18       378       21.0       42         C. Davis       2       0       2       0       0/0       0       12       Opponents       7       137       19.6       44         J. Robinson       1       0       1/0       0/0       0       6       Field Goals       1-19       20-29       30-39       40-49       50         W. Parks       1       0       1       0/0       0/0       6       G.Zuerlein       0/0       3/3       4/4       6/8       4/4         Deponents       20       10       9       118/2016/23       0			3								113				23.6			0
Z. Wilson       2       1       1       0       0/0       0/0       1       2       1       9       9.0       9         G. Wilson       2       0       2       0       0/0       0/0       12       E. Moore       1       9       9.0       9         G. Wilson       2       0       2       0       0/0       0/0       12       Team       18       378       21.0       42         C. Davis       2       0       2       0       0/0       0/0       12       Opponents       7       137       19.6       44         J. Robinson       1       0       0/0       0/0       0       6       Field Goals       1-19       20-29       30-39       40-49       50         W. Parks       1       0       0       0/0       0/0       6       G.Zuerlein       0/0       3/3       4/4       6/8       4/4         Deponents       20       10       9       118/2016/23       0       186       Deponents       0/0       3/3       4/4       6/8       4/4         Deponents       20       10       9       118/2016/23       0       186 <th< td=""><td></td><td></td><td>2</td><td></td><td></td><td></td><td></td><td></td><td></td><td></td><td></td><td></td><td>3</td><td>39</td><td>13.0</td><td>1</td><td>9</td><td>ŏ</td></th<>			2										3	39	13.0	1	9	ŏ
G. Wilson       2       0       2       0       0/0       0/0       0       12       Team       18       378       21.0       42         C. Davis       2       0       2       0       0/0       0/0       0       12       Opponents       7       137       19.6       44         J. Robinson       1       0       1       0/0       0/0       0       6       Field Goals       1-19       20-29       30-39       40-49       50         W. Parks       1       0       0       1       0/0       0/0       6       G.Zuerlein       0/0       3/3       4/4       6/8       4/4         Dpponents       20       10       9       118/2016/23       0       186       Team       0/0       3/3       4/4       6/8       4/4			2															ŏ
C. Davis       2       0       2       0       0/0       0/0       0       12       Opponents       7       137       19.6       44         J. Robinson       1       0       1       0       0/0       0/0       6       Field Goals       1-19       20-29       30-39       40-49       50         W. Parks       1       0       0       1       0/0       0/0       6       G.Zuerlein       0/0       3/3       4/4       6/8       4/         Team       20       10       9       118/2016/23       0       186       Team       0/0       3/3       4/4       6/8       4/			2										•					Ŏ
J. Robinson       1       0       1       0       0/0       0/0       6       Field Goals       1-19       20-29       30-39       40-49       50         W. Parks       1       0       0       1       0/0       0/0       6       Field Goals       1-19       20-29       30-39       40-49       50         Team       21       10       10       120/2117/20       0       199       G.Zuerlein       0/0       3/3       4/4       6/8       4/         Opponents       20       10       9       118/2016/23       0       186       Opponents       0/0       3/3       4/4       6/8       4/					2													
N. Parks 1 0 0 1 0/0 0/0 0 6 Field Goals 1-19 20-29 30-39 40-49 50 Team 21 10 10 120/2117/20 0 199 G.Zuerlein 0/0 3/3 4/4 6/8 4/ Opponents 20 10 9 118/2016/23 0 186 Team 0/0 3/3 1/4 6/8 4/			۲ ۱	-						upponents			7	137	17.6	4	4	0
Team 21 10 10 120/2117/20 0 199 G.Zuerlein 0/0 3/3 4/4 6/8 4/ Dpponents 20 10 9 118/2016/23 0 186 Team 0/0 3/3 4/4 6/8 4/				-	-			-		Field Goals			1-19	20-29	30-39	40-49	9	50+
Deponents 20 10 9 118/2016/23 0 186 Opponents 0/0 3/3 4/4 6/8 4/			1															4/5
00000000000000000000000000000000000000																		<b>4/</b> 5
2-Pt. Conversions: Team 0/0. Opponents: 0/0 0/10 4/	Opponents						016/23	0	186									4/3
	2-Pt. Conversions: 1	[eam	0/0.	Oppo	nents: (	)/0				opponents			0/0	5/5	1/1	0/1	U	4//

TD

4

5

0

1

9

10

TD%

2.1%

3.2%

0.0%

2.9%

2.6%

100.0%

Int

5

3

0

0

8

11

Int%

2.6%

1.9%

0.0%

0.0%

2.3%

3.2%

Sacks: Q.Williams 8.0, C.Lawson 5.0, J. Franklin-Myers 3.5, J. Johnson 2.5, Fumbles Lost: J.Flacco 3, Z. Wilson 1, Br.Hall 1 Total: 5 B. Huff 2.5, S. Rankins 2.0, Qu. Williams 2.0, M. Clemons 2.0, J. Martin 1.5, N. Opponent Fumble Recoveries: C. Mosley 1, Q. Williams 1, L. Joyner 1 Shepherd 1.0, C. Mosley 1.0, J. Sherwood 0.5, K. Alexander 0.5 Team: 32.0 Total: 3 **Opponents: 25.0** 

<b>Passing</b>	<b>Att</b>	<b>Cmp</b>	<b>Yds</b>	<b>Cmp%</b>	<b>Yds/Att</b>
Z.Wilson	189	105	1279	55.6%	6.8
J.Flacco	155	91	901	58.7%	5.8
B.Mann	1	1	17	100.0%	17.0
B.Berrios	1	1	2	100.0%	2.0
Team	346	198	2199	<b>57.2%</b>	6.4
Opponents	340	215	2211	<b>63.2%</b>	6.5

#### 2022 NEW YORK JETS MEDIA INFORMATION

Rating 72.6 77.9

118.8

118.8

76.3

77.2

Long 79

66t

17

2t

79

56t

Sack

16/ 9/

0/

0/

25/

32/

Lost

124

60

0

0

184

203

## **2022 DEFENSIVE STATISTICS**

#### **DEFENSIVE STATISTICS**

Player	Pos.	Gms	Snaps	Total	Solo	Asts	TFL	Sks	Yds	QBH	QBP	INT	Yds	PD	FF	FR	Yds
C.J. Mosley	LB	10	636	97	62	35	4	1.0	-	1	2	-	-	4	-	1	-
Quincy WIlliams	LB	8	394	55	38	17	5	2.0	9.0	3	5	-	-	-	-	-	-
Jordan Whitehead	S	10	638	52	34	18	3	-	-	-	-	2	5	6	-	-	-
D.J. Reed	DB	10	645	48	41	7	1	-	-	-	-	2	19	7	-	-	-
Kwon Alexander	LB	10	363	45	28	17	3	0.5	1.0	1	4	1	-	1	1	-	-
Ahmad Gardner	DB	10	633	45	31	14	3	-	-	1	1	-	-	14	-	-	-
Lamarcus Joyner	S	10	645	42	20	22	-	-	-	2	2	3	31	5	-	1	4
Quinnen Williams	DL	10	430	38	23	15	7	8.0	68.5	18	33	-	-	2	1	1	12
Michael Carter II	DB	10	407	35	29	6	2	-	-	-	1	2	-	6	-	-	-
Sheldon Rankins	DL	9	313	25	17	8	3	2.0	16.0	4	6	-	-	-	1	-	-
John Franklin-Myers	DL	10	363	22	11	11	3	3.5	23.5	14	23	-	-	1	-	-	-
Micheal Clemons	DL	10	161	19	11	8	3	2.0	8.0	4	7	-	-	-	-	-	-
Carl Lawson	DL	10	389	18	8	10	5	5.0	28.0	17	34	-	-	-	1	-	-
Jermaine Johnson	EDGE	E 7	130	15	11	4	3	2.5	14.0	3	7	-	-	-	-	-	-
Nathan Shepherd	DL	10	212	12	5	7	1	1.0	8.0	2	9	-	-	-	-	-	-
Solomon Thomas	DL	10	215	11	4	7	-	-	-	-	2	-	-	-	-	-	-
Marcell Harris	LB	10	59	10	6	4	-	-	-	-	-	-	-	-	-	-	-
Vinny Curry	DL	5	98	9	7	2	1	-	-	-	-	-	-	-	1	-	-
Jacob Martin	DL	8	146	8	3	5	-	1.5	8.0	4	14	-	-	-	-	-	-
Jamien Sherwood	LB	10	9	4	3	1	-	0.5	1.0	1	1	-	-	-	-	-	-
Bryce Huff	DL	7	102	4	3	1	1	2.5	18.0	6	17	-	-	1	-	-	-
Will Parks	S	8	31	3	3	-	-	-	-	-	1	-	-	-	1	-	-
Brandin Echols	DB	10	42	3	2	1	-	-	-	-	-	-	-	2	-	-	-
Tanzel Smart	DL	1	15	2	1	1	-	-	-	-	-	-	-	-			
Tony Adams	S	5	2	1	-	1	-	-	-	-	-	-	-	-	-	-	-
Ashtyn Davis	S	9	11	-	-	-	-	-	-	-	-	1	14	1	-	-	-
TOTALS				623	401	222	48	32.0	203.0	81	169	11	69	50	6	3	16
															(accordii	ng to Tru	Media)

### **SPECIAL TEAMS TACKLES**

Player	ST Snaps	Totals	Tackles	Assists
Justin Hardee	212	11	9	2
Jamien Sherwood	186	4	2	2
Ashtyn Davis	179	3	2	1
Brandin Echols	166	3	2	1
Micheal Clemons	143	3	2	1
Marcell Harris	163	2	1	1
C.J. Uzomah	112	2	2	0
Will Parks	80	1	1	0
Greg Zuerlein	70	1	1	0
Thomas Hennessy	94	1	1	0
Ty Johnson	110	1	1	0
Michael Carter II	22	1	1	0
Kenny Yeboah	87	1	0	1
-		34	25	9

(according to TruMedia)

### **ADDITIONAL STATS**

Touchdowns: Safety: 1, W. Parks at GB (10/16) 1, S. Gardner vs. MIA (10/9)

### **SPECIAL TEAMS STATS**

Touchdowns:	1, W. Parks at GB (10/16)
Blocked Punt:	1, M. Clemons at GB (10/16)
Blocked Field Goal:	1, Q. Williams at GB (10/16)
Blocked FG Return:	0
Blocked Extra Point:	0
Forced Fumbles:	1, J. Hardee at PIT (10/2)
Fumble Recoveries:	0
Successful Onside Kick:	1, B. Mann at CLV (9/18)

**KEY:** TFL = Tackles for Loss, QH = Quarterback Hits, INT = Interception, PD = Pass Defensed, FF = Forced Fumbles, FR = Fumble Recovery

# **2022 PLAYER PARTICIPATION**

De         Number         Diff         Diff <thdiff< th="">         Diff         Diff         <thd< th=""><th></th><th></th><th></th><th>1</th><th>2</th><th>3</th><th>4</th><th>5</th><th>6</th><th>7</th><th>8</th><th>9</th><th>11</th><th>12</th><th>13</th><th>14</th><th>15</th><th>16</th><th>17</th><th>18</th><th></th><th></th><th></th><th></th></thd<></thdiff<>				1	2	3	4	5	6	7	8	9	11	12	13	14	15	16	17	18				
22       S. Maares, Tony,       X. X. X. X. X. A. IA. IA. Y. IA. IA. Y. IA. IA. IA. IA.       IA. IA.       IA. Acae, Eradae       10       0.<	NO.	POS.	NAME	9/11													16				/			
D       D. L       Anag. Bradies       PPS       PS       PS </td <td>22</td> <td></td> <td></td> <td>Х</td> <td></td> <td></td> <td></td> <td></td> <td></td> <td></td> <td></td> <td></td> <td>IA</td> <td></td> <td>0</td>	22			Х									IA											0
Image: Index of the other oth																								
77       T       Bectan, Mechai       c/N/c/NN1 c/NN1 c/NN1 c/NN1 c/NN1 c/NN1 c/NN1 c/NN1 c/NN1       0.0																								
10       10       10       10       10       10       10       1       0<																								
71       7       Brown, Duame       c/// BU /// BU //// BU /// BU ////////	10	WR									WR										10	1	0 0	0
11 11 12 13 14 <td></td> <td>10</td>																								10
32       R6       Carlier, Michael       R8       R8<																					-			
20       C2       Carter II, Michael       X       Y       CB       X <td></td> <td></td> <td>5</td> <td></td> <td>•</td> <td></td> <td></td> <td></td>			5																		•			
72       0.       0.       0.       0.       0.       0.       0.       0.       0.       0.         63       0.       0.0.0.0000000000000000000000000000000				Х						СВ	Х										10		0 0	0
B3       B2       B2       Conkin, Tyter       TE       TE <td></td> <td>10</td>																								10
63       0.1       Cunningham, Myron       NVT       NVT <td></td>																								
97       DL       Curry, Vinny, '       //// NU //NU //NU //NU //NU //NU //NU /																								
B4       WR       Davis, Cons <sup>2</sup> , V       V       WR       VR       WR       WR<																								
16       0.       Duermap-Endrift Laurent NUT       NUT <t< td=""><td>21</td><td></td><td></td><td></td><td></td><td></td><td></td><td>Х</td><td></td><td></td><td>Х</td><td>Х</td><td></td><td></td><td></td><td></td><td></td><td></td><td></td><td></td><td>9</td><td></td><td></td><td>0</td></t<>	21							Х			Х	Х									9			0
26       26       Echols, Brandin       X																								
76       7.7       7.6       7.7       7.6       7.7       7.7       7.6       7.7       7.			, ,																					
67       01.       Fenery, Dan       X																								
91       0.L       Frankin-Kyers, John       0.L       0.L </td <td>67</td> <td>OL</td> <td>· · ·</td> <td>Х</td> <td>Х</td> <td>Х</td> <td>Х</td> <td>Х</td> <td>Х</td> <td>Х</td> <td>Х</td> <td>Х</td> <td></td> <td></td> <td></td> <td></td> <td></td> <td></td> <td></td> <td></td> <td>10</td> <td>1</td> <td>0 0</td> <td>0</td>	67	OL	· · ·	Х	Х	Х	Х	Х	Х	Х	Х	Х									10	1	0 0	0
1       CB																								
44       0L       Glaser, Chris       PS       PS <td></td> <td>-</td>																								-
20       RB       Hall, Brace       X       X       X       RB       rINJ       rINJ <thr>       rINJ       RINJ</thr>			,																					
94       CB       Hardee, Justin       X			,																					
36       LB       Harris, Marcell       X																								
63       0L       Herrmanns, Grant       DNP* X*       PS       X*       X																								
12       LS       Hennessy, Thomas       X																								
47       DL       Huff, Bryce       IA       IA       IA       X			· ·																					
31       S       James, Craig       PS		OL	<b>U</b> .	DNP	DNP	DNP	RG	RG	RG	RG	RG	RG									6			0
52       LB       Johnson, Jermaine       X																					-			
25       RB       Johnson, Ty       X       <			. 5																					
35       RB       Knight, Zonovan       PS       PS </td <td></td>																								
58       DL       Lawson, Carl       DL       DL <thdl< th=""> <thdl< th=""> <thdl< th=""></thdl<></thdl<></thdl<>	29		, ,			-	-	-	-	-	S		S								10	10	0 0	0
18       K/P       Long, Ty       NWT       PS       NWT       NWT <t< td=""><td></td><td></td><td>5,</td><td></td><td></td><td></td><td></td><td></td><td></td><td></td><td></td><td></td><td></td><td></td><td></td><td></td><td></td><td></td><td></td><td></td><td></td><td></td><td></td><td></td></t<>			5,																					
7       P       Mann, Braden       X <t< td=""><td></td><td></td><td></td><td></td><td></td><td></td><td></td><td></td><td></td><td></td><td></td><td></td><td></td><td></td><td></td><td></td><td></td><td></td><td></td><td></td><td></td><td></td><td></td><td></td></t<>																								
96       DL       Marshall, Jonathon       PS       PS       PS       PS       PS       PS       PS       X*       0 <td< td=""><td></td><td></td><td>5. ,</td><td></td><td></td><td></td><td></td><td></td><td></td><td></td><td></td><td></td><td></td><td></td><td></td><td></td><td></td><td></td><td></td><td></td><td></td><td></td><td></td><td></td></td<>			5. ,																					
41       S       Mayden, Jared       NWT	96	DL	Marshall, Jonathon	PS			PS						Х*								0	0	0 0	10
69       OL       McDermott, Conor       IA       IA       X       X       X       Y       Y       X*			,																					
60       C       McGovern, Connor       C																								
11       WR       Mims, Denzel       IA       WR       WR       WR       WR       WR       IA       WR       WR       WR       IA       IA       IA       VR       WR       VR       IA																								
8WRMoore, ElijahWRWRWRWRWRWRWRXXXXX33CBMoreland, JimmyNWTPS	11	WR		IA	IA	IA	IA	IA	IA	IA	WR	WR	WR								3	3	0 7	0
33CBMoreland, JimmyNWTPS<																								
57LBMosley, C.J.LB																								
45LBNasirildeen, HamsahPSPSPSX*X*PSPSPSPSPSPSQ000000700L0gbuehi, CedricNWTNWTNWTIADNPDNPXRTRTRT432100007620LPankey, AdamNWTNWTPSPSPSPSPSPSPS0000739SParks, WillPSXXIASPSPSPSPSPS000																								
62       OL       Pankey, Adam       NWT       NWT       PS       PS <td></td> <td>10</td>																								10
39SParks, WillPSXXIASXXXXXXXXXXXX98DLRankins, SheldonDLD			5																					
98       DL       Rankins, Sheldon       DL       DL<																								
4       CB       Reed, D.J.       CB       CB       CB       CB       CB       CB       CB       CB       10       10       0       0       0         68       OL       Remmers, Mike       NWT       NWT       NWT       PS       PS       IA       DNP       DNP       DNP       X       1       0       3       1       2         23       RB       Robinson, James       NWT       NWT       NWT       NWT       NWT       NWT       NWT       X			,																					
23       RB       Robinson, James       NWT																								
89         TE         Ruckert, Jeremy         IA         X         X         X         IA         IA         X         X         IA         X         X         IA         X         X         DL         10         0																								
97 DL Shepherd, Nathan X X X X X X X X X DL 10 0 0 0																								
	44	LB	Sherwood, Jamien	X	X	X	X	X	Х	X	X	X	X								10		0 0	

#### 2022 NEW YORK JETS MEDIA INFORMATION

# **2022 PLAYER PARTICIPATION**

			1	2	3	4	5	6	7	8	9	11	12	13	14	15	16	17	18					
			B		AE/	Seelers	Ċ3	Ê			Town		$\bigcirc$	Re	Town	Y.Z		-Q	Ē.	Н	OME		ROA	D
NO.	POS.	NAME	9/11	9/18	9/25	10/2	10/9	10/16	10/23	10/30	11/6	11/20	11/27	12/4	12/11	12/18	12/22	1/1	1/8	GP	GS	DNP	IA	PS
79	DL	Smart, Tanzel	PS	PS	PS	PS	PS	PS	PS	PS	PS	Х*								1	0	0	0	10
66	OL	Smith, Eric	PS	PS	PS	PS	PS	PS	NWT	NWT	NWT	NWT								0	0	0	0	6
16	WR	Smith, Jeff	Х	Х	Х	Х	Х	Х	Х	Х	Х	Х								10	0	0	0	0
18	WR	Spencer, Diontae	PS	NWT	NWT	NWT	NWT	PS	PS	PS	PS	PS								0	0	0	0	6
15	QB	Streveler, Chris	PS	PS	PS	PS	PS	PS	PS	IA	PS	PS								0	0	0	1	10
55	LB	Surratt, Chazz	PS	PS	PS	PS	PS	PS	PS	PS	PS	PS								0	0	0	0	10
94	DL	Thomas, Solomon	Х	Х	Х	Х	Х	Х	Х	Х	Х	Х								10	0	0	0	0
78	G	Tomlinson, Laken	LG	LG	LG	LG	LG	LG	LG	LG	LG	LG								10	10	0	0	0
87	ΤE	Uzomah, C.J.	TE	IA	TE	TE	Х	TE	TE	TE	TE	TE								9	8	0	1	0
75	G	Vera-Tucker, Alijah	RG	RG	RG	LT	RT	RT	RT	r/INJ	r/INJ	r/INJ								7	7	0	0	0
5	QB	White, Mike	DNP	DNP	DNP	IA	IA	IA	IA	DNP	DNP	DNP								0	0	5	5	0
3	S	Whitehead, Jordan	S	S	S	S	S	S	S	S	S	S								10	10	0	0	0
56	LB	Williams, Quincy	LB	LB	LB	IA	IA	LB	LB	LB	LB	LB								8	8	0	2	0
95	DL	Williams, Quinnen	DL	DL	DL	DL	DL	DL	DL	DL	DL	DL								10	10	0	0	0
17	WR	Wilson, Garrett	Х	WR	WR	Х	WR	Х	WR	WR	WR	WR								10	7	0	0	0
2	QB	Wilson, Zach	IA	IA	IA	QB	QB	QB	QB	QB	QB	QB								7	7	0	3	0
88	ΤE	Yeboah, Kenny	PS	Х*	PS	PS	PS	PS	Х*	PS	Х	IA								3	0	0	1	8
6	Κ	Zuerlein, Greg	Х	Х	Х	Х	Х	Х	Х	Х	Х	Х								10	0	0	0	0

### **PARTICIPATION KEY**

BOLDED	Started
Х	Played
DNP	Did Not Play
ΙΑ	Inactive
PS	
*	Elevated from Practice Squad
NWT	Not with Team
r/INJ	On Reserve/Injured List
	-

### **PRONUNCIATION GUIDE**

Robert SALEH	SAH-luh
MICHEAL Clemons	Michael
Brandin ECHOLS	eck-ELS
Cedric OGBUEHI	OH-bway-HEE
JAMIEN Sherwood	like "Damien"
LAKEN Tomlinson	LAY-ken
C.J. <b>UZOMAH</b>	yew-ZAH-mah
QUINNEN Williams	QUINN-en
Kenny YEBOAH	yuh-BOW-uh
Greg ZUERLEIN	ZURR-line



OFF	ENSIN	<b>OFFENSIVE STARTERS</b>	RTER	S									
Opp.	Date	QB	RB	TE	WR	WR	WR	5	LG		C	RG	RT
vs. BLT	9/11	Flacco	Carter	Conklin	Moore	Cager <sup>TE</sup>	Uzomah <sup>⊤</sup>	Fant	Toml	Tomlinson	McGovern	Vera-Tucker	Mitchell
at CLV	9/18	Flacco	Carter	Conklin	Moore	G. Wilson	Davis	Fant	Toml	Tomlinson	McGovern	Vera-Tucker	Mitchell
vs. CIN	9/25	Flacco	Carter	Conklin	Moore	G. Wilson	Uzomah <sup>TE</sup>	Fant	Toml	Tomlinson	McGovern	Vera-Tucker	Mitchell
at PIT	10/2	Z. Wilson	Carter	Conklin	Moore	Davis	Uzomah <sup>™E</sup>	Vera-Tucker		Tomlinson	McGovern	Herbig	Mitchell
vs. MIA	10/9	Z. Wilson	Carter	Conklin	Moore	Davis	G. Wilson	Brown	Toml	Tomlinson	McGovern	Herbig	Vera-Tucker
at GB	10/16	Z. Wilson	Hall	Conklin	Moore	Davis	Uzomah <sup>⊤</sup>	Brown	Toml	Tomlinson	McGovern	Herbig	Vera-Tucker
at DEN	10/23	Z. Wilson	Hall	Conklin	G. Wilson	Davis	Uzomah <sup>⊤</sup>	Brown	Toml	Tomlinson	McGovern	Herbig	Vera-Tucker
vs. NE	10/30	Z. Wilson	Carter	Conklin	Berrios	Mims	Uzomah <sup>te</sup>	Brown	Toml	Tomlinson	McGovern	Herbig	Ogbuehi
vs. BUF	11/6	Z. Wilson	Carter	Conklin	G. Wilson	Mims	Uzomah <sup>TE</sup>	Brown	Toml	Tomlinson	McGovern	Herbig	Ogbuehi
at NE	11/20	Z. Wilson	Carter	Conklin	G. Wilson	Mims	Uzomah <sup>TE</sup>	Brown	Toml	Tomlinson	McGovern	Feeney	Ogbuehi
vs. CHI	11/27												
at MIN	12/4												
at BUF	12/11												
vs. DET	12/18												
vs. JAX	12/22												
at SEA	1/1												
at MIA	1/8												
B	ENSI	FENSIVE STARTERS	ARTEF	S									
Opp.	Date	EDGE		DL	PL	EDGE	LB	LB LB	w	СВ	CB	S	
A vs. BLT	9/11	Franklin-Myers	ר-Myers	Rankins	Q. Williams	Lawson	Qu. Williams	Mosley Al	Alexander	Reed	Gardner	Joyner WI	Whitehead
at CLV	9/18	Franklin-Myers	ר-Myers	Rankins	Q. Williams	Lawson	Qu. Williams		Alexander	Reed	Gardner	Joyner WI	Whitehead
vs. CIN	9/25	Franklin-Myers	ר-Myers	Rankins	Q. Williams	Lawson	Qu. Williams	Mosley Ca	Carter II <sup>cb</sup>	Reed	Gardner	Joyner WI	Whitehead
at PIT	10/2	Franklin-Myers	ר-Myers	Rankins	Q. Williams	Lawson	Carter II <sup>CB</sup>	Mosley Al	Alexander	Reed	Gardner	Joyner WI	Whitehead
vs. MIA	10/9	Franklin-Myers	ר-Myers	Rankins	Q. Williams	Lawson	Parks <sup>s</sup>	Mosley Al	Alexander	Reed	Gardner	Joyner WI	Whitehead
at GB	10/16	Franklin-Myers	ר-Myers	Rankins	Q. Williams	Lawson	Qu. Williams	Mosley Al	Alexander	Reed	Gardner	Joyner WI	Whitehead
at DEN	10/23	Franklin-Myers	ר-Myers	Rankins	Q. Williams	Lawson	Qu. Williams	Mosley Ca	Carter II <sup>cb</sup>	Reed	Gardner	Joyner WI	Whitehead
vs. NE	10/30	Franklin-Myers	ר-Myers	Rankins	Q. Williams	Lawson	Qu. Williams	Mosley Al	Alexander	Reed	Gardner	Joyner WI	Whitehead
vs. BUF	11/6	Franklin-Myers	ר-Myers	Rankins	Q. Williams	Lawson	Qu. Williams	Mosley Al	Alexander	Reed	Gardner	Joyner WI	Whitehead
at NE	11/20	Franklin-Myers	ר-Myers	Shepherd	Q. Williams	Lawson	Qu. Williams	Mosley Al	Alexander	Reed	Gardner	Joyner WI	Whitehead
vs. CHI	11/27												
at MIN	12/4												
J at BUF	12/11												
vs. DET	12/18												
vs. JAX	12/22												
at SEA	1/1												
at MIA	1/8												

# **2022 GAME-BY-GAME STARTERS**

 $\begin{array}{c} \times \times \times \times \\ \times \times \times \end{array}$ X X V V ××

### **2022 SEASON SUPERLATIVES**

HIGH

75 2x,

HIGH

184

37

6.1

HIGH

261

46

28

7.9

4

6 2x,

HIGH

1

102

HIGH

35:34

30

4

11

405

29

### SINGLE GAME TEAM HIGH & LOWS

#### YARDS/FIRST DOWNS . . . . . . .

	HIGH	
Total Net Yards	402 at CLV (9/18)	
Total Plays	79 vs. BLT (9/11)	
First Downs	24 vs. BLT (9/11)	
RUSHING		
	HIGH	
Rushing Yards	179 at GB (10/16)	
Rushing Attempts	34 vs. BUF (11/6)	
Rushing Average	6.5 at DEN (10/23)	
PASSING		
	HIGH	
Net Passing Yards	336 vs. NE (10/30)	
Pass Attempts	59 vs. BLT (9/11)	
Pass Completions	37 vs. BLT (9/11)	
Yards/Attempt	8.1 vs. MIA (10/9)	
Interceptions Thrown	3 vs. NE (10/30)	
Sacks Allowed	4 2x, vs. NE (11/20)	
	F.C.	

#### FUMBLES • PENALTIES

	HIGH	
Fumbles Lost	2	vs. CIN (9/25)
Penalties	11	at DEN (10/23)
Penalty Yards	105	vs. MIA (10/9)

#### **POINTS • TIME OF POSSESSION**

	HIGH		LOW	
Points	40	vs. MIA (10/9)	3 vs. NE (11/20)	J
Touchdowns	5	vs. MIA (10/9)	0 2x, vs. NE (11/20)	J
Time of Possession	32:44	vs. BUF (11/6)	24:26 vs. NE (10/30)	J

### SINGLE GAME INDIVIDUAL BESTS

#### RUSHING

Yards Rushing	116Breece Hall at GB (10/16)
Rushing Attempts	20Breece Hall at GB (10/16)
Longest Run	62t Breece Hall at DEN (10/23)
Longest TD Run	62 Breece Hall at DEN (10/23)
PASSING	
Yards Passing (gross)	355 Zach Wilson vs. NE (10/30)
Passes Attempted	59 Joe Flacco vs. BLT (9/11)
Passes Completed	37Joe Flacco vs. BLT (9/11)
Comp. Pct. (min 20 att.)	72% Zach Wilson vs. BUF (11/6)
TD Passes	4Joe Flacco at CLV (9/18)
RECEIVING	
Receptions	83x, G. Wilson vs. BUF (11/6)

Receptions	8	3x, G. Wilson vs. BUF (11/6)
Yards Receiving	115	Garrett Wilson vs. NE (10/30)
Longest Reception	79	Breece Hall vs. MIA (10/9)
Longest TD Reception	66	Corey Davis at CLV (9/18)

#### **SPECIAL TEAMS | DEFENSE**

Longest Kick Return	42 E	Braxton Berrios vs. MIA (10/9)
Longest Punt Return	19	Braxton Berrios at GB (10/16)
Longest Field Goal	57	Greg Zuerlein at CLV (9/18)
Longest FG Att.	57	Greg Zuerlein at CLV (9/18)
Most Tackles	14	Quincy Williams at GB (10/16)
Sacks	2.0 Q	uinnen Williams at GB (10/16)
Pass Intercepted	2 L	amarcus Joyner at PIT (10/2)

#### **NEW YORK JETS**

at NE (11/20)

at NE (11/20)

at NE (11/20)

vs. NE (10/30)

vs. NE (10/30)

vs. NE (11/20)

vs. NE (11/20)

at GB (10/16)

vs. NE (11/20)

vs. NE (11/20) 5x, vs. NE (11/20)

at PIT (10/2)

6x, vs. NE (11/20)

2x, vs. NE (11/20)

vs. NE (11/20)

LOW

103

LOW

51

15

2.6

LOW

77

18

9

1.7

0

1

0

3

15

LOW

49

6

	OFF UNENTS
H	LOW
at CLV (9/18)	274 vs. BLT (9/11)
2x, vs. NE (10/30)	53 vs. BLT (9/11)
at CLV (9/18)	13 2x, at NE (11/20)
H	LOW
at CLV (9/18)	60 at GB (10/16)
at CLV (9/18)	20 at GB (10/16)
vs. BUF (11/6)	2.5 vs. CIN (9/25)
H	LOW
vs. CIN (9/25)	158 vs. MIA (10/9)
at DEN (10/23)	23 2x, vs. NE (11/20)
at GB (10/16)	17 2x, at PIT (10/2)
at CLV (9/18)	3.9 vs. NE (10/30)
at PIT (10/2)	0 3x, at NE (11/20)
2x, vs. NE (11/20)	1 2x, at DEN (10/23)
H	LOW
2x, at GB (10/16)	0 7x, vs. NE (11/30)
vs. MIA (10/9)	3 vs. BUF (11/6)
vs. MIA (10/9)	29 vs. BLT (9/11)
H	LOW
at CLV (9/18)	9 at DEN (10/23)
at CLV (9/18)	1 4x, vs. NE (11/20)
34 vs. NE (10/30)	27:16 vs. BUF (11/6)

**OPPONENTS** 

**OPPONENTS** 

#### **NEW YORK JETS**

113Raheem Mostert vs. MIA (10/9) 182x, most recently Raheem Mostert vs. MIA (10/9) 36Josh Allen vs. BUF (11/6) 36Josh Allen vs. BUF (11/6)
275       Joe Burrow vs. CIN (9/25)         46       Brett Rypien at DEN (10/23)         26       Aaron Rodgers at GB (10/16)         85.2%       Mac Jones at NE (11/20)         3       2x, last Joe Burrow vs. CIN (9/25)
10Robert Tonyan at GB (10/16) 105Tyler Boyd vs. CIN (9/25) 56Tyler Boyd vs. CIN (9/25) 56Tyler Boyd vs. CIN (9/25) 56
44       Jerome Ford at CLV (9/18)         84       Marcus Jones vs. NE (11/20)         52       Nick Folk vs. NE (10/30)         56       Brandon McManus at DEN (10/23)         13       Akeem Davis-Gaither vs. CIN (9/25)         2.5       Trey Hendrickson vs. CIN (9/25)         2       Devin McCourty vs. NE (10/30)

#### 2022 NEW YORK JETS MEDIA INFORMATION

# THE LAST TIME

### TEAM

#### Won in Overtime

JETS: 0PP:	27-24 vs. TEN (22-yd FG by Matt Ammendola) 44-38, vs. GB (16-yd TD by Davante Adams)	10/03/21 12/23/18
	n Last 2:00 of Regulation	12/20/10
JETS:	20-17, vs. BUF (G. Zuerlein 28-yd FG; 1:43 in 4Q	1 11/06/22
OPP:	10-3, at NE (Marcus Jones 84-yd TD; 0:05 in 4Q)	11/20/22
	ame in Last 2:00	,,
JETS:	38-38 vs. GB (Jason Myers 33-yd FG)	12/23/18
OPP:	24-24, vs. TEN (C. Baston 2-yd TD rec.; :16 in 4Q)	10/03/21
	y Three-or-Less Points	,,
JETS:	20-17 vs. BUF	11/06/22
OPP:	31-28, vs. LV	12/06/20
Wonh	y Eight-or-Less Points	, ,
JETS:	20-17 vs. BUF	11/06/22
OPP:	10-3 at NE	11/20/22
Wonk	y 20+ Points	
JETS:	40-17 vs. MIA	10/09/22
OPP:	30-9, vs. NO	12/12/21
Wona	fter Trailing by 20+ Points	
JETS:	40-37 vs. MIA (Trailed 30-7 with 00:12 in 3Q)	10/23/00
OPP:	31-27, vs. NE(Trailed 21-0 with 5:53 in 2Q)	11/10/96
Won a	fter Trailing by 10+ Points	
JETS:	20-17 vs. BUF (Trailed 3-14 with 6:30 in 2Q)	11/06/22
OPP:	28-24, vs. TB (Trailed 24-10 with 0:29 in 3Q)	01/02/22
Won a	fter Trailing in the Fourth Quarter	
JETS:	24-20 at PIT (Trailed 10-20 with 13:36 in 4Q)	10/02/22
OPP:	28-24, vs. TB (Trailed 24-20 with 0:21 in 4Q)	01/02/22
Won a	fter Trailing at Halftime	
JETS:	20-17 vs. BUF (Trailed 10-14 at Half)	11/06/22
JETS: 0PP:	20-17 vs. BUF (Trailed 10-14 at Half) 22-17, vs. NE (Trailed 6-10 at Half)	11/06/22 10/30/22
OPP:	22-17, vs. NE (Trailed 6-10 at Half)	
OPP:		
OPP:	22-17, vs. NE (Trailed 6-10 at Half)	
OPP:	22-17, vs. NE (Trailed 6-10 at Half) ENSE Fotal Net Yards (Team) 511 (97 rush, 414 pass) vs. CIN	
OPP: OFF 500+	22-17, vs. NE (Trailed 6-10 at Half) ENSE Fotal Net Yards (Team)	10/30/22
<b>OPP:</b> <b>OFF</b> <b>500+</b> JETS: OPP:	22-17, vs. NE (Trailed 6-10 at Half) ENSE Fotal Net Yards (Team) 511 (97 rush, 414 pass) vs. CIN	<b>10/30/22</b> 10/31/21
<b>OPP:</b> <b>OFF</b> <b>500+</b> JETS: OPP:	22-17, vs. NE (Trailed 6-10 at Half) ENSE Total Net Yards (Team) 511 (97 rush, 414 pass) vs. CIN 532 (260 rush, 272 pass), at IND Total Net Yards (Team) 402 (93 rush, 309 pass) at CLV	10/30/22 10/31/21 11/04/21 09/18/22
OPP: <b>OFF</b> <b>500+</b> JETS: OPP: <b>400+</b> <b>400+</b> <b>500+</b> <b>400+</b> <b>400+</b> <b>400+</b> <b>400+</b> <b>500+</b> <b>500+</b> <b>500+</b> <b>500+</b> <b>500+</b> <b>500+</b> <b>500+</b> <b>500+</b> <b>500+</b> <b>500+</b> <b>500+</b> <b>500+</b> <b>500+</b> <b>500+</b> <b>500+</b> <b>500+</b> <b>500+</b> <b>500+</b> <b>500+</b> <b>500+</b> <b>500+</b> <b>500+</b> <b>500+</b> <b>500+</b> <b>500+</b> <b>500+</b> <b>500+</b> <b>500+</b> <b>500+</b> <b>500+</b> <b>500+</b> <b>500+</b> <b>500+</b> <b>500+</b> <b>500+</b> <b>500+</b> <b>500+</b> <b>500+</b> <b>500+</b> <b>500+</b> <b>500+</b> <b>500+</b> <b>500+</b> <b>500+</b> <b>500+</b> <b>500+</b> <b>500+</b> <b>500+</b> <b>500+</b> <b>500+</b> <b>500+</b> <b>500+</b> <b>500+</b> <b>500+</b> <b>500+</b> <b>500+</b> <b>500+</b> <b>500+</b> <b>500+</b> <b>500+</b> <b>500+</b> <b>500+</b> <b>500+</b> <b>500+</b> <b>500+</b> <b>500+</b> <b>500+</b> <b>500+</b> <b>500+</b> <b>500+</b> <b>500+</b> <b>500+</b> <b>500+</b> <b>500+</b> <b>500+</b> <b>500+</b> <b>500+</b> <b>500+</b> <b>500+</b> <b>500+</b> <b>500+</b> <b>500+</b> <b>500+</b> <b>500+</b> <b>500+</b> <b>500+</b> <b>500+</b> <b>500+</b> <b>500+</b> <b>500+</b> <b>500+</b> <b>500+</b> <b>500+</b> <b>500+</b> <b>500+</b> <b>500+</b> <b>500+</b> <b>500+</b> <b>500+</b> <b>500+</b> <b>500+</b> <b>500+</b> <b>500+</b> <b>500+</b> <b>500+</b> <b>500+</b> <b>500+</b> <b>500+</b> <b>500+</b> <b>500+</b> <b>500+</b> <b>500+</b> <b>500+</b> <b>500+</b> <b>500+</b> <b>500+</b> <b>500+</b> <b>500+</b> <b>500+</b> <b>500+</b> <b>500+</b> <b>500+</b> <b>500+</b> <b>500+</b> <b>500+</b> <b>500+</b> <b>500+</b> <b>500+</b> <b>500+</b> <b>500+</b> <b>500+</b> <b>500+</b> <b>500+</b> <b>500+</b> <b>500+</b> <b>500+</b> <b>500+</b> <b>500+</b> <b>500+</b> <b>500+</b> <b>500+</b> <b>500+</b> <b>500+</b> <b>500+</b> <b>500+</b> <b>500+</b> <b>500+</b> <b>500+</b> <b>500+</b> <b>500+</b> <b>500+</b> <b>500+</b> <b>500+</b> <b>500+</b> <b>500+</b> <b>500+</b> <b>500+</b> <b>500+</b> <b>500+</b> <b>500+</b> <b>500+</b> <b>500+</b> <b>500+</b> <b>500+</b> <b>500+</b> <b>500+</b> <b>500+</b> <b>500+</b> <b>500+</b> <b>500+</b> <b>500+</b> <b>500+</b> <b>500+</b> <b>500+</b> <b>500+</b> <b>500+</b> <b>500+</b> <b>500+</b> <b>500+</b> <b>500+</b> <b>50</b> <b>500+</b> <b>500+</b> <b>500+</b> <b>500+</b> <b>500+</b> <b>500+</b> <b>500+</b> <b>500+</b> <b>500+</b> <b>500+</b> <b>500+</b> <b>500+</b> <b>500+</b> <b>500+</b> <b>500+</b> <b>500+</b> <b>500+</b> <b>500+</b> <b>500+</b> <b>500+</b> <b>500+</b> <b>500+</b> <b>500+</b> <b>500+</b> <b>500+</b> <b>500+</b> <b>500+</b> <b>500+</b> <b>500+</b> <b>500+</b> <b>500+</b> <b>500+</b> <b>500+</b> <b>500+</b> <b>500+</b> <b>500+</b> <b>500+</b> <b>500+</b> <b>500+</b> <b>500+</b> <b>500+</b> <b>500+</b> <b>500+</b> <b>500+</b> <b>500+</b> <b>500+</b> <b>500+</b> <b>500+</b> <b>500+</b> <b>500+</b> <b>500+</b> <b>500+</b> <b>500+</b> <b>500+</b> <b>500+</b> <b>500+</b> <b>500+</b> <b>500+</b> <b>500+</b> <b>500+</b> <b>500+</b> <b>500+</b> <b>500+</b> <b>500+</b>	22-17, vs. NE (Trailed 6-10 at Half) ENSE Total Net Yards (Team) 511 (97 rush, 414 pass) vs. CIN 532 (260 rush, 272 pass), at IND Total Net Yards (Team) 402 (93 rush, 309 pass) at CLV 405 (184 rush, 221 pass) at CLV	10/30/22 10/31/21 11/04/21
OPP: <b>OFF</b> <b>500+</b> JETS: OPP: <b>400+</b> <b>400+</b> <b>500+</b> <b>400+</b> <b>400+</b> <b>400+</b> <b>400+</b> <b>500+</b> <b>500+</b> <b>500+</b> <b>500+</b> <b>500+</b> <b>500+</b> <b>500+</b> <b>500+</b> <b>500+</b> <b>500+</b> <b>500+</b> <b>500+</b> <b>500+</b> <b>500+</b> <b>500+</b> <b>500+</b> <b>500+</b> <b>500+</b> <b>500+</b> <b>500+</b> <b>500+</b> <b>500+</b> <b>500+</b> <b>500+</b> <b>500+</b> <b>500+</b> <b>500+</b> <b>500+</b> <b>500+</b> <b>500+</b> <b>500+</b> <b>500+</b> <b>500+</b> <b>500+</b> <b>500+</b> <b>500+</b> <b>500+</b> <b>500+</b> <b>500+</b> <b>500+</b> <b>500+</b> <b>500+</b> <b>500+</b> <b>500+</b> <b>500+</b> <b>500+</b> <b>500+</b> <b>500+</b> <b>500+</b> <b>500+</b> <b>500+</b> <b>500+</b> <b>500+</b> <b>500+</b> <b>500+</b> <b>500+</b> <b>500+</b> <b>500+</b> <b>500+</b> <b>500+</b> <b>500+</b> <b>500+</b> <b>500+</b> <b>500+</b> <b>500+</b> <b>500+</b> <b>500+</b> <b>500+</b> <b>500+</b> <b>500+</b> <b>500+</b> <b>500+</b> <b>500+</b> <b>500+</b> <b>500+</b> <b>500+</b> <b>500+</b> <b>500+</b> <b>500+</b> <b>500+</b> <b>500+</b> <b>500+</b> <b>500+</b> <b>500+</b> <b>500+</b> <b>500+</b> <b>500+</b> <b>500+</b> <b>500+</b> <b>500+</b> <b>500+</b> <b>500+</b> <b>500+</b> <b>500+</b> <b>500+</b> <b>500+</b> <b>500+</b> <b>500+</b> <b>500+</b> <b>500+</b> <b>500+</b> <b>500+</b> <b>500+</b> <b>500+</b> <b>500+</b> <b>500+</b> <b>500+</b> <b>500+</b> <b>500+</b> <b>500+</b> <b>500+</b> <b>500+</b> <b>500+</b> <b>500+</b> <b>500+</b> <b>500+</b> <b>500+</b> <b>500+</b> <b>500+</b> <b>500+</b> <b>500+</b> <b>500+</b> <b>500+</b> <b>500+</b> <b>500+</b> <b>500+</b> <b>500+</b> <b>500+</b> <b>500+</b> <b>500+</b> <b>500+</b> <b>500+</b> <b>500+</b> <b>500+</b> <b>500+</b> <b>500+</b> <b>500+</b> <b>500+</b> <b>500+</b> <b>500+</b> <b>500+</b> <b>500+</b> <b>500+</b> <b>500+</b> <b>500+</b> <b>500+</b> <b>500+</b> <b>500+</b> <b>500+</b> <b>500+</b> <b>500+</b> <b>500+</b> <b>500+</b> <b>500+</b> <b>500+</b> <b>500+</b> <b>500+</b> <b>500+</b> <b>500+</b> <b>500+</b> <b>500+</b> <b>500+</b> <b>500+</b> <b>500+</b> <b>500+</b> <b>500+</b> <b>500+</b> <b>500+</b> <b>500+</b> <b>500+</b> <b>500+</b> <b>500+</b> <b>500+</b> <b>500+</b> <b>500+</b> <b>500+</b> <b>500+</b> <b>500+</b> <b>500+</b> <b>500+</b> <b>50</b> <b>500+</b> <b>500+</b> <b>500+</b> <b>500+</b> <b>500+</b> <b>500+</b> <b>500+</b> <b>500+</b> <b>500+</b> <b>500+</b> <b>500+</b> <b>500+</b> <b>500+</b> <b>500+</b> <b>500+</b> <b>500+</b> <b>500+</b> <b>500+</b> <b>500+</b> <b>500+</b> <b>500+</b> <b>500+</b> <b>500+</b> <b>500+</b> <b>500+</b> <b>500+</b> <b>500+</b> <b>500+</b> <b>500+</b> <b>500+</b> <b>500+</b> <b>500+</b> <b>500+</b> <b>500+</b> <b>500+</b> <b>500+</b> <b>500+</b> <b>500+</b> <b>500+</b> <b>500+</b> <b>500+</b> <b>500+</b> <b>500+</b> <b>500+</b> <b>500+</b> <b>500+</b> <b>500+</b> <b>500+</b> <b>500+</b> <b>500+</b> <b>500+</b> <b>500+</b> <b>500+</b> <b>500+</b> <b>500+</b> <b>500+</b> <b>500+</b> <b>500+</b> <b>500+</b> <b>500+</b> <b>500+</b> <b>500+</b> <b>500+</b> <b>500+</b>	22-17, vs. NE (Trailed 6-10 at Half) ENSE Total Net Yards (Team) 511 (97 rush, 414 pass) vs. CIN 532 (260 rush, 272 pass), at IND Total Net Yards (Team) 402 (93 rush, 309 pass) at CLV	10/30/22 10/31/21 11/04/21 09/18/22
OPP: 500+ JETS: OPP: 400+ JETS: OPP: 50+P JETS:	22-17, vs. NE (Trailed 6-10 at Half) ENSE Total Net Yards (Team) 511 (97 rush, 414 pass) vs. CIN 532 (260 rush, 272 pass), at IND Total Net Yards (Team) 402 (93 rush, 309 pass) at CLV 405 (184 rush, 221 pass) at CLV	10/30/22 10/31/21 11/04/21 09/18/22
OPP: 500+ JETS: OPP: 400+ JETS: OPP: 50+P	22-17, vs. NE (Trailed 6-10 at Half) ENSE Total Net Yards (Team) 511 (97 rush, 414 pass) vs. CIN 532 (260 rush, 272 pass), at IND Total Net Yards (Team) 402 (93 rush, 309 pass) at CLV 405 (184 rush, 221 pass) at CLV oints Scored (Team)	10/30/22 10/31/21 11/04/21 09/18/22 09/18/22
OPP: 500+ JETS: OPP: 400+ JETS: OPP: 50+ PO JETS: OPP: 40+ PO	22-17, vs. NE (Trailed 6-10 at Half) ENSE Total Net Yards (Team) 511 (97 rush, 414 pass) vs. CIN 532 (260 rush, 272 pass), at IND Total Net Yards (Team) 402 (93 rush, 309 pass) at CLV 405 (184 rush, 221 pass) at CLV oints Scored (Team) 56 vs. ARZ 54, at NE oints Scored (Team)	<b>10/30/22</b> 10/31/21 11/04/21 <b>09/18/22</b> <b>09/18/22</b> 09/28/08 10/24/21
OPP: 500+ JETS: OPP: 400+ JETS: OPP: 50+ DETS: OPP: 40+ PC: JETS:	22-17, vs. NE (Trailed 6-10 at Half) ENSE Total Net Yards (Team) 511 (97 rush, 414 pass) vs. CIN 532 (260 rush, 272 pass), at IND Total Net Yards (Team) 402 (93 rush, 309 pass) at CLV 405 (184 rush, 221 pass) at CLV oints Scored (Team) 56 vs. ARZ 54, at NE oints Scored (Team) 40 vs. MIA	<b>10/30/22</b> 10/31/21 11/04/21 <b>09/18/22</b> <b>09/18/22</b> 09/28/08 10/24/21 <b>10/09/22</b>
OPP: 500+ JETS: OPP: 400+ JETS: OPP: 50+ PO: JETS: OPP: 40+ PO: JETS: OPP: 40+ PO: JETS: OPP:	22-17, vs. NE (Trailed 6-10 at Half) ENSE Total Net Yards (Team) 511 (97 rush, 414 pass) vs. CIN 532 (260 rush, 272 pass), at IND Total Net Yards (Team) 402 (93 rush, 309 pass) at CLV 405 (184 rush, 221 pass) at CLV 56 vs. ARZ 54, at NE 56 vs. ARZ 54, at NE 56 vs. MIA 45, vs. BUF	<b>10/30/22</b> 10/31/21 11/04/21 <b>09/18/22</b> <b>09/18/22</b> 09/28/08 10/24/21
OPP: 500+ JETS: OPP: 400+ JETS: OPP: 50+ PC: JETS: OPP: 40+ PC: JETS: OPP: A0+ PC: JETS: OPP: A0+ PC: JETS: OPP: A0+ A0+ A0+ A0+ A0+ A0+ A0+ A0+	22-17, vs. NE (Trailed 6-10 at Half) ENSE Total Net Yards (Team) 511 (97 rush, 414 pass) vs. CIN 532 (260 rush, 272 pass), at IND Total Net Yards (Team) 402 (93 rush, 309 pass) at CLV 405 (184 rush, 221 pass) at CLV oints Scored (Team) 56 vs. ARZ 54, at NE oints Scored (Team) 40 vs. MIA	10/30/22 10/31/21 11/04/21 09/18/22 09/18/22 09/28/08 10/24/21 10/09/22 11/14/21
OPP: 500+ JETS: OPP: 400+ JETS: OPP: 50+ POP: 50+ POP: 40+ POP: JETS: OPP: 40+ POP: JETS: OPP: 40+ POP: JETS: OPP: No Tu JETS: OPP: No Tu	22-17, vs. NE (Trailed 6-10 at Half) ENSE Total Net Yards (Team) 511 (97 rush, 414 pass) vs. CIN 532 (260 rush, 272 pass), at IND Total Net Yards (Team) 402 (93 rush, 309 pass) at CLV 405 (184 rush, 221 pass) at CLV oints Scored (Team) 56 vs. ARZ 54, at NE oints Scored (Team) 40 vs. MIA 45, vs. BUF rnovers at NE	10/30/22 10/31/21 11/04/21 09/18/22 09/28/08 10/24/21 10/09/22 11/14/21 11/20/22
OPP: 500+ JETS: OPP: 400+ JETS: OPP: 50+ PO JETS: OPP: 40+ PO JETS: OPP: No TU JETS: OPP:	22-17, vs. NE (Trailed 6-10 at Half) ENSE Total Net Yards (Team) 511 (97 rush, 414 pass) vs. CIN 532 (260 rush, 272 pass), at IND Total Net Yards (Team) 402 (93 rush, 309 pass) at CLV 405 (184 rush, 221 pass) at CLV bints Scored (Team) 56 vs. ARZ 54, at NE bints Scored (Team) 40 vs. MIA 45, vs. BUF rnovers at NE at NE	<b>10/30/22</b> 10/31/21 11/04/21 <b>09/18/22</b> <b>09/18/22</b> 09/28/08 10/24/21 <b>10/09/22</b> 11/14/21
OPP: 500+ JETS: OPP: 400+ JETS: OPP: 50+ PO JETS: OPP: 40+ PO JETS: OPP: No Tu JETS: OPP: No Tu JETS: OPP: No Sa	22-17, vs. NE (Trailed 6-10 at Half) ENSE Total Net Yards (Team) 511 (97 rush, 414 pass) vs. CIN 532 (260 rush, 272 pass), at IND Total Net Yards (Team) 402 (93 rush, 309 pass) at CLV 405 (184 rush, 221 pass) at CLV bints Scored (Team) 56 vs. ARZ 54, at NE bints Scored (Team) 40 vs. MIA 45, vs. BUF rnovers at NE at NE at NE at NE	10/30/22 10/31/21 11/04/21 09/18/22 09/28/08 10/24/21 10/09/22 11/14/21 11/20/22 11/20/22
OPP: 500+ JETS: OPP: 400+ JETS: OPP: 50+ PC: JETS: OPP: 40+ PC: JETS: OPP: No Tu JETS: OPP: No Tu JETS: OPP: No Sa JETS:	22-17, vs. NE (Trailed 6-10 at Half) ENSE Total Net Yards (Team) 511 (97 rush, 414 pass) vs. CIN 532 (260 rush, 272 pass), at IND Total Net Yards (Team) 402 (93 rush, 309 pass) at CLV 405 (184 rush, 221 pass) at CLV 56 vs. ARZ 54, at NE oints Scored (Team) 40 vs. MIA 45, vs. BUF rnovers at NE at NE at NE cks Allowed at BUF	10/30/22 10/31/21 11/04/21 09/18/22 09/18/22 09/28/08 10/24/21 10/09/22 11/14/21 11/20/22 11/20/22 12/09/18
OPP: 500+ JETS: OPP: 400+ JETS: OPP: 50+ PO JETS: OPP: 40+ PO JETS: OPP: No Tu JETS: OPP: No Tu JETS: OPP: No Sa	22-17, vs. NE (Trailed 6-10 at Half) ENSE Total Net Yards (Team) 511 (97 rush, 414 pass) vs. CIN 532 (260 rush, 272 pass), at IND Total Net Yards (Team) 402 (93 rush, 309 pass) at CLV 405 (184 rush, 221 pass) at CLV 56 vs. ARZ 54, at NE oints Scored (Team) 40 vs. MIA 45, vs. BUF rnovers at NE at NE at NE cks Allowed at BUF	10/30/22 10/31/21 11/04/21 09/18/22 09/28/08 10/24/21 10/09/22 11/14/21 11/20/22 11/20/22

### PASSING

JETS: 0PP:	Mac Jones (104.6), at NE	11/06/22 11/20/22
400+	Net Passing Yards (Team)	
JETS: 0PP:	405 (50 att), vs. TB	10/31/21 01/02/22
300+	Net Passing Yards (Team)	
JETS:	387 (41 att), vs. NE	10/30/22
OPP:	405 (50 att), vs. TB	01/02/22
400+	Passing Yards (Individual)	
JETS:	Mike White (405 yards) vs. CIN	10/31/21
OPP:	Tom Brady (410) vs. TB	01/02/22
300+	Passing Yards (Individual)	
JETS:	• • • • • • • • • • • • • • • • • • •	10/30/22
OPP:	Tom Brady (410) vs. TB	01/02/22
	assing Attempts (Individual)	01/02/22
JETS:	Joe Flacco (52) at CIN	09/25/22
OPP:		
	Tom Brady (50) vs. TB	01/02/22
	assing Attempts (Individual)	
JETS:	Zach Wilson (41 att.) vs. NE	10/30/22
OPP:	Brett Rypien (46) at DET	10/23/22
30+ P	ass Completions (Individual)	
JETS:	Joe Flacco (37) vs. BLT	09/11/22
OPP:	Tom Brady (34) vs. TB	01/02/22
JETS:	<b>ass Completions (Individual)</b> Joe Flacco (28 cmp.) vs. CIN	09/25/22
		09/25/22 10/16/22
JETS: 0PP:	Joe Flacco (28 cmp.) vs. CIN	10/16/22
JETS: 0PP:	Joe Flacco (28 cmp.) vs. CIN Aaron Rodgers (26), at GB Fouchdown Passes (Individua	10/16/22
JETS: 0PP: <b>Six+</b> 1	Joe Flacco (28 cmp.) vs. CIN Aaron Rodgers (26), at GB Fouchdown Passes (Individua	<b>10/16/22</b> () 09/28/08 09/21/86
JETS: OPP: Six+ 1 JETS: OPP:	Joe Flacco (28 cmp.) vs. CIN Aaron Rodgers (26), at GB Fouchdown Passes (Individua Brett Favre (6*) vs. ARZ Dan Marino (6) vs. MIA	<b>10/16/22</b> 09/28/08 09/21/86 *Tied Franchise Record
JETS: OPP: Six+1 JETS: OPP: Five+	Joe Flacco (28 cmp.) vs. CIN Aaron Rodgers (26), at GB Fouchdown Passes (Individua Brett Favre (6*) vs. ARZ Dan Marino (6) vs. MIA Touchdown Passes (Individua	10/16/22 L) 09/28/08 09/21/86 *Tied Franchise Record aL)
JETS: OPP: Six+ 1 JETS: OPP:	Joe Flacco (28 cmp.) vs. CIN Aaron Rodgers (26), at GB Fouchdown Passes (Individual Brett Favre (6*) vs. ARZ Dan Marino (6) vs. MIA Touchdown Passes (Individual Brett Favre (6*) vs. ARZ	10/16/22 () 09/28/08 09/21/86 *Tied Franchise Record al) 09/28/08
JETS: OPP: Six+1 JETS: OPP: Five+	Joe Flacco (28 cmp.) vs. CIN Aaron Rodgers (26), at GB Fouchdown Passes (Individua Brett Favre (6*) vs. ARZ Dan Marino (6) vs. MIA Touchdown Passes (Individua	10/16/22 () 09/28/08 09/21/86 *Tied Franchise Record a() 09/28/08 11/01/20
JETS: OPP: Six+1 JETS: OPP: Five+ JETS: OPP:	Joe Flacco (28 cmp.) vs. CIN Aaron Rodgers (26), at GB Fouchdown Passes (Individual Brett Favre (6*) vs. ARZ Dan Marino (6) vs. MIA Touchdown Passes (Individual Brett Favre (6*) vs. ARZ Patrick Mahomes (5), at KC	10/16/22 ) 09/28/08 09/21/86 *Tied Franchise Record 09/28/08 11/01/20 *Tied Franchise Record
JETS: OPP: Six+1 JETS: OPP: Five+ JETS: OPP:	Joe Flacco (28 cmp.) vs. CIN Aaron Rodgers (26), at GB Touchdown Passes (Individua Brett Favre (6*) vs. ARZ Dan Marino (6) vs. MIA Touchdown Passes (Individua Brett Favre (6*) vs. ARZ Patrick Mahomes (5), at KC Touchdown Passes (Individua	10/16/22 () 09/28/08 09/21/86 *Tied Franchise Record a() 09/28/08 11/01/20 *Tied Franchise Record a()
JETS: OPP: Six+1 JETS: OPP: Five+ JETS: OPP:	Joe Flacco (28 cmp.) vs. CIN Aaron Rodgers (26), at GB Fouchdown Passes (Individual Brett Favre (6*) vs. ARZ Dan Marino (6) vs. MIA Touchdown Passes (Individual Brett Favre (6*) vs. ARZ Patrick Mahomes (5), at KC Touchdown Passes (Individual Joe Flacco (4) at CLV	10/16/22 09/28/08 09/21/86 *Tied Franchise Record al) 09/28/08 11/01/20 *Tied Franchise Record al) 09/18/22
JETS: OPP: Six+1 JETS: OPP: Five+ JETS: OPP: Four+	Joe Flacco (28 cmp.) vs. CIN Aaron Rodgers (26), at GB Fouchdown Passes (Individual Brett Favre (6*) vs. ARZ Dan Marino (6) vs. MIA Touchdown Passes (Individual Brett Favre (6*) vs. ARZ Patrick Mahomes (5), at KC Touchdown Passes (Individual Joe Flacco (4) at CLV	10/16/22 () 09/28/08 09/21/86 *Tied Franchise Record a() 09/28/08 11/01/20 *Tied Franchise Record a()
JETS: OPP: Six+1 JETS: OPP: Five+ JETS: OPP: Four+ JETS: OPP:	Joe Flacco (28 cmp.) vs. CIN Aaron Rodgers (26), at GB Fouchdown Passes (Individual Brett Favre (6*) vs. ARZ Dan Marino (6) vs. MIA Touchdown Passes (Individual Brett Favre (6*) vs. ARZ Patrick Mahomes (5), at KC Touchdown Passes (Individual Joe Flacco (4) at CLV Russell Wilson (4), at SEA	10/16/22 09/28/08 09/21/86 *Tied Franchise Record al) 09/28/08 11/01/20 *Tied Franchise Record al) 09/18/22
JETS: OPP: Six+1 JETS: OPP: Five+ JETS: OPP: Four+ JETS: OPP:	Joe Flacco (28 cmp.) vs. CIN Aaron Rodgers (26), at GB Fouchdown Passes (Individual Brett Favre (6*) vs. ARZ Dan Marino (6) vs. MIA Touchdown Passes (Individual Brett Favre (6*) vs. ARZ Patrick Mahomes (5), at KC Touchdown Passes (Individual Joe Flacco (4) at CLV	10/16/22 09/28/08 09/21/86 *Tied Franchise Record al) 09/28/08 11/01/20 *Tied Franchise Record al) 09/18/22
JETS: OPP: JETS: OPP: Five+ JETS: OPP: Four+ JETS: OPP: RUS	Joe Flacco (28 cmp.) vs. CIN Aaron Rodgers (26), at GB Touchdown Passes (Individual Brett Favre (6*) vs. ARZ Dan Marino (6) vs. MIA Touchdown Passes (Individual Brett Favre (6*) vs. ARZ Patrick Mahomes (5), at KC Touchdown Passes (Individual Joe Flacco (4) at CLV Russell Wilson (4), at SEA	10/16/22 09/28/08 09/21/86 *Tied Franchise Record al) 09/28/08 11/01/20 *Tied Franchise Record al) 09/18/22
JETS: OPP: JETS: OPP: Five+ JETS: OPP: Four+ JETS: OPP: RUS	Joe Flacco (28 cmp.) vs. CIN Aaron Rodgers (26), at GB Fouchdown Passes (Individual Brett Favre (6*) vs. ARZ Dan Marino (6) vs. MIA Touchdown Passes (Individual Brett Favre (6*) vs. ARZ Patrick Mahomes (5), at KC Touchdown Passes (Individual Joe Flacco (4) at CLV Russell Wilson (4), at SEA HING Rushing Yards (Team)	10/16/22 L) 09/28/08 09/21/86 *Tied Franchise Record aL) 09/28/08 11/01/20 *Tied Franchise Record aL) 09/18/22 12/13/20
JETS: OPP: JETS: OPP: Five+ JETS: OPP: Four+ JETS: OPP: BUS 300+	Joe Flacco (28 cmp.) vs. CIN Aaron Rodgers (26), at GB Touchdown Passes (Individual Brett Favre (6*) vs. ARZ Dan Marino (6) vs. MIA Touchdown Passes (Individual Brett Favre (6*) vs. ARZ Patrick Mahomes (5), at KC Touchdown Passes (Individual Joe Flacco (4) at CLV Russell Wilson (4), at SEA	10/16/22 09/28/08 09/21/86 *Tied Franchise Record al) 09/28/08 11/01/20 *Tied Franchise Record al) 09/18/22
JETS: OPP: JETS: OPP: Five+ JETS: OPP: Four+ JETS: OPP: RUS 300+ JETS: OPP:	Joe Flacco (28 cmp.) vs. CIN Aaron Rodgers (26), at GB Touchdown Passes (Individual Brett Favre (6*) vs. ARZ Dan Marino (6) vs. MIA Touchdown Passes (Individual Brett Favre (6*) vs. ARZ Patrick Mahomes (5), at KC Touchdown Passes (Individual Joe Flacco (4) at CLV Russell Wilson (4), at SEA HING Rushing Yards (Team) 323 (38 att.) vs. DEN 328 (47 att.), at NE	10/16/22 1) 09/28/08 09/21/86 *Tied Franchise Record al) 09/28/08 11/01/20 *Tied Franchise Record al) 09/18/22 12/13/20 10/07/18
JETS: OPP: Six+1 JETS: OPP: Five+ JETS: OPP: Four+ JETS: OPP: S00+ JETS: OPP: 200+	Joe Flacco (28 cmp.) vs. CIN Aaron Rodgers (26), at GB Fouchdown Passes (Individual Brett Favre (6*) vs. ARZ Dan Marino (6) vs. MIA Touchdown Passes (Individual Brett Favre (6*) vs. ARZ Patrick Mahomes (5), at KC Touchdown Passes (Individual Joe Flacco (4) at CLV Russell Wilson (4), at SEA FHING Rushing Yards (Team) 323 (38 att.) vs. DEN 328 (47 att.), at NE Rushing Yards (Team)	10/16/22 L) 09/28/08 09/21/86 *Tied Franchise Record aL) 09/28/08 11/01/20 *Tied Franchise Record aL) 09/18/22 12/13/20 10/07/18 09/18/83
JETS: OPP: Six+1 JETS: OPP: Five+ JETS: OPP: Four4 JETS: OPP: S00+ JETS: OPP: 200+ JETS:	Joe Flacco (28 cmp.) vs. CIN Aaron Rodgers (26), at GB Fouchdown Passes (Individual Brett Favre (6*) vs. ARZ Dan Marino (6) vs. MIA Touchdown Passes (Individual Brett Favre (6*) vs. ARZ Patrick Mahomes (5), at KC Touchdown Passes (Individual Joe Flacco (4) at CLV Russell Wilson (4), at SEA FHING Rushing Yards (Team) 323 (38 att.) vs. DEN 328 (47 att.), at NE Rushing Yards (Team) 273 (36 att.) vs. JAX	10/16/22 1) 09/28/08 09/21/86 *Tied Franchise Record al) 09/28/08 11/01/20 *Tied Franchise Record al) 09/18/22 12/13/20 10/07/18 09/18/83 12/26/21
JETS: OPP: JETS: OPP: Five+ JETS: OPP: Four- JETS: OPP: RUS 300+ JETS: OPP: 200+ JETS: OPP:	Joe Flacco (28 cmp.) vs. CIN Aaron Rodgers (26), at GB Touchdown Passes (Individual Brett Favre (6*) vs. ARZ Dan Marino (6) vs. MIA Touchdown Passes (Individual Brett Favre (6*) vs. ARZ Patrick Mahomes (5), at KC Touchdown Passes (Individual Joe Flacco (4) at CLV Russell Wilson (4), at SEA CHING Rushing Yards (Team) 323 (38 att.) vs. DEN 328 (47 att.), at NE Rushing Yards (Team) 273 (36 att.) vs. JAX 203 (44 att.), vs. NO	10/16/22 L) 09/28/08 09/21/86 *Tied Franchise Record aL) 09/28/08 11/01/20 *Tied Franchise Record aL) 09/18/22 12/13/20 10/07/18 09/18/83
JETS: OPP: JETS: OPP: Five+ JETS: OPP: Four+ JETS: OPP: RUS 300+ JETS: OPP: 200+ JETS: OPP: 200+	Joe Flacco (28 cmp.) vs. CIN Aaron Rodgers (26), at GB Fouchdown Passes (Individual Brett Favre (6*) vs. ARZ Dan Marino (6) vs. MIA Touchdown Passes (Individual Brett Favre (6*) vs. ARZ Patrick Mahomes (5), at KC Touchdown Passes (Individual Joe Flacco (4) at CLV Russell Wilson (4), at SEA FHING Rushing Yards (Team) 323 (38 att.) vs. DEN 328 (47 att.), at NE Rushing Yards (Team) 273 (36 att.) vs. JAX 203 (44 att.), vs. NO Rushing Yards (Individual)	10/16/22 1) 09/28/08 09/21/86 *Tied Franchise Record al) 09/28/08 11/01/20 *Tied Franchise Record al) 09/18/22 12/13/20 10/07/18 09/18/83 12/26/21 12/12/21
JETS: OPP: JETS: OPP: Five+ JETS: OPP: Four- JETS: OPP: RUS 300+ JETS: OPP: 200+ JETS: OPP:	Joe Flacco (28 cmp.) vs. CIN Aaron Rodgers (26), at GB Fouchdown Passes (Individual Brett Favre (6*) vs. ARZ Dan Marino (6) vs. MIA Touchdown Passes (Individual Brett Favre (6*) vs. ARZ Patrick Mahomes (5), at KC Touchdown Passes (Individual Joe Flacco (4) at CLV Russell Wilson (4), at SEA FHING Rushing Yards (Team) 323 (38 att.) vs. DEN 328 (47 att.), at NE Rushing Yards (Team) 273 (36 att.) vs. JAX 203 (44 att.), vs. NO Rushing Yards (Individual)	10/16/22 1) 09/28/08 09/21/86 *Tied Franchise Record a1) 09/28/08 11/01/20 *Tied Franchise Record a1) 09/18/22 12/13/20 10/07/18 09/18/83 12/26/21 12/12/21 10/07/18

Thurman Thomas (214 yds), vs. BUF 09/24/90 \*Franchise Record

### **RUSHING** CONTINUED

	Rushing Yards (Individual)	
JETS:		10/16/22
OPP:	Raheem Mostert (113) vs. MIA	10/09/22
Conse	ecutive 100-Yard Rushers (Individua	U
JETS:		10/04/15
0 0 .	Chris Ivory (146 yds) vs. WAS	10/18/15
OPP:	Miles Sanders (120), vs. PHI	12/05/21
011.	Alvin Kamara (120), vs. NO	12/12/21
	Duke Johnson (107) vs. MIA	12/19/21
		12/17/21
	ushing Attempts (Team)	
JETS:	52 (177 yds) vs. NE	10/20/13
OPP:	50 (151 yds), vs. NE	12/26/05
40+ R	ushing Attempts (Team)	
JETS:	49 (157 yds) vs. KC	12/03/17
OPP:	42 (183 yds) vs. MIA	12/19/21
30+ B	ushing Attempts (Individual)	
JETS:		10/23/16
OPP:	Derrick Henry (33), vs. TEN	10/23/18
	-	10/03/21
	+ Rushing Touchdowns (Individual)	
JETS:	Matt Forté (3) vs. BUF	09/15/16
OPP:	Nick Chubb (3) vs. CLV	09/18/22
Two+	Rushing Touchdowns (Individual)	
JETS:	Michael Carter (2) vs. MIA	10/09/22
OPP:	Josh Allen (2) vs. BUF	11/06/22
Rush	of 70 Yards or More (Individual)	
JETS:	Isaiah Crowell (77t) vs. DEN	10/07/18
OPP:	Jonathan Taylor (78t) vs. JEN	11/04/21
		11/04/21
	of 40 Yards or More (Individual)	
JETS:	Breece Hall (62) at DEN	10/23/22
OPP:	Devin Singletary (40) vs. BUF	01/09/22
RFC	EIVING	
	eceptions (Individual)	
JETS:	Le'Veon Bell (10 rec.) vs. CLV	09/16/19
OPP:	Robert Tonyan (10 rec.), at GB	10/16/22
200+	Receiving Yards (Individual)	
JETS:	Eric Decker (221 yds) at MIA	12/28/14
OPP:	Darren Waller (200), vs. LV	12/06/20
100+	Receiving Yards (Individual)	
JETS:	Garrett Wilson (115) vs. NE	10/30/22
OPP:	George Pickens (102) at PIT	10/02/22
	-	
	ecutive 100-Yard Rec. Games (Individ	
JETS:	Jamison Crowder (104 yds) vs. DEN	10/01/20
0.5.5	Jamison Crowder (116 yds) vs. ARZ	10/11/20
OPP:	Cole Beasley (112 yds), vs. BUF	10/25/20
	Travis Kelce (109), at KC	11/01/20
	Jakobi Meyers (169), vs. NE	11/09/20
	Keenan Allen (145), at LAC	11/22/20
	Devante Parker (119), vs. MIA	11/29/20
	Darren Waller (200), vs. LV	12/06/20

### THE LAST TIME

	IHE LASI	IME
Two 1	100-Yard Receivers in Same Game	
JETS:		12/03/17
	Jermaine Kearse (157 yds)	
OPP:	55,	11/14/21
	Gabriel Davis (105)	
Three	e+ Receiving Touchdowns (Individua	
JETS:		10/23/11
OPP:	Michael Crabtree (3), vs. OAK	09/17/17
	Receiving Touchdowns (Individual)	
	Tyler Conklin (2) vs. NE	10/30/22
OPP:		09/11/22
	ple Receivers with Multiple Receivin	
JEIS:	Laveranues Coles (3) vs. ARZ	09/28/08
OPP:	Jerricho Cotchery (2) Darius Slayton (2), vs. NYG	11/10/19
011.	Golden Tate (2)	11/10/17
Pace	Reception of 70 Yards or More	
	Breece Hall (79 yds) vs. MIA	10/09/22
OPP:		10/27/19
Pass	Reception of 40 Yards or More	
JETS:	-	10/30/22
OPP:	Stefon Diggs (42) vs. BUF	11/06/22
NCC	ENSE	
Shuto		04/00/40
	37-0 vs. CIN 26-0, vs. DEN	01/03/10 09/26/21
JETS:	e without Allowing an Offensive TD ( 10-3 at NE	11/20/22
	10-3 at NE	11/20/22
	r 200 Total Yards Allowed (Team)	11/20/22
JETS:		11/04/18
OPP:	103 at NE	11/20/22
Unde	r 100 Net Passing Yards Allowed (Te	
JETS:		12/02/12
OPP:	44 at NE	11/20/22
Comp	letion Percentage under 50.0% (Tea	am)
	48.6% (J. Allen & Z. Jones: 18/37), at BUF	12/09/18
OPP:	40.9% (Z. Wilson:9/22), at NE	11/20/22
Passe	er Rating under 50 (Team)	
JETS:	46.8 (J. Allen), vs. BUF	11/06/22
OPP:	42.6 (Z. Wilson), at DEN	09/26/21
	r 50 Rushing Yards Allowed (Team)	
	41 (16 att.) vs. CIN	10/31/21
	48 (17 att.), at BUF	01/09/22
	Takeaways (Team)	och chi
	5 (5 INTs) at DET	09/10/18
OPP:		11/14/21
	• Takeaways (Team)	40/00/00
	4 (4 INTs), at PIT 4 (2 INTs, 2 EPs), vs. CIN	10/02/22

09/25/22

OPP: 4 (2 INTs, 2 FRs), vs. CIN

# THE LAST TIME

### **DEFENSE** CONTINUED

#### Safety (Individual)

Safet	y (Individual)	
JETS:	T. Bridgewater hit in the endzone (S. Gardner), vs. MIA	10/09/22
OPP:	J. Houston -6yd Sack (S. Darnold), at IND	09/27/20
Six+ S	Sacks (Team)	
JETS:	6.0 vs. NE	11/20/22
OPP:	9.0, at BUF	01/09/22
Three	e+ Sacks (Individual)	
JETS:	Jamal Adams (3.0) at WAS	11/17/19
OPP:	Carlos Dunlap (3.0), at CIN	12/01/19
Two+	Sacks (Individual)	
JETS:	Quinnen Williams (2.0) at GB	10/16/22
OPP:	Trey Hendrickson (2.5) vs. CIN	09/25/22
	e+ Interceptions (Team)	
JETS:	4, at PIT	10/02/22
OPP:	3, vs. NE	10/30/22
	Interceptions (Individual)	
JETS:	Lamarcus Joyner (2) at PIT	10/02/22
OPP:	Devin McCourty (2), vs. NE	10/30/22
	eturned for a Touchdown (Individual	
JETS:	Brandin Echols (T. Tagovailoa) 20yds at MIA	12/19/21
OPP:	Tevaughn Campbell (Joe Flacco) 6yds, at LA	611/22/20
	+ Fumble Recoveries (Team)	10/10/01
JETS: OPP:	3 at ATL (London) <b>3 ys. CIN</b>	10/10/21 09/25/22
	Forced Fumbles (Individual)	07/23/22
JETS:	Ashtyn Davis (2) at IND	11/04/21
<b>OPP:</b>	Trey Hendrickson (2) vs. CIN	09/25/22
	Fumble Recoveries (Individual)	07/23/22
JETS:	Darrelle Revis (2) at IND	09/21/15
<b>OPP:</b>	B.J. Hill (2) vs. CIN	<b>09/25/22</b>
	le Rec. Returned for a TD (Individual	
JETS:	Jamal Adams (25 yds) vs. NYG	<b>1</b> 1/10/19
OPP:	Orlando Scandrick (44 yds), at PHI	10/06/19
	•	10/00/17
SPE	CIAL TEAMS	
Block	ed Punt (Individual)	
JETS:	Micheal Clemons (P. O'Donnoll) at GB	10/16/22

JETS:	Micheal Clemons (P. O'Donnoll) at GB	10/16/22		
OPP:	Cam Lewis (B. Mann), at BUF	01/09/22		
Block	Blocked Punt Returned for a TD (Individual)			
JETS:	Will Parks (20t yds; P. O'Donnoll) at GB	10/16/22		
OPP:	Walt Aikens (11t yds; L. Edwards), vs. MIA	12/17/16		
Block	Blocked Field Goal (Individual)			
JETS:	Q. Williams (47 yds; M. Crosby) at GB	10/16/22		
OPP:	S. Richardson (50 yds; S. Ficken), vs. CLV	12/27/20		
Block	ed FG Returned for a TD (Individual)			
JETS:	Ray Mickens (72t yds; C. Ford) vs. OAK	09/21/97		
OPP:	Mike Haynes (65t yds; P. Leahy), vs. NE	10/05/80		

Missed FG Returned for a Touchdown (Individual)JETS:Aaron Glenn (104t yds) at IND (Vanderjagt 63-yard FG attempt)11/15/98 (Vanderjagt 63-yard FG attempt)OPP:NeverBlocked Extra Point (Individual)JETS:Henry Anderson (R. Succop) at TEN (202/18)OPP:Adam Gotsis (E. Piñeiro), vs. JAX12/26/21Missed Extra Point (Individual)JETS:Greg Zuerlein vs. BLT (9/11/22)09/11/22OPP:Brandon McManus at DEN10/23/22Kickoff Return for a Touchdown (Individual)JETS:Braxton Berrios (102 yds) vs. JAX (10/23/22)JETS:Braxton Berrios (102 yds) vs. JAX (96 yds), at MIA11/06/16Kickoff Return of 40+ Yards JETS:Braxton Berrios (42 yds) vs. MIA (96 yds), at MIA10/09/22OPP:Jerome Ford (44 yds) vs. CLV (9718/22)09/18/22Punt Return for a Touchdown (Individual) JETS:Andre Roberts (78 yds) at DET (9/10/18)OPP:Marcus Jones (84 yds), vs. NE (11/20/22)11/20/22Punt Return of 20+ Yards (Individual) JETS:Braxton Berrios (28 yds) vs. NO (12/12/21)OPP:Marcus Jones (84 yds), vs. NE (11/20/22)11/06/22Game-Winning Field Goal (Last 2:00 of 4Q or OT)JETS:JETS:Greg Zuerlein (28 yds; 1:43 in 4Q) vs. BUF (11/09/20)11/09/20Five+ Field Goals Attempted JETS:Sam Ficken (5/5) vs. DEN (0/30/22)10/01/20OPP:Nick Folk (5/5), vs. NE (0/30/22)10/30/22Four+ Field Goals Made JETS:Greg Zuerlein (4/4) vs. CIN (09/25/	JETS: 0PP:	Aaron Glenn (104t yds) at IND (Vanderjagt 63-yard FG attempt)	
[Vanderjagt 63-yard FG attempt]OPP: NeverBlocked Extra Point (Individual)JETS: Henry Anderson (R. Succop) at TEN12/02/18OPP: Adam Gotsis (E. Piñeiro), vs. JAX12/26/21Missed Extra Point (Individual)JETS: Greg Zuerlein vs. BLT09/11/22OPP: Brandon McManus at DEN10/23/22Kickoff Return for a Touchdown (Individual)JETS: Braxton Berrios (102 yds) vs. JAX12/26/21OPP: Kenyan Drake (96 yds), at MIA11/06/16Kickoff Return of 40+ YardsJETS: Braxton Berrios (42 yds) vs. MIA10/09/22OPP: Jerome Ford (44 yds) vs. CLV09/18/22Punt Return for a Touchdown (Individual)JETS: Andre Roberts (78 yds) at DET09/10/18OPP: Marcus Jones (84 yds), vs. NE11/20/22Punt Return of 20+ Yards (Individual)JETS: Braxton Berrios (28 yds) vs. NO12/12/21OPP: Marcus Jones (84 yds), vs. NE11/20/22Game-Winning Field Goal (Last 2:00 of 4Q or OT)JETS: Greg Zuerlein (28 yds; 1:43 in 40) vs. BUF11/09/20Five+ Field Goals AttemptedJETS: Sam Ficken (5/5) vs. DEN10/01/20OPP: Nick Folk (51 yds; 0:00 in 4Q), vs. NE11/09/22Four+ Field Goals MadeJETS: Greg Zuerlein (4/4) vs. CIN09/25/22OPP: Nick Folk (5/5), vs. NE10/30/22Four+ Field Goals MadeJETS: Greg Zuerlein (4/4) vs. CIN09/25/22OPP: Nick Folk (5/5), vs. NE10/30/22	OPP:	(Vanderjagt 63-yard FG attempt)	11/15/98
OPP:NeverBlocked Extra Point (Individual)JETS:Henry Anderson (R. Succop) at TEN12/02/18OPP:Adam Gotsis [E. Piñeiro], vs. JAX12/26/21Missed Extra Point (Individual)JETS:Greg Zuerlein vs. BLTOPP:Brandon McManus at DEN10/23/22Kickoff Return for a Touchdown (Individual)JETS:Braxton Berrios (102 yds) vs. JAXJETS:Braxton Berrios (102 yds) vs. JAX12/26/21OPP:Kenyan Drake (96 yds), at MIAJETS:Braxton Berrios (42 yds) vs. MIA10/09/22OPP:Jerome Ford (44 yds) vs. CLVOP/18/22Punt Return for a Touchdown (Individual)JETS:Andre Roberts (78 yds) at DETOPP:Marcus Jones (84 yds), vs. NE11/20/22Punt Return of 20+ Yards (Individual)JETS:Braxton Berrios (28 yds) vs. NO12/12/21OPP:Marcus Jones (84 yds), vs. NE11/20/22Game-Winning Field Goal (Last 2:00 of 40 or OT)JETS:Greg Zuerlein (28 yds; 1:43 in 40) vs. BUF11/09/20Five+ Field Goals AttemptedJETS:Sam Ficken (5/5) vs. DENJETS:Sam Ficken (5/5) vs. NE10/30/22Four+ Field Goals MadeJETS:Greg Zuerlein (4/4) vs. CINOPP:Nick Folk (5/5), vs. NE10/30/22OPP:Nick Folk (5/5), vs. NE10/30/22OPP:Nick Folk (5/5), vs. NEDV30/22OPP:<	••••		
Blocked Extra Point (Individual)JETS: Henry Anderson (R. Succop) at TEN12/02/18OPP: Adam Gotsis (E. Piñeiro), vs. JAX12/26/21Missed Extra Point (Individual)JETS: Greg Zuerlein vs. BLT09/11/22OPP: Brandon McManus at DEN10/23/22Kickoff Return for a Touchdown (Individual)JETS: Braxton Berrios (102 yds) vs. JAX12/26/21OPP: Kenyan Drake (96 yds), at MIA11/06/16Kickoff Return of 40+ Yards12/26/21JETS: Braxton Berrios (42 yds) vs. MIA10/09/22OPP: Jerome Ford (44 yds) vs. CLV09/18/22Punt Return for a Touchdown (Individual)JETS: Andre Roberts (78 yds) at DET09/10/18OPP: Marcus Jones (84 yds), vs. NE11/20/22Punt Return of 20+ Yards (Individual)JETS: Braxton Berrios (28 yds) vs. NO12/12/21OPP: Marcus Jones (84 yds), vs. NE11/20/22Game-Winning Field Goal (Last 2:00 of 4Q or OT)JETS: Greg Zuerlein (28 yds; 1:43 in 4Q) vs. BUF11/09/20Five+ Field Goals AttemptedJETS: Sam Ficken (5/5) vs. DEN10/01/20OPP: Nick Folk (55), vs. NE10/30/22Four+ Field Goals MadeJETS: Greg Zuerlein (4/4) vs. CIN09/25/22OPP: Nick Folk (5/5), vs. NE10/30/22	••••	Novor	
JETS:       Henry Anderson (R. Succop) at TEN       12/02/18         OPP:       Adam Gotsis (E. Piñeiro), vs. JAX       12/26/21 <b>Missed Extra Point (Individual)</b> JETS:       Greg Zuerlein vs. BLT       09/11/22         OPP:       Brandon McManus at DEN       10/23/22 <b>Kickoff Return for a Touchdown (Individual)</b> JETS:       Braxton Berrios (102 yds) vs. JAX       12/26/21         OPP:       Kenyan Drake (96 yds), at MIA       11/06/16 <b>Kickoff Return of 40+ Yards</b> JETS:       Braxton Berrios (42 yds) vs. MIA       10/09/22         OPP:       Jerome Ford (44 yds) vs. CLV       09/18/22 <b>Punt Return for a Touchdown (Individual)</b> JETS:       Andre Roberts (78 yds) at DET       09/10/18         OPP:       Marcus Jones (84 yds), vs. NE       11/20/22       Punt Return of 20+ Yards (Individual)         JETS:       Braxton Berrios (28 yds) vs. NO       12/12/21         OPP:       Marcus Jones (84 yds), vs. NE       11/20/22         Game-Winning Field Goal (Last 2:00 of 40 or OT)       JETS:       Greg Zuerlein (28 yds; 1:43 in 4Q) vs. BUF       11/06/22         OPP:       Nick Folk (51 yds; 0:00 in 4Q), vs. NE       11/09/20       11/09/20         Five+ Field Goals Attempted       JETS:       Sam Ficken (5/5), vs. NE       10/30/22	Block		
OPP:Adam Gotsis (E. Piñeiro), vs. JAX12/26/21Missed Extra Point (Individual)JETS:Greg Zuerlein vs. BLT09/11/22OPP:Brandon McManus at DEN10/23/22Kickoff Return for a Touchdown (Individual)JETS:Braxton Berrios (102 yds) vs. JAX12/26/21OPP:Kenyan Drake (96 yds), at MIA11/06/16Kickoff Return of 40+ Yards10/09/22JETS:Braxton Berrios (42 yds) vs. MIA10/09/22OPP:Jerome Ford (44 yds) vs. CLV09/18/22Punt Return for a Touchdown (Individual)JETS:Andre Roberts (78 yds) at DET09/10/18OPP:Marcus Jones (84 yds), vs. NE11/20/22Punt Return of 20+ Yards (Individual)JETS:Braxton Berrios (28 yds) vs. NO12/12/21OPP:Marcus Jones (84 yds), vs. NE11/20/22Game-Winning Field Goal (Last 2:00 of 4Q or OT)JETS:Greg Zuerlein (28 yds; 1:43 in 4Q) vs. BUF11/09/20Five+ Field Goals AttemptedJETS:Sam Ficken (5/5) vs. DEN10/01/20OPP:Nick Folk (51 yds; 0:00 in 4Q), vs. NE10/30/22Four+ Field Goals MadeJETS:Greg Zuerlein (4/4) vs. CIN09/25/22OPP:Nick Folk (5/5), vs. NE10/30/22		• •	
Missed Extra Point (Individual)         JETS:       Greg Zuerlein vs. BLT       09/11/22         OPP:       Brandon McManus at DEN       10/23/22         Kickoff Return for a Touchdown (Individual)       JZS         JETS:       Braxton Berrios (102 yds) vs. JAX       12/26/21         OPP:       Kenyan Drake (96 yds), at MIA       11/06/16         Kickoff Return of 40+ Yards       JZS         JETS:       Braxton Berrios (42 yds) vs. MIA       10/09/22         OPP:       Jerome Ford (44 yds) vs. CLV       09/18/22         Punt Return for a Touchdown (Individual)       JETS:       Andre Roberts (78 yds) at DET       09/10/18         JETS:       Andre Roberts (78 yds) at DET       09/10/18       0PP:         Marcus Jones (84 yds), vs. NE       11/20/22         Punt Return of 20+ Yards (Individual)       JZ12/21         JETS:       Braxton Berrios (28 yds) vs. NE       11/20/22         Game-Winning Field Goal (Last 2:00 of 4Q or OT)       JETS:       Greg Zuerlein (28 yds; 1:43 in 4Q) vs. BUF       11/06/22         OPP:       Nick Folk (51 yds; 0:00 in 4Q), vs. NE       11/09/20       Five+ Field Goals Attempted       11/09/20         Four+ Field Goals Made       JETS:       Greg Zuerlein (4/4) vs. CIN       09/25/22         OPP:       Nick Fo			
JETS:       Greg Zuerlein vs. BLT       09/11/22         OPP:       Brandon McManus at DEN       10/23/22         Kickoff Return for a Touchdown (Individual)       JETS:       Braxton Berrios (102 yds) vs. JAX       12/26/21         OPP:       Kenyan Drake (96 yds), at MIA       11/06/16         Kickoff Return of 40+ Yards       11/06/16         JETS:       Braxton Berrios (42 yds) vs. MIA       10/09/22         OPP:       Jerome Ford (44 yds) vs. CLV       09/18/22         Punt Return for a Touchdown (Individual)       JETS:       Andre Roberts (78 yds) at DET       09/10/18         OPP:       Marcus Jones (84 yds), vs. NE       11/20/22         Punt Return of 20+ Yards (Individual)       JETS:       Braxton Berrios (28 yds) vs. NO       12/12/21         OPP:       Marcus Jones (84 yds), vs. NE       11/20/22       Punt Return of 20+ Yards (Individual)         JETS:       Braxton Berrios (28 yds) vs. NO       12/12/21         OPP:       Marcus Jones (84 yds), vs. NE       11/20/22         Game-Winning Field Goal (Last 2:00 of 4Q or OT)       JETS:         JETS:       Greg Zuerlein (28 yds; 1:43 in 4Q) vs. BUF       11/06/22         OPP:       Nick Folk (5/1 yds; 0:00 in 4Q), vs. NE       11/09/20         Five+ Field Goals Attempted       JETS:       Sam			12/26/21
OPP:         Brandon McManus at DEN         10/23/22           Kickoff Return for a Touchdown (Individual)         JETS:         Braxton Berrios (102 yds) vs. JAX         12/26/21           OPP:         Kenyan Drake (96 yds), at MIA         11/06/16           Kickoff Return of 40+ Yards         11/06/16           JETS:         Braxton Berrios (42 yds) vs. MIA         10/09/22           OPP:         Jerome Ford (44 yds) vs. CLV         09/18/22           Punt Return for a Touchdown (Individual)         JETS:         Andre Roberts (78 yds) at DET         09/10/18           JETS:         Andre Roberts (78 yds) vs. NE         11/20/22           Punt Return of 20+ Yards (Individual)         JETS:         Braxton Berrios (28 yds) vs. NE         12/12/21           PDP:         Marcus Jones (84 yds), vs. NE         11/20/22         Game-Winning Field Goal (Last 2:00 of 40 or OT)           JETS:         Greg Zuerlein (28 yds; 1:43 in 4Q) vs. BUF         11/09/20           OPP:         Nick Folk (51 yds; 0:00 in 4Q), vs. NE         11/09/20           Five+ Field Goals Attempted         JETS:         Sam Ficken (5/5) vs. DEN         10/01/20           OPP:         Nick Folk (5/5), vs. NE         10/30/22         Four+ Field Goals Made         JETS:           JETS:         Greg Zuerlein (4/4) vs. CIN         09/25/22	Misse		
Kickoff Return for a Touchdown (Individual)         JETS:       Braxton Berrios (102 yds) vs. JAX       12/26/21         OPP:       Kenyan Drake (96 yds), at MIA       11/06/16         Kickoff Return of 40+ Yards       11/06/22         JETS:       Braxton Berrios (42 yds) vs. MIA       10/09/22         OPP:       Jerome Ford (44 yds) vs. CLV       09/18/22         Punt Return for a Touchdown (Individual)       JETS:       Andre Roberts (78 yds) at DET       09/10/18         JETS:       Andre Roberts (78 yds) at DET       09/10/18       0PP:         Marcus Jones (84 yds), vs. NE       11/20/22       Punt Return of 20+ Yards (Individual)         JETS:       Braxton Berrios (28 yds) vs. NO       12/12/21         OPP:       Marcus Jones (84 yds), vs. NE       11/20/22         Game-Winning Field Goal (Last 2:00 of 40 or OT)       JETS:       Greg Zuerlein (28 yds; 1:43 in 4Q) vs. BUF       11/09/20         OPP:       Nick Folk (51 yds; 0:00 in 4Q), vs. NE       11/09/20       Five+ Field Goals Attempted         JETS:       Sam Ficken (5/5) vs. DEN       10/01/20       0PP:       Nick Folk (5/5), vs. NE       10/30/22         Four+       Field Goals Made       JETS:       Greg Zuerlein (4/4) vs. CIN       09/25/22       0PP:         OPP:       Nick Folk (5/5), vs. NE </td <td></td> <td>-</td> <td></td>		-	
JETS:       Braxton Berrios (102 yds) vs. JAX       12/26/21         OPP:       Kenyan Drake (96 yds), at MIA       11/06/16         Kickoff Return of 40+ Yards       JETS:       Braxton Berrios (42 yds) vs. MIA       10/09/22         OPP:       Jerome Ford (44 yds) vs. CLV       09/18/22         Punt Return for a Touchdown (Individual)       JETS:       Andre Roberts (78 yds) at DET       09/10/18         OPP:       Marcus Jones (84 yds), vs. NE       11/20/22         Punt Return of 20+ Yards (Individual)       JETS:       Braxton Berrios (28 yds) vs. NE       12/12/21         OPP:       Marcus Jones (84 yds), vs. NE       11/20/22         Game-Winning Field Goal (Last 2:00 of 4Q or OT)       JETS:       Greg Zuerlein (28 yds; 1:43 in 4Q) vs. BUF       11/09/20         OPP:       Nick Folk (51 yds; 0:00 in 4Q), vs. NE       11/09/20       11/09/20         Five+ Field Goals Attempted       JETS:       Sam Ficken (5/5), vs. NE       10/30/22         Four+ Field Goals Made       JETS:       Greg Zuerlein (4/4) vs. CIN       09/25/22         OPP:       Nick Folk (5/5), vs. NE       10/30/22	••••		
OPP:       Kenyan Drake (96 yds), at MIA       11/06/16         Kickoff Return of 40+ Yards       JETS:       Braxton Berrios (42 yds) vs. MIA       10/09/22         OPP:       Jerome Ford (44 yds) vs. CLV       09/18/22         Punt Return for a Touchdown (Individual)       JETS:       Andre Roberts (78 yds) at DET       09/10/18         OPP:       Marcus Jones (84 yds), vs. NE       11/20/22         Punt Return of 20+ Yards (Individual)       JETS:       Braxton Berrios (28 yds) vs. NE       12/12/21         OPP:       Marcus Jones (84 yds), vs. NE       11/20/22         Game-Winning Field Goal (Last 2:00 of 4Q or OT)       JETS:       Greg Zuerlein (28 yds; 1:43 in 4Q) vs. BUF       11/06/22         OPP:       Nick Folk (51 yds; 0:00 in 4Q), vs. NE       11/09/20       11/09/20         Five+ Field Goals Attempted       JETS:       Sam Ficken (5/5) vs. DEN       10/01/20         OPP:       Nick Folk (5/5), vs. NE       10/30/22       Four+ Field Goals Made         JETS:       Greg Zuerlein (4/4) vs. CIN       09/25/22         OPP:       Nick Folk (5/5), vs. NE       10/30/22	Kickof		al)
Kickoff Return of 40+ Yards       10/09/22         JETS:       Braxton Berrios (42 yds) vs. MIA       10/09/22         OPP:       Jerome Ford (44 yds) vs. CLV       09/18/22         Punt Return for a Touchdown (Individual)       JETS:       Andre Roberts (78 yds) at DET       09/10/18         OPP:       Marcus Jones (84 yds), vs. NE       11/20/22         Punt Return of 20+ Yards (Individual)       JETS:       Braxton Berrios (28 yds) vs. NE       12/12/21         OPP:       Marcus Jones (84 yds), vs. NE       11/20/22         Game-Winning Field Goal (Last 2:00 of 40 or OT)       JETS:       Greg Zuertein (28 yds; 1:43 in 4Q) vs. BUF       11/09/20         JETS:       Greg Zuertein (28 yds; 0:00 in 4Q), vs. NE       11/09/20       11/09/20         Field Goals Attempted       JETS:       Sam Ficken (5/5) vs. DEN       10/01/20         OPP:       Nick Folk (5/5), vs. NE       10/30/22       Four+ Field Goals Made         JETS:       Greg Zuertein (4/4) vs. CIN       09/25/22         OPP:       Nick Folk (5/5), vs. NE       10/30/22			
JETS:       Braxton Berrios (42 yds) vs. MIA       10/09/22         OPP:       Jerome Ford (44 yds) vs. CLV       09/18/22         Punt Return for a Touchdown (Individual)       JETS:       Andre Roberts (78 yds) at DET       09/10/18         OPP:       Marcus Jones (84 yds), vs. NE       11/20/22         Punt Return of 20+ Yards (Individual)       JETS:       Braxton Berrios (28 yds) vs. NE       11/20/22         Punt Return of 20+ Yards (Individual)       JETS:       Braxton Berrios (28 yds) vs. NE       11/20/22         Game-Winning Field Goal (Last 2:00 of 40 or OT)       JETS:       Greg Zuerlein (28 yds; 1:43 in 4Q) vs. BUF       11/06/22         OPP:       Nick Folk (51 yds; 0:00 in 4Q), vs. NE       11/09/20       11/09/20         Five+ Field Goals Attempted       JETS:       Sam Ficken (5/5), vs. NE       10/01/20         OPP:       Nick Folk (5/5), vs. NE       10/30/22       Four+ Field Goals Made         JETS:       Greg Zuerlein (4/4) vs. CIN       09/25/22         OPP:       Nick Folk (5/5), vs. NE       10/30/22	••••		11/06/16
OPP:         Jerome Ford (44 yds) vs. CLV         09/18/22           Punt Return for a Touchdown (Individual)         JETS:         Andre Roberts (78 yds) at DET         09/10/18           OPP:         Marcus Jones (84 yds), vs. NE         11/20/22           Punt Return of 20+ Yards (Individual)         JETS:         Braxton Berrios (28 yds), vs. NE         11/20/22           OPP:         Marcus Jones (84 yds), vs. NE         11/20/22           Game-Winning Field Goal (Last 2:00 of 4Q or OT)         JETS:         Greg Zuerlein (28 yds; 1:43 in 4Q) vs. BUF         11/06/22           OPP:         Nick Folk (51 yds; 0:00 in 4Q), vs. NE         11/09/20         11/09/20           Five+ Field Goals Attempted         JETS:         Sam Ficken (5/5) vs. DEN         10/01/20           OPP:         Nick Folk (5/5), vs. NE         10/30/22         Four+ Field Goals Made           JETS:         Greg Zuerlein (4/4) vs. CIN         09/25/22           OPP:         Nick Folk (5/5), vs. NE         10/30/22	Kickof		
Punt Return for a Touchdown (Individual)         JETS: Andre Roberts (78 yds) at DET       09/10/18         OPP: Marcus Jones (84 yds), vs. NE       11/20/22         Punt Return of 20+ Yards (Individual)       12/12/21         JETS: Braxton Berrios (28 yds) vs. NE       12/12/21         OPP: Marcus Jones (84 yds), vs. NE       11/20/22         Game-Winning Field Goal (Last 2:00 of 4Q or OT)       JETS: Greg Zuertein (28 yds; 1:43 in 4Q) vs. BUF       11/06/22         OPP: Nick Folk (51 yds; 0:00 in 4Q), vs. NE       11/09/20         Five+ Field Goals Attempted       11/09/20         JETS: Sam Ficken (5/5) vs. DEN       10/01/20         OPP: Nick Folk (5/5), vs. NE       10/30/22         Four+ Field Goals Made       JETS: Greg Zuertein (4/4) vs. CIN       09/25/22         OPP: Nick Folk (5/5), vs. NE       10/30/22			
JETS:       Andre Roberts (78 yds) at DET       09/10/18         OPP:       Marcus Jones (84 yds), vs. NE       11/20/22         Punt Return of 20+ Yards (Individual)       JETS:       Braxton Berrios (28 yds) vs. NO       12/12/21         OPP:       Marcus Jones (84 yds), vs. NE       11/20/22         Game-Winning Field Goal (Last 2:00 of 4Q or OT)       JETS:       Greg Zuerlein (28 yds; 1:43 in 4Q) vs. BUF       11/06/22         OPP:       Nick Folk (51 yds; 0:00 in 4Q), vs. NE       11/06/22       11/09/20         Five+ Field Goals Attempted       JETS:       Sam Ficken (5/5) vs. DEN       10/01/20         OPP:       Nick Folk (5/5), vs. NE       10/30/22       10/30/22         Four+ Field Goals Made       JETS:       Greg Zuerlein (4/4) vs. CIN       09/25/22         OPP:       Nick Folk (5/5), vs. NE       10/30/22	••••	•	09/18/22
OPP:         Marcus Jones (84 yds), vs. NE         11/20/22           Punt Return of 20+ Yards (Individual)         JETS:         Braxton Berrios (28 yds) vs. NO         12/12/21           OPP:         Marcus Jones (84 yds), vs. NE         11/20/22           Game-Winning Field Goal (Last 2:00 of 4Q or OT)         JETS:         Greg Zuerlein (28 yds; 1:43 in 4Q) vs. BUF         11/06/22           OPP:         Nick Folk (51 yds; 0:00 in 4Q), vs. NE         11/09/20         11/09/20           Five+ Field Goals Attempted         JETS:         Sam Ficken (5/5) vs. DEN         10/01/20           OPP:         Nick Folk (5/5), vs. NE         10/30/22         Four+ Field Goals Made           JETS:         Greg Zuerlein (4/4) vs. CIN         09/25/22           OPP:         Nick Folk (5/5), vs. NE         10/30/22			
Punt Return of 20+ Yards (Individual)         JETS:       Braxton Berrios (28 yds) vs. NO       12/12/21         OPP:       Marcus Jones (84 yds), vs. NE       11/20/22         Game-Winning Field Goal (Last 2:00 of 4Q or OT)       JETS:       Greg Zuerlein (28 yds; 1:43 in 4Q) vs. BUF       11/06/22         OPP:       Nick Folk (51 yds; 0:00 in 4Q), vs. NE       11/06/22         DPP:       Nick Folk (55) vs. DEN       11/09/20         Five+ Field Goals Attempted       JETS:       Sam Ficken (5/5) vs. DEN       10/01/20         OPP:       Nick Folk (5/5), vs. NE       10/30/22       Four+ Field Goals Made         JETS:       Greg Zuerlein (4/4) vs. CIN       09/25/22         OPP:       Nick Folk (5/5), vs. NE       10/30/22			
JETS:       Braxton Berrios (28 yds) vs. NO       12/12/21         OPP:       Marcus Jones (84 yds), vs. NE       11/20/22         Game-Winning Field Goal (Last 2:00 of 4Q or OT)       JETS:       Greg Zuerlein (28 yds; 1:43 in 4Q) vs. BUF       11/06/22         OPP:       Nick Folk (51 yds; 0:00 in 4Q), vs. NE       11/06/22         Five+ Field Goals Attempted       11/09/20         JETS:       Sam Ficken (5/5) vs. DEN       10/01/20         OPP:       Nick Folk (5/5), vs. NE       10/30/22         Four+ Field Goals Made       JETS:       Greg Zuerlein (4/4) vs. CIN         JETS:       Greg Zuerlein (4/4) vs. NE       10/30/22		•	11/20/22
OPP:         Marcus Jones (84 yds), vs. NE         11/20/22           Game-Winning Field Goal (Last 2:00 of 4Q or OT)         JETS:         Greg Zuerlein (28 yds; 1:43 in 4Q) vs. BUF         11/06/22           OPP:         Nick Folk (51 yds; 0:00 in 4Q), vs. NE         11/09/20         11/09/20           Five+ Field Goals Attempted         10/01/20         10/01/20           OPP:         Nick Folk (5/5), vs. DEN         10/01/20           OPP:         Nick Folk (5/5), vs. NE         10/30/22           Four+ Field Goals Made         99/25/22           JETS:         Greg Zuerlein (4/4) vs. CIN         09/25/22           OPP:         Nick Folk (5/5), vs. NE         10/30/22		· · · · · · · · · · · · ·	
Game-Winning Field Goal (Last 2:00 of 4Q or OT)           JETS:         Greg Zuerlein (28 yds; 1:43 in 4Q) vs. BUF         11/06/22           OPP:         Nick Folk (51 yds; 0:00 in 4Q), vs. NE         11/09/20           Five+ Field Goals Attempted         11/00/20           JETS:         Sam Ficken (5/5) vs. DEN         10/01/20           OPP:         Nick Folk (5/5), vs. NE         10/30/22           Four+ Field Goals Made         10/30/22           JETS:         Greg Zuerlein (4/4) vs. CIN         09/25/22           OPP:         Nick Folk (5/5), vs. NE         10/30/22			
JETS:         Greg Zuerlein (28 yds; 1:43 in 4Q) vs. BUF         11/06/22           OPP:         Nick Folk (51 yds; 0:00 in 4Q), vs. NE         11/09/20           Five+ Field Goals Attempted         10/01/20           JETS:         Sam Ficken (5/5) vs. DEN         10/01/20           OPP:         Nick Folk (5/5), vs. NE         10/30/22           Four+ Field Goals Made         10/25/22           JETS:         Greg Zuerlein (4/4) vs. CIN         09/25/22           OPP:         Nick Folk (5/5), vs. NE         10/30/22	••••		
OPP:         Nick Folk (51 yds; 0:00 in 4Q), vs. NE         11/09/20           Five+ Field Goals Attempted         10/01/20           JETS:         Sam Ficken (5/5) vs. DEN         10/01/20           OPP:         Nick Folk (5/5), vs. NE         10/30/22           Four+ Field Goals Made         10/25/22           JETS:         Greg Zuerlein (4/4) vs. CIN         09/25/22           OPP:         Nick Folk (5/5), vs. NE         10/30/22	Game		
Five+ Field Goals Attempted           JETS:         Sam Ficken (5/5) vs. DEN         10/01/20           OPP:         Nick Folk (5/5), vs. NE         10/30/22           Four+ Field Goals Made         JETS:         Greg Zuerlein (4/4) vs. CIN         09/25/22           OPP:         Nick Folk (5/5), vs. NE         10/30/22			
JETS:         Sam Ficken (5/5) vs. DEN         10/01/20           OPP:         Nick Folk (5/5), vs. NE         10/30/22           Four+ Field Goals Made         JETS:         Greg Zuerlein (4/4) vs. CIN         09/25/22           OPP:         Nick Folk (5/5), vs. NE         10/30/22	••••	-	11/09/20
OPP:         Nick Folk (5/5), vs. NE         10/30/22           Four+ Field Goals Made         10/30/22           JETS:         Greg Zuerlein (4/4) vs. CIN         09/25/22           OPP:         Nick Folk (5/5), vs. NE         10/30/22	Five+		
Four+ Field Goals Made           JETS:         Greg Zuerlein (4/4) vs. CIN         09/25/22           OPP:         Nick Folk (5/5), vs. NE         10/30/22			
JETS:         Greg Zuerlein (4/4) vs. CIN         09/25/22           OPP:         Nick Folk (5/5), vs. NE         10/30/22		-	10/30/22
OPP: Nick Folk (5/5), vs. NE 10/30/22	Four+		
Successful Onsides Kick	••••		10/30/22
			_
JETS: B. Mann (J. Hardee rec.) vs. CLV 09/18/22			
OPP: S. Hauschka (S. Thomas rec.), vs. BUF 11/02/17	••••		11/02/17
Failed Onsides Kick			_
	JETS:		10/30/22
JETS: B. Mann (J. Peppers rec.) vs. NE 10/30/22	OPP:	D. Hopkins (Illegal Touch Pen.), at WAS	11/17/19

**BOLD** Happened During the 2022 Season

# **ROSTER BREAKDOWN**



2022 NEW YORK JETS

# **BUILDING THE JETS**

DRAFT SELECTIONS

Denzel Mims

Ashtyn Davis

Braden Mann

Zach Wilson

Elijah Moore

Michael Carter

Jamien Sherwood

Michael Carter II

Brandin Echols

Sauce Gardner

Garrett Wilson

Jeremv Ruckert

Micheal Clemons

UNDRAFTED FREE AGENTS

Jermaine Johnson

Bryce Hall

Nathan Shepherd

Quinnen Williams

Player

Year

2018

2019

2020

2021

2022

Year

2019

### 23

**How Acquired** 

Unrestricted FA (BLT) Free Agent Unrestricted FA (DEN) Unrestricted FA (PHI) Unrestricted FA (TEN) Unrestricted FA (LAC) Unrestricted FA (NO) Free Agent Unrestricted FA (CIN) Unrestricted FA (NO) Free Agent Free Agent Unrestricted FA (MIN) Free Agent Free Agent Claimed (MIA - 2021) Unrestricted FA (SEA) Free Agent (2022) Unrestricted FA (LV) Unrestricted FA (SF) Unrestricted FA (CIN) Unrestricted FA (TB) Free Agent

# 15

#### **How Acquired**

Free Agent (2021) Free Agent (2021) rafted Free Agent (2022) Free Agent (2022) Free Agent (2022) Free Agent (2022) Drafted (R6c - 2021) Free Agent (2022) Free Agent (2022) Drafted (R6a - 2021) Free Agent (2022) Free Agent (2020) Free Agent (2022) Free Agent (2022) Free Agent (2022)

#### 2020 Bryce Huff 2021 Kenny Yeboah 2022 Tony Adams

Zonovan Knight

Plaver

Jeff Smith

### **TRADES & CLAIMS**

Year	Player	How Acquired	Irvin Charles	Undra
2017	Thomas Hennessy	Traded (IND)	Laurent Duvernay-Tardif	
2019	Braxton Berrios	Claimed (NE)	Chris Glaser	
	John Franklin-Myers	Claimed (LAR)	Craig James	
2020	Ty Johnson	Claimed (DET)	Jonathan Marshall	
2021	Joe Flacco	Traded (PHI)	Jared Mayden	
	Quincy Williams	Claimed (JAX)	Jimmy Moreland	
2022	Nate Herbig	Claimed (PHI)	Hamsah Nasrildeen	
	James Robinson	Traded (JAX)	Adam Pankey	
			Tanzel Smart	
			Diontae Spencer	

How	Acaui

Draft Round (Overall)

8	
w Acquired	
Traded (IND)	

**17 FREE AGENTS** 

Player

C.J. Mosley

Mike White

Vinny Curry

Corey Davis

Dan Feeney

Justin Hardee

Carl Lawson

Larmarcus Joyner

Sheldon Rankins

Kwon Alexander

Duane Brown

**Tvler** Conklin

Will Parks

DJ Reed

Marcell Harris

Cedric Ogbuehi

Mike Remmers

Solomon Thomas

Laken Tomlinson

Jordan Whitehead

C.J. Uzomah

Greg Zuerlein

**PRACTICE SQUAD** 

Connor McGovern

Year

2019

2020

2021

2022

Plaver

Bradlee Anae

Chris Streveler

Chazz Surratt

Tarik Black

D3 (72)

D1 (3)

D2 (59)

D3 (68)

D5 (158)

D6 (191)

D1 (2)

D2 (34)

D4 (107)

D5 (146)

D5 (154)

D6 (200)

D1 (4)

D1 (10)

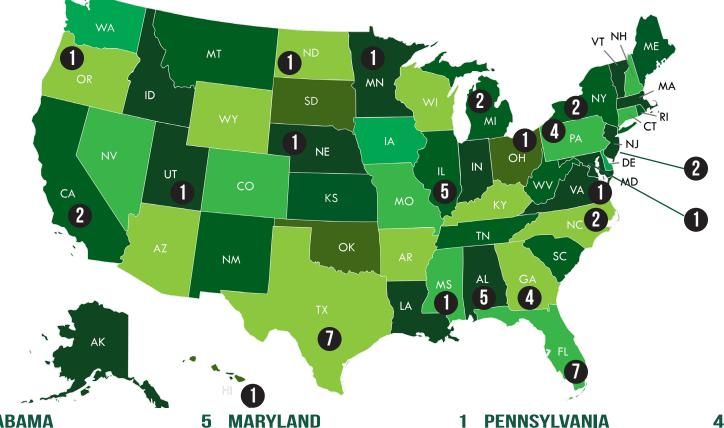
D1 (26)

D3 (101)

D4 (117)

5

## **HOMETOWN BREAKDOWN**



ALABAMA Kwon Alexander Bryce Huff

C.J. Mosley **Quincy Williams** Quinnen Williams

CALIFORNIA

Ashtyn Davis D.J. Reed

#### **FLORIDA**

Michael Carter Marcell Harris Lamarcus Joyner Elijah Moore Jamien Sherwood Jeff Smith Mike White

#### **GFORGIA**

Michael Carter II Carl Lawson Sheldon Rankins C.J. Uzomah

HAWAII

#### Nate Herbig

#### ILLINOIS

Tony Adams Corey Davis Dan Feeney James Robinson Laken Tomlinson

5 Oxford Mobile Mobile Birmingham Birmingham

2 Santa Cruz Bakersfield

7

#### Navarre Orlando Miami

Ft. Lauderdale Jensen Beach St. Petersburg **Pembroke** Pines

> 4 Douglasville Alpharetta Covington Suwanee

> > 1 Honolulu

5 Belleville Wheaton **Orland Park** Rockford Chicago

#### MARYLAND Ty Johnson

MICHIGAN Tyler Conklin

Sauce Gardner

**MINNESOTA** Jermaine Johnson MISSISSIPPI Brandin Echols

**NEBRASKA** Greg Zuerlein

NEW JERSEY Joe Flacco Vinny Curry

**NEW YORK Thomas Hennessy** Jeremy Ruckert

**NORTH CAROLINA Braxton Berrios** 

Zonovan Knight **NORTH DAKOTA** 

Connor McGovern

OHIO Justin Hardee

#### OREGON

**Mike Remmers** 

1 Cumberland 2

Chesterfield

Eden Prairie

Southaven

Lincoln

Detroit

1

1

1

Bryce Hall Will Parks Jordan Whitehead Kenny Yeboah

#### TEXAS

Micheal Clemons John Franklin-Myers Braden Mann Denzel Mims Cedric Ogbuehi Solomon Thomas Garrett Wilson

Nathan Shepherd

2 UTAH Audubon Zach Wilson Neptune

VIRGINIA 2 Duane Brown Bardonia INTERNATIONAL l indenhurst

> 2 Raleigh

#### Bailey 1 Fargo

1 Cleveland 1

Portland

#### Harrisburg Philadelphia Aliquippa Allentown 7

Garland Greenville Houston Daingerfield Allen Coppell Austin

> 1 Draper

> > 1

Richmond

Ajax, Canada

2022 NEW YORK JETS GAME INFORMATION

56

### **ROSTER TRANSACTIONS**

#### **JANUARY 2022**

DAY	POS.	PLAYER	TRANSACTION
10	WR	Tarik Black	Signed, RESERVE/FUTURE
	ΤE	Brandon Dillon	Signed, RESERVE/FUTURE
	OL	Grant Hermann	
	WR	D.J. Montgomery	Signed, RESERVE/FUTURE
	OL	Ross Pierschbacher	Signed, RESERVE/FUTURE
	DL	Hamilcar Rashed	
	OL	Dru Samia	Signed, RESERVE/FUTURE
	DL	Tanzel Smart	Signed, RESERVE/FUTURE
	OL	Isaiah Williams	Signed, RESERVE/FUTURE
12	WR	Rodney Adams	Signed, RESERVE/FUTURE
	ΤE	Lawrence Cager	Signed, RESERVE/FUTURE
19	DL	Bradlee Anae	Signed, RESERVE/FUTURE
26	S	Jovante Moffatt	Signed, RESERVE/FUTURE

#### FEBRUARY

DAY P 14 C

POS.	PLAYER TRANSACTION	MA
OL	Mekhi BectonACTIVATED from RESERVE/INJURED	DAY
WR	Braxton BerriosACTIVATED from RESERVE/INJURED	1
LB	Blake CashmanACTIVATED from RESERVE/COVID	
OL	Cameron Clark ACTIVATED from RESERVE/INJURED	5
WR	Corey DavisACTIVATED from RESERVE/INJURED	6
LB	Jarrad DavisACTIVATED from RESERVE/COVID	
OL	George FantACTIVATED from RESERVE/INJURED	
OL	Parker FergusonACTIVATED from RESERVE/INJURED	
ΤE	Ryan GriffinACTIVATED from RESERVE/COVID	
DL	Bryce Huff ACTIVATED from RESERVE/INJURED	
S	Lamarcus Joyner ACTIVATED from RESERVE/INJURED	
DL	Carl Lawson ACTIVATED from RESERVE/INJURED	
СВ	Zane LewisACTIVATED from RESERVE/COVID	
S	Marcus Maye ACTIVATED from RESERVE/INJURED	9
С	Connor McGovern ACTIVATED from RESERVE/INJURED	
WR	Elijah MooreACTIVATED from RESERVE/COVID	
LB	Jamien Sherwood ACTIVATED from RESERVE/INJURED	23
ΤE	Trevon Wesco ACTIVATED from RESERVE/INJURED	

#### MARCH

DAY POS.	PLAYER	TRANSACTION
11 S	Will Parks	
15 WR	Braxton Berrios	
S	Lamarcus Joyner	Re-Signed, UFA
16 LB	Blake Cashman	TRADED (HST)
DL	Nathan Shepherd	Re-signed, UFA
17 RB	Tevin Coleman	Re-signed, UFA
TE	C.J. Uzomah	Signed, UFA
S	Jordan Whitehead	Signed, UFA
S	D.J. Reed	
OL	Laken Tomlinson	Signed, UFA
18 LB	Jake Martin	Signed, UFA
TE	Tyler Conklin	Signed, UFA
22 OL	Conor McDermott	Re-signed, UFA
23 RB	Nick Bawden	Re-signed UFA
OL	Dan Feeney	Re-signed, UFA
23 QB	Joe Flacco	Re-Signed, UFA
28 K	Greg Zuerlein	Signed, FA
29 K	Matt Ammendola	
30 DL	Solomon Thomas	Signed, UFA

#### **APRIL**

#### DAY POS. PLAYER 5

5	OL	Greg Senat	Signed, FA
18	СВ	Javelin Guidry	Re-Signed, Exclusive Rights
	WR	Jeff Smith	Re-signed, Exclusive Rights
	S	Elijah Riley	Re-signed, Exclusive Rights
	DL	Tim Ward	Re-signed, Exclusive Rights
20	DL	Vinny Curry	Re-Signed, FA
26	RB	Bilal Powell	Signed, FA
27	RB	Bilal Powell	Reserve/Retired
28	LB	Marcell Harris	Signed, UFA
	СВ	Ahmad (Sauce) Gardner	Drafted, ROUND ONE (4)
	WR	Garrett Wilson	Drafted, ROUND ONE (10)
	DL	Jermaine Johnson	Drafted, ROUND ONE (26)
29	RB	Breece Hall	Drafted, ROUND TWO (36)
	ΤE	Jeremy Ruckert	Drafted, ROUND THREE (101)

#### AAY

#### AY POS. PLAYER TRANSACTION OL Max Mitchell ...... Drafted, ROUND FOUR (111) DL Michael Clemons ..... Drafted, ROUND FOUR (117) OL Nate Herbig ..... Claimed (PHI) Greg Van Roten ...... Released OL 0L Isaiah Williams ......Waived RB Austin Walter ......Waived S Zane Lewis......Waived WR Keshunn Abram.....Signed, Undrafted Free Agent S Tony Adams.....Signed, Undrafted Free Agent WR Irvin Charles .....Signed, Undrafted Free Agent Zonovan Knight.....Signed, Undrafted Free Agent RB LB DQ Thomas ......Signed, Undrafted Free Agent D.J. Montgomery ......Waived WR Derrick Kelly.....Signed, FA 0L ΤE Brandon Dillon......Waived WR D.J. Montgomery .....Signed, FA WR Rodney Adams ......Waived

#### JULY

DAY	POS.	PLAYER	TRANSACTION
19	ΤE	Jeremy Ruckert	Placed, Active/NFI
21	OL	Greg Senat	Placed, Reserve/NFI
	DL	Carl Lawson	Placed, ACTIVE/PUP
	OL	Dru Samia	Placed, Reserve/PUP
	OL	Mekhi Becton	Placed, ACTIVE/PUP
	OL	George Fant	Placed, ACTIVE/PUP
	ΤE	C.J. Uzomah	Placed, ACTIVE/PUP
	СВ	Craig James	Signed, FA
26	WR	Rashard Davis	
	QB	Chris Streveler	÷
	OL	Isaiah Williams	0
	СВ	Craig James	
	WR	DJ Montgomery	
	OL	Dru Samia	
	ТΒ	Tevin Coleman	
	OL	Mekhi Becton	
	DL	Carl Lawson	
	ΤE	C.J. Uzomah	
27	OL	George Fant	Activated from ACTIVE/PUP
	DB	Jovante Moffatt	
	DB	Luq Barcoo	
29	LB	Javin White	Waived

TRANSACTION

#### 2022 NEW YORK JETS GAME INFORMATION

#### **JULY 2022 CONTINUED**

DAY	POS.	PLAYER	TRANSACTION
29	LB	Kwon Alexander	Signed, FA

#### AUGUST

DAY PO	S. PLAYER	TRANSACTION
1 RB	3 Tevin Coleman	Activated from Active/NFI
3 TE	Jeremy Ruckert	Activated from Active/NFI
9 OL		Waived
DL		Waived
OL	Caleb Benenoch	Signed, FA
OL		Signed, FA
15 WF		Waived
Т		Signed, FA
16 T		Placed, Reserve/Injured
DE	Tim Ward	Waived
DB	Lug Barcoo	Waived
OL	•	Waived
WF		Waived
23 OL		Waived
OL		Waived
LB		Waived
K		Waived
S		Waived
30 DL		
50 DL		
WF		Waived
WF		
RB		Waived Waived
CB		
		Waived
0L	j	Waived
0L		Waived
CB		Waived
LB		Waived
OL		Waived
WF		Waived
DL		Waived
OL		Waived
LB		Waived
S		Waived
RB		Waived
LB		Waived
OL		Waived
S	Jason Pinnock	Waived
DL	. Tanzel Smart	Waived
QB		Waived
LB		Waived
TE		Waived
CB	Rachad Wildgoose	Waived
TE	Kenny Yeboah	Waived
DL	. Jabari Zuniga	Waived
31 DL	Bradlee Anae	Signed, Practice Squad
WF	۲arik Black	Signed, Practice Squad
WF	R Irvin Charles	Signed, Practice Squad
OL		Signed, Practice Squad
OL		Signed, Practice Squad
DL		Signed, Practice Squad
LB		Signed, Practice Squad
LB		Signed, Practice Squad
QB		Signed, Practice Squad
TE		
	,	

# **ROSTER TRANSACTIONS**

31	DB	Will Parks	Signed, Practice Squad
	DL	Tanzel Smart	Signed, Practice Squad
	WR	Calvin Jackson	Signed, Practice Squad

#### **SEPTEMBER**

#### DAY POS. PLAYER

DAY	POS.	PLAYER	TRANSACTION
1	СВ	Craig James	Signed, Practice Squad
	LB	Chazz Surratt	Signed, Practice Squad
	DL	Vinny Curry	Placed, Reserve/Injured
	LB	Marcell Harris	Signed, FA
5	RB	Zonovan Knight	Waived
	OL	Conor McDermott	Signed, FA
6	WR	Calvin Jackson	Waived from Practice Squad
	WR	Diontae Spencer	Signed, Practice Squad
	LB	DQ Thomas	Waived from Practice Squad
	RB	Zonovan Knight	Signed, Practice Squad
	OL	Eric Smith	Signed, Practice Squad
10	Т	Duane Brown	Placed, Reserve/Injured
14	S	Will Parks	Signed from Practice Squad
	WR	Diontae Spencer	Waived from Practice Squad
	СВ	Jimmy Moreland	Signed, Practice Squad
	P/K	Ty Long	Signed, Practice Squad
20	P/K	Ty Long	Waived from Practice Squad
	WR	Diontae Spencer	Signed, Practice Squad
21	OL	Chris Glaser	Waived from Practice Squad
	OL	Adam Pankey	Signed, Practice Squad
27	Т	George Fant	Placed, Reserve/Injured
	OL	Cedric Ogbuehi	Signed, FA
	WR	Diontae Spencer	Waived from Practice Squad
	OL	Mike Remmers	Signed, Practice Squad

#### **OCTOBER**

DAY	POS.	PLAYER	TRANSACTION
10	OL	Max Mitchell	Placed, Reserve/Injured
	OL	Duane Brown	Activated from Reserve/Injured
11	OL	Grant Hermanns	Waived from Practice Squad
	WR	Diontae Spencer	Signed, Practice Squad
15	ΤE	Lawrence Cager	Waived
	DL	Vinny Curry	Activated from Reserve/Injured
17	OL		Waived
	OL	Mike Remmers	Signed from Practice Squad
18	OL	Conor McDermott	Signed, Practice Squad
	OL	Eric Smith	Waived from Practice Squad
19	OL	Chris Glaser	Signed, Practice Squad
25	RB	Breece Hall	Placed, Resere/Injured
	OL	Alijah Vera-Tucker	Placed, Reserve/Injured
	RB	Zonovan Knight	Signed from Practice Squad
	OL	Myron Cunningham	Signed, Practice Squad
	RB	James Robinson	Acquired via Trade (JAX)

#### **NOVEMBER**

#### DAY POS. PLAYER

DAY	POS.	PLAYER	TRANSACTION
1	DL	Jacob Martin	Traded (DEN)
5	ΤE	Kenny Yeboah	Signed from Practice Squad
	S	Jared Mayden	Signed, Practice Squad
18	OL	Myron Cunningham	Waived from Practice Squad
	OL	Laurent Duvernay-Tardif	Signed, Practice Squad

### **DEPTH CHART**

#### DEPTH CHART WAS COMPILED BY THE NEW YORK JETS COMMUNICATIONS DEPARTMENT

### OFFENSE

84	Corey Davis
83	Tyler Conklin
71	Duane Brown
78	Laken Tomlinson
60	Connor McGovern
65	Nate Herbig
70	Cedric Ogbuehi
87	C.J. Uzomah
17	<u>Garrett Wilson</u>
8	Elijah Moore
2	Zach Wilson
32	Michael Carter
	83 71 78 60 65 70 87 17 8 2

### DEFENSE

EDGE 91 John Franklin-Myers DL Sheldon Rankins 98 DI 95 Quinnen Williams EDGE 58 Carl Lawson LB 56 **Quincy Williams** C.J. Mosley LB 57 LB 9 Kwon Alexander NB Michael Carter II 30 4 CB D.J. Reed CB 1 Sauce Gardner S 29 Lamarcus Joyner S 3 Jordan Whitehead

### **SPECIAL TEAMS**

- K 6 Greg Zuerlein
- P 7 Braden Mann
- H 7 Braden Mann
- PR 10 Braxton Berrios
- KR 10 Braxton Berrios
- LS 42 Thomas Hennessy

11 Denzel	Mims
-----------	------

- 89 Jeremy Ruckert
- 70 Cedric Ogbuehi
- 67 Dan Feeney
- 67 Dan Feeney
- 67 Dan Feeney
- 68 Mike Remmers
- 88 Kenny Yeboah
- 10 Braxton Berrios
- 16 Jeff Smith
- 5 Mike White

47

97

94

52

36

44

26

37

39

21

23 James Robinson

Bryce Huff

Nathan Shepherd

Solomon Thomas

Jermaine Johnson

Jamien Sherwood

Brandin Echols

Marcell Harris

36 Marcell Harris

Bryce Hall

Will Parks

Ashtyn Davis

- 19 Joe Flacco
- 25 Ty Johnson
- 27 Zonovan Knight
- 72 Micheal Clemons
- 99 Vinny Curry
- 34 Justin Hardee
- 22 Tony Adams

- 8 Elijah Moore
- 25 Ty Johnson

**KEY:** Rookie; *Italics = Injured* 

### 

## ALPHA ROSTER

NO.	NAME	POS	HT	WT	AGE	EXP	COLLEGE	HOMETOWN	HOW ACQ.
22	Adams, Tony	S	5-11	203	23	R	Illinois	Belleville, IL	UdFA-22
9	Alexander, Kwon	LB	6-1	227	28	8	LSU	Oxford, AL	FA-22
10	Berrios, Braxton	WR	5-9	190	27	5	Miami (FL)	Raleigh, NC	W-19 (NE)
71	Brown, Duane	Т	6-4	315	37	15	Virginia Tech	Richmond, VA	FA-22
32	Carter, Michael	RB	5-8	201	23	2	North Carolina	Navarre, FL	D4-21
30	Carter II, Michael	CB	5-10	184	23	2	Duke	Douglasville, GA	D5b-21
72	,	DL	6-5	263	25	R	Texas A&M	Garland, TX	D3D-21 D4b-22
83	Clemons, Micheal	TE		263	23	5			
	Conklin, Tyler		6-3				Central Michigan	Chesterfield, MI	UFA-22 (MIN)
99	Curry, Vinny	DL	6-3	279	34	11	Marshall	Neptune, NJ	UFA-21 (PHI)
21	Davis, Ashtyn	S	6-1	202	26	3	California	Santa Cruz, CA	D3a-20
84	Davis, Corey	WR	6-3	209	27	6	Western Michigan	Wheaton, IL	UFA-21 (TEN)
26	Echols, Brandin	CB	5-10	179	25	2	Kentucky	Southaven, MS	D6b-21
67	Feeney, Dan	OL	6-4	310	28	6	Indiana	Orland Park, IL	UFA-21 (LAC)
19	Flacco, Joe	QB	6-6	245	37	15	Delaware	Audubon, NJ	T-21 (PHI)
91	Franklin-Myers, John	DL	6-4	288	26	5	Stephen F. Austin	Greenville, TX	W-19 (LAR)
1	Gardner, Sauce	CB	6-3	190	22	R	Cincinnati	Detroit, MI	D1a-22
37	Hall, Bryce	CB	6-1	202	25	3	Virginia	Harrisburg, PA	D5-20
34	Hardee, Justin	СВ	6-1	200	28	6	Illinois	Cleveland, OH	UFA-21 (NO)
36	Harris, Marcell	LB	6-0	215	28	5	Florida	Orlando, FL	FA-22
42	Hennessy, Thomas	LS	6-2	246	28	6	Duke	Bardonia, NY	T-17 (IND)
65	Herbig, Nate	0L	6-4	334	24	4	Stanford	Honolulu, HI	W-22 (PHI)
47	Huff, Bryce	DL	6-3	255	24	3	Memphis	Mobile, AL	UdFA-20
52	Johnson, Jermaine	EDGE	6-5	255	24	R	Florida State		D1c-22
								Eden Prairie, MN	
25	Johnson, Ty	RB	5-10	210	25	4	Maryland	Cumberland, MD	W-20 (DET)
29	Joyner, Lamarcus	S	5-8	185	31	9	Florida State	Miami, FL	FA-21
27	Knight, Zonovan	RB	5-11	209	21	R	North Carolina St.	Bailey, NC	UdFA-22
58	Lawson, Carl	DL	6-2	265	27	6	Auburn	Alpharetta, GA	UFA-21 (CIN)
7	Mann, Braden	Р	5-11	198	24	3	Texas A&M	Houston, TX	D6-20
60	McGovern, Connor	С	6-4	306	29	7	Missouri	Fargo, ND	UFA-20 (DEN)
11	Mims, Denzel	WR	6-3	207	25	3	Baylor	Daingerfield, TX	D2-20
8	Moore, Elijah	WR	5-10	178	22	2	Mississippi	Ft. Lauderdale, FL	D2-21
57	Mosley, C.J.	LB	6-2	231	30	8	Alabama	Mobile, AL	UFA-19 (BLT)
70	Ogbuehi, Cedric	OL	6-5	308	30	8	Texas A&M	Allen, TX	FA-22
39	Parks, Will	S	6-0	200	28	7	Arizona	Philadelphia, PA	W-21 (MIA)
98	Rankins, Sheldon	DL	6-2	305	28	7	Louisville	Covington, GA	UFA-21 (NO)
4	Reed, D.J.	CB	5-9	193	26	5	Kansas State	Bakersfield, CA	UFA-22 (SEA)
4 68		OL	6-5	308	33	10	Oregon State	Portland, OR	FA-22
	Remmers, Mike						5	,	
23	Robinson, James	RB	5-9	219	24	3	Illinois State	Rockford, IL	T-22 (JAX)
89	Ruckert, Jeremy	TE	6-5	250	22	R	Ohio State	Lindenhurst, NY	D3-22
97	Shepherd, Nathan	DL	6-4	315	29	5	Fort Hays State	Ajax, Canada	D3-18
44	Sherwood, Jamien	LB	6-2	216	22	2	Auburn	Jensen Beach, FL	D5a-21
16	Smith, Jeff	WR	6-1	195	25	3	Boston College	St. Petersburg, FL	UdFA-19
94	Thomas, Solomon	DL	6-3	295	27	6	Stanford	Coppell, TX	UFA-22 (LV)
78	Tomlinson, Laken	G	6-3	315	30	8	Duke	Chicago, IL	UFA-22 (SF)
87	Uzomah, C.J.	TE	6-6	260	29	8	Auburn	Suwanee, GA	UFA-22 (CIN)
5	White, Mike	QB	6-5	218	27	4	Western Kentucky	Pembroke Pines, FL	FA-19
3	Whitehead, Jordan	S	5-10	198	25	5	Pittsburgh	Aliquippa, PA	UFA-22 (TB)
56	Williams, Quincy	LB	5-11	230	26	4	Murray State	Birmingham, AL	W-21 (JAX)
95	Williams, Quinnen	DL	6-3	303	24	4	Alabama	Birmingham, AL	D1-19
17	Wilson, Garrett	WR	6-0	183	24	4 R	Ohio State	Austin, TX	D1b-22
	Wilson, Zach								
2		QB	6-2	214	23	2	BYU	Draper, UT	D1a-21
88	Yeboah, Kenny	TE	6-4	250	24	2	Mississippi	Allentown, PA	UdFa-21
6	Zuerlein, Greg	K	6-0	195	34	11	Missouri Western	Lincoln, NE	FA-22
					ROS	STER - 53			
PRA	CTICE SQUAD								
50	Anae, Bradlee	DL	6-3	260	24	3	Utah	Laie, HI	FA-21
14	Black, Tarik	WR	6-3	213	24	1	Texas	Hamden, CT	FA-21
82	Charles, Irvin	WR	6-4	219	25	R	Indiana (PA)	Sicklerville, NJ	UdFA-22
66	Duvernay-Tardif, Laurent	OL	6-5	321	31	8	McGill	Montreal, Canada	FA-22
64	Glaser, Chris	OL	6-4	306	23	R	Virginia	Solon, OH	FA-22
31	James, Craig	S	5-10	195	26	4	Southern Illinois	Springfield, IL	FA-22 FA-22
96	Marshall, Jonathan	DL	6-3	310	28	2	Arkansas	Shepherd, TX	D6c-21
70 41	Mayden, Jared	S	6-0	205	23	2	Alabama	Sachse, TX	FA-22
41		LB	6-0 6-3	205	24	2	Florida State		D6a-21
	Nasirildeen, Hamsah Pankov, Adam					2 4		Concord, NC Hamilton, OH	FA-22
62 70	Pankey, Adam	OL DL	6-5	307	28		West Virginia	Hamilton, OH	
79 95	Smart, Tanzel		6-1 5 9	295	28	4	Tulane MaNagaa Stata	Baton Rouge, LA	FA-20
85 15	Spencer, Diontae	WR	5-8	170	30	4	McNeese State	New Iberia, LA	FA-22
15 55	Streveler, Chris	QB	6-1	216	27 25	3	South Dakota	Crystal Lake, IL	FA-22
55	Surratt, Chazz	LB	6-2	233	25	2	North Carolina	Denver, NC	FA-22

### **NUMERICAL ROSTER**

	UWILNIUAL	nusi							
	NAME	POS	HT	WT	AGE	EXP	COLLEGE	HOMETOWN	HOW ACQ.
1	Sauce Gardner	СВ	6-3	190	22	R	Cincinnati	Detroit, MI	D1a-22
2	Zach Wilson	QB	6-2	214	23	2	BYU	Draper, UT	D1a-21
3	Jordan Whitehead	S	5-10	198	25	5	Pittsburgh	Aliquippa, PA	UFA-22 (TB)
4	D.J. Reed	CB	5-9	193	26	5	Kansas State	Bakersfield, CA	UFA-22 (SEA)
5	Mike White	QB	6-5	218	27	4	Western Kentucky	Pembroke Pines, FL	FA-19
6	Greg Zuerlein	K	6-0	195	34	11	Missouri Western	Lincoln, NE	FA-22
7	Braden Mann	P	5-11	198	24	3	Texas A&M	Houston, TX	D6-20
8	Elijah Moore	WR	5-10	178	22	2	Mississippi	Ft. Lauderdale, FL	D2-21
9	Kwon Alexander	LB	6-1	227	28	8	LSU	Oxford, AL	FA-22
10	Braxton Berrios	WR	5-9	190	27	5	Miami (FL)	Raleigh, NC	W-19 (NE)
11	Denzel Mims	WR	6-3	207	25	3	Baylor Bastan Callana	Daingerfield, TX	D2-20
16	Jeff Smith	WR	6-1	195	25	3	Boston College	St. Petersburg, FL	UdFA-19
17 19	Garrett Wilson	WR QB	6-0	183 245	22 37	R 15	Ohio State	Austin, TX	D1b-22 T-21 (PHI)
21	Joe Flacco	S	6-6 6-1	245	26		Delaware California	Audubon, NJ	
22	Ashtyn Davis Tony Adams	S	5-11	202	28	3 R	Illinois	Santa Cruz, CA Belleville, IL	D3a-20 UdFA-22
22	James Robinson	RB	5-9	203	23	3	Illinois State	,	T-22 (JAX)
23 25	Ty Johnson	RB	5-9 5-10	219	24	3	Maryland	Rockford, IL	W-20 (DET)
26	Brandin Echols	СВ	5-10	179	25	2	2	Cumberland, MD Southaven, MS	D6b-21
20 27		RB	5-10	209	25	R	Kentucky North Carolina St.		UdFA-22
29	Zonovan Knight Lamarcus Joyner	S	5-8	185	31	я 9	Florida State	Bailey, NC Miami, FL	FA-21
27 30	Michael Carter II	CB	5-10	184	23	2	Duke		D5b-21
30	Michael Carter	RB	5-8	201	23	2	North Carolina	Douglasville, GA	D3D-21 D4-21
32 34	Justin Hardee	СВ	6-1	201	23	6	Illinois	Navarre, FL	UFA-21 (NO)
34 36	Marcell Harris	LB	6-0	200	28	о 5	Florida	Cleveland, OH Orlando, FL	FA-22
38 37	Bryce Hall	CB	6-1	215	20	3	Virginia		D5-20
37	Will Parks	S	6-0	202	23	3 7	Arizona	Harrisburg, PA Philadelphia, PA	W-21 (MIA)
37 42	Thomas Hennessy	LS	6-2	200	28	6	Duke	Bardonia, NY	T-17 (IND)
42 44	Jamien Sherwood	LS LB	6-2	246	20	° 2	Auburn	Jensen Beach, FL	D5a-21
44 47	Bryce Huff	DL	6-2 6-3	255	24	2	Memphis	Mobile, AL	UdFA-20
47 52	Jermaine Johnson	EDGE	6-5	255	24	R	Florida State	Eden Prairie, MN	D1c-22
52 56	Quincy Williams	LB	5-11	234	26	4	Murray State	Birmingham, AL	W-21 (JAX)
57	C.J. Mosley	LB	6-2	230	30	8	Alabama	Mobile, AL	UFA-19 (BLT)
58	Carl Lawson	DL	6-2	265	27	6	Auburn	Alpharetta, GA	UFA-21 (CIN)
60	Connor McGovern	C	6-4	306	29	7	Missouri	Fargo, ND	UFA-20 (DEN)
65	Nate Herbig	OL	6-4	334	24	4	Stanford	Honolulu, HI	W-22 (PHI)
67	Dan Feeney	OL	6-4	310	28	6	Indiana	Orland Park, IL	UFA-21 (LAC)
68	Mike Remmers	OL	6-5	308	33	10	Oregon State	Portland, OR	FA-22
70	Cedric Ogbuehi	OL	6-5	308	30	8	Texas A&M	Allen, TX	FA-22
71	Duane Brown	T	6-4	315	37	15	Virginia Tech	Richmond, VA	FA-22
72	Micheal Clemons	DL	6-5	263	25	R	Texas A&M	Garland, TX	D4b-22
78	Laken Tomlinson	G	6-3	315	30	8	Duke	Chicago, IL	UFA-22 (SF)
83	Tyler Conklin	TE	6-3	248	27	5	Central Michigan	Chesterfield. MI	UFA-22 (MIN)
84	Corey Davis	WR	6-3	209	27	6	Western Michigan	Wheaton, IL	UFA-21 (TEN)
87	C.J. Uzomah	TE	6-6	260	29	8	Auburn	Suwanee, GA	UFA-22 (CIN)
88	Kenny Yeboah	TE	6-4	250	24	2	Mississippi	Allentown, PA	UdFa-21
89	Jeremy Ruckert	TE	6-5	250	22	R	Ohio State	Lindenhurst, NY	D3-22
91	John Franklin-Myers	DL	6-4	288	26	5	Stephen F. Austin	Greenville, TX	W-19 (LAR)
94	Solomon Thomas	DL	6-3	295	27	6	Stanford	Coppell, TX	UFA-22 (LV)
95	Quinnen Williams	DL	6-3	303	24	4	Alabama	Birmingham, AL	D1-19
97	Nathan Shepherd	DL	6-4	315	29	5	Fort Hays State	Ajax, Canada	D3-18
98	Sheldon Rankins	DL	6-2	305	28	7	Louisville	Covington, GA	UFA-21 (NO)
99	Vinny Curry	DL	6-3	279	34	11	Marshall	Neptune, NJ	UFA-21 (PHI)
					ROS	STER - 53			
	CTICE SQUAD Tarik Black	WR	6-3	213	24	1	Texas	Hamden, CT	FA-21
14 15	Chris Streveler	QB	6-3 6-1	213	24 27	3	South Dakota	Crystal Lake, IL	FA-21 FA-22
31	Craig James	S	5-10	195	26	4	Southern Illinois	Springfield, IL	FA-22
33	Jimmy Moreland	CB	5-11	182	27	4	James Madison	Belle Glade, FL	FA-22
41	Jared Mayden	S	6-0	205	24	4	Alabama	Sachse, TX	FA-22
45	Hamsah Nasirildeen	LB	6-3	215	23	2	Florida State	Concord, NC	D6a-21
50	Bradlee Anae	DL	6-3	260	24	3	Utah	Laie, HI	FA-21
55	Chazz Surratt	LB	6-2	233	25	2	North Carolina	Denver, NC	FA-22
62	Adam Pankey	OL	6-5	307	28	4	West Virginia	Hamilton, OH	FA-22
64	Chris Glaser	OL	6-4	306	23	R	Virginia	Solon, OH	FA-22
66	Laurent Duvernay-Tardif	OL	6-5	321	31	8	McGill	Montreal, Canada	FA-22
79	Tanzel Smart	DL	6-1	295	28	4	Tulane	Baton Rouge, LA	FA-20
82	Irvin Charles	WR	6-4	219	25	R	Indiana (PA)	Sicklerville, NJ	UdFA-22
85	Diontae Spencer	WR	5-8	170	30	4	McNeese State	New Iberia, LS	FA-22
96	Jonathan Marshall	DL	6-3	310	25	2	Arkansas	Shepherd, TX	D6c-21

#### **NEW YORK JETS** GAME INFORMATION