

2022-2023

MEDIA GUIDE





N	DV	•				
S	M	T	W	T	F	S
		ORL 6:30PM	2	DEN 7PM	4	MIL 7PM
6	DET 6:30PM	8	MIL 7PM	10	TOR 7PM	12
NYK 11AM	BOS 6:30PM	15	WAS 6PM	17	MEM 7PM	19
20	NYK 7PM	22	DEN 7PM	24	CHI 7PM	HOU 7PM
27	NOP 7PM	29	SAS 7PM			

JA	۱N					
S	М	T	W	T	F	S
1	2	BOS 7PM	ORL 6PM	5	WAS 7PM	7
DAL	9	MIA 6:30PM	11	PHI 6PM	CHI 7PM	14
BKN 5PM	16	17	IND 7PM	19	SAC	21
DEN 7PM	23	24	ATL 7PM	26	CLE 7PM	28
29	GSW 7PM	31				

M	AF	2				
S	M	T	W	T	F	S
			LAL 7PM	2	UTA 7PM	4
UTA 6PM	6	GSW 7PM	PHX 8PM	9	10	NOP 7:30PM
SAS	13	BKN 7PM	15	TOR 6:30PM	17	18
PHX 2:30PM	20	LAC 9:30PM	22	LAC 9:30PM	LAL 9:30PM	25
POR 6PM	27	CHA 7PM	DET 7PM	30	IND 6PM	



Bally SPORTS+







2022-23 Oklahoma City Thunder Media Guide

The 2022-23 Oklahoma City Thunder media guide was written and edited by Matt Tumbleson, John Read, Laila Wani, Heather Ward, Cole Terlip, Gayle Maxwell, Landis Tindell and Bri Sumlin. Special statistical assistance was provided by Elias Sports Bureau. All photos were provided by NBA Enfertainment unless otherwise noted. This publication was printed at Southwestern Stationery and Bank Supply, Inc., Oklahoma City, OK. Special thanks to Daren Shepherd for his work on the production, design and layout of the media guide.

DEN 8PM

10

30 31

11

DEC

DET 6PM 12

6

13

20

26

27

11 12 13 14 15

PRESEASON HOME

PRESEASON AWAY

ALL TIMES CENTRAL TIME

paycom center

FEB

28

22

T

TNT EXCLUSIVE

DAL ADL 7PM SAS 7PM

15

2

3

15

22

The information contained in this publication was compiled by the Oklahoma City Thunder and is provided as a courtesy to fans and the press and may be used only for personal or editorial purposes. Any commercial use of this information is prohibited without the prior written consent of the Oklahoma City Thunder. All BAA and team insignias depicted in this publication are the property of NBA Properties, lnc. and the respective teams of the NBA and may not be reproduced for commercial purposes without the prior written consent of NBA Properties, lnc. (c) Copyright 2022 Oklahoma City Thunder.

TABLE OF CONTENTS



GENERAL INFORMATION General Information
THUNDER OWNERSHIP GROUP
Clayton I. Bennett
Board of Directors7
PLAYERS
Photo Roster 10 Roster 11
Darius Bazley
Trey Burke
Marquese Chriss
Ousmane Dieng
Luguentz Dort
Shai Gilgeous-Alexander 26
Chet Holmgren30
Tre Mann31
Mike Muscala 33 David Nwaba 37
David Nwaba
Jeremiah Robinson-Earl
Aaron Wiggins43
Kenrich Williams
Jalen Williams 49 Jaylin Williams 50
Eugene Omoruyi
Lindy Waters III
,
BASKETBALL OPERATIONS
Sam Presti 57 Mark Daigneault 58
David Akinyooya Dave Rlies Mike Wilks 50
Chip Engelland, Grant Gibbs, Eric Maynor, Connor Johnson60
Poh Honnigan, Will Dawkins, Glonn Wong, 61
Dr. Donnie Strack, Marc St. Yves
Matt Tumbleson, Amanda Green 63
Vince Rozman, Jesse Gould, Wynn Sullivan
Basketball Operations Staff 66
Oklahoma City Blue
GENERAL INFORMATION
NBA Cares
Thunder in the Community
Uniforms and Official Marks
Paycom Center
Paycom Center Arena Ticket Map
· · · · · · · · · · · · · · · · · · ·
THUNDER STAFF Danny Barth, Brian Byrnes
Christine Berney, Tyler Lane, Scott Loft
Dan Mahoney Natasha Stamper /9
Will Syring, Hakeem Onafowokan80
Thunder Staff 82
Staff Directory85
REGULAR SEASON REVIEW
Regular Season Statistics91
Regular Season Statistics
Regular Season Statistics 91 Miscellaneous Statistics 92 Game-By-Game Results 93
Regular Season Statistics 91 Miscellaneous Statistics 92 Game-By-Game Results 93 Game-By-Game Statistics 95 Team Highs and Lows 97
Regular Season Statistics .91 Miscellaneous Statistics .92 Game-By-Game Results .93 Game-By-Game Statistics .95 Team Highs and Lows .97 Individual Highs .98
Regular Season Statistics 91 Miscellaneous Statistics 92 Game-By-Game Results 93 Game-By-Game Statistics 95 Team Highs and Lows 97 Individual Highs 98 Individual and Team Highs 99
Regular Season Statistics 91 Miscellaneous Statistics 92 Game-By-Game Results 93 Game-By-Game Statistics 95 Team Highs and Lows 97 Individual Highs 98 Individual and Team Highs 99 Game Leaders/Back-To-Back Sets 100
Regular Season Statistics 91 Miscellaneous Statistics 92 Game-By-Game Results 93 Game-By-Game Statistics 95 Team Highs and Lows 97 Individual Highs 98 Individual and Team Highs 99 Game Leaders/Back-To-Back Sets 100 Injuries/Starting Lineups 101
Regular Season Statistics 91 Miscellaneous Statistics 92 Game-By-Game Results 93 Game-By-Game Statistics 95 ream Highs and Lows 97 Individual Highs 98 Individual and Team Highs 99 Game Leaders/Back-To-Back Sets 100 Injuries/Starting Lineups 101 Transactions 102
Regular Season Statistics 91 Miscellaneous Statistics 92 Game-By-Game Results 93 Game-By-Game Statistics 95 Team Highs and Lows 97 Individual Highs 98 Individual and Team Highs 99 Game Leaders/Back-To-Back Sets 100 Injuries/Starting Lineups 101 Transactions 102 NBA REVIEW
Regular Season Statistics 91 Miscellaneous Statistics 92 Game-By-Game Results 93 Game-By-Game Statistics 95 Team Highs and Lows 97 Individual Highs 98 Individual and Team Highs 99 Game Leaders/Back-To-Back Sets 100 Injuries/Starting Lineups 101 Transactions 102 NBA REVIEW Standings 104 Leadure Leaders 105
Regular Season Statistics 91 Miscellaneous Statistics 92 Game-By-Game Results 93 Game-By-Game Statistics 95 Team Highs and Lows 97 Individual Highs 98 Individual and Team Highs 99 Game Leaders/Back-To-Back Sets 100 Injuries/Starting Lineups 101 Transactions 102 NBA REVIEW Standings 104 Leadure Leaders 105
Regular Season Statistics 91 Miscellaneous Statistics 92 Game-By-Game Results 93 Game-By-Game Statistics 95 Team Highs and Lows 97 Individual Highs 98 Individual and Team Highs 99 Game Leaders/Back-To-Back Sets 100 Injuries/Starting Lineups 101 Transactions 102 NBA REVIEW Standings 104 League Leaders 105 Offense/Defense Statistics 106 Augert Winners 108
Regular Season Statistics 91 Miscellaneous Statistics 92 Game-By-Game Results 93 Game-By-Game Statistics 95 Team Highs and Lows 97 Individual Highs 98 Individual and Team Highs 99 Game Leaders/Back-To-Back Sets 100 Injuries/Starting Lineups 101 Transactions 102 NBA REVIEW Standings 104 Leadure Leaders 105

ALL-TIME RECORDS
Year-By-Year Record
Opening Night
All-Time Opening-Night Starting Lineups
High-Low Scoring Games/Win-Loss Streaks119
Overtime Results
All-Time Career Leaders
Oklahoma City Team Records
Oklahoma City Individual Records
Oklahoma City Opponent Individual Records
Greatest Individual Performances
Opponent Greatest Individual Performances
All-Time + Points Performances
All-Time + Rebounds Performances
All-Time-Club
Award Winners
League Leaders/All-Stars
All-Time High Performances
711 11110 1 1911 1 0101111111000
ALL-TIME PLAYOFF RECORDS
Oklahoma City Era Team Playoff Records
Oklahoma City Era Individual Playoff Records
All-Time Individual Postseason Records
In The Playoffs, The Last Time142
THUNDER OPPONENTS
Atlanta Hawks
Boston Celtics
Brooklyn Nets
Charlotte Hornets
Chicago Bulls
Dallas Mavericks
Denver Nuggets
Detroit Pistons
Golden State Warriors
Houston Rockets
Indiana Pacers
Los Angeles Clippers
Los Angeles Lakers
Memphis Grizzlies
Milwaukee Bucks
Minnesota Timberwolves
New Orleans Pelicans
New York Knicks
Orlando Magic
Philadelphia 76ers
Phoenix Suns
Sacramento Kings
San Antonio Spurs
Toronto Raptors
Utah Jazz172
Washington Wizards173
MEDIA INEODMATION
MEDIA INFORMATION Chris Fisher, Michael Cage, Nick Gallo
Paris Lawson, Matt Pinto, Eleno Ornelas, Royce Young176
Basketball Communications
Media Information
Media Regularly Covering the Thunder179
Thunder ION Powered by OU Medicine



Television

Radio

GENERAL INFORMATION

Corporate Office Address Oklahoma City Thunder

208 Thunder Drive Oklahoma City, OK 73102

405-208-4800

Thunder ION Powered by OU Health 9600 N. Oklahoma Ave.

Oklahoma City, OK 73114

405-208-4800

Home Court Paycom Center (18,203)

Team Colors Thunder Blue, Sunset, Yellow and Dark Blue

Bally Sports Oklahoma WWLS, 640 AM, 98.1 FM

TV Play-By-Play Chris Fisher
Broadcast Analyst Michael Cage

Sideline Reporters Nick "Sparky" Gallo and Paris Lawson

Radio Play-By-Play Announcer Matt Pinto
Website okcthunder.com

2022-23 NATIONAL BASKETBALL ASSOCIATION KEY DATES

2022 October 17	Rosters set for NBA Opening Day (5 p.m. ET)
October 18	Start of the 2022-23 NBA Regular Season
2023	
January 5	
	ndard NBA contracts are guaranteed for the remainder of the season
January 20All	Two-Way Contracts are guaranteed for the remainder of the season
	NBA Trade Deadline (3 p.m. ET)
February 17-19	NBA All-Star 2022 (Salt Lake City, UT)
February 17-22	NBA All-Star break
March 1	Playoff Eligibility Waiver Deadline
April 9	Regular Season ends
April 11-14	NBA Play-In Tournament
April 10	Rosters set for NBA Playoffs 2022 (3 p.m. ET)
April 15	NBA Playoffs 2022 begin
	NBA Early Entry Eligibility Deadline (11:59 p.m. ET)
May 16	NBA Draft Lottery 2023 presented by State Farm
June 2	NBA Finals begin
June 12	NBA Draft Early Entry Entrant Withdrawal Deadline (5 p.m. ET)
June 22	NBA Draft 2023 presented by State Farm

NBA ALIGNMENT

WESTERN CONFERENCE

NORTHWEST DIVISION Denver Nuggets Minnesota Timberwolves Oklahoma City Thunder Portland Trail Blazers Utah Jazz

EASTERN CONFERENCE


CENTRAL DIVISION
Chicago Bulls
Cleveland Cavaliers
Detroit Pistons
Indiana Pacers
Milwaukee Bucks

PACIFIC DIVISION
Golden State Warriors
Los Angeles Clippers
Los Angeles Lakers
Phoenix Suns
Sacramento Kings

SOUTHEAST DIVISION Atlanta Hawks Charlotte Hornets Miami Heat Orlando Magic Washington Wizards SOUTHWEST DIVISION


Dallas Mavericks Houston Rockets Memphis Grizzlies New Orleans Pelicans San Antonio Spurs

ATLANTIC DIVISION Boston Celtics New Jersey Nets New York Knicks Philadelphia 76ers Toronto Raptors



THUNDER OWNERSHIP GROUP THE PROFESSIONAL BASKETBALL CLUB, LLC

PROFESSIONAL BASKETBALL CLUB, LLC



CLAYTON I. BENNETT Chairman, Oklahoman City Thunder Chairman, Dorchester Capital

BOARD OF DIRECTORS



GEORGE B. KAISER President, GBK Corporation Chairman, BOK Financial



G. JEFFREY RECORDS, JR. Chairman and CEO. MidFirst Bank



WILLIAM M. CAMERON Chairman and CEO. **American Fidelity Assurance Company**



ROBERT E. HOWARD II Chairman, **Howard Investments**



JAY SCARAMUCCI President, **Balon Corporation**



EVERETT R. DOBSON Managing Partner, **Dobson Partnerships**



PLAYERS



PHOTO ROSTER



DARIUS BAZLEY



TREY BURKE



MARQUESE CHRISS



OUSMANE DIENG



LUGUENTZ DORT



JOSH GIDDEY



SHAI **GILGEOUS-ALEXANDER**



CHET **HOLMGREN**



TRE MANN



MIKE MUSCALA



DAVID **NWABA**



EUGENE OMORUYI



ALEKSEJ POKUŠEVSKI



JEREMIAH ROBINSON-EARL



LINDY **WATERS III**



AARON WIGGINS



KENRICH WILLIAMS



JALEN WILLIAMS



JAYLIN WILLIAMS







NO	PLAYER	POS	HT	WT	DOB	PRIOR TO NBA	YEARS PRO
55	Darius Bazley	F	6-9	216	6/12/00	Princeton HS/USA	4
9	Trey Burke	G	6-0	185	11/12/92	Michigan/USA	10
14	Marquese Chriss	F	6-9	240	7/2/97	Washington/USA	7
13	Ousmane Dieng	F	6-10	216	5/21/03	New Zealand Breakers/France	R
5	Luguentz Dort	G	6-4	220	4/19/99	Arizona State/Canada	4
3	Josh Giddey	G	6-8	216	10/10/02	Adelaide 36ers/Australia	2
2	Shai Gilgeous-Alexander	G	6-6	195	7/12/98	Kentucky/Canada	5
7	Chet Holmgren	F/C	7-1	195	5/1/02	Gonzaga/USA	R
23	Tre Mann	G	6-5	190	2/3/01	Florida/USA	2
33	Mike Muscala	F/C	6-11	240	7/1/91	Bucknell/USA	10
11	David Nwaba	F	6-5	219	1/14/93	Cal Poly/USA	7
97	Eugene Omoruyi**	F	6-6	235	2/14/97	Oregon/Nigeria	2
17	Aleksej Pokuševski	F	7-0	210	12/26/01	Olympiacos/Serbia	3
50	Jeremiah Robinson-Earl	F/C	6-9	240	11/3/00	Villanova/USA	2
12	Lindy Waters III**	G	6-6	210	7/28/97	Oklahoma State/USA	2
21	Aaron Wiggins	G	6-6	200	1/2/99	Maryland/USA	2
34	Kenrich Williams	G/F	6-7	210	12/2/94	TCU/USA	5
8	Jalen Williams	G	6-6	211	4/14/01	Santa Clara/USA	R
6	Jaylin Williams	F	6-10	240	6/29/02	Arkansas/USA	R

^{**} Two-Way Contract

HEAD COACH

Mark Daigneault (UConn)

ASSISTANT COACHES

Dave Bliss (Georgia) Mike Wilks (Rice) David Akinyooye (Adelphi) **Grant Gibbs (Creighton)** Chip Engelland (Duke)

ASSISTANT COACH/PLAYER DEVELOPMENT

Eric Maynor

(Virginia Commonwealth University)

ASSISTANT COACH/PROGRAM DEVELOPMENT

Connor Johnson (Villanova University)

VP OF HUMAN & PLAYER PERFORMANCE

Dr. Donnie Strack (Indianapolis)



NBA YEARS

4th NBA Season

PRIOR TO NBA

Princeton HS (Cincinnati, Ohio)

BIRTHDATE 6/12/00

BIRTHPLACE Cincinnati, Ohio

ACQUIRED

Draft rights from the Memphis Grizzlies via the Utah Jazz (selected 23rd overall) along with a 2024 second-round draft pick in exchange for the draft rights to Brandon Clarke (selected 21st overall) on 7/6/19.



CAREER AVERAGES

Appeared in 185 games (117 starts) and averaged 10.0 points, 5.8 rebounds and 1.3 assists in 25.8 minutes per game, shooting 40.6 percent from the floor.

2021-22 AVERAGES

Appeared in 69 games (53 starts), averaging 10.8 points, 6.3 rebounds and 1.4 assists in 27.9 minutes while shooting a single-season careerhigh 42.2 percent from the floor.

2021-22 NOTES

Contested the second-most threes per game in the NBA this season (4.2). Recorded 70 blocks after he previously registered 66 total blocks in his first two years combined. Scored 25-plus points in back-to-back games for the second time in his career after scoring 25 points (10-18 FGs, 4-9 3FGs) on 13/14 vs. Charlotte and grabbed four rebounds and four assists. From 3/2-3/24, he averaged 16.0 points, 51.1 FG%, 31.9 3FG%, 5.5 rebounds and 1.8 assists in 30.8 minutes of action over 12 games. Scored 18 points at Orlando on 3/20, becoming the youngest player to reach at least 1,800 points and 1,000 rebounds in Thunder history. Recorded his seventh career doubledouble with at least 20 points on 3/21 vs. Boston when he registered 22 points on 8-of-13 shooting from the field and 5-of-7 made free throws and grabbed 10 rebounds with three assists. Posted career-highs of 29 points and 11 field goals made vs. Memphis on 3/13 where he also grabbed 10 rebounds for his 18th career double-double. Tied his career-high six assists when he registered 14 points, six rebounds and six assists vs. Portland on 2/16. he previous dished out six assists on 11/20 at Boston. Scored 23 points at New Yok on 2/14, tied for the eight-best scoring night of his career. Pulled down a season-high 15 rebounds on 2/11 at Philadelphia for the second most in his career. On 12/28, he became one of fastest five players to reach 40+ blocks and 25+ steals this season, including Giannis Antetokounmpo, Anthony Davis, Jaren Jackson Jr., Rudy Gobert and Clint Capela. Recorded 10 points, seven rebounds and four blocks at Memphis on 12/20, marking his third

career game with at least four blocks which is tied for the seventh-most such games in Thunder history. Recorded a career-high five blocks on 11/15 vs. Miami, becoming the sixth player to record 5-or-more blocks in a game in Thunder history. Grabbed double-digit rebounds for the first time this season and 17th time in his career with 11 boards on 11/7. Recorded his 15th career 20-point performance on 10/27 vs. the Lakers. Neared on double-double in the season opener at Utah with 15 points and seven rebounds.

NBA CAREER

2020-21: Scored in double figures 39 times, including 10 20-point outings. Notched 11 doubledoubles after grabbing double-digit rebounds 14 times. Led the team in scoring 10 times, in rebounding 16 times and in assists three times. On 5/11 at Sacramento, logged 18 points, five rebounds and five assists, shooting 10-for-12 from the free throw line. On 5/9 at Sacramento, posted a team-leading 18 points, six rebounds and two assists. On 5/6 at Golden State, registered 22 points, three rebounds and two assists, draining four shots from long range. On 5/4 vs. Sacramento. recorded another double-double with a game-best 24 points and 11 rebounds. On 5/2 vs. Phoenix, led Oklahoma City with 19 points, nine rebounds and three assists. On 4/27 at Boston, notched his 10th double-double of the season with 21 points (8-15 FG, 2-3 3FG) and a team-best 10 rebounds. On 4/23 vs. Washington, swiped a career-best five steals to go with his team-high-tying 20 points and six rebounds. On 4/21 at Indiana, tied his career high from the previous game with 26 points, nine rebounds and two assists. On 4/19 at Washington, set a new career high in scoring with his teamleading 26 points (11-13 FT), seven rebounds and three assists. On 4/14 vs. Golden State, led Oklahoma City with 22 points on 10-of-18 shooting and eight rebounds. On 4/10 vs. Philadelphia, nearly notched a double-double with 17 points. nine rebounds and five assists, shooting 7-of-12 from the field and 3-of-4 from beyond the arc. On 3/3 at Dallas, notched his eighth double-double of the season with 11 points and a team-best 10

boards. In the win over Atlanta on 2/26, logged a double-double of 18 points and 12 rebounds. On 2/17 at Memphis, recorded 18 points on 4-of-8 shooting from three and seven rebounds. On 2/16 vs. Portland, produced 14 points, six rebounds and six assists. In the win over Milwaukee on 2/14, pitched in 18 points, five rebounds, three assists and two steals. On 2/8 at L.A. Lakers, grabbed a career-best 16 rebounds to go with his 21 points and three assists. On 2/5 vs. Minnesota, logged a double-double of 12 points and 10 rebounds. On 1/25 at Portland, scored his 500th-career point, making him one of three sophomores this season to log as many points, 50+ three-point makes and 50+ blocks (Jaren Jackson Jr., P.J. Washington). On 1/6 at New Orleans, grabbed his 300th-career rebound, making him the sixth Thunder sophomore to tally as many boards and 50+ threes (Durant, SGA, Green, Harden, Westbrook), finishing with a double-double of 20 points and a game-best 12

		CAREER HIGH	
		at LAL	
FGM	11	vs. MEM	3/13/22
FGA	25	at IND	4/21/21
3PM	5 (2x)	vs. MIA	8/12/20
3PA	13	at GSW	5/6/21
FTM	11	at WAS	4/19/21
FTA	13	at WAS	4/19/21
OR	5	vs. PHX	5/2/21
DR	14	at LAL	2/8/21
TR	16	at LAL	2/8/21
AST	6 (2x)	at BOS	11/20/21
STL	5	vs. WAS	4/23/21
то	9	vs. PHI	4/10/21
BLK	5	vs. MIA	11/15/21
PTS	29	vs. MEM	3/13/22

POSTSE	ASON CARE	ER HIGHS	
MIN	26	at HOU	8/29/20
FGM	3 (2x)	vs. HOU	8/24/20
FGA	10	at HOU	8/29/20
3PM	3	at HOU	8/18/20
3PA	7	at HOU	8/29/20
FTM	5	vs. HOU	8/31/20
FTA	6	vs. HOU	8/31/20
OR	1 (2x)	at HOU	9/2/20
DR	11	at HOU	8/29/20
TR	12	at HOU	8/29/20
AST	3	vs. HOU	8/31/20
STL			
то	2	at HOU	8/18/20
BLK	2	at HOU	9/2/20
PTS	10	at HOU	8/29/20

Year	Team	G	GS	MIN	FGM-A	3PM-A	FTM-A	OFF	DEF	REB	AST	STL	BLK	TO	PTS	RPG	APG	PPG
19-20	OKC	61	9	1129	125-317	49-141	43-62	30	216	246	41	23	41	45	342	4.0	0.7	5.6
20-21	OKC	55	55	1714	273-690	83-286	125-178	51	345	396	99	29	25	122	754	7.2	1.8	13.7
21-22	OKC	69	53	1924	274-649	80-269	117-170	71	365	436	97	58	70	90	745	6.3	1.4	10.8
Career		185	117	4768	672-1656	212-696	285-410	152	926	1078	237	110	136	257	1841	5.8	1.3	10.0
	PLAYO	EE QT/	TIG	TICS :														
NBA	PLATU	- 1 3 1 F	1110															
NBA Year	Team	G G	GS	MIN	FGM-A	3PM-A	FTM-A	OFF	DEF	REB	AST	STL	BLK	то	PTS	RPG	APG	PPG
					FGM-A 13-31	3PM-A 11-22	FTM-A 9-10	OFF 2	DEF 45	REB 47	AST 6	STL 0	BLK 3	TO 6	PTS 46	RPG 6.7	APG 0.9	PPG 6.6

rebounds. On 1/2 at Orlando, logged his second double-double of the season with a team-leading 19 points, a team-best 12 rebounds, two assists and a block. Notched his second-career doubledouble on 12/26 at Charlotte with his 15 points and 10 boards. Missed 16 games due to his left shoulder. Sat out one game (coach's decision). 2019-20: Appeared in 61 games (nine starts) and averaged 5.6 points and 4.0 rebounds (11th among rookies) in 18.5 minutes per contest, shooting 39.4 percent from the floor and 34.8 percent from long range. On 8/12 vs. Miami, scored 16 points in the final guarter to lead a 22-point comeback win, leading the team as he finished with 21 points, (8-14 FG, 5-8 3FG), nine rebounds and four assists. Became the only Thunder rookie besides Westbrook to log three consecutive 20+ point games. On 8/9 vs. Washington, led all scorers and set a new career mark with his 23 points and seven rebounds, going 8-of-13 from the floor, 5-of-8 from three-point range and 2-of-2 from the line, becoming the youngest Thunder reserve to score over 20 points (20 years, 58 days). On 11/9 vs. Golden State, went 3-for-3 from three to tally nine points and three rebounds. This ties him with just three other players for the best threepoint shooting performance by a Thunder rookie (Abrines, Harden, Sabonis). Of those, he is both the youngest and played the fewest minutes. On 1/25 at Minnesota, logged back-to-back double figure games with 15 points and six rebounds. shooting 5-for-6 from the field and 4-for-4 from the charity stripe. On 1/24 vs. Atlanta, went 5-of-7 to tally 11 points and five rebounds. On 1/18 vs. Portland, set a new career mark in rebounding with 13 boards to go with his nine points. On 1/4 at Cleveland, made his only three-point attempt en route to nine points and a bench-leading seven rebounds. In his second start in the comeback win over the Clippers on 12/22, finished with seven points, eight rebounds and two steals. Made his first career start on 12/9 at Utah, grabbing seven rebounds. In the comeback win over the Grizzlies on 12/18, blocked a career-best and game-leading four shots. On 11/22 vs. L.A. Lakers, logged nine points on 4-of-5 shooting, four rebounds and two blocks. On 11/2 vs. New Orleans, went 3-of-6 from three to set a then career high with 17 points and five rebounds, making him the youngest Thunder player to score in double digits. Scored his first NBA points on 10/25 vs. Washington, finishing with five points on 2-of-3 shooting, two rebounds and a steal. Made his NBA debut on 10/23 at Utah where he grabbed three boards and swatted one

block. Led the team in scoring three times and in rebounding four times. Recorded one double-double, grabbing 10+ rebounds twice. Scored in double figures 10 times and 20+ points three times. Sat out 11 games with a right knee bone bruise.

CAREER POSTSEASON

2020: Appeared in seven games, averaging 6.6 points (5th among rookies) and 6.7 rebounds (1st among rookies) in 18.0 minutes, shooting 50.0 percent from three-point range (3rd among rookies, 7th in NBA) and 90.0 percent from the line (1st among rookies). On 8/28 at Houston, registered his first playoff double-double, setting playoff CAREER HIGHS with his 10 points and 12 rebounds, going a perfect 4-of-4 from the line. On 8/24 vs. Houston, finished with seven points and five rebounds. Made his playoff debut on 8/18 at Houston, finishing just shy of a double-double with nine points and nine rebounds, shooting 3-of-4 from three.

HIGH SCHOOL

Played for the USA Junior National Select Team in the 2018 Nike Hoop Summit. Finished with 11 points and seven rebounds in the 2018 McDonald's All-American game. Totaled 12 points and nine rebounds in the 2018 Jordan Brand Classic. Ultimately decided to spend the 2018-19 season training for the 2019 NBA Draft. Spent three months in 2019 interning with New Balance after signing an endorsement deal with the brand in late 2018. 2017-18: As a senior at Princeton High School in Cincinnati, Ohio, appeared in 25 games and averaged 15.4 points, 10.3 rebounds, 3.9 assists, 1.4 steals and 2.0 blocks per contest, shooting 51.5 percent from the field. Led his team to a 23-4 season. Selected to the Ohio Division I All-State First Team and All-Ohio First Team by USA TODAY. Ranked as the ninth-best prospect in the 2018 recruiting class by ESPN.

PERSONAL

Favorite movie is "Green Book" and favorite TV show is "Martin." Enjoys listening to Earth, Wind & Fire. His favorite sports team outside of the NBA is the Houston Texans. Makes sure to read the Bible before every game. His favorite pregame song is Sweet Love by Anita Baker. Enjoys watching HGTV and considers interior decorating his hidden talent. "Snowfall" is the show he most recently binge watched. Lists Glitter by BENEE as his guilty pleasure song.



9

TREY BURKE

Position: Guard Height: 6-0 Weight: 185

NBA YEARS

PRIOR TO NBA Michigan

BIRTHDATE 11/12/92

BIRTHPLACEColumbus, Ohio

ACQUIRED

Acquired from Houston along with Sterling Brown, Marquese Chriss and David Nwaba and generated two trade exceptions, in exchange for Derrick Favors, Maurice Harkless, Ty Jerome, Théo Maledon, a 2026 second-round pick and cash considerations.



CAREER AVERAGES

Appeared in 498 career games (130 starts) spanning nine seasons with Utah, Washington, New York, Dallas, and Philadelphia, and averaged 9.6 points, 1.8 rebounds and 3.1 assists while shooting 41.0 percent from the field in 20.9 minutes per game.

2021-22 AVERAGES

In 42 games with Dallas last season, averaged 5.1 points on 39.1 percent field goal shooting, 31.7 percent from three and 87.0 percent from the line along with 1.4 assists in 10.5 minutes per game.

2021-22 NOTES

Scored in double-figures seven times, including 20+ once. Played 14+ minutes 14 times throughout the season while averaging 10.2 points and shooting 42.7 percent from the field and 2.2 assists with 1.7 rebounds in 18.7 minutes per game. Dating back to 2015-16, is the only player in the league with more than three games played to have averaged at least 8.0 points and 2.0 assists in fewer than 18.0 minutes per game. Shooting 84.5 percent from the line dating back to 2018-19, including 88.8 percent over the past two seasons. During the Mavericks 2022 playoff run to the Western Conference Finals, he appeared in 10 games and averaged 3.2 points (50.0% FGM) in 3.7 minutes per game.

NBA CAREER

2020-21 (Dallas): In 62 games with one start, averaged 6.6 points (42.8% FGM, 35.4% 3FGM, 89.5% FTM) and 1.3 assists in 14.7 minutes per game. Scored in doublefigures 12 times including 20+ points twice. Played 21-ormore minutes 15 times while averaging 13.1 points (46.0% FGM, 44.7% 3FGM, 86.2% FTM), 2.5 assists and 1.2 rebounds in 25.7 minutes per game. Had 29 points in 21 minutes of play vs. Orlando on 1/9/21 while shooting 11of-13 from the floor, including 7-of-8 from 3-point range. Appeared in two games for a total of two minutes in Dallas' First Round series vs. the Clippers in the 2021 NBA Playoffs. 2019-20 (Philadelphia/Dallas): In a combined 33 games with one start, averaged 7.4 points (45.0% FGM, 42.7% 3FGM, 79.3% FTM), 2.5 assists and 1.5 rebounds in 15.8 minutes per game. Started the season with Philly before being waived on 2/6/20. In 25 games for the Sixers, averaged 5.9 points on 46.5 percent shooting from the field and 2.1 assists with 1.4 rebounds in 13.2 minutes per game. Signed as a substitute player for Dallas on 7/1/20 and appeared in eight games during the NBA restart in Orlando where he averaged 12.0 points on 42.7 percent shooting and 90.9 percent from the line along with 3.8 assists, 1.9 rebounds and 1.1 steals in 23.9 minutes per game. Scored in double-figures 11 times. Had 31 points on 11-of-16 shooting, including 8-of-10 from 3-point range,

vs. Houston on 7/31/20. During the 2020 NBA Playoffs he played in all six games with three starts during Dallas' First Round series vs. the Clippers, averaging 12.3 points (50.8% FGM) 3.2 rebounds, 2.0 assists and 1.3 steals in 26.0 minutes per game. Scored 25 points on 10-of-14 shooting in Game 4. 2018-19 (New York/Dallas): In a combined 58 games (eight starts), averaged 10.9 points, 2.7 assists and 1.7 rebounds in 19.4 minutes per game. Started the season with New York before being acquired via trade by Dallas on 1/31/19. In 33 games (seven starts) for the Knicks, averaged 11.8 points, 2.8 assists and 1.9 rebounds in 20.9 minutes per game. In 25 games for the Mays, averaged 9.7 points, 2.6 assists and 1.5 rebounds in 17.4 minutes per game. Over a four-game span from 11/16-11/21/18, averaged 25.8 points on 58.8 percent shooting and posted a double-double with 29 points and 11 assists at Boston on 11/21/18. 2017-18 (New York): In 36 games (nine starts), averaged 12.8 points, 4.7 assists and 2.0 rebounds in 21.8 minutes per game while shooting 50.3 percent from the floor. Began the season playing for the Knicks G League affiliate, Westchester and earned All-NBA G League Third honors while averaging 26.6 points, 5.3 assists, 3.3 rebounds and 2.0 steals in 37.0 minutes per game. Recorded three point/assist doubledoubles. Over the final 11 games, averaged 18.1 points and 7.3 assists. Recorded a season-high 42 points and 12 assists at Charlotte on 3/26/18, 2016-17 (Washington): In 57 games, averaged 5.0 points and 1.8 assists in 12.3 minutes per game. Registered 27 points on 10-of-13 shooting in the season finale at Miami on 4/12/17. In the 2017 Playoffs, he appeared in three games for a total of 20 minutes during Washington's run to the Conference Semifinals, 2015-16 (Utah): In 64 games, averaged 10.6 points, 2.3 assists and 1.8 rebounds in 21.3 minutes per game. 2014-15 (Utah): In 76 games (43 starts), averaged 12.8 points, 4.3 assists and 2.7 rebounds in 30.1 minutes per game. Competed in the BBVA Rising Stars Challenge during All-Star Weekend and participated in the Taco Bell Skills Challenge. Scored in double-figures 52 times and recorded three point/assist double-doubles. 2013-14 (Utah): In 70 games (68 starts), averaged 12.8 points, 5.7 assists and 3.0 rebounds in 32.3 minutes per game. Earned NBA All-Rookie First Team honors after being tabbed Western Conference Rookie of the Month three times (December, January, April). Played in the BBVA Rising Stars Challenge during All-Star Weekend where he was the co-winner of the Taco Bell Skills Challenge along with Damian Lillard. Became the fourth rookie in NBA

history to have shot 90.0 percent or better from the line with at least 100 attempts. Recorded eight double-doubles (seven point/assist; one point/rebound).

COLLEGE

Was an early entry candidate for the 2013 NBA Draft following his sophomore season at Michigan. For his career, averaged 18.6 points, 5.7 assists, 3.3 rebounds and 1.3 steals. Helped Michigan reach the National Championship game as a sophomore and was the consensus National Player of the Year, winning the Naismith National Player of the Year, John R. Wooden National Player of the Year, Sports Illustrated National Player of the Year and AP National Player of the Year awards, along with Bob Cousy Award as nation's top point guard. Hit the game-tying 3-pointer to force overtime in a win over Kansas to advance to the Elite Eight. Scored a game-high 24 points in the loss to Louisville in the championship game.


PERSONAL

Given name is Alfonso Clark Burke III, son of Alfonso "Benji" Burke II and Ronda Burke. Participated in NBA's Basketball Without Borders Africa 2015 and in the first-ever NBA Africa Game that summer. Visited the Philippines to help host basketball clinics as part of NBA Cares. Active in YMCAs and Boys & Girls Clubs in Columbus during the offseason. Helped lead Northland High School to the 2009 OHSAA Division I State Championship. Member of 2014 USA Men's Select Team that trained against the USA Basketball Men's National Team prior to the 2014 FIBA World Cup.

PEGIII AP	SEASON	CAREER HIGH	
			4/4/0/4/4
		at MIN	
FGM	19	at CHA	3/26/18
FGA	31	at CHA	3/26/18
3PM	8	vs. HOU	7/31/20
3PA	13	vs. MIN	3/13/23
FTM	10	at MIN	4/16/14
FTA	10 (2x)	at ORL	11/18/18
OR	3 (7x)	vs. DAL	12/20/19
DR	9	vs. SAC	12/7/13
TR	10	vs. SAC	12/7/13
AST	15	at GSW	4/6/14
STL	4 (5x)	at GSW	4/27/21
		at DET	
BLK	2 (7x)	at CLE	5/9/21
PTS	42	at CHA	3/26/18

NBA	REGULA	R SE	ASC	ON ST	ATISTIC	S												
Year	Team	G	GS	MIN	FGM-A	3PM-A	FTM-A	OFF	DEF	REB	AST	STL	BLK	TO	PTS	RPG	APG	PPG
13-14	Utah	70	68	2262	341-897	111-336	102-113	37	171	208	396	42	6	131	895	3.0	5.7	12.8
14-15	Utah	76	43	2288	370-1005	124-390	109-145	31	173	204	328	65	15	124	973	2.7	4.3	12.8
15-16	Utah	64	0	1366	262-634	88-256	67-82	18	94	112	148	35	6	80	679	1.8	2.3	10.6
16-17	Washington	57	0	703	116-255	31-70	22-29	7	40	47	100	11	5	48	285	0.8	1.8	5.0
17-18	New York	36	9	785	193-384	38-105	37-57	13	58	71	170	24	4	43	461	2.0	4.7	12.8
18-19	NYK/DAL	58	8	1124	236-548	56-159	103-124	28	71	99	159	33	7	49	631	1.7	2.7	10.9
19-20	PHI/DAL	33	1	520	94-209	32-75	23-29	16	34	50	83	16	2	21	243	1.5	2.5	7.4
20-21	Dallas	62	1	911	151-353	58-164	51-57	10	44	54	81	36	7	33	411	0.9	1.3	6.6
21-22	Dallas	42	0	441	84-215	26-82	20-23	4	29	33	57	12	0	26	214	0.8	1.4	5.1
Career		498	130	10401	1847-4500	564-1637	534-659	164	714	878	1522	274	52	555	4792	1.8	3.1	9.6
NBA	PLAYOFF	STA	ATIS	TICS														
Year	Team	G	GS	MIN	FGM-A	3PM-A	FTM-A	OFF	DEF	REB	AST	STL	BLK	TO	PTS	RPG	APG	PPG
16-17	Washington	3	0	20	0-4	0-2	0-0	0	0	0	5	0	0	0	0	0.0	1.7	0.0
19-20	Dallas	6	3	156	30-59	8-17	6-10	2	17	19	12	8	2	6	74	3.2	2.0	12.3
20-21	Dallas	2	0	17	0-7	0-3	1-2	1	0	1	1	0	0	0	1	0.5	0.5	0.5
21-22	Dallas	10	0	37	11-22	4-10	6-6	0	3	3	4	1	0	1	32	0.3	0.4	3.2
Career		21	3	230	41-92	12-32	13-18	3	20	23	22	9	2	7	107	1.1	1.0	5.1





Acquired from Houston along with Sterling Brown, Trey Burke, David Nwaba, and generated two trade exceptions, in exchange for Derrick Favors, Maurice Harkless, Ty Jerome, Théo Maledon, a 2026 second-round pick and cash considerations.



CAREER AVERAGES

Has appeared in 292 career games (147 starts) since being selected with the eighth overall pick in the 2016 NBA Draft and has seen action with Phoenix, Houston, Cleveland, Golden State and Dallas. The Sacramento, Calif. native owns career averages of 7.6 points, 4.7 rebounds and 1.0 assist while shooting 45.6 percent from the field in 18.3 minutes per game.

2021-22 AVERAGES

In 34 games for Dallas, averaged 4.5 points while shooting 46.3 percent from the field along with 3.0 rebounds in 10.2 minutes per game.

2021-22 NOTES

Scored in double-figures six times. Played 13+ minutes (rounded) 12 times while averaging 8.3 points (50.0% FGM) and 5.2 rebounds in 16.3 minutes. Dating back to 2019-20, is one of four players to have averaged at least 7.0 points and 5.0 rebounds in fewer than 17.0 minutes per game, joining DeMarcus Cousins, Willy Hernangómez, and JaVale McGee. Appeared in eight games during Dallas' run to the Western Conference Finals, averaging 1.8 points (4-8 FGM, 1-2 3FGM, 5-6 FT) and 1.1 rebounds in 3.8 minutes per game.

NBA CAREER

2020-21 (Golden State): In two games, averaged 6.5 points (5-14 FG, 1-5 3FG, 2-4 FT) and 6.5 rebounds in 13.5 minutes per game. Signed a two-way contract

and was converted to a standard NBA contract on 2/7/20. Traded to San Antonio on 3/25/21 and was waived on 3/28/21. 2019-20 (Golden State): In 59 games (21 starts), averaged 9.3 points (54.5% FGM, 20.5% 3FGM, 76.9% FT), 6.2 rebounds, 1.9 assists and 1.1 blocks in 20.3 minutes per game. Scored in double-figures 30 times, including a pair of 20-point efforts. Grabbed 10+ rebounds 11 times with nine doubledoubles. Became the third player in NBA history to have averaged at least 9.0 points, 6.0 rebounds and 1.00 blocks in fewer than 21.0 minutes per game and the first since Stanley Roberts in 1991-92. Over the final 20 games, averaged 13.4 points (61.2% FGM), 7.8 rebounds and 2.2 assists in 25.7 minutes per game. 2018-19 (Houston/Cleveland): In 43 combined games, averaged 4.2 points and 3.3 rebounds in 11.6 minutes per game. Started the season with Houston before being traded to Phoenix on 2/7/19. In 16 games as a Rocket, averaged 1.8 points and 1.8 rebounds in 6.5 minutes per game. In 27 games with two starts for Cleveland, averaged 5.7 points and 4.2 rebounds in 14.6 minutes per game. Scored in double-figures four times and recorded one point/rebound doubledouble. 2017-18 (Phoenix): In 72 games (49 starts), averaged 7.7 points, 5.5 rebounds and 1.2 assists in 21.2 minutes per game. Grabbed 10+ rebounds nine times and recorded five double-doubles. 2016-17 (Phoenix): Appeared in all 82

games with 75 starts while averaging 9.2 points and 4.2 rebounds in 21.3 minutes per game. Was named NBA All-Rookie Second Team and won the Western Conference Rookie of the Month award in January. Competed in the BBVA Rising Stars Challenge during NBA All-Star Weekend.

COLLEGE

Was an early entry candidate for the 2016 NBA Draft following his freshman season at Washington where he averaged 13.7 points, 5.4 rebounds and 1.6 blocks while shooting 53.0 percent from the floor. Earned Honorable Mention Pac-12 All-Freshman team honors.

PERSONAL

Son of Shawntae and Michael Wright and is the fourth oldest of nine brothers and sisters. Began playing basketball during his freshman year of high school after he was initially into football before his mother convinced him to switch sports when he broke his collarbone.

DECLUA	D OF ACON	ADEED HIGH	
		CAREER HIGH	
MIN	40	at SAC	4/11/17
FGM	12	vs. LAL	2/8/20
FGA	19	at SAC	4/11/17
3PM	4	at ATL	3/4/18
3PA	9	at DEN	1/3/18
FTM	8 (3x)	at MIA	11/29/19
FTA	10 (2x)	vs. NOP	4/16/18
OR	6	vs. NY	12/11/19
DR	13	vs. SAC	4/3/18
TR	13 (6x)	vs. WAS	3/1/20
AST	8	vs. PHI	3/7/20
STL	5	at DEN	1/3/18
то	6 (2x)	at ATL	12/2/19
BLK	5 (3x)	vs. MIN	11/11/17
PTS	27	vs. MIL	2/4/17

Year	Team	G	GS	MIN	FGMA	3PM-A	FTM-A	OFF	DEF	REB	AST	STL	BLK	TO	PTS	RPG	APG	PPG
2016-17	Phoenix	82	75	1743	284-632	72-224	113-181	96	252	348	60	67	70	108	753	4.2	0.7	9.2
2017-18	Phoenix	72	49	1527	202-477	56-190	96-158	76	319	395	83	51	70	107	556	5.5	1.2	7.7
2018-19	HOU/CLE	43	2	499	67-180	16-72	32-45	40	102	142	22	17	11	36	182	3.3	0.5	4.2
2019-20	Golden State	59	21	1196	210-385	8-39	120-156	114	251	365	114	39	62	78	548	6.2	1.9	9.3
2020-21	Golden State	2	0	27	5-14	1-5	2-4	3	10	13	2	0	2	2	13	6.5	1.0	6.5
2021-22	Dallas	34	0	346	62-134	8-25	22-33	33	70	103	17	13	12	17	154	3.0	0.5	4.5
Career		292	147	5338	830-1882	161-555	385-577	362	1004	1366	298	187	227	348	2206	4.7	1.0	7.6
NBA	PLAYOFF	ST/	TSITA	rics														ı
Year	Team	G	GS	MIN	FGMA	3PM-A	FTM-A	OFF	DEF	REB	AST	STL	BLK	TO	PTS	RPG	APG	PPG
2021-22	Dallas	8	0	30	4-8	1-2	5-6	4	5	9	0	0	0	1	14	1.1	0.0	1.8
Career		8	0	30	4-8	1-2	5-6	4	5	9	0	0	0		14	1.1	0.0	1.8







2021-22 AVERAGES

As an 18-year-old in his first NBL season, Dieng averaged 8.9 points, 3.2 rebounds and 1.1 assists in 23 games with the New Zealand Breakers as part of the NBL's Next Star program.

2021-22 NOTES

Closed out the season with some of his best performances as he averaged 13.3 points on 51.4 percent shooting and 4.0 rebounds over his last 11 games. Posted a season-high 22 points, six rebounds and a personal-best six assists vs. South East Melbourne on 4/10. Recorded season highs of nine rebounds against Tasmania on March 5 and four steals against Cairns on April 4. Dieng is the first European-born player to join the NBL's Next Stars program and became the fourth player from the program to be selected in the first round of the NBA Draft, joining teammate Josh Giddey as well as LaMelo Ball and R.J. Hampton.

CAREER NOTES

Previously played two seasons at INSEP Academy in Paris, where he averaged 12.6 points, 5.8 rebounds and 2.9 assists in France's third Division in 2020-21. Shined with INSEP at the 2019-20 U18 Adidas Next Generation Tournament, averaging 12.8 points, 5.0 rebounds and 2.3 steals per game. Helped France win the silver medal at the 2019 FIBA U16 European Championship and averaged 8.9 points and 3.6 assists in 22.3 minutes per game.

PERSONAL

Spent his high school years at INSEP Academy in Paris, which produced six-time All-Star Tony Parker and several other NBA standouts. His father, Ababacar also played professional basketball.

CAF	CAREER REGULAR SEASON STATISTICS																	
Year	Team	G	GS	MIN	FGM-A	3PM-A	FTM-A	OFF	DEF	REB	AST	STL	BLK	TO	PTS	RPG	APG	PPG
21-22	New Zealand Breakers	23		468	80-201	26-96	18-27	12	61	73	25	14	7	33	204	3.2	1.1	8.9
Career	-	23		468	80-201	26-96	18-27	12	61	73	25	14	7	33	204	3.2	1.1	8.9





LUGUENTZ DORT

POSITION: Guard HEIGHT: 6-4 WEIGHT: 220

NBA YEARS 4th NBA Season

PRIOR TO NBA Arizona State

BIRTHDATE 4/19/99

BIRTHPLACE Montreal, Canada

ACQUIRED

Signed to an NBA contract on 6/24/20. Originally signed to a Two-Way Contract on 7/6/19.



CAREER AVERAGES

Appeared in 139 games (131 starts) and averaged 13.3 points, 3.5 rebounds, 1.5 assists and 0.91 steals in 29.0 minutes per game.

2021-22 AVERAGES

Appeared in 51 games (all starts), averaging a career-high 17.2 points (second on team), 4.2 rebounds and 1.7 assists in 32.6 minutes, shooting 40.4 percent from the field and 33.2 percent from three.

2021-22 NOTES

Scored 30+ points for the third time this season and fourth time in his career when he registered 31 points on 8-for-19 shooting with five made three-pointers and 10 free-throws on a careerhigh 14 attempts at Chicago on 2/12. Recorded 20+ points in 16 games this season, nearly double his previous two seasons combined (10). Averaged career-high marks with 2.5 three-point field goals made and 7.7 attempts per game. Became one of six all-time Thunder players to record 100+ threes in two-or-more seasons, after posting a team-high 130 this season and 113 last year. Became the fifth faster player to reach at least 1,800 points and 450 rebounds with 139 career games in Thunder history. Posted a 46game streak with at least one 3-pointer in a game from 3/18/2021-12/28/2021, which stands as the fourth longest such streak in Thunder history. On 2/2. the Thunder defeated the Mavericks. 120-114. in overtime and he scored 14 of the team's 17 overtime points, becoming the seventh NBA player since 1996-97 to score 14 or more points in a single OT period. He finished with 30 points and tied his season-best six made threes, which was one shy of his career-high mark. Grabbed a season-high eight rebounds three times and dished out four assists in five games. On 12/28, he scored 19 points while going 2-for-7 from three, marking the second longest active streak in the NBA with a made three-pointer (46) behind only Stephen Curry (157) at the time. Scored 34 points on 11/17 for the second highest mark in his career, behind his all-time high of 42 points on 4/13/21. Posted a career-high five-game streak of

scoring 20-plus points after tallying 20 on 11/15 vs. Miami.

NBA CAREER

2020-21: Named to Team World for 2021 NBA Rising Stars. Hit at least one three-pointer in 46 of his 52 appearances, leading the team with 113 threes this season. Led the team in scoring 10 times, in rebounding three times and in assists three times. Notched 36 games with 10+ points, nine games with 20+ points and one game with 40+ points. On 4/27 at Boston, led the Thunder with his 24 points, four rebounds and two assists, draining three shots from long range. On 4/18 at Toronto, recorded 21 points in the first guarter to become the seventh Thunder player to score 20+ in a single quarter, finishing with 29 points, four rebounds and two assists, shooting 5-of-8 from long range. On 4/16 at Detroit, drained three threes to register a team-leading 26 points, six rebounds, two assists and three steals. On 4/13 at Utah, set new career marks with 42 points, seven rebounds, three assists and four steals, shooting 16-of-31 from the floor and 7-of-11 from beyond the arc. This makes him the sixth Thunder player to score 40+ (Durant, George, Gilgeous-Alexander, Harden, Westbrook), the second OKC player to do so at age 21 or younger (Durant) and the youngest in franchise history to net as many points and swipe four steals. On 3/13 vs. New York, went a perfect 10-for-10 from the free throw line en route to 14 points, six rebounds and five assists. On 1/19 at Denver, led OKC with 20 points, five rebounds and three assists, shooting 8-of-11 from the field and 3-of-6 from three-point range. On 1/15 vs. Chicago, went 7-of-15, including four makes from beyond the arc, en route to 21 points, eight rebounds and a career-best six steals. Russell Westbrook and Thabo Sefolosha are the only Thunder players to grab more steals in a single game. On 12/28 vs. Utah, finished with a career-high and game-leading 26 points, shooting 9-for-11 from the field, 5-for7 from beyond the arc and 3-for-4 from the charity stripe while swiping a game-best three steals. Missed one game with left knee soreness. Sat out three games due to his

left great toe. Missed seven games on concussion protocol. Sat out one game with left shoulder soreness. Missed four games with a right hip strain. Sat out four games with right knee patellar tendinitis. 2019-20: Appeared in 36 games (28 starts) and averaged 6.8 points and 2.3 rebounds in 22.8 minutes, shooting 39.4 percent from the field and 79.2 percent from the line. On 8/9 vs. Washington, doubled his previous career high in rebounding as he grabbed 10 boards to go with his nine points. On 8/7 at Memphis, went 4-of-5 from long range en route to 16 points. On 8/5 vs. L.A. Lakers, in addition to holding LeBron to 19 points, tallied 14 points, four rebounds and a steal. On 1/29 at Sacramento, set a new career mark with 23 points on 8-of-12 shooting, going 5-of-6 from beyond the arc. This makes him just the fourth Thunder rookie to knock down 5+ threes in a single game. In the victory over San Antonio

DECIII A	D SEASON (CAREER HIGH	
		vs. IND	
FGM	16	at UTA	4/13/21
FGA	31	at UTA	4/13/21
3PM	7	at UTA	4/13/21
3PA	12 (3x)	at CHI	2/12/22
FTM	11	at BOS	4/27/21
FTA	14	at CHI	2/12/22
OR	3 (6x)	vs. GSW	2/7/22
DR	8	vs. WAS	8/9/20
		vs. WAS	
AST	5	vs. NYK	3/13/21
STL	6	vs. CHI	1/15/21
TO	7	vs. MIL	2/14/21
BLK	2 (3x)	vs. MIN	1/7/22
PTS	42	at UTA	4/13/21

MIN 36 VS HOU 8/22/20 FGM 10 at HOU 9/2/20 FGA 21 at HOU 9/2/20 3PM 6 at HOU 9/2/20 3PA 12 at HOU 9/2/20	POSTSEA	SON CARE	FR HIGHS	
FGA				8/22/20
3PM 6 at HOU	FGM	10	at HOU	9/2/20
	FGA	21	at HOU	9/2/20
3PΔ 12 at HOLL 9/2/20	3PM	6	at HOU	9/2/20
JI A	3PA	12	at HOU	9/2/20
FTM	FTM	4	at HOU	9/2/20
FTA	FTA	6	at HOU	9/2/20
OR	OR	2 (2x)	at HOU	9/2/20
DR				
TR8vs. HOU8/22/20	TR	8	vs. HOU	8/22/20
AST	AST	2	vs. HOU	8/24/20
STL	STL	1 (2x)	vs. HOU	8/31/20
TO	то	5	vs. HOU	8/31/20
BLK8/22/20	BLK	3	vs. HOU	8/22/20
PTS	PTS	30	at HOU	9/2/20

	Team	G	GS	MIN	FGM-A	3PM-A	FTM-A	OFF	DEF	REB	AST	STL	BLK	TO	PTS	RPG	APG	PPG
Year																		
19-20	OKC	36	28	820	86-218	30-101	42-53	24	57	81	27	31	4	22	244	2.3	0.8	6.8
20-21	OKC	52	52	1543	247-639	113-329	122-164	38	151	189	88	45	19	79	729	3.6	1.7	14.0
21-22	OKC	51	51	1665	293-726	130-391	161-191	38	174	212	88	46	18	88	877	4.2	1.7	17.2
Career		139	131	4028	626-1583	273-821	325-408	100	382	482	203	122	41	189	1850	3.5	1.5	13.3
NBA	PLAYO	FF ST/	ATIST	rics														
																DDO		PPG
Year	Team	G	GS	MIN	FGM-A	3PM-A	FTM-A	OFF	DEF	REB	AST	STL	BLK	TO	PTS	RPG	APG	
Year 2020	Team OKC	G 6	GS 6	MIN 175	FGM-A 27-76	3PM-A 13-50	FTM-A 8-15	OFF 5	DEF 17	22	AS1	SIL 2	BLK 6	15	75	3.7	1.0	12.5

on 2/23, went a perfect 6-for-6 from the field and 2-for-2 from three-point range to tally 15 points, two rebounds, two assists and three steals, tied for the second-best shooting night by a rookie in Oklahoma City history (Diallo 7-7 FG). On 8/3 vs. Denver, logged 10 points, two rebounds, two steals and a block. In the win over Denver on 2/21, tallied 11 points, three steals and two assists without any turnovers. Improved to a 4-0 record as a starter on 1/25 at Minnesota as he set a then career mark with 10 points (3-5 FG, 2-4 3FG, 2-2 FT), two rebounds and two steals. In his first career start on 1/20 at Houston, tallied eight points, two rebounds and two assists. In just his third NBA appearance, earned Player of the Game honors with his nine points and three rebounds, with Jazz players shooting just 39.6 percent while he was on the floor (third best on team). On 1/18 vs. Portland, produced seven points, two assists and two steals. Scored his first NBA points on 12/8 at Portland and grabbed three rebounds. In his NBA debut on 12/6 vs. Minnesota, grabbed a rebound and swiped a steal with 14 seconds remaining in regulation to give OKC a chance to send the game into overtime and ultimately earn the victory. Led the team in rebounding once. Scored in double figures seven times and 20+ points once. Grabbed double digit rebounds once. Sat out 31 games on G League assignment. Two games DNP - Coach's Decision. Missed one game with a right knee sprain.

NBA G LEAGUE CAREER

2019-20: Appeared in 13 games (12 starts) with the Oklahoma City Blue, averaging a teamleading 19.5 points, 4.8 rebounds, 2.6 assists and 0.92 steals in 31.9 minutes, shooting 44.0 percent from the field.

CAREER POSTSEASON

2020: Appeared in six games (all starts), averaging 12.5 points (2nd among rookies), 3.7 rebounds (4th among rookies), 1.0 assist (5th among rookies) and 1.00 block (1st among rookies) in 29.2 minutes per contest. Had a career night on 9/2 at Houston when his 30 points not only marked a Thunder playoff rookie record but were also the most scored in a Game 7 before turning 22 just ahead of LeBron (27) and Kobe (25). Additionally, this stands as the most points by an undrafted rookie in a playoff game and ties the most by any undrafted player in the last 10 years (VanVleet). Set a then playoff career high with 13 points (5-9 FG), three rebounds, an assist, a steal and a block. Missed one game with a right knee sprain.

COLLEGE

Spent one year at Arizona State. 2018-19 (Freshman): Appeared in 34 games (33 starts) and averaged 16.1 points, 4.3 rebounds, 2.3 assists and 1.53 steals in 31.5 minutes per contest, shooting 40.5 percent from the field. Named Pac-12 Freshman of the Year, All-Pac-12 Second Team, Pac-12 All-Defense and Pac-12 All-Freshman, Joined Jahii Carson (2012-13), Ike Diogu (2002-03), Jamal Faulkner (1990-91) and Byron Scott (1979-80) as the only Sun Devils to win FOY. Along with teammate Zylan Cheatham, become just the third and fourth Sun Devils to earn a spot on the All-Defense team. His 53 points in his first two college games were the third-most by a Pac-12 freshman in his first two career games since 1996-97 and only Markelle Fultz (65 in 2016-17) and Tajuan Porter (55 in 2006-07) had more in the last 23 seasons. Ranked fourth in the Pac-12 and led all freshmen in total steals with his 52. Ranked sixth in the conference in points scored with his 547 on the season. Logged nine 20+ point outings. His 145 made free throws were the second-most in the Pac-12. Helped ASU to its best Pac-12 record in nine years.

HIGH SCHOOL

Attended Athlete Institute Prep in Mono, Ontario after attending The Conrad School in Orlando, Florida. Played for Team Canada in the Adidas National Tournament and helped lead his team to the 2016 championship game. Competed at the 2017 NBA Basketball without Borders (First Team selection) and played in the Adidas EuroCamp in Treviso. Was the BioSteel All-Star Game MVP. Participated in the 2018 Nike Hoop Summit with the World Team. Was the nation's No. 25 overall prospect and No. 3 shooting guard.

PERSONAL

Nickname is the Beast. Speaks French and Creole. His favorite movie is "Avengers: Infinity War" and TV show is "Power." Lists Drake as his favorite music artist. His guilty pleasure song is Party in the USA by Miley Cyrus. His pregame routine includes listening to music and praying. Lists Chris Tucker as his celebrity lookalike. His favorite sports team outside of the NBA is Barcelona F.C. The best moment of his career was scoring a career-high 42 points at the Utah Jazz on April 13, 2021.



3

JOSH GIDDEY

Position: Guard Height: 6-8 Weight: 216

NBA YEARS
2nd NBA Season
NBA YEARS
One International Season
PRIOR TO NBA
Adelaide 36ers
BIRTHDATE
10/10/02
BIRTHPLACE
Melbourne, Australia
ACQUIRED
Drafted sixth overall in the 2021 NBA Draft by
Oklahoma City



2021-22 AVERAGES

Appeared in 54 games (all starts), averaging 12.5 points, 7.8 rebounds, 6.4 assists (first on team) and 0.94 steals in 31.5 minutes per game, shooting 41.9 percent from the field.

2021-22 NOTES

Giddey was named to the NBA All-Rookie Second Team, becoming the fourth Thunder player to earn NBA All-Rookie team honors. He led all rookies in assists per game, ranked second in rebounds and seventh in points. Became the fourth rookie in NBA history to average 12+ points. 7+ rebounds and 6+ assists in their rookie season, joining Oscar Robertson (1960-61), Magic Johnson (1979-80) and Ben Simmons (2017-18). He was also one of only eight players to record those averages during the 2021-22 season, six of which were 2022 NBA All-Star selections. Became the ninth player since 2000 to earn the first four Rookie of the Month honors and is the 13th player all-time to accomplish the feat since the award's inception in the 1981-82 season. Was named Western Conference Rookie of the Month for games played in February, where he played in 10 games (all starts) and averaged 16.3 points, 8.7 rebounds and 7.7 assists in 33.4 minutes per game. His rebounds and assists led all rookies for the month, while his points ranked third. First Thunder player to earn Rookie of the Month honors three times after collecting January honors when he started in all 14 games and averaged 13.3 points and a team-high 8.6 rebounds that ranked fourth among all league guards. Scored

674 points for the third-most points by a rookie in Oklahoma City history trailing future MVPs Russell Westbrook (1,256) and James Harden (753). Owns the most rebounds by a rookie in Thunder history with 421 boards and became the fourth Thunder rookie to record at least 50 steals. Became the youngest player to record a triple-double in NBA history when he registered 17 points, 13 rebounds and 14 assists on Jan. 2 vs. Dallas while shooting 7-for-16 from the field, 3-for-5 from threepoint range and tied his career-high four steals. He is the fourth rookie since 1982 to post a 17/13/14 stat line in a game, joining Michael Jordan, Steve Francis and Ben Simmons. He owns the top-four youngest triple-double performances in NBA history and his four career tripledoubles tied Jason Kidd for the sixth-most by a rookie in NBA history. He recorded three consecutive triple-doubles from Feb. 12 - Feb. 16, joining Oscar Robertson as the only rookies in NBA history to record three straight triple-doubles. On 2/16 he recorded 17 points (8-18 FG), 10 rebounds and 10 assists at San Antonio. Posted his third triple-double with a season-high 28 points, 11 rebounds and 12 assists on 2/14 at the New York Knicks. He became the fourth player to record a triple-double in their Madison Square Garden debut, joining Wilt Chamberlain (1968), Magic Johnson (1980) and Chuck Person (1986). He is the youngest player in NBA history to record a 20-point triple-double vs. the Knicks. He became the seventh rookie in NBA history to record back-to-back triple-doubles including the game on 2/12 at Chicago when he registered 11 points, 12 rebounds and 10 assists. He averaged 16.2 points, 9.0 rebounds, and 7.5 assists in 33.0 minutes per game in his

last 10 contests prior to the All-Star break. Recorded the second-most rebounds by a rookie guard before the All-Star break in NBA history (412), trailing only Ben Simmons (420). He was the 12th player in Thunder history to be named to a Rising Stars team and was selected to compete in the 2022 Taco Bell® Skills Challenge at the 71st NBA All-Star weekend. Competed on Team Worthy and grabbed nine of the team's 15 rebounds and accounted for six of their 12 assists as they ultimately fell to Team Isiah, 50-49. He was the only rookie this season to register at least 650 points, 400 rebounds and 300 assists and is the fourth-fastest rookie in NBA history to reach those numbers, doing so in only 53 games, behind Oscar Robertson (40), Alvan Adams (50) and Ben Simmons (52). Broke the Thunder rookie record with 16 double-doubles, which ranked second amongst all rookies this season. Became the first rookie in Thunder history to record three consecutive double-doubles and did so on three sperate occasions. On 2/24 at Phoenix, he posted his 13th game registering at least 15 points, five rebounds and five assists to earn the second-most such games by a Thunder rookie, one game behind Russell Westbrook (14). He recorded the third longest scoring streak

REGULA	R SEASON	CAREER HIGH	
MIN	40	vs. IND	1/28/22
FGM	11	at NYK	2/14/22
FGA	22	at NYK	2/14/22
3PM	4	at BOS	11/20/21
3PA	11	at BKN	1/13/22
FTM	4 (x4)	at PHI 2/11/22	
FTA	6 (x2)	at NYK	2/14/22
OR	6	at MIL	11/19/21
DR	14	vs. LAC	12/18/21
TR	18	vs. LAC	12/18/21
AST	14	vs. DAL	1/2/22
STL	4 (x2)	vs. DAL	1/2/22
то	7	at NYK	2/14/22
BLK	2 (x4)	at HOU	11/29/21
PTS	28	at NYK	2/14/22

NBA	REGUL	AR SE	ASC	N ST	ATISTICS	3												
Year	Team	G	GS	MIN	FGM-A	3PM-A	FTM-A	OFF	DEF	REB	AST	STL	BLK	то	PTS	RPG	APG	PPG
21-22	OKC	54	54	1700	281-670	56-213	56-79	98	323	421	345	51	20	171	674	7.8	6.4	12.5
Career		54	54	1700	281-670	56-213	56-79	98	323	421	345	51	20	171	674	7.8	6.4	12.5

with 10-plus points by a rookie in Oklahoma City history with eight games from 1/2-1/17. Joined LaMelo Ball and LeBron James as the only teenagers in NBA history to reach 100 assists and 100 rebounds in their first 20 games. One of only six NBA players in history to record 18+ rebounds and 10+ assists in a game during their rookie season and the first to do so since Larry Bird in 1979, when he grabbed 18 rebounds and 10 assists on 12/18/21 vs. the Clippers. Posted the longest streak of 4+ assists by a Thunder rookie in franchise history with 12 straight games from 10/22-11/15. On 11/15, he became the youngest rookie in the NBA with a 9/9 game since LeBron James in 2003 when he finished with six points, nine rebounds, nine assists and two blocks vs. Miami. Recorded his first career double-double with 18 points (7-13 FG, 2-5 3FG) and 10 assists on 10/27, becoming the second youngest player in NBA history to record 10 assists in a game at 19 years and 17 days old, following LeBron James (18 years, 355 days). First player in Thunder history to record 20+ rebounds and 20+ points through the first three games of a rookie campaign and the first to record at least 25 assists through five games of a rookie season. One of only 16 NBA players since 2001 to average 9+ points, 6+ rebounds and 6+ assists through the first 10 games of their rookie season and first to do so since Trae Young in 2018. Became the first rookie in Thunder history to record at least 10 rebounds in the season opener. Made his NBA debut in the Thunder's season opener and finished with four points, 10 rebounds and three assists on 10/20. He is only the second rookie to start in the season opener in Oklahoma City history.

INTERNATIONAL CAREER

2020-21: Appeared in 28 games with the Adelaide 36ers and averaged 10.9 points,

7.6 assists, 7.3 rebounds and 1.14 steals in 32.1 minutes per game. Led the league in assists and finished sixth in rebounding and 10th in steals. Became the youngest player to record a triple-double in an NBL game, with 12 points, 10 rebounds and 10 assists against the New Zealand Breakers (April 25). Second NBL player since 2005 to post back-to-back triple-doubles, joining LaMelo Ball in 2019-20. Recorded three triple-doubles in 2020-21, the youngest player in NBL history to achieve that feat. 2018-19: Played for Basketball Australia Centre of Excellence in NBL1, Australia's 2nd Division. In eight games, averaged 6.4 points, 2.6 rebounds and 2.4 assists in 16.4 minutes per game.

INTERNATIONAL HIGHLIGHTS

2020-21 Rookie of the Year in Australia's National Basketball League. 2020-21 NBL assists leader (7.6 apg). Attended the NBA Global Academy in Canberra, Australia, in 2019-20. The first NBA Global Academy graduate to be selected in the NBA Draft. Named MVP of the 2020 Torneo Junior Ciutat de L'Hospitalet, a tournament featuring top junior teams from around the world. At the 2019 NBA Academy Games, ranked first in the event in assists (4.2 apg), third in steals (2.2 spg) and fifth in scoring (10.0 ppg). Participated in the Basketball Without Borders Global Camp during NBA All-Star 2020 in Chicago.

PERSONAL

Son of Warrick and Kim and brother to Hannah, Neve and Ella. He is the secondoldest child in his family. His father, Warrick, was a standout player and coach in the NBL for the Melbourne Tigers while his mother, Kim, played in the WNBL for the Melbourne Tigers. Lists Chase Stokes, John B in the series Outer Banks, as his celebrity lookalike. Wanted to be an AFL footballer when he was a kid.





HEIGHT: 6-6

NBA YEARS

5th NBA Season

PRIOR TO NBA

Kentucky

BIRTHDATE 7/12/98

BIRTHPLACE Toronto, Canada

ACQUIRED

From the LA Clippers along with Danilo Gallinari, three Clippers' first-round draft picks (2022, 2024 and 2026), two first-round picks via Miami (2021 and 2023) and the right to two first-round pick swaps (2023 and 2025) in exchange for Paul George on 7/10/19.



CAREER AVERAGES

Appeared in 243 career NBA games (234 starts) with Oklahoma City and the LA Clippers, averaging 18.2 points, 4.5 rebounds, 4.3 assists and 1.1 steals in 31.8 minutes per game, shooting .473 percent from the floor, .348 percent from three-point range and .807 percent from the charity stripe.

2021-22 AVERAGES

Appeared in 56 games (all starts), averaging a team-best 24.5 points, 5.9 assists and 5.0 rebounds in 34.7 minutes, shooting .453 percent from the floor and .810 from the free throw line.

2021-22 NOTES

Ranked second in the league with 13.9 drive points per game. Shot a single-season career high 81.0 percent from the free throw line, which ranked 10th in the NBA with a minimum 400 attempted free throws. Became the fourth player in Thunder history to average 20+ points in multiple seasons including 23.7 points per game during the 2020-21 season. Posted a career-high seven-straight games scoring 25+ points from 2/24-3/8. During that span, he matched his career-high streak scoring 30+ points in three consecutive games, twice, from 2/24-2/28 and 3/4-3/8. Scored at least 20 points in 38 games, only three additional Thunder players have recorded more such games in a single season (Kevin Durant, Russell Westbrook, Paul George), Registered his second career triple-double when he scored 27 points (10-24 FG, 7-7 FT), a season-high 11 rebounds and 12 assists on 12/22 vs. Denver, becoming the fourth Thunder player to record multiple triple-doubles. Knocked down a season-high 89 three-pointers and moved into the top-10 on the Thunder's all-time made three-pointers list with 247 threes, trailing No. 9 Dennis Schroder (249). Scored 31 points (13point territory for the first time in his career and dished out nine assists on 3/21 vs. Boston. It marked his 20th game with 30-plus points on the year, which ranks 12th in a single season in Oklahoma City history. Scored 30+ points in 10 of his last 13 games played post All-Star break and averaged 30.4 points, 5.8 rebounds and 7.3 assists while shooting 54.2 from the field and a 39.3 3-point percentage in 35.0 minutes per game. On 3/8, scored 33 points and dished out a career-high 14 assists, marking his sixth double-double of the season and his fourth career double-double with 30+ points and 10+ assists which is the second most such games in Thunder history, behind only Russell Westbrook. Scored a team-high 29 points along with seven rebounds, five assists, two steals and a block on 3/2, leading the Thunder to its first win in Denver since 2017. He posted back-to-back games with at least 35 points for the first time in his career when he scored 36 points (13-24 FG, 9-12 FT) on 2/25 and 37 points (12-16 FG, 3-3 3FG, 10-14 FT) on 2/28. His performance on 2/28 vs. Sacramento also marked his fifth double-double this season as he finished with 10 assists and seven rebounds. Recorded at least one steal in 11 straight games for the second longest streak in his career following his 13 consecutive games that started his rookie season and ran into his second year. On 1/24, he averaged 27.8 points, 48.4 FG%, 5.4 rebounds, 7.3 assists, and 1.8 steals over an eight-game span, marking the fifth time in his career, he averaged 27 points on better then 45 percent shooting over eight games. Recorded a double-double with 33 points (11-18 FG, 9-10 FT) 10 rebounds and nine assists on 1/13 at Brooklyn. Dished out 13 assists on 12/6 at Detroit and finished 30 points, marking his second career double-double with 10+ assists and 30+ points. Scored a season-high

23 FG) and went a perfect 4-for-4 from three-

39 points on 12/1, just three shy of his careerbest outing, behind a 12-for-26 shooting night including a career-high 14 made free throws. Scored 29 points in the home opener on 9-of-19 shooting from the field and went 10-of-12 from the free-throw line, marking his eighth career game with 10-plus free throws made.

NBA CAREER

2020-21: Led Oklahoma City in scoring 29 times, in assists 26 times and in rebounding four times. Posted 33 10-point games, 25 20-point games, 10 30-point games and one 40-point game. Grabbed double-digit rebounds once and dished out double-figure assists twice for three double-doubles on the season. On 3/22 at Minnesota, went 4-for-6 from three to

		CAREER HIGH	
MIN	44	vs. CHI	1/15/21
FGM	14 (2x)	at SAS	3/16/22
FGA	26	vs. HOU	12/1/21
3PM	6	vs. SAS	2/24/21
3PA	12	at MIL	11/19/21
FTM	14 (2x)	at SAC	12/28/21
FTA	17	at SAC	12/28/21
OR	4	at NYK	1/8/21
DR	18	at MIN	1/13/20
TR	20	at MIN	1/13/20
AST	14	vs. MIL	3/8/22
STL	5	at NOP	1/6/21
TO	8	at CHI	3/16/21
BLK	4	vs. CHA	1/8/19
PTS	42	vs. SAS	2/24/21

PLAYOFF CAREER HIGH	
MIN48vs. HOU	.8/22/20
FGM 9 (3x)vs. HOU	
FGAvs. HOU	
3PM 3 (5x) at HOU	
3PA 7 (2x)vs. HOU	
FTM at HOUat	
FTA at HOU at HOU	
OR 2 (2x)vs. HOU	
DRvs. HOU	
TRvs. HOU	
AST 6 (4x)vs. HOU	
STL 4 (2x)vs. HOU	
TO 4 (2x)vs. HOU	
BLKat GSWat GSW	
PTSat HOUat HOU	.8/20/20

Year	Team	G	GS	MIN	FGM-A	3PM-A	FTM-A	OFF	DEF	REB	AST	STL	BLK	TO	PTS	RPG	APG	PP
18-19	LAC	82	73	2174	341-716	51-139	156-195	57	175	232	270	96	45	141	889	2.8	3.3	10
19-20	OKC	70	70	2428	478-1015	87-251	288-357	47	365	412	232	79	47	134	1331	5.9	3.3	19
20-21	OKC	35	35	1180	287-565	71-170	185-229	19	147	166	207	27	23	106	830	4.7	5.9	23
21-22	OKC	56	56	1942	477-1052	89-297	328-405	37	241	278	331	71	46	154	1371	5.0	5.9	24
Career	-	243	234	7724	1583-3348	298-857	957-1186	160	928	1088	1040	273	161	535	4421	4.5	4.3	18
NRA	PLAYOR	F STA	TIST	rics														
NDA																		
	Team	G	GS	MIN	FGM-A	3PM-A	FTM-A	OFF	DEF	REB	AST	STL	BLK	TO	PTS	RPG	APG	PF
Year	Team LAC	G 6	GS 6	MIN 173	FGM-A 28-60	3PM-A 9-18	FTM-A 17-20	OFF 4	DEF 12	REB 16	AST 19	STL 6	BLK 5	TO 5	PTS 82	RPG 2.7	APG 3.2	
Year 2019 2020		_																13 16

record 31 points, four assists, three rebounds and two blocks. In the win over Memphis on 3/14, notched 30 points (4-6 3FG, 10-11 FT), five assists and four rebounds. In the win over Dallas on 3/11, notched 32 points and six assists, shooting 11-of-22 from the floor and 9-of-9 from the line. On 3/4 at San Antonio, finished with 33 points, eight assists and three rebounds, shooting 11-of-19 from the field. In the win over San Antonio on 2/24, set a new career mark with 42 points, eight rebounds and four assists, knocking down a career-high 6-of-11 from long range. On 2/21 at Cleveland, recorded 31 points (9-15 FG, 3-3 3FG, 10-12 FT), nine assists and four rebounds. On 2/8 at L.A. Lakers, notched 29 points (4-8 3FG, 5-5 FT), a team-leading 10 assists and seven rebounds. In the win over Portland on 1/25, dished out his 600th-career assist, making him one of seven players since he entered the league in 2018 and the only one in his draft class with as many assists, 700+ rebounds and 175+ steals (Beal, Butler, Harden, Jokic, Simmons, Westbrook). Logged his third 30+ point performance this season with 30 points (11-20 FG, 6-6 FT), eight assists, three rebounds and two steals. Set a new career high on 1/15 vs. Chicago, registering 33 points on 13-of-19 shooting, a career-high-tying 10 assists and five rebounds. On 1/8 at New York, produced his first doubledouble of the season with a game-leading 25 points and 10 rebounds along with seven assists and a block, going a perfect 3-for-3 from three. On 1/6 at New Orleans, led Oklahoma City with 21 points, nine assists, five rebounds and a career-best five steals. On 12/29 vs. Orlando, went 8-of-10 from the field, a perfect 3-for-3 from three-point range and 4-of-5 from the free throw line to register 23 points, seven rebounds and seven assists. Sat out six games with a left knee sprain. Missed one game with a left quad contusion. Sat out one game with right shoulder soreness. Missed 29 games with right foot plantar fasciitis. 2019-20: Appeared in 70 games (all starts) and averaged a teamleading 19.0 points, 5.9 rebounds, 3.3 assists and 1.13 steals in 34.7 minutes, shooting 47.1 percent from the field and 80.7 percent from the free throw line. On 1/13 at Minnesota, posted his first career triple-double with 20 points.

a career-best 20 rebounds and 10 assists, becoming the fourth player in NBA history to log a 20/20 triple-double as a sophomore (Shaq, Barkley, Robertson). He is also just the third guard in the last 25 years to post a 20-point/20rebound game (Simmons, Westbrook) and the fifth Thunder player to register a triple-double (Durant, George, Ibaka, Westbrook). In the win at Toronto on 12/29, led all players with 32 points (12-21 FG, 3-5 3FG, 5-6 FT), seven rebounds and three steals. In the comeback win over the Clippers on 12/22, tied his career mark from the game before with a game-high 32 points. On 12/20 vs. Phoenix, set a new career mark with a game-best 32 points on 13-of-18 shooting from the field and 2-for-2 shooting from three-point range. On 12/8 at Portland. nearly logged a double-double with his teambest-tying 21 points and nine rebounds. On 12/6 vs. Minnesota, was one of five Thunder players with 20+ points as he set a new career-high with 29 points, five rebounds and two assists, shooting a career and game-best 12-for-12 from the free throw line. This marked the first time in Thunder history and the first time in the league since March 2004 (Atlanta) that a team has had five players with 20+ points each. On 11/22 vs. L.A. Lakers, led the team with 24 points (10-18 FG, 2-2 3FG, 2-2 FT), seven rebounds and four assists. On 11/10 vs. Milwaukee, tallied 22 points on 4-for-6 shooting from deep, six rebounds, a team-best-tying six assists and two steals. On 10/25 vs. Washington, set a new career high in scoring for the second straight game with his game-leading 28 points on 10of-17 shooting, seven rebounds, four assists, two steals and three blocks. On 10/23 at Utah, posted a team-leading and then-career-best 26 points, the second-most ever scored in a Thunder debut (George, 28). He is also just the third Thunder player to lead the team in scoring in his team debut (George, Westbrook). Led the team in scoring 18 times, rebounding 12 times and assists seven times. Logged one tripledouble and nine double-doubles. Scored 10+ points 66 times. 20+ points 34 times and 30+ points three times. Grabbed double-digit boards nine times and double figure assists once. Missed one game with a right hip contusion. Sat out one game with a right calf contusion.

2018-19: Appeared in all 82 games (73 starts) with the LA Clippers, averaging 10.8 points, 2.8 rebounds, 3.3 assists and 1.17 steals in 26.5 minutes per contest, shooting 47.6 percent from the field, 36.7 percent from three-point range and 80.0 percent from the charity stripe. Led all rookies on +.500 teams in scoring and minutes played. He ended the season by scoring 20 or more points in four of the last seven games while also scoring in double figures in 17 of the final 20 games of the 2018-19 season. Led NBA in three-point shooting in March (59.4). No rookie in NBA history has matched his season stat line in points, rebounds, assists, field goal percentage, three-point percentage and free throw percentage. Appeared in the 2019 MTN DEW ICE Rising Stars Challenge during the 2019 All-Star weekend. On 1/8 vs. Charlotte. became the only rookie guard to log at least four blocks and two steals in under 22 minutes of playing time since at least 1974-75. On 11/12 vs. Golden State, became the only rookie in Clippers history to log at least 18 points, 70 percent shooting, five rebounds, three assists, two steals and one block. Made his first career start on 11/5 vs. Minnesota. On 10/17 vs. Denver, became the 20th player in Clippers history to reach double-digit scoring in his NBA debut.

CAREER POSTSEASON

Appeared in 13 career postseason games (all starts) with the Clippers and Thunder and averaged 15.1 points, 4.1 rebounds, 3.7 assists and 1.00 steal in 34.8 minutes per contest, shooting 44.7 percent from the field, 43.4 percent from long range and 90.7 percent from the free throw line. 2020: Appeared in seven games (all starts) with the Thunder, averaging 16.3 points, 5.3 rebounds and 4.1 assists in 39.9 minutes, shooting 43.3 percent from the floor, 40.0 percent from three and 95.7 percent from the line (5th in NBA). On 8/24 vs. Houston, logged a double-double with his 18 points and 12 rebounds while dishing out six assists. On 8/20 at Houston, set a new playoff career mark and led all scorers with 31 points (9-17FG, 3-7 3FG 10-11 FT), six rebounds and two assists. 2019: Appeared in six games (all starts) with the Clippers and averaged 13.7 points, 2.7

rebounds, 3.2 assists and 1.00 steal in 28.8 minutes per game, shooting 46.7 percent from the floor, 50.0 percent from long range and 85.0 percent from the stripe. On 4/21 vs. Golden State, recorded a playoff career high of 25 points, marking the most points scored by a Clippers rookie in a postseason game. On 4/13 at Golden State, scored 18 points, marking the most by any Clippers rookie in their playoff debut in franchise history. He's also just the 17th rookie in NBA history to score at least as many points in under 35 minutes in their playoff debut and the first since Ben Gordon on 4/24/05.

COLLEGE

2017-18 (Freshman): In his lone season at Kentucky, appeared in 37 games (24 starts) and recorded averages of 14.4 points, 4.1 rebounds, 5.1 assists and 1.65 steals in 33.7 minutes per contest, shooting 48.5 percent from the field, 40.4 percent from beyond the arc and 81.7 percent from the free throw line. Led the team in assists (189), steals (61) and three-point field goal percentage. One of only three freshmen in Kentucky history to record 61 or more steals. Ranked second on the team in points (532). Earned 2018 SEC Tournament MVP. Named to All-SEC Freshman Team and the All-SEC Second Team. Was named SEC Freshman of the Week (1/15).

PERSONAL

His mother represented Canada during the 1992 Summer Olympics in track. Has one younger brother, Thomasi. Moved from Toronto to Chattanooga, Tenn. in high school. In 2016, was a member of the Canadian U18 National Team. His first job was to referee elementary school basketball as a teenager. Knows all of the words to Do Not Disturb by Drake by heart. His favorite meal is his mother's homemade lasagna. Has a strong interest in fashion and design. Enjoys drawing both cartoons and fashion designs. His favorite non-NBA team is Paris Saint-Germain F.C. His favorite community service event was his backpack giveaway in his hometown. Qualifying for the playoffs for the first time his rookie season was the best moment of his career.



7

CHET HOLMGREN

Position: Forward/Center Height: 7-1 Weight: 195

NBA YEARS Rookie

COLLEGE Gonzaga

BIRTHDATE 05/01/02

BIRTHPLACE Minneapolis, MN

ACQUIRED

Drafted second overall by the Oklahoma City Thunder



2021-22 AVERAGES

Played one season with the Gonzaga Bulldogs, appearing in 32 games (31 starts), averaging 14.1 points, 9.9 rebounds and 3.66 blocks in 26.8 minutes per game.

COLLEGE

Freshman (2021-22): Holmgren was awarded the 2021-22 WCC Defensive Player of the Year, WCC Newcomer of the Year and was named to the 2021-22 All-America Second Team by AP and Sporting News, Was named WCC Freshman of the Week nine times throughout the season and was tabbed a First Team All-WCC selection. Ranked fourth in the nation in blocks (3.66 bpg) and led the WCC in blocks, rebounding and field goal percentage (60.7). Amassed 117 blocks on the season, which tied the Gonzaga and WCC single-season records, both set by Brandon Clarke in 2018-19. His 13 double-doubles ranked 21 in the country. Led Gonzaga (28-4) to a WCC Championship and earned a No. 1 seed in the NCAA Tournament, ultimately making its seventh-straight Sweet 16 appearance. Totaled 13 blocks in the NCAA Tournament, which ranks fourth in program history. Grabbed 17 rebounds against Georgia State in the first round of the NCAA Tournament, which matched the record for most rebounds in a single tournament game in Gonzaga history. He finished that game with 19 points, five assists, two steals and a program record seven blocks. In addition to his list of awards, he was a finalist for the Naismith Defensive Player of the Year, Karl Malone Power Forward of the Year and a Wooden Award National Finalist.

HIGH SCHOOL

After being a part of a four-time state championship team, Holmgren was named the Gatorade National Player of the Year, Naismith Prep Player of the Year, Morgan Wootten National Player of the Year, Sports Illustrated All-American Player of the Year, MaxPreps National Player of the Year, and a McDonald's All-American. Averaged 21.0 points and 12.3 rebounds per game during his senior season while leading the Redhawks to the Class 3A state championship. Finished his prep career with 1,567 points, 964 rebounds and 456 blocked shots while helping Minnehaha Academy compile a 128-15 record during his time with the program. One of 12 players named to the 2021 USA Basketball Men's U19 World Cup Team roster. Won a gold medal at 2021 U19 World Cup in Latvia with Team USA and averaged 11.9 points, 6.1 rebounds, 3.3 assists and 2.7 blocks per game en route to earning tournament MVP honors.

PERSONAL

Father, Dave, played collegiately at Minnesota as a 7-foot center. Dave has famously recorded all of Chet's games with a personal camcorder since he was in the sixth grade.

REGULA	AR SEASON (CAREER HIGH	
MIN	32	vs. CLE	4/8/21
FGM	9	vs. CLE	4/8/21
FGA	16	vs. CLE	4/8/21
3PM	6	at ATL	3/18/21
3PA	9 (2x)	at UTA	4/13/21
		at LAL	
		at LAL	
		vs. DAL	
		at WAS	
		vs. MEM	
		vs. ATL	
		at CHA	
		at ORL	
		vs. CHA	
		at GSW	
F13	23 (2x)	at GSVV	5/6/21

COL	LEGIATE	REG	ULA	R SEA	SON ST	ATISTIC	cs											
Year	Team	G	GS	MIN	FGM-A	3PM-A	FTM-A	OFF	DEF	REB	AST	STL	BLK	то	PTS	RPG	APG	PPG
21-22	Gonzaga	32	31	861	170-280	41-105	71-99	57	260	317	61	26	117	61	452	9.9	1.9	14.1
Career	-	32	31	861	170-280	41-105	71-99	57	260	317	61	26	117	61	452	9.9	1.9	14.1



NBA YEARS
2nd NBA Season

COLLEGE
Florida

BIRTHDATE
02/03/01

BIRTHPLACE
Gainesville, Fla.

ACQUIRED
Drafted 18th overall by Oklahoma City



2021-22 AVERAGES

Appeared in 60 games (26 starts), averaging 10.4 points, 2.9 rebounds and 1.5 assists while shooting 39.3 percent from the field in 22.8 minutes per game

Among official rookie league leaders, he ranked

2021-22 NOTES

10th in points, 8th in three-point field goal percentage (.360) and 9th in free throw percentage (.793). One of six rookies to shoot at least 39 percent from the field and 36 percent from threepoint territory (min. 50 GP) this season. Posted the third-best scoring average by a Thunder rookie with at least 20 games played and started the ninth most games by a rookie. Scored 20-plus points in seven games this season and posted a pair of 30-point performances, including a Thunder rookie record 35 points on 3/21. Ranks sixth with 171 total rebounds by a rookie guard in Thunder history. Recorded six games with 20+ points while shooting at least 50.0 percent from the field, tied for the fifth-most games by an NBA rookie. Closed out the season on a hot streak, averaging 21.8 points over a five-game span (3/18-3/26), which led all rookies in points per game over that time. On 3/21 vs. Boston, he opened the game going a perfect 7-for-7 from beyond the arc, which tied the most made threes in a single half by an NBA rookie since 1979 and is the only one to connect on all seven attempts. He finished with a career-high 35 points (13-21 FG, 7-12 3FG, 2-3 FT), seven rebounds and four assists as he posted the third-highest scoring game by a rookie this year. He scored 23 points in the second quarter, breaking his own previous mark for the most points scored in a quarter by a rookie in Thunder history. He also broke the Thunder rookie record with 26 points in a half, which was the third-most points in any half by a rookie this year. Joins Russell Westbrook as the only two Thunder players to score at least 20 points in a half in two-or-more games during their rookie campaign. Posted the two highest scoring guarters by a rookie this season, including his 20-point effort in the second quarter on 3/18 vs. Miami when he shot 8-of-11 from the field with four made three-pointers. He became the first Thunder rookie to score 20plus points in a quarter and tied the second most points in a half with 22. Matched his season-high six assists vs. Charlotte on 3/14 and finished with 13 points and five rebounds. On 2/24, he tallied 11 points, five rebounds, six assists and a season-high

four steals against the Suns, becoming the second rookie to record such a stat line in Thunder history, along with teammate Josh Giddey. Scored 24 points while shooting 10-for-20 from the field and grabbed six rebounds with three assists at San Antonio on 2/16. Scored a then-season-high 30 points while shooting 9-for-16 from the field, 4-for-7 from threepoint range and 8-for-8 from the line on 2/14 at New York. Recorded 29 points at Dallas on 2/2 behind six made threes and seven free throws in a seasonhigh 41 minutes of action. Scored 19 points on 8-of-15 shooting and grabbed three rebounds on 12/10 vs. the Lakers. Started his first NBA game on 12/1 and finished with 11 points and two rebounds in 32 minutes. Scored nine points in his NBA debut while going 4-for-7 from the floor with one three-pointer in the season opener on 10/20.

COLLEGE

Averaged 10.2 points and 3.6 rebounds in 53 games (28 starts) over his two seasons at Florida. He ranked sixth in the SEC in assists, and free throw percentage. Was named to the 2020-21 All-SEC Coaches First Team and AP Second Team. Increased his scoring averaged by 10.7 points per game from his freshman to sophomore season, the largest single-season jump by a Gator over the past 25 years, topping Joakim Noah in 2005-06 (10.6-point scoring increase). The 2019 McDonald's All-American was rated a five-star prospect by 247Sports and a four-star recruit by ESPN. 2020-21 (Sophomore): Led the team in scoring with 16.0 points per game and total assists with 83 and ranked second in rebounds per game at 5.6 and 45 threepoint field goals made. Ranked eighth in the SEC in scoring averages, 18th in rebounding, sixth in defensive rebounds, sixth in free throw percentage (.831), sixth in assists and 10th in minutes per game. Finished the season averaging 20.9 points over his final seven appearances. Posted a careerhigh 30-point performance vs. Tennessee, marking just the third 30-point game by a Gator in SEC Tournament history (Anthony Roberson, Kenyan Weaks). One of three Gators over the past 25 seasons to post four consecutive 20-point performances. joining Nick Calathes and Matt Walsh. The first player with at least 22 points, seven rebounds and six assists in an SEC Tournament game since Texas A&M's Alex Caruso in 2014, turning in that stat line vs. Vanderbilt. Earned SEC Player of the Week after wins at Auburn and Kentucky, as he became the only Gator dating back to 1970 to lead the team outright in points and rebounds in back-to-back wins with

both games on the road. In the win at Auburn, had 19 points and 13 rebounds, his first career doubledouble, one of three Gators over the past 10 seasons to put up a 19/13 game, along with Kerry Blackshear and Dorian Finney-Smith, who each did so twice. He and Nick Calathes are the only Florida guards with a 19/13 game dating back to 1996 (Donovan/White years). Recorded 21 points in the win at Kentucky, including 14 in the second half, and scored 11 of the Gators' final 20 points including the game-winning free throws with 10 seconds remaining. Went for a then-career-high 24 points at Georgia, helping the Gators to a 92-84 win, the most points by Florida at Georgia in regulation since 1994. He became the first Gator with at least 19 points and five steals in a game since Michael Frazier (2/3/15 at Vanderbilt). **2019-20 (Freshman):** Averaged 5.3 points and 1.9 rebounds in 29 appearances with four starts. Started his Florida debut, the third Gator in five seasons under Mike White to do so (KeVaughn Allen, Andrew Nembhard). Had a major hand in Florida's 22-point comeback vs. Georgia, scoring all 11 of his points in the second half. Shot 3-for-4 from 3-point range with 13 points at Kentucky. Had 13 points and four rebounds in the Gators' win vs. Providence in Brooklyn. Dished a season-high three assists in the road win at Vanderbilt.

PERSONAL

Son of Albert Mann and Tai Bey, and his siblings are Nas, Layla, Aniaya, MJ and Christian. Holding a handstand is one of his hidden talents. Listens to music as part of his pregame routine. Hitting the game-winning shot against Virginia Tech is the highlight of his basketball career so far. His celebrity lookalike is DJ Wilson. Airplanes by B.O.B is his guilty pleasure song. Recently binge watched Squid Game on Netflix.

REGULAR SEASON CAREER HIGH	
MIN41 at DAL2/2/22	
FGM 13vs. BOS 3/21/22	
FGA 21 vs. BOS 3/21/22	
3PM7vs. BOS 3/21/22	
3PA 12vs. BOS 3/21/22	
FTM 8 at NYK	
FTA 8 (x2) at NYK2/14/22	
OR	
DR	
TR	
AST 6 (x2) vs. CHA3/14/22	
STL 4 vs. PHO	
TO	
BLK 1 (x12) at DEN	
PTSvs. BOS3/21/22	

NBA	REGUL	AR SE	ASO	N ST	ATISTICS	3												
Year 21-22	Team	G	GS	MIN	FGM-A	3PM-A	FTM-A	OFF	DEF	REB	AST	STL	BLK	то	PTS	RPG	APG	PPG
21-22	OKC	60	26	1367	231-588	98-272	65-82	25	146	171	91	47	12	71	625	2.9	1.5	10.4
Career	60	26	13672	31-588	98-272	65-82	25	146	171	91	47	12	71	625	2.9	1.5	10.4	



NBA YEARS
10th NBA Season
PRIOR TO NBA
Bucknell
BIRTHDATE
7/1/91
BIRTHPLACE
St. Louis Park, Minn.
ACQUIRED
Resigned on 8/4/22. Signed as a free agent on 7/10/19.



CAREER AVERAGES

Appeared in 432 career games (30 starts) with the Hawks, 76ers, Lakers and Thunder, averaging 6.2 points and 3.2 rebounds in 15.5 minutes per contest, shooting 45.8 percent from the floor, 37.7 percent from beyond the arc and 84.7 percent from the free throw line.

2021-22 AVERAGES

Appeared in 43 games and averaged 8.0 points, the second most in a single season in his career, and 3.0 rebounds while shooting 45.6 percent from the field and a career-best 42.9 percent from three-point territory in 13.8 minutes per game.

2021-22 NOTES

Scored 11 points and grabbed five rebounds on 2/4 vs. Portland, marking his 11th double-figure scoring game this season. Recorded multiple blocks in six games this season, including a season-best three blocks on 1/5 at Minnesota. In 125 career games with the Thunder, he is shooting 43.9 percent from the field and 86.1 percent from the line. Shot 100 percent from three-point range five times this season, including a perfect 4-for-4 mark at Brooklyn on 1/13 where he finished with 14 points and matched his third-highest output on the year. Reached 2.500 career points on 12/18 vs. the Clippers. Scored 20-plus points for the fifth time in his career when he tallied a season-high 20 points while going 5-for-6 from the field, 3-for-4 from deep and 7-for-9 from the line on 11/7 vs. San Antonio. On 11/1 at the Clippers, he scored eight points, grabbed seven rebounds and dished out a season-high three assists in 24.5 minutes of action. Matched his career best nine rebounds at Milwaukee on 11/19. Tied for a team-high 13 points after going 5-for-7 from the field at Houston on 10/22.

NBA CAREER

2020-21: Appeared in 35 games, averaging a career-high 9.7 points, and 3.8 rebounds in 18.4 minutes, shooting 44.6 percent from the field, 37.0 percent from three-point range and 91.7 percent from the free throw line. Hit at least one three-pointer in 30 of his 35 appearances. Led the team in rebounding once. Scored in double figures 15 times and scored 20+ points three times. On 2/21 at Cleveland, produced 13 points and five rebounds,

draining three shots from beyond the arc. On 2/17 at Memphis, registered 21 points and three rebounds, shooting 7-of-11 from the field and 5-of-9 from beyond the arc. In the win over Minnesota on 2/6. nearly notched a career scoring night with his 22 points and four rebounds, shooting 7-for-12 from the field and a perfect 6-for-6 from the charity stripe. On 1/25 at Portland, drained a career-best six shots from beyond the arc and went 8-of-12 from the field to record 23 points, his highest scoring game in a Thunder iersey. In the same game, he hit his 300thcareer three-point shot, making him the sixth player in his draft class with as many threes made and 150+ blocks. On 1/6 at New Orleans, led the OKC bench efforts with 18 points, three rebounds and a block. shooting 6-of-9 from the field and 5-of-7 from threepoint range. Sat out eight games (coach's decision). Missed one game on concussion protocol. Sat out 28 games with a right ankle sprain.

2019-20 Appeared in 47 games (two starts) with Oklahoma City and averaged 4.8 points and 2.3 rebounds in 12.2 minutes per contest, shooting 40.7 percent from the field, 37.8 percent from three and 81.8 percent from the line. On 8/12 vs. Miami, hit the game-winning three-pointer and grabbed five boards. In his second start with OKC on 8/10 at Phoenix, went 3-of-6 from three-point range to register 11 points, four rebounds, four assists and a steal. On 8/9 vs. Washington, drained a seasonhigh-tying four shots from beyond the arc to tally 14 points in his first Thunder start. In the win over San Antonio on 2/23, scored seven points (3-3 FG) and grabbed two rebounds in just four minutes of action. On 2/13 at New Orleans, went a perfect 4-for-4 from the floor to tally 10 points and two blocks. On 1/24 vs. Atlanta, recorded 14 points (5-7 FG, 4-6 3FG), three rebounds and two assists. On 1/22 at Orlando, went 5-of-6 from the field and a perfect 4-of-4 from beyond the arc to register 14 points. On 1/15 vs. Toronto, nearly tied his career best with 17 points. four rebounds and three assists, shooting 3-for-7 from long range. On 1/10 vs. Milwaukee, knocked down a game-best-tying four shots from beyond the arc, finishing with 12 points, three rebounds and three assists. On 11/9 vs. Golden State, went 3-of-5 from three to tally nine points and four rebounds. On 10/23 at Utah, recorded four points, four rebounds, two assists and two blocks. Scored in double figures nine times. Logged 23 DNP – Coach's Decision. Missed two games on concussion protocol. 2018-19Appeared in 64 games (10 starts) with Philadelphia and the Los Angeles Lakers, registering averages of 7.0 points, 3.8 rebounds and 1.2 assists in 20.4 minutes per contest. Played in 47 games (six starts) with the 76ers, averaging 7.4 points, 4.3 rebounds and 1.3 assists in 22.1 minutes. In 17 games (four starts) with the Lakers, averaged 5.9

REGULA	R SEASON (CAREER HIGH	
MIN	38	vs. UTA	4/7/19
FGM	8 (3x)	at POR	1/25/21
FGA	14	vs. IND	2/28/18
3PM	6	at POR	1/25/21
3PA	11	vs. CHI	1/24/22
FTM	9	vs. PHX	11/19/18
FTA	11	vs. PHX	11/19/18
OR	6 (2x)	vs. IND	2/28/18
DR	9 (2x)	at MIL	11/19/21
TR	13	at DET	3/31/15
AST	7	at LAL	2/10/21
STL	4	vs. PHX	4/7/15
TO	4 (2x)	at BKN	11/4/18
BLK	4 (2x)	at MIA	2/28/15
PTS	24	at MIN	3/28/18

DI AVOEI	CAREERI	uou.	
	F CAREER H		
		at WAS	
FGM	4 (3x)	at CLE	5/4/16
FGA	6	at WAS	4/19/17
3PM	2	at CLE	5/4/16
3PA	2 (4x)	at CLE	5/4/16
FTM	4	at WAS	4/19/17
FTA	4 (2x)	vs. WAS	4/22/17
OR	4	vs. WAS	4/22/17
DR	6	at WAS	4/19/17
TR	6 (2x)	at WAS	4/19/17
AST	1 (7x)	at HOU	8/29/20
STL	1 (2x)	vs. WAS	4/22/17
TO	2 (2x)	vs. BOS	4/19/16
BLK	2	at WAS	4/19/17

NBA	REGUL/	AR SE	ASU	N SI	AHSHC	5												
Year	Team	G	GS	MIN	FGM-A	3PM-A	FTM-A	OFF	DEF	REB	AST	STL	BLK	TO	PTS	RPG	APG	PPG
13-14	ATL	20	0	215	31-73	0-3	14-14	17	35	52	7	3	10	12	76	2.6	0.4	3.8
14-15	ATL	40	8	502	83-151	9-22	22-25	52	67	119	25	16	19	21	197	3.0	0.6	4.9
15-16	ATL	60	0	565	76-152	12-39	31-39	38	79	117	34	13	27	27	195	2.0	0.6	3.3
16-17	ATL	70	3	1237	170-337	46-110	49-64	76	164	240	95	30	41	55	435	3.4	1.4	6.2
17-18	ATL	53	7	1060	143-312	62-167	57-62	56	174	230	51	31	27	42	405	4.3	1.0	7.6
18-19	PHI/LAL	64	10	1306	145-361	89-256	70-85	57	187	244	76	22	38	48	449	3.8	1.2	7.0
19-20	OKC	47	2	572	77-189	54-143	18-22	16	92	108	40	9	12	17	226	2.3	0.9	4.8
20-21	OKC	35	0	645	119-267	68-184	33-36	19	113	132	28	8	11	21	339	3.8	0.8	9.7
21-22	OKC	43	0	592	113-248	70-163	48-57	21	108	129	22	18	26	14	344	3.0	0.5	8.0
Career		432	30	6694	957-2090	410-1087	342-404	352	1019	1371	378	150	211	257	2666	3.2	0.9	6.2
NBA	PLAYOF	F STA	TIST	rics														
Year	Team	G	GS	MIN	FGM-A	3PM-A	FTM-A	OFF	DEF	REB	AST	STL	BLK	то	PTS	RPG	APG	PPG
2014	ATL	2	0	5	0-2	0-0	0-0	0	0	0	0	0	0	0	0	0.0	0.0	0.0
2015	ATL	10	0	102	20-33	2-8	0-0	8	10	18	1	1	3	4	42	1.8	0.1	4.2
2016	ATL	9	0	67	10-20	2-6	2-2	7	10	17	3	0	1	3	24	1.9	0.3	2.7
2017	ATL	6	0	81	5-18	0-4	7-8	6	10	16	2	1	3	1	17	2.7	0.3	2.8
2020	OKC	2	0	20	1-2	1-1	0-0	0	4	4	1	0	0	0	3	2.0	0.5	1.5
Career		29	0	275	36-75	5-19	9-10	21	34	55	7	2	7	8	86	1.9	0.2	3.0

points and 2.6 rebounds in 15.6 minutes. Converted multiple three-point shots in 26 games, including five outings with at least four made shots from beyond the arc. With the Lakers, scored in double figures five times. Scored 16 points on 6-of-8 shooting from three-point range and grabbed eight rebounds on 4/7 vs. Utah, good for individual highs with the Lakers. Had four points and four rebounds in his first start as a Laker on 3/15 at Detroit. In his debut with Los Angeles, logged eight points and two assists, draining two three-point shots on 2/10 at Philadelphia. Missed one game due to a right ankle sprain. Sat out one game due to a sore right ankle and another game due to tibialis posterior tendinitis. Logged seven DNP-CD. With the 76ers, scored in double figures 15 times. Registered his lone doubledouble of the season on 11/30 vs. Washington as he tallied 12 points and 10 rebounds while also blocking two shots. On 11/19 vs. Phoenix, scored a seasonbest 19 points. Saw his first action of the season on 10/23 at Detroit where he totaled five points, two rebounds and two blocks. Missed three games due to a left ankle sprain. Sat out two games due to a nose fracture. Missed one game due to an upper respiratory infection. 2017-18 Appeared in 53 games (seven starts) with the Hawks, averaging careerhighs of 7.6 points and 4.3 rebounds as well as 1.0 assist in a career-high 20.0 minutes per game, while shooting 45.8 percent from the field, 37.1 percent from three-point range and a career-best 91.9 percent from the free throw line. Scored a careerhigh 24 points at Minnesota on 3/28. Grabbed a season-high 10 rebounds on two separate occasions, at Chicago on 10/26 and vs. Orlando on 4/1. Dished out a season-high four assists at Chicago (10/26). Stole the ball a season-high two times on eight separate occasions. Played a season-high 32:33 at Miami on 4/3. Posted a careerhigh two double-doubles, at Chicago on 10/26 and vs. Orlando 4/1. His double-double on Oct. 26 was his first since March 28, 2015 at Charlotte. Reached double figures in points 16 times, the second-most of his career behind his 20 such games in 2016-17. Recorded 21 games with five-plus rebounds, the second-most of his career behind 23 such games in 2016-17. Had 15 games with multiple assists. His eight multi-steal games were the most of his career. Blocked multiple shots in five contests. Totaled a career-high 62 three-pointers. Converted a careerbest 57 free-throws. Recorded a career-high 31 steals. Blocked 27 shots, his third straight season with 25-plus blocks. From 2/26-4/3 (18 games, two starts) he averaged 10.6 points, 5.2 rebounds and 1.0 assists. Missed 22 games with a sprained left ankle. 2016-17In 70 games (three starts) with Atlanta, averaged 6.2 points, 3.4 rebounds and 1.4 assists in 17.7 minutes (50.4 percent from the field,

41.8 percent from three, 76.6 percent from the free throw line). Scored a season-high 16 points on two separate occasions, vs. Milwaukee on 11/16 and vs. Minnesota on 12/21. Grabbed a season-high nine rebounds vs. Miami (2/24). Dished out a seasonhigh five assists on two separate occasions, at Toronto on 12/16 and at Cleveland on 4/7. Stole the ball a season-high two times, vs. Washington on 10/27, vs. Detroit on 12/2, at Toronto on 12/3, vs. Detroit on 12/30 and at Philadelphia on 3/29. Blocked a season-high three shots vs. Washington (10/27). Scored in double-figures 20 times. Averaged 7.7 points, 4.0 rebounds, 2.0 assists and 1.3 blocks (39.1 percent from the floor, 33.3 percent from three-point range, 75.0 percent from the charity stripe) as a starter. Ranked second on the club in field goal percentage and fifth in rebounds per game. Led the team in assists three times and rebounds once. Dished out a career-high-tying five assists while adding 13 points six rebounds and one steal (6-8 FG, 1-1 3FG) at Cleveland on 4/7. Recorded 16 points, four rebounds and one steal. going 6-for-9 from the field and a career-high-tying 3-for-3 from long range vs. Minnesota (12/21). Also notched career bests in three three-point field goals at Milwaukee (12/9) and at Chicago (4/1), and five assists at Toronto on 12/16. Had 10 points (2-4 FG. career-high 6-8 FT) and three rebounds vs. Sacramento on 10/31. Missed six games (1/16-1/25) due to a left ankle sprain, 2015-16Appeared in 60 games with Atlanta, averaging 3.3 points and 2.0 rebounds in 9.4 minutes per game, while shooting 50.0 percent from the field, 30.8 percent from threepoint range and 79.5 percent from the free throw line. Scored a season-high 12 points at Philadelphia (2/3). Grabbed a season-high six rebounds on three separate occasions, at Memphis on 11/27, vs. Oklahoma City on 11/30 and at Chicago on 2/10. Dished out season-high three rebounds vs. Orlando on 2/8. Stole the ball a season-high three times vs. Chicago (2/26). Blocked a season-high three shots at Toronto on 3/30. Played a season-high 24 minutes at Memphis on 11/27. Shot 50.0 percent or better from the field in 28 contests, the second-most in his career behind 36 such games in 2016-17. Brought down multiple rebounds on three separate occasions. Blocked multiple shots in six contests, the second-most such games of his career behind 12 in 2016-17. From 11/25 - 12/10 (eight games) he averaged 6.9 points, 4.1 rebounds and 1.3 blocks in 18.1 minutes per game. Inactive for two contests, at New York (10/29) and vs. Charlotte (10/30). 2014-15 Appeared in 40 games (eight starts) with the Hawks, averaging 4.9 points, 3.0 rebounds and 0.6 assists in 12.6 minutes per game, while shooting 55.0 percent from the field, 40.9 percent from threepoint range and 88.0 percent from the free-throw

line. Scored a season-high 18 points at Charlotte on 3/28. Grabbed a career-high 13 rebounds at Detroit on 3/31. Dished out a season-high four assists on two separate occasions, at Charlotte on 3/28 and at Washington on 4/12. Stole the ball a career-high four times vs. Phoenix (4/7). Blocked a career-high four shots on two separate occasions, at Cleveland on 4/11 and at Miami on 2/28. Played a career-high 34:23 at Charlotte (3/28). Reached double figures in points on five separate occasions. Had 22 multirebound contests. Inactive for three games, vs. Denver (12/7), at Memphis (2/8) and at Minnesota (2/9). 2013-14Made his NBA debut at Phoenix on 3/2. Appeared in 20 games with Atlanta, averaging 3.8 points and 2.6 rebounds in 10.8 minutes per game, while shooting 42.5 percent from the field. Scored a season-high 15 points at Milwaukee (4/16). Grabbed a season-high eight rebounds at Washington on 3/29. Dished out a season-high three assists at Milwaukee (4/16). Blocked a season-high two shots on two separate occasions. at Phoenix on 3/2 and at Milwaukee on 4/16. Played a season-high 25 minutes at Milwaukee (4/16).

NBA G LEAGUE CAREER

Appeared in nine games (five starts) with Fort Wayne and Erie, registering averages of 12.9 points, 6.8 rebounds, 1.6 assists and 1.00 block in 25.8 minutes per contest. 2017-18: Appeared in three games (all starts) on assignment with the Erie BayHawks, averaging 13.0 points, 3.0 rebounds, 1.3 assists and 1.00 block in 17.7 minutes. 2014-15: Appeared in six games (two starts) on assignment with the Fort Wayne Mad Ants, averaging 12.8 points, 8.7 rebounds, 1.7 assists and 1.00 block in 29.8 minutes.

CAREER POSTSEASON

Over five postseasons, appeared in 29 playoff games with Atlanta and Oklahoma City, averaging 3.0 points and 1.9 rebounds in 9.5 minutes per contest, shooting 48.0 percent, 2020; Appeared in two games with the Thunder and scored three points and grabbed four rebounds in 20 minutes. Five games DNP - Coach's Decision. 2017: Appeared in six postseason games with the Hawks, averaging 2.8 points and 2.7 rebounds. Brought down a playoff career-high six rebounds at Washington on 4/19. 2016: Appeared in nine playoff games with Atlanta, recording averages of 2.7 points and 1.9 rebounds in 7.4 minutes. Shot 50.0 percent from the field and 33.3 percent from three-point range. Scored a playoff career-high 10 points at Cleveland on 5/4. 2015: Appeared in 10 postseason games with Atlanta, averaging 4.2 points and 1.8 rebounds in 10.2 minutes per contest, shooting 60.6 percent from the floor. Scored a season playoff high eight points on two separate occasions, vs. Washington on 5/13 and at Cleveland on 5/26. Grabbed a 14-15 playoff-high three rebounds on three separate occasions, at Washington on 5/9, vs. Washington on 5/13 and at Washington on 5/15. **2014:** Made his playoff debut at Indiana on 4/22. Made two appearances.

INTERNATIONAL CAREER

Played with Blu:sens Monbus of the Spanish Liga ACB during the 2013-14 season. Appeared in 20 games and averaged 14.6 points, 7.8 rebounds and 1.1 assists in 10.6 minutes per contest, shooting 54.0 percent from the field and 87.1 percent from the free throw line.

COLLEGE

Had a four-year career at Bucknell from 2009-13. finishing as the school's all-time scoring leader (2036) and was second in rebounds (1093) and blocks (271). Named Patriot League Player of the Year and Defensive Player of the Year as a senior. Three-time All-Patriot League First Team selection and honorable mention All-America as a senior. Named 2013 Academic All-American. In 2012-13. averaged team highs of 18.7 points, 11.1 rebounds and 2.4 blocks in 31.7 minutes, shooting 50.9 percent from the field, 45.3 percent from three-point range and 78.9 percent from the free throw line. As a junior in 2011-12, posted averages of 17.0 points, 11.1 rebounds and 2.4 blocks, scoring in double digits in 32 of his 34 games, shooting 50.3 percent from the floor, 42.1 percent from beyond the arc and 85.3 percent from the stripe. As a sophomore in 2010-11, played in 34 games and averaged 14.9 points, 7.3 rebounds and 2.0 blocks, shooting 51.7 percent from the field, 40.0 percent from three and 81.6 percent from the charity stripe. As a freshman in 2009-10, appeared in all 30 games and logged averages of 9.9 points, 4.9 rebounds and 2.2 blocks in 24.8 minutes per contest, shooting 46.2 percent from the field and 80.6 percent from the line.

PERSONAL

Has a sister, Madeline Maida. A fan of the TV show "Entourage" while "Anchorman" is his favorite movie. Bubba Watson is his favorite golfer. A fan of Drake. Listens to Anything Can Happen by SAINt JHN pregame. His favorite non-NBA sports team is the Flint Tropics. Favorite hobby is freestyle rapping and his rapper name is Mike Jawz. Other nicknames include Musky and Moose. The best moment of his career was getting drafted. Favorite charities include Pay Away the Layaway and Peacemakers International. Winner of the Hawks' 2016 Jason Collier Memorial Trophy presented annually to the individual who best exemplifies the characteristics Collier displayed off the court as a community ambassador.



NBA YEARS
7
PRIOR TO NBA
Cal Poly
BIRTHDATE
1/14/93
BIRTHPLACE
Los Angeles, CA
ACQUIRED
Acquired, from Houston, along, with Starling

Acquired from Houston along with Sterling Brown, Trey Burke, Marquese Chriss, and generated two trade exceptions, in exchange for Derrick Favors, Maurice Harkless, Ty Jerome, Théo Maledon, a 2026 second-round pick and cash considerations.



CAREER AVERAGES

Has appeared in 237 career games (50 starts) with the L.A. Lakers, Chicago, Cleveland, Brooklyn and Houston, and registered averages of 6.8 points, 3.7 rebounds and 1.0 assist in 19.3 minutes per game.

2021-22 AVERAGES

The six-year veteran saw action in 46 games (four starts) and averaged 5.1 points and 3.3 rebounds while shooting 48.3 percent from the field in 13.2 minutes per game with the Houston Rockets.

2021-22 NOTES

In 46 games (four starts) with Houston last season, he averaged 5.1 points while shooting 48.3 percent from the field, 30.6 percent from three and 71.6 percent from the line in 13.2 minutes per game. Appeared in 33 of the first 42 games and 13 of the final 40 games of the season. Scored in double-figures six times and grabbed 10 rebounds once. Has shot 47.0 percent or better in each of his six seasons. Since entering the league in 2016-17, he is one of four players listed 6-5 or shorter with at least 200 games played to have shot 49.0 percent or better. Had 28 steals with 21 turnovers and has totaled 105 steals with 75 turnovers going back to 2018-19.

NBA CAREER

2020-21 (Houston): In 30 games (nine starts), he averaged 9.2 points on 48.8 percent field goal shooting, 27.0 percent from three and 69.1 percent from the line along with 3.9 rebounds, 1.0 assist and 1.00

steal in 22.6 minutes per game. Was one of three players to have averaged at least 9.0 points, 3.0 rebounds, 1.0 assist and 1.00 steal in fewer than 23.0 minutes per game. Scored in double-figures 13 times, including 20+ points once, and grabbed 10+ rebounds twice. Shot 52.2 percent over his final 18 games played after shooting 43.2 percent in his first 12 games played (48.8 percent overall). 2019-20 (Brooklyn/Houston): In 20 games for Brooklyn, averaged 5.2 points while shooting 52.1 percent from the field and 42.9 percent from three-point territory and added 2.3 rebounds in 13.4 minutes per game. Suffered a right Achilles injury at San Antonio on 12/19/19 and was waived on 1/3/20. Signed as a free agent with Houston on 6/23/20 but did not join the team in Orlando for the NBA restart since he was rehabbing. Prior to his Achilles injury, he scored in double-figures five times over a span of nine games played from 11/27-12/17/19. 2018-19 (Cleveland): In 51 games (14 starts), averaged 6.5 points while connecting on 48.1 percent of his field goal attempts and 3.2 rebounds and 1.1 assists in 19.3 minutes per game. Scored in doublefigures nine times, including one 20-plus point performance. 2017-18 (Chicago): In 70 games (21 starts), averaged 7.9 points on 47.8 percent field goal shooting along with 4.7 rebounds and 1.5 assists in 23.5 minutes per game. As a starter, averaged 10.4 points, 6.0 rebounds, 2.0 assists and 1.24 steals in 28.4 minutes per game on 46.4 percent three-point shooting. Scored in double-figures 32 times, including 20+ points one time and pulled down 10+ rebounds four times with three doubledoubles. 2016-17 (L.A. Lakers): In 20

games (two starts), averaged 6.0 points while shooting 58.0 percent from the field and grabbed 3.2 rebounds in 19.9 minutes per game. Scored in double-figures four times. Prior to signing with the Lakers, was with their D-League affiliate, the L.A. D-Fenders where he appeared in 40 games and averaged 14.1 points (64.7% FGs) 6.9 rebounds, 1.1 assists, 1.4 steals and 1.2 blocks. Was named All-NBA Development League All-Defensive Team.

COLLEGE

Began as a redshirt at Hawaii Pacific before transferring to Santa Monica College for a season and then to Cal Poly.

In three seasons with the Mustangs, averaged 11.9 points, 5.3 rebounds, 2.0 assists, and 1.1 steals.

PERSONAL

Son of Theodore and Blessing Nwaba, both of whom are Nigerian of Igbo origin. Majored in liberal arts with ambitions of becoming an accountant. Has five siblings, including a sister, Barbara, who was a heptathlete and competed in the 2016 Olympics.

REGULAR SEASON CAREER HIGH
MIN41
FGM9 (3x)vs. CHI2/22/21
FGA2/22/21
3PM 3 (2x) at BKN
3PA11/21/18
FTM 7 (3x) at NYK2/13/21
FTA10 at LAC4/1/17
OR6 at BKN4/9/18
DR
TR
ASTvs. CHA4/3/18
STL
TO
BLK
PTS22 (2x)vs. CHI2/22/21

NBA	REGUL	AR SE	ASC	N ST	ATISTICS	3												
Year	Team	G	GS	MIN	FGM-A	3PM-A	FTM-A	OFF	DEF	REB	AST	STL	BLK	TO	PTS	RPG	APG	PPG
2016-17	LAL	20	2	397	47-81	1-5	25-39	17	46	63	14	13	7	11	120	3.2	0.7	6.0
2017-18	CHI	70	21	1646	202-423	18-52	133-203	89	237	326	104	59	29	77	555	4.7	1.5	7.9
2018-19	CLE	51	14	984	126-262	24-75	58-85	41	122	163	54	36	17	29	334	3.2	1.1	6.5
2019-20	BRK	20	0	268	37-71	12-28	18-27	8	37	45	8	11	12	8	104	2.3	0.4	5.2
2020-21	HOU	30	9	679	106-218	17-63	47-68	40	78	118	31	30	21	17	276	3.9	1.0	9.2
2021-22	HOU	46	4	609	85-176	15-49	48-155	41	110	151	35	28	20	21	233	3.3	0.8	5.1
Career		237	50	4583	603-1231	87-272	329-489	236	630	866	246	177	106	163	1622	3.7	1.0	6.8



NBA YEARS 3rd NBA Season

PRIOR TO NBA
Olympiacos (Greece)

BIRTHDATE 12/26/01

BIRTHPLACE
Belgrade, Serbia

ACQUIRED

Draft rights from Minnesota (selected 17th overall) along with James Johnson and a 2024 second-round draft pick in a three-team trade in exchange for sending Ricky Rubio and the draft rights to Jaden McDaniels (selected 28th overall) to Minnesota and sending the draft rights to Immanuel Quickley (selected 25th overall) to New York on 11/20/20.



2021-22 AVERAGES

Appeared in 61 games (12 starts) and averaged 7.6 points, 5.2 rebounds and 2.1 assists in 20.2 minutes per game.

2021-22 NOTES

Posted his first career triple-double with 17 points, 10 rebounds and a career-high 12 assists on 4/3 versus Phoenix while shooting 7-for-14 from the field and 3-for-5 from beyond the arc, marking his 10 career-game with at least three made 3-point field goals. He became the seventh player in Thunder history to record a tripledouble and the 12th youngest (20 years, 98 days) player in NBA history to accomplish the feat. Dished out 11 assists on 3/28 at Portland and finished with 11 points to secure his fourth career double-double and record his second career game with 10-or-more assists. Scored in double-figures in 13 of the last 15 games on 4/3, and averaged 12.8 points, 7.4 rebounds and 4.9 assists during that span. On 3/18 at Miami, he scored 10 points, grabbed a career-high 15 rebounds and dished out five assists to earn his third double-double this season. Posted a career-best streak of scoring 10plus points in eight consecutive games, from 3/4-3/18. Recorded his second-highest scoring game this season with 17 points and tied his then-career-high five assists on 3/14 vs. Charlotte. Posted his career-best five-game span in rebounds with 42 boards (2/28-3/8). In his third start of the season, he tallied 11 rebounds and finished with nine points and three assists on 3/2 at Denver. Scored at least 15 points in consecutive games for the third time in his career on 2/11 at Philadelphia, including a season-high 18 points vs. Toronto on 2/9. Scored in double-figures for the 16th time in his career when he scored 11 points on 5-of-6 field goals on 11/15. Neared a double-double with 10 points and seven rebounds along with a pair of assists and two steals on 10/22.

NBA CAREER NOTES

2020-21Appeared in 45 games (28 starts), averaging 8.2 points, 4.7 rebounds, 2.2 assists and 0.93 blocks (third among rookies) in 24.2 minutes. Blocked at least one shot in 24 games and ranked first on the team with 42 on the season. Led the team in scoring four times, in assists seven times and in rebounding twice. Logged 14 games with 10+ points and five games with 20+ points, grabbing double-digit rebounds twice for two double-doubles. On 5/16 vs. LA Clippers, posted a gameleading and career-high 29 points and eight rebounds, shooting 10-of-19 from the field, 6-of-9 from three and 3-of-4 from the free throw line. On 4/27 at Boston,

38______________okcthunder.com 39

recorded 12 points, six rebounds and four assists. On 4/18 at Toronto, logged eight points, seven rebounds, five assists and a career-leading and Thunder rookie record six blocks. This makes him the first rookie since LeBron James in 2004 to log a 5/5/5/5 game. On 4/7 vs. Charlotte, led the Thunder with a career-high 25 points on a Thunder rookie record seven threepointers, nine rebounds and four assists, making him and Théo Maledon the first rookie teammates to each score 25+ points in a game since Tristan Thompson and Kyrie Irving in 2012. On 4/5 vs. Detroit, led OKC with 19 points, four rebounds and two blocks. On 4/2 at Phoenix, shot 4-for-6 from three to log 20 points, five rebounds and a team-best four assists, making him and Théo Maledon the first pair of teammates under 20 to each score 20+ in the same game in NBA history. On 3/29 vs. Dallas, led the team in scoring for the first time with 21 points, six rebounds and two assists. On 3/22 at Minnesota, notched a double-double with 13 points and a career-high-tying 10 rebounds along with two assists and three blocks. In the win over Memphis on 3/14, set career marks across the board with his first double-double of 23 points (7-13 FG, 5-8 3FG, 4-4 FT), 10 rebounds and four assists. At 19 years and 78 days, this makes him the youngest Thunder player to score 20+ points and the youngest player in NBA history with 20+ points, 10+ rebounds and 5+ threes in a game. The only younger player in league history to hit five threes in a game was LeBron James in 2003. In the win over Dallas on 3/11, made his first career start and logged a new career mark of 14 points while adding a career-best eight rebounds, three assists and two blocks. On 1/27 at Phoenix, finished with seven points, four rebounds, two assists and a career-hightying and game-best three blocks. On 1/13 vs. L.A. Lakers, scored a then-career-best 10 points to go with four rebounds, two assists and a career-high three blocks. Missed two games with a concussion. Missed 17 games on G League Assignment. Sat out one game on health and safety protocols. Missed three games due to right arm soreness. Missed four games with a left knee contusion.

2020-21 G LEAGUE NOTES

Appeared in 13 games (12 starts) on assignment with the Blue, averaging 7.9 points, 7.3 rebounds, 4.0 assists and 1.08 blocks in 25.2 minutes per game. Grabbed a career-best 19 rebounds to go with 12 points, five assists, a game-high-tying three steals and a game-best four blocks. Notched his first double-double on 2/21 vs. RGV, finishing with 19 points and 10 rebounds. Missed one game with a right foot sprain.

INTERNATIONAL CAREER

Team

OKC

2019-20 Averaged 10.8 points, 7.9 rebounds, 3.1 assists.

1233

FGM-A

NBA REGULAR SEASON STATISTICS

1.8 blocks and 1.3 steals in 22.6 minutes in 11 games with Olympiacos B in the Greek Second Division, HEBA A2 in the 2019-20 season as the team went 17-4 and earned a second-place finish in A2. At the 2019 U18 European Championships, the Serbian native averaged 10.0 points, 7.2 rebounds, 3.7 assists, 2.7 steals and led with event with 4.0 blocks per game. On March 19, 2019, at just 17 years, 2 months and 21 days, became the voungest player of Olympiacos' history that saw the court on a Euroleague game scoring one point and grabbing two boards. 2018-19Named to the Belgrade (NIJT) All-Tournament Team. Participated in 2018 Euroleague ANGT in Belgrade where he averaged 15.8 points, 7.0 rebounds and 2.5 assists shooting 40% from two and 54.6% from 3. Played for Serbia at the FIBA 2018 U17 World Championships in Argentina where he averaged 7.7 points, 8.3 rebounds, 1.6 assists, 1.4 steals and led the event with 3.0 blocks per game. 2017-18Appeared in three games (all starts) with Olympiacos U18 team at the Munich ANGT Tournament and averaged 10.0 points, 4.7 rebounds, 2.3 assists, 2.00 steals and 1.00 block in 23.0 minutes per game. Participated in the 2017 Jordan Brand Classic Camp in Barcelona and the Basketball Without Borders Camps in Belgrade (2018) and in Charlotte

PERSONAL

Moved to from Novi Sad, Serbia to Athens, Greece at 13 years old to join the Olympiacos program. His father Saša Pokuševski is a former professional basketball player and a coach. Holds both Greek and Serbian passports. Had the option to represent either Greek or Serbian national teams but opted in representing Serbia. Was the youngest player in the 2020 NBA Draft. Getting drafted was the best moment of his career. Makes sure to nap as part of his pregame routine. Names Michael Jordan as his favorite athlete of all time. Has an extensive fanny pack collection.

		CAREER HIGH	0.100.100
		at POR	
FGM	10	vs. LAC	5/16/21
FGA	19 (2x)	vs. LAC	5/16/21
3PM	7	vs. CHA	4/7/21
3PA	11	vs. CHA	4/7/21
FTM	5 (x2)	at DEN	3/26/22
FTA	7	at SAS	3/16/22
OR	5	vs. MEM	3/13
DR	11 (x2)	at MIA	3/18/22
TR	15	at MIA	3/18/22
AST	12	vs. PHO	4/3/22
STL	4	vs. TOR	2/9/22
то	7	vs. LAC	5/16/2 ²
BLK	6	at TOR	4/18/2 ⁻
PTS	29	vs. LAC	5/16/2



NBA YEARS
2nd NBA Season

COLLEGE
Villanova

BIRTHDATE
11/03/00

BIRTHPLACE

Kansas City, Mo.

ACQUIRED

Drafted 32nd overall and rights acquired from the New York Knicks in exchange for the rights to the 34th and 36th picks in the 2021 NBA Draft.



2021-22 AVERAGES


Appeared in 49 games (36 starts) and averaged 7.5 points, 5.6 rebounds and 1.0 assists in 22.2 minutes per game.

2021-22 NOTES

Scored 10-plus points in 18 games this season, grabbed double-digit rebounds in five games and posted three double-doubles. Registered a career-high 18 points and matched a season-best six made field goals while going a perfect 4-for-4 from the line on 4/6 at Utah. Was the fourth-fastest rookie to reach 300 points and 250 rebounds this season in 44 games and was the only one to post those numbers that was drafted outside of the top-16 in the 2021 NBA Draft. He was one of only 10 rookies to grab at least 75 offensive rebounds and ranked 9th in total rebounds with 274, marking the sixth most by a Thunder rookie in history. His five games with 10-or-more rebounds tied for seventh amongst NBA rookies, including teammate Josh Giddey in second with 16 games. On 1/21 at Charlotte, he recorded 12 points on 5-of-8 shooting from the field and 11 rebounds for his third double-double performance this season. On 1/15 vs. Cleveland, he pulled down 11 boards, matching his second-most in a game. Scored 12 points on 5-for-10 shooting from the field with a pair of three-pointers and registered three steals for the second time this season on 1/9 vs. Denver. Tied the previous Thunder rookie record of 14 rebounds on 11/12/21 (Serge Ibaka, Dec. 22, 2009) as he finished with four offensive boards and a pair of steals. Recorded 16 points and a season-high four made 3-pointers vs. Miami on 11/15. Made his NBA debut in the Thunder's season opener at Utah on 10/20 and finished with 10 points while going 4-of-6 from the floor and 2-of-3 from three-point territory. Started his first NBA game on 10/26 against the Warriors and finished with 12 points (5-8 FG, 2-4 3FG) and five rebounds.

COLLEGE

In two seasons accumulated a host of awards while averaging 12.8 points and 9.0 rebounds per outing. Scored 716 points in 56 career game - all starts -



for the Wildcats and connected on .478 of his field goal attempts. One of only five Wildcats to average nine or more rebounds per game in a season since 1973. 2020-21 (Sophomore): Selected as a Third-Team All-American by The Sporting News and National Association of Basketball Coaches. Named co-BIG EAST Player of the Year as well as a finalist for the Karl Malone Award, recognizing the nation's top power forward. Led the Wildcats in scoring (15.7 ppg) and rebounding (8.5 rpg). Averaged 2.1 assists per game. Contributed 14 points and 14 rebounds to a 72-60 victory over No. 14 Creighton on March 3. Added his fourth doubledouble of the season in a 73-61 loss at Butler, scoring 16 points and collecting 16 rebounds. Recorded his third double-double of the season on Feb. 20 with 17 points and 11 rebounds in a 68-60 win over UConn. Connected on 10-of-11 from the field, including a career-high five from beyond the 3-point arc, as part of a 27 point, eight rebound effort in a 96-64 win over Marguette. Added 14 points, six rebounds and five assists to an 84-74 win over Georgetown on Feb. 7. Established a career high with 17 rebounds to go with 14 points in a 70-59 defeat at St. John's on Feb. 3. Named Philadelphia Big Vie Player of the Week on Feb. 1 after scoring 23 points to help life Nova past Seton Hall 80-72 on Jan. 30. Donned a protective mask after suffering a broken nose in a Dec. 16 game vs. Butler. Scored 18 points to go with rive rebounds and four assists in an 85-66 victory over Butler on Dec. 16. 2019-20 (Freshman): Chosen as the BIG EAST Freshman of the Year. A unanimous selection to the BIG EAST All-Freshman Team. Named BIG EAST Freshman of the Week six times over the course of the regular season. Produced nine double-doubles in the regular season and finished fourth in the BIG EAST in rebounding (9.4 rpg). Finished with 13 points, seven rebounds and two assists in a 70-69 win at Georgetown on March 7. Contributed nine points and 11 rebounds to a 79-77 victory at Seton Hall on March 4. Added 10 points and 11 rebounds in a 58-54 loss to Providence on Feb. 29. Recorded his 15th double digit rebounding effort on Feb. 22 at Xavier, grabbing 12 rebounds. Tabbed BIG EAST Freshman of the Week on Feb. 17. Put together his eighth double-double of the season with 17 points and 11 rebounds in a 72-71 win over Marquette on Feb. 1. Contributed nine points and 14 rebounds in a 70-64 loss to Seton Hall on Feb. 8. Named BIG EAST Freshman of the Week for the fourth consecutive week on Feb. 3. Matched a seasonhigh with 14 rebounds to go with 12 points in a 79-59 win over St. John's on Jan. 28. Earned his third straight BIG EAST Freshman of the Week honor on Jan. 27. Scored 17 points to help VU win at Providence 64-60. Registered his sixth doubledouble of the campaign on Jan. 21 with 12 points and 14 rebounds vs. Butler. Delivered his ninth double-digit rebounding effort during a 79-75 win over DePaul on Jan. 14 (13 rebounds, 13 points). Provided 14 points and seven caroms to an 80-66 win over Georgetown on Jan. 11. Pulled down a season-high 14 rebounds, including a huge one on the offensive glass in the final minute, to help Villanova down Creighton 64-59 on Jan. 7. Added 11 rebounds in a 71-60 loss at Marguette on Jan. 4.

PERSONAL

Named a 2019 McDonald's All-American where he competed for the West team. Son of Katie Robinson and Lester Earl. Lester Earl played college basketball at LSU and the University of Kansas before playing professionally in Spain. Played AAU Basketball for KC Run GMC. Tabbed the 2018 Gatorade Kansas State Player of the Year. Earned a gold medal representing USA Basketball at the 2018 FIBA Americas U18 Championship. Started all six games and averaged 10.7 points and a team-leading 8.5 rebounds. Lists his gold medals as the best part of his career so far. Can play Guitar Hero on expert. Rick Fox is his celebrity lookalike. Kobe Bryant is his all-time favorite athlete. Fade to Black by Metallica is his guilty pleasure song.

REGUL/	AR SEASON	CAREER HIGH	
MIN	34	vs. HOU	12/1/21
FGM	6 (x2)	at UTA	4/6/22
FGA	11 (x3)	vs. DEN	12/22/21
3PM	4	vs. MIA	11/15/21
3PA	7	at BOS	11/20/21
FTM	4 (x2)	at UTA	4/6/22
FTA	4 (x6)	at UTA	4/6/22
OR	5	vs. DEN	12/22/21
DR	10	vs. SAC	11/12/21
TR	14	vs. SAC	11/12/21
AST	4 (x2)	vs. HOU	12/1/21
STL	3	at MIL	11/19/21
TO3	vs. GSW 10/26/	/21	
BLK	2	vs. SAS	11/7/21
PTS	18	at UTA	4/6/22

NBA	REGUL	AR SE	ASC	N ST	ATISTICS	3												
Year 21-22	Team	G	GS	MIN	FGM-A	3PM-A	FTM-A	OFF	DEF	REB	AST	STL	BLK	то	PTS	RPG	APG	PPG
21-22	OKC	49	36	1087	134-324	58-165	40-54	75	199	274	49	29	15	39	366	5.6	1.0	7.5
Career	OKC	49	36	1087	134-324	58-165	40-54	75	199	274	49	29	15	39	366	5.6	1.0	7.5



AARON WIGGINS

Position: Guard Height: 6-6 Weight: 200

NBA YEARS
2nd NBA Season

COLLEGE

Maryland

BIRTHDATE
01/02/99

BIRTHPLACE
Greensboro, N.C.

ACQUIRED

Drafted 55th overall by Oklahoma City in the
2021 NBA Draft



2021-22 AVERAGES

Appeared in 50 games (35 starts) and averaged 8.3 points, 3.6 rebounds and 1.4 assists while shooting 46.3 percent from the field in 24.2 minutes per game.

2021-22 NOTES

Posted a career-high 28 points on 11-of-19 shooting for a career-high 11 made field goals and dished out a career-high six assists at Portland on 3/28. Scored in double-figures for the 12th time this season after scoring 17 points behind a season-high seven made free throws on 3/18 at Miami. Scored a thenseason-high 25 points on a season-best five made three pointers and added seasonbests with nine rebounds and five assists on 3/9 at Minnesota. Over a three-game span, averaged 20.0 points on 62.2 percent shooting from the field, a 36.4 three-point percentage and 6.3 rebounds. He became the sixth rookie in Oklahoma City history with multiple 20-point games after scoring 22 points at Phoenix on 12/29. He owns the highest 2-point field goal percentage on the first 32 attempts in a rookie year in Oklahoma City history (78.1%). On 12/26 vs. the Pelicans, recorded previous season bests in points (24), FGM/A (8-10), FTM/A (6-8), rebounds (six) and minutes (32). His 24 points was the second-most points scored by a 2021 second round draft pick this season. Started his first NBA on 11/14 vs. Utah. Scored six points in 20 minutes of action vs. Miami on 11/15. Made his NBA debut on 11/14 vs. the Brooklyn Nets and finished with three points, four rebounds, four assists, a block and a steal in 21 minutes of action.

COLLEGE

Was a 2021 Honorable Mention All-Big Ten selection a year after being named the 2020 Big Ten Conference Sixth Man of the Year.

In the Maryland record books, he ranks first in NCAA Tournament Career 3FG percentage (.591) and NCAA Tournament Series 3FG percentage (.643 - 2021); is tied for first in NCAA Tournament Single-Game FG made (11 - 2021) and NCAA Tournament Single-Game 3FG made (5 - 3/22/21); second in NCAA Tournament Series 3FG made (9 - 2021) and fourth in NCAA Tournament Career 3FG made (13). 2020-21 (JUNIOR): Appeared in 31 games (30 starts), averaging 14.5 points, 5.8 rebounds and 2.5 assists in a team-high 33.0 minutes per game. Played his best basketball down the final stretch of the season, averaging 17.9 points (.506) FG%/.408 3FG%) and 6.6 rebounds over the final 12 games. Notched a career-best 27 points in the NCAA Second Round vs. #5 Alabama (3/22), connecting on 11-of-17 field goal attempts. Posted 14 points (4-of-6 3FG) in the NCAA First Round vs. UConn (3/20). Scored 1,000th point in Maryland history in 19-point effort vs. Michigan State (3/11). Posted a career-high 26 points on 10of-15 shooting at Northwestern (3/3). Had 21 points and 11 rebounds vs. Nebraska (2/16). Posted 17 points in a career-high 39 minutes vs. Minnesota (2/14). Notched a doubledouble with 18 points and 11 rebounds vs. #24 Purdue (2/2). Scored 22 points at Indiana (1/4) and also added 10 rebounds to notch his second career double-double and first of the season. Matched a career-high six assists vs. Saint Peter's (12/4). 2019-20 (SOPHOMORE): Appeared in all 31 games (16 starts) in a season that was cut short with no postseason due to the Covid-19 pandemic. Helped Maryland win 2020 Big Ten Championship when he ranked third on the team in points (10.4), rebounds (4.9) and minutes (28.5). Ranked second in 3-pointers made (53) and steals (26). Scored 20 points and hit six three-pointers at #25 Northwestern (2/23). earned the #1 play on SportsCenter's "top-10" after a follow-up dunk on own missed three-pointer vs. Notre Dame (12/4). Became the first player since D.J. Strawberry in 2004 to string together three straight games with at least three steals. Recorded his first career double-double with 13 point and 13 rebounds vs. Rhode Island (11/9). 2018-19 (FRESHMAN): Appeared in all 34 games (four starts), averaging 8.3 points. Made 62 three-pointers for the second-most by a freshman in Maryland history (trailing only Kevin Huerter's 65 in 2017). Made 41.3 percent of shots from beyond the arc, which ranked 11th all-time in program single-season history. One of only two Power-7 freshmen to shoot over 41-percent while attempting more than 150 three-pointers. Made first career start vs. Delaware (11/6).

PERSONAL

Son of Tim and Serena Wiggins. Has four siblings, Shekinah, Joshua, Zacchaeus and Imanai. sports hero is Kobe Bryant. knows how to play the piano and trombone and played in his church band in high school. Acted in plays in high school, including The Wizard of Oz and High School Musical. Practiced jazz, tap, ballet and hip-hop dance until seventh grade. hosted Maryland's "Big Show" in August of 2019, a welcome pep rally for 4,000 incoming freshmen. passed time during the coronavirus pandemic doing a weekly live IG show on @TerrapinHoops. Majored in Communication.

REGULAR SEASON CAREER HIGH MIN 40 at POR 3/28/22 FGM 11 at POR 3/28/22 FGA 19 (x3) at POR 3/28/22 3PM 5 at MIN 3/9/22 3PA 8 at MIN 3/9/22 FTM 7 at MIA 3/18/22 FTA 8 (x2) at MIA 3/18/22 OR 4 (x2) at POR 3/28/22 DR 6 (x6) vs PHO 4/3/22
FGM 11 at POR 3/28/22 FGA 19 (x3) at POR 3/28/22 3PM 5 at MIN 3/9/22 3PA 8 at MIN 3/9/22 FTM 7 at MIA 3/18/22 FTA 8 (x2) at MIA 3/18/22 OR 4 (x2) at POR 3/28/22
FGA 19 (x3) at POR 3/28/22 3PM 5 at MIN 3/9/22 3PA 8 at MIN 3/9/22 FTM 7 at MIA 3/18/22 FTA 8 (x2) at MIA 3/18/22 OR 4 (x2) at POR 3/28/22
3PM 5 at MIN 3/9/22 3PA 8 at MIN 3/9/22 FTM 7 at MIA 3/18/22 FTA 8 (x2) at MIA 3/18/22 OR 4 (x2) at POR 3/28/22
3PA 8 at MIN 3/9/22 FTM 7 at MIA 3/18/22 FTA 8 (x2) at MIA 3/18/22 OR 4 (x2) at POR 3/28/22
FTM 7 at MIA 3/18/22 FTA 8 (x2) at MIA 3/18/22 OR 4 (x2) at POR 3/28/22
FTA 8 (x2) at MIA 3/18/22 OR 4 (x2) at POR 3/28/22
OR 4 (x2) at POR3/28/22
DR 6 (x6)vs. PHO
TR
AST at POR3/28/22
STL
TO
BLK 2 vs. SAS2/16/22
PTSat POR3/28/22

NBA	REGUL	AR SE	ASO	N ST/	ATISTICS	3												
Year	Team	G	GS	MIN	FGM-A	3PM-A	FTM-A	OFF	DEF	REB	AST	STL	BLK	то	PTS	RPG	APG	PPG
21-22	OKC	50	35	1209	156-337	42-138	62-85	51	127	178	68	30	10	54	416	3.6	1.4	8.3
Career	OKC	50	35	1209	156-337	42-138	62-85	51	127	178	68	30	10	54	416	3.6	1.4	8.3



POSITION: Guard

HEIGHT: 6-7

WEIGHT: 210

NBA YEARS 5th NBA Season

PRIOR TO NBA

BIRTHDATE 12/2/94

BIRTHPLACE Waco, Texas

ACQUIRED

From New Orleans along with Zylan Cheatham, Josh Gray, Darius Miller, a 2023 second-round draft pick (via Washington) and a 2024 second-round draft pick (via Charlotte) from New Orleans, George Hill from Milwaukee, a protected 2023 first-round draft pick from Denver and a trade exception in a four-team trade in exchange for sending Steven Adams to New Orleans on 11/24/20.



CAREER AVERAGES

In 200 games (60 starts) with Oklahoma City and New Orleans, averaged 6.5 points, 4.5 rebounds and 2.0 assists in 22.0 minutes, while shooting 45.3 percent from the field.

2021-22 AVERAGES

Appeared in 49 games and averaged 7.4 points, 4.5 rebounds, 2.2 assists and shot 46.1 percent in 21.9 minutes per game.

2021-22 NOTES

Scored in double figures in 14 games this season and grabbed 10+ rebounds in two games. Played 1,072 total minutes, just shy of his career-season-high 1,079 minutes set his rookie year (2018-19). Has recorded 100+ assists in two consecutive seasons, with 108 dimes this year and 152 last season. On 2/14, he scored 13 points on 6-of-9 made field goals with four rebounds, three assists and a steal at New York in what eventually was his last game of the season. With his performance against the Knicks, he reached 1,300 career points and 400 career assists. Recorded season-highs of 12 rebounds and six assists vs. Toronto on 2/9 and finished with six points, one block and a steal. On 2/12 at Chicago, he made a career-best four free throws and shot 4-for-5 from the field to finish with 12 points. Nearly posted a double-double at Minnesota on 1/5 as he finished with 10 points, nine rebounds and four steals, marking his third-most rebounds this season. He recorded a team season-high three games with at least four steals. On 12/20 at Memphis, he scored 13 points, matching his second-highest scoring output this season behind 5-of-6 shooting from the field. Swiped four steals against Detroit on 12/6 and another four at Toronto on 12/8, becoming the seventh player this season to record at least 4+ steals in consecutive games. Posted a season-high 17 points on a nearly perfect shooting night, going 6-for-9 from the field and 5-for-6 from

3-point range, while matching his career-high five made 3-pointers on 12/15 vs. New Orleans. Scored 13 points along with eight rebounds on 11/4, marking the second time in his career that he posted at least those numbers in a game (1/30/19). Posted the second-longest streak of his career with at least one made three-pointer in eight consecutive games (5/2/21-10/27/21).

NBA CAREER

2020-21: Led Oklahoma City in scoring three times, in rebounding four times and in assists eight times. Recorded 23 games in double figures, including two 20-point outings. Grabbed 10+ rebounds once. On 5/11 at Sacramento, led the Thunder with 20 points, four assists, four steals and two blocks, shooting 8-of-15 from the field and 4-of-5 from three-point range. On 5/8 at Golden State, went 6-of-9 from the floor to record 13 points. five rebounds and five assists. On 5/2 vs. Phoenix, produced 15 points, five rebounds and two assists. On 4/21 at Indiana, logged 15 points and seven rebounds for the second straight night along with two assists, two steals and a block. 4/19 at Washington, finished with 15 points, seven rebounds and three assists. On 4/18 at Toronto, logged 12 points (4-5 FG, 2-2 3FG, 2-2 FT), two rebounds, two assists and two steals. On 4/3 at Portland, registered 18 points, five rebounds and two assists. On 3/31 vs. Toronto, finished just shy of a doubledouble with 10 points and eight rebounds. On 3/16 at Chicago, produced 14 points, five rebounds and four assists, shooting 6-of-9 from the field and 2-for-2 from three. In the win over Memphis on 3/14, went 7-for-8 from the field to produce 17 points, four rebounds and three assists. On 3/13 vs. New York, went 6-of-10 from the field to register 13 points, three assists and two rebounds. On 2/26 vs. Atlanta, went 7-of-9 from the field to log 15 points, two rebounds and two assists. On 2/12 at Denver, grabbed a team-best 11 rebounds, a game-high-tying nine assists and seven points. On 2/10 at L.A. Lakers, set a

new career high with 24 points, six rebounds, two assists and three steals, shooting 11-of-14 from the field and 2-of-3 from long range. On 2/8 at L.A. Lakers, finished with seven points, eight rebounds, two assists, one block and one steal. On 2/6 vs. Minnesota, nearly notched a double-double with a gamehigh-tying nine rebounds and 10 points while swiping two steals. Made his first start with the Thunder on 2/5 vs. Minnesota, registering nine points (4-6 FG), four rebounds, two assists and two steals. In the win over Houston on 2/3, went 7-of-8 from the field and a perfect 3-of-3 from long range to pour in 19 points and six rebounds off the bench. On 1/25 at Portland, finished with seven points, seven rebounds, two assists and a steal. On 1/15 vs. Chicago, went a perfect 6-for-6 from the floor to register 14 points, five rebounds, two assists and two steals. On 1/13 vs. L.A. Lakers, logged nine points on 4-for-5 shooting, five rebounds, four assists, a steal and a block. Sat out six games (coach's decision). **2019-20**Appeared in 39 games (18 starts) with New Orleans, averaging 3.5 points, 4.8 rebounds, 1.5 assists, and 0.7 steals in 21.3 minutes per contest while shooting .347 from the floor. Scored in double figures three times and rebounded in double figures four times. Prior to the NBA restart, averaged 3.8 points, 5.1 rebounds, and 1.5 assists in 35 games (18 starts). Notched seven rebounds and a season-high five assists on 12/11 at

REGULA	R SEASON	CAREER HIGH	
MIN	40 (2x)	at LAL	2/10/21
FGM	11	at LAL	2/10/21
		at SAC	
		vs. NOP	
		vs. DEN	
		at CHI	
FTA	7	at CHI	2/12/22
OR	6 (2x)	at LAL	2/8/21
DR		at HOU	1/29/19
TR	16	at HOU	1/29/19
		vs. CLE	
		vs. GSW	
		at PHI	
		vs. ORL	
PTS	24	at LAL	2/10/21

NBA	REGUL	AR SE	ASC	N ST	ATISTIC:	S												
Year	Team	G	GS	MIN	FGM-A	3PM-A	FTM-A	OFF	DEF	REB	AST	STL	BLK	то	PTS	RPG	APG	PPG
18-19	NOP	46	29	1079	107-279	52-156	13-19	55	164	219	83	45	19	36	279	4.8	1.8	6.1
19-20	NOP	39	18	832	51-147	25-97	9-26	51	136	187	57	27	21	22	136	4.8	1.5	3.5
20-21	OKC	66	13	1426	219-411	52-117	36-63	84	189	273	152	55	17	76	526	4.1	2.3	8.0
21-22	OKC	49	0	1072	146-317	41-121	30-55	75	145	220	108	44	10	46	363	4.5	2.2	7.4
Career		200	60	4409	523-1154	170-491	88-163	265	633	898	400	171	67	180	1304	4.5	2.0	6.5

Milwaukee. Scored eight points and grabbed a season-high 13 boards on 11/19 vs. Portland. Tallied eight points and 10 rebounds vs. LA Clippers on 11/14. Grabbed 11 rebounds vs. Houston (11/11), his fifth career doubledigit rebound performance. Racked up 16 points, six rebounds, two assists, and three steals vs. Golden State on 10/28. Missed 27 games from 1/8-3/8 due to a back injury. 2018-19: In 46 games (29 starts) with New Orleans, averaged 6.1 points, 4.8 rebounds, 1.8 assists, and 1.0 steal in 23.5 minutes per contest while shooting 38.4 percent from the floor, 33.3 percent from three-point range and 68.4 percent from the line. Scored in doublefigures nine times and rebounded in doublefigures four times. Racked up nine points, five rebounds, four assists, and a career-high five steals vs. Toronto on 3/8. Tallied nine points and 12 rebounds vs. Oklahoma City on 2/14, his third double-digit rebounding effort of the season. Notched his first NBA double-double, tallying 10 points, 13 rebounds, and a careerhigh seven assists on 2/9 at Memphis. Tallied 19 points, six rebounds, and two assists vs. Minnesota (2/8). Made his first NBA start on 2/4 vs. Indiana, tallying eight points, eight rebounds, and notching season highs with five assists and two steals. Notched 12 points, eight rebounds, and three assists on 2/2 at San Antonio. Poured in a career-high 21 points off the bench while connecting on five three-pointers vs. Denver on 1/30, becoming the second rookie this season to connect on five triples in one of their first 16 career games, with the first being Atlanta's Trae Young. Pulled down a career-high 16 rebounds at Houston (1/29) after entering the game with 15 total rebounds in his career. setting the Pelicans franchise record for rebounds by a guard and becoming the first player since Blake Griffin (11/17/10) to grab at least 16 rebounds in one of their first 15 career games. Scored two points and grabbed four rebounds in 18 minutes of action on 1/24 at Oklahoma City. Recorded the first two assists of his career vs. Memphis on 1/7. Scored his first NBA points at Portland on 11/1, netting five points on 2-of-2 shooting from the field. Made his NBA debut at Houston (10/17), seeing two minutes of action.

NBA G LEAGUE CAREER

2018-19: Appeared in seven games (one start) on assignment in the NBAGL with the Texas Legends and Westchester Knicks during the 2018-19 season, averaging 13.9 points, 10.3 rebounds, 3.3 assists and 2.14 steals in 30.1 minutes per game, shooting 52.5 percent from the floor

COLLEGE

Played three seasons at TCU after spending his freshman campaign at New Mexico Junior College, appearing in 102 games (85 starts) for the Horned Frogs in which he averaged 11.0 points, 8.6 rebounds, 2.7 assists, and 1.4 steals. 2017-18 (Senior): At TCU, started in all 32 games played. Averaged 9.3 rebounds, the second-most in the Big 12 and 34th-most in the NCAA. Led TCU in rebounding for the third time in his career, joining Gary Turner as the only TCU players to lead his team in rebounding for three seasons. Had 6.5 defensive boards per game, which ranked second in the Big 12, and 2.8 offensive rebounds per game, which ranked fifth in the Big 12. Grabbed at least six rebounds in 30 of 32 games played. Finished with 877 career rebounds, the fourth-most in school history. Averaged 13.2 points per game, which ranked second on the team and 16th in the Big 12. Shot .477 from the field, the 15th-best in the Big 12. Shot .395 from 3-point range, the 12thbest in the Big 12. Recorded 3.9 assists per game, the sixth best in the Big 12. Started 32of-32 games played and logged 36.0 minutes per game, the second-best in the Big 12. Had 13 double-doubles, which tied for the secondmost in the Big 12 and finished with 34 for his career. Recorded at least 20 points five times including a career-high 27 points in 40 minutes of action in a win over SMU (12/5). Recorded 26 points, with the help of 7-of-11 shooting from 3-point range, eight rebounds and four assists in a double-overtime loss at Texas (1/10). Had a season-high seven assists twice, vs. ULM (11/10) and at West Virginia (2/12). Was named the Most Outstanding Player of the Emerald Coast Classic after recording 23 points and 17 rebounds against New Mexico (11/24) and 17 points and 12 rebounds against St. Bonaventure (11/25). 2016-17 (Junior): At TCU, after 618 days away from competition, made his season debut against Jacksonville State (11/18/16). Started 36 of 37 games played. Nearly averaged a double-double with 11.4 points and 9.7 rebounds. His 9.7 rebounds and 3.3 offensive rebounds per game each ranked No. 2 in the Big 12 and No. 25 in the NCAA. Ranked first in the Big 12 and 11th in the NCAA with 19 double-doubles. Ranked No. 5 all-time at TCU for the most rebounds in a season with 359. Became the only player in school history to record over 400 points (421), 300 rebounds (359) and 100 assists (101) in a season. Was one of six NCAA DI players to record 400/300/100 this season. Recorded the second triple-double in TCU history with 11 points, 14 rebounds and a seasonhigh 10 assists against Richmond (3/21) in the quarterfinals of the NIT. Was one of 23 NCAA DI players to record a triple-double this season. Recorded a double-double in all five NIT games and averaged 15.6 points, 12.0 rebounds and 5.0 assists over that time. Had 13 points and 10 rebounds against Fresno State (3/15) for TCU's first double-double in postseason since Lee Nailon had 27 points and 14 rebounds in the 1999 NIT vs. Oregon. Grabbed at least five boards in all but three games and 10 or more rebounds 23 times. Recorded a season-high 18 rebounds at UNLV (11/25). Played 1,211 total minutes, the sixth-most in school history. Scored in doublefigures 25 times including a season-high 25 points in the NIT championship game against Georgia Tech (3/30). 2015-16 (Redshirt): Sat out the entire campaign with a knee injury. 2014-15 (Sophomore): At TCU, scored in double-figures 15 times, while leading the Frogs in rebounding in nine games. Tallied a double-double in three games, including a 10-point, 16-board outing versus Texas Tech in late February, which helped TCU continue a three-game home winning streak versus conference opponents during a late February stretch. Williams, who closed the regularseason scoring a career-high 17 points, while grabbing nine boards versus nationally ranked Iowa State, recorded eight double-digit outings against conference foes. All but one of his season highs came in Big 12 games. Wrapped-up league play ranking No. 7 overall

in rebounding after averaging 6.8 rebounds a contest and No. 3 in offensive rebounds with 2.78 offensive boards a game. On the season, Williams finished No. 5 overall in rebounds (6.7) and No. 3 in offensive rebounds (2.82), respectively. Was named MVP of the Corpus Christi Coastal Classic after posting his first career double-double with 10 points and 11 boards against Mississippi State. Notched eight double-digit outings against league foes. while starting the last half of the season. Had 10 or more points versus Texas Tech, K-State, Oklahoma, Baylor, Kansas, West Virginia and Texas in conference play. Finished with eight or more rebounds in 12 games. 2013-14 (Freshman): Competed at New Mexico Junior College as a freshman during the 2013-14 season where he earned all-conference honors. Averaged 10.1 points per game in 34 games, while shooting almost 60 percent from the field. Grabbed 6.9 boards per contest. Closed out the year with 18 double-digit outings, which included a 23-point outburst on 11-of-19 from the field in late February against Clarendon College. Helped lead the Thunderbirds, who were ranked as high as No. 7 in the country in 2013-14, to the second round of the NJCAA Men's National Basketball Championship and a 27-7 record for head coach James Miller.

HIGH SCHOOL

Averaged 14.6 points, 9.9 rebounds and 2.1 steals during his final year at Waco University. Was the 2013 District 8-4A Defensive Player of the Year. Led Waco to a 28-5 record, which included a district championship and a march to the 4A Region I quarterfinals. Played AAU ball for Texas Rise.

PERSONAL

Earned the nicknamed 'Kenny Hustle' while at TCU due to his relentless effort, diving at loose balls, and chasing down rebounds. Likes to listen to music and watch film as part of his pregame routine. Best moment of his NBA career is scoring his first points. Drake is his celebrity lookalike. LaDainian Tomlinson is his favorite athlete of all time. Wanted to be a football player as a child. Father to one daughter, Layla.





JALEN WILLIAMS

Position: Guard Height: 6-6 Weight: 211

NBA YEARS
Rookie

COLLEGE
Santa Clara

BIRTHDATE
04/14/01

HOMETOWN:
Gilbert, Ariz.

ACQUIRED
Drafted 12th overall by the Oklahoma City
Thunder



COLLEGE

Played three collegiate seasons at Santa Clara where he appeared in 84 career games (74 starts) and averaged 12.6 points while shooting 46.9 percent from the floor. Williams joins the elite company of Ken Sears (4th in 1955), Bud Odden (13th in 1969) and Steve Nash (15th in 1996) as first round selections to come out of Santa Clara. Junior (2021-22): He earned first team All-WCC honors after averaging 18.0 points, 4.1 rebounds and 4.1 assists per game. He was the only player in the nation to average those numbers while also shooting 56 percent from two-point range and 41 percent from beyond the arc. Williams finished the season with 594 points, the eighth-most in a single season in program history. The Second Team NABC All-District honoree was also a finalist for the Lou Henson Award, given to the nation's top mid-major player. Ranked second in the league in field goals made (219) and attempted (427). Sophomore (2020-21): Started all 18 of his appearances and was second on the team in both scoring (11.5 ppg) and free-throw percentage (75.7) and ranked 10th in the league with 1.2 steals per game. Was an All-WCC honorable mention selection. Freshman (2019-20): Played in all 33 contests, starting the final 23 games, and averaged 7.7 points, 2.8 rebounds, 1.9 assists and 1.3 steals in 25.5 minutes per game. His team-leading 44 steals is the third-most by a rookie in program history. Registered 16 games with multiple steals and ranked eighth in the WCC with 1.3 steals per game.

HIGH SCHOOL

Graduated from Perry High School in Gilbert, Arizona. As a senior, ranked No. 9 among prep players in Arizona by 247Sports. com after averaging more than 25 points per game his last year. Named the Chandler Unified School District Player of the Year as a junior. Named the 2017-18 Region Offensive Player of the Year after averaging 23.3 points, 3.0 assists and 4.0 rebounds per game.

PERSONAL

His parents are Ronald and Nicole Williams, who were both members of the U.S. Air Force. Has one younger brother and an older sister. Williams was born in Denver, Colorado, but moved to Arizona when he was seven years old. Volunteered at Feed My Starving Children during high school.

REGULAR SE	EASON CA	REER HIGH	
MIN	40	. at POR	.3/28/22
FGM	11	.at POR	.3/28/22
FGA1	9 (x3)	.at POR	.3/28/22
3PM	5	at MIN	3/9/22
3PA	8	at MIN	3/9/22
FTM	7	at MIA	.3/18/22
FTA	3 (x2)	at MIA	.3/18/22
OR	4 (x2)	.at POR	.3/28/22
DR	6 (x6)	vs. PHO	4/3/22
TR	9	at MIN	3/9/22
AST	6	.at POR	.3/28/22
STL2	2 (x6)	vs. UTA	3/6/22
TO	4 (x2)	.at POR	.3/28/22
BLK	2	vs. SAS	.2/16/22
PTS	28	. at POR	.3/28/22

COL	LEGIATE F	REG	ULA	R SEA	SON ST	ATISTI	cs											
Year	Team	G	GS	MIN	FGM-A	3PM-A	FTM-A	OFF	DEF	REB	AST	STL	BLK	то	PTS	RPG	APG	PPG
19-20	Santa Clara	33	22	841	89-204	31-88	45-59	10	84	94	62	44	17	36	254	2.8	1.9	7.7
20-21	Santa Clara	18	17	568	67-168	17-62	56-74	14	60	74	42	21	11	30	207	4.1	2.3	11.5
21-22	Santa Clara	33	33	1,150	219-427	42-106	114-141	19	127	146	137	39	18	69	594	4.4	4.2	18.0
Career		84	72	2,559	375-799	90-256	215-274	43	271	314	241	104	46	135	1,055	3.7	2.9	12.6





JAYLIN WILLIAMS

Position: Forward Height: 6-10 Weight: 240

NBA YEARS

Rookie

COLLEGE Arkansas

BIRTHDATE 06/29/02

HOMETOWN:Fort Smith, Arkansas

ACQUIRED

Drafted 34th overall by the Oklahoma City Thunder



COLLEGE

2021-22 (Sophomore)Played two seasons at the University of Arkansas, appearing in 37 games (35 starts), averaging 10.9 points, 9.8 rebounds and 1.29 steals in 31.6 minutes per game in his sophomore season. He was named to the 2021-22 SEC All-Defensive Team, the All-SEC First Team by coaches and All-SEC Second Team by media. Broke the Arkansas single season record with 364 rebounds and ranked sixth in the country in defensive rebounds per game (8.3). Posted 16 doubledoubles which ranked 15th nationally. In the SEC, he ranked 8th in blocked shots (1.11), 15th in free throws made (102) and 18th in free throw percentage (.729). Led the NCAA in charges drawn with 54 and earned a Lefty Driesell Defensive All-America Team selection. 2020-21 (Freshman)Played in 26 games (five starts) and averaged 3.7 points, 4.7 rebounds and 0.8 assists in 15.9 minutes per game. Became the only Razorback to come off the bench and get 10 rebounds three times in a season.

HIGH SCHOOL

2020 Gatorade Arkansas Player of the Year. As a junior, was Arkansas Division I Player of the Year by the Northwest Arkansas Democrat-Gazette. As a senior, averaged 18.7 points and 12.2 rebounds while adding 2.5 blocks and 2.7 assists per contest. In the summer of 2019, was named to the All-EYBL Breakout Team. He averaged 11.8 points, 10.4 rebounds for Woodz Elite.

PERSONAL

Son of Michael and Linda Williams and has three brothers, Mikey, Marquis and Montell Williams, and one sister, Synora Phillips.

REGUL#	AR SEASON (CAREER HIGH	
MIN	40	at POR	3/28/22
FGM	11	at POR	3/28/22
FGA	19 (x3)	at POR	3/28/22
3PM	5	at MIN	3/9/22
3PA	8	at MIN	3/9/22
FTM	7	at MIA	3/18/22
FTA	8 (x2)	at MIA	3/18/22
OR	4 (x2)	at POR	3/28/22
DR	6 (x6)	vs. PHO	4/3/22
TR	9	at MIN	3/9/22
AST	6	at POR	3/28/22
STL	2 (x6)	vs. UTA	3/6/22
то	4 (x2)	at POR	3/28/22
BLK	2	vs. SAS	2/16/22
PTS	28	at POR	3/28/22

COL	LEGIATE	REG	ULA	R SEA	SON ST	ATISTIC	cs											
Year	Team	G	GS	MIN	FGM-A	3PM-A	FTM-A	OFF	DEF	REB	AST	STL	BLK	то	PTS	RPG	APG	PPG
20-21	Arkansas	26	5	414	33-69	7-23	23-31	29	92	121	21	12	18	24	96	4.7	0.8	3.7
21-22	Arkansas	37	35	1,171	142-308	17-71	102-140	56	308	364	95	48	41	67	403	9.8	2.6	10.9
Career		63	40	1585	175-377	24-94	125-171	85	400	485	116	60	59	91	499	7.7	1.8	7.9

TWO-WAY PLAYERS



COLLEGE Oregon

BIRTHDATE 02/14/1997

BIRTHPLACEBenin City, Nigeria

ACQUIRED

The Oklahoma City Thunder signed forward Eugene Omoruyi to a Two-Way contract on July 2.



2021-22 NBA NOTES

Made four appearances with the Dallas Mavericks, where he recorded seven points, seven rebounds, and two assists in 18 minutes played while shooting 40.0 percent from the field. He registered a season-high six points, three rebounds and one assist at Denver on 10/29.

COLLEGE

2020-21 (R-Senior, Oregon)Appeared in 28 games (all starts), averaging 17.1 points, 5.4 rebounds, 2.3 assists and 1.5 steals in 30.6 minutes per game. Was named to the All-Pac-12 First Team, All-International Third Team, NetScouts Basketball USBWA All-District IX First Team, and the NABC All-District 19 Second Team. Posted season-highs in his 31-point, 11-rebound double-double performance while shooting 81.8 percent at the line against Missouri (12/2). Omoruyi became the only player in program history to record 30-plus points and 10-plus rebounds in a season opener, 2019-20 (Senior, Oregon)Redshirt season. 2018-19 (Junior, Rutgers)Made 28 appearances (26 starts), averaging 13.8 points, 7.2 rebounds and 2.4 assists in 29.2 minutes per game. Broke double digit scoring in 22 competitions and posted seven double-double performances, including three against Big Ten opponents. Scored a career-high 24 points and grabbed 10 rebounds against Drexel (11/11). 2017-18 (Sophomore, Rutgers)Made 32 appearances (seven starts) and averaged 7.9 points, 5.0 rebounds and 1.0 assists in 21.7 minutes per game. Had multiple double digits scoring games, including a season-high 22 points against Florida State (11/28), along with five rebounds. 2016-17 (Freshman, Rutgers)Appeared in all 33 games and made 11-consecutive starts, averaging 2.4 points and 2.2 rebounds in 12.0 minutes per game. Tallied a season best 10 points at Northwestern (2/18) while shooting 71.4 percent from the field and pulled down five rebounds.

PERSONAL

Son of Jane Edo-Omoruyi and Frank Omoruyi. A 2016 graduate of Orangeville Prep in Ontario, Canada. Recipient of multiple honors prior to college including the 2016 Ontario Scholastic Basketball Association ("OSBA") First Team All-Star and the Player and Defensive Player of the Year awards. Was named to the Hall of Fame National Invitational All-Tournament team in 2015 and was a member of the North Pole Hoops ("NPH") Top 15.

REGULAR	RSEASON	CAREER HIGH	
MIN	9	at DEN	10/29/21
FGM	2	at DEN	10/29/21
FGA	4	at DEN	10/29/21
3PM	1	at DEN	10/29/21
		at DEN	
FTM	1 (2x)	vs. MIA	11/2/21
		vs. MIA	
		at NOP	
		vs. MIA	
		at DEN	
		at NOP	
		at DEN	

NBA	REGUL	AR SE	ASO	N STA	ATISTICS	3												
Year 21-22	Team	G	GS	MIN	FGM-A	3PM-A	FTM-A	OFF	DEF	REB	AST	STL	BLK	то	PTS	RPG	APG	PPG
21-22	DAL	4	0	18	2-5	1-2	2-4	2	5	7	2	0	0	0	7	1.8	0.5	1.8
Career		4	0	18	2-5	1-2	2-4	2	5	7	2	0	0	0	7	1.8	0.5	1.8



NBA YEARS
2nd NBA Season, One G League Season
PRIOR TO NBA
Oklahoma State University
BIRTHDATE
07/28/1997
BIRTHPLACE
Norman, OK.
ACQUIRED
Signed a Two-Way contract on 2/11/22



2021-22 AVERAGES

Appeared in 25 games (1 start) and averaged 8.0 points, 2.9 rebounds and 1.0 assists in 18.6 minutes per game.

2021-22 NOTES

Tied the Thunder rookie record with seven made three-pointers (7-13 3FG) and went 9-for-15 from the field en route to a season-high 25 points on 3/30 vs. Atlanta. He made 2-or-more threepoint field goals in eight-straight games (3/23-4/6), only 10 other Thunder players have recorded the same such streak. The rookie made 53 threes since making his NBA debut on Feb. 11 and ranked fourth among all NBA rookies during that span, just ahead of teammate Tre Mann in fifth (45). Became the fifth rookie in NBA history to record four-or-more three-point field goals in four consecutive games after going 4-for-10 from beyond the arc on 4/1 vs. Detroit. The only rookies with a longer such streak are Allen Iverson (1997) and Jalen Green (2022) with five straight. The last Thunder player to make 4+ three in 4+ straight games was Paul George with six straight (2/1-2/11/19). Knocked down at least four made 3-pointers in seven games this season, which tied for the fourth-most such games by a rookie in the NBA. On 3/26 at Denver, he scored 14 points behind four made three-pointers and matched his career-high three assists,

marking his fourth double-digit scoring game on the year. On 3/13, posted career-highs for the second time in three games, when he finished with 16 points, six made field goals, four threepointers, three assists and two steals vs. Memphis. Made his first career start at Minnesota on 3/9 and finished with eight points, four rebounds and a season-high three assists. On 3/8 vs. Milwaukee, he scored 16 points on six made field goals and four threepointers. Scored eight points and grabbed a season-high five rebounds at Indiana on 2/25. Scored his first NBA points on 2/16 vs. San Antonio as he went 2-for-3 from the field and sank one three-pointer. Made his NBA debut on 2/11 at Philadelphia.

2021-22 NBA G LEAGUE

Appeared in 28 games (14 starts) for the Thunder's G League affiliate, the Oklahoma City Blue, this season and averaged 8.3 points, 3.3 rebounds, 1.1 assists and 1.11 steals in 19.9 minutes per game. He was shooting 48.8 percent from beyond the arc during the regular season, at the time of his call up, which ranked fourth in the G League.

COLLEGE

The Norman, Okla. native played four seasons at Oklahoma State University where he appeared in 121 games (104 starts) and averaged 9.5 points, 3.6 rebounds and 2.1 assists in 27.9 minutes per game. He earned second team Academic All-Big 12 honors

in 2020 and ended his career as just the 11th OSU player to record at least 1,000 points, 250 assists and 100 steals. His 104 career starters tied for 10th in program history. Named All-Big 12 Honorable Mention after a breakout junior campaign with the Cowboys as he shot 44.8 percent from 3-point range on the year, which is the fourth-best single-season mark in Cowboy history. Hauled in 346 career defensive rebounds, which ranked 18th in program history. Was just the 42nd player in program history to reach the 1,000-point plateau.

PERSONAL

Son of Lisa and Lindy Waters, Jr. and has three sisters:

Lindsey, Loren and Leana. Lindy's father was a standout basketball player at Southern Nazarene. Was named "Indian of the Year" in 2019 by the American Indian Exposition, one of the nation's oldest and largest intertribal celebrations. Celebrates his Kiowa/ Cherokee heritage and his Kiowa name is "Pao", which means "three".

DECLU A	D 05400N	04 DEED 111011	
		CAREER HIGH	
MIN	32	vs. ATL	3/30/22
FGM	9	vs. ATL	3/30/22
FGA	15	vs. ATL	3/30/22
3PM	7	vs. ATL	3/30/22
3PA	13	vs. ATL	3/30/22
FTM	1	vs. ORL	3/23/22
FTA	1	vs. ORL	3/23/22
OR	1 (x2)	at POR	3/28/22
DR	5 (x3)	vs. DET	4/1/22
TR	6	at ORL	3/20/22
AST	3 (x5)	at POR	3/28/22
STL	3	at DEN	3/26/22
то	3	at POR	3/28/22
BLK	2	vs. UTA	3/6/22
PTS	25	vs. ATL	3/30/22

NBA	REGUL	AR SE	ASO	N STA	ATISTICS	3												
Year	Team	G	GS	MIN	FGM-A	3PM-A	FTM-A	OFF	DEF	REB	AST	STL	BLK	то	PTS	RPG	APG	PPG
21-22	OKC	25	1	465	71-175	53-146	4-5	6	67	73	24	19	8	11	199	2.9	1.0	8.0
Career		25	1	465	71-175	53-146	4-5	6	67	73	24	19	8	11	199	2.9	1.0	8.0







SAM PRESTI EXECUTIVE VICE PRESIDENT & GENERAL MANAGER

Sam Presti enters his 16th season with the Oklahoma City Thunder franchise after being named the 11th General Manager in club history on June 7, 2007 at 29 years old, making him the second-youngest person to ever hold the position in NBA history and today Presti stands as the third-most tenured head of basketball operations in the NBA.

A year into his tenure with the Thunder, Presti was promoted to Executive Vice President and General Manager by Professional Basketball Club Chairman, Clayton I. Bennett. Presti and Bennett represent the second-longest pairing for a Covernor of an NRA team and head of basketball operations.

Prestilled the Thunder to second-best record in the NBA for more than a decade stretch that spanned from 2009 through 2020. After advancing to the 2020 Playoffs, the Thunder became one of just three teams (Boston and San Antonio) to reach the postseason 10 times during the prior 11 seasons. Under Presti's guidance, the Thunder has captured five Northwest Division Championships and reached the Conference Finals four times, including the team's trip to the NBA Finals in 2012. The 2011-12 Thunder team became the youngest team in league history to reach the NBA Finals. From 2009-2019, the Thunder averaged the second-best net rating (1-4.6) and had the third-most seasons with a net rating of +6.0 or more behind only San Antonio and Golden State.

Continuing to reposition the franchise after a decade-plus of high performance, prior to the start of the 2020-21 season Presti and the Thunder executed trades 11 trades with 15 different teams, marking the most activity for a team in a single offseason since the advent of the NBA Draft Lottery in 1985. Entering the 2022-23 season Presti and the Thunder have amassed a total of 15 first-round and 14 second-round pricks to accompany three first round pick ways through the 2029 NBA Draft.

Throughout his tenure, Presti has led with a method of consistent philosophies and values while using diverse roster building techniques to sustain several cycles of the Thunder. This past summer was highlighted by signing Luguentz Dort to a multi-year contract extension and drafting Onet Holmgren with the No. 2 overall pick in the NBA Draft. This occurred just one year removed from signing Shai Gilgeous-Alexander to a multi-year contract extension and drafting Josh Gildey with the No. 6 overall pick in the NBA draft. Gildey was later named the Western Conference Rookie of the month on four occasions this past season.

Following the 2018-19 season. Prest began repositioning and replenishing the franchise with a series of moves, acquiring Chris Paul, Gilgeous Alexander, Danilo Gallinari, eight first round draft picks and four pick swaps in separate deals involving Paul George, Russell Westbrook and Jerami Grant. In the George deal alone, the Thunder acquired for the morth picks, a record for first round picks to come back in a single trade. This new version of the Thunder again made the playoffs in 2019, earning the fifth seed in the Western Conference as Prest finished second in Executive of the Year voting.

Throughout his time leading the Thunder's baskethall operations efforts, Pressi and his staff have enjoyed success with respect to the NBA Draft, beginning with the 2007 selection of Kevin Durant with the second overall pick. Pressi went on to draft Russell Westbrook and Serge lbaks in 2008 with the fourth and 24th selections, before taking James Harden with the third overall pick in 2009. The selections of Durant, Westbrook and Harden marked the only time in NBA history where future MVPs were selected by the same GMI in three consecutive drafts. Presti and his staff have also been able to pick key contributors throughout the draft as evident by selecting Reggie Jackson 24th in 2011, Sleven Adams 12th and Andre Roberson 26th in 2013 and Domantas Sabonis 11th in 2016. More recently, Josh Giddy was named the NBA's rookie of the month on three coacisions this post season after being selected 6th overall in the 2021 NBA Draft.

After acquiring six-time All-Star Paul George in a landmark trade from the Indiana Pacers in June of 2017, George then signed a multi-year deal with the Thunder in the summer of 2018. This occurred the offseason after the Thunder signed Westbrook in September of 2017 to his third multi-year contract extension with the team. George and Westbrook are two of the 10 players Presti and his front office have either drafted or traded for who have All-Star appearances (Durant, Westbrook, Harden, Victor Oladipo, Sabonis, George, Anthony, Paul and Horford and Kemba Walker). During Presti's tenure, the Thunder also has the most First and Second Team All-NBA appearances of any team in the NBA (17).

With Presti at the helm, the Thunder advanced to the postseason five straight years (2010-14) and at the conclusion 2012-13 season, Oklahoma City became just the second team in NBA history (Boston Celtics; 1955-60) to increase its winning percentage for five consecutive seasons while maintaining a winning percentage of 7:00 or better in two of those seasons.

Dating back to the 2011-12 season, the Thunder became Western Conference Champions on the heels of the 2010-11 season in which the Thunder became the youngest team in the prior quarter century to reach the NBA's Western Conference Finals.

During the 2009-10 season, Oklahoma City experienced one of the largest turnarounds in NBA history. A year after winning 23 games, the Thunder concluded the 2009-10 season with a 50-32 record (.610) and captured the franchies if first playoff bert in Oklahoma City, The 27-win improvement was tied for the eighth-largest improvement in NBA history as the 2009-10 Thunder team became the youngest team in NBA history to malify for notseason player. Departs was named MBA Exercitive of the Vages to Scording Mass at the non-vision of the season.

history to qualify for postseason play. Presti was named NBA Executive of the Year by Sporting News at the conclusion of the season.

During his tenure in OKC, Presti has hired three head coaches. Scott Brooks (2011) and Billy Donovan (2020) both earned Coach of the Year honors during their time with the Thunder, and Mark Daigneault, who was hired prior to the start of the 2020-21 season, is the first person in league history to be promoted from the head coach of the organization's G-League head coach to the franchise's NBA head coach role.

Since 2010, the Thunder, along with the Spurs, have produced the most front office members who have become general managers, as Rich Cho. Rob Hennigan, Michael Winger and Troy Weaver were all

hired from the Thunder into the role.

After moving to Okthorna City in July of 2008, Presti has stressed the importance of community involvement for both Thunder players and staff. Under his leadership, Thunder players have made more than 2,500 community appearances in and around Oktahoma City. Presti has also made it policy for every new player and staff member to four the Oktahoma City National Memorial & Museum soon after joining the organization. Presti has also fostered staff wellness through the Thunder's long-standing work with the University of Pennsylvania, who is the leader in the areas of resilience and optimism training.

organization. Press has also toseled stail weilness moting in entitioner's uniquestalization with wind the conversion of the leagues first-ever Competition Committee in May of 2012. During his term, which concluded prior to the 2018-19 season, Presti was a part of the committee that enacted several rule changes, such as concussion protocol, a package of rules to increase game flow, player rest policies, anti-flopping

rules, deliberate away-from-the-play fouls, modifications to playoff seeding, qualification and tie-breakers, and adjustments to the NBA Finals scheduling format.

Additionally, Prest was asked to serve on the NBA's Instant Replay Committee in 2009, which helped to lay the groundwork for rules changes that the Competition Committee would later make regarding instant replay expansion and the expanded use of the replay center. Prest is currently part of the General Manager Sub-Committee which was designed to help identify opportunities to enhance the future of the NBA.

Prior to joining the Thunder, Prest held a variety of rules with the San Antonio Spurs. After starting in 2000 as a video intern for Cregog Popovich, Prest moved up through the front office ranks under the

Prior to joining the Thundee, Presti held a variety of roles with the San Antonio Spurs. After starting in 2000 as a video intern for Gregg Popovich, Presti moved up through the front office ranks under the leadership of R.C. Buford before being elevated to the position of Vice President and Assistant General Manager. As a member of the Spurs, Presti was part of NBA Championship teams in 2003, 2005 and 2007, as well as five which will be deviated the second of the second of

Presti earned his bachelor's degree in 2000 in communications, politics and law with a minor in psychology from Emerson College in Boston, where he was the first Rhodes Scholar nominee in school history. The Concord, Mass, native served as learn captain of the Emerson College basketball team during both his junior and senior seasons. In addition, Presti earned All-Academic honors two times and was twice selected to the Great Northeast Athletic Conference All-Tournament team.

He was honored with the Emerson College Young Alumnus Award in 2005. Presti has also completed Harvard University's Continuing Education program on leadership and decision-making.

Consistent with his organizational commitment to community involvement, Presti has been equally supportive of several worthy causes in his personal life.

Recently, Presti was elected as a member of the Executive Committee at the Oklahoma City National Memorial & Museum after previously serving on the Board of Trustees. While on the Board, Presti helped lead the Memorial's Oklahoma Standard campaign, a movement built on the foundation of resilience, compassion, consistent acts of honor, service and kindness.

In June of 2019, the Prest family became significant benefactors to the Children's Hospital at OU Medicine, as their contributions provided renovations and upgrades to two procedure rooms at the Jimmy Everest Center for Cancer and Blood Disorders for Children and the Bone Marror Transplant Unit at The Children's Hospital. The Prest's philanthropy also contributed to a significant construction project in the east lobby of The Children's Center. Renamed the Prest Children and their parents.

During July 2020, Presti and his high school teammate, friend and CAA Sports executive Mike Johnson launched the Thunder Fellows Program, a partnership between the Thunder and CAA Sports intended to unlock new opportunities in sports, technology and entertainment for Black students in the Tulsa area. Located in the Historic Greenwood District of Tulsa, the curriculum offered through the Thunder Fellows Program aims to close these gaps and increase the odds of high school and college completion through mentorship, skill development, and the provision of practical experience. Students are exposed to a variety of disciplines within Thunder Dasketball operations, where they will work on real-world projects for the organization.

In recent years, Presti led a fundraising initiative to establish a scholarship in honor of Mike Brown at his alma mater, Emerson College. The scholarship will support incoming students from historically underserved and underrepresented backgrounds with financial need.

Since 2011 Prest has impacted the lives of over 500 students who have gone through his Forward Thinking Leadership Development Program. In partnership with Oklahoma City Public Schools, the program aims to help the next generation of youth in the local community. Starting in 2019, Prest incorporated UPenn and their standard bearing resilience and optimism training for the students who are part of the Forward Thinking orough.

Through the years, Prest has been involved with PeacePlayers International (PPI), a global outreach program focused on bringing children and communities together through the game of basketball. In 2018, Prest brought PPI together with the Oklahoma City Police Athletic League and made a significant donation to help the two parties develop programs together to foster positive relations with youth and law enforcement.

During September of 2021 Oklahoma City University announced the induction of Presti into the Oklahoma Commerce and Industry Hall of Honor which recognizes business and community leaders who have made significant contributions to the growth and development of Oklahoma. Financial support for the Hall of Honor provides scholarships for students at COU's Meinders School of Business. In 2016, Presti was awarded the Humanitarian Award from the Oklahoma Center for Community and Justice thanks to his work in the area of divensity and notusion in the workplace. He was bestowed the

In 2016, Presti was awarded the Humanitarian Áward from the Oklahoma Center for Community and Justice thanks to his work in the area of diversity and inclusion in the workplace. He was bestowed the honor of the 2016 Oklahoma of the Year by Oklahoma Magazine. Presti was recognized as Oklahoma City University's 2012-13 recipient of the Abe Lemons/Paul Hansen Award for Sports Excellence and he also won the Oklahoma March of Dimes Sports Headliner Special Award for Sports Excellence and he also won the Oklahoma March of Dimes Sports Headliner Special Award for Sports Excellence and he also won the Oklahoma March of Dimes Sports Headliner Special Award for Sports Excellence and he also won the Oklahoma March of Dimes Sports Headliner Special Award for Sports Excellence and he also won the Oklahoma March of Dimes Sports Headliner Special Award for Sports Excellence and he also won the Oklahoma March of Dimes Sports Headliner Sports Excellence and he also won the Oklahoma March of Dimes Sports Headliner Sports Excellence and he also won the Oklahoma Common March of Dimes Sports Headliner Special Award for Sports Excellence and he also won the Oklahoma March of Dimes Sports Headliner Special Award for Sports Headliner Special Award for Sports Excellence and he also won the Oklahoma Common March of Dimes Sports Headliner Special Award for Sports Headliner Sports Headliner Special Award for Sports Headliner Sports Headliner Special Award for Sports Headliner Sports H

Scholarship Fund at his former high school, Concord-Carlisle, to assist underserved students with their college tuition.

Presti and his wife, Shannon, have a son, Nicholas and twin daughters, Millie and Elise. Shannon serves as the Teen Leadership Initiatives Coordinator for the YMCA of Greater Oklahoma City.





MARK DAIGNEAULT HEAD COACH

Mark Daigneault (DAYG-nalt) was named head coach of the Oklahoma City Thunder on Nov. 11, 2020. He is the fourth head coach in Thunder history and is the first person to become an NBA team's head coach after previously being the club's G League head coach. He is the second-youngest active head coach in the NBA.

Last season, Daigneault led the youngest team in NBA history to eight 15-plus point comeback wins, tied for the third most such wins since 1996-97. It was tied for the most comebacks after trailing by 15-plus points by any Thunder team with the 2019-20 Thunder team. Prior to the All-Star Break, the Thunder boasted a stout defense, ranking eighth in defensive rating at 108.6.

He spent the 2019-20 season as an assistant coach for Oklahoma City and became the fourth-straight head coach of the Thunder's G League affiliate to make the move to an NBA bench. Previously, Daigneault served for five seasons as the head coach of the Oklahoma City Blue, the longest tenured coach in franchise history. During his tenure, he led the Blue to four playoff appearances and a 143-107 (.572) record, the most wins by a coach in franchise history. Daigneault also coached the Thunder's Summer League team for three summers.

Daigneault led the Blue to its third consecutive division championship in the 2018-19 season, as the team tied a franchise record with 34 wins and advanced to the conference semifinals. The Massachusetts native was named NBA G League Coach of the Month three times in his tenure, including twice during the 2018-19 season.

During the 2017-18 campaign, the Blue made finished the regular season at the top of the Midwest division and ranked third in the Western Conference. The 2016-17 season saw several records set, as Daigneault led the team to a franchise-record-tying 34 wins. The Blue finished as the regular-season Western Conference Champions and advanced to the Western Conference Finals for the first time under Daigneault.

In 2015-16, Daigneault joined Billy Donovan's Thunder coaching staff midseason on Feb. 17 in place of Thunder assistant Maurice Cheeks, who was sidelined for six weeks due to hip surgery. Daigneault remained with the Thunder for the conclusion of the 2015-16 season and entirety of the Thunder's postseason campaign to the Western Conference Finals.

Under his watch, the Blue had eight players called up to NBA rosters (Daniel Hamilton, Dakari Johnson, Semaj Christon, Josh Huestis, Dwight Buycks, Reggie Williams, Scotty Hopson and Richard Solomon), four players signed to Two-Way Contracts (Markel Brown, Alex Caruso, Donte Grantham and Myke Henry) and 10 Thunder players assigned (Deonte Burton, Semaj Christon, Hamidou Diallo, Terrance Ferguson, Grant Jerrett, Dakari Johnson, Josh Huestis, Mitch McGary, Abdel Nader and Cameron Payne).

Daigneault came to Oklahoma City after spending his previous four years working under Donovan at the University of Florida, where he last held the position of assistant to the head coach. Throughout his four years at Florida, the Gators totaled a record of 120-30 (.800), won three SEC titles and advanced to the Elite Eight each year.

Prior to his time at Florida, Daigneault spent three seasons as an assistant coach at Holy Cross. During Daigneault's tenure, the Crusaders finished as runner-up of the Patriot League Championship in 2008-09.

A 2007 graduate of the University of Connecticut, Daigneault served as a student manager with the Huskies under Jim Calhoun from 2003-07. A native of Leominster, Mass., Daigneault holds a master's degree in sports management from the University of Florida. He, his wife, Ashley Kerr, and their son AJ reside in Oklahoma City.

BASKETBALL OPERATIONS





DAVE BLISS ASSISTANT COACH

Dave Bliss is set to begin his fourth season as an assistant coach for the Thunder and 10th overall with the organization. He returned to Oklahoma City at the start of the 2018-19 season to serve as senior player development coach after spending three seasons with the New York Knicks as a player development coach. He previously worked with Oklahoma City as video analyst/player development coach from 2010-15 and has also served as the head coach for the Thunder's

summer league team.

He began his coaching career as a volunteer assistant at the University of Georgia before transitioning to Virginia Commonwealth University to work as a graduate assistant. Bliss worked under Head Coach Shaka Smart in his time at VCU, helping the team to a 27-9 record. A four-year starter at Georgia, Bliss played a key role as the Bulldogs won the school's second SEC Conference Tournament Championship in 2008.

Bliss also served as an assistant coach for Germany's men's senior national team in 2016 and 2017. The Wisconsin native holds a Master's in Education from VCU and graduated with honors from Georgia with degrees in political science and real estate.



MIKE WILKS ASSISTANT COACH

Mike Wilks enters his fourth season as an assistant coach for the Thunder, his 11th season with the organization overall. Wilks spent seven seasons working in the front office, most recently holding the title of senior pro evaluation scout. He is the fourth former Thunder player (Royal Ivey, Eric Maynor, DJ White) to join the team's coaching staff.

He enjoyed a seven-year NBA playing career where he appeared in 233 games with ten different NBA teams and won an NBA championship with the San Antonio Spurs in 2005.

The Milwaukee native played four years of basketball at Rice University where he majored in Economics and earned Western Athletic Conference Scholar Athlete honors in his senior year.



DAVID AKINYOOYE ASSISTANT COACH

David Akinyooye (ah-kin-YO-yay) enters his eighth season with the franchise and fourth as a Thunder assistant coach. Akinyooye spent four seasons as an assistant coach for the Oklahoma City Blue. He came to Oklahoma City in 2015 following a one-year stint as an assistant coach in Lyon, France with Asvel Lyon-Villeurbanne Basket.

Prior to his time in Lyon, Akinyooye served the San Antonio Spurs as a player development quality assurance assistant during San Antonio's 2013-14 NBA championship season. He began his coaching career in 2012-13 with the New York Knicks in the role of coaching workout associate.

Following a collegiate career at Adelphi University in New York, Akinyooye played one season with the Springfield Armor of the NBA G League. The Elmont, N.Y. native received a Bachelor of Science in Communication from Adelphi in 2011.







Grant Gibbs enters his sixth season with the organization and first as an assistant coach with the Thunder. Most recently, he spent three seasons as the head coach of the Oklahoma City

Gibbs became the seventh head coach in Blue franchise history after spending the previous two seasons as an assistant coach for the Blue from 2017-2019. In his time on the bench, the team went 62-38 (.620) and advanced to the playoffs in both years.

As head coach of the Blue, Gibbs amassed a 43-49 overall record. In the 2021-22 season, he led the sixth-seeded Blue to a runner-up finish in the G League Showcase Cup. Oklahoma

City finished the season with the third-ranked defensive rating in the league. In the shortened 2020-21 season, he led the Blue to an 8-7 record in the G League bubble and posted a 20-22 record the previous year when the season was suspended due to the COVID-19 pandemic in March 2020.

Gibbs joined the organization after a three-year international playing career that included stints in the Netherlands and Germany after he graduated from Creighton with a degree in journalism. The lowa native began his collegiate career at Gonzaga and then transferred to Creighton after two seasons with the Bulldogs. He ranks fourth all time in Creighton school history with 498 career assists.



CHIP ENGELLAND ASSISTANT COACH

Chip Engelland comes to Oklahoma City with 23 years of NBA coaching experience. Most recently, he spent 17 seasons as an assistant coach with the San Antonio Spurs, where he was a part of two NBA championships (2007, 2014).

Engelland began his NBA coaching career in 1999 as a shooting analyst for the Detroit Pistons before transitioning to work for the Nuggets in 2003 for two seasons as director of player

A graduate of Duke University, Engelland played four seasons for the Blue Devils, becoming team captain in his senior year. He also enjoyed a nine-year professional playing career in the Philippines. Canada and the CBA.

He and wife, Jessica, have two sons, Press and Path.



ERIC MAYNOR ASSISTANT COACH/PLAYER DEVELOPMENT

Eric Maynor enters his fourth season with the organization and second with the Thunder as an assistant coach for player development. Previously, he spent two seasons as an assistant coach with Thunder's G League affiliate, the Oklahoma City Blue.

Maynor owned a nine-year NBA playing career, including three seasons with the Thunder, appearing in 267 games throughout his career. The North Carolina native is the fourth former Thunder player (Royal Ivey, Mike Wilks, DJ White) to begin his coaching career in the organization.

A graduate of VCU with a degree in Sports Management, Maynor was a two-time CAA Player of the Year and has his No. 3 jersey retired by the school, one of just five players to have

his number retired



CONNOR JOHNSON ASSISTANT COACH/PROGRAM DEVELOPMENT

Connor Johnson begins his second season with Oklahoma City serving as an assistant coach for program development. In his role, he assists with the team's development processes along with program analysis and research.

Prior to joining the Thunder, Johnson spent three seasons as the head coach of the Delaware Blue Coats, the Philadelphia 76ers' G League affiliate. In his final year as head coach, he led the team to the 2021 G League championship game, marking the first playoff appearance and playoff victories in the franchise's history.

Johnson joined the 76ers organization in 2014, where he started as a video coordinator and eventually rose to the position of Director of Player Development and Coaching Administration. He began his coaching career as a graduate assistant with the Villanova men's basketball team and earned his master's degree in public

The San Diego, California native is a graduate from Amherst College in Massachusetts. He married his wife, Meredith, in the summer of 2020.

BASKETBALL OPERATIONS





ROB HENNIGAN VICE PRESIDENT OF BASKETBALL OPERATIONS

Rob Hennigan begins his third season as Vice President of Basketball Operations and his 10th season overall with the Thunder organization. He worked as the General Manager for the Orlando Magic for five seasons before returning to Oklahoma City in 2017 to serve as the Vice President of Insight & Foresight. He works closely with key functions within the organization, including player personnel, strategic planning, data science & solutions and information management and counsel.

Hennigan previously worked in the Thunder front office from 2008-12 as the team's Assistant General Manager/Player Personnel. He helped lead a turnaround that saw Oklahoma City go from a 23win team in 2008-09 season, to a spot in the NBA Finals in 2012, Prior to joining the Thunder, Hennigan spent four seasons with the San Antonio Spurs, where he began as an intern in 2004-05 season before rising in the ranks to be named Director of Basketball Operations in September of 2007. In his time in San Antonio, the team won NBA Championships in 2005 and 2007.

A native of Worcester, Mass., Hennigan graduated with a degree in broadcast journalism from Emerson College in 2004. He was named a Division III All-American and an Academic All-American as a senior. He remains Emerson's all-time leading scorer.

Hennigan and his wife. Marissa, are the parents of two sons, Jameson and Jack.



WILL DAWKINS **VICE PRESIDENT OF BASKETBALL OPERATIONS**

Will Dawkins enters his third season as Vice President of Basketball Operations and his 15th year with the Thunder organization. In his current role, Dawkins assists in a variety of functions, including roster and staff development, strategic planning, and the handling of personnel matters, including player evaluation and acquisitions.

Dawkins most recently spent three seasons as the team's Vice President of Identification & Intelligence, where he was responsible for overseeing the professional

and amateur evaluation departments, both domestically and internationally. In his time with the Thunder, Dawkins has also held the role of front office intern, assistant video coordinator, scouting coordinator and Director of College Player Personnel, a position he held for five seasons.

A graduate of Emerson College, Dawkins holds a degree in Broadcast Journalism, While at Emerson, he served as captain of the men's basketball team and became a two-time Arthur Ashe Sports Scholar All-American. The Springfield, Mass. native led the High School of Commerce to the 2004 Division I State Championship, while earning the honor of Western Massachusetts Player of the Year and in 2015, he was inducted into the Springfield Massachusetts Sports Hall of Fame.

Dawkins, his wife, Tara and their children Trey, Journee and Rylee currently reside in Edmond, Okla.



GLENN WONG CHIEF OF STAFF

Glenn Wong begins his second season as the organization's Chief of Staff and 10th season overall with Oklahoma City. In his current role. Wong works closely with Executive Vice President and General Manager Sam Presti and other leadership to oversee day-to-day operations, facilitate cross-discipline collaboration and manage the flow of information for staff and players.

Previously, Wong served as the Senior Project Lead for the Executive Vice President and General Manager, working with the front office on basketball-operations based projects.

He joined the Thunder in 2012 as a video analyst for the Tulsa 66ers and after one season, became the Assistant to the Executive Vice President and General Manager. The Massachusetts native holds a bachelor's degree in psychology from Amherst College and an MBA from Dublin Business School in Dublin, Ireland.





JESSE GOULD VICE PRESIDENT OF STRATEGY AND ANALYSIS

Jesse Gould begins his third season as Vice President of Strategy and Analysis and his 14th season with the Thunder organization. Gould was previously the Director of Pro Evaluation, overseeing the club's pro scouting efforts and having direct responsibility for the Thunder's G League affiliate, the Oklahoma City Blue, where he was responsible for roster construction and management for the Blue. In his current role, Gould works closely with Wynn

Sullivan and Amanda Green on future-focused initiatives for the organization.

In his four years at the helm, the Blue amassed the second-best record in the G League (116-76, .604) and advanced to the playoffs for three straight years, while also being the only G League team to clinch three division titles during that time.

Gould joined the Thunder organization as a Basketball Operations Assistant in 2009 and after his first season was named Basketball Information Coordinator. In 2014, he was promoted to Director of Basketball Research and Analysis before being named Director of Pro Evaluation in 2017.

A native of Philadelphia, Penn., Gould graduated from Stanford University with a bachelor's degree in economics and a minor in psychology. He and his wife, Jordan, reside in Oklahoma City.



AMANDA GREEN VICE PRESIDENT / TEAM COUNSEL & STRATEGIC ALIGNMENT

Amanda Green is in her fourth season as Vice President/Team Counsel & Strategic Alignment. Green began working with the organization in 2012 and has functioned in many roles, serving as Senior Director of Information Management and Team Counsel prior to her current position. In her current role, she leads the

legal department while assisting with the team's strategic planning, execution and compliance.

Green came to Oklahoma City after working as an associate at Proskauer Rose LLP, where she also served as a summer associate prior to graduating law school. She began her professional career as an Intellectual Property Associate with the NBA after graduating with her juris doctor from Georgetown University Law Center in 2010.

The New York native also holds a Bachelor of Science in Economics with a Market & Management certificate from Duke University, where she served as Manager for the men's basketball team from 2002-06, assuming the title of Head Manager in her senior year. Following her graduation from Duke, Green worked for one season as a Basketball Operations Intern with the San Antonio Spurs.

In addition to her responsibilities with the Thunder, she also serves on the Board of Directors for Special Care, Inc. in Oklahoma City. Green has one daughter, Cori Harper Louise.



AYANA LAWSON VICE PRESIDENT, LIFESTYLE SERVICES & SOCIAL IMPACT

Ayana Lawson is in her second season as Vice President, Lifestyle Services & Social Impact. She has been with the organization since 2008, serving in various roles. In her current position, she is responsible for providing support to both players and their families, in addition to enhancing the social

justice initiatives of the organization.

She is a 2003 graduate of Christian Brothers University, where she earned a Bachelor of Science in marketing and business management. Lawson also earned an Athlete Development Professional Certification from Wharton School of the University of Pennsylvania and Diversity, Equity and Inclusion in The Workplace Certification from University of South Florida Muma College of Business.

The Alabama native serves as a member of the NBA Player Development Steering Committee, which aims to increase player development's impact throughout the NBA. She and her husband Ed live in Oklahoma City with their three children, Peyton, Parker and Paige.



VINCE ROZMAN VICE PRESIDENT OF IDENTIFICATION & INTELLIGENCE

Vince Rozman enters his first season with Oklahoma City as Vice President of Identification & Intelligence. In his role Rozman will lead the Thunder's draft process and work to further develop the player evaluation space

Rozman comes to Oklahoma City after 16 years with the Philadelphia 76ers, where he started as a basketball operations intern and subsequently fulfilled several roles for the 76ers over the years, eventually rising to the role of Assistant General Manager in his last season.

An Ohio native, he and his wife Caitlin have two children, Lucy and Marcus.



MARC ST. YVES VICE PRESIDENT OF LOGISTICS & ENGAGEMENT

Marc St. Yves enters his sixth season as Vice President of Logistics & Engagement and his 44th with the club. He previously held the title of Director of Team Operations for nine years and prior to that served as the team's Equipment Manager for 24 years.

St. Yves is responsible for all team logistics including security, facility operations, equipment and travel. He started his association with the Thunder

organization as a 13-year-old ball boy during the team's 1979-80 season in Seattle. Five years later, he was named assistant equipment manager and became the franchise's primary equipment manager in 1985.

In 2020, he was the subject of a Thunder Films documentary, "Everyday Saint" about his career that debuted at the deadCenter Film Festival in June 2020. Marc and his wife, Karie, have one son Skylar. His hobbies include fly fishing, golf and other outdoor pursuits.



BASKETBALL OPERATIONS





ANN SMITH VICE PRESIDENT OF EXPERIENCE AND SYSTEM DESIGN

Ann Smith is in her second season as Vice President of Experience and System Design. In her role, she focuses on talent strategy, system operations and new venture initiatives that allow the organization to achieve its stretch goals.

Smith came to the Thunder after ten years of management consulting experience working with high performing companies in tech, science, education and entertainment.

She is a graduate of Bowdoin College and resides in Brooklyn, New York.



DR. DONNIE STRACK VICE PRESIDENT OF HUMAN & PLAYER PERFORMANCE

Dr. Strack enters his 15th season in Oklahoma City where he currently serves as the Vice President of Human & Player Performance. He is responsible for leading the medical and performance staff in providing comprehensive, evidence-based services for Thunder players through innovation, research, and

integration of multiple health care professionals.

From 2005-2008, Dr. Strack was in private practice as a physical therapist at Orthopaedic Physical Therapy Services in Wellesley Hills, Mass. Dr. Strack graduated with a Doctor of Physical Therapy degree from the University of Indianapolis in 2005. He earned his undergraduate degree from the University of Indianapolis in 2002 and was awarded the Athletic Training Department Performance Award that same year.

Dr. Strack's first role with an NBA team came in the sixth grade as a ball boy for the Indiana Pacers. He later served as a graduate assistant athletic trainer for the Indiana Pacers from 2002-05. Dr. Strack also served as an athletic trainer during the 2002 World Basketball Championships in Indianapolis and the RCA Tennis Championships in 2001 and 2002.

In 2010, Dr. Strack completed his post-doctorate fellowship in manual therapy from Regis University. He is board certified in Orthopaedic Physical Therapy (OCS) by the American Board of Physical Therapy Specialties and is a Fellow in the American Academy of Orthopaedic Manual Physical Therapists (FAAOMPT). He is a Professional Fellow in the School of Sport, Exercise and Rehabilitation at the University of Technology Sydney (Australia) and was the 2021 recipient of the Regis University Outstanding Fellow Award.

Dr. Strack currently serves on the Board of Directors for Life.Church and lives in Arcadia with his wife, Sarah, and their seven children – Ellabeth, Anderson, Lilajean, Evaleigh, Harrison, Islanose and Whitaker



WYNN SULLIVAN VICE PRESIDENT OF STRATEGY AND DESIGN

Wynn Sullivan is set to begin his 11th season with the Thunder organization and third as the Vice President of Strategy and Design. He joined the organization in 2012 as a Basketball Data Analyst before being named the Director of Strategic Planning in 2017. In his current role, Sullivan works with Jesse Gould and Amanda Green on future-focused initiatives for the organization.

Before coming to Oklahoma City, Sullivan worked as a senior analyst for the Analysis Group in Los Angeles. A Pomona College alumnus, Sullivan earned dual degrees in Math and Economics while playing four years on the Pomona men's soccer and golf teams.

Sullivan and his wife, Molly, have one son, Wilder.



MATT TUMBLESON VICE PRESIDENT OF BASKETBALL COMMUNICATIONS & ENGAGEMENT

Now in his 19th season in the NBA, Matt Tumbleson begins his 12th season with the Oklahoma City Thunder and sixth as the team's Vice President of Basketball Communications & Engagement. He previously served as the Thunder's Director of Basketball Communications.

Tumbleson and the basketball communications staff are responsible for promoting the endeavors of the Thunder players, coaches and front office staff both on and off the court. Additionally, Tumbleson oversees the organization's Lifestyle Services and Social Impact function, an area that develops and executes programs for the betterment of players that build skills that can be utilized away from the court.

In partnership with the Thunder's broadcast and digital department, Tumbleson developed Thunder Films, which aims to tell the stories of the Thunder's players and people in a unique and in-depth way. Thunder Films has produced award winning features, including "Seeds of Greenwood", "Pause the Game", "Everyday Saint", "Mr. Thunder" and "Growing Up George", all of which have been featured at the popular deadCenter Film Festival in Oklahoma City. Tumbleson and his team also wrote, produced and directed the popular "Stache Bros." digital series that was part of Russell's Westbrook's MVP campaign.

Prior to joining the Thunder, Tumbleson served three-plus years as the primary media contact for the Memphis Grizzlies for all business operations, FedExForum and team content away from the court. During the 2010-11 season, Tumbleson took over all team on-court communications initiatives in addition to his previous responsibilities as the Senior Manager of Communications and Publications.

Before his stint in Memphis, the Illinois native worked on the team side of communications for the New Jersey Nets and San Antonio Spurs. During the 2005-06 season, Tumbleson worked for both the Spurs media relations and basketball operations department.

Matt resides in Oklahoma City with his wife, Christina, and their four children, Teddy, Audrey, Liv and Abe.



BASKETBALL OPERATIONS STAFF



BARBARA ALLEN LIFESTYLE SERVICES & SOCIAL IMPACT ASSOCIATE



BRANDON BARNETT DIRECTOR OF PRO PLAYER PERSONNEL



VANESSA BROOKS PHYSICAL THERAPIST & ATHLETIC TRAINER



WILL CHAPMAN



NICK COLLISON



CHRIS CONDIT TRAVEL & LOGISTICS COORDINATOR



SEAN DERENTHAL ADVANCED EVALUATION SCOUT



COREY EVANS AMATEUR EVALUATION SCOUT



GREG FLOOD DIRECTOR OF PLAYER DEVELOPMENT



NANA FOULLAND VIDEO ANALYST



JUDY GRUMBLATT TRAVEL COORDINATOR



PAUL HUGGINS DIRECTOR OF SECURITY



KEVIN HYDE ATHLETIC PERFORMANCE COACH



KADEEM JOHNSON LIFESTYLE SERVICES & SOCIAL IMPACT COORDINATOR



BAILEY JOSEPH STRATEGIC PLANNING ANALYST



KAPIL KASHYAP DATA SOLUTIONS SOFTWARE ENGINEER



TONY KATZENMEIER



JAMES KOPANIDIS



RYAN LAMBERT SENIOR AMATEUR **EVALUATION SCOUT**



ACIE LAW DIRECTOR OF AMATEUR EVALUATION.



ROCHELLE LINDSAY



ERIC MAYNOR BLAKE MCLEAN ASSISTANT COACH FOR DIRECTOR OF PERFORMANCE PLAYER DEVELOPMENT RESEARCH AND DEVELOPMENT



RICHARD MERCER PERFORMANCE SCIENCE DOCTORAL FELLOW



CALEB MEYERS LOGISTICS COORDINATOR

BASKETBALL OPERATIONS STAFF



BRANDON MILLER SENIOR AMATEUR



EVALUATION SCOUT



NAZR MOHAMMED GENERAL MANAGER OF THE OKC BLUE / PRO EVALUATION SCOUT



OBI OKOLIE BASKETBALL ADMINISTRATION COORDINATOR



TOBI OWOTOMO PHYSICAL THERAPIST & ATHLETIC TRAINER



BOON PALIPATANA DATA SCIENCE & SOLUTIONS SOFTWARE DEVELOPER



ANDREW PAUL DIRECTOR OF ATHLETIC PERFORMANCE AND REHABILITATION



SEBASTIAN PRUITI PRO & AMATEUR EVALUATION SCOUT



TAYLOR RANDLE PHYSICAL THERAPIST



BRENDAN ROONEY PRO EVALUATION SCOUT



RYAN SHEA DATA SCIENCE & SOLUTIONS SCIENTIST



ALLEN SHUFER DATA SOLUTIONS SOFTWARE ENGINEER



JOHNNY SHULTS DIRECTOR OF ION OPERATIONS



HANK SMITH AMATEUR EVALUATION SCOUT



JENNIFER STRICKLER PERFORMANCE SCIENTIST



WILSON TAYLOR DIRECTOR OF LOGISTICS



THOMAS VAN DE HOUTEN



EZRA VAN NEGRI



ZOE VERNON STRATEGIC PLANNING ANALYST



CHARLEY WADLER BASKETBALL OPERATIONS ASSOCIATE, OKC BLUE



DEVON WALKER



DJ WHITE VIDEO ANALYST



KEVIN WILSON ATHLETIC PERFORMANCE





NBA CARES IN STATE OF THE STATE



NBA Cares is the league's global social responsibility program that builds on the NBA's mission of addressing important social issues. NBA Cares programs and participants have provided more than 6.2 million hours of hands-on service and created more than 2,042 places where kids and families can live, learn or play in communities around the world. Internationally, NBA Cares has created more than 375 places where kids and families can live, learn or play in 40 countries and territories. NBA Cares works with nationally and internationally recognized youth-serving programs that support education, youth and family development, and health-related causes, including: Boys & Girls Clubs of America. Vera Institute of Justice, Thurgood Marshall College Fund, UNICEF, Special Olympics, The Jed Foundation, Share Our Strength and GLSEN.





he Oklahoma City Blue is set to begin its 15th season as the Thunder's NBA G League affiliate. Originally purchased in 2008 by the Professional Basketball Club, LLC, the Thunder's development team played its first six seasons as the Tulsa 66ers before being relocated to Oklahoma City in 2014.

The Blue returns to the court for the 2022-23 season after advancing to the Showcase Cup Championship Game last year. Oklahoma City finished the 2021-22 regular season with a 15-18 record and posted the sixth-best record in the league with an 8-4 mark through the Showcase Cup schedule.

The Thunder has displayed a strong history of utilizing its G League affiliate for developing talented players and staff. Entering his first season as the Blue Head Coach, Kam Woods most recently served as an assistant coach with the Thunder in the 2021-22 season. The Butler product returns to the program after he played two seasons with the Blue (2015-2017) before starting his coaching career.

The past five coaches of this team have received "call-ups" to the NBA ranks. Mark Daigneault (2014-19) was named Head Coach of the Oklahoma City Thunder on Nov. 11, 2020 after spending the 2019-20 season as an assistant on the Thunder bench. Grant Gibbs was named a Thunder assistant coach on Sept. 23, 2022, after leading the Blue for three seasons from 2019-2022.

Darko Rajakovic (2012-14) is an assistant coach with the Memphis Grizzlies and began his career with the Thunder while Dale Osbourne (2011-12) and Nate Tibbets (2009-11) both serve as an assistant coach with the Orlando Magic.

Blue guard Lindy Waters III thrived in the G League and was signed to a two-way contract with the Oklahoma City Thunder on Feb 10th. The Blue also saw a franchise record seven NBA assignments throughout the year and seven NBA call-ups to the Thunder bench.

Since becoming the Oklahoma City Blue in 2014, the Blue has posted a winning record in five seasons and made four playoff appearances during that span.



KAMERON WOODS

Kameron Woods was named the eighth head coach in Oklahoma City Blue history on Sept. 23, 2022. Woods just completed his first season as assistant coach for the Thunder, and his fourth season with the organization overall.

He spent the 2020-21 season as a player development coach for the Oklahoma City Thunder and worked for two seasons as an assistant coach for the Thunder's G League affiliate. the Oklahoma City Blue.

Woods served as Head Coach of the Thunder's 2022 Summer League team where he led Oklahoma City to a record of 5-3 during summer league competition in Salt Lake City and Las Vegas.

He previously played as a forward for the Blue for two seasons and appeared in 99 games (43 starts) during his tenure. A Butler University product, Woods finished his four-year collegiate career as the second-leading rebounder in the school's history with 956 rebounds. He led the Bulldogs in blocked shots in all four seasons.

Woods and his wife. Shakira, reside in Oklahoma City with their three children.





DARNELL FOREMAN







OKLAHOMA CITY THUNDER IN THE COMMUNITY



The Thunder's community initiatives impact thousands of Oklahomans every year through education and outreach programs that focus on reading and literacy, STEM and computer sciences, and health and fitness. The Thunder is committed to inclusion, equity and diversity, and strives to make a positive, lasting impact through intentional partnerships and engagement in all its community outreach efforts.

Over its 15 seasons, the Thunder Cares Foundation has completed the creation or renovation of 30 community





basketball courts across Oklahoma. The newest, which opened fall 2022, in downtown Oklahoma City's Scissortail Park.

In 2021, the Thunder launched Thunder Fellows, an afterschool program in the Greenwood District in Tulsa. The program seeks to create learning and career opportunities for Tulsa black teens in the area of sports and entertainment technology. Thunder Fellows is a partnership with CAA Sports, and features support from Google and Wilson Sporting Goods.



UNIFORMS AND OFFICIAL MARKS





ASSOCIATION EDITION





STATEMENT EDITION





BIRTHDAYEvery Year

BIRTHPLACE

Arbuckle Mountains

DEBUT 02/12/2009

AWARDS

2009 NBA Mascot of the Year, 2022 NBA Community Impact Award (voted by NBA Mascots)



For Rumble appearances, please call 405.208.4800 or go to okcthunder.com/rumble

RUMBLE'S STORY:

This tale has been told around campfires for hundreds of years. A great herd of American bison was lost in the Arbuckle Mountains during a ferocious storm - the kind only Oklahoma can produce. Hail fell and tornadoes spun all around the herd as they stampeded, trying to find their way down to the safety of the plains. One lone bison stayed behind as he helped each of his friends escape down a treacherous ravine. Once all of his friends were safe, he began his descent only to find his way blocked by fallen boulders. Lost, he climbed to the tallest peak; left to face the storm alone and searching for a way down the mountain, he was struck by a bolt of lightning. The bolt did not destroy him, but, by the power of the god of thunder, changed him. Suddenly, he walked on two legs like a man. He possessed amazing strength and agility - he could jump higher, run faster, think more clearly than any beast. But because he was no longer just a bison - and yet not a man - he was alone. With many sightings, the legend grew through the years, of a mighty bison, with remarkable powers, roaming the hills alone. Not until a group of men who carried similar powers came to Oklahoma City did he find somewhere he belonged. These men also possessed the power to jump higher, run faster, and perform acrobatic dunks more spectacular than anyone in the land. They too carried the roar of Thunder every time they took to the court. So, he joined their team, and the new legend of Rumble was born.

For Rumble appearances, please call 405.208.4800 or go to okcthunder.com/rumble

Follow Rumble on social: @rumblethebison









PAYCOM CENTER

Home to the NBA's Oklahoma City Thunder, Paycom Center also plays host to major concerts, family shows, sporting events and the latest in show-stopping entertainment. While it is managed by ASM Global, Paycom Center is owned by the City of Oklahoma City and was the premier project of its visionary capital improvement program (MAPS) to finance new and upgraded sports, entertainment, cultural and convention facilities with a one-cent sales tax.

IMPROVEMENTS

Oklahoma City voters overwhelmingly approved a one-cent sales tax in 2008 to fund major upgrades to Paycom Center. A series of renovations to the facility were completed in 2013. Upgrades include new state-of-the-art digital signage, a grand entrance, renovated concourses, new concession and restaurant options, team offices and a kids zone.

LOCATION

Located near two major interstates, Paycom Center sits in the heart of a downtown renaissance, just steps away from the Cox Convention Center, as well as hotels, restaurants and entertainment venues in downtown Oklahoma City and Bricktown.

SEATING CAPACITIES

As a multi-purpose sports and entertainment facility, Paycom Center offers a variety of seating configurations with capacities ranging from less than 4,000 to over 18,000. The spacious 586,000-square-foot arena seats up to:

Basketball: 18,203 Concert (360-round): 17,441 Concert (360-end stage): 16,975 Concert (180-degree): 12,051 Concert (Theatre Style): 7,066

Accessible seats are available on each level of Paycom Center. The arena has a portable insulated flooring system and portable basketball floor to accommodate diverse event configurations. Paycom Center also offers an arena curtaining system with rigging capabilities for maximum flexibility.



TERRACE SUITES

Our terrace suites serve as an outstanding destination for the best in entertainment, networking, amenities and service. Perched "above the rim" atop Paycom Center's north and south baseline sections, terrace suites offer unparalleled luxury and astounding proximity to the sights, sounds and thrills generated from the action on the floor.

THUNDER BOX

Located above Section 305, the Thunder Box offers a unique way to experience events at Paycom Center, perfect for company outings or other group events. With sightlines above all other seats in the arena, this location provides a private, all-inclusive environment, complete with added comfort and amenities not available in other locations

JACK DANIEL'S CLUB

The Jack Daniel's Club has transformed into a downtown destination for every event at Paycom Center. Guests at this upscale urban bar can enjoy a fun and energetic atmosphere, which transforms from a contemporary bar during game nights to an intimate postgame club. Top-shelf cocktails and premium beer are served alongside an updated menu of light appetizers to complement each guest's beverage of choice.

MICHELOB ULTRA CLUB

The Michelob Ultra Club is the largest restaurant in the arena open to all fans attending Thunder games. Located on the southwest side of Paycom Center and just inside the Grand Entrance, the club is open on all Thunder game nights.

CONCESSION STANDS

Paycom Center features numerous concessions stands and specialty vendors throughout the facility, offering guests a wide variety of food and beverage choices.

LOCKER ROOMS

Paycom Center features four locker rooms, including one for the Oklahoma City Thunder and one for visiting NBA teams.

BOX OFFICE

Paycom Center has a full-service box office located near the northeast entrance. The box office will be open four hours prior to show/game time. For further information, visit paycomcenter.com.

For Thunder season or group ticket information, call the Thunder offices at 405.208.4800.

For single-game tickets sold by the team and authentic tickets from other fans, go to okcthunder.com/tickets.

PAYCOM CENTER FACTS AND FIGURES





For season or group ticket information, call the Thunder office at 405.208.4800.

For single-game tickets sold by the team and authentic tickets from other fans, go to okcthunder.com/tickets.

PAYCOM CENTER FACTS AND FIGURES

OWNERSHIP

Paycom Center is owned by the City of Oklahoma City and managed by ASM Global, which is headquartered in Philadelphia, PA.

LOCATION

Located near two major interstates, Paycom Center sits in the heart of a downtown renaissance, just steps away from the new Oklahoma City Convention Center and Scissortail Park.

BOX OFFICE

Paycom Center has a full-service box office located near the northeast entrance.

BUSINESS OPERATIONS

BUSINESS OPERATIONS





DANNY BARTH EXECUTIVE VICE PRESIDENT AND CHIEF ADMINISTRATIVE OFFICER

An NBA executive entering his 25th season, Danny Barth has served in his current position of Executive Vice President and Chief Administrative Officer and as NBA Alternate Governor of the Oklahoma City Thunder since the team's inaugural season in 2008. In his executive role, he oversees all aspects of the team's business operations, driving its emphasis on building community partnerships and creating a first-class fan experience

After overseeing the franchise's business operations move to Oklahoma City, Barth shifted his focus to the team's growth and development, including managing the remodel of the club's Oklahoma City arena to meet not only NBA requirements but also

to provide a strong fan-focused environment. The facility upgrades included new hospitality areas, enhanced seating and sightlines, modernized common areas and concourses, and the team's permanent corporate office.

More recently. Barth has been an integral part of overseeing the negotiations for the team's significant increase in its regional television rights, the club's jersey patch partnership, and the new arena naming rights partner.

Under Barth's leadership, the Thunder has become regarded throughout the industry as a leader in sports business and a model for best practices. The Thunder consistently ranks at the top of the NBA's Net Promoter Score and overall game experience and has been the highest or runner-up for many years. Within its first five seasons in Oklahoma City, the team was recognized by ESPN The Magazine in its Ultimate Standings as the No. 1 professional sports franchise in North America and was awarded Sports Team of the Year by the Sports Business Awards, presented by the Sports Business Journal. The national Make-A-Wish Foundation has honored the team with a Chris Greicius Celebrity Award, and Leadership Oklahoma has recognized the team with its Statewide Community Leadership Award.

Barth is active in the Oklahoma City community, serving on several charitable boards and committees, including United Way of Central Oklahoma, Regional Food Bank of Oklahoma, and Downtown Oklahoma City Partnership.

Prior to his work with the Thunder, Barth served as Interim President and CEO for two seasons with the Seattle Supersonics, having previously held positions as Chief Financial officer. Vice President of Finance, and Controller for the team. He began his career with Price Waterhouse LLC, spending six years in the audit division in the corporation's Seattle and New York offices, where he specialized in retail and investment banking.

A graduate of Seattle University, Barth resides with his wife in Edmond.



BRIAN M. BYRNES SENIOR VICE PRESIDENT. SALES AND MARKETING

Brian Byrnes joined the Thunder organization in April 2005 and was instrumental in developing and executing the strategic sales and marketing efforts needed to launch business operations in Oklahoma City in 2008. Byrnes' current responsibilities include oversight of all revenue platforms including corporate partnerships, ticket sales, retention and operations; luxury suites, terrace lounges and unique inclusive experiences; game theatre, event planning, corporate hospitality and brand architecture and discipline.

Capitalizing on the unique opportunity to build Oklahoma City's first major league sports team from the ground up, Byrnes continues to design and implement initiatives that reach beyond the Thunder's regional influence, marking the team as one of the pillars of the NBA's global stage. The programs under Byrnes' oversight span platforms including education, wellness, social justice, entrepreneurial development and meaningful

quest experiences - diversifying the Thunder's entertainment brand to elevate and advance Oklahoma City and Oklahoma alike. Under Byrnes' direction, these programs cultivate a culture of corporate leadership aimed at driving meaningful fan engagement with a relentless approach to creating conditions for people to thrive. This holistic effort is focused on bolstering the team's commitment to its core values and maintaining emphasis on forward momentum and sustainability - all while building organizational legacy in real time.

Previously, Byrnes served as executive vice president of business operations for the NHL's Phoenix Coyotes, guiding the organization through an organizational rebranding in conjunction with a transition to a new venue. Prior to joining the Coyotes, Byrnes built nearly 10 years of experience with the NHL's Dallas Stars and MLB's Texas Rangers.

Byrnes currently serves as an adjunct professor of sports marketing and management at the University of Oklahoma's Price College of Business. Byrnes is also actively involved in the Thunder Cares Foundation, Allied Arts, Leadership Oklahoma City, Leadership Oklahoma, National Sports Forum, Science Museum Oklahoma, Thunder Fellows and the Greater Oklahoma City Sports Consortium. A graduate of St. Mary's University in San Antonio, Byrnes and his wife Ashlev reside with their three children in Edmond.



BUSINESS OPERATIONS

BUSINESS OPERATIONS





CHRISTINE BERNEY VICE PRESIDENT, COMMUNITY ENGAGEMENT AND EXECUTIVE DIRECTOR, THUNDER CARES FOUNDATION

Christine Berney joined the Oklahoma City Thunder in 2008 and currently serves as vice president of Community Engagement and executive director of the Thunder Cares Foundation.

During her tenure, Berney has helped establish the Thunder as a leader in the Oklahoma City community and as a partner with nonprofits across the state. She oversees the many ongoing community outreach programs and events the Thunder

leads, as well as the Thunder Cares Foundation, which focuses on building and refurbishing community basketball courts across Oklahoma. She is also actively involved in the Thunder Fellows program, which is providing opportunities for black youth in Tulsa.

Berney's professional background includes public relations and community relations positions in both the corporate and nonprofit sectors. Originally from California, Berney earned her B.A. in English from Oregon State University and her M.F.A. in Creative Writing from the University of Massachusetts at Amherst



TYLER LANE VICE PRESIDENT, TECHNOLOGY

Tyler Lane joined the Oklahoma City Thunder in 2009 and takes pride in leading a customer service-focused technology department and implementing projects across a variety of disciplines. In his role as vice president of technology, Lane lead leads IT, broadcast and arena technology for the team and oversees capital and construction projects. His responsibilities range from in-game scoring and statistics technology to IT infrastructure and cybersecurity.

A third generation U.S. Navy veteran, Lane's career in technology began in the Navy, where he served as an Aviation Electronics Technician and maintained airborne radar on F/A 18 Hornets. Upon returning to Oklahoma, he held technology leadership positions the University of Oklahoma Athletics Department, College of Engineering, and IT department.

A native of Wolf, OK, Lane earned his undergraduate BS degree in Aviation Management from Southeastern Oklahoma State University and an MBA from the University of Oklahoma.

He currently lives in Norman with his wife Alisa and sons Ben and Jack.



SCOTT LOFT VICE PRESIDENT, TICKET SALES, MEMBER SERVICES AND BUSINESS INTELLIGENCE

Scott Loft is an industry veteran with more than 25 years of professional sports leadership experience in the National Football League, National Hockey League and National Basketball Association.

Loft joined the Thunder in 2010 after three seasons with the Miami Dolphins and is responsible for the Thunder's overall strategy and tactics for all ticket sales, retention, database operations and business intelligence including season ticket sales, group ticket

sales, executive suites and Club Level memberships. Loft's sports career started with the NBA's Philadelphia 76ers, where he spent nine seasons, culminating as the director of ticket sales. After his stint with the NBA, Loft became one of the first employees with the NHL's expansion Nashville Predators, where his ticket sales team became the first NHL or NBA franchise to qualify for expansion by selling more than 12,000 season tickets before the NHL franchise was awarded to the city of Nashville.

After five seasons in the NHL, Loft joined the NFL's Jacksonville Jaguars as executive director of ticket sales and marketing. Loft was chosen to be the Jaguars' sole attendee at the inaugural NFL Management Program at Stanford during the 2003 season, and his five years in Jacksonville were highlighted by the local oversight of the ticketing functions for Super Bowl XXXIX, which was played in Jacksonville in 2005. Loft then continued his NFL career with the Miami Dolphins, where he stayed until he joined the Thunder.

Prior to his career in sports, Loft received his undergraduate degree from Ball State University in Muncie, Indiana, and his master's degree from Temple University in Philadelphia. Loft currently lives in Edmond with his wife Cathy. His son Josh is a graduate of the University of Oklahoma that works in the oil and gas industry and recently married Alexis Challis.



DAN MAHONEY VICE PRESIDENT, BROADCASTING AND CORPORATE COMMUNICATIONS

Dan Mahoney joined the Oklahoma City Thunder in August 2008. In his role of vice president of Broadcasting and Corporate Communications, he oversees the Thunder business public relations efforts, website (okcthunder. com), social media and broadcasting operations. He also serves as executive producer for OKCThunder Films.

Previously Mahoney worked as a public relations consultant for the Professional Basketball Club, LLC and the New Orleans Hornets. From 1995-2003 he was director of communications for Oklahoma Governor Frank Keating. He later worked with Gov. Keating as senior vice president of communications and public affairs at the American Council of Life Insurers in Washington, D.C.

As an independent public relations consultant, Mahoney helped coordinate public relations efforts for the Skirvin Hilton Hotel, a historic Oklahoma City landmark which reopened in 2007 after being closed for 18 years. He also assisted the Hornets during their relocation and two year stay in Oklahoma City from 2005-07. Mahoney has served on the boards of the Ronald McDonald House, Calm Waters and is a graduate of Class XVI of Leadership OKC.

As director of communications for Gov. Keating, Mahoney was responsible for public information coordination for the State of Oklahoma and the Governor's office. That included public information efforts during the 1995 bombing of the Murrah Federal Building in Oklahoma City. Following that tragedy, he consulted for businesses and other government agencies on crisis communications.

Mahoney spent 18 years in radio and television as a news director, news reporter and sportscaster in Richmond, Va.; Albuquerque, N.M.; and Oklahoma City. He is a native of Philadelphia and attended Virginia Commonwealth University and the University of New Mexico. He lives in Edmond and has two grown daughters, Danielle and Kieran.



NATASHA STAMPER VICE PRESIDENT, DIVERSITY, EQUITY & INCLUSION

Natasha Stamper is a natural connector and passionate advocate for diversity, equity, and inclusion (DEI). She received her Bachelor of Business Administration in Marketing and Management from Texas A&M University, and her certificate of Diversity & Inclusion from Cornell University. Prior to joining the Thunder, she served as the DEI consultant at Dallas-based Kanarys Inc. where she worked with clients to create long-term systemic change around

DEI challenges. Her expertise also includes leading multicultural marketing efforts, improving supplier diversity, launching employee resource groups and DEI training.

No stranger to professional sports, Stamper combined here love for sports, events, people and marketing when she began her career 20 years ago. She worked with General Motors and AT&T on widely recognized events such as the NCAA Final Four, NBA All-Star Game, Bayou Classic, AT&T Red River Showdown in Dallas, Lunar New Year and the American Black Film Festival. Her career also includes a stint as vice president of Sales and Marketing for the former Continental Basketball Association championship franchise the Lawton-Fort Sill Cavalry.

Stamper enjoys giving back to the community, and volunteers as a Big with Big Brothers, Big Sisters and is a member of Alpha Kappa Alpha Sorority, Inc. Stamper's two MVP's include her daughter and husband.



BUSINESS OPERATIONS



WILL SYRING VICE PRESIDENT, CORPORATE PARTNERSHIPS

Will Syring joined the Thunder in 2019 and leads the organization's business strategy to optimize sponsorship sales and brand activation. He and the Thunder's corporate partnerships team leverage the Thunder and NBA's global platform to elevate and optimize brand awareness for new and existing corporate partners. He also guides efforts to establish unique marketing and business opportunities for the Thunder, the Oklahoma City Blue and the Thunder Launchpad. The Thunder's diverse portfolio of corporate partners

includes nearly 80 unique brands.

Syring joined the Thunder after five seasons with the Chicago Bulls where he served in various corporate partnership roles, including head of global sales. In Chicago, Syring guided a sales strategy in key markets to develop and secure innovative global partnerships in China, Poland, Germany, Mexico, Finland, and the Philippines. Utilizing a collaborative approach to partnership activation and sales, Syring and his team were consistently recognized by the NBA for account development, retention and new business growth.

Prior to joining the Bulls, Syring represented Learfield Sports at the University of Tulsa and Oregon State University. He was recognized for new business and existing account growth each year at the respective Learfield properties. He started his career near Melbourne, Australia working for the Kilsyth Cobras basketball team as an assistant business development manager in the team's front office.

Syring is a graduate of the University of Wisconsin-Eau Claire where he earned a bachelor's degree in business administration. He lives in Oklahoma City with his wife, Leslie (a native of Owasso, OK) their son Wilder and daughter, Layker.



HAKEEM ONAFOWOKAN VICE PRESIDENT, CORPORATE LEGAL

Hakeem Onafowokan joined the Oklahoma City Thunder in May 2021. In his role as vice president of Corporate Legal, he advises on a broad range of corporate matters including intellectual property, and transactional and operational matters.

Prior to joining the Thunder, Hakeem served as Corporate Counsel for NASCAR. At NASCAR, Hakeem was responsible for a wide range of general corporate and competition legal matters in support of NASCAR, IMSA, ARCA

and related properties. Prior to his career in sports, Hakeem was a staff attorney at the League of Minnesota Cities.

Originally from Minnesota, Hakeem is a graduate of the University of Minnesota and University of Minnesota Law School. He currently lives in Oklahoma City with his fiancée, Tammy.





BUSINESS OPERATIONS STAFF

Ade Amuda



Abby Bryan Group Events & Ticket Sales Coordinator



Adam Wexler Director Information Manager, Events & Technology Entertainment, Dev.



Aimee Canavan Director, Hospitality



Alex Dawson Broadcast Production Lead



Alex Morrow Account Executive Group Sales





Representative Corporate Legal



Inside Sales Representative





Manager



Partnership Strategy





Andrew Nash Inside Sales Representative



Community Outreach Coordinator



Ashley Karther Revenue Accountant



Austin Hunt Corporate Partnership Sales



Guest Relations Research Coordinator



Producer

Media Production

HR Generalist

Blake Molina Account Manager, Member Services



Brandon Ankney Head of Brand Identity



Bree Maxwell Specialist



Brenna Holley Inside Sales



Brent Coffman Manager, Member



Bri Sumlin Corporate Communications Coordinator



Brian Byrnes Senior & Marketing



Guest Relations Training & Develonment



Candace Coonroc Game Presentation Coordinator







Group Sales

Manager, Business

Intelligence

Cristhian Guzman

Performance Teams

Manager



Season Ticket Sales







Account Manager Member Services



Payroll Administration

Lead

Mascot Coordinator



Member Services

Television Play-By-Play Announce

Corbin Trenary

Guest Relations

Assistant

Darren Misiak

Video Photographer /



Account Executive.

Premium Sales





Thunder Fellows













Mac Maddox

Manager,

Group & Season

Ticket Sales

Matthew Cochran

Inside Sales

Representative



Landis Tindell

Manager, Corporate

Communications

Activation Account

Manager

Matthew Wells

Director, Broadcast

Production





Meagan Fennell

Account Manager, Member Services





Megan Salomone

Director, Partnership

Activation

Brand Influence

Coordinator





Publications

Coordinator

Administrative

Entertainment

Lindsay Milkowski

Business Intelligence

Coordinator







Megan Wilkinson Assistant, Events &



Cole Douglas

Account Executive,

Premium Sales









Dan Mahoney

VP, Broadcasting &

Corporate



Danielle Brown

Manager, CRM &

Email Marketing







Gavle Maxwell Director, Corporate Communications





Digital Designer





Manager

Courtside Services

Account Executive,

Group Sales

Jase Chilcoat Video Production

Jason Quintero

Sr. Mgr., Game Presentation & Entertainment

Director,

Entertainment

Joy Joslin Director, Guest

Relations & Safety



Senior Partnership Activation Account



Justin Jordan Manager,



Jordan Overberge

Inside Sales

Representative

Inside Sales & Dev.



Business Operations



Manager, Marketing



Products

Kate Burkett

Videographer / Editor

Account Manager





Manager, Guest

Kendall Showers Account Manager Member Services



Katrina Wiley

Director

Kira Odom Event Presentation Lead



Manager, Premium Ticket Operations

Laura Flinton

Account Manager,





Videographer / Editor



Luke Humphrey Account Manager Member Services







Admin, Officer

Elvse Savadove Coordinator







Erin Hill



Influence & Identity



Engagement









Vice President,

Jennifer Watson

Comm. Engagement Manager, Events &

James Price Director, Social Media

Director, Dev. Team

Jimmy Do Website & Publications

Business Operations Coordinator



Front-End Developer Inside Sales



Katherine Logan Accounts Payable Specialist



Partnership Activation IT Systems / Cloud





Kyle Skinner





okcthunder.com 83



BUSINESS OPERATIONS STAFF



Melissa Brown Hospitality Assistant



Melissa Vara Account Executive, Group Sales



Michael Cage Broadcast Analyst Micah Fryslie Graphic Designer



Michael Ergas Community Engagement Outreach Coordinator



Michael Zubach Broadcast Creative





Manager, Fan Development



Vice President, Diversity, Equity &



Nathan Wood Business Intelligence Coordinator



Broadcast Reporter and Digital Editor Fan Development Coordinator



Olivia Crabtree



Paris Lawson Broadcast and Digital Reporter



Patricia Lopez McFatridge Guest Experience Coordinator





Inside Sales Representative



Manager, Fan



Rayna Stewart Manager,



Operations Coordinator, Thunder Fellows



Ron Matthews Director, Interactive Media & Publications



Account Executive Premium Sales



Hospitality Assistant



Sara Lankford Partnership Activation Coordinator



Assistant Controller





Sarah Bailey Manager, Special Projects & Event



Senior Account Manager, Ticket Strategy



Group Lead, Brand Operations



Scott Loft VP. Ticket Sales. Member Services & Business Intelligence



Manager. Corporate Partnership Sales



Sharvil Salve Lead Motion Graphics Designer & Videographer



Spencer Rhodes Motion Graphics



Stacy Blomstrom Controller



Steve Melton





Sydney Hale Partnership Activation Coordinator



Youth Basketball Programs Coordinator



Taylor Gary Apple Technology Coordinator



Taylor Turner Account Manager, Member Services

Corporate Partnership Sales



Guest Relations Assistant



Tom Buckley Payroll & HR Reconciliations Specialist

Vice President,

Technology





Travis Herman Director, Ticket and Premium Sales

Viridiana Diaz Multi-Media Specialist



Travis Hytche Account Executive, Group Sales

Will Syring Vice President,

Corporate Partnerships





Zach Beeker Team Photographer

2022-23 THUNDER BASKETBALL OPERATIONS



Chairman	Clayton I. Bennett
BASKETBALL OPERATIONS	
Executive Vice President & General Manager	Sam Presti
Vice President of Basketball Operations	
Vice President of Basketball Operations	
GROWTH & GOVERNANCE	
Chief of Staff	
Vice President / Team Counsel & Strategic Alignment	
Vice President of Experience & System Design	
Director	,
Basketball Administration Coordinator	Obi Okolie
INSIGHT & FORESIGHT	
Vice President of Strategy and Analysis	
Vice President of Strategy and Design	
Vice President of Insight and Foresight	Vince Rozman
STRATEGIC PLANNING Strategic Planning Analyst	Railey Joseph
Strategic Planning Analyst	, ,
Strategic Planning Analyst	
Strategic Planning Analyst	
DATA SCIENCE & SOLUTIONS Director of Data Solutions Data Science & Solutions Scientist Data Science & Solutions Software Developer	Ryan Shea
Data Solutions Software Engineer	Allen Shufer
Data Solutions Software Engineer	
PRO EVALUATION	
Director of Pro Player Personnel	Brandon Barnett
General Manager of the OKC Blue / Pro Evaluation Scout	Nazr Mohammed
Pro & Amateur Evaluation Scout	
Pro Evaluation Scout	Brendan Rooney
PLAYER DEVELOPMENT Director of Player Development	Cran Fland
Director of Player Development	Greg Flood
IDENTIFICATION & INTELLIGENCE	
AMATEUR EVALUATION	
Director of Amateur Evaluation	
Senior Amateur Evaluation Scout	,
Senior Amateur Evaluation Scout	
Amateur Evaluation Scout	
Amateur Evaluation Scout	
Advanced Evaluation Scout	
Auvanceu Evaluation ocout	Sean Derential
LOGISTICS & ENGAGEMENT Vice President of Logistics & Engagement	Marc St. Yves



2022-23 OKLAHOMA CITY THUNDER FRONT OFFICE STAFF

LOGISTICS & FACILITY OPERATIONS	
Director of ION Operations	Johnny Shults
Director of Logistics	Wilson Taylor
Travel & Logistics Coordinator	Chris Condit
Logistics Coordinator	Caleb Meyers
Travel Coordinator	Judy Grumblatt
Basketball Operations Associate, OKC Blue	
SECURITY	
Director of Security	Paul Huggins
BASKETBALL COMMUNICATIONS & ENGAGEMENT	
Vice President of Basketball Communications & Engagement	Matt Tumbleson
Vice President of Community & Lifestyle Services	
BASKETBALL COMMUNICATIONS	
Senior Basketball Communications Lead	John Read
Basketball Communications Content Lead	
Basketball Communications Coordinator	
Basketball Communications Coordinator	
COMMUNITY & LIFESTYLE SERVICES Community & Lifestyle Services Coordinator	Kadaam Johnson
Community & Lifestyle Services Associate	
	Daibaia Alleli
HUMAN & PLAYER PERFORMANCE Vice President of Human & Player Performance	Donald Strack, DPT, OCS, FAAOMPT, ATC
PHYSICAL SCIENCE	
Director of Performance Research and Development	Blake McLean, Ph.D. AShS, CSCS
Director of Athletic Performance and Rehabilitation	
Performance Scientist	
Physical Therapist & Athletic Trainer	
Senior Athletic Trainer	
Physical Therapist	
Physcial Therapist & Athletic Trainer	
Athletic Performance Coach	Kevin Hyde, M.S., CSCS
Athletic Performance Coach	
Performance Science Doctoral Fellow	Richard Mercer
BASKETBALL & TEAM PERFORMANCE	
Head Coach	Mark Daigneault
THUNDER COACHING	
Assistant Coach	David Akinyooye
Assistant Coach	Dave Bliss
Assistant Coach	Mike Wilks
Assistant Coach	Grant Gibbs
Assistant Coach	Chip Engelland
Assistant Coach	Darnell Foreman
Assistant Coach for Player Development	
Assistant Coach for Program Development	
PERFORMANCE ANALYSIS	
Video Analyst	Seth Jackson
Video Analyst	DeVon Walker
Video Analyst	Nana Foulland
Video Analyst	
Opposition Scout	Will Chapman

2022-23 THUNDER BASKETBALL OPERATIONS



DI UE GOA	NUMA .	
BLUE COA		12 144 1
	Head Coach of the OKC Blue	
	Assistant Coach of the OKC Blue	
	Assistant Coach of the OKC Blue	
	Assistant Coach of the OKC Blue	
	Assistant Coach of the OKC Blue	Sam Newman-Beck
BUSINESS	OFFICE EXECUTIVE TEAM	
	Executive Vice President, Chief Administrative Officer	Danny Barth
	Senior Vice President, Sales and Marketing	Brian Byrnes
	Vice President, Community Engagement	
	Vice President, Technology	
	Vice President, Ticket Sales, Member Services & Business Intelligence	Scott Loft
	Vice President, Broadcasting & Corporate Communications	Dan Mahoney
	Vice President, Corporate Legal	
	Vice President, Diversity, Equity & Inclusion	
	Vice President, Corporate Partnerships	
ADMINISTR	ATION	, ,
ADMINION	Office Manager & Executive Assistant	Jennifer Sorrels
	Executive Assistant to the Chairman	
	Facilities Coordinator	
	Facilities Assistant	
BROADCAS	TING	
BRUADCAS	Television Play-By-Play Announcer	Chris Fisher
	Broadcast Analyst	
	•	· · · · · · · · · · · · · · · · · · ·
	Broadcast Reporter and Digital Editor	
	Radio Play-By-Play Announcer	
	Broadcast Producer	
	Director, Broadcast Production	
	Manager, Broadcast & Technical Operations	
	Broadcast & Technical Operations Broadcast Production Lead	
	Broadcast Creative Lead	
	Multi-Media Specialist	
	Video Photographer / Editor	
BUSINESS	INTELLIGENCE	5 : " 5
	Manager, CRM and Email Marketing	
	Manager, Business Intelligence	
	Business Intelligence Coordinator	Lindsay Milkowski, Nathan Wood
COMMUNIT	Y ENGAGEMENT	
	Director, Community Engagement	
	Community Engagement Manager, Events and Outreach	
	Community Engagement Programs Manager	
	Community Engagement Outreach Coordinator	Ann Butler, Michael Ergas
CORPORAT	E COMMUNICATIONS	
	Director, Corporate Communications	Gavle Maxwell
	Manager, Corporate Communications	
	Corporate Communications Coordinator	
	55.ps. ata 30mmamoationo 000mmator	



2022-23 THUNDER BASKETBALL OPERATIONS

CORPORATE PARTNERSHIPS	
Manager, Corporate Partnership Sales	Sean Heusi
Corporate Partnership Sales	
Partnership Strategy Specialist	
Director, Corporate Partnership Activation	
Senior Partnership Activation Account Manager	· · · · · · · · · · · · · · · · · · ·
Partnership Activation Account Manager	
Partnership Activation Coordinator	
DEVELOPMENT TEAM	
Director, Development Team Business Operations	Jim Brylews
Manager, Events & Entertainment, Development Team	
Business Operations Coordinator, Development Team	
EVENTS & ENTERTAINMENT	,
Director, Events & Entertainment	John Lead
Senior Manager, Game Presentation & Entertainment	
Manager, Fan Interaction	
Mascot Coordinator	
Game Presentation & Entertainment Coordinator	
Manager, Special Projects and Event Presentation	
Event Presentation Lead	
Performance Teams Manager	Cristhian Guzma
Events & Entertainment Administrative Assistant	Megan Wilkinso
Producer, Media Production	
Video Production Manager	Jase Chilco
Lead Motion Graphics Designer & Videographer	Sharvil Sal
Videographer / Editor	
Lead Motion Graphics Animator & Editor	Davis Prue
Motion Graphics Animator & Editor	Spencer Rhode
FINANCE	
Controller	
Assistant Controller	
Revenue Accountant	
Accounts Payable Specialist	
Staff Accountant	Justin Stambaug
GUEST RELATIONS Director, Guest Relations & Safety	lay lad
Manager, Guest Relations	
Guest Experience Coordinator	
Guest Relations Training & Development Coordinator	
Guest Relations Research Coordinator	
Guest Relations Assistant	
HOSPITALITY	
Director, Hospitality	Aimee Canava
Hospitality Assistant	
HUMAN RESOURCES	
Director, Human Resources	Katrina Wile
Payroll Administration Lead	
HR Generalist	,
Recruiting Coordinator	
Payroll & HR Reconciliations Specialist	Tom Buckle
NFORMATION TECHNOLOGY	
Director, Information Technology	Adam Wexl
IT Systems/Cloud Administrator	
Anala Tarkanlaw Orandinatan	T-ulan O-

2022-23 THUNDER BASKETBALL OPERATIONS



INTERACTIVE MEDIA & PUBLICATIONS	
Director, Interactive Media & Publications	Ron Matthews
Front-End Developer & Manager of Digital Products	
Websites & Publications Coordinator	
Team Photographer	
MARKETING & BRAND EXPRESSION	,
Director, Brand Influence & Identity	Erin Lewis
Group Lead, Brand Operations	
Manager, Marketing Services	
Media Strategist	, ,
Brand Influence Coordinator	
Manager, Fan Development	
Fan Development Coordinator	
Youth Basketball Programs Coordinator	
Head of Brand Identity	
Senior Graphic Designer	
Graphic Designer	
Digital Designer	
MEMBER SERVICES	Danielle riepburii, Grace riomei
Director. Season Member Services & Premium Services	Chair Canada
Manager, Member Services	
Manager, Courtside Services	
Manager, Suite Services	,
Senior Account Manager, Ticket Strategy	
Account Manager, Member Services Cassie Enriquez, Meagar Humphrey, Blake Molina, Chelsey Olson, Kendall Showers, Taylor	
PREMIUM SALES	
Manager, Premium & Regional Sales	Kyle Cofe
Account Executive, Premium Sales	Cole Douglas, Ryan Hock, Chris Kade
SOCIAL MEDIA	
Director, Social Media	James Price
Social Media Specialist	Bree Maxwel
TICKET OPERATIONS	
Manager, Premium Ticket Operations	Kristy Factor
Ticket Operations Coordinator	,
·	, unanda Eigor
TICKET SALES	Total 1
Director, Ticket and Premium Sales	
Manager, Group & Season Ticket Sales	
Account Executive, Season Ticket Sales	
Account Executive, Group SalesCate Decker, Travis Hytche, Ale	ex Morrow, Jordan Simmons, Melissa Vara

Andrew Nash, Jordan Overberger, Peter Pendergrass, Josh Smith

THUNDER FELLOWS

Executive Director	Cedric Ikpo
Programs Manager	LaKena Whitley
Operations Coordinator	Ricky Graham

2021-22 REGULAR SEASON REVIEW

2021-22 REGULAR SEASON STATISTICS



2004 22 Ew		277	TIOT	00-	0.4-50																	
2021-22 FIN	AL:	STA	TISTI		24-58 LD GOA	,	2.1	POINT	EG	EDE	E THR	ows.		BOUN	ne							
PLAYER Gilgeous-Alexand	G 56	GS 56	MIN 1942	-FIE FG 477	FGA 1052	PCT .453		FGA 297	PCT .300	-FRE FT 328	FTA 405	PCT .810	OFF 37	DEF 241	TOT 278	AST 331	PF 142	DQ 0	STL 71	TO 154	BLK 46	PTS AV
Oort	51	51	1665	293	726	.404	130	391	.332	161	191	.843	38	174	212	88	149	- 1	46	88	18	877 17
loard	7	5	240	44	90	.489	9	25	.360	6	14	.429	30	54	84	17	14	0	6	8	5	103 14
Giddey Simpson	54 4	54 4	1700 174	281 19	670 52	.419	56 1	213	.263 .125	56 5	79 5	.709 1.000	98 2	323 19	421 21	345 30	88 15	1	51 5	171 10	20 4	674 12 44 11
azlev	69	53	1924	274	649	.303	80	269	.125	117	170	.688	71	365	436	97	68	0	58	90	70	745 10
razier	3	0	120	13	48	.271	1	21	.048	5	7	.714	5	8	13	1	8	Ō	1	3	0	32 10
lann	60	26	1367	231	588	.393	98	272	.360	65	82	.793	25	146	171	91	102	1	47	71	12	625 10
oby	45	28	948	166	323	.514	44	99	.444	78	116	.672	75	142	217	71	109	3	36	43	34	454 10
/iggins Iuscala	50 43	35 0	1209 592	156 113	337 248	.463 .456	42 70	138 163	.304	62 48	85 57	.729 .842	51 21	127 108	178 129	68 22	93 58	0	30 18	54 14	10 26	416 8 344 8
luscala /aters	25	1	465	71	175	.406	53	146	.363	40	5	.800	6	67	73	24	31	0	19	11	8	199 8
okusevski	61	12	1233	186	456	.408	57	197	.289	35	50	.700	73	245	318	131	88	ō	39	94	38	464 7
obinson-Earl	49	36	1087	134	324	.414	58	165	.352	40	54	.741	75	199	274	49	75	0	29	39	15	366 7
/illiams	49	0	1072	146	317	.461	41	121	.339	30	55	.545	75	145	220	108	81	0	44	46	10	363 7
erome faledon	48 51	4 7	801 908	124 119	328 317	.378	54 44	186 150	.290	38 79	47 100	.809 .790	19 20	59 111	78 131	109 111	73 67	0	30 31	37 65	5 11	340 7 361 7
arr	22	2	421	58	101	.574	13	29	.448	24	29	.828	34	59	93	19	52	1	6	22	15	153 7
alaitzakis (TOT	13	4	213	31	67	.463	10	26	.385	14	30	.467	6	15	21	12	19	0	11	20	2	86 6
alaitzakis (OKC)	4	4	166	26	56	.464	8	22	.364	10	21	.476	2	11	13	12	11	0	10	16	1	70 17
rejci	30	8	690	68	167	.407	32	98	.327	19	22	.864	18	83	101	57	65	0	19	29	8	187 6
avors iakite	39 13	18	653 188	94 25	182 47	.516	2	16 5	.125	16 6	25 11	.640 .545	58 17	126 42	184 59	25 2	62 33	0	17 5	9 7	12 9	206 5 56 4
lopson	1	0	18	23	4	.500	0	1	.000	0	0	.040	0	1	1	1	1	0	0	2	0	4 4
Okpala (TOT)	21	ō	244	30	69	.435	9	26	.346	8	11	.727	11	30	41	14	25	ō	4	5	7	77 3
Vatson .	9	3	156	12	35	.343	6	26	.231	1	2	.500	3	24	27	8	10	0	3	4	3	31 3
Deck	7	0	56	8	14	.571	2	4	.500	0	0		1	5	6	5	2	0	1	2	0	18 2
dwards HUNDER	2 82	0	11 19805	3141	7310	.250 .430	991	4 3066	.250 .323	0 1233	0 1632	.756	854	2887	3 3741	0 1822	1407	0 8	0 622	1145	0 380	3 1 8506 103
PPONENTS	82		19805	3398	7421	.458	1118	3171	.353		1629	.771	906	3060	3966	2142		8		1086	490	9170 111
021-22 FIN	AL	HON	ΛΕ G	AME	STAT	IST	CS	(12-2	29)													
	_				LD GOA			POINT			E THR			BOUN							D1.14	DT0 41
LAYER	G 30	GS 30	MIN 1021	FG 256	FGA 552	PCT	FG 48	FGA	.306	FT	FTA 207	PCT .816	OFF 20	DEF 128	TOT 148	AST 188	PF 88	DQ 0	STL 40	TO	BLK	PTS AV 729 24
Gilgeous-Alexand Oort	25	25	1031 819	159	364	.464	61	157 192	.318	169 73	86	.849	25	84	109	44	69	0	27	75 45	26 7	729 24 452 18
loard	3	2	109	17	29	.586	2	7	.286	3	10	.300	15	30	45	7	5	ő	3	4	2	39 13
Giddey	27	27	850	135	330	.409	23	100	.230	26	31	.839	45	185	230	172	42	Ö	26	84	9	319 11
lazleý	34	26	942	137	303	.452	42	127	.331	49	72	.681	38	161	199	51	33	0	25	47	39	365 10
lann	32	14	710	121	309	.392	52	143	.364	26	34	.765	15	71	86	55	58	1	24	40	3	320 10
impson	1	1	44	5	12	.417	0	1	.000	0	0	704	0	3	3	5	3	0	1	.2	2	10 10
Roby	22 12	13	466 258	71 40	155 72	.458	16 10	43 24	.372	44 20	61 24	.721 .833	34 24	74 38	108 62	30 11	43 31	1	15 4	17 15	20 12	202 9 110 9
Vaters	14	Ó	270	45	100	.450	31	84	.369	3	3	1.000	3	39	42	11	18	Ö	10	6	8	124 8
Robinson-Earl	25	19	565	80	184	.435	36	92	.391	21	27	.778	43	106	149	30	41	ō	16	27	9	217 8
Pokusevski	33	6	665	109	260	.419	36	110	.327	20	28	.714	45	123	168	73	53	0	21	52	21	274 8
Viggins	25	19	568	71	149	.477	22	64	.344	23	32	.719	19	66	85	30	50	0	13	28	7	187 7
Muscala Maledon	21 30	0 5	274 529	51 72	106 191	.481	33 25	77 89	.429	18 49	23 59	.783	10 13	41 57	51 70	9 66	28 44	0	11 23	7 33	14 6	153 7 218 7
Villiams	25	0	552	71	160	.444	20	61	.328	15	29	.517	38	75	113	54	44	0	21	22	3	177 7
lerome	22	1	346	58	145	.400	27	85	.318	7	9	.778	8	27	35	40	32	ō	-8	15	3	150 6
(rejci	15	4	345	33	88	.375	16	51	.314	12	14	.857	7	42	49	31	33	0	11	15	5	94 6
Okpala (TOT)	12	0	151	21	39	.538	8	17	.471	4	7	.571	4	19	23	8	16	0	1	2	5	54 4
(alaitzakis (TOT (alaitzakis (OKC)	5 1	1	61 43	7 6	16 13	.438 .462	3	8 7	.375	5 3	10 8	.500	3	3 1	6	2	2	0	3	8 7	1	22 4 17 17
avors	23	10	372	45	95	.402	0	7	.000	11	19	.579	26	71	97	17	33	0	9	2	4	101 4
Diakite	5	0	53	8	12	.667	Ö	1	.000	- 1	2	.500	6	10	16	0	12	Ö	2	2	4	17 3
dwards	1	0	9	1	3	.333	1	3	.333	0	0		0	3	3	0	0	0	0	1	0	3 3
Natson	4	1	42	4	8	.500	3	6	.500	0	0		1	6	7	2	2	0	1	0	0	11 2
Deck TEAM	41	0	9865	1 1596	2 3642	.500 .438	0 506	0 1531	.331	0 593	778	.762	0 435	1442	1 1877	0 928	7 63	0	0 314	0 573	0 205	2 2 4291 104
PPONENTS	41	- :	9865	1674	3621	.462		1588	.355	641	819	.783	384	1479	1863	1068	715	3 4	347	560	229	4553 111
2021-22 FIN	AL	ROA	D G	AME	STAT	ISTI	CS ((12-2	29)													
	_				LD GOA			POINT			E THR			BOUN			-				D1.14	DT0 41
PLAYER Gilgeous-Alexand	G 26	GS 26	MIN 911	FG 221	FGA 500	PCT .442	FG 41	FGA 140	.293	FT 159	FTA 198	PCT .803	OFF 17	DEF 113	TOT 130	AST 143	PF 54	DQ 0	STL 31	TO 79	BLK 20	PTS AV 642 24
ort	26	26	847	134	362	.370	69	199	.347	88	105	.838	13	90	103	44	80	1	19	43	11	425 16
loard	4	3	130	27	61	.443	7	18	.389	3	4	.750	15	24	39	10	9	0	3	4	3	64 16
Siddey	27	27	851	146	340	.429	33	113	.292	30	48	.625	53	138	191	173	46	1	25	87	11	355 13
impson loby	3 23	3 15	131 482	14 95	40 168	.350 .565	1 28	7 56	.143	5 34	5 55	1.000	2 41	16 68	18 109	25 41	12 66	1	4 21	8 26	2 14	34 11 252 11
fann	28	12	657	110	279	.394	46	129	.357	39	48	.813	10	75	85	36	44	0	23	31	9	305 10
azley	35	27	982	137	346	.396	38	142	.268	68	98	.694	33	204	237	46	35	0	33	43	31	380 10
razier	3	0	120	13	48	.271	1	21	.048	5	7	.714	5	8	13	1	8	0	1	3	0	32 10
Viggins	25	16	640	85	188	.452	20	74	.270	39	53	.736	32	61	93	38	43	0	17	26	3	229 9
luscala alaitzakis (TOT	22	0	318 153	62 24	142 51	.437	37 7	86 18	.430	30 9	34 20	.882	11	67 12	78 15	13 10	30 17	0	7 8	7 12	12	191 8 64 8
alaitzakis (TOT alaitzakis (OKC)	3	3	123	20	43	.465	6	15	.400	7	13	.538	2	10	12	10	10	0	7	9	0	53 17
Villiams	24	0	520	75	157	.478	21	60	.350	15	26	.577	37	70	107	54	37	0	23	24	7	186 7
erome	26	3	455	66	183	.361	27	101	.267	31	38	.816	11	32	43	69	41	ō	22	22	2	190 7
/aters	11	1	196	26	75	.347	22	62	.355	1	2	.500	3	28	31	13	13	0	9	5	0	75 6
	21	2	379	47	126	.373	19	61	.311	30	41	.732	7	54	61	45	23	0	8	32	5	143 6
	28	6	568	77	196	.393	21	87	.241	15	22	.682	28	122	150	58	35	0	18	42	17	190 6
okusevski	40	8 17	281 522	49 54	87 140	.563 .386	2 22	9 73	.222	5 19	6 27	.833	32 32	55 93	87 125	8 19	29 34	0	8 13	7 12	8 6	105 6 149 6
okusevski avors	16		345	35	79	.443	16	47	.340	7	8	.875	11	41	52	26	32	0	8	14	3	93 6
okusevski avors obinson-Earl	24	4				.486	0	4	.000	5	9	.556	11	32	43	2	21	0	3	5		
okusevski avors obinson-Earl rejci			135	17	35																5	39 4
okusevski avors obinson-Earl rejci iiakite arr	24 15 8 10	4 3 1	135 163	18	29	.621	3	5	.600	4	5	.800	10	21	31	8	21	0	2	7	3	43 4
okusevski avors Robinson-Earl (rejci Diakite Barr Hopson	24 15 8 10 1	4 3 1 0	135 163 18	18 2	29 4	.621 .500	3 0	5 1	.600	4 0	5 0	.800	10 0	21 1	1	1	21 1	0	2	7	3	43 4 4 4
rokusevski avors tobinson-Earl trejci biakite arr lopson Vatson	24 15 8 10 1 5	4 3 1 0 2	135 163 18 114	18 2 8	29 4 27	.621 .500 .296	3 0 3	5 1 20	.600 .000 .150	4 0 1	5 0 2		10 0 2	21 1 18	1 20	1 6	21 1 8	0 0 0	2 0 2	7 2 4	3 0 3	43 4 4 4 20 4
rokusevski avors tobinson-Earl frejci biakite farr dopson Vatson Deck	24 15 8 10 1 5	4 3 1 0 2	135 163 18 114 53	18 2 8 7	29 4 27 12	.621 .500 .296 .583	3 0 3 2	5 1 20 4	.600 .000 .150 .500	4 0 1 0	5 0 2 0	.800 .500	10 0 2 1	21 1 18 4	1 20 5	1 6 5	21 1 8 2	0 0 0	2 0 2 1	7 2 4 2	3 0 3 0	43 4 4 4 20 4 16 2
okusevski avors tobinson-Earl rejci iakite arr lopson Vatson leck Okpala (TOT)	24 15 8 10 1 5	4 3 1 0 2 0	135 163 18 114	18 2 8	29 4 27	.621 .500 .296 .583 .300	3 0 3	5 1 20	.600 .000 .150 .500 .111	4 0 1	5 0 2	.800	10 0 2	21 1 18	1 20	1 6	21 1 8	0 0 0 0	2 0 2	7 2 4	3 0 3	43 4 4 4 20 4 16 2 23 2
Maledon Pokusevski avors Robinson-Earl Krejci Diakite Sarr Hopson Watson Deck Dickpla (TOT) Edwards EEM EPPONENTS	24 15 8 10 1 5 6	4 3 1 0 2	135 163 18 114 53 93	18 2 8 7 9	29 4 27 12 30	.621 .500 .296 .583	3 0 3 2 1 0	5 1 20 4 9	.600 .000 .150 .500	4 0 1 0 4	5 0 2 0 4	.800 .500	10 0 2 1 7	21 1 18 4 11	1 20 5 18	1 6 5 6	21 1 8 2 9	0 0 0	2 0 2 1 3	7 2 4 2 3	3 0 3 0 2	43 4 4 4 20 4 16 2 23 2



2021-22 MISCELLANEOUS STATISTICS

THUNDER VS. THE	NBA IN 2021-22			
	RECORD	HOME	ROAD	OT
OVERALL	24-58	12-29	12-29	4- 1
Atlantic	4- 6	1-4	3-2	1- 0
Central	2-8	0-5	2-3	1- 1
Southeast	1- 9	1-4	0- 5	
EASTERN	7-23	2-13	5-10	2- 1
Southwest	6-12	3-6	3-6	1- 0
Northwest	6-10	3- 5	3- 5	1- 0
Pacific	5-13	4- 5	1-8	
WESTERN	17-35	10-16	7-19	2- 0

TEAM WINNING AND LOSING STREAKS

TEAM WINNING & LOSING STREAKS:	
OVERALL	
1000-3	

HOME ROAD Win - 2 Loss- 3 Long:Win - 4 Win - 4 Win - 3 Loss- 10 Loss- 5 Loss- 11

Win -03/28 @ POR 134-131 Loss-04/10 @ LAC 88-138 Last: Win -04/05 vs POR 98-94 Win -04/05 vs POR 98-94 Loss-04/10 @ LAC 88-138 Loss-04/01 vsDET 101-110

	WON	LOST	OFFENSE	VsOPP	HOME ATTENDANCE
Oct.	1	5			
Nov.	5	9	100+ 19-33	If Opp W/L to date:	41 Games
Dec.	7	8	100< 5-25	500+ 9-35	610,829 Total
Jan.	2	12	Defense .500-	15-22	14,898 Average
Feb.	4	8	100+ 15-51		17,482 High
Mar.	3	12	100< 9- 7		0 Sellouts
Δnr	2	1			

THUNDER MARGINS OF VICTORY/DEFEAT

After 82 games last season: W 22 L 50

MARGINS 1 2 3 4 5 6 7 8 9 10 11 12 13 14 15 16 17 18 19 20 21 22 23 Won By: 2 1 4 3 2 1 2 1 2 1 1 1 1 2

Lost By: 1 3 2 3 4 4 3 3 3 1 5 4 3 3 1 4 1 1

24 25 26 27 28 29 30 31 32 33 34 35 36 37 38 39 40 41 42 43 44 45 46+

Won By:

Lost By: 1 1 2 1 1 1 2

At Start Of:	OVERAL	L HOME	ROAD	FG%	OVERALL	HOME	ROAD	
2nd- Ahead:	10-16	6-11	4- 5	-44%	10-42	6-19	4-23	
-Behind:	13-41	6-18	7-23	45-49%	8-13	5-8	3-5	
-Tied:	1- 1	0-0	1- 1	50-54%	6-3	1-2	5- 1	
3rd- Ahead:	9-10	6-6	3-4	55-59%	0- 0	0-0	0-0	
-Behind:	14-46	6-21	8-25	+60%	0-0	0-0	0-0	
- Tied:	1- 2	0-2	1- 0					
4th- Ahead:	16-6	10-4	6-2					
-Behind:	8-52	2-25	6-27					
Tiod:	0 0	0.0	0.0					

2021-22 GAME-BY-GAME RESULTS



Date	Opponent	Team/Opp	Home	Road	Total	High Scoring	High Rebounds	High Assists	Opponent Scoring.	Atter
Oct 20	@Utah	L 86-107	0-0	0-1	0-1	Gilgeous-Alexand-1	Giddey-10	Pokusevski/Maledon/Giddey-3	Bogdanovic-22	18,30
Oct 22	@Houston	L 91-124	0-0	0-2	0-2	MuscalaGilgeous-Alex	and-13	Pokusevski-7 Giddey/D	lort-4 Wood-31	15,67
Oct 24	Philadelphia	L 103-115	0-1	0-2	0-3	Gilgeous-Alexand-2	Giddey/Gilgeous-Alexand-8	Curry-28	14,256	
Oct 26	Golden State	L 98-106	0-2	0-2	0-4	Gilgeous-Alexand-3	Giddey-9	Giddey/Gilgeous-Alexand-4	Curry-23	15,71
Oct 27	L.A. Lakers	W.123-115	1-2	0-2	1-4	Gilgeous-Alexand-2	Gilgeous-Alexand-9	Giddey-10	Davis-30	15,78
Oct 30	@Golden State	L 82-103	1-2	0-3	1-5	Gilgeous-Alexand-1	Pokusevski-9	Giddey-6	Curry-20	18,06
Nov 1	@L.A. Clipper	L 94- 99	1-2	0-4	1-6	Gilgeous-Alexand-2	Muscala-7	Giddey/Maledon/Gilgeous-Alexand-7	George-32	13,72
Nov 4	@L.A. Lakers	W.107-104	1-2	1-4	2-6	Gilgeous-Alexand-2	Favors-12	Giddey-8	Davis-29	18,99
Nov 7	San Antonio	W. 99- 94	2-2	1-4	3-6	Muscala-20	Bazley-11	Gilgeous-Alexand-9	K. Johnson-22	12,97
Nov 10	@New Orleans	W.108-100	2-2	2-4	4-6	Dort-27	Giddey-12	Giddey-9	Alexander-Walker	315,35
Nov 12	Sacramento	W.105-103	3-2	2-4	5-6	Gilgeous-Alexand-2	Robinson-Earl-14	Giddey-5 Do	ort-22 Barnes-21	12,88
Nov 14	Brooklyn	L 96-120	3-3	2-4	5-7	Gilgeous-Alexand-2	Robinson-Earl-8	Giddey/Wiggins-4	Durant-33	15,08
Nov 15	MIAMI	L 90-103	3-4	2-4	5-8	Dort-20	Giddey-9	Giddey-9	Herro-26	12,33
Nov 17	Houston	W.101-89	4-4	2-4	6-8	Dort-34	Giddey-11	Gilgeous-Alexand-9	Green-21	12,06
Nov 19	@Milwaukee	L 89- 96	4-4	2-5	6-9	Gilgeous-Alexand-1	Giddey-12	Giddey/Williams-4	G. Antetokounmpo	217,34
Nov 20	@Boston	L105-111	4-4	2-6	6-10	Dort-16	Bazley-10	Bazley-6	Tatum-33	19,15
Nov 22	@Atlanta	L101-113	4-4	2-7	6-11	Jerome/Giddey/Dort-1	5 Robinson-Earl-10	Giddey-8	Young-30	15,80
Nov 24	UTAH	L104-110	4-5	2-7	6-12	Dort-27	Robinson-Earl-10	Giddey-8	Clarkson-20	14,08
Nov 26	W.ashington	L 99-101	4-6	2-7	6-13	Dort-21	Gilgeous-Alexand-8	Gilgeous-Alexand-9	Caldwell-Pope/Beal-20	14,57
Nov 29	@Houston	L 89-102	4-6	2-8	6-14	Gilgeous-Alexand-2	Mann-7	Giddey/Robinson-Earl-7	Wood-24	12,82
Dec 1	Houston	L110-114	4-7	2-8	6-15	Gilgeous-Alexand-3	Robinson-Earl-9	Robinson-Earl/Dort-4	Tate-32	13,22
Dec 2	@Memphis	L 79-152	4-7	2-9	6-16	Dort-15	Muscala/ Robinson-Earl-5	Jerome-4	Jackson-27	13,10
Dec 6	@Detroit	W.114-103	4-7	3-9	7-16	Gilgeous-Alexand-3	Robinson-Ear/ Bazley I-8	Gilgeous-Alexand-1	Cunningham-28	10,52
Dec 8	@Toronto	W.110-109	4-7	4-9	8-16	Gilgeous-Alexand-2	Favors-9	Gilgeous-Alexand-9	Trent-24	19,80
Dec 10	L.A. Lakers	L 95-116	4-8	4-9	8-17	Mann-19	Robinson-Earl-9	Giddey-7	James-33	16,52
Dec 12	Dallas	L 84-103	4-9	4-9	8-18	Gilgeous-Alexand-1	Pokusevski-9	Gilgeous-Alexand-5	Brunson-18	15,74
Dec 15	New Orleans	L110-113	4-10	4-9	8-19	Gilgeous-Alexand-3Gi	ddev-9	Giddey-7	Ingram-34	13,25
Dec 18	L.A. Clippers	W.104-103	5-10	4-9	9-19	Dort-29	Giddey-18	Giddey-10	Kennard-27	15,12
Dec 20	@Memphis	W.102-99	5-10	5-9	10-19	Gilgeous-Alexand-2Ba	·	Giddey-11	Bane-25	15,72
Dec 22	Denver	W.108-94	6-10	5-9	11-19	Gilgeous-Alexand-2	Bazley-11	Gilgeous-Alexand-1	Jokic-13	14,93
Dec 23	@Phoenix	L101-113			11-20	Gilgeous-Alexand-2	Bazley-10	Gilgeous-Alexand-7	Booker-30	17,07
Dec 26	New Orleans					Gilgeous-Alexand-3	Giddey-10	Giddey-10	Hart-29	15,60
Dec 28	@Sacramento	L111-117			12-21	•	W.illiams/Dort-8	Gilgeous-Alexand-5	Haliburton-24	14,75
Dec 29	@Phoenix	L 97-115				Jerome-24	Jerome/Wiggins-8	Jerome-5	Booker-38	17,07
Dec 31	New York	W. 95- 80				Gilgeous-Alexand-2Ro		Jerome-5	Barrett-26	16,45
Jan 2	Dallas	L 86- 95				Giddey-17	Giddey-13	Giddey-14	Hardaway/Chriss-15	14,75
	@Minnesota	L 90- 98				Gilgeous-Alexand-1	Giddey-15	Giddey-6	Edwards-22	14,37
	w.mmooota	200 00				v	Robinson-Earl-8	Gilgeous-Alexand-6	Russell-27	14,87
Jan 5	Minnesota	I 105-135	8-12	5-13	1.3-75					
Jan 5 Jan 7	Minnesota	L105-135		5-13						
Jan 5	Minnesota Denver @Washington	L 95- 99 L118-122	8-13	5-13	13-26	Dort-14 Gilgeous-Alexand-3	Giddey-7 Bazley-9	Giddey-8 Giddey/Gilgeous-Alexand-8	Jokic/Rivers-22 Kuzma-29	14,77
					40.05	Dort 10	Dohinson Forl 9	Gilgeous-Alexand-6	Duscoll 27	



2021-22 GAME-BY-GAME RESULTS

Date	Opponent	Team/Opp	HomeRoad Total	High Scoring	High Rebounds	High Assists	Opponent Scoring.	Atten.
Jan 15	CLEVELAND	L102-107	8-14 6-14 14-28	Gilgeous-Alexand-2	Robinson-Earl-11	Gilgeous-Alexand-7	Garland-27	15,284
Jan 17	@Dallas	L102-104	8-14 6-15 14-29	Gilgeous-Alexand-3	Dort-7	Giddey/Gilgeous-Alexand-5	Doncic-20	19,266
Jan 19	@San Antonio	L 96-118	8-14 6-16 14-30	W.iggins-19	Giddey-11	Giddey-8	Murray-23	11,848
Jan 21	@Charlotte	L 98-121	8-14 6-17 14-31	Gilgeous-Alexand-2	Robinson-Earl-11	Gilgeous-Alexand-6	Rozier-24	15,835
Jan 22	@Cleveland	L 87- 94	8-14 6-18 14-32	Gilgeous-Alexand-2	Gilgeous-Alexand-9	Gilgeous-Alexand-6	Garland-23	19,432
Jan 24	CHICAGO	L110-111	8-15 6-18 14-33	Gilgeous-Alexand-3	Bazley/Giddey-8	Gilgeous-Alexand-1	Vucevic-26	14,378
Jan 28	INDIANA	L110-113(0	OT)8-166-18 14-34	Dort-27	Giddey-10	Giddey-5	Sabonis-24	15,106
Jan 31	PORTLAND	W. 98-81	9-16 6-18 15-34	Dort-18	Giddey-12	Jerome-6	McCollum-21	13,812
Feb 2	@Dallas	W.120-114((OT) 9-16 7-18	16-34 D	ort-30	Bazley-11 Giddey-10	Doncic-40	19,200
Feb 4	@Portland	W. 96- 93	9-16 8-18 17-34	Dort-23	Bazley-12	Jerome-8	Simons/McCollum-19	15,329
Feb 5	@Sacramento	L103-113	9-16 8-19 17-35	Giddey-24	Pokusevski-9	Giddey-8	Barnes-24	14,097
Feb 7	Golden State	L 98-110	9-17 8-19 17-36	Dort-26	Giddey-11	Giddey-7	Thompson-21	17,009
Feb 9	Toronta	L 98-117	9-18 8-19 17-37	Pokusevski/Maledon-1	8 W.illiams-12	Giddey/Williams-6	Siakam-27	13,858
Feb 11	@Philadelphia	L 87-100	9-18 8-20 17-38	Favors-16	Bazley-15	Jerome/Giddey-5	Embiid-25	20,669
Feb 12	@Chicago	L101-106	9-18 8-21 17-39	Dort-31	Giddey-12	Giddey-10	DeRozan-38	20,072
Feb 14	@New York	W.127-123((OT) 9-18 9-21	18-39 M	ann-30	Giddey-11 Giddey-12	Randle-30	18,433
Feb 16	San Antonio	L106-114	9-19 9-21 18-40	Mann-24	Roby-12	Giddey-10	K. Johnson-22	14,920
Feb 24	PHOENIX	L104-124	9-20 9-21 18-41	Gilgeous-Alexand-3	Giddey-9	Mann/Giddey-6	Booker-25	14,176
Feb 25	@Indiana W.1	29-125(OT)	9-20 10-2119-41	Gilgeous-Alexand-3	Roby/ Bazley-11	Mann/Gilgeous-Alexand-5	Hield-29	15,182
Feb 28	Sacramento	L110-131	9-2110-21 19-42	Gilgeous-Alexand-3	Pokusevski-8	Gilgeous-Alexand-1	Fox-29	13,945
Mar 2	@Denver	W.119-107	9-2111-21 20-42	Gilgeous-Alexand-2	Pokusevski-11	Gilgeous-Alexand/Roby-5	Jokic-22	15,167
Mar 4	Minnesota	L101-138	9-2211-21 20-43	Gilgeous-Alexand-3	Roby-10	Gilgeous-Alexand-7	Reid/Towns-20	15,180
Mar 6	UTAH	L103-116	9-2311-21 20-44	Gilgeous-Alexand-3	Pokusevski-11	Gilgeous-Alexand-8	Bogdanovic-35	15,079
Mar 8	MILWAUKEE	L115-142	9-2411-21 20-45	Gilgeous-Alexand-3	Gilgeous-Alexand-8	Gilgeous-Alexand-1	G. Antetokounmpo	315,743
Mar 9	@Minnesota	L102-132	9-2411-22 20-46	W.iggins-25	W.iggins-9	Gilgeous-Alexand-8	Beasley-33	16,191
Mar 13	MEMPHIS	L118-125	9-2511-22 20-47	Gilgeous-Alexand-3	Bazley-10	Gilgeous-Alexand-7	Bane-21	17,482
Mar 14	CHARLOTTE	L116-134	9-2611-22 20-48	Gilgeous-Alexand-3	Gilgeous-Alexand-8	Mann-6	Rozier-30	15,810
Mar 16	@San Antonio	L120-122	9-2611-23 20-49	Gilgeous-Alexand-3	Bazley-9	Maledon/Gilgeous-Alexand-8	Murray-26	14,994
Mar 18	@Miami	L108-120	9-2611-24 20-50	Gilgeous-Alexand-2	Pokusevski-15	Pokusevski-5	Herro-26	19,600
Mar 20	@Orlando	L 85- 90	9-2611-25 20-51	Bazley-18	Roby-10	Pokusevski-5	Carter-30	15,012
Mar 21	Boston	L123-132	9-2711-25 20-52	Mann-35	Bazley-10	Gilgeous-Alexand-9	Tatum-36	15,345
Mar 23	Orlando	W.118-102	10-2711-2521-52	Maledon-25	Krejci-11	Maledon-6	Okeke-19	14,393
Mar 26	@Denver	L107-113	10-2711-2621-53	Maledon-20	Roby-7	Krejci-6	Jokic-35	19,520
Mar 28	@Portland	W134-131(OT)	10-2712-2622-53	Roby-30	Maledon-10	Pokusevski-11	McLemore-28	18,188
Mar 30	Atlanta	L118-136	10-2812-2622-54	W.aters-25	Sarr/Roby-9	Pokusevski/Maledon-8	Young-41	15,595
Apr 1	Detroit	L101-110	10-2912-2622-55	Maledon-28	Hoard-20	Maledon-6	Hayes/F. Jackson-26	16,961
Apr 3	Phoenix	W.117-96	11-2912-2623-55	Sarr-24	Pokusevski-10	Pokusevski-12	Bridges-18	17,078
Apr 5	PORTLAND	W. 98- 94	12-2912-2624-55	Hoard-24	Hoard-21	Simpson-5	Johnson-18	14,674
Apr 6	@Utah	L101-137	12-2912-2724-56	Hoard-23	Krejci-6	Simpson-11	Bogdanovic-27	18,306
Apr 8	@L.A. Lakers	L101-120	12-2912-2824-57	Hoard-27	Hoard-17	Simpson-7	Johnson-21	18,997
Apr 10	@L.A. Clipper	L88-138	12-2912-2924-58	Kalaitzakis/Simpson-17	7 Hoard-15	Simpson-7	Coffey-35	18,210

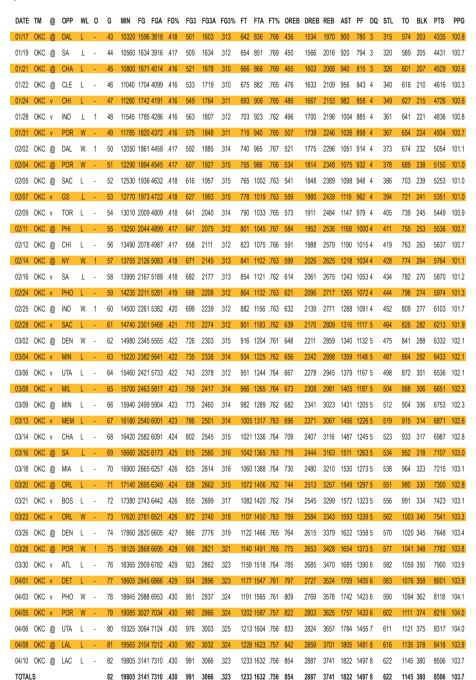
2021-22 GAME-BY-GAME STATISTICS



DATE	TM	@	OPP	WL	0	G	MIN	FG	FGA	FG%	FG3	FG3A	FG3%	FT	FTA	FT%	OREB	DREB	REB	AST	PF	DQ	STL	то	BLK	PTS	PPG
10/20	OKC	@	UTA	L		1	240	34	91	.374	7	35	.200	11	18	.611	15	35	50	19	15	0	4	15	2	86	86.0
10/22	OKC	@	HOU	L	-	2	480	68	182	.374	21	78	.269	20	34	.588	23	66	89	41	36	0	13	34	6	177	88.5
10/24	OKC	٧	PHI	L		3	720	108	266	.406	29	109	.266	35	53	.660	29	102	131	65	53	0	22	45	10	280	93.3
10/26	OKC	٧	GS	L	-	4	960	144	352	.409	41	143	.287	49	70	.700	38	135	173	84	71	0	29	59	13	378	94.5
10/27	OKC	٧	LAL	W	-	5	1200	187	438	.427	56	180	.311	71	99	.717	48	167	215	105	87	0	37	75	16	501 10	10.2
10/30	OKC	@	GS	L	-	6	1440	216	521	.415	64	219	.292	87	120	.725	51	209	260	119	95	0	45	91	22	583	97.2
11/01	OKC	@	LAC	L	-	7	1680	251	611	.411	75	256	.293	100	136	.735	61	250	311	136	113	0	53	107	28	677	96.7
11/04	OKC	@	LAL	W	-	8	1920	288	698	.413	90	297	.303	118	162	.728	73	288	361	159	129	0	60	123	30	784	98.0
11/07	OKC	٧	SA	W	-	9	2160	323	792	.408	102	339	.301	135	182	.742	88	330	418	180	143	0	65	138	37	883	98.1
11/10	OKC	@	NO	W	-	10	2400	360	879	.410	112	373	.300	159	212	.750	101	373	474	203	166	0	71	156	41	991	99.1
11/12	OKC	٧	SAC	W	-	11	2640	402	978	.411	122	403	.303	170	227	.749	117	409	526	216	184	0	79	166	47	1096	99.6
11/14	OKC	٧	BRK	L	-	12	2880	438 1	068	.410	136	448	.304	180	238	.756	127	443	570	236	206	0	88	180	49	1192	99.3
11/15	OKC	٧	MIA	L	-	13	3120	472 1	151	.410	151	489	.309	187	248	.754	136	476	612	262	221	0	94	200	59	1282	98.6
11/17	OKC	٧	HOU	W	-	14	3360	513 1	243	.413	161	528	.305	196	264	.742	145	523	668	280	240	0	104	214	65	1383	98.8
11/19	OKC	@	MIL	L	-	15	3600	545 1	334	.409	173	576	.300		285		156	565	721	297	262	0	110	226	69	1472	98.1
11/20	OKC	_		L	-	16	3840	584 1		.408	191	618	.309			.724		604	775	320	277		115	236		1577	98.6
11/22	OKC	Ĭ	ATL		-	17	4080	623 1		.408	201	656	.306		315		187	638	825	344	292		120	246		1678	98.7
11/24	OKC			_	-	18	4320	660 1		.410	216	692	.312		337		191	677	868	365	310		127	259		1782	99.0
11/26	OKC		WAS			19	4560	698 1		.410	227	725	.313		351		201	708	909	388	325		134	269	82	1881	99.0
11/29	OKC	Ŭ		_	-	20	4800	729 1		.407	234	768	.305		406	.737		749	954	404	339		144	282		1970	98.5
12/01	OKC		MEM			22	5040 5280	769 1 794 1		.410	242	838	.303			.743	215	774 792 10	989	420	360 374		153 155	295 315	98	2080	98.1
12/02	OKC	_	DET		-	23	5520	835 2		.411	262	863	.304		458		229	826 10		456	387		165	326	114	2273	98.8
12/08	OKC		TOR			24	5760	873 2		.412	279	903	.309		478		236	859 10		484	405		177	340		2383	99.3
12/10	OKC	_	LAL			25	6000	911 2		.412	289	947	.305		492		255	891 114		505	422		186	355	120	2478	99.1
12/12			DAL			26	6240			.410	302	984	.307		508		258	927 118		524	447		189	366		2562	98.5
12/15	OKC		NO	.L-2	27		980 23		.411	315 10		.309	397		.753		961 122		546	472		197	374	131	2672	99.0	
12/18	OKC	٧	LAC	W		28	6720 1	1023 24	478	.413	327 1	050	.311	403	537	.750	283	999 12	82	569	490	1	201	390	135	2776	99.1
12/20	OKC	@	MEM	W	-	29	6960	1059	2562	.413	338	1088	.311	422	565	.747	292	1037	1329	593	507	1	208	404	142	2878	99.2
12/22	OKC	٧	DEN	W	-	30	7200	1101	2656	.415	346	1122	.308	438	584	.750	307	1082	1389	615	532	1	215	415	146	2986	99.5
12/23	OKC	@	PHO	L		31	7440 1	1138 27	752	.414	357 1	163	.307	454	605	.750	318 111	15 1433	632	542	1	221	428	151	3087	99.6	
12/26	OKC	٧	NO	W	-	32	7680	1179	2838	.415	370	1199	.309	476	636	.748	325	1155	1480	656	565	1	229	440	156	3204	100.1
12/28	OKC	@	SAC	L	-	33	7920	1214	2928	.415	381	1232	.309	506	672	.753	333	1192	1525	672	586	1	235	449	162	3315	100.5
12/29	OKC	@	PHO	L	-	34	8160	1252	3024	.414	388	1267	.306	520	688	.756	347	1223	1570	691	610	2	241	461	163	3412	100.4
12/31	OKC	٧	NY	W	-	35	8400	1288	3111	.414	406	1310	.310	525	695	.755	354	1265	1619	712	627	2	247	471	166	3507	100.2
01/02	OKC	٧	DAL	L	-	36	8640	1323	3196	.414	416	1340	.310	531	704	.754	361	1299	1660	732	643	2	258	482	170	3593	99.8
01/05	OKC	@	MIN	L	-	37	8880	1356	3286	.413	425	1375	.309	546	722	.756	375	1337	1712	753	661	2	269	500	177	3683	99.5
01/07	OKC	٧	MIN	L	-	38	9120	1392	3375	.412	440	1419	.310	564	745	.757	388	1369	1757	779	684	2	279	520	181	3788	99.7
01/09	OKC	٧	DEN	L	-	39	9360	1430	3463	.413	449	1457	.308	574	757	.758	399	1399	1798	808	697	2	288	529	188	3883	99.6
01/11	OKC	@	WAS	L	-	40	9600	1477	3561	.415	460	1496	.307	587	772	.760	408	1431	1839	831	717	2	293	534	189	4001	100.0
01/13	OKC	@	BRK	W	-	41	9840	1524	3652	.417	480	1541	.311	603	790	.763	417	1460	1877	863	736	2	301	545	196	4131	100.8
01/15	OKC	٧	CLE	L	-	42	10080	1560	3735	.418	490	1568	.313	623	812	.767	431	1497	1928	880	757	2	305	561	201	4233	100.8



2021-22 GAME-BY-GAME STATISTICS



2021-22 THUNDER HIGHS AND LOWS



2021-22 THUNDER TEAM HIGHS/LOWS

Points	130 at BKN (1/13)	82 at GSW (10/30)
1st Quarter	41 vs. CHA (3/14)	10 at MIN (1/5)
2nd Quarter	40 at IND (2/25)	14 vs. HOU (11/29)
3rd Quarter	41 vs. LAL (10/27)	11 at ATL (11/22)
4th Quarter	42 at DET (12/6)	13 vs. DAL (12/12)
1st Half	70 at BKN (1/13)	36 (x2) at MIN (1/5)
2nd Half	72 vs. BOS (3/21)	37 at LAC (4/10)
Overtime	19 at POR (3/28)	6 at IND (2/25)
FG Made	50 at IND (2/25)	25 at MEM (12/2)
FG Attempted	105 vs. SAS (2/16)	76 at MEM (12/2)
FG Percentage	53.3 at POR (3/28)	32.6 at ORL (3/20)
3P Made	20 (x2) at POR (3/28)	6 (x3) at LAL (4/8)
3P Attempted	48 (x2) at ORL (3/20)	25 at DET (12/6)
3P Percentage	55.2 at DEN (3/2)	16.3 at HOU (11/29)
FT Made	30 at SAC (12/28)	5 (x2) at LAC (4/10)
FT Attempted	36 at SAC (12/28)	7 vs. NYK (12/31)
FT Percentage	100.0 vs. NOP (12/15)	50.0 vs. POR (4/5)
Off. Rebounds	19 vs. LAL (12/10)	3 (x2) vs. DAL (12/12)
Def. Rebounds	47 vs. HOU (11/18)	18 at MEM (12/2)
Tot. Rebounds	60 vs. DEN (12/22)	26 at MEM (12/2)
Assists	33 vs. PHO (4/3)	13 vs. SAC (11/12)
Steals	14 at CLE (1/22)	1 vs. DET (4/1)
Turnovers	23 vs. MIN (3/4)	5 at WAS (1/11)
Blocks	12 vs. POR (4/5)	0 (x2) at MIN (3/9)

2021-22 OPPONENT HIGHS AND LOWS

	HIGH	LOW
Points	152 at MEM (12/2)	80 vs. NYK (12/31)
1st Quarter	42 vs. ATL (3/30)	14 at LAC (11/1)
2nd Quarter	45 vs. MIN (3/4)	14 at ORL (3/20)
3rd Quarter	43 vs. BOS (3/21)	12 at TOR (12/8)
4th Quarter	43 at LAC (4/10)	12 (x2) vs. POR (4/5)
1st Half	85 vs. ATL (3/30)	40 at LAC (11/1)
2nd Half	80 at MEM (12/2)	31 vs. NYK (12/31)
Overtime	16 at POR (3/28)	2 at IND (2/25)
FG Made	60 at MEM (12/2)	30 vs. NYK (12/31)
FG Attempted	112 at POR (3/28)	76 at CLE (1/22)
FG Percentage	62.5 at MEM (12/2)	35.1 at NOP (11/10)
3P Made	23 vs. UTA (3/6)	6 (x3) at POR (2/4)
3P Attempted	52 (x3) at MIN (3/9)	25 at CHI (2/12)
3P Percentage	57.1 vs. CHA (3/14)	18.2 at POR (2/4)
FT Made	29 (x2) at LAL (4/8)	4 at GSW (10/30)
FT Attempted	39 at LAL (4/8)	6 at DET (12/6)
FT Percentage	100.0 (x2) vs. TOR (2/9)	50.0 at GSW (10/30)
Off. Rebounds	21 BKN (1/13)	3 vs. PHO 2/24
Def. Rebounds	51 at HOU (11/29)	26 (x2) at DAL (2/2)
Tot. Rebounds	62 at CHA (1/21)	33 vs. PHO (4/3)
Assists	41 at MEM (12/2)	12 vs. NYK (12/31)
Steals	17 (x2) at POR (3/28)	2 vs. WAS (11/26)
Turnovers	23 at CLE (1/22)	6 (x2) vs. MIA (3/18)
Blocks	13 at SAS (1/19)	0 at MIA (3/18)
	. ,	, ,



2021-22 INDIVIDUAL HIGHS

2021-22 THUNDER INDIVIDUAL HIGHS/LOWS

Minutes	48	Georgios Kalaitzakis	at LAC	4/10
FG Made	14 (x3)	Shai Gilgeous-Alexander	at SAS	3/16
FG Attempted	26	Shai Gilgeous-Alexander	vs. HOU	12/1
3P Made	7 (x2)	Lindy Waters III	vs. ATL	3/30
3P Attempted	13	Lindy Waters III	vs. ATL	3/30
FT Made	14 (x2)	Shai Gilgeous-Alexander	at SAC	12/28
FT Attempted	17	Shai Gilgeous-Alexander	at SAC	12/28
Off. Rebounds	7	Jaylen Hoard	vs. POR	4/5
Def. Rebounds	14 (x3)	Jaylen Hoard	vs. POR	4/5
Tot. Rebounds	21	Jaylen Hoard	vs. POR	4/5
Assists	14 (x2)	Shai Gilgeous-Alexander	vs. MIL	3/8
Steals	4 (x11)	Shai Gilgeous-Alexander	vs. UTA	3/6
Blocks	6	Isaiah Roby	vs. POR	4/5
Points	39	Shai Gilgeous-Alexander	vs. HOU	12/1
Points in Quarter	23	Tre Mann	vs. BOS	3/21
Points in a Half	26	Tre Mann	vs. BOS	3/21

2021-22 OPPONENT INDIVIDUAL HIGHS AND LOWS

	HIGHS	PLAYER	OPPONENT	DATE
Minutes	45	Julius Randle	at NYK	2/14
FG Made	16	Luka Doncic	at DAL	2/2
FG Attempted	33	Luka Doncic	at DAL	2/2
3P Made	11 (x2)	Malik Beasley	at MIN	3/9
3P Attempted	18 (x2)	Ben McLemore	at POR	3/28
FT Made	14	DeMar DeRozan	at CHI	2/12
FT Attempted	16	DeMar DeRozan	at CHI	2/12
Off. Rebounds	9	Mitchell Robinson	at NYK	2/14
Def. Rebounds	19	Giannis Antetokounmpo	at MIL	11/19
Tot. Rebounds	21(x2)	Christian Wood	at HOU	11/29
Assists	18	Darius Garland	vs. CLE	1/15
Steals	6	Devin Booker	vs. PHO	2/24
Blocks	5 (x6)	Hassan Whiteside	at UTA	4/6
Points	41	Trae Young	vs. ATL	3/30
Points in Quarter	23	Seth Curry	vs. PHI	10/24
Points in a Half	30	Trae Young	vs. ATL	3/30

2021-22 INDIVIDUAL AND TEAM HIGHS



PLAYER	MINUTES	FIELD GOALS	FREE THROWS	OFFENSIVE		TOTAL	ASSISTS	STEALS	TURNOVERS	BLOCKED SHOTS	POINT
DARIUS BAZLEY	40 FEB. 14 at N.Y.	MAR. 13 vs Mem.	6 JAN. 15 vs Clev.	DEC. 22 vs Den.	FEB. 11 at Phil.	15 FEB. 11 at Phil.	6T NOV. 20 at Bos.	OCT. 27 vs LA-L	7 NOV. 1 at LA-C	5C NOV. 15 vs Miami	29C MAR. 1 vs Men
GABRIEL DECK	DEC. 2 at Mem.	OCT. 30 at G.S.	OCT. 30 at G.S.	DEC. 2 at Mem.	DEC. 2 at Mem.	DEC. 28 at Sac.	2 (2) OCT. 30 at G.S.	DEC. 2 at Mem.	1 (2) OCT. 30 at G.S.	0T	7
MAMADI DIAKITE	30 FEB. 4 at Port.	4T(3) FEB. 5 at Sac.	FEB. 4 at Port.	4C FEB. 2 at Dall.	8C FEB. 4 at Port.	10C FEB. 2 at Dall.	2T FEB. 4 at Port.	1 (5) FEB. 2 at Dall.	2C FEB. 4 at Port.	3C FEB. 4 at Port.	FEB. at Por
LUGUENTZ DORT	41T JAN. 28 vs Ind.	14 NOV. 17 vs Hou.	10 FEB. 12 at Chi.	3T(4) FEB. 7 vs G.S.	7 (2) JAN. 17 at Dall.	8 (3) JAN. 28 vs Ind.	4 (5) FEB. 9 vs Tor.	DEC. 26 vs N.O.	6 FEB. 9 vs Tor.	2T(2) JAN. 7 vs Minn.	34 NOV. 1 vs Ho
ROB EDWARDS	9C JAN. 2 vs Dall.	1C JAN. 2 vs Dall.	0C JAN. 2 vs Dall.	0C JAN. 2 vs Dall.	3C JAN. 2 vs Dall.	3C JAN. 2 vs Dall.	0C	0C	1C	0C	3C
DERRICK FAVORS	28 (2) FEB. 11 at Phil.	8 FEB. 11 at Phil.	2 (5) FEB. 24 vs Phoe.	5 (3) FEB. 11 at Phil.	7 (2) JAN. 31 vs Port.	12 NOV. 4 at LA-L	4 DEC. 15 vs N.O.	2 (3) FEB. 24 vs Phoe.	1 (9) FEB. 14 at N.Y.	3 FEB. 11 at Phil.	16 FEB. 1 at Phi
MELVIN JR. FRAZIER	44C APR. 8 at LA-L	5C APR. 8 at LA-L	5C APR. 8 at LA-L	3C APR. 6 at Utah	3T(2) APR. 10 at LA-C	5C APR. 6 at Utah	1 APR. 10 at LA-C	1 APR. 6 at Utah	2T APR. 8 at LA-L	0 APR. 8 at LA-L	16C
JOSH GIDDEY	40C JAN. 28 vs. Ind.	11C FEB. 14 at N.Y.	4C(4) FEB. 11 at Phil.	6C NOV. 19 at Milw.	14C DEC. 18 vs LA-C	18C DEC. 18 vs LA-C	14C JAN. 2 vs Dall.	4C(2) JAN. 2 vs Dall.	7C FEB. 14 at N.Y.	2C(4) NOV. 29 at Hou.	28C FEB. 1 at N.\
SHAI GILGEOUS-ALEXANDE		14C(2) MAR. 16 at S.A.	14C(2) DEC. 28 at Sac.	2 (10) MAR, 14 vs Cha.	10 DEC. 22 vs Den.	11 DEC. 22 vs Den.	14C MAR. 8 vs Milw.	4 (2) MAR. 6 vs Utah	7 (2) MAR. 2 at Den.	3 (3) MAR. 13 vs Mem.	39 DEC. vs Ho
JAYLEN HOARD	47C APR. 8 at LA-L	13C APR. 8 at LA-L	2 (2) APR. 6 at Utah	7C APR. 5 vs Port.	14C(2) APR. 5 vs Port.	21C APR. 5 vs Port.	4T APR. 8 at LA-L	3C APR. 5 vs Port.	2 (3) APR. 8 at LA-L	2T APR. 1 vs Det.	27C APR. at LA
SCOTTY HOPSON	18C DEC. 29 at Phoe.	2C DEC. 29 at Phoe.	0 DEC. 29 at Phoe.	OT DEC. 29 at Phoe.	1C DEC. 29 at Phoe.	1C DEC. 29 at Phoe.	1T DEC. 29 at Phoe.	0	2C	OT OT	4C
TY JEROME	35C(2) DEC. 29 at Phoe.	9T DEC. 29 at Phoe.	5T(2) DEC. 29 at Phoe.	5C DEC. 29 at Phoe.	5T FEB. 12 at Chi.	8C DEC. 29 at Phoe.	8C FEB. 4 at Port.	3T(2) DEC. 29 at Phoe.	5T DEC. 2 at Mem.	1 (5) FEB. 2 at Dall.	240 DEC. at Pho
GEORGIOS KALAITZAKIS MilOKC.	48C APR. 10 at LA-C	10C APR. 8 at LA-L	3C(2) APR. 8 at LA-L	2C OCT. 19 vs Brk.	5C APR. 10 at LA-C	6C APR. 10 at LA-C	6C APR. 8 at LA-L	3C(2) APR. 8 at LA-L	7C APR. 5 vs Port.	1C(2) APR. 5 vs Port.	250 APR. at LA
GEORGIOS KALAITZAKIS OKC.	48C APR. 10 at LA-C	10C APR. 8 at LA-L	3C(2) APR. 8 at LA-L	1 (2) APR. 10 at LA-C	5C APR. 10 at LA-C	6C APR. 10 at LA-C	6C APR. 8 at LA-L	3C(2) APR. 8 at LA-L	7C APR. 5 vs Port.	1T APR. 5 vs Port.	25C APR. at LA
/IT_ KREJCI	43C APR. 8 at LA-L	7C APR. 10 at LA-C	6C MAR. 30 vs Atl.	3C(2) MAR. 30 vs Atl.	11C MAR. 23 vs Orl.	11C MAR. 23 vs Orl.	8C APR. 3 vs Phoe.	3C APR. 5 vs Port.	4C APR. 1 vs Det.	2C MAR. 21 vs Bos.	16C APR. at LA-
THEO MALEDON	40C MAR. 28 at Port.	10T APR. 1 vs Det.	8T FEB. 16 vs S.A.	2 (5) APR. 1 vs Det.	10C MAR. 28 at Port.	10C MAR. 28 at Port.	8 (2) MAR. 30 vs Atl.	3 (2) FEB. 28 vs Sac.	5 (2) MAR. 26 at Den.	2T(2) APR. 1 vs Det.	28 APR. vs De
FRE MANN	41C FEB. 2 at Dall.	13C MAR. 21 vs Bos.	8C FEB. 14 at N.Y.	2C(3) MAR. 16 at S.A.	7C(4) MAR. 18 at Miami	8C(2) MAR. 18 at Miami	6C(2) MAR. 14 vs Cha.	4C FEB. 24 vs Phoe.	8C MAR. 4 vs Minn.	1C(12) MAR. 26 at Den.	35C MAR. vs Bo
MIKE MUSCALA	25 NOV. 1 at LA-C	5 (4) JAN. 24 vs Chi.	7 NOV. 7 vs S.A.	2 (5) FEB. 4 at Port.	9T NOV. 19 at Milw.	9 NOV. 19 at Milw.	3 (2) NOV. 26 vs Wash.	2 (3) JAN. 7 vs Minn.	2 (3) JAN. 17 at Dall.	JAN. 5 at Minn.	20 NOV. vs S.
KZ OKPALA MiaOKC.	32 DEC. 8 vs Milw.	7C DEC. 21 vs Ind.	VS S.A. A DEC. 1 vs Clev.	3T NOV. 15 at OKC.	9C DEC. 8 vs Milw.	9C DEC. 8 vs Milw.	2T(4) DEC. 23 vs Det.	1 (4) DEC. 19 at Det.	DEC. 13 at Clev.	2T DEC. 8 vs Milw.	16 DEC. vs Inc
ALEKSEJ POKUSEVSKI OKC.	41T MAR. 28 at Port.	7 (4) APR. 3 vs Phoe.	5C(2) MAR. 26 at Den.	5C MAR. 13 vs Mem.	11C(2) MAR. 18 at Miami	15C MAR. 18 at Miami	12C APR. 3	4C FEB. 9 vs Tor.	6 (3) APR. 3 vs Phoe.	FEB. 12 at Chi.	19 MAR. vs Bo
JKC. JEREMIAH ROBINSON-EARL		6C(2) APR. 6 at Utah	4C(2) APR. 6 at Utah	5C DEC. 22 vs Den.	10C(2) JAN. 21 at Cha.	14C NOV. 12 vs Sac.	vs Phoe. 4C(2) DEC. 1 vs Hou.	3C(2) JAN. 9 vs Den.	3C OCT. 26 vs G.S.	2C(3) JAN. 13 at Brk.	180 APR. at Uta
SAIAH ROBY	43C APR. 5 vs Port.	11C MAR. 28 at Port.	8C MAR. 23 vs Orl.	7C FEB. 16 vs S.A.	9T DEC. 31 vs N.Y.	12C FEB. 16 vs S.A.	5 (2) APR. 6 at Utah	3 (5) MAR. 20 at Orl.	3 (2) APR. 5 vs Port.	6C APR. 5 vs Port.	30C MAR. at Po
OLIVIER SARR	39C APR. 5 vs Port.	9C APR. 3	4C(2) APR. 5 vs Port.	5C(2) APR. 5 vs Port.	7C(2) APR. 5 vs Port.	12C APR. 5 vs Port.	3C MAR. 14 vs Cha.	2C MAR. 28	3C MAR. 6	2C(6) APR. 5 vs Port.	24C APR
ZAVIER SIMPSON	vs Port. 47C APR. 8 at LA-L	vs Phoe. 7C APR. 10 at LA-C	vs Port. 3C APR. 8 at LA-L	vs Port. 1C(2) APR. 10 at LA-C	vs Port. 8C APR. 10 at LA-C	9C APR. 10 at LA-C	vs Cha. 11C APR. 6 at Utah	at Port. 3C APR. 6	vs Utah 4C APR. 6 at Utah	2C APR 5	vs Pho 17C APR. at LA-
INDY WATERS	at LA-L 33C MAR. 30 vs Atl.	at LA-C 9C MAR. 30 vs Atl.	at LA-L 2C APR. 5 vs Port.	3C APR. 3	6C MAR. 14	6C(2) MAR, 20	4C APR 1	at Utah 3C(2) APR. 3 vs Phoe.	at Utah 3C MAR. 28 at Port.	vs Port. 2C MAR. 6 vs Utah	25C MAR
PAUL WATSON	vs Atl. 37C DEC. 29 at Phoe.	vs Atl. 5 DEC. 29 at Phoe.	vs Port. 1 DEC. 2 at Mem.	vs Phoe. 1 (3) DEC. 31 vs N.Y.	vs Cha. 6T DEC. 29 at Phoe.	at Orl. 6T(2) DEC. 29 at Phoe.	vs Det. 2 (3) DEC. 29 at Phoe.	vs Phoe. 2T DEC. 28 at Sac.	at Port. 1 (4) DEC. 29 at Phoe.	vs Utah 2C NOV. 29 at Hou.	vs At 11 DEC. at Pho
AARON WIGGINS	40C MAR. 28 at Port.	at Phoe. 11C MAR. 28 at Port.	7C MAR. 18 at Miami	VS N.Y. 4C(2) MAR. 28 at Port.	6C(6) APR. 3 vs Phoe.	9C MAR. 9 at Minn.	6C MAR. 28 at Port.	at Sac. 2C(6) MAR. 6 vs Utah	4C(2) MAR. 28 at Port.	2C FEB. 16 vs S.A.	28C MAR. at Po
KENRICH WILLIAMS	31 (2) FEB. 9 vs Tor.	6 (3) FEB. 14 at N.Y.	4C FEB. 12 at Chi.	5 (3) JAN: 5 at Minn.	8 FEB. 9 vs Tor.	12 FEB. 9 vs Tor.	6 FEB. 9 vs Tor.	4 (3) JAN: 5 at Minn.	3 FEB. 5 at Sac.	2 DEC. 6 at Det.	17 DEC. vs N.0
THUNDER High Games	265 (5) MAR. 28 at Port.	at N.Y. 50 FEB. 25 at Ind.	at Chi. 30 DEC. 28 at Sac.	at Minn. 19 DEC. 10 vs LA-L	vs Tor. 47 NOV. 17 vs Hou.	vs Tor. 60 DEC. 22 vs Den.	vs Tor. 33 APR. 3 vs Phoe.	at Minn. 14 JAN. 22 at Clev.	at Sac. 23 MAR. 4 vs Minn.	at Det. 12 APR. 5 vs Port.	vs N.0 134 MAR. at Po
THUNDER Low Games	240 (77) APR. 10 at LA-C	at Ind. 25 DEC. 2 at Mem.	5 (2) APR. 10 at LA-C	3 (2) DEC. 12 vs Dall.	18 DEC. 2 at Mem.	vs Den. 26 DEC. 2 at Mem.			vs Minn. 5 JAN. 11 at Wash.	0 (2) MAR. 9 at Minn.	at Po 79 DEC. at Me
OPPONENTS High Games							NOV. 12 vs Sac.	APR. 1 vs Det.			
OPPONENTS Low Games	265 (5) MAR. 28 at Port. 240 (77)	DEC. 2 at Mem.	29 (2) APR. 8 at LA-L	21 JAN. 13 at Brk.	51 NOV. 29 at Hou. 26 (2)	JAN. 21 at Cha.	DEC. 2 at Mem.	17 (2) MAR. 28 at Port.	23 JAN, 22 at Clev. 6 (2)	13 JAN. 19 at S.A.	152 DEC. at Mer
ow Games	240 (77) APR. 10 at LA-C	DEC. 31 vs N.Y.	OCT. 30 at G.S.	FEB. 24 vs Phoe.	26 (2) FEB. 2 at Dall.	APR. 3 vs Phoe.	DEC. 31 vs N.Y.	NOV. 26 vs Wash.	6 (2) MAR. 18 at Miami	0 MAR. 18 at Miami	DEC. vs N.

C indicates a new career-high, *T* a tied career-high.

Numbers in parentheses indicate the number of games in which a player or team has reached a given total (if more than one).



2021-22 THUNDER GAME LEADERS/INJURY OR ILLNESS

2021-22 THUNDER	GAME L	EADERS	/INJURY	OR ILLN	ESS						
		Do	uble Figu	res		Double-l	Doubles	Gar	ne Lea	ders	
	10+ Pts	20+ Pts	30+ Pts	10+ Reb	10+ Ast	Pt/Reb	Pt/Ast	Pts	Reb	Ast	
Bazley	30	7			10		7		1	12	1
Dort	29	13	3						18	2	2
Favors	6				1		1		1	2	
Frazier*	1										
Giddey	34	3			16	9	16	4	3	21	36
Gilgeous-Alexander	16	18	20		2	5	6	1	41	8	29
Hoard [^]	2	3			4		4		3	4	
Jerome	18	1							2	1	6
Kalaitzakis [^]	3	1							1		
Krej⊍í	7				1		1			2	2
Maledon	6	5			1		1		4	2	5
Mann	20	5	2						4	1	3
Muscala	10	1							2	2	
Pokuševski	22				5	2	6	1	1	9	4
Robinson-Earl	18				5		3			12	2
Roby	19	3	1		4		4		1	7	1
Simpson [^]	3					1			1		4
Waters III*	8	1							1		
Wiggins	12	4							2	2	1
Williams	14				2					2	2

Player	Date(s)	Games	Injury or Illness	Player	Date(s)	Games	Injury or Illness
Derrick Favors	10/26; 11/15; 11/19; 12/23	4	Rest	Jeremiah Robinson-Earl	12/28-1/2	4	Health and Safety Protocols
Mike Muscala	10/27; 11/14; 11/20	3	Rest	Luguentz Dort	1/2-1/5	2	Left Knee Soreness
Vit Krejci	10/30-11/4; 11/18-22; 11/29	26	G League	Shai Gilgeous-Alexander	1/2	1	Health and Safety Protocols
	12/19-1/15;2/4-2/7			Isaiah Roby	1/5-1/13	5	Health and Safety Protocol
Tre Mann	10/30-11/4; 11/19-1/22	7	G League	Derrick Favors	1/5-1/7; 1/28;3/2	5	Lower Back Soreness
Isaiah Roby	11/7; 11/12; 12/15; 1/17-1/22;1/28	8	G League	Vit Krejci	1/17-2/6	10	Right Ankle Sprain
Luguentz Dort	11/1	1	Right Shoulder Contusion	Aleksej Pokuševski	1/11-1/28	9	G League Assignment
Theo Maledon	11/18-11/22; 12/2; 1/17-1/24	9	G League	Kenrich Williams	1/11-1/19	5	Health and Safety Protocol
Shai Gilgeous-Alexander	11/22-11/24; 3/20; 3/24	4	Right Ankle Soreness	Shai Gilgeous-Alexander	1/31-2/16	10	Right Ankle Sprain
Derrick Favors	11/29-12-2	3	Illness	Isaiah Roby	1/31-2/9	5	Right Ankle Sprain
Kenrich Williams	11/29-12/1	2	Right Ankle Sprain	Aaron Wiggins	2/4-2/11	5	Right Ankle Spain
Derrick Favors	12/1	1	Illness	Jeremiah Robinson-Earl	2/4-2/7-3/26	24	Third Metatarsal Fracture
Josh Giddey	21/1-12/2	2	Illness	Luguentz Dort	2/6	1	Facial Contusion
Mike Muscala	12/1; 2/7-4/10	31	Right Ankle Soreness/Surgery	Luguentz Dort	2/14-4/10	26	Left Shoulder Strain/Surger
Shai Gilgeous-Alexander	12/2	1	Concussion Protocol	Kenrich Williams	2/16-4/10	25	Right Knee Sprain
Luguentz Dort	12/15	1	Left Ankle Sprain	Ty Jerome	2/24-4/10	24	Left Hip Soreness
Tre Mann	12/26-1/2	5	Health and Safety Protocols	Josh Giddey	2/25-4/10	23	Right Hip Soreness
Darius Bazley	12/26-1/2	5	Health and Safety Protocols	Derrick Favors	3/2-4/10	21	Low Back Soreness
Derrick Favors	12/28	1	Health and Safety Protocols	Tre Mann	3/28-4/10	8	Right Hamstring Strain
Josh Giddey Aleksei Pokuševski	12/28-31 12/28-29	3	Health and Safety Protocols Health and Safety Protocols	Darius Bazley	3-28-4/10	8	Right Knee Non-Displaced Tibial Plateau Fracture

2021-22 THUNDER STARTING LINEUPS



THUNDER STA	ARTING LINEUPS	S					
FORWARD	FORWARD	CENTER	GUARD	GUARD	GS	W	L
Dort	Bazley	Favors	Giddey	Gilgeous-Alexander	6	3	3
Dort	Bazley	Roby	Giddey	Gilgeous-Alexander	1		1
Dort	Bazley	Robinson-Earl	Giddey	Gilgeous-Alexander	16	5	11
Robinson-Earl	Bazley	Favors	Giddey	Gilgeous-Alexander	1		1
Robinson-Earl	Bazley	Favors	Giddey	Dort	1		1
Wiggins	Bazley	Robinson-Earl	Giddey	Dort	1		1
Dort	Bazley	Robinson-Earl	Mann	Gilgeous-Alexander	1		1
Dort	Bazley	Robinson-Earl	Mann	Jerome	1		1
Wiggins	Bazley	Favors	Giddey	Gilgeous-Alexander	2		2
Wiggins	Dort	Robinson-Earl	Giddey	Gilgeous-Alexander	9	3	6
Robinson-Earl	Dort	Favors	Giddey	Gilgeous-Alexander	4	2	2
Wiggins	Watson	Roby	Dort	Gilgeous-Alexander	2	1	1
Wiggins	Watson	Roby	Dort	Jerome	1		1
Wiggins	Pokuševski	Roby	Giddey	Jerome	1		1
Wiggins	Pokuševski	Robinson-Earl	Giddey	Gilgeous-Alexander	1		1
Mann	Dort	Robinson-Earl	Giddey	Gilgeous-Alexander	1		1
Dort	Wiggins	Favors	Mann	Giddey	1	1	
Dort	Wiggins	Diakite	Mann	Giddey	1	1	
Bazley	Dort	Diakite	Mann	Giddey	1	1	
Bazley	Jerome	Diakite	Mann	Giddey	1		1
Dort	Bazley	Favors	Mann	Giddey	3		3
Dort	Bazley	Roby	Mann	Giddey	1		1
Wiggins	Bazley	Roby	Mann	Giddey	2	1	1
Wiggins	Bazley	Roby	Mann	Gilgeous-Alexander	5	1	4
Pokuševski	Bazley	Roby	Mann	Gilgeous-Alexander	2	1	1
Wiggins	Pokuševski	Bazley	Mann	Gilgeous-Alexander	1		1
Wiggins	Bazley	Roby	Waters III	Gilgeous-Alexander	1		1
Mann	Bazley	Roby	Maledon	Gilgeous-Alexander	1		1
Mann	Bazley	Sarr	Maledon	Gilgeous-Alexander	1		1
Pokuševski	Bazley	Sarr	Wiggins	Gilgeous-Alexander	1		1
Bazley	Pokuševski	Roby	Wiggins	Mann	2	1	1
Pokuševski	Bazley	Roby	Maledon	Mann	1		1
Wiggins	Pokuševski	Roby	Maledon	Krej'í	3	2	1
Wiggins	Hoard	Roby	Maledon	Krej'í	1		1
Krej'í	Hoard	Roby	Kalaitzakis	Simpson	4	1	3

Total: 20 Different	Starting Li	neups	
STARTER	GS	W	L
Bazley	53	13	40
Dort	51	17	34
Favors	19	7	12
Frazier Jr.			
Giddey	54	17	37
Gilgeous-Alexander	56	16	40
Hoard	5	1	4
Jerome	4		4
Kalaitzakis	4	1	3
Krej⊍í	8	3	5
Maledon	7	2	5
Mann	26	7	19
Muscala			
Pokuševski	11	4	7
Robinson-Earl	36	10	26
Roby	28	8	20
Simpson	4	1	3
Waters III	1		1
Wiggins	35	11	24
Williams			



2021-22 TRANSACTIONS

Jul. 29	Selected guards Josh Giddy, Tre Mann and forward Aaron Wiggins in the 2021 NBA Draft.
Jul. 30	Acquired the draft rights to power-forward Jeremiah
	Robinson-Earl (originally selected 32nd overall by New York) for point guard Rokas Jokubaitis and guard Miles
	McBride.
Jul. 30	Acquired forward-center and a 2024 1st round draft pick
	from Utah in exchange for a 2027 2nd round draft pick, cash
A C	considerations and a trade exception
Aug. 6	Signed point guard Shai Gilgeous-Alexander to a rookie extension.
Aug. 6	Waived guard Kemba Walker
Aug. 7	Signed point guard Tre Mann and guard Josh Giddey to multi-year contracts
Aug. 10	Signed power-forward Jeremiah Robinson-Earl to a multi- year contract
Aug. 11	Signed forward-center Mike Muscala to a multi-year contract
Aug. 14	Signed a two-way contract with forward Aaron Wiggins
Aug. 17	Signed a two-way contract with forward Josh Hall
Sept. 2	Signed guard Vit Krejci to a multi-year contract
Sept. 15	Signed a two-way contract with guard/forward Paul Watson
Sept. 26	Signed forward D.J. Wilson and shooting-guard Rob Edwards.
Sept. 26	Waived shooting guard Charlie Brown and forward Mamad Diakite
Oct. 11	Waived shooting-guard Rob Edwards
Oct. 11	Signed forward Jaylen Hoard.
Oct. 12	Waived power-forward Jaylen Hoard
Oct. 12	Signed forward Melvin Frazier, Jr
Oct. 13	Waived shooting forward Melvin Frazier, Jr.
Oct. 13	Signed guard-forward Scotty Hopson.
Oct. 14	Waived guard-forward Scotty Hopson
Oct. 14	Signed point guard Zavier Simpson.
Oct. 15	Waived point guard Zavier Simpson and forward D.J Wilson
Oct. 15	Signed forward center Olivier Sarr and guard Justin Jaworski.
Oct. 16	Waived forward Olivier Sarr, guard Justin Jaworski and forward Mamadi Diakite
Oct. 25	Vit Krejci assigned to the Oklahoma City Blue.
Oct. 25	Exercised team options with forward Aleksej Pokusevski guard Ty Jerome, and forward Darius Bazley
Oct. 26	Vit Krejci recalled from the Oklahoma City Blue
Oct. 27	Vit Krejci assigned to the Oklahoma City Blue.
Oct. 27	Vit Krejci recalled from the Oklahoma City Blue
Oct. 28	Vit Krejci assigned to the Oklahoma City Blue
Oct. 29	Tre Mann assigned to the Oklahoma City Blue
Nov. 6	Isaiah Roby assigned to the Oklahoma City Blue
Nov. 7	Vit Krejci, Tre Mann and Isaiah Roby recalled from the Oklahoma City Blue
Nov. 11	Vit Krejci, Theo Maledon, and Isaiah Roby assigned to the Oklahoma City Blue
Nov. 12	Vit Krejci, Theo Maledon, and Isaiah Roby recalled from the Oklahoma City Blue
Nov. 14	Vit Krejci, Theo Maledon, and Tre Mann assigned to the Oklahoma City Blue.
Nov. 14	Vit Krejci, Theo Maledon, and Tre Mann recalled from the
Nov. 16	Oklahoma City Blue Vit Krejci and Theo Maledon assigned to the Oklahoma City
Nov. 19	Blue Tre Mann assigned to the Oklahoma City Blue
Nov. 23	Theo Maledon recalled from the Oklahoma City Blue
Nov. 24	Vit Krejci and Tre Mann recalled from the Oklahoma City

Nov. 29	Vit Krejci assigned to the Oklahoma City Blue
Nov. 30	Gabriel Deck assigned to the Oklahoma City Blue
Dec. 1	Gabriel Deck and Vit Krejci recalled from the Oklahoma City Blue
Dec. 2	Vit Krejci and Theo Maledon assigned to the Oklahoma City Blue
Dec. 6	Theo Maledon recalled from the Oklahoma City Blue
Dec. 10	Vit Krejci recalled from the Oklahoma City Blue
Dec. 11	Gabriel Deck, Theo Maledon, and Isaiah Roby assigned to the Oklahoma City Blue.
Dec. 11	Gabriel Deck, Theo Maledon, and Isaiah Roby recalled from the Oklahoma City Blue
Dec. 13	Gabriel Deck assigned to the Oklahoma City Blue.
Dec. 13	Gabriel Deck recalled from the Oklahoma City Blue
Dec. 14	Theo Maledon, Aleksej Pokusevski, and Isaiah Roby assigned to the Oklahoma City Blue
Dec. 15	Theo Maledon, Aleksej Pokusevski, and Isaiah Roby recalled from the Oklahoma City Blue
Dec. 16	Ty Jerome, Tre Mann, and Aleksej Pokusevski assigned to the Oklahoma City Blue
Dec. 18	Vit Krejci assigned to the Oklahoma City Blue.
Dec. 18	Ty Jerome, Tre Mann, and Alejsej Pokusevski recalled from the Oklahoma City Blue
Dec. 27	Signed forward Olivier Sarr, guards Scotty Hopson and guard Rob Edwards
Dec. 29	Signed forward Jaylen Hoard
Jan. 4	Waived forward Gabriel Deck.
Jan. 4	Acquired the rights to forward Miye Oni and a 2028 2nd round pick in exchange for cash considerations from Utah
Jan. 6	Assigned Jaylen Hoard to the Oklahoma City Blue
Jan. 7	Waived forward Miye Oni
Jan. 8	Jalen Hoard recalled from the Oklahoma City Blue
Jan. 9	Signedcenter Olivier Sarr
Jan. 11	Aleksej Pokusevski assigned to the Oklahoma City Blue.
Jan. 11 Jan. 14	Signed forward Mamadi Diakite
Jan. 15	Olivier Sarr assigned to the Oklahoma City Blue Aleksej Pokusevski and Olivier Sarr recalled from the Oklahoma City Blue
Jan. 16	Theo Maledon, Aleksej Pokusevski, and Isaiah Roby assigned to the Oklahoma City Blue.
Jan. 16	Vit Krejci recalled from the Oklahoma City Blue
Jan. 21	Signed forward Mamadi Diakite
Jan. 23	Isaiah Roby recalled from the Oklahoma City Blue
Jan. 27	Isaiah Roby assigned to the Oklahoma City Blue.
Jan. 27	Theo Maledon recalled from the Oklahoma City Blue
Jan. 31	Jeremiah Robinson-Earl assigned to the Oklahoma City Blue.
Jan. 31	Aleksej Pokusevski, Jeremiah Robinson-Earl, and Isaiah Roby recalled from the Oklahoma City Blue.
Jan. 31	Signed power forward Mamadi Diakite
Feb. 6	Vit Krejci assigned to the Oklahoma City Blue
Feb. 7	Aleksej Pokusevski assigned to the Oklahoma City Blue
Feb. 8	Aleksej Pokusevski recalled from the Oklahoma City Blue
Feb. 9	Vit Krejci recalled from the Oklahoma City Blue.
Feb. 9	Acquired shooting guard KZ Okpala from Miami in exchange for a 2026 2nd round draft pick and a trade exception
Feb. 10	Signed guard Lindy Waters III
Feb. 11	Waived guard KZ Okpala
Feb. 12	Signed forward Aaron Wiggins
Feb. 21	Signed center Olivier Sarr
Apr. 1	Signed forward Jaylen Hoard
Apr. 4	Signed guard Zavier Simpson and forward Georgios
	Kalaitakis

2021-22 NBA REVIEW



NBA EASTERN CONFERENCE

2021-22 STANDINGS/HEAD-TO-HEAD



ATLANTIC DIVISION Boston		NCE																				
Philadelphia Toronto Brooklyn New York	W 51 51 48 44 37		L 31 31 34 38 45		.62 .62 .58 .53	22 22 35 37		GB - 3 7 14			HOM 28-1 24-1 24-1 20-2 17-2	3 7 7 1		2: 2: 2: 2:	DAD 3-18 7-14 4-17 4-17 0-21			2- 7- 6- 8- 6- 7-	.3 .4 .2 .4		Wo Wo Los Wo Wo	n 1 n 2 st 1 n 4
CENTRAL DIVISION Milwaukee Chicago Cleveland Indiana Detroit	W 51 46 44 25 23		31 36 38 57 59		.62 .56 .53 .30	22 31 37 35		5 7 26 28			27-1- 27-1- 25-1 16-2 13-2	4 4 6 5		2: 1: 1: 0:	OAD 4-17 9-22 9-22 1-32 0-31			6- 4- 3- 0- 4-	4 6 7 10		STRE Los Wo Wo Lost Los	st 1 n 1 n 1 10
SOUTHEAST DIVISION Miami Atlanta Charlotte Washington Orlando	W 53 43 43 35 22		L 29 39 39 47 60		.64 .52 .52 .42	16 24 24 27		GB 10 10 18 31			10M 29-1 27-1 22-1 21-2 12-2	2 4 9 0		24 11 21 14	DAD 4-17 6-25 1-20 4-27 0-31			6- 7- 6- 5- 3-	4 3 4 5		STRE. Los Wo Wo Los Wo	st 1 n 1 n 3 st 3
NBA WESTERN CON	IFERE	NCE																				
SOUTHWEST DIVISION Memphis Dallas New Orleans San Antonio Houston	W 56 52 36 34 20		26 30 46 48 62		PC .68 .63 .43 .42	33 34 39 15		GB -4 20 22 36			HOM 30-1 29-1 19-2 16-2 11-3	1 2 2 5		2 2 1 1	DAD 6-15 3-18 7-24 3-23 -32			LAS 7- 8- 6- 6- 2-	.3 .2 .4 .4		STRE. Los Wo Los Los	st 1 n 4 st 2 st 3
NORTHWEST DIVISION Utah Denver Minnesota Portland Oklahoma City	W 49 48 46 27 24		233 34 36 55 58		.59 .58 .56 .32	98 85 81 29		1 3 22 25			10M 29-1 23-1 26-1 17-2 12-2	2 8 5 4		21 21 21	DAD 0-21 5-16 0-21 0-31 2-29			4- 6- 4- 0- 4-	6 4 6 10		Wo Los Lost Lost	n 1 st 1 st 1 11
PACIFIC DIVISION Phoenix Golden State L.A. Clippers L.A. Lakers Sacramento	W 64 53 42 33 30		L 18 29 40 49 52		.78 .64 .57 .40	30 16 12 12		11 22 31 34			32-9 31-1 25-1 21-2 16-2	0 6 0		3 2: 1:	2- 9 2-19 7-24 2-29 4-27			6- 6- 6- 2- 5-	4 4 4 8		STRE. Los Wo Wo Wo	st 1 n 5 n 5 n 2
HEAD TO HEAD WIN																						
HEAD-TO-HEAD WIN	GRID	1																				
ATLANTIC DIVISION ANTL BOS BIN OHA CH CLE DA BOS 2 3 3 2 2 0 PHI 2 2 1 3 4 4 1 TOR 3 2 2 2 1 1 1 0 BRK 2 1 1 1 3 1 NY 3 2 0 1 2 0 2	L DEN DET 2 3 1 3 1 0 0 4	GS HOU 1 2 1 2 1 2 0 1 1 2	IND LAC 3 0 2 1 3 2 3 1 2 2	1 2 1	IEM MIA 2 2 1 2 1 2 0 1 0 1	2	MIN NO 1 2 1 2 2 1 1 2 1 1	2 2 3 4	OKC 2 2 1 1 0	4 -	HI PHO 2 1 - 0 3 1 3 0 2 0	POR 1 1 0 1		SA TO 0 2 2 2 2 2 2 2	1 0	WAS 2 1 3 2 2	W 1 51 48 44 37	L 51 31 34 38 45	PCT 31 .622 .585 .537 .451	GB .622 - 3 7 14	LAST-10 7-3 6-4 8-2 6-4 7-3	STREAK Won 1 Won 2 Lost 1 Won 4 Won 2
ATLANTIC DIVISION AII 805 801 804 c01 C02 PHI 2 2 1 3 3 4 4 1 TOR 3 2 2 2 0 1 BRK 2 1 - 1 1 3 3 1 BRY 3 2 0 1 2 0 2 CENTRAL DIVISION MIL 1 2 3 2 4 1 1 CHI 3 1 2 2 - 3 3 CLE 1 1 2 2 - 3 1 CLE 1 1 2 2 - 3 1 CLE 1 1 0 0 1 0 2 0 DET 2 1 0 1 0 2 0	L DEN DET 2 3 1 3 0 1 0 0 4 0 3 3 1 3 4 2 2 2 0 1 1	GS HOU 1 2 1 2 1 2 0 1		1 2 1 1 1 1 2 2 0	2 2 1 2 1 2 0 1	2 1 3 1 1 1 - 0 3 0	1 2 1 2 2 1 1 2	2 2 3 4 	2 2 1 1	3 4 2 3 2	2 1	1	2 2 1 2 1 2 1 2 1		2 1 0 - 1 1 0 1 0 1 1 1 1 1 1 1 1 1 1 1 1	1 3 2	1 51 48 44	L 51 31 34 38 45 31 36 38 57 59	.585 .537	.622 3 7	7-3 6-4 8-2 6-4	Won 1 Won 2 Lost 1 Won 4
ATLANTIC DIVISION AII 805 801 CBA CH CB BOS 2 - 3 3 2 2 0 PHI 2 2 1 3 4 4 1 TOR 3 2 2 2 1 1 0 BRK 2 1 - 1 1 3 1 BRK 2 1 - 1 1 3 1 BRK 2 1 - 1 1 3 1 CENTRAL DIVISION MIL 1 2 3 2 4 1 1 DH 3 1 4 2 1 3 1 DH 5 1 4 2 3 3 1	LL DEN DET 2 3 1 3 1 3 1 1 0 0 0 0 4 1 1 3 2 2 4 2 2 2 0 1 1 0 0	GS HOU 1 2 1 2 1 2 0 1 1 2 0 1 0 1 1 2	3 0 2 1 3 2 3 1 2 2 4 1 3 2 4 2 - 1	1 2 1 1 1 1 2 2 0 1 0	2 2 1 2 1 2 0 1 0 1 0 1 1 2 0 0 0 0 0 2	2 1 3 1 1 - 0 3 0 1	1 2 1 2 2 1 1 2 1 1 2 1 1 1 0 1	2 2 3 4 - 3 2 3 2 0	2 2 1 1 0	3 4 2 3 2 1 3 3 3	2 1 - 0 3 1 3 0 2 0	1 1 0 1 1 1 2 1	2 2 1 2 1 1 1 1 2	1 1 1 1 1 2 2 2	2 1 0 1 2 1 0 1 1 1 1 1 1 1 1 1 1 1 1 1	2 1 3 2 2 2 3 2 2	1 51 48 44 37 51 46 44 25	45	.585 .537 .451 .622 .561 .537 .305	.622 - 3 7 14	7-3 6-4 8-2 6-4 7-3 6-4 4-6 3-7 0-10	Won 1 Won 2 Lost 1 Won 4 Won 2 Lost 1 Won 1 Won 1 Lost 10
ATLANTIC DIVISION AII 805 801 C9A C91 C0 C9 BOS 2 - 3 3 2 2 0 PHI 2 2 1 3 3 4 4 1 BRK 2 1 - 1 1 3 3 1 NY 3 2 0 1 2 0 CENTRAL DIVISION MIA 1 2 3 2 4 1 CLE 3 1 2 2 - 3 1 CLE 3 1 2 2 3 1 CLE 3 1 2 2 3 1 CLE 3 1 2 2 3 2 CLE 3 1 3 1 3 4 4 1 1 SOUTHEAST DIVISION MIA 3 3 4 4 1 1 ATL - 2 1 2 1 3 1	L DEN DET 2 2 3 3 1 1 0 0 4 4 1 0 3 3 2 2 4 2 2 1 1 1 1 1 1 1 1 1 1 1 1 1 1 1	GS HOU 1 2 1 2 1 2 0 1 1 2 0 1 1 2 0 1 0 1 1 2 0 1 0 1 1 2 1 2 1 1 2 1 2 1 1 1 1	3 0 2 1 3 2 3 1 2 2 4 1 3 2 4 2 1 3 0	2 1 1 1 1 1 1 1 1 1 1 1 0	2 2 1 2 1 1 2 1 1 2 1 1 2 1 1 1 1 1 1 1	-0 3 0 1 2 2 2 1 1 1	1 2 1 2 2 1 1 2 1 1 1 0 1 0 0 0 0	3 2 3 3 2 0 0 2 2 1 3 3 1 2	2 1 1 0 2 2 2 1 1	3 4 2 3 2 1 3 3 3 3 3 4 -	2 1 - 0 3 1 3 0 2 0 2 1 0 0 1 0 1 0	1 1 0 1 1 1 1 2 1 0	2 2 1 2 1 2 1 1 1 1 1 1 2 1 1 1 1 3 3 4 4 4 4 4 4 4 4 4 4 4 4 4 4	1 1 1 1 1 1 1 1 1 1 1 1 1 1 1 1 1 1 1 1	2 1 0 0 1 1 1 0 1 1 1 1 1 1 1 1 1 1 1 1	2 1 3 2 2 2 2 3 2 2 0	1 51 48 44 37 51 46 44 25 23 53 43 43	31 36 38 57 59 29 39 39	.585 .537 .451 .622 .561 .537 .305 .280 .646 .524 .524 .524	.622 .3 .7 .14 .5 .7 .26 .28	7-3 6-4 8-2 6-4 7-3 6-4 4-6 3-7 0-10 4-6	Won 1 Won 2 Lost 1 Won 4 Won 2 Lost 1 Won 1 Lost 10 Lost 3 Lost 1 Won 3 Lost 3
ATLANTIC DIVISION AII 505 500 C34 C91 C0 C0 PHI 2 2 1 3 3 4 4 1 1 TOR 3 2 0 1 2 0 1 3 0 0 BRK 2 1 - 1 1 3 3 1 BRK 2 1 - 1 1 3 3 1 CENTRAL DIVISION MIL 3 2 3 2 2 4 1 1 NO 0 1 0 0 1 0 0 0 SOUTHEAST DIVISION MIA 3 1 3 4 4 1 ATL - 2 1 2 1 3 1 CHA 2 1 2 1 0 1 0 0 SOUTHEAST DIVISION MIA 3 1 3 4 4 1 ATL - 2 1 2 1 3 1 CHA 2 1 2 1 0 1 0 SOUTHEAST DIVISION MEM 2 1 2 1 0 1 0 SOUTHEAST DIVISION MEM 3 1 3 4 4 1 CHA 2 1 2 1 0 1 0 SOUTHEAST DIVISION MEM 2 1 2 1 0 1 0 SOUTHEAST DIVISION MEM 2 1 2 1 0 1 0 CHA 2 1 2 1 1 1 1 NO 0 0 0 1 1 1 1 1 NO 0 0 0 0 0 0 1 0 1 NO 0 0 0 0 0 1 1 1 1 NO 0 1 0 0 0 0 1 1 0 1 NO 0 1 0 0 0 0 1 1 0 1 NO 0 1 0 0 0 0 1 1 0 1 NO 1 0 0 0 0 1 1 0 1 NO 1 0 0 0 0 1 1 0 1 NO 1 0 0 0 0 0 1 1 0 1 NO 1 0 0 0 0 0 1 1 0 0	LL DEV DET	6S HOU 2 1 1 2 2 1 1 2 2 1 1 2 2 1 1 1 1 1 1	3 0 1 2 3 2 1 2 2 4 1 3 2 2 4 1 1 3 2 2 0 2 1 1 3 2 2 0 2 1 1 3 2 2 0 2 4 1 2 3 2 0 2 2 4 1 3 2 2 0 2 2 4 1 3 2 2 0 2 2 4 1 3 2 2 0 2 2 4 1 3 2 2 0 2 2 4 1 3 2 2 0 2 2 4 1 3 2 2 0 2 2 4 1 3 2 2 2 0 2 2 4 1 3 2 2 2 0 2 2 4 1 3 2 2 2 0 2 2 4 1 3 2 2 2 0 2 2 4 1 3 2 2 2 0 2 2 2 4 1 3 2 2 2 0 2 2 2 2 2 3 2 2 2 2 2 3 2 2 2 2	1 1 1 2 2 2 0 1 0 1 1 1 1 1 0 3 2 2 3 2 1 1 2 3	2 2 1 2 2 1 1 2 2 1 1 2 2 1 0 0 0 1 1 1 2 2 1 1 0 0 1 1 1 1	2 1 3 1 1 1 2 2 2 2 1 0 1 1 1 1 1 0 1 1 1 2 1	1 2 2 1 1 2 2 1 1 1 1 1 1 1 1 1 1 1 1 1	322320 213312 201000	2 2 1 1 0 2 2 2 2 1 1 1 2 3 1 3	3 4 2 3 2 4 3 2 1 3 3 3 3 4 - 2 1 1 1 1 0 1	2 1 - 0 3 3 1 3 0 0 0 0 0 0 0 0 0 0 0 0 0 0 0	1 1 0 1 1 1 1 1 2 1 0 1 1 1 1 1 1 1 1 1	2 2 2 2 1 2 2 1 1 1 1 1 2 1 1 1 1 1 1 1	0 2 2 2 2 2 2 2 2 2 2 2 2 2 2 2 2 2 2 2	2 1 0 0 1 1 1 1 1 1 2 2 2 2 2 2 2 2 2 2	2 1 3 2 2 2 2 3 2 2 2 0 0 1 5 6 0 1 0 0 1 0 0 1	1 51 484 437 51 464 425 23 53 43 35 22 26 52 36 34	31 36 38 57 59 29 39 39 47 60 .683 30 46 48	.585 .537 .451 .622 .561 .537 .305 .280 .646 .524 .524 .427 .268		7-3 6-4 7-3 6-4 4-6 3-7 0-10 4-6 6-4 7-3 6-4 5-5 3-7 Lost 1 8-2 6-4	Won 1 Won 2 Lost 1 Won 4 Won 2 Lost 1 Won 1 Lost 1 Won 1 Lost 3 Lost 1 Won 3 Lost 3 Won 1

SCORING AVERAGE Embiid, Phi. G. Antetokounmpo, Mil. Doncic, Dal. Young, Atl. DeRozan, Chi. Jokic, Den. Tatum, Bos. Booker, Pho. Mitchell, Utah Curry, G.S. Towns, Min. LaVine, Chi. Brown, Bos. Fox, Sac. Siakam, Tor. McCollum, PorN.O. Harden, BrkPhi. Garland, Cle. Edwards, Min. Murray, S.A.	G 68 67 65 76 76 74 76 68 67 64 74 66 59 68 62 65 68 72 68	FG 666 689 6411 7714 764 708 662 617 535 642 565 576 516 596 536 407 542 549 573	FT 654 553 364 500 379 400 315 267 275 384 320 241 261 470 215 220 196	2079 2002 1847 2155 2118 2004 2046 2046 2046 1822 1733 1635 1559 1367 1551 1370 1432 1473 1533 1438	AVG 30.6 29.9 28.4 27.9 27.1 26.8 25.9 25.5 24.6 23.6 23.2 22.8 22.1 22.0 21.7 21.3 21.1
REBOUNDS PER GAME Gobert, Utah Jokic, Den. Sabonis, IndSac. Capela, Atl. Embiid, Phi. G. Antetokounmpo, Mil Valanciunas, N.O. Vucevic, Chi. Carter, Orl. Ayton, Pho. Wood, Hou. Adams, Mem. Randle, N.Y. Towns, Min. R. Williams, Bos. Poeltl, S.A. Drummond, PhiBrk. Portis, Mil. Doncic, Dal. Stewart, Det.	G 666 74 62 74 68 67 74 73 62 58 68 76 72 74 61 68 73 72 65 71	OFF 241 206 201 279 146 134 226 142 139 149 110 349 125 194 238 262 229 180 56 226	DEF 727 813 551 598 650 644 617 662 509 444 576 411 591 533 350 372 451 477 537 391	70T 968 1019 752 877 796 778 843 804 648 593 686 760 716 727 588 634 680 657 593 617	AVG 14.7 13.8 12.1 11.9 11.7 11.6 11.4 11.0 10.5 10.1 10.0 9.9 9.8 9.6 9.3 9.3 9.3 9.1 8.7
ASSISTS PER GAME Paul, Pho. Harden, BrkPhi. Young, Atl. Murray, S.A. Doncic, Dal. Garland, Cle. Haliburton, SacInd. Jokic, Den. Ball, Cha. Lowry, Mia. Russell, Min. Westbrook, LA-L Holiday, Mil. VanVleet, Tor. Curry, G.S. Porter, Hou. Smart, Bos. G. Antetokounmpo, Mil. Anthony, Orl. Fox, Sac.	G 65 65 76 68 65 68 77 74 75 63 65 67 65 64 67 65 65 64 67	AST 702 667 737 568 583 628 584 571 474 460 457 437 404 376 417 388 369 330	AVG 10.8 10.3 9.2 8.7 8.6 8.2 7.9 7.6 7.5 7.1 6.8 6.2 5.9 5.8 5.7 5.6		

FIELD GOAL PCT. Gobert, Utah Allen, Cle. Harrell, WasCha. Ayton, Pho. Zubac, LA-C Poeltl, S.A. Capela, Atl. Jokic, Den. Sabonis, IndSac. Adebayo, Mia.	FG 362 369 358 442 310 410 370 764 443 406	FGA 508 545 555 697 495 663 604 1311 773 729	PCT .713 .677 .645 .634 .626 .618 .613 .583 .573	
3-PT FIELD GOAL PCT. Kennard, LA-C Bane, Mem. Maxey, Phi. Johnson, Pho. Ball, Chi. Curry, PhiBrk. McDermott, S.A. Powell, PorLA-C Irving, Brk. Richardson, BosS.A	3FG 190 228 132 166 110 158 108 106 100	3GA 423 523 309 391 260 374 256 253 239 246	PCT .449 .436 .427 .425 .423 .422 .422 .419 .418 .415	
FREE THROW PCT. Poole, G.S. Curry, G.S. Durant, Brk. Young, Atl. Gallinari, Atl. Bane, Mem. Garland, Cle. Middleton, Mil. Caldwell-Pope, Was. Quickley, N.Y.	FT 246 275 372 500 141 140 215 259 137	FTA 266 298 409 553 156 155 241 291 154 201	PCT .925 .923 .910 .904 .904 .903 .892 .890 .881	
STEALS PER GAME Murray, S.A. Paul, Pho. Trent, Tor. Trhybulle, Phi. Haliburton, SacInd VanVleet, Tor. Smart, Bos. Jones, N.O. Holiday, Mil. Ball, Cha.	68 65 70 66 77 65 71 78 67	STL 138 121 122 115 134 111 119 130 108 119	AVG 2.03 1.86 1.74 1.74 1.74 1.71 1.68 1.67 1.61 1.59	
BLOCKS PER GAME Jackson, Mem. R. Williams, Bos. Gobert, Utah Robinson, N.Y. Poeltl, S.A. Mobley, Cle. Bamba, Orl. Whiteside, Utah Embiid, Phi. Gafford, Was.	78 61 66 72 68 69 71 65 68 72	BLK 177 134 137 132 118 115 118 103 99 99	AVG 2.27 2.20 2.08 1.83 1.74 1.67 1.66 1.58 1.46 1.38	
MINUTES PER GAME Siakam, Tor. VanVleet, Tor. Harden, BrkPhi. DeRozan, Chi. Tatum, Bos. Garland, Cle. Bridges, Cha. Doncic, Dal. Barnes, Tor. Maxey, Phi.	G 68 65 65 76 76 68 80 65 74	MIN 2578 2462 2420 2743 2731 2430 2837 2301 2617 2650	AVG 37.9 37.9 37.2 36.1 35.9 35.7 35.5 35.4 35.4 35.3	



2021-22 OFFENSIVE/DEFENSIVE STATS

2021-22 OFFENSIVE/DEFENSIVE STATS



TEAN	IS' S	TATI	STIC	s																	
		FIEL	D GOA	LS	3	-PT FG	S	FREE	THRO	WS	RI	EBOUN	DS		М	ISCELI	ANEOL	JS		-sco	RING-
TEAM	G	MADE	ATT.	PCT.	MADE	ATT.	PCT.	MADE	ATT.	PCT.	OFF.	DEF.	TOT.	AST	PF	DQ	STL	TO	BLK	PTS	AVG
Minn.	82	3411	7458	.457	1211	3386	.358	1474	1894	.778	921	2700	3621	2106	1786	23	721	1175	460	9507	115.9
Mem.	82	3571	7739	.461	945	2679	.353	1393	1898	.734	1159	2873	4032	2131	1620	7	800	1082	534	9480	115.6
Milw.	82	3429	7331	.468	1153	3151	.366	1459	1881	.776	841	2990	3831	1960	1494	6	622	1100	326	9470	115.5
Cha.	82	3508	7497	.468	1143	3130	.365	1298	1753	.740	888	2767	3655	2302	1629	13	707	1087	402	9457	115.3
Phoe.	82	3581	7389	.485	951	2616	.364	1303	1635	.797	801	2913	3714	2244	1633	13	702	1060	359	9416	114.8
Atl.	82	3401	7241	.470	1056	2821	.374	1485	1829	.812	823	2783	3606	2017	1534	7	587	972	348	9343	113.9
Utah	82	3327	7067	.471	1192	3308	.360	1470	1916	.767	884	2917	3801	1836	1547	2	587	1149	403	9316	113.6
S.A.	82	3546	7601	.467	925	2626	.352	1262	1673	.754	901	2815	3716	2289	1483	6	626	1043	403	9279	113.2
Brk.	82	3442	7251	.475	940	2602	.361	1434 1372	1781	.805	844	2796	3640	2071 2279	1670	11	582	1153 1189	448	9258 9243	112.9
Den. I A-I	82	3416 3415	7079 7280	.483	1039 982	2944	.353	1372	1725 1884	.795 .732	752 782	2865 2826	3617 3608	1967	1639 1654	4 5	592 626	1190	305	9243	112.7 112.1
Bos.	82 82	3341	7167	.466	1085	2826 3044	.347	1397	1713	.732	863	2020	3777	2036	1521	3	591	1117	425 478	9192	111.8
Chi.	82	3422	7127	.480	872	2364	.369	1436	1766	.813	711	2760	3471	1958	1540	10	585	1053	336	9152	111.6
Ind.	82	3398	7338	.463	997	2899	.344	1347	1754	.768	925	2671	3596	2081	1675	12	582	1183	457	9140	111.5
G.S.	82	3323	7087	.469	1176	3231	.364	1280	1665	.769	800	2930	3730	2223	1723	9	719	1221	372	9102	111.0
Sac.	82	3321	7223	460	937	2722	.344	1466	1908	.768	784	2737	3521	1943	1552	6	588	1156	369	9045	110.3
Miami	82	3246	6954	.467	1114	2936	.379	1416	1753	.808	807	2778	3585	2090	1679	10	606	1194	265	9022	110.0
Phil.	82	3230	6932	466	950	2608	.364	1605	1955	.821	700	2770	3470	1945	1590	.8	633	1027	435	9015	109.9
Hou.	82	3229	7083	.456	1105	3170	.349	1434	2010	.713	786	2660	3446	1932	1692	10	600	1351	382	8997	109.7
Tor.	82	3332	7489	.445	979	2808	.349	1327	1749	.759	1095	2622	3717	1809	1607	11	738	1021	376	8970	109.4
N.O.	82	3294	7212	.457	873	2629	.332	1501	1903	.789	981	2726	3707	2047	1612	12	680	1153	328	8962	109.3
Wash.	82	3327	7056	.472	860	2512	.342	1393	1778	.783	737	2798	3535	2052	1545	3	522	1077	406	8907	108.6
LA-C	82	3285	7170	.458	1047	2802	.374	1273	1606	.793	747	2860	3607	1969	1528	4	608	1126	406	8890	108.4
Dall.	82	3222	6982	.461	1073	3063	.350	1341	1739	.771	759	2769	3528	1918	1612	6	552	1025	325	8858	108.0
Clev.	82	3255	6940	.469	953	2686	.355	1376	1810	.760	837	2786	3623	2064	1433	7	580	1181	343	8839	107.8
N.Y.	82	3088	7069	.437	1082	3029	.357	1473	1980	.744	941	2841	3782	1793	1672	13	570	1087	398	8731	106.5
Port.	82	3161	7144	.442	1043	3017	.346	1346	1771	.760	854	2661	3515	1880	1728	9	657	1187	366	8711	106.2
Det.	82	3129	7267	.431	925	2838	.326	1413	1806	.782	900	2625	3525	1924	1799	15	630	1163	393	8596	104.8
Orl.	82	3139	7240	.434	999	3022	.331	1270	1614	.787	746	2885	3631	1947	1612	12	555	1188	367	8547	104.2
OKC.	82	3141	7310	.430	991	3066	.323	1233	1632	.756	854	2887	3741	1822	1497	8	622	1145	380	8506	103.7
OPP	ONE	MTC;	CTV.	тіст	ice																

OPF	ONE	NTS	STAT	FISTICS	S																
	FIE	LD GOA	ALS	3	-PT FG	S	FREE	THRO	WS	R	EBOUN	DS			MISCE	LLAN	EOUS-			-SCOF	RING-
TEAM	MADE	ATT.	PCT.	MADE		PCT.	MADE	ATT.	PCT.	OFF.	DEF.	TOT.	AST	PF	DQ	STL	TO	BLK	PTS	AVG.	
Bos.	3137	7221	.434	969	2860	.339	1324	1692	.783	859	2727	3586	1773	1592	14	617	1133	377	8567	104.5	+7.3
Dall.	3198	7001	.457	895	2635	.340	1296	1689	.767	780	2799	3579	1925	1645	7	575	1073	300	8587	104.7	+3.3
G.S.	3111	7098	.438	1000	2948	.339	1426	1880	.759	792	2705	3497	1875	1474	3	649	1189	317	8648	105.5	+5.5
Miami	3078	6886	.447	1064	3138	.339	1437	1845	.779	783	2634	3417	1908	1686	13	608	1228	330	8657	105.6	+4.5
Clev.	3236	7152	.452	960	2721	.353	1233	1592	.774	858	2657	3515	1978	1638	10	691	1101	380	8665	105.7	+2.1
N.Y.	3154	7050	.447	1038	3032	.342	1395	1826	.764	766	2812	3578	1982	1671	11	572	1039	379	8741	106.6	-0.1
Tor.	3197	6919	.462	1014	2861	.354	1374	1742	.789	847	2764	3611	2076	1563	6	549	1298	416	8782	107.1	+2.3
Phil.	3253	7097	.458	931	2692	.346	1364	1773	.769	838	2784	3622	1932	1594	9	542	1087	379	8801	107.3	+2.6
Phoe.	3216	7243	.444	953	2805	.340	1416	1861	.761	863	2783	3646	1875	1553	6	614	1206	326	8801	107.3	+7.5
Utah	3314	7319	.453	994	2837	.350	1199	1581	.758	809	2599	3408	1916	1664	11	636	981	352	8821	107.6	+6.0
LA-C	3343	7432	.450	958	2780	.345	1244	1606	.775	984	2881	3865	1975	1515	7	631	1113	339	8888	108.4	+0.0
Mem.	3305	7269	.455	987	2828	.349	1417	1837	.771	821	2706	3527	2047	1625	16	588	1235	496	9014	109.9	+5.7
N.O.	3301	7009	.471	1064	2913	.365	1377	1753	.786	759	2666	3425	2039	1681	9	605	1164	391	9043	110.3	-1.0
Den.	3367	7168	.470	971	2806	.346	1349	1783	.757	795	2680	3475	2082	1632	6	649	1051	392	9054	110.4	+2.3
OKC.	3398	7421	.458	1118	3171	.353	1256	1629	.771	906	3060	3966	2142	1463	8	695	1086	490	9170	111.8	-8.1
Wash.	3384	7287	.464	941	2607	.361	1475	1828	.807	840	2786	3626	1941	1634	8	598	972	344	9184	112.0	-3.4
Chi.	3397	7170	.474	960	2620	.366	1430	1799	.795	764	2777	3541	2049	1489	7	584	1071	410	9184	112.0	-0.4
Brk.	3340	7395	.452	1026	2974	.345	1488	1888	.788	926	2690	3616	1954	1616	3	650	1088	403	9194	112.1	+0.8
Milw.	3391	7431	.456	1186	3328	.356	1227	1634	.751	812	2804	3616	2122	1612	6	606	1069	357	9195	112.1	+3.4
Orl.	3346	7300	.458	1082	2979	.363	1429	1851	.772	852	3014	3866	2034	1501	10	655	1079	428	9203	112.2	-8.0
Atl.	3435	7294	.471	1051	2888	.364	1294	1634	.792	838	2758	3596	2085	1668	12	576	1046	367	9215	112.4	+1.6
Det.	3333	7051	.473	966	2668	.362	1597	2056	.777	847	2946	3793	2061	1625	4	606	1197	427	9229	112.5	-7.7
S.A.	3482	7475	.466	992	2756	.360	1313	1711	.767	933	2902	3835	1970	1553	5	601	1131	403	9269	113.0	+0.1
Minn.	3298	7163	.460	1071	3062	.350	1624	2081	.780	904	2858	3762	2149	1715	15	593	1339	397	9291	113.3	+2.6
Cha.	3444	7388	.466	1148	3170	.362	1385	1815	.763	931	2920	3851	2169	1609	8	617	1229	377	9421	114.9	+0.4
Ind.	3485	7212	.483	985	2645	.372	1470	1845	.797	833	2702	3535	2058	1575	3	664	1087	401	9425	114.9	-3.5
Port.	3373	7045	.479	1129	3046	.371	1564	2014	.777	800	2868	3668	2184	1589	8	672	1150	409	9439	115.1	-8.9
LA-L	3491	7424	.470	1032	2935	.352	1428	1911	.747	902	2921	3823	2154	1647	11	683	1152	339	9442	115.1	-3.0
Sac.	3561	7429	.479	1065	2864	.372	1306	1682	.776	866	2891	3757	2077	1665	16	668	1106	395	9493	115.8	-5.5
Hou.	3562	7374	.483	1048	2966	.353	1520	1943	.782	915	2831	3746	2103	1812	13	776	1155	474	9692	118.2	-8.5
AVG.'S	3331	7224	.461	1020	2885	.354	1389	1793	.775	847	2798	3645	2021	1610	9	626	1129	387	9071	110.6	

POINTS	MISCELLA	NEOUS	S TEA	AM STATISTICS						
Allarian 113.9 112.4 470 471 11.9° 12.8 220 769 499 15 9 0 1 7 3 24 18 Boston 111.8 104.5° 466 434° 113.6 13.8 240 772 506 16 30 4 3 3 9 35 9 Brooklyn 112.9 112.1 475 482 14.1 13.3 239 .751 495 10 12 2 1 8 4 20 20 Charlotte 115.3 114.9 488 466 13.3 15.0 233 .751 495 10 12 2 1 8 4 20 20 Charlotte 115.3 114.9 480 461 13.3 15.0 233 .784 .491 9 11 0 7 6 8 24 23 20 Chicago 111.6 112.0 480 474 12.8 13.1 204 .783 .494 15 14 1 1 4 4 23 20 Chicago 110.8 105.7 460 452 14.4 13.4 240 .765 .502 20 26 2 0 10 4 22 19 Dallas 108.0 104.7 461 .457 12.5 13.1 204 .783 .494 15 14 1 1 4 4 23 20 Chicago 110.8 108.0 104.7 461 .457 12.5 13.1 204 .783 .494 15 14 1 1 2 7 7 5 27 14 Denver 112.7 110.4 483 .470 14.5 12.8 219 .783 .501 13 16 3 2 8 3 23 20 Chicago 110.8 112.5 431 .473 14.2 14.6 234 .756 .495 24 10 3 1 7 6 6 33 Golden State 111.0 105.5 .469 .438 14.9 14.5 228 .787 .508 14 28 0 2 6 5 3 44 10 3 1 7 6 6 33 Golden State 111.0 105.5 .463 .463 16.5 14.1 217 .744 .481 16 7 2 1 3 9 9 44 Houston 109.7 118.2 .456 .483 16.5 14.1 217 .744 .481 16 7 2 1 3 9 9 44 LA LA Clippers 108.4 108.4 .458 .450 13.7 13.6 206 .744 .475 21 19 0 4 10 5 20 21 LA LA Lakers 112.1 15.1 4.99 .470 .470 .475 13.2 EMemphis 115.6 109.9 .461 .455 13.2 15.1 3.00° .778 .539° 10 12 12 2 5 3 3 33 17 Minimi 110.0 15.1 4.67 .447 .447 .447 .45 13.0 .251 .788 .455 11 7 8 2 5 5 7 3 22 1 Minimi 110.0 15.1 4.67 .447 .447 .45 13.0 .251 .788 .509 .12 12 12 12 12 12 13 .60 .450 .450 .450 .450 .450 .450 .450 .45		PER G	AME	PERCENTAGE	PER GAME	PERCENTAGES	100 PTS.	GAMES	OR LESS	OR MORE
Boston 111.8 104.5* 466 A34* 13.6 13.8 240 .772 506 16 30 4 3 3 9 35 9 Brooklyn 112.9 112.1 475 452 14.1 13.3 239 .751 459 1 0 1 2 1 8 4 20 20 Chicago 111.6 118.9 486 466 13.3 15.0 233 .748 491 9 11 0 7 6 8 24 23 20 Clicago 116.0 107.8 105.7 .469 .452 14.4 13.4 240 .755 .502 20 26 2 0 10 4 223 20 Delrot 10.1 10.4 .483 .470 14.5 12.8 12.9 .783 .451 10 3 2 8 3 23 20 Delrot										
Brooklyn										
Chicago 1116.3 114.9 468 466 13.3 15.0 233 748 491 9 11 0 7 6 8 24 23 Chicago 1116 112.0 480 474 12.8 13.1 204 765 502 20 26 2 0 10 4 22 19 Delroit 10.0 10.7 469 452 14.4 13.4 240 765 502 20 26 2 0 10 4 22 19 Delroit 10.0 10.0 10.0 10.0 10.0 10.0 10.0 10.										
Chicago 111.6 112.0 480 474 12.8 13.1 204 783 494 15 14 1 1 4 23 20 Cleveland 107.8 105.7 469 452 14.4 13.4 204 775 50 2 0 2 0 10 4 22 19 Denver 112.7 110.4 483 470 12.5 13.1 20 497 19 27 1 2 7 5 27 14 Denver 112.7 110.4 483 470 14.5 12.8 219 7.83 501 13 16 3 2 8 3 32 20 Detroit 104.8 112.5 431 473 14.2 14.6 2.24 .756 495 24 10 3 1 7 6 6 33 Golden State 111.0 105.5 469										
Cleveland 107.8 105.7 469 452 14.4 13.4 240 765 502 20 26 2 0 10 4 22 19 Dallas 108.0 104.7 461 457 12.5 13.1 213 760 497 19 27 1 2 7 5 27 14 Denver 112.7 110.4 483 470 14.5 12.8 219 783 501 13 16 3 2 8 3 23 20 Detroit 104.8 112.5 431 473 14.2 14.6 234 756 485 501 13 16 3 2 8 3 23 20 Detroit 104.8 112.5 431 473 14.2 14.6 234 756 485 501 13 16 3 2 8 3 23 20 Detroit 104.8 112.5 431 473 14.2 14.6 234 756 485 501 13 16 3 2 8 3 23 20 Detroit 104.8 112.5 438 470 14.5 12.8 219 783 501 13 16 3 2 8 3 23 20 Detroit 104.8 112.5 438 470 14.5 12.8 219 783 501 13 16 3 2 8 3 23 20 Detroit 104.8 112.5 438 470 14.5 12.8 228 787 508 14 28 0 2 6 5 34 10 Houston 109.7 118.2 456 483 14.9 14.5 228 787 508 14 28 0 2 6 5 34 10 Houston 109.7 118.2 456 483 14.4 13.3 255 762 509 14 12 4 4 3 3 14 14 19 LA. Clippers 108.4 108.4 458 450 13.7 13.6 266 744 475 509 14 12 4 4 3 3 14 14 19 LA. Lakers 112.1 115.1 469 470 14.5 14.0 211 758 485 11 7 8 2 5 7 13 22 Memphis 115.6 10.9 461 455 13.2 15.1 300" 778 539" 10 13 2 2 5 5 3 33 17 Milwaukee 115.5 112.1 468 456 458 450 13.2 15.1 300" 778 539" 10 13 2 2 5 5 3 33 17 Milwaukee 115.5 112.1 468 456 458 450 14.3 16.3 235 780 507 14 24 1 3 3 3 6 31 15 Milwaukee 115.9 113.3 457 460 14.3 16.3 224 47.9 496 9 15 2 1 4 2 2 2 3 11 15 Minosotia 115.9 13.3 457 460 14.3 16.3 224 47.9 496 9 15 2 1 4 4 2 2 2 3 11 15 Minosotia 10.9 110.3 10.3 457 471 14.1 14.2 269 782 526 16 18 1 2 2 4 2 3 3 30 New York 106.5 106.6 437 447 13.3 12.7 224 47.9 496 9 15 2 1 4 4 2 2 2 2 1 New York 106.5 106.6 437 447 13.3 12.7 251 788 519 20 27 1 2 5 6 19 23 Olklahoma City 103.7 11.8 430 488 14.5 13.2 218 770 485 28 13 0 4 2 7 6 8 39 Philadelphia 10.9 107.3 486 488 14.5 13.2 218 770 485 28 13 0 4 2 7 7 6 39 Philadelphia 10.9 107.3 486 482 12.5 13.3 201 778 485 18 1 0 0 2 2 0 6 2 37 9 Portland 10.6 2 115.1 44 479 44 12.2 479 487 49 68 18 13 0 4 2 7 7 6 39 9 Philadelphia 10.9 10.3 14.8 107.3 486 444 12.9 14.7 223 771 497 7 2 2 2 0 6 2 3 7 9 Portland 10.6 2 115.1 44 479 479 14.1 13.5 223 775 486 18 13 0 4 2 7 7 6 2 1 1 4 1 1 1 1 1 1 1 1										
Dellas 108.0 104.7 461 487 12.5 13.1 213 780 497 19 27 1 2 7 5 27 14 Denver 112.7 110.4 483 470 14.5 12.8 219 783 501 13 16 3 2 8 3 23 20 Detroit 104.8 112.5 431 473 14.2 14.6 234 .766 495 24 10 3 1 7 6 6 33 Golden State 111.0 105.5 469 438 16.5 14.1 217 .744 481 16 7 2 1 3 9 9 44 Indiana 111.5 14.9 450 483 16.5 14.1 217 .744 481 16 7 2 1 3 9 9 44 L.A. Lakers 112.1	Cleveland						20 26	2 0		
Denver 112.7 110.4										
Detroit 104.8 112.5 431 473 14.2 14.6 234 756 495 24 10 3 1 7 6 6 33 Golden State 111.0 105.5 469 438 14.9 14.5 228 787 508 14 28 0 2 6 5 34 10 10 10 10 10 10 10 1	Denver		110.4	483 470					8 3	
Houston 109.7 118.2 456 483 16.5 14.1 217 744 481 16 7 2 1 3 9 9 44 Indiana 111.5 114.9 463 483 16.5 14.1 217 744 481 16 7 2 1 3 9 9 44 Indiana 111.5 114.9 463 483 14.4 13.3 255 762 5.99 14 12 4 4 3 14 14 19 LA Clippers 108.4 108.4 458 450 13.7 13.6 206 744 475 21 19 0 4 10 5 20 21 LA Lakers 112.1 115.1 489 470 14.5 14.0 211 758 485 11 7 8 2 5 7 13 22 Memphis 115.6 109.9 461 455 13.2 15.1 300° 778 539° 10 13 2 2 5 3 33 17 Milami 110.0 105.6 467 447 14.6 15.0 235 780 5.07 14 24 1 3 3 6 31 15 Milwaukee 115.5 112.1 486 456 13.4 13.0 231 786 5.09 12 12 1 2 4 2 31 15 Milwaukee 115.5 112.1 486 456 13.4 13.0 231 786 5.09 12 12 1 2 4 2 31 15 Milwaukee 115.9 113.3 457 450 14.3 16.3° 244 74.9 456 9 15 2 1 4 4 28 21 New Orleans 108.3 110.3 457 471 14.1 14.2 269 782 5.66 16 18 1 2 4 3 23 30 New York 106.5 118.1 18.4 43 448 44 12.2 251 788 5.56 16 18 1 2 4 3 23 30 New York 106.5 10.0 14.3 16.3 2 2 2 5 3 39 New York 106.5 10.0 14.3 16.3 2 2 2 5 3 30 New York 106.5 10.0 14.3 16.3 2 2 2 3 1 786 5.09 10 2 7 1 2 2 5 6 6 19 23 2 1 2 1 2 1 2 1 2 1 2 1 2 1 2 1 2 1									7 6	
Indiana	Golden State	111.0	105.5	.469 .438	14.9 14.5	.228 .787 .508	14 28		6 5	34 10
LA. Clippers 108.4 108.4 458 450 13.7 13.6 206 744 475 21 19 0 4 10 5 20 21 LA. Lakers 112.1 115.1 469 470 14.5 14.0 211 .758 485 11 7 8 2 5 7 13 22 Memphis 115.6 109.9 461 455 13.2 15.1 300° 778 539° 10 13 2 2 5 3 33 17 Milami 110.0 105.6 467 447 14.6 15.0 235 780 .507 14 24 1 3 3 6 31 15 Milwaukee 115.5 112.1 468 456 13.4 13.0 231 .766 .509 12 12 1 2 4 2 31 15 Milmesota 115.9 113.3 457 460 14.3 16.3° 244 479 496 9 15 2 1 4 4 2 31 15 Mew Orleans 109.3 110.3 457 471 14.1 14.2 269 .782 .526 16 18 1 2 4 3 23 30 New York 106.5 106.6 437 447 13.3 12.2 251 .788 .519 20 27 1 2 5 6 6 19 23 New Orleans 100.7 111.2 430 458 14.4 13.2 251 .761 489 30 16 4 1 7 2 6 6 19 23 New Orleans 100.7 111.2 430 458 14.4 13.2 2 .518 .761 489 30 16 4 1 7 2 6 6 9 39 New York 10.5 10.5 10.5 10.5 10.5 10.5 10.5 10.5										
LA Lakers 112.1 115.1 469 470 14.5 14.0 211 758 485 11 7 8 2 5 7 13 22 Memphis 115.6 109.9 461 455 13.2 15.1 300" 778 539" 10 13 2 2 5 3 33 17 Mimi 110.0 105.6 467 447 14.6 15.0 225 780 507 14 24 1 3 3 6 31 15 Minwaukee 115.5 112.1 486 456 13.4 13.0 231 786 5.09 12 12 1 2 4 2 2 3 1 15 Minwaukee 115.9 113.3 457 460 14.3 16.3 244 749 496 9 15 2 1 4 4 28 21 New Orleans 109.3 110.3 457 470 14.1 14.2 269 782 526 16 18 1 2 4 3 3 3 3 3 3 3 3 3										
Memphis										
Milman M										
Milmesota 115.5 112.1 488 456 13.4 13.0 231 7.786 509 12 12 1 2 4 2 31 15 15 15 15 15 15 15	Memphis						10 13			
Minnesota 115.9° 113.3 457 460 14.3 16.3° 244 749 496 9 15 2 1 4 4 28 21 New Orleans 109.3 110.3 457 471 14.1 14.2 269 782 526 16 18 1 2 4 3 23 30 New York 106.5 106.6 437 447 13.3 12.7 251 788 519 20 27 1 2 5 6 19 23 23 23 23 23 23 23 2										
New Orleans 109.3 110.3 457 471 14.1 14.2 269 782 52.6 16 18 1 2 4 3 23 30 New York 106.5 106.6 437 447 13.3 12.7 251 788* 519 20 27 1 2 5 6 19 23 Oklahoma City 103.7 111.8 430 488 14.0 13.2 218 761 490 30 16 4 1 7 6 9 32 Orlando 104.2 112.2 4.34 458 14.5 13.2 1.98 .772 .485 28 13 0 4 2 7 6 39 32 Philadelphia 109.9 107.3 .466 .458 12.5 13.3 .201 .768 .464 17 21 3 1 6 6 28 11 Pho										
New York 106.5 106.6 437 447 13.3 12.7 251 788* 519 20 27 1 2 5 6 19 23 Oklahoma City 103.7 111.8 430 488 14.0 13.2 218 761 490 30 16 4 1 7 6 9 32 Orlando 104.2 112.2 434 488 14.5 13.2 218 772 485 28 13 0 4 2 7 6 39 Philadelphia 109 107.3 466 488 12.5 13.3 201 768 481 17 21 3 1 6 6 28 11 Phoenix 114.8 107.3 486* 444 12.9 14.7 22 2 0 6 2 37 9 Portland 106.2 115.1 442 479 14.1 <td></td> <td></td> <td></td> <td></td> <td></td> <td></td> <td></td> <td>2 1</td> <td></td> <td></td>								2 1		
Öklahoma City 103.7 111.8 430 488 14.0 13.2 218 761 490 30 16 4 1 7 6 9 32 Orlando 104.2 112.2 434 488 14.5 13.2 198 772 489 28 13 0 4 2 7 6 39 Philadelphia 109.9 107.3 .466 .458 12.5 13.3 .201 .768 .484 17 21 3 1 6 6 28 11 Protland 106.2 115.1 .442 .479 14.5 14.0 .223 .771 .497 7 22 2 0 6 2 37 19 Portland 106.2 115.1 .442 .479 14.5 14.0 .229 .771 .497 7 22 2 0 6 2 37 19 San Antolini										
Orlando 104.2 112.2 434 488 14.5 13.2 198 772 485 28 13 0 4 2 7 6 39 Philadelphis 1099 107.3 466 488 12.5 13.3 201 768 485 17 21 3 1 6 6 28 11 Phoenix 114.8 107.3 485 444 12.9 14.7 223 .771 497 7 22 2 0 6 2 37 9 Portland 110.3 115.8 460 479 14.1 13.4 27 769 499 26 11 0 2 1 5 11 41 Sacramento 110.3 115.8 460 479 14.1 13.5 273 .760 486 18 4 2 1 7 8 11 30 San Antonio 113.2							20 27			
Philadelphia 109.9 107.3 4.66 488 12.5 13.3 2.01 7.68 484 17 2.1 3 1 6 6 2.8 11 Phoenix 114.8 107.3 4.85 444 12.9 14.7 223 2.71 4.97 2.2 2 0 6 2.37 9 Portland 106.2 115.1 4.42 4.79 14.5 14.0 2.29 7.69 4.99 2.6 11 0 2 1 5 11 4.1 Sacramento 110.3 115.8 4.60 4.79 14.1 13.5 2.13 7.60 4.86 18 4 2 1 7 8 11 3.0 San Antonio 113.2 13.0 4.67 4.66 12.7 13.8 2.37 7.51 4.94 12 15 1 3 6 5 19 24 Toronto 109.4 107.1 4.45 4.62 12.5 15.8 2.94 7.56 5.20 2.1 16 3 2 7 6 2.5 14 Ulah 113.6 107.6 4.71 4.53 14.0 12.0 2.54 7.83 5.18 8 16 2 0 1 6 34 10 Toronto 109.4 107.6 4.71 4.53 14.0 12.0 2.54 7.83 5.18 8 16 2 0 1 6 34 10 Toronto 109.4 107.6 4.71 4.53 4.60 12.7 4.73 5.18 8 16 2 0 1 6 34 10 Toronto 109.4 107.6 4.71 4.53 4.60 12.0 2.54 4.78 5.78										
Phoenix 114.8 107.3 485° 444 12.9 14.7 223 771 497 7 22 2 0 6 2 37 9 Portland 106.2 115.1 442 479 14.5 14.0 229 779 489 499 7 2 22 0 6 2 37 9 Portland 106.2 115.1 442 479 14.5 14.0 229 789 489 26 11 0 2 1 5 11 41 Sacramento 110.3 115.8 460 479 14.1 13.5 213 760 486 18 4 2 1 7 8 11 30 San Antonio 113.2 113.0 467 466 12.7 13.8 237 751 484 12 15 1 3 6 5 19 24 Toronto 109.4 107.1 445 462 12.5 15.8 284 756 520 21 16 3 2 7 6 25 14 Ulah 113.6 107.6 471 453 14.0 12.0 254 783 518 8 16 2 0 1 6 3 4 10										
Portland 106.2 115.1 442 479 14.5 14.0 229 769 489 26 11 0 2 1 5 11.4 41 Sacramento 110.3 115.8 .460 .479 14.1 13.5 .213 .760 .486 18 4 2 1 7 8 11 30 8 11 3 6 5 19 24 Toronto 109.4 107.1 .445 .462 12.5 15.8 .294 .756 .520 21 16 3 2 7 6 25 14 Utah 113.6 107.6 .471 .485 .282 .758 .520 21 16 3 2 7 6 .25 14 Utah 113.6 107.6 .471 .453 .410 .20 .25 .473 .518 8 16 2 0 1 6 <t< td=""><td></td><td></td><td></td><td></td><td></td><td></td><td></td><td></td><td></td><td></td></t<>										
Sacramento 110.3 115.8 460 479 14.1 13.5 213 .760 486 18 4 2 1 7 8 113 30 San Antonio 113.2 113.0 467 466 12.7 13.8 237 .751 494 12 15 1 3 6 5 19 24 Toronto 109.4 107.1 .445 .462 12.5 15.8 .284 .756 .520 21 16 3 2 7 6 .25 14 Ulah 113.6 107.6 .471 .453 14.0 12.0 .254 .783 .518 8 16 2 0 1 6 34 10										
San Antonio 113.2 113.0 .467 .466 12.7 13.8 2.37 .751 .494 12 15 1 3 6 5 19 24 Toronto 109.4 107.1 .445 .462 12.5 15.8 .284 .756 .520 21 16 3 2 7 6 25 14 Utah 113.6 107.6 .471 .453 14.0 12.0 .254 .783 .518 8 16 2 0 1 6 34 10								2 1		
Toronto 109.4 107.1 .445 .462 12.5 15.8 .284 .756 .520 21 16 3 2 7 6 25 14 Utah 113.6 107.6 .471 .453 14.0 12.0 .254 .783 .518 8 16 2 0 1 6 34 10										
Utah 113.6 107.6 .471 .453 14.0 12.0 .254 .783 .518 8 16 2 0 1 6 34 10										
									1 6	
									12 6	

TEAMS	STAT	ISTIC	S (PI	ER GA	ME)															
	FIELD	GOALS	3-PT.	F.G.'S		THROWS		REBOUND			MISCELLA									
TEAM	G	MADE	ATT	PCT	MADE	ATT	PCT	MADE	ATT	PCT	OFF	DEF	TOT	AST	PF	DQ	STL	TO	BLK	PTS
Atl.	82	41.48	88.30	.470	12.88	34.40	.374	18.11	22.30	.812	10.04	33.94	43.98	24.60	18.71	0.09	7.16	11.85	4.24	113.9
Bos. Brk.	82 82	40.74 41.98	87.40 88.43	.466 .475	13.23 11.46	37.12 31.73	.356	17.04 17.49	20.89	.816 .805	10.52 10.29	35.54 34.10	46.06 44.39	24.83 25.26	18.55 20.37	0.04	7.21 7.10	13.62 14.06	5.83 5.46	111.8 112.9
Cha.	82	42.78	91.43	.468	13.94	38.17	.365	15.83	21.72	.740	10.29	33.74	44.57	28.07	19.87	0.13	8.62	13.26	4.90	115.3
Chi.	82	41.73	86.91	.480	10.63	28.83	.369	17.51	21.54	.813	8.67	33.66	42.33	23.88	18.78	0.10	7.13	12.84	4.10	111.6
Clev.	82	39.70	84.63	.469	11.62	32.76	.355	16.78	22.07	.760	10.21	33.98	44.18	25.17	17.48	0.12	7.07	14.40	4.18	107.8
Dall.	82	39.29	85.15	.461	13.09	37.35	.350	16.35	21.21	.771	9.26	33.77	43.02	23.39	19.66	0.03	6.73	12.50	3.96	108.0
Den.	82	41.66	86.33	.483	12.67	35.90	.353	16.73	21.04	.795	9.17	34.94	44.11	27.79	19.99	0.05	7.22	14.50	3.72	112.7
Det.	82	38.16	88.62	.431	11.28	34.61	.326	17.23	22.02	.782	10.98	32.01	42.99	23.46	21.94	0.18	7.68	14.18	4.79	104.8
G.S.	82	40.52	86.43	.469	14.34	39.40	.364	15.61	20.30	.769	9.76	35.73	45.49	27.11	21.01	0.11	8.77	14.89	4.54	111.0
Hou.	82	39.38	86.38	.456	13.48	38.66	.349	17.49	24.51	.713	9.59	32.44	42.02	23.56	20.63	0.12	7.32	16.48	4.66	109.7
Ind.	82	41.44	89.49	.463	12.16	35.35	.344	16.43	21.39	.768	11.28	32.57	43.85	25.38	20.43	0.15	7.10	14.43	5.57	111.5
LA-C	82	40.06	87.44	.458	12.77	34.17	.374	15.52	19.59	.793	9.11	34.88	43.99	24.01	18.63	0.05	7.41	13.73	4.95	108.4
LA-L	82	41.65	88.78	.469	11.98	34.46	.347	16.83	22.98	.732	9.54	34.46	44.00	23.99	20.17	0.06	7.63	14.51	5.18	112.1
Mem.	82	43.55	94.38	.461	11.52	32.67	.353	16.99	23.15	.734	14.13	35.04	49.17	25.99	19.76	0.09	9.76	13.20	6.51	115.6
Miami	82	39.59	84.80	.467	13.59	35.80	.379	17.27	21.38	.808	9.84	33.88	43.72	25.49	20.48	0.12	7.39	14.56	3.23	110.0
Milw.	82	41.82 41.60	89.40 90.95	.468 .457	14.06 14.77	38.43 41.29	.366	17.79 17.98	22.94 23.10	.776 .778	10.26 11.23	36.46 32.93	46.72 44.16	23.90 25.68	18.22	0.07	7.59 8.79	13.41	3.98 5.61	115.5 115.9
Minn. N.O.	82 82	40.17	87.95	.457	10.65	32.06	.332	18.30	23.10	.776	11.23	33.24	45.21	24.96	21.78 19.66	0.26	8.29	14.33 14.06	4.00	109.3
N.Y.	82	37.66	86.21	.437	13.20	36.94	.357	17.96	24.15	.744	11.48	34.65	46.12	21.87	20.39	0.15	6.95	13.26	4.85	106.5
OKC.	82	38.30	89.15	.430	12.09	37.39	.323	15.04	19.90	.756	10.41	35.21	45.62	22.22	18.26	0.10	7.59	13.26	4.63	103.7
Orl.	82	38.28	88.29	.434	12.18	36.85	.331	15.49	19.68	.787	9.10	35.18	44.28	23.74	19.66	0.15	6.77	14.49	4.48	104.2
Phil.	82	39.39	84.54	.466	11.59	31.80	.364	19.57	23.84	.821	8.54	33.78	42.32	23.72	19.39	0.10	7.72	12.52	5.30	109.9
Phoe.	82	43.67	90.11	.485	11.60	31.90	.364	15.89	19.94	.797	9.77	35.52	45.29	27.37	19.91	0.16	8.56	12.93	4.38	114.8
Port.	82	38.55	87.12	.442	12.72	36.79	.346	16.41	21.60	.760	10.41	32.45	42.87	22.93	21.07	0.11	8.01	14.48	4.46	106.2
Sac.	82	40.50	88.09	.460	11.43	33.20	.344	17.88	23.27	.768	9.56	33.38	42.94	23.70	18.93	0.07	7.17	14.10	4.50	110.3
S.A.	82	43.24	92.70	.467	11.28	32.02	.352	15.39	20.40	.754	10.99	34.33	45.32	27.91	18.09	0.07	7.63	12.72	4.91	113.2
Tor.	82	40.63	91.33	.445	11.94	34.24	.349	16.18	21.33	.759	13.35	31.98	45.33	22.06	19.60	0.13	9.00	12.45	4.59	109.4
Utah	82	40.57	86.18	.471	14.54	40.34	.360	17.93	23.37	.767	10.78	35.57	46.35	22.39	18.87	0.02	7.16	14.01	4.91	113.6
Wash.	82	40.57	86.05	.472	10.49	30.63	.342	16.99	21.68	.783	8.99	34.12	43.11	25.02	18.84	0.04	6.37	13.13	4.95	108.6

OPPO	NENTS	STAT	risti	CS (P	ER GA	ME)													
	FIELD GOA		F.G.'S	FREE	THROWS		REBOUNDS		N	MISCELL	ANEOUS									
TEAM	G	MADE	ATT	PCT	MADE	ATT	PCT	MADE	ATT	PCT	OFF	DEF	TOT	AST	PF	DQ	STL	TO	BLK	PTS
Atl.	82	41.89	88.95	.471	12.82	35.22	.364	15.78	19.93	.792	10.22	33.63	43.85	25.43	20.34	0.15	7.02	12.76	4.48	112.4
Bos.	82	38.26	88.06	.434	11.82	34.88	.339	16.15	20.63	.783	10.48	33.26	43.73	21.62	19.41	0.17	7.52	13.82	4.60	104.5
Brk.	82	40.73	90.18	.452	12.51	36.27	.345	18.15	23.02	.788	11.29	32.80	44.10	23.83	19.71	0.04	7.93	13.27	4.91	112.1
Cha.	82	42.00	90.10	.466	14.00	38.66	.362	16.89	22.13	.763	11.35	35.61	46.96	26.45	19.62	0.10	7.52	14.99	4.60	114.9
Chi.	82	41.43	87.44	.474	11.71	31.95	.366	17.44	21.94	.795	9.32	33.87	43.18	24.99	18.16	0.09	7.12	13.06	5.00	112.0
Clev.	82	39.46	87.22	.452	11.71	33.18	.353	15.04	19.41	.774	10.46	32.40	42.87	24.12	19.98	0.12	8.43	13.43	4.63	105.7
Dall.	82 82	39.00 41.06	85.38 87.41	.457 .470	10.91 11.84	32.13 34.22	.340 .346	15.80	20.60	.767 .757	9.51 9.70	34.13 32.68	43.65 42.38	23.48 25.39	20.06 19.90	0.09	7.01 7.91	13.09 12.82	3.66 4.78	104.7 110.4
Den.				.470		34.22	.346	16.45		.757			42.38			0.07	7.91			110.4
Det. G.S.	82 82	40.65 37.94	85.99 86.56	.473	11.78 12.20	35.95	.302	19.48 17.39	25.07 22.93	.759	10.33 9.66	35.93 32.99	40.20	25.13 22.87	19.82 17.98	0.05	7.39	14.60 14.50	5.21 3.87	105.5
Hou.	82	43.44	89.93	.436	12.78	36.17	.353	18.54	23.70	.782	11.16	34.52	45.68	25.65	22.10	0.04	9.46	14.09	5.78	118.2
Ind.	82	42.50	87.95	.483	12.70	32.26	.372	17.93	22.50	.797	10.16	32.95	43.11	25.00	19.21	0.16	8.10	13.26	4.89	114.9
LA-C	82	40.77	90.63	.450	11.68	33.90	.345	15.17	19.59	775	12.00	35.13	47.13	24.09	18.48	0.09	7.70	13.57	4.13	108.4
LA-L	82	42.57	90.54	.470	12.59	35.79	.352	17.41	23.30	.747	11.00	35.62	46.62	26.27	20.09	0.13	8.33	14.05	4.13	115.1
Mem.	82	40.30	88.65	.455	12.04	34.49	.349	17.28	22.40	.771	10.01	33.00	43.01	24.96	19.82	0.20	7.17	15.06	6.05	109.9
Miami	82	37.54	83.98	.447	12.98	38.27	.339	17.52	22.50	779	9.55	32.12	41.67	23.27	20.56	0.16	7.41	14.98	4.02	105.6
Milw.	82	41.35	90.62	.456	14.46	40.59	.356	14.96	19.93	.751	9.90	34.20	44.10	25.88	19.66	0.07	7.39	13.04	4.35	112.1
Minn.	82	40.22	87.35	.460	13.06	37.34	.350	19.80	25.38	.780	11.02	34.85	45.88	26.21	20.91	0.18	7.23	16.33	4.84	113.3
N.O.	82	40.26	85.48	.471	12.98	35.52	.365	16.79	21.38	.786	9.26	32.51	41.77	24.87	20.50	0.11	7.38	14.20	4.77	110.3
N.Y.	82	38.46	85.98	.447	12.66	36.98	.342	17.01	22.27	.764	9.34	34.29	43.63	24.17	20.38	0.13	6.98	12.67	4.62	106.6
OKC.	82	41.44	90.50	.458	13.63	38.67	.353	15.32	19.87	.771	11.05	37.32	48.37	26.12	17.84	0.10	8.48	13.24	5.98	111.8
Orl.	82	40.80	89.02	.458	13.20	36.33	.363	17.43	22.57	.772	10.39	36.76	47.15	24.80	18.30	0.12	7.99	13.16	5.22	112.2
Phil.	82	39.67	86.55	.458	11.35	32.83	.346	16.63	21.62	.769	10.22	33.95	44.17	23.56	19.44	0.11	6.61	13.26	4.62	107.3
Phoe.	82	39.22	88.33	.444	11.62	34.21	.340	17.27	22.70	.761	10.52	33.94	44.46	22.87	18.94	0.07	7.49	14.71	3.98	107.3
Port.	82	41.13	85.91	.479	13.77	37.15	.371	19.07	24.56	.777	9.76	34.98	44.73	26.63	19.38	0.10	8.20	14.02	4.99	115.1
Sac.	82	43.43	90.60	.479	12.99	34.93	.372	15.93	20.51	.776	10.56	35.26	45.82	25.33	20.30	0.20	8.15	13.49	4.82	115.8
S.A.	82	42.46	91.16	.466	12.10	33.61	.360	16.01	20.87	.767	11.38	35.39	46.77	24.02	18.94	0.06	7.33	13.79	4.91	113.0
Tor.	82	38.99	84.38	.462	12.37	34.89	.354	16.76	21.24	.789	10.33	33.71	44.04	25.32	19.06	0.07	6.70	15.83	5.07	107.1
Utah Wash.	82 82	40.41 41.27	89.26 88.87	.453 .464	12.12 11.48	34.60 31.79	.350 .361	14.62 17.99	19.28 22.29	.758 .807	9.87 10.24	31.70 33.98	41.56 44.22	23.37	20.29 19.93	0.13	7.76 7.29	11.96 11.85	4.29 4.20	107.6 112.0
ONE TEAM	02	40.62	88.10	.464	12.44	35.18	.354	16.93	21.86	.775	10.24	34.12	44.45	24.65	19.93	0.10	7.63	13.76	4.71	110.6
BOTH TEAM	/S	81.24	176.20	.461	12.44 24.88	70.35	.354	33.87	43.72	.775	20.67	68.23	44.45 88.90	49.30	19.64 39.27	0.11	15.26	27.52	9.43	221.2

IEAMS'	SIA	ATTS	HIC	5, F	٩A١	ıK I	NII	HIN	LE/	٩G	UE																			
	ATL	BOS	BKN	CHA	CHI	CLE	DAL	DEN	DET	GS	HOU	IND	LAC	LAL	МЕМ	MIA	MIL	MIN	NO	NY	OKC	ORL	PHI	PHO	POR	SAC	SA	TOR	UTA	WAS
Points/game	6	12	9	4	13	25	24	10	28	15	19	14	23	11	2	17	3	1	21	26	30	29	18	5	27	16	8	20	7	22
FG pct.	7	15	4	11	3	9	18	2	29	10	24	17	21	8	19	13	12	22	23	27	30	28	16	1	26	20	14	25	6	5
FT pct.	4	2	6	27	3	21	16	8	13	17	30	19	9	29	28	5	15	14	10	26	24	11	1	7	22	18	25	23	20	12
3-pt FG pct.	2	14	10	6	4	15	19	16	29	8	21	25	3	22	17	1	5	12	27	13	30	28	7	9	23	24	18	20	11	26
Off. Reb./gm	17	11	14	9	29	16	24	25	8	20	21	5	26	23	1	18	15	6	3	4	12t	27	30	19	12t	22	7	2	10	28
Def. Reb./gm	17	4	15	21	22	16	20	9	29	2	28	26	10	12	8	18	1	25	24	11	6	7	19	5	27	23	13	30	3	14
Rebounds/game	20	5	13	12	28	15	24	17	25	7	30	21	19	18	1	22	2	16	11	4	6	14	29	10	27	26	9	8	3	23
Assists/game	15	14	10	1	19	11	25	3	24	5	23	9	16	17	6	8	18	7	13	30	28	20	21	4	26	22	2	29	27	12
Steals/game	21t	19	24t	5	23	26	29	18	10	4	17	24t	15	11t	1	16	13t	3	7	27	13t	28	9	6	8	20	11t	2	21t	30
Turnovers/gm	1	13	17t	10t	6	22	3	26	20	29	30	23	14	27	9	28	12	21	17t	10t	15	25	4	7	24	19	5	2	16	8
Blocks/gm	23	2	5	12	25	24	28	29	14	18	15	4	8t	7	1	30	27	3	26	13	16	20	6	22	21	19	10t	17	10t	8t
Pers.Fouls/gm	7	5	22	18	8	1	14t	20	30	27	26	24	6	21	17	25	3	29	14t	23	4	14t	12	19	28	11	2	13	10	9
DQ/game	11t	2t	21t	26t	18t	11t	7t	4t	29	16t	18t	23t	4t	6	11t	18t	7t	30	23t	26t	14t	23t	14t	26t	16t	7t	7t	21t	1	2t

	ATL	BOS	BKN	CHA	CHI	CLE	DAL	DEN	DET	GS	HOU	IND	LAC	LAL	MEM	MIA	MIL	MIN	NO	NY	OKC	ORL	PHI	PHO	POR	SAC	SA	TOR	UTA	WA
Points/game	21	1	18	25	16t	5	2	14	22	3	30	26	11	28	12	4	19	24	13	6	15	20	8t	8t	27	29	23	7	10	161
G pct.	23	1	7	20	26	8	12	21	25	2	29	30	6	22	10	4	11	16	24	5	13	14	15	3	27	28	19	17	9	18
T pct.	27	23	25	7	28	15	9	3	19	5	22	29	16	1	13	20	2	21	24	8	12	14	11	6	18	17	10	26	4	30
3-pt FG pct.	25	1	8	23	27	16	4	10	22	3	17	30	7	14	11	2	19	12	26	6	15	24	9	5	28	29	20	18	13	21
Off. Reb./gm	13t	20	27	28	2	19	4	7	16t	6	26	12	30	23	11	5	10	24	1	3	25	18	13t	21	8	22	29	16t	9	15
Def. Reb./gm	11	10	6	26	13	3	17	5	28	8	20	7	23	27	9	2	18	21	4	19	30	29	15	14	22	24	25	12	1	16
Rebounds/game	13	12	15t	27	9	6	11	4	24	5	21	8	28	25	7	2	15t	23	3	10	30	29	17	19	20	22	26	14	1	18
Assists/game	23	1	9	29	17	12	6	22	19	2t	24	18	11	28	16	4	25	27	15	13	26	14	7	2t	30	21	10	20	5	8
Steals/game	5	16t	22	16t	6	28	4	20t	12t	20t	30	24	18	27	7	14	12t	8	11	3	29	23	1	15	26	25	10	2	19	9
Turnovers/gm	27	13	18	4	24	17	23	26	7	8	10	19t	15	11	3	5	25	1	9	28	21	22	19t	6	12	16	14	2	29	30
Blocks/gm	10	11t	21t	11t	24	15	1	17	26	2	28	20	5t	5t	30	4	9	19	16	13t	29	27	13t	3	23	18	21t	25	8	7
Pers.Fouls/gm	6	20	16	18	28	11	10	13	14t	29	1	22	26	9	14t	3	17	2	4	5	30	27	19	24t	21	7	24t	23	8	12
OQ/game	7	4	28t	15t	19t	11t	19t	22t	27	28t	5t	28t	19t	8t	1t	5t	22t	3	13t	8t	15t	11t	13t	22t	15t	1t	26	22t	8t	15

COMBIN	IATI	ON	TEA	M/C	OPI	109	NEN	Т	ST	ΑT	IST	CS	s,R	ΑN	K	١	۷IT	'HII	١	L	LEA	GU	E							
	ATL	BOS	BKN	CHA	CHI	CLE	DAL	DEN	DET	GS	HOU	IND	LAC	LAL	мем	MIA	MIL	MIN	NO	NY	OKC	ORL	PHI	PHO	POR	SAC	SA	TOR	UTA	WAS
Pts/game/diff	14	2	15	16	20	13	8	11	26	5	29	24	18	22	4	6	7	9	21	19	28	27	10	1	30	25	17	12	3	23
Off Reb Pct	16	8	10	14	28	9	24	20	13	18	22	4	27	25	1	12	15	7	3	6	21	30	29	19	17	23	11	2	5	26
Def Reb Pct	16	11	25	28	4	18	8	6	23	2	29	19	30	22	10	9	3	27	7	1	20	12	17	13	15	21	26	24	5	14
Total Reb. Pct.	13	10	19	22	21	11	16	12	18	8	29	6	30	27	1	9	7	17	2	4	23	26	28	15	14	25	20	3	5	24



2021-22 AWARD WINNERS

SECOND TEAM

Kia NBA Most Valuable Player Award. Kia NBA Rookie of the Year Award. Scottie Barnes, Toronto Raptors Kia NBA Defensive Player of the Year Award. Marcus Smart, Boston Celtics Kia NBA Defensive Player of the Year Award. Marcus Smart, Boston Celtics Kia NBA Sixth Man Award. Tyler Herro, Miami Heat Kia NBA Most Improved Player Ja Morant, Memphis Grizzlies NBA Spottsmanship Award Patty Mills, Brooklyn Nets Twyman-Stokes Teammate of the Year Award Jrue Holiday, Milwaukee Bucks Bob Lanier Community Assist Award Gary Payton II, Golden State Warriors NBA Coach of the Year Monty Williams, Phoenis Suns NBA Cach of the Year Award Zach Kleiman, Memphis Grizzlies NBA All-Star Game Kobe Bryant MVP Award Stephen Curry, Golden State Warriors Kareem Abdul-Jabbar Social Justice Champion Reggie Bullock, Dallas Mavericks

2021-22 ALL-NBA TEAMS

First Team	votes in	parentheses.
FIRST TEA	MΔ	

I IIV	INSTILAM			SECOND TEAM			ITIIND I LAW		
Pos	s. Player	Pts.	Pos.	Player	Pts.	Pos.	Player	Pts.	
F	Giannis Antetokounmpo, Milwaukee (100)	500	F	DeMar DeRozan, Chicago (2)	184	F	Pascal Siakam, Toronto	63	
F	Jayson Tatum, Boston (49)	390	F	Kevin Durant, Brooklyn (10)	276	F	LeBron James, Los Angeles Lakers (2)	169	
С	Nikola Jokic, Denver (88)	476	C	Joel Embiid, Philadelphia (57)	414	С	Karl-Anthony Towns, Minnesota	174	
G	Devin Booker, Phoenix (82)	460	G	Ja Morant, Memphis (13)	301	G	Chris Paul, Phoenix	114	
G	Luka Doncic, Dallas (88)	476	G	Stephen Curry, Golden State (9)	274	G	Trae Young, Atlanta	110	

TUIDD TEAM

2021-22 NBA ALL-DEFENSIVE TEAMS

First Team votes in parentheses.

FIRST TI	EAM	SECOND TEAM			
Pos.	Player	Pts.	Pos.	Player	Pts.
С	Rudy Gobert, Utah (76)	171	С	Robert Williams III, Boston (3)	70
F	Giannis Antetokounmpo, Milwaukee (63)	156	F	Draymond Green, Golden State (5)	34
F	Jaren Jackson Jr. Memphis (55)	153	F	Bam Adebayo, Miami (57)	152
G	Marcus Smart, Boston (99)	198	G	Matisse Thybulle, Philadelphia (8)	87
G	Mikal Bridges Phoenix (95)	193	G	Jrue Holiday Milwaukee (24)	89

2021-22 NBA ALL-ROOKIE TEAMS

First Team votes in parentheses. Chosen without regard to position.

FIRST TEAM		SECOND TEAM	
Player	Pts.	Player	Pts.
Scottie Barnes, Toronto (100)	200	Herbert Jones, New Orleans (32)	123
Cade Cunningham, Detroit (100)	200	Josh Giddey, Oklahoma City (24)	122
Evan Mobley, Cleveland (100)	200	Bones Hyland, Denver	81
Franz Wagner, Orlando (84)	183	Ayo Dosunmu, Chicago (2)	75
Jalen Green, Houston (58)	158	Chris Duarte, Indiana	52

2021-22 NBA MONTHLY AWARD WINNERS KIA NDA DI AVEDE OF THE MONTH

NIA NDA PLATEKO UF THE WUNTH		
Oct./Nov.:	Kevin Durant, Brooklyn (Eastern)	
	Stephen Curry, Golden State (Western)	
December:	Joel Embiid, Philadelphia (Eastern)	
	Donovan Mitchell, Utah (Western)	
January:	Joel Embiid, Philadelphia (Eastern)	
	Nikola Jokic, Denver (Western)	
February:	DeMar DeRozan, Chicago (Eastern)	

Luka Doncic, Dallas (Western) March/April: Giannis Antetokounmpo, Milwaukee (Eastern) Nikola Jokic, Denver (Western)

KIA NBA ROOKIES OF THE MONTH Oct./Nov.: Evan Mobley, Cleveland (Eastern) Josh Giddey, Oklahoma City (Western) December: Franz Wagner, Orlando (Eastern) Josh Giddey, Oklahoma City (Western) Cade Cunningham, Detroit (Eastern) January: Josh Giddey, Oklahoma City (Western) Scottie Barnes, Toronto (Eastern) Josh Giddey, Oklahoma City (Western) March/April: Scottie Barnes, Toronto (Eastern) Jalen Green, Houston (Western)

COACHES OF THE MONTH		
Oct./Nov.:	Billy Donovan, Chicago (Eastern)	
	Monty Williams, Phoenix (Western)	
December:	Erik Spoelstra, Miami (Eastern)	
	Taylor Jenkins, Memphis (Western)	
January:	J.B. Bickerstaff, Cleveland (Eastern)	
	Monty Williams, Phoenix (Western)	
February:	Ime Udoka, Boston (Eastern)	
	Quin Snyder, Utah (Western)	
March/April:	Ime Udoka, Boston (Eastern)	
	Jason Kidd, Dallas (Western)	

COMMUNITY ASSIST AWARD

October: November:	Tobias Harris, Philadelphia Karl-Anthony Towns, Minnesota
December:	Jaren Jackson Jr., Memphis
January:	Gary Payton II, Golden State
February:	Trae Young, Atlanta
March:	Bismack Biyombo, Phoenix

2022 NBA PLAYOFF



EASTERN CONFERENCE FIRST ROUND

MIAMI VS. ATLANTA

MIAMI WON-	4-1)
APR 17	ÁTL 91 @ MIA 115
APR 19	ATL 105 @ MIA 115
APR 22	MIA 110 @ ATL 111
APR 24	MIA 110 @ ATL 86
APR 26	ATL 94 @ MIA 97

PHILADELPHIA VS. TORONTO

(PHILADELI	PHIA WON 4-2)
APR 16	TOR 111 @ PHI 131
APR 18	TOR 97 @ PHI 112
APR 20	PHI 104 @ TOR 101 (OT)
APR 23	PHI 102 @ TOR 110 `
APR 25	TOR 103 @ PHI 88
APR. 28	PHI 132 @ TOR 97

MILWAUKEE VS. CHICAGO

(MILWAUKE	
APR 17	CHI 86 @ MIL 93
APR 20	CHI 114 @ MIL 110
APR 22	MIL 111 @ CHI 81
APR 24	MIL 119 @ CHI 95
APR 27	CHI 100 @ MIL 116

BOSTON VS. BROOKLYN

APR 17	BKN 114 @ BOS 115
APR 20	BKN 107 @ BOS 114
APR 23	BOS 109 @ BKN 103
APR 25	BOS 116 @ BKN 112

EASTERN CONFERENCE SEMIFINALS

MIAMI VS. PHILADELPHIA

(1411741411 44014 44	·Z)
MAY 2	PHI 92 @ MIA 106
MAY 4	PHI 103 @ MIA 119
MAY 6	MIA 79 AT PHI 99
MAY 8	MIA 108 @ PHI 116
MAY 10	PHI 85 @ MIA 120
MAY 12	MIA 99 @ PHI 90

BOSTON VS. MILWAUKEE

(BOSTON MON	(4-3)
MAY 1	MIL 101 @ BOS 89
MAY 3	MIL 86 @ BOS 109
MAY 7	BOS 101 @ MIL 103
MAY 9	BOS 116 @ MIL 108
MAY 11	MIL 110 @ BOS 107
MAY 13	BOS 108 @ MIL 95
MAY 15	MIL 81 @ BOS 109

EASTERN CONFERENCE FINALS

MIAMI VS. BOSTON

MAY 17	BOŚ 107 @ MIA 11
MAY 19	BOS 127 @ MIA 10
MAY 21	MIA 109 @ BOS 10
MAY 23	MIA 82 @ BOS 102
MAY 25	BOS 93 @ MIA 80
MAY 27	MIA 111 @ BOS 103
MAY 29	BOS 100 @ MIA 96

WESTERN CONFERENCE FIRST ROUND

PHOENIX VS. NEW ORLEANS

(DUOTAUV.)	MON 4 O						
(PHOENIX WON 4-2)							
APR 17	NOP 99 @ PHO 110						
APR 19	NOP 125 @ PHO 114						
APR 22	PHO 114 @ NOP 111						
APR 24	PHO 103 @ NOP 118						
APR 26	NOP 97 @ PHO 112						
APR 28	PHO 115 @ NOP 109						

DALLAS VS. UTAH

(DALLAS WON	4-2)
APR 16	UTÁ 99 @ DAL 93
APR 18	UTA 104 @ DAL 110
APR 21	DAL 126 @ UTA 118
APR 23	DAL 99 @ UTA 100
APR 25	UTA 77 @ DAL 102
APR 28	DAL 98 @ UTA 96

GOLDEN STATE VS. DENVER

(GOLDEN 3	IAIE WUN 4-1)
APR 16	DEN 107 @ GSW 12
APR 18	DEN 106 @ GSW 12
APR 21	GSW 118 @ DEN 11:
APR 24	GSW 121 @ DEN 12
APR 27	DEN 98 @ GSW 102

MEMPHIS VS. MINNESOTA

(INITIALLING A	
APR 16	MIN 130 @ MEM 117
APR 19	MIN 96 @ MEM 124
APR 21	MEM 104 @ MIN 95
APR 23	MEM 118 @ MIN 119
APR 26	MIN 109 @ MEM 111
APR 29	MEM 114 @ MIN 106

WESTERN CONFERENCE SEMIFINALS

PHOENIX VS. DALLAS

MAY 2	DAL 114 @ PHO 121
MAY 4	DAL 109 @ PHO 129
MAY 6	PHO 94 @ DAL 103
MAY 8	PHO 101 @ DAL 111
MAY 10	DAL 80 @ PHO 110
MAY 12	PHO 86 @ DAL 113
MAY 15	DAL 123 @ PHO 90

MEMPHIS VS. GOLDEN STATE (GOLDEN STATE WON 4-2)

GOLDLIN) IMIL WON 4-2)
//AY 1	GSW 117 @ MEM 116
AAY 3	GSW 101 @ MEM 106
ЛАҮ 7	MEM 112 @ GSW 142
/AY 9	MEM 98 @ GSW 101
//AY 11	GSW 95 @ MEM 134
ΔV 13	MEM 96 @ GSW 110

WESTERN CONFERENCE FINALS

GOLDEN STATE VS. DALLAS

(GOLDEN S	TATE WON 4-1)
MAY 18	DAL 87 @ GSW 112
MAY 20	DAL 117 @ GSW 120
MAY 22	GSW 109 @ DAL 10
MAY 24	GSW 109 @ DAL 119
MAY 26	DAL 110 @ GSW 120

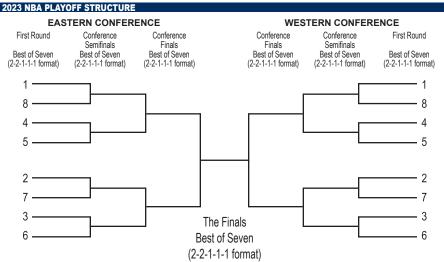
2022 NBA FINALS

GOLDEN STATE VS. BOSTON

(GOLDEN S	TATE WON 4-2)
JUNE 2	BOS 120 @ GSW 108
JUNE 5	BOS 88 @ GSW 107
JUNE 8	GSW 100 @ BOS 116
JUNE 10	GSW 107 @ BOS 97
JUNE 13	BOS 94 @ GSW 104
JUNE 16	GSW 103 @ BOS 90



2022 NBA PLAYOFF STRUCTURE/ATTENDANCE



Eight teams from each conference qualify for the NBA Playoffs. The three division winners and the team with the next-best record from each conference will receive the top four seeds and will be ranked Nos. 1-4 according to their regular-season records. The remaining four teams in each conference will be seeded 5-8 according to their won-lost records. The Play-In Tournament will determine the teams that will fill the seventh and eighth playoff seeds in each conference. The Play-In Tournament, which will take place after the regular season and before the first round of the playoffs, will include the teams with the seventh-highest through the tenth-highest winning percentages in each conference. In each round of the playoffs, the team with the better regular-season won-lost record gets the home-court advantage. All rounds of the playoffs are a best-of-seven series. Each best-of-seven series will play 2-2-1-1-1 format.

2021-22 FINAL REGULAR	SEASON AT	TENDANCE				
	HOME ATTENDANCE ROAD ATTENDANCE					
TEAM	G	ATT	AVG	G	ATT	AVG
Atlanta Hawks	41	672,742	16,408	40	682,933	17,073
Boston Celtics	41	785,396	19,156	41	720,930	17,584
Brooklyn Nets	41	711,539	17,355	41	715,726	17,457
Charlotte Hornets	41	700,755	17,092	40	700,136	17,503
Chicago Bulls	41	856,148	20,882	40	727,959	18,199
Cleveland Cavaliers	41	758,228	18,493	41	702,513	17,134
Dallas Mavericks	41	809,315	19,739	41	700,772	17,092
Denver Nuggets	41	695,262	16,958	40	674,599	16,865
Detroit Pistons	41	663,556	16,184	41	686,867	16,753
Golden State Warriors	41	740,624	18,064	41	740,187	18,053
Houston Rockets	41	638,977	15,585	41	682,872	16,655
Indiana Pacers	41	588,743	14,360	41	691,096	16,856
Los Angeles Clippers	41	694,005	16,927	40	676,414	16,910
Los Angeles Lakers	41	764,631	18,650	41	745,376	18,180
Memphis Grizzlies	41	646,785	15,775	41	727,354	17,740
Miami Heat	41	804,761	19,628	40	691,795	17,295
Milwaukee Bucks	41	715,581	17,453	41	723,931	17,657
Minnesota Timberwolves	41	657,148	16,028	41	689,275	16,812
New Orleans Pelicans	41	635,941	15,511	39	652,365	16,727
New York Knickerbockers	41	763,484	18,622	40	708,915	17,723
Oklahoma City Thunder	41	610,829	14,898	41	682,160	16,638
Orlando Magic	41	625,401	15,254	41	699,570	17,063
Philadelphia 76ers	41	846,867	20,655	41	680,178	16,590
Phoenix Suns	41	679,252	16,567	40	696,126	17,403
Portland Trail Blazers	41	705,608	17,210	40	662,399	16,560
Sacramento Kings	40	577,583	14,440	41	680,558	16,599
San Antonio Spurs	41	615,588	15,014	40	677,597	16,940
Toronto Raptors	29	547,343	18,874	41	706,580	17,234
Utah Jazz	41	750,546	18,306	40	675,938	16,898
Washington Wizards	41	637,215	15,542	41	696,732	16,993
TOTALŠ	1217	20,899,853	17,173	1217	20,899,853	17,173

NBA OFFICE DIRECTORY



NATIONAL BASKETBALL ASSOCIATION
NBA ENTERTAINMENT
WOMEN'S NATIONAL BASKETBALL ASSOCIATION
NBA G LEAGUE
NBA 2K LEAGUE
BASKETBALL AFRICA LEAGUE
U.S. OFFICES

NEW YORK

Olympic Tower 645 Fifth Avenue New York, NY 10022 Telephone: (212) 407-8000 Fax: (212) 832-3861

NEW JERSEY

100 Plaza Drive Secaucus, NJ 07094 Telephone: (201) 865-1500 Fax: (201) 974-5973

INTERNATIONAL OFFICES

AFRICA

DAKAR

Levels 4 and 5, Serenity Building King Fahd Palace Road Almadies, Dakar Senegal

JOHANNESBURG

9th Floor GreenPark Corner 3 Lower Road Morningside 2196 Johannesburg, South Africa Telephone: +27-100-072-668

LAGOS

6th Floor, Landmark Towers 5B Water Corporation Road Oniru, Lagos State, Nigeria

ASIA/PACIFIC

BEIJING

19th Floor, Office Tower 2, China Central Place No. 79 Jianguo Road, Chaoyang District Beijing, China 100025 Telephone: +86-10-5200-8200 Fax: +86-10-5200-8202

HONG KONG

Room 3101, Lee Gardens One 33 Hysan Avenue Causeway Bay, Hong Kong Telephone: +852-2843-9600 Fax: +852-2536-4808

MANILA

Unit 1701, World Plaza Building 5th Avenue corner 30th Street Bonifacio Global City Taguig, 1634 Philippines Telephone: +632-866-8205

MUMBAI

C-1804, ONE BKC G Block, Bandra Kurla Complex Bandra East, Mumbai - 400051 Telephone: +91-22-6124-6100

SHANGHAI

Unit 2703-2708, 27F, Tower 2 Plaza 66 1266 Nanjing West Road Jing An District Shanghai, China 200040 Telephone: +86-21-6137-2200 Fax: +86-21-6288-9920

CANADA

TORONTO

50 Bay Street, Suite 1402 Toronto, Ontario Canada M5J 3A5 Telephone: (416) 682-2000 Fax: (416) 364-0205

EUROPE & THE MIDDLE EAST

LONDON

Endeavour House 189 Shaftesbury Avenue London, United Kingdom WC2H 8JR Telephone: +44-20-7420-8900

MADRID

47 Leganitos Street 6th Floor 28013 Madrid, Spain Telephone: +34-912-153-573

LATIN AMERICA

RIO DE JANEIRO

Av Borges de Medeiros, 633 Sala 301 – Leblon Rio de Janeiro, RJ, Brazil 22430-041 Telephone: +55-21-3206-6400 Fax: +55-21-2586-6001

MEXICO CITY

Av. Prolongacion Paseo de la Reforma No. 1236, Piso 6 Planta Baja Desarrollo Santa Fe Cuajimalpa De Morelos, Ciudad De Mexico 05348 Telephone: +52-55-9171-7700



NBA G LEAGUE



2021-22 NBA G LEAGUE SHOWCASE CUP STANDINGS

TOT I-TT IAT	'A O LL	HOUL !	,,,,,,,,,,,,,,,,,,,,,,,,,,,,,,,,,,,,,,,	OHOL O	OF OTAIN	DIII									
CENTRAL								SOUTH							
TEAM	W-L	PCT	GB	HOME	ROAD	LAST 10	STREAK	TEAM	W-L	PCT	GB	HOME	ROAD	LAST 10	STREAK
Fort Wayne	9-5	.643		4-2	5-3	6-4	W1	Rio Grande Valley	10-4	.714		5-2	5-2	6-4	W1
Motor City	9-5	.643		3-3	6-2	7-3	L1	Austin	9-5	.643	1.0	4-3	5-2	7-3	W6
Wisconsin	9-5	.643		5-2	4-3	5-5	L2	Birmingham	9-5	.643	1.0	7-1	2-4	7-3	W7
lowa	7-7	.500	2.0	5-2	2-5	4-6	W1	Texas	8-6	.571	2.0	4-3	4-3	4-6	Ĺ1
Cleveland	6-8	429	3.0	4-3	2-5	4-6	L4	Memphis	6-8	.429	4.0	3-4	3-4	4-6	L4
Grand Rapids	5-8	.385	3.5	2-5	3-3	4-6	L4	Lakeland	5-9	.357	5.0	1-6	4-3	4-6	L6
Windy City	2-7	.222	4.5	0-3	2-4	2-7	Ŵ1	Mexico City	4-10	.286	6.0	2-6	2-4	2-8	L2
Sioux Falls	2-10	.167	6.0	2-5	0-5	2-8	Ľ1	Greensboro	4-10	.286	6.0	1-6	3-4	4-6	ĬĬ
Oloun I ulio			0.0			2.0		01001100010		.200	0.0		• .		
EAST								WEST							
TEAM	W-L	PCT	GB	HOME	ROAD	LAST 10	STREAK	TEAM	W-L	PCT	GB	HOME	ROADL	AST 10 STRE	AK
Delaware	14-1	.933		9-0	5-1	10-0	W12	South Bay	10-4	.714		5-2	5-2	7-3	L1
Maine	10-4	.714	3.5	4-4	6-0	7-3	L2	Oklahoma City	10-5	.667	0.5	6-1	4-4	6-4	Ēί
Capital City	7-7	.500	6.5	5-2	2-5	4-6	W1	Agua Caliente	9-5	.643	1.0	3-3	6-2	6-4	W3
College Park	5-9	.357	8.5	3-4	2-5	5-5	W4	G League Ignite	7-7	.500	3.0	2-5	5-2	6-4	L1
Westchester	5-9	.357	8.5	4-2	1-7	5-5	W1	Stockton	7-7	.500	3.0	3-4	4-3	4-6	Ŵ1
Raptors 905	4-8	.333	8.5	3-3	1-5	2-8	L4	Santa Cruz	6-8	429	4.0	2-5	4-3	5-5	W2
Long Island	4-10	.286	9.5	3-4	1-6	3-7	L3	Salt Lake City	4-10	.286	6.0	2-5	2-5	3-7	W2
Long island	4-10	.200	3.0	0-4	1-0	0-1	LU	Odit Lake Oity	4-10	.200	0.0	2-0	2-0	0-1	117

2021-22 NBA G LEAGUE SHOWCASE CUP RESULTS

QUARTERFINALS

(Single Elimination) Sunday, December 19

- South Bay Lakers defeat Wisconsin Herd, 119-112
- Delaware Blue Coats defeat Fort Wayne Mad Ants, 126-101
- · Oklahoma City Blue defeat Rio Grande Valley Vipers, 119-113 (OT) Motor City Cruise defeat Maine Celtics, 116-103

SEMIFINALS

(Single Elimination) Tuesday December 21

- Oklahoma City Blue defeat Motor City Cruise, 99-97
 Delaware Blue Coats defeat South Bay Lakers, 122-108

FINALS

(Single Elimination)
Wednesday, December 22
Delaware Blue Coats defeat Oklahoma City Blue, 104-96

2021-22 NBA G LEAGUE FINAL REGULAR SEASON STANDINGS

G LEAGUE EASTERN CONFERENCE						G LEAGUE WESTERN CONFERENCE									
Team	W-L	Pct	GB	Home	Road	Last10	Streak	Team	W-L	Pct	GB	Home	Road	Last10	Streak
Raptors 905	24-8	.750		13-3	11-5	8-2	Won 1	Rio Grande Valley	24-10	.706		12-6	12-4	6-4	Lost 2
Delaware	22-10	.688	2	12-4	10-6	6-4	Won 2	Agua Caliente	22-11	.667	1.5	10-8	12-3	7-3	Won 3
Motor City	22-10	.688	2	11-3	11-7	6-4	Won 2	South Bay	21-11	.656	2	9-7	12-4	6-4	Won 2
Capital City	21-10	.677	2.5	11-5	10-5	6-3	Lost 1	Birminghám	18-14	.562	5	12-6	6-8	6-4	Won 5
College Park	20-13	.606	4.5	10-6	10-7	10-0	Won 11	Texas	19-15	.559	5	9-9	10-6	8-2	Won 2
Long Island	18-15	.545	6.5	11-5	7-10	3-7	Lost 1	lowa	15-17	.469	8	7-7	8-10	5-5	Won 2
Grand Rapids	17-15	.531	7	9-9	8-6	4-5	Lost 3	Santa Cruz	15-17	.469	8	8-8	7-9	5-5	Won 5
Westchester	17-15	.531	7	12-5	5-10	5-5	Lost 1	Stockton	15-18	.455	8.5	10-8	5-10	4-6	Lost 5
Fort Wayne	17-17	.500	8	9-7	8-10	6-4	Won 1	Memphis	15-19	.441	9	5-11	10-8	6-4	Lost 1
Maine '	16-16	.500	8	11-5	5-11	6-4	Lost 1	Oklahoma City	15-20	.429	9.5	8-9	7-11	3-7	Lost 2
Windy City	15-19	.441	10	11-6	4-13	4-6	Won 1	Austin	13-19	.406	10	7-7	6-12	1-9	Lost 7
Lakeland	11-21	.344	13	7-8	4-13	4-6	Won 2	Sioux Falls	14-21	.400	10.5	7-10	7-11	3-7	Lost 3
Greensboro	9-24	.273	15.5	6-10	3-14	3-7	Lost 3	Salt Lake City	9-23	.281	14	6-9	3-14	3-7	Won 1
Wisconsin	8-24	.250	16	5-12	3-12	0-10	Lost 11	•							
Cleveland	6-26	.188	18	5-12	1-14	2-8	Lost 1								

2021-22 NBA G LEAGUE POSTSEASON RESULTS

FIRST ROUND

(Single Elimination) Tuesday, April 5

- Capital City Go-Go defeats College Park Skyhawks, 131-122
 Delaware Blue Coats defeat Long Island Nets, 133-16
- Texas Legends defeat Birmingham Squadron, 115-100
- South Bay Lakers defeat Santa Cruz Warriors, 134-123

CONFERENCE SEMIFINALS

(Single Elimination) Thursday, April 7

- Raptors 905 defeat Capital City Go-Go, 131-126 (OT)
- Rio Grande Valley Vipers defeat, Texas Legends, 120-103
 Agua Caliente Clippers defeat South Bay Lakers, 112-110

Friday, April 8

Delaware Blue Coats defeat Motor City Cruise, 124-116

CONFERENCE FINALS

(Single Elimination)

Rio Grande Valley Vipers defeat Agua Caliente Clippers, 125-114

Sunday, April 10

Delaware Blue Coats defeat Raptors 905, 143-139

FINALS (Best of Three)

Rio Grande Valley Vipers defeat Delaware Blue Coats, 145-128

Thursday, April 14

Rio Grande Valley Vipers defeat Delaware Blue Coats, 131-114

2021-22 NBA G LEAGUE REGULAR SEASON STATISTICAL LEADERS

SCORING AVERAGE G Carsen Edwards, SLC 31 Craig Randall, LIN 27 Mason Jones, SBL 28 Chris Clemons, MNE 26 Justin Tillman, CPS 28 Cat Barber, CPS 28 Justin Jackson, TEX 28	262 250 210 281 238	FT P1 72 83 39 72 93 71 59 62 57 65 70 64 68 62	30 26.8 20 26.7 13 25.5 20 23.8 57 23.5 14 23.0	REBOUNDS PER GAME Petr Cornelie, GRG Justin Tillman, CPS Devontae Cacok, AUS Shevon Thompson, ACC Kai Jones, GBO Cheick Diallo, MCC Zylan Cheatham, SLC-BI		G 25 28 23 26 24 32 23	OFF DEF 62 259 143 181 69 194 127 165 68 195 93 255 45 202	TOT 321 324 263 292 263 348 247	AVG 12.8 11.6 11.4 11.2 11.0 10.9	ASSISTS PER GAME Derrick Walton, MCC Ahmad Caver, MHU Carlik Jones, TEX Cat Barber, CPS Mac McClung, WCB-SBL Jared Harper, BIR Kendall Smith, SCW	G 25 29 33 28 27 23 25	AST 236 241 270 227 206 173 188	9.4 8.3 8.2 8.1 7.6 7.5 7.5
Gabe York, FWN Max McClung, WCB-SBL Javonte Smart, WS-SXF Zorlik, Janes, TEX Rayjon Tucker, WIS Zorlik Janes, TEX Rayjon Tucker, WIS Zorenon Young, MHU-CLC Sharl Buchanan, MHU John Sharl Buchanan, MHU John Sharl Buchanan, MHU Max	210 160 187 255 194 202 226 169 247 258 231	65 74 69 58 66 48 52 52 109 69 71 52 64 64 57 49 75 66 65 64 65 67 37 58	34 21.6 38 21.2 28 21.1 36 21.1 36 21.1 39 21.1 26 21.0 45 20.8 39 20.3 41 20.0 70 19.7	Tacko Fall, CLC Jaime Echenique, CAP Yoeli Childs, SLC Micah Potter, SXF Marko Simonovic, WCB Isaac Bonga, RAP Moses Wright, ACC-TEX Minond Wabengele, RGI Dewan Hernandez, WES Nate Hinton, FWN LJ. Figueroa, SCW Selom Mawugbe, SCW Emanuel Terry. STO	/	26 28 23 33 28 24 29 25 32 33 32 23 29	106 170 112 175 84 151 105 223 92 182 62 166 81 190 89 143 74 220 72 221 84 198 58 141 76 174	276 287 235 328 274 228 271 232 294 293 282 199 250	10.6 10.3 10.2 9.9 9.8 9.5 9.3 9.3 9.2 8.9 8.8 8.7 8.6	Devon Dotson, WCB Zavier Simpson, OKL Ashton Hagans, RAP Joel Ayavi, CAP Hassani Cravelt, LAK Shaquille Harrison, DEL Walter, Lemon Jr., FWN Matt Coleman, STO Craig Randall, LIN Chris Clemons, MNE Joe Chealey, GBO Mason Jones, SBL	25 35 27 29 32 27 32 32 27 26 28 28	177 237 181 192 208 173 205 202 170 163 171 171	7.1 6.8 6.7 6.6 6.5 6.4 6.3 6.3 6.3 6.1 6.1
FIELD GOAL PCT. FG Tackor Fall, CLC 166 Shevon Thompson, ACC 117 Iyler Cook, WCB 124 Emanuel Terry, STO 181 Zach Hankins, BIR 183 Cheick Diallo, MCC 195 Charles Bassey, DEL 133 Jeremiah Tilmon, LAK 133 Jey Huff, SBL 184 Yofel Childs, SLC 156	FGA 5 216 1 205 8 190 1 270 3 274 5 293 3 205 0 202 4 287	PCT .764 .688 .674 .670 .668 .666 .649 .644 .641	3-PT FIELI Jodie Meel Lindy Wat Devin Can Micah Pott Quinn Coo Jalen Crutt Jeff Dowtin Tyrone Wa Nik Stausk	D GOAL PCT. IS, RAP ers, OKL lady, LAK er, SXF k, STO her, GBO WIS-LAK	3FG 32 42 59 49 33 99 38 47 56 55	3GA 66 87 126 111 75 227 88 109 130 129	PCT .485 .483 .468 .441 .440 .436 .432 .431 .431 .426	250	FREE TH Jordan So Joe Chea Darius Ad Myles Por Joe Young Cassius V Quinndan Justin And Mac McC	ROW PCT. hakel, CAP ley, GBO ams, BIR-FWN well, DEL	FT 49 71 64 52 50 48 55 77 69 68	FTA 53 77 70 57 56 54 62 87 78	PCT .925 .922 .914 .912 .893 .889 .887 .885 .885
STEALS PER GAME Trevelin Queen, RGV 19 Gabe York, FWN 40 Darius Adams, BIR-FWN 10 Nate Hinton, FWN 10 Shaquille Harrison, DEL 27 Devon Dotson, WCB 10 Eraxton Key, DEL 24 Ashton Hagans, RAP 27 Jordan Goodwin, CAP 27 Ahmad Caver, MHU 29 Ahmad Caver, MHU 29	60 83 61 70 56 50 48 50 57 53	AVG 3.2 2.4 2.3 2.1 2.0 2.0 1.9 1.8 1.8	Tacko Fall, Jay Huff, S EJ Onu, TE Selom May Kai Jones,	BL IX-MHU wugbe, SCW GBO ght, ACC-TEX n, AUS y, DEL LAK vis, GBO	G 26 28 26 23 24 29 31 24 29 32 32	BLK 71 68 56 47 49 53 52 39 46 47	2.7 2.4 2.2 2.0 2.0 1.8 1.7 1.6 1.5 1.5		Craig Rar Gabe Yorl Nate Hinti Mason Jo Javonte S Ahmad Co Justin Jac Jared Wil:	r, FWN nn, FWN nes, SBL mart, WIS-SXF aver, MHU kson, TEX son-Frame, SLC ung, WCB-SBL r, CPS	G 27 34 33 28 25 29 28 32 27 28 28 28	MIN 1102 1292 1241 1043 920 1063 1016 1158 976 1012 1012	AVG 40.8 38.0 37.6 36.8 36.7 36.3 36.2 36.2 36.1 36.1

2021-22 NBA G LEAGUE AWARD WINNERS

Most Valuable Player: Trevelin Queen (Rio Grande Valley Vipers) Dennis Johnson Coach of the Year: Mahmoud Abdelfattah (Rio Grande Valley Vipers) Defensive Player of the Year: Shaquille Harrison (Delaware Blue Coats) Rookie of the Year: Mac McClung (South Bay Lakers) Jason Collier Sportsmanship Award: Andre Ingram (South Bay Lakers)

Most Improved Player: Craig Randall II (Long Island Nets) Basketball Executive of the Year: Travis Stockbridge (Rio Grande Valley Vipers) Finals MVP: Trevelin Queen (Rio Grande Valley Vipers) Showcase MVP: Jarron Cumberland (Delaware Blue Coats)

2021-22 ALL-NBA G LEAGUE ALL-SHOWCASE TEAM

Cat Barber- College Park Skyhawks Paris Bass - South Bay Lakers Jarron Cumberland - Delaware Blue Coats Cheick Diallo - Motor City Cruise D.J. Wilson - Oklahoma City Blue

2021-22 ALL-NBA G LEAGUE TEAMS FIRST TEAM

Justin Anderson - Fort Wavne Mason Jones - South Bay Trevelin Oueen - Rio Grande Justin Tillman - College Park Moses Wright - Texas

SECOND TEAM

Cat Barber - College Park Charles Bassey - Delaware Braxton Key - Delaware Sahen Lee - Motor City Reggie Perry - Raptors 905

THIRD TEAM

Luka Garza – Motor City Jared Harper - Birmingham Justin Jackson - Texas Carlk Iones - Texas Anthony Lamb - Rio Grande

2021-22 ALL-NBA G LEAGUE ALL-ROOKIE TEAM

Charles Bassey - Delaware Luka Garza - Motor City Carlike Jones - Texas Mac McClung - South Bay Micah Potter - Sioux Falls

2021-22 ALL-NBA G LEAGUE ALL-DEFENSIVE TEAM

Charles Bassey - Delaware Braxton Key - Delaware Tacko Fall - Cleveland Shaquille Harrison - Delaware Trevelin Queen - Rio Grande

NBA G LEAGUE TEAM DIRECTORY



NBA G League Office

Olympic Tower, 645 5th Avenue; New York, NY 10022 Media Relations: Sam Hoffman (shoffman@nba.com) and Devon Garden (dgarden@nba.com)

AUSTIN SPURS

1717 Scottsdale Drive, Suite 155, Cedar Park, TX 78641 Arena: H-E-B Center at Cedar Park Tel: (512) 236-8333 Media Relations Contact: Amanda Janczak (ajanczak@ spurs.com)

NBA Affiliation: San Antonio

BIRMINGHAM SQUADRON 950 22nd Street N, Suite 925, Birmingham, AL 35203

Tel: (256) 708-0281 Media Relations Contact: Dawson Boyd (Dawson.Boyd@

pelicans.com)
NBA Affiliation: New Orleans

NBA Affiliation: New Orleans

CAPITAL CITY GO-GO

1100 Oak Drive SE, Washington, DC 20032 Arena: Ent. & Sports Arena in Congress Hts. Tel: (202) 318-5278 Media Relations Contact: Matt Quinn (mquinn)

monumentalsports.com)
NBA Affiliation: Washington

CLEVELAND CHARGE

1 Center Court, Cleveland, OH, 44115 Arena: Cleveland State University Wolstein Center Tel: (216) 420-2730

Media Relations Contact: Sean Wyatt (SWyatt@cavs. com)

NBA Affiliation: Cleveland

COLLEGE PARK SKYHAWKS

101 Marietta Street NW, Suite 1100, Atlanta, GA 30303 Arena: Gateway Center Arena at College Park Tel: (404) 878-3800 Media Relations Contact: Jerome Schwich (Jerome.

schwich@cpskyhawks.com)
NBA Affiliation: Atlanta

DELAWARE BLUE COATS

401 Garasches Lane, Wilmington, DE 19801 Arena: Chase Fieldhouse Tel: (302) 504-7587 Media Relations Contact: Alex Yoh (alexyoh@76ers.com

and BlueCoatsPR@76ers.com)
NBA Affiliation: Philadelphia

FORT WAYNE MAD ANTS

347 West Berry Street, Suite, 200A, Fort Wayne, IN 46802 Arena: Allen County War Memorial Coliseum Tel: (260) 702-9561 Media Relations Contact: Dan Vance (dvance@

ftwaynemadants.com) NBA Affiliation: Indiana

NBA G LEAGUE IGNITE

200 S Green Valley Parkway, Henderson, NV 89012 Arena: The Dollar Loan Center Media Relations Contact: Mara Rudolph (mrudolph@

nba.com) NBA Affiliation: None

GRAND RAPIDS GOLD

130 Fulton Street W, Grand Rapids, MI 49503
Arena: Van Andel Arena
Tei: (616) 330-4881
Media Relations Contact: Shanee Marvin (smarvin@nbagrandrapids.com) and Brittney Whitefield
(bwhitefieli@Obhagrandrapids.com)

NBA Affiliation: Denver GREENSBORO SWARM

2411 B West Gate City Boulevard, Greensboro, NC 27403 Arena: Fieldhouse at the Greensboro Coliseum Complex Tel: (336) 907-3608 Media Relations Contact: Kaila Lewis (Klewis@goswarm.com) NBA Affiliation: Charlotte IOWA WOLVES

730 3rd Street, Des Moines, IA 50309 Arena: Wells Fargo Arena Tel: (315) 564-8550 Media Relations Contact: John Meyer (john.meyer@ iawolves.com) NBA Affiliation: Minnesota

LAKELAND MAGIC

701 W Lime Street, Lakeland, FL 33815 Arena: RP Funding Center Tet: (863) 825-3259 Media Relations Contact: Owen Fasolas (ofasolas@ lakelandmagic.com) NBA Affiliation Orlando

LONG ISLAND NETS

1255 Hempstead Turnpike, Uniondale, New York 11553 Arena: Nassau Colliseum Tel: (316) 654-8199 Media Relations Contact: Patricia Douglas (pdouglas@bseglobal.net) NBA Affiliation: Irrooklyn

MAINE CELTICS

550 Forest Avenue, Portland, ME 04012 Arena: Portland Exposition Building Tel: (207) 210-6655 Media Relations Contact: Evans Boston (EBoston@

maineceltics.com) NBA Affiliation: Boston

MEMPHIS HUSTLE 191 Beale Street, Memphis, TN 38103 Arena: Landers Center Tei: (901) 205-1234 Media Relations Contact: Corey Moore (Cmoore@ grizzlies.com)

NBA Affiliation: Memphis
MEXICO CITY CAPITANES

Av. de las Granjas 800, Santa Barbara, Azcapotzalco, 02230, Mexico City, Mexico Arena: Arena Cividad de México Tet: +5255 644 6100 Media Relations Contact: Adriana Barrón (abarron@canidans my).

NBA Affiliation: None

MOTOR CITY CRUISE
1290 West Warren Avenue, Detroit, MI 48201
Arena: Wayne State Fieldhouse
Tel: (417) 33-1-0002
Media Relations Contact: Kevin Grigg (KGrigg@ pistons.com)
NBA Affiliation: Detroit

OKLAHOMA CITY BLUE

OKLAHOMA GITY BLUE 208 Thunder Drive, Oklahoma City, OK 73102 Arena: Paycom Center Fil: (405) 208-4800 Media Relations Contact: Heather Ward (Hward@ okcthunder.com) MBA Affiliation: Oklahoma City

NBA Affiliation: Oklahoma C ONTARIO CLIPPERS

9680 Haven Avenue #120, Rancho Cucamonga, CA 91730 Arena: Toyota Arena Taf: (909) 466-9090 Media Relations Contact: Cooper Dzierzanowski (odzierzanowski@clippers.com) NBA Affiliatori. LA Clipoers

RAPTORS 905

5600 Rose Cherry Place, Mississauga, ON L4Z4B6 Arena: Paramount Fine Foods Centre Tel: (416) 815-5600 Media Relations Contact: Safia Hersi (SHersi@ raptors905.com) NBA Affiliation: Toronto RIO GRANDE VALLEY VIPERS

4421 N. McColl Road, McAilen, TX 78504 Arena: Bert Ogden Arena Eri: (956) 150-762 Media Relations Contact: Juanita Maldonado (juanita@ (gvipers.com) NBA Affiliation: Houston

SALT LAKE CITY STARS

3200 S Decker Lake Drive, West Valley City, UT 84119 Arena: Maverik Center Tel: (801) 325-7827 Media Relations Contact: Derek Ahrnsbrak (derek. ahrnsbrak@sicstars.com) NBA Affiliain: Ultah

SANTA CRUZ WARRIORS

903 Pacific Avenue, Suite 101, Santa Cruz, CA 95060 Arena: Kaiser Permanente Arena Tel: (503) 704-6328 Media Relations Contact: Anna Burleson (aburleson@ warriors.com) NBA Affiliation: Golden State

SIOUX FALLS SKYFORCE

2131 South Minnesota Avenue, Sioux Falls, SD 57105 Arena: Sanford Pentagon Tal: (605) 322-6055 Media Relations Contact: Nick Robinson (nick@ skyforceonline.com) NBA Affiliation: Miami

SOUTH BAY LAKERS

2275 East Mariposa Avenue, El Segundo, CA 90245 Arena: UCLA Health Training Center Tel: (310) 426-6000 Media Relations Contact: Cole Knox (cknox@sb-lakers.

NBA Affiliation: Los Angeles Lakers

STOCKTON KINGS

AUOL East Main Street, Suite 760 Stockton, CA 95202 Arena: Stockton Arena TEI: (888) 564-7209 Media Relations Contact: Avery Jacobs (Ajacobs@ Kings.com) NBA Affiliation: Sacramento

TEXAS LEGENDS

TEXAS LECENDS 2601 Avenue of the Stars, Suite 300, Frisco, TX 75034 Arena: Comerica Centler 161, (214) 489-0822 Media Relations Contact: Britney Wynn (bwynn@ texlegends.com) NBA Affiliation: Dallas

WESTCHESTER KNICKS

WESTURES TEX NIULAS.

711 Old Saw Mill River Road, Tarrytown, NY 10591
Arena: Total Mortgage Arena
Tel: (212) 485-7116
Media Relations Contact: Ajah Hawley-Alexander (Ajah.
Hawley-Alexander@msgsports.com)
NBA Affiliation: New York

WINDY CITY BULLS

5333 Prairie Stone Parkway, Hoffman Estates, IL 60192 Arena: NOW Arena Tel: (847) 386-7070 Media Relations Contact: Kyle Brown (kylebrown@ bulls.com) NBA Affiliation: Chicago

WISCONSIN HERD

549 High Avenue, Oshkosh, WI 54901 Arena: Oshkosh Arena Tcl: (220) 233-4374 Media Relations Contact: Jamie Winsted (jamie.winsted@ wisconsinherd.com/ NBA Affiliation: Milwaukee

ALL-TIME RECORDS



YEAR-BY-YEAR RECORD

2018-19 2019-20 2020-21 2021-22	27-14 23-14 10-26 12-29 354-203	22-19 21-14 12-24 12-29 274-281	0-0 0-0 0-0 0-0 0-0	49-33 44-28 22-50 24-58 628-484
2019-20 2020-21	23-14 10-26	21-14 12-24	0-0 0-0	44-28 22-50
2019-20	23-14	21-14	0-0	44-28
2018-19	27-14	22-19	0-0	49-33
0040 40	27-14	22.40	0.0	10.00
2017-18	27-14	21-20	0-0	48-34
2016-17	28-13	19-22	0-0	47-35
2015-16	32-9	23-18	0-0	55-27
2014-15	29-12	16-25	0-0	45-37
2013-14	34-7	25-16	0-0	59-23
2012-13	34-7	26-15	0-0	60-22
2011-12	26-7	21-12	0-0	47-19
2010-11	30-11	25-16	0-0	55-27
2009-10	27-14	23-18	0-0	50-32
2008-09	15-26	8-33	0-0	23-59
Season	Home	Road	Neutral	Overall
	2008-09 2009-10 2010-11 2011-12 2012-13 2013-14 2014-15 2015-16 2016-17 2017-18	2008-09 15-26 2009-10 27-14 2010-11 30-11 2011-12 26-7 2012-13 34-7 2013-14 34-7 2014-15 29-12 2015-16 32-9 2016-17 28-13 2017-18 27-14	2008-09 15-26 8-33 2009-10 27-14 23-18 2010-11 30-11 25-16 2011-12 26-7 21-12 2012-13 34-7 26-15 2013-14 34-7 25-16 2014-15 29-12 16-25 2015-16 32-9 23-18 2016-17 28-13 19-22 2017-18 27-14 21-20	2008-09 15-26 8-33 0-0 2009-10 27-14 23-18 0-0 2010-11 30-11 25-16 0-0 2011-12 26-7 21-12 0-0 2012-13 34-7 26-15 0-0 2013-14 34-7 25-16 0-0 2014-15 29-12 16-25 0-0 2015-16 32-9 23-18 0-0 2016-17 28-13 19-22 0-0 2017-18 27-14 21-20 0-0

COACHES	YEAR-BY-YEAR					
SEASON		COACH	W-L	PCT	FINISH	PLAYOFFS PCT
2008-09	P.J. Carlesimo	1-12				
	Scott Brooks	22-47				
	Total	23-59	.280	5th/Northwest	Did not qualify	•
2009-10	Scott Brooks	50-32	.610	4th/Northwest	2-4	.333
2010-11	Scott Brooks	55-27	.671	1st/Northwest	9-8	.529
2011-12	Scott Brooks	47-19	.712	1st/Northwest	13-7	.650
2012-13	Scott Brooks	60-22	.732	1st/Northwest	5-6	.455
2013-14	Scott Brooks	59-23	.720	1st/Northwest	10-9	.526
2014-15	Scott Brooks	45-37	.549	2nd/Northwest	Did not qualify	
2015-16	Billy Donovan	55-27	.671	1st/Northwest	11-7	.611
2016-17	Billy Donovan	47-35	.573	2nd/Northwest	1-4	.200
2017-18	Billy Donovan	48-34	.585	T-2nd\Northwest	2-4	.333
2018-19	Billy Donovan	49-33	.598	4th/Northwest	1-4	.200
2019-20	Billy Donovan	44-28	.611	2nd/Northwest	3-4	.428
2020-21	Mark Daigneault	22-50	.306	5th/Northwest	Did not qualify	
2021-22	Mark Daigneault	24-58	.293	5th/Northwest	Did not qualify	
TOTALS		628-484	.565		57-57	.500

COACHES OVERALL RECORDS									
COACH	REGULAR SEASON RECORD	PCT	PLAYOFF RECORD	PCT					
P.J. Carlesimo	1-12	.077	0-0						
Scott Brooks	338-207	.620	39-34	.534					
Billy Donovan	243-157	.608	18-23	.439					
Mark Daigneault	46-108	.299	0-0						
TOTALS	628-484	.565	57-57	.500					

ON OPENING NIGHT



DATE	OPPONENT	RESULT	SCORE
*10/29/08	Milwaukee	L	87-98
*10/28/09	Sacramento	W	102-89
*10/27/10	Chicago	W	106-95
*12/25/11	Orlando	W	97-89
11/2/12	Portland	W	106-92
11/3/13	Phoenix	W	103-96
11/1/14	Denver	W	102-91
*10/28/15	San Antonio	W	112-106
10/28/16	Phoenix	W	113-110 (OT)
*10/19/17	New York	W	105-84
10/21/18	Sacramento	L	120-131
10/25/19	Washington	L	85-97
12/28/20	Utah	L	109-110
10/24/21	Philadelphia	L	115-103
*Season Openin	g Games (8-6)		

DATE	OPPONENT	RESULT	SCORE
11/1/08	Houston	L	77-89
10/30/09	Detroit	W	91-83
10/29/10	Detroit	W	105-104
12/26/11	Minnesota	W	104-100
*11/1/12	San Antonio	L	84-86
*10/30/13	Utah	W	101-98
*10/29/14	Portland	L	89-106
10/30/15	Orlando	W	139-136 (2OT)
*10/26/16	Philadelphia	W	103-97
10/21/17	Utah	L	87-96
*10/16/18	Golden State	L	108-100
*10/23/19	Utah	L	95-100
*12/26/20	Charlotte	W	109-107
*10/20/21	Utah	L	107-86



OPENING NIGHT STARTING LINEUPS

2008	Earl Watson Kevin Durant Johan Petro Jeff Green Nick Collison	2009 Russell Westbrook Thabo Sefolosha Kevin Durant Jeff Green Nenad Krstic	2010	Russell Westbrook Thabo Sefolosha Kevin Durant Jeff Green Nenad Krstic	2011	Russell Westbrook Thabo Sefolosha Kevin Durant Serge Ibaka Kendrick Perkins
2012	Russell Westbrook Thabo Sefolosha Kevin Durant Serge Ibaka Kendrick Perkins	2013 Reggie Jackson Thabo Sefolosha Kevin Durant Serge Ibaka Kendrick Perkins	2014	Russell Westbrook Andre Roberson Perry Jones Serge Ibaka Steven Adams	2015	Russell Westbrook Andre Roberson Kevin Durant Serge Ibaka Steven Adams
2016	Russell Westbrook Andre Roberson Domantas Sabonis Victor Oladipo Steven Adams	2017 Russell Westbrook Andre Roberson Paul George Carmelo Anthony Steven Adams	2018	Russell Westbrook Terrance Ferguson Paul George Patrick Patterson Steven Adams	2019	Chris Paul Shai Gilgeous-Alexander Terrance Ferguson Danilo Gallinari Steven Adams
2020	Shai Gilgeous-Alexander George Hill Luguentz Dort Darius Bazley Al Horford	2021 Shai Gilgeous-Alexander Darius Bazley Luguentz Dort Josh Giddey Derrick Favors				

	ON OPENING NIGHT

Russell Westbrook	9	Steven Adams	6	Serge Ibaka	5
IZ. 1. DI	0	The base Outstands	_		

HIGH/LOW SCORING GAMES - WIN/LOSS STREAKS



HIGHES	ST SCORING G	AMES		OPPON	IENT HIGHEST
Points	Opponent	Date	Result	Points	Opponent
149	Minnesota	3/23/2013	W, 149-140 (2OT)	154	at San Antonio
148	Utah	2/22/2019	W, 148-147 (2OT)	152	at Memphis
148	at Cleveland	1/20/2018	W, 148-124	152	Indiana
147	at San Antonio	1/10/2019	L, 147-154 (2OT)	147 147	Golden State
140	Atlanta	1/24/2020	W, 140-111	147	Brooklyn Utah
139	Minnesota	12/6/2019	W, 139-127 (OT)	142	Milwaukee
139	At Orlando	10/30/2015	W, 139-136 (2OT)	142	at Atlanta
139	at Utah	4/6/2010	L, 139-140	140	at Phoenix
138	at Minnesota	4/15/2015	W, 138-113	140	Minnesota
137	Memphis	4/11/2018	W. 137-123	140	at Utah
137	Phoenix	12/31/2014	W, 137-134 (OT)	140	at Phoenix
134	at Portland	3/28/22	W. 134-131	138	Minnesota
134	at Washington	11/2/2018	W, 134-111	138	at L.A. Clippers
133	at L.A. Lakers	1/3/2018	W. 133-96	138 137	L.A. Lakers at Utah
132	at Minnesota	4/7/2019	W, 132-126	137	at Houston
132	Orlando	2/5/2019	W, 132-122	136	Atlanta
132	at Toronto	3/18/2018	W, 132-125	136	at Golden State
132	at Sacramento		W, 132-113	136	Houston
132	at Denver	11/25/2016	W, 132-129 (OT)	136	at Portland
	2.7 2 011101		, (0.)	136	at Orlando

OPPON	IENT HIGHEST	SCORING (GAMES
Points	Opponent	Date	Result
154	at San Antonio	1/10/2019	L, 147-154 (2OT)
152	at Memphis	12/2/21	L, 152-79
152	Indiana	5/1/2021	L, 95-152
147	Golden State	4/14/2021	L, 109-147
147	Brooklyn	1/29/2021	L. 125-147
147	Utah	2/22/2019	W, 148-147 (2OT)
142	Milwaukee	3/8/22	L, 142-115 ` ´
142	at Atlanta	1/15/2019	L, 126-142
140	at Phoenix	4/2/2021	L, 103-140s
140	Minnesota	3/23/2012	W, 149-140 (2OT)
140	at Utah	4/6/2010	L, 139-140 (OT)
140	at Phoenix	2/20/2009	L, 118-140
138	Minnesota	3/4/22	L, 138-101
138	at L.A. Clippers	4/10/22	L, 138-88
138	L.A. Lakers	1/17/2019	L, 128-138 (OT)
137	at Utah	4/6/22	L, 137-101
137	at Houston	3/26/2017	L, 125-137
136	Atlanta	3/30/22	L, 136-118
136	at Golden State	5/8/2021	L, 97-136
136	Houston	2/1/2021	L, 106-136
136	at Portland	11/27/2019	L, 119-136
136	at Orlando	10/30/2015	W, 139-136 (2OT)

LOWEST SCORING GAMES					
Points	Opponent	Date	Result		
65	Houston	11/16/2014	L, 65-69		
72	Portland	4/3/2009	L, 72-107		
74	Portland	11/1/2009	L, 74-83		
74	at San Antonio	1/1/2011	L, 74-101		
74	at Memphis	1/31/2015	L, 74-85		
77	at Houston	11/1/2008	L, 77-89		
77	at LA Clippers	4/16/2012	L, 77-92		
78	at Dallas	3/3/2021	L, 78-87		
78	San Antonio	3/16/2009	W, 78-76		
78	at Milwaukee	11/11/2014	L, 78-85		

OPPONENT LOWEST SCORING GAMES					
Points	Opponent	Date	Result		
69	at Chicago	10/28/2017	W, 101-69		
69	Houston	11/16/2014	L, 65-69		
69	at Phoenix	2/10/2013	W, 97-69		
69	Charlotte	11/26/2012	W, 114-69		
72	Chicago	2/24/2013	W, 102-72		
73	Utah	11/24/2013	W, 95-73		
74	Miami	1/17/2016	W, 99-74		
74	New Orleans	2/27/2013	W, 119-74		
74	at Brooklyn (NJN)	1/21/2012	W, 84-74		
74	Orlando	11/8/2009	W, 102-74		
74	Philadelphia	3/8/2009	W, 89-74		
75	Miami	3/22/2015	W, 93-75		
75	Charlotte	12/26/2014	W, 98-75		
75	at Indiana	4/5/2013	W, 97-75		
75	Toronto	4/8/2012	W, 91-75		
75	at Cleveland	3/13/2011	W, 95-75		
75	L.A. Lakers	3/26/2010	W. 91-75		

STREAK	COACH	DATES OF STREAK	END OF STREAK	STREAK ENDED BY	SCORE
12	Scott Brooks	11/16/12 to 12/19/12	12/20/12	at Minnesota	93-99
0	Scott Brooks	1/16/14 to 1/31/14	2/1/14	at Washington	81-96
1	Scott Brooks	12/6/13 to 12/21/13	12/22/13	Toronto	98-104
9	Scott Brooks	1/29/10 to 2/21/10	2/23/10	Phoenix	102-104
3	Billy Donovan	1/13/18 to 1/28/18	1/30/18	at Washington	96-102
3	Billy Donovan	3/14/16 to 3/28/16	3/29/16	at Detroit	82-88
3	Scott Brooks	11/16/13 to 12/3/13	12/4/13	at Portland	104-111

LONGEST LOSING STREAKS							
STREAK	COACH	DATES OF STREAK	END OF STREAK	STREAK ENDED BY	SCORE		
14	Mark Daigneault	4/2/21 to 4/26/21	4/27/21	Boston	119-115		
14	P.J. Carlesimo/Scott Brooks	11/5/08 to 11/28/08	11/29/08	Memphis	111-103		
10	Mark Daigneault	3/4/22 to 3/21/22	3/23/22	Orlando	118-102		
9	Mark Daigneault	4/29/21 to 5/14/21	5/16/21	LA Clippers	117-112		
8	Mark Daigneault	11/19/21 to 12/2/21	12/6/21	at Detroit	114-103		
8	Scott Brooks	12/3/08 to 12/16/08	12/19/08	Toronto	91-83		
7	Mark Daigneault	1/15/22 to 1/28/22	1/31/22	Portland	98-81		
7	Scott Brooks	2/10/09 to 2/27/09	2/28/09	at Memphis	99-92		
6	Scott Brooks	11/14/14 to 11/23/14	11/26/14	Utah	97-82		



OVERTIME RESULTS

DATE	OPPONENT	RESULT	DATE	OPPONENT	RESULT
1/10/09	at Chicago	W, 109-98	3/4/15	Philadelphia	W, 123-118
1/12/09	at New Jersey	L, 99-103	10/30/15	at Orlando	W, 139-136 (2OT)
1/28/09	Memphis	W, 114-102	12/13/15	Utah	W, 104-98
2/1/09	at Sacramento	L, 118-122	1/26/16	at New York	W, 128-122
2/27/09	at Dallas	L, 108-100	2/27/16	Golden State	L, 119-123
11/3/09	L.A. Lakers	L, 98-101	4/12/16	at San Antonio	L, 98-102
1/2/10	at Milwaukee	L, 97-103	10/28/16	Phoenix	W, 113-110
1/13/10	San Antonio	L, 108-109	11/20/16	Indiana	L, 111-115
2/20/10	at New York	W, 121-118	11/25/16	at Denver	W, 132-129
4/6/10	at Utah	L, 139-140	11/30/16	Washington	W, 126-115
11/4/10	at Portland	W, 107-106	3/29/17	Orlando	W, 114-106
11/26/10	at Indiana	W, 110-106	12/9/17	at Memphis	W, 102-101
12/1/10	at New Jersey	W, 123-120 (3OT)	12/15/17	at Philadelphia	W, 119-117 (3OT)
1/26/11	at Minnesota	W, 118-117	2/28/18	at Dallas	W, 111-110
1/28/11	Washington	W, 124-117 (2OT)	3/30/18	Denver	L, 125-126
2/8/11	Memphia	L, 101-105	1/10/19	at San Antonio	L, 147-154 (2OT)
3/6/11	Phoenix	W, 122-118	1/17/19	L.A. Lakers	L, 128-138
3/9/11	at Philadelphia	W, 110-105	2/22/19	Utah	W, 148-147 (2OT)
3/29/11	Golden State	W, 115-114	3/7/19	at Portland	W, 129-121
4/13/11	Milwaukee	L, 106-110	3/20/19	Toronto	L, 114-123
2/6/12	at Portland	W, 111-107	11/15/19	Philadelphia	W, 127-119
2/19/12	Denver	W, 124-118	12/6/19	Minnesota	W, 139-127
3/23/12	Minnesota	W, 149-140 (2OT)	12/27/19	at Charlotte	W, 104-102
4/22/12	at L.A. Lakers	L, 106-114 (2OT)	1/7/20	at Brooklyn	W, 111-103
11/21/12	L.A. Clippers	W, 117-111	8/3/20	Denver	L, 113-121
11/24/12	at Philadelphia	W, 116-109	8/14/20	at LA Clippers	L, 103-107
12/27/12	Dallas	W, 111-105	1/15/21	Chicago	W, 127-125
1/18/13	at Dallas	W, 117-114	2/8/21	at LA Lakers	L, 112-119
1/20/13	at Denver	L, 118-121	2/10/21	at LA Lakers	L, 113-114
3/20/13	at Memphis	L, 89-90	1/28/22	Indiana	L, 110-113
11/10/13	Washington	W, 106-105	2/2/22	at Dallas	W, 120-114
11/29/13	Golden State	W, 113-112	2/14/22	at New York	W, 127-123
3/21/14	at Toronto	W, 119-118 (2OT)	2/25/22	at Indiana	W, 129-125
3/25/14	at Dallas	L, 119-128	3/28/22	at Portland	W, 134-131
11/14/14	Detroit	L, 89-96			
12/23/14	Portland	L, 111-115	TOTALS	73 OVERTIME GAMES	45-28 (.616)
12/31/14	Phoenix	W, 137-134	(HOME: 19-13, F	,	
1/21/15	at Washington	W, 105-103	DOUBLE-OVER		
2/26/15	at Phoenix	L, 113-117	TRIPLE-OVERT	IME: 2-0	

ALL-TIME CAREER LEADERS



POINTS	S		SCORIN	IG AVERAGE (MINIMUM 200 (GAMES)
1.	Russell Westbrook	18,859	1.	Kevin Durant	28.4
2.	Kevin Durant	15,942	2.	Russell Westbrook	23.0
3.	Serge Ibaka	6,054	3.	Jeff Green	15.7
4.	Steven Adams	5,191	4.	James Harden	12.7
5.	Paul George	3,893	5.	Serge Ibaka	11.6
6.	Shai Gilgeous-Alexander	3,532	6.	Steven Adams	9.8
7.	Jeff Green	3,273	7.	Jerami Grant	9.2
8.	Nick Collison	2,846	8.	Reggie Jackson	9.0
9.	James Harden	2,795	9.	Thabo Sefolosha	6.2
10.	Enes Kanter	2,556	10.	Nick Collison	4.7
REBOUN			ASSIST	S	
1.	Russell Westbrook	5,760	1.	Russell Westbrook	6,897
2.	Kevin Durant	4,170	2.	Kevin Durant	2,171
3.	Steven Adams	4,029	3.	Shai Gilgeous-Alexander	770
4.	Serge Ibaka	3,875	4.	Reggie Jackson	738
5.	Nick Collison	2,561	5.	Nick Collison	638
6.	Kendrick Perkins	1,611	6.	Steven Adams	615
7.	Thabo Sefolosha	1,517	7.	Dennis Schröder	585
8.	Enes Kanter	1,433	8.	Paul George	581
9.	Jeff Green	1,283	9.	Thabo Sefolosha	568
10.	Andre Roberson	1,215	10.	James Harden	542
STEALS			BLOCK	ED SHOTS	
1.	Russell Westbrook	1,442	1.	Serge Ibaka	1.300
2.	Kevin Durant	696	2.	Kevin Durant	564
3.	Steven Adams	469	3.	Steven Adams	531
4.	Thabo Sefolosha	453	4.	Nick Collison	258
5.	Paul George	331	5.	Jerami Grant	252
6.	Nick Collison	296	6.	Russell Westbrook	250
7.	Andre Roberson	265	7.	Kendrick Perkins	242
8.	James Harden	234	8.	Andre Roberson	198
9.	Jeff Green	225	9.	Thabo Sefolosha	188
10.	Serge Ibaka	224	10.	Nerlens Noel	187
GAMES	PLAYED		MINUTE	'S	
1.	Russell Westbrook	821	1.	Russell Westbrook	28,328
2.	Nick Collison	602	2.	Kevin Durant	21,439
3.	Kevin Durant	561	3.	Serge Ibaka	15,099
4.	Steven Adams	530	4.	Steven Adams	14,208
5.	Serge Ibaka	524	5.	Nick Collison	11,158
6.	Thabo Sefolosha	368	5. 6.	Thabo Sefolosha	9,843
7.	Andre Roberson	302	7.	Jeff Green	7,731
8.	Kendrick Perkins	273	8.	Andre Roberson	6,738
9.	Reggie Jackson	245	9.	Kendrick Perkins	6,315
40	1	000	٥.		0,0.0

James Harden

5,873

120 okcthunder.com 121

Jerami Grant

239



ALL-TIME CAREER LEADERS

FIELD GO	ALS MADE		FIELD GO	ALS ATTEMPTED	
1.	Russell Westbrook	6,626	1.	Russell Westbrook	15,253
2.	Kevin Durant	5,325	2.	Kevin Durant	10,862
3.	Serge Ibaka	2,558	3.	Serge Ibaka	4,888
4.	Steven Adams	2,157	4.	Steven Adams	3,664
5.	Paul George	1,283	5.	Paul George	2,954
6.	Shai Gilgeous-Alexander	1,242	6.	Jeff Green	2,756
7.	Jeff Green	1,231	7.	Shai Gilgeous-Alexander	2,632
8.	Nick Collison	1,175	8.	Nick Collison	2,121
9.	Enes Kanter	1,012	9.	Dennis Schröder	2,069
10.	Dennis Schröder	910	10.	Reggie Jackson	1,976
	OWS MADE			OWS ATTEMPTED	
1.	Russell Westbrook	4,685	1.	Russell Westbrook	5,846
2.	Kevin Durant	4,599	2.	Kevin Durant	4,764
3.	Steven Adams	876	3.	Steven Adams	1,573
4.	Shai Gilgeous-Alexander	801	4.	Serge Ibaka	1,015
5.	James Harden	795	5.	Shai Gilgeous-Alexander	991
6.	Paul George	791	6.	James Harden	952
7.	Serge Ibaka	756	7.	Paul George	951
8.	Jeff Green	555	8.	Jeff Green	711
9.	Enes Kanter	514	9.	Nick Collison	668
10.	Nick Collison	475	10.	Enes Kanter	652
	OINT FIELD GOALS MADE	1.004		DINT FIELD GOALS ATTEM	
1.	Kevin Durant	1,084	1.	Russell Westbrook	2,995
2.	Russell Westbrook	922	2.	Kevin Durant	2,804
3.	Paul George	536	3.	Paul George	1,366
4.	James Harden	320	4.	James Harden	864
5.	Luguentz Dort	273	5.	Luguentz Dort	821
6.	Thabo Sefolosha	265	6.	Thabo Sefolosha	751
7.	Jeff Green	256	7.	Jeff Green	743
8.	Anthony Morrow	255	8.	Shai Gilgeous-Alexander	718
9.	Dennis Schröder	249	9.	Darius Bazley	696
10.	Shai Gilgeous-Alexander	247	10.	Dennis Schröder	689
EIEI D GO	AL PERCENTAGE (MINIMUN	# 1 000 ATTS \	EDEE TUD	OW PERCENTAGE (MINIM	IIIM 500 ATTS \
1.	Steven Adams	.589	1.	Kevin Durant	.883
2.	Enes Kanter	.562	2.	James Harden	.835
3.	Nick Collison	.554	3.	Paul George	.832
3. 4.	Serge Ibaka	.523	3. 4.	Shai Gilgeous-Alexander	.808
4. 5.	Jerami Grant	.503	4. 5.	Russell Westbrook	.801
5. 6.	Nenad Krstic	.491	5. 6.	Enes Kanter	.788
o. 7.	Kevin Durant	.490	o. 7.		.781
7. 8.			7. 8.	Jeff Green	
0	Andre Roberson	.477		Serge Ibaka	.745
	Chai Cilanaua Alaua - I	470	0	Mist. Callings	744
9. 10.	Shai Gilgeous-Alexander Kendrick Perkins	.472 .463	9. 10.	Nick Collison Jerami Grant	.711 .675

OKLAHOMA CITY TEAM RECORDS



MOST P	OINTS SC	ORED		THREE-F	POINT FIE	LD GOALS MADE	
Game	149	Minnesota (2OT)	3/23/12	Game	23	at Milwaukee	4/10/19
1st Half	83	Minnesota	2/6/21	Half	14	at Milwaukee	4/10/19
2nd Half	74	2 times, last, Atlanta	1/24/20	Quarter	9	2 times, last, at Phoenix	4/2/21
Quarter	47	Minnesota	4/15/15	Low	0	2 times, last, at New Jersey	12/28/09
FEWES1	POINTS	SCORED		THREE F	POINT FIE	LD GOALS ATTEMPTED	
Game	65	Houston	11/16/14	Game	54	2 times, last, at Milwaukee	4/10/19
1st Half	29	at Utah	11/7/08	Half	29	4 times, last, at New Orleans	
2nd Half		at LA Clippers	4/16/12	Quarter	19	at Detroit	4/16/21
Quarter	7	New Orleans	12/31/20	Quarter	13	at Detroit	4/10/21
Quarter	,	New Officialis	12/31/20	THREE-F	POINT FIE	LD GOAL PERCENTAGE	
FIELD G	OALS MA	DE		Highest	0.682	Utah	2/28/17
Game	60	Minnesota	3/23/12	riigiioot	(15-22)	Otali	Z/ZO/11
Half	32	at Orlando	1/18/15	Lowest	0.000	2 times, last, at New Jersey	12/28/09
Quarter	18	3 times, last, Toronto	3/18/18	LOWGGE	(0-4)	2 times, last, at ivew ociscy	12/20/03
Low	20	Houston	11/16/14	REBOUN			
				Game	71	Indiana	5/1/21
FIELD G	OALS AT	TEMPTED		Half	37	2 times, last, Indiana	5/1/21
Game	118	Utah (2OT)	2/22/19	Quarter	23	at Orlando	11/29/17
Half	58	2 times, last, Sacramento	10/21/18	Low	26	2 times, last, at Memphis	12/2/21
Quarter	33	2 times, last, Sacramento	10/21/18	2011		2 111100, 1201, 41 11011191110	, _ ,
Quality.	00	z amoo, raot, odoramonto	10/21/10	ASSISTS	6		
FIELD G	OAL PER	CENTAGE		Game	40	at Milwaukee	4/10/19
Highest	0.636	at Brooklyn	1/31/14	Half	22	2 times, last, Minnesota	2/6/21
•	(49-77)	•		Quarter	14	at Sacramento	2/22/18
Lowest	0.294	Houston	11/16/14	Low	6	Portland	11/1/09
	(20-68)						
FREE TH	ROWS M	ADE		STEALS Game	22	at Philadelphia	4/26/21
	44	Phoenix	12/31/14	Half	13	2 times, last, at Philadelphia	4/26/21
Game Half	30	Golden State	12/5/10	Quarter	9	2 times, last, at Philadelphia Phoenix	2/24/22
Quarter	20			Low	0	at Minnesota	
	20 1	2 times, last, Minnesota Detroit	12/6/19 11/14/14	LOW	U	at willinesota	1/27/16
Low	•		11/14/14	BLOCKED SHOTS			
FREE TH	IROWS A	TTEMPTED		Game	17	at Sacramento	2/9/12
Game	49	Phoenix	12/31/14	Half	12	at Sacramento	2/9/12
Half	33	Golden State	12/5/10	Quarter	9	2 times, last, Minnesota	12/23/18
Quarter	22	at Denver	4/5/11	Low	0	9 times, last, at Minnesota	3/9/22
FREE TI	ROW PF	RCENTAGE		TURNOV	/ERS		
Highest	1.000	7 times, last, New Orleans	12/15/21	Game	30	at Philadelphia	4/26/21
i iigi iost	(19-19)	r amos, last, New Offcalls	12, 10/21	Half	18	Dallas	11/6/13
Lowest	0.167	Detroit (OT)	11/14/14	Quarter	11	2 times, last, Golden State	10/27/19
LOWOOL	(1-6)	Donon (OT)	11/17/17	Low	2	L.A. Lakers	3/5/13
	(/				-		



OKLAHOMA CITY INDIVIDUAL RECORDS

POINTS				
Game	58	Russell Westbrook	Portland	3/7/2017
Half	35	Paul George	at Brooklyn	12/5/2018
Quarter	25	Paul George	at Brooklyn	12/5/2018
REBOUNDS				
Game	23	Moses Brown	Boston	3/27/2021
		Steven Adams	at Sacramento	12/19/2018
Half	19	Moses Brown	Boston	3/27/2021
Quarter	12	Moses Brown	Boston	3/27/2021
ACCICTO				
ASSISTS Game	24	Russell Westbrook	at San Antonio	1/10/2019
Half	14	Russell Westbrook	Los Angeles Lakers	4/2/2019
	14	Russell Westbrook	at San Antonio	1/10/2019
Quarter	10	Russell Westbrook	Los Angeles Lakers	4/2/2019
	10	Russell Westbrook	Denver	2/22/2015
STEALS				
Game	8	Russell Westbrook	Golden State	2/6/2010
Half	5	7 times, last, Luguentz Dort	Chicago	1/15/2021
Quarter	4	6 times, last, Luguentz Dort	New Orleans	12/26/2021
		3 · · · · · · · · · · · · · · · · · · ·		
BLOCKED SHOTS		0 " 1		0/40/0040
Game	11	Serge Ibaka	Denver	2/19/2012
Half	7	3 times, last, Serge Ibaka	Denver	2/19/2012
Quarter	6	3 times, last, Serge Ibaka	Cleveland	3/9/2012
FIELD GOALS MA	DE			
Game	21	3 times, last, Russell Westbrook	at Orlando	3/29/2017
Half	12	6 times, last, Paul George	at Brooklyn	12/5/2018
Quarter	9	6 times, last, 1 au George 6 times, last, Shai Gilgeous-Alexander	at San Antonio	3/16/2022
Quarter	9	o times, last, shar dilgeous-Alexander	at San Antonio	3/10/2022
FIELD GOALS AT	TEMPTED			
Game	44	Russell Westbrook	Phoenix	10/28/2016
Half	24	Russell Westbrook	Portland	3/7/2017
	24	Russell Westbrook	Phoenix	10/28/2016
Quarter	15	Russell Westbrook	Portland	3/7/2017
Quarter				
	15	Kevin Durant	at Golden State	4/11/2010
THREE-POINT FIE	LD GOALS MADE			
Game	10	Paul George	at Miami	2/1/2019
Half	7	Tre Mann	Boston	3/21/22
	7	Russell Westbrook	at Memphis	4/5/2017
Quarter	6	Tre Mann	Boston	3/21/22
TUDEE DOINT FIE	LD GOALS ATTEM	DTED		
Game	17		at New Orleans	2/44/2040
		Paul George		2/14/2019
Half	11	3 times, last, Paul George	at Houston	2/9/2019
Quarter	8	Carmelo Anthony	Sacramento	1/15/2018
	8	Russell Westbrook	at Houston	1/5/2017
FREE THROWS M	ADE			
Game	24	Kevin Durant	at LA Clippers	1/23/2009
Half	16	Russell Westbrook	Boston	3/18/2015
Quarter	11	Kevin Durant	at Utah	1/7/2014
FREE THROWS A	TTEMPTED			
Game	26	Kevin Durant	at LA Clippers	1/23/2009
Half	18	Russell Westbrook	Boston	3/18/2015
	13			
Quarter	13	Kevin Durant	at Utah	1/7/2014

OKLAHOMA CITY OPPONENT TEAM RECORDS



Game	154	at San Antonio (2OT)	1/10/19
Half	85	Atlanta	3/30/22
Quarter	50	Golden State	4/14/21
FEWEST	POINTS SC	ORED	
Game	69	4 times, last, at Chicago	10/28/17
1st Half	24	Charlotte	11/26/12
2nd Half	19	at Houston	1/16/14
Quarter	7	2 times, last, Chicago	11/15/17
FIELD GO	ALS MADE		
Game	60	at Memphis	12/2/21
Half	32	Indiana	5/1/21
Quarter	18	2 times, last, at Atlanta	1/15/19
Low	22	at Chicago	10/28/17
FIELD GO	ALS ATTEN	MPTED	
Game	112	at Portland	3/28/22
Half	59	LA Clippers	5/16/21
Quarter	33	2 times, lats, LA Clippers	5/16/21
FIELD GO	AL PERCE	NTAGE	
Highest	0.655	Indiana	5/1/21
	(57-87)		
owest	0.282	at Chicago	10/28/17
	(22-78)		
FREE TH	ROWS MAD	E	
Game	40	at Charlotte	1/4/17
Half	26	at Sacramento	4/11/11
Quarter	25	Houston	3/6/18
Low	3	Detroit	1/16/09
FREE TH	ROWS ATTE	MPTED	
Game	50	Houston	4/5/15
Half	34	Houston	4/5/15
Quarter	29	Houston	3/6/18
FREE TH	ROW PERC	ENTAGE	
Highest	1.000	19 times, last, Toronto	2/9/22
	(14-14)		
owest	0.375	Detroit	1/16/09
	(3-8)		
THREE-P	OINT FIELD	GOALS MADE	
Game	28	Houston	2/1/21
			010100
Half	14	4 times, last, Utah	3/6/22
Half Quarter	14 11	4 times, last, Utah Houston	2/1/21

THREE P	OINT FIELD	GOALS ATTEMPTED	
Game 10/30/21	54	2 times, last, at Golden Stat	е
Half 10/30/21	31	2 times, last, at Golden Stat	е
Quarter	18	at Houston	2/9/19
THREE-P	OINT FIELD	GOAL PERCENTAGE	
Highest	0.842 (16-19)	at San Antonio	1/10/19
Lowest	0.000	2 times, last, at Washington	3/14/11
REBOUNI	DS		
Game	65	at Los Angeles Lakers	4/22/12
Half	36	4 times, last, San Antonio	2/23/20
Quarter	24	at Milwaukee	3/30/13
Low	17	at Brooklyn	1/31/14
ASSISTS			
Game	41	2 times, last, at Memphis	12/2/21
Half	24	Minnesota	1/7/22
Quarter	14	2 times, last, Minnesota	1/7/22
Low	7	L.A. Lakers	3/26/10
STEALS			
Game	22	at Philadelphia	4/26/21
Half	12	Phoenix	10/28/18
Quarter	9	Phoenix	2/24/22
Low	0	L.A. Lakers	3/5/13
BLOCKE	SHOTS		
Game	17	at Sacramento	2/9/12
Half	12	at Sacramento	2/9/12
Quarter	9	2 times, last, Minnesota	12/23/18
Low	0	18 times, last, at Miami	3/18/22
TURNOVE	ERS		
Game	29	Dallas	12/31/18
Half	17	3 times, last, Golden State	5/8/21
Quarter	12	2 times, last, at Golden Stat	e 5/8/21
Low	3	LA Clippers	5/16/21



OKLAHOMA CITY OPPONENT INDIVIDUAL RECORDS

0	FC	L.M Aldel.	-1.0 A-1'- (00T)	4/40/0040
Same Ialf	56 32	LaMarcus Aldridge Tyreke Evans	at San Antonio (20T) at New Orleans	1/10/2019 4/14/2014
luarter	32 25	Stephen Curry	Golden State	4/14/2014
uarter	23	Gerald Green	at Phoenix	3/6/2014
		Gerald Green	at Filoeilix	3/0/2014
EBOUNDS				
ame	23	Enes Kanter	at Portland	1/25/2021
		Clint Capela	at Houston	12/25/2018
	40	Dwight Howard	at Orlando	12/5/2008
lalf	16	Zach Randolph	at Memphis	12/11/2009
uarter	13	Zach Randolph	at Memphis	12/11/2009
SSISTS				
iame	19	Rajon Rondo	Sacramento	1/4/2016
lalf	13	Rajon Rondo	Sacramento	1/4/2016
	13	Steve Nash	Phoenix	3/7/2012
)uarter	9	Jrue Holiday	New Orleans	12/21/2014
	9	J.J. Barea	Minnesota	3/23/2012
TEALS				
Same	8	Thaddeus Young	at Philadelphia	1/25/2014
lalf	6	Thaddeus Young	at Philadelphia	1/25/2014
luarter	4	17 times, last, Anthony Edwards	Minnesota	1/5/2022
LOCKED SHOTS				
iame	10	Dwight Howard	Orlando	11/12/2008
alf	7	Dwight Howard	Orlando	11/12/2008
luarter	5	Myles Turner	Indiana	2/19/2016
	5	Dwight Howard	Orlando	12/5/2008
IELD GOALS MADE				
Same	20	LaMarcus Aldridge	at San Antonio (20T)	1/10/2019
lalf	12	3 times, last, Zach LaVine	at Chicago	2/25/2020
uarter	9	3 times, last, Zach LaVine	at Chicago	2/25/2020
IELD GOALS ATTE	MPTED			
iame	35	3 times, last, Zach LaVine	at Chicago	2/25/2020
lalf	20	Zach LaVine	at Chicago	2/25/2020
		Devin Booker	at Phoenix	4/7/2017
)uarter	15	Lou Williams	at L.A. Lakers	1/8/2015
HREE-POINT FIELD	GOALS MADE			
ame	12	Stephen Curry	Golden State (OT)	2/27/2016
alf	7	Malik Beasley	at Minnesota	3/9/2022
•	7	Damian Lillard	at Portland	1/10/2016
luarter	6	5 times, last, Malik Beasley	at Minnesota	3/9/2022
HREE-POINT FIFI D	GOALS ATTEMPTED			
ame	21	Stephen Curry	Golden State	5/8/2021
alf	12	Bojan Bogdanovic	Utah	3/6/2022
uarter	11	Stephen Curry	Golden State	5/8/2021
REE THROWS MAD	E			
ame	21	James Harden	at Houston	10/28/2019
lalf	16	James Harden	at Houston	10/28/2019
luarter	11	James Harden	at Houston	10/28/2019
REE THROWS ATTE				
	00	O. Const. Level Transaction Lands a	at the sales	40/00/0040

3 times, last, James Harden

Demarcus Cousins

Dwight Howard

DeAndre Jordan

22

17

16

Game

Quarter

Half

GREATEST INDIVIDUAL PERFORMANCES

2/27/16

4/6/16

4/11/18

4/2/19

1/26/15 2/3/16

12/18/21

10/19/18

1/26/11 3/15/15

4/9/18

2/24/17

11/28/18

2/6/17

1/7/20

Golden State

at Portland

Memphis

L.A. Lakers

Minnesota

L.A.Clippers

at Brooklyn

at LA Clippers

at Minnesota

Chicago

at Miami

L.A. Lakers

Cleveland

at Indiana

Orlando



POII			
58	Russell Westbrook	Portland	3/7/17
57	Russell Westbrook	at Orlando	3/29/17
54	Russell Westbrook	at Indiana	4/12/15
54	Kevin Durant	vs. Golden State	1/17/14
52	Kevin Durant	at Dallas	1/18/13
51	Kevin Durant	at Toronto	3/21/14
51	Kevin Durant	Denver	2/19/12
50	Russell Westbrook	at Denver	4/9/17
49	Russell Westbrook	at Houston	1/5/17
49	Russell Westbrook	Philadelphia	3/4/15
48	Russell Westbrook	at Phoenix	3/3/17
48	Russell Westbrook	at Memphis	11/16/15
48	Russell Westbrook	New Orleans	2/6/15
48	Kevin Durant	at Utah	1/7/14
48	Kevin Durant	at Minnesota	1/4/14
47	Paul George	Portland	2/11/19
47	Paul George	at Brooklyn	12/5/18
47	Russell Westbrook	Golden State	2/11/17
47	Kevin Durant	at Minnesota	1/26/11
47	Kevin Durant	New Orleans	2/17/09
46	Russell Westbrook	Washington	1/25/18
46	Russell Westbrook	Atlanta	12/19/16
46	Kevin Durant	Portland	1/21/14
46	Kevin Durant	at LA Clippers	1/23/09
REB	OUNDS		
23	Moses Brown	Boston	3/27/21
23	Steven Adams	at Sacramento	12/19/18
22	Steven Adams	Memphis	3/3/19
22	Serge Ibaka	Dallas	2/19/15
21	Jaylen Hoard	Portland	4/5/22
20	Jaylen Hoard	Detroit	4/1/22
20	Steven Adams	at Washington	1/21/15
20	Shai Gilgeous-Alexander	at Minnesota	1/13/20
20	Serge Ibaka	Phoenix	3/7/12
20	Serge Ibaka	at Milwaukee	11/16/13
00	0	0 11 01 1	0.07140

ASSISTS

24	Russell Westbrook	at San Antonio	1/10/19
22	Russell Westbrook	Phoenix	12/17/16
21	Russell Westbrook	Los Angeles Lakers	4/2/19
21	Russell Westbrook	at Denver	2/1/18
20	Russell Westbrook	at Cleveland	1/20/18
19	Russell Westbrook	Memphis	4/11/18
19	Russell Westbrook	at Brooklyn	3/14/17
19	Russell Westbrook	L.A. Clippers	3/9/16
18	Russell Westbrook	at Indiana	2/19/16
17	Russell Westbrook (x8)	at Milwaukee	4/10/19

126 okcthunder.com 127

10/28/2019

4/11/2011 1/13/2011

3/11/2015

at Houston

LA Clippers

Orlando

at Sacramento

20

20

20

20

18

18

18

18

18

18

18

18

Serge Ibaka

Enes Kanter

Serge Ibaka

Josh Giddey

Steven Adams

Steven Adams

Kevin Durant

Russell Westbrook

Russell Westbrook

Russell Westbrook

Russell Westbrook

Enes Kanter

Russell Westbrook

Russell Westbrook

Russell Westbrook



OPPONENT GREATEST INDIVIDUAL PERFORMANCES

POI	NTS		
56	LaMarcus Aldridge	at San Antonio	1/10/19
51	Damian Lillard	at Portland	3/7/19
51	Kevin Love	Minnesota	3/23/12
49	Stephen Curry	at Golden State	5/8/21
48	Monta Ellis	at Golden State	2/7/12
46	Stephen Curry	Golden State	2/27/16
46	James Harden	at Houston	2/20/13
46	Dirk Nowitzki	at Dallas	12/13/08
45	Paul George	at Indiana	3/19/16
45	Blake Griffin	Detroit	4/5/19
44	Anthony Davis	at New Orleans	12/12/18
44	LeBron James	Cleveland	12/13/09
44	Lou Williams	at L.A. Lakers	1/8/16
43	Anthony Davis	New Orleans	2/2/18
42	Stephen Curry	Golden State	4/14/21
42	James Harden	at Houston	2/9/19
42	Jodie Meeks	at L.A. Lakers	3/9/14
42	Tony Parker	at San Antonio	2/4/12
42	Deron Williams	at Utah	4/6/10

ASS	SISTS		
19	Rajon Rondo	Sacramento	1/4/16
18	Darius Garland	Cleveland	1/15/22
17	Russell Westbrook	at Washington	4/19/21
17	Kendall Marshall	at L.A. Lakers	2/13/14
16	Draymond Green	Golden State	4/14/21
16	Tyreke Evans	New Orleans	2/6/15
16	James Harden	Houston	3/22/16
16	Chris Paul	at New Orleans	11/22/08
16	Chris Paul	at LA Clippers	11/13/13
16	Chris Paul	LA Clippers	3/9/16
16	Rajon Rondo	at Boston	11/23/12
16	Trae Young	Atlanta	1/24/20
15	José Calderón	at Toronto	12/3/10
15	Jrue Holiday	New Orleans	12/21/14
15	Ty Lawson	at Denver	11/19/14
15	Steve Nash	Phoenix	11/25/08
15	John Wall	at Washington	2/1/14
15	John Wall	Washington	11/30/16
15	Deron Williams	Utah	10/31/10

42	Deron Williams	at Utah	4/6/10
REE	BOUNDS		
23	Enes Kanter	at Portland	1/25/21
23	Clint Capela	at Houston	12/25/18
23	Dwight Howard	at Orlando	12/5/08
21	Christian Wood	at Houston	11/29/21
21	Rudy Gobert	at Utah	10/20/21
21	Isaiah Stewart	at Detroit	4/16/21
21	Clint Capela	Atlanta	2/26/21
21	Enes Kanter	Portland	2/21/16
21	Andris Biedriūš	Golden State	12/8/08
21	DeJuan Blair	San Antonio	1/13/10
21	DeAndre Jordan	LA Clippers	3/16/18
21	Kevin Love	at Minnesota	12/8/10
21	Kevin Love	at Minnesota	1/26/11
20	Zach Randolph	at Memphis	12/11/09
19	Joel Embiid	at Philadelphia	2/11/22
19	Giannis Antetokounmpo	at Milwaukee	11/19/21
19	Domantas Sabonis	Indiana	5/1/21
19	Giannis Antetokounmpo	at Milwaukee	2/19/21
19	DeMarcus Cousins	Sacramento	1/4/16
19	Tim Duncan	San Antonio	3/16/12
19	J.J. Hickson	Denver	11/18/13
19	Dwight Howard	Orlando	11/12/08
19	David Lee	at Golden State	2/13/11
19	Joakim Noah	Chicago	10/27/10
19	Zach Randolph	Memphis	1/31/13
19	Zach Randolph	at New York	11/14/08
19	Karl-Anthony Towns	at Minnesota	10/27/17

40+ POINTS PERFORMANCES



PLAYER	OPPONENT	DATE	POINTS
Russell Westbrook	Portland	3/7/17	58
Russell Westbrook	at Orlando	3/29/17	57
Russell Westbrook	at Indiana	4/12/15	54
Kevin Durant	vs. Golden State	1/17/14	54
Kevin Durant	at Dallas (OT)	1/18/13	52
Russell Westbrook	Phoenix	10/28/16	51
Kevin Durant	at Toronto (2OT)	3/21/14	51
Kevin Durant	Denver (OT)	2/19/12	51
Russell Westbrook	at Denver	4/9/17	50
Russell Westbrook	at Houston	1/5/17	49
Russell Westbrook	Philadelphia (OT)	3/4/15	49
Russell Westbrook	at Phoenix	3/3/17	48
Russell Westbrook	New Orleans	2/6/15	48
Kevin Durant	at Utah	1/7/14	48
Kevin Durant	at Minnesota	1/4/14	48
Paul George	Portland	2/11/19	47
Paul George	at Brooklyn	12/5/18	47
Russell Westbrook	Golden State	2/11/17	47
Kevin Durant	at Minnesota (OT)	1/26/11	47
Kevin Durant	New Orleans	2/17/09	47
Russell Westbrook	Washington	1/25/18	46
Russell Westbrook	Atlanta	12/19/16	46
Kevin Durant	Portland	1/21/14	46
Kevin Durant	at L.A. Clippers	1/23/09	46
Paul George	Utah	2/22/19	45
Paul George	at Houston	2/9/19	45
Russell Westbrook	at Memphis	4/5/17	45
Russell Westbrook	at Portland	3/2/17	45
Russell Westbrook	Dallas	1/26/17	45
Russell Westbrook	at Boston	12/23/17	45
Russell Westbrook	at New Orleans	2/4/15	45
Russell Westbrook	Minnesota (2OT)	3/23/12	45
Kevin Durant	at Utah (OT)	4/6/10	45
Kevin Durant	San Antonio	3/22/10	45
Kevin Durant	Golden State	1/31/10	45
Russell Westbrook	at New Orleans	2/14/19	44
Russell Westbrook	Golden State	4/3/18	44
Kevin Durant	Phoenix (OT)	12/31/14	44
Kevin Durant	at Indiana	4/6/12	44
Kevin Durant	Denver	12/25/10	44
Russell Westbrook	Utah	2/22/19	43
Paul George	at Miami	2/1/19	43
Paul George	at Utah	12/22/18	43
Paul George	at Sacramento	12/19/18	43
Russell Westbrook	at Phoenix	3/2/18	43
Paul George	at Denver	2/1/18	43
Russell Westbrook	Utah	2/28/17	43
Russell Westbrook	at Chicago	3/5/15	43
Kevin Durant	at Dallas (OT)	3/25/14	43
Kevin Durant	at L.A. Lakers	2/13/14	43
Kevin Durant	at Minnesota (2OT)	3/23/12	43
Kevin Durant	New Orleans	2/2/11	43

PLAYER	OPPONENT	DATE	POINTS
Russell Westbrook	at Indiana (OT)	11/26/10	43
Luguentz Dort	at Utah	4/13/21	42
Shai Gilgeous-Alexander	vs. San Antonio	2/24/21	42
Russell Westbrook	Toronto	3/20/19	42
Paul George	LA Clippers	11/10/17	42
Russell Westbrook	Portland	2/5/17	42
Russell Westbrook	at New Orleans	12/21/16	42
Kevin Durant	Detroit	4/16/14	42
Kevin Durant	Houston	3/11/14	42
Kevin Durant	Philadelphia	3/4/14	42
Kevin Durant	L.A. Clippers	2/23/14	42
Kevin Durant	at Utah	10/30/13	42
Kevin Duant	at L.A. Lakers	1/11/13	42
Kevin Durant	at Golden State	4/16/08	42
Russell Westbrook	Sacramento	2/23/19	41
Russell Westbrook	New Orleans	2/26/17	41
Russell Westbrook	Orlando	11/13/16	41
Kevin Durant	New York	2/9/14	41
Kevin Durant	Atlanta	1/27/14	41
Kevin Durant	at Phoenix	1/14/13	41
Kevin Durant	at Atlanta	12/19/12	41
Kevin Durant	Golden State	12/8/08	41
Russell Westbrook	at Phoenix	12/28/18	40
Paul George	Memphis	4/11/18	40
Russell Westbrook	Milwaukee	12/29/17	40
Russell Westbrook	Charlotte	4/2/17	40
Russell Westbrook	Houston	4/5/15	40
Russell Westbrook	at Portland	2/27/15	40
Russell Westbrook	at Denver	2/9/15	40
Russell Westbrook	at at New York	1/28/15	40
Russell Westbrook	Portland (OT)	12/23/14	40
Kevin Durant	Miami	2/14/13	40
Kevin Durant	Dallas	12/27/12	40
James Harden	at Phoenix	4/18/12	40
Kevin Durant	Minnesota (2OT)	3/23/12	40
Russell Westbrook	Denver (OT)	2/19/12	40
Kevin Durant	Washington (2OT)	1/28/11	40
Kevin Durant	Memphis	1/8/11	40
Kevin Durant	at Golden State	4/11/10	40
Kevin Durant	Minnesota	4/4/10	40
Kevin Durant	Indiana	1/9/10	40
Kevin Durant	at New Jersey	12/28/09	40
Kevin Durant	L.A. Clippers	11/15/09	40
40+ POINTS LEADERS	S		
Kevin Durant	45		
D II M/ II I.			

Kevin Durant	45
Russell Westbrook	43
Paul George	10
Luguentz Dort	1
Shai Gilgeous-Alexand	ler1
James Harden	1



ALL-TIME 20+ REBOUNDS PERFORMANCES

PLAYER	OPPONENT	DATE	REBOUNDS
Moses Brown	Boston	3/27/21	23
Steven Adams	at Sacramento	12/19/18	23
Steven Adams	Memphis	3/3/19	22
Serge Ibaka	Dallas	2/19/15	22
Jaylen Hoard	Portland	4/5/22	21
Nick Collison	Washington	3/26/08	21
Nick Collison	at Phoenix	1/9/07	21
Jaylen Hoard	Detroit	4/1/22	20
Shai Gilgeous-Alexander	at Minnesota	1/13/20	20
Russell Westbrook	L.A. Lakers	4/2/19	20
Russell Westbrook	Memphis	4/11/18	20
Enes Kanter	at Portland	4/6/16	20
Serge Ibaka	Golden State (OT)	2/27/16	20
Steven Adams	at Washington (OT)	1/21/15	20
Serge Ibaka	at Milwaukee	11/16/13	20
Serge Ibaka	Phoenix	3/7/12	20
TOTAL: 16			

20+ REBOUNDS I	LEADERS				
Serge Ibaka	4	Nick Collison	2	Shai Gilgeous-Alexander	1
Steven Adams	3	Russell Westbrook	2	Enes Kanter	1
Jaylen Hoard	2	Moses Brown	1	TOTAL:	16

20-20 CLUB

PLAYER	DATE	OPPONENT	POINTS	REBOUNDS
Nick Collison	1/9/07	at Phoenix	29	21
Serge Ibaka	2/19/15	Dallas	21	22
Enes Kanter	4/6/16	at Portland	33	20
Steven Adams	12/19/18	at Sacramento	20	23
Russell Westbrook *	4/2/19	Los Angeles Lakers	20	20
Shai Gilgeous-Alexander**	1/13/20	at Minnesota	20	20
Moses Brown	3/27/21	Boston	21	23
Jaylen Hoard	4/5/22	Portland	24	21
TOTAL: 8				

^{*} Westbrook's stat line also included 21 assists, making it the second such game in NBA history (Wilt Chamberlain, 1968).

20-20 GAME LEADERS

Steven Adams	1
Serge Ibaka	1
Nick Collison	1
Enes Kanter	1
Russell Westbrook	1
Shai Gilgeous-Alexander	1
Moses Brown	1
Jaylen Hoard	1
TOTAL:	8

AWARD WINNERS



ALL-NBA	TEAM
2009-10	Kevin Durant (First Team)
2010-11	Kevin Durant (First Team)
	Russell Westbrook (Second Team)
2011-12	Kevin Durant (First Team)
	Russell Westbrook (Second Team)
2012-13	Kevin Durant (First Team)
	Russell Westbrook (Second Team)
2013-14	Kevin Durant (First Team)
2014-15	Russell Westbrook (Second Team)
2015-16	Russell Westbrook (First Team)
	Kevin Durant (Second Team)
2016-17	Russell Westbrook (First Team)
2017-18	Russell Westbrook (Second Team)
	Paul George (Third Team)
2018-19	Paul George (First Team)
	Russell Westbrook (Third Team)
2019-20	Chris Paul (Second Team)

NBA ALL-DEFENSIVE TEAM

Thabo Sefolosha (Second Team)
Serge Ibaka (First Team)
Serge Ibaka (First Team)
Serge Ibaka (First Team)
Andre Roberson (Second Team)
Paul George (First Team)

NRA ALL-KO	OKIE IEAM
2008-09	Russell Westbrook (First Team
2009-10	James Harden (Second Team)
2013-14	Steven Adams (Second Team)

Josh Giddey (Second Team)

KIA NBA M	OST VALUABLE PLAY
2016-17	Russell Westbrook
2013-14	Kevin Durant

2021-22

KIA SIXTH I	MAN OF THE YEAR
2011-12	James Harden

	NBA COACH	OF THE	YEAR
--	------------------	--------	------

2009-10 Scott Brooks

SEASON-LONG KIA COMMUNITY ASSIST AWARD

2014-15	Russell Westbrook
2019-20	Chris Paul

130 _______okcthunder.com 131

^{**} Gilgeous-Alexander also tallied 10 assists, marking his first career triple-double.



LEAGUE LEADERS/ALL-STARS

LEAGUE LEADERS			
Player	Year	Category	Avg/Pct
Kevin Durant	2009-10	Points	30.1
Kevin Durant	2010-11	Points	27.7
Kevin Durant	2011-12	Points	28.0
Serge Ibaka	2011-12	Blocks	3.65
Kevin Durant	2012-13	Free Throw Pct.	.905
Serge Ibaka	2012-13	Blocks	3.03
Kevin Durant	2013-14	Points	32.0
Russell Westbrook	2014-15	Points	28.1
Russell Westbrook	2016-17	Points	31.6
Russell Westbrook	2017-18	Assists	10.2
Paul George	2018-19	Steals	2.21
Russell Westbrook	2018-19	Assists	10.7

HEATTLE OUT THE LEE			
PLAYER	DATE/SEASON	CATEGORY	RECORD
Russell Westbrook	2016-17	Triple-doubles	Broke record for most triple-doubles in a season: 42
Russell Westbrook	2016-19	Triple-doubles	First player to average a triple-double in 3 consecutive seasons

	ME PARTICIPANTS		S GAME PARTICIPANTS
1010	Kevin Durant	2009	Kevin Durant
2011	Kevin Durant*		Jeff Green
	Russell Westbrook		Russell Westbrook
2012	Kevin Durant*#	2010	James Harden
	Russell Westbrook		Russell Westbrook
	Coaching Staff	2011	James Harden
2013	Kevin Durant*		Serge Ibaka
	Russell Westbrook	2014	Steven Adams
2014	Kevin Durant*	2015	Steven Adams
	Coaching Staff	2017	Álex Abrines
2015	Kevin Durant		Domantas Sabonis
	Russell Westbrook#	2020	Shai Gilgeous-Alexander
2016	Kevin Durant*	2021	Luguentz Dort
	Russell Westbrook*#		Théo Maledon
2017	Russell Westbrook	2022	Josh Giddey
2018	Paul George		•
	Russell Westbrook*		
2019	Paul George*		
	Russell Westbrook		
2020	Chris Paul		

^a Starter

YEAR-BY-YEAR STATISTICAL LEADERS



	SCORIN	G								
ı	MINIMUM	70 GAMES OR 1,400 POINTS								
	YEAR	PLAYER	G	PTS	AVG	YEAR	PLAYER	G	PTS	AVG
ı	08-09	Kevin Durant	74	1871	25.3	15-16	Kevin Durant	72	2029	28.2
	09-10	Kevin Durant	82	2472	30.1	16-17	Russell Westbrook	81	2558	31.6
	10-11	Kevin Durant	78	2161	27.7	17-18	Russell Westbrook	80	2028	25.4
	11-12	Kevin Durant	66	1850	28.0	18-19	Paul George	77	2159	28.0
	12-13	Kevin Durant	81	2280	28.1	19-20	Shai Gilgeous-Alexander	70	1331	19.0
	13-14	Kevin Durant	81	2593	32.0	20-21	Shai Gilgeous-Alexander	35	830	23.7
	14-15	Russell Westbrook	67	1886	28.1	21-22	Shai Gilgeous-Alexander	56	1371	24.5

DEDOUL	IDING									
REBOUN MINIMUM	70 GAMES OR 800 REBOU	INDS								
YEAR	PLAYER	G	REB	AVG	15-1	6	Enes Kanter	78	664	8.1
08-09	Jeff Geen	78	519	6.7	16-1	7	Russell Westbrook	81	864	10.7
09-10	Kevin Durant	82	623	7.6	17-1	8	Russell Westbrook	80	804	10.1
10-11	Serge Ibaka	82	622	7.6	18-1	9	Russell Westbrook	73	807	11.1
11-12	Kevin Durant	66	527	8.0	19-2	.0	Steven Adams	63	583	9.3
12-13	Kevin Durant	81	640	7.9	20-2	1	Darius Bazley	55	396	7.2
13-14	Serge Ibaka	81	709	8.8	21-2	2	Darius Bazley	69	436	6.3
14-15	Steven Adams	70	523	7.5						

[#] All-Star Game Most Valuable Player



YEAR-BY-YEAR STATISTICAL LEADERS

ASSISTS	;									
MINIMUM	70 GAMES OR 400 ASSISTS									
YEAR	PLAYER	G	AST	AVG	YEAR	PLAYER	G	AST	AVG	
08-09	Russell Westbrook	82	435	5.3	15-16	Russell Westbrook	80	834	10.4	
09-10	Russell Westbrook	82	652	8.0	16-17	Russell Westbrook	81	840	10.4	
10-11	Russell Westbrook	82	670	8.2	17-18	Russell Westbrook	80	820	10.3	
11-12	Russell Westbrook	66	362	5.5	18-19	Russell Westbrook	73	784	10.7	
12-13	Russell Westbrook	82	607	7.4	19-20	Chris Paul	70	472	6.7	
13-14	Kevin Durant	81	445	5.5	20-21	Théo Maledon	65	227	3.5	
14-15	Russell Westhrook	67	574	8.6	21-22	Josh Giddey	54	345	6.4	

MINUTE	S PLAYED								
MINIMUN	165 GAMES OR 2,000 MINUTE	ES							
YEAR	PLAYER	G	MIN	AVG	YEAR	PLAYER	G	MIN	AVG
08-09	Kevin Durant	74	2885	39.0	15-16	Russell Westbrook	80	2750	34.4
09-10	Kevin Durant	82	3239	39.5	16-17	Russell Westbrook	81	2802	34.6
10-11	Kevin Durant	78	3038	38.9	17-18	Paul George	79	2891	36.3
11-12	Kevin Durant	66	2546	38.6	18-19	Paul George	77	2841	36.9
12-13	Kevin Durant	81	3119	38.5	19-20	Shai Gilgeous-Alexander	70	2428	34.7
13-14	Kevin Durant	81	3122	38.5	20-21	Théo Maledon	65	1778	27.4
14-15	Russell Westbrook	67	2302	34.4	21-22	Darius Bazley	69	1924	27.9

STEALS	i								
MINIMUM	70 GAMES OR 125 STEALS								
YEAR	PLAYER	G	ST	AVG	YEAR	PLAYER	G	ST	AVG
08-09	Russell Westbrook	82	110	1.34	15-16	Russell Westbrook	80	163	2.04
09-10	Kevin Durant	82	112	1.37	16-17	Russell Westbrook	81	132	1.63
10-11	Russell Westbrook	82	155	1.89	17-18	Paul George	79	161	2.04
11-12	Russell Westbrook	66	112	1.70	18-19	Paul George	77	170	2.21
12-13	Russell Westbrook	82	145	1.77	19-20	Chris Paul	70	111	1.59
13-14	Kevin Durant	81	103	1.27	20-21	Théo Maledon	65	56	.862
14-15	Russell Westbrook	67	140	2.09	21-22	Shai Gilgeous-Alexander	56	71	1.27

BLOCKE	D SHOTS								
MINIMUM	70 GAMES OR 100 BLOCH	KED SHOTS							
YEAR	PLAYER	G	BS	AVG	YEAR	PLAYER	G	BS	AVG
08-09	Kevin Durant	74	53	0.72	15-16	Serge Ibaka	78	148	1.90
09-10	Serge Ibaka	73	97	1.33	16-17	Andre Roberson	79	79	1.00
10-11	Serge Ibaka	82	198	2.41	17-18	Steven Adams	76	78	1.02
11-12	Serge Ibaka	66	241	3.65	18-19	Jerami Grant	80	100	1.25
12-13	Serge Ibaka	80	243	3.03	19-20	Nerlens Noel	61	91	1.49
13-14	Serge Ibaka	81	219	2.70	20-21	Isaiah Roby	61	37	.607
14-15	Serge Ibaka	64	155	2.42	21-22	Darius Bazley	69	70	1.01

YEAR-BY-YEAR STATISTICAL LEADERS



EIEL 6	2.00	AL DED	OENTA	05													
		AL PER 0 FG MAI		GE													
YEAF	3	PLAY	ER		FG	FG	Α Ι	РСТ	1	YEAR	PI	AYER			FG	FG/	A PC
08-09		Kevin	Durant		661			476		15-16		even A			261	426	.61
09-10)	Nenad	l Krstic		281	560		502		16-17	St	even A	dams		374	655	.57
10-11		0	Ibaka		335			543		17-18	-	even A			448	712	.62
11-12		_	Ibaka		262			535		18-19		even A			481	809	.59
12-13 13-14		_	Ibaka Ibaka		446 524			595 536		19-20 20-21		even A enrich V		ne	283 219	478 411	.59: .53:
14-15		-	lbaka		374			476		21-22		nai Gilge				105	
		00.90			0.				'		0.	.u. oge					
		OW PE		AGE													
YEAF		PLAY			FT	FTA		РСТ	1	YEAR	DI	_AYER			FT	FTA	, PC
08-09			Durant		452			863		15-16		evin Du			447	498	.89
09-10			Durant		756			900		16-17		ussell V		ook	710	840	.84
10-11		Kevin	Durant		594	675		880		17-18	Pa	aul Geo	rge		338	411	.82
11-12			Durant		431			860		18-19		aul Geo	•		453	540	.83
12-13			Durant		679			905		19-20		nris Pai			253	279	.90
13-14 14-15			e Jacks Durant		158 146			893 854		20-21 21-22		iai Gilge iguentz		iexande	161	229 191	.80 .84
14-10	,	Keviii	Dulani		140) 171		004		21-22	L	igueniz	DOIL		101	131	.04
Year	G	FGM	FGA	PCT	3FGM	3FGA	PCT	FTM	FTA	PCT	REB	AST	STL	ТО	BS	PTS	AVG
08-09	82	2999	6716	.447	328	949	.346	1626	2069	.786	3469	1663	608	1330	371	7952	97.0
09-10	82	3063	6629	.462	418	1229	.340	1778	2210	.805	3567	1639	654	1227	481	8322	101.5
10-11	82	3066	6609	.464	487	1403	.347	1977	2401	.823	3507	1672	654	1156	487	8596	104.8
11-12	66	2462	5228	.471	472	1317	.358	1406	1744	.806	2883	1224	498	1079	539	6802	103.1
12-13	82	3126	6504	.481	598	1588	.377	1819	2196	.828	3579	1753	679	1253	624	8669	105.7
10.11	00	0404	0700	4-4	004	4000	004	4050	0050		0000	4704	070	4050	504	0705	400.0
13-14	82	3194	6782	.471	664	1839	.361	1653	2052	.806	3668	1794	6/8	1256	501	8705	106.2
14-15	82	3184	7119	.447	632	1864	.339	1524	2020	.754	3896	1681	598	1205	454	8524	104.0
15-16	82	3372	7082	.476	678	1946	.348	1616	2067	.782	3987	1883	603	1305	487	9038	110.2
10.17	00	0007	7400	450	000	0440	007	4	0440						400	0711	
16-17	82	3237	7169	.452	692	2116	.327	1575	2113	.745	3823	1721	648	1230	408	8741	106.6
16-17 17-18	82 82	3237 3271	7169 7221	.452	692 881	2116 2491	.327	1575 1421	21131985	.745	3823 3695	1721 1750		1230 1147	408 412	8741 8844	106.6
17-18	82	3271	7221	.453	881	2491	.354	1421	1985	.716	3695	1750	743	1147	412	8844	107.9

20-21 72 2795 6338 .441 857 2529 .339 1113 1536 .725 3283 1588 504 1162 316 7560 105.0 21-22 82 3141 7310 .430 991 3066 .323 1233 1632 .756 3741 1822 622 1145 380 8506 103.7



ALL-TIME HIGH PERFORMANCES

ALL-TIME SEASON-HIGH TEAM PERFORMANCES			
Points	9,387	2018-19	Avg. 114.5
Field Goals Made	3,497	2018-19	Avg. 42.6
Field Goals Attempted	7,706	2018-19	Avg. 93.9
Field Goal Percentage	.481	2012-13	
Three-Point Field Goals Made	991	2021-22	Avg. 12.1
Three-Point Field Goals Attempted	3066	2021-22	Avg. 37.4
Three-Point Field Goal Percentage	.377	2012-13	
Free Throws Made	1,977	2010-11	Avg. 24.1
Free Throws Attempted	2,401	2010-11	Avg. 29.3
Free Throw Percentage	.828	2012-13	· ·
Offensive Rebounds	1,071	2015-16	Avg. 13.1
Defensive Rebounds	2.916	2015-16	Avg. 35.6
Total Rebounds	3,987	2015-16	Avg. 48.6
Assists	1,917	2018-19	Avg. 23.4
Steals	766	2018-19	Avg. 9.34
Blocked Shots	624	2012-13	Avg. 7.61
Most Turnovers	1.330	2008-09	Avg. 14.9
Fewest Turnovers	986	2019-20	Avg. 13.7
Personal Fouls	1,858	2013-14	Avg. 13.7 Avg. 22.6
	1,000	2010 11	7.11g. 22.0
ALL-TIME SEASON-HIGH INDIVIDUAL PERFORM.	ANCES		
Points	2,593	Kevin Durant	2013-14
Scoring Average	32.0	Kevin Durant	2013-14
Field Goals Made	849	Kevin Durant	2013-14
Field Goals Attempted	1.941	Russell Westbrook	2016-17
Field Goal Percentage	.684	Nerlens Noel	2019-20
Three-Point Field Goals Made	292	Paul George	2018-19
Three-Point Field Goals Attempted	757	Paul George	2018-19
Three-Point Field Goal Percentage	.434	Anthony Morrow	2014-15
Free Throws Made	756	Kevin Durant	2009-10
Free Throws Attempted	840	Russell Westbrook	2016-17
1100 Throws Attempted	010	Kevin Durant	2009-10
Free Throw Percentage	.907	Chris Paul	2019-20
Offensive Rebounds	391	Steven Adams	2018-19
Defensive Rebounds	727	Russell Westbrook	2016-17
Total Rebounds	864	Russell Westbrook	2016-17
Average Rebounds	11.1	Russell Westbrook	2018-17
Average Rebounds Assists	840	Russell Westbrook	2016-19
	10.7	Russell Westbrook	2018-17
Average Assists Steals	10.7	Paul George	2018-19
		3 - 3 -	
Average Steals	2.21	Paul George	2018-19
Blocked Shots	242	Serge Ibaka	2012-13
Average Blocked Shots	3.65	Serge Ibaka	2011-12
Minutes Played	3239	Kevin Durant	2009-10
Average Minutes Played	39.5	Kevin Durant	2009-10
MISCELL ANEQUE INDIVIDUAL DECORDS			
MISCELLANEOUS INDIVIDUAL RECORDS	E2	Vovin Durant	2/40/40 +0 2/40/40
Most Consecutive Free Throws Made:	52	Kevin Durant	3/10/10 to 3/19/10
Most Consecutive Field Goals Made in a Game:	12	Serge Ibaka	1/31/14 at Brooklyn
Most Consecutive Field Goals Made:	17	Enes Kanter	2/25/16 to 2/29/16

136

ALL-TIME PLAYOFF RECORDS



OKLAHOMA CITY ERA TEAM PLAYOFF RECORDS

Thunder Records

MOST PO	NTS SCORED:		
Game:	133	Golden State	5/22/16
- 211101	133	at Memphis (3OT)	5/9/11
Half:	73	at Dallas	4/21/16
	45		5/22/16
Quarter:	40	Golden State	5/22/10
FIELD GO	ALS MADE:		
Game:	47	at Portland	4/23/19
Half:	28	Houston	4/21/17
	28	Dallas	5/23/1
Quarter:	17	Golden State	5/22/16
FIELD GO	ALS ATTEMPTED):	
Game:	97	at Houston	4/19/17
Half:	51	LA Lakers	5/21/12
Quarter:	29	at Houston	4/19/17
FREE THR	ROWS MADE:		
Game:	42	at Memphis (3OT)	5/9/11
	42	LA Lakers `	4/24/10
Half:	27	at Dallas	5/17/1
Quarter:	15 (3x)	MR: Golden State	5/24/16
	OWS ATTEMPTE	·D•	
Game:	50 50	at Memphis (3OT)	5/9/11
Half:	31	at Dallas	5/17/1
Quarter:	20	Golden State	5/24/16
			U127111
	DINT FIELD GOAL		
Game:	16	at Houston	9/2/20
Half:	10	at Houston	9/2/20
Quarter:	7	at Miami	6/21/12
THREE-PO	DINT FIELD GOAL	S ATTEMPTED:	_
Game:	46	at Houston	8/29/20
Half:	25 (3x)	MR: at Houston	8/29/20
Quarter:	15	at Utah	4/27/18
REBOUND	ns·		
Game:	58	at Houston	8/29/20
	-	at Memphis (OT)	4/26/14
Half:	33 (3x)	MR: Golden State	5/22/16
Quarter:	20	Golden State	5/22/16
		L.A. Lakers	5/21/12
ASSISTS:			
Game:	28	at Dallas	4/21/16
	28	Houston	4/21/13
Half:	16 (3x)	MR: Houston	4/21/17
			4/21/1
Quarter:	10 (2x)	MR: Houston	4/21/11
		MR: Houston	4/21/11
Quarter: STEALS: Game:		MR: Houston Golden State	
STEALS:	10 (2x)		5/24/16
STEALS: Game:	10 (2x)	Golden State	5/24/16 8/31/20
STEALS: Game: Half: Quarter:	10 (2x) 16 10	Golden State Houston	5/24/16 8/31/20
STEALS: Game: Half: Quarter: BLOCKS:	10 (2x) 16 10 7 (2x)	Golden State Houston MR: Houston	5/24/10 8/31/20 8/31/20
STEALS: Game: Half: Quarter: BLOCKS: Game:	10 (2x) 16 10 7 (2x)	Golden State Houston MR: Houston at L.A. Lakers	5/24/16 8/31/20 8/31/20 4/20/10
STEALS: Game: Half: Quarter: BLOCKS: Game: Half:	10 (2x) 16 10 7 (2x)	Golden State Houston MR: Houston at L.A. Lakers Houston	5/24/16 8/31/20 8/31/20 4/20/10 4/23/17
STEALS: Game: Half: Quarter: BLOCKS: Game:	10 (2x) 16 10 7 (2x)	Golden State Houston MR: Houston at L.A. Lakers	5/24/16 8/31/20 8/31/20 4/20/10 4/23/17
STEALS: Game: Half: Quarter: BLOCKS: Game: Half: Quarter: TURNOVE	10 (2x) 16 10 7 (2x) 17 12 6 RS:	Golden State Houston MR: Houston at L.A. Lakers Houston at Houston	5/24/10 8/31/20 8/31/20 4/20/10 4/23/13 8/29/20
STEALS: Game: Half: Quarter: BLOCKS: Game: Half: Quarter: TURNOVE Game:	10 (2x) 16 10 7 (2x) 17 12 6 RS: 25	Golden State Houston MR: Houston at L.A. Lakers Houston at Houston	5/24/10 8/31/20 8/31/20 4/20/10 4/23/11 8/29/20
STEALS: Game: Half: Quarter: BLOCKS: Game: Half: Quarter: TURNOVE Game:	10 (2x) 16 10 7 (2x) 17 12 6 RS: 25 13	Golden State Houston MR: Houston at L.A. Lakers Houston at Houston Dallas (OT) at Memphis	5/24/11 8/31/20 8/31/20 4/20/10 4/23/13 8/29/20 5/23/11 4/26/14
STEALS: Game: Half: Quarter: BLOCKS: Game: Half: Quarter: TURNOVE Game: Half:	10 (2x) 16 10 7 (2x) 17 12 6 RS: 25 13 13	Golden State Houston MR: Houston at L.A. Lakers Houston at Houston Dallas (OT) at Memphis Dallas	5/24/11 8/31/20 8/31/20 4/20/11 4/23/13 8/29/20 5/23/11 4/26/14 5/23/11
STEALS: Game: Half: Quarter: BLOCKS: Game: Half: Quarter: TURNOVE Game:	10 (2x) 16 10 7 (2x) 17 12 6 RS: 25 13	Golden State Houston MR: Houston at L.A. Lakers Houston at Houston Dallas (OT) at Memphis	5/24/11 8/31/20 8/31/20 4/20/10 4/23/13 8/29/20 5/23/11 4/26/14

Opponent Records

MOST PO	NTS SCORED:		
Game:	124	at San Antonio	4/30/16
Half: Quarter:	73 43 (2x)	at San Antonio MR: Portland	4/30/16 4/19/19
	. ,	mar ordana	.,,
	ALS MADE:		
Game: Half:	51 29	at San Antonio at San Antonio	4/30/16 4/30/16
riali.	29	at San Antonio	5/19/14
Quarter:	18	at San Antonio	4/30/16
FIELD GO	ALS ATTEMPTED	:	
Game:	111	at Memphis (3OT)	5/9/11
Half:	50	at Houston	4/16/17
Quarter:	28 (2x)	MR: Houston	4/23/17
FREE THE	ROWS MADE:		
Game:	41	at LA Lakers	5/18/12
Half:	26 (2x)	at Houston	4/25/17
Quarter:	17	at LA Lakers	5/18/12
FREE THE	OWS ATTEMPTE	D:	
Game:	45	at Denver	4/23/11
Half:	30 (2x)	MR: at Houston	4/25/17
Quarter:	20	at Denver	4/23/11
THREE-PO	DINT FIELD GOAL	S MADE:	
Game:	23	Houston	8/24/20
Half: Quarter:	13 (2x) 9	MR: at Houston Houston	8/29/20 8/24/20
	_		
THREE-PC	DINT FIELD GOAL	S ATTEMPTED:	
0		His otto	0/04/00
Game: Half:	58 35	Houston at Houston	8/24/20 8/20/20
Game: Half: Quarter:	58 35 19 (2x)	Houston at Houston MR: Houston	8/24/20 8/20/20 8/24/20
Half: Quarter:	35 19 (2x)	at Houston	8/20/20
Half: Quarter:	35 19 (2x)	at Houston MR: Houston	8/20/20 8/24/20
Half: Quarter: REBOUND Game: Half:	35 19 (2x) OS: 64 31 (4x)	at Houston MR: Houston at Memphis (3OT) Houston	8/20/20 8/24/20 5/9/11 4/24/13
Half: Quarter: REBOUND Game:	35 19 (2x) DS: 64	at Houston MR: Houston at Memphis (3OT) Houston at Houston	8/20/20 8/24/20 5/9/11 4/24/13 8/29/20
Half: Quarter: REBOUND Game: Half:	35 19 (2x) OS: 64 31 (4x)	at Houston MR: Houston at Memphis (3OT) Houston	8/20/20 8/24/20 5/9/11 4/24/13
Half: Quarter: REBOUND Game: Half:	35 19 (2x) OS: 64 31 (4x)	at Houston MR: Houston at Memphis (3OT) Houston at Houston	8/20/20 8/24/20 5/9/11 4/24/13 8/29/20
Half: Quarter: REBOUND Game: Half: Quarter: ASSISTS: Game:	35 19 (2x) 75: 64 31 (4x) 20	at Houston MR: Houston at Memphis (3OT) Houston at Houston at Houston at San Antonio	8/20/20 8/24/20 5/9/11 4/24/13 8/29/20 4/16/17
Half: Quarter: REBOUND Game: Half: Quarter: ASSISTS: Game: Half:	35 19 (2x) DS: 64 31 (4x) 20	at Houston MR: Houston at Memphis (3OT) Houston at Houston at Houston at San Antonio at San Antonio	8/20/20 8/24/20 5/9/11 4/24/13 8/29/20 4/16/17 4/30/16 4/30/16
Half: Quarter: REBOUND Game: Half: Quarter: ASSISTS: Game:	35 19 (2x) 75: 64 31 (4x) 20	at Houston MR: Houston at Memphis (3OT) Houston at Houston at Houston at San Antonio	8/20/20 8/24/20 5/9/11 4/24/13 8/29/20 4/16/17
Half: Quarter: REBOUND Game: Half: Quarter: ASSISTS: Game: Half:	35 19 (2x) DS: 64 31 (4x) 20	at Houston MR: Houston at Memphis (3OT) Houston at Houston at Houston at San Antonio at San Antonio	8/20/20 8/24/20 5/9/11 4/24/13 8/29/20 4/16/17 4/30/16 4/30/16
Half: Quarter: REBOUND Game: Half: Quarter: ASSISTS: Game: Half: Quarter: STEALS: Game:	35 19 (2x) DS: 64 31 (4x) 20 39 22 13	at Houston MR: Houston at Memphis (3OT) Houston at Houston at Houston at San Antonio at San Antonio at San Antonio Dallas (OT)	8/20/20 8/24/20 5/9/11 4/24/13 8/29/20 4/16/17 4/30/16 4/30/16 4/30/16
Half: Quarter: REBOUND Game: Half: Quarter: ASSISTS: Game: Half: Quarter: STEALS: Game: Half:	35 19 (2x) DS: 64 31 (4x) 20 39 22 13	at Houston MR: Houston at Memphis (3OT) Houston at Houston at Houston at San Antonio at San Antonio at San Antonio Dallas (OT) MR: Houston	8/20/20 8/24/20 5/9/11 4/24/13 8/29/20 4/16/17 4/30/16 4/30/16 4/30/16 5/23/11 4/23/17
Half: Quarter: REBOUND Game: Half: Quarter: ASSISTS: Game: Half: Quarter: STEALS: Game: Half: Quarter:	35 19 (2x) DS: 64 31 (4x) 20 39 22 13	at Houston MR: Houston at Memphis (3OT) Houston at Houston at Houston at San Antonio at San Antonio at San Antonio Dallas (OT)	8/20/20 8/24/20 5/9/11 4/24/13 8/29/20 4/16/17 4/30/16 4/30/16 4/30/16
Half: Quarter: REBOUND Game: Half: Quarter: ASSISTS: Game: Half: Quarter: STEALS: Game: Half: Quarter: BLOCKS:	35 19 (2x) DS: 64 31 (4x) 20 39 22 13 15 9 (2x) 6 (7x)	at Houston MR: Houston at Memphis (3OT) Houston at Houston at Houston at San Antonio at San Antonio at San Antonio Dallas (OT) MR: Houston MR: at Houston	8/20/20 8/24/20 5/9/11 4/24/13 8/29/20 4/16/17 4/30/16 4/30/16 4/30/16 4/30/16
Half: Quarter: REBOUND Game: Half: Quarter: ASSISTS: Game: Half: Quarter: STEALS: Game: Half: Quarter: BLOCKS: Game:	35 19 (2x) DS: 64 31 (4x) 20 39 22 13 15 9 (2x) 6 (7x)	at Houston MR: Houston at Memphis (3OT) Houston at Houston at Houston at San Antonio Dallas (OT) MR: Houston MR: at Houston	8/20/20 8/24/20 5/9/11 4/24/13 8/29/20 4/16/17 4/30/16 4/30/16 4/30/16 4/30/16 4/30/16 4/23/17 8/31/20
Half: Quarter: REBOUND Game: Half: Quarter: ASSISTS: Game: Half: Quarter: STEALS: Game: Half: Quarter: BLOCKS: Game: Half: Half: Quarter:	35 19 (2x) DS: 64 31 (4x) 20 39 22 13 15 9 (2x) 6 (7x)	at Houston MR: Houston at Memphis (3OT) Houston at Houston at Houston at San Antonio at Houston MR: Houston MR: at Houston at Houston at L.A. Lakers	8/20/20 8/24/20 5/9/11 4/24/13 8/29/20 4/16/17 4/30/16 4/30/16 4/30/16 4/30/16 4/30/16 4/23/17 8/31/20
REBOUND Game: Half: Quarter: ASSISTS: Game: Half: Quarter: STEALS: Game: Half: Quarter: BLOCKS: Game: Half: Quarter:	35 19 (2x) DS: 64 31 (4x) 20 39 22 13 15 9 (2x) 6 (7x) 12 7 5 (2x)	at Houston MR: Houston at Memphis (3OT) Houston at Houston at Houston at San Antonio Dallas (OT) MR: Houston MR: at Houston	8/20/20 8/24/20 5/9/11 4/24/13 8/29/20 4/16/17 4/30/16 4/30/16 4/30/16 4/30/16 4/30/16 4/23/17 8/31/20
REBOUND Game: Half: Quarter: ASSISTS: Game: Half: Quarter: STEALS: Game: Half: Quarter: BLOCKS: Game: Half: Quarter: TURNOVE	35 19 (2x) DS: 64 31 (4x) 20 39 22 13 15 9 (2x) 6 (7x) 12 7 5 (2x) IRS:	at Houston MR: Houston at Memphis (3OT) Houston at Houston at Houston at San Antonio at San Antonio at San Antonio at San Antonio at Houston Art Houston at Houston at Houston at Houston at L.A. Lakers MR: at Houston	8/20/20 8/24/20 5/9/11 4/24/13 8/29/20 4/16/17 4/30/16 4/30/16 4/30/16 4/30/16 4/30/16 4/30/16 4/23/17 8/31/20
REBOUND Game: Half: Quarter: ASSISTS: Game: Half: Quarter: STEALS: Game: Half: Quarter: BLOCKS: Game: Half: Quarter:	35 19 (2x) DS: 64 31 (4x) 20 39 22 13 15 9 (2x) 6 (7x) 12 7 5 (2x)	at Houston MR: Houston at Memphis (3OT) Houston at Houston at Houston at San Antonio at San Antonio at San Antonio at San Antonio at Houston at Houston at Houston Houston Houston	8/20/20 8/24/20 5/9/11 4/24/13 8/29/20 4/16/17 4/30/16 4/30/16 4/30/16 4/30/16 4/30/16 4/23/17 8/31/20
Half: Quarter: REBOUND Game: Half: Quarter: ASSISTS: Game: Half: Quarter: STEALS: Game: Half: Quarter: BLOCKS: Game: Half: Quarter: TURNOVE Game: Half:	35 19 (2x) DS: 64 31 (4x) 20 39 22 13 15 9 (2x) 6 (7x) 12 7 5 (2x) SRS: 22 13 (3x)	at Houston MR: Houston at Memphis (3OT) Houston at Houston at Houston at San Antonio at San Antonio at San Antonio at San Antonio at Houston MR: Houston MR: at Houston Houston at L.A. Lakers MR: at Houston	8/20/20 8/24/20 5/9/11 4/24/13 8/29/20 4/16/17 4/30/16 4/30/16 4/30/16 4/30/16 4/30/16 4/30/16 4/27/13 4/27/13 4/27/13 4/27/13 4/27/13 4/27/13
Half: Quarter: REBOUND Game: Half: Quarter: ASSISTS: Game: Half: Quarter: STEALS: Game: Half: Quarter: BLOCKS: Game: Half: Quarter: TURNOVE Game: Half: Quarter:	35 19 (2x) DS: 64 31 (4x) 20 39 22 13 15 9 (2x) 6 (7x) 12 7 5 (2x) RS: 22 13 (3x) 10 (2x)	at Houston MR: Houston at Memphis (3OT) Houston at Houston at Houston at San Antonio at San Antonio at San Antonio Dallas (OT) MR: Houston MR: at Houston at Houston at L.A. Lakers MR: at Houston Houston at Houston MR: Golden State MR: Houston	8/20/20 8/24/20 5/9/11 4/24/13 8/29/20 4/16/17 4/30/16 4/30/16 4/30/16 4/30/16 4/30/16 4/23/17 8/31/20 4/27/13 4/27/10 4/27/13 8/31/20 4/29/13 5/24/16 8/31/20
Half: Quarter: REBOUND Game: Half: Quarter: ASSISTS: Game: Half: Quarter: STEALS: Game: Half: Quarter: BLOCKS: Game: Half: Quarter: TURNOVE Game: Half:	35 19 (2x) DS: 64 31 (4x) 20 39 22 13 15 9 (2x) 6 (7x) 12 7 5 (2x) SRS: 22 13 (3x)	at Houston MR: Houston at Memphis (3OT) Houston at Houston at Houston at San Antonio at San Antonio at San Antonio at San Antonio at Houston MR: Houston MR: at Houston Houston at L.A. Lakers MR: at Houston	8/20/20 8/24/20 5/9/11 4/24/13 8/29/20 4/16/17 4/30/16 4/30/16 4/30/16 4/30/16 4/30/16 4/30/16 4/27/13 4/27/13 4/27/13 4/27/13 4/27/13 4/27/13

OKLAHOMA CITY ERA INDIVIDUAL PLAYOFF RECORDS



Thunder Records

Thun	der R	ecords	
POINTS	i:		
Game:	51	Russell Westbrook at Houston	4/19/17
Half:	33	Russell Westbrook vs. Utah	4/25/18
Quarter:	20(3x) MR: Russell Westbrook at Utah	4/27/18
REBOU			
Game:	19	Kevin Durant vs. LA Lakers	4/22/10
Half:	12	Kevin Durant at LA Clippers	5/15/14
Quarter:	8(3:	x)MR: Steven Adams vs. Houston	8/31/20
ASSIST			
Game:	16	Russell Westbrook vs. Memphis	5/3/14
Half:	9	Russell Westbrook vs. Utah	4/18/1
Quarter:	7	Russell Westbrook at LA Clippers	5/15/1
STEALS	S:		
Game:	7	Russell Westbrook at Golden State	5/16/16
Half:	. (-)	MR: Russell Westbrook at Golden State	5/16/16
Quarter:	4 (3	x) MR: Russell Westbrook vs. San Antonio	5/27/14
BLOCK			
Game:	9	Serge Ibaka vs. Denver	4/27/1
Half:	5	Andre Roberson vs. Houston	4/23/17
	5	Serge Ibaka vs. LA Lakers	5/16/12
	5	Serge Ibaka vs. Denver	4/27/1
Quarter:	5	Serge Ibaka vs. Denver	4/27/1′
FIELD (OALS		
Game:	20	Russell Westbrook at Miami	6/19/12
Half:	12	Russell Westbrook vs. Utah	4/25/18
Quarter:	7 (5	ix) MR: Russell Westbrook at Utah	4/27/18
FIELD (ATTEMPTED:	
Game:	43	Russell Westbrook at Houston	4/19/17
Half:		(2x) MR: Russell Westbrook at Utah	4/27/18
Quarter:	18	Russell Westbrook at Houston	4/19/17
THREE-	POINT	FIELD GOALS MADE:	
Game:	8	Paul George vs. Utah	4/15/18
Half:	6	Russell Westbrook at Utah	4/27/18
Quarter:	4 (3x)	MR: Russell Westbrook at Utah	4/27/18
THREE	POINT	FIELD GOALS ATTEMPTED:	
Game:	19	Russell Westbrook at Utah	4/27/18
Half:	15	Russell Westbrook at Utah	4/27/18
Quarter:	8	Russell Westbrook at Utah	4/27/18
FREE T	HROW	S MADE:	
Game:	18	Kevin Durant at Dallas	5/17/1
Half:	14	Kevin Durant at Dallas	5/17/1
Quarter:	8	Kevin Durant at Dallas	5/17/1
FREE T	HROW	S ATTEMPTED:	
Game:	19	Kevin Durant at Dallas	5/17/1
Half:	15	Kevin Durant at Dallas	5/17/1
Quarter:	9	(4x) MR: Kevin Durant vs. Memphis	5/15/13

Opponent Records

POINTS:			
Game:	50	Damian Lillard at Portland	4/23/19
Half:	34	Damian Lillard at Portland	4/23/19
Quarter:	25	Damian Lillard at Portland	4/23/19
REBOUN	IDS:		
Game:	21	Marc Gasol at Memphis (3OT)	5/9/11
	21	Zach Randolph at Memphis (OT)	5/7/11
Half:	14	Marc Gasol at Memphis	5/9/11
Quarter:	10	Marc Gasol at Memphis	5/9/11
4001070			
ASSISTS			
Game:	16	Chris Paul at LA Clippers	5/9/14
Half:	10 7	Tony Parker vs. San Antonio Zaza Pachulia vs. Dallas	6/6/12
Quarter:	1	Zaza Pachulia vs. Dallas	4/25/16
STEALS			
Game:	7	Jason Kidd vs. Dallas	4/28/12
Half:	5 (3x)	MR: Patrick Beverley vs. Houston	4/23/17
Quarter:	5	Patrick Beverley vs. Houston	4/23/17
BLOCKS	:		
Game:	6	Marc Gasol at Memphis	5/13/13
Half:	4	Marc Gasol at Memphis	5/13/13
	4	Tim Duncan vs. San Antonio	5/31/12
Quarter:	3 (4x)	MR: Maurice Harkless at Portland	4/14/19
FIELD G			
Game:	18	Kobe Bryant vs. LA Lakers	5/21/12
Half:	12	Damian Lillard at Portland	4/23/19
Quarter:	12 8 (2x)	LaMarcus Aldridge at San Antonio MR: Damian Lillard at Portland	4/30/16 4/19/19
Qualter.	0 (21)	INK. Daillian Lillard at Fortiand	4/13/13
FIELD G	OALS	ATTEMPTED:	
Game:	33	Damian Lillard at Portland	4/23/19
Half:	20	James Harden at Houston	4/16/17
Quarter:	11	(7x) MR: Damian Lillard at Portland	4/19/19
THREE-F	POINT	FIELD GOALS MADE:	
Game:	11	Klay Thompson vs. Golden State	5/28/16
Half:	7	Klay Thompson vs. Golden State	5/28/16
Quarter:	5 (2x)	MR: Klay Thompson vs. Golden State	5/28/16
		FIELD COALS ATTEMPTED:	

THREE-POINT FIELD GOALS ATTEMPTED:

Game:	18	Damian Lillard at Portland	4/23/19
	18	Klay Thompson vs. Golden State	5/28/16
Half:	10 (2	x) MR: James Harden vs. Houston	8/24/20
Quarter:	7	James Harden at Houston	4/25/17

FREE THROWS MADE: Game: 24 Dirk Nowitz

Game:	24	Dirk Nowitzki at Dallas	5/17/11
Half:	19	Dirk Nowitzki at Dallas	5/17/11
Quarter:	13	Dirk Nowitzki at Dallas	5/17/11

FREE THROWS ATTEMPTED:

Game:	24	Dirk Nowitzki at Dallas	5/17/11
Half:	19	Dirk Nowitzki at Dallas	5/17/11
Quarter:	16	Omer Asik vs. Houston	5/1/13



POSTSEASON LEADERS

	•		
GAI	MES PLAYED		
1.	Russell Westbrook	98	
2.	Kevin Durant	91	
3.	Serge Ibaka	89	
4.	Nick Collison	80	
5.	Thabo Sefolosha	69	
6.	Kendrick Perkins	67	
7.	Steven Adams	59	
8.	Derek Fisher	50	
9.	James Harden	43	
10.	Daequan Cook	33	

	Daoquaii Oook			
MINUTES				
1.	Kevin Durant	3816		
2.	Russell Westbrook	3720		
3.	Serge Ibaka	2761		
4.	Steven Adams	1610		
5.	Kendrick Perkins	1590		
6.	Thabo Sefolosha	1453		
7.	Nick Collison	1314		
8.	James Harden	1287		
9.	Derek Fisher	1006		
10.	Reggie Jackson	899		

PO	POINTS				
1.	Kevin Durant	2620			
2.	Russell Westbrook	2489			
3.	Serge Ibaka	971			
4.	James Harden	593			
5.	Steven Adams	485			
6.	Reggie Jackson	363			
7.	Thabo Sefolosha	331			
8.	Nick Collison	299			
9.	Derek Fisher	294			
10.	Paul George	291			

RE	REBOUNDS				
1.	Kevin Durant	730			
2.	Russell Westbrook	685			
3.	Serge Ibaka	599			
4.	Steven Adams	441			
5.	Kendrick Perkins	370			
6.	Nick Collison	293			
7.	James Harden	208			
8.	Thabo Sefolosha	204			
9.	Andre Roberson	134			
10.	Reggie Jackson	126			

AS	SISTS			
1.	Russell Westbrook	778		
2.	Kevin Durant	340		
3.	James Harden	140		
4.	Reggie Jackson	86		
5.	Thabo Sefolosha	78		
6.	Nick Collison	66		
7.	Steven Adams	49		
8.	Derek Fisher	49		
9.	Serge Ibaka	47		
10.	Kendrick Perkins	47		

STEALS				
1.	Russell Westbrook	184		
2.	Kevin Durant	99		
3.	Thabo Sefolosha	73		
4.	James Harden	58		
5.	Nick Collison	49		
6.	Serge Ibaka	42		
7.	Derek Fisher	37		
8.	Andre Roberson	35		
9.	Steven Adams	29		
10.	Kendrick Perkins	23		

00	ODING AVG (MIN	40.0140
SC	ORING AVG (MIN.	10 GMS)
1.	Kevin Durant	28.8
2.	Paul George	26.5
3.	Russell Westbrook	25.4
4.	Dennis Schröder	15.8
5.	Kevin Martin	14.0
6.	James Harden	13.8
7.	Reggie Jackson	12.1
8.	Serge Ibaka	10.9
9.	Jerami Grant	9.2
10.	Enes Kanter	8.4

BLO	BLOCKED SHOTS					
1.	Serge Ibaka	222				
2.	Kevin Durant	106				
3.	Steven Adams	58				
4.	Kendrick Perkins	49				
5.	Nick Collison	39				
6.	Andre Roberson	36				
7.	Russell Westbrook	28				
8.	Thabo Sefolosha	25				
9.	James Harden	16				
10.	Jerami Grant	15				

FIELD GOALS MADE				
1.	Kevin Durant	877		
2.	Russell Westbrook	861		
3.	Serge Ibaka	402		
4.	Steven Adams	203		
5.	James Harden	171		
6.	Reggie Jackson	132		
7.	Nick Collison	127		
8.	Thabo Sefolosha	124		
9.	Derek Fisher	104		
10.	Kendrick Perkins	100		

FIE	LD GOALS ATTEM	PTED
1.	Russell Westbrook	2097
2.	Kevin Durant	1926
3.	Serge Ibaka	784
4.	James Harden	384
5.	Steven Adams	324
6.	Thabo Sefolosha	312
7.	Reggie Jackson	280
8.	Derek Fisher	261
9.	Kendrick Perkins	236
10.	Nick Collison	233

POSTSEASON LEADERS



FREE THROWS MADE			
1.	Kevin Durant	682	
2.	Russell Westbrook	627	
3.	James Harden	190	
4.	Serge Ibaka	126	
5.	Steven Adams	79	
6.	Paul George	71	
7.	Reggie Jackson	65	
8.	Kendrick Perkins	55	
9.	Nick Collison	43	
10.	Enes Kanter	42	

FREE THROWS ATTEMPTED		
1.	Kevin Durant	804
2.	Russell Westbrook	745
3.	James Harden	225
4.	Serge Ibaka	164
5.	Steven Adams	148
6.	Paul George	85
7.	Kendrick Perkins	77
8.	Reggie Jackson	73
9.	Nick Collison	61
10.	Enes Kanter	49

J-PC	JINT FIELD GOALS	MAL
1.	Kevin Durant	184
2.	Russell Westbrook	140
3.	James Harden	61
4.	Derek Fisher	54
5.	Serge Ibaka	41
6.	Thabo Sefolosha	41
7.	Paul George	34
8.	Reggie Jackson	34
9.	Daequan Cook	24
T-10.	Caron Butler	21
T-10.	Dion Waiters	21

3-PC	DINT FIELD GOALS	ATT.
1.	Kevin Durant	559
2.	Russell Westbrook	464
3.	James Harden	170
4.	Thabo Sefolosha	149
5.	Derek Fisher	140
6.	Paul George	99
7.	Serge Ibaka	96
8.	Reggie Jackson	96
9.	Daequan Cook	70
10.	Dennis Schröder	65



IN THE PLAYOFFS, THE LAST TIME THE THUNDER...

Scored 110+ points	Houston, 8/24/20	W, 117-114
Scored 120+ points	Portland, 4/19/19	W, 120-108
Shot 50% or higher	at Portland, 4/23/19	.547 (47-86); L, 115-118
Shot 55% or higher	at Dallas, 4/21/16	.577 (45-78); W, 131-102
Shot 60% or higher	Memphis, 5/3/14	.609 (42-69); W, 120-109
Shot 80% from the free throw line	Houston, 8/31/20	.889 (16-18), W, 104-100
Shot 90% from the free throw line	San Antonio, 5/6/16	.900 (18-20); L, 96-100
Made 10+ three-pointers	at Houston, 9/2/20	16 3-PT FG, L, 102-104
Made 15+ three-pointers	at Houston, 9/2/20	16 3-PT FG, L, 102-104
Shot 50% or higher from three-point range	Portland, 4/19/19	.517 (15-29); W, 120-108
Shot 60% or higher from three-point range	at L.A. Lakers, 5/10/98	.615 (8-13); L, 100-112
Grabbed 50+ rebounds	Houston, 8/31/20	51 rebounds, W, 104-100
Grabbed 55+ rebounds	at Houston, 8/29/20	58 rebounds, L, 80-114
Grabbed 60+ rebounds	at Memphis, 5/9/12	62 rebounds; W, 133-123 (3OT)
Handed out 25+ assists	Portland, 4/19/19	27 assists; W, 120-108
Handed out 30+ assists	at Phoenix, 5/1/97	33 assists; W, 122-115 (OT)
Had 10+ steals	Houston, 8/31/20	10 steals, W, 104-100
Had 15+ steals	Golden State, 5/24/16	16 steals; W, 118-94
Had 10+ blocks	Golden State, 5/28/16	10 blocks; L, 101-108
Had five starters score in double-figures	Golden State, 5/24/16	Adams, Durant, Ibaka, Roberson, Westbrook
Had six players score in double-figures	Golden State, 5/24/16	Adams, Durant, Ibaka, Roberson, Waiters, Westbrook
Had two players score 20+ points	Houston, 8/31/20	Paul (28), Gallinari (25)
Had three players score 20+ points	Houston, 8/31/20	Schröder (29), Paul (26), Gilgeous-Alexander (23), Gallinari (20)
Had four players score 20+ points	Houston, 8/31/20	Schröder (29), Paul (26), Gilgeous-Alexander (23), Gallinari (20)
Had two players score 30+ points	Utah, 4/25/18	George (34) and Westbrook (45)
Had a player score 20+ points and 30+ points	Houston, 8/24/20	Schröder (30) and Paul (26)
Had a player score 30+ points and 40+ points	Utah, 4/25/18	Westbrook (45), George (34)
Had two players record a double-double	at Houston, 8/29/20	Adams (12 pts/14 reb)
		Bazley (10 pts/12 reb)
Had three players record a double-double	Golden State, 5/24/16	Westbrook (36 pts/11 ast/11 reb)
		Durant (26 pts, 11 reb)
		Roberson (17 pts/12 reb)
Had a reserve score 20+ points	Houston, 8/24/20	Schröder (30)
Had a reserve score 30+ points	Houston, 8/24/20	Schröder (30)
Had a player foul out	at Portland, 4/14/19	George
Had a player ejected	at Dallas, 4/23/16	Durant

IN THE PLAYOFFS, THE LAST TIME THE THUNDER...



IN THE PLAYOFFS, THE LAST TIME A THUNDER PLAYER..

Scored 30+ points	Luguentz Dort, at Houston, 9/2/20	30 points
Scored 40+ points	Russell Westbrook, at Utah, 4/27/18	46 points
Grabbed 15+ rebounds	Steven Adams, at Utah, 4/27/18	16 rebounds
Handed out 10+ assists	Chris Paul, at Houston, 9/2/20	12 assists
Handed out 15+ assists	Russell Westbrook, vs. San Antonio, 5/8/16	15 assists

IN THE PLAYOFFS, THE LAST TIME A THUNDER OPPONENT PLAYER...

Scored 30+ points	James Harden, Houston, 8/31/20	32 points
Scored 40+ points	Damian Lillard, at Portland, 4/23/19	50 points
Scored 50+ points	Damian Lillard, at Portland, 4/23/19	50 points
Grabbed 15+ rebounds	Enes Kanter, at Portland, 4/14/19	18 rebounds
Grabbed 20+ rebounds	Marc Gasol, at Memphis, 5/9/11	21 rebounds
Handed out 10+ assists	James Harden, Houston, 8/24/20	15 assists
Handed out 15+ assists	James Harden, Houston, 8/24/20	15 assists
Had a 20/20 game	Marc Gasol, at Memphis, 5/9/11	26 pts/21 rebs

THUNDER OPPONENTS



ATLANTA HAWKS

12/5/22

1/25/23

Date

11/22/21

YEAR

2008-09

2009-10

2010-11

2011-12

2012-13

2013-14

2014-15

2015-16

2021-22 VS. HAWKS

3/30/22 at Oklahoma City

1 State Farm Dr Atlanta, GA 30303 • 404-878-3000



at Atlanta

at OKC

W/L

L

YEAR

2016-17

2017-18

2018-19

2019-20

2020-21

2021-22

Totals

2022-23 VS. HAWKS (ALL TIMES CENTRAL)

Monday

Wednesday

Site

at Atlanta

THUNDER VS. HAWKS ALL-TIME

TOTAL

1-1

2-0

2-0

0-1

1-1

2-0

1-1

1-1



6:30 p.m.

7:00 p.m.

Score

113-101

136-118

TOTAL

1-1

2-0

1-1

1-0

1-1

0-2

15-11

DIRECTORY

Principal Owner & Chair of Board of Directors/NBA Governor: Tony Ressler

Chief Executive Officer, Atlanta Hawks and State Farm Arena: Steve Koonin

President, Basketball Operations: Travis Schlenk

General Manager: Landry Fields Head Coach: Nate McMillan

Assistant Coaches: Joe Prunty, Mike Longbardi, Jamelle McMillan, Matt Hill, Nick Van Exel

Head Athletic Trainer: Scottie Parker

Executive VP & Chief Communications Officer: Garin

Vice President of Basketball Communications: Jon Steinberg

Manager of Basketball Communications: Billy

GENERAL INFORMATION

Home Court: State Farm Arena (16,951)

Radio: WZGC (92.9 The Game) Steve Holman, Mike Conti Television: Bally Sports Southeast Dominique Wilkins, Bob Rathbun, Lauren Jbara

Team Colors: Torch Red, Infinity Black, Legacy Yellow, Granite Gray

LARGEST WINNING MARGIN

OKC:	29	1/24/2020	at OKC	140-111
Atlanta:	23	3/18/21	at Atlanta	116-93

CURRENT STREAKS VS. HAWKS

SITE	LAST WIN	SCORE	LAST LOSS	SCORE	STREAK
At Home	2/26/2021	118-109	3/30/2022	136-118	Lost 1
At Atlanta	3/13/2018	119-107	11/22/2021	113-101	Lost 3
Overall	2/26/2021	118-109	3/30/2022	136-118	Lost 2
Overall	2/26/21	118-109	3/18/21	116-93	Lost 1

ALL-TIME OKLAHOMA CITY VS. ATLANTA

Season	Home	Away	Neutral	Total			
2008-09	0-2	0-1	NA	0-3			
2009-10	1-0	1-0	NA	2-0			
2010-11	1-0	1-0	NA	2-0			
2011-12	0-0	0-1	NA	0-1			
2012-13	1-0	0-1	NA	1-1			
2013-14	1-0	1-0	NA	2-0			
2014-15	1-0	0-1	NA	1-1			
2015-16	1-0	0-1	NA	1-1			
2016-17	0-1	1-0	NA	1-1			
2017-18	1-0	1-0	NA	2-0			
2018-19	1-0	0-1	NA	1-1			
2019-20	1-0	0-0	NA	1-0			
2020-21	1-0	0-1	NA	1-1			
2021-22	0-1	0-1	NA	0-2			
Totals	9-4	6-7		15-11			



BOSTON CELTICS

THE RED AUERBACH CENTER 226 Causeway Street, 4th Floor Boston, MA 02114 • 617-854-8000 Joe Mazzulla Interim Head Coach



DIRECTORY

Managing Partner and Governor: Wyc Grousbeck President, Basketball Operations: Brad Stevens Interim Head Coach: Joe Mazulla

Assistant Coaches: Damon Stoudamire, Tony Dobbins, Aaron Miles, Ben Sullivan

Athletic Trainer: Art Horne

Senior Vice President of Communications: Christian Megliola

VP of Media Services/Alumni Relations: Jeff Twiss Senior Director of Public Relations: Heather Walker Director, Basketball Communications: Brian Olive

GENERAL INFORMATION

Home Court: TD Garden (19,156)

Radio: 98.5 The Sports Hub Sean Grande, Cedric Maxwell Television: NBC Sports Boston Mike Gorman, Brian Scalabrine

Team Colors: Green, Gold, Black, Brown and White

2022-23 VS. CELTICS (ALL TIMES CENTRAL)

11/14/22 Monday at Boston 6:30 p.m. at Oklahoma City 7:00 p.m. 1/3/23 Tuesday

2021-22 VS. CELTICS

Date	Site	W/L	Score
11/20/21	at Boston	L	105-111
3/21/22	at Oklahoma City	L	123-132

THUNDER VS. CELTICS ALL-TIME

YEAR	TOTAL	YEAR	TOTAL
2008-09	0-2	2016-17	2-0
2009-10	1-1	2017-18	0-2
2010-11	1-1	2018-19	0-2
2011-12	2-0	2019-20	1-1
2012-13	1-1	2020-21	1-1
2013-14	2-0	2021-22	0-2
2014-15	2-0	Totals	14-14
2015-16	1-1		

LARGEST WINNING MARGIN

	Points	Date	Location	Score
OKC:	23	1/5/2014	at OKC	119-96
Boston:	19	3/29/2009	at Boston	84-103

CURRENT STREAKS VS. CELTICS

SITE	LAST WIN	SCORE	LAST LOSS	SCORE	STREAK
At Home	12/11/2016	99-96	3/21/2022	123-132	Lost 5
At Boston	4/27/2021	119-115	11/20/2021	105-111	Lost 1
Overall	4/27/2021	110_115	3/27/2021	04_111	Lost 2

ALL-TIME OKLAHOMA CITY VS. BOSTON

Season	Home	Away	Neutral	Total
2008-09	0-1	0-1	NA	0-2
2009-10	0-1	1-0	NA	1-1
2010-11	0-1	1-0	NA	1-1
2011-12	1-0	1-0	NA	2-0
2012-13	1-0	0-1	NA	1-1
2013-14	1-0	1-0	NA	2-0
2014-15	1-0	1-0	NA	2-0
2015-16	0-1	1-0	NA	1-1
2016-17	1-0	1-0	NA	2-0
2017-18	0-1	0-1	NA	0-2
2018-19	0-1	0-1	NA	0-2
2019-20	0-1	1-0	NA	1-1
2020-21	0-1	1-0	NA	1-1
2021-22	0-1	0-1	NA	0-2
Totals	5-9	9-5		14-14



BROOKLYN NETS

HSS TRAINING CENTER 168 39th Street, 8th Floor Brooklyn, NY 11232 • (718) 215-2299

Steve Nash Head Coach

at Brooklyn

at Oklahoma City 7:00 p.m.



DIRECTORY

Governor: Joseph Tsai Alternate Governor & General Manager: Sean Marks

Head Coach: Steve Nash Assistant Coaches: Jacque Vaughn, Igor Kokoskov, Brian Keefe, Adam Caporn, Tiago Splitter, Trevor Hendry, Royal

Ivey, Ryan Forehan-Kelly Head Athletic Trainer/Physical Therapist: Jonathan Filipe Senior Director of Public Relations: Aaron Harris Associate Director of Public Relations: Eli Pearlstein

Manager of Public Relations: Megan Walsh Coordinator of Public Relations: Daniel Loftus

3/14/23

2021-22 VS. NETS

1/15/23

Date	Site	W/L	Score
11/14/21	at Oklahoma City	L	96-120
1/13/22	at Brooklyn	W	130-109

2022-23 VS. NETS (ALL TIMES CENTRAL)

Sunday

Tuesday

Total and the about the ab	YEAR	TOTAL	YEAR	TOTAL
	2008-09	1-1	2016-17	2-0
	2009-10	2-0	2017-18	1-1
GENERAL INFORMATION	2010-11	2-0	2018-19	2-0
Home Court: Barclays Center (17,732)	2011-12	1-0	2019-20	1-0
Radio: WFAN (660 AM/101.9 FM) Chris Carrino, Tim	2012-13	1-1	2020-21	1-1
Capstraw	2013-14	1-1	2021-22	1-1
Television: YES Network Ian Eagle, Ryan Ruocco, Sarah	2014-15	0-2	Totals	17-9
Kustok Richard Jefferson	2015-16	1-1		

THUNDER VS. NETS ALL-TIME

Team Colors: Black, White LARGEST WINNING MARGIN

Kustok, Richard Jefferson

	Points	Date	Location	Score
OKC:	25	1/31/2014	at Brooklyn	120-95
Brooklyn:	31	11/3/2014	at Brooklyn	85-116

CURRENT STREAKS VS. NETS

SITE	LAST WIN	SCORE	LAST LOSS	SCORE	STREAK	
At Home	3/13/19	108-96	1/29/21	125-147	Lost 2	
At Brooklyn	1/10/21	129-116	12/7/17	95-100	Won 3	
Overall	1/10/21	129-116	1/29/21	125-147	Lost 1	

ALL-TIME OKLAHOMA CITY VS. NETS

ALL-TIME C	TICEALIONIA .	011 1 VO. NE	0	
Season	Home	Away	Neutral	Tota
2008-09	1-0	0-1	NA	1-1
2009-10	1-0	1-0	NA	2-0
2010-11	1-0	1-0	NA	2-0
2011-12	0-0	1-0	NA	1-0
2012-13	0-1	1-0	NA	1-1
2013-14	0-1	1-0	NA	1-1
2014-15	0-1	0-1	NA	0-2
2015-16	1-0	0-1	NA	1-1
2016-17	1-0	1-0	NA	2-0
2017-18	1-0	0-1	NA	1-1
2018-19	1-0	1-0	NA	2-0
2019-20	0-0	1-0	NA	1-0
2020-21	0-1	1-0	NA	1-1
2021-22	0-1	1-0	NA	1-1
Totals	7-5	10-4		17-9



CHARLOTTE HORNETS

SPECTRUM CENTER

333 East Trade Street Charlotte, NC 28202 • (704) 688-8600





DIRECTORY

Chairman: Michael Jordon

President of Basketball Operations & GM: Mitch Kupchak

Head Coach: Steve Clifford

Assistant Coaches: Tyrone Corbin, Bob Beyer, Marlon Garnett, Jay Hernandez, Rex Walters, Nick Friedman, Norman Richardson, Bruce Kreutzer

Director of Health Care & Sports Performance: Joe Sharpe

Chief Communications Officer: Mike Cristaldi

Director of Basketball Communications: Brian Travis Senior Manager of Basketball Communications: Maggie

Coordinator of Basketball Communications: Jack

Brandsgard

Senior Director of Corporate Communications: Josh

Rosen

148

GENERAL INFORMATION

Home Court: Spectrum Center (19.077)

Radio: WFNZ 92.7 FM Sam Farber

Television: Bally Sports Southeast Eric Collins, Dell Curry,

Ashley ShahAhmadi

Team Colors: Teal. Dark Purple. Grav

2022-23 VS. HORNETS (ALL TIMES CENTRAL)

12/29/22 Thursday at Charlotte 6:00 p.m. at Oklahoma City 7:00 p.m. 3/28/23 Tuesday

2021-22 VS. HORNETS

Date	Site	W/L	Score
1/21/22	at Charlotte	L	98-121
3/14/22	at Oklahoma City	L	116-134

THUNDER VS. HORNETS ALL-TIME

YEAR	TOTAL	YEAR	TOTAL
2008-09	1-1	2016-17	0-2
2009-10	1-1	2017-18	1-1
2010-11	2-0	2018-19	2-0
2011-12	1-0	2019-20	1-0
2012-13	2-0	2020-21	1-1
2013-14	2-0	2021-22	0-2
2014-15	2-0	Totals	18-8
2015 16	2.0		

LARGEST WINNING MARGIN

	Points	Date	Location	Score
OKC:	27	3/10/2012	at OKC	122-95
Charlotte:	23	1/21/22	at Charlotte	98-121

CURRENT STREAKS VS. HORNETS

SITE	LAST WIN	SCORE	LAST LOSS	SCORE	STREAK
At Home	11/23/2018	109-104	3/14/22	116-134	Lost 2
At Charlotte	12/26/2020	109-107	1/21/22	98-121	Lost 1
Overall	12/26/2020	100 107	3/11/22	116 13/	Loct 3

ALL-TIME OKLAHOMA CITY VS. CHARLOTTE

Season	Home	Away	Neutral	Total
2008-09	1-0	0-1	NA	1-1
2009-10	1-0	0-1	NA	1-1
2010-11	1-0	1-0	NA	2-0
2011-12	1-0	0-0	NA	1-0
2012-13	1-0	1-0	NA	2-0
2013-14	1-0	1-0	NA	2-0
2014-15	1-0	1-0	NA	2-0
2015-16	1-0	1-0	NA	2-0
2016-17	0-1	0-1	NA	0-2
2017-18	0-1	1-0	NA	1-1
2018-19	1-0	1-0	NA	2-0
2019-20	0-0	1-0	NA	1-0
2020-21	0-1	1-0	NA	1-1
2021-22	0-1	0-1	NA	0-2
Totals	9-4	9-4		18-8



CHICAGO BULLS

UNITED CENTER

1901 West Madison Street Chicago, IL 60612 • 312-455-4000

11/25/22

2021-22 VS. BULLS

1/13/23

Date

1/24/22

2/12/22

YEAR

2008-09

2009-10

2010-11

2011-12

2012-13

2013-14

2014-15

2015-16

Billy Donovan Head Coach

at Chicago

W/L

2016-17

2017-18

2018-19

2019-20

2020-21

2021-22

Totals

at Oklahoma City 7:00 p.m.

2022-23 VS. BULLS (ALL TIMES CENTRAL)

Friday

Friday

Site

at Oklahoma City

at Chicago

THUNDER VS. BULLS ALL-TIME

TOTAL

1-1

1-1

1-1

1-0

2-0

2-0

1-1

0-2



7:00 p.m.

Score

110-111

101-106

TOTAL

1-1

2-0

1-1

2-0

1-1

0-2

16-11

DIRECTORY

Chairman: Jerry Reinsdorf

President and Chief Executive Officer: Michael Reinsdorf Executive Vice President - Basketball Operations: Artūras Karnišovas

Head Coach: Billy Donovan

Assistant Coaches: Maurice Cheeks, Chris Fleming, Josh Longstaff, John Bryant, Damian Cotter, Billy Schmidt

Head Athletic Trainer: Todd Campbell Executive Director of Basketball Communications: Tim

Hallam

Director of Basketball Communications: Beth Esler Senior Coordinator of Basketball Communications: Andre Toran

GENERAL INFORMATION

Home Court: United Center (20,917)

Radio: WSCR-AM 670 Chuck Swirsky, Bill Wennington Spanish Radio: TUDN Radio (1200 AM): Omar Ramos, Elio Benitez

Television: WGN (Ch. 9), NBC Sports Chicago Adam Amin,

Stacy King

Team Colors: Red, Black, and White

LARGEST WINNING MARGIN

	Points	Date	Location	Score
OKC:	32	10/28/2017	at Chicago	101-69
Chicago:	28	2/1/2017	at OKC	100-128

CURRENT STREAKS VS. BULLS

SITE	LAST WIN	SCORE	LAST LOSS	SCORE	STREAK
At Home	1/15/2021	127-125 (OT)	1/24/2022	110-111	Lost 1
At Chicago	2/25/2020	124-122	2/12/2022	101-106	Lost 2
Overall	1/15/2021	127-125 (OT)	2/12/2022	101-106	Lost 3

ALL-TIME OKLAHOMA CITY VS. CHICAGO

Season	Home	Away	Neutral	Tota
2008-09	0-1	1-0	NA	1-1
2009-10	0-1	1-0	NA	1-1
2010-11	1-0	0-1	NA	1-1
2011-12	1-0	1-0	NA	2-0
2012-13	1-0	1-0	NA	2-0
2013-14	1-0	1-0	NA	2-0
2014-15	1-0	0-1	NA	1-1
2015-16	0-1	0-1	NA	0-2
2016-17	0-1	1-0	NA	1-1
2017-18	1-0	1-0	NA	2-0
2018-19	1-0	0-1	NA	1-1
2019-20	1-0	1-0	NA	2-0
2020-21	1-0	0-1	NA	1-1
2021-22	0-1	0-1	NA	0-2
Totals	9-5	7-6		16-1



CLEVELAND CAVALIERS

CLEVELAND CLINIC COURTS

6101 Brecksville Road Independence, OH 44131 • 216-420-2000

J.B. Bickerstaff Head Coach



DIRECTORY

Chairman: Dan Gilbert President of Basketball Operations: Koby Altman

Head Coach: J.B. Bickerstaff

Associate Head Coach: Greg Buckner

Assistant Coaches: Antonio Lang, Dan Geriot, Sidney Lowe,

JJ Outlaw, Luke Walton

Head Athletic Trainer: Steve Spiro

VP. Basketball Communications: BJ Evans

Senior Manager, Basketball Communications: Cherome

Owens

Basketball Communications Manager: Sam Coombs

GENERAL INFORMATION

Home Court: Rocket Mortgage FieldHouse (19,432) Radio: WTAM 1100 Tim Alcorn, Jim Chones, Mike Snyder Spanish Radio: WNZN 89.1 FM Rafael Hernandez Brito Television: Bally Sports Ohio John Michael, Austin Carr, Serena Winters

Team Colors: Wine, Gold

2022-23 VS. CAVALIERS (ALL TIMES CENTRAL)

12/10/23 Saturday at Cleveland 6:30 p.m. Friday 1/27/23 at Oklahoma City 7:00 p.m.

2021-22 VS. CAVALIERS

Date	Site	W/L	Score
1/15/22	at Oklahoma City	L	102-107
1/22/22	at Cleveland	L	87-94

THUNDER VS. CAVALIERS ALL-TIME

YEAR	TOTAL	YEAR	TOTAL
2008-09	0-2	2016-17	1-1
2009-10	0-2	2017-18	1-1
2010-11	2-0	2018-19	2-0
2011-12	0-1	2019-20	2-0
2012-13	1-1	2020-21	1-1
2013-14	1-1	2021-22	0-2
2014-15	1-1	Totals	12-15
2015-16	0-2		

LARGEST WINNING MARGIN

	Points	Date	Location	Score
OKC:	29	12/12/2010	at OKC	106-77
Cleveland:	35	11/26/2008	at Cleveland	82-117

CURRENT STREAKS VS. CAVALIERS

SITE	LAST WIN	SCORE	LAST LOSS	SCORE	STREAK
At Home	2/5/2020	109-103	1/15/22	102-107	Lost 2
At Cleveland	2/21/21	117-101	1/22/22	87-94	Lost 1
Overall	2/21/21	117-101	1/22/22	87-94	Lost 3

ALL-TIME OKLAHOMA CITY VS. CLEVELAND

Season	Home	Away	Neutral	Total
2008-09	0-1	0-1	NA	0-2
2009-10	0-1	0-1	NA	0-2
2010-11	1-0	1-0	NA	2-0
2011-12	0-1	0-0	NA	0-1
2012-13	1-0	0-1	NA	1-1
2013-14	1-0	0-1	NA	1-1
2014-15	1-0	0-1	NA	1-1
2015-16	0-1	0-1	NA	0-2
2016-17	1-0	0-1	NA	1-1
2017-18	0-1	1-0	NA	1-1
2018-19	1-0	1-0	NA	2-0
2019-20	1-0	1-0	NA	2-0
2020-21	0-1	1-0	NA	1-1
2021-22	0-1	0-1	NA	0-2
Totals	6-8	6-7		12-15



DALLAS MAVERICKS

AMERICAN AIRLINES CENTER

2500 Victory Avenue Dallas. Tx 75219 • 214-665-4660

Jason Kide



DIRECTORY

Governor: Mark Cuban

CEO: Cvnt Marshall

President of Basaketball Operations/General Manager:

Nico Harrison

Head Coach: Jason Kidd

Assistant Coaches: Sean Sweeney, Jared Dudley, Greg St. Jean, Kristi Toliver, Darrell Armstrong, Quinton Crawford, Marko Milić, Peter Patton, God Shammgod

Head Athletic Trainer: Dionne Calhoun

Vice President of Basketball Communications: Scott Director of Basketball Communications: Alan Rakowski Basketball Communications Manager: Kristen Deahl

Basketball Communications Coordinator: Dave Maurer

GENERAL INFORMATION

Home Court: American Airlines Center (19,200)

Radio: 97.1 FM the Eagle (KEGL) Chuck Cooperstein, Brad Davis

Spanish Radio: Univision 99.1 FM Victor Villalba

Television: Bally Sports Southwest Mark Followill, Derek

Harper, Jeff Wade Team Colors: Blue, Silver, White, Black

2022-23 VS. MAVERICKS (ALL TIMES CENTRAL)

10/29/22	Saturday	at Dallas	8:00 p.m.
12/12/22	Sunday	at Dallas	7:30 p.m.
1/8/23	Sunday	at Oklahoma City	6:00 p.m.

2021-22 VS. MAVERICKS (ALL TIMES CENTRAL)

Date	Site	W/L	Score
12/12/21	at Oklahoma City	L	84-103
1/2/22	at Oklahoma City	L	86-95
1/17/22	at Dallas	L	102-104
2/2/22	at Dallas	W	120-114

THUNDER VS. MAVERICKS ALL-TIME

YEAR	TOTAL	YEAR	TOTA
2008-09	1-2	2016-17	2-1
2009-10	2-2	2017-18	2-2
2010-11	1-2	2018-19	1-3
2011-12	3-1	2019-20	1-1
2012-13	4-0	2020-21	1-2
2013-14	1-2	2021-22	1-3
2014-15	1-3	Totals	25-24
2015-16	4-0		

LARGEST WINNING MARGIN Deinte

	Points	Date	Location	Score
OKC:	21	2/4/2013	at OKC	112-91
Dallas:	23	316/14	at OKC	86-109

CURRENT STREAKS VS. MAVERICKS

SITE	LAST WIN	SCORE	LAST LOSS	SCORE	STREAK
At Home	3/11/21	116-108	1/2/22	86-95	Lost 3
At Dallas	2/2/22	120-114	1/17/22	102-104	Won 1
Overall	2/2/22	120-114	1/17/22	102-104	Won 1

ALL-TIME OKLAHOMA CITY VS. DALLAS

Season	Home	Away	Neutral	Total
2008-09	1-0	0-2	NA	1-2
2009-10	1-1	1-1	NA	2-2
2010-11	0-2	1-0	NA	1-2
2011-12	2-0	1-1	NA	3-1
2012-13	2-0	2-0	NA	4-0
2013-14	1-1	0-1	NA	1-2
2014-15	1-1	0-2	NA	1-3
2015-16	2-0	2-0	NA	4-0
2016-17	1-0	1-1	NA	2-1
2017-18	1-1	1-1	NA	2-2
2018-19	1-1	0-2	NA	1-3
2019-20	1-0	0-1	NA	1-1
2020-21	1-1	0-1	NA	1-2
2021-22	0-2	1-1	NA	1-3
Totals	15-11	10-13		25-24



DENVER NUGGETS

BALL ARENA

1000 Chopper Circle Denver, CO 80204 • 303-405-1100 Michael Malone Head Coach



DIRE

Owner: E. Stanley Kroenke General Manager: Calvin Booth Head Coach: Michael Malone

Assistant Coaches: David Adelman, Ryan Saunders, Popeye Jones, Ryan Bowen, Charles Klask, John Beckett, Elvis Valcarcel, Ognjen Stojakovic

Head Athletic Trainer: Dan Shimensky Vice President of Media Relations: Nick O'Hare Director, Media Relations: Cody Wise Manager, Media Relations: Steven Blevins

ECTORY	2022-23 VS.	NUGGETS (ALL	TIMES CENTRA
	10/00/00	Madagaday	of Denver

8:00 p.m. 10/22/22 at Denver Wednesday 11/3/22 Thursday at Oklahoma City 7:00 p.m. 11/23/22 Wednesday at Oklahoma City 7:00 p.m. 1/22/23 Sunday at Denver 7:00 p.m.

2021-22 VS NUGGETS

Date	Site	W/L	Score
12/22/21	at Oklahoma City	W	108-94
1/9/22	at Oklahoma City	L	95-99
3/2/22	at Denver	W	119-107
3/26/22	at Denver	L	107-113

GENERAL INFORMATION

Home Court: Ball Arena (19.520) Radio: Altitude Radio Network (92.5 FM) Jason Kosmicki Television: Altitude Sports & Entertainment: Chris Marlowe, Scott Hastings, Chris Dempsey, Vic Lombardi, Katy Winge

Team Colors: Blue, Yellow Red

THUNDER VS. NUGGETS ALL-TIME

YEAR	TOTAL	YEAR	TOTAL
2008-09	0-4	2016-17	3-1
2009-10	1-3	2017-18	1-3
2010-11	3-1	2018-19	0-4
2011-12	2-1	2019-20	1-2
2012-13	1-3	2020-21	0-3
2013-14	3-1	2021-22	2-2
2014-15	3-1	Totals	24-29
2015-16	4-0		

LARGEST WINNING MARGIN

	Points	Date	Location	Score
OKC:	25	2/22/2015	at OKC	119-94
Denver:	30	2/27/21	at OKC	96-126

CURRENT STREAKS VS. NUGGETS

SITE	LAST WIN	SCORE	LAST LOSS	SCORE	STREAK
At Home	12/22/21	108-94	1/9/22	95-99	Lost 1
At Denver	3/2/22	119-107	3/26/22	107-113	Lost 1
Overall	3/2/22	119-107	3/26/22	107-113	Lost 1

ALL-TIME OKLAHOMA CITY VS. DENVER

ALL THEE	JIKE ALIONA	011 1 VO. DEIV		
Season	Home	Away	Neutral	Total
2008-09	0-2	0-2	NA	0-4
2009-10	1-1	0-2	NA	1-3
2010-11	2-0	1-1	NA	3-1
2011-12	1-1	1-0	NA	2-1
2012-13	1-1	0-2	NA	1-3
2013-14	2-0	1-1	NA	3-1
2014-15	2-0	1-1	NA	3-1
2015-16	2-0	2-0	NA	4-0
2016-17	2-0	2-0	NA	4-0
2017-18	1-1	0-2	NA	1-3
2018-19	0-2	0-2	NA	0-4
2019-20	1-1	0-1	NA	1-2
2020-21	0-1	0-2	NA	0-3
2021-22	1-1	1-1	NA	2-2
Totals	15-12	9-17		24-29



DETROIT PISTONS

11/7/22

3/23/22

Date

12/6/21

4/1/22

HENRY FORD DETROIT PISTONS PERFORMANCE CENTER

6201 Second Avenue Detroit, MI 48202 • 313-747-8667

Dwane Casev Head Coach

at Detroit

W/L

W

L

Wednesday at Oklahoma City 7:00 p.m.



6:30 p.m.

Score

114-103

101-110

DIRECTORY

Owner: Tom Gores Vice Chairman: Arn Tellem General Manager: Troy Weaver Head Coach: Dwane Casey

Assistant Coaches: Rex Kalamian, Jerome Allen, Jim

Moran, Bill Bayno

Head Athletic Trainer: Rachel Cutts

Sr. Vice President & Chief Communications Officer: Kevin

GENERAL INFORMATION

Television: Bally Sports Detroit - George Blaha, Greg Kelser

Radio: 97.1 The Ticket - Mark Champion, Rick Mahorn,

Grigg

George Blaha

Vice President, Public Relations: Cletus Lewis Director, Communications: Mike Horan

Home Court: Little Caesars Arena (20,332)

THUNDER VS. PISTONS ALL-TIME

YEAR	TOTAL	YEAR	TOTAL
2008-09	1-1	2016-17	1-1
2009-10	2-0	2017-18	1-1
2010-11	2-0	2018-19	2-0
2011-12	1-0	2019-20	2-0
2012-13	2-0	2020-21	0-2
2013-14	2-0	2021-22	1-1
2014-15	1-1	Totals	19-8
2015-16	1-1		

2022-23 VS. PISTONS (ALL TIMES CENTRAL)

2021-22 VS. PISTONS (ALL TIMES CENTRAL)

Monday

Site

at Detroit

at Oklahoma City

LARGEST WINNING MARGIN

Team Colors: Red, White, Blue

	Points	Date	Location	Score
OKC:	27	12/3/2018	at Detroit	110-83
Detroit:	24	4/16/21	at OKC	108-132

CURRENT STREAKS VS. PISTONS

SITE	LAST WIN	SCORE	LAST LOSS	SCORE	STREAK
At Home	2/7/2020	108-101	4/1/22	101-110	Lost 3
At Detroit	12/6/21	114-103	4/16/21	104-110	Won 1
Overall	12/6/21	114-103	4/1/22	101-110	Lost 1

ALL TIME OKLAHOMA CITY VC DETROIT

ALL-TIME OKLAHOMA CITY VS. DETROIT					
Season	Home	Away	Neutral	Tota	
2008-09	1-0	0-1	NA	1-1	
2009-10	1-0	1-0	NA	2-0	
2010-11	1-0	1-0	NA	2-0	
2011-12	1-0	0-0	NA	1-0	
2012-13	1-0	1-0	NA	2-0	
2013-14	1-0	1-0	NA	2-0	
2014-15	0-1	1-0	NA	1-1	
2015-16	1-0	0-1	NA	1-1	
2016-17	1-0	0-1	NA	1-1	
2017-18	0-1	1-0	NA	1-1	
2018-19	1-0	1-0	NA	2-0	
2019-20	1-0	1-0	NA	2-0	
2020-21	0-1	0-1	NA	0-2	
2021-22	0-1	1-0	NA	1-1	
Totals	10-4	9-4		19-8	



GOLDEN STATE WARRIORS

San Francisco, CA 94158 • 415-388-0100





DIRECTORY

Owner & CEO: Joe Lacob

Owner: Peter Guber

President, Basketball Operations/General Manager: Bob Meyers

Head Coach: Steve Kerr

Assistant Coaches: Ron Adams, Kenny Atkinson, Chris DeMarco, Bruce Fraser, Dejan Milojevic

Head Athletic Trainer: Drew Yoder

Vice President of Communications: Raymond Ridder Senior Director of Public Relations: Brett Winkler Director, Basketball Communications: Michael Ravina

Director of Publications & Statistical Information: Darryl

Manager, Public Relations: Cole Lawrence

GENERAL INFORMATION

Home Court: Chase Center (18,064)

Radio: KGMZ (95.7 The Game) Tim Roye, Jim Barnett, Tom Tolbert

Television: NBC Sports Bay Area Bob Fitzgerald, Kelenna Azubuike

Team Colors: Warriors Royal Blue, California Golden Yellow

2022-23 VS. WARRIORS (ALL TIMES CENTRAL)

1/30/23	Monday	at Oklahoma City	7:00 p.m.
2/6/23	Monday	at Golden State	9:00 p.m.
3/7/23	Tuesday	at Oklahoma City	7:00 p.m.
4/4/23	Tuesday	at Golden State	9:00 p.m.

2021-22 VS. WARRIORS

Date	Site	W/L	Score
10/26/21	at Oklahoma City	L	98-106
10/30/21	at Golden State	L	82-103
2/7/22	at Oklahoma City	L	98-110

THUNDER VS. WARRIORS ALL-TIME

YEAR	TOTAL	YEAR	TOTAL
2008-09	2-2	2016-17	0-4
2009-10	3-1	2017-18	2-2
2010-11	2-1	2018-19	1-2
2011-12	3-0	2019-20	3-0
2012-13	3-1	2020-21	0-3
2013-14	2-1	2021-22	0-3
2014-15	1-3	Totals	22-26
2015-16	0-3		

LARGEST WINNING MARGIN

154

	Points	Date	Location	Score
OKC:	28	11/21/2018	at Golden State	123-95
Golden State:	39	5/8/21	at Golden State	97-136

CURRENT STREAKS VS. WARRIORS

SITE	LAST WIN	SCORE	LAST LOSS	SCORE	STREAK
At Home	11/9/2019	114-108	2/7/22	98-110	Lost 3
At Golden State	11/25/2019	100-97	10/30/21	82-103	Lost 3
Overall	11/25/2010	100.07	5/9/21	07 136	Loct 6

ALL-TIME OKLAHOMA CITY VS. GOLDEN STATE

Season	Home	Away	Neutral	Total
2008-09	1-1	1-1	NA	2-2
2009-10	2-0	1-1	NA	3-1
2010-11	2-0	0-1	NA	2-1
2011-12	1-0	2-0	NA	3-0
2012-13	2-0	1-1	NA	3-1
2013-14	1-0	1-0	NA	2-0
2014-15	1-1	0-2	NA	1-3
2015-16	0-1	0-2	NA	0-3
2016-17	0-2	0-2	NA	0-4
2017-18	1-1	1-1	NA	2-2
2018-19	0-2	1-0	NA	1-2
2019-20	2-0	1-0	NA	3-0
2020-21	0-1	0-2	NA	0-3
2021-22	0-2	0-1	NA	0-3
Totals	14-10	8-16		22-26



HOUSTON ROCKETS

11/26/22

2/1/23

2/4/23

2/15/23

1510 Polk Street Houston, TX 77002 • 713-758-7200

Stephen Silas Head Coach

Saturday at Oklahoma City 7:00 p.m.

Saturday at Oklahoma City 7:00 p.m.

Wednesday at Oklahoma City 7:00 p.m.



7:00 p.m.

DIRECTORY

Owner: Tilman J. Fertitta General Manager: Rafael Stone

Executive VP of Basketball Operations & Assistant GM: Eli Witus

Head Coach: Stephen Silas

Assistant Coaches: John Lucas, Lionel Hollins, Mike Batiste,

Mahmoud Abdelfattah, Rick Higgins, Will Dunn

Head Athletic Trainer: Jason Biles

Vice President, Media & Player Relations: Tracey Hughes Senior Manager, Media Relations: Sean McCloskey Media Relations Coordinator: Tomorrow Huff

2021-22 VS. ROCKETS

Date	Site	W/L	Score
10/22/21	at Houston	L	91-124
11/17/21	at Oklahoma City	W	101-89
11/29/21	at Houston	L	89-102
12/1/21	at Oklahoma City	1	110-114

2022-23 VS. ROCKETS (ALL TIMES CENTRAL)

Wednesday at Houston

GENERAL INFORMATION

Home Court: Toyota Center (18,055)
Radio: KBME Sports Talk (790 AM) Matt Thomas
Spanish Radio: TUDN 93.3 FM Adrian Chavarria
Television: AT&T SportsNet: Craig Ackerman, Ryan Hollins,
Cayleigh Griffin
Team Colors: Red Black Gray Anthracite White

THUNDER VS. ROCKETS ALL-TIME

YEAR	TOTAL	YEAR	TOTAL
2008-09	0-3	2016-17	1-3
2009-10	1-3	2017-18	2-1
2010-11	3-1	2018-19	3-1
2011-12	2-2	2019-20	2-1
2012-13	2-1	2020-21	2-1
2013-14	3-1	2021-22	1-3
2014-15	0-3	TOTALS	24-26
2015-16	2-2		

LARGEST WINNING MARGIN

	Points	Date	Location	Score
OKC:	31	12/29/2013	at OKC	117-86
Houston:	33	10/22/21	at HOU	91-124

CURRENT STREAKS VS. ROCKETS

SITE	LAST WIN	SCORE	LAST LOSS	SCORE	STREAK
At Home	11/17/21	101-89	12/1/21	110-114	Lost 1
At Houston	3/21/21	114-112	11/29/21	89-102	Lost 2
Overall	11/17/21	101-89	12/1/21	110-114	Lost 2

ALL-TIME OKLAHOMA CITY VS. HOUSTON

Season	Home	Away	Neutral	Tota
		•		
2008-09	0-2	0-1	NA	0-3
2009-10	1-1	0-2	NA	1-3
2010-11	2-0	1-1	NA	3-1
2011-12	1-1	1-1	NA	2-2
2012-13	1-0	1-1	NA	2-1
2013-14	2-0	1-1	NA	3-1
2014-15	0-2	0-1	NA	0-3
2015-16	2-0	0-2	NA	2-2
2016-17	1-1	0-2	NA	1-3
2017-18	1-1	1-0	NA	2-1
2018-19	2-0	1-1	NA	3-1
2019-20	2-0	0-1	NA	2-1
2020-21	1-1	1-0	NA	2-1
2021-22	1-1	0-2	NA	1-3
Totals	16-10	8-16		24-26



INDIANA PACERS

BANKERS LIFE FIFI DHOUSE 125 S. Pennsylvania St.

Indianapolis, IN 46204 • 317-917-2500





DIRECTORY

Chairman, CEO & NBA Governor: Herbert Simon President of Basketball Operations: Kevin Pritchard Head Coach: Rick Carlisle

Assistant Coaches: Lloyd Pierce, Ronald Nored, Mike Weinar, Jenny Boucek

Senior Director of Medical Operations/ Head Athletic Trainer: Josh Corbeil

Vice President of Basketball Communications: Michael Preston

Associate Director, Media Relations: Krissy Myers Manager, Publc Relations: Wes Kaminski

GENERAL INFORMATION

Home Court: Bankers Life Fieldhouse (17,923) Radio: 1070 The Fan 93.5 FM: Mark Boyle, Pat Boylan Television: Bally Sports Indiana: Quinn Buckner, Chris Denari, Jeremiah Johnson

Team Colors: Navy Blue, Gold, Cool Gray

2022-23 VS. PACERS (ALL TIMES CENTRAL)

1/18/23 Wednesday at Oklahoma City 7:00 p.m. Friday 3/31/23 6:00 p.m. at Indiana

2021-22 VS. PACERS

Date	Site	W/L	Score
1/28/22	at Oklahoma City	L	110-113
2/25/22	at Indiana	W	129-125

THUNDER VS. PACERS ALL-TIME

YEAR	TOTAL	2015-16	1-1
2008-09	0-2	2016-17	0-2
2009-10	1-1	2017-18	2-0
2010-11	2-0	2018-19	1-1
2011-12	0-1	2019-20	0-2
2012-13	2-0	2020-21	0-2
2013-14	1-1	2021-22	1-1
2014-15	1-1	Totals	12-15

LARGEST WINNING MARGIN

	Points	Date	Location	Score
OKC:	24	12/8/2013	at OKC	118-94
Indiana:	26	11/12/2019	at Indiana	85-111

CURRENT STREAKS VS. PACERS

SITE	LAST WIN	SCORE	LAST LOSS	SCORE	STREAK
At Home	2/3/21	104-87	1/28/22	110-113	Lost 1
At Indiana	2/25/22	129-115	10/28/2019	112-116	Won 3
Overall	2/25/22	129-115	1/28/22	110-113	Won 1

ALL-TIME OKLAHOMA CITY VS. INDIANA

Season	Home	Away	Neutral	Total
2008-09	0-1	0-1	NA	0-2
2009-10	1-0	0-1	NA	1-1
2010-11	1-0	1-0	NA	2-0
2011-12	0-0	0-1	NA	0-1
2012-13	1-0	1-0	NA	2-0
2013-14	1-0	0-1	NA	1-1
2014-15	1-0	0-1	NA	1-1
2015-16	0-1	1-0	NA	1-1
2016-17	0-1	0-1	NA	0-2
2017-18	1-0	1-0	NA	2-0
2018-19	1-0	0-1	NA	1-1
2019-20	0-1	0-1	NA	0-2
2020-21	0-1	0-1	NA	0-2
2021-22	0-1	1-0	NA	1-1
Totals	7-6	5-9		12-15



LOS ANGELES CLIPPERS

HONEY TRAINING CENTER: HOME OF THE LA CLIPPERS

6951 S. Centinela Ave. Playa Vista, CA 90094 • (310) 862-6000

Tyronn Lue Head Coach



DIRECTORY

Owner: Steve Ballmer

President of Basketball Operations: Lawrence Frank

General Manager: Michael Winger

Head Coach: Tyronn Lue

Associate Head Coach: Dan Craig

Assistant Coaches: Jeremy Castleberry, Larry Drew, Shaun Fein, Dahntay Jones, Jay Larranaga, Brendan O'Connor,

Director of Medical Services/Head Athletic Trainer: Jasen Powell

Chief Communications Officer: Chris Wallace

Director of Basketball Communications: Dennis Rogers Basketball Communications Manager: Curtis Jackson Basketball Communications Manager: Cooper

Dzierzanowski

GENERAL INFORMATION

Home Court: Crypto.com Arena (19,068)

Radio: AM 570 Noah Eagle

Spanish Radio: ESPN Deportes (1330 AM) Armando Garcia Television: SoCal: Brian Sieman, Mike Fratello, Corey

Maggette, Kristina Pink, and Jaime Maggio

Team Colors: Red, Blue, Silver, Black

2022-23 VS. CLIPPERS (ALL TIMES CENTRAL)

		· - · · · · · · · · · · · · · · · · · ·		· - ,
10/2	5/22	Tuesday	at Oklahoma City	7:00 p.m.
10/2	7/22	Thursday	at Oklahoma City	7:00 p.m.
3/21	/23	Tuesday	at Los Angeles	9:30 p.m.
3/23	/23	Thursday	at Los Angeles	9:30 p.m.

2021-22 VS. CLIPPERS

Date	Site	W/L	Score
11/1/21	at Los Angeles	L	94-99
12/18/21	at Oklahoma City	W	104-103
4/10/22	at Los Angeles	L	88-138

THUNDER VS. CLIPPERS ALL-TIME

YEAR	TOTAL	YEAR	TOTAL
2008-09	1-3	2016-17	2-2
2009-10	2-1	2017-18	3-0
2010-11	2-2	2018-19	2-2
2011-12	1-3	2019-20	1-3
2012-13	3-0	2020-21	1-2
2013-14	2-2	2021-22	1-2
2014-15	1-2	Totals	25-25
2015-16	3-1		

LARGEST WINNING MARGIN

	Points	Date	Location	Score
OKC:	41	4/15/2009	at LAC	126-85
LA Clippers:	50	4/10/22	at LAC	88-138

CURRENT STREAKS VS. CLIPPERS

SITE	LAST WIN	SCORE	LAST LOSS	SCORE	STREAK
At Home	12/18/21	104-103	3/3/2020	94-109	Won 2
At Los Angeles	1/4/2018	127-117	4/10/22	88-138	Lost 7
Overall	12/18/21	104-103	4/10/22	88-138	Lost 1

ALL-TIME OKLAHOMA CITY VS. L.A. CLIPPERS

ALL-TIME V	DIVERTIONAL !	011 1 VO. L.A.	OLII I LIVO	
Season	Home	Away	Neutral	Total
2008-09	0-2	1-1	NA	1-3
2009-10	0-1	2-0	NA	2-1
2010-11	2-0	0-2	NA	2-2
2011-12	1-1	0-2	NA	1-3
2012-13	1-0	2-0	NA	3-0
2013-14	1-1	1-1	NA	2-2
2014-15	1-1	0-1	NA	1-2
2015-16	2-0	1-1	NA	3-1
2016-17	1-1	1-1	NA	2-2
2017-18	2-0	1-0	NA	3-0
2018-19	2-0	0-2	NA	2-2
2019-20	1-1	0-2	NA	1-3
2020-21	1-0	0-2	NA	1-2
2021-22	1-0	0-2	NA	1-2
totals	16-8	9-17		25-25

156



LOS ANGELES LAKERS

555 N. Nash St. El Segundo, CA 90245 • 310-426-6000





DIRECTORY

Governor: Jeanie Buss VP, Basketball Operations & General Manager: Rob Pelinka

Head Coach: Darvin Ham

Assistant Coaches: Christopher Jent, Phil Handy, Jordan Ott, JD DuBois, Schuyler Rimmer, Zach Peterson

Head Athletic Trainer: Roger Sancho Director, Media Relations: Mitch Heckart

Asssociate Director, Media Relations: Ta'Nisha Cooper Manager, Media Relations: Noah Camarena Coordinator, Media Relations: Chris McGean

Assistant, Media Relations: Matt Fleer

GENERAL INFORMATION

Home Court: Crypto.com Arena (18,997) Radio: ESPNLA Radio (710 AM) John Ireland, Mychal Thomoson

Spanish Radio: KWKW (1330 AM) Fernando Gonzalez, Jose "Pepe" Mantilla

Television: Spectrum SportsNet, Bill Macdonald, Stu Lantz, Mike Trudell

Team Colors: Purple, Gold

2022-23 VS. LAKERS (ALL TIMES CENTRAL)

2/7/23	Tuesday	at Los Angeles	9:30 p.m.
3/1/23	Wednesday	at Oklahoma City	7:00 p.m.
3/24/23	Friday	at Los Angeles	9:30 p.m.

2021-22 VS. LAKERS (ALL TIMES CENTRAL)

Date	Site	W/L	Score
10/27/21	at Oklahoma City	W	123-115
11/4/21	at Los Angeles	W	107-104
12/10/21	at Oklahoma City	L	95-116
4/8/22	at Los Angeles	L	101-120

THUNDER VS. LAKERS ALL-TIME

YEAR	TOTAL	YEAR	TOTAL
2008-09	0-3	2016-17	2-1
2009-10	1-3	2017-18	2-2
2010-11	1-2	2018-19	2-1
2011-12	2-1	2019-20	1-3
2012-13	3-1	2020-21	0-3
2013-14	3-1	2021-22	2-2
2014-15	3-0	Totals	26-23
2015-16	4-0		

LARGEST WINNING MARGIN

	Points	Date	Location	Score
OKC:	40	12/19/2015	at OKC	118-78
LA Lakers:	29	1/13/21	at OKC	99-128

CURRENT STREAKS VS. LAKERS

SITE	LAST WIN	SCORE	LAST LOSS	SCORE	STREAK
At Home	10/27/21	123-115	12/10/22	95-116	Lost 1
At Los Angeles	11/4/21	107-104	4/8/22	101-120	Lost 1
Overall	11/4/21	107-104	4/8/22	101-120	Lost 2

ALL-TIME OKLAHOMA CITY VS. L.A. LAKERS

Season	Home	Away	Neutral	Total
2008-09	0-2	0-1	NA	0-3
2009-10	1-1	0-2	NA	1-3
2010-11	0-1	1-1	NA	1-2
2011-12	1-0	1-1	NA	2-1
2012-13	2-0	1-1	NA	3-1
2013-14	2-0	1-0	NA	3-1
2014-15	1-0	2-0	NA	3-0
2015-16	2-0	2-0	NA	4-0
2016-17	2-0	0-1	NA	2-1
2017-18	1-1	1-1	NA	2-2
2018-19	1-1	1-0	NA	2-1
2019-20	0-2	1-1	NA	1-3
2020-21	0-1	0-2	NA	0-3
2021-22	1-1	1-1	NA	2-2
Totals	14-10	12-13		26-23



MEMPHIS GRIZZLIES

FEDEXFORUM

191 Beale Street Memphis, TN 38103 • 901-205-1234

Taylor Jenkins Head Coach



DIRECTORY

Chairman and Controlling Owner: Robert J. Pera President: Jason Wexler

President of Basketball Operations & GM: Zachary Z. Kleiman

Head Coach: Taylor Jenkins

Assistant Coaches: Blake Ahearn, Brad Jones, Darko Rajaković, David McClure, James

"Scoonie" Penn, Sonia Raman, Vitaly Potapenko Head Athletic Trainer: Pete Elliot

VP of Communications & Basketball Information Strategy:

Director of Communications: Bryan Loor-Almonte Sr. Manager, Communications and Publications: Ross

Sr. Kondington Communications and Publications: Ross Wooden

Sr. Coordinator, Communications and Publications: Avery Franklin

Coordinator, Communications and Publications: Corey Moore

GENERAL INFORMATION

Home Court: Fedex Forum (17,794)

Radio: ESPN (92.9 FM/680 AM) Eric Hasseltine, Elliot Perry,

Michael Wallace, Jessica Benson, Jon Roser Television: Bally Sports Southeast: Pete Pranica, Brevin

Knight, Rob Fischer, Chris Vernon

Team Colors: Beale Street Blue, Midnight Navy, Grizzlies

Gold, Steel Gray

2022-23 VS. GRIZZLIES (ALL TIMES CENTRAL)

11/18/22	Friday	at Memphis	7:00 p.m.
12/7/22	Wednesday	at Memphis	7:00 p.m.
12/17/22	Saturday	at Oklahoma City	7:00 p.m.
4/9/23	Sunday	at Oklahoma City	2:30 p.m.

2021-22 VS GRIZZI IES

	VO. OIVILLEILO		
Date	Site	W/L	Score
12/2/21	at Memphis	L	79-152
12/20/21	at Memphis	W	102-99
3/13/22	at Oklahoma City	L	118-125

THUNDER VS. GRIZZLIES ALL-TIME

YEAR	TOTAL	YEAR	TOTAL
2008-09	3-1	2016-17	3-1
2009-10	2-1	2017-18	4-0
2010-11	1-3	2018-19	2-1
2011-12	3-1	2019-20	1-2
2012-13	1-2	2020-21	1-2
2013-14	3-1	2021-22	1-2
2014-15	1-3	Totals	28-21
2015-16	2-1		

LARGEST WINNING MARGIN

	Points	Date	Location	Score
OKC:	37	12/8/2015	at Memphis	125-88
Memphis:	73	12/2/21	at Memphis	79-152

CURRENT STREAKS VS. GRIZZLIES

SITE	LAST WIN	SCORE	LAST LOSS	SCORE	STREAK
At Home	3/14/21	128-122	3/13/22	118-125	Lost 2
At Memphis	12/20/21	102-99	12/2/21	79-152	Won 1
Overall	12/20/21	102-99	3/24/21	107-116	Lost 1

ALL-TIME OKLAHOMA CITY VS. MEMPHIS

Season	Home	Away	Neutral	Total
2008-09	1-1	2-0	NA	3-1
2009-10	1-0	1-1	NA	2-1
2010-11	1-1	0-2	NA	1-3
2011-12	1-1	2-0	NA	3-1
2012-13	1-1	0-1	NA	1-2
2013-14	2-0	1-1	NA	3-1
2014-15	1-1	0-2	NA	1-3
2015-16	1-0	1-1	NA	2-1
2016-17	2-0	1-1	NA	3-1
2017-18	2-0	2-0	NA	4-0
2018-19	2-0	0-1	NA	2-1
2019-20	1-1	0-1	NA	1-2
2020-21	0-1	0-2	NA	1-2
2021-22	0-1	1-1	NA	1-2
Totals	17-8	11-13		28-21

158



MIAMI HEAT

AMERICANAIRLINES ARENA 601 Biscayne Blvd. Miami, FL 33132 • 786-777-4328

Erik Spoelstra Head Coach



DIRECTORY

Managing General Partner: Micky Arison

President: Pat Riley

Senior Vice President, Basketball Operations/General

Manager: Andy Elisburg

Head Coach: Erik Spoelstra

Head Coaches: Chris Quinn, Malik Allen, Caron Butler Head Athletic Trainer/VP of Sport Performance: Jay Sabol Vice President, Sports Media Relations: Tim Donovan Senior Director of Sports Media Relations: Rob Wilson Director of Sports Media Relations: Michael Lissack Sports Media Relations Senior Manager: Nick Maiorana

Sports Media Relations Assistant: Maddox Burnett

GENERAL INFORMATION

Home Court: FTX (19,600)

Radio: AM 560 Sports WQAM: Jason Jackson, Ron Rothstein Spanish Radio: WAQI (710 AM) José Pañeda, Joe Pujala Television: Bally Sports Sun; Eric Reid, John Crotty, Jason Jackson, Will Manso

Team Colors: Red, Yellow, Black, White

2022-23 VS. HEAT (ALL TIMES CENTRAL)

12/14/22 Wednesday at Oklahoma City 7:00 p.m. 1/10/23 Tuesday at Miami 6:30 p.m.

2021-22 VS. HEAT

Date	Site	W/L	Score
11/15/21	at Oklahoma City	L	90-103
3/18/22	at Miami	L	108-120

THUNDER VS. HEAT ALL-TIME

YEAR	TOTAL	YEAR	TOTAL
2008-09	0-2	2016-17	2-0
2009-10	2-0	2017-18	2-0
2010-11	1-1	2018-19	1-1
2011-12	1-1	2019-20	1-1
2012-13	0-2	2020-21	0-2
2013-14	1-1	2021-22	0-2
2014-15	2-0	Totals	14-14
2015-16	1-1		

LARGEST WINNING MARGIN

	Points	Date	Location	Score
OKC:	25	1/17/2016	at OKC	99-74
Miami:	28	1/4/21	at Miami	90-118

CURRENT STREAKS VS. HEAT

SITE	LAST WIN	SCORE	LAST LOSS	SCORE	STREAK
At Home	8/12/2020	116-115	11/15/21	90-103	Lost 2
At Miami	2/1/2019	118-102	3/18/22	108-120	Lost 2
Overall	8/12/202	116 115	3/18/22	108 120	Loct 2

ALL-TIME OKLAHOMA CITY VS. MIAMI

Season	Home	Away	Neutral	Total
2008-09	0-1	0-1	NA	0-2
2009-10	1-0	1-0	NA	2-0
2010-11	0-1	1-0	NA	1-1
2011-12	1-0	0-1	NA	1-1
2012-13	0-1	0-1	NA	0-2
2013-14	0-1	1-0	NA	1-1
2014-15	1-0	1-0	NA	2-0
2015-16	1-0	0-1	NA	1-1
2016-17	1-0	1-0	NA	2-0
2017-18	1-0	1-0	NA	2-0
2018-19	0-1	1-0	NA	1-1
2019-20	1-1	0-0	NA	1-1
2020-21	0-1	0-1	NA	0-2
2021-22	0-1	0-1	NA	0-2
Totals	7-8	7-6		14-14



MILWAUKEE BUCKS

FISERV FORU

600 First Avenue North Minneapolis, MN 55403 • 612-673-1600 Mike Budenholzer Head Coach



DIRECTORY

Owners: Wes Edens, Marc Lasry, Jamie Dinan

General Manager: Jon Horst Head Coach: Mike Budenholzer Associate Head Coach: Charles Lee

Assistant Coaches: Pat St. Andrews, Chad Forcier, Vin Baker, Josh Oppenheimer, Mike Dunlap Vince Legarza, Blaine Mueller,

DeMarre Carroll, Sidney Dobner Head Athletic Trainer: Scott Faust

Chief Communications Officer: Barry Baum Vice President of Communications: Dan Smyczek Manager of Communications: Eric Kohlbeck Communications Coordinator: Kate Reed

GENERAL INFORMATION

Home Court: Fiserv Forum (17,341)

Radio: WTMJ 620 AM, 103.3 FM, Dave Koehn

Television: Bally Sports Wisconsin: Lisa Byington, Marques Johnson, Zora Stephenson **Team Colors:** Good Land Green, Cream City Cream, Great

Lakes Blue

2022-23 VS. BUCKS (ALL TIMES CENTRAL)

11/5/22 Saturday at Milwaukee 7:00 p.m. 11/9/22 Wednesday at Oklahoma City 7:00 p.m.

2021-22 VS. BUCKS

 Date
 Site
 W/L
 Score

 11/19/21
 at Milwaukee
 L
 89-96

 3/8/22
 at Oklahoma City
 L
 115-142

THUNDER VS. BUCKS ALL-TIME

YEAR	TOTAL	YEAR	TOTAL
2008-09	0-2	2016-17	1-1
2009-10	1-1	2017-18	1-1
2010-11	1-1	2018-19	2-0
2011-12	1-0	2019-20	0-2
2012-13	1-1	2020-21	1-1
2013-14	2-0	2021-22	0-2
2014-15	1-1	Totals	14-13
2015-16	2-0		

LARGEST WINNING MARGIN

	Points	Date	Location	Score
OKC:	31	4/4/2017	at OKC	110-79
Milwaukee:	47	2/28/2020	at Milwaukee	86-133

CURRENT STREAKS VS. BUCKS

SITE	LAST WIN	SCORE	LAST LOSS	SCORE	STREAK
At Home	2/14/21	114-109	3/8/22	115-142	Lost 1
At Milwaukee	4/10/2019	127-116	11/19/21	89-96	Lost 3
Overall	2/14/21	114-109	3/8/22	115-142	Lost 3

1 - - - 41 - --

ALL-TIME OKLAHOMA CITY VS. MILWAUKEE

ALL-IIIVIE	JILAHUWA	CITT VO. WILL	WAUKEE	
Season	Home	Away	Neutral	Total
2008-09	0-1	0-1	NA	0-2
2009-10	1-0	0-1	NA	1-1
2010-11	0-1	1-0	NA	1-1
2011-12	0-0	1-0	NA	1-0
2012-13	0-1	1-0	NA	1-1
2013-14	1-0	1-0	NA	2-0
2014-15	1-0	0-1	NA	1-1
2015-16	1-0	1-0	NA	2-0
2016-17	1-0	0-1	NA	1-1
2017-18	0-1	1-0	NA	1-1
2018-19	1-0	1-0	NA	2-0
2019-20	0-1	0-1	NA	0-2
2020-21	1-0	0-1	NA	1-1
2021-22	0-1	0-1	NA	0-2
Totals	7-6	7-7		14-13



JESOTA TIMBERWOLVES

TARGET CENTER 600 First Avenue North Minneapolis, MN 55403 • 612-673-1600

10/23/22

12/3/22

12/16/22



Sunday at Oklahoma City 7:00 p.m.

at Minnesota

at Oklahoma City 7:00 p.m.



7:00 p.m.

DIRECTORY

Owner: Glen Taylor

President of Basketball Operations: Tim Connelly

Head Coach: Chris Finch

Assistant Coaches: Micah Nori, Pablo Prigioni, Elston

Turner, Kevin Hanson

Vice President of Player Health/Head Athletic Trainer:

Gregg Farnam

Direcor, Basketball Communications: Sara Perez Sr. Communications and Broadcast Manager: Aaron

Freeman

2021-22 VS	TIMBERWOI VES

Saturday

Friday

Date	Site	W/L	Score
1/5/22	at Minnesota	L	90-98
1/7/22	at Oklahoma City	L	105-135
3/4/22	at Oklahoma City	L	101-138
3/9/22	at Minnesota	L	102-132

2022-23 VS. TIMBERWOLVES (ALL TIMES CENTRAL)

10/19/22 Wednesday at Minnesota 7:00 p.m.

GENERAL INFORMATION

Home Court: Target Center (17,136)

Radio: WCCO-AM 830: Al Horton

Television: Bally Sports North: Michael Grady, Jim Peterson, Katie Storm

Team Colors: Midnight Blue, Aurora Green, Lake Blue, Moonlight Gray, and Frost White

THUNDER	VS TIN	/IRERWO	IVES	ALI_TIME

YEAR	TOTAL	YEAR	TOTAL
2008-09	2-2	2016-17	3-1
2009-10	4-0	2017-18	1-3
2010-11	4-0	2018-19	1-3
2011-12	3-0	2019-20	3-0
2012-13	2-2	2020-21	2-1
2013-14	3-1	2021-22	0-4
2014-15	4-0	Totals	35-18
2015-16	3-1		

LARGEST WINNING MARGIN

	Points	Date	Location	Score
OKC:	25	4/15/2015	at Minnesota	138-113
Minnesota:	42	1/7/2009	at Minnesota	87-129

CURRENT STREAKS VS. TIMBERWOLVES

SITE	LAST WIN	SCORE	LAST LOSS	SCORE	STREAK
At Home	2/6/21	120-118	3/4/22	101-138	Lost 2
At Minnesota	3/22/21	112-103	3/9/22	102-132	Lost 2
Overall	3/22/21	112-103	3/9/22	102-132	Lost 4

ALL-TIME OKLAHOMA CITY VS. MINNESOTA

Season	Home	Away	Neutral	Total
2008-09	1-1	1-1	NA	2-2
2009-10	2-0	2-0	NA	4-0
2010-11	2-0	2-0	NA	4-0
2011-12	1-0	2-0	NA	3-0
2012-13	2-0	0-2	NA	2-2
2013-14	2-0	1-1	NA	3-1
2014-15	2-0	2-0	NA	4-0
2015-16	1-1	2-0	NA	3-1
2016-17	2-0	1-1	NA	3-1
2017-18	1-1	0-2	NA	1-3
2018-19	0-2	1-1	NA	1-3
2019-20	1-0	2-0	NA	1-3
2020-21	1-1	1-0	NA	3-0
2021-22	0-2	0-2	NA	0-4
Totals	18-8	17-10		35-18



NEW ORLEANS PELICANS

5800 Airline Drive Metairie, LA 70003 • 504-593-4700

Willie Green Head Coach



DIRECTORY

Governor: Gayle Benson Executive Vice President: David Griffin General Manager: Trajan Langdon

Head Coach: Willie Green

Assistant Coaches: Jarron Collins, Casey Hill, Fred Vinson,

Teresa Weatherspoon

VP of Player Care & Performance: Aaron Nelson Sr. VP of Communications/Broadcasting: Greg Bensel Director of Basketball Communications: Matt Ryan Basketball Communications Manager/Broadcasting Manager: Chris Trahant

Basketball Communications Coordinator: Henry Valier

2022-23 VS. PELICANS (ALL TIMES CENTRAL)

		` <u></u>	
11/28/22	Monday	at New Orleans	7:00 p.m.
12/23/23	Friday	at Oklahoma City	7:00 p.m.
2/13/23	Monday	at Oklahoma City	7:00 p.m.
3/11/23	Saturday	at New Orleans	7:30 p.m.

2021-22 VS PELICANS

Date	Site	W/L	Score
11/10/21	at New Orleans	W	108-100
12/15/21	at Oklahoma City	L	110-113
12/26/21	at Oklahoma City	W	117-112

GENERAL INFORMATION

Home Court: Smoothie King Center (16,867)
Radio: ESPN New Orleans (100.3 FM) Todd Graffagnini,
John DeShazier, Erin Summers
Television: Bally Sports New Orleans: Joel Myers, Antonio

Daniels, Jen Hale

Team Colors: Navy Blue, Gold, Red

THUNDER VS. PELICANS ALL-TIME

YEAR	TOTAL	YEAR	TOTAI
2008-09	0-4	2016-17	4-0
2009-10	2-1	2017-18	1-2
2010-11	3-1	2018-19	2-2
2011-12	3-0	2019-20	4-0
2012-13	4-0	2020-21	1-2
2013-14	2-1	2021-22	2-1
2014-15	1-3	Totals	31-18
2015-16	2-1		

LARGEST WINNING MARGIN

	Points	Date	Location	Score
OKC:	45	2/27/2013	at OKC	119-74
New Orleans:	25	11/21/2008	at OKC	80-105

CURRENT STREAKS VS. PELICANS

SITE	LAST WIN	SCORE	LAST LOSS	SCORE	STREAK
At Home	12/26/21	117-112	12/15/21	110-113	Won 1
At New Orleans	11/10/21	108-100	4/29/21	95-109	Won 4
Overall	12/26/21	117-112	12/15/21	110-113	Won 1

ALL-TIME OKLAHOMA CITY VS. NEW ORLEANS

ALL-TIME C		OII I VO. 14EV	UNLLAND	
Season	Home	Away	Neutral	Tota
2008-09	0-2	0-2	NA	0-4
2009-10	1-1	1-0	NA	2-1
2010-11	2-0	1-1	NA	3-1
2011-12	2-0	1-0	NA	3-0
2012-13	2-0	2-0	NA	4-0
2013-14	1-0	1-1	NA	2-1
2014-15	0-2	1-1	NA	1-3
2015-16	2-0	0-1	NA	2-1
2016-17	2-0	2-0	NA	4-0
2017-18	0-1	1-1	NA	1-2
2018-19	2-0	0-2	NA	2-2
2019-20	2-0	2-0	NA	4-0
2020-21	0-2	1-0	NA	1-2
2021-22	1-1	1-0	NA	2-1
Totals	17-9	14-9		31-1



NEW YORK KNICKS

Two Pennsylvania Plaza New York, NY 10121 • 212-465-6471

11/13/22

11/21/22

Date

2/14/22

YEAR

2008-09

2009-10

2010-11

2011-12

2012-13

2013-14

2014-15

2015-16

2022-22 VS. KNICKS

12/31/21 at Oklahoma City

Tom Thibodeau Head Coach

W/L

W

W

2016-17

2017-18

2018-19

2019-20

2020-21

2021-22

Totals

at New York 11:00 a.m.

at Oklahoma City 7:00 p.m.

2022-23 VS. KNICKS (ALL TIMES CENTRAL)

Sunday

Monday

Site

at New York

THUNDER VS. KNICKS ALL-TIME

TOTAL

1-1

2-0

1-1

1-0

1-1

2-0

1-1

1-1



Score

95-80

127-123

TOTAL

2-0

1-1

2-0

1-0

1-1

2-0

19-7

DIRECTORY

Executive Chairman, MSG Sports: James L. Dolan President and CEO, MSG Sports: Andrew Lustgarten

President: Leon Rose General Manager: Scott Perry Head Coach: Tom Thibodeau

Associate Head Coach: Johnnie Bryant

Assistant Coaches: Rick Brunson, Darren Erman, Andy

Head Athletic Trainer: Anthony Goenaga Vice President, Communicaations: Gregg Schwartz Director, Communications: Mallory Kwitter

Director, Communications: Derek Lapinksi Specialist, Communications: Brittany Stamoulis

GENERAL INFORMATION

Home Court: Madison Square Garden (19.812) Radio: ESPN Radio (98.7 FM) Ed Cohen, Brendan Brown Television: MSG Network: Mike Breen, Walt Frazier.

Rebecca Harlow

Team Colors: Orange, Blue, White

LARGEST WINNING MARGIN

	Points	Date	Location	Score
OKC:	29	12/25/2013	at New York	123-94
New York:	22	3/13/21	at OKC	97-119

CURRENT STREAKS VS. KNICKS

SITE	LAST WIN	SCORE	LAST LOSS	SCORE	STREAM
At Home	12/31/21	95-80	3/13/21	97-119	Won 1
At New York	2/14/22	127-123	12/16/2017	96-111	Won 4
Overall	2/14/22	127-123	3/13/21	97-119	Won 2

ALL-TIME OKLAHOMA CITY VS. NEW YORK

Season	Home	Away	Neutral	Total
2008-09	1-0	0-1	NA	1-1
2009-10	1-0	1-0	NA	2-0
2010-11	1-0	0-1	NA	1-1
2011-12	1-0	0-0	NA	1-0
2012-13	0-1	1-0	NA	1-1
2013-14	1-0	1-0	NA	2-0
2014-15	1-0	0-1	NA	1-1
2015-16	0-1	1-0	NA	1-1
2016-17	1-0	1-0	NA	2-0
2017-18	1-0	0-1	NA	1-1
2018-19	1-0	1-0	NA	2-0
2019-20	0-0	1-0	NA	1-0
2020-21	0-1	1-0	NA	1-1
2021-22	1-0	1-0	NA	2-0
Totals	10-3	9-4		19-7



ORLANDO MAGIC

AMWAY CENTER

8701 Maitland Summit Blvd. Orlando, FL 32810 • 407-916-2400





DIRECTORY

Chairman/Governor: Dan DeVos

Chief Executive Officer/Alternate Governor: Alex Martins Alternate Governor/Senior VP, Treasurer and Secretary: Bob Schierback

President, Basketball Operations: Jeff Weltman

General Manager: John Hammond

Associate General Manager: Pete D'Alessandro

Head Coach: Jamahl Mosley

Assistant Coaches: Nate Tibbets, Jesse Mermuys, Dale Osbourne, Bret Brielmaier, Lionel Chalmers, Dylan Murphy High Performance Director: Lindsay Winninger

Head Athletic Trainer: Ernest Eugene

Chief Communications Officer: Joel Glass

Senior Director of Communications: George Galante Director of Public Relations: Trish Wingerson

Communications Specialist: Louis Axen

GENERAL INFORMATION

Home Court: Amway Center (18.846) Radio: Flagship: FM 96.9 The Game, Jake Chapman Television: Bally Sports Florida, David Steele, Jeff Turner,

Dante Marchitelli

Team Colors: Blue, Silver, and Black

LARGEST WINNING MARGIN

	Points	Date	Location	Score
OKC:	28	11/8/2009	at OKC	102-74
Orlando:	23	2/25/2011	at ORL	88-111

CURRENT STREAKS VS. MAGIC

SITE	LAST WIN	SCORE	LAST LOSS	SCORE	STREAK
At Home	3/23/22	118-102	12/29/2020	107-118	Won 1
At Orlando	1/2/21	108-99	3/23/22	85-90	Lost 1
Overall	3/23/22	118-102	3/23/22	85-90	Won 1

ALL-TIME OKLAHOMA CITY VS. ORLANDO

Season	Home	Away	Neutral	Tota
2008-09	0-1	0-1	NA	0-2
2009-10	1-0	0-1	NA	1-1
2010-11	1-0	0-1	NA	1-1
2011-12	1-0	1-0	NA	2-0
2012-13	1-0	1-0	NA	2-0
2013-14	1-0	0-1	NA	1-1
2014-15	1-0	1-0	NA	2-0
2015-16	1-0	1-0	NA	2-0
2016-17	0-1	1-0	NA	1-1
2017-18	1-0	0-1	NA	1-1
2018-19	1-0	1-0	NA	2-0
2019-20	1-0	1-0	NA	2-0
2020-21	0-1	1-0	NA	1-1
2021-22	1-0	0-1	NA	1-1
Totals	11-3	8-6		19-

11/1/2022	Tuesday	at Oklahoma City	6:30 p.m.	
1/4/23	Wednesday	at Orlando	6:00 p.m.	

2021-22 VS. MAGIC

Date	Site	W/L	Score
3/20/22	at Orlando	L	85-90
3/23/22	at Oklahoma City	W	118-102

THUNDER VS. MAGIC ALL-TIME

YEAR	TOTAL	YEAR	TOTA
2008-09	0-2	2016-17	1-1
2009-10	1-1	2017-18	1-1
2010-11	1-1	2018-19	2-0
2011-12	2-0	2019-20	2-0
2012-13	2-0	2020-21	1-1
2013-14	1-1	2021-22	1-1
2014-15	2-0	Totals	19-9
2015-16	2-0		



PHILADELPHIA 76ERS

1/12/23

Date

YEAR

2008-09

2009-10

2010-11

2011-12

2012-13

2013-14

2014-15

2015-16

2021-22 VS. 76ERS

10/24/21 at Oklahoma City

THUNDER VS. 76ERS ALL-TIME

TOTAL

1-1

2-0

2-0

1-0

2-0

2-0

2-0

2-0

2/11/22 at Philadelphia

3601 South Broad Street Philadelphia, PA 19148 • 215-339-7666



W/L

L

YEAR

2016-17

2017-18

2018-19

2019-20

2020-21

2021-22

Totals

2022-23 VS. 76ERS (ALL TIMES CENTRAL)

12/31/2022 Saturday at Oklahoma City 7:00 p.m.

Thursday at Philadelphia



6:00 p.m.

Score

103-115

87-100

TOTAL

2-0

2-0

1-1

1-1

0-2

0-2

20-7

DIRECTORY

Managing Partner: Josh Harris Co-Managing Partner: David Blitzer

President, Basketball Operations: Daryl Morey

General Manager: Elton Brand

Head Coach: Doc Rivers

Assistant Coaches: Dave Joerger, Sam Cassell, Dan Burke,

Brian Adams, Eric Hughes, Jamie Young

Head Athletic Trainer & Medical Services Director: Kevin Johnson

Jonnson

Chief Communications Officer: Dave Sholler

Senior Director Basketball Communications: Rob King Director Basketball Communications: Brandon Chinn Manager Basketball Communications: Erik Chambliss

GENERAL INFORMATION

Home Court: Wells Fargo Center (20,328) Radio: The Fanatic (95.7 FM) Tom McGinnis Television: NBC Sports Philadelphia, NBC Sports

Philadelphia+, Kate Scott, Alaa Abdelnaby

Team Colors: Red, White, Blue

LARGEST WINNING MARGIN

	Points	Date	Location	Score
OKC:	33	3/4/2014	at OKC	125-92
Philadelphia:	31	4/26/21	at PHI	90-121

CURRENT STREAKS VS. 76ERS

SITE	LAST WIN	SCORE	LAST LOSS	SCORE	STREAK
At Home	1/15/2019	127-119 (OT)	10/24/21	103-115	Lost 2
At Philadelphia	1/19/2019	117-105	2/11/22	87-100	Lost 3
Overall	1/15/2019	127-119 (OT)	2/11/22	87-100	Lost 5

ALL-TIME OKLAHOMA CITY VS. PHILADELPHIA

Season	Home	Away	Neutral	Total
2008-09	1-0	0-1	NA	1-1
2009-10	1-0	1-0	NA	2-0
2010-11	1-0	1-0	NA	2-0
2011-12	1-0	1-0	NA	2-0
2012-13	1-0	1-0	NA	2-0
2013-14	1-0	1-0	NA	2-0
2014-15	1-0	1-0	NA	2-0
2015-16	1-0	1-0	NA	2-0
2016-17	1-0	1-0	NA	2-0
2017-18	1-0	0-1	NA	2-0
2018-19	0-1	1-0	NA	1-1
2019-20	1-0	0-1	NA	1-1
2020-21	0-1	0-1	NA	0-2
2021-22	0-1	0-1	NA	0-2
Totals	10-3	10-4		20-7



PHOENIX SUNS

201 E. Jefferson Street Phoenix, AZ 85004 • 602-379-7900





DIRECTORY

Managing Partner: Robert Sarver
President & Chief Executive Officer: Jason Rowley

General Manager: James Jones Head Coach: Monty Williams

Associate Head Coach: Kevin Young

Assistant Coaches: Bryan Gates, Mark Byant, Brian Randle, Patrick Mutombo, Steve Scalzi, Jarrett Jack, Michael Ruffin Director, Medical Services/Head Athletic Trainer: David

Crewe

Director Basketball Communications: Cole Mickelson
Chief Marketing & Communications Officer: Dean Stoyer

2022-23 VS. SUNS (ALL TIMES CENTRAL)

2/24/23	Friday	at Phoenix	8:00 p.m.
3/8/23	Wednesday	at Phoenix	8:00 p.m.
3/19/23	Sunday	at Oklahoma City	2:30 p.m.
4/2/23	Sunday	at Oklahoma City	6:00 p.m.

2021-22 VS. SUNS

Date	Site	W/L	Score
12/23/21	at Phoenix	L	117-96
12/29/21	at Phoenix	L	97-115
2/24/22	at Oklahoma City	L	104-124
4/3/22	at Oklahoma City	W	117-96

GENERAL INFORMATION YEAR TOTAL

Home Court: Talking Stick Resort Arena (18,055)
Radio: Arizona Sports 98.7 FM: Jon Bloom, Tim Kempton
Television: Bally Sports Arizona: Kevin Ray, Eddie Johnson
Ann Meyers Drysdale

Team Colors: Orange, Purple

THUNDER VS	. SUNS A	LL-TIM
------------	----------	--------

/EAR	TOTAL	YEAR	TOTA
2008-09	0-4	2016-17	2-2
2009-10	2-1	2017-18	2-1
2010-11	3-1	2018-19	4-0
2011-12	3-0	2019-20	2-1
2012-13	4-0	2020-21	1-2
2013-14	1-2	2021-22	1-3
2014-15	3-1	Totals	31-18
2015-16	3-0		

LARGEST WINNING MARGIN

	Points	Date	Location	Score
OKC:	31	2/8/2013	at OKC	127-96
Phoenix:	37	4/2/21	at PHX	103-140

CURRENT STREAKS VS. SUNS

SITE	LAST WIN	SCORE	LAST LOSS	SCORE	STREAK
At Home	4/3/22	117-96	2/24/22	104-124	Won 1
At Phoenix	1/27/21	102-97	12/29/21	97-115	Lost 3
Overall	1/27/21	102-97	2/24/22	104-124	Won 1

ALL-TIME OKLAHOMA CITY VS. PHOENIX

Season	Home	Away	Neutral	Tota
2008-09	0-2	0-2	NA	0-4
2009-10	1-1	1-0	NA	2-1
2010-11	1-1	2-0	NA	3-1
2011-12	2-0	1-0	NA	3-0
2012-13	2-0	2-0	NA	4-0
2013-14	1-0	0-2	NA	1-2
2014-15	2-0	1-1	NA	3-1
2015-16	2-0	1-0	NA	3-0
2016-17	2-0	0-2	NA	2-2
2017-18	1-0	1-1	NA	2-1
2018-19	2-0	2-0	NA	4-0
2019-20	1-0	1-1	NA	2-1
2020-21	0-1	1-1	NA	1-2
2021-22	1-1	0-2	NA	1-3
Totals	18-6	13-12		31-1



PORTLAND TRAIL BLAZERS

One Center Court, Suite 200 Portland, OR 97227 • 503-234-9291 **Chauncey Billups** Head Coach



DIRECTORY

Chair: Jody Allen General Manager: Joe Cronin Head Coach: Chauncey Billups

Assistant Coaches: Scott Brooks, Roy Rogers, Steve Hetzel, Jonah Herscu, Rodney Billups

Director of Player Health & Performance: Geoff Clark Head Athletic Trainer/Physical Therapist: Jessica Cohen Vice President, Basketball Communications: Rahsaan

EVP, Chief Communications & Impact Officer: Ashley P.

Clinkscale

GENERAL INFORMATION

Home Court: Moda Center (19,393)

Radio: Rip City Radio 620 AM Travis Demers, Michael Holton Television: ROOT Sports - Kevin Calabro, Lamar Hurd,

Brook Olzendam

Team Colors: Scarlet, Black, White

2022-23 VS. TRAIL BLAZERS (ALL TIMES CENTRAL)

12/19/23	Monday	at Oklahoma City	7:00 p.m.
12/21/23	Wednesday	at Oklahoma City	7:00 p.m.
2/10/23	Friday	at Portland	9:00 p.m.
3/26/23	Sunday	at Portland	6:00 p.m.

2021-22 VS. TRAIL BLAZERS

Date	Site	W/L	Score
1/31/22	at Oklahoma City	W	98-81
2/4/22	at Portland	W	96-93
3/28/22	at Portland	W	134-131
4/5/22	at Oklahoma City	W	98-94

THUNDER VS. TRAIL BLAZERS ALL-TIME

YEAR	TOTAL	YEAR	TOTAL
2008-09	1-3	2016-17	1-3
2009-10	1-3	2017-18	0-4
2010-11	3-1	2018-19	4-0
2011-12	3-1	2019-20	2-2
2012-13	4-0	2020-21	1-2
2013-14	2-2	2021-22	4-0
2014-15	1-3	Totals	29-26
2015-16	2-2		

LARGEST WINNING MARGIN

	Points	Date	Location	Score
OKC:	34	3/14/2016	at OKC	128-94
Portland:	48	4/3/21	at POR	85-133

CURRENT STREAKS VS. TRAIL BLAZERS

SITE	LAST WIN	SCORE	LAST LOSS	SCORE	STREAK
At Home	4/5/22	98-94	2/16/21	104-115	Won 2
At Portland	3/28/22	134-131	4/3/21	85-133	Won 2
Overall	4/5/22	98-94	4/3/21	85-133	Won 4

ALL-TIME OKLAHOMA CITY VS. PORTLAND

Season	Home	Away	Neutral	Tota
2008-09	1-1	0-2	NA	1-3
2009-10	0-2	1-1	NA	1-3
2010-11	2-0	1-1	NA	3-1
2011-12	1-1	2-0	NA	3-1
2012-13	2-0	2-0	NA	4-0
2013-14	1-1	1-1	NA	2-2
2014-15	1-1	0-2	NA	1-3
2015-16	2-0	0-2	NA	2-2
2016-17	1-1	0-2	NA	1-3
2017-18	0-2	0-2	NA	0-4
2018-19	2-0	2-0	NA	4-0
2019-20	1-1	1-1	NA	2-2
2020-21	0-1	1-1	NA	1-2
2021-22	2-0	2-0	NA	4-0
Totals	16-11	13-15		29-20



SACRAMENTO KINGS

One Sports Parkway Sacramento, CA 95834 • 916-928-0000

Mike Brown Head Coach

Sunday at Oklahoma City 6:00 p.m.

at Sacramento 9:00 p.m.



7:00 p.m.

DIRECTORY

Owner and Chairman: Vivek Ranadive General Manager: Monte McNair Head Coach: Mike Brown

Associate Head Coach: Jordi Fernandez

Assistant Coaches: Jay Triano, Doug Christie, Luke Loucks, Leandro Barbosa

Senior Director, Athlete Health: Jas Randhawa SVP, Communications & External Affairs: Becky Beland

McNaught

Director, Media Relations: Shannon Malone Director, Media Relations: Michael Martinez Coordinator Media Relations: Avery Jacobs

2021-22 VS. KINGS

1/20/23

2/26/23

2/28/23

Date	Site	W/L	Score
11/12/21	at Oklahoma City	W	105-103
12/28/21	at Sacramento	L	111-107
2/5/22	at Sacramento	L	103-113
2/28/22	at Oklahoma City	L	110-131

Tuesday at Oklahoma City

2022-23 VS. KINGS (ALL TIMES CENTRAL)

Friday

GENERAL INFORMATION

Home Court: Golden 1 Center (17,583)
Radio: KHTK 1140 (1140 AM) Gary Gerould
Television: NBC Sports California: Mark Jones, Kyle Draper,

Kayte Hunter

Team Colors: Purple, Slate Grey, Black

THUNDER VS. KINGS ALL-TIME

YEAR	TOTAL	YEAR	TOTAL
2008-09	2-1	2016-17	3-1
2009-10	3-1	2017-18	3-1
2010-11	4-0	2018-19	1-3
2011-12	3-1	2019-20	2-1
2012-13	3-0	2020-21	0-3
2013-14	4-0	2021-22	1-3
2014-15	3-1	Totals	33-18
2015-16	2-2		

LARGEST WINNING MARGIN

	Points	Date	Location	Score
OKC:	30	2/15/2011	at OKC	126-96
Sacramento	28	5/9/21	at SAC	98-126

CURRENT STREAKS VS. KINGS

SITE	LAST WIN	SCORE	LAST LOSS	SCORE	STREAK
At Home	11/12/21	105-103	2/28/22	110-131	Lost 1
At Sacramento	1/29/2020	120-100	2/5/22	103-113	Lost 4
Overall	11/12/21	105-103	2/28/22	110-131	Lost 3

ALL-TIME OKLAHOMA CITY VS. SACRAMENTO

ALL-TIME OKLAHOMA CITY VS. SACRAMENTO					
Home	Away	Neutral	Total		
1-0	1-1	NA	2-1		
2-0	1-1	NA	3-1		
2-0	2-0	NA	4-0		
2-0	1-1	NA	3-1		
2-0	1-0	NA	3-0		
2-0	2-0	NA	4-0		
2-0	1-1	NA	3-1		
1-1	1-1	NA	2-2		
1-0	1-1	NA	2-1		
2-0	1-1	NA	3-1		
0-2	1-1	NA	1-3		
1-0	1-1	NA	2-1		
0-1	0-2	NA	0-3		
1-1	0-2	NA	1-3		
19-5	14-13		33-18		
	Home 1-0 2-0 2-0 2-0 2-0 2-0 1-1 1-0 2-0 0-2 1-0 1-1	Home Away 1-0 1-1 2-0 2-0 2-0 2-0 2-0 1-1 2-0 2-0 2-0 1-1 2-0 1-1 1-1 1-1 1-0 1-1 1-0-2 1-1 1-0 1-1 0-1 0-2 1-1 0-2 1-1 0-2	Home Away Neutral 1-0 1-1 NA 2-0 1-1 NA 2-0 2-0 NA 2-0 1-1 NA 2-0 1-0 NA 2-0 2-0 NA 2-0 1-1 NA 1-1 1-1 NA 1-0 1-1 NA 0-2 1-1 NA 0-2 1-1 NA 0-1 0-2 NA 1-1 0-2 NA		



SAN ANTONIO SPURS

AT&T CENTER
One AT&T Center
San Antonio, TX 78219 • 210-444-5500

12/27/22

2021-22 VS. SPURS

3/16/22 at San Antonio

3/12/23

Date

11/7/21

1/19/22

2/16/22

YEAR

2008-09

2009-10

2014-15

Gregg Popovich Head Coach

Tuesday at Oklahoma City 7:00 p.m.

at San Antonio

W/L

W

L

L

2015-16

2016-17

2017-18

2019-20

2022-23 VS. SPURS (ALL TIMES CENTRAL)

Sunday

Site

at Oklahoma City

at San Antonio

at Oklahoma City

THUNDER VS. SPURS ALL-TIME

TOTAL

2-2 1-3

0-3 1-2 2-2 4-0 1-2

11/30/2022 Wednesday at Oklahoma City 7:00 p.m.



6:00 p.m.

Score

99-94

96-118

106-114

120-122

TOTAL

2-2 1-2 2-2 1-2 1-2 2-1

DIRECTORY

Managing Partner: Peter J. Holt President & CEO: R.C. Buford

President of Basketball Operations/Head Coach: Gregg Popovich

General Manager: Brian Wright

Assistant Coaches: Brett Brown, Mitch Johnson, Matt Nielsen. Darius Songaila

Nielsen, Danus Songalia

Head Athletic Trainer: Will Sevening

Vice President of Communications: Tom James Director of Basketball Communications: Jordan

Howenstine

170

Sr. Manager of Basketball Communications: Kris Davis

GENERAL INFORMATION

Home Court: AT&T Center (18,354)
Radio: WOAI (1200 AM) Bill Schoening

Television: KENS, CW35, Bally Sports Southwest: Bill Land, Sean Elliott, Dan Weiss, Matt Bonner, Fabricio Oberto, Michelle Beadle

Team Colors: Silver, Black, White

LARGEST WINNING MARGIN

	Points	Date	Location	Score
OKC:	28	2/23/2020	at OKC	131-103
San Antonio	39	3/25/2015	at SAS	91-130

CURRENT STREAKS VS. SPURS

SITE	LAST WIN	SCORE	LAST LOSS	SCORE	STREAM
At Home	11/7/21	99-94	1/12/21	102-112	Lost 1
At San Antonio	3/4/21	107-102	3/16/22	120-122	Lost 2
Overall	3/4/21	107-102	3/16/22	120-122	Lost 3

ALL-TIME OKLAHOMA CITY VS. SAN ANTONIO

Season	Home	Away	Neutral	Total
2008-09	1-1	1-1	NA	2-2
2009-10	0-2	1-1	NA	1-3
2010-11	0-1	0-2	NA	0-3
2011-12	1-1	0-1	NA	1-2
2012-13	2-0	0-2	NA	2-2
2013-14	2-0	2-0	NA	4-0
2014-15	0-1	1-1	NA	1-2
2015-16	2-0	0-2	NA	2-2
2016-17	1-1	0-1	NA	1-2
2017-18	2-0	0-2	NA	2-2
2018-19	1-0	0-2	NA	1-2
2019-20	1-1	1-1	NA	2-2
2020-21	1-1	1-0	NA	2-1
2021-22	1-1	0-2	NA	1-3
Totals	14-10	8-18		22-28



TORONTO RAPTORS

3/16/23

Date

12/8/21

YEAR

2008-09

2009-10

2010-11

2011-12

2012-13

2013-14

2014-15

2015-16

OVO ATHLETIC CENTRE 30 British Columbia Road Toronto, Ontario, Canada M6K 3C3

Nick Nurse Head Coach

at Toronto

W/L

W

2016-17

2017-18

2018-19

2019-20

2020-21

2021-22

2022-23 VS. RAPTORS (ALL TIMES CENTRAL)

Thursday

at Toronto

THUNDER VS. RAPTORS ALL-TIME

TOTAL

1-1

2-0

0-2

1-0

2-0

1-1

1-1

1-1

2021-22 VS. RAPTORS

2/9/22 at Oklahoma City

11/11/2022 Friday at Oklahoma City 7:00 p.m.



6:30 p.m.

Score

110-109

98-117

TOTAL

1-1

2-0

1-1

1-1

1-1

1-1

16-11

DIRECTORY

Chairman of the Board & Chairman, NBA Board of Governors: Lawrence M. Tanenbaum, OC Vice Chairman/President: Masai Ujiri

General Manager: Bobby Webster

Head Coach: Nick Nurse

Assistant Coaches: Adrian Griffin, Trevor Gleeson, Earl Watson, Nate Bjorkgren, Jim Sann, Nathaniel Mitchell, Jon Goodwillie, Eric Khoury, John Corbacio

Head Athletic Trainer: Scott McCullough
Director, Communications: Jennifer Quinn
Senior Manager, Communications: Phil Summers

Manager, Communications: Josh Su

GENERAL INFORMATION

Home Court: Air Canada Center (19,800) Radio: TSN Radio 1050 (AM 1050), Sportsnet 590 (AM 590): Paul Jones, Eric Smith, Sherman Hamilton

Television: TSN, Sportsnet: Matt Devlin, Alvin Williams, Jack

ArmstrongCrull

Team Colors: Red, Black, Silver

LARGEST WINNING MARGIN

	Points	Date	Location	Score
OKC:	26	3/19/2010	at TOR	115-89
Toronto:	16	3/27/2009	at TOR	96-112

CURRENT STREAKS VS. RAPTORS

SITE	LAST WIN	SCORE	LAST LOSS	SCORE	STREAK
At Home	3/31/21	113-103	2/9/22	98-117	Lost 1
At Toronto*	12/8/21	110-109	4/18/21	106-112	Won 1
Overall	12/8/21	110-109	4/18/21	106-112	Lost 1

ALL-TIME OKLAHOMA CITY VS. TORONTO

JKLAHUIVIA I	CITT VO. TOR	ONIO	
Home	Away	Neutral	Total
1-0	0-1	NA	1-1
1-0	1-0	NA	2-0
0-1	0-1	NA	0-2
1-0	0-0	NA	1-0
1-0	1-0	NA	2-0
0-1	1-0	NA	1-1
1-0	0-1	NA	1-1
0-1	1-0	NA	1-1
0-1	1-0	NA	1-1
1-0	1-0	NA	2-0
0-1	1-0	NA	1-1
0-1	1-0	NA	1-1
1-0	0-1	NA	1-1
0-1	1-0	NA	1-1
7-7	9-4		16-11
	Home 1-0 1-0 0-1 1-0 0-1 1-0 0-1 1-0 0-1 1-0 0-1 1-0 0-1 1-0 0-1 1-0 0-1	Home Away 1-0 0-1 1-0 1-0 0-1 0-1 1-0 0-0 1-0 1-0 0-1 1-0 1-0 0-1 1-0 1-0	Home Away Neutral 1-0 0-1 NA 1-0 1-0 NA 0-1 0-1 NA 1-0 1-0 NA 1-0 1-0 NA 0-1 1-0 NA 1-0 0-1 NA 0-1 1-0 NA 1-0 1-0 NA 0-1 1-0 NA 0-1 1-0 NA 0-1 1-0 NA 1-0 0-1 NA 1-0 0-1 NA 0-1 1-0 NA 0-1 1-0 NA



UTAH JAZZ

ZIONS BANK BASKETBALL CAMPUS 1420 S. 500 W Salt Lake City, UT 84115 • 801-325-2500





DIRECTORY

Owner and Chairman: Ryan Smith CEO of Basketball Operations: Danny Ainge General Manager: Justin Zanik

Head Coach: Will Hardy

Assistant Coaches: Alex Jensen, Lamar Skeeter, Bryan Bailey, Evan Bradds, Jason Terry Irv Roland, Sean Sheldon

Director of Performance: Erik Phillips

Chief Communications Officer: Caroline Klein Senior Vice President, Communications: Frank Zang Senior Vice President, Basketball Communications: Derek

VP, Basketball Communications: Madeline Wehle Crandall Manager, Basketball Communications: Danny Franks, Olivia Hill

2022-23 VS. JAZZ (ALL TIMES CENTRAL)

 2/23/23
 Thursday
 at Utah
 8:00 p.m.

 3/3/23
 Friday
 at Oklahoma City
 7:00 p.m.

 3/5/23
 Sunday
 at Oklahoma City
 6:00 p.m.

 4/6/23
 Thursday
 at Utah
 8:00 p.m.

2021-22 VS. JAZZ

W/L Date Site Score 10/20/21 at Utah 86-107 L 11/24/21 at Oklahoma City 104-110 L 103-116 3/6/22 at Oklahoma City L 4/6/22 at Utah 101-137

THUNDER VS. JAZZ ALL-TIME

YEAR	TOTAL	YEAR	TOTAL
2008-09	1-3	2016-17	3-1
2009-10	3-1	2017-18	3-1
2010-11	3-1	2018-19	4-0
2011-12	2-1	2019-20	2-1
2012-13	3-1	2020-21	0-3
2013-14	3-1	2021-22	0-4
2014-15	2-2	Totals	33-20
2015-16	4-0		

GENERAL INFORMATION

Home Court: Vivint Smart Home Arena (18,306)
Radio: KZNS (1280 AM/95.7 FM "The Zone") David Locke,
Rone Boone

Television: AT&T SportsNet: Craig Bolerjack, Thurl Bailey, Holly Rowe

Team Colors: Navv. Dark Green, Dark Yellow

LARGEST WINNING MARGIN

	Points	Date	Location	Score
OKC:	28	12/20/2017	at OKC	107-79
Utah:	36	4/6/22	at UTA	101-137

CURRENT STREAKS VS. JAZZ

SITE	LAST WIN	SCORE	LAST LOSS	SCORE	STREAM
At Home	8/1/2020	110-94	3/6/22	103-116	Lost 4
At Utah	12/9/2019	104-90	4/6/22	101-137	Lost 3
Overall	8/1/2020	110-94	4/6/22	103-116	Lost 7

ALL-TIME OKLAHOMA CITY VS. UTAH

Season	Home	Away	Neutral	Tota
2008-09	1-1	1-3	NA	1-3
2009-10	2-0	3-1	NA	3-1
2010-11	1-1	3-1	NA	3-1
2011-12	1-0	2-1	NA	2-1
2012-13	2-0	3-1	NA	3-1
2013-14	2-0	3-1	NA	3-1
2014-15	2-0	2-2	NA	2-2
2015-16	2-0	4-0	NA	4-0
2016-17	2-0	3-1	NA	3-1
2017-18	2-0	3-1	NA	3-1
2018-19	2-0	4-0	NA	4-0
2019-20	1-0	2-1	NA	2-1
2020-21	0-2	0-1	NA	0-3
2021-22	0-2	0-2	NA	0-4
Totals	20-6	13-14		33-20



WASHINGTON WIZARDS

CAPITAL ONE CENTER
601 F Street NW
Washington, DC 20004 • 202-661-5000

Wes Unseld Jr. Head Coach



DIRECTORY

Chairman & CEO: Ted Leonsis
President and General Manager: Tommy Sheppard
Head Coach: Wes Unseld Jr.

Assistant Coaches: Pat Delany, Joseph Blair, Mike Miller, Zach Guthrie, Ryan Richman, James Posey

Director of Player Health: Dr. Michael Ashton Director of Physical Performance and Therapy: Dr.

Michael Davis

Vice President, Communications: Scott Hall
Senior Director, Basketball Communications: Daren
Jankins

Manager, Communications: Matt Quinn, Kara Swirsky

GENERAL INFORMATION

Home Court: Capital One Center (20,362) Radio: WFED (1500 AM) Dave Johnson, Glenn Consor Television: NBC Sports Washington Chris Miller, Drew Gooden

Team Colors: Red. Navy Blue. Silver. White

2022-23 VS. WIZARDS (ALL TIMES CENTRAL)

11/16/22 Wednesday at Washington 6:00 p.m. 1/6/23 Friday at Oklahoma City 7:00 p.m.

2021-22 VS. WIZARDS

Date	Site	W/L	Score
11/26/21	at Oklahoma City	L	99-101
1/11/22	at Washington	L	118-122

THUNDER VS. WIZARDS ALL-TIME

YEAR	IOIAL	YEAR	IOIA
2008-09	1-1	2016-17	1-1
2009-10	2-0	2017-18	1-1
2010-11	2-0	2018-19	1-1
2011-12	0-1	2019-20	1-1
2012-13	1-1	2020-21	0-2
2013-14	1-1	2021-22	0-2
2014-15	2-0	Totals	15-12
2015-16	2-0		

LARGEST WINNING MARGIN

	Points	Date	Location	Score
OKC:	27	3/14/2011	at WAS	116-89
Washington:	22	2/13/2017	at WAS	98-120

CURRENT STREAKS VS. WIZARDS

SITE	LAST WIN	SCORE	LAST LOSS	SCORE	STREAK
At Home	8/9/2020	121-103	11/26/21	99-101	Lost 2
At Washington	11/2/2018	134-111	1/11/22	118-122	Lost 2
Overall	8/9/2020	121-103	4/23/21	109-129	Lost 4

ALL-TIME OKLAHOMA CITY VS. WASHINGTON

ALL-TIME (OKLAHOMA (CITY VS. WAS	SHINGTON	
Season	Home	Away	Neutral	Tota
2008-09	1-0	0-1	NA	1-1
2009-10	1-0	1-0	NA	2-0
2010-11	1-0	1-0	NA	2-0
2011-12	0-0	0-1	NA	0-1
2012-13	1-0	0-1	NA	1-1
2013-14	1-0	0-1	NA	1-1
2014-15	1-0	1-0	NA	2-0
2015-16	1-0	1-0	NA	2-0
2016-17	1-0	0-1	NA	1-1
2017-18	1-0	0-1	NA	1-1
2018-19	0-1	1-0	NA	1-1
2019-20	1-1	0-0	NA	1-1
2020-21	0-1	0-1	NA	0-2
2021-22	0-1	0-1	NA	0-2
Totals	10-4	5-8		15-12

MEDIA INFORMATION

THUNDER BROADCASTERS





CHRIS FISHER THUNDER TELEVISION PLAY-BY-PLAY ANNOUNCER

Chris Fisher joined the broadcasting team in the 2018-19 season as the television play-by-play announcer for the Oklahoma City Thunder on Bally Sports Oklahoma. A graduate of the University of Southern California, Fisher came to Oklahoma City from Los Angeles, where he served as the radio voice for USC basketball for eight years, as well as host for Trojan football broadcasts. Fisher's television work includes basketball play-by-play for FS1, FOX Sports

West, the PAC 12 Network and Time Warner Cable, During his career, Fisher also worked in broadcasting for minor league baseball teams including the Eugene (Ore.) Emeralds, a minor league affiliate of the San Diego Padres, and the Potomac Nationals in Woodbridge, Virginia, an affiliate of the Washington Nationals.



MICHAEL CAGE THUNDER TELEVISION ANALYST

Michael Cage joined the Thunder broadcasting team in 2014 as its television analyst for all Bally Sports Oklahoma broadcasts. Cage played 15 seasons from 1984-2000 as a power forward in the NBA with the Los Angeles Clippers. Seattle Supersonics, Cleveland Cavaliers, Philadelphia 76ers and New Jersey Nets. He led the NBA in rebounding in 1988, capturing the title by grabbing 30 rebounds in the final game of the regular season. Cage played in 1,140 total

NBA games, 736 consecutively which is top 5 all-time in NBA history.

A native of West Memphis, Arkansas, Cage was a first-round draft pick of the Clippers in 1984 following a successful career at San Diego State University. At SDSU he was named a secondteam All-American in 1984 and twice was selected as Western Athletic Conference Player of the Year. The Aztecs retired his jersey (No. 44) in 1984. He was also a member of the gold-medal winning 1983 United States team in the Pan American Games, and he is a member of both the Arkansas Sports Hall of Fame and the San Diego State Hall of Fame.

Following his playing career, Cage has worked as both a broadcaster and a high school and AAU basketball coach. His broadcasting experience includes serving as TV analyst for the Memphis Grizzlies, FOX Sports West, ESPN, Prime Ticket and Westwood One radio. Cage coached Mater Dei High School in Los Angeles to back-to-back state titles in 2013-14 and a national championship in 2014. He also served as a quest coach for the Cleveland Cavaliers at the 2013 NBA Summer League in Las Vegas. Cage has a long history of giving back to the community during and after his NBA playing career. The Michael Cage Foundation works with young athletes to mentor, teach and share life lessons.



NICK GALLO **BROADCAST REPORTER & DIGITAL EDITOR**

Nick Gallo joined the Thunder in 2012 as the team's digital reporter. Since the 2014-15 season, he has provided courtside reports for Bally Sports Oklahoma game broadcasts. Gallo also frequently writes articles for the Thunder website, okcthunder.com, including practice reports, game previews, game recaps, features and community stories. He also serves as the daily video reporter and producer for okcthunder.com, in addition to helping create content that is

featured on @okcthunder social media channels. He is the co-host of the Thunder Basketball Universe podcast, presented by COOP Ale Works. Gallo also serves as producer for OKC Thunder Films projects, including the Nick Collison documentary "Mr. Thunder", the behind-thescenes story of March 11, 2020 "Pause the Game" and 2022's film about the Thunder Fellows program "Seeds of Greenwood".

Prior to his arrival in Oklahoma City, Gallo worked as a reporter for the New York Jets website for two seasons. Before that, he reported for the Tennessee Titans website for two seasons while attending Vanderbilt University in Nashville. Tennessee. He also covered sports for the Vanderbilt Hustler before graduating in 2010 and wrote for the Chapel Hill News while growing up in his hometown of Durham, North Carolina.



THUNDER BROADCASTERS



PARIS LAWSON BROADCAST REPORTER & DIGITAL EDITOR

Paris Lawson came to the Thunder just prior to the 2019-20 season as Digital Content Reporter and later joined the Bally Sports Oklahoma broadcast team as sideline reporter. Lawson contributes written coverage of the organization for okcthunder.com including game previews, recaps, feature stories and the Thunder's impact in the community. She also covers the team and the organization as co-host of the Thunder Basketball Universe podcast, presented by COOP Ale Works.

Prior to her time with the Thunder, Lawson spent years covering collegiate and professional athletics in her hometown of Nashville, TN. She has worked as a sideline reporter and analyst for

television and radio coverage of women's volleyball, men's and women's basketball and USL soccer. Lawson graduated from Belmont University in Nashville where she played Division 1 basketball and won four consecutive Ohio Valley Conference Tournament championships earning four automatic berths to the NCAA tournament during her time.



MATT PINTO THUNDER RADIO BROADCASTER

Oklahoma City Thunder radio broadcaster Matt Pinto is a veteran NBA play-by-play announcer who has been with the franchise since 2007. He calls all games on the Thunder Radio Network, including flagship station WWLS, the Sports Animal (98.1 FM in OKC). Previously, Pinto served as the radio voice of the NBA's Clippers for two seasons. From 1997-2005, Pinto was on the Dallas Mavericks' broadcast team, serving as the radio play-by-play voice from 1997-2001 and the television voice from 2001-05. While in Dallas, Pinto also worked as a talk show host for KESN radio and was the play-by-play announcer of the NCAA Division IAA regional game of the week for The Football Network. In 1997, Pinto was named best play-byplay announcer for the state of Texas by the Associated Press.

From 1990-97, Pinto was the radio play-by-play voice of the NBA's Charlotte Hornets, where he was recognized in 1992 as the Premier Sportscaster in North Carolina by the Charlotte Observer. Pinto was also the television play-by-play voice of UNC-Charlotte basketball games and was an occasional host of ESPN national sports talk shows, as well as serving as the play-by-play voice of Westwood One college basketball.

Before joining the NBA ranks, Pinto worked in the sports broadcasting field in Honolulu, Boston, Los Angeles and Amarillo, Texas, Pinto is married to his beautiful wife Courtney, is the proud father of four (Tamara, Daryl, Nash and Gabriela) and grandfather of two (Jackson and Amelia).



ELENO ORNELAS THUNDER SPANISH RADIO PLAY-BY-PLAY ANNOUNCER

Eleno Ornelas joined the Thunder in 2009 as the Spanish radio play-by-play announcer, calling all Thunder home games on WKY (930 AM). Ornelas also serves as the Texas Rangers coordinator of Spanish broadcasting and the play-by-play announcer for all Rangers Spanish radio broadcasts. He joined the Rangers Spanish radio broadcast team in 2000, contributing both playby-play and analysis before becoming the full-time play-by-play announcer in 2003. He has done radio play-by-play for the Dallas Mavericks and covered the Dallas Cowboys. Ornelas, is a native of Juarez. Mexico and was a professional baseball announcer in that country before coming to Texas.

He has an extensive background as an administrator in the Mexican amateur baseball leagues in north Texas, serving as president of the Dallas League from 1993-98.



ROYCE YOUNG BASKETBALL COMMUNICATIONS CONTENT LEAD

After covering the team as part of the media since day one in Oklahoma City, Royce Young ioined the Thunder in 2021 as Basketball Content Lead. Young contributes content to various platforms, including the team website, the Thunder Universe podcast and television broadcast, as well as augmenting media strategy and content planning.

Previously, Young worked as an NBA writer and reporter for ESPN for eight years, writing feature stories, breaking news, and contributing regularly to SportsCenter, ESPN Radio and other shows across the ESPN family of networks. Prior to joining ESPN, Young owned and operated the

popular Thunder blog, "Daily Thunder," while also working as an NBA writer for CBSSports.com. He also worked as a contributor to the Sports Animal and freelanced for the New York Times and SLAM Magazine.

An Oklahoma native, Young graduated from the University of Oklahoma with a BA in journalism in 2008. He lives in Oklahoma City with his wife, Keri. They have three children, Harrison, Everett, and in loving memory, their daughter Eva.

2022-23 OKLAHOMA CITY THUNDER RADIO NETWORK

FlagshipWWLS-T	he Sports Animal (98.1 FM), Oklahoma City
KWPN	(640 AM) ESPN Radio Oklahoma City
WKY . (930 AM) OKC (Sp	panish-language broadcast of home games)
KVSO(1	07.5 FM, 1240 AM) Sports Animal Ardmore
KKBI	(106.1 FM) Broken Bow/Idabel
KPGM	.(1500 AM, 99.1 FM) Pawhuska/Bartlesville
KADS	(1240 AM) Sports Animal Elk City

KCRC	(1390 AM) Enid
KKRX	(1380 AM) The Ticket, Lawton
KMCO	(101.3 FM) McAlester
KYAL (97.1 FM, 1550 AI	M) Sports Animal Tulsa/Sapulpa/Muskogee
KITO, KGND	(96.1 FM, 1470 AM) Sports Animal Vinita
KSIW	(1450 AM) Sports Animal Woodward
	, , , ,

BASKETBALL COMMUNICATIONS STAFF



JOHN READ SENIOR BASKETBALL COMMUNICATIONS LEAD

John Read enters his 15th season with the Oklahoma City Thunder where he currently serves as the team's Senior Basketball Communications Lead. He previously held the title of Manager of Basketball Communications for six years following a three-year stint as the Thunder's Basketball Communications Coordinator. In his current role with the team, Read serves as a liaison between the Thunder players, coaches, front office and the media.

The Mission Viejo, CA native is a 2006 graduate of Loyola Marymount University with a degree in Business Finance. Read joined the Thunder in March of 2009 after starting the 2008-09 NBA season with the Dallas Mavericks front office. His NBA experience dates back to 2004 when he began working as an intern with the Los Angeles Lakers Public Relations Department.



LAILA WANI BASKETBALL COMMUNICATIONS COORDINATOR

Laila Wani is set to begin her seventh season as Basketball Communications Coordinator. Prior to the Thunder, she worked for the Miami Marlins, where she helped execute communications strategies for the Marlins during the 2016 MLB season. In her current role, Wani assists as a liaison between players, coaches, front office and the media for the Thunder and leads the credentialing process for the team, while assisting in formation of communications tactics. Previously, she led the communications efforts for the team's G League affiliate, the Oklahoma City Blue for five

seasons.

Previous to her time in baseball, the Oklahoma native served as communications intern for the Rocky Mountain Athletic Conference and also spent time in the Athletic Communications department for the University of Oklahoma. Wani is a graduate of the University of Oklahoma, where she earned her bachelor's degree in Public Relations in 2014.



HEATHER WARD BASKETBALL COMMUNICATIONS COORDINATOR

Heather Ward starts her second season with the Thunder as Basketball Communications Coordinator where she will work with front office personnel, players, coaches and media members covering both the Thunder and the NBA G League's Oklahoma City Blue. Prior to joining the Thunder, Ward served as the Communications Coordinator for the United States Olympic and Paralympic Committee and spent three months in Tokyo covering the Olympic Games Tokyo

Previously, she spent the 2019-20 season as the Basketball Communications Assistant for the San Antonio Spurs. The Denver, CO native worked at the Pac-12 Conference for two years and joined the Golden State Warriors communications department during the 2017-18 and 2018-19 campaigns as a gameday assistant. She graduated as a student-athlete from the University of Colorado Boulder with a degree in Journalism and Sociology while playing DI soccer and served as a student assistant in the Athletic Communications department.



The following information has been established to assist in your coverage of the Oklahoma City

Thunder and to provide a professional working environment for all members of the media.



PAYCOM CENTER is located in downtown Oklahoma City at the corner of Reno Avenue and Robinson Avenue. Paycom Center sits in the heart of a downtown renaissance, just steps away from Prairie Surf Studios, as well as hotels, restaurants and entertainment venues in downtown Oklahoma City and Bricktown.

PARKING is available on a limited basis and can be requested by emailing John Read (jread@okcthunder.com). Media parking during the 2022-23 season will be located at the Convention Center Garage (15 SW 4th Street, OKC, OK 73109) located south of Paycom Center and east side of Omni Hotel on the corner of OKC Blvd. and S. Shields Blvd

MEDIA SEATING is located in at the scorers table, section 103 and on the Upper Press level. Although you may be provided a season credential, please email John Read to confirm media seating. Media seats will be assigned by the Basketball Communications department and we ask that you please do not switch assigned seats without prior approval from the Basketball Communications department. Digital media seating charts can be found in the media work room.

MEDIA DINING is provided to working media and is available in the media dining space starting 2.5 hours prior to tip-off

PHOTOGRAPHERS can find photo charts with their assigned spots near each seating area and online with all media materials. PHOTOGRAPHERS ARE PROHIBITED TO SHOOT FROM ANY AREA BESIDES YOUR ASSIGNED SEAT WITHOUT PRIOR APPROVAL FROM THE PUBLIC RELATIONS DEPARTMENT.

INTERVIEW REQUESTS requiring special accommodations should be made in advance by contacting the Basketball Communications department. For player and coach interview requests, please contact Matt Tumbleson (mtumbleson@okcthunder.com).

GAME NOTES AND STATISTICS are available online at okcthunder.com/mediamaterials

MEDIA COVERING THE THUNDER



DEAN BLEVINS KWTV-TV



BRIAN BRINKLEY
KFOR-TV



CLIFF BRUNT ASSOCIATED PRESS



JENNI CARLSON THE OKLAHOMAN



BRYAN KEATING KOCO-TV



MICHAEL KINNEY
MICHAEL KINNEY MEDIA



STEVE McGEHEE KWTV-TV



JOE MUSSATTO THE OKLAHOMAN



JOHN NAPIER
DAILY THUNDER



MYRON PATTON KOKH-TV



BRANDON RAHBAR DAILY THUNDER



ANDREW SCHLECHT DOWN TO DUNK/THE ATHLETIC



BERRY TRAMEL
THE OKLAHOMAN



DANIEL BELL 107.7 THE FRANCHISE



THUNDER ION

POWERED BY Health


The Oklahoma City Thunder began calling the Thunder ION home just prior to

the start of the 2011-12 season. The 53,000 square foot state-of-the-art practice facility features two full-sized basketball courts, a 27-seat team classroom and a hydrotherapy area which was designed to benefit the Thun-

der's medical and training staff in the prevention and rehabilitation of injuries.

Funding for the construction of the practice facility and renovations to Paycom Center comes from a one-cent sales tax approved by Oklahoma City voters on March 4, 2008. The 15-month tax took ef-

fect on January 1, 2009 and ran through March 31, 2010. As part of the lease agree-



During the groundbreaking ceremony in August of 2009, Oklahoma City Mayor Mick Cornett commented, "Having

the Thunder in Oklahoma City has been a tremendous sense of pride for our community. When the citizens of Oklahoma City passed the Big League City initiative to renovate the city's downtown arena and build an NBA-leading practice facility, we all looked forward to this day."

