FOLLOW @CAVSNOTES ON TWITTER



2022-23 CLEVELAND CAVALIERS GAME NOTES

CLEVELAND CAVALIERS [23-14]

VS. CHICAGO BULLS (16-20)

MON., JANUARY 2, 2022 | 7:00 p.m. ET

ROCKET MORTGAGE FIELDHOUSE, CLEVELAND, OH

TV: BALLY SPORTS OHIO RADIO: WTAM 1100 AM/POWER 89.1 FM WNZN

SEASON GAME #38

LAST GAMES STARTERS

PLAYER / 2022-23 REGULAR SEASON AVERAGES F • 6-8 • 247 • UCLA/USA • 15th Season **Kevin Love** #31 Jarrett Allen C • 6-11 • 248 • Texas/USA • 6th Season Lamar Stevens F • 6-8 • 225 • Penn State/USA • 3rd Season G • 6-3 • 215 • Louisville/USA • 6th Season Donovan Mitchel Caris LeVert G • 6-6 • 205 • Michigan/USA • 7th Season

- 🛡 Cleveland is playing Chicago for the third of four matchups this season (Feb. 11 vs. CHI). Cleveland LEADS THE NBA in defensive rating (108.4) and is also allowing the fewest PPG in the NBA this season (106.2 PPG). Cleveland is currently tied for the most home wins in the NBA this season (16-4), their best home start since 2016-17 (18-2). The Cavs are 6-3 against Central Division foe this season.
- 🛡 Cleveland has defeated Chicago in both of its matchups this season, including a 128-96 (+32) win in their first matchup at CHI on Oct. 22, marking the Cavs first win of the season. The 32-point victory for the Cavaliers was the largest win over the Bulls in team history.
- MILESTONES: KEVIN LOVE needs 1 FG to pass Campy Russell (2,480 FGM) for 10th on the Cavs all-time field goals made list.
- 💗 CARIS LEVERT contributed a game-high 23 PTS on 10-19 (.526) shooting from the field, 7 REB, 4 AST and 1 STL in 37 MIN on Dec. 31 at CHI. It was LeVert's seventh game this season with 20+ points and he has recorded 20+ points in his last three consecutive starts. In his last six career games against the Bulls (since Dec. 26, 2021) LeVert is averaging 25.0 PPG, 6.3 APG and 5.2 RPG in 37.3 MPG.
- 🤊 KEVIN LOVE chipped in 20 PTS, including 5-11 (.454) shooting from beyond the arc, 9 REB, 1 STL and 1 BLK in 34 MIN during his second start this season on Dec. 31 at CHI. It was his third time this season with 20+ PTS and third time with 5+ triples.
- 🛡 DONOVAN MITCHELL has recorded 20+ PTS in 26 of his 33 games this season as well as 30+ PTS in 16 games, (13-3). Mitchell has also recorded 5+ triples 12 times this season, tying him for the 2nd-most games in a season with 5+ triples in Cavs history. He is 1 of 3 NBA players this season with 120+ 3FGM on .400+ shooting from beyond the arc (Stephen Curry, Buddy Hield) and also ranks 5th in the NBA in triples made (124), shooting a career-high .411 3FG% (124-302).

CAVALIERS PLAYERS WITH THE MOST	GAMES OF 5+ 3FGM IN A SINGLE SEASON
1.) JR Smith, 15 games of 5+ 3FGM in '15-16	T2.) Kevin Love, 12 games of 5+ 3FGM in '21-22
T2.) DONOVAN MITCHELL, 12 games of 5+ 3FGM in '22-23	*Made 100 3FGM in fewest games to start a season in his career (26 games)

DARIUS GARLAND ranks 6th in the NBA in assists per game this season and is also 8th in the NBA in point-assist double-doubles (8). Garland is also one of 10 players in the NBA this season with 3+ 40-point games and he joins Donovan Mitchell as the only pair of teammates in the NBA with 3+ 40-point games this season.

NBA LEADERS IN ASSISTS PER GAME									
1.) Tyrese Haliburton, IND - 10.2 APG	2.) Trae Young, ATL - 9.9 APG								
3.) Nikola Jokic, DEN - 9.5 APG	4.) Luka Dončić, DAL - 8.9 APG								
5.) Ja Morant, MEM - 8.0 APG	6.) DARIUS GARLAND, CLE - 7.8 APG								

- 💗 JARRETT ALLEN contributed a game-high 10 REB to go with 6 PTS, 2 STL and 2 BLK in 35 MIN on Dec. 31 at CHI. Allen is 1 of 7 players in the NBA averaging 13.0+ PTS and 10.0+ REB this season. Allen has recorded a steal in a season-long six straight games.
- 🂗 BENCH HELP: CEDI OSMAN chipped in 12 PTS on 4-7 (.571) shooting from the field, including 3-5 (.600) shooting from beyond the arc, 4 REB and 2 AST in 24 MIN off the bench. It was his 16th game this season with 10+ PTS. ISAAC OKORO recorded 11 PTS on 3-5 (.600) shooting from the field, a season-high tying 7 REB, 1 STL and 1 BLK in 23 MIN. It was the 7th time in his career with 7+ REB.
- ᄬ HUSTLE NUMBERS: KEVIN LOVE LEADS THE NBA in charges drawn (16). JARRETT ALLEN ranks 3rd in the NBA in contested shots per game (12.3) and EVAN MOBLEY ranks 6th (11.1). Mobley also LEADS THE NBA in contested three-pointers per game (4.1).

CAVALIERS PRONUNCIATIONS

Mamadi Diakite (MAH-mah-dee dee-ah-KEE-tay); Raul Neto (Hah-OOL Nett-oh); Isaac Okoro (oh-CORE-oh); Cedi Osman (JED-e AUSS-min)

INJURY REPORT

https://official.nba.com/nba-injury-report-2022-23-season/

2022-23 REGULAR SEASON CAVALIERS RECORDS											
	RECORD	HOME	ROAD	ОТ							
OVERALL	23-14	16-4	7-10	5-0							
WESTERN	7-6	5-2	2-4	1-0							
EASTERN	16-8	11-2	5-6	4-0							
CENTRAL	6-3	2-0	4-3								

STREAKS	
OVERALL	Won 1
WESTERN	Won 3
EASTERN	Won 1
CENTRAL	Won 1

2022-23 REG. SEASON SCHEDULE

DATE	OPPONENT		SCURE	RECORD
40/40	0.0	405 400	L	0-1
10/19	@ Raptors	105-108		1-1
10/22	@ Bulls	128-96	W	
10/23	vs. Wizards	117-107*	W	2-1
10/26	vs. Magic	103-92	W	3-1
10/28	@ Celtics	132-123*	W	4-1
10/20	vs. Knicks	121-108	w	5-1
				6-1
11/2	vs. Celtics	114-113*	W	
11/4	@ Pistons	112-88	W	7-1
11/6	@ Lakers	114-100	w	8-1
11/7	@ Clippers	117-119	Ĺ	8-2
				8-3
11/9	@ Kings	120-127	L	
11/11	@ Warriors	101-106	L	8-4
11/13	vs. Timberwolves	124-129	L	8-5
11/16	@ Bucks	98-113	L	8-6
11/18	vs. Hornets	132-122**	w	9-6
				10-6
11/20	vs. Heat	113-87	W	
11/21	vs. Hawks	114-102	W	11-6
11/23	vs. Trail Blazers	114-96	W	12-6
11/25	@ Bucks	102-117	1	12-7
11/27	@ Pistons	102-94	w	13-7
				13-8
11/28	@ Raptors	88-100	L	
11/30	vs. 76ers	113-85	W	14-8
12/2	vs. Magic	107-96	W	15-8
12/4	@ Knicks	81-92	i.	15-9
				16-9
12/6	vs. Lakers	116-102	W	
12/9	vs. Kings	95-106	L	16-10
12/10	vs. Thunder	110-102	W	17-10
12/12	@ Spurs	111-112	L	17-11
12/14	@ Mavericks	105-90	w	18-11
				19-11
12/16	vs. Pacers	118-112	W	
12/17	vs. Mavericks	100-99*	W	20-11
12/19	vs. Jazz	122-99	W	21-11
12/21	vs. Bucks	114-106	W	22-11
12/23	vs. Raptors	107-118	Ľ	22-12
12/26	vs. Nets	117-125	L	22-13
12/29	@ Pacers	126-135	L	22-14
12/31	@ Bulls	103-102	W	23-14
1/2	vs. Bulls	7:00 pm		
1/4	vs. Suns	7:00 pm		
		7:00 pm		-
1/6	@ Nuggets	9:00 pm		
1/8	@ Suns	8:00 pm		
1/10	@ Jazz	9:00 pm		
1/12	@ Trail Blazers	10:00 pm		
1/14		0.00		
	@ Timberwolves	8:00 pm		
1/16	vs. Pelicans	3:00 pm		-
1/18	@ Grizzlies	8:00 pm		-
1/20	vs. Warriors	7:30 pm		
1/21	vs. Bucks	7:30 pm		_
1/24	VS. DUCKS	7.30 pm		
	@ Knicks	7:30 pm		-
1/26	@ Rockets	8:00 pm		-
1/27	@ Thunder	8:00 pm		-
1/29	vs. Clippers	7:00 pm		
1/31	vs. Heat	7:00 pm		
		7:00 pm		-
2/2	vs. Grizzlies	7:30 pm		-
2/5	@ Pacers	5:00 pm		-
2/6	@ Wizards	7:00 pm		
2/8	vs. Pistons	7:00 pm		
2/10	@ Pelicans	10:00 piil		_
		10:00 pm		-
2/11	vs. Bulls	8:00 pm		-
2/13	vs. Spurs	7:00 pm		
2/13 2/15	@ 76ers	7:00 pm		
2/23	vs. Nuggets	7:00 pm		_
	vo. rvuyyeto	7.00 pm		-
2/24	@ Hawks	7:30 pm		-
2/26	vs. Raptors	6:00 pm		
3/1	@ Celtics	7:30 pm		-
3/4	vs. Pistons	7:30 pm		-
3/6	vs. Celtics	7:00 pm		_
		7.00 pm		-
3/8	@ Heat	7:30 pm		
3/10	@ Heat	8:00 pm		-
3/12	@ Hornets	5:00 pm		<u> </u>
3/14	@ Hornets	7:00 pm		
	w Tears	7:20		
3/15	vs. 76ers	7:30 pm		
3/17	vs. Wizards	7:30 pm		
3/21	@ Nets	7:30 pm		
3/23	@ Nets	7:30 pm		
3/26		6:00 pm		
	vs. Rockets	6:00 pm		
3/28	@ Hawks	7:30 pm		-
3/31	vs. Knicks	7:30 pm		-
4/2	vs. Pacers	8:00 pm		
4/4	@ Magic	7:00 pm		
4/4		7:00 piil		
	@ Magic	7:00 pm		- - - - -
4/9	vs. Hornets	1:00 pm		-
1				

All Times Cleveland Time (ET)

* Overtime Periods

2022-23 REG. SEASON RECORD BY MONTH Oct: (5-1); Nov: (9-7); Dec: (9-6)





VS CHICAGO BULLS (16-20)

2022-23 REGULAR SEASON	PPG	OPP. PPG	FG%	3FG%	FT%	RPG	APG	SPG	TO	BPG
Cavaliers	111.2	106.2	.481	.367	.789	42.6	23.5	6.59	14.6	4.08
Bulls	113.8	114.8	.485	.370	.817	42.0	24.5	7.67	14.1	4.83



2022-23 RE	2022-23 REGULAR SEASON INDIVIDUAL BESTS				SEASON BULLS BESTS	2022-23 REGULAR SEASON TEAM				
Points	32	Donovan Mitchell @ CHI 10/22/22	Points	23	Zach LaVine @ CHI 10/22/22	Biggest Win	32	@ CHI 10/22/22		
Rebounds	12	Kevin Love @ CHI 10/22/22	Rebounds	14	Nikola Vucevic @ CHI 12/31/22		** N	lo Biggest Loss **		
Assists	8	Donovan Mitchell @ CHI 10/22/22, Caris LeVert @ CHI 10/22/22	Assists	4	Zach LaVine @ CHI 10/22/22					

CAVS ALL-	TIME BEST VS. CHI		CHI ALL-TI	ME BEST VS. CLE		CLE-CHI SERIES				
Points	41	LeBron James 11/5/08,	Points			Biggest Win	30	1/24/87 (114-84)		
		11/8/08			(OT)	Biggest Loss	41	12/22/70 (80-121)		
Rebounds	20	J.J. Hickson 1/22/11, Kevin	Rebounds	35	Charles Oakley 4/22/88					
		Love, 10/30/19	Assists	15	Reggie Theus 4/13/83,					
Assists	18	John Bagley 12/30/85			Rajon Rondo 3/30/17					

2022-23 REGU	JLAR SEASON VS. BU	LLS	2021-22 REG	ULAR SEASON VS. BU	JLLS	SERIES	SERIES HISTORY VS. BULLS					
DATE	SITE	TIME/RESULT	DATE	SITE	RESULT		ALL-TIME	STREAKS	LAST WIN	LAST LOSS		
10/22/22	Chicago	W, 128-96	12/8/21	Cleveland	W, 115-92	Overall	95-132	Won 1	10/22/22	3/26/22		
12/31/22	Chicago	W, 103-102	1/19/22	Chicago	L, 104-117	Home	58-54	Lost 1	12/8/21	3/26/22		
1/2/23	Cleveland	7:00 pm	3/12/22	Chicago	L, 91-101	Road	31-23	Won 1	10/22/22	3/12/22		
2/11/23	Cleveland	8:00 pm	3/26/22	Cleveland	L, 94-98							

CLE-CHI 2022-23 SERIES (2-0)

			CA	VALIER	S 103, I	BULLS 1	02 – DE	CEMBE	R 31, 20	22 – UN	ITED CE	NTER -	- CHICA	GO, IL -	GAME	#37			
TEAM	1	2	3	4	ОТ	FINAL	FG	FGA	FG%	3FG%	FT%	OR	DR	TR	Α	PF	ST	TO	BS
CLE	28	32	24	19	-	103	39	85	.459	.342	.632	15	35	50	20	18	9	21	5
CHI	30	25	22	25	-	102	39	81	.481	.333	.708	9	31	40	14	15	15	15	6
TEAM		HIGH PTS		HIGI	H REB		HIGH A	ST	TEAM		HIGH PT	S		HIGH RE	В		HIGH	H AST	
CLE	С	. LeVert: 23		J. Al	len: 10		D. Mitch	ell: 6	CHI		D. DeRozar	n: 21		N. Vucevic	: 14	A	. Caruso/D). DeRozan	n: 3

			C	AVALIE	RS 128	, BULLS	96 – O	CTOBER	R 22, 202	22 – UNI ⁻	TED CE	NTER -	CHICAC	30, IL –	GAME #	‡2			
TEAM	1	2	3	4	ОТ	FINAL	FG	FGA	FG%	3FG%	FT%	OR	DR	TR	Α	PF	ST	TO	BS
CLE	34	36	23	35	-	128	48	85	.565	.593	.889	8	40	48	32	17	4	18	5
CHI	25	29	25	17	-	96	34	84	.405	.241	.840	10	25	35	19	19	12	10	7
TEAM		HIGH PTS		HI	GH REB			HIGH AST		TEA	И	HIGH P	TS		HIGH R	EB		HIGH AS	ST T
CLE	D). Mitchell: 3	2	K.	Love: 12		C. Le\	/ert/D. Mito	hell: 8	CHI		Z. LaVine	e: 23		A. Drummo	ond: 7		Z. LaVine	: 4

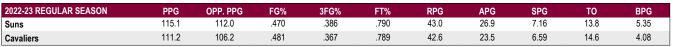
CONNECTIONS

Cavaliers Senior Basketball Advisor Bernie Bickerstaff was an assistant with the Bulls from 2008-2010...Cavs forward Kevin Love and Bulls guards Zach LaVine and Lonzo Ball played their college ball at UCLA...Bulls Assistant Coach Chris Fleming and Cavs Assistant Coach Dan Geriot both played at University of Richmond...Cavs guard Darius Garland was born 30 miles southeast of Chicago in Gary, IN, where he attended elementary school before moving to Tennessee...Cavs forwards Evan Mobley and Isaiah Mobley as well as Bulls center Nikola Vucevic and forward DeMar DeRozan played their college ball at USC... Cavs guards Ricky Rubio, Donovan Mitchell and Raul Neto were both teammates with Bulls center Tony Bradley on the Utah Jazz ... Cavs guard Ricky Rubio and Bulls guard Zach LaVine were teammates on the Minnesota Timberwolves from 2014-2017...Bulls center Andre Drummond was a member of the Cavaliers during parts of the 2019-20 and 2020-21 seasons...Cavs center Robin Lopez was a member of the Chicago Bulls from 2016-2019.





VS PHOENIX SUNS (20-17)





2021-22 RE	GULAF	R SEASON INDIVIDUAL BESTS	2021-22 RE	GULAI	R SEASON SUNS BESTS	2021-22 REGULAR SEASON TEAM			
Points	25	Jarrett Allen vs. PHX 11/24/21	Points	35	Devin Booker vs. PHX 11/24/21		** No	o Biggest Win **	
Rebounds	12	Kevin Love @ PHX 10/30/21	Rebounds	12	JaVale McGee vs. PHX 11/24/21, Deandre Ayton	Biggest Loss	9	@ PHX 10/30/21	
Assists	7	Darius Garland vs. PHX 11/24/21			@ PHX 10/30/21				
			Assists		Chris Paul vs. PHX 11/24/21				

CAVS ALL-	TIME BEST VS. PHX		PHX ALL-TII	ME BEST VS. CAVS		CLE-PHX SE	RIES	
POINTS	46	LeBron James, 1/14/06	POINTS	39	Paul Westphal, 3/19/78	Biggest Win	25	3/23/18 (120-95)
REBOUNDS	22	Zydrunas Ilgauskas,	REBOUNDS	22	Lamar Green, 11/5/71	Biggest Loss	35	12/10/99 (88-136)
		11/1/02	ASSISTS	21	Steve Nash, 1/11/07			
ASSISTS	17	Andre Miller 3/25/02						

2022-23 REG	ULAR SEASON VS. SU	NS	2021-22 REG	ULAR SEASON VS. SU	INS	SERIES	HISTORY VS.	SUNS		
DATE	SITE	TIME/RESULT	DATE	SITE	RESULT		ALL-TIME	STREAKS	LAST WIN	LAST LOSS
1/4/23	Cleveland	7:00 pm	10/30/21	Phoenix	L, 92-101	Overall	48-69	Lost 5	2/21/19	11/24/21
1/8/23	Phoenix	8:00 pm	11/24/21	Cleveland	L, 115-120	Home	32-26	Lost 2	2/21/19	11/24/21
						Road	16-43	Lost 3	3/13/18	10/30/21

CLE-PHX 2021-22 SERIES (0-2)

		SUNS	120, CA	VALIER	S 115 -	- NOVEM	BER 24	, <mark>2021 –</mark>	ROCKE	T MORT	GAGE I	FIELDH	OUSE -	CLEVE	AND, C	H – GAI	ME #19		
TEAM	1	2	3	4	OT	FINAL	FG	FGA	FG%	3FG%	FT%	OR	DR	TR	Α	PF	ST	TO	BS
PHX	36	25	26	33	-	120	45	86	.523	.364	.786	10	37	47	26	23	4	15	2
CLE	33	33	20	29	-	115	43	97	.443	.308	.680	13	31	44	22	23	7	10	0
TEAM	HIGH PTS HIGH REB		HIG	H AST	TE	AM	HIGH	I PTS		HIGH	REB		HIGH AS	ST .					
CLE	J	J. Allen: 25		J. Alle	en/L. Marl	kkanen: 11		D. G	arland: 7	Pl	НΧ	D. Boo	ker: 35		J. McG	ee: 12		C. Paul:	12

			SU	NS 101	, CAVAI	LIERS 92	- OCT	OBER 30), 2021 -	- FOOTP	RINT C	ENTER -	- PHOE	NIX, AZ	- GAME	E #7			
TEAM	1	2	3	4	OT	FINAL	FG	FGA	FG%	3FG%	FT%	OR	DR	TR	Α	PF	ST	TO	BS
CLE	31	15	19	27	-	92	36	91	.396	.318	.857	10	37	47	21	21	8	19	3
PHX	24	26	28	23	-	101	39	84	.464	.231	.630	8	44	52	27	14	12	15	3
TEAM		HIGH PTS	S		HIGH RE	В		HIGH AST	Г	TEAM		HIGH PT	S		HIGH R	ЕВ		HIGH AS	Т
CLE		C. Osman:	20		K. Love:	12		D. Garland:	5	PHX		D. Booker:	27		D. Ayton:	12		C. Paul: 1	0

CONNECTIONS

Suns guard Cameron Payne played in 9 games for the Cavaliers during the 2018-19 season...Suns forward Jae Crowder played in 53 games for Cleveland during the 2017-18 season...Suns assistant coach Jarrett Jack played in 80 games for Cleveland during the 2013-14 season... Suns assistant coach Mark Bryant played with the cavaliers for 1999-00 season... Cavaliers assistant coach Antonio Lang played with phoenix for the 1994-95 season.



CAVS RECENT GAMES (2-3)

CAVALIERS 103, BULLS 102 - DECEMBER 31, 2022 - UNITED CENTER - CHICAGO, IL - GAME #37 (23-14, 7-10 AWAY) FINAL **FGA** FG% DR TEAN 3FG% OR CLE 28 32 24 19 103 .459 .342 35 20 18 21 39 85 .632 15 50 9 5 22 39 30 25 25 81 .481 .333 .708 9 31 40 15 15 15 CHI 102 14 6 **TEAM HIGH REB** TEAM **HIGH PTS HIGH AST HIGH PTS HIGH REB HIGH AST** CLE J. Allen: 10 D. Mitchell: 6 CHI D. DeRozan: 21 N. Vucevic: 14 A. Caruso/D. DeRozan: 3 C LeVert: 23

CAVS NOTES: Cleveland grabbed 50 rebounds in the win, marking the fourth time this season with 50+ rebounds...The Cavs finished with nine steals, marking the sixth time this season with 9+ steals...CARIS LEVERT finished with a game-high 23 points on 10-19 (.526) shooting from the field, seven rebounds, four assists and one steal in 37 minutes of play. It was his seventh game this season with 20+ points...KEVIN LOVE tallied 20 points, including 5-11 (.454) shooting from beyond the arc, nine rebounds, one steal and one block in 35 minutes during his second start of the season. It was his third game this season with 5+ triples and third game with 20+ points...DONOVAN MITCHELL recorded 15 points, a team-high six assists, three rebounds and a season-high tying four steals in 37 minutes...CEDI OSMAN contributed 12 points on 4-7 (.571) shooting from the field, including 3-5 (.600) shooting from three-point range, four rebounds and two assists in 25 minutes off the bench. It was his 16th game this season with 10+ points off the bench...ISAAC OKORO tallied 11 points on 3-5 (.600) shooting from the field, a season-high tying seven rebounds and one steal in 23 minutes off the bench. It was his seventh career game with 7+ rebounds.

	PACE	RS 135,	CAVAL	ERS 12	6 – DEC	EMBER:	29, 202	2 – GAIN	IBRIDG	E FIELD	HOUSE	– INDIA	NAPOL	IS, IN -	GAME #	36 (22-1	4, 6-10 <i>i</i>	AWAY)	
TEAM	1	2	3	4	OT	FINAL	FG	FGA	FG%	3FG%	FT%	OR	DR	TR	Α	PF	ST	TO	BS
CLE	34	34	28	30	-	126	50	96	.521	.429	.700	17	27	44	29	17	7	11	4
IND	29	35	35	36	-	135	48	85	.565	.613	.952	4	28	32	28	18	6	9	8
TEAM		HIGH PT	S	Н	IGH REE	3	HIC	SH AST	Ī	EAM	HI	GH PTS		Н	IGH REB		ŀ	HIGH AST	
CLE	D	. Mitchell:	28	J.	Allen: 14	1	D. G	arland: 8		IND	T. Ha	liburton: 2	29	M.	Turner: 1	2	T. I	Haliburton	: 9

CAVS NOTES: Cleveland shot 50-96 (.521) from the field and 12-28 (.429) from beyond the arc...Cleveland's 68 points in the first half was the third-highest points total in an opening half for the Cavs this season...DONOVAN MITCHELL finished with a team-high 28 points, including shooting 5-11 (.454) from beyond the arc, six assists, four rebounds and two steals in 37 minutes. It was the 12th time this season Mitchell has made 5+ triples in a game, which tied him for the second-most games with 5+ triples in a season in Cavaliers history...JARRETT ALLEN recoreded his 14th double-double of the season with 19 points on 8-11 (.727) shooting from the field, a game-high 14 rebounds, one steal and one block in 38 minutes. His lone block of the game was his 500th career blocked shot...DARIUS GARLAND tallied 18 points on 8-11 (.727) shooting from the field and a team-high eight assists in 35 minutes...CARIS LEVERT contributed 19 points, three rebounds, two assists, one steal and one block in 35 minutes off the bench...EVAN MOBLEY chipped in 13 points on 5-10 (.500) shooting from the field, seven rebounds, a career-high tying seven assists, two steals and one block in 32 minutes...KEVIN LOVE finished with 12 points on 5-10 (.500) shooting from the field, six rebounds and one steal in 21 minutes off the bench...ISAAC OKORO recorded 10 points on 4-4 shooting from the field, three rebounds and two assists in 21 minutes off the bench...

	NETS 12	25, CAV	ALIERS	<u> 117 – DI</u>	ECEMB	ER 26, 20)22 – R(OCKET	MORTG	AGE FIE	LDHOU	SE – CL	.EVELA	ND, OH	- GAME	E #35 (22	?-13, 16-	4 HOME	.)
TEAM	1	2	3	4	ОТ	FINAL	FG	FGA	FG%	3FG%	FT%	OR	DR	TR	Α	PF	ST	TO	BS
BKN	34	31	26	34	-	125	47	82	.573	.600	.765	7	31	38	27	25	7	17	4
CLE	22	27	30	38	-	117	39	82	.476	.361	.867	10	23	33	21	14	8	12	3
TEAM	Н	IIGH PTS		HIGH	REB	Н	IIGH AS	Ī	TEAM		HIGH PT	S		HI	GH REB			HIGH AS	ST .
CLE	D. (Garland: 4	46	J. Alle	en: 11	D.	Garland:	8	BKN	K. Du	rant/K. Irv	ving: 32		K. Duran	t/B. Simm	ions: 9	Е	3. Simmor	ıs: 8

CAVS NOTES: Cleveland made 13 triples in the game, the 12th time this season with 13+ three-pointers...The Cavs shot 26-30 (.867) from the free throw line, the 9th time this season shooting .860+ from the charity stripe. It was the seventh time the Cavs have made 26+ free throws in a game this season...DARIUS GARLAND tallied a game-high 46 points on 14-20 (.700), including 5-7 (.714) shooting from beyond the arc, a team-high eight assists, three rebounds and one steal in 40 minutes of play. He also made a season-high 13 free throws, the second-highest free throw makes in his career (15 FTM on March 11, 2022 at MIA). It was his fourth career 40-point game and third this season. It was also the 16th time in his career he has made 5+ triples in a game and 4th time this season. Garland is just the third player in Cavaliers history to finish with 40+ PTS, 8+ AST and a .700+ FG%, joining LeBron James (44 PTS, 10 AST, .708 FG% on Dec. 10, 2016 vs. CHA) and Ron Harper (40 PTS, 9 AST, .714 FG% on Feb 4, 1987 at BOS). He is just the 10th player in NBA history to finish with 40+ PTS, 8+ AST and 5+ 3FGM on .700+ FG% in a game...DONOVAN MITCHELL contributed 15 points, five assists, one steal and one block in 34 minutes...EVAN MOBLEY finished with 12 points, six rebounds, two assists, one steal and one block in 39 minutes. Mobley has recorded 10 points in 30 of his 35 games this season...CEDI OSMAN contributed 11 points on 5-10 (.500) shooting from the field, two assists and one steal in 30 minutes off the bench. He has scored 10+ points in 15 games off the bench this season...JARRETT ALLEN contributed in 13th double-double of the season with 10 points, a game-high 11 rebounds, one steal and one block in 32 minutes. Allen is now one block shy of his 500th career block. He has recorded 10+ rebounds in 16 games this season.

R/	APTORS	118, CA	VALIER	RS 107 –	- DECEN	IBER 23 ,	2022 –	ROCKE	T MOR	TGAGE	FIELDHO	DUSE -	CLEVEL	AND, C	H – GA	ME #34 ((22-12, <i>1</i>	16-3 HOI	ME)
TEAM	1	2	3	4	ОТ	FINAL	FG	FGA	FG%	3FG%	FT%	OR	DR	TR	Α	PF	ST	TO	BS
TOR	39	30	29	20	-	118	42	84	.500	.514	.833	11	34	45	25	20	10	19	2
CLE	31	22	25	29	-	107	39	76	.513	.333	.600	6	29	35	27	17	9	15	4
TEAM		HIGH PTS	3	HI	GH REB		HIGH	AST	TEA	M	Н	IIGH PTS	;		HIGH	REB		HIGH A	ST
CLE	D	Garland:	17	FI	Mohley: 8	1	D Gar	rland: 8	TΩ	R	O Anunc	hy/P Sis	kam: 26		S Rarr	nec: 10		P Siakan	n· Q

CAVS NOTES: The Cavaliers had seven players record double-digit scoring efforts for the second time this season, including all five starters...Cleveland shot 39-76 (.513) from the field, the 15th time this season shooting .500+ from the field...The Cavs recorded nine steals in the game, the fifth time with 9+ steals this season...DARIUS GARLAND tallied a team-high 17 points, a team-high eight assists and one steal in 31 minutes...ISAAC OKORO recorded a season-high 15 points on 4-6 (.667) shooting from the field, three rebounds, two assists and a career-high tying three blocks in 20 minutes. It was his 11th career multi-block game...CEDI OSMAN finished with 13 points on 3-5 (.600) shooting from the field, two assists and one steal in 21 minutes off the bench. It was his 14th time this season with 10+ points off the bench...KEVIN LOVE contributed 13 points, including shooting 3-4 (.750) from beyond the arc, five rebounds and one block in 19 minutes off the bench. It was his seventh time this season scoring in double figures off the bench...EVAN MOBLEY chipped in 10 points on 5-7 (.714) shooting from the field, a team-high eight rebounds and three assists in 32 minutes of play. Mobley has recorded 10+ points in 29 of his 34 games this season...With his third made basket of the game, CARIS LEVERT recorded his 5,000th career point. He finished the game with eight points on 3-4 (.750) shooting from the field, two assists and two steals in 21 minutes off the bench.

	CAVAL	ERS 114,	BUCKS	5 106 – D	ECEME	3ER 21, 2	2022 – F	ROCKET	MORTO	SAGE FI	ELDHO	JSE – C	LEVELA	AND, OF	I – GAM	E #33 (2	2-11, 10	6-2 HOM	E)
TEAM	<i>l</i> 1	2	3	4	ОТ	FINAL	FG	FGA	FG%	3FG%	FT%	OR	DR	TR	Α	PF	ST	TO	BS
MIL	20	22	35	29	-	106	39	83	.470	.433	.682	13	33	46	20	23	7	21	5
CLE	35	25	33	21	-	114	41	85	.482	.313	.786	9	28	37	22	21	8	10	3
TEAN	VI	HIGH PTS		HIGH	I REB		HIGH A	ST	TEAM		HIGH I	PTS			HIGH RE	В		HIGH A	ST
CLE). Mitchell:	36	K. Lo	ove: 9		D. Mitche	ll: 6	MIL	G. <i>i</i>	Antetokou	inmpo: 4	5	G. An	tetokounr	npo: 14		J. Holida	y: 8

CAVS NOTES: With the 114-106 (+8) victory over the Bucks, Cleveland improved its record to 16-2 at home this season...Cleveland secured their largest first quarter lead of the season 35-20 (+15) in the win and Milwaukee's 20 first quarter points were the third lowest allowed in an opening quarter this season for the Cavaliers...The Cavs forced the Bucks to record 16 turnovers in the first half, the most turnover the Cavs have forced in an opening half since Feb. 11, 2009 vs. PHX (18 TO). The Bucks 23 turnovers for the game were the most by a Cavaliers opponent this season...DONOVAN MITCHELL tallied a team-high 36 points, including shooting 15-16 (.937) from the free throw line, six assists, four rebounds, and a team-high tying two steals in 37 minutes. Mitchell's 15 made free throws tied his career-high for free throws made in a game. It was his 16th game with 30+ points this season (13-3 record)...DARIUS GARLAND contributed 23 points, four rebounds, two assists, and one steal in 37 minutes. It was his 13th game this season with 20+ points...JARRETT ALLEN recorded 19 points on 8-10 (,800) shooting from the field...KEVIN LOVE finished with nine points, a team-high nine rebounds and five assists in 29 minutes off the bench. It was his second game this season with 5+ assists (10 assists on Nov. 4 at DET).



CAVALIERS ALL-TIME RANKINGS

*SEVERAL CAVALIER PLAYERS HAVE A CHANCE TO MOVE UP IN THE FRANCHISE'S ALL-TIME TOP 10 CATEGORIES BELOW THIS 2022-23 REGULAR SEASON:

POINTS	FIELD GOALS	3-POINTERS
SCORED	MADE	MADE
1. L. James (23,119)	1. L. James (8,369)	1. L. James (1,251)
2. Z. Ilgauskas (10,616)	2. A. Carr (4,272)	2. K. LOVE (1,085)
3. B. Daugherty (10,389)	3. B. Smith (4,182)	3. M. Price (802)
4. A. Carr (10,265)	4. Z. Ilgauskas (4,045)	4. K. Irving (723)
5. M. Price (9,543)	5. B. Daugherty (3,823)	5. J. Smith (585)
6. B. Smith (9,513)	6. M. Price (3,429)	6. D. Gibson (578)
7. J. Williams (8,504)	7. J. Williams (3,198)	7. C. OSMAN (560)
8. K. Irving (8,232)	8. K. Irving (3,009)	8. W. Person (550)
9. K. LOVE (7,592)	9. L. Nance (2,945)	9. D. Ferry (543)
10. L. Nance (7,257)	10t. C. Russell (2,480)	10. D. GARLAND (458)
11. C. Russell (6,588)	10t. K. LOVE (2,480)	11. M. Williams (414)
12. W. Free (6,329)	12. J. Chones (2,456)	12. C. Ehlo (381)

FG%	DEFENSIVE	TOTAL
(min. 500 FGM)	REBOUNDS	REBOUNDS
1. J. ALLEN (.641)	1. L. James (5,156)	1. L. James (6,190)
2. M. West (.553)	2. B. Daugherty (4,020)	2. Z. Ilgauskas (5,904)
3. B. Daugherty (.532)	3. K. LOVE (3,658)	3. T. Thompson (5,393)
4. L. Nance (.530)	4. Z. Ilgauskas (3,568)	4. B. Daugherty (5,227)
5. C. Boozer (.528)	5. T. Thompson (3,278)	5. J. Williams (4,669)
6. T. Hill (.521)	6. J. Williams (3,049)	6. A. Varejao (4,454)
7. T. Thompson (.518)	7. A. Varejao (2,968)	7. K. LOVE (4,415)
8. L. Nance Jr. (.517)	8. J. Chones (2,750)	8. J. Chones (3,790)
9. M. Turpin (.516)	9. L. Nance (2,494)	9. L. Nance (3,561)
10. R. Hinson (.516)	10. J. Brewer (2,259)	10. J. Brewer (3,551)
11. A. Varejao (.511)	11. T. Hill (1,830)	11. B. Smith (3,057)
12. J. Edwards (.508)	12. D. Gooden (1,698)	12. T. Hill (2,785)

NOTES: KEVIN LOVE passed Zydrunas Ilgauskas (3,568 DREB) for 3rd place in defensive rebounds with his 3rd def. board at Milwaukee on Nov. 16...**DARIUS GARLAND** moved past Mo Williams (414 3FGM) for sole possession of 10th place in three-pointers made with his first triple against Miami on Nov. 20...**CEDI OSMAN** moved past Danny Ferry (543 3FGM) for sole possession of 8th place in three-pointers made with his first three against Philadelphia on Nov. 30...**CEDI OSMAN** passed Wesley Person (550 3FGM) for sole possession of 7th place in three-pointers made with his first three against Dallas on Dec. 17...**KEVIN LOVE** passed Jim Chones (2,456 FGM) for 11th place in field goals made with his second basket against Dallas on Dec. 17.



UPCOMING REGULAR SEASON MILESTONES

*YELLOW HIGHLIGHT INDICATES PLAYER IS NEAR MILESTONE

JARF	RETT ALLEN	DARI	US GARLAND
400 GP (371)	Needs 29	4,000 PTS (3,783)	Needs 217
600 BLK (502)		1,500 AST (1,376)	
1,000 FTM (936)	Needs 64	500 3FGM (458)	
		300 STL (237)	Needs 63
CAR	IS LEVERT	RO	BIN LOPEZ
2,000 FGM (1,892)		1,000 GP (<mark>962</mark>)	
500 3FGM (487)		5,000 REB (4,640)	
400 STL (368)	Needs 32	1,100 BLK (1,037)	Needs 63
KE	VIN LOVE	יסאסם	VAN MITCHELL
15,000 PTS (14,581)		10,000 PTS (9,159)	Needs 841
5,000 FGM (4,798)	Needs 202	500 STL (494)	Needs 6
5,000 FGM (4,798) 1,600 3FGM (1,525)	Needs 75	400 GP (378)	
9,000 REB (8,868)	Needs 132		
7,000 DREB (6,766) 2,000 AST (1,979)	Needs 234		
2,000 AST (1,979)	Needs 21		
EVA	N MOBLEY	R	AUL NETO
2,000 PTS (1,557)	Needs 443	1,000 FGM (900)	Needs 100
200 BLK (160)	Needs 40	300 3FGM (252)	Needs 48
1,000 REB (891)		1,000 AST (863)	Needs 137
100 STL (83)	Needs 17		
ISA	AC OKORO	CI	EDI OSMAN
	AC OVOVO		LUI UJMAN
2,000 PTS (1,421)	Needs 579	4,000 PTS (3,604)	Needs 396
			Needs 396
2,000 PTS (1,421) 200 GP (171)	Needs 579 Needs 29	4,000 PTS (3,604) 600 3FGM (560)	Needs 396 Needs 40
2,000 PTS (1,421) 200 GP (171) 500 REB (490)	Needs 579 Needs 29	4,000 PTS (3,604) 600 3FGM (560) 800 AST (754) 300 STL (258)	Needs 396 Needs 40 Needs 46
2,000 PTS (1,421) 200 GP (171) 500 REB (490)	Needs 579 Needs 29 Needs 10	4,000 PTS (3,604) 600 3FGM (560) 800 AST (754) 300 STL (258)	Needs 396 Needs 40 Needs 46 Needs 42
2,000 PTS (1,421) 200 GP (171) 500 REB (490)	Needs 579 Needs 29 Needs 10	4,000 PTS (3,604) 600 3FGM (560) 800 AST (754) 300 STL (258)	Needs 396 Needs 40 Needs 46 Needs 42 EAN WADE
2,000 PTS (1,421) 200 GP (171) 500 REB (490) RIC 8,000 PTS (7,399)	Needs 579 Needs 29 Needs 10 KY RUBIO Needs 601	4,000 PTS (3,604) 600 3FGM (560) 800 AST (754) 300 STL (258)	Needs 396 Needs 40 Needs 46 Needs 42 EAN WADE Needs 227

NOTES: CEDI OSMAN handed out his 700th career assist at Toronto on Oct. 19...DONOVAN MITCHELL recorded his 100th career block vs. Washington on Oct. 23...JARRETT ALLEN grabbed his 3,000th career rebound vs. Orlando on Oct. 26; became the only active player age 25 or younger with 3,000 rebounds...JARRETT ALLEN scored his 4,000th career point with his first point at Boston on Oct. 28...DONOVAN MITCHELL made his 3,000th career field goal with his 8th basket at Boston on Oct. 28...DARIUS GARLAND swiped his 200th career steal against Boston on Nov. 2....DONOVAN MITCHELL became the 2nd fastest player in NBA history to make 1,000 3FG with his fifth triple at Sacramento on Nov. 9 (355 games)...DARIUS GARLAND made his 400th three-pointer against Minnesota on Nov. 13...ROBIN LOPEZ dished out his 800th career assist against Miami on Nov. 20...RAUL NETO played in his 400th career game at Detroit on Nov. 27...DARIUS GARLAND played in his 200th career game against the L.A. Lakers on Dec. 6...JARRETT ALLEN recorded his 1,000th career offensive rebound and 200th steal against Oklahoma City on Dec. 10...DONOVAN MITCHELL scored his 9,000th career point with his 36th point against Indiana on Dec. 16...EVAN MOBLEY played in his 100th career game against Toronto on Dec. 23...JARRETT ALLEN recorded his 500th career field goal with his 4th basket against Toronto on Dec. 23...JARRETT ALLEN recorded his 500th career field goal with his 10th basket against Toronto on Dec. 23...JARRETT ALLEN recorded his 500th career point with his lone swat at Indiana on Dec. 29.





2022–23 SEASON NOTES

ANOTHER STRONG START:

has opened up with an 23-14 record (16-4 at home), their best overall start since 2017-18 (25-12) and best home start since 2016-17 (18-2).

WWWWWWWW: The Cavs had an 8-game win streak from Oct. 22-Nov. 6, their longest since Nov. 11-Dec. 6, 2017 (13 straight wins).

2022-23 BEST HOME I	RECORDS IN NBA
TEAM	HOME RECORD
1. GSW	16-2 (.889)
2. MEM	15-3 (.833)
3. DEN	14-3 (.824)
4t. CLEVELAND	16-4 (.800)
4t. NOP	16-4 (.800)
6. MIL	15-4 (.789)

DOING IT ON BOTH ENDS OF THE FLOOR: This season, the Cavaliers rank in the Top

10 in the NBA in defensive rating and are on pace to have the 2nd-highest scoring average in franchise history.

OPPONENT PPG NBA LEADERS ('22-23)		DEFENSIVE RATING NBA LEADERS ('22-23)		NET RATING NBA LEADERS ('22-23)	
TEAM	OPP. PPG	TEAM	DEF. RATING	TEAM	NET
1. CLEVELAND	106.2	1. CLEVELAND	108.4	1. BOS	6.5
2. PHI	108.2	2. PHI	109.1	2. CLEVELAND	5.2
3. LAC	109.4	3. MEM	109.1	3. NOP	4.8
4. MIA	109.6	4. MIL	109.3	4. MEM	4.3
5. DAL	110.4	5. NOP	110.0	5. PHI	4.0
MOST 3FGM THROUGH 37 GAMES IN CAVS HISTORY		_	ST PPG HISTORY	PPG DIFFERENT	
CAVS YEAR	3FGM	CAVS YEAR	PPG	TEAM	DIFF.
2016-17	472	1979-80	114.1	1. BOS	+6.3
2017-18	464	2022-23	111.2	2. CLEVELAND	+5.1
2021-22	454	2017-18	110.9	3. NOP	+4.8
2022-23	428	2016-17	110.3	4. MEM	+4.3
			100.0		
2019-20	405	1991-92	108.9	5. PHI	+3.7

The Cavs have held teams to under 100 points an NBA-best 12 times this season.

The Cavs have 15 wins by 10+ points, tied for the most in the NBA (Memphis).

Cleveland also ranks 9th in the NBA in opponent FG% (.462).


BEST SHOOTING QUARTER:

Cleveland's win over Philadelphia on Nov. 30, the Cavs shot 16-17 (.941) in the second quarter, their highest FG% in a single quarter since play-by-play data started being tracked in 1997-98.

CAVS BEST SHOOTING QUARTERS SINCE		
PLAY-BY-PLAY TRACKING ERA (1997-98)		
DATE/OPPONENT/QTR.	FG%	
11/30/22 vs. PHI (2 nd Q)	.941 (16-17)	
12/15/99 vs. NJN (4 th Q)	.882 (15-17)	
11/9/22 at SAC (3rd O)	QQ2 (15 ₋ 17)	

BIG FIRST VICTORY: The Cavs recorded their first win of the 2022-23 regular season with a 128-96 victory in Chicago on Oct. 22. The 32-point win was Cleveland's largest margin of victory against the Bulls franchise. Their previous mark was 30 points twice (106-76 vs CHI on 2/3/84 and 114-84 vs CHI on 1/24/87).

BEST ALL-AROUND SHOOTING IN NEARLY THREE DECADES: The Cavs shot .565 FG%, .593 3FG% and .889 FT% against the Bulls. The last time Cleveland shot at least .550 FG%, .550 3FG% and .880 FT% in a single game was March 29, 1995 at Indiana (.603 FG%, .750 3FG%, .933 FT%).



22 THREES BY TRIO: In a 121-108 win over New York on Oct. 30, the Cavs made **23 threes, their 2**nd-most in a regular season game in franchise history. **DONOVAN MITCHELL** (38 PTS, career-high 12 AST, 8 3FGM), **KEVIN LOVE** (season-high 29 points, 8 REB, career-

high tying 8 3FGM) and **DEAN WADE** (career-high 22 PTS, 6 3FGM) **combined for 22 threes.**

NO OTHER TRIO IN NBA HISTORY HAD EVER COMBINED FOR 22 THREE-POINTERS OR MORE IN A SINGLE GAME UNTIL LOVE (8), MITCHELL (8) AND WADE (6) ACCOMPLISHED THIS FEAT.

MOST 3FGM IN A SINGLE GAME		
IN CAVS HISTORY (REG. SEASON)		
DATE/OPPONENT	3FGM	
3/3/17 at ATL	25	
10/30/22 vs. NYK	23	
12/26/21 vs. TOR	22	

- **TWO TEAMMATES WITH 8 THREES APIECE:** It was just the **2nd time in NBA history** that two teammates each made 8+ triples in a game (Zach LaVine 9 3FGM and Coby White 8 3FGM on Feb. 10, 2021 vs. NOP).
- THREE TEAMMATES WITH 6 THREES APIECE: It was just the 2nd time in NBA history that three teammates each made 6+ triples in a game (1/7/2019: Houston P.J. Tucker 7, Gerald Green 6 and James Harden 6).

SPIDA AND VERT GO FOR 41: In Cleveland's 132-123 overtime win at Boston on Oct. 28, **DONOVAN MITCHELL (41 PTS) and CARIS LEVERT (41 PTS) combined for 82 points**, while setting numerous historical achievements in the victory.

- 2ND CAVS TEAMMATES EVER TO DO IT!: Mitchell and LeVert joined Kyrie Irving and LeBron James (Game 5, 2016 NBA Finals) as the only pair of teammates in Cavaliers history to each record 40+ points in a game (regular season or Playoffs).
- ✓ MOST POINTS BY A CAVS BACKCOURT EVER!: Mitchell and LeVert, the starting backcourt, combined for 82 PTS in the win, the most points scored by a Cavs backcourt in any regular season game in franchise history.

MOST POINTS SCORED BY A CAVS BACKCOURT			
POINTS	CAVS STARTING BACKCOURT	DATE	
82	Donovan Mitchell (41) & Caris LeVert (41)	10/28/22	
75	Darius Garland (41) & Donovan Mitchell (34)	11/18/22	
69	Larry Hughes (40) & LeBron James (29)	2/11/08	



OCT. 28 AT BOSTON

2ND NBA BACKCOURT TO SCORE 40 APIECE SINCE 1970!: It marked just the 2nd time since 1970-71 that both starting backcourt players for any NBA team scored 40 points apiece in a regular season game (12/13/83, Detroit's Isiah Thomas-47 and John Long-41).



DONOVAN'S DOMINANCE: DONOVAN MITCHELL has put up strong numbers through his first 33 outings with Cleveland, averaging a career-best 28.0 PPG (career highs .484 FG%, .411 3FG%, .877 FT%), 3.8 RPG, 4.6 APG and 1.48 SPG in 36.3 MPG. He has scored 20+ PTS 26 times, 30+ PTS 16 times and 40+ PTS 3 times. He is ONE OF ONLY TWO NBA PLAYERS AVERAGING AT LEAST 25.0 PPG WHILE SHOOTING .480 FG% AND .400+ 3FG% (Stephen Curry).

SCORING LIKE WILT: Mitchell topped the 30-point mark 5 times in his first

6 games, including one 40+ PT performance (41 PTS at BOS on 10/28). He became just the <u>2ND PLAYER IN NBA HISTORY to record 30+ points in 5 of his first 6 games with a team, joining Wilt Chamberlin</u> (his first 6 games in 1959 with the Warriors).

FIRST 10: Mitchell scored 319 points in the first 10 games, the most by a player in their first 10 outings with the Cavaliers EVER! It was also the 2nd-most points scored by any NBA player in their first 10 games with a team in league history, behind only Wilt Chamberlain (371 points in 1959).

RACE TO 1,000: Mitchell became the <u>2ND FASTEST PLAYER IN NBA HISTORY</u> to make 1,000 3FG with his fifth triple at Sacramento on Nov. 9. He also has the 5th-most 3FG since entering the NBA.

	CAREER 3FGM SA HISTORY	MOST 3FGN SINCE 2017-:	
PLAYER	GAMES TO REACH 1,000 3FGM	PLAYER	3FGM 🐔
Buddy Hield	350	1. Buddy Hield	1,411
DONOVAN MITCHELL	355*	2. Stephen Curry	1,331
Stephen Curry	369	3. James Harden	1,266
		4. Damian Lillard	1,198
Mitchell made his 1,000th career triple on Nov. 9		5. DONOVAN MITCHELL	1,082
Mitchell is the FASTEST	player in NBA history to reach	9,000 PTS and 1,000 3FG (371 games)

RECORD DEBUT: Mitchell's 31 points in his first game as a Cavalier on Oct. 19 in Toronto were **tied for the most**EVER by a player in his Cavs debut. He also became just the 2nd player in team history to score at least 30 points in his first game as a member of the Wine and Gold.

THE ONLY PLAYERS EVER TO SCORE 30+ POINTS IN THEIR FIRST GAME AS A CAVALIER

1. Ron Brewer (31 PTS vs. Milwaukee 12/26/81)

2. DONOVAN MITCHELL (31 PTS at Toronto 10/19/22)

30 TO START: Mitchell scored **30+ points in each of the first 3 games to start the season, a feat that NO other Cavalier has ever done.**

	DO	NOVAN'S	HISTORIC	CAL FIRST	3 GAMES	5	
Date	Points	Rebounds	Assists	Steals	FG	3FG	FT
10/19 at TOR	31	2	9	2	12-21	2-8	5-6
10/22 at CHI	32	9	8	1	10-19	4-6	8-9
10/23 vs. WAS	37	5	4	3	12-29	5-12	8-9

- * BECAME THE <u>3RD PLAYER IN NBA HISTORY</u> TO RECORD 30+ POINTS IN EACH OF HIS FIRST THREE GAMES WITH A FRANCHISE (WILT CHAMBERLAIN IN 1959-60 AND GLENN ROBINSON IN 2002-03).
- * BECAME THE 1ST PLAYER IN CAVS HISTORY TO OPEN A SEASON WITH CONSECUTIVE GAMES OF 30+ PTS.
 - *MITCHELL PUT UP 100 TOTAL POINTS IN HIS FIRST 3 GAMES, A FRANCHISE-RECORD TO START THE SEASON.
- *The prev. franchise record for points by a Cavalier through the first 3 games of any season was 90 (Austin Carr, '74-75)

 *The prev. franchise record for points by a player through their first 3 games as a member of the Cavaliers was 72 (Shawn Kemp '97-98).



DG THE PG: In his 29 appearances, **DARIUS GARLAND** is averaging 21.4 points, a team-high 7.8 assists (6th in NBA) and 1.33 steals in 35.9 minutes. He has 8 double-doubles and has scored 40+ PTS 3 times.

41 PTS, 6 AST, 5 STL: In a win over Charlotte on Nov. 18, Garland tallied a game-high 41 points (16-26 FG), six assists, a career-high five steals and one block in a career-high 48 minutes. He became just the 2nd Cavs player in team history to record 40+ PTS, 5+ AST and 5+ STL (LeBron James – 47 PTS, 8 AST, 5 STL on Feb. 6, 2010 vs. NYK).

GARLAND'S HIGHEST SCORING GAMES		
PTS	DATE/OPP.	
*51	11/13/22 vs. MIN	
*46	12/26/22 vs. BKN	
41	3/8/22 at IND	
*41	11/18/22 vs. CHA	
*This Season		

51-POINT EXPLOSION: Against Minnesota on Nov. 13, Garland finished with a **career-high 51 points** on 16-30 (.533) shooting from the field, including 10-14 (.714) shooting from beyond the arc, a team-high six assists, two rebounds and one steal in 40 minutes. **Check out historical marks he achieved that night below:**

DG'S **51-POINT** NIGHT 6TH PLAYER IN NBA HISTORY TO RECORD

50+ PTS, 10+ 3FG AND 5+ AST

(STEPHEN CURRY, DAMIAN LILLARD, KYRIE IRVING, JAMES HARDEN AND KLAY THOMPSON)

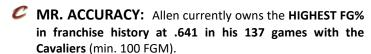
(512111211	0011111, 271111111111111111	IND, KITCHE INVINTED, 37 CIVILED TITCH	
4 TH	3 RD	MOST	2 ND
CAVS PLAYER TO SCORE 50 POINTS	CAVS PLAYER TO MAKE 10+ 3FG IN	POINTS IN A 4 TH QUARTER IN CAVS HISTORY	MOST POINTS SCORED IN ANY SINGLE QUARTER IN CAVS HISTORY
IN A GAME	A GAME		
LeBron James	Kyrie Irving	27 PTS	34 PTS (1st Q)
(9 times)	(11 3FG, 1/28/15)	DARIUS GARLAND (11/13/22 vs. MIN)	Kevin Love (11/23/16 vs POR)
Kyrie Irving	C.J. Miles	24 PTS	27 PTS (4 th Q)
(2 times)	(10 3FG, 1/7/14)	LeBron James (1/6/08 at TOR)	DARIUS GARLAND (11/13/22 vs MIN)
Walt Wesley	DARIUS GARLAND	23 PTS	24 PTS (3 times, all by LeBron James)
(2/19/71)	(10 3FG, 11/13/22)	LeBron James (12/4/15 at NOP)	(4 th Q 1/6/08, 1 st Q 4/11/08, 3 rd Q 2/20/09)
DARIUS GARLAND		23 PTS	
(11/13/22)		LeBron James (11/12/17 vs. BKN)	

SET CAREER HIGHS IN POINTS (51), FGM (16) & 3FGM (10)

THE RETURN OF DG: In his return from injury in a win over Boston on Nov. 2, Garland posted 29 PTS, 12 AST, 5 REB, 3 STL and just 1 turnover in 42 minutes. Only 2 other Cavaliers have ever recorded 25+ PTS, 10+ AST, 5+ REB, 3+ STL and 1 turnover or less in a single game.

THE ONLY CAVS PLAYERS TO RECORD 25+ PTS, 10+ AST, 5+ REB, 3+ STL and 1 TURNOVER OR LESS			
PLAYER	DATE/OPPONENT	STAT LINE	
DARIUS GARLAND	11/2/22 vs. BOS	29 PTS, 12 AST, 5 REB, 3 STL, 1 TOV	
LeBron James	1/16/05 at SEA	35 PTS, 11 AST, 5 REB, 4 STL, 1 TOV	
Randy Smith	1/29/80 vs. LAL	31 PTS, 10 AST, 5 REB, 3 STL, 1 TOV	

DOUBLE JA: JARRETT ALLEN has posted a team-high 14 double-doubles, tied for 16th-most in the NBA. He is averaging 13.8 points (.616 FG%), 10.2 rebounds and 1.23 blocks in 33.4 minutes.



JAKKETT ALLEN 5 CAKEEK 20-KEBOUND GAIVIES		
REB	DATE/OPP.	
24	1/16/19 at HOU	
22	2/4/22 at CHA	
21	11/25/19 at CLE	
*20	11/7/22 at LAC	
	*This Season	

HIGH RANKING: This season, Allen ranks 10th in the NBA in FG%, 9th in RPG and 17th in BPG.





MARVELOUS MOBLEY: EVAN MOBLEY, last year's runner-up for the NBA Rookie of the Year award, is

off to a solid start. He has played in 36 games and is averaging 14.5 points (.557 FG%), a career-high 8.9 rebounds (20th in NBA), 2.8 assists, 0.75 steals and 1.25 blocks (16th in NBA) in 34.0 minutes, while posting 11 double-doubles.

C	SCORING AND BLOCKING: Mobley has scored in
	double figures in 31 games so far and has blocked at least
	one shot in 26 outings, including a career-best 8-block
	performance in a win at Detroit on Nov. 4.

C	A BIT OF EVERYTHING: Mobley tallied 21 points, a
	career-high 18 rebounds, five assists, two blocks and one
	steal in a career-high 45 minutes during a win over
	Charlotte on Nov. 18. He became just the 9th player in
	Cavaliers history with 20+ PTS, 15+ REB, 5+ AST, 2+ BLK
	and 1+ STL (LeBron James, Brad Daugherty, Campy
	Russell, Andre Drummond, Kevin Love, Drew Gooden,
	Bingo Smith, Cliff Robinson).

FIRST 100 GAMES: Mobley is the ONLY player in Cavs	8	Larry Nance	Larry Nance 4/10/92 at NJ 150+ BLK in their first 100 career games.
, , ,	200 · ACT -		air first 100 saus ar saus a
nistory to accumulate 1,400+ P15 on .500+ FG%, 800+ REB,	200+ AST a	ina 150+ BLK in th	eir first 100 career games.

2022-23 NB	A LEADERS IN
CONTESTED SI	HOTS PER GAME
PLAYER	CONT. SHOTS PER GAME
1. Brook Lopez, MIL	16.7
2. Ivica Zubac, LAC	12.7
3. JARRETT ALLEN, CLE	12.3
4. Nic Claxton, BKN	12.2
5. Kristaps Porzingis, WAS	11.8
6. EVAN MOBLEY, CLE	11.1
Mobley LEADS the NBA in 3	3FG contested per game (4.1)

MOST BLOCKS IN A SINGLE GAME IN CAVS HISTORY												
BLOCKS	CAVS PLAYER	DATE/OPP.										
11	Larry Nance	1/7/89 vs NYK										
9	Hot Rod Williams	2/3/88 at WAS										
8	EVAN MOBLEY	11/4/22 at DET										
8	Larry Nance	11/27/91 vs PHI										
8	Larry Nance	3/26/93 at PHI										
8	Larry Nance	4/10/92 at NJ										

PEANUT BUTTER AND CEDI: CEDI OSMAN has scored in double figures in 16 games and is averaging 9.6 points, 2.7 rebounds and 1.6 assists in 22.9 minutes off the bench. He became the 2nd Cavalier since 1985-

86 to record 10+ points off the bench in the Cavs first four games of a season (Jordan Clarkson, 2018-19).

15+ POINTS: Osman scored at least 15 PTS in each of the first 3 games, becoming just the 4th player in Cavaliers history to record three straight games with 15+ points off the bench to start a season.

THE ONLY CAVS PLAYERS TO OPEN A SEASON WITH 3 STRAIGHT GAMES OF 15+ POINTS OFF THE BENCH										
PLAYER	YEAR									
	1976-77									
Campy Russell										
Austin Carr	1978-79									
Jordan Clarkson	2018-19									
CEDI OSMAN	2022-23									

MAJOR LOVE OFF THE BENCH: KEVIN LOVE.

who placed 2nd in the NBA's Sixth Man of the Year award last season, is averaging **9.5 points (.395 3FG%, .875 FT%), 7.0 rebounds and 2.1 assists in 20.3 minutes per contest** so far in 2022-23. He also has **4 double-doubles**.

- PTS, 10 AST, 8 REB) became the FIRST player in Cavaliers history to record 20+ PTS, 10+ AST and 8+ REB off the bench. Love's time-on-court (23:26) was the lowest of any NBA player in the shot clock era (1954-55) to hit those minimums. (Elias)
- ONE LOVE: Love became the 1ST CAVS PLAYER to average 12.0+ PPG, 7.5+ RPG, 2.5+ APG and shoot .400+ 3FG% through his first 10 games of a season. NO OTHER NBA PLAYER has hit those marks while averaging under 21 MPG through his first 10 games of a season since 1979-80. (Elias)

2022-23 NBA BENCH LEADERS IN PLUS/MINUS									
+/-	PLAYER								
+182	1. CEDI OSMAN, CLE								
+150	2. Jose Alvarado, NOP								
+126	3. Larry Nance Jr., NOP								
+118	4. Isaiah Joe, OKC								
+112	5. Rudy Gay, UTA								
+107	6t. KEVIN LOVE, CLE								
+107	6t. Mike Muscala, OKC								

	2022-23 NBA BENCH LEADERS IN REBOUNDS PER GAME										
+/-	+/- PLAYER										
9.6	1. Bobby Portis, MIL										
7.8	2. Christian Wood, DAL										
7.1	3. Andre Drummond, CHI										
7.0	4. KEVIN LOVE, CLE										

ALL ABOUT VERT: CARIS LEVERT has scored in double figures in 20 games (**7 20+ PT games**), including a 41-point outburst at Boston on Oct. 28, and is averaging **12.2 points**, **4.2 rebounds and 3.7 assists in 30.7 minutes**.

2022-23 SEASON NOTES 01/02/2023 VS. CHICAGO

JERSEY NUMBERS: Here's a breakdown of the Cavaliers' 2022-23 record by jersey.



RECENT TRANSACTIONS:

10/17/22 – The Cavaliers signed forward Mamadi Diakite to a Two-Way contract.

10/15/22 – The Cavaliers exercised the third-year (2023-24) contract option on Evan Mobley and the fourth-year (2023-24) contract option on Isaac Okoro; also waived Sharife Cooper, Mamadi Diakite, Nate Hinton, R.J. Nembhard and Jamorko Pickett.

9/27/22 – The Cavaliers signed forward Dean Wade to a multi-year contract extension.

9/26/22 – The Cavaliers added forwards Mamadi Diakite and Jamorko Pickett and guards Nate Hinton and Sharife Cooper to their 2022 training camp roster.

9/3/22 – The Cavaliers acquired NBA All-Star guard Donovan Mitchell in a trade with the Utah Jazz; In exchange, Cleveland sent guard Collin Sexton (via sign and trade), forward Lauri Markkanen, guard Ochai Agbaji and three future unprotected first round draft picks (2025, 2027, 2029) to Utah, while also agreeing to pick swaps in 2026 and 2028.

7/9/22 – The Cavaliers signed guard Darius Garland to a multi-year contract extension.

7/8/22 – The Cavaliers signed guard Ricky Rubio, center Robin Lopez and guard Raul Neto.

7/3/22 – The Cavaliers signed guard R.J. Nembhard to a Two-Way contract.

7/2/22 – The Cavaliers signed 2022 NBA Draft picks Ochai Agbaji and Isaiah Mobley (Two-Way).

6/28/22 – The Cavaliers extended a qualifying offer to guard Collin Sexton and a Two-Way contract qualifying offer to guard R.J. Nembhard.

6/24/22 – The Cavaliers selected guard Ochai Agbaji from the University of Kansas with the 14th overall pick in the 2022 NBA Draft; also selected center Khalifa Diop with the 39th pick out of Senegal, forward Isaiah Mobley with the 49th pick out of USC and forward Luke Travers with the 56th pick out of Australia.

CAVALIERS OFF THE COURT NOTES

CAVALIERS SEASON OF GIVING:



CAVALIERS COACHES AND PLAYERS DELIVER SMILES AND GIFTS TO PATIENTS AT CLEVELAND CLINIC CHILDRENS: 'Tis the season to spread holiday cheer and that's exactly what the Cleveland Cavaliers did on Tuesday, December 20th. The team visited with patients at Cleveland Clinic Children's. and went from room-to-room, bringing joy and holiday gifts to the young patients and their families. The annual Holiday Hospital Visit is part of the Cavs Season of Giving, presented by UPS.

<u>THANKFUL FOR ALL HOLIDAY DINNER</u>: The Cleveland Cavaliers 2022 Season of Giving Delivered by UPS tipped off on Thursday, November 17th with their "Thankful for ALL" holiday dinner at Rocket Mortgage FieldHouse for families that are part of Cleveland

Metropolitan School District's Project ACT. The surprise

hosts for the evening were Cavs players **Isaac Okoro** and **Lamar Stevens** who were also joined by head coach **J.B. Bickerstaff**, assistant coach **Luke Walton** and members of the front office and senior leadership team who served the 150 special guests the traditional Thanksgiving meal of turkey with all the fixings.



Stevens (pictured right) also partnered with The Light Center Recovery and several other organizations locally to serve the Akron, OH area by giving out over 150 turkeys and providing an early Thanksgiving dinner for 100+ members of the community at the Ed Davis Community Center in Akron on November 19th.



JARRETT ALLEN – MEALS & MATH: Cavs center Jarrett Allen hosted his sixth annual Meals + Math Thanksgiving event on November 17. The budgeting event provided 25 kids from a local Cleveland elementary school and their families with Thanksgiving groceries while simultaneously teaching kids about math and budgeting.



With support from Giant Eagle, Allen gave each participant a sample grocery list, calculator, and budget of \$100 (in the form of a Giant Eagle gift card). Allen joined volunteers from the Cavs to help the participants calculate costs and budget their meals. In conjunction with this event, Allen also partnered with Microsoft to provide each student with a Surface Tablet and with Beats by Dre to provide EP headphones. Participants also received items for the Cavs and the NBA.

DARIUS GARLAND TURKEY DRIVE: Cavs guard Darius Garland organized a turkey and Thanksgiving meal giveaway on November 17 at Warrensville Heights High School where he gave away more than 250 turkeys and Thanksgiving meals to the community.



CAVALIERS SURPRISE VISIT TO GIANT EAGLE: As part of the season of giving, Evan Mobley, Darius Garland and Donovan Mitchell gave Clevelanders a surprise visit to a local Giant Eagle and were joined by their families to ring up holiday shoppers and take care of the check as part of our annual Season of Giving.

DYLAN WINDLER PROVIDES TARGET SHOPPING SPREE: Cavs forward Dylan Windler surprised 15 single moms and their kids from The Haven Home (an organization that compassionately serves under-resourced women and their children by empowering sustainable independence) with a Target shopping trip in December for the holidays. The families got to pick out gifts and to make their list and check it twice. Each family also left with a little surprise to be sure their holiday cheer didn't stop there!

IMPACTING YOUTH OFF THE COURT:

DONOVAN MITCHELL & YMCA OF GREATER CLEVELAND: Mitchell in the month of December donated Adidas clothing and apparel to the YMCA of Greater Cleveland during a family night event to help provide some winter essentials to the community.

KEVIN LOVE | WORLD MENTAL HEALTH DAY: Hundreds gathered at Rocket Mortgage FieldHouse on October 10th for World Mental Health Day for a multi-school district mental health and safety summit, hosted by the Kevin Love Fund. The

kids and teachers in attendance from across Greater Cleveland were surprised by Kevin Love himself at the event where he talked to the crowd for 15 minutes sharing his thoughts on mental health and his mental health journey.

DARIUS GARLAND & OTHER CLEVELAND ATHLETES PROMOTE THE BOYS & GIRLS

CLUB: To help promote the Boys & Girls Clubs of Northeast Ohio and their efforts to increase the number of kids it serves, Darius Garland along with Myles Garrett and Kareem Hunt of the Cleveland Browns and United States Olympian (Cleveland native) Katie Nageotte contributed to a fight song for Cleveland called "The Land", which served as a rallying effort to try and help double the number of kids the Boys & Girls Clubs of Northeast Ohio serves by 2025. It was released on December 21st and hit close to home for Garland who went to the Boys & Girls Club growing up as a child.



RICKY RUBIO | ONE MONTH ONE CAUSE

Once a month In order to encourage and support the work of social organizations in Cleveland, the Ricky Rubio Foundation promotes One Month One Cause which proposes to invite, once a month, a community entity to a Cavaliers game.



This project provides 30 tickets to a representative of the organization to dispose of them and extend the invitation to whomever he or she deems appropriate. Once the game is over, the representative will take a picture with Ricky Rubio on the field.

With this initiative, The Ricky Rubio Foundation pursues multiple objectives. To promote social values, promote social participation, raise awareness among Cavaliers stakeholders and raise awareness about different social issues.

RICKY RUBIO | BOYS HOPE GIRLS HOPE: During the month of December, Ricky Rubio used his one month one cause program to showcase and support Boys Hope Girls Hope of Northeast Ohio. They are an organization that seek to nurture and guide motivated young people in need to become well-educated and career-ready men and women for others. Rubio helped support and showcase their efforts in providing dynamic family-like environments, goal setting and mentoring, as well as emotional, social, and spiritual support for young people in the USA and Latin America.

Rubio has also partnered with other organizations like Prayers for Maria, American Cancer Society, A Breathe of Hope, Special Olympics Ohio, Volunteers of America, LUNGevity Foundation and more.







#31 Jarrett Allen

Center - 6-11 - 248lbs - 04/21/1998 - Texas/USA

6th Year Pro

PERSONAL: Is the son of Leonard and Cheryl Allen...has one older brother, Leonard II...father, Leonard, played basketball at San Diego State (1982-85); he was selected by the Dallas Mavericks in the third round of the 1985 NBA Draft (50th overall pick) and played professionally in Europe...won a gold medal with the USA U18 National Team at the FIBA Americas U18 Championship in July 2016 in Valdivia, Chile...attended St. Stephen's Episcopal HS in Austin, Texas...is interested in computers.

	GP	GS	PPG	RPG	APG	SPG	BPG	MPG	FG%	3FG%	FT%	
2022-23	30	30	13.8	10.2 1.		0.80	1.23	33.5	.616	.000	.722	
Career	371	306	11.7	8.8	1.4	0.57	1.35	27.1	.625	.182	.701	
	POIN	ITS			REB	AST	BLK	STL				
	10-	+	20+	30+	10+	10+	3+	3+	DBL-D	BL '	TPL-DBL	
2022-23	21		7		18		3	1	14			
Career	23	3	39		160		52	4	129			
ESENT SAME												

RECENT GAMES	RECENT GAMES														
OPPONENT	W/L	MIN	FG-A	3P-A	FT-A	OR	DR	TR	Α	PF	ST	TO	BS	PTS	
12/31 at CHI	W	34:52	3-9	0-0	0-2	4	6	10	2	1	2	2	2	6	
12/29 at IND	L	37:34	8-11	0-0	3-4	4	10	14	1	2	1	1	1	19	
12/26 vs. BKN	L	31:59	2-5	0-1	6-8	4	7	11	1	0	1	2	1	10	
12/23 vs. TOR	L	30:32	5-6	0-0	1-2	1	6	7	1	2	1	0	0	11	
12/21 vs. MIL	W	39:46	8-10	0-0	3-4	4	4	8	3	1	1	1	0	19	
Latin Direct Miles			L. L. CLA		/4	4/40) 1	Cara d	4	1	. (. 10)			1. D. J	a facility	

Injury List — Missed 1 game due to Left Ankle; Soreness (11/13); Missed 1 game due to Illness; Non-Covid Related (11/16); Missed 4 games due to Low Back; Contusion (11/27, 11/28, 12/2, 12/4); Missed 1 game due to Back; Contusion (11/30)

ó		2022-23 HIGHS	CAREER HIGHS
2	PTS	24 2 times	29 at CHA 2/4/22
	FGM	11 2 times	13 at WAS 12/3/21
	FGA	16 at DET 11/4/22	20 at CHA 2/4/22
	3FGM		2 at DET 10/17/18
	3FGA	1 4 times	3 2 times
	FTM	7 vs. OKC 12/10/22	10 2 times
s	FTA	13 vs. OKC 12/10/22	16 at ATL 3/9/19
J-	OREB	7 vs. ORL 10/26/22	11 at CHA 2/4/22
)	DREB	16 at LAC 11/7/22	18 at HOU 1/16/19
)	TREB	20 at LAC 11/7/22	24 at HOU 1/16/19
	ASTS	3 5 times	8 vs. SAC 8/7/20
)	STLS	3 vs. LAL 12/6/22	3 4 times
	BLKS	4 vs. CHA 11/18/22	6 2 times
	MINS	46 vs. CHA 11/18/22	46 vs. CHA 11/18/22

NOTES:

- Recorded his 14th double-double of the season with 19 points on 8-11 (.727) shooting from the field, a game-high 14 rebounds, one steal and one block in 38 minutes on Dec. 29 at IND. His lone blocked of the game was his 500th career blocked shot.
- Chipped in his 11th double-double of the season with 21 points on 7-9 (.778) shooting from the field, 11 rebounds, one steal and one block in 37 minutes of play on Dec. 10 vs. OKC. He also recorded his 1,000th career offensive rebound and 200th career steal in the game.
- 🛡 Chipped in 24 points on 11-14 (.785) shooting from the field, 11 rebounds, three steals and one block in 38 minutes on Dec. 6 vs. LAL.
- Tallied his second 20-10 game of the season with a season-high 24 PTS on 10-12 (.833) shooting from the field, a game-high 13 REB, 2 AST and 1 STL in 36 MIN of play on Nov. 23 vs. POR.
- © Contributed his eighth double-double of the season with 20 points on 8-11 (.727) shooting from the field, 12 rebounds and a season-high four blocks in a career-high 46 minutes of play on Nov. 18 vs. CHA
- 🛡 Recorded 10 PTS, a game-high 20 REB, 3 AST and a game-high 2 BLK in 33 MIN on Nov. 7 at LAC. It was the 4th time in his career he grabbed 20+ REB.
- Chipped in 23 PTS on 11-16 (.688), 7 REB and 2 BLK in 32 MIN on Nov. 4 at DET.
- Finished with his third double-double of the season with 18 PTS, a game-high 16 REB (7 OREBs), 1 STL and 1 BLK in 30 MIN on Oct. 26 vs. ORL. With his 6th rebound of the game, Allen secured his 3,000th career rebound and is the only active NBA player aged 25 or younger with 3,000 career rebounds.
- 🛡 Finished with 15 points, a game-high 14 rebounds, three assists and two blocks in 38 minutes On Oct. 23 vs. WAS. It was Allen's second double-double of the season.

CAVS

#21 Mamadi Diakite

Forward - 6-9 - 224lbs - 01/21/1997 - Virginia/Guinea

PPG RPG APG SPG BPG MPG FG% 3FG%

3rd Year Pro

CAREER HIGHS

3 at POR 2/4/22

38 at CHI 5/16/21

2022-23 HIGHS

2 at DET 11/27/22

23 vs. PHI 11/30/22

PERSONAL: Was born in Conakry, Guinea to Aboubacar Sidiki Diakite and Aminata Kaba...attended Blue Ridge School in Saint George, Virginia...NBA Champion (2021, Bucks)...NBA G League Champion (2021, Lakeland Magic)...All-NBA G League First Team (2021)...NBA G League All-Defensive Team (2021)...NBA G League All-Rookie Team (2021)...NCAA Champion (2019).

FT%

BLKS

MINS

2022-23	12	2	2.0	0.9	0.2	0.17	0.42	7.1	.455		308 .000		PTS	6 vs. PHI 11/30/22	13 at CHI 5/16/21				
Career	39	6	3.2	2.7	0.3	0.33	0.49	10.6	.468	.19	92 .680 FGM		92 .680		92 .680		FGM	2 4 times	4 5 times
	POIN		00.	00:	REB	AST	BLK	STL		D.	TOL DOL		FGA	5 vs. PHI 11/30/22	11 at CHI 5/16/21				
2022-23	10		20+	30+	10+	10+	3+	3+	DBL-D	BL	TPL-DBL		IPL-DBL		3FGM	2 vs. PHI 11/30/22	2 vs. PHI 11/30/22		
Career	3	'			1		1						3FGA	4 vs. PHI 11/30/22	4 vs. PHI 11/30/22				
5655.					'								FTM	-	6 vs. CHA 4/9/21				
RECENT GAMES OPPONENT	W/L	MIN	FG-A	3P-A	FT-A	OR	DR TR	AP	F ST	то	BS	PTS	FTA	-	8 at CHI 5/16/21				
12/31 at CHI	W	2:53	0-1	0-1	0-0	0R	0 0	A P	0	0	0	0	OREB	2 at NYK 12/4/22	4 at DAL 2/2/22				
12/29 at IND	I	2.00	1 0-1	0-1		active - G	League T	wo-Way		<u> </u>		1 0	DREB	4 vs. PHI 11/30/22	8 at POR 2/4/22				
12/26 vs. BKN	Ĺ												TREB	4 vs. PHI 11/30/22	10 at DAL 2/2/22				
12/23 vs. TOR	L												ASTS	2 vs. PHI 11/30/22	2 4 times				
12/21 vs. MIL	W												STLS	1 2 times	2 2 times				

NOTES:

- 2021-22: Appeared in 13 games (three starts) for Oklahoma City, averagining 4.3 points and 4.5 rebounds in 14.5 minutes
- 🔻 Scored a season-high 12 points to go with eight rebounds and three blocks in 30 minutes at Portland on Feb. 4, 2022
- Grabbed a career-best 10 rebounds at Dallas on Feb. 2, 2022

I - NWT — 1 on the season.; I - GLTW — 12 on the season.; I - P — 1 on the season.







#10 Darius Garland

Guard • 6-1 • 186lbs • 01/26/2000 • Vanderbilt/USA

4th Year Pro

PERSONAL: Father, Winston, played seven NBA seasons...both of his grandfathers served in the U.S. Army....played on AAU team Bradley Beal Elite and has developed relationship with Wizards All-Star Beal...averaged 28.6 points and shot 59.7 percent as a senior for Brentwood Academy...won a record-tying four state championships...second player in Tennessee history to win three consecutive Mr. Basketball awards. joining Brandan Wright.

	GP	GS	PPG	RPG	APG	SPG	BPG	MPG	FG%	3FG	% FT'	%
2022-23	30	30	21.4	2.6	7.8	1.30	0.17	35.9	.450	.400	.86	8
Career	211	207	17.9	2.6	6.5	1.12	1.12 0.10		.444	.38	1 .87	'4
	POIN	TS			REB	AST	BLK	STL				
	10-	-	20+	30+	10+	10+	3+	3+	DBL-DBL		TPL-DB	L
2022-23	28		14	3	-	8		4	8			
Career	186	3	82	11	1	44		18	44		1	

RECENT GAMES	RECENT GAMES													
OPPONENT	W/L	MIN	FG-A	3P-A	FT-A	OR	DR	TR	Α	PF	ST	TO	BS	PTS
12/31 at CHI	W		Inactive - Injury											
12/29 at IND	L	35:19	8-11	2-3	0-2	1	0	1	8	1	0	1	0	18
12/26 vs. BKN	L	39:42	14-20	5-7	13-15	1	2	3	8	1	1	1	0	46
12/23 vs. TOR	L	30:32	6-13	2-5	3-3	0	1	1	8	3	1	5	0	17
12/21 vs. MIL	W	36:52	9-19	2-5	3-4	1	3	4	2	4	1	4	0	23
Industrial Min	2243 2	amaa duu	. to 1 oft F	I	ration (10	122 10	1/22 1/	1/261. 1	1:000	40 ~~		4. 1	A# F	

Injury List — Missed 3 games due to Left Eye Laceration (10/22, 10/23, 10/26); Missed 2 games due to Left Eye; Laceration (10/28, 10/30); Missed 1 game due to Left Knee; Sprain (11/4); Missed 1 game due to Right Thumb; Sprain (12/31)

0		2022-23 HIGHS	CAREER HIGHS
3	PTS	51 vs. MIN 11/13/22	51 vs. MIN 11/13/22
1	FGM	16 2 times	16 2 times
	FGA	31 vs. MIN 11/13/22	31 vs. MIN 11/13/22
	3FGM	10 vs. MIN 11/13/22	10 vs. MIN 11/13/22
	3FGA	15 vs. MIN 11/13/22	15 vs. MIN 11/13/22
	FTM	13 vs. BKN 12/26/22	15 at MIA 3/11/22
s	FTA	15 vs. BKN 12/26/22	16 at MIA 3/11/22
3	OREB	2 2 times	3 2 times
}	DREB	7 vs. DAL 12/17/22	10 at UTA 1/12/22
;	TREB	7 2 times	10 at UTA 1/12/22
'	ASTS	12 4 times	19 at PHI 3/4/22
<u> </u>	STLS	5 vs. CHA 11/18/22	5 vs. CHA 11/18/22
_	BLKS	1 5 times	1 22 times
n	MINS	48 vs. CHA 11/18/22	48 vs. CHA 11/18/22

NOTES:

- Finished with a game-high 46 points on 14-20 (.700), including 5-7 (.714) shooting from beyond the arc, a team-high eight assists, three rebounds and one steal in 40 minutes of play on Dec. 26 vs. BKN. He also made a season-high 13 free throws, the second-highest free throw makes in his career (15 FTM on March 11, 2022 at MIA). It was his fourth career 40-point game. Garland became just the third player in Cavaliers history to finish with 40+ PTS, 8+ AST and a .700+ FG%, joining LeBron James and Ron Harper. He is just the 10th player in NBA history to finish with 40+ PTS. 8+ AST and 5+ 3FGM on .700+ FG% in a game.
- Recorded 20 points, including 8-8 shooting from the free throw line, a team-high 10 assists, six rebounds and two steals in 36 minutes on Dec. 16 vs. IND. It was his 11th career game with 20+ PTS. 10+ AST and 5+ REB
- Tallied a game-high 41 points on 16-26 (.615) shooting from the field, a game-high tying six assists, a career-high five steals and one block in a career-high 48 minutes. Garland became the second Cavs player in team history to record 40+ PTS, 5+ AST and 5+ STL (LeBron James 47 PTS, 8 AST, 5 STL on Feb. 6, 2010 vs. NYK).
- Finished with a career-high 51 points on 16-30 (.533) shooting from the field, including 10-14 (.714) shooting from beyond the arc, a team-high six assists, two rebounds and one steal in 40 minutes on Nov. 13 vs. MIN. His 10 three-pointers were a career-high and he became the third Cavs player in team history with 10+ threes in a game (Kyrie Irving, 11-19 3FG on Jan. 28, 2015 vs. POR and C.J. Miles, 10-14 3FG on Jan. 7, 2014 vs. PHI). Garland scored a career-high 27 of his points in the 4th quarter, including 6-10 (.600) shooting from beyond the arc, marking the 2nd time scoring 20+ points in a quarter for his career. His 27 fourth quarter points were the most points in a 4th quarter in team history and the 2nd-most points in any quarter by a Cavs player in team history (Kevin Love, 34 PTS in 1st. Q on Nov. 23, 2016).
- Tallied 24 PTS, including 7-7 shooting from the free throw line and a team-high 7 AST in 39 minutes. on Nov. 6 at LAL. Garland scored 21 of his points in the first half, marking his career-high for points in an opening half.



#3 Caris LeVert

Guard - 6-6 - 205lbs - 08/25/1994 - Michigan/USA

7th Year Pro

CAREER HIGHS

51 at BOS 3/3/20

PERSONAL: Mother is Kim LeVert...Has a brother, Darryl...would like to become a basketball coach after his playing career is over...played football and tennis growing up, in addition to basketball...favorite restaurant is Chipotle...Lists He Got Game as his favorite movie and Power as his favorite television show...Allen Iverson was his favorite basketball player growing up...Lists juggling as his off-court hidden talent...favorite athlete in another sport is Usain Bolt.

	- OI					0, 0	D1 0	1011	1 0 /0	01 0 /0	1 1 /0
2022-23	33	17	12.2	4.2	3.7	0.76	0.15	30.7	.403	.350	.750
Career	351	197	14.4	3.9	3.9	1.05	0.32	27.8	.434	.334	.738
	POIN	TS			REB	AST	BLK	STL			
	10+	+	20+	30+	10+	10+	3+	3+	DBL-DI	BL T	PL-DBL
2022-23	20		7	1	1			1	1		
Career	247	7	83	16	4	10	6	31	13		1
DECENT GAME	e										

RECENT GAMES	S													
OPPONENT	W/L	MIN	FG-A	3P-A	FT-A	OR	DR	TR	Α	PF	ST	TO	BS	PTS
12/31 at CHI	W	37:16	10-19	3-9	0-2	2	5	7	4	1	1	4	0	23
12/29 at IND	L	34:51	7-17	2-5	3-3	0	3	3	2	5	1	1	1	19
12/26 vs. BKN	L	19:40	2-5	1-2	3-3	0	1	1	0	3	2	1	0	8
12/23 vs. TOR	L	18:02	3-4	1-2	1-2	0	0	0	2	3	2	0	0	8
12/21 vs. MIL	W	32:17	3-10	0-3	0-0	0	6	6	1	2	1	0	2	6
1 1 11 4 10	- 14				. /441	04 444	00 44	05 44	(0.7)					

Injury List — Missed 4 games due to Left Ankle; Sprain (11/21, 11/23, 11/25, 11/27)

	FGM	12 at BOS 10/28/22	19 vs. CHI 2/4/22
	FGA	22 vs. OKC 12/10/22	30 vs. WAS 5/8/21
	3FGM	6 at BOS 10/28/22	7 at MEM 1/8/21
	3FGA	9 2 times	12 vs. CHA 12/29/21
	FTM	11 at BOS 10/28/22	12 at BOS 3/3/20
	FTA	12 at BOS 10/28/22	18 at BOS 3/3/20
•	OREB	4 at SAC 11/9/22	5 vs. IND 10/30/19
	DREB	6 4 times	11 vs. WAS 5/8/21
	TREB	10 at SAC 11/9/22	14 vs. WAS 5/8/21
	ASTS	8 2 times	13 at LAC 8/9/20
	STLS	3 at BOS 10/28/22	6 at CHA 2/22/20
	BLKS	2 vs. MIL 12/21/22	3 6 times
	MINS	46 vs. BOS 11/2/22	46 vs. BOS 11/2/22

2022-23 HIGHS 41 at BOS 10/28/22

PTS

- Chipped in a game-high 23 points on 10-19 (.526) shooting from the field, seven rebounds, four assists and one steal in 37 minutes on Dec. 31 at CHI.
- 🔻 Tallied a team-high 22 points, including shooting 4-9 (.444) from beyond the arc, four rebounds and four assists in 38 minutes of play on Dec. 10 vs. OKC.
- 🛡 Chipped in a team-high 22 points, six rebounds and a team-high tying six assists in 37 minutes on Dec. 9 vs. SAC. It was his 11th career game with 20+ PTS, 6+ REB and 6+ AST.
- Recorded a game-high 22 points on 8-11 (.727) shooting from the field, including 3-4 (.750) shooting from beyond the arc, six rebounds, four assists and one steal in 33 minutes off the bench on Nov. 30 vs. PHI. It was his highest shooting percentage of the season.
- Tallied his first double-double of the season with 21 points, a game-high 10 rebounds, six assists and two steals in 38 minutes on Nov. 9 at SAC. It was the fourth time in his career grabbing 10+ rebounds.
- Finished with 41 points, including shooting 11-12 (.916) from the charity stripe, seven assists, four rebounds, and three steals in 43 minutes on Oct. 28 at BOS. LeVert's 42 points are the most he has scored since joining the Cavaliers last season and it was the fourth game of his career with 40+ points. LeVert joined Donovan Mitchell (41 PTS) as the first pair of Cavaliers teammates with 40+ points in a regular season game in franchise history.





#33 Robin Lopez

Center - 7-0 - 280lbs - 04/01/1988 - Stanford/USA

15th Year Pro

PERSONAL: Full name is Robin Byron Lopez...mother, Deborah Ledford, was a collegiate swimmer at Stanford, ranked second in the world in the 400 individual medley, and tried out for the 1968

U.S. Olympic team...In addition to his twin brother, Brook, who he played with at Stanford and is also a 15-year NBA veteran, has two other brothers, Alexander and Christopher, and one sister, Ursula Richardson.

	GP	GS	PPG	RPG	APG	SPG	BPG	MPG	FG%	3FG	% F	T%
2022-23	23	1	3.2		1.6 0.4		0.13	9.0	.653	1.00	0 .7	'50
Career	962	604	8.6	4.8	4.8 0.8		0.23 1.08		.537 .2		3 .7	'42
	POINTS				REB	AST	BLK	STL				
	10-		20+	30+	10+	10+	3+	3+	DBL-D	BL	TPL-D	BL
2022-23	1				1	-		-				
Career	40	5	42	1	100	1	116	1	84			

RECENT GAMES	RECENT GAMES													
OPPONENT	W/L	MIN	FG-A	3P-A	FT-A	OR	DR	TR	Α	PF	ST	TO	BS	PTS
12/31 at CHI	W	12:44	4-5	1-1	0-0	1	3	4	1	1	0	1	0	9
12/29 at IND	L													
12/26 vs. BKN	L					Ina	active -	Injury						
12/23 vs. TOR	L	9:25	1-2	0-0	0-0	0	1	1	0	2	0	1	0	2
12/21 vs. MIL	W													

Injury List — Missed 1 game due to Illness (12/26)

	2022-23 HIGHS	CAREER HIGHS
PTS	12 at CHI 10/22/22	30 vs. LAC 2/26/10
FGM	6 at CHI 10/22/22	13 vs. LAC 2/26/10
FGA	7 at CHI 10/22/22	22 at BKN 12/18/21
3FGM	1 at CHI 12/31/22	3 3 times
3FGA	1 at CHI 12/31/22	6 at DEN 3/9/20
FTM	3 2 times	15 at IND 11/21/12
FTA	4 at LAL 11/6/22	17 at IND 11/21/12
OREB	4 vs. WAS 10/23/22	11 vs. BOS 2/2/16
DREB	3 2 times	13 vs. SAC 3/20/16
TREB	6 vs. WAS 10/23/22	20 vs. SAC 3/20/16
ASTS	2 at TOR 11/28/22	11 at ATL 12/22/21
STLS	1 vs. ATL 11/21/22	3 vs. CLE 11/4/14
BLKS	1 3 times	8 vs. LAL 11/30/16
MINS	19 at MIL 11/25/22	45 vs. GSW 4/13/14

NOTES:

- Contributed 12 points on 6-7 (.857) shooting from the field, three rebounds and two blocks in 16 minutes off the bench on Oct. 22 at CHI.
- 2021-22: Played in 36 games (nine starts), averaging 7.1 points and 3.5 rebounds in 17.0 minutes with Orlando. Scored 10+ points on 11 occasions and 20+ points on one occasion.
- 🔻 Recorded three double-doubles last season and recorded a season-high 20 points, 10 rebounds, four assists and one block in 38 minutes on Dec. 18, 2021 at Brooklyn.
- Finished with a career-high 11 assists on Dec. 22, 2021, recording five more assists than his previous career-high.



#0 Kevin Love

Forward - 6-8 - 247lbs - 09/07/1988 - UCLA/USA

15th Year Pro

CAREER HIGHS

PERSONAL: Son of Stan and Karen Love...father, Stan, played with the L.A. Lakers and Washington Bullets...uncle Mike Love is the lead singer of the Beach Boys...launched the Kevin Love Fund in 2018 to inspire people to work on their physical and mental well-being...member of the UCLA Athletic Hall of Fame Class of 2020...in June 2020, was awarded the Arthur Ashe Courage Award during the 2020 ESPYs...donated \$100K through his foundation to help support Cavs and RMFH staff affected by the halt in play.

	GP	GS	PPG	RPG	APG	SPG	BPG	MPG	FG%	3FG%	6 FT%
2022-23	29	2	9.5	7.0	2.1	0.21	0.21	20.3	.421	.395	.875
Career	841 661		17.3	10.5	2.4	0.63	0.41	30.5	.440	.374	.829
	POINTS				REB	AST	BLK	STL			
	10+		20+	30+	10+	10+	3+	3+	DBL-DI	BL	TPL-DBL
2022-23	10		3	-	4	1		-	4		
Career	690)	319	72	491	4	13	27	460		3

RECENT GAMES														
OPPONENT	W/L	MIN	FG-A	3P-A	FT-A	OR	DR	TR	Α	PF	ST	TO	BS	PTS
12/31 at CHI	W	33:31	7-15	5-11	1-1	2	7	9	1	2	1	3	1	20
12/29 at IND	L	21:05	5-10	2-5	0-0	2	4	6	1	4	1	1	0	12
12/26 vs. BKN	L	13:19	3-4	1-2	0-0	3	5	8	1	0	0	1	0	7
12/23 vs. TOR	L	19:24	3-5	3-4	4-5	0	5	5	1	1	0	2	1	13
12/21 vs. MIL	W	29:09	3-7	3-6	0-0	2	7	9	5	2	0	1	0	9

Injury List — Missed 6 games due to Right Thumb; Fracture (11/20, 11/23, 11/25, 11/27, 11/28, 11/30); Missed 3 games due to Low Back; Soreness (12/9, 12/10, 12/12)

		2022-23 HIGHS	CAREER HIGHS
	PTS	29 vs. NYK 10/30/22	51 at OKC 3/23/12
_	FGM	9 vs. NYK 10/30/22	16 at OKC 3/23/12
	FGA	15 at CHI 12/31/22	31 at CHA 3/28/12
	3FGM	8 vs. NYK 10/30/22	8 5 times
	3FGA	13 vs. NYK 10/30/22	16 vs. BOS 12/29/16
	FTM	5 2 times	19 at MIL 12/27/11
	FTA	6 at LAC 11/7/22	24 at MIL 12/27/11
,	OREB	4 at DET 11/4/22	12 vs. NYK 11/12/10
	DREB	12 at CHI 10/22/22	21 at SAC 11/27/12
	TREB	12 at CHI 10/22/22	31 vs. NYK 11/12/10
	ASTS	10 at DET 11/4/22	10 4 times
	STLS	1 6 times	4 4 times
	BLKS	1 6 times	4 2 times
	MINS	34 at CHI 12/31/22	49 at OKC 3/23/12

2022-23 HIGHS

NOTES:

Finished with 20 points, including 5-11 (.454) shooting from beyond the arc, nine rebounds, one steal and one block in 34 minutes during his second start of the season on Dec. 31 at CHI. Tallied his fourth double-double of the season with 11 points on 4-7 (.571) shooting from the field, 11 rebounds, three assists and one steal in 23 minutes off the bench on Dec. 2 vs. ORL.

- In a win at Detroit on Nov. 4, Love (21 PTS, 10 AST, 8 REB) became the FIRST player in Cavaliers history to record 20+ PTS, 10+ AST and 8+ REB off the bench. Love's time-on-court (23:26) was the lowest of any NBA player in the shot clock era (1954-55) to hit those minimums. (Elias)
- Chipped in a season-high 29 points while shooting 8-13 (.615) from beyond the arc and eight rebounds in 22 minutes off the bench on Oct. 30 vs. NYK. Love scored 18 PTS on 5-7 (.714) shooting from beyond the arc in the fourth quarter, his most triples in a final frame in his career. Love's 8 three pointers tied his career high for triples in a game (five times). His 29 points were also his third-highest scoring total off the bench for his career.
- Recorded a double-double with 15 points on 5-6 (.833 3FG%) shooting from beyond the arc, a game high 12 rebounds and four assists in 23 minutes off the bench on Oct. 22 at CHI.
- 2021-22: Appeared in a team-high 74 games (four starts) with Cleveland, averaging 13.6 points, 7.2 rebounds and 2.2 assists in 22.5 minutes. Finished the season as runner-up for the NBA's Sixth Man of the Year award.





#45 Donovan Mitchell

Guard • 6-3 • 215lbs • 09/07/1996 • Louisville/USA

6th Year Pro

PERSONAL: Son of Nicole and Donovan Mitchell, Sr...Has one younger sister (Jordan)...Nickname is Spida...Best moment of his athletic career to date was his high-flying dunk at the Elite 24 game...Has a signature shoe line with adidas...his favorite musical artists is Jay Z and he can play the drums and saxophone...Mitchell majored in communications in college at Louisville and his favorite NFL player is former Louisville quarterback. Lamar Jackson...Follow him on twitter @soidadmitchell.

	GP	GS	PPG	RPG	APG	SPG	BPG	MPG	FG%	3FG	i% F	Т%	
2022-23	33	33	28.0	3.8	4.6	1.48	0.33	36.3	.484	.41	1 .8	877	F
Career	378	370	24.2	4.1	4.5	1.31	0.29	34.0	.445	.36	6 .8	838	F
	POIN	TS			REB	AST	BLK	STL					F
	10+	۰	20+	30+	10+	10+	3+	3+	DBL-DI	BL	TPL-D	RI	3
2022-23	32		26	16	1	1		5	2				2
Career	36′	1	271	102	4	5		55	9				J
													ΙF

RECENT GAME	S													
OPPONENT	W/L	MIN	FG-A	3P-A	FT-A	OR	DR	TR	Α	PF	ST	TO	BS	PTS
12/31 at CHI	W	36:49	5-16	0-6	5-6	1	2	3	6	3	4	7	0	15
12/29 at IND	L	36:50	10-25	5-11	3-4	2	2	4	6	2	2	2	0	28
12/26 vs. BKN	L	34:17	5-16	3-9	2-2	1	2	3	5	2	1	1	1	15
12/23 vs. TOR	L	34:39	4-16	3-12	1-4	0	5	5	4	1	3	3	0	12
12/21 vs. MIL	W	36:44	9-21	3-9	15-16	1	3	4	6	4	2	2	0	36
												· ·		

Injury List — Missed 1 game due to Left Ankle; Sprain (11/4); Missed 1 game due to Right Ankle; Strain (11/13); Missed 3 games due to Right Lower Leg; Soreness (12/9, 12/10, 12/12)

		2022-23 HIGHS	CAREER HIGHS
	PTS	43 vs. LAL 12/6/22	46 3 times
	FGM	17 vs. LAL 12/6/22	17 vs. LAL 12/6/22
	FGA	29 vs. WAS 10/23/22	36 at SAS 3/23/18
	3FGM	8 3 times	9 vs. CHI 3/16/22
	3FGA	15 vs. IND 12/16/22	17 vs. MIL 3/14/22
	FTM	15 vs. MIL 12/21/22	15 3 times
	FTA	16 vs. MIL 12/21/22	17 vs. SAC 4/10/21
,	OREB	4 at SAS 12/12/22	5 3 times
	DREB	10 at GSW 11/11/22	10 at GSW 11/11/22
	TREB	10 at GSW 11/11/22	12 vs. OKC 10/23/19
	ASTS	12 vs. NYK 10/30/22	12 vs. NYK 10/30/22
	STLS	4 2 times	5 4 times
	BLKS	2 2 times	2 11 times
	MINS	46 at BOS 10/28/22	47 at DEN 8/8/20

- Tallied a team-high 36 points, including shooting 15-16 (.937) from the free throw line, six assists, four rebounds, and a team-high tying two steals in 37 minutes on Dec. 21 vs. MIL. Mitchell's 15 made free throws tied his career-high for free throws made in a game.
- Finished with a game-high 41 points on 14-24 (.583) shooting from the field, including 8-15 (.533) shooting from beyond the arc, three assists and one steal in 37 minutes on Dec. 16 vs. IND. He scored 18 of his points in the fourth quarter on 5-6 (.833) shooting from the field. It was his season-high for points in the 4th quarter.
- Recorded a game-high 43 points, including 4-8 (.500) shooting from beyond the arc, six rebounds, five assists and a game-high four steals in 40 minutes on Dec. 6 vs. LAL. Mitchell was the 3rd player in Cavs history with 40+ PTS, 5+ REB, 5+ AST and 4+ STL.
- Finished with a game-high 34 points on 12-21 (.571) shooting from the field, including 7-11 (.636) shooting from beyond the arc, one steal and one block in 37 minutes on Dec. 2 vs. ORL. He scored 16 of his points in the first quarter on 6-8 (.750) shooting from the field, including 3-5 (.600) shooting from beyond the arc. His 16 points were tied for his most points in an opening quarter this season (16 PTS in 1st Q on Nov. 16 at MIL).
- 🕏 Chipped in a near triple-double with 29 points on 10-20 (.500) shooting from the field, 10 rebounds, nine assists, two steals and one block in 37 MIN on Nov. 11 at GSW.
- Recorded a game-high 38 points on 16-28 (.571) shooting from the field, five rebounds, four assists and one steal in 39 minutes on Nov. 9 at SAC. He recorded his 1,000th career 3FGM in the game, becoming the 2nd fastest NBA player in history to reach 1,000 3FGM.
- Finished with his first double-double of the season, contributing a game-high 38 points on 12-20 (.600) shooting from the field, including 8-13 (.615) shooting from beyond the arc, a career-high 12 assists, three rebounds, two blocks and one steal in 37 minutes on Oct. 30 vs. NYK. It is Mitchell's second career game with 30+ points and 10+ assists (37 PTS, 10 AST on March 2, 2022 at HOU).
- Recorded a game-high tying 41 points on 15-26 (.576) from the field, including 5-9 (.556) from beyond the arc, four rebounds, three assists and one steal in 46 minutes of play on Oct. 28 at BOS. It was Mitchell's 10th career game with 40+ points (first with Cleveland) and he joined Caris LeVert (41 PTS) as the first pair of Cavaliers teammates with 40+ points in a regular season game in franchise history.
- Recorded a game-high 37 points, a team-high tying four assists, five rebounds, a game-high three steals and one block in 44 minutes on Oct. 23 vs. WAS. It was his 3rd consecutive game with 30+ points, becoming just the 3rd player in NBA HISTORY to record 30+ points in his first three games with a new team (Wilt Chamberlain, eight straight in 1959-60 with PHI and Glenn Robinson, three straight in 2002-03 with ATL).
- Tallied a game hight 32 points, nine rebounds, eight assists and one steal in 35 minutes on Oct. 22 at CHI. He became the 1st Cavs player ever to open a season with back-to-back 30-point games.
- Recorded a game-high 31 PTS in 35 MIN during his Cavaliers debut on Oct. 19 at TOR. His 31 PTS were tied for the most EVER by a player in his Cavs debut (Ron Brewer, 31 PTS in debut on Dec. 26, 1981 vs. MIL).





#4 Evan Mobley

Forward/Center • 7-0 • 215lbs • 06/18/2001 • USC/USA

2nd Year Pro

PERSONAL: In addition to being teammates now on the Cavs, played with his brother, Isaiah, at USC in 2020-21...father, Eric, is an assistant coach at USC and played professionally overseas...has an extensive sneaker collection...first sport was soccer, which helped with his footwork...attended Rancho Christian High School in Temecula, California, where he averaged 20.5 points, 12.2 rebounds, 5.2 blocks and 4.6 assists during his senior season and was named the 2019-20 Morgan Wooten National High School Player of the Year...was a 2020 McDonald's All-American, a two-time California Gatorade Player of the Year and a 2020 Naismith Player of the Year finalist...won gold medals with USA Basketball at the 2019 FIBA U-19 World Cup and 2018 FIBA U-17 World Cup.

	GP	GS	PPG	RPG	S APG	SPG	BPG	MPG	FG%	3FG	3%	FT%	
2022-23	36	36	14.5	8.9	2.8	0.75	1.25	34.0	.557	.22	20	.708	F
Career	105	105	14.8	8.5	2.6	0.79	1.52	33.9	.524	.24	11	.678	F
	POIN'	TS			REB	AST	BLK	STL					F
	10+		20+	30+	10+	10+	3+	3+	DBL-DI	BL	TPl	-DBL	3
2022-23	31		7		13		3	1	11				ľ
Career	88		19	1	35		19	3	32				3

RECENT GAMES	RECENT GAMES													
OPPONENT	W/L	MIN	FG-A	3P-A	FT-A	OR	DR	TR	Α	PF	ST	TO	BS	PTS
12/31 at CHI	W					Ina	active -	Injury						
12/29 at IND	L	31:56	5-10	0-1	3-3	5	2	7	7	2	2	3	1	13
12/26 vs. BKN	L	38:59	5-11	0-3	2-2	0	6	6	2	3	1	3	1	12
12/23 vs. TOR	L	32:17	5-7	0-0	0-0	1	7	8	3	0	0	2	1	10
12/21 vs. MIL	W	23:01	3-7	0-3	1-2	0	3	3	1	5	1	2	1	7
Latin Direct Miles	- 1.4					10/01								

Injury List — Missed 1 game due to Right Ankle; Soreness (12/31)

	2022-23 HIGHS	CAREER HIGHS
PTS	26 at LAC 11/7/22	30 vs. LAC 3/14/22
FGM	12 at LAC 11/7/22	13 vs. LAC 3/14/22
FGA	18 at LAC 11/7/22	22 2 times
3FGM	2 2 times	2 6 times
3FGA	4 at TOR 11/28/22	4 5 times
FTM	7 vs. SAC 12/9/22	7 vs. SAC 12/9/22
FTA	9 vs. SAC 12/9/22	9 3 times
OREB	8 at GSW 11/11/22	8 at GSW 11/11/22
DREB	13 vs. CHA 11/18/22	13 2 times
TREB	18 vs. CHA 11/18/22	18 vs. CHA 11/18/22
ASTS	7 at IND 12/29/22	7 2 times
STLS	3 at MIL 11/25/22	5 at IND 3/8/22
BLKS	8 at DET 11/4/22	8 at DET 11/4/22
MINS	45 vs. CHA 11/18/22	45 vs. CHA 11/18/22
	FGM FGA 3FGM 3FGA FTM FTA OREB DREB TREB ASTS STLS BLKS	PTS 26 at LAC 11/7/22 FGM 12 at LAC 11/7/22 FGA 18 at LAC 11/7/22 3FGM 2 2 times 3FGA 4 at TOR 11/28/22 FTM 7 vs. SAC 12/9/22 FTA 9 vs. SAC 12/9/22 OREB 8 at GSW 11/11/22 DREB 13 vs. CHA 11/18/22 TREB 18 vs. CHA 11/18/22 ASTS 7 at IND 12/29/22 STLS 3 at MIL 11/25/22 BLKS 8 at DET 11/4/22

NOTES:

- Recorded his 10th double-double of the season with 21 points on 8-14 (.571) shooting from the field, a team-high 12 rebounds and three assists in 37 minutes on Dec. 10 vs. OKC.
- This eighth double-double of the season with 18 points on 9-10 (.900) shooting from the field, a game-high 13 rebounds, four assists, a team-high two blocks and one steal in 38 minutes on Dec. 2 vs. ORL. His .900 FG% was a career-high (min. 5 FGM).
- 🛡 Recorded 18 points, a game-high 15 rebounds, one steal and two blocks in 33 minutes on Nov. 28 at TOR. It was his 5th career game with 15+ PTS and 15+ REB.
- 🛡 Tallied his sixth double-double of the season with 20 PTS, a game-high 13 rebounds and one block in 40 minutes on Nov. 27 at DET.
- Finished with his third double-double of the season, chipping in 21 points, a career-high 18 rebounds, five assists, two blocks and one steal in a career-high 45 minutes. It was his first career game with 20+ PTS, 15+ REB and 5+ AST. Mobley became the 9th Cavalier in team history with 20+ PTS, 15+ REB, 5+ AST, 2+ BLK and 1+ STL.
- 🔻 Recorded a double-double, finishing with 20 points on 8-15 (.533) shooting from the field, a game-high 13 rebounds, four assists and two blocks in 39 minutes on Nov. 12 at GSW.
- Contributed a season-high 26 PTS on 12-18 (.667) shooting from the field and 8 REB in 34 MIN on Nov. 7 at LAC. It was the 5th time in his career scoring 26+ PTS.
- Tallied 11 PTS, 8 REB, a CAREER-HIGH 8 BLK and 2 AST in 30 MIN on Nov. 4 at DET. Mobley became the youngest Cavaliers player to record 8 blocks and just the third Cavs player in team history with 8+ BLK (Hot Rod Williams and Larry Nance).



#15 Isaiah Mobley

Forward - 6-10 - 240lbs - 09/24/1999 - USC/USA

Rookie

CADEED HIGHS

PERSONAL: His parents are Eric and Nicol Mobley...averaged 22 points, 13 rebounds, four assists and three blocks ay Rancho Christian High School...was the only Californian to play in the 42nd annual McDonald's All-American Game at State Fam Arena in Atlanta...his brother Evan Mobley was an NBA All-Rookie First Team selection for the Cavaliers last season and was selected with the 3rd pick by the Cavaliers in the 2021 NBA Draft.

	GP	GS	PPG	RPG	APG	SPG	BPG	MPG			i %	FI%		
2022-23	8	0	1.1	1.4	0.0	0.13	0.00	3.3	.500	.50	0	.000		
Career	8	0	1.1	1.4	0.0	0.13	0.00	3.3	.500 .		.500 .5		00	.000
	POINTS				REB	AST	BLK	STL						
	10	+	20+	30+	10+	10+	3+	3+	DBL-DBL		TPl	-DBL		
2022-23							-	-						
Career							-		-					

RECENT GAMES	RECENT GAMES													
OPPONENT	W/L	MIN	FG-A	3P-A	FT-A	OR	DR	TR	Α	PF	ST	TO	BS	PTS
12/31 at CHI	W													
12/29 at IND	L				ln	active ·	- G Lea	igue Tv	vo-Wa	ay				
12/26 vs. BKN	L				ln	active -	- G Lea	igue Tv	vo-Wa	ay				
12/23 vs. TOR	L				In	active ·	- G Lea	igue Tv	vo-Wa	ay				
12/21 vs. MIL	W				ln	active ·	- G Lea	igue Tv	vo-W	ay				

I - GLTW — 20 on the season.

/0		2022 - 23 NIGNS	CAREER HIGHS
00	PTS	3 at CHI 10/22/22	3 at CHI 10/22/22
00	FGM	1 4 times	1 4 times
	FGA	2 3 times	2 3 times
3L	3FGM	1 at CHI 10/22/22	1 at CHI 10/22/22
	3FGA	1 2 times	1 2 times
	FTM		
TS	FTA		-
10	OREB	1 at TOR 11/28/22	1 at TOR 11/28/22
	DREB	3 2 times	3 2 times
	TREB	4 at TOR 11/28/22	4 at TOR 11/28/22
	ASTS		-
	STLS	1 at MIL 11/16/22	1 at MIL 11/16/22
	BLKS		-
	MINS	7 at TOR 11/28/22	7 at TOR 11/28/22

- Recorded his first career NBA points with a three-pointer on Oct. 22 at CHI.
- Selected in the second round (49th overall pick) in the 2022 NBA Draft by the Cleveland Cavaliers.
- 🔊 Last season at University of Southern California, averaged 10.1 points, 7.0 rebounds and 2.0 assists in 34.1 minutes during 32 games (all starts) last season for the Trojans.





#19 Raul Neto

Guard • 6-2 • 180lbs • 05/19/1992 • UCAM Murcia (Spain)/Brazil

8th Year Pro

PERSONAL: Born Raul Togni Neto on May 19, 1992, in Belo Horizonte, Minas Gerais, Brazil...Name is pronounced "Hah-OOL Nett-oh"...Speaks fluent Portuguese, Spanish and English...Says his dad is the biggest influence in his life...If he wasn't a basketball player, he would be an engineer...Lists his favorite food as sushi...Basketball player he most looks up to is Steve Nash...Used his first NBA paycheck to take his brother out to dinner...Follow him on twitter at @RaulTogni.

	GP	GS	PPG	RPG	APG	SPG	BPG	MPG	FG%	3FG	3%	FT%								
2022-23	23	0	2.6	0.8	1.3	0.39	0.00	9.2	.478	.31	6	.833								
Career	410	98	5.8	1.5	2.1	0.66	0.07	15.8	.455 .		35	.805								
	POINTS				REB	AST	BLK	STL												
	10+	,	20+	30+	10+	10+	3+	3+	DBL-D	BL	TP	L-DBL								
2022-23	1								-					-						
Career	80		7			1		16	-											

RECENT GAMES													
W/L	MIN	FG-A	3P-A	FT-A	OR	DR	TR	Α	PF	ST	TO	BS	PTS
W	14:42	2-2	1-1	0-0	1	1	2	3	2	0	0	0	5
L													
L													
L	9:25	0-2	0-1	0-0	0	0	0	3	1	1	0	0	0
W													
	W L L	W 14:42 L L L 9:25 W	W 14:42 2-2 L L 9:25 0-2 W	W 14:42 2-2 1-1 L 1 L 9:25 0-2 0-1 W	W 14:42 2-2 1-1 0-0 L L L 9:25 0-2 0-1 0-0 W	W 14:42 2-2 1-1 0-0 1 L L L 9:25 0-2 0-1 0-0 0 W	W 14:42 2-2 1-1 0-0 1 1 L L L 9:25 0-2 0-1 0-0 0 0	W 14:42 2-2 1-1 0-0 1 1 2 L L U 9:25 0-2 0-1 0-0 0 0 0 0	W 14:42 2-2 1-1 0-0 1 1 2 3 L	W 14:42 2-2 1-1 0-0 1 1 2 3 2 L L U 9:25 0-2 0-1 0-0 0 0 0 3 1 W	W 14:42 2-2 1-1 0-0 1 1 2 3 2 0 L	W 14:42 2-2 1-1 0-0 1 1 2 3 2 0 0 L L 9:25 0-2 0-1 0-0 0 0 0 3 1 1 0 W	W 14:42 2-2 1-1 0-0 1 1 2 3 2 0 0 0 0 L L L 9:25 0-2 0-1 0-0 0 0 0 0 3 1 1 0 0 0 W

Injury List — Missed 1 game due to Right Ankle; Sprain (11/2)

		2022-23 HIGHS	CAREER HIGHS
_	PTS	10 at DET 11/4/22	25 at TOR 5/6/21
	FGM	3 3 times	10 vs. ORL 12/27/20
	FGA	7 at DET 11/4/22	18 vs. PHX 8/11/20
-	3FGM	2 at DET 11/4/22	5 at TOR 5/6/21
+	3FGA	3 2 times	8 vs. ORL 12/27/20
	FTM	4 vs. ORL 10/26/22	7 at NOP 11/24/21
	FTA	4 vs. ORL 10/26/22	8 at NOP 11/24/21
	OREB	1 3 times	3 at BOS 2/1/20
	DREB	5 at DET 11/4/22	8 at DAL 5/1/21
٦	TREB	5 at DET 11/4/22	9 at DAL 5/1/21
	ASTS	5 at DET 11/4/22	10 at HOU 3/21/22
	STLS	2 at DET 11/4/22	5 at DEN 2/25/21
	BLKS	-	2 3 times
	MINS	24 at DET 11/4/22	39 at TOR 5/6/21

NOTES:

- Chipped in 10 PTS, 5 REB, 5 AST and 2 STL in 24 MIN off the bench in a win on Nov. 4 at DET.
- 🔻 2021-22: Appeared in 70 games (19 starts) for the Washington Wizards, averaging 7.5 points, a career-best 3.1 assists and 1.9 rebounds in 19.6 minutes
- 🛡 Recorded a season-high 22 points on 9-15 (.600) shooting from the field, nine assists, four rebounds and one steal in 36 minutes on Feb. 25, 2022 vs. San Antonio
- Tallied a season-high 10 assists in 26 minutes on March 21, 2022 at Houston



#35 Isaac Okoro

Guard • 6-6 • 225lbs • 01/26/2001 • Auburn/USA

3rd Year Pro

PERSONAL: Named to the Auburn Athletic Director's Honor Roll after maintaining at least a 3.5 GPA in the fall...son of Godwin and Gloria Okoro...father, Godwin, emigrated from Nigeria to the Unites States in the 1980s...played at McEachern High School where he had his No. 35 jersey retired...was a four-time all-state selection...led team to 32-0 record and the state title in 2018-19, the first in the school's history...team was ranked No. 1 in the country according to MaxPreps, BlueStar Media and the Prep Circuit Power 50...averaged 19.7 points, 10.1 rebounds, 3.2 assists and 2.7 steals as a senior...named the 2019 AJC Player of the Year...graduated with honors...has three siblings: Michael, Rachel and Ashley.

	GP	GS	PPG	RPG	APG	SPG	BPG	MPG	FG%	3FG%	FI%
2022-23	37	8	5.1	2.2	0.8	0.62	0.41	18.9	.443	.246	.826
Career	171	136	8.3	2.9	1.6	0.82	0.36	28.4	.446	.305	.757
	POIN	TS			REB	AST	BLK	STL			
	10+		20+	30+	10+	10+	3+	3+	DBL-DI	3L T	PL-DBL
2022-23	8						1	1			
2022-23 Career	8 69						1 2	1 10			

RECENT GAMES	RECENT GAMES													
OPPONENT	W/L	MIN	FG-A	3P-A	FT-A	OR	DR	TR	Α	PF	ST	TO	BS	PTS
12/31 at CHI	W	22:57	3-5	0-1	5-6	3	4	7	0	3	1	0	1	11
12/29 at IND	L	21:03	4-4	0-0	2-2	0	3	3	2	1	0	0	0	10
12/26 vs. BKN	L	09:32	1-4	0-2	0-0	0	0	0	1	0	0	0	0	2
12/23 vs. TOR	L	19:45	4-6	2-4	5-6	1	2	3	2	2	0	0	2	15
12/21 vs. MIL	W	25:12	3-6	2-4	0-0	1	2	3	3	3	1	0	0	8

6		2022-23 HIGHS	CAREER HIGHS
6	PTS	15 vs. TOR 12/23/22	32 vs. PHX 5/4/21
	FGM	5 2 times	10 vs. PHX 5/4/21
	FGA	11 2 times	20 vs. IND 5/10/21
	3FGM	2 4 times	4 3 times
	3FGA	5 2 times	11 vs. OKC 2/21/21
	FTM	6 at MIL 11/25/22	11 vs. LAC 3/14/22
s	FTA	6 3 times	13 vs. LAC 3/14/22
o	OREB	4 at TOR 11/28/22	5 at PHI 2/27/21
)	DREB	6 2 times	8 2 times
	TREB	7 2 times	10 vs. IND 5/10/21
;	ASTS	4 vs. UTA 12/19/22	6 3 times
	STLS	3 vs. PHI 11/30/22	4 2 times
	BLKS	3 at SAS 12/12/22	3 2 times
	MINS	32 at TOR 11/28/22	47 vs. PHX 5/4/21

- Recorded a season-high 15 points on 4-6 (.667) shooting from the field, three rebounds, two assists and a career-high tying three blocks in 20 minutes on Dec. 23 vs. TOR.
- Recorded 11 points on 5-7 (.714) shooting from the field, five rebounds, two assists and a game-high tying three steals in 22 minutes off the bench. It was his 10th career game with 3+ steals.
- Chipped in 13 points and four rebounds in 32 minutes off the bench on Nov. 25 at MIL.
- Contributed a season-high 13 points on 4-8 (.500) shooting from the field, four rebounds and two assists in 29 minutes off the bench on Nov. 20 vs. MIA. Okoro scored all 13 of his points in the 1st half on 4-5 (.800) shooting from the field, his most points in a half since scoring 13 PTS in the 1st half on March 4, 2022 at PHI.
- 2021-22: Appeared in 67 games (61 starts) with Cleveland, averaging 8.8 points, 3.0 rebounds and 1.8 assists in 29.6 minutes. Scored 10+ PTS in 26 games and 20+ PTS in four games last season.
- 🔻 In his final 28 games last season, Okoro shot 23-50 (.460) from beyond the arc, the 10th best three-point percentage in the NBA over that time.
- 🔻 Recorded a season-high 22 points on 7-8 (.875) shooting as well as 8-9 (.889) shooting from the charity stripe, three rebounds and three assists in 29 minutes on March 4 at Philadelphia.





#16 Cedi Osman

Forward • 6-7 • 230lbs • 04/08/1995 • Anadolu Efes (Turkey)/Macedonia/Turkey

6th Year Pro

PERSONAL: Born in Ohrid, Macedonia...spent part of his childhood living in Bosnia after moving there as a young child...name is pronounced JED-e AUS-min...favorite hobbies are playing video games and watching TV/movies...favorite sport other than basketball is volleyball...favorite movie is Green Mile...favorite childhood superhero was the Incredible Hulk...favorite food

	GP	GS	PPG	RPG	APG	SPO		BPG	MF		FG%		G%	FT%		2022-23 HIGHS	CAREER HIGHS
2022-23	35	0	9.6	2.7	1.6	0.49).11	22	_	.470	_	38	.673	PTS	23 vs. ATL 11/21/22	29 vs. MIA 1/25/19
Career	362	181	10.0	3.2	2.1	0.7	1 0).15	24	.3	.427] .3	48	.714	FGM	8 3 times	11 vs. MIA 1/25/19
	POIN				REB	AST		LK	ST						FGA	17 vs. MIA 11/20/22	20 2 times
2222	10		20+	30+	10+	10+	3	+	3+		DBL-D	BL	TPL	DBL	3FGM	5 vs. UTA 12/19/22	6 5 times
2022-23	16		35		8	2		-	3 17		1 8				3FGA	11 vs. MIA 11/20/22	14 vs. MIL 1/26/22
Career	18		ან		0			-	17		0			-	FTM	5 vs. IND 12/16/22	7 2 times
RECENT GAMES															FTA	6 vs. MIN 11/13/22	9 2 times
OPPONENT	W/L	MIN	FG-A			OR	DR	TR	Α	PF	ST	TO	BS	PTS	OREB	4 vs. MIA 11/20/22	6 vs. MIN 2/1/21
12/31 at CHI 12/29 at IND	W	24:31	4-7	3-5	1-2	1	3	4	2	4	0	2	0	12	DREB	8 vs. MIA 11/20/22	12 at DEN 1/11/20
12/29 at IND 12/26 vs. BKN	L	29:51	5-10	1-6	0-0	ע ו	ND - Ir 0	ıjury ∩	2	5	1	Λ	10	11	TREB	12 vs. MIA 11/20/22	12 3 times
12/20 vs. BRN 12/23 vs. TOR	L	21:04		0-3	3-5	1	0	1	2	0	1	0	0	13	ASTS	6 at DET 11/4/22	12 vs. NOP 1/31/22
12/21 vs. MIL	W	16:59		0-3	0-2	0	0	0	1	0	1	0	0	6	STLS	3 3 times	4 2 times
Injury List — Mis						2/29)			1 .		<u> </u>	•	, ,	, ,			
,	00u i gi	arrio du	O to LOW	Daoit, 00	011000 (11	_,,									BLKS	1 4 times	2 2 times
															MINS	37 vs. MIA 11/20/22	50 vs. BKN 1/20/21

- Chipped in 22 points on 8-10 (.800) shooting from the field, two rebounds and one steal in 24 minutes off the bench on Dec. 19 vs. UTA. He scored 20 of his points in the 4th quarter, including shooting 5-6 (.833) from beyond the arc in the quarter. His 20 fourth quarter points and five fourth quarters triples were both career high's for any quarter.
- 🛡 Tallied 17 points on 7-14 (.500) shooting from the field, four rebounds, a game-high tying three steals and one block in 35 minutes off the bench on Dec. 9 vs. SAC.
- Thipped in a season-high 23 points on a career best (min. 8 FGM) 8-10 (800) shooting from the field and three rebounds in 29 minutes off the bench on Nov. 21 vs. ATL.
- 🛡 Contributed a season-high 20 points, a career-high tying 12 rebounds, three assists, one steal and one block in 37 minutes off the bench on Nov. 20 vs. MIA.
- Recorded 16 PTS on 6-10 (.600) shooting from the field, including 3-5 (.600) shooting from beyond the arc, 3 AST, and 1 STL in 32 minutes off the bench on Oct. 23 vs. WAS. Osman became the 4th player in Cavs history to record three straight games with 15+ PTS off the bench to start a season (Campy Russell in 1976-77, Austin Carr in 1978-79 and Jordan Clarkson in 2018-19)
- Finished with 17 PTS on 3-6 (.500) shooting from beyond the arc and 3 REB in 28 MIN off the bench in Cleveland's season opener on Oct. 19 at TOR. His 17 PTS as a reserve were the most PTS off the bench in a Cavs season opener since Ramon Sessions on Dec. 26, 2011 vs. TOR (18 PTS off the bench).





#13 Ricky Rubio

Guard • 6-3 • 190lbs • 10/21/1990 • FC Barcelona (Spain)/Spain

12th Year Pro

PERSONAL: Born on Oct. 21, 1990 in El Masnou, Spain...His parents are Esteban and the late Tona Vives, who passed away from a battle with lung cancer in 2016... In memory of his mother, started the Tona Vives Lung Cancer Awareness Fund with A Breath of Hope Lung Foundation...Won the November 2017 NBA Cares Community Assist Award for his work with the Five For The Fight charity, a charity dedicated to eradicating cancer...Has an older brother, Marc, who also plays professional basketball in Spain's second division, and a younger sister, Laia...Twitter is @rickyrubio9 and Instagram is @ruuufio.

	GP	GS	PPG	RPG			BPG	MPG	FG%	3FG	6% FT%			2022-23 HIGHS	CAREER HIGHS
			** No		- 1		ular Seaso			,		PTS			37 at NYK 11/7/21
Career	665	601	11.1	4.2	7.6	1.80	0.13	30.3	.389	.32	6 .843	FGM			13 at NYK 11/7/21
	POIN	_			REB	AST	BLK	STL				FGA			25 at NOP 12/28/21
	10+	+	20+	30+	10+	10+	3+	3+	DBL-D	BL	TPL-DBL	3FGM			8 at NYK 11/7/21
2022-23		,						400				3FGA			10 at BKN 11/17/21
Career	367		72	6	19	189		192	135		1	FTM			13 2 times
RECENT GAMES	;											FTA			14 2 times
OPPONENT	W/L	MIN	FG-A	3P-A	FT-A	OR D	R TR	A P	ST	TO	BS PTS	OREB	-		5 vs. LAC 11/12/16
12/31 at CHI	W					Inact	tive - Injury	1							
12/29 at IND	L					Inact	tive - Injury	1				DREB			12 2 times
12/26 vs. BKN	L					Inact	tive - Injury	1				TREB			13 4 times
12/23 vs. TOR	L					Inact	tive - Injury	1				ASTS			19 vs. WAS 3/13/17
12/21 vs. MIL	W					Inact	tive - Injury	1				STLS			8 2 times
Injury List — Miss												BLKS			2 5 times
11/11, 11/13, 11/1												MINS			49 at DAL 3/19/14
12/21, 12/23, 12/2	6, 12/29), 12/3°	1); Misse	d 1 game	due to Le	eft Knee, A	ACL Surge	ry (10/22)	; Missed 3	3 game	s due to Left				10 4.2.12 0, 10/11

NOTES:

- 2021-22: Played in 34 games (eight starts) for Cleveland last season, averaging a career-high tying 13.1 points, 6.6 assists, 4.1 rebounds and 1.44 steals in 28.5 minutes before missing the final 48 games with a season-ending ACL tear
- 🤝 Recorded five games with double-digit assists, five double-doubles and 20 double-digit socring efforts last season.
- Averaged more than 1.30 steals for the 11th consecutive season.
- On Dec. 13, 2021 vs. Miami, became one of 12 active NBA players to record 5,000 career assists

RPG

Knee ACL Surgery (10/23, 10/26, 11/23); Missed 1 game due to Left Knee; SCL Surgery (11/27)

Recorded a career-high 37 points, shooting 8-9 (.889)) from the three-point line, 10 assists and three rebounds in 31 minutes off the bench on Nov. 7 at New York, becoming the first player in NBA history with at least 30 points, 10 assists and eight three-pointers in a game off the bench. Rubio became the first player in Cavs team history to make his first eight three-point attempts of a game [via Elias Sports Bureau].



#8 Lamar Stevens

Forward • 6-8 • 225lbs • 07/09/1997 • Penn State/USA

SPG

BPG

3rd Year Pro

PERSONAL: Wrote a children's book, Lamar's Climb, that traces his path from Philadelphia to State College and was illustrated by children and young adults with Down syndrome...2019-20 Senior CLASS All-America Second Team selection while at Penn State for his achievements on and off the court.

	•			•	7.0		~			•	. • /•		- / 0	
2022-23	21	17	6.6	4.0	0.7	0.43	3	0.43	23.	0	.419	.3	11	.654
Career	124	30	5.5	2.8	0.7	0.4	6	0.32	16.	1	.466	.2	67	.704
	POIN	ITS			REB	AST	E	3LK	STI					
	10	+	20+	30+	10+	10+		3+	3+		DBL-D	BL	TPL	-DBL
2022-23	6				1			1	1		1			
Career	20)	1		2	-		2	4		2			
RECENT GAMES	S													
OPPONENT	W/L	MIN	FG-A	3P-A	FT-A	OR	DR	TR	Α	PF	ST	TO	BS	PTS
12/31 at CHI	W	19:45	1-6	0-3	0-0	0	4	4	1	1	0	1	1	2
12/29 at IND	L	21:22	3-8	1-3	0-2	3	3	6	2	0	0	1	1	7
12/26 vs. BKN	L	22:41	2-7	2-4	0-0	1	0	1	1	0	1	3	0	6
12/23 vs. TOR	L	14:55	3-6	0-2	0-3	2	2	4	1	2	0	1	0	6
12/21 vs. MIL	W					Ina	active	- Injury						

APG

Injury List — Missed 3 games due to Illness; Non-Covid (11/25, 11/27, 11/28); Missed 1 game due to Illness; Non-Covid Related (11/30); Missed 3 games due to Right Knee; Soreness (12/17, 12/19, 12/21)

•		2022 - 23 NIGNS	CAREER HIGHS
	PTS	18 at DAL 12/14/22	23 at UTA 1/12/22
	FGM	8 at DAL 12/14/22	10 at UTA 1/12/22
	FGA	15 at DAL 12/14/22	15 2 times
-	3FGM	2 4 times	2 7 times
	3FGA	6 at DAL 12/14/22	6 at DAL 12/14/22
	FTM	5 2 times	7 vs. SAS 3/19/21
s	FTA	6 vs. MIN 11/13/22	8 vs. SAS 3/19/21
,	OREB	3 2 times	4 2 times
	DREB	11 at DAL 12/14/22	11 at DAL 12/14/22
	TREB	11 at DAL 12/14/22	11 2 times
	ASTS	2 2 times	4 2 times
	STLS	3 vs. OKC 12/10/22	3 4 times
	BLKS	4 at MIL 11/16/22	4 at MIL 11/16/22
	MINS	38 at DAL 12/14/22	38 at DAL 12/14/22

- Recorded his second career double-double with a season-high 18 points on 8-15 (.533) shooting from the field, a career-high tying 11 rebounds and two assists in 38 minutes on Dec. 14 at DAL. It was the third time in his career with 18+ points and second time grabbing 10+ rebounds.
- Contributed 12 points on 3-5 (.600) shooting from the field in 28 minutes on Nov. 23 vs. POR.
- Chipped in 10 points, five rebounds and a career-high four blovks in 34 minutes on Nov. 16 at MIL.
- Contributed a season-high 15 points on 5-10 (.500) shooting from the field, six rebounds and one block in a season-high 30 minutes during his first start of the season on Nov. 13 vs. MIN.
- **2021-22:** Appeared in 63 games (13 starts) with Cleveland, averaging 6.1 points on .489 shooting from the field and 2.6 rebounds in 16.1 minutes. Scored 10+ points 11 times and 20+ points on one occasion last season.
- 🛡 Recorded a career-high 23 points on 10-15 (.667) shooting from the field, seven rebounds and two steals in 30 minutes at Utah on Jan. 12, 2022







#32 Dean Wade

Forward - 6-9 - 219lbs - 11/20/1996 - Kansas State/USA

4th Year Pro

PERSONAL: Full name is Dean Jackson Wade...graduated in May 2019 with a bachelor's degree in social science...father, Jay, lettered one season on the Kansas State football team...mother, Trish, played volleyball and basketball at Barton Community College and is in the school's Hall of Fame...has an older sister, Teresa, who an all-state volleyball player at St. John and the 2010 Class 1A State Division I MVP.

	GP	GS	PPG	RPG	APG	SPG	BPG	MPG	FG%	3FG ^o	% FT%
2022-23	17	9	6.4	4.1	1.0	0.71	0.35	24.1	.452	.411	.692
Career	143	56	5.4	3.2	1.0	0.55	0.27	18.7	.448	.371	.711
	POIN	TS			REB	AST	BLK	STL			
	10+		20+	30+	10+	10+	3+	3+	DBL-D	BL	TPL-DBL
2022-23	3		1		1			1	-		
Career	29		2		4		2	8	2		

5													
W/L	MIN	FG-A	3P-A	FT-A	OR	DR	TR	Α	PF	ST	TO	BS	PTS
W					In	active -	- Injury						
L					In	active ·	- Injury						
L					In	active -	- Injury						
L					In	active -	- Injury						
W					In	active ·	- Injury						
	W/L W L L	W/L MIN W L L L	W/L MIN FG-A W L L L	W/L MIN FG-A 3P-A W L L L L L L L C C C	W/L MIN FG-A 3P-A FT-A W L L L	W/L MIN FG-A 3P-A FT-A OR W In <	W/L MIN FG-A 3P-A FT-A OR DR W Inactive Inactive Inactive L Inactive Inactive L Inactive Inactive	W/L MIN FG-A 3P-A FT-A OR DR TR W Inactive - Injury L Inactive - Injury L Inactive - Injury L Inactive - Injury L Inactive - Injury	W/L MIN FG-A 3P-A FT-A OR DR TR A W Inactive - Injury Inactive - Injury L Inactive - Injury Inactive - Injury	W/L MIN FG-A 3P-A FT-A OR DR TR A PF W Inactive - Injury Inactive - Injury L Inactive - Injury Inactive - Injury	W/L MIN FG-A 3P-A FT-A OR DR TR A PF ST W Inactive - Injury L Inactive - Injury L Inactive - Injury	W/L MIN FG-A 3P-A FT-A OR DR TR A PF ST TO W Inactive - Injury Inactive - Injury L Inactive - Injury L Inactive - Injury	W/L MIN FG-A 3P-A FT-A OR DR TR A PF ST TO BS W Inactive - Injury L Inactive - Injury L Inactive - Injury L Inactive - Injury L Inactive - Injury

Injury List — Missed 6 games due to Right Knee; Soreness (11/11, 11/13, 11/16, 11/18, 11/20, 11/21); Missed 13 games due to Left Shoulder; Sprain (12/4, 12/6, 12/9, 12/10, 12/12, 12/14, 12/16, 12/17, 12/21, 12/23, 12/26, 12/29, 12/31)

6		2022-23 HIGHS	CAREER HIGHS
2	PTS	22 vs. NYK 10/30/22	22 vs. NYK 10/30/22
<u> </u>	FGM	8 vs. NYK 10/30/22	8 2 times
	FGA	11 vs. NYK 10/30/22	14 2 times
	3FGM	6 vs. NYK 10/30/22	6 2 times
	3FGA	8 vs. NYK 10/30/22	11 vs. PHI 4/1/21
	FTM	4 vs. WAS 10/23/22	4 2 times
s	FTA	5 vs. WAS 10/23/22	5 3 times
o	OREB	2 2 times	5 vs. GSW 11/18/21
	DREB	10 at MIL 11/25/22	10 3 times
	TREB	12 at MIL 11/25/22	12 3 times
	ASTS	3 vs. NYK 10/30/22	5 vs. GSW 11/18/21
	STLS	3 vs. PHI 11/30/22	3 8 times
	BLKS	1 6 times	3 2 times
	MINS	39 at BOS 10/28/22	40 vs. GSW 11/18/21

NOTES:

- 🛡 Tallied seven points, a career-high tying 12 rebounds, two assists, one steal and one block in 36 minutes on Nov. 25 at MIL.
- Chipped in a CAREER-HIGH 22 points on 8-11 (.727) shooting from the field, including 6-8 (.750) shooting from beyond the arc, four rebounds and three assists in 33 minutes on Oct. 30 vs. NYK.
- 🔻 Tallied 12 PTS on 4-7 (.571) shooting from beyond the arc, 3 REB and 1 STL in 30 MIN during his first start of the season on Oct. 26 vs. ORL.
- 🛡 Contributed a season-high 12 points on 3-4 (.750) shooting from the field, three rebounds, two assists and one block in 21 minutes off the bench on Oct. 23 vs. WAS

APG SPG RPG MPG FG% 3FG%

- **2021-22:** Appeared in 51 games (career-high 28 starts) with Cleveland...averaged 5.3 points on .456 shooting from the field and 2.9 rebounds in 19.2 minutes. Scored 10+ points 11 times, including one double-double on the season.
- Recorded a season-high 17 points twice; on Nov. 18 vs. Golden State, recorded 17 points (7-13, .538), nine rebounds and five assists in a career-high 40 minutes and on Dec. 26 vs. TOR finished with 17 points, three rebounds, two assists and one steal in 28 minutes
- 🤍 Made a season-high four three-pointers twice (4-7 3FG on Jan. 24 vs. NYK and 4-5 3FG on Jan. 30 at DET)



#9 Dylan Windler

Guard/Forward - 6-6 - 199lbs - 09/22/1996 - Belmont/USA

3rd Year Pro

26 at BOS 1/24/21

PERSONAL: 2018-19 Male Scholar Athlete of the Year by the Division I-AAA Athletics Directors Association with his 3.74 GPA...championship golfer in high school, conference and county champion and state qualifier...majored in Accounting...has one sibling, Corey...lists Kevin Durant, James Harden, Phil Mickelson as favorite athletes...four-year letter-winner at Perry Meridian High School for head coach Brent Keck...late bloomer in basketball who developed into one of the top players in the state of Indiana...2015 IBCA/Subway Boys' Basketball All-State...named to prestigious Indiana North-South All-Star Classic roster...averaged 27.3 points and 10.2 rebounds per game as a senior, led all Indiana players in scoring and rebounding for classification.

MINS

	5	00	110	IN O	AI O	01 0	DI 0	IIII O	1 0 /0	JI (3/0 11/0		2022-23 HIGHS	CAREER HIGHS
			** No	Games P	layed 202	22-23 Reg	ular Seaso	on **				PTS	_	15 vs. ATL 2/23/21
Career	81	0	3.3	2.4	0.8	0.41	0.19	12.0	.412	.32	.800	FGM	_	5 vs. ATL 2/23/21
	POIN	ITS			REB	AST	BLK	STL					_	
	10	_	20+	30+	10+	10+	3+	3+	DBL-D	RI	TPL-DBL	FGA	-	10 at POR 2/12/21
2022-23									DDE-D	DL	11 5-005	3FGM	-	5 vs. ATL 2/23/21
Career	6				1			1	1			3FGA	-	7 at POR 2/12/21
					- '			<u> </u>	ı			FTM		4 2 times
RECENT GAMES	3											FTA	_	4 4 times
OPPONENT	W/L	MIN	FG-A	3P-A	FT-A	OR D	OR TR	A PI	F ST	TO	BS PTS	OREB		3 4 times
12/31 at CHI	W					Inact	tive - Injury	/					-	
12/29 at IND	L					Inact	tive - Injury	/				DREB	-	9 vs. ORL 3/28/22
12/26 vs. BKN	L					Inact	tive - Injury	/				TREB		10 at POR 2/12/21
12/23 vs. TOR	L					Inact	tive - Injury	/				ASTS	-	4 2 times
12/21 vs. MIL	W					Inact	tive - Injury	/				STLS	-	3 at PHI 2/27/21
Injury List — Mis												BLKS		2 2 times

Injury List — Missed 35 games due to Right Ankle; Sprain (10/19, 10/22, 10/23, 10/26, 10/28, 10/30, 11/4, 11/6, 11/7 11/9, 11/11, 11/13, 11/16, 11/18, 11/20, 11/21, 11/23, 11/25, 11/27, 11/28, 11/30, 12/2, 12/4, 12/6, 12/9, 12/10, 12/12, 12/14, 12/16, 12/17, 12/21, 12/23, 12/26, 12/29, 12/31)

- 2021-22: Appeared in 50 games with Cleveland, averaging 2.2 points and 1.8 rebounds in 9.2 minutes.
- Recorded a season-high 13 points (4-5 FG, 3-3 3FG), three assists and one steal in 21 minutes on Nov. 3, 2021 versus Portland.





NO.	PLAYER	POS.	HT.	WT.	BIRTHDATE	PRIOR TO NBA/HOME COUNTRY	NBA EXP.
31	Jarrett Allen	С	6-11	248	04/21/1998	Texas/USA	6th
21	Mamadi Diakite*	F	6-9	224	01/21/1997	Virginia/Guinea	3rd
10	Darius Garland	G	6-1	186	01/26/2000	Vanderbilt/USA	4th
3	Caris LeVert	G	6-6	205	08/25/1994	Michigan/USA	7th
33	Robin Lopez	С	7-0	280	04/01/1988	Stanford/USA	15th
0	Kevin Love	F	6-8	247	09/07/1988	UCLA/USA	15th
45	Donovan Mitchell	G	6-3	215	09/07/1996	Louisville/USA	6th
4	Evan Mobley	F/C	7-0	215	06/18/2001	USC/USA	2nd
15	Isaiah Mobley*	F	6-10	240	09/24/1999	USC/USA	R
19	Raul Neto	G	6-2	180	05/19/1992	UCAM Murcia (Spain)/Brazil	8th
35	Isaac Okoro	G	6-6	225	01/26/2001	Auburn/USA	3rd
16	Cedi Osman	F	6-7	230	04/08/1995	Anadolu Efes (Turkey)/Macedonia/Turkey	6th
13	Ricky Rubio	G	6-3	190	10/21/1990	FC Barcelona (Spain)/Spain	12th
8	Lamar Stevens	F	6-8	225	07/09/1997	Penn State/USA	3rd
32	Dean Wade	F	6-9	219	11/20/1996	Kansas State/USA	4th
9	Dylan Windler	G/F	6-6	199	09/22/1996	Belmont/USA	3rd

^{*}Player under two-way contract

STAFF

HEAD COACH

J.B. Bickerstaff (Minnesota)

ASSOCIATE HEAD COACH

Greg Buckner (Clemson)

ASSISTANT COACHES

Antonio Lang (Duke) Luke Walton (Arizona) Sidney Lowe (North Carolina State) J.J. Outlaw (Villanova) Dan Geriot (Richmond)

SR. DIRECTOR, PLAYER HEALTH/HEAD ATHLETIC TRAINER

Stephen Spiro (Temple)

HEAD STRENGTH AND CONDITIONING COORDINATOR

Derek Millender (South Alabama)

PRONUNCIATION GUIDE

Mamadi Diakite (MAH-mah-dee dee-ah-KEE-tay); Raul Neto (Hah-OOL Nett-oh); Isaac Okoro (oh-CORE-oh); Cedi Osman (JED-e AUSS-min)





BY CAVALIERS	AN INDIVIDUAL	BY OPPONENT
46 PTS, Darius Garland: (CLE L, 117-125) vs. Brooklyn, 12/26/22	Scored 30+ points	32 PTS/32 PTS, Kevin Durant/Kyrie Irving: (CLE L, 117-125) vs. Brooklyn, 12/26/22
46 PTS, Darius Garland: (CLE L, 117-125) vs. Brooklyn, 12/26/22	Scored 40+ points	45 PTS, Giannis Antetokounmpo: (CLE W, 114-106) vs. Milwaukee, 12/21/22
51 PTS, Darius Garland: (CLE L, 124-129) vs. Minnesota, 11/13/22	Scored 50+ points	50 PTS, Jamal Murray: (CLE L, 103-120) vs. Denver, 02/19/21
15 REB, Jarrett Allen: (CLE W, 100-99 (OT)) vs. Dallas, 12/17/22	Had 15+ Rebounds	18 REB, Domantas Sabonis: (CLE L, 95-106) vs. Sacramento, 12/09/22
20 REB, Jarrett Allen: (CLE L, 117-119) @ LA Clippers, 11/07/22	Had 20+ Rebounds	23 REB, Clint Capela: (CLE L, 118-121) vs. Atlanta, 12/31/21
25 REB, Anderson Varejão: (CLE W, 87-81 (OT)) vs. Orlando, 01/02/14	Had 25+ Rebounds	26 REB, Jayson Williams: (CLE W, 85-74) @ Brooklyn, 11/13/97
17 AST, Darius Garland: (CLE L, 120-131) vs. LA Lakers, 03/21/22	Had 15+ assists	17 AST, Russell Westbrook: (CLE L, 105-120) @ Washington, 05/14/21
22 AST, Andre Miller: (CLE L, 91-94) vs. Philadelphia, 12/15/01	Had 20+ assists	20 AST, Russell Westbrook: (CLE L, 124-148) vs. Oklahoma City, 01/20/18
8 BLK, Evan Mobley: (CLE W, 112-88) @ Detroit, 11/04/22	Had 5+ Blocks	6 BLK, Myles Turner: (CLE L, 126-135) @ Indiana, 12/29/22
11 BLK, Larry Nance: (CLE W, 104-96) vs. New York, 01/07/89	Had 10+ Blocks	10 BLK, Calvin Booth: (CLE W, 104-96) @ Oklahoma City, 01/13/04
5 STL, Darius Garland: (CLE W, 132-122 (2OT)) vs. Charlotte, 11/18/22	Had 5+ Steals	5 STL, Ayo Dosunmu: (CLE W, 103-102) @ Chicago, 12/31/22
10 FGM, Caris LeVert: (CLE W, 103-102) @ Chicago, 12/31/22	Made 10+ Field Goals	10 FGM/10 FGM, Buddy Hield/Tyrese Haliburton: (CLE L, 126-135) @ Indiana, 12/29/22
17 FGM, Donovan Mitchell: (CLE W, 116-102) vs. LA Lakers, 12/06/22	Made 15+ Field Goals	17 FGM, Giannis Antetokounmpo: (CLE W, 114-106) vs. Milwaukee, 12/21/22
23 FGM, LeBron James: (CLE W, 130-122) @ Washington, 11/03/17	Made 20+ Field Goals	21 FGM, Jamal Murray: (CLE L, 103-120) vs. Denver, 02/19/21
8 3FGM, Donovan Mitchell: (CLE W, 118-112) vs. Indiana, 12/16/22	Made 7+ 3-Pointers	7 3FGM, Kyrie Irving: (CLE L, 117-125) vs. Brooklyn, 12/26/22
11 3FGM, Kevin Love: (CLE W, 103-102) @ Chicago, 12/31/22	10+ 3-Pointer Attempts	11 3FGM, Kyrie Irving: (CLE L, 117-125) vs. Brooklyn, 12/26/22
15 FTM, Donovan Mitchell: (CLE W, 114-106) vs. Milwaukee, 12/21/22	Made 15+ Free Throws	17 FTM, Joel Embiid: (CLE L, 108-112) vs. Philadelphia, 04/03/22
24 FTM, LeBron James: (CLE L, 92-98) @ Miami, 03/12/06	Made 20+ Free Throws	23 FTM, Dwyane Wade: (CLE L, 89-92) @ Miami, 02/01/07
5 FB, Isaac Okoro: (CLE W, 95-93) vs. New York, 01/24/22	Made 5+ Fast Breaks	6 FB, Jaylen Brown: (CLE L, 103-141) @ Boston, 01/24/21
* Never Has Happened *	10+ Fast Break Attempts	* Never Has Happened *
7 TO, Donovan Mitchell: (CLE W, 103-102) @ Chicago, 12/31/22	5+ Turnovers	5 TO, Pascal Siakam: (CLE L, 107-118) vs. Toronto, 12/23/22
10 FD, Jarrett Allen: (CLE W, 110-102) vs. Oklahoma City, 12/10/22	10+ Fouls Drawn	10 FD, Giannis Antetokounmpo: (CLE W, 114-106) vs. Milwaukee, 12/21/22
209.1 OR, Dean Wade: (CLE L, 106-112) vs. Boston, 03/04/20	200+ Offensive Rating	218.0 OR, Tony Bradley: (CLE L, 113-126) vs. Utah, 03/02/20
* Never Has Happened *	200+ Defensive Rating	* Never Has Happened *
17 FGM/11 FGM, Donovan Mitchell/Jarrett Allen: (CLE W, 116-102) vs. LA Lakers, 12/06/22	Two Players with 10+ Field Goals Made	10 FGM/10 FGM, Buddy Hield/Tyrese Haliburton: (CLE L, 126-135) @ Indiana, 12/29/22
8 3FGM/8 3FGM/6 3FGM, Donovan Mitchell/Kevin Love/Dean Wade: (CLE W, 121-108) vs. New York, 10/30/22	Two Players with 5+ 3-Pointers Made	6 3FGM/5 3FGM, Tyrese Haliburton/Buddy Hield: (CLE L, 126-135) @ Indiana, 12/29/22
11 PTS, 10 REB, 14 AST, Darius Garland: (CLE W, 111-91) @ Utah, 01/12/22	Had a triple-double	21 PTS, 10 REB, 10 AST, James Harden: (CLE L, 108-112) vs. Philadelphia, 04/03/22
29 PTS, 22 REB, Jarrett Allen: (CLE W, 102-101) @ Charlotte, 02/04/22	Had a 20/20 game	21 PTS, 20 REB, Domantas Sabonis: (CLE L, 102-111) vs. Indiana, 05/10/21
1st period, Donovan Mitchell: (CLE W, 114-96) vs. Portland, 11/23/22	Had a four-point play A TEAM	3rd period, Fred VanVleet: (CLE L, 107-118) vs. Toronto, 12/23/22
126 PTS, (CLE L, 126-135) @ Indiana, 12/29/22	Scored 120+ points	135 PTS, (CLE L, 126-135) @ Indiana, 12/29/22
132 PTS, (CLE W, 132-122 (2OT)) vs. Charlotte, 11/18/22	Scored 130+ points	135 PTS, (CLE L, 126-135) @ Indiana, 12/29/22
144 PTS, (CLE W, 144-99) vs. Toronto, 12/26/21	Scored 140+ points	141 PTS, (CLE L, 105-141) vs. Portland, 05/05/21
154 PTS, (CLE W, 154-153 (4OT)) vs. LA Lakers, 01/29/80	Scored 150+ points	153 PTS, (CLE W, 154-153 (4OT)) vs. LA Lakers, 01/29/80
614 (43-70), (CLE W, 122-99) vs. Utah, 12/19/22	Shot .600+ from the field	.616 (53-86), (CLE L, 115-135) vs. Toronto, 04/10/21
23 PTS, (CLE W, 122-99) vs. Utah, 12/19/22	Won by 20+ points	24 PTS, (CLE L, 107-131) @ Atlanta, 03/31/22
32 PTS, (CLE W, 128-96) @ Chicago, 10/22/22	Won by 30+ points	36 PTS, (CLE L, 105-141) vs. Portland, 05/05/21
43 PTS, (CLE W, 110-67) vs. Philadelphia, 01/15/94	Won by 40+ points	41 PTS, (CLE L, 92-133) vs. LA Clippers, 02/09/20
68 PTS, (CLE W, 148-80) vs. Miami, 12/17/91	Won by 50+ points	55 PTS, (CLE L, 57-112) @ LA Lakers, 01/11/11
65 REB, (CLE W, 100-99 (OT)) vs. Dallas, 12/17/22	Had 60+ rebounds	63 REB, (CLE L, 81-92) @ New York, 12/04/22

01/0	

39 AST, (CLE W, 133-115) vs. Milwaukee, 04/10/22	Had 35+ assists	35 AST, (CLE W, 119-116 (OT)) vs. Denver, 03/18/22
41 AST, (CLE W, 122-100) vs. Detroit, 04/09/14	Had 40+ assists	43 AST, (CLE L, 94-141) @ Philadelphia, 12/07/19
50 FGM, (CLE L, 126-135) @ Indiana, 12/29/22	Made 50+ field goals	53 FGM, (CLE L, 120-131) vs. LA Lakers, 03/21/22
23 3FGM, (CLE W, 121-108) vs. New York, 10/30/22	Made 20+ 3-pointers	20 3FGM, (CLE L, 108-109) vs. Utah, 12/05/21
35 FTM, (CLE W, 105-94) vs. LA Clippers, 02/05/15	Made 35+ free throws	35 FTM, (CLE L, 108-112) vs. Philadelphia, 04/03/22
2nd OT, (CLE W, 132-122 (2OT)) vs. Charlotte, 11/18/22	Overtime Win	1st OT, (CLE L, 118-134 (OT)) vs. Phoenix, 05/04/21
2nd OT, (CLE W, 132-122 (2OT)) vs. Charlotte, 11/18/22	Double-Overtime Win	2nd OT, (CLE L, 139-148 (3OT)) vs. Brooklyn, 02/13/19
* Never Has Happened *	Triple-Overtime Win	3rd OT, (CLE L, 139-148 (3OT)) vs. Brooklyn, 02/13/19
4th OT, (CLE W, 154-153 (4OT)) vs. LA Lakers, 01/29/80	Quadruple-Overtime Win	4th OT, (CLE L, 129-131 (4OT)) vs. Portland, 10/18/74
	THE CAVALIERS (SINGLE-SEASON)	
12/14/2022 — 12/21/2022 (5)	Won 5 straight	-
11/11/2017 — 12/6/2017 (13)	Won 10 straight	-
12/10/2022 — 12/21/2022 (5)	Won 5 straight at home	-
11/7/2017 — 1/2/2018 (13)	Won 10 straight at home	-
1/19/2015 — 4/5/2015 (18)	Won 15 straight at home	-
2/9/2018 — 3/7/2018 (5)	Won 5 straight on road	-
* Never Has Happened *	Won 10 straight on road	-
* Never Has Happened *	Won 15 straight on road	-
11/7/2022 — 11/16/2022 (5)	Lost 5 straight	-
4/23/2021 — 5/10/2021 (11)	Lost 10 straight	-
4/28/2021 — 5/10/2021 (7)	Lost 5 straight at home	-
11/7/2022 — 11/25/2022 (5)	Lost 5 straight on road	-



CAVALIERS RECORD WHEN OVERALL HOME ROAD Outrebounded popponent 16-6 10-1 6-5 Outrebounded by opponent 6-8 5-3 1-5 Tied in Rebounding 1-0 1-0 0-0 Shooting better than opponent 8-9 5-3 3-6 Shooting same than opponent 0-0 0-0 0-0 More FTM than opponent 14-6 12-3 2-3 Less FTM than opponent 7-8 4-1 3-7 Same FTM than opponent 13-2 10-1 3-1 Less 3FGM than opponent 7-12 5-3 2-9 Same 3FGM than opponent 7-12 5-3 2-9 More assists than opponent 14-4 10-1 4-3 Less assists than opponent 6-9 4-3 2-6 Same assists than opponent 3-1 2-0 1-1 More turnovers than opponent 9-6 6-1 3-5 Less turnovers than opponent 11-8 8-3 3-5 Same turnovers t				
Outrebounded by opponent Tied in Rebounding 1-0 1-0 1-0 0-0 Shooting better than opponent Shooting worse than opponent 15-5 11-1 44 Shooting worse than opponent 8-9 5-3 3-6 Shooting same than opponent 0-0 0-0 0-0 0-0 More FTM than opponent 14-6 12-3 2-3 Less FTM than opponent 7-8 4-1 3-7 Same FTM than opponent 13-2 0-0 0-0 0-0 0-0 0-0 0-0 0-0 0-0 0-0 0	CAVALIERS RECORD WHEN	OVERALL		ROAD
Tied in Rebounding 1-0 1-0 0-0 Shooting better than opponent 15-5 11-1 4-4 Shooting worse than opponent 8-9 5-3 3-6 Shooting same than opponent 0-0 0-0 0-0 More FTM than opponent 7-8 4-1 3-7 Same FTM than opponent 2-0 0-0 2-0 More 3FGM than opponent 2-0 0-0 2-0 More 3FGM than opponent 3-12 10-1 3-1 Less 3FGM than opponent 7-12 5-3 2-9 Same 3FGM than opponent 3-0 1-0 2-0 More assists than opponent 3-0 1-0 2-0 More assists than opponent 3-0 1-0 2-0 More assists than opponent 14-4 10-1 4-3 Less assists than opponent 6-9 4-3 2-6 Same assists than opponent 3-1 2-0 1-1 More turnovers than opponent 11-8 8-3 3-5 Same turnovers than opponent 3-0 2-0 1-0 Bench outscores opponent bench 10-3 7-1 3-2 Opponent bench outscores CLE 12-10 8-3 4-7 Bench scoring equal 1-1 1-0 0-1 Scoring less than 80 points 0-2 0-0 0-2 Scoring between 80-89 points 0-2 0-1 Opponent scores less than 80 Opponent scores less than 80 Opponent scores less than 80 Opponent scores between 80-89 3-0 2-0 1-0 Opponent scores between 80-89 3-0 2-0 1-0 Opponent scores between 80-89 3-0 2-0 1-0 Opponent scores between 80-89 0-90 0-90 0-90 0-90 0-90 0-90 0-90	Outrebounding opponent			
Shooting better than opponent 15-5 11-1 4-4 Shooting worse than opponent 8-9 5-3 3-6 Shooting same than opponent 0-0 0-0 0-0 0-0 0-0 0-0 0-0 0-0 0-0 0-	Outrebounded by opponent			
Shooting worse than opponent Shooting worse than opponent Shooting worse than opponent Shooting same than opponent Shooting same than opponent Shooting same than opponent Sess FTM than opponent Same STGM than opponent Same STGM than opponent Same STGM than opponent Same assists than opponent Same turnovers than opponent Scoring equal Scoring less than 80 points Scoring less than 80 points Scoring between 80-89 points Scoring between 80-89 points Scoring between floo-109 Scoring floor more points Track Scoring floor floor Scoring floor floor Scoring floor Scoring floor Scoring floor Scoring floor Scoring floor Scoring floor Scor	Tied in Rebounding	1-0	1-0	0-0
Shooting same than opponent 0-0 0-0 0-0 More FTM than opponent 14-6 12-3 2-3 Less FTM than opponent 7-8 4-1 3-7 Same FTM than opponent 2-0 0-0 2-0 More 3FGM than opponent 7-12 5-3 2-9 Same 3FGM than opponent 3-0 1-0 2-0 More assists than opponent 6-9 4-3 2-6 Same assists than opponent 3-1 2-0 1-1 More turnovers than opponent 9-6 6-1 3-5 Less turnovers than opponent 11-8 8-3 3-5 Same turnovers than opponent 3-0 2-0 1-0 Bench outscores opponent bench 10-3 7-1 3-2 Opponent bench outscores opponent bench 10-3 7-1 3-2 Opponent bench outscores CLE 12-10 8-3 4-7 Bench scoring equal 1-1 1-0 0-1 Scoring less than 80 points 0-2 0-0 0-2 <				
More FTM than opponent	Shooting worse than opponent			
Less FTM than opponent 7-8 4-1 3-7 Same FTM than opponent 2-0 0-0 0-0 2-0 More 3FGM than opponent 13-2 10-1 3-1 Less 3FGM than opponent 7-12 5-3 2-9 Same 3FGM than opponent 3-0 1-0 2-0 More assists than opponent 3-0 1-0 2-0 More assists than opponent 6-9 4-3 2-6 Same assists than opponent 3-1 2-0 1-1 Less assists than opponent 3-1 2-0 1-1 More turnovers than opponent 11-8 8-3 3-5 Same turnovers than opponent 11-0 8-3 4-7 Bench outscores opponent bench 10-3 7-1 3-2 Opponent bench outscores CLE 12-10 8-3 4-7 Bench scoring equal 1-1 1-0 0-1 Scoring less than 80 points 0-0 0-0 0-0 Scoring between 80-89 points 0-2 0-1 0-1 Scoring between 90-99 points 0-2 0-1 0-1 Scoring between 100-109 5-4 2-1 3-3 Scoring 110 or more points 17-6 13-2 4-4 Opponent scores less than 80 Opponent scores less than 80 Opponent scores between 80-89 3-0 2-0 1-0 Opponent scores between 80-89 3-0 2-0 1-0 Opponent scores between 90-99 8-1 5-0 3-1 Opponent scores between 100-109 8-4 6-1 2-3	Shooting same than opponent	0-0	0-0	0-0
Same FTM than opponent 2-0 0-0 2-0 More 3FGM than opponent 13-2 10-1 3-1 Less 3FGM than opponent 7-12 5-3 2-9 Same 3FGM than opponent 3-0 1-0 2-0 More assists than opponent 6-9 4-3 2-6 Same assists than opponent 3-1 2-0 1-1 More turnovers than opponent 9-6 6-1 3-5 Less turnovers than opponent 11-8 8-3 3-5 Same turnovers than opponent 3-0 2-0 1-0 Bench outscores opponent bench 10-3 7-1 3-2 Opponent bench outscores CLE 12-10 8-3 4-7 Bench scoring equal 1-1 1-0 0-1 Scoring less than 80 points 0-0 0-0 0-0 Scoring between 80-89 points 0-2 0-1 0-1 Scoring between 90-99 points 0-2 0-1 0-1 Scoring between 90-99 points 0-2 0-1 0-1 S	More FTM than opponent			
More 3FGM than opponent Less 3FGM than opponent T-12 Same assists than opponent T-14 Less assists than opponent T-14 Less assists than opponent T-15 Same assists than opponent T-16 Same assists than opponent T-17 Same turnovers than opponent T-18 Same turnovers than opponent T-18 Same turnovers than opponent T-19 Same turnovers than opponent T-19 Same turnovers than opponent T-19 Same turnovers than opponent T-10 Same turnovers than opponent T-16 Same turnovers than opponent T-17 Same turnovers than opponent T-18 Same turnovers than opponent T-19 Same turnovers than op	Less FTM than opponent			
Less 3FGM than opponent 7-12 5-3 2-9 Same 3FGM than opponent 3-0 1-0 2-0 More assists than opponent 14-4 10-1 4-3 Less assists than opponent 6-9 4-3 2-6 Same assists than opponent 3-1 2-0 1-1 More turnovers than opponent 9-6 6-1 3-5 Less turnovers than opponent 11-8 8-3 3-5 Same turnovers than opponent 11-0 8-3 4-7 Bench outscores opponent bench 10-3 7-1 3-2 Opponent bench outscores CLE 12-10 8-3 4-7 Bench scoring equal 1-1 1-0 0-1 Scoring less than 80 points 0-0 0-0 0-0 Scoring between 80-89 points 0-2 0-0 0-2 Scoring between 90-99 points 0-2 0-1 0-1 Scoring between 100-109 5-4 2-1 3-3 Scoring 110 or more points 17-6 13-2 4-4 Opponent scores less than 80 0-0 0-0 0-0 0-0 Opponent scores less than 80 0-9 8-1 5-0 3-1 Opponent scores between 80-89 3-0 2-0 1-0 Opponent scores between 90-99 8-1 5-0 3-1 Opponent scores between 100-109 8-4 6-1 2-3	Same FTM than opponent	2-0	0-0	2-0
Same 3FGM than opponent 3-0 1-0 2-0 More assists than opponent 6-9 4-3 2-6 Same assists than opponent 3-1 2-0 1-1 More turnovers than opponent 3-1 2-0 1-1 More turnovers than opponent 9-6 6-1 3-5 Less turnovers than opponent 11-8 8-3 3-5 Same turnovers than opponent 3-0 2-0 1-0 Bench outscores opponent bench 10-3 7-1 3-2 Opponent bench outscores CLE 12-10 8-3 4-7 Bench scoring equal 1-1 1-0 0-1 Scoring less than 80 points 0-0 0-0 0-0 Scoring between 80-89 points 0-2 0-1 0-1 Scoring between 90-99 points 0-2 0-1 0-1	More 3FGM than opponent			
More assists than opponent	Less 3FGM than opponent		5-3	
Less assists than opponent 6-9 4-3 2-6 Same assists than opponent 3-1 2-0 1-1 More turnovers than opponent 9-6 6-1 3-5 Less turnovers than opponent 11-8 8-3 3-5 Same turnovers than opponent 11-1 8-1 3-2 Opponent bench outscores opponent bench 10-3 7-1 3-2 Opponent bench outscores CLE 12-10 8-3 4-7 Bench scoring equal 1-1 1-0 0-1 Scoring less than 80 points 0-0 0-0 0-0 0-0 Scoring between 80-89 points 0-2 0-0 0-2 Scoring between 90-99 points 0-2 0-1 0-1 Scoring between 100-109 5-4 2-1 3-3 Scoring 110 or more points 17-6 13-2 4-4 Opponent scores less than 80 0-0 0-0 0-0 0-0 0-0 Opponent scores between 80-89 3-0 2-0 1-0 Opponent scores between 80-89 3-0 2-0 1-0 Opponent scores between 90-99 8-1 5-0 3-1 Opponent scores between 100-109 8-4 6-1 2-3	Same 3FGM than opponent	3-0	1-0	2-0
Same assists than opponent 3-1 2-0 1-1 More turnovers than opponent 9-6 6-1 3-5 Less turnovers than opponent 11-8 8-3 3-5 Same turnovers than opponent 3-0 2-0 1-0 Bench outscores opponent bench 10-3 7-1 3-2 Opponent bench outscores CLE 12-10 8-3 4-7 Bench scoring equal 1-1 1-0 0-1 Scoring less than 80 points 0-0 0-0 0-0 Scoring between 80-89 points 0-2 0-0 0-2 Scoring between 90-99 points 0-2 0-1 0-1 Scoring between 100-109 5-4 2-1 3-3 Scoring 110 or more points 17-6 13-2 4-4 Opponent scores less than 80 0-0 0-0 0-0 Opponent scores between 80-89 3-0 2-0 1-0 Opponent scores between 80-89 3-0 2-0 1-0 Opponent scores between 80-89 3-0 2-0 3-1	More assists than opponent	14-4	10-1	4-3
More turnovers than opponent Less turnovers than opponent 11-8 8-3 3-5 Same turnovers than opponent 11-8 8-3 3-5 Same turnovers than opponent 10-3 1-0 Bench outscores opponent bench 10-3 7-1 3-2 Opponent bench outscores CLE 12-10 8-3 4-7 Bench scoring equal 1-1 1-0 0-1 Scoring less than 80 points 0-0 0-0 0-0 0-0 Scoring between 80-89 points 0-2 0-1 0-1 0-1 Scoring between 90-99 points 0-2 0-1 0-1 0-1 0-1 0-1 0-1 0-1 0-1 0-1 0-1	Less assists than opponent	6-9	4-3	2-6
Less turnovers than opponent 11-8 8-3 3-5 Same turnovers than opponent 3-0 2-0 1-0 Bench outscores opponent bench 10-3 7-1 3-2 Opponent bench outscores CLE 12-10 8-3 4-7 Bench scoring equal 1-1 1-0 0-1 Scoring less than 80 points 0-0 0-0 0-0 0-0 Scoring between 80-89 points 0-2 0-0 0-2 Scoring between 90-99 points 0-2 0-1 0-1 Scoring between 100-109 5-4 2-1 3-3 Scoring 110 or more points 17-6 13-2 4-4 Opponent scores less than 80 0-0 0-0 0-0 0-0 0-0 Opponent scores between 80-89 3-0 2-0 1-0 Opponent scores between 80-89 8-1 5-0 3-1 Opponent scores between 100-109 8-4 6-1 2-3	Same assists than opponent	3-1	2-0	1-1
Same turnovers than opponent 3-0 2-0 1-0 Bench outscores opponent bench Opponent bench outscores CLE 12-10 8-3 4-7 Bench scoring equal 1-1 1-0 0-1 Scoring less than 80 points 0-0 0-0 0-0 Scoring between 80-89 points 0-2 0-0 0-2 Scoring between 90-99 points 0-2 0-1 0-1 Scoring between 100-109 5-4 2-1 3-3 Scoring 110 or more points 17-6 13-2 4-4 Opponent scores less than 80 0-0 0-0 0-0 Opponent scores between 80-89 3-0 2-0 1-0 Opponent scores between 90-99 8-1 5-0 3-1 Opponent scores between 100-109 8-4 6-1 2-3	More turnovers than opponent	9-6	6-1	3-5
Bench outscores opponent bench 10-3 7-1 3-2 Opponent bench outscores CLE 12-10 8-3 4-7 Bench scoring equal 1-1 1-0 0-1 Scoring less than 80 points 0-0 0-0 0-0 0-0 Scoring between 80-89 points 0-2 0-0 0-2 Scoring between 90-99 points 0-2 0-1 0-1 Scoring between 100-109 5-4 2-1 3-3 Scoring 110 or more points 17-6 13-2 4-4 Opponent scores less than 80 0-0 0-0 0-0 0-0 Opponent scores between 80-89 3-0 2-0 1-0 Opponent scores between 90-99 8-1 5-0 3-1 Opponent scores between 90-99 8-1 5-0 3-1 Opponent scores between 90-99 8-1 5-0 3-1 Opponent scores between 100-109 8-4 6-1 2-3	Less turnovers than opponent			
Opponent bench outscores CLE 12-10 8-3 4-7 Bench scoring equal 1-1 1-0 0-1 Scoring less than 80 points 0-0 0-0 0-0 Scoring between 80-89 points 0-2 0-0 0-2 Scoring between 90-99 points 0-2 0-1 0-1 Scoring between 100-109 5-4 2-1 3-3 Scoring 110 or more points 17-6 13-2 4-4 Opponent scores less than 80 0-0 0-0 0-0 Opponent scores between 80-89 3-0 2-0 1-0 Opponent scores between 90-99 8-1 5-0 3-1 Opponent scores between 100-109 8-4 6-1 2-3	Same turnovers than opponent	3-0	2-0	1-0
Bench scoring equal 1-1 1-0 0-1 Scoring less than 80 points 0-0 0-0 0-0 Scoring between 80-89 points 0-2 0-1 0-1 Scoring between 90-99 points 0-2 0-1 0-1 Scoring between 100-109 5-4 2-1 3-3 Scoring 110 or more points 17-6 13-2 4-4 Opponent scores less than 80 0-0 0-0 0-0 Opponent scores between 80-89 3-0 2-0 1-0 Opponent scores between 90-99 8-1 5-0 3-1 Opponent scores between 100-109 8-4 6-1 2-3	Bench outscores opponent bench	10-3		3-2
Scoring less than 80 points 0-0 0-0 0-0 Scoring between 80-89 points 0-2 0-0 0-2 Scoring between 90-99 points 0-2 0-1 0-1 Scoring between 100-109 5-4 2-1 3-3 Scoring 110 or more points 17-6 13-2 4-4 Opponent scores less than 80 0-0 0-0 0-0 Opponent scores between 80-89 3-0 2-0 1-0 Opponent scores between 90-99 8-1 5-0 3-1 Opponent scores between 100-109 8-4 6-1 2-3	Opponent bench outscores CLE			
Scoring between 80-89 points 0-2 0-0 0-2	Bench scoring equal	1-1	1-0	0-1
Scoring between 90-99 points 0-2 0-1 0-1 Scoring between 100-109 5-4 2-1 3-3 Scoring 110 or more points 17-6 13-2 4-4 Opponent scores less than 80 0-0 0-0 0-0 Opponent scores between 80-89 3-0 2-0 1-0 Opponent scores between 90-99 8-1 5-0 3-1 Opponent scores between 100-109 8-4 6-1 2-3	Scoring less than 80 points	0-0	0-0	0-0
Scoring between 100-109 5-4 2-1 3-3 Scoring 110 or more points 17-6 13-2 4-4 Opponent scores less than 80 0-0 0-0 0-0 Opponent scores between 80-89 3-0 2-0 1-0 Opponent scores between 90-99 8-1 5-0 3-1 Opponent scores between 100-109 8-4 6-1 2-3	Scoring between 80-89 points			
Scoring 110 or more points 17-6 13-2 4-4 Opponent scores less than 80 0-0 0-0 0-0 Opponent scores between 80-89 3-0 2-0 1-0 Opponent scores between 90-99 8-1 5-0 3-1 Opponent scores between 100-109 8-4 6-1 2-3	Scoring between 90-99 points		0-1	
Opponent scores less than 80 0-0 0-0 0-0 Opponent scores between 80-89 3-0 2-0 1-0 Opponent scores between 90-99 8-1 5-0 3-1 Opponent scores between 100-109 8-4 6-1 2-3	Scoring between 100-109	5-4		3-3
Opponent scores between 80-89 3-0 2-0 1-0 Opponent scores between 90-99 8-1 5-0 3-1 Opponent scores between 100-109 8-4 6-1 2-3	Scoring 110 or more points	17-6	13-2	4-4
Opponent scores between 90-99 8-1 5-0 3-1 Opponent scores between 100-109 8-4 6-1 2-3	Opponent scores less than 80			
Opponent scores between 100-109 8-4 6-1 2-3	Opponent scores between 80-89			
	Opponent scores between 90-99			
Opponent scores 110 or more 4-9 3-3 1-6	Opponent scores between 100-109		6-1	
	Opponent scores 110 or more	4-9	3-3	1-6

NUMBER OF TIMES RECORDING	POINTS 10+	20+	30+	REB 10+	AST 10+	BLK 3+	STL 3+	DD	TD
Jarrett Allen	21	7		18	-	3	1	14	-
Mamadi Diakite									
Darius Garland	28	14	3		8		4	8	
Caris LeVert	20	7	1	1			1	1	
Robin Lopez	1								
Kevin Love	10	3		4	1			4	
Donovan Mitchell	32	26	16	1	1		5	2	
Evan Mobley	31	7		13		3	1	11	
saiah Mobley									
Raul Neto	1								
saac Okoro	8					1	1		
Cedi Osman	16	3		1			3	1	
Ricky Rubio									
Lamar Stevens	6			1		1	1	1	
Dean Wade	3	1		1			1		
Dylan Windler									

	PTS	REB	AST	BLK	STL	MIN
Jarrett Allen	1	16		19	4	5
Mamadi Diakite				2		
Darius Garland	8		26		9	10
Caris LeVert	5	1	4	4	6	5
Robin Lopez				2		
Kevin Love		4	1	1		
Donovan Mitchell	24		11	4	16	11
Evan Mobley	2	15	1	16	6	4
saiah Mobley						
Raul Neto					3	
saac Okoro				5	7	
Cedi Osman		1		2	3	1
Ricky Rubio						
amar Stevens		2		2	1	1
Dean Wade	-	1		2	1	
Dylan Windler						

STARTING LINE	UPS						
LAST USED	GAME	FORWARD	FORWARD	CENTER	GUARD	GUARD	RECORD
10/19	at Raptors	Donovan Mitchell	Evan Mobley	Jarrett Allen	Darius Garland	Caris LeVert	0-1
10/23	vs. Wizards	Caris LeVert	Evan Mobley	Jarrett Allen	Donovan Mitchell	Isaac Okoro	2-0
10/30	vs. Knicks	Evan Mobley	Dean Wade	Jarrett Allen	Caris LeVert	Donovan Mitchell	3-0
11/4	at Pistons	Evan Mobley	Dean Wade	Jarrett Allen	Caris LeVert	Isaac Okoro	1-0
11/11	at Warriors	Caris LeVert	Evan Mobley	Jarrett Allen	Darius Garland	Donovan Mitchell	2-3
11/13	vs. Timberwolves	Kevin Love	Lamar Stevens	Evan Mobley	Darius Garland	Caris LeVert	0-1
11/16	at Bucks	Caris LeVert	Lamar Stevens	Evan Mobley	Darius Garland	Donovan Mitchell	0-1
11/25	at Bucks	Evan Mobley	Dean Wade	Jarrett Allen	Darius Garland	Donovan Mitchell	0-1
11/27	at Pistons	Evan Mobley	Dean Wade	Robin Lopez	Darius Garland	Donovan Mitchell	1-0
11/28	at Raptors	Isaac Okoro	Dean Wade	Evan Mobley	Darius Garland	Donovan Mitchell	0-1
11/30	vs. 76ers	Mamadi Diakite	Dean Wade	Evan Mobley	Darius Garland	Donovan Mitchell	1-0
2/2	vs. Magic	Lamar Stevens	Dean Wade	Evan Mobley	Darius Garland	Donovan Mitchell	1-0
2/4	at Knicks	Mamadi Diakite	Lamar Stevens	Evan Mobley	Darius Garland	Donovan Mitchell	0-1
12/10	vs. Thunder	Evan Mobley	Lamar Stevens	Jarrett Allen	Darius Garland	Caris LeVert	1-1
12/23	vs. Raptors	Evan Mobley	Isaac Okoro	Jarrett Allen	Darius Garland	Donovan Mitchell	3-1
12/29	at Pacers	Evan Mobley	Lamar Stevens	Jarrett Allen	Darius Garland	Donovan Mitchell	7-3
12/31	at Bulls	Kevin Love	Lamar Stevens	Jarrett Allen	Caris LeVert	Donovan Mitchell	1-0

11/13 11/16 11/27 through 11/28/22; 12/2 through 12/4/22 11/30 10/19 10/23 10/22 through 10/30/22 11/4 12/31 11/21 through 11/27/22	1 1 4 1 1 5 1
11/27 through 11/28/22; 12/2 through 12/4/22 11/30 10/19 10/23 10/22 through 10/30/22 11/4 12/31 11/21 through 11/27/22	1 4 1 1 1 5
11/30 10/19 10/23 10/22 through 10/30/22 11/4 12/31 11/21 through 11/27/22	4 1 1 1 5 1
10/19 10/23 10/22 through 10/30/22 11/4 12/31 11/21 through 11/27/22	1 1 1 5 1
10/23 10/22 through 10/30/22 11/4 12/31 11/21 through 11/27/22	1 1 5 1
10/22 through 10/30/22 11/4 12/31 11/21 through 11/27/22	1 5 1
11/4 12/31 11/21 through 11/27/22	5 1 1
12/31 11/21 through 11/27/22	1
11/21 through 11/27/22	1
12/26	4
	1
11/20; 11/23 through 11/30/22	6
12/9 through 12/12/22	3
11/4	1
11/13	1
12/9 through 12/12/22	3
12/31	1
11/2	1
12/29	1
10/19 through 11/25/22; 11/28 through 12/17/22; 12/21 through 12/31/22	35
11/27	1
11/25 through 11/28/22	3
11/30	1
12/17 through 12/21/22	3
11/11 through 11/21/22	6
12/4 through 12/17/22: 12/21 through 12/31/22	13
1214 allough 1211/122, 12/21 allough 12/01/22	35
	12/17 through 12/21/22





		CLEVELAND CAVALIERS		OPPONENTS
Points	51	Darius Garland vs. MIN 11/13/2022	45	Giannis Antetokounmpo vs. MIL 12/21/2022
Points in a Quarter	27	Darius Garland (4th) vs. MIN 11/13/2022	16	Giannis Antetokounmpo (4th) vs. MIL 12/21/2022
onits in a Quarter	ZI	Danus Ganana (4th) vs. Willy 11/13/2022	16	Karl-Anthony Towns (3rd) vs. MIN 11/13/2022
			16	Jayson Tatum (2nd) at BOS 10/28/2022
			16	Paolo Banchero (4th) vs. ORL 10/26/2022
oints in a Half	32	Darius Garland (2nd) vs. MIN 11/13/2022	25	Stephen Curry (2nd) at GSW 11/11/2022
ield Goals	17	Donovan Mitchell vs. LAL 12/06/2022	17	Giannis Antetokounmpo vs. MIL 12/21/2022
ield Goal Attempts	31	Darius Garland vs. MIN 11/13/2022	32	Terry Rozier vs. CHA 11/18/2022
eld Goal Percentage	1.000	Isaac Okoro (4-4) at IND 12/29/2022	1.000	Walker Kessler (5-5) vs. UTA 12/19/2022
ela Obari ercentage	1.000	1344C OKO10 (4-4) 41 114D 12/23/2022	1.000	Drew Eubanks (5-5) vs. POR 11/23/2022
PT Field Goal	10	Darius Garland vs. MIN 11/13/2022	7	Kyrie Irving vs. BKN 12/26/2022
r i i leiu Goai	10	Dunus Ganana vs. Will V 11/10/2022	7	Brook Lopez at MIL 11/16/2022
PT FG Attempts	15	Donovan Mitchell vs. IND 12/16/2022	16	Terry Rozier vs. CHA 11/18/2022
1110 Attempts	15	Darius Garland vs. MIN 11/13/2022	10	Terry Nozici va. OTIA TT/T0/2022
PT FG Percentage	1.000	Evan Mobley (2-2) at DET 11/27/2022	1.000	Aleksej Pokusevski (3-3) vs. OKC 12/10/2022
11101 creentage	1.000	Caris LeVert (2-2) at TOR 10/19/2022	1.000	Monte Morris (3-3) vs. WAS 10/23/2022
ree Throws	15	Donovan Mitchell vs. MIL 12/21/2022	11	Giannis Antetokounmpo vs. MIL 12/21/2022
ee mows	15	DOHOVAIT WINCHEIL VS. WILL 12/21/2022	11	Domantas Sabonis at SAC 11/09/2022
ee Throw Attempts	16	Donovan Mitchell vs. MIL 12/21/2022	16	Giannis Antetokounmpo vs. MIL 12/21/2022
ee Throw Percentage	1.000	Darius Garland (8-8) vs. IND 12/16/2022	1.000	Taurean Prince (10-10) vs. MIN 11/13/2022
fensive Rebounds	1.000	Evan Mobley at GSW 11/11/2022	1.000	Zach Collins at SAS 12/12/2022
ilelisive Neboulius	0	Evan Mobiley at GSVV 11/11/2022	6	Charles Bassey at SAS 12/12/2022
			6	Isaiah Hartenstein at NYK 12/04/2022
			6	Nick Richards vs. CHA 11/18/2022
			6	Mitchell Robinson vs. NYK 10/30/2022
efensive Rebounds	16	Jarrett Allen at LAC 11/07/2022	13	Domantas Sabonis vs. SAC 12/09/2022
elelisive Reboullus	10	Janett Allen at LAC 11/01/2022	13	LeBron James vs. LAL 12/06/2022
otal Rebounds	20	Jarrett Allen at LAC 11/07/2022	18	Domantas Sabonis vs. SAC 12/09/2022
ssists	12	Darius Garland vs. DAL 12/17/2022	14	Tyrese Haliburton vs. IND 12/16/2022
SSISIS	12	Darius Garland vs. DAL 12/17/2022 Darius Garland vs. POR 11/23/2022	14	Tyrese Haliburton vs. IND 12/16/2022
	12	Darius Garland at LAC 11/07/2022		
	12	Darius Garland vs. BOS 11/02/2022		
	12			
teals	5	Donovan Mitchell vs. NYK 10/30/2022 Darius Garland vs. CHA 11/18/2022	_	A D
	5 8		5 6	Ayo Dosunmu at CHI 12/31/2022 Myles Turner at IND 12/29/2022
ocks	8	Evan Mobley at DET 11/04/2022	•	
4	40.42	Darius Carland us CHA 44/40/0000	6	Brook Lopez at MIL 11/25/2022
linutes	48:13	Darius Garland vs. CHA 11/18/2022	48:46	Terry Rozier vs. CHA 11/18/2022
pints in Paint	24	Evan Mobley at LAC 11/07/2022	28	Giannis Antetokounmpo vs. MIL 12/21/2022
econd Chance Points	10	Darius Garland vs. MIN 11/13/2022	9	Nick Richards vs. CHA 11/18/2022
ast Break Points	11	Darius Garland vs. BKN 12/26/2022	11	O.G. Anunoby at TOR 11/28/2022
	11	Donovan Mitchell at LAC 11/07/2022		

CAVALIERS HIGHS	CAVALIERS LOWS	CATEGORY	OPPONENTS HIGHS	OPPONENTS LOWS
132 (2) vs. CHA 11/18/2022	81 at NYK 12/04/2022	Points	135 at IND 12/29/2022	85 vs. PHI 11/30/2022
38 vs. ATL 11/21/2022	16 at NYK 12/04/2022	Points/1st Qtr.	40 vs. MIN 11/13/2022	14 vs. CHA 11/18/2022
44 vs. PHI 11/30/2022	15 vs. BOS 11/02/2022	Points/2nd Qtr.	41 at BOS 10/28/2022	15 vs. MIA 11/20/2022
70 at CHI 10/22/2022	43 (2) at NYK 12/04/2022	Points/1st Half	75 at BOS 10/28/2022	39 at DET 11/04/2022
36 vs. MIA 11/20/2022	10 at MIL 11/25/2022	Points/3rd Qtr.	37 vs. MIN 11/13/2022	16 at LAL 11/06/2022
10 vs. MIN 11/13/2022	15 vs. SAC 12/09/2022	Points/4th Qtr.	36 at IND 12/29/2022	15 (2) vs. NYK 10/30/2022
74 vs. MIN 11/13/2022	38 (2) at NYK 12/04/2022	Points/2nd Half	71 at IND 12/29/2022	36 at LAL 11/06/2022
0 -+ IND 42/20/2022	20 -t NIVIZ 12/04/2022	Field Goals	40 -t IND 40/00/0000	20 -t DAI 42/44/2022
i0 at IND 12/29/2022	29 at NYK 12/04/2022		48 at IND 12/29/2022	29 at DAL 12/14/2022
00 vs. BOS 11/02/2022	70 (2) vs. UTA 12/19/2022	Field Goal Attempts	110 vs. CHA 11/18/2022	66 vs. SAC 12/09/2022
614 vs. UTA 12/19/2022	.349 at NYK 12/04/2022	Field Goal Percentage	.573 vs. BKN 12/26/2022	.373 at DET 11/04/2022
23 vs. NYK 10/30/2022	5 at SAS 12/12/2022	3-PT Field Goal	19 (2) at IND 12/29/2022	5 at NYK 12/04/2022
50 vs. NYK 10/30/2022	19 vs. ATL 11/21/2022	3-PT FG Attempts	49 vs. DAL 12/17/2022	21 at CHI 12/31/2022
593 at CHI 10/22/2022	.184 at TOR 11/28/2022	3-PT FG Percentage	.613 at IND 12/29/2022	.167 vs. LAL 12/06/2022
		· · · · · · · · · · · · · · · · · · ·		
2 at LAL 11/06/2022	8 vs. PHI 11/30/2022	Free Throws	30 at SAC 11/09/2022	8 (2) vs. ORL 12/02/2022
39 vs. MIN 11/13/2022	9 vs. ORL 12/02/2022	Free Throw Attempts	35 at SAC 11/09/2022	12 vs. ORL 12/02/2022
.000 vs. ORL 12/02/2022	.591 vs. DAL 12/17/2022	Free Throw Percentage	1.000 vs. POR 11/23/2022	.500 vs. NYK 10/30/2022
7 at IND 12/29/2022	3 vs. ATL 11/21/2022	Offensive Rebounds	19 at SAS 12/12/2022	2 at SAC 11/09/2022
I3 vs. CHA 11/18/2022	23 vs. BKN 12/26/2022	Defensive Rebounds	44 vs. BOS 11/02/2022	19 vs. MIA 11/20/2022
1 (2) vs. DAL 12/17/2022	33 (2) vs. BKN 12/26/2022	Total Rebounds	54 at NYK 12/04/2022	24 at SAC 11/09/2022
3 vs. NYK 10/30/2022	12 at MIL 11/25/2022	Assists	34 vs. IND 12/16/2022	14 (2) at CHI 12/31/2022
1 vs. LAL 12/06/2022	3 (2) at DET 11/27/2022	Steals	15 (2) at CHI 12/31/2022	2 at DAL 12/14/2022
5 at BOS 10/28/2022	11 (2) at SAS 12/12/2022	Fouls	29 vs. CHA 11/18/2022	9 vs. ORL 12/02/2022
1 vs. UTA 12/19/2022	6 at DAL 12/14/2022	Turnovers	20 at NYK 12/04/2022	8 at IND 12/29/2022
3 at DET 11/04/2022	1 (3) vs. MIA 11/20/2022	Blocks	9 (2) at MIL 11/25/2022	1 vs. PHI 11/30/2022
2 at IND 12/29/2022	32 vs. NYK 10/30/2022	Points in Paint	64 vs. NYK 10/30/2022	24 at DET 11/04/2022
5 (2) at CHI 12/31/2022	4 (2) vs. UTA 12/19/2022	Second Chance Points	24 vs. UTA 12/19/2022	2 at CHI 12/31/2022
9 vs. UTA 12/19/2022	0 at SAC 11/09/2022	Fast Break Points	28 vs. NYK 10/30/2022	0 at DAL 12/14/2022
33 vs. PHI 11/30/2022	0 at NYK 12/04/2022	Biggest Lead	26 vs. TOR 12/23/2022	0 (2) at DAL 12/14/2022
66 at CHI 10/22/2022	10 vs. POR 11/23/2022	Bench Points	55 (2) vs. IND 12/16/2022	9 vs. DAL 12/17/2022
28 (3) vs. MIA 11/20/2022	8 (2) vs. DAL 12/17/2022	Points Off Turnovers	35 vs. CHA 11/18/2022	4 vs. LAL 12/06/2022



TEAM RECORD				
	RECORD	HOME	ROAD	ОТ
OVERALL	23-14	16-4	7-10	5-0
ATLANTIC	4-5	3-2	1-3	2-0
CENTRAL	6-3	2-0	4-3	-
SOUTHEAST	6-0	6-0		2-0
EASTERN	16-8	11-2	5-6	4-0
SOUTHWEST	2-1	1-0	1-1	1-0
NORTHWEST	3-1	3-1		
PACIFIC	2-4	1-1	1-3	
WESTERN	7-6	5-2	2-4	1-0

TEAM WINN	IING & LOSING	STRE	AKS																					
LONG:	OVERALL							HOM	E							RO	٩D							
Win	10/22/2022 — 1	1/6/20	22 (8)					11/18	/2022	<u>— 12</u>	6/2022	2 (7)				10/2	2/202	² 2 —	11/6/2	022 (4	1)			
Loss	11/7/2022 — 11/16/2022 (5)							12/23/2022 — 12/26/2022 (2)					11/7	7/2022	2 - 1	1/25/2	022 (5)						
*showing most re																								
AFTER 37 G	AMES: W23, L1	4																						
MARGIN		1	2	3	4	5	6	7	8	9	10	11	12	13	14	15	16	17	18	19	20	21	22	23
Won By:		3					1		3	1	2	2	1	1	2	1			1					1
Lost By:		1	1	1		2		1	1	1		3	1			2								
MARGIN		24	25	26	27	28	29	30	31	32	33	34	35	36	37	38	39	40	41	42	43	44	45	46

AT START OF:	OVERALL	HOME	ROAD	FG%:	OVERALL	HOME	ROAD
2nd-Ahead:	16-4	13-0	3-4	-44%	5-6	4-1	1-5
-Behind:	7-9	3-4	4-5	45-49%	6-3	4-2	2-1
-Tied:	0-1	0-0	0-1	50-54%	6-5	4-1	2-4
3rd-Ahead:	17-4	13-0	4-4	55-59%	3-0	1-0	2-0
-Behind:	6-8	3-3	3-5	+60%	3-0	3-0	0-0
-Tied:	0-2	0-1	0-1				
4th-Ahead:	18-3	13-1	5-2				
-Behind:	5-11	3-3	2-8				
-Tied:	0-0	0-0	0-0				



TEAM TOTALD	ном	- 414/4	v TTI	LACTICAME	TEAM TOPNO	ПОМЕ	AMAN	TTI	LAST CAME	PLAYER TREND	номе	AMAN		LAST CAME
TEAM TREND <4 Cavaliers w/ 10+ pts	2-0	0-2		vs. MIL 12/21/22	TEAM TREND Cavaliers shoot 50.0% or better	HOME 8-1	4-3		@ IND 12/29/22	Kevin Love w/25+ pts	1-0	0-0	1-0	vs. NYK 10/30/22
4+ Cavaliers w/ 10+ pts	14-4			@ CHI 12/31/22	Opp shoots 50.0% or better	1-4	1-4		@ IND 12/29/22	Kevin Love w/20+ pts	1-0	2-0	3-0	@ CHI 12/31/22
5+ Cavaliers w/ 10+ pts	9-3	5-5		-	Cavaliers shoot 45.0% or better	12-2	5-5		@ CHI 12/31/22	Kevin Love w/15+ pts	1-0	3-1		@ CHI 12/31/22
6+ Cavaliers w/ 10+ pts	4-1	3-1		@ IND 12/29/22	Cavaliers shoot 44.0% or below	4-1	1-5		vs. DAL 12/17/22	Kevin Love w/10+ pts	2-2	4-2		~
7+ Cavaliers w/ 10+ pts	1-1	0-1	1-2		Cavaliers shoot 40.0% or below	0-0	0-3		@ NYK 12/4/22	Kevin Love w/10+ REB	2-0	2-0		vs. UTA 12/19/22
8+ Cavaliers w/ 10+ pts	0-0	0-0		@ IND 12/23/22	Opp shoots 45.0% or better	6-4			@ CHI 12/31/22	Kevin Love w/10+ asts	0-0	1-0	1-0	
Cavaliers no 20+ pt scorer	0-0	0-1		vs. TOR 12/23/22	Opp shoots 40.0% or below	3-0	2-0		vs. UTA 12/19/22	Kevin Love w/3+ 3FGM	3-2	3-1		@ CHI 12/31/22
Opp no 20+ pt scorer	2-0	2-0				13-4			@ CHI 12/31/22	Kevin Love w/3+ 3FGW Kevin Love w/double-double	1-0	3-0		vs. ORL 12/2/22
	12-0			@ CHI 12/31/22	Cavaliers w/10+ 3-pointers made	11-4				Cedi Osman w/20+ pts	3-0	0-0		vs. UTA 12/19/22
2+ Cavaliers w/20+ pt scorer	6-3	2-6		~	Opp w/10+ 3-pointers made Cavaliers w/15+ 3-pointers made	4-1	2-1		@ IND 12/29/22 vs. UTA 12/19/22	Cedi Osman w/15+ pts	4-1	2-1		vs. UTA 12/19/22 vs. UTA 12/19/22
2+ Opp w/20+ pt scorer 3+ Cavaliers w/20+ pt scorer	7-0	0-2		vs. UTA 12/19/22	Opp w/15+ 3-pointers made	1-3	0-6		@ IND 12/29/22	Cedi Osman w/10+ pts	6-4	4-2		@ CHI 12/31/22
3+ Opp w/20+ pt scorer	2-2	0-2			Cavaliers 3FG% 40.0% or better	6-1	3-4	9-5	@ IND 12/29/22	Cedi Osman w/10+ REB	1-0	0-0		~
	8-2			vs. BKN 12/26/22		3-4	0-8			Cedi Osman w/3+ 3FGM	4-1	2-1		
Cavaliers w/30+ pt scorer	4-2			vs. BKN 12/26/22	Opp 3FG% 40.0% or better Cavaliers FT% 80.0 or better	9-1	4-6		@ IND 12/29/22 vs. BKN 12/26/22	Cedi Osman w/3+ stls	0-1	0-2		@ CHI 12/31/22
Opp w/30+ pt scorer	5-1	1-1				9-1	3-4				1-0	0-0		vs. SAC 12/9/22
All 5 Starters w/10+ pts	0-0	0-3		vs. TOR 12/23/22	Opp FT% 80.0 or better	3-2	1-1		@ IND 12/29/22	Cedi Osman w/double-double	0-1	0-0		vs. MIA 11/20/22
Opp 5 Starters w/10+ pts	5-1	3-1		@ SAC 11/9/22	Cavaliers FT% below 70.0	5-1	2-2		@ CHI 12/31/22	Darius Garland w/50+ pts	0-1	0-0		vs. MIN 11/13/22
2+ reserves w/10+ pts	4-1	2-5		@ CHI 12/31/22	Opp FT% below 70.0	8-2	2-2		vs. MIL 12/21/22	Darius Garland w/45+ pts	1-2	0-0		vs. BKN 12/26/22
Opp 2+ reserves w/10+ pts	0-0	2-3		vs. BKN 12/26/22	Cavaliers FTM >= Opp FTA					Darius Garland w/40+ pts	1-2			vs. BKN 12/26/22
3+ reserves w/10+ pts			2-1	Ū	Opp FTM >= Cavaliers FTA	4-0	2-4	6-4	@ IND 12/29/22	Darius Garland w/35+ pts		0-0		vs. BKN 12/26/22
Opp 3+ reserves w/10+ pts	1-0	0-0		vs. IND 12/16/22	Cavaliers FG% >= Opp FG%	11-1	3-3	14-4	vs. TOR 12/23/22	Darius Garland w/30+ pts	1-2	0-0		vs. BKN 12/26/22
Cavaliers <20 pts. in 1st qtr	4-0	1-1		vs. DAL 12/17/22	Opp FG% >= Cavaliers FG%	4-3	3-6		@ CHI 12/31/22	Darius Garland w/25+ pts	4-2	0-0		vs. BKN 12/26/22
Opp <20 pts. in 1st qtr	4-0	2-0		vs. DAL 12/17/22	Cavaliers w/30+ FTA	3-3	3-0		vs. BKN 12/26/22	Darius Garland w/20+ pts	9-2	1-2		vs. BKN 12/26/22
Cavaliers w/30+ pts in 1st qtr	6-1	3-4		@ IND 12/29/22	Opp w/30+ FTA	0-2	1-2		vs. SAC 12/9/22	Darius Garland w/15+ pts	12-4			@ IND 12/29/22
Opp w/30+ pts in 1st qtr	3-4	3-3			Cavaliers w/20+ asts	15-4			@ CHI 12/31/22	Darius Garland w/10+ pts	13-4			@ IND 12/29/22
Cavaliers under 50 pts 1st half	0-2	0-3		vs. BKN 12/26/22	Opp w/20+ asts	9-4			@ IND 12/29/22	Darius Garland w/10+ FTA	0-2	1-0		vs. BKN 12/26/22
Opp under 50 pts 1st half	8-1	2-2			Cavaliers w/25+ asts	7-1	3-4	10-5	@ IND 12/29/22	Darius Garland w/10+ asts	5-0	1-2		vs. DAL 12/17/22
Cavaliers 50+ pts 1st half	16-2			@ CHI 12/31/22	Opp w/25+ asts	6-3	1-6		@ IND 12/29/22	Darius Garland w/3+ 3FGM	5-3	1-2		vs. BKN 12/26/22
Opp 50+ pts 1st half	8-3	5-8		@ CHI 12/31/22	Cavaliers w/30+ asts	2-0	2-0		vs. MIA 11/20/22	Darius Garland w/3+ stls	3-0	0-1		vs. DAL 12/17/22
Cavaliers 60+ pts in 1st half	7-0	4-4		Ū	Opp w/30+ asts	1-1	0-1		vs. IND 12/16/22	Darius Garland w/double-double	5-0	1-2		vs. DAL 12/17/22
Opp 60+ pts in 1st half	3-3	2-5		@ IND 12/29/22	Cavaliers asts >= Opp asts	10-1	4-3		@ CHI 12/31/22	Evan Mobley w/25+ pts	0-0	0-1	0-1	@ LAC 11/7/22
Cavaliers lead by 10+ pts	14-0			@ CHI 12/31/22	Opp asts >= Cavaliers asts	4-3	2-6		vs. BKN 12/26/22	Evan Mobley w/20+ pts	3-0	1-3	4-3	vs. OKC 12/10/22
Opp leads by 10+ pts	4-4	3-7		vs. BKN 12/26/22	Cavaliers w/12 or fewer TOs	8-2	2-5		@ IND 12/29/22	Evan Mobley w/15+ pts	10-1	3-6	13-7	vs. DAL 12/17/22
Games decided by 10+ points	11-2			vs. TOR 12/23/22	Opp w/12 or fewer TOs	3-0	2-5	5-5	@ IND 12/29/22	Evan Mobley w/10+ pts	14-3	5-9	19-12	@ IND 12/29/22
Games decided by 4-9 points	3-2	2-3	5-5		Cavaliers w/20+ TOs	1-0	1-0	2-0	@ CHI 12/31/22	Evan Mobley w/15+ REB	1-0	0-1	1-1	@ TOR 11/28/22
Games decided by 3 or less points	2-0	1-3		@ CHI 12/31/22	Opp w/20+ TOs	0-0	0-1	0-1	@ NYK 12/4/22	Evan Mobley w/10+ REB	6-1	2-4	8-5	@ SAS 12/12/22
Both teams score 100+ pts	9-3	3-7	12-10	@ CHI 12/31/22	Cavaliers TO >= Opp TO	6-1	3-5	9-6	@ CHI 12/31/22	Evan Mobley w/3+ stls	0-0	0-1	0-1	@ MIL 11/25/22
Both teams under 100 pts	0-0	0-1	0-1	@ NYK 12/4/22	Opp TO >= Cavaliers TO	8-3	3-5	11-8	vs. BKN 12/26/22	Evan Mobley w/double-double	5-0	2-4	7-4	@ SAS 12/12/22
Cavaliers score under 100 pts	0-1	0-3	0-4	vs. SAC 12/9/22	Cavaliers w/50+ REB	10-1	7-8	17-9	@ CHI 12/31/22	Donovan Mitchell w/40+ pts	2-0	1-0	3-0	vs. IND 12/16/22
Opp scores under 100 pts	7-0	4-1	11-1	vs. UTA 12/19/22	Opp w/50+ REB	8-1	2-7	10-8	vs. MIL 12/21/22	Donovan Mitchell w/35+ pts	5-0	1-1	6-1	vs. MIL 12/21/22
Cavaliers score 100+ pts	16-3	7-7	23-10	@ CHI 12/31/22	Cavaliers REB >= Opp REB	10-1	6-5	16-6	@ CHI 12/31/22	Donovan Mitchell w/30+ pts	8-0	5-3	13-3	vs. MIL 12/21/22
Opp scores 100+ pts	9-4	3-9	12-13	@ CHI 12/31/22	Opp REB >= Cavaliers REB	5-3	1-5	6-8	vs. BKN 12/26/22	Donovan Mitchell w/25+ pts	11-0	5-7	16-7	@ IND 12/29/22
Cavaliers score 110+ pts	13-2	4-4	17-6	@ IND 12/29/22	Cavaliers w/10+ more REB than Opp	1-0	3-3	4-3	@ IND 12/29/22	Donovan Mitchell w/20+ pts	12-0	5-9	17-9	@ IND 12/29/22
Opp scores 110+ pts	3-3	1-6	4-9	@ IND 12/29/22	Opp w/10+ more REB than CLE	0-0	0-3	0-3	@ NYK 12/4/22	Donovan Mitchell w/15+ pts	13-1	6-9	19-10	@ CHI 12/31/22
Cavaliers tied or lead after the 3rd qtr	13-1	6-2	19-3	@ CHI 12/31/22	Cavaliers w/10+ stls	3-0	0-0	3-0	vs. LAL 12/6/22	Donovan Mitchell w/10+ pts	15-2	6-9	21-11	@ CHI 12/31/22
Cavaliers tied or lead at halftime	13-1	4-5	17-6	@ CHI 12/31/22	Opp w/10+ stls	2-2	3-2	5-4	@ CHI 12/31/22	Donovan Mitchell w/10+ FTA	2-0	2-0	4-0	vs. MIL 12/21/22
Cavaliers tied or lead after 1st qtr	14-0	4-5	18-5	@ IND 12/29/22	2+ Cavaliers w/double-double	7-0	3-3	10-3	vs. OKC 12/10/22	Donovan Mitchell w/10+ REB	0-0	0-1	0-1	@ GSW 11/11/22
Cavaliers trailing after the 3rd qtr	3-3	1-8	4-11	@ IND 12/29/22	2+ Opp w/double-double	5-1	1-1	6-2	vs. IND 12/16/22	Donovan Mitchell w/10+ asts	1-0	0-0	1-0	vs. NYK 10/30/22
Cavaliers trailing at halftime	3-3	3-5	6-8	vs. BKN 12/26/22	3+ Cavaliers w/double-double	1-0	0-0	1-0	vs. POR 11/23/22	Donovan Mitchell w/3+ 3FGM	11-2	3-6	14-8	@ IND 12/29/22
Cavaliers trailing after 1st qtr	2-4	3-5	5-9	@ CHI 12/31/22	3+ Opp w/double-double	0-1	0-0	0-1	vs. MIN 11/13/22	Donovan Mitchell w/3+ stls	3-1	1-0	4-1	@ CHI 12/31/22
1st game Back-to-Back	2-1	3-0	5-1	vs. IND 12/16/22	Cavaliers PITP >= Opp PITP	10-3	3-8	13-11	@ IND 12/29/22	Donovan Mitchell w/double-double	1-0	0-1	1-1	@ GSW 11/11/22
2nd game Back-to-Back	4-0	0-2	4-2	vs. DAL 12/17/22	Opp PITP >= Cavaliers PITP	5-1	4-1	9-2	@ CHI 12/31/22	Isaac Okoro w/15+ pts	0-1	0-0	0-1	vs. TOR 12/23/22
1st game after a win	12-2	3-5	15-7	vs. TOR 12/23/22	Cavaliers 2CP >= Opp 2CP	9-3	6-5	15-8	@ CHI 12/31/22	Isaac Okoro w/10+ pts	4-1	1-2	5-3	@ CHI 12/31/22
1st game after a loss	4-2	4-4	8-6	@ CHI 12/31/22	Opp 2CP >= Cavaliers 2CP	4-1	1-4	5-5	vs. TOR 12/23/22	Isaac Okoro w/3+ stls	1-0	0-0	1-0	vs. PHI 11/30/22
On Monday	2-1	0-3	2-4	vs. BKN 12/26/22	Cavaliers FB Pts >= Opp FB Pts	5-0	2-5	7-5	@ IND 12/29/22	Jarrett Allen w/20+ pts	5-0	1-1	6-1	vs. UTA 12/19/22
On Tuesday	1-0	0-0	1-0	vs. LAL 12/6/22	Opp FB Pts >= Cavaliers FB Pts	10-4	5-5	15-9	@ CHI 12/31/22	Jarrett Allen w/15+ pts	8-0	2-3	10-3	@ IND 12/29/22
On Wednesday	5-0	1-3	6-3	vs. MIL 12/21/22						Jarrett Allen w/10+ pts	9-2	4-6	13-8	@ IND 12/29/22
On Thursday	0-0	0-1	0-1	@ IND 12/29/22						Jarrett Allen w/10+ FTA	1-0	0-0	1-0	vs. OKC 12/10/22
On Friday	3-2	2-2	5-4	vs. TOR 12/23/22						Jarrett Allen w/15+ REB	2-0	0-1	2-1	vs. DAL 12/17/22
On Saturday	2-0	2-0	4-0	@ CHI 12/31/22						Jarrett Allen w/10+ REB	11-1	3-3	14-4	@ CHI 12/31/22
On Sunday	3-1	2-1	5-2	@ NYK 12/4/22						Jarrett Allen w/3+ stls	1-0	0-0	1-0	vs. LAL 12/6/22
January	0-0	0-0	0-0							Jarrett Allen w/double-double	8-1	2-3	10-4	@ IND 12/29/22
October	3-0	2-1	5-1	vs. NYK 10/30/22										
November	6-1	3-6	9-7	vs. PHI 11/30/22										

December

7-3 2-3 9-6 @ CHI 12/31/22



				SCORE	HOME	ROAD	TOTAL	CAVALIERS		CAVALIERS		CAVALIERS		OPPONENT		
DATE	OPPONENT	H-R	W-L	CLE-OPP	RECORD	RECORD	RECORD	HI SCORER	PT	HI REBR	RB	HI ASSISTS	AST	HI SCORER	PT	ATTEND
10/19/2022	at Raptors	R	L	105-108	0-0	0-1	0-1	D. Mitchell	31	J. Allen	10	D. Mitchell	9	P. Siakam	23	19,800
10/22/2022	at Bulls	R	w	128-96	0-0	1-1	1-1	D. Mitchell	32	K. Love	12	C. LeVert/D. Mitchell	8	Z. LaVine	23	21,089
10/23/2022	Wizards	Н	w	117-107	1-0	1-1	2-1	D. Mitchell	37	J. Allen	14	D. Mitchell/C. LeVert	4	B. Beal	27	19,432
10/26/2022	Magic	Н	w	103-92	2-0	1-1	3-1	E. Mobley	20	J. Allen	16	D. Mitchell	8	P. Banchero	29	0
10/28/2022	at Celtics	R	w	132-123	2-0	2-1	4-1	C. LeVert/D. Mitchell	41	J. Allen	11	C. LeVert	7	J. Brown/J. Tatum	32	19,156
10/30/2022	Knicks	Н	w	121-108	3-0	2-1	5-1	D. Mitchell	38	J. Allen	13	D. Mitchell	12	E. Fournier/J. Brunson	16	19,432
11/02/2022	Celtics	Н	w	114-113	4-0	2-1	6-1	D. Garland	29	J. Allen	14	D. Garland	12	J. Brown	30	19,432
11/04/2022	at Pistons	R	w	112-88	4-0	3-1	7-1	J. Allen	23	K. Love/E. Mobley	8	K. Love	10	C. Cunningham	19	18,744
11/06/2022	at Lakers	R	w	114-100	4-0	4-1	8-1	D. Mitchell	33	J. Allen	11	D. Garland	7	L. James	27	18,997
11/07/2022	at Clippers	R	L	117-119	4-0	4-2	8-2	D. Mitchell	30	J. Allen	20	D. Garland	12	P. George	26	16,516
11/09/2022	at Kings	R	L	120-127	4-0	4-3	8-3	D. Mitchell	38	C. LeVert	10	D. Garland	8	D. Sabonis	21	13,816
11/11/2022	at Warriors	R	L	101-106	4-0	4-4	8-4	D. Mitchell	29	E. Mobley	13	D. Mitchell	9	S. Curry	40	18,064
11/13/2022	Timberwolves	н	L	124-129	4-1	4-4	8-5	D. Garland	51	E. Mobley	13	D. Garland	6	D. Russell	30	19,432
11/16/2022	at Bucks	R	L	98-113	4-1	4-5	8-6	D. Mitchell/D. Garland	23	K. Love/E. Mobley	7	D. Garland	8	B. Lopez	29	17,341
11/18/2022	Hornets	Н	w	132-122	5-1	4-5	9-6	D. Garland	41	E. Mobley	18	D. Garland/D. Mitchell	6	K. Oubre Jr.	34	19,432
11/20/2022	Heat	н	w	113-87	6-1	4-5	10-6	D. Garland	25	C. Osman	12	D. Garland	7	B. Adebayo	21	19,432
11/21/2022	Hawks	Н	w	114-102	7-1	4-5	11-6	D. Mitchell	29	J. Allen	11	D. Mitchell/D. Garland	9	T. Young	25	19,432
11/23/2022	Trail Blazers	н	w	114-96	8-1	4-5	12-6	D. Mitchell	34	J. Allen	13	D. Garland	12	J. Nurkic	22	19,432
11/25/2022	at Bucks	R	1	102-117	8-1	4-6	12-7	D. Mitchell	29	D. Wade	12	D. Garland	3	G. Antetokounmpo	38	17,447
11/27/2022	at Pistons	R	w	102-117	8-1	5-6	13-7	D. Mitchell	32	E. Mobley	13	D. Garland	10	M. Bagley III	19	18,240
			I VV		8-1		13-8									19,800
11/28/2022	at Raptors	R H	W	88-100	9-1	5-7	14-8	D. Garland/E. Mobley	18	E. Mobley	15 8	D. Garland	10	O. Anunoby J. Embiid	20 19	19,800
11/30/2022	76ers	_	_	113-85				C. LeVert	_	E. Mobley	-				_	
12/02/2022	Magic	Н	W	107-96	10-1	5-7	15-8	D. Mitchell	34	E. Mobley	13	D. Garland	6	P. Banchero	22	19,432
12/04/2022	at Knicks	R	L	81-92	10-1	5-8	15-9	D. Mitchell	23	E. Mobley	10	D. Mitchell	5	J. Brunson	23	19,007
12/06/2022	Lakers	H	W	116-102	11-1	5-8	16-9	D. Mitchell	43	E. Mobley	12	D. Garland	11	L. James	21	19,432
12/09/2022	Kings	Н	L	95-106	11-2	5-8	16-10	C. LeVert	22	J. Allen/L. Stevens	8	C. LeVert/D. Garland	6	H. Barnes	20	19,432
12/10/2022	Thunder	Н	W	110-102	12-2	5-8	17-10	C. LeVert	22	E. Mobley	12	D. Garland	8	S. Gilgeous-Alexander	23	19,432
12/12/2022	at Spurs	R	L	111-112	12-2	5-9	17-11	D. Mitchell	28	E. Mobley	13	D. Garland	9	J. Richardson	24	13,434
12/14/2022	at Mavericks	R	W	105-90	12-2	6-9	18-11	D. Mitchell	34	L. Stevens	11	E. Mobley/D. Garland	6	L. Dončić	30	20,093
12/16/2022	Pacers	Н	W	118-112	13-2	6-9	19-11	D. Mitchell	41	E. Mobley	9	D. Garland	10	B. Mathurin	22	19,432
12/17/2022	Mavericks	Н	W	100-99	14-2	6-9	20-11	D. Mitchell	25	J. Allen	15	D. Garland	12	K. Walker	32	19,432
12/19/2022	Jazz	Н	W	122-99	15-2	6-9	21-11	D. Mitchell	23	J. Allen	11	D. Garland	8	L. Markkanen	24	19,432
12/21/2022	Bucks	Н	w	114-106	16-2	6-9	22-11	D. Mitchell	36	K. Love	9	D. Mitchell	6	G. Antetokounmpo	45	19,432
12/23/2022	Raptors	Н	L	107-118	16-3	6-9	22-12	D. Garland	17	E. Mobley	8	D. Garland	8	P. Siakam/O. Anunoby	26	19,432
12/26/2022	Nets	Н	L	117-125	16-4	6-9	22-13	D. Garland	46	J. Allen	11	D. Garland	8	K. Irving/K. Durant	32	19,432
12/29/2022	at Pacers	R	L	126-135	16-4	6-10	22-14	D. Mitchell	28	J. Allen	14	D. Garland	8	T. Haliburton	29	17,274
12/31/2022	at Bulls	R	w	103-102	16-4	7-10	23-14	C. LeVert	23	J. Allen	10	D. Mitchell	6	D. DeRozan	21	21,524
01/02/2023	Bulls	-	-	-	-	-	_	-			-	-	-			-
01/04/2023	Suns			-	_	_	_	_	_			_			-	-
01/06/2023	at Nuggets	-	-	_	-	_	_	_	-		_	_	-		_	-
01/08/2023	at Suns		-	_	_	_	_	_				_	-		_	-
01/10/2023	at Jazz		-	_	_	-	_	_				_	-	_	_	-
01/12/2023	at Trail Blazers		-	_	_	_	_	_				-	_		_	-
01/14/2023	at Timberwolves	-	-	_	_	_	_	_				_	-	_	_	-
01/16/2023	Pelicans	-	_	_	_	_	_	_		_	_	_	_	_	_	-
01/18/2023	at Grizzlies	-	-									-				-
01/10/2023		-	-	-	-	-	-	-		-	-	-	-	-	-	-
	Warriors	-	-	-	-	-	_	-		-	-	-	-	-	-	-
01/21/2023	Bucks	-	-	-	-	-	-	-			-	-	-		-	-
01/24/2023	at Knicks		-	-	-	-	-	-			-	-	-			-
01/26/2023	at Rockets	-	-	-	-	-	-	-			-		-			-
01/27/2023	at Thunder			-	-	-	-	-			-			-		-
01/29/2023	Clippers	-	-	-	-	-	-	-				-	-	-	-	-
01/31/2023	Heat	-	-	-	-	-	-	-		-		-		-		-
02/02/2023	Grizzlies	-		-	-	-	-	-				-		-		-
02/05/2023	at Pacers	-	-	-	-	-	-	-			-	-	-	-	-	-
02/06/2023	at Wizards	-	-	-	-	-	-	-	-			-		-		
02/08/2023	Pistons	-	-	-	-	-	-	-			-	-	-		-	-
02/10/2023	at Pelicans	-	-	-	-	-	-	-			-	-	-			1-
02/11/2023	Bulls	-	-	-	-	-	-	-				-		-		
02/13/2023	Spurs						-	-				-	-			
02/15/2023	at 76ers	-		-	-	-	-	-				-		-		-
02/23/2023	Nuggets	-	-	-	-	-	-	-	-		-	-	-	-		-
02/24/2023	at Hawks	-		-	-	-	-	-				-		-	-	-
02/26/2023	Raptors	-	-	-	-	-	-	-			-	-	-	-		
03/01/2023	at Celtics	-	-	-	-	-	-	-		-		-	-	-	-	-
03/04/2023	Pistons	-	-	-	-	-	-	-		-	-	-	-	-	-	-
03/06/2023	Celtics			-	-	-	-	-				-				
03/08/2023	at Heat	-	-	-	-	-	-	-	_		-	-	-	-	-	-
03/10/2023	at Heat	-		-	-	-	-	-				-	-	-		
03/12/2023	at Hornets	-	-	-	_	_	_	_	_		_	_	-	-	-	-
03/14/2023	at Hornets	-	-	-	_	-	-	-			_	-	_		-	-
03/14/2023	76ers	-	-	_	_	_	_	_		_	_	_	_	_	-	-
03/13/2023	Wizards							_		_		_				-
			_												_	
03/21/2023	at Nets	-	-	-	-	-	-	-			-	-	-	-	-	-
03/23/2023	at Nets	-	-	-	-	-	-	-	-	-	-	-	-	-	-	-
03/26/2023	Rockets	-	-	-	-	-	-	-	-	-	-	-	-	-	-	-
03/28/2023	at Hawks	-	-	-	-	-	-	-		-		-	-	-	-	
03/31/2023	Knicks	-	-	-	-	-	-	-	-			-	-	-		
04/02/2023	Pacers		-	-	-	-	-	-				-	-	-	-	-
04/04/2023	at Magic	-	-	-	-	-	-	-			-	-	-			-
04/06/2023	at Magic	-		-	-	-	-	-		-		-		-		-
			1	1		1	1	1	1	1		I	I	I	1	1
04/09/2023	Hornets		-	-	-									-		



							2022-23	REGULAR	SEASON	GAME-B	/-GAME S	TATS								
DATE	GAME	W/L	FG	FGA	PCT	3FG	3FGA	PCT	FT	FTA	PCT	OR	DR	REB	AST	PF	ST	TO	BS	PTS
10/19	Cavaliers	L	38	77	0.494	10	28	0.357	19	23	0.826	6	32	38	25	21	5	17	5	105
19,800	at Raptors	W	36 48	86 85	0.419	13 16	30 27	0.433	23 16	32 18	0.719	12 8	29 40	41	19 32	23 17	15 4	13 18	5	108 128
21,089	Cavaliers at Bulls	VV	34	84	0.365	7	29	0.593	21	25	0.840	10	25	35	19	19	12	10	7	96
10/23	Cavaliers	W	41	96	0.427	13	33	0.394	22	25	0.880	16	32	48	19	20	10	13	5	117
19,432	vs. Wizards		43	87	0.494	12	28	0.429	9	15	0.600	4	31	35	25	24	9	20	4	107
10/26	Cavaliers	W	36	87	0.414	10	33	0.303	21	30	0.700	12	31	43	25	22	6	13	3	103
10/00	vs. Magic	W	35 45	81 87	0.432	6 16	24 35	0.250 0.457	16 26	21 34	0.762 0.765	10	33	43 42	19 18	29 28	5	17 16	6	92 132
10/28 19,156	Cavaliers at Celtics	VV	45	82	0.517	13	33	0.457	26	32	0.765	5	29	34	28	27	9	19	2	123
10/30	Cavaliers	W	41	89	0.461	23	50	0.460	16	19	0.842	10	33	43	33	22	3	14	5	121
19,432	vs. Knicks		45	92	0.489	10	27	0.370	8	16	0.500	12	33	45	26	25	9	14	2	108
11/2	Cavaliers	W	42	100	0.420	11	39	0.282	19	24	0.792	9	42	51	24	23	6	11	4	114
19,432 11/4	vs. Celtics Cavaliers	W	38 44	93 81	0.409	11	41 26	0.268	26 13	27 16	0.963 0.813	8	37	52 47	26 30	24 15	5	14 19	9	113 112
18,744	at Pistons	- **	31	83	0.373	13	37	0.351	13	15	0.867	9	25	34	16	22	10	19	6	88
11/6	Cavaliers	W	37	84	0.440	8	32	0.250	32	36	0.889	9	39	48	19	20	7	14	6	114
18,997	at Lakers		40	87	0.460	8	27	0.296	12	21	0.571	10	33	43	24	26	4	17	4	100
11/7	Cavaliers	L	43 40	83 79	0.518	16 17	33 38	0.485	15 22	21 28	0.714	10 4	38 27	48	29 19	21	6 8	17	2	117
16,516 11/9	at Clippers Cavaliers	L	46	86	0.506	11	26	0.447	17	20	0.786 0.850	12	30	31 42	24	19 23	4	9	1	119 120
13,816	at Kings	-	40	76	0.526	17	39	0.436	30	35	0.857	2	22	24	30	20	12	9	4	127
11/11	Cavaliers	L	37	92	0.402	8	30	0.267	19	26	0.731	14	32	46	25	17	6	13	3	101
18,064	at Warriors		40	82	0.488	15	36	0.417	11	14	0.786	8	36	44	29	27	5	15	3	106
11/13	Cavaliers vs. Timberwolves	L	40 46	89 82	0.449 0.561	17 12	34 24	0.500 0.500	27 25	39 34	0.692 0.735	16 11	24 36	40 47	22 30	22 30	6 5	10 13	1 4	124 129
19,432 11/16	Cavaliers	L	36	84	0.301	12	28	0.429	14	17	0.733	6	28	34	22	18	7	8	7	98
17,341	at Bucks		41	86	0.477	16	39	0.410	15	27	0.556	13	39	52	26	16	5	14	6	113
11/18	Cavaliers	W	49	92	0.533	8	28	0.286	26	32	0.813	7	43	50	25	25	8	20	8	132
19,432 11/20	vs. Hornets	W	44	110 83	0.400	14 13	44 37	0.318	20 12	24 16	0.833	17 13	36 36	53 49	24 31	33 23	11	16 20	6	122 113
19,432	Cavaliers vs. Heat	VV	31	80	0.388	6	31	0.331	19	22	0.750	11	19	30	17	16	6	16	3	87
11/21	Cavaliers	W	42	70	0.600	10	19	0.526	20	23	0.870	3	34	37	24	17	8	20	3	114
19,432	vs. Hawks		38	87	0.437	11	34	0.324	15	17	0.882	10	25	35	24	21	11	17	3	102
11/23	Cavaliers	W	41	74	0.554	12	27	0.444	20	23	0.870	11	28	39	22	14	4	17	4	114
19,432 11/25	vs. Trail Blazers Cavaliers	L	35 34	78 87	0.449	13 12	31 33	0.419	13 22	13 26	1.000 0.846	11	21	32 41	28 12	24 17	9	17	2	96 102
17,447	at Bucks	-	42	83	0.506	15	32	0.469	18	25	0.720	8	35	43	27	22	4	13	9	117
11/27	Cavaliers	W	33	77	0.429	8	28	0.286	28	33	0.848	10	31	41	14	20	3	14	4	102
18,240	at Pistons		36	79	0.456	8	28	0.286	14	26	0.538	7	29	36	14	26	9	16	6	94
11/28	Cavaliers	L	34 37	90 84	0.378	7 12	38 28	0.184 0.429	13 14	16 17	0.813 0.824	13 7	34 38	47 45	21 23	18 17	7 4	10 12	3 5	88 100
19,800	at Raptors Cavaliers	W	45	74	0.608	15	29	0.429	8	10	0.800	6	34	40	28	13	10	19	3	113
19,432	vs. 76ers		32	77	0.416	6	26	0.231	15	18	0.833	7	23	30	19	11	7	16	1	85
12/2	Cavaliers	W	41	84	0.488	16	42	0.381	9	9	1.000	5	28	33	22	14	7	13	5	107
19,432	vs. Magic		40	81	0.494	8	23 35	0.348	8 15	12	0.667 0.750	11 8	29 31	40 39	19 17	13 15	6	18 19	6	96 81
12/4 19,007	Cavaliers at Knicks	L	35	86	0.349	8 5	29	0.229	17	20 21	0.750	14	40	54	17	16	6	21	3	92
12/6	Cavaliers	W	48	93	0.516	7	27	0.259	13	17	0.765	9	35	44	25	20	11	8	3	116
19,432	vs. Lakers		38	89	0.427	6	36	0.167	20	24	0.833	14	29	43	16	13	4	16	6	102
12/9	Cavaliers	L	34	79	0.430	10	30	0.333	17	22	0.773	8	28	36	20	23	7	20	4	95
19,432 12/10	vs. Kings Cavaliers	W	35 40	66 85	0.530	16 12	33 32	0.485 0.375	20 18	32 26	0.625 0.692	5 12	33 36	38 48	21 25	22 14	11	19 13	5 4	106 110
19,432	vs. Thunder	1	38	83	0.458	10	29	0.345	16	20	0.800	7	33	40	25	26	8	11	6	102
12/12	Cavaliers	L	45	92	0.489	5	23	0.217	16	17	0.941	15	29	44	21	13	7	15	7	111
13,434	at Spurs		46	97	0.474	9	27	0.333	11	16	0.688	19	27	46	25	19	6	13	2	112
12/14 20,093	Cavaliers at Mavericks	W	41 29	78 74	0.526 0.392	8	24 38	0.333 0.342	15 19	19 26	0.789 0.731	5 6	38 27	43 33	26 17	20 15	5 2	9	2	105 90
12/16	Cavaliers	W	38	76	0.500	14	31	0.452	28	32	0.731	6	28	34	23	15	6	10	2	118
19,432	vs. Pacers		42	80	0.525	11	36	0.306	17	19	0.895	5	28	33	34	22	6	10	4	112
12/17	Cavaliers	W	40	94	0.426	7	36	0.194	13	22	0.591	9	42	51	23	24	6	13	5	100
19,432	vs. Mavericks	W	36 43	88 70	0.409	15 15	49 26	0.306 0.577	12 21	19 26	0.632 0.808	5	40	45 45	19 24	20	5	12	6	99 122
12/19 19,432	Cavaliers vs. Jazz	VV	36	93	0.814	10	34	0.577	17	28	0.808	15	20	35	19	20	9	14	2	99
12/21	Cavaliers	W	41	85	0.482	10	32	0.313	22	28	0.786	9	28	37	22	21	8	10	3	114
19,432	vs. Bucks		39	83	0.470	13	30	0.433	15	22	0.682	13	33	46	20	23	7	21	5	106
12/23	Cavaliers	L	39	76 84	0.513	11	33	0.333	18 15	30	0.600	6	29	35 45	27 25	17	9	15	4	107
19,432 12/26	vs. Raptors Cavaliers	L	42 39	84 82	0.500	19 13	37 36	0.514	15 26	18 30	0.833 0.867	11	34 23	45 33	25 21	20 14	10	19 12	3	118 117
19,432	vs. Nets		47	82	0.573	18	30	0.600	13	17	0.765	7	31	38	27	25	7	17	4	125
12/29	Cavaliers	L	50	96	0.521	12	28	0.429	14	20	0.700	17	27	44	29	17	7	11	4	126
17,274	at Pacers	147	48	85	0.565	19	31	0.613	20	21	0.952	4	28	32	28	18	6	9	8	135
12/31	Cavaliers	W	39 39	85 81	0.459 0.481	13 7	38 21	0.342 0.333	12 17	19 24	0.632 0.708	15 9	35 31	50 40	20 14	18 15	9 15	21 15	5 6	103 102
21,524	at Bulls Cavaliers				0.401						0.706	-								
172	vs. Bulls																			
1/4	Cavaliers																			
1/0	vs. Suns																			
1/6	Cavaliers at Nuggets								-		-				-		-			
1/8	Cavaliers		-	-		-		-	-	-	-	-			-		-			
	at Suns								-						-					
1/10	Cavaliers	-							-		-				-					
	at Jazz	-			-															





DATE	GAME	W/L	FG	FGA	PCT	3FG	3FGA	PCT	FT	FTA	PCT	OR	DR	REB	AST	PF	ST	TO	BS	PTS
1/12	Cavaliers		-		-				-		-	-					-			
1/14	at Trail Blazers Cavaliers																			
1/14	at Timberwolves	-			-						-	-				-				
1/16	Cavaliers	-		-	-				-		-	-					-	-		
1/18	vs. Pelicans																			
1/10	Cavaliers at Grizzlies																			
1/20	Cavaliers	-	-	-	-		-		-		-	-	-		-	-	-			
4/04	vs. Warriors																			
1/21	Cavaliers vs. Bucks																			
1/24	Cavaliers	-			-				-		-	-	-			-	-			
	at Knicks		-	-	-				-			-								
1/26	Cavaliers at Rockets	-	-														-			
1/27	Cavaliers	-			-				-											
	at Thunder																			
1/29	Cavaliers												-							
1/31	vs. Clippers Cavaliers	-										-								
1701	vs. Heat																			
2/2	Cavaliers																			
2/5	vs. Grizzlies Cavaliers																			
213	at Pacers								-											
2/6	Cavaliers		-				-									-	-			-
2/0	at Wizards								-											
2/8	Cavaliers vs. Pistons																			
2/10	Cavaliers		-		-		-		-		-		-							
	at Pelicans																			
2/11	Cavaliers vs. Bulls																			
2/13	Cavaliers	-																		
	vs. Spurs																			
2/15	Cavaliers		-																	
2/23	at 76ers Cavaliers	-			-				-			-					-			
	vs. Nuggets							-	-											
2/24	Cavaliers																			
2/26	at Hawks Cavaliers																			
2/20	vs. Raptors																			
3/1	Cavaliers	-	-		-				-							-	-			
3/4	at Celtics Cavaliers																			
3/4	vs. Pistons	-							-			-								
3/6	Cavaliers	-																		
3/8	vs. Celtics Cavaliers								-											
3/0	at Heat								-											
3/10	Cavaliers		-	-	-		-		-		-	-				-	-	-		
2/40	at Heat			-					-							-		-		-
3/12	Cavaliers at Hornets								-											
3/14	Cavaliers	-							-											
0/45	at Hornets		-	-	-				-		-					-		-		
3/15	Cavaliers vs. 76ers																			
3/17	Cavaliers								-											
0.10.1	vs. Wizards			-					-		-	-				-	-			
3/21	Cavaliers at Nets																			
3/23	Cavaliers	_	-	-	-		-		-			-				-	-	-		-
	at Nets		-		-							-				-	-	-		
3/26	Cavaliers vs. Rockets	-							-											
3/28	Cavaliers		-	-	-			-	-			-		-		-	-	-	-	
	at Hawks			-					-							-				
3/31	Cavaliers		-		-				-								-	-		
4/2	vs. Knicks Cavaliers																			
.,,_	vs. Pacers																			
4/4	Cavaliers	-	-		-				-							-	-			
4/6	at Magic																			
4/0	Cavaliers at Magic		-						-							-				
4/9	Cavaliers	-	-		-		-		-			-					-			-
	vs. Hornets		4 502	2 425	0.404	420	1 166	0.267			0.700		4 220	 4 E70		704				4 446
	TOTALS OPPONENTS	37 37	1,503 1,436	3,125 3,110	0.481 0.462	428 434	1,166 1,189	0.367 0.365	682 622	864 818	0.789 0.760	358 341	1,220 1,131	1,578 1,472	869 838	701 790	244 283	542 554	151 166	4,116 3,928
	OFFUNENTS	01	1,400	3,110	0.402	404	1,105	0.000	ULL	010	0.700	341	1,101	1,412	000	130	203	JJ4	100	0,320





10/19/2022 10/22/2022	OPPONENT							
10/22/2022	OI I OILLIII	FORWARD	FORWARD	CENTER	GUARD	GUARD	SCORE	W/L
10/22/2022	@ Toronto	#45 Donovan Mitchell	#4 Evan Mobley	#31 Jarrett Allen	#10 Darius Garland	#3 Caris LeVert	108-105	L
		#3 Caris LeVert	#4 Evan Moblev	#31 Jarrett Allen	#45 Donovan Mitchell	#35 Isaac Okoro	128-96	W
	vs. Washington	#3 Caris LeVert	#4 Evan Mobley	#31 Jarrett Allen	#45 Donovan Mitchell	#35 Isaac Okoro	117-107	W
10/26/2022		#32 Dean Wade	#4 Evan Mobley	#31 Jarrett Allen	#45 Donovan Mitchell	#3 Caris LeVert	103-92	W
10/28/2022	@ Boston	#32 Dean Wade	#4 Evan Mobley	#31 Jarrett Allen	#45 Donovan Mitchell	#3 Caris LeVert	132-123	W
10/30/2022	vs. New York	#32 Dean Wade	#4 Evan Mobley	#31 Jarrett Allen	#45 Donovan Mitchell	#3 Caris LeVert	121-108	W
		#3 Caris LeVert	#4 Evan Mobley	#31 Jarrett Allen	#10 Darius Garland	#45 Donovan Mitchell	114-113	W
11/04/2022		#32 Dean Wade	#4 Evan Mobley	#31 Jarrett Allen	#35 Isaac Okoro	#3 Caris LeVert	112-88	W
11/06/2022	@ LA Lakers	#3 Caris LeVert	#4 Evan Mobley	#31 Jarrett Allen	#10 Darius Garland	#45 Donovan Mitchell	114-100	W
11/07/2022	@ LA Clippers	#3 Caris LeVert	#4 Evan Mobley	#31 Jarrett Allen	#10 Darius Garland	#45 Donovan Mitchell	119-117	L
	@ Sacramento	#3 Caris LeVert	#4 Evan Mobley	#31 Jarrett Allen	#10 Darius Garland	#45 Donovan Mitchell	127-120	÷
11/11/2022	@ Golden State	#3 Caris LeVert	#4 Evan Mobley	#31 Jarrett Allen	#10 Darius Garland	#45 Donovan Mitchell	106-101	L
11/13/2022	vs. Minnesota	#8 Lamar Stevens	#0 Kevin Love	#4 Evan Mobley	#10 Darius Garland	#3 Caris LeVert	129-124	L
11/16/2022	@ Milwaukee	#3 Caris LeVert	#8 Lamar Stevens	#4 Evan Mobley	#10 Darius Garland	#45 Donovan Mitchell	113-98	L
	vs. Charlotte	#8 Lamar Stevens	#4 Evan Mobley	#31 Jarrett Allen	#10 Darius Garland	#45 Donovan Mitchell	132-122	W
11/20/2022	vs. Miami	#8 Lamar Stevens	#4 Evan Mobley	#31 Jarrett Allen	#10 Darius Garland	#45 Donovan Mitchell	113-87	W
11/21/2022	vs. Atlanta	#8 Lamar Stevens	#4 Evan Mobley	#31 Jarrett Allen	#10 Darius Garland	#45 Donovan Mitchell	114-102	W
	vs. Portland	#8 Lamar Stevens	#4 Evan Mobley	#31 Jarrett Allen	#10 Darius Garland	#45 Donovan Mitchell	114-96	W
11/25/2022	@ Milwaukee	#32 Dean Wade	#4 Evan Mobley	#31 Jarrett Allen	#10 Darius Garland	#45 Donovan Mitchell	117-102	L
11/27/2022	@ Detroit	#32 Dean Wade	#4 Evan Mobley	#33 Robin Lopez	#45 Donovan Mitchell	#10 Darius Garland	102-94	W
	@ Toronto	#35 Isaac Okoro	#32 Dean Wade	#4 Evan Mobley	#10 Darius Garland	#45 Donovan Mitchell	100-88	Ĺ
	· ·							
	vs. Philadelphia	#32 Dean Wade	#21 Mamadi Diakite	#4 Evan Mobley	#10 Darius Garland	#45 Donovan Mitchell	113-85	W
12/02/2022	vs. Orlando	#8 Lamar Stevens	#32 Dean Wade	#4 Evan Mobley	#10 Darius Garland	#45 Donovan Mitchell	107-96	W
12/04/2022	@ New York	#21 Mamadi Diakite	#8 Lamar Stevens	#4 Evan Mobley	#45 Donovan Mitchell	#10 Darius Garland	92-81	L
	vs. LA Lakers	#8 Lamar Stevens	#4 Evan Mobley	#31 Jarrett Allen	#10 Darius Garland	#45 Donovan Mitchell	116-102	W
		#8 Lamar Stevens	#4 Evan Mobley	#31 Jarrett Allen	#10 Darius Garland	#3 Caris LeVert	106-95	L
12/10/2022	vs. Oklahoma City	#8 Lamar Stevens	#4 Evan Mobley	#31 Jarrett Allen	#10 Darius Garland	#3 Caris LeVert	110-102	W
12/12/2022		#8 Lamar Stevens	#4 Evan Mobley	#31 Jarrett Allen	#10 Darius Garland	#45 Donovan Mitchell	112-111	L
12/14/2022		#8 Lamar Stevens	#4 Evan Mobley	#31 Jarrett Allen	#10 Darius Garland	#45 Donovan Mitchell	105-90	W
12/16/2022	vs. Indiana	#8 Lamar Stevens	#4 Evan Mobley	#31 Jarrett Allen	#10 Darius Garland	#45 Donovan Mitchell	118-112	W
12/17/2022	vs. Dallas	#35 Isaac Okoro	#4 Evan Mobley	#31 Jarrett Allen	#10 Darius Garland	#45 Donovan Mitchell	100-99	W
		#35 Isaac Okoro	#4 Evan Mobley	#31 Jarrett Allen	#10 Darius Garland	#45 Donovan Mitchell	122-99	W
	vs. Milwaukee	#35 Isaac Okoro	#4 Evan Mobley	#31 Jarrett Allen	#10 Darius Garland	#45 Donovan Mitchell	114-106	W
12/23/2022	vs. Toronto	#35 Isaac Okoro	#4 Evan Mobley	#31 Jarrett Allen	#10 Darius Garland	#45 Donovan Mitchell	118-107	L
	vs. Brooklyn	#8 Lamar Stevens	#4 Evan Mobley	#31 Jarrett Allen	#10 Darius Garland	#45 Donovan Mitchell	125-117	1
12/29/2022	•	#8 Lamar Stevens	#4 Evan Mobley	#31 Jarrett Allen	#10 Darius Garland	#45 Donovan Mitchell	135-126	L
12/31/2022	@ Chicago	#8 Lamar Stevens	#0 Kevin Love	#31 Jarrett Allen	#3 Caris LeVert	#45 Donovan Mitchell	103-102	W
01/02/2023	Chicago							
01/06/2023								
01/08/2023	at Phoenix							
01/10/2023								
01/12/2023		-				-		-
01/14/2023	at Minnesota							
01/16/2023	New Orleans							
01/16/2023					-			
01/18/2023	at Memphis		 				-	
01/18/2023 01/20/2023	at Memphis Golden State							
01/18/2023	at Memphis Golden State		 				-	
01/18/2023 01/20/2023 01/21/2023	at Memphis Golden State Milwaukee					- - -		
01/18/2023 01/20/2023 01/21/2023 01/24/2023	at Memphis Golden State Milwaukee at New York	 	 		 	 	 	
01/18/2023 01/20/2023 01/21/2023 01/24/2023 01/26/2023	at Memphis Golden State Milwaukee at New York at Houston		 	 				
01/18/2023 01/20/2023 01/21/2023 01/24/2023 01/26/2023	at Memphis Golden State Milwaukee at New York	 	 		 	 	 	
01/18/2023 01/20/2023 01/21/2023 01/24/2023 01/26/2023 01/27/2023	at Memphis Golden State Milwaukee at New York at Houston at Oklahoma City	 	 	 	 		 	
01/18/2023 01/20/2023 01/21/2023 01/24/2023 01/26/2023 01/27/2023 01/29/2023	at Memphis Golden State Milwaukee at New York at Houston at Oklahoma City LA Clippers		 					
01/18/2023 01/20/2023 01/21/2023 01/24/2023 01/26/2023 01/27/2023 01/29/2023 01/31/2023	at Memphis Golden State Milwaukee at New York at Houston at Oklahoma City LA Clippers Miami		 				 	
01/18/2023 01/20/2023 01/21/2023 01/24/2023 01/26/2023 01/27/2023 01/29/2023 01/31/2023 02/02/2023	at Memphis Golden State Milwaukee at New York at Houston at Oklahoma City LA Clippers Miami Memphis							
01/18/2023 01/20/2023 01/21/2023 01/24/2023 01/26/2023 01/27/2023 01/29/2023 01/31/2023	at Memphis Golden State Milwaukee at New York at Houston at Oklahoma City LA Clippers Miami Memphis		 				 	
01/18/2023 01/20/2023 01/21/2023 01/24/2023 01/26/2023 01/27/2023 01/29/2023 01/31/2023 02/02/2023 02/05/2023	at Memphis Golden State Milwaukee at New York at Houston at Oklahoma City LA Clippers Miami Memphis at Indiana							
01/18/2023 01/20/2023 01/21/2023 01/24/2023 01/26/2023 01/27/2023 01/29/2023 01/31/2023 02/02/2023 02/05/2023 02/06/2023	at Memphis Golden State Milwaukee at New York at Houston at Oklahoma City LA Clippers Miami Memphis at Indiana at Washington							
01/18/2023 01/20/2023 01/21/2023 01/21/2023 01/26/2023 01/27/2023 01/29/2023 01/29/2023 02/02/2023 02/05/2023 02/06/2023	at Memphis Golden State Milwaukee at New York at Houston at Oklahoma City LA Clippers Miami Memphis at Indiana at Washington Detroit							
01/18/2023 01/20/2023 01/21/2023 01/21/2023 01/24/2023 01/26/2023 01/27/2023 01/27/2023 01/31/2023 02/02/2023 02/05/2023 02/08/2023 02/10/2023	at Memphis Golden State Milwaukee at New York at Houston at Oklahoma City LA Clippers Miami Memphis at Indiana at Washington Detroit at New Orleans							
01/18/2023 01/20/2023 01/21/2023 01/21/2023 01/26/2023 01/27/2023 01/29/2023 01/29/2023 02/02/2023 02/05/2023 02/06/2023	at Memphis Golden State Milwaukee at New York at Houston at Oklahoma City LA Clippers Miami Memphis at Indiana at Washington Detroit at New Orleans							
01/18/2023 01/20/2023 01/21/2023 01/24/2023 01/26/2023 01/29/2023 01/29/2023 02/02/2023 02/05/2023 02/06/2023 02/06/2023 02/06/2023 02/10/2023 02/10/2023	at Memphis Golden State Milwaukee at New York at Houston at Oklahoma City LA Clippers Miami Memphis at Indiana at Washington Detroit at New Orleans							
01/18/2023 01/20/2023 01/21/2023 01/21/2023 01/26/2023 01/27/2023 01/29/2023 01/29/2023 02/05/2023 02/05/2023 02/06/2023 02/06/2023 02/10/2023 02/10/2023 02/11/2023	at Memphis Golden State Milwaukee at New York at Houston at Oklahoma City LA Clippers Miami Memphis at Indiana at Washington Detroit at New Orleans Chicago San Antonio							
01/18/2023 01/20/2023 01/21/2023 01/24/2023 01/26/2023 01/27/2023 01/27/2023 01/29/2023 02/05/2023 02/06/2023 02/10/2023 02/10/2023 02/10/2023 02/10/2023 02/10/2023 02/10/2023	at Memphis Golden State Milwaukee at New York at Houston at Oklahoma City LA Clippers Miami Memphis at Indiana at Washington Detroit at New Orleans Chicago San Antonio at Philadelphia							
01/18/2023 01/20/2023 01/21/2023 01/21/2023 01/224/2023 01/26/2023 01/29/2023 01/31/2023 02/05/2023 02/05/2023 02/06/2023 02/10/2023 02/11/2023 02/11/2023 02/15/2023 02/15/2023	at Memphis Golden State Milwaukee at New York at Houston at Oklahoma City LA Clippers Miami Memphis at Indiana at Washington Detroit at New Orleans Chicago San Antonio at Philadelphia Denver							
01/18/2023 01/20/2023 01/21/2023 01/21/2023 01/24/2023 01/26/2023 01/29/2023 01/29/2023 02/05/2023 02/05/2023 02/05/2023 02/10/2023 02/11/2023 02/11/2023 02/15/2023 02/15/2023	at Memphis Golden State Milwaukee at New York at Houston at Oklahoma City LA Clippers Miami Memphis at Indiana at Indiana at Washington Detroit at New Orleans Chicago San Antonio at Philadelphia Denver at Atlanta							
01/18/2023 01/20/2023 01/21/2023 01/21/2023 01/24/2023 01/26/2023 01/29/2023 01/29/2023 02/05/2023 02/05/2023 02/05/2023 02/10/2023 02/11/2023 02/11/2023 02/15/2023 02/15/2023	at Memphis Golden State Milwaukee at New York at Houston at Oklahoma City LA Clippers Miami Memphis at Indiana at Indiana at Washington Detroit at New Orleans Chicago San Antonio at Philadelphia Denver at Atlanta							
01/18/2023 01/20/2023 01/21/2023 01/24/2023 01/26/2023 01/29/2023 01/29/2023 02/02/2023 02/02/2023 02/05/2023 02/06/2023 02/10/2023 02/10/2023 02/11/2023 02/11/2023 02/15/2023 02/15/2023 02/15/2023 02/23/2023 02/23/2023 02/24/2023	at Memphis Golden State Milwaukee at New York at Houston at Oklahoma City LA Clippers Miami Memphis at Indiana at Washington Detroit at New Orleans Chicago San Antonio at Philadelphia Denver at Atlanta Toronto							
01/18/2023 01/20/2023 01/21/2023 01/24/2023 01/26/2023 01/29/2023 01/29/2023 02/02/2023 02/05/2023 02/05/2023 02/10/2023 02/10/2023 02/11/2023 02/11/2023 02/15/2023 02/15/2023 02/15/2023 02/15/2023 02/15/2023 02/26/2023 02/26/2023 02/26/2023	at Memphis Golden State Milwaukee at New York at Houston at Oklahoma City LA Clippers Miami Memphis at Indiana at Washington Detroit at New Orleans Chicago San Antonio at Philadelphia Denver at Atlanta Toronto at Boston							
01/18/2023 01/20/2023 01/21/2023 01/24/2023 01/26/2023 01/27/2023 01/29/2023 02/02/2023 02/05/2023 02/05/2023 02/10/2023 02/10/2023 02/11/2023 02/13/2023 02/15/2023 02/15/2023 02/23/2023 02/23/2023 02/23/2023 02/23/2023 02/23/2023 02/23/2023 02/23/2023 02/23/2023 02/23/2023	at Memphis Golden State Milwaukee at New York at Houston at Oklahoma City LA Clippers Miami Memphis at Indiana at Washington Detroit at New Orleans Chicago San Antonio at Philadelphia Denver at Atlanta Toronto at Boston Detroit							
01/18/2023 01/20/2023 01/21/2023 01/24/2023 01/26/2023 01/29/2023 01/29/2023 02/02/2023 02/05/2023 02/05/2023 02/10/2023 02/10/2023 02/11/2023 02/11/2023 02/15/2023 02/15/2023 02/15/2023 02/15/2023 02/15/2023 02/26/2023 02/26/2023 02/26/2023	at Memphis Golden State Milwaukee at New York at Houston at Oklahoma City LA Clippers Miami Memphis at Indiana at Washington Detroit at New Orleans Chicago San Antonio at Philadelphia Denver at Atlanta Toronto at Boston Detroit							
01/18/2023 01/20/2023 01/21/2023 01/21/2023 01/24/2023 01/27/2023 01/27/2023 01/29/2023 02/05/2023 02/05/2023 02/05/2023 02/10/2023 02/11/2023 02/11/2023 02/13/2023 02/15/2023 02/23/2023 02/23/2023 02/23/2023 02/23/2023 02/23/2023 02/23/2023 02/24/2023 03/04/2023 03/04/2023	at Memphis Golden State Milwaukee at New York at Houston at Oklahoma City LA Clippers Miami Memphis at Indiana at Washington Detroit at New Orleans Chicago San Antonio at Philadelphia Denver at Atlanta Toronto Detroit at Boston Detroit Boston							
01/18/2023 01/20/2023 01/21/2023 01/221/2023 01/224/2023 01/29/2023 01/29/2023 01/29/2023 02/05/2023 02/05/2023 02/05/2023 02/10/2023 02/11/2023 02/13/2023 02/13/2023 02/24/2023 02/24/2023 02/24/2023 03/04/2023 03/04/2023 03/06/2023	at Memphis Golden State Milwaukee at New York at Houston at Oklahoma City LA Clippers Miami Memphis at Indiana at Washington Detroit at New Orleans Chicago San Antonio at Philadelphia Denver at Atlanta Toronto at Boston Detroit Boston at Miami							
01/18/2023 01/20/2023 01/21/2023 01/24/2023 01/26/2023 01/26/2023 01/29/2023 01/29/2023 02/05/2023 02/05/2023 02/05/2023 02/10/2023 02/11/2023 02/11/2023 02/15/2023 02/15/2023 02/15/2023 02/15/2023 02/23/2023 02/23/2023 03/04/2023 03/06/2023 03/08/2023 03/08/2023	at Memphis Golden State Milwaukee at New York at Houston at Oklahoma City LA Clippers Miami Memphis at Indiana at Washington Detroit at New Orleans Chicago San Antonio at Philadelphia Denver at Atlanta Toronto at Boston Detroit Boston at Miami at Miami at Miami							
01/18/2023 01/20/2023 01/21/2023 01/24/2023 01/26/2023 01/26/2023 01/29/2023 01/29/2023 02/05/2023 02/05/2023 02/05/2023 02/10/2023 02/11/2023 02/11/2023 02/15/2023 02/15/2023 02/15/2023 02/15/2023 02/23/2023 02/23/2023 03/04/2023 03/06/2023 03/08/2023 03/08/2023	at Memphis Golden State Milwaukee at New York at Houston at Oklahoma City LA Clippers Miami Memphis at Indiana at Washington Detroit at New Orleans Chicago San Antonio at Philadelphia Denver at Atlanta Toronto at Boston Detroit Boston at Miami							
01/18/2023 01/20/2023 01/21/2023 01/24/2023 01/24/2023 01/26/2023 01/29/2023 01/29/2023 02/02/2023 02/02/2023 02/05/2023 02/10/2023 02/10/2023 02/11/2023 02/11/2023 02/15/2023 02/23/2023 02/23/2023 02/24/2023 03/04/2023 03/04/2023 03/08/2023 03/08/2023	at Memphis Golden State Milwaukee at New York at Houston at Oklahoma City LA Clippers Miami Memphis at Indiana at Washington Detroit at New Orleans Chicago San Antonio at Philadelphia Denver at Atlanta Toronto at Boston Detroit Boston at Miami at Miami at Miami							
01/18/2023 01/20/2023 01/21/2023 01/24/2023 01/26/2023 01/26/2023 01/29/2023 02/02/2023 02/02/2023 02/05/2023 02/06/2023 02/10/2023 02/11/2023 02/11/2023 02/15/2023 02/15/2023 02/15/2023 02/15/2023 02/24/2023 02/26/2023 03/04/2023 03/04/2023 03/10/2023 03/10/2023 03/10/2023 03/10/2023 03/10/2023 03/10/2023 03/10/2023 03/10/2023	at Memphis Golden State Milwaukee at New York at Houston at Oklahoma City LA Clippers Miami Memphis at Indiana at Washington Detroit at New Orleans Chicago San Antonio at Philadelphia Denver at Atlanta Toronto at Boston Detroit Boston at Miami at Miami at Miami at Charlotte at Charlotte							
01/18/2023 01/20/2023 01/21/2023 01/24/2023 01/26/2023 01/26/2023 01/29/2023 01/29/2023 02/02/2023 02/02/2023 02/06/2023 02/10/2023 02/11/2023 02/11/2023 02/15/2023 02/24/2023 02/24/2023 02/24/2023 02/24/2023 03/06/2023 03/06/2023 03/04/2023 03/10/2023 03/10/2023 03/10/2023 03/10/2023 03/10/2023 03/10/2023 03/10/2023 03/10/2023 03/10/2023	at Memphis Golden State Milwaukee at New York at Houston at Oklahoma City LA Clippers Miami Memphis at Indiana at Washington Detroit at New Orleans Chicago San Antonio at Philadelphia Denver at Atlanta Toronto at Boston Detroit Boston at Miami at Miami at Miami at Charlotte Philadelphia							
01/18/2023 01/20/2023 01/21/2023 01/221/2023 01/224/2023 01/29/2023 01/29/2023 01/29/2023 02/05/2023 02/05/2023 02/05/2023 02/10/2023 02/11/2023 02/13/2023 02/13/2023 02/13/2023 02/24/2023 02/24/2023 02/24/2023 03/04/2023 03/04/2023 03/04/2023 03/14/2023 03/14/2023 03/14/2023 03/14/2023 03/14/2023	at Memphis Golden State Milwaukee at New York at Houston at Oklahoma City LA Clippers Miami Memphis at Indiana at Washington Detroit at New Orleans Chicago San Antonio at Philadelphia Denver at Atlanta Toronto at Boston Detroit Boston at Miami at Miami at Miami at Charlotte Philadelphia							
01/18/2023 01/20/2023 01/21/2023 01/221/2023 01/224/2023 01/29/2023 01/29/2023 01/29/2023 02/05/2023 02/05/2023 02/05/2023 02/10/2023 02/11/2023 02/13/2023 02/13/2023 02/13/2023 02/24/2023 02/24/2023 02/24/2023 03/04/2023 03/04/2023 03/04/2023 03/14/2023 03/14/2023 03/14/2023 03/14/2023 03/14/2023	at Memphis Golden State Milwaukee at New York at Houston at Oklahoma City LA Clippers Miami Memphis at Indiana at Washington Detroit at New Orleans Chicago San Antonio at Philadelphia Denver at Atlanta Toronto at Boston Detroit Boston at Miami at Miami at Miami at Charlotte Philadelphia							
01/18/2023 01/20/2023 01/21/2023 01/21/2023 01/24/2023 01/26/2023 01/29/2023 01/29/2023 02/05/2023 02/05/2023 02/05/2023 02/10/2023 02/10/2023 02/11/2023 02/15/2023 02/15/2023 02/24/2023 02/26/2023 02/26/2023 02/24/2023 02/24/2023 02/24/2023 02/24/2023 02/24/2023 03/06/2023 03/10/2023 03/10/2023 03/10/2023 03/10/2023 03/10/2023 03/15/2023 03/15/2023	at Memphis Golden State Milwaukee at New York at Houston at Oklahoma City LA Clippers Miami Memphis at Indiana at Washington Detroit at New Orleans Chicago San Antonio at Philadelphia Denver at Atlanta Toronto at Boston Detroit Boston at Miami at Miami at Miami at Charlotte at Charlotte Philadelphia							
01/18/2023 01/20/2023 01/21/2023 01/24/2023 01/26/2023 01/26/2023 01/29/2023 01/29/2023 02/05/2023 02/05/2023 02/05/2023 02/10/2023 02/10/2023 02/11/2023 02/11/2023 02/15/2023 02/15/2023 02/24/2023 02/24/2023 03/06/2023 03/06/2023 03/06/2023 03/06/2023 03/11/2023 03/11/2023 03/11/2023 03/11/2023 03/11/2023 03/11/2023 03/11/2023 03/11/2023	at Memphis Golden State Milwaukee at New York at Houston at Oklahoma City LA Clippers Miami Memphis at Indiana at Washington Detroit at New Orleans Chicago San Antonio at Philadelphia Denver at Atlanta Toronto at Boston Detroit Boston at Miami at Miami at Miami at Charlotte at Charlotte Philadelphia Washington at Brooklyn at Brooklyn							
01/18/2023 01/20/2023 01/21/2023 01/24/2023 01/26/2023 01/26/2023 01/29/2023 01/29/2023 02/02/2023 02/02/2023 02/05/2023 02/10/2023 02/10/2023 02/11/2023 02/11/2023 02/15/2023 02/23/2023 02/23/2023 03/04/2023 03/04/2023 03/04/2023 03/10/2023 03/10/2023 03/10/2023 03/10/2023 03/10/2023 03/10/2023 03/10/2023 03/10/2023 03/10/2023 03/10/2023 03/10/2023 03/10/2023 03/10/2023 03/10/2023 03/10/2023 03/10/2023 03/10/2023 03/10/2023	at Memphis Golden State Milwaukee at New York at Houston at Oklahoma City LA Clippers Miami Memphis at Indiana at Washington Detroit at New Orleans Chicago San Antonio at Philadelphia Denver at Atlanta Toronto at Boston Detroit Boston at Miami at Miami at Charlotte at Charlotte philadelphia Washington at Brooklyn at Brooklyn at Brooklyn at Brooklyn at Brooklyn at Brooklyn							
01/18/2023 01/20/2023 01/21/2023 01/24/2023 01/26/2023 01/26/2023 01/29/2023 01/29/2023 02/05/2023 02/05/2023 02/05/2023 02/10/2023 02/10/2023 02/11/2023 02/11/2023 02/15/2023 02/15/2023 02/24/2023 02/24/2023 03/06/2023 03/06/2023 03/06/2023 03/06/2023 03/11/2023 03/11/2023 03/11/2023 03/11/2023 03/11/2023 03/11/2023 03/11/2023 03/11/2023	at Memphis Golden State Milwaukee at New York at Houston at Oklahoma City LA Clippers Miami Memphis at Indiana at Washington Detroit at New Orleans Chicago San Antonio at Philadelphia Denver at Atlanta Toronto at Boston Detroit Boston at Miami at Miami at Charlotte at Charlotte philadelphia Washington at Brooklyn at Brooklyn at Brooklyn at Brooklyn at Brooklyn at Brooklyn							
01/18/2023 01/20/2023 01/21/2023 01/24/2023 01/26/2023 01/26/2023 01/29/2023 01/29/2023 02/02/2023 02/02/2023 02/05/2023 02/10/2023 02/10/2023 02/11/2023 02/11/2023 02/15/2023 02/15/2023 02/24/2023 02/26/2023 03/04/2023 03/04/2023 03/10/2023	at Memphis Golden State Milwaukee at New York at Houston at Oklahoma City LA Clippers Miami Memphis at Indiana at Washington Detroit at New Orleans Chicago San Antonio at Philadelphia Denver at Atlanta Toronto at Boston Detroit Boston at Miami at Charlotte at Charlotte philadelphia Washington							
01/18/2023 01/20/2023 01/21/2023 01/24/2023 01/26/2023 01/26/2023 01/29/2023 01/29/2023 02/02/2023 02/02/2023 02/06/2023 02/10/2023 02/10/2023 02/11/2023 02/13/2023 02/15/2023 02/24/2023 02/24/2023 02/26/2023 03/06/2023 03/06/2023 03/06/2023 03/06/2023 03/12/2023 03/14/2023 03/14/2023 03/15/2023 03/15/2023 03/15/2023 03/15/2023 03/15/2023 03/15/2023 03/15/2023 03/15/2023 03/15/2023 03/15/2023 03/15/2023 03/15/2023 03/15/2023 03/15/2023 03/26/2023 03/26/2023	at Memphis Golden State Milwaukee at New York at Houston at Oklahoma City LA Clippers Miami Memphis at Indiana at Washington Detroit at New Orleans Chicago San Antonio at Philadelphia Denver at Atlanta Toronto at Boston Detroit Boston at Miami at Charlotte at Charlotte Philadelphia Washington at Brooklyn At Brooklyn Houston at Brooklyn Houston at Atlanta							
01/18/2023 01/20/2023 01/21/2023 01/221/2023 01/224/2023 01/25/2023 01/25/2023 01/25/2023 02/05/2023 02/05/2023 02/05/2023 02/05/2023 02/10/2023 02/11/2023 02/11/2023 02/23/2023 02/24/2023 02/24/2023 02/24/2023 03/06/2023 03/06/2023 03/06/2023 03/10/2023 03/21/2023 03/21/2023 03/21/2023	at Memphis Golden State Milwaukee at New York at Houston at Oklahoma City LA Clippers Miami Memphis at Indiana at Washington Detroit at New Orleans Chicago San Antonio at Philadelphia Denver at Atlanta Toronto at Boston Detroit Boston at Miami at Miami at Miami at Charlotte philadelphia Denver at Atlanta Toronto at Boston Detroit Boston at Miami at Charlotte at Charlotte philadelphia Washington at Brooklyn at Brooklyn At Brooklyn Houston at Atlanta New York Indiana							
01/18/2023 01/20/2023 01/20/2023 01/21/2023 01/224/2023 01/29/2023 01/29/2023 01/29/2023 01/29/2023 02/05/2023 02/05/2023 02/05/2023 02/10/2023 02/11/2023 02/11/2023 02/15/2023 02/24/2023 02/24/2023 02/24/2023 03/06/2023 03/06/2023 03/10/2023 03/20/2023 03/20/2023 03/20/2023 03/20/2023 04/02/2023 04/04/2023	at Memphis Golden State Milwaukee at New York at Houston at Oklahoma City LA Clippers Miami Memphis at Indiana at Indiana at Washington Detroit at New Orleans Chicago San Antonio at Philadelphia Denver at Atlanta Toronto at Boston Detroit Boston at Miami at Miami at Charlotte at Charlotte at Charlotte At Brooklyn Atlanta Washington at Brooklyn Atlanta Houston at Atlanta New York Indiana at Orlando							
01/18/2023 01/20/2023 01/21/2023 01/221/2023 01/224/2023 01/25/2023 01/25/2023 01/25/2023 02/05/2023 02/05/2023 02/05/2023 02/05/2023 02/10/2023 02/11/2023 02/11/2023 02/23/2023 02/24/2023 02/24/2023 02/24/2023 03/06/2023 03/06/2023 03/06/2023 03/10/2023 03/21/2023 03/21/2023 03/21/2023	at Memphis Golden State Milwaukee at New York at Houston at Oklahoma City LA Clippers Miami Memphis at Indiana at Indiana at Washington Detroit at New Orleans Chicago San Antonio at Philadelphia Denver at Atlanta Toronto at Boston Detroit Boston at Miami at Miami at Charlotte at Charlotte at Charlotte At Brooklyn Atlanta Washington at Brooklyn Atlanta Houston at Atlanta New York Indiana at Orlando							



		CAVALIERS						JERS OPPONENTS														
			BENCH		INTHE		SECOND		FAST		POINTS		BENCH		INTHE		SECOND		FAST		POINTS	
DATE	OPPONENT	W/L	PTS	AVG	PAINT		CHANCE		BREAK	AVG	OFFTO	AVG	PTS		PAINT		CHANCE				OFFTO	
10/19	at Toronto at Chicago	W	33 56	33.0 44.5	52 58	52.0 55.0	12	4.0 8.0	7 22	7.0	20 14	20.0	18 33	18.0 25.5	36 42	36.0	18	18.0	20 6	20.0	25 22	25.0
10/23	Washington	W	43	44.0	48	52.7	24	13.3	15	14.7	28	20.7	36	29.0	54	44.0	14	13.3	15	13.7	19	22.0
10/26	Orlando	W	27	39.8	46	51.0	19	14.8	4	12.0	19	20.3	13	25.0	54	46.5	9	12.3	6	11.8	14	20.0
10/28	at Boston	W	15	34.8	48	50.4	14	14.6	12	12.0	24	21.0	27	25.4	54	48.0	9	11.6	15	12.4	13	18.6
10/30	New York Boston	W	38 16	35.3	32 56	47.3 48.6	7 8	13.3	14 14	12.3 12.6	18 15	20.5	42 26	28.2	64 42	50.7 49.4	11 8	11.5	28 19	15.0 15.6	18 6	18.5 16.7
11/4	at Detroit	W	54	35.3	58	49.8	11	12.4	9	12.0	28	20.8	21	27.0	24	46.3	7	10.5	12	15.1	12	16.1
11/6	at LA Lakers	W	24	34.0	48	49.6	18	13.0	15	12.4	21	20.8	36	28.0	56	47.3	16	11.1	16	15.2	9	15.3
11/7	at LA Clippers	L	28	33.4	46	49.2	8	12.5	18	13.0	10	19.7	29	28.1	34	46.0	6	10.6	7	14.4	25	16.3
11/9	at Sacramento	L	19	32.1	64	50.5	15	12.7	0	11.8	8	18.6	43	29.5	40	45.5	9	10.5	8	13.8	18	16.5
11/11	at Golden State Minnesota	L	13 27	30.5	52 42	50.7	17 22	13.1	9	11.6 11.0	18 13	18.6 18.2	28 36	29.3	42 54	45.2 45.8	6	9.9	16 16	14.0	11 19	16.0 16.2
11/16	at Milwaukee	i i	20	29.5	36	49.0	6	13.2	6	10.6	16	18.0	45	30.9	36	45.1	21	10.4	15	14.2	6	15.5
11/18	Charlotte	W	13	28.4	64	50.0	14	13.3	2	10.1	16	17.9	17	30.0	54	45.7	22	11.2	19	14.5	35	16.8
11/20	Miami	W	41	29.2	50	50.0	13	13.3	12	10.2	28	18.5	25	29.7	40	45.4	11	11.2	6	14.0	23	17.2
11/21	Atlanta	W	33	29.4	52	50.1	10	13.1	15	10.5	23	18.8	29	29.6	42	45.2	6	10.9	20	14.4	26	17.7
11/23	Portland at Milwaukee	W	10 37	28.3	48 42	50.0 49.6	12 14	13.0	7 21	10.3	24 19	19.1 19.1	20 36	29.1	44	45.1 44.8	12 14	10.9	21 22	14.7 15.1	20 12	17.8
11/27	at Detroit	W	26	28.7	50	49.6	7	12.8	6	10.6	22	19.2	35	29.8	54	45.3	14	11.3	10	14.9	13	17.3
11/28	at Toronto	L	34	28.9	52	49.7	17	13.0	19	11.0	14	19.0	34	30.0	40	45.0	7	11.0	18	15.0	5	16.7
11/30	Philadelphia	W	46	29.7	56	50.0	8	12.7	16	11.2	17	18.9	34	30.1	42	44.9	5	10.8	4	14.5	17	16.7
12/2	Orlando	W	28	29.6	44	49.7	12	12.7	12	11.3	21	19.0	29	30.1	54	45.3	12	10.8	13	14.4	12	16.5
12/4 12/6	at New York LA Lakers	L W	19	29.3	40 70	49.3 50.2	5 15	12.4	19 19	11.6	15 18	18.8	27 52	30.0	56 52	45.8 46.0	17 23	11.1	10 14	14.3	18	16.6 16.1
12/9	Sacramento	L	22	28.6	44	49.9	13	12.5	7	11.7	17	18.7	23	30.5	32	45.5	9	11.5	16	14.3	24	16.4
12/10	Oklahoma City	W	23	28.4	54	50.1	9	12.4	8	11.6	17	18.6	35	30.7	54	45.8	4	11.2	14	14.3	18	16.4
12/12	at San Antonio	L	32	28.5	56	50.3	14	12.4	10	11.5	21	18.7	55	31.6	52	46.0	21	11.5	6	14.0	18	16.5
12/14 12/16	at Dallas	W	13 34	28.0	52	50.3	8	12.3	7	11.3	19 16	18.7 18.6	36 55	31.7	26 62	45.3 45.9	6	11.3	0 20	13.5	10 14	16.3 16.2
12/16	Indiana Dallas	W	22	28.2	44 58	50.1 50.4	7 17	12.1	13	11.3	8	18.3	9	32.5	34	45.9	5	11.1	4	13.7	12	16.2
12/19	Utah	W	38	28.3	50	50.4	4	12.0	29	11.9	20	18.3	27	31.6	46	45.5	24	11.3	2	13.1	15	16.0
12/21	Milwaukee	W	21	28.1	54	50.5	18	12.2	9	11.8	22	18.5	21	31.3	46	45.5	14	11.4	12	13.0	12	15.9
12/23	Toronto	L	42	28.5	46	50.4	9	12.1	12	11.8	19	18.5	20	30.9	44	45.5	18	11.6	27	13.4	18	16.0
12/26 12/29	Brooklyn	L	28 41	28.5	48 72	50.3	14 25	12.1	17 21	11.9	20 17	18.5 18.5	37 42	31.1	34 48	45.1 45.2	10 10	11.5	23	13.7	18	16.0
12/29	at Indiana at Chicago	W	37	29.1	44	50.9	25	12.8	10	12.2	16	18.4	27	31.3	54	45.2	2	11.5	21	13.9 14.1	15 20	16.1
1/2	Chicago																					
1/4	Phoenix								-													
1/6	at Denver	-		-					-					-			-					
1/8	at Phoenix at Utah																					
1/10	at Otan at Portland																					
1/14	at Minnesota	-		-																-		
1/16	New Orleans	-		-		-		-	-	-				-	-					-		-
1/18	at Memphis	-		-					-													
1/20	Golden State																					
1/21	Milwaukee at New York																					
1/26	at Houston			-					-	-		-		-					-	-		
1/27	at Oklahoma City	-		-					-								-					
1/29	LA Clippers			-	-															-		
1/31	Miami Memphis									-		-										
2/5	at Indiana	-		-															-			
2/6	at Washington	-		-			-										-		-	-	-	
2/8	Detroit																					
2/10	at New Orleans	-					-										-					
2/11	Chicago San Antonio																					
2/15	at Philadelphia	-		-	_	_		-	-	-		_		_				-	-	_		-
2/23	Denver			-																-		
2/24	at Atlanta																					
2/26	Toronto																					
3/1	at Boston Detroit																					
3/6	Boston	-		-					-					-						-		
3/8	at Miami	-					-		-		-						-					
3/10	at Miami		-						-	-	-			-					-	-		
3/12	at Charlotte	-																				
3/14	at Charlotte Philadelphia																					
3/17	Washington		-	-	_	-				-		_		-				-	-	-	-	
3/21	at Brooklyn	-					-										-					
3/23	at Brooklyn																					
3/26	Houston			-							-											
3/28	at Atlanta New York																					
4/2	Indiana																					
4/4	at Orlando			-													-		-			
4/6	at Orlando			-																		
4/9	Charlotte 2022-23 TOTALS	23-14	1,075	29.1	1,876	50.7	475	12.8	449	12.1	681	18.4	1,158	31.3	1,682	45.5	416	11.2	 521	14.1	596	16.1



ALL			(AS OF JAN 1, 2023, 11:43 AM PST)													2022 : REGULAR SEASON								
DATE	ODDONENE	OVERALL	1849	40=	2115	1ST HALF		/ALIEF	2ND	1ST	2ND	BIGGEST	TOTAL	40=	and.	1ST		ONENT	2ND	1ST	2ND	BIGGEST	TOTAL	POINT
DATE 10/19	OPPONENT at Toronto	REC 0-1	W/L L	1 ST 22	2ND 35	HALF 57	3RD 27	4TH 21	HALF 48	OT	OT	LEAD 8	TOTAL 105	1 ST 28	2ND 23	HALF 51	3RD 25	4TH 32	HALF 57	OT	OT	LEAD 11	TOTAL 108	DIFF.
10/22	at Chicago	1-1	W	34	36	70	23	35	58			32	128	25	29	54	25	17	42			8	96	32
10/23 10/26	Washington Orlando	2-1 3-1	W	30 30	27 24	57 54	26 19	20 30	46 49	14		15 12	117 103	31 24	20 26	51 50	25 19	27 23	52 42	4		10 4	107 92	10 11
10/28	at Boston	4-1	W	33	29	62	33	19	52	18		13	132	34	41	75	24	15	39	9		15	123	9
10/30	New York Boston	5-1 6-1	W	35 35	27 15	62 50	22 33	37 24	59 57	 7		15 11	121 114	30 27	29 29	59 56	34 20	15 31	49 51	 6		9 12	108 113	13 1
11/2 11/4	at Detroit	6-1 7-1	W	24	33	50 57	33	22	57 55			30	112	21	18	39	29	20	49			5	88	24
11/6	at LA Lakers	8-1	W	30	28	58	29	27	56	-		17	114	36	28	64	16	20	36	-	-	12	100	14
11/7 11/9	at LA Clippers at Sacramento	8-2 8-3	L	37 29	27 29	64 58	23 35	30 27	53 62			13 6	117 120	31 34	33 35	64 69	24 28	31 30	55 58			4 15	119 127	-2 -7
11/11	at Golden State	8-4	L	25	27	52	25	24	49			11	101	25	23	48	26	32	58			5	106	-5
11/13 11/16	Minnesota at Milwaukee	8-5 8-6	L	20 37	30 23	50 60	34 18	40 20	74 38	-		3 10	124 98	40 34	27 27	67 61	37 34	25 18	62 52			24 20	129 113	-5 -15
11/18	Charlotte	9-6	w	28	30	58	24	23	47	15	12	16	132	14	32	46	24	35	59	15	2	3	122	10
11/20	Miami	10-6	W	28	31	59	36	18	54			32	113	27	15	42	22	23	45	-		9	87	26
11/21 11/23	Atlanta Portland	11-6 12-6	W	38 28	26 29	64 57	21 30	29 27	50 57	_		15 20	114 114	26 21	33 27	59 48	23 27	20 21	43 48			5 5	102 96	12 18
11/25	at Milwaukee	12-7	L	30	33	63	10	29	39			16	102	25	27	52	35	30	65			22	117	-15
11/27 11/28	at Detroit at Toronto	13-7 13-8	W L	20	31 19	51 43	22	29 21	51 45			3	102 88	26 26	30 26	56 52	22	16 20	38 48			12 20	94	<u>8</u> -12
11/30	Philadelphia	14-8	w	25	44	69	21	23	44	_		33	113	21	27	48	18	19	37			7	85	28
12/2	Orlando at New York	15-8	W	27	27	54	28	25	53	-		20	107	25	22	47 46	17	32	49			5	96	11
12/4 12/6	at New York LA Lakers	15-9 16-9	W	16 27	27 30	43 57	20	18 31	38 59			0 15	81 116	23 26	23	46 49	25 34	21 19	46 53			18 3	92 102	-11 14
12/9	Sacramento	16-10	L	20	29	49	31	15	46	-		8	95	31	18	49	30	27	57			15	106	-11
12/10 12/12	Oklahoma City at San Antonio	17-10 17-11	W	28 27	31 22	59 49	23 29	28 33	51 62			17 3	110 111	22 29	24 36	46 65	26 27	30 20	56 47	-	-	0 19	102 112	8 -1
12/12	at Dallas	18-11	W	26	34	60	23	22	45			23	105	19	22	41	27	22	49			0	90	15
12/16	Indiana	19-11	W	29	25	54	29	35	64			6	118	31	30	61	33	18	51			13	112	6
12/17 12/19	Dallas Utah	20-11 21-11	W	27 29	20 33	47 62	20 28	29 32	49 60	4		6 25	100 122	29 21	20 23	49 44	26 27	21 28	47 55	3		10 1	99 99	1 23
12/21	Milwaukee	22-11	W	35	25	60	33	21	54		-	24	114	20	22	42	35	29	64			4	106	8
12/23	Toronto	22-12	L	31	22 27	53	25	29	54	-		2	107	39	30	69 65	29	20	49			26	118	-11
12/26 12/29	Brooklyn at Indiana	22-13 22-14	L	22 34	34	49 68	30 28	38 30	68 58	-		3 7	117 126	34 29	31 35	64	26 35	34 36	60 71			19 9	125 135	-8 -9
12/31	at Chicago	23-14	W	28	32	60	24	19	43	-		14	103	30	25	55	22	25	47	-	-	4	102	1
1/2 1/4	Chicago Phoenix	-																						
1/6	at Denver																							
1/8 1/10	at Phoenix at Utah	-			-					-			-											
1/12	at Portland	_			_				_	_			-									-		
1/14	at Minnesota	-			-					-								-		-		-		
1/18	New Orleans at Memphis	-																						
1/20	Golden State	-																						
1/21	Milwaukee at New York												-										-	
1/26	at Houston	_																						
1/27	at Oklahoma City																							
1/29	LA Clippers Miami	-																						
2/2	Memphis																							
2/5 2/6	at Indiana at Washington	-								-														
2/8	Detroit				-										-		-	-		-	-			
2/10 2/11	at New Orleans Chicago				-		-		-	-			-	-			-	-	-	-	-		-	
2/13	San Antonio	-																						
2/15	at Philadelphia	-		-	-		-			-			-	-	-		-	-	-	-	-		-	
2/23 2/24	Denver at Atlanta	-								-														
2/26	Toronto	-								-				-	-		-	-	-	-	-		-	
3/1 3/4	at Boston Detroit									-											-			
3/6	Boston	-		-	_		-	-		-				_	-		-	-	-	-	-		_	_
3/8 3/10	at Miami			-			-	-		-				-	-		-	-		-	-			
3/10 3/12	at Miami at Charlotte																	-						-
3/14	at Charlotte	-								-				-	-		-	-		-	-			
3/15 3/17	Philadelphia Washington				-		-			-					-		-	-			-		-	
3/21	at Brooklyn	-								-								_	-					-
3/23	at Brooklyn	-								-			-					-		-	-		-	
3/26 3/28	Houston at Atlanta			<u></u>													-	-						
3/31	New York									-								-			-			
4/2	Indiana at Orlando				-					-			-	-	-			-	-		-		-	-
4/4 4/6	at Orlando at Orlando																-	-			-			
4/9	Charlotte	-																						
	2022-23 TOTALS AVG/GAME	23-14	-	1,048 28.3	1,051 28.4	2,099 56.7	967 26.1	980 26.5	1,947 52.6	58 11.6	12 0	13.9	4,116 111.2	1,014 27.4	989 26.7	2,003 54.1	984 26.6	902	1,886 377.2	37 37.0	0.1	10.4	3,928 106.2	188 5.1
	AVO/OAIVIE			20.3	20.4	30.1	20.1	20.3	32.0	11.0	12.0	13.3	111.2	21.4	20.1	J4. I	20.0	24.4	311.2	37.0	0.1	10.4	100.2	J. I

