# **2016-17 UCONN BASKETBALL**



# 2016-17 SEASON WRAP

UConn Huskies

(16-17 overall)

(9-9 American)

# UCONN BASKETBALL SCHEDULE/RESULTS

Date		Opponent	TV	Time/Result
NOVE	EMBER			
Sun Sat	Oct. 30 5	New Haven (exhib.) (XL) Southern Conn. (exhib.) (GP)	UConnhuskies. UConnhuskies.	
Fri Mon Thu	11 14 17	Wagner (GP) Northeastern (GP) at Loyola Marymount	SNY SNY SNY	L, 58-67 L, 61-64 W, 65-62
Ma	ui Jim Ma	aui Invitational, Lahaina C	ivic Center, M	Maui, Hawaii
Mon Tue Wed	21 22 23	vs. Oklahoma State vs. Chaminade vs. #13/#12 Oregon	ESPNU ESPN2 ESPN2	L, 90-98 W, 93-82 L, 69-79
Wed	30	Boston University (XL)	SNY	W, 51-49
DECE	MBER			
Mon Sat Sun Fri Wed Sat	5 10 18 23 28 31	vs. arv/arv Syracuse (MSG) at arv/arv Ohio State North Florida (GP) Auburn (XL) *Houston (XL) *at Tulsa	ESPN2 BTN SNY ESPN2 ESPN2 CBS SN	W, 52-50 L, 60-64 W, 80-59 L, 67-70 (ot) L, 46-62 L, 59-61 (ot)
JANU	ARY			
Thu Sun Wed Sat Thu Sun Wed Sat	5 8 11 14 19 22 25 28	*at Memphis *UCF (XL) *Temple (GP) at Georgetown *at arv/arv SMU *East Carolina (XL) *at USF *Tulane (GP)	ESPN2 CBS SN CBS SN FOX ESPN2 CBS SN ESPNU ESPNU	L, 61-70 W, 64-49 W, 73-59 L, 69-72 L, 49-69 W, 72-65 W, 81-60 W, 78-68
FEBR	UARY			
Sat Wed Sat Thu Sun Wed Sat	4 8 11 16 19 22 25	*at #14/#14 Cincinnati *USF (GP) *at UCF *Memphis (XL) *at Temple *at Houston #17/#21 *SMU (XL)	ESPN2 CBS SN CBS SN ESPN2 ESPN CBS SN CBS	L, 68-82 W, 97-51 W, 66-63 W, 65-62 W, 64-63 L, 70-75 L, 61-69
MAR	СН			
Wed Sun	1 5	*at East Carolina #18/#20 *Cincinnati (GP)	ESPNU CBS	L, 62-66 L, 47-67
	<u>Am</u>	nerican Athletic Conference XL Center, Hartford,		nip
Thu	9	#11-seed USF	ESPNews	W, 77-66
Fri Sat	10 11	#3-seed Houston #2-seed #15/#18 Cincinnat	ESPNU	W, 74-65 L, 71-81
*— An	nerican Athl	letic Conference Opponent		

# 2016-17 SEASON

The UConn men's basketball team finished a frustrating 2016-17 season in the semifinals of the American Athletic Conference Championship, bowing to Cincinnati, 81-71, at the XL Center in Hartford. The loss left the Huskies with a 16-17 overall record, which included a 9-9 record in the AAC, tying for fifth place in the 11-team league.

The Huskies were seeded No. 6 by virtue of a tiebreaker for the AAC Championship and defeated No. 11 seed USF, 77-66, in the tourney's first round, and No. 3 Houston, 74-65, in the quarterfinals to reach the tourney's semfinals for the fourth consecutive season. The loss to Cincinnati prevented UConn from reaching the championship game for what would have been the fourth straight time and denied the Huskies the chance to repeat as AAC Champions.

UConn actually finished the season with four double-figure scorers, led by sophomore **Jalen Adams** (14.4) and senior **Rodney Purvis** (13.8). Redshirt sophomore **Terry Larrier** (13.5) and freshman **Alterique Gilbert** (10.3) suffered season-ending injuries in the season's fourth and third game, respectively.

Senior Kentan Facey finished as the team's leading rebounder (7.1), Adams was the assist leader (6.1, 14th nationally) and senior Amida Brimah led in blocked shots (2.6, 10th nationally).

# **BROADCAST INFORMATION**

RADIO UConn IMG Sports Radio Network Joe D'Ambrosio (pbp) Wayne Norman (analyst) WTIC-Hartford (1080-AM) WILI-Willimantic (1400-AM, 95.3-FM) WELI-New Haven (960-AM) WGCH-Greenwich (1490-AM)

## HUSKY BITES

➡ Kevin Ollie completed his fifth season as the 18th head coach of the UConn men's basketball program, with a career record of 113-61. He reached 50 victories faster than any coach in UConn history, was the second-fastest to 100, and is already fifth on the all-time list of UConn coaching victories. His .649 winning percentage ranks fourth among UConn coaches who have coached over 20 games and he and mentor Jim Calhoun are the only UConn coaches to win the NCAA championship.

➡ UConn appeared on nine different TV channels during the 2016-17 season: SNY (3-2), Big Ten Network (0-1), FOX (0-1), CBS (0-2), CBS Sports Network (5-2), ESPNews (1-0), ESPNU (3-2), ESPN2 (3-7) and ESPN (0-1).

⇒ UP NEXT: The 2017-18 season.

**TELEVISION** 

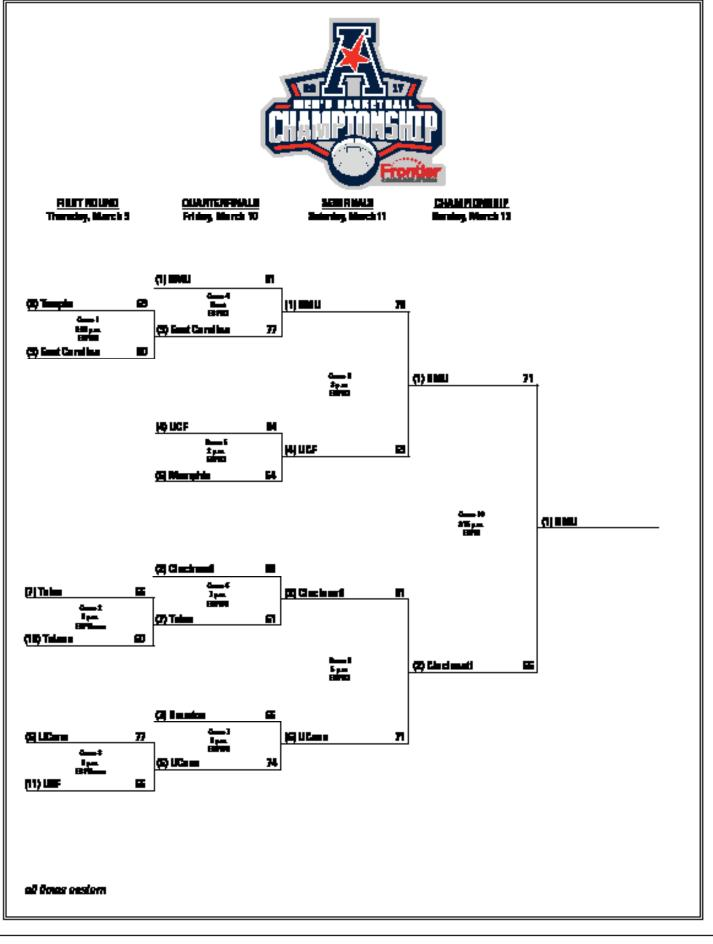
FOR MORE INFO ON UCONN BASKETBALL PLEASE CONTACT: PHIL CHARDIS Assistant Director of Communications phil.chardis@uconn.edu; twitter: @UConnMBB Office: 860-486-3531; Mobile: 860-771-3314



GP - Gampel Pavilion, Storrs, Conn.; XL - XL Center, Hartford, Conn.

# 2016-17 UCONN BASKETBALL SEASON WRAP

uconnhuskies.com / @UConnMBB





2016-17 UCONN BASKETBALL SEASON WRAP

uconnhuskies.com / @UConnMBB



# **UCONN INFORMATION**

LocationStorrs, Conn.
Enrollment30,474
Founded1881
PresidentSusan Herbst
Ath. DirectorDavid Benedict
ConferenceAmerican
Athletic Conference
Home Courts
Gampel Pavilion (10,167)
XL Center (15,564)
NicknameHuskies
ColorsNational Flag Blue
(Navy) & White
Websiteuconnhuskies.com
Twitter@UConnMBB

# **TEAM INFORMATION**

2016-17 overall record14-16
2015-16 conference record
(American Athletic)9-9 (6th)
Office phone860-486-2720

# **COACHING STAFF**

Head coach
Kevin Ollie (UConn '95)
Record at school/years113-61/5
Career record/yearssame
Associate Head Coach
Glen Miller (UConn '88)
Assistant Coaches
Ricky Moore (UConn '99)
Dwayne Killings (Hampton '03)
Director of Administration
Kevin Freeman (UConn '06)
Dr. of Player Develoment
Danny Griffin (Rhode Island '96)
Dr. of Scouting-Video
David Sevush (UConn '10)

## ATHLETIC COMMUNICATIONS

Assistant Director/
Primary Basketball Contact
Phil Chardis
Emailphil.chardis@uconn.edu
Office phone860-486-3531
Mobile phone
Secondary ContactSteve Lewis
Emailsteven.I.lewis@uconn.edu
Office phone860-486-3531
Mobile phone203-232-3454

# 2015-16 UCONN BASKETBALL ROSTER

#	Name	Yr.	Pos.	Ht.	Wt.	Hometown/Last School
1	Christian Vital	Fr.	G	6-2	178	Queens Village, N.Y. /St. Thomas More
2	Jalen Adams	So.	G	6-3	195	Roxbury, Mass./Brewester Academy (N.H.)
3	Alterique Gilbert	Fr.	G	6-0	175	Richmond, Va./Miller Grove HS (Ga.)
5	Vance Jackson	Fr.	F	6-8	229	Los Angeles, Calif./Prolific Prep
12	Kentan Facey	Sr.	F	6-10	227	Trelawny, Jamaica /L.I. Lutheran HS
13	Steven Enoch	So.	F	6-11	258	Norwalk, Conn./St. Thomas More
15	Rodney Purvis	R-Sr.	G	6-4	205	Raleigh, N.C./North Carolina St.
21	Mamadou Diarra	Fr.	F	6-8	215	Queens, N.Y./Putnam (Ct.) Science Academy
22	Terry Larrier	R-So.	G/F	6-8	192	Bronx, N.Y./Va. Commonwealth
23	Juwan Durham	Fr.	F	6-11	207	Tampa, Fla./Tampa Prep HS
24	Christian Foxen	Jr.	F	6-8	227	Rocky Hill, Conn./South Kent Prep
31	Michael Noyes	Sr.	G	6-0	186	Granby, Conn./Granby HS
33	Restinel Lomotey	Jr.	G	6-3	198	Branford, Conn./Branford HS
35	Amida Brimah	Sr.	С	7-0	230	Accra, Ghana/Archbishop Carroll HS
45	Omotayo Aiyegbus	i Fr.	G	6-4	200	Philadelphia, Pa./St. Joseph's Prep

# COACHING STAFF:

Head Coach: KEVIN OLLIE, 5th season as HC, 7th season at UConn (UConn '95) Associate Head Coach: GLEN MILLER, 14th season at UConn (UConn '88) Assistant Coach: RICKY MOORE, 5th season at UConn (UConn '99) Assistant Coach: DWAYNE KILLINGS, 1st season at UConn (Hampton '03) Director of Basketball Administration: KEVIN FREEMAN, 6th season at UConn (UConn '06) Director of Scouting-Video: DAVE SEVUSH, 5th season at UConn (UConn '10) Director of Player Development: DANNY GRIFFIN, 3rd season at UConn (Rhode Island '96) Athletic Trainer: JAMES DORAN, 12th season at UConn (San Diego St. '98; Wyoming '00) Strength & Conditioning Coach: TRAVIS ILLIAN, 4th season at UConn (Tecas Lutheran '02; Alabama '03; Alabama '11)

# PRONUNCIATIONS:

Amida Brimah (Ahh-ME-da BRY-mah) Mamadou Diarra (MOM-ahh-do Dee-AHH-ra) Terry Larrier (LARRY-err) Omatayo Aiyegbusi (O-mah-tay-o EYE-egg-boo-si) Steven Enoch (EE-knock) Alterique Gilbert (AL-terr-eek) Restinel Lomotey (REST-i-nell Le-MO-tee)

**UCONN IN THE AAC CHAMPIONSHIP:** UConn's 81-71 loss to Cincinnati in Saturday's semifinals of the AAC Championship left the Huskies' overall record in the conference tournament to 10-3 (.769), still the most wins by any team that has participated. SMU, which defeated Cincinnati on Sunday to win the conference title, has the second-most wins with six. Louisville's perfect 3-0 record (1.000) in the lone year it participated (2014) and SMU's .857 (6-1) are the only teams with a better winning percentage than UConn's .769 (10-3).

**UCONN IN CONFERENCE TOURNAMENT PLAY:** UConn finished the 2017 American Athletic Conference Championship with a 46-29 all-time mark (.613) in 33 years of conference tournament competition in the Big East Conference and four years in the American Athletic Conference. UConn won the Big East Tournament Championship a record (shared with Georgetown) seven times -- 1990, 1996, 1998, 1999, 2002, 2004, and 2011 -- and captured the AAC title in 2016. The Huskies have been the tourney runner-up on five occasions -- 1995, 2000 and 2003 in the Big East, and in 2014 and 2015 in the American. UConn was the only team in Big East history to win both the regular season and tournament titles in consecutive seasons (1997-98 and 1998-99). The Huskies have a conference tournament record of 31-10 when they are seeded better than their opponent, 14-18 when they are seeded worse and 1-1 with equal seeds as their opponent (when the Big East had two divisions).

**OVERALL IN HARTFORD:** Even though the XL Center is technically a neutral site for the American Athletic Conference Championship, UConn played seven home games in the venue this season. UConn is in its 41st season of competition in the XL Center, formerly the Hartford Civic Center. UConn played its first game in the building against Boston College on Jan. 2,



2016-17 UCONN BASKETBALL SEASON WRAP

uconnhuskies.com / @UConnMBB

# UConn All-Time Game-By-Game Against The American Opponents

					-	•	
UConn vs. U	<u>ICF (10</u>	-1)		UConn vs.	<u>USF (19</u> -	· <u>2)</u>	
3/18/05	W	77-71	Ν	12/11/72	w	84-67	А
12/28/07	W	85-82	Α	3/12/81	w	65-55	А
12/20/09	w	60-51	XL	12/30/81	w	57-50	HCC
11/25/11	L	63-68	N	3/1/06	w	66-53	A
1/11/14	W	84-61	GP A	1/2/07	w	69-50	НСС
2/9/14 1/22/15	W	75-55 67-60	GP	2/16/08	w	74-73 ot	A
1/31/16	Ŵ	67-41	A	2/21/09	w	64-50	XL
3/6/16	Ŵ	67-46	GP	3/6/10	L	68-75	A
1/8/17	w	64-49	XL	12/31/10	Ŵ	66-61 (ot)	XL
2/11/17	W	66-63	Α	12/28/11	Ŵ	60-57	A
UCommun	Cincin	mot: (12 11)		2/3/13	Ŵ	69-64 (ot)	GP
		<u>nati (13-11)</u>		3/6/13	L	51-65	A
3/18/95 1/9/06	W W	96-91	N HCC	2/12/14	Ŵ	83-40	XL
1/9/06	W	70-59 84-83	A	2/12/14	Ŵ	61-56	A
3/9/08	Ŵ	96-51	GP	1/6/15	W	58-44	A
1/10/09	Ŵ	81-72	A		W		XL
12/30/09	Ľ	69-71	A	1/25/15		66-53	
2/13/10	L	48-60	XL	3/12/15	W	69-43	N (XL)
2/27/11	W	67-59	А	2/25/16	W	81-51	A
3/19/11	W	69-58	Ν	1/25/17	W	81-60	А
1/18/12	L	67-70	GP	2/8/17	W	97-51	GP
2/21/13	W	73-66 (ot)	XL	3/9/17	W	77-66	N (XL)
3/2/13	L	56-61	Α	UConn vs	. SMU (	2-8)	
2/6/14	L	58-63	Α	12/30/65	L	66-80	А
3/1/14	W	51-45	XL	1/4/14	L	65-74	A
3/14/14	W	58-56	N	2/23/14	L	55-64	GP
1/10/15	w	62-56	XL	2/14/15	L	55-73	Α
1/29/15	L W	58-70		3/1/15	W	81-73	XL
3/13/15 1/28/16	L	57-54 57-58	N (XL) XL	3/15/15	L	54-62	N(XL)
2/20/16	L	60-65	A	2/18/16	W	68-62	XL
3/11/16	Ŵ	104-97 (4 ot)	Ň	3/3/16	L	54-80	Α
2/4/17	Ľ	68-82	A	1/19/17	L	49-69	Α
3/5/17	L	47-67	GP	2/25/17	L	61-69	XL
3/11/17	L	71-81	N (XL)			(2, -)	
UConn vs.	East C	arolina (7-2)		UConn vs			
12/17/66	W	89-60	Н	2/13/51	w	76-61	н
12/30/71	Ľ	64-74	N	3/16/56	L	59-65	N
1/11/75	Ŵ	79-77	н	12/27/58 2/13/60	W L	64-46 67-69	H A
12/30/78	W	80-68	н	1/29/64	L	45-53	A
2/4/15	w	65-52	GP	3/9/64	Ŵ	53-48	N
2/25/15	Ŵ	60-49	A	1/27/65	Ŵ	71-60	н
2/23/13	Ŵ	85-67	GP	1/21/14	Ŵ	90-66	XL
1/22/17	Ŵ	72-65	XL	2/20/14	w	68-55	Α
	1			12/31/14	L	53-57 (ot)	XL
3/1/17	_	62-66	A	3/7/15	L	56-70	Α
UConn vs.				1/5/16	L	53-55	XL
12/30/99	W	82-76	A	2/11/16	L	58-63	Α
11/30/00	W	72-60 71-75	GP	3/12/16	W	77-62	Ν
12/31/13 1/30/14	L	80-43	A GP	1/11/17	W	73-59	GP
2/1/15	L	68-70	A	2/19/17	W	64-63	Α
1/17/16	Ŵ	69-57	Â				
2/28/16	L	68-75	GP	UConn vs.	<u>Tulane (</u>	<u>5-0)</u>	
12/28/16	Ľ	46-62	XL	2/7/15	W	62-53	Α
2/22/17	L	70-75	А	2/22/15	W	67-60	GP
3/10/17	W	74-65	N (XL)	1/2/16	W	75-67	Α
UConn vs.	Memp	his (7-4)		1/19/16	W	60-42	XL
11/16/07	L	70-81	N	1/28/17	W	78-68	GP
1/16/14	Ŵ	83-73	A				
2/15/14	w	86-81 (ot)		UConn vs.	Tulsa (A.	3)	
3/13/14	W	72-53	Α	12/29/78	W	<u>37</u> 89-68	н
2/19/15	L	72-75	Α	1/13/15	L	58-66	A
	L	53-54	GP	2/12/15	Ŵ	70-45	XL
3/5/15		81-78	GP	3/14/15	Ŵ	47-42	N (XL)
3/5/15 1/9/16	W	01-70					
1/9/16 2/4/16	W	77-57	Α	1/14/16	L	51-60	A
1/9/16 2/4/16 3/13/16	W W	77-57 72-58	A N		L W		
1/9/16 2/4/16	W	77-57	Α	1/14/16		51-60	A

1976, and has played there every season since, with the exception of 1978-79, when the building was under repair. The Huskies have played 355 contests in Hartford, including regular-season and postseason play, and have a 261-94 record (.735) in those games. The Huskies went 95-65 (.594) against Big East opponents, is 18-7 (.720) against American Athletic Conference opponents at the XL Center and is 148-22 (.871) against non-conference foes. UConn, which has had six undefeated seasons in Hartford, including three in a row from 1993-96, was 9-2 at the XL Center during the 2014-15 season, was 6-2 there last year and was 6-4 there this season. UConn Coach Kevin Ollie's record is 35-11 (.761) in games at the XL Center. UConn now stands 5-2 in the AAC Championship at the XL Center.

**OVERALL IN GAMPEL:** UConn has an overall record of 172-33 (.839) at Gampel Pavilion since the building opened on January 27, 1990. The Huskies are 83-9 (.902) against non-league competition, were 76-19 (.800) against Big East opponents and are 13-5 (.722) against American Athletic Conference opponents in Gampel. A 55-54 loss to Texas in November, 2014, broke a streak of 44 straight non-conference wins in Gampel. UConn is 47-16 (.74) in Gampel over the last eight seasons. As UConn's head coach, Kevin Ollie is 29-11 (.725) at Gampel Pavilion. The Huskies went 4-3 at Gampel in 2016-17.

**ON THE ROAD:** UConn played 12 true road games during 2016-17, posting a record of 4-8.

UConn has held its own in true road games over the past few years. Last season, the Huskies went 6-4 in opposing venues. Over the last four seasons, UConn has a 21-23 record in true road games. Over the past 15 seasons, the Huskies have compiled an 80-78 record on the road.

UConn is 25-28 in true road games and 12-9 in regular-season neutral site games under current head coach Kevin Ollie.

**VS. RANKED OPPONENTS:** Using the AP Top 25 as the standard, UConn faced five ranked teams this season. The Huskies bowed to #13 Oregon, at #14 Cincinnati, to #17 SMU, to #18 Cincinnati and to #15 Cincinnati. Since 1989-90, UConn is 129-109 (.542) against ranked opponents and since the first NCAA championship season of 1998-99, the Huskies are 96-74 (.565) against ranked opponents.

**CONFERENCE PLAY:** In four seasons in the American Athletic Conference, UConn has a 42-30 record (.583) in regular-season league play, 26-10 at home and 16-20 on the road. In 34 seasons in the Big East Conference, the Huskies had a 325-233 record (.582) in regular-season play.

**NON-CONFERENCE PLAY:** UConn finished its 2016-17 regular season non-conference schedule with a 5-7 record after bowing to Georgetown on Jan. 14. Under **Coach Kevin Ollie**, UConn owns an overall record of 44-18 (.710) in regular-season, non-conference games and a home record of 29-6 (.829) in regular-season, non-conference games.

**SEASON FINALE:** Taking on second-seeded Cincinnati in the AAC Championship semifinal, UConn battled the Bearcats evenly for the first 12:00, but Cincinnati closed the first half on a 20-10 run to take a 41-29 halftime lead. The Huskies cut a 14-point, second-half deficit to as close as four, and actually outscored Cincinnati in the second half, but bowed, 81-71, to end their season. The Bearcats took 46 foul shots during the contest, converting 38. UConn sophomore **Jalen Adams** led three UConn double-figure scorers with 20 points and 3 assists, while freshman **Christian Vital** narrowly missed a double-double with 18 points and 9 rebounds, and senior **Rodney Purvis** added 10 points.

**QUITE A QUARTERFINAL:** UConn, which had lost to Houston twice



during the regular season, spotted the Cougars a 20-9 lead in the opening 10 minutes of Friday's quarterfinal, then exploded to finish the half on a 26-6 run and never looked back. Despite repeated challenges by Houston in the second half, UConn never lost the lead and wrapped up the win from the foul line, where the Huskies went 18 of 22 (81.8 percent). Sophomore **Jalen Adams** led the way with 23 points, 18 in the second half, 4 rebunds and 5 assists. Senior **Rodney Purvis** added 18, while freshmen **Christian Vital** and **Vance Jackson** each chipped in with 12.

**FIRST-ROUND FIGHT:** UConn had handled USF by 21 and by 46 points in wins during the regular season, but found itself in a battle to the last few minutes before defeating the Bulls, 77-66, in Thirsday's first-round game. USF had closed the gap to three, 69-66, with 1:47 left, but UConn would not allow the Bulls to score again. It was senior **Rodney Purvis** who put the Huskies on his back with a career-high 30 points and 6 rebounds. Senior **Amida Brimah** had 13 points and 7 rebounds and freshman **Christian Vital** scored 11.

**PURVIS TIME:** With a career-high 30-point performance to lead UConn to its 77-66 first-round win Thursday, an 18-point, 6-rebound effort Friday against Houston, and 10 points on Saturday, UConn senior **Rodney Purvis** has raised his average in the AAC Championship to 16.2 ppg, while shooting .460 overall, .426 from three-point range and .786 from the foul line. His 10-game record in the AAC tourney is 8-2. Purvis' previous career-high was a 29-point effort against SMU in the 2015 AAC Championship game.

**INJURY TIME LINE:** Like it or not, injuries became an integral part of UConn's basketball story in 2016-17. The inordinate amount of time lost to injuries -- including three season-ending injuries to key players within the first 10 days of the season -- clearly had a major impact on the Huskies' season.

**10/30/16:** Freshman **Mamadou Diarra** played 10 minutes in first exhibition game vs. New Haven ... diagnosed with significant patellofemoral syndrome ... intense knee discomfort from stress on knees that high-level college basketball demands. Redshirts for the season, hoping treatment and rehab will improve his condition and allow him to resume his college career.

<u>11/17/16:</u> Freshman Alterique Gilbert dislocates left shoulder with 0:51 remaining in first half at Loyola Marymount in third game of season ... diagnosed with torn labrum ... season-ending surgery.

**11/21/16:** Redshirt sophomore **Terry Larrier** tears left ACL with medial meniscus tear with 12:30 remaining in first half vs. Oklahoma St. in first game of Maui Jim Maui Invitational in Hawaii in fourth game of season ... season-ending surgery.

**12/10/16:** Freshman **Juwan Durham** sick with flu .. does not make trip to Ohio St. Returns 12/18 vs. North Florida.

**12/23/16:** Sophomore **Jalen Adams** suffers concussion with 13:13 remaining in second half vs. Auburn ... misses rest of the second half and overtime and out for next game vs. Houston.

<u>1/16/17</u>: Sophomore **Steve Enoch** diagnosed with stress reaction in right foot that was progressing. Misses games against SMU, East Carolina, USF, and Tulane. Returns for 6 minutes of playing time on 2/4/17 vs. Cincinnati.

**1/19/17:** Junior walk-on **Christian Foxen** suffers a pinched nerve in his back during shootaround and is unavailable for game vs. SMU, in which he might have seen playing time.

**1/21/17:** Freshman Juwan Durham diagnosed with foot sprain suffered in 1/19 game at SMU. Misses games against East Carolina, USF, Tulane. Returns for 4 minutes of playing time on 2/4/17 vs. Cincinnati.

**2/25/17:** Sophomore **Jalen Adams** suffers sprained left ankle with 3:00 remaining in first half vs. SMU. Misses entire second half. Back to play vs. East Carolina, not at full strength.

# AMERICAN ATHLETIC CONFERENCE

		(Fin	al Stati	stics)			
	Am	erica	n		Over	all	
	W-L	н	Α	W-L	н	Α	Ν
SMU	17-1	9-0	8-1	30-5	18-0	8-3	4-2
Cincinnati	16-2	9-0	7-2	30-6	18-0	8-3	4-3
Houston	12-6	6-3	6-3	21-11	12-5	6-5	3-1
UCF	11-7	7-2	4-5	24-12	15-3	7-6	2-3
Memphis	9-9	6-3	3-6	19-13	14-4	4-7	1-2
UConn	9-9	6-3	3-6	16-17	10-7	4-8	2-2
Tulsa	8-10	6-3	2-7	15-17	10-5	3-9	2-3
Temple	7-11	4-5	3-6	16-16	9-7	4-8	3-1
E. Carolina	6-12	5-4	1-8	15-18	12-5	1-11	2-2
Tulane	3-15	2-7	1-8	6-25	4-11	2-10	0-4
USF	1-17	1-8	0-9	7-23	6-11	1-11	0-1

### UCONN IN THE AMERICAN

All	games		Conference games only								
	lividual			<u>ividual</u>							
Scoring Adams Purvis	9th 11th	14.4 13.8	<u>Scoring</u> Purvis Adams Facey	12th 19th 27th	13.8 12.1 10.4						
<u>Rebounding</u> Facey Brimah	7th 17th	7.1 6.1	Rebounding Facey Brimah	4th 12th	8.2 6.8						
<u>Offensive Rebound</u> Facey Brimah	<u>s</u> 6th 14th	2.5 2.0	<u>Offensive Rebound</u> Facey	ls 3rd	3.2						
Defensive Rebound	ls		Brimah	9th	2.2						
Facey	13th	4.6	<u>Defensive Reboun</u> Facey	<u>ds</u> 11th	5.0						
<u>FG Pct.</u> Facey	9th	.484	Brimah FG Pct.	12th	4.7						
FT Pct.			Brimah	3rd	.551						
Adams Purvis	4th 6th	.828 .811	Facey	11th	.455						
3-PT. Pct.			3-PT. FG Pct.								
Jackson	6th	.397	Jackson	1st	.484						
Vital	12th	.366	Vital Purvis	8th 12th	.390 .369						
Purvis	15th	.341		1200	.007						
3-PT. Made			<u>3-PT. Made</u> Purvis	5th	2.5						
Purvis	6th	2.3	Vital	14th	2.5 1.9						
Vital	15th	1.7		1401	1.7						
			<u>Assists</u>								
<u>Assists</u>			Adams	1st	6.7						
Adams	1st	6.1	Blocked shots								
			Brimah	2nd	2.6						
Blocked shots	2	27	Facey	6th	1.2						
Brimah	2nd 11th	2.6 1.2	Acciet /Turneyor D	atio							
Facey	TTU	1.2	Assist/Turnover Ratio Adams 4th 2.1								
Assist/Turnover Ra	tio			401	2.1						
Adams	6th	2.0	Minutes Played								
Minutes Dlaved			Purvis Adams	3rd 11th	37.4 35.2						
<u>Minutes Played</u> Purvis	1st	36.9	Facey	17th	35.2 33.3						
Adams	6th	35.5	racey	1701	33.5						
Additio	otti	00.0	т	eam							
I	eam		Scoring	8th	65.7						
Scoring	8th	67.3	Scoring Margin	5th	+1.2						
Scoring Margin	6th	+0.9	FG Pct.	3rd	.428						
FG Pct.	6th	.430	3-Pt. Pct.	2nd	.428						
3-Pt. Pct.	4th	.355	3-Pt. Made	2na 7th	.377						
3-Pt. Made	8th	6.8									
Scoring Def.	6th	66.3	Scoring Def.	5th	64.5						
FT Pct.	5th	.712	FT Pct.	2nd	.746						
FG Pct. Def.	5th	.393	FG Pct. Def.	5th	.398						
3-Pt. Pct. Def.	5th	.334	3-Pt. Pct. Def.	6th	.333						
Off. Reb.	9th	10.2	Off. Reb.	9th	10.3						
Def. Reb.	3rd	26.5	Def. Reb.	3rd	26.3						
Reb. Margin	5th	+1.4	Reb. Margin	3rd	+3.2						
Assists	5th	13.1	Assists	5th	13.7						
Steals	10th	4.4	Steals	10th	4.1						
Blocks	1st	5.4	Blocks	2nd	4.8						
TO Margin	7th	-1.7	TO Margin	9th	-2.6						
Ast/TO Ratio	6th	1.1	Ast/TO Ratio	6th	1.1						
Home Atten.	3rd	8,505	Home Atten.	3rd	8,866						



<u>2/27/17:</u> Freshman Christian Vital suffers concussion at practice. Misses game at East Carolina.

<u>3/2/17:</u> Freshman Vance Jackson diagnosed with concussion day after game at East Carolina and extremely turbulent plane trip home. Misses last regular-season game vs. Cincinnati.

OLLIE HITS 100: With UConn's Nov. 30 win over Boston University, fifth-year UConn Coach Kevin Ollie became the fifth UConn coach to reach 100 career coaching victories. Ollie reached the triple-figure milestone in 148 games, faster than any coach in UConn history except for the legendary Hugh Greer, who reached 100 victories in 129 games. With 113 wins, Ollie is fifth on the all-time UConn coaching wins list, behind Jim Calhoun (625), Greer (287), Dom Perno (139) and Dee Rowe (120).

HONORS FOR ADAMS: Following the 2016-17 season, sophomore Jalen Adams earned honors as a U.S. Basketball Writers Association All-District I (New England) selection and a National Association of Basketball Coaches Division I All-District (AAC) First Team selection. Adams led the Huskies in scoring (14.4), assists (6.1, 14th nationally), and free throw percentage (.828) and was third on the team in rebounding (4.3).

**CONFERENCE HONORS:** Sophomore Jalen Adams was named to the AAC All-Conference First Team and freshman Vance Jackson was named to the AAC All-Rookie Team by a vote of the league coaches.

Adams was named to the **2017 AAC Championship All-Tournament Team** after averaging 17.0 points, 4.0 rebounds, and 4.0 assists in UConn's three tourney games.

Adams was also named the American Athletic Conference Player of the Week on Feb. 20 after leading the Huskies to wins over Memphis and Temple. Adams scored 17 of his game-high 19 points in the second half to rally UConn from a 17-point deficit to defeat Memphis and he scored the game-winner with 2.9 seconds to go to defeat Temple.

Adams was named to the AAC Weekly Honor Roll on Jan. 30 for the third time this season after he averaged 14.0 points and 9.0 assists in wins over USF and Tulane. Adams was named to the AAC Weekly Honor Roll on Jan. 16, as he avaraged 16.2 ppg and 8.0 assists and had a double-double against Temple. Adams was also named to the Honor Roll on Nov. 28 after after an outstanding three-game performance in the Maui Jim Maui Invitational on Nov. 21-23 in Hawaii. Adams was named to the MJMI All-Tournament Team after leading all players in the tournament in scoring (28.7) and assists (7.3) and finishing fifth in field goal percentage .643.

Senior **Rodney Purvis** was named to the **Honor Roll** on Feb. 13, following his games against USF and UCF. He averaged 20.5 points, shot 52.0 percent overall and 73.3 percent from three-point range. Purvis was also on the Honor Roll of Jan. 9, following his performances against Memphis and UCF. For the two games, he averaged 15.5 ppg and 5.0 rpg and in 73 minutes of playing time, he had just one turnover. For three consecutive weeks, a UConn player was named the **American Athletic Conference Rookie of the Week**.

Freshman **Christian Vital** earned the honor on Jan. 30 after averaging 15.5 points, , 6.0 rebounds, 3.0 assists and 3.0 steals in UConn's wins over USF and Tulane. He had a career-high 17 points against USF and a double-double against Tulane.

Freshman Vance Jackson was named the **Rookie of the Week** on consecutive weeks of Jan. 16 and 23. Against Temple and Georgetown. Jackson averaged 11.5 ppg for the two games, shot .563 from the floor (9 of 16) and .625 from three-point range (5 of 8).

Against SMU and East Carolina, Jackson averaged 10.0 points and 7.0 rebounds for the two games, including a career-high 17 points against SMU, and shot .545 from three-point range.

For two consecutive weeks, UConn senior forward **Kentan Facey** was named to the AAC Honor Roll -- on Dec. 26 following his doubledouble performance (15 points, career-high 14 rebounds) against Auburn and on Dec. 19 after his 20-point, 9-rebound, 4-block performance in



Jalen Adams led UConn in scoring, assists and free throw percentage and was a First Team All-AAC selection.

the Huskies' 80-59 win over North Florida on Dec. 18. The 20 points marked a career-high for Facey. <u>AAC Player of the Week</u> Jalen Adams - Feb. 20 <u>AAC Weekly Honor Roll</u> Jalen Adams (3) - Nov. 28, Jan. 16, Jan. 30 Kentan Facey (2) - Dec. 19, Dec. 26 Rodney Purvis (2) - Jan. 9, Feb. 13 <u>AAC Rookie of the Week</u> Vance Jackson (2) - Jan. 16, Jan. 23 Christian Vital (1) - Jan. 30

**GRAND NIGHT FOR PURVIS:** With 12 points against Tulsa on Dec. 31, redshirt senior **Rodney Purvis** became the 49th player to score 1,000 career points at UConn, accomplishing the feat in his 82nd game with the Huskies. Purvis finished with 1,301 career points scored at UConn and, when added to the 292 he scored as a freshman at North Carolina State, he has a total of 1,593 points scored in his college career.

**DOUBLE-DOUBLES:** UConn senior **Kentan Facey** leads UConn with six double-double performances this season, and fell just one rebound or one point short in three other games. Sophomore **Jalen Adams** recorded five double-doubles and, against Chaminade on Nov. 22, he



was just one rebound short of producing the 12th triple-double in UConn history (25 points, 11 assists, 9 rebounds).

THREE-POINT STREAK: UConn currently has a streak of 278 consecutive games with at least one three-pointer made, dating back nearly eight years. The last game in which the Huskies failed to convert a three-point shot occurred on Nov. 27, 2009, during a 68-59 loss to Duke in the championship game of the NIT Season Tip-Off at Madison Square Garden in New York City. UConn was 0-for-4 from three-point range in that game.

CONSECUTIVE GAMES: On the 2016-17 team, redshirt senior **Rodney Purvis** finished with the longest streak of games played with 99 and senior Amida Brimah finished with the longest streak of games started at 33. Heading into next season, Jalen Adams holds both streaks with 21.

ALL-TIME LISTS: UConn senior center Amida Brimah set a UConn school record, finishing with a .637 career field goal percentage. Brimah also holds the singleseason school record of .674, which he set in 2014-15. Brimah also finished third on UConn's all-time blocked shots list with 367, behind Emeka Okafor (441) and Hasheem Thabeet (417), and tied for ninth (with Jeff Adrien, 2005-09) on the all-time gamesplayed list with 133.

Senior Rodney Purvis' 1,301 points scored at UConn ranks him 28th on the all-time UConn scoring list.

TOURNAMENT FUTURE: UConn will be in good company as it continues its pattern of participation in outstanding November tournaments. In November, 2017, UConn will take part in PK80 - Phil Knight Invitational, a 16-team, two-tournament event in Portland, Ore., which will honor the founder of Nike on his 80th birthday. The tournaments will take place simultaneously at the Rose Quarter's Mota Center and the Veterans Memorial Coliseum. Besides UConn, the field includes Arkansas, Butler, Duke, Florida, Georgetown, Gonzaga, Michigan State, North Carolina, Ohio State, Oklahoma, Oregon, Portland, Portland State, Stanford, and Texas.

BACK TO THE JIMMY V: UConn will make its third appearance in the Jimmy V Classic, benefitting the V Foundation for Cancer Research, in December, 2017 -- facing Syracuse in Madison Square Garden. Villanova and Gonzaga will square off in the other half of the Jimmy V doubleheader. The Huskies' two other appearances in the prestigious event occurred in 2012, a 69-65 loss to North Carolina State, and in 2015, a 76-66 loss to Maryland.

Team 100 Points by a Team 104 vs. Cincinnati, 3/11/16 (40T)@ By UConn 127 vs. Syracuse, 3/12/09 (6OT)\* By Opponent 90 Points by a Team 97 vs. USF, 2/8/17 By UConn By Opponent 98 vs. Oklahoma St., 11/21/16 40-plus Point Win By UConn 97-51 vs. USF, 2/8/17 101-61 at Syracuse, 11/30/77 By Opponent 30-plus Point Win 81-51 at USF, 2/25/16 By UConn By Opponent 81-48 at Louisville, 3/8/14 20-plus Point Win By UConn 81-60 at USF, 1/25/17 By Opponent 80-54 at SMU, 3/3/16 60-Percent Shooting by a Team .625 vs. USF, 2/8/17 By UConn By Opponent .615 vs. Stony Brook, 12/28/00 **Overtime Game** UConn Win 89-81 vs. Saint Joseph's, 3/20/14# UConn Loss 59-61 vs. Tulsa, 12/31/16 **Multi-Overtime Game** UConn Win 104-97 vs. Cincinnati, 3/11/16 (4ot)@ UConn Loss 78-79 vs. Georgetown, 2/27/13 (2ot) 20-plus Turnovers L, 81-48 at Louisville, 3/8/14 By UConn W, 51-45 vs. Cincinnati, 3/1/14 By Opponent 10 Three-Point Field Goals Made 16 vs. USF, 2/8/17 By UConn By Opponent 12 at East Carolina, 3/1/17 10 Blocks By UConn 10 vs. Tulsa, 12/31/16 By Opponent 10 vs. Cincinnati, 3/11/16 (4OT)@ 15 Blocks By UConn 15 vs. Maine, 11/13/15 10 Steals By UConn 10 at USF, 1/25/17 60 Rebounds By UConn 76 vs. Syracuse, 3/12/09 (6OT)\* By UConn 64 vs. Coppin State, 12/27/06 67 vs. Syracuse, 3/12/09 (6OT)\* By Opponent By Opponent 60 at Seton Hall, 2/11/06 **UCONN 2016-17 STARTING LINEUPS** Jackson, Facey, Brimah, Purvis, Adams 19 games (11-8) Facey, Brimah, Purvis, Vital, Adams six games (2-4) Enoch, Brimah, Purvis, Vital, Adams three games (2-1) Facey, Larrier, Brimah, Purvis, Adams two games (0-2) Jackson, Facey, Brimah, Purvis, Vital one game (0-1)

Jackson, Larrier, Brimah, Gilbert, Adams one game (0-1)

Larrier, Brimah, Purvis, Gilbert, Adams one game (1-0)

## THE LAST TIME ....

Individual 40 Points by a Player 40, Amida Brimah vs. Coppin St., 12/14/14 30 Points by a Player 34, Jalen Adams vs. Oklahoma St., 11/21/16 20 Rebounds by a Player 21, Alex Oriakhi at Texas, 1/8/11 15 Rebounds by a Player 15, Amida Brimah at Memphis, 1/5/17 Two Players with 20 Points vs. Chaminade, 11/22/16 Jalen Adams 25, Rodney Purvis 23 Two Players with 10 Rebounds vs. Tulane, 1/28/17 Kentan Facey 12, Christian Vital 10 15 Field Goals Made 15, Kemba Walker vs. Vermont, 11/17/10 10 Free Throws Made 10, Amida Brimah vs. Tulane, 1/28/17 12, Daniel Hamilton vs. Cincinnati, 3/11/16@ 10 Assists by a Player 10, Jalen Adams vs. USF, 2/8/17 12, Jalen Adams vs. Temple, 1/11/17 12, Jalen Adams vs. USF, 1/25/17 15 Assists by a Player 16, Marcus Williams vs. Notre Dame, 1/30/05 5 Steals by a Player 5, Christian Vital at USF, 1/25/17 5 Blocks by a Player 5, Amida Brimah vs. Tulane, 1/28/17 6, Amida Brimah vs. Temple, 1/11/17 6, Amida Brimah vs. Tulsa, 12/31/16 10 Blocks by a Player 10, Hasheem Thabeet vs. PC, 1/31/09 5 Three-Point FGM by a Player 5, Rodney Purvis at UCF, 1/11/17 6. Rodney Purvis vs. USF, 2/8/17 6, Jalen Adams vs. USF, 2/8/17 Double-Double by a Player Kentan Facey, 12p-11r at East Carolina, 3/1/17 Consecutive Double-Double by a Player Kentan Facev 13p-10 reb at SMU, 1/19/17 13p-10 reb vs. East Carolina, 1/22/17 Triple-Double by a Player **Daniel Hamilton** 11p-11r-11a vs. Central Connecticut, 12/23/15 Two Players with a Double-Double Win, 78-68 vs. Tulan, 1/28/17 Kentan Facey: 20p-12r; Christian Vital: 14p-10r

Six Players in Double Figures Win, 104-97 (4OT) vs. Cincinnati, 3/11/16 at Amway Center@ -- Daniel Hamilton 32, Jalen Adams 22, Sterling Gibbs 14, Rodney Purvis 14, Shonn Miller 10, Amida Brimah 10

**Five Players in Double Figures** Win, 97-51 vs. USF, 2/8/17 at Gampel --Rodney Purvis 23, Jalen Adams 18, Steven Enoch 15, Amida Brimah 12, Christian Vital 12

#-NCAA Championship; @-AAC Championship;



# *Kevin* **OLLIE Head Coach** *5th year as HC; 7th year at UConn*

Chalk up the 2016-17 UConn basketball season to experience -- an experience that head coach Kevin Ollie would rather not go through again. For the first time in his coaching career, Ollie had to deal with the dreaded injury bug -- or, to be more accurate, the injury epidemic.

Before the season was 10 days old, UConn had lost three players, two of them starters, to seasonending injuries, setting a tone that continued throughout the year. In total, 106 games were missed by eight different UConn players due to injury or sickness. In a few games, UConn had just six scholarship players available.

The result was a frustrating 16-17 season, seven of the losses by five points or less. It was the lowest win total of Ollie's five years as head coach, but it did include the milestone of Ollie's 100th coaching victory, the second-fastest UConn coach to reach the plateau. His 113 victories (113-61) rank fifth on UConn's all-time list.

Last season, after reaching the championship game of the AAC postseason tournament for the third consecutive season, Ollie achieved another milestone, UConn's first AAC title with a 72-58 victory over Memphis at the Amway Center in Orlando.

The win secured a second berth in the NCAA Championship in Ollie's four years, where the Huskies defeated Colorado in the first round before bowing to overall No. 1 seed Kansas in a second-round game. Ollie's .875 winning percentage (7-1) in the NCAA Tournament ranks fourth in history of all who have ever coached in the tourney. Add that to a fourth consecutive 20-win season, and his second season of 25 wins or more (25-11).

In just five seasons as UConn's head coach, following two years

as an assistant under Hall of Fame Coach Jim Calhoun, Ollie has already experienced a long career's worth of ups and downs --- including the ultimate high of the college basketball coaching profession, the 2014 NCAA National Championship.

It took Ollie just 70 games to join the elite of the profession --- those who have won an NCAA championship.

In just his second season as UConn's head basketball coach and only his fourth year in coaching since retiring from the NBA, Ollie firmly established himself in the college game by guiding the Huskies to a 32-8 season in 2013-14 and the NCAA title, defeating Kentucky, 60-54, in the tourney's championship game at AT&T Stadium in Arlington, Texas.

On his way to guiding UConn to their its fourth NCAA crown in the history of the program, Ollie marched the Huskies past storied programs Saint Joseph's, Villanova, Iowa State, Michigan State, and Florida in the tournament before the finale against Kentucky.

Ollie accepted a huge responsibility on Sept. 13, 2012, when he was named the 18th head coach in the history of UConn men's basketball.

Despite a roster depleted by transfers and early NBA entrants, Ollie surprised the experts by guiding the Huskies to a 20-victory season (20-10), a feat no other UConn coach had ever accomplished in his first year.

At season's end, Ollie's efforts were recognized by Collegeinsider. com, which selected him to receive its Ben Jobe National Coach of the Year Award, given to the top Division I minority coach.

Coming out of Crenshaw High School in Los Angeles, Ollie played on some of Calhoun's finest teams during the mid-1990s, as a four-year



starting point guard and a two-time captain.

He played in 124 games for the Huskies, averaging 6.7 points and 5.0 assists. A third team All-Big East pick, his 619 assist total still ranks fourth on UConn's all-time list. He graduated in 1995 with a degree in Communications.

After his UConn career, Ollie fought through years in the Continental Basketball Association and the U.S. Basketball League to get his chance in the NBA.

Once there, Ollie would simply not give up his dream, signing a series of 10-day and oneyear contracts, dealing with trades and frustrating roster cuts.

Yet Ollie would not be deterred, earning a reputation throughout the league as an outstanding teammate, with strong moral fiber, impeccable character, and a vast knowledge of the game. During a 13-year NBA career, Ollie played for 11 different franchises in 12 cities.

Born in Dallas on Dec. 27, 1972, and raised in Los Angeles, Ollie resides in Glastonbury and has two children, son Jalen (born 6/22/96) and daughter Cheyanne (born 2/6/01).

Season	Job Title	Overall	Conf.	Postseason
		Record	Record	Results
2010-11	Asst. Coach	32-9	9-9	NCAA Champions
2011-12	Asst. Coach	20-14	8-10	NCAA 2nd Round
2012-13	Head Coach	20-10	10-8 (BE)	
2013-14	Head Coach	32-8	12-6 (AAC)	NCAA Champions
2014-15	Head Coach	20-15	10-8 (AAC)	NIT 1st Round
2015-16	Head Coach	25-11	11-7 (AAC)	NCAA 2nd Round
2016-17	Head Coach	16-17	9-9 (AAC)	
Totals (as	HC)	113-61	52-38	
NCAA Tou	Irnament: 7	-1; NIT: 0	-1	



# 2016-17 UConn Basketball UCONN Combined Team Statistics (as of Mar 11, 2017) All games

RECO					ERA						WAY			NEU		۱L	_				
ALL GA		г		1	6-17 9-9			9-7 6-3			4-8				-2 -0						
CONFE NON-C			F		9-9 7-8			o-3 3-4			3-6 1-2				-0 -2						
		NENO			, 0			5 4			. 2			0	2						
				Total		3-Poir	nt	F-Thro	W		Rebou	inds									
## Player	gp-gs	min	avg	fg-fga	fg%	3fg-fga	3fg%	ft-fta	ft%	off	def	tot	avg	pf	dq	а	to	blk	stl	pts	avg
02 ADAMS, Jalen	32-32	1137	35.5	174-404	.431	36-103	.350	77-93	.828	23	113	136	4.3	68	1	195	99	7	35	461	14.4
15 PURVIS, Rodney	33-32	1217	36.9	151-406	.372	77-226	.341	77-95	.811	13	126	139	4.2	71	3	84	59	8	34	456	13.8
22 LARRIER, Terry	4-4	106	26.5	21-43	.488	4-13	.308	8-13	.615	6	14	20	5.0	6	0	7	8	2	1	54	13.5
03 GILBERT, Alterique	3-2	87	29.0	11-22	.500	2-9	.222	7-10	.700	1	9	10	3.3	2	0	6	4	0	7	31	10.3
01 VITAL, Christian	31-10	882	28.5	92-235	.391	52-142	.366	46-65	.708	18	92	110	3.5	80	2	56	41	5	35	282	9.1
12 FACEY, Kentan	33-28	941	28.5	105-217	.484	0-2	.000	71-101	.703	82	153	235	7.1	84	4	20	50	38	7	281	8.5
05 JACKSON, Vance	32-21	835	26.1	79-193	.409	50-126	.397	50-74	.676	22	101	123	3.8	74	2	44	42	5	10	258	8.1
35 BRIMAH, Amida	33-33	814	24.7	90-157	.573	0-0	.000	71-114	.623	67	135	202	6.1	105	4	8	50	87	7	251	7.6
13 ENOCH, Steven	29-3	352	12.1	34-83	.410	0-1	.000	30-44	.682	26	40	66	2.3	54	0	4	32	16	7	98	3.4
23 DURHAM, Juwan	28-0	233	8.3	20-41	.488	2-2	1.000	3-8	.375	18	25	43	1.5	27	0	7	7	9	3	45	1.6
31 NOYES, Mike	10-0	18	1.8	1-3	.333	0-1	.000	1-2	.500	1	0	1	0.1	3	0	0	1	0	0	3	0.3
33 LOMOTEY, Restinel	7-0	9	1.3	0-1	.000	0-0	.000	0-0	.000	0	1	1	0.1	0	0	0	0	0	0	0	0.0
24 FOXEN, Christian	9-0	11	1.2	0-2	.000	0-1	.000	0-0	.000	0	1	1	0.1	1	0	0	0	0	0	0	0.0
45 AIYEGBUSI, Omotayo	6-0	8		0-2	.000	0-2	.000	0-0	.000	0	0	0	0.0	0	0	1	0	0	0	0	0.0
Team										59	63	122					9				
Total	33	6650		778-1809	.430	223-628	.355	441-619	.712			1209	36.6	575	16	432	402	177 ·	146	2220	67.3
Opponents	33	6650		754-1919		255-763	.334	426-607	.702			1163			-		347				66.3
TEAM STATISTICS		UCO	NN	OF	P			Date	O	opone	ent						c	Scor	е	,	Att.
SCORING		2	220	218	39			11/11/16		AGNE						L		58-6	7		523
Points per game			57.3	66	.3			11/14/16	N							L		61-64	4		573
Scoring margin			+0.9	754.404	-			11/17/16				ymour				W		65-62			421
FIELD GOALS-ATT		778-1		754-19				11-21-16				IA STA	ΑΤΕ			L		90-98			400
Field goal pct 3 POINT FG-ATT		223-0	430 628	.39 255-76				11-22-16 11-23-16		CHAI		JE				W		93-82 59-79			400 400
3-point FG pct			355	.33				11/30/16				VERS	ITV			L		59-79 51-49			400 183
3-pt FG made per game			6.8		.7			12/5/16		SYR						Ŵ		52-5(			347
FREE THROWS-ATT		441-	619	426-60	)7			12/10/16		Ohio		_				L		60-64			313
Free throw pct			712	.70				12/18/16	U							W	;	30-59	9	7	110
F-Throws made per game			13.4	12				12/23/16		JBUR						Lo		67-70			051
REBOUNDS Rebounds per game			209 36.6	11 <i>6</i> 35				12/28/16		DUST						L		46-62			538
Rebounding margin			⊦1.4	55	.∠			12/31/16 1/5/17		Tulsa Memp						Lo L		59-6 <sup>-</sup> 61-7(			525 227
ASSISTS			432	4(	)2			01/08/17	U(		1115					W		51-70 54-49			163
Assists per game		1	13.1	12	.2			1/11/17		EMPLE	Ξ					W		73-59			582
TURNOVERS			402	34				01/14/17	at	Georg	getowi	n				L		69-72	2	12	164
Turnovers per game			12.2	10				01/19/17		SMU						L		49-69			978
Turnover margin Assist/turnover ratio			-1.7 1.1	1	- .2			1/22/17		AST C	AROL	INA				W		72-6			576
STEALS			146	20				1/25/17 1/28/17		USF JLANE	-					W		31-60 78-68			238 207
Steals per game			4.4		.1			02/04/17		Cincir						W		7 0-00 58-82			428
BLOCKS			177		93			2/8/17	US		mati					W		97-5 <sup>-</sup>			114
Blocks per game			5.4		.8			02/11/17		UCF						W		56-6			215
ATTENDANCE		139		11611				2/16/17	Μ	EMPH						W		65-62		9	531
Home games-Avg/Game		16-8	/32	12-739				02/19/17		TEMF						W		54-6			702
Neutral site-Avg/Game			-	5-548	54			2/22/17		HOUS	SION					L		70-7!			131
Score by Periods 1	st 2n	d O	Τ Τα	otals				2/25/17 03/01/17		ИU East (	^ aroli	าว				L		51-69 52-60			553 354
	26 118			2220				3/5/17		NCIN		a				L		47-6			331
	59 111			2189				3/9/17		USF						W		77-60			374
								3/10/17		OUST	ON					W		74-6		7	365
								3/11/17	CI	NCIN	NATI					L		71-8	1	8	117

# 2016-17 UConn Basketball UCONN Combined Team Statistics (as of Mar 09, 2017) Conference games

	RECORD:			OVERALL			н	OME		A	WAY		NEUTRAL										
	ALL GA				9-9			6-3			3-6				0-0								
	CONFE			_	9-9			6-3			3-6			0-0 0-0									
	NON-C	ONFE	RENC	Έ	0-0				0-0			0-0											
					Total		3-Poir	nt	F-Thro	W		Rebou	inds										
## Player		qp-qs	min	avq	fg-fga	fg%	3fg-fga	3fq%	ft-fta	ft%	off	def	tot	avg	pf	dq	а	to	blk	stl	pts	avg	
15 PURVIS, Ro	odney	18-18	673		84-219	.384	45-122	.369	35-41	.854	4	64	68	3.8	37	2	48	22	4		248	13.8	
02 ADAMS, Ja	-	17-17			78-205	.380	17-60	.283	32-35	.914	11	60	71	4.2	32	0	114	55	5		205	12.1	
12 FACEY, Ke		18-18			71-156	.455	0-2	.000	46-67	.687	57	90	147	8.2	42	2	9	35	21	5	188	10.4	
01 VITAL, Chri		17-4	462	27.2	53-134	.396	32-82	.390	27-33	.818	11	52	63	3.7	37	0	37	23		17	165	9.7	
05 JACKSON,		17-15	491		48-103	.466	30-62	.484	23-36	.639	11	63	74	4.4	36	1	27	29	4	7	149	8.8	
35 BRIMAH, A		18-18		27.0	54-98	.551	0-0	.000	43-63	.683	39	84	123	6.8	50	2	3	30	46	3	151	8.4	
13 ENOCH, St		14-0	139	9.9	16-30	.533	0-0	.000	11-14	.786	8	15	23	1.6	24	0	2	12	4	1	43	3.1	
23 DURHAM,		15-0	135	9.0	14-27	.519	1-1	1.000	2-4	.500	10	16	26	1.7	16	0	5	5	2	2	31	2.1	
31 NOYES, Mi		8-0	16		1-3	.333	0-1	.000	1-2	.500	1	0	1	0.1	3	0	0	1	0	0	3	0.4	
33 LOMOTEY,		6-0	8		0-1	.000	0-0	.000	0-0	.000	0	1	1	0.1	0	0	0	0	0	0	0	0.0	
45 AIYEGBUS		5-0	7		0-1	.000	0-0	.000	0-0	.000	0	0	0	0.2	0	0	1	0	0	0	0	0.0	
24 FOXEN, Ch	. ,	7-0	10		0-2	.000	0-1	.000	0-0	.000	0	0	0	0.0	1	0	0	0	0	0	0	0.0	
Team	IIISUAII	7-0	10	1.4	0-2	.000	0-1	.000	0-0	.000	34	29	63	0.0	1	0	0	7	0	0	0	0.0	
Total		18	3625		419-979	100	125-332	277	220-295	.746	186	474		36.7	278	7	246		07	72	1183	65.7	
Opponents.		18	3625		419-979		120-332		189-281	.740	198	474	602		270						1161	64.5	
Opponents.		10	3020		410-1045	.390	140-421	.ააა	109-201	.075	190	404	002	55.4	212	-	233	1/3	00	105	1101	04.0	
TEAM STATIS	TICS		UCC		OF	סנ			Date	$\cap$	nnon	nt							Scor	~~~		Λ ++	
SCORING	IICS			183	110				12/28/16		ppon€ OUST								<u>3001</u> 46-6			<u>Att.</u> 538	
Points per gan	ne			55.7	64				12/28/16		Tulsa						L Lo		40-0 59-6			538 525	
Scoring margir				+1.2	01	-			1/5/17		Mem						LO		61-7			227	
FIELD GOALS-			419-		416-104	45			01/08/17		CF	51115					W		64-4			163	
Field goal pct				428	.39	98			1/11/17		EMPLI	Ε					W		73-5			582	
3 POINT FG-AT			125-		140-42			*	01/19/17	at	SMU						L		49-6			978	
3-point FG pct				377	.333						EAST CAROLINA					W	72-65			5676			
3-pt FG made				6.9		.8			1/25/17		USF	_					W		81-60		3238		
FREE THROWS			220-	295 746	189-28 .6				1/28/17		JLAN						W						
F-Throws mad				12.2	10				02/04/17 2/8/17		Cincii SF	Inali					L W		97-5			428 114	
REBOUNDS	io poi gaino			660		02			02/11/17		UCF						W		66-6			215	
Rebounds per	game			36.7	33				2/16/17		EMPH	IIS					Ŵ		65-6			631	
Rebounding m	nargin			-3.2		-			02/19/17		TEM						W		64-6			702	
ASSISTS				246		33			2/22/17		HOUS	STON					L		70-7	5		131	
Assists per ga	me			13.7	12				2/25/17		ИU						L		61-6			553	
TURNOVERS	aomo			219 12.2		73 9.6			03/01/17		East		าล				L		62-6			354	
Turnovers per Turnover marg				-2.6	9	.0		*	3/5/17	C	NCIN	NATI					L		47-6	)/	9	331	
Assist/turnove	,			1.1	1	.3		* _	Conferen	co dan	10												
STEALS	i i dilo			73		.e 05		-	CONIECEN	ce yan	IC												
Steals per gan	ne			4.1	5	.8																	
BLOCKS				87		56																	
Blocks per gar	ne			4.8		.1																	
ATTENDANCE				795	6079																		
Home games-			9-8	866	9-67																		
Neutral site-Av	/y/Game			-	0	-0																	
Score by Perio	ds 1	st 2nd	d O	Τ Τς	<u>otals</u>																		
UCONN		40 64			1183																		
Opponente		67 E0			1161																		

UCONN
 540
 640
 3
 1183

 Opponents
 567
 589
 5
 1161

# 2016-17 UConn Basketball UCONN Combined Team Statistics (as of Mar 11, 2017) AAC Tournament

RECOR				٥١	/ERAI	_L	н	OME			VAY		ſ	NEU		L	_				
ALL GA		_			2-1			1-1			0-0				-0						
CONFE			-		0-0			0-0			)-0				-0						
NON-C	UNFER	KEINC	E		2-1			1-1		C	0-0			1.	-0						
				Tota		3-Poi	nt	F-Thro	)W	F	Rebou	nds									
## Player	gp-gs	min	avg	fg-fga	fg%	3fg-fga	3fg%	ft-fta	ft%	off	def	tot	avg	pf	dq	а	to	blk	stl	pts	avg
15 PURVIS, Rodney	3-3	109	36.3	18-39	.462	8-20	.400	14-17	.824	4	12	16	5.3	9	1	3	4	3	5	58	19.3
02 ADAMS, Jalen	3-3	108	36.0	16-35	.457	3-8	.375	16-17	.941	2	10	12	4.0	9	0	12	8	1	5	51	17.0
01 VITAL, Christian	3-3	117	39.0	15-27	.556	6-11	.545	5-12	.417	3	14	17	5.7	9	0	5	5	0	5	41	13.7
05 JACKSON, Vance	3-0	73	24.3	7-16	.438	4-10	.400	8-9	.889	1	11	12	4.0	7	0	4	4	0	0	26	8.7
35 BRIMAH, Amida	3-3	73	24.3	7-17	.412	0-0	.000	7-8	.875	11	7	18	6.0	11	0	2	5	7	0	21	7.0
12 FACEY, Kentan	3-3	63	21.0	4-13	.308	0-0	.000	4-5	.800	2	8	10	3.3	11	1	2	7	1	0	12	4.0
13 ENOCH, Steven	3-0	44	14.7	0-4	.000	0-0	.000	10-10	1.000	0	5	5	1.7	5	0	0	3	3	0	10	3.3
23 DURHAM, Juwan	3-0	12	4.0	1-3	.333	0-0	.000	1-2	.500	4	0	4	1.3	4	0	0	0	1	0	3	1.0
24 FOXEN, Christian	1-0	0	0.0	0-0	.000	0-0	.000	0-0	.000	0	0	0	0.0	0	0	0	0	0	0	0	0.0
31 NOYES, Mike	1-0	1	1.0	0-0	.000	0-0	.000	0-0	.000	0	0	0	0.0	0	0	0	0	0	0	0	0.0
Team										3	11	14					2				
Total	3	600		68-154	.442	21-49	.429	65-80	.813	30	78	108	36.0	65	2	28	38	16	15	222	74.0
Opponents	3	600		68-168	.405	20-57	.351	56-72	.778	31	67	98	32.7	65	-	33	32	6	19	212	70.7
TEAM STATISTICS		UCO		OF				Date		pone	nt							Scor			Att.
SCORING			222		12			3/9/17		USF						W		77-6			374
Points per game Scoring margin			4.0 3.3	70	. /			3/10/17 3/11/17		OUST( NCINN						W		74-6 71-8			365 117
FIELD GOALS-ATT		68-		68-1	58			5/11/17	CI	NCHNI	NATI					L		/ 1-0	I	0	117
Field goal pct			442	.4			* =	Confere	nce dam	e											
3 POINT FG-ATT			-49	20-					<u>j</u>												
REBOUNDS																					
Rebounds per game			6.0	32																	
Rebounding margin		+			-																
		1																			
				10	-																
Assist/turnover ratio			0.7	1	.0																
STEALS					19																
				6																	
				~																	
Neutral site-Avg/Game			-	1-48																	
Score by Periods 14	st 2nd	To	tals																		
UCONN 10	6 116	)	222																		
Opponents 9	6 116	)	212																		
3-point FG pct 3-pt FG made per game FREE THROWS-ATT Free throw pct F-Throws made per game REBOUNDS Rebounds per game Rebounding margin ASSISTS Assists per game TURNOVERS Turnovers per game TURNOVERS Turnover margin Assist/turnover ratio STEALS Steals per game BLOCKS Blocks per game ATTENDANCE Home games-Avg/Game Neutral site-Avg/Game Neutral site-Avg/Game	6 116	.4 65 .8 2 - 3 + + 1 - - - - - - - - - - - - - - - - -	429 7.0 -80 813 11.7 108 60.0 3.3 28 9.3 38 2.7 2.0 0.7 15 5.0 16 5.3 482 741 - -	.33 6 56- .7 18 32 32 11 10 10 10 10 10 10 10 10 10 10 10 10	51 57 72 78 5.7 98 5.7 98 5.7 - 33 .0 32 0.7 - .0 19 5.0 74 -0																

2016-17 UConn Basketball UCONN Extended Season Box Score (as of Mar 11, 2017) All games

NEUTRAL

AWAY

HOME

OVERALL

**RECORD:** 

	ALL GAMES			16-17	7		6-7			4-8				3-2											
DN-CONFERENCE         7-8         3-4         1-2         3-2         3-3         3-1         1-2         3-2         3-2         3-1         <	CONFERENCE			6-6			6-3			3-6	_			0-0											
Player         Total         3-Point         F-Throw         Rebounds           ADAMS, Jalen         37-32         1137         35-5         174-93         36-9         17-93         36-9         17-93         36-9         17-93         36-9         17-93         36-9         17-93         36-103         360         17-93         36-103         360         17-93         36-103         360         17-93         36-9         17-95         31-10         36-9         9         30-9         17-7         7         22         35-109         461           DRANK, Jalen         33-2         1171         36-9         17-93         36-11	NON-CONFERENCE			7-8			3-4			1-2				3-2											
Piever         op op op op min         and         fg/fga         fg/fga         stage         ft/table         stage					Total		3-Point		F-Throw		LL	tebound	S												
ADMS. Jalen         32-32         1137         35.5         174-404         431         36-103         355         17-95         811         13         156         13         167	## Player	gp-gs	min		fg-fga	fg%	3fg-fga	3fg%	ft-fta	ft%						a	a/g	to	to/g	a/to	blk	blk/g		pts	avg
PURVIS, Rodney         33-32         1217         369         151-406         372         77-226         341         77-95         811         13         126         139         42         71         3         84         2.55         59         17.97         84         1.03         56           LARRIER, Terry         44         106         265         21-43         388         4.13         308         81.3         615         6         14         20         6         0         7         1.75         8         200         0.00         7         2.33         31           VITAL, Christian         31-10         882         285         92-235         391         52-142         366         46-65         708         18         21         3         20         6         0         7         1.72         6         10         2         6         0         7         1.33         31         32         31         32         31         32         4         4         10         33         32         11         32         4         4         10         33         33         11         32         4         13         32         11	02 ADAMS, Jalen	32-32	1137	35.5	174-404	.431	36-103	.350	77-93	.828	23	ì			-	195	6.09	66	3.09	1.97	7	0.22	•	461	14.4
LARRER, Terry         4.4         106         26.5         21-43         488         4-13         308         8-13         615         6         1         7         7         8         200         088         2         0.50         7         1         7         6         1         7         6         1         7         6         0         7         1.33         1.50         0         0.00         7         2.33         31           VITAL, Christian         31-10         882         28.5         92-235         391         52-142         3.66         46-65         708         18         2         0         6         0         7         1.33         15         0         0         0         7         2.33         31         32         31         32         13         13         2         14         13         13         2         0         0         0         7         13         32           ACEV, Kentan         33-3         814         241         0         0         0         14         623         13         15         1         1         1         1         1         1         1         13 <td< td=""><td>15 PURVIS, Rodney</td><td>33-32</td><td>1217</td><td>36.9</td><td>151-406</td><td>.372</td><td></td><td>.341</td><td>77-95</td><td>.811</td><td></td><td></td><td>9 4.</td><td>2 71</td><td>3</td><td>84</td><td>2.55</td><td>59</td><td>1.79</td><td>1.42</td><td>ω</td><td>0.24</td><td>•</td><td>456</td><td>13.8</td></td<>	15 PURVIS, Rodney	33-32	1217	36.9	151-406	.372		.341	77-95	.811			9 4.	2 71	3	84	2.55	59	1.79	1.42	ω	0.24	•	456	13.8
GLL BEFT, Alterique3-28729.011-225002-92227-1070019103320620041331500000723331VITAL, Christian31-1088228.592-23539152-14236646-6570818921103580256181411.321.3750.1637221281JACEV, Kentan33-2894128.5165-2174840-200071-101703821532357184420061501.5013261JACEV, Kentan33-3381424790-1575730000071-1146236171352026111387141321.361.072324JACKSON, Vance33-3381424790-1575730000071-1146236171352026113710677212498JACKSON, Vance23-381424790-157573000071-11462361713520261601326107000121247247247247247247247247247247247247<	22 LARRIER, Terry	4-4	106	26.5	21-43	.488	4-13	.308	8-13	.615	9				0	L	1.75	8	2.00	0.88	2	0.50	1 0.25	54	13.5
VITAL, Christian31-1088228592-23539152-14236646-6570818921103580256181411.321.3750.16351.13282FACEY, Kentan33-28941285105-2174840-200071-10170382153235718442061650157040381.1570.21281JACKSON, Vance33-2381424790-1575730-000071-1146236713520261165481.1670.1570.21281281JACKSON, Vance33-3381424790-1575730-000071-1146236713520261165481.161.00.3128Senoch, Kentan28-02338320-414882-21007128170.161870.231.0570.2470.2570.2570.24	03 GILBERT, Alterique	3-2	87	29.0		.500	2-9	.222	7-10	.700	<del>, -</del>			3	0	9	2.00	4	1.33	1.50	0	0.00	7 2.33	31	10.3
FACEY, Kentan33-2894128.5105-2174840-2.00071-101.703821532357.1844201.501.50381.1570.2123JACKSON, Vance33-3381424.790-157.5730-0.00071-114.676221011233874241.384050.1610.012326JACKSON, Vance33-3381424.790-157.5730-0.00071-114.62367135246472677027121370.2BRIMAH, Amida33-3381424.790-157.5730-0.00071-114.623671352704872670.213670.210131670.2101013BRIMAH, Amida33-3381424.13482071-114.623671352870.211120.110111204130.1101114BRIMAH, Juwan28-023182216481612111670.1101116161712121212121212121212121212121212121212 <td>01 VITAL, Christian</td> <td>31-10</td> <td>882</td> <td>28.5</td> <td></td> <td>.391</td> <td>52-142</td> <td>.366</td> <td>46-65</td> <td>.708</td> <td>18</td> <td>`</td> <td></td> <td></td> <td>2</td> <td>56</td> <td>1.81</td> <td>41</td> <td>1.32</td> <td>1.37</td> <td>2</td> <td>0.16</td> <td>•</td> <td>282</td> <td>9.1</td>	01 VITAL, Christian	31-10	882	28.5		.391	52-142	.366	46-65	.708	18	`			2	56	1.81	41	1.32	1.37	2	0.16	•	282	9.1
JACKSON, Vance32-2183526.179-19340950-12639750-71653750-750-757100.31258BRIMAH, Amida33-3381424790-1575730-000071-1146236713520261105480247076770.2470BRIMAH, Amida33-3381424790-1575730-000071-1146236761105480.15707070707070BRIMAH, Juwan29-335212134-834100-100030-4468226406570	12 FACEY, Kentan	33-28	941	28.5	105-217	.484	0-2	000 <sup>.</sup>	71-101	.703	·					20	0.61	50	1.52	0.40	38	1.15	7 0.21	281	8.5
BRIMAH, Amida         33-33         814         247         90-157         573         0-0         71-114         623         67         15         16         87         2.64         7         0.21         251           RIMAH, Amida         33-33         814         24.7         0-1         000         71-14         623         61         16         87         2.64         7         0.24         98           ROCH, Steven         29-3         352         12.1         34-83         410         0-1         000         70-44         682         26         40         65         7         24         9         0.3         16         63-5         7         0.24         98         0.3         0.10         01         000         30-44         582         26         43         15         21         0         16         17         10         17         10         17         10         10         10         11         10         11         10         11         10         11         10         11         10         11         10         11         10         10         10         10         10         10         10         10	05 JACKSON, Vance	32-21	835	26.1		.409	50-126	.397	50-74	.676	•				2	44	1.38	42	1.31	1.05	2	0.16		258	8.1
ENOCH, Steven         29-3         352         12.1         34-83         410         0-1         .000         30-44         .682         26         40         66         2.3         54         0         4         0.14         32         1         0         3         1         5         7         0.24         98           DURHAM, Juwan         28-0         233         8.3         20-41         488         2.2         1.00         3-         1.5         7         0         7         0.25         7         0.24         98         0.01         0	35 BRIMAH, Amida	33-33	814	24.7	90-157	.573	0-0	000	71-114	.623	•			-		ω	0.24	50	1.52	0.16	87	2.64	7 0.21	251	7.6
DURHAM, Juwan28-02338.320-414882-21.003-8.3751825431.527070.2570.251.0090.3230.1145NOYES, Mike10-0181.30-2.3330-1.0001-2.5001000 </td <td>13 ENOCH, Steven</td> <td>29-3</td> <td>352</td> <td>12.1</td> <td>34-83</td> <td>.410</td> <td>0-1</td> <td>000</td> <td>30-44</td> <td>.682</td> <td>26</td> <td></td> <td></td> <td></td> <td></td> <td>4</td> <td>0.14</td> <td>32</td> <td>1.10</td> <td>0.13</td> <td>16</td> <td>0.55</td> <td>7 0.24</td> <td>98</td> <td>3.4</td>	13 ENOCH, Steven	29-3	352	12.1	34-83	.410	0-1	000	30-44	.682	26					4	0.14	32	1.10	0.13	16	0.55	7 0.24	98	3.4
NOVES, Mike         10-0         18         1.3         3.33         0-1         .000         1-2         .500         1         0         1         3         0         0         0.00         1         0.00         0         0.00         0         0.00         0	23 DURHAM, Juwan	28-0	233	8.3	20-41	.488	2-2	1.000	3-8	.375	18					L	0.25	٢	0.25	1.00	6	0.32		45	1.6
AIYEGBUSI, Omotayo       6-0       8       1.3       0-2       .000       0-0       .000       0       0       0       0       1       0.17       0       09.00       0       000       0       000       0	31 NOYES, Mike	10-0	18	1.8	1-3	.333	0-1	000	1-2	.500	<del>.                                    </del>	0	1 0.	1 3	0	0	0.00	-	0.10	0.00	0	0.00		ŝ	0.3
FOXEN, Christian       9-0       11       1.2       0-2       .000       0-1       .000       0-0       .000       0       0.00       0       0.00       0       0.00       0       00       0       0       0       0.00       0       00       0       0.00       0	45 AIYEGBUSI, Omotayo	0-9	8	1.3	0-2	000.	0-2	000	0-0	000.	0	0	0.0	0	0	<del>, -</del>	0.17	0	-	99.00	0	0.00		0	0.0
LOMOTEY, Restinel         7-0         9         1.3         0-1         000         0-0         000         0         1         1         0.1         0         0         0.00<		0-6	=	1.2	0-2	000	0-1	000	0-0	000	0	-	1 0.	-	0	0	0.00	0	0.00	0.00	0	00.00		0	0.0
33 6650 778-1809 430 223-628 .355 441-619 .712 336 873 1209 36.6 575 16 432 13.09 402 12.18 1.07 177 5.36 146 4.42 2220 33 6650 754-1919 .393 255-763 .334 426-607 .702 376 787 1163 35.2 551 - 402 12.18 347 10.52 1.16 93 2.82 200 6.06 2189	33 LOMOTEY, Restinel	7-0	6	1.3	0-1	000	0-0	000	0-0	000	0	-	1.0			0	0.00	0	0.00	0.00	0	0.00		0	0.0
33 6650 754-1919 .393 255-763 .334 426-607 .702 376 787 1163 35.2 551 - 402 12.18 347 10.52 1.16 93 2.82 200 6.06 2189	Total	33	6650		778-1809	430	223-628		441-619	.712							13.09	402	2.18	1.07	177	5.36	4.42	220	67.3
	Opponents	33	6650		754-1919	.393	255-763		126-607	.702					'	402	12.18		0.52	1.16	93	2.82	6.06	189	66.3

 Score by Periods
 1st
 2nd
 OT
 Totals

 UCONN
 1026
 1184
 10
 2220

 Opponents
 1059
 1115
 15
 2189

# 2016-17 UConn Basketball UCONN Combined Team Statistics (as of Mar 11, 2017) Last Five Games

RECOR				0\	/ERAI	L	н	OME			WAY			NEU		L	_				
ALL GA					2-3			1-2			D-1				-0						
CONFE			_		0-2			0-1			D-1				-0						
NON-C	ONFE	RENC	E		2-1			1-1		(	0-0			1.	-0						
				Total		3-Poi		F-Thro			Rebou	nds									
## Player	gp-gs	min	avg	fg-fga	fg%	3fg-fga	3fg%	ft-fta	ft%	off	def	tot	avg		dq	а		blk	stl	pts	avg
15 PURVIS, Rodney	5-5		37.0	25-65	.385	12-35	.343		.885	4	17	21	4.2	13	1	7	5	6	8	85	17.0
02 ADAMS, Jalen	5-5	177	35.4	23-57	.404	4-16	.250	17-18	.944	4	16	20	4.0	13	0	22	18	2	8	67	13.4
01 VITAL, Christian	4-4	152	38.0	16-35	.457	7-17	.412	6-14	.429	4	17	21	5.3	11	0	8	7	0	5	45	11.3
05 JACKSON, Vance	4-1	109	27.3	10-20	.500	6-13	.462	10-13	.769	2	15	17	4.3	11	0	4	8	0	0	36	9.0
35 BRIMAH, Amida	5-5	132	26.4	14-27	.519	0-0	.000	12-16	.750	14	19	33	6.6	19	1	3	8	11	0	40	8.0
12 FACEY, Kentan	5-5	133	26.6	7-29	.241	0-1	.000	18-25	.720	8	23	31	6.2	18	1	2	10	2	1	32	6.4
13 ENOCH, Steven	5-0	73	14.6	2-12	.167	0-0	.000	14-14	1.000	3	9	12	2.4	8	0	1	4	5	0	18	3.6
23 DURHAM, Juwan	5-0	34	6.8	3-6	.500	1-1	1.000	1-2	.500	4	1	5	1.0	7	0	0	1	2	0	8	1.6
24 FOXEN, Christian	2-0	2	1.0	0-0	.000	0-0	.000	0-0	.000	0	0	0	0.0	0	0	0	0	0	0	0	0.0
31 NOYES, Mike	2-0	3		0-1	.000	0-1	.000	0-0	.000	0	0	0	0.0	0	0	0	0	0	0	0	0.0
Team										4	15	19					3				
Total	5	1000		100-252	.397	30-84	.357	101-128	.789	47	132		35.8	100	3	47	64	28	22	331	66.2
Opponents	5	1000		111-287		39-111		84-113	.743		121	178		101	-	55		12		345	69.0
opponents	5	1000		111 207	.307	57 111	.551	04 113	.745	57	121	170	55.0	101		55	52	12	51	343	07.0
TEAM STATISTICS		UCO	NN	OF				Date	Op	pone	ent						0	Scor	e		Att.
			331				*	03/01/17	at	East (	Carolir	าล				L		62-6	6	4	354
				69	.0		*	3/5/17		NCIN	NATI					L		47-6			331
				111.0	-											W					
																W					
								3/11/17	CI	NCIN	NATI					L		71-8	1	8	117
							*	Conforon	<u></u>	0											
							=	Conteren	ce yan	е											
			789	.74																	
F-Throws made per game			20.2	16	.8																
				35	.6																
		+			-																
		1																			
				10	-																
Assist/turnover ratio				1	.1																
STEALS			22		31																
Steals per game			4.4	6	.2																
					12																
		3-84	271																		
weultai sile-Avy/Game			-	1-48	/4																
Score by Periods 1:	st 2nd	t To	tals																		
UCONN 16	51 170	)	331																		
Opponents 15	57 188	3	345																		
SCORING         Points per game         Scoring margin         FIELD GOALS-ATT         Field goal pct         3 POINT FG-ATT         3-point FG pct         3-pt FG made per game         FREE THROWS-ATT         Free throw pct         F-Throws made per game         Rebounds per game         Rebounding margin         ASSISTS         Assists per game         TURNOVERS         Turnover margin         Assist/turnover ratio         STEALS         Steals per game         BLOCKS         Blocks per game         ATTENDANCE         Home games-Avg/Game         Neutral site-Avg/Game         Neutral site-Avg/Game         Score by Periods       13		6 100	6.2         2.8         252         397         -84         357         6.0         128         789         20.2         179         55.8         0.2         47         9.4         64         2.8         2.47         9.4         64         2.8         2.4         0.7         22         4.4         28         5.6         813         271         -         tals         3331	34 69 111-24 .34 39-1 .34 7 84-1 .74 16 17 355	45 2.0 37 37 11 51 53 13 43 55 .0 52 .4 .1 31 .2 .4 28 54		*	03/01/17	at CII VS HC CII	East ( NCINI USF OUST NCINI	Carolir NATI ON	na				L W W		62-6	6 7 6 5	4 9 4 7	354

## 2016-17 UConn Basketball UCONN Combined Team Statistics (as of Mar 10, 2017) Games won

	RECO	RD:			٥v	'ERA	LL	н	OME		A	WAY	,		NEU	TRA	٩L	_				
	ALL GA	AMES				16-0			9-0			4-0			3	-0		_				
	CONFE					9-0			6-0			3-0			-	-0						
	NON-C	CONFE	RENC	Е		7-0			3-0			1-0			3	-0						
					Total		3-Poir	ht	F-Thro	NA/		Rebou	inde									
##	Plaver	qp-qs	min	avg	fg-fga	fg%		3fa%	ft-fta	ft%	off	def	tot	avq	pf	dq	а	to	blk	ctl	pts	ava
<u>##</u> 15	PURVIS, Rodney	<u>99-93</u> 16-16	584		84-190	.442		.429	40-49	.816	6	65	71	4.4	28	1	52	27	5	19	253	avg 15.8
	,		591						40-49		11	67	78	4.4	20	0	116	50	5	20	233	
02	ADAMS, Jalen	16-16			87-190	.458		.375		.820					29	0		50	-			14.6
22	LARRIER, Terry	1-1			6-12	.500	1-3	.333	1-2	.500	3	3	6	6.0	1	0	3	2	0	0	14	14.0
12	FACEY, Kentan	16-13	459	28.7	61-120	.508	0-0	.000	42-58	.724	41	78	119	7.4	35	1	11	24	21	3	164	10.3
01	VITAL, Christian	16-4	456	28.5	53-114	.465	32-69	.464	24-36	.667	7	48	55	3.4	37	0	34	18	2	27	162	10.1
03	GILBERT, Alterique	1-1	16	16.0	3-4	.750	1-2	.500	3-3	1.000	0	1	1	1.0	0	0	2	3	0	1	10	10.0
35	BRIMAH, Amida	16-16	387	24.2	52-83	.627	0-0	.000	40-64	.625	29	60	89	5.6	46	1	3	22	47	6	144	9.0
05	JACKSON, Vance	16-11	385	24.1	29-78	.372	16-46	.348	20-33	.606	9	60	69	4.3	31	1	21	21	5	6	94	5.9
13	ENOCH, Steven	13-2	143	11.0	18-35	.514	0-0	.000	17-25	.680	11	17	28	2.2	23	0	2	15	9	3	53	4.1
23	DURHAM, Juwan	12-0	102	8.5	10-22	.455	0-0	.000	2-4	.500	8	12	20	1.7	8	0	4	4	5	2	22	1.8
31	NOYES, Mike	7-0	15	2.1	1-2	.500	0-0	.000	1-2	.500	1	0	1	0.1	3	0	0	1	0	0	3	0.4
24	FOXEN, Christian	7-0	9	1.3	0-2	.000	0-1	.000	0-0	.000	0	1	1	0.1	1	0	0	0	0	0	0	0.0
33	LOMOTEY, Restinel	7-0	9	1.3	0-1	.000	0-0	.000	0-0	.000	0	1	1	0.1	0	0	0	0	0	0	0	0.0
45	AIYEGBUSI, Omotayo	6-0	8	1.3	0-2	.000	0-2	.000	0-0	.000	0	0	0	0.0	0	0	1	0	0	0	0	0.0
	Team										27	36	63					6				
	Total	16	3200		404-855	.473	113-276	.409	231-326	.709	153	449	602	37.6	242	4	249	193	99	87	1152	72.0
	Opponents	16	3200		348-931	.374	123-381	.323	154-240	.642	177	347	524	32.8	277	-	186	192	48	94	973	60.8

# 2016-17 UConn Basketball UCONN Combined Team Statistics (as of Mar 11, 2017) Games lost

	RECO	RD:			ov	/ERA	LL	н	OME		A	WAY	,		NEU	TRA	۱L	_				
	ALL G	AMES				0-17			0-7		(	0-8			0	-2		_				
	CONF	ERENC	E			0-9			0-3			0-6			0	-0						
	NON-	CONFE	RENC	E		0-8			0-4			0-2			0	-2						
					Total		3-Poir	nt	F-Thro	W		Rebou	inds									
##	Player	gp-gs	min	avg	fg-fga	fg%	3fg-fga	3fg%	ft-fta	ft%	off	def	tot	avg	pf	dq	а	to	blk	stl	pts	avg
02	ADAMS, Jalen	16-16	546	34.1	87-214	.407	18-55	.327	36-43	.837	12	46	58	3.6	39	1	79	49	2	15	228	14.3
22	LARRIER, Terry	3-3	70	23.3	15-31	.484	3-10	.300	7-11	.636	3	11	14	4.7	5	0	4	6	2	1	40	13.3
15	PURVIS, Rodney	17-16	633	37.2	67-216	.310	32-121	.264	37-46	.804	7	61	68	4.0	43	2	32	32	3	15	203	11.9
03	GILBERT, Alterique	2-1	71	35.5	8-18	.444	1-7	.143	4-7	.571	1	8	9	4.5	2	0	4	1	0	6	21	10.5
05	JACKSON, Vance	16-10	450	28.1	50-115	.435	34-80	.425	30-41	.732	13	41	54	3.4	43	1	23	21	0	4	164	10.3
01	VITAL, Christian	15-6	426	28.4	39-121	.322	20-73	.274	22-29	.759	11	44	55	3.7	43	2	22	23	3	8	120	8.0
12	FACEY, Kentan	17-15	482	28.4	44-97	.454	0-2	.000	29-43	.674	41	75	116	6.8	49	3	9	26	17	4	117	6.9
35	BRIMAH, Amida	17-17	427	25.1	38-74	.514	0-0	.000	31-50	.620	38	75	113	6.6	59	3	5	28	40	1	107	6.3
13	ENOCH, Steven	16-1	209	13.1	16-48	.333	0-1	.000	13-19	.684	15	23	38	2.4	31	0	2	17	7	4	45	2.8
23	DURHAM, Juwan	16-0	131	8.2	10-19	.526	2-2	1.000	1-4	.250	10	13	23	1.4	19	0	3	3	4	1	23	1.4
24	FOXEN, Christian	2-0	2	1.0	0-0	.000	0-0	.000	0-0	.000	0	0	0	0.0	0	0	0	0	0	0	0	0.0
31	NOYES, Mike	3-0	3	1.0	0-1	.000	0-1	.000	0-0	.000	0	0	0	0.0	0	0	0	0	0	0	0	0.0
	Team										32	27	59					3				
	Total	17	3450		374-954	.392	110-352	.313	210-293	.717	183	424	607	35.7	333	12	183	209	78	59	1068	62.8
	Opponents	17	3450		406-988	.411	132-382	.346	272-367	.741	199	440	639	37.6	274	-	216	155	45	106	1216	71.5

## 2016-17 UConn Basketball UCONN Combined Team Statistics (as of Mar 05, 2017) Home games

	RECO	RD:			0\	'ERA	LL	н	OME		A	WAY	,		NEU	TRA	L	_				
	ALL GA	AMES				8-6			8-6			0-0			0	-0		_				
	CONFE		-			6-3			6-3			0-0				-0						
	NON-C	ONFE	RENC	E		2-3			2-3			0-0			0	-0						
					Total		3-Poir	<b>h</b>	F-Thro	14/		Rebou	inde									
щщ	Dlavor	an ac	min	0.10						ft%				0.10	of	da	0	to	blk	ctl	nto	0.10
##	Player	gp-gs	min	avg	fg-fga	fg%	3fg-fga	3fg%	ft-fta		off	def	tot	avg	pf	dq	a		blk	511	pts	avg
22	LARRIER, Terry	2-2		31.0	13-28	.464	3-10	.300	7-11	.636	3	8	11	5.5	5	0	4	5	2	10	36	18.0
15	PURVIS, Rodney	14-13	511		60-170	.353	26-95	.274	30-32	.938	5	52	57	4.1	24	1	37	28	3	13	176	12.6
02	ADAMS, Jalen	13-13	420	32.3	60-147	.408	13-36	.361	13-16	.813	5	46	51	3.9	25	0	75	34	3	11	146	11.2
12	FACEY, Kentan	14-12	425	30.4	56-116	.483	0-2	.000	37-46	.804	40	74	114	8.1	30	1	9	16	23	2	149	10.6
03	GILBERT, Alterique	2-1	71	35.5	8-18	.444	1-7	.143	4-7	.571	1	8	9	4.5	2	0	4	1	0	6	21	10.5
01	VITAL, Christian	13-3	374	28.8	39-92	.424	24-59	.407	21-27	.778	7	43	50	3.8	31	1	37	19	3	14	123	9.5
35	BRIMAH, Amida	14-14	359	25.6	44-68	.647	0-0	.000	38-65	.585	19	56	75	5.4	43	1	4	19	48	4	126	9.0
05	JACKSON, Vance	13-11	338	26.0	24-71	.338	14-44	.318	16-25	.640	11	49	60	4.6	25	1	21	13	4	5	78	6.0
13	ENOCH, Steven	12-1	144	12.0	18-41	.439	0-0	.000	7-14	.500	14	18	32	2.7	18	0	2	11	8	3	43	3.6
23	DURHAM, Juwan	12-0	79	6.6	8-16	.500	1-1	1.000	2-5	.400	6	6	12	1.0	10	0	3	2	1	1	19	1.6
31	NOYES, Mike	7-0	16	2.3	1-3	.333	0-1	.000	1-2	.500	1	0	1	0.1	3	0	0	1	0	0	3	0.4
33	LOMOTEY, Restinel	6-0	8	1.3	0-1	.000	0-0	.000	0-0	.000	0	1	1	0.2	0	0	0	0	0	0	0	0.0
24	FOXEN, Christian	7-0	10	1.4	0-2	.000	0-1	.000	0-0	.000	0	1	1	0.1	1	0	0	0	0	0	0	0.0
45	AIYEGBUSI, Omotayo	6-0	8	1.3	0-2	.000	0-2	.000	0-0	.000	0	0	0	0.0	0	0	1	0	0	0	0	0.0
	Team										29	27	56					3				
	Total	14	2825		331-775	.427	82-258	.318	176-250	.704	141	389	530	37.9	217	5	197	152	95	60	920	65.7
	Opponents	14	2825		306-830	.369	106-336	.315	143-221	.647	168	340	508	36.3	221	-	145	153	38	75	861	61.5

# 2016-17 UConn Basketball UCONN Combined Team Statistics (as of Mar 01, 2017) Away games

	RECO	RD:			٥٧	/ERAI	LL	Н	OME		A	WAY	,		NEU	TRA	۹L	_				
	ALL G	AMES				4-8			0-0			4-8			0	-0		_				
		ERENC				3-6			0-0			3-6				-0						
	NON-	CONFE	RENC	E		1-2			0-0			1-2			0	-0						
					Total		3-Poi	nt	E-Thro	1.1.1		Rebou	inds									
##	Player	qp-qs	min	avq	fg-fga	fg%	3fg-fga	3fq%	ft-fta	ft%	off	def	tot	avq	pf	da	а	to	blk	ctl	pts	avq
22	LARRIER, Terry	<u>9p-gs</u> 1-1		36.0	6-12	.500	1-3	.333	1-2	.500	3	3	6	6.0	1	0	3	2	0	0	14	14.0
02	ADAMS, Jalen	12-12	459		58-155	.374	13-45	.289	33-39	.846	10	38	48	4.0	25	0	79	40	3	13	162	13.5
15	PURVIS, Rodney	12-12	445		49-141	.348	29-77	.207	18-25	.720	2	44	40	3.8	30	1	32	17	1	13	145	12.1
	,,											44	40			0	აz ე		0	13		
03	GILBERT, Alterique	1-1		16.0	3-4	.750	1-2	.500	3-3	1.000	0			1.0	0	0	2	3	0	-	10	10.0
05	JACKSON, Vance	12-8	322	26.8	38-76	.500	25-49	.510	17-25	.680	6	32	38	3.2	27	0	16	19	1	5	118	9.8
12	FACEY, Kentan	12-10	363	30.3	39-80	.488	0-0	.000	27-44	.614	34	50	84	7.0	33	2	7	25	10	4	105	8.8
01	VITAL, Christian	11-3	274	24.9	31-89	.348	19-55	.345	13-16	.813	6	27	33	3.0	28	0	9	11	0	11	94	8.5
35	BRIMAH, Amida	12-12	303	25.3	30-59	.508	0-0	.000	20-29	.690	32	59	91	7.6	38	3	0	22	22	1	80	6.7
13	ENOCH, Steven	10-1	116	11.6	11-24	.458	0-0	.000	10-14	.714	7	12	19	1.9	23	0	0	13	5	2	32	3.2
23	DURHAM, Juwan	9-0	88	9.8	7-16	.438	0-0	.000	0-1	.000	6	14	20	2.2	8	0	2	3	3	1	14	1.6
33	LOMOTEY, Restinel	1-0	1	1.0	0-0	.000	0-0	.000	0-0	.000	0	0	0	0.0	0	0	0	0	0	0	0	0.0
24	FOXEN, Christian	1-0	1	1.0	0-0	.000	0-0	.000	0-0	.000	0	0	0	0.0	0	0	0	0	0	0	0	0.0
31	NOYES, Mike	2-0	1	0.5	0-0	.000	0-0	.000	0-0	.000	0	0	0	0.0	0	0	0	0	0	0	0	0.0
	Team										22	17	39					4				
	Total	12	2425		272-656	.415	88-231	.381	142-198	.717	128	297	425	35.4	213	6	150	159	45	51	774	64.5
	Opponents	12	2425		280-690	.406	88-271	.325	159-218	.729	136	278	414	34.5	185		174	113	36	77	807	67.2

# 2016-17 UConn Basketball UCONN Team Game-by-Game (as of Mar 11, 2017) All games

TEAM STATISTICS

				Total		3-Point	ers	Free thre	ows		Rebou	inds								
Opponent	Date	Score		fg-fga	pct	3fg-fga	pct	ft-fta	pct	off	def	tot	avg	pf	а	t/o	blk	stl	pts	avg
WAGNER	11/11/16	58-67	L	20-56	.357	6-19	.316	12-16	.750	12	21	33	33.0	20	9	9	2	4	58	58.0
NU	11/14/16	61-64	L	25-64	.391	5-21	.238	6-13	.462	13	25	38	35.5	12	10	11	12	7	61	59.5
at Loyola Marymount	11/17/16	65-62	W	23-54	.426	6-23	.261	13-22	.591	13	25	38	36.3	20	15	13	4	5	65	61.3
vs OKLAHOMA STATE	11-21-16	90-98	L	25-53	.472	11-22	.500	29-42	.690	11	28	39	37.0	28	12	18	8	1	90	68.5
vs CHAMINADE	11-22-16	93-82	W	38-62	.613	8-20	.400	9-16	.563	9	30	39	37.4	15	20	9	7	5	93	73.4
vs OREGON	11-23-16	69-79	L	28-58	.483	6-23	.261	7-10	.700	7	19	26	35.5	20	12	13	1	7	69	72.7
BOSTON UNIVERSITY	11/30/16	51-49	W	17-53	.321	5-17	.294	12-23	.522	8	34	42	36.4	14	13	13	6	7	51	69.6
vs SYRACUSE	12/5/16	52-50	W	16-51	.314	7-25	.280	13-23	.565	10	32	42	37.1	17	13	13	5	7	52	67.4
at Ohio State	12/10/16	60-64	L	24-55	.436	7-22	.318	5-9	.556	9	23	32	36.6	27	10	16	0	1	60	66.6
UNF	12/18/16	80-59	W	29-54	.537	4-9	.444	18-26	.692	10	30	40	36.9	16	18	10	13	7	80	67.9
AUBURN	12/23/16	67-70	Lot	23-65	.354	4-28	.143	17-25	.680	13	33	46	37.7	24	11	11	10	4	67	67.8
HOUSTON	12/28/16	46-62	L	16-48	.333	8-21	.381	6-9	.667	11	19	30	37.1	13	12	13	0	3	46	66.0
at Tulsa	12/31/16	59-61	Lot	23-57	.404	6-19	.316	7-11	.636	11	28	39	37.2	18	8	17	10	4	59	65.5
at Memphis	1/5/17	61-70	L	25-66	.379	4-20	.200	7-10	.700	18	31	49	38.1	14	12	15	4	3	61	65.1
UCF	01/08/17	64-49	W	27-57	.474	6-18	.333	4-6	.667	9	29	38	38.1	20	15	11	6	6	64	65.1
TEMPLE	1/11/17	73-59	W	28-53	.528	4-12	.333	13-17	.765	9	31	40	38.2	8	18	12	9	1	73	65.6
at Georgetown	01/14/17	69-72	L	23-51	.451	8-18	.444	15-19	.789	5	21	26	37.5	19	15	9	6	3	69	65.8
at SMU	01/19/17	49-69	L	18-53	.340	7-22	.318	6-7	.857	9	27	36	37.4	15	14	16	1	3	49	64.8
EAST CAROLINA	1/22/17	72-65	W	27-50	.540	3-9	.333	15-20	.750	7	30	37	37.4	11	13	12	9	3	72	65.2
at USF	1/25/17	81-60	W	26-53	.491	12-20	.600	17-21	.810	14	18	32	37.1	10	19	11	2	10	81	66.0
TULANE	1/28/17	78-68	W	22-58	.379	4-17	.235	30-35	.857	10	40	50	37.7	19	15	14	9	3	78	66.6
at Cincinnati	02/04/17	68-82	L	24-57	.421	9-18	.500	11-14	.786	7	22	29	37.3	14	14	11	2	4	68	66.6
USF	2/8/17	97-51	W	35-56	.625	16-24	.667	11-14	.786	11	29	40	37.4	13	28	11	6	5	97	68.0
at UCF	02/11/17	66-63	W	23-52	.442	9-13	.692	11-17	.647	12	25	37	37.4	17	14	14	4	2	66	67.9
MEMPHIS	2/16/17	65-62	W	24-55	.436	7-21	.333	10-17	.588	8	18	26	37.0	13	16	8	4	9	65	67.8
at TEMPLE	02/19/17	64-63	W	23-49	.469	8-18	.444	10-14	.714	8	21	29	36.7	16	11	12	3	5	64	67.6
at HOUSTON	2/22/17	70-75	L	23-59	.390	6-21	.286	18-24	.750	13	27	40	36.8	23	9	10	2	4	70	67.7
SMU	2/25/17	61-69	L	23-58	.397	7-24	.292	8-11	.727	12	25	37	36.8	19	9	6	4	1	61	67.5
at East Carolina	03/01/17	62-66	L	17-50	.340	6-17	.353	22-30	.733	9	29	38	36.8	20	9	15	7	7	62	67.3
CINCINNATI	3/5/17	47-67	L	15-48	.313	3-18	.167	14-18	.778	8	25	33	36.7	15	10	11	5	0	47	66.6
vs USF	3/9/17	77-66	W	22-54	.407	6-13	.462	27-33	.818	9	29	38	36.7	16	9	16	6	9	77	66.9
HOUSTON	3/10/17	74-65	W	24-44	.545	8-17	.471	18-22	.818	6	28	34	36.7	17	12	14	6	3	74	67.2
CINCINNATI	3/11/17	71-81	L	22-56	.393	7-19	.368	20-25	.800	15	21	36	36.6	32	7	8	4	3	71	67.3
UCONN		2220		778-1809	.430	223-628	.355	441-619	.712	336	873	1209	36.6	575	432	402	177	146	2220	67.3
Opponents		2189		754-1919	.393	255-763	.334	426-607	.702	376	787	1163	35.2	551	402	347	93	200	2189	66.3

Games played: 33 Points/game: 67.3 FG Pct: 43.0 3FG Pct: 35.5 FT Pct: 71.2 Rebounds/game: 36.6 Assists/game: 13.1 Turnovers/game: 12.2 Assist/turnover ratio: 1.1 Steals/game: 4.4 Blocks/game: 5.4

### OPPONENT STATISTICS

				Total		3-Point	ers	Free thr	ows		Rebou	inds								
Opponent	Date	Score		fg-fga	pct	3fg-fga	pct	ft-fta	pct	off	def	tot	avg	pf	а	t/o	blk	stl	pts	avg
WAGNER	11/11/16	58-67	L	20-53	.377	9-25	.360	18-23	.783	11	26	37	37.0	16	13	12	3	6	67	67.0
NU	11/14/16	61-64	L	24-66	.364	9-28	.321	7-9	.778	17	30	47	42.0	14	11	15	2	5	64	65.5
at Loyola Marymount	11/17/16	65-62	W	21-54	.389	6-20	.300	14-22	.636	11	23	34	39.3	19	14	11	1	10	62	64.3
vs OKLAHOMA STATE	11-21-16	90-98	L	28-61	.459	12-20	.600	30-42	.714	13	27	40	39.5	30	13	12	3	18	98	72.8
vs CHAMINADE	11-22-16	93-82	W	29-63	.460	14-32	.438	10-13	.769	6	20	26	36.8	17	10	8	4	1	82	74.6
vs OREGON	11-23-16	69-79	L	29-53	.547	9-21	.429	12-17	.706	9	26	35	36.5	15	18	17	3	4	79	75.3
BOSTON UNIVERSITY	11/30/16	51-49	W	18-58	.310	3-19	.158	10-14	.714	10	34	44	37.6	19	9	16	0	9	49	71.6
vs SYRACUSE	12/5/16	52-50	W	14-54	.259	6-26	.231	16-24	.667	13	29	42	38.1	18	9	12	3	6	50	68.9
at Ohio State	12/10/16	60-64	L	18-53	.340	2-18	.111	26-34	.765	12	24	36	37.9	12	6	7	2	5	64	68.3
UNF	12/18/16	80-59	W	20-60	.333	12-31	.387	7-15	.467	15	20	35	37.6	18	10	12	2	4	59	67.4
AUBURN	12/23/16	67-70	Lot	25-76	.329	5-22	.227	15-21	.714	19	32	51	38.8	18	7	10	4	4	70	67.6
HOUSTON	12/28/16	46-62	L	24-46	.522	5-20	.250	9-11	.818	4	21	25	37.7	13	9	8	3	7	62	67.2
at Tulsa	12/31/16	59-61	Lot	22-61	.361	5-26	.192	12-15	.800	12	26	38	37.7	14	9	11	1	7	61	66.7
at Memphis	1/5/17	61-70	L	29-61	.475	5-16	.313	7-12	.583	6	22	28	37.0	12	18	4	1	11	70	66.9
UCF	01/08/17	64-49	W	17-51	.333	9-21	.429	6-17	.353	13	21	34	36.8	12	8	14	5	3	49	65.7
TEMPLE	1/11/17	73-59	W	23-64	.359	10-34	.294	3-8	.375	12	19	31	36.4	15	18	9	1	5	59	65.3
at Georgetown	01/14/17	69-72	L	24-55	.436	8-23	.348	16-20	.800	11	25	36	36.4	18	16	10	4	4	72	65.7
at SMU	01/19/17	49-69	L	27-62	.435	9-24	.375	6-11	.545	11	27	38	36.5	10	22	5	5	6	69	65.9
EAST CAROLINA	1/22/17	72-65	W	26-69	.377	9-27	.333	4-8	.500	16	18	34	36.4	16	12	8	4	5	65	65.8
at USF	1/25/17	81-60	W	23-52	.442	9-24	.375	5-7	.714	12	14	26	35.8	18	16	17	3	6	60	65.6
TULANE	1/28/17	78-68	W	25-69	.362	5-23	.217	13-22	.591	7	29	36	35.9	23	9	9	3	7	68	65.7
at Cincinnati	02/04/17	68-82	L	30-60	.500	12-26	.462	10-12	.833	8	27	35	35.8	11	22	8	4	5	82	66.4
USF	2/8/17	97-51	W	16-50	.320	7-18	.389	12-15	.800	7	13	20	35.1	14	8	12	2	7	51	65.7
at UCF	02/11/17	66-63	W	22-63	.349	7-26	.269	12-18	.667	20	19	39	35.3	20	8	11	7	5	63	65.6
MEMPHIS	2/16/17	65-62	W	21-51	.412	6-21	.286	14-17	.824	10	24	34	35.2	13	11	17	5	4	62	65.5
at TEMPLE	02/19/17	64-63	W	23-52	.442	7-21	.333	10-14	.714	7	19	26	34.9	14	19	10	3	7	63	65.4
at HOUSTON	2/22/17	70-75	L	22-64	.344	6-19	.316	25-29	.862	17	25	42	35.1	17	11	5	1	5	75	65.7
SMU	2/25/17	61-69	L	23-51	.451	10-21	.476	13-24	.542	10	26	36	35.2	14	11	5	2	3	69	65.9
at East Carolina	03/01/17	62-66	L	19-53	.358	12-28	.429	16-24	.667	9	27	36	35.2	20	13	14	4	6	66	65.9
CINCINNATI	3/5/17	47-67	L	24-66	.364	7-26	.269	12-17	.706	17	27	44	35.5	16	9	6	2	6	67	65.9
vs USF	3/9/17	77-66	W	24-58	.414	7-19	.368	11-16	.688	8	27	35	35.5	23	15	21	4	9	66	65.9
HOUSTON	3/10/17	74-65	W	26-63	.413	6-19	.316	7-10	.700	10	18	28	35.2	18	10	5	1	6	65	65.9
CINCINNATI	3/11/17	71-81	L	18-47	.383	7-19	.368	38-46	.826	13	22	35	35.2	24	8	6	1	4	81	66.3
Opponents		2189		754-1919	.393	255-763	.334	426-607	.702	376	787	1163	35.2	551	402	347	93	200	2189	66.3
UCONN		2220		778-1809	.430	223-628	.355	441-619	.712	336	873	1209	36.6	575	432	402	177	146	2220	67.3

Games played: 33 Points/game: 66.3 FG Pct: 39.3 3FG Pct: 33.4 FT Pct: 70.2 Rebounds/game: 35.2 Assists/game: 12.2 Turnovers/game: 10.5 Assist/turnover ratio: 1.2 Steals/game: 6.1 Blocks/game: 2.8

### 2016-17 UConn Basketball UCONN Team Game-by-Game Comparison (as of Mar 11, 2017) All games

Opponent	1st 2nd	Score	Mar	Total FG	FG Pct	3-Pointers	3FG Pct	Free Throws	FT Pct	Rebo	unds	Assist	T/Over	Block	Steal	Fouls
WAGNER	35/38 23/2	9 58-67	(9)	20-56/20-53	.357/.377	6-19/9-25	.316/.360	12-16/18-23	.750/.783	33/37	(4)	9/13	9/12	2/3	4/6	20/16
NU	31/35 30/2	9 61-64	(3)	25-64/24-66	.391/.364	5-21/9-28	.238/.321	6-13/7-9	.462/.778	38/47	(9)	10/11	11/15	12/2	7/5	12/14
Loyola Marymount	34/34 31/2	65-62	+3	23-54/21-54	.426/.389	6-23/6-20	.261/.300	13-22/14-22	.591/.636	38/34	+4	15/14	13/11	4/1	5/10	20/19
OKLAHOMA STATE	26/40 64/5	3 90-98	(8)	25-53/28-61	.472/.459	11-22/12-20	.500/.600	29-42/30-42	.690/.714	39/40	(1)	12/13	18/12	8/3	1/18	28/30
CHAMINADE	45/45 48/3	7 93-82	+11	38-62/29-63	.613/.460	8-20/14-32	.400/.438	9-16/10-13	.563/.769	39/26	+13	20/10	9/8	7/4	5/1	15/17
OREGON	28/39 41/4	) 69-79	(10)	28-58/29-53	.483/.547	6-23/9-21	.261/.429	7-10/12-17	.700/.706	26/35	(9)	12/18	13/17	1/3	7/4	20/15
BOSTON UNIVERSITY	21/17 30/3	2 51-49	+2	17-53/18-58	.321/.310	5-17/3-19	.294/.158	12-23/10-14	.522/.714	42/44	(2)	13/9	13/16	6/0	7/9	14/19
SYRACUSE	21/23 31/2	7 52-50	+2	16-51/14-54	.314/.259	7-25/6-26	.280/.231	13-23/16-24	.565/.667	42/42	-	13/9	13/12	5/3	7/6	17/18
Ohio State	34/32 26/3	2 60-64	(4)	24-55/18-53	.436/.340	7-22/2-18	.318/.111	5-9/26-34	.556/.765	32/36	(4)	10/6	16/7	0/2	1/5	27/12
UNF	41/36 39/2	8 80-59	+21	29-54/20-60	.537/.333	4-9/12-31	.444/.387	18-26/7-15	.692/.467	40/35	+5	18/10	10/12	13/2	7/4	16/18
AUBURN	31/30 29/3	) 67-70	(3)	23-65/25-76	.354/.329	4-28/5-22	.143/.227	17-25/15-21	.680/.714	46/51	(5)	11/7	11/10	10/4	4/4	24/18
HOUSTON	12/36 34/2	6 46-62	(16)	16-48/24-46	.333/.522	8-21/5-20	.381/.250	6-9/9-11	.667/.818	30/25	+5	12/9	13/8	0/3	3/7	13/13
Tulsa	28/27 28/2	9 59-61	(2)	23-57/22-61	.404/.361	6-19/5-26	.316/.192	7-11/12-15	.636/.800	39/38	+1	8/9	17/11	10/1	4/7	18/14
Memphis	24/32 37/3	61-70	(9)	25-66/29-61	.379/.475	4-20/5-16	.200/.313	7-10/7-12	.700/.583	49/28	+21	12/18	15/4	4/1	3/11	14/12
UCF	35/18 29/3	64-49	+15	27-57/17-51	.474/.333	6-18/9-21	.333/.429	4-6/6-17	.667/.353	38/34	+4	15/8	11/14	6/5	6/3	20/12
TEMPLE	39/28 34/3	1 73-59	+14	28-53/23-64	.528/.359	4-12/10-34	.333/.294	13-17/3-8	.765/.375	40/31	+9	18/18	12/9	9/1	1/5	8/15
Georgetown	33/27 36/4	69-72	(3)	23-51/24-55	.451/.436	8-18/8-23	.444/.348	15-19/16-20	.789/.800	26/36	(10)	15/16	9/10	6/4	3/4	19/18
SMU	15/36 34/3	3 49-69	(20)	18-53/27-62	.340/.435	7-22/9-24	.318/.375	6-7/6-11	.857/.545	36/38	(2)	14/22	16/5	1/5	3/6	15/10
EAST CAROLINA	38/28 34/3	7 72-65	+7	27-50/26-69	.540/.377	3-9/9-27	.333/.333	15-20/4-8	.750/.500	37/34	+3	13/12	12/8	9/4	3/5	11/16
USF	35/33 46/2	7 81-60	+21	26-53/23-52	.491/.442	12-20/9-24	.600/.375	17-21/5-7	.810/.714	32/26	+6	19/16	11/17	2/3	10/6	10/18
TULANE	34/36 44/3	2 78-68	+10	22-58/25-69	.379/.362	4-17/5-23	.235/.217	30-35/13-22	.857/.591	50/36	+14	15/9	14/9	9/3	3/7	19/23
Cincinnati	26/34 42/4	68-82	(14)	24-57/30-60	.421/.500	9-18/12-26	.500/.462	11-14/10-12	.786/.833	29/35	(6)	14/22	11/8	2/4	4/5	14/11
USF	40/30 57/2	97-51	+46	35-56/16-50	.625/.320	16-24/7-18	.667/.389	11-14/12-15	.786/.800	40/20	+20	28/8	11/12	6/2	5/7	13/14
UCF	35/23 31/4	) 66-63	+3	23-52/22-63	.442/.349	9-13/7-26	.692/.269	11-17/12-18	.647/.667	37/39	(2)	14/8	14/11	4/7	2/5	17/20
MEMPHIS	26/40 39/2	2 65-62	+3	24-55/21-51	.436/.412	7-21/6-21	.333/.286	10-17/14-17	.588/.824	26/34	(8)	16/11	8/17	4/5	9/4	13/13
TEMPLE	29/35 35/2	3 64-63	+1	23-49/23-52	.469/.442	8-18/7-21	.444/.333	10-14/10-14	.714/.714	29/26	+3	11/19	12/10	3/3	5/7	16/14
HOUSTON	39/29 31/4	5 70-75	(5)	23-59/22-64	.390/.344	6-21/6-19	.286/.316	18-24/25-29	.750/.862	40/42	(2)	9/11	10/5	2/1	4/5	23/17
SMU	30/41 31/2	3 61-69	(8)	23-58/23-51	.397/.451	7-24/10-21	.292/.476	8-11/13-24	.727/.542	37/36	+1	9/11	6/5	4/2	1/3	19/14
East Carolina	32/28 30/3	62-66	(4)	17-50/19-53	.340/.358	6-17/12-28	.353/.429	22-30/16-24	.733/.667	38/36	+2	9/13	15/14	7/4	7/6	20/20
CINCINNATI	23/33 24/3	47-67	(20)	15-48/24-66	.313/.364	3-18/7-26	.167/.269	14-18/12-17	.778/.706	33/44	(11)	10/9	11/6	5/2	0/6	15/16
USF	42/29 35/3		+11	22-54/24-58	.407/.414	6-13/7-19	.462/.368	27-33/11-16	.818/.688	38/35	+3	9/15	16/21	6/4	9/9	16/23
HOUSTON	35/26 39/3	9 74-65	+9	24-44/26-63	.545/.413	8-17/6-19	.471/.316	18-22/7-10	.818/.700	34/28	+6	12/10	14/5	6/1	3/6	17/18
CINCINNATI	29/41 42/4	) 71-81	(10)	22-56/18-47	.393/.383	7-19/7-19	.368/.368	20-25/38-46	.800/.826	36/35	+1	7/8	8/6	4/1	3/4	32/24

Note: Game totals are displayed in the format TEAM/OPPONENT for each category

# 2016-17 UConn Basketball UCONN Team High/Low Analysis (as of Mar 11, 2017) All games

# UCONN - TEAM GAME HIGHS

POINTS	97		USF (2/8/17)
	93		vs CHAMINADE (11-22-16)
	90		vs OKLAHOMA STATE (11-21-16)
	81		at USF (1/25/17)
	80		UNF (12/18/16)
FIELD GOALS MADE	38		vs CHAMINADE (11-22-16)
	35		USF (2/8/17)
FIELD GOAL ATTEMPTS	66		at Memphis (1/5/17)
	65		AUBURN (12/23/16)
FIELD GOAL PERCENTAGE	.625	(35-56)	USF (2/8/17)
	.613	(38-62)	vs CHAMINADE (11-22-16)
3 PT FIELD GOALS MADE	16	(00 02)	USF (2/8/17)
	12		at USF (1/25/17)
3 PT FG ATTEMPTS	28		AUBURN (12/23/16)
	25		vs SYRACUSE (12/5/16)
3 PT FG PERCENTAGE	.692	(9-13)	at UCF (02/11/17)
	.667	(16-24)	USF (2/8/17)
FREE THROWS MADE	30	(10 21)	TULANE (1/28/17)
	29		vs OKLAHOMA STATE (11-21-16)
FREE THROW ATTEMPTS	42		vs OKLAHOMA STATE (11-21-16)
	35		TULANE (1/28/17)
FREE THROW PERCENTAGE	.857	(30-35)	TULANE (1/28/17)
	.857	(6-7)	at SMU (01/19/17)
REBOUNDS	50	(0 / )	TULANE (1/28/17)
NEBOONDO	49		at Memphis (1/5/17)
ASSISTS	28		USF (2/8/17)
	20		vs CHAMINADE (11-22-16)
STEALS	10		at USF (1/25/17)
C · _ · _ C	9		vs USF (3/9/17)
	9		MEMPHIS (2/16/17)
BLOCKED SHOTS	13		UNF (12/18/16)
	12		NU (11/14/16)
TURNOVERS	18		vs OKLAHOMA STATE (11-21-16)
	17		at Tulsa (12/31/16)
FOULS	32		CINCINNATI (3/11/17)
	28		vs OKLAHOMA STATE (11-21-16)

# 2016-17 UConn Basketball UCONN Player High/Low Analysis (as of Mar 11, 2017) All games

# UCONN - INDIVIDUAL GAME HIGHS

Deliste	2.4		
Points	34 30		ADAMS, Jalen vs OKLAHOMA STATE (11-21-16)
	30 27		PURVIS, Rodney vs USF (3/9/17) ADAMS, Jalen vs OREGON (11-23-16)
	27		ADAMS, Jalen vs CHAMINADE (11-22-16)
	23		
	23		ADAMS, Jalen vs HOUSTON (3/10/17)
	23		PURVIS, Rodney vs USF (2/8/17)
			FACEY, Kentan vs TEMPLE (1/11/17)
Field Goals Made	23		PURVIS, Rodney vs CHAMINADE (11-22-16)
Field Goals Made	12		ADAMS, Jalen vs OREGON (11-23-16)
	12		ADAMS, Jalen vs CHAMINADE (11-22-16)
Field Cool Att	12		ADAMS, Jalen vs OKLAHOMA STATE (11-21-16)
Field Goal Att.	22		PURVIS, Rodney vs AUBURN (12/23/16)
FC Dat (min E mada)	21	$( \langle \rangle )$	ADAMS, Jalen vs OREGON (11-23-16)
FG Pct (min 5 made)	1.000	(6-6)	ENOCH, Steven vs USF (2/8/17)
	1.000	(5-5)	BRIMAH, Amida vs UNF (12/18/16)
3-Point FG Made	6		ADAMS, Jalen vs USF (2/8/17)
	6		PURVIS, Rodney vs USF (2/8/17)
3-Point FG Att.	13		PURVIS, Rodney vs AUBURN (12/23/16)
	12		PURVIS, Rodney vs SMU (2/25/17)
	12	(0, 0)	PURVIS, Rodney vs SYRACUSE (12/5/16)
3-Pt FG Pct (min 2 made)	1.000	(2-2)	JACKSON, Vance at Cincinnati (02/04/17)
	1.000	(2-2)	JACKSON, Vance vs UCF (01/08/17)
	1.000	(2-2)	VITAL, Christian vs UNF (12/18/16)
Free Throws Made	10		BRIMAH, Amida vs TULANE (1/28/17)
	9		ADAMS, Jalen vs HOUSTON (3/10/17)
	9		PURVIS, Rodney vs USF (3/9/17)
	9		PURVIS, Rodney vs AUBURN (12/23/16)
Free Throw Att.	14		FACEY, Kentan at East Carolina (03/01/17)
	12		BRIMAH, Amida vs TULANE (1/28/17)
	12		PURVIS, Rodney vs OKLAHOMA STATE (11-21-16)
FT Pct (min 3 made)	1.000	(6-6)	ENOCH, Steven vs USF (3/9/17)
	1.000	(6-6)	FACEY, Kentan vs Cincinnati (3/5/17)
	1.000	(6-6)	PURVIS, Rodney vs Cincinnati (3/5/17)
	1.000	(6-6)	VITAL, Christian vs TULANE (1/28/17)
	1.000	(6-6)	ADAMS, Jalen at USF (1/25/17)
	1.000	(5-5)	ADAMS, Jalen vs Cincinnati (3/11/17)
	1.000	(5-5)	FACEY, Kentan vs East Carolina (1/22/17)
	1.000	(4-4)	ENOCH, Steven at East Carolina (03/01/17)
	1.000	(4-4)	BRIMAH, Amida at East Carolina (03/01/17)
	1.000	(4-4)	BRIMAH, Amida vs USF (2/8/17)
	1.000	(4-4)	VITAL, Christian at Cincinnati (02/04/17)
	1.000	(4-4)	PURVIS, Rodney vs TULANE (1/28/17)
	1.000	(4-4)	JACKSON, Vance at USF (1/25/17)
	1.000	(4-4)	PURVIS, Rodney vs SYRACUSE (12/5/16)
	1.000	(4-4)	JACKSON, Vance vs OKLAHOMA STATE (11-21-16)
	1.000	(3-3)	PURVIS, Rodney at East Carolina (03/01/17)
	1.000	(3-3)	PURVIS, Rodney vs UNF (12/18/16)
	1.000	(3-3)	ADAMS, Jalen vs UNF (12/18/16)
	1.000	(3-3)	ADAMS, Jalen at Ohio State (12/10/16)
	1.000	(3-3)	GILBERT, Alterique at Loyola Marymount (11/17/16)
Rebounds	15		BRIMAH, Amida at Memphis (1/5/17)
	14		FACEY, Kentan vs AUBURN (12/23/16)

# 2016-17 POINTS-REBOUNDS-ASSISTS-STEALS/BLOCKS

# starter			1 Vital	2 Adams	3 Gilbert	5 Jackson	12 Facey	13 Enoch	15 Purvis	21 Diarra	22 Larrier	23 Durham	24 Foxen	31 Noyes	35 Brimah
DATE	OPPONENT	RESULT	P-R-A-S	P-R-A-S	P-R-A-S	P-R-A-B	P-R-A-B	P-R-A-B	P-R-A-S	P-R-A-B	P-R-A-B	P-R-A-B	P-R-A-B	P-R-A-S	P-R-A-B
11/11	Wagner (GP)	L 67-58	5-2-0-1	9-3-5-1	14-3-1-2	2-2-1-0	0-2-1-0	0-2-0-1	5-2-0-0		19-7-1-0	0-0-0-0			4-5-0-1
<u>11/14</u>	Northeastern (GP)	L 64-61		15-5-2-0	7-6-3-4	8-4-0-0	0-2-0-2	2-3-0-0	7-3-2-2		17-4-3-2	0-0-0-0			5-7-0-8
<u>11/17</u>	at Loyola Marymount	W 65-62	9-1-0-1	9-4-5-1	10-1-2-1	0-1-0-0	7-6-0-0	2-1-0-0	5-5-5-1		14-6-3-0				9-10-0-4
<u>11/21</u>	vs. Oklahoma State (MI)	L 98-90	7-2-0-0	34-6-6-0		13-3-1-0	2-5-0-3	3-2-1-0	20-5-4-0		4-3-0-0	3-2-0-0			4-6-0-4
11/22	Chaminade	W 93-82	8-2-3-2	25-9-11-1		16-5-1-0	6-7-0-1	8-4-0-0	23-6-5-1			0-2-0-3			7-3-0-1
11/23	Oregon	L 79-69	7-4-2-1	27-3-5-3		7-4-1-0	0-2-0-0	2-2-0-0	13-2-0-1			2-1-2-0			11-5-2-1
11/30	Boston University (XL)	W 51-49	13-5-1-2	7-5-4-3		3-3-1-0	8-7-1-1	5-3-0-1	6-6-6-1			0-1-0-1			9-4-0-3
12/5	vs. Svracuse (MSG)	W 52-50	2-2-0-2	16-7-7-2		0-1-0-0	7-13-2-0	0-2-1-0	21-7-3-1			4-2-0-1			2-4-0-4
12/10	at Ohio State	L 64-60	4-3-2-1	19-2-3-0		12-2-3-0	6-5-0-0	1-5-0-0	10-6-2-0						8-6-0-0
12/18	North Florida (GP)	W 80-59	13-2-2-3	13-5-10-0		3-2-1-1	20-9-2-4	7-7-0-4	11-4-2-1			2-1-0-0	0-1-0-0	0-0-0-0	11-6-1-4
12/23	Auburn (XL)	L 70-67 (OT)	3-4-4-0	9-0-2-1		6-9-1-0	15-14-1-4	8-6-0-1	20-7-3-1			0-1-0-0			6-2-0-3
12/28	Houston (XL)	L 46-62	15-5-4-3			12-2-5-0	4-7-0-0	0-4-0-0	12-5-3-0			0-0-0-0			3-3-0-0
12/31	at Tulsa	L 59-61 (OT)	9-3-0-0	18-7-6-2		4-2-0-0	6-7-1-3	2-2-0-1	12-4-1-1			0-0-0-0			8-9-0-6
1/5	at Memphis	L 61-70	2-4-1-0	6-3-8-1		14-4-0-0	8-9-1-1	4-2-0-0	14-6-2-1			4-5-0-1			9-15-0-2
1/8	UCF (XL)	W 64-49	5-1-1-1	10-5-7-3		11-4-2-0	8-9-2-1	0-1-0-0	17-4-2-1			4-4-1-0	0-0-0-0	0-0-0-0	9-6-0-5
1/11	Temple (GP)	W 73-59	4-3-3-0	11-7-12-0		10-5-0-1	23-10-0-2	3-1-0-0	9-8-2-0			0-0-0-0	0-0-0-0	0-0-0-0	13-3-1-6
1/14	at Georgetown	L 69-72	5-3-0-0	22-4-9-0		13-1-3-0	10-6-2-1	7-1-0-2	9-2-1-0			0-3-0-1			3-3-0-1
1/19	at SMU	L 49-69	8-1-1-1	3-4-8-0		17-6-2-0	13-10-0-1		2-2-3-0			4-5-0-0			2-5-0-0
1/22	East Carolina (XL)	W 72-65	8-7-4-0	19-5-5-0		3-8-1-1	13-10-0-4		16-2-3-3				0-0-0-0	0-0-0-0	13-3-0-3
1/25	at USF	W 81-60	17-2-1-5	20-5-12-2		12-4-3-0	12-5-1-1		14-2-2-3				0-0-0-0	0-0-0-0	6-8-0-1
1/28	Tulane (GP)	W 78-68	14-10-5-1	8-4-6-1		3-6-1-1-	20-12-0-1		14-6-3-1				0-0-0-0	1-0-0-0	18-8-0-5
2/4	at Cincinnati	L 68-82	13-4-2-1	8-4-5-1		9-4-3-0	2-4-1-0	0-0-0-0	20-6-2-2			0-0-1-0			16-5-0-2
2/8	USF (GP)	W 97-51	12-3-5-2	18-3-10-0		0-7-3-0	7-3-1-1	15-3-1-0	23-3-5-2			8-4-2-0	0-0-0-0	2-1-0-0	12-8-0-4
2/11	at UCF	W 66-63	14-6-0-0	14-3-7-0		3-2-2-0	12-4-0-0	0-0-0-1	18-4-4-1			2-3-1-0			3-12-0-1
2/16	Memphis (XL)	W 65-62	13-0-4-1	19-2-6-2		3-7-3-0	8-10-0-3	1-0-0-0	10-1-3-0			0-1-0-0			11-3-0-1
2/19	at Temple	W 64-63	7-3-1-2	13-5-5-1		8-5-0-1	8-6-0-1	4-2-0-0	18-1-5-0			2-2-0-0			4-1-0-1
2/22	at Houston	L 70-75	6-3-1-0	18-4-5-2		16-2-0-0	9-11-1-1	6-1-0-0	11-5-2-1			0-1-0-0		0-0-0-0	4-8-0-1
2/25	SMU (XL)	L 61-69	14-4-1-0	4-2-2-0		14-1-2-0	15-9-1-0	0-0-0-0	11-4-2-1			2-0-0-0			1-11-1-4
3/1	at East Carolina	L 62-66		12-3-6-3		10-5-0-0	12-11-0-1	6-5-0-1	12-3-3-3			2-1-0-1			8-9-0-3
3/5	Cincinnati (GP)	L 47-67	4-4-3-0	4-5-4-0			8-10-0-0	2-2-1-1	15-2-1-0			3-0-0-0	0-0-0-0	0-0-0-0	11-6-1-1
<u>3/9</u>	USF (AAC)	W 77-66	11-4-2-4	8-5-4-2		7-6-2-0	2-3-1-0	6-2-0-1	30-6-0-3			0-0-0-0			13-7-0-2
3/10	Houston (AAC)	W 74-65	12-4-2-1	23-4-5-2		12-3-1-0	3-5-1-1	2-2-0-2	18-6-2-0			0-0-0-0			4-3-1-2
3/11	Cincinnati (AAC)	L 71-81	18-9-1-0	20-3-3-1		7-3-1-0	7-2-0-0	2-1-0-0	10-4-1-2			3-4-0-1	0-0-0-0	0-0-0-0	4-8-1-3

# 2016-17 Miscellaneous Records

UCONN RECORD WHEN Leading at the half:	OVERALL	AAC (reg. season)
Trailing at half:	4-11	3-7
Tied at half	2-0	
Playing overtime:	0-2	0-1
Shooting 50% or better:	6-0	4-0
Shooting less than 40%:	2-11	1-7
Opponents shoot 50% or better:	0-3	0-2
Opponents shoot 35.0-39.9%:	4-6	3-4
Opponents shoot 30.0-34.9%:	6-3	3-1
Opponents shoot less than 30%:	1-0	
UConn outrebounds opponent:	12-6	8-6
UConn shoots 70% FT or better:	8-11	8-8
UConn shoots 50.0-69.9% FT:	8-5	3-2
UConn shoots below 50.0% FT:	0-1	
Scoring 40-69 points:	7-14	4-8
Scoring 70-89 points:	7-2	6-2
Scoring 90 points or more:	2-1	1-0
Allowing 40-69 points:	15-9	11-6
Allowing 70-89 points:	1-7	0-4
Allowing 90 points or more:	0-1	
Bench outscores opponent bench:	6-7	3-5
Game is decided by 1-4 points:	6-6	3-2
Game is decided by 5-10 points:	3-7	3-4
Game is decided by 11 points or more:	7-4	5-4
Playing at night:	12-8	9-4
Playing in the afternoon:	4-9	2-6

### 2016-17 STATISTICAL CATEGORY LEADERS\*

LED IN SCORING: Adams (13), Purvis (11), Facey (5), Larrier (3), Vital (2), Jackson (2)
REACHED DOUBLE FIGURES: Purvis (26), Adams (21), Jackson (13), Vital (13), Facey (10), Brimah (10),
Larrier (3), Gilbert (2), Enoch (1)
40+ POINT GAMES: N/A
30+ POINT GAMES: Adams (1), Purvis (1)
20+ POINT GAMES: Purvis (7), Adams (7), Facey (3)
LED IN REBOUNDING: Facey (16), Brimah (12), Purvis (3), Adams (2), Larrier (1), Vital (1)
DOUBLE-FIGURE REBS: Facey (10), Brimah (3), Vital (1)
TRIPLE-DOUBLES: N/A
DOUBLE-DOUBLES: Facey (6), Adams (5), Vital (1)
LED IN ASSISTS: Adams (29), Purvis (4), Jackson (3), Gilbert (1), Larrier (1), Vital (1)
DOUBLE-FIGURE ASSISTS: Adams (5)
LED IN STEALS: Adams (11), Vital (10), Purvis (10), Jackson (5), Facey (3), Gilbert (2), Enoch (2),
Brimah (1)
LED IN BLOCKS: Brimah (23), Facey (7), Enoch (4), Purvis (2), Durham (1), Adams (1), Jackson (1)
* includes ties for the team lead

Biggest Lead:	
Biggest Deficit:	
Biggest Lead/Loss:	14 pts vs. Georgetown (1/14/17)
Biggest Deficit/Win:	17 nts vs. Memphis (2/16/17)
Biggest Halftime Lead:	
Biggest Halftime Deficit:	24 nts vs. Houston (12/28/16)
Best UConn 1st Half FG%:	
Worst UConn 1st Half FG%:	
Best UConn 2nd Half FG%:	72 / vs USE (2/8/17)
Worst UConn 2nd Half FG%:	23.1 vs. ECII (3/1/17)
Best UConn Full Game FG%:	62 5 vg USE (2/9/17)
Worst UConn Full Game FG%:	31.3 vs. Cincinnati (3/5/17)
Best Opp. 1st Half FG%:	
Worst Opp. 1st Half FG%:	
Best Opp. 2nd Half FG%:	
Worst Opp. 2nd Half FG%:	22.9 vc. Cincinnati (2/11/17)
Best Opp. Full Game FG%:	
Worst Opp. Full Game FG%:	25.0 vs. Svracuso (12/5/16)
Most Pts by UConn in 1st Half:	
Least Pts by UConn in 1st Half:	12 vc Houston (12/29/16)
Most Pts by UConn in 2nd Half:	41/c Oklahoma St (11/21/14)
Least Pts by UConn in 2nd Half:	
Most Pts by UConn in OT:	7 vc. Auburn (12/22/14)
Least Pts by UConn in OT:	2 vc. Tulca (12/23/10)
Most Dto by UCOIIII III OT.	
Most Pts by UConn in Full Game: Least Pts by UConn in Full Game:	
Most Pts by Opp. in 1st Half:	
Least Pts by Opp. in 1st Half:	
Most Pts by Opp. in 2nd Half:	
Least Pts by Opp. in 2nd Half:	
Most Pts by Opp. in OT:	
Least Pts by Opp. in OT:	
Most Pts by Opp. in Full Game:	
Least Pts by Opp. in Full Game:	

## 2016-17 VENUE RECORDS & ATTENDANCE

	Overall	AAC	Non-Conf.	Attendance	Ave.
Totals	16-17	9-9	5-7	255,888	7,755
Home	8-6	6-3	2-3	124,235	8,874
XL Center (15,564)	4-3	3-2	1-1	68,795	9,828
Gampel Pavilion (10,167)	4-3	3-1	1-2	55,440	7,920
Away	4-8	3-6	1-2	88,696	7,392
Neutral	4-3	0-0	2-2	42,903	6,129

Ex	(h 01			Dctobe n 83								ford	<u>1, C</u>	<u>onr</u>	<u>ı.</u>
NE	W HAVEN 68														
			Total	3-Ptr		Rel	ooun	ids _							
##	Player		FG-FGA	FG-FGA	FT-FTA	Off	Def	Tot	PF	TP	Α	то	Blk	Stl	Min
01	FELIZOR, Kessly	f	2-5	0-1	4-5	0	3	3	5	8	0	2	1	0	21
33	VASIC, Mihailo	f	3-4	1-2	2-2	1	3	4	2	9	0	1	0	0	19
	DALLEY FRIDE		4.0	4.0	0.0		1	0		0	0	- 1	0	0	

<ul> <li>03 BAILEY, Elijah</li> <li>10 UPCHURCH, Danny</li> <li>22 HUNT, Tommy</li> <li>04 BOURKE, Michael</li> </ul>	g	1-3 11-22	1-2	0-0	1	1	2	1	3	0	1	0	0	11
22 HUNT, Tommy	y		5-11	6-7	0	2	2	3	33	5	0	0	0	38
	q	0-1	0-1	0-0	0	1	1	1	0	0	1	0	1	22
	g	2-11	2-9	0-0	0	0	0	0	6	1	0	0	2	24
05 ROUNDTREE, Darius		0-2	0-2	0-0	1	5	6	1	0	2	2	0	õ	24
11 KANE JR, Roy		3-6	1-2	0-1	2	1	3	1	7	2	2	0	1	18
15 PUPAVAC, Jacob		0-0	0-0	0-0	0	0	õ	1	0	1	0	1	0	6
20 DOGANIERO, Joseph	1	0-0	0-0	0-0	0	0	0	0	0	0	0	0	0	1
23 LARCHER, Najee		1-3	0-0	0-0	1	3	4	5	2	1	Ő	ŏ	0	15
25 BEATON, Adam		0-0	0-0	0-0	0	0	0	0	0	0	0	0	0	1
Team		00	00	00	1	2	3	0	0	0	2	0	Ŭ	
Totals		23-57	10-30	12-15	7	21	28	20	68	12	11	2	4	200
FG % 1st Half: 11-30 36.7 3FG % 1st Half: 7-19 36.8 FT % 1st Half: 6-8 75.0	% 2nd		-27 44.4 -11 27.3 -7 85.7	3% Gan	ne: 2 ne: 1 ne: 1	0-30	33	.4% .3% .0%						eadball ebounds 0
UCONN 83														
		Total	3-Ptr			ooun	ds .							
## Player		FG-FGA	FG-FGA	FT-FTA	Off	Def	Tot	PF	TP	Α	ТО	Blk	Stl	Min
12 FACEY, Kentan	f	5-5	0-0	3-3	2	1	3	1	13	0	0	0	0	17
22 LARRIER, Terry	f	6-11	0-3	2-2	1	6	7	1	14	1	0	1	0	31
35 BRIMAH, Amida	с	0-2	0-0	0-0	1	3	4	2	0	1	0	0	0	14
02 ADAMS, Jalen	g	6-10	0-1	0-0	1	3	4	1	12	2	1	0	2	26
15 PURVIS, Rodney	g	4-7	0-3	2-2	0	3	3	2	10	2	3	0	0	25
01 VITAL, Christian		1-4	0-0	3-4	1	3	4	1	5	2	0	0	1	14
03 GILBERT, Alterique		2-9	0-2	1-4	0	2	2	3	5	5	1	0	3	24
05 JACKSON, Vance		5-7	4-6	1-1	0	4	4	2	15	0	1	0	0	20
13 ENOCH, Steven		3-5	0-0	0-0	2	1	3	2	6	1	1	0	0	10
21 DIARRA, Mamadou		0-0	0-0	0-0	0	1	1	3	0	0	1	0	0	10
23 DURHAM, Juwan		1-1	0-0	1-2	0	2	2	0	3	0	1	1	0	9
Team					1	1	2							
Totals FG % 1st Half: 16-32 50.0 3FG % 1st Half: 1-7 14.3 FT % 1st Half: 3-4 75.0	% 2nd	33-61 d half: 17 d half: 3 d half: 10	-8 37.5	5% Gan	9   9 ne: 3 ne: 1	4-15	26	18 .1% .7% .2%	83	14	9	2		200 leadball ebounds 3
Officials: Michael Stephens, Je Technical fouls: NEW HAVEN-M Attendance: 5826 Exhibition Game	None. U	CONN-No	ne.						_			_		
Score by periods	1st 35		otal			Point	s	In Paint	0 T/		2nd hand	Fa e Bre		Bench
NEW HAVEN UCONN	35		58 33			UNH		18	1	5	7	1	7	15
UCUNN	130	4/	55			UCO	NN	34	1	5	12	1	6	34

### Gm 01 Friday, Nov., 11, 2016 Gampel Pavilion, Storrs, Conn.

Score tied - 5 times. Lead changed - 12 times.

Last FG - UNH 2nd-02:41, UCONN 2nd-00:36. Largest lead - UNH by 2 1st-06:08, UCONN by 21 2nd-07:40. UNH led for 02:55. UCONN led for 33:04. Game was tied for 03:59.

# Wagner 67, UConn 58 WAGNER 67 • 1-0 Total 3-Ptr Rebounds FG-FGA FG-FGA FT-FTA Off Def Tot PF TP A TO<Bik</td> St Min r 1-3 1-1 1-2 1 4 5 2 4 1 0 1 0 2 g 4-8 2-6 0-0 1 3 4 3 10 2 1 0 0 3 Player SALMON, Marquis AAMAN, Mike HENSON, Corey

11 SAUNDERS, Romone	g	5-11	3-7	2-2	0	2	2	2	15	2	2	0	0	27
23 CAREY, Michael	g	2-8	1-5	2-4	2	4	6	1	7	2	3	0	4	36
01 SCOTT, Shack		0-1	0-0	0-0	0	0	0	1	0	1	0	0	0	4
04 SUMBRY, AJ		1-3	0-0	0-0	0	1	1	2	2	0	0	2	0	12
05 COOPER, JoJo		1-4	1-3	3-4	0	5	5	3	6	3	0	0	1	23
24 LIGGEONS, Devin		1-4	1-3	5-5	0	0	0	1	8	0	3	0	1	13
Team					2	3	5				2			
Totals		20-53	9-25	18-23	11	26	37	16	67	13	12	3	6	200
FG % 1st Half:         13-27         48.1%           3FG % 1st Half:         4-13         30.8%           FT % 1st Half:         8-8         100.0	2nc	i half: 7- i half: 5- i half: 10	12 41.7	% Gan	ne: 2 ne: 4 ne: 1	9-25	36	.7% .0% .3%						Deadball ebound: 6

#### UCONN 58 • 0-1

UC	ONN 58 • 0-1														
			Total	3-Ptr		Ret	bour	nds							
##	Player		FG-FGA	FG-FGA	FT-FTA	Off	Def	Tot	PF	TP	Α	то	Blk	Stl	Min
12	FACEY, Kentan	f	0-0	0-0	0-1	2	0	2	1	0	1	1	0	0	14
22	LARRIER, Terry	f	6-12	3-7	4-6	1	6	7	3	19	1	3	0	0	30
35	BRIMAH, Amida	с	2-3	0-0	0-0	1	4	5	4	4	0	0	1	0	26
02	ADAMS, Jalen	g	4-15	1-3	0-0	1	2	3	3	9	5	1	0	1	37
15	PURVIS, Rodney	g	2-7	1-5	0-0	0	2	2	3	5	0	4	0	0	26
01	VITAL, Christian		1-4	1-2	2-2	1	1	2	2	5	0	0	0	1	14
03	GILBERT, Alterique		5-8	0-1	4-5	1	2	3	2	14	1	0	0	2	35
05	JACKSON, Vance		0-2	0-1	2-2	1	1	2	0	2	1	0	0	0	9
13	ENOCH, Steven		0-5	0-0	0-0	2	0	2	1	0	0	0	1	0	7
23	DURHAM, Juwan		0-0	0-0	0-0	0	0	0	1	0	0	0	0	0	2
	Team					2	3	5							
	Totals		20-56	6-19	12-16	12	21	33	20	58	9	9	2	4	200
3FC	% 1st Half: 4-10 40.0%	2nc	half: 2	-30 26.7 -9 22.2 -8 62.5	% Gan	ne: 2 ne: 1 ne: 1	6-19	31	.7% .6% .0%						Deadball ebounds 2
Tech	cials: Jose Carrion, Steven Perr nnical fouls: WAGNER-None. U ndance: 9523			r											

ore by periods	1st	2nd	Total		In	Off	2nd	Fast	
AGNER	38	29	67	Points	Paint 12	T/O	Chance	Break	1
ICONN	35	23	58	WAGNER UCONN	20	8 20	13	13	
ast FG - WAGNER 2nd-00:44, UC	-13:08	UCON					l - 3 times iged - 1 ti		

Largest lead - WAGNER by 12 2nd-13:08, UCONN by 2 1st-19:23. WAGNER led for 37:21. UCONN led for 00:30. Game was tied for 02:09.

#### Exh 02 Saturday, Nov. 5, 2016 Gampel Pavilion, Storrs, Conn. UConn 94, SCSU 65

	uthern Connecticut 65		Total	3-Ptr		Deh	ounds							
##	Player			FG-FGA	FT-FTA		Def To		TP	Δ	то	Blk	Stl	Min
11	CARTER, Austin	f	4-11	1-3	3-4	4		7 2	12	1	3	0	1	32
15	ADAMS II, Taurus	f	0-6	0-3	0-0	1		3 3	0	2	2	0	1	18
22	WALLACE, Joev	f	1-4	0-3	2-2	1		2 3	4	2	4	0	1	31
34	LUCKETT JR, Jerry	f	7-16	1-5	2-2	2		3 5	17	0	1	0	2	21
03	MALLORY, Michael	q	4-17	2-8	4-4	0		3 3	14	6	4	2	õ	35
01	MCLEOD, Isaiah	9	2-7	0-3	4-4	0		1 2	8	0	1	0	1	21
02	BUSER, Brett		0-1	0-1	0-0	Ö		0 0	0	0	0	0	0	4
05	MIREE, Noah		1-2	0-0	1-1	1		1 3	3	Ő	1	0	0	12
21	BOZZUTO, Michael		0-0	0-0	0-0	0		o o	0	0	0	ō	0	1
23	PAUL, Jonathan		0-0	0-0	0-0	0	0	0 0	0	0	0	0	0	1
24	CHRISTENSEN, Toby		1-3	1-2	0-0	1	1	2 1	3	1	1	0	0	16
31	MIGLIARO, Dominic		0-0	0-0	0-0	0	0	0 0	0	0	0	0	0	1
32	BRANTLEY, Bernard		2-4	0-0	0-0	2	1	3 1	4	0	0	0	1	7
	Team					4	4	8						
	Totals		22-71	5-26	16-17	16	17 3	3 23	65	12	17	2	7	200
FG	% 1st Half: 12-36 33.3%	200	half: 10	-35 28.6	% Can	ne: 2	2.71	31.0%						Deadba
	% 1st Half: 12-36 33.3%			-35 28.6		ne: 2 ne: 5		19.2%						Jeadb lebour
	% 1st Half: 5-6 83.3%		half: 11				6-17							0
UC	ONN 94													
			Total	3-Ptr		Reb	ounds							
##	Player		FG-FGA	FG-FGA	FT-FTA	Off I	Def To	t PF	TP	А	то	Blk	Stl	Mir
05	JACKSON, Vance	f	2-4	1-3	0-0	0	0	0 2	5	0	3	0	0	20
12	FACEY, Kentan	f	2-2	0-0	0-1	Ö		2 1	4	0	0	2	0	13
35	BRIMAH, Amida	c	8-8	0-0	1-3	1		2 3	17	0	2	1	Ő	11
03	GILBERT, Alterique	q	1-4	0-1	1-2	0		5 1	3	6	2	0	1	31
15	PURVIS, Rodney	q	7-10	1-3	4-4	0		4 0	19	4	1	0	3	21
01	VITAL, Christian		1-2	1-2	1-2	0	5	5 3	4	2	2	0	1	20
02	ADAMS, Jalen		4-6	1-2	6-6	0		6 1	15	4	2	1	0	20
13	ENOCH, Steven		1-2	0-0	1-2	0	1	1 3	3	1	1	2	0	16
22	LARRIER, Terry		6-8	1-2	0-0	0	2	2 0	13	3	2	0	0	19
23	DURHAM, Juwan		1-2	0-0	2-2	2	1	3 2	4	2	1	1	0	16
24	FOXEN, Christian		1-2	0-1	0-0	0	0	0 3	2	1	0	0	0	5
31	NOYES, Mike		1-2	0-0	0-0	1	0	1 0	2	0	2	0	0	4
33	LOMOTEY, Restinel		1-2	0-0	1-2	0	1	1 0	3	0	0	0	1	4
	Team					2		8			1			
	Totals		36-54	5-14	17-24	6	34 4	0 19	94	23	19	7	6	200
FG	% 1st Half: 16-26 61.5%	200	i half· 20	-28 71.4	% Gan	ne: 2	6-54	66 7%						Deadb
	% 1st Half: 2-8 25.0%			-6 50.0		ne: 5		35.7%						ebour
	% 1st Half: 10-13 76.9%			11 63.6			7-24							2
0.00														
	ials: Jeff Clark, Rob Rorke, S inical fouls: Southern Connec				0									
	ndance: 6305	ncul	-none. ut		ю.									
	bition Game													
Sco		lst		otal				In	0		2nd		ast	
	thern Connecticut	33		55			Points SCS	Pain 28	t T/ 1		Chanc 15		eak B	Bench 18
Sou							363	28	1		15			
Sou UCC	NNN .	44	50 9	94			LICONN	54	2	5	11	2	0	46
UCC	FG - SCS 2nd-01:06, UCONN 2n			₹4			UCONN		2 Score t		11		!0	46

SCS led for 00:19. UCONN led for 36:02. Game was tied for 03:39.

#### Gm 02 Monday, Nov. 14, 2016 Gampel Pavilion, Storrs, Conn. Northeastern 64, UConn 61

# NU 64 • 2-0

		Total	3-Ptr		Ret	ooun	ds							
##	Player	FG-FGA	FG-FGA	FT-FTA	Off	Def	Tot	PF	TP	A	то	Blk	Stl	Min
00	MURPHY, Alex f	3-11	0-5	3-5	3	12	15	1	9	3	6	0	3	37
11	MILLER, Jeremy f	3-7	2-6	0-0	2	0	2	3	8	0	1	0	0	20
01	OCCEUS, Shawn g	1-6	1-3	0-0	0	1	1	1	3	0	0	0	0	19
10	WILLIAMS, TJ g	8-15	2-2	2-2	2	5	7	0	20	6	3	0	1	39
22	GRESHAM, Donnell g	4-10	3-8	2-2	0	3	3	1	13	0	2	0	0	30
02	BRACE, Bolden	0-0	0-0	0-0	0	0	0	0	0	0	0	0	0	1
03	MARSHALL, Jimmy	0-0	0-0	0-0	0	0	0	0	0	0	0	0	0	1
14	BOURSIQUOT, Max	2-5	0-0	0-0	2	2	4	3	4	0	2	0	0	10
20	BEGLEY, Devon	1-6	1-4	0-0	1	3	4	2	3	2	0	0	1	23
30	GREEN, Anthony	2-6	0-0	0-0	2	1	3	3	4	0	0	2	0	20
	Team				5	3	8				1			
	Totals	24-66	9-28	7-9	17	30	47	14	64	11	15	2	5	200
3FG FT	% 1st Half: 5-17 29.4% 2nd	d half: 3	-11 36.4 I-4 75.0	% Gan	ne:	9-28 7-9	32 77	.4% .1% .8%						Deadball ebounds 2
		Total	3-Ptr		Ret	ooun	ds							
													1	
##	Player		FG-FGA			Def			TP			Blk		Min
## 05	JACKSON, Vance f	3-7	2-5	0-0	1	3	4	1	8	0	0	0	0	16
	JACKSON, Vance f LARRIER, Terry f	3-7 7-16	2-5 0-3	0-0 3-5	1 2	3 2	4	1 2	8 17	0 3	0 2	0 2	0 1	16 32
05	JACKSON, Vance f LARRIER, Terry f BRIMAH, Amida c	3-7 7-16 1-3	2-5 0-3 0-0	0-0 3-5 3-5	1 2 4	3 2 3	4 4 7	1 2 3	8 17 5	0 3 0	0 2 3	0 2 8	0 1 0	16 32 26
05 22	JACKSON, Vance f LARRIER, Terry f BRIMAH, Amida c ADAMS, Jalen g	3-7 7-16 1-3 7-13	2-5 0-3 0-0 1-2	0-0 3-5 3-5 0-1	1 2 4 0	3 2 3 5	4 4 7 5	1 2 3 1	8 17 5 15	0 3 0 2	0 2 3 1	0 2 8 0	0 1 0	16 32 26 37
05 22 35	JACKSON, Vance f LARRIER, Terry f BRIMAH, Amida c ADAMS, Jalen g GILBERT, Alterique g	3-7 7-16 1-3 7-13 3-10	2-5 0-3 0-0 1-2 1-6	0-0 3-5 3-5 0-1 0-2	1 2 4 0 0	3 2 3 5 6	4 4 7 5 6	1 2 3 1 0	8 17 5 15 7	0 3 0 2 3	0 2 3 1	0 2 8 0	0 1 0 4	16 32 26 37 36
05 22 35 02 03	JACKSON, Vance r LARRIER, Terry r BRIMAH, Amida c ADAMS, Jalen g GILBERT, Alterique g FACEY, Kentan	3-7 7-16 1-3 7-13 3-10 0-2	2-5 0-3 0-0 1-2	0-0 3-5 3-5 0-1	1 2 4 0 0	3 2 3 5 6 1	4 4 7 5 6 2	1 2 3 1 0 1	8 17 5 15 7 0	0 3 0 2 3 0	0 2 3 1 1 2	0 2 8 0 0 2	0 1 0	16 32 26 37
05 22 35 02 03	JACKSON, Vance r LARRIER, Terry r BRIMAH, Amida c ADAMS, Jalen g GILBERT, Alterique g FACEY, Kentan ENOCH, Steven	3-7 7-16 1-3 7-13 3-10 0-2 1-4	2-5 0-3 0-0 1-2 1-6	0-0 3-5 3-5 0-1 0-2	1 2 4 0 0 1 3	3 2 3 5 6 1	4 4 7 5 6 2 3	1 2 3 1 0 1 2	8 17 5 15 7 0 2	0 3 0 2 3 0 0	0 2 3 1 1 2 1	0 2 8 0 0 2 0	0 1 0 4 0	16 32 26 37 36 10 4
05 22 35 02 03 12 13 15	JACKSON, Vance r LARRIER, Terry r BRIMAH, Amida c ADAMS, Jalen g GILBERT, Alterique g FACEY, Kentan ENOCH, Steven PURVIS, Rodney	3-7 7-16 1-3 7-13 3-10 0-2 1-4 3-9	2-5 0-3 0-0 1-2 1-6 0-0 0-0 1-5	0-0 3-5 3-5 0-1 0-2 0-0 0-0 0-0	1 2 4 0 0 1 3 0	3 2 3 5 6 1 0 3	4 4 7 5 6 2 3 3	1 2 3 1 0 1 2 2	8 17 5 15 7 0 2 7	0 3 0 2 3 0 0 2	0 2 3 1 1 2 1 1	0 2 8 0 0 2 0 0	0 1 0 4 0 2	16 32 26 37 36 10 4 38
05 22 35 02 03 12 13	JAČKSON, Vance r LARRIER, Terry f BRIMAH, Amida c ADAMS, Jalen g GILBERT, Alterique g FACEY, Kentan ENOCH, Steven PURVIS, Rodney DURHAM, Juwan	3-7 7-16 1-3 7-13 3-10 0-2 1-4	2-5 0-3 0-0 1-2 1-6 0-0 0-0	0-0 3-5 3-5 0-1 0-2 0-0 0-0	1 2 4 0 1 3 0 0	3 2 3 5 6 1 0 3 0	4 4 7 5 6 2 3 3 0	1 2 3 1 0 1 2	8 17 5 15 7 0 2	0 3 0 2 3 0 0	0 2 3 1 1 2 1	0 2 8 0 0 2 0	0 1 0 4 0	16 32 26 37 36 10 4
05 22 35 02 03 12 13 15	JAČKSON, Vance r LARRIER, Terry r BRIMAH, Amida c ADAMS, Jalen g GILBERT, Aterique g FACEY, Kentan g FACEY, Kentan ENOCH, Steven PURVIS, Rodney DURHAM, Juwan Team	3-7 7-16 1-3 7-13 3-10 0-2 1-4 3-9 0-0	2-5 0-3 0-0 1-2 1-6 0-0 0-0 1-5 0-0	0-0 3-5 3-5 0-1 0-2 0-0 0-0 0-0 0-0	1 2 4 0 1 3 0 0 2	3 2 3 5 6 1 0 3 0 2	4 7 5 6 2 3 3 0 4	1 2 3 1 0 1 2 2 0	8 17 5 15 7 0 2 7 0	0 3 0 2 3 0 0 2 0	0 2 3 1 1 2 1 1 0	0 2 8 0 2 0 0 0 0	0 1 0 4 0 2 0	16 32 26 37 36 10 4 38 1
05 22 35 02 03 12 13 15	JAČKSON, Vance r LARRIER, Terry f BRIMAH, Amida c ADAMS, Jalen g GILBERT, Alterique g FACEY, Kentan ENOCH, Steven PURVIS, Rodney DURHAM, Juwan	3-7 7-16 1-3 7-13 3-10 0-2 1-4 3-9	2-5 0-3 0-0 1-2 1-6 0-0 0-0 1-5	0-0 3-5 3-5 0-1 0-2 0-0 0-0 0-0	1 2 4 0 1 3 0 0	3 2 3 5 6 1 0 3 0	4 4 7 5 6 2 3 3 0	1 2 3 1 0 1 2 2	8 17 5 15 7 0 2 7 0	0 3 0 2 3 0 0 2 0	0 2 3 1 1 2 1 1 0	0 2 8 0 0 2 0 0	0 1 0 4 0 2	16 32 26 37 36 10 4 38
05 22 35 02 12 13 15 23 FG 3FG FT	JAČKSON, Vance r LARRIER, Terry r BRIMAH, Amida c ADAMS, Jalen g GILBERT, Atterique g FACEY, Kentan ENOCH, Steven PURVIS, Rodney DURHAM, Juwan Team Totals % 1st Half: 13-36 36.1% 2nn % 1st Half: 3-10 30.0% 2nn	3-7 7-16 1-3 7-13 3-10 0-2 1-4 3-9 0-0 25-64 d half: 12 d half: 2- d half: 4	2-5 0-3 0-0 1-2 1-6 0-0 0-0 1-5 0-0 5-21 2-28 42.9 -11 18.2 -8 50.0	0-0 3-5 3-5 0-1 0-2 0-0 0-0 0-0 0-0 0-0 0-0 0-0 0-0	1 2 4 0 1 3 0 2 13 ne: 2 ne: 2	3 2 3 5 6 1 0 3 0 2 25	4 4 7 5 6 2 3 3 0 4 38 38 39 23	1 2 3 1 0 1 2 2 0	8 17 5 15 7 0 2 7 0	0 3 0 2 3 0 0 2 0	0 2 3 1 1 2 1 1 0	0 2 8 0 2 0 0 0 0	0 1 0 4 0 2 0 7	16 32 26 37 36 10 4 38 1

ore by periods	1st	2nd	Total		In	Off	2nd	Fast
U	35	29	64	Points	Paint	T/O	Chance	Break
JCONN	31	30	61	NU	20 30	10 17	19 8	4

Largest lead - NU by 11 1st-13:02, UCONN by 4 2nd-16:43. NU led for 31:53, UCONN led for 04:35. Game was tied for 03:32.

			Nov. 17									·		Cali
	UC	onr	n 65,	Loy	ola	N	/la	ry	m	วน	nt	6	2	
uc	ONN 65 • 1-2													
		Tota	al 3-Ptr		Ret	oour	sh							
##	Plaver	1	GA FG-FG		1			PF	TP	A	то	Blk	C+1	l Mi
22	LARRIER, Terry			1-2	3	3	6	1	14	3	2	0	0	30
35	BRIMAH, Amida			1-3	4	6	10	4	9	0	1	4	1	20
02	ADAMO ILL	0.0		2-5	1	3	4	3	9	5	5	0	1	3
02	GILBERT, Alterique			3-3	0	1	1	0	10	2	3	0	1	10
15	PURVIS, Rodney			1-3	0	5	5	2	5	5	1	0	1	3
01	VITAL, Christian	3-1		0-0	0	1	1	3	9	0	0	0	1	2
05	JACKSON, Vance	0-2		0-0	0	1	1	2	0	0	0	0	0	1
12	FACEY, Kentan	1-2		5-6	3	3	6	3	7	0	0	0	0	1!
13	ENOCH, Steven	1-1	0-0	0-0	1	0	1	2	2	0	1	0	0	
	Team				1	2	3							
	Totals	23-5	4 6-23	13-22	13	25	38	20	65	15	13	4	5	200
FT		nd half: nd half: 2			ne: 1 ne: 1			.1%						4,1
LO														
		Tota		LET ETA		bour		05	то		то		<b>C</b> +1	
##	Player	FG-F0	GA FG-FG		Off	Def	Tot	PF	TP	A	TO		Stl	
##	Player TUACH, Buay	FG-F0	GA FG-FG/ 2-4	2-4	Off 2	Def 1	Tot 3	1	12	2	0	0	2	3
## 22 24	Player TUACH, Buay JOHNSON, Shamar	FG-F0 4-9 4-1	GA FG-FG/ 2-4 0 0-0	2-4 0-1	Off 2 4	Def 1 4	Tot 3 8	1 3	12 8	2 2	0	0	2 1	3:
## 22 24 15	Player TUACH, Buay JOHNSON, Shamar JOVANOVIC, Stefan	FG-F0 4-9 4-1 2-3	GA FG-FG/ 2-4 0 0-0 6 0-0	2-4 0-1 0-0	Off 2 4 0	Def 1 4 1	Tot 3 8 1	1 3 1	12 8 4	2 2 0	0 0 2	0 0 0	2 1 0	3:
## 22 24 15 10	Player TUACH, Buay JOHNSON, Shamar JOVANOVIC, Stefan BROWN, Brandon	FG-F0 4-9 4-1 2-3 3-1	GA FG-FG/ 2-4 0 0-0 0-0 1 1-6	2-4 0-1 0-0 3-4	Off 2 4 0 1	Def 1 4 1 2	Tot 3 8 1 3	1 3 1 4	12 8 4 10	2 2 0 3	0 0 2 2	0 0 0	2 1 0 2	3: 3: 3: 3:
## 22 24 15 10 12	Player TUACH, Buay JOHNSON, Shamar JOVANOVIC, Stefan BROWN, Brandon HANEY, Steven	FG-F0 4-9 4-1 2-3 3-1 2-4	GA FG-FG/ 2-4 0 0-0 1 1-6 2-4	2-4 0-1 0-0 3-4 0-0	Off 2 4 0 1 0	Def 1 4 1 2 6	Tot 3 8 1 3 6	1 3 1 4 4	12 8 4 10 6	2 2 0 3 0	0 2 2 1	0 0 0 0	2 1 0 2 0	3: 3: 3: 2:
## 22 24 15 10	Player TUACH, Buay JOHNSON, Shamar JOVANOVIC, Stefan BROWN, Brandon	FG-F0 4-9 4-1 2-3 3-1	GA FG-FG/ 2-4 0 0-0 1 1-6 2-4 2 0-2	2-4 0-1 0-0 3-4	Off 2 4 0 1	Def 1 4 1 2	Tot 3 8 1 3	1 3 1 4	12 8 4 10	2 2 0 3	0 0 2 2	0 0 0	2 1 0 2	3: 3: 3: 3: 2! 3(
## 22 24 15 10 12 02	Player TUACH, Buay JOHNSON, Shamar JOVANOVIC, Stefan BROWN, Brandon HANEY, Steven AMAYO, Kelvin	FG-F0 4-9 4-1 2-3 3-1 2-4 5-1	GA FG-FG/ 2-4 0 0-0 1 1-6 2-4 2 0-2 1 1-2	2-4 0-1 0-0 3-4 0-0 8-11	Off 2 4 0 1 0 0 0	Def 1 4 1 2 6 6	Tot 3 8 1 3 6 6 6	1 3 1 4 4 0	12 8 4 10 6 18	2 2 0 3 0 3	0 2 2 1 0	0 0 0 0 0	2 1 0 2 0 3	3: 3: 3: 2! 3: 3: 1:
## 22 24 15 10 12 02 03	Player TUACH, Buay JOHNSON, Shamar JOVANOVIC, Stefan BROWN, Brandon HANEY, Steven AMAYO, Kelvin TUTU, Munis	FG-F0 4-9 2-3 3-1 2-4 5-1 1-3	GA FG-FG/ 2-4 0 0-0 0-0 1 1-6 2-4 2 0-2 1 1-2 0 -0	2-4 0-1 0-0 3-4 0-0 8-11 0-0	Off 2 4 0 1 0 0 1	Def 1 4 1 2 6 6 2	Tot 3 8 1 3 6 6 3	1 3 1 4 4 0 2	12 8 4 10 6 18 3	2 2 0 3 0 3 3 3	0 2 2 1 0 3	0 0 0 0 0 0	2 1 0 2 0 3 1	3: 3: 2: 30 1:
## 22 24 15 10 12 02 03 14	Player TUACH, Buay JOHNSON, Shamar JOVANOVIC, Stefan BROWN, Brandon HANEY, Steven AMAYO, Kelvin TUTU, Munis MARKUSSON, Mattias JOHANSSON, Erik MCCLENDON, Jeffery	FG-F0 4-9 4-1 2-3 3-1 2-4 5-1 1-3 0-0	GA FG-FG/ 2-4 0 0-0 0-0 1 1-6 2-4 2 0-2 1 1-2 0 -0	2-4 0-1 0-0 3-4 0-0 8-11 0-0 0-0	Off 2 4 0 1 0 0 1 0 0 0 0 0	Def 1 4 1 2 6 2 0 1 0	Tot 3 8 1 3 6 6 3 0 1 0	1 3 1 4 4 0 2 0	12 8 4 10 6 18 3 0	2 2 0 3 0 3 3 0	0 2 2 1 0 3 0 1 1	0 0 0 0 0 1	2 1 0 2 0 3 1 0	3: 3: 3: 2! 30 14
## 22 24 15 10 12 02 03 14 20	Player TUACH, Buay JOHNSON, Shamar JOHNSOV, Stefan BROWN, Brandon HANEY, Steven AMAYO, Kelvin TUTU, Munis MARKUSSON, Mattias JOHANSSON, Erik McCLENDON, Jeffery Team	FG-F0 4-9 4-11 2-3 3-1 2-4 5-1 1-3 0-0 0-1 0-1	GA FG-FG/ 2-4 0 0-0 1 1-6 2-4 2 0-2 1 1-2 0 -0 0-1 0-1	2-4 0-1 0-0 3-4 0-0 8-11 0-0 0-0 0-0 1-2	Off 2 4 0 1 0 0 1 0 0 0 3	Def 1 4 1 2 6 2 0 1 0 0	Tot 3 8 1 3 6 3 6 3 0 1 0 3	1 3 1 4 4 0 2 0 0 0 4	12 8 4 10 6 18 3 0 0 0 1	2 2 0 3 0 3 3 0 0 1	0 2 2 1 0 3 0 1 1 1	0 0 0 0 1 0 0 0	2 1 2 0 3 1 0 1	3: 3: 2: 3: 1: 1:
## 22 24 15 10 12 02 03 14 20 25 FC 3FC FT	Player TUACH, Buay JOHNSON, Shamar JOVANOVIC, Stefan BROWN, Brandon HANEY, Steven AMAYO, Kelvin TUTU, Munis MARKUSSON, Katias JOHANSSON, Erik McCLENDON, Jeffery Team Totals 3% tst Half: 12-30 40.0% 22 5% tst Half: 2-10 20.0% 27 5% tst Half: 8-11 72.7% 20	FG-F( 4-9) 4-10 2-3 3-1 2-4 5-1 1-3 0-0 0-1 0-1 0-1 21-5 nd half: nd half:	A         FG-FGJ           2-4         0         0-0         0           1         1-6         2-4         1           2         0-2         1         1-6           2         0-2         1         1-0           0         0-0         0-0         0           0         0-0         0-1         0-1           4         6-20         9-24         37           4-10         40         6-11         54	2-4 0-1 0-0 3-4 0-0 8-11 0-0 0-0 0-0 0-0 1-2 14-22 5% Gar 0% Gar	Off 2 4 0 1 0 0 1 0 0 0 0 0	Def 1 4 1 2 6 6 2 0 1 0 0 23 21-54 6-20	Tot 3 8 1 3 6 6 3 0 1 0 3 34 32 30	1 3 1 4 4 0 2 0 0 4 19	12 8 4 10 6 18 3 0 0	2 2 0 3 0 3 3 0 0 0	0 2 2 1 0 3 0 1 1	0 0 0 0 0 1 0 0	2 1 0 2 0 3 1 0 0 1 10	Min 3: 3: 2: 3: 3: 2: 3: 4: 2: 2: 2: 2: 2: 2: 2: 2: 2: 2: 2: 2: 2:
## 22 24 15 10 12 02 03 14 20 25 FC 3FC FT Offic Atte	Player TUACH, Buay JOHNSON, Shamar JOVANOVIC, Stefan BROWN, Brandon HANEY, Steven MAYO, Kekin TUTU, Munis MARKUSSON, Erik MCCLENDON, Jeffery Team Totals 3 % 1st Half: 12-30 40.0% 22 5 % 1st Half: 2-10 20.0% 22 f % 1st Half: 8-11 72.7% 27 f st Hal	FG-FC 4-9 4-11 2-3 3-1 2-4 5-1 1-3 0-0 0-1 0-1 0-1 21-5 nd half: nd half: nd half: , David a Marym	A         FG-FGJ           2-4         0         0-0           0         0-0         1           1         1-6         2-4           2         0-2         2           2         0-2         2           2         0-2         2           2         0-2         1-2           0         0-1         0-1           4         6-20         9-24           9-24         37         4-10           4-10         40         6-11           4-11         54         Hall	2-4 0-1 0-0 3-4 0-0 8-11 0-0 0-0 0-0 1-2 14-22 5% Gar 5% Gar	Off 2 4 0 1 0 0 1 0 0 3 11 11 me: 2 me: 2	Def 1 4 1 2 6 6 2 0 1 0 0 23 21-54 6-20	Tot 3 8 1 3 6 6 3 0 1 0 3 34 32 30	1 3 1 4 4 0 0 0 4 19 .0% .6%	12 8 4 10 6 18 3 0 0 1 1 62	2 2 0 3 0 3 3 0 0 1 14	0 2 2 1 0 3 0 1 1 1 1 1	0 0 0 0 0 0 1 0 0 0	2 1 0 2 0 3 1 0 0 1 10	3: 3: 2: 3: 1: 2: 1: 2: 2: 2: 2: 2: 2: 2: 2: 2: 2: 2: 2: 2:
22 24 15 10 12 02 03 14 20 25 FC 3FC FT Offic Atte	Player TUACH, Buay JOHNSON, Shamar JOHNSON, Shamar JOHNSOV, Stefan GROWN, Brandon GROWN, Brandon GROWN, Brandon GROWN, Brandon GROWN, Brandon GROWN, Brandon GROWN, GROWN, Stefan GROWN, Stefan	FG-F0 4-9 4-10 2-3 3-1 2-4 5-1 1-3 0-0 0-1 0-1 21-5 nd half: nd half: nd half: nd half: nd half: nd half: nd half:	AA         FG-FGJ           2-4         2-4           0         2-4           0         0-0           0         1           1         1-6           2         2-2           2         2-2           0         0-0           0         0-1           0         0-1           0         0-1           4         6-20           9-24         37           4-10         40           6-11         54           Hall         Hount-None	2-4 0-1 0-0 3-4 0-0 8-11 0-0 0-0 0-0 1-2 14-22 5% Gar 5% Gar	Off 2 4 0 1 0 0 1 0 0 3 11 11 me: 2 me: 2	Def 1 4 1 2 6 6 2 0 1 0 0 23 11-54 6-20 4-22	Tot 3 8 1 3 6 6 3 0 1 0 3 4 3 4 3 2 6 3 4 3 4 3 6 3 4	1 3 1 4 4 0 0 0 4 19 .0% .6%	12 8 4 10 6 18 3 0 0 1 1 62	2 2 0 3 0 3 3 0 0 1 1 14	0 0 2 2 1 0 3 0 1 1 1 1 1 1 1 2nd	0 0 0 0 0 1 0 0 0 1 7	2 1 0 2 0 3 1 0 0 0 1 10 F	3: 3: 3: 3: 3: 3: 1: 2: 2: 1: 1: 2: 2: 2: 2: 2: 2: 2: 2: 2: 2: 2: 2: 2:
## 22 24 15 10 12 02 03 14 20 25 FC 3FC FT Offic Atte	Player TUACH, Buay JOHNSON, Shamar JOVANOVIC, Stefan BROWN, Brandon HANEY, Steven MAYO, Kekin TUTU, Munis MARKUSSON, Erik MCCLENDON, Jeffery Team Totals 3 % 1st Half: 12-30 40.0% 22 5 % 1st Half: 2-10 20.0% 22 f % 1st Half: 8-11 72.7% 27 f st Hal	FG-FC 4-9 4-11 2-3 3-1 2-4 5-1 1-3 0-0 0-1 0-1 0-1 21-5 nd half: nd half: nd half: , David a Marym	A         FG-FGJ           2-4         0         0-0           0         0-0         1           1         1-6         2-4           2         0-2         2           2         0-2         2           2         0-2         2           2         0-2         1-2           0         0-1         0-1           4         6-20         9-24           9-24         37         4-10           4-10         40         6-11           4-11         54         Hall	2-4 0-1 0-0 3-4 0-0 8-11 0-0 0-0 0-0 1-2 14-22 5% Gar 5% Gar	Off 2 4 0 1 0 0 1 0 0 3 11 11 me: 2 me: 2	Def 1 4 1 2 6 6 2 0 1 0 0 23 21-54 6-20	Tot 3 8 1 3 6 6 3 0 1 0 3 4 36 6 3 0 1 0 3 4 36 6 3 0 1 0 3 4 36 6 37 1 0 1 1 1 1 1 1 1 1 1 1 1 1 1	1 3 1 4 4 0 0 0 4 19 .0% .6%	12 8 4 10 6 18 3 0 0 1 1 62	2 2 0 3 0 3 3 0 0 1 1 4	0 2 2 1 0 3 0 1 1 1 1 1	0 0 0 0 0 0 0 0 0 0 0 1 0 0 0 1 0 0 0	2 1 0 2 0 3 1 0 0 0 1 10 F	3: 3: 2: 3: 2: 3: 1: 2: 2: 3: 2: 2: 2: 2: 2: 2: 2: 2: 2: 2: 2: 2: 2:

Gm 05	Tuesday, Nov. 22, 2016 Lahaina Civic Center, Maui, Hawaii
	UConn 93, Chaminade 82

##         Player         Total         3-Ptr         Rebounds           65         JACKSON, Vance         r         5-9         2-5         4-9         2         3         5         5         16         1         0         0         21           12         FACEY, Kentan         r         3-3         0         0         2         5         7         1         6         0         0         2         1           12         FACEY, Kentan         r         3-3         0         0         0         1         0         3         2         7         0         2         1         1         0         0         2         1         1         0         1         0         2         1         1         0         1         0         1         39         0         1         0         1         39         0         1         1         1         0         1         39         1         1         2         0         1         1         1         1         1         1         1         1         1         1         1         1         1         1         1         1         1	UCONN 93 • 2-3																
95         JAČKSON, Vance         r         5-9         2-5         4-9         2         3         5         1         6         0         0         0         21           12         FACEY, Kentan         r         3-3         0-0         0-0         2         5         7         1         6         0         0         0         2         5         7         1         6         0         0         1         0         2         1         1         0         0         1         0         2         1         1         0         1         0         1         0         1         0         1         0         1         0         1         0         1         0         1         0         1         0         1         0         1         0         1         0         1         0         1         0         1         0         1         1         0         0         0         1         2         0         1         1         1         0         1         1         0         1         1         1         0         1         2         0         1         1         1			Total	3-Ptr		Reb	ooun	ds									
05         JACKSON, Vance         r         5-9         2-5         4-9         2         3         5         16         1         0         2         3         5         7         1         6         0         0         0         2         1         0         1         0         0         0         2         1         1         0         1         0         1         0         1         0         1         0         1         0         1         0         1         0         1         0         1         0         1         0         1         0         1         0         1         0         1         0         1         0         1	## Plaver		FG-FGA	FG-FGA	FT-FTA	Off	Def	Tot	PF	TP	А	то	Blk	StI	Min		
$\begin{array}{c c c c c c c c c c c c c c c c c c c $		f	5-9	2-5	4-9	2	3	5	5	16	1	0	0	0	21		
35       BRIMAH, Amida       c       3-4       0-0       1-1       0       3       3       2       7       0       2       1       1       10         02       ADAMS, Jalen       g       12-17       0-2       1-1       1       2       7       0       2       1       1       10       1       39         01       VITAL, Christian       3-5       2-4       0-1       0       2       2       2       8       3       1       1       39         01       VITAL, Christian       3-5       2-4       0-1       0       2       2       2       8       3       1       1       2       30       12       1       1       1       2       30       12       1       1       1       1       1       2       30       12       1       1       10       1       1       1       2       30       12       1       1       10       1       1       1       1       2       30       12       1       1       10       1       1       1       1       1       1       1       1       1       1       1       1 <td></td> <td>f</td> <td>3-3</td> <td>0-0</td> <td>0-0</td> <td></td> <td></td> <td></td> <td>1</td> <td></td> <td>0</td> <td>0</td> <td>1</td> <td>0</td> <td>24</td>		f	3-3	0-0	0-0				1		0	0	1	0	24		
$\begin{array}{c c c c c c c c c c c c c c c c c c c $		с	3-4	0-0	1-1	0	3	3	2	7	0	2	1	1	10		
15       PURVIS, Rodney       9       8-18       4-9       3-4       1       5       6       1       23       5       1       1       39         01       VITAL, Christian       3-5       2-4       0-1       0       2       2       8       3       1       1       23       0       1       2       30         13       ENOCH, Steven       4-5       0-0       0-0       0       2       2       0       0       1       2       0       0       1       2       0       0       1       2       0       0       1       2       0       0       1       2       0       0       1       0       1       0       1       0       1       0       1       0       1       0       1       0       1       0       1       0       1       0	02 ADAMS, Jalen	a	12-17	0-2	1-1	2	7	9	1	25	11	1	0	1	39		
$\begin{array}{c c c c c c c c c c c c c c c c c c c $			8-18	4-9	3-4	1	5	6	1	23	5	2	1	1	39		
23         DURHAM, Juwan         0-1         0-0         0-2         2         2         0         1         3         0         25           Team         Totals         38-62         8-20         9-16         9         3         9         20         9         7         5         200           FG % 1st Half:         14.30         63.3%         2nd half:         19-32         59.4%         Game:         38-62         61.3%         Deadball         Rebounds           FK ist Half:         3-00%         2nd half:         1-3         5.5%         Deadball         Rebounds           ##         Player         FG-FGA         FG-FGA         FG-FGA         FT-TR         Off Def Tot         PF         TP         A TO Bik         Sti         Min           00         Pope, Austin         g         4-8         1-2         1-2         2         4         6         3         10         2         3         3         3           15 <kuany, kuany<="" td="">         g         3-7         3-6         2-2         1         6         1         11         19         5         0         3         3         0         0         0         0         1&lt;</kuany,>	01 VITAL, Christian		3-5	2-4	0-1	0	2	2	2	8	3	1	1	2	30		
Team         1	13 ENOCH, Steven		4-5	0-0	0-0	1	3	4	1	8	0	2	0	0	12		
Totals         38-62         8-20         9-16         9         30         39         15         93         20         9         7         5         200           FG % Ist Half:         19-30         63.3%         2nd half:         19-32         20         9         7         5         200           FG % Ist Half:         4-10         40.0%         2nd half:         4-10         40.0%         Game:         20-40.0%         2d half:         8-20         1.3%         Deadbail           FG % Ist Half:         3-5         60.0%         2nd half:         6-11         54.5%         Game:         9-16         56.3%         Deadbail         2           Total         3-Ptr         Rebounds           ##         Player         FG-FGA         FG-FGA         FT-FTA         Off Def Tot         PF         TP         A         TO Bik         Sti         Min           30         Daly, Sam         g         3-7         3-6         2-2         1         6         7         4         11         2         2         0         37           31         Shastri, Kiran         g         5-11         5-10         4-4         0         0	23 DURHAM, Juwan		0-1	0-0	0-0	0	2	2	2	0	0	1	3	0	25		
FG % 1st Half: 19-30 63.3% 2nd half: 19-32 59.4% Game: 38-62 61.3% Game: 8-20 40.0%       Deadball Rebounds         ST% 1st Half: 4-10 40.0% 2nd half: 4-10 40.0% Game: 8-20 40.0%       Deadball Game: 8-20 40.0%       Deadball Rebounds         T% 1st Half: 3-5 60.0% 2nd half: 4-10 40.0%       Game: 8-20 40.0%       Deadball Rebounds         CHAMINADE 82 • 2-2       Total 3-Ptr       Rebounds       Player       FG-FGA FG-FGA FT-FTA Off Def Tot       PF TP       T A TO Bik Sti Min       Do 33         on Pope, Austin       g       7       3-7       3-6       2       Deadball Rebounds         FG-FGA FG-FGA FT-FTA Off Def Tot       PF TP       A TO Bik Sti Min       O         O Pope, Austin       g       7       3-7       3-6       1       2       0       3       2       0       3       2       0       3       3       3       2       0       0       0       0 <td <<="" colspan="2" td=""><td>Team</td><td></td><td></td><td></td><td></td><td>1</td><td>0</td><td>1</td><td></td><td></td><td></td><td></td><td></td><td></td><td></td></td>	<td>Team</td> <td></td> <td></td> <td></td> <td></td> <td>1</td> <td>0</td> <td>1</td> <td></td> <td></td> <td></td> <td></td> <td></td> <td></td> <td></td>		Team					1	0	1							
3FG % 1st Haif:       4-10       40.0%       Game:       9-20       40.0%       2       2         CHAMINADE 82 • 2-2       Rebounds       Player       FG-FGA       FG-FGA       FG-FGA       FFT* 154 3-5%       Game:       9-16       S6.0.0%       Player       FG-FGA       FG-FGA       FFT-FTA       Off Def Tot       PF       TP       A TO Bik \$ti       Min         00 Pope, Austin       g       7       11       2       2       C       33       Nature       0       0       0       3       S       Rebounds         Total       3-Ptr       Rebounds         Total       7       11       2       0       0       0       0       0       0       0       0       0       0       0       0       0       0       0	Totals		38-62	8-20	9-16	9	30	39	15	93	20	9	7	5	200		
##         Player         Total         3-Ptr         Rebounds           ##         Player         FG-FGA	3FG % 1st Half: 4-10 40.0%	2no	d half: 4	10 40.0	0% Gan	ne: 1	8-20	40	.0%						ebounds		
##         Player         FG-FGA         FG-FGA         FT-FLA         Off Def Tot         PF         TP         A         TO         Bik         Sti         Min           00         Pope, Austin         g         4-8         1-2         1-2         2         4         6         3         10         2         3         3           30         Daly, Sam         g         7.11         2-2         3-5         1         0         1         1         9         5         2         0         3         3           15         Kuany, Kuany         g         3-7         3-6         2-2         1         6         7         4         11         2         2         0         37           3         6         2-2         1         6         7         4         11         2         2         0         0         37         3         6         2-2         1         6         7         4         11         2         2         0         0         37         3         0         0         0         1         0         2         0         37         3         0         0         0	CHAMINADE 82 • 2-2																
op         Pope, Austin         g         4-8         1-2         1-2         2         4         6         3         10         2         3         2         1         33           os         Daly, Sam         g         7-11         2-2         3-5         1         0         1         19         5         2         3         2         1         33           15         Kuany, Kuany         g         3-7         3-6         2-2         1         6         7         4         11         2         2         0         0         33           31         Shastri, Kiran         g         9-23         2-9         0-0         0         6         6         1         20         1         0         1         30         0         0         29         1         3         1-3         0-0         0         0         1         4         0         0         0         0         0         0         0         29         1         3         0         0         0         0         0         0         0         0         0         0         0         0         0         0         1 <t< td=""><td></td><td></td><td></td><td></td><td></td><td></td><td>ooun</td><td>ds .</td><td></td><td></td><td></td><td></td><td></td><td></td><td></td></t<>							ooun	ds .									
03         Daily, Sam         9         7-11         2-2         3-5         1         0         1         19         5         2         0         0         3           15         Kuany, Kuany         9         3-7         3-6         2-2         1         6         7         4         11         19         5         2         0         0         37           16         Godwin, Rohndell         9         9-23         2-9         0         0         6         6         1         20         1         0         1         0         38           33         Shastri, Kiran         9         5-11         5-10         4-4         0         0         0         0         0         0         0         0         0         0         0         0         0         0         0         0         0         0         0         1         3         0         0         0         0         1         13           1         14         0         0         0         0         0         0         0         0         0         0         0         0         1         13 <t< td=""><td>## Player</td><td></td><td>FG-FGA</td><td>FG-FGA</td><td>FT-FTA</td><td>Off</td><td>Def</td><td>Tot</td><td>PF</td><td>TP</td><td>Α</td><td>TO</td><td>Blk</td><td>StI</td><td>Min</td></t<>	## Player		FG-FGA	FG-FGA	FT-FTA	Off	Def	Tot	PF	TP	Α	TO	Blk	StI	Min		
15       Kuany, Kuany       g       3-7       3-6       2-2       1       6       7       4       11       2       2       0       37         21       Goodwin, Rohndell       g       9-23       2-9       0-0       0       6       6       1       20       1       0       1       0       33         33       Shastri, Kiran       g       5-11       5-10       4-4       0       0       4       1       0       1       0       0       29         04       Walker, Dantley       1-3       1-3       0-0       0       0       1       4       0       0       0       1       0       0       0       1       1         45       Polard, Nate       0-0       0       0       0       1       0       0       0       1       1       3       0       0       0       1       1       200         76       % 15 Half       16-32       50.0%       2nd half       5-13       33.3%       Game: 10-13       6       20       20       1       8       4       1       200         76       % 15 Half       16-32       50.	00 Pope, Austin	g					4										
21         Goodwin, Rohndell         9         -23         2-9         0-0         0         6         6         1         20         1         0         1         0         33         Shastri, Kiran         9         5-11         5-10         4-4         0         0         6         6         1         20         1         0         1         0         28           33         Shastri, Kiran         9         5-11         5-10         4-4         0         1         0         10         13         10         0         0         0	03 Daly, Sam	g	7-11	2-2		1	0	1	1	19			0	0	33		
33         Shastri, Kiran         9         5-11         5-10         4-4         0         0         0         1         19         0         1         0         0         297           01         Walker, Dantley         1-3         1-3         0-0         0         0         1         3         0         0         0         17         7           47         Pollard, Nate         0-0         0         0         0         0         0         1         1         0         0         0         1         13         0         0         0         1         13         0         0         0         1         13         0         0         0         0         1         13         0         0         0         1         13         0         0         0         1         13         0         0         0         1         13         0         0         0         1         1         1         1         0         1         0         1         1         1         1         0         1         1         0         1         0         0         1         0         0         0         <		g			2-2	1						2	0				
OI         Walker, Dantley         1-3         1-3         0-0         0		g			0-0	0						0	1				
45         Pollard, Nate         0-0         0-0         0-0         2         1         3         3         0         0         0         1         0         13           Totals         29-63         14-32         10-13         6         20         26         17         82         10         8         4         1         200           FG % 1st Half:         16-32         50.0%         2nd half:         5-15         33.3%         Game:         29-63         46.0%         Deadball         Rebounds         1           SF% 1st Half:         4-17         52.9%         2nd half:         5-15         33.3%         Game:         10-13         76.9%         1         0         13         14.32         43.8%         Rebounds         1         10         16         16         10         14         14.32         10.9%         1         13         14.32         43.8%         10         10         16         16         10         16         17         62.9%         10         10         16         16         10         16         10         16         16         10         16         16         16         16         16         16         1		g			4-4	0											
Team         29-63         14-32         10-13         6         20         21         3           Totals         29-63         14-32         10-13         6         20         20         17         82         10         8         4         1         200           FG % 1st Half:         16-32         50.0%         2nd half:         5-15         33.3%         Game:         24.38%         Peedatal           FG % 1st Half:         4-5         80.0%         2nd half:         5-16         33.3%         Game:         10-13         76.9%         1           Officials:         David Hall, Ryan Wells, Kevin Ferguson         Technical fouls:         UCONN-None.         CHAMINADE-None.         Attendance:         240         204         Fast         Points         Paint         T/O         Cande         Fast         Bench           UCONN         45         45         90         90         UCONN         44         10         10         16         16			1-3	1-3													
Totals         29-63         14-32         10-13         6         20         26         17         82         10         8         4         1         200           F6 % Ist Half:         16-32         50.0%         2nd half:         13-31         41.9%         Game:         29-63         46.0%         Deadball           J56 % Ist Half:         9-79         2nd half:         5-15         33.3%         Game:         29-63         46.0%         Deadball         Deadball           J56 % Ist Half:         9-15         90         2nd half:         6-87         75.0%         Game:         10-13         76.9%         Deadball         Rebounds           Officials:         David Half:         A-16         80.0%         2nd half:         6-87         75.9%         Game:         10-13         76.9%         Deadball         Rebounds           Officials:         D2ONN None.         CAMMINADE-None.         Attendance:         2400         Same:         10-13         76.9%         Deadball         Non         6         70         70         Attendance:         200         Same:         10         10         16         Deadball         UCONN         44         10         10         16         16<			0-0	0-0	0-0				3	0	0	0	1	0	13		
FG % 1st Half:         16-32         50.0%         2nd half:         13-31         41.9%         Game:         29-63         46.0%         Deadball           3FG % 1st Half:         4-7         52.9%         2nd half:         5-15         33.3%         Game:         14-32         43.8%         Rebounds         1           Officials:         David Hall, Ryan Wells, Kevin Ferguson         Technical fouls:         UCONN-None.         CHAMINADE-None.         1 <td></td>																	
SEG % 1st Half.         9-17         52.9%         2nd halft.         5-15         33.3%         Game:         14-32         43.8%         Rebounds         1           Officials:         David Hall, Ryan Wells, Kevin Ferguson         1         0.13         76.9%         1	Totals		29-63	14-32	10-13	6	20	26	17	82	10	8	4	1	200		
Score by periods         1st         2nd         Total         In         Off         2nd         Fast           UCONN         45         48         93         Points         Paint         T/O         Fast           UCONN         45         47         29         O         UCONN         40         10         16         16	3FG % 1st Half: 9-17 52.9% FT % 1st Half: 4-5 80.0% Officials: David Hall, Ryan Wells	2no 2no Kevi	d half: 5 d half: 6 n Ferguso	-15 33.3 8 75.0 n	3% Gan	ne: 1	4-32	43	.8%						ebounds		
UCONN 45 48 93 UCONN 45 17 02 UCONN 44 10 10 16 16		, avii	10122-1101														
UCONN 43 48 93 UCONN 44 10 10 16 16	Score by periods																
	UCONN																
	CHAMINADE	45	37 8	32													

Last FG - UCONN 2nd-00:21, CHAM 2nd-00:12. Largest lead - UCONN by 14 2nd-00:21, CHAM by 5 1st-14:03. UCONN led for 23:15. CHAM led for 10:52. Game was tied for 05:16.

Score tied - 8 times. Lead changed - 8 times.

#### Gm 04 Monday, Nov. 21, 2016 Lahaina Civic Center, Maui, Hawaii Oklahoma State 98, UConn 90

#### OKLAHOMA STATE 98 • 4-0

		Total	3-Ptr		Rel	ooun	ds							
## Player		FG-FGA	FG-FGA	FT-FTA	Off	Def	Tot	PF	TP	A	то	Blk	StI	Min
23 Hammonds, Leyton	f	2-6	1-3	2-2	0	5	5	5	7	1	1	1	1	15
41 Solomon, Mitchell	f	0-0	0-0	1-2	2	4	6	4	1	1	2	1	0	14
01 Evans, Jawun	q	10-26	3-5	12-17	1	3	4	4	35	6	1	0	5	31
13 Forte, Phil	q	4-8	3-4	7-8	2	2	4	2	18	1	0	0	4	32
21 Waters, Lindy	q	0-1	0-1	1-2	0	0	Ó	2	1	2	3	0	2	26
00 Averette, Brandon		0-0	0-0	0-0	0	0	0	0	0	0	0	0	0	3
5 Shine, Tavarius		2-5	1-3	0-0	1	1	2	2	5	1	0	0	1	24
12 McGriff, Cameron		3-6	1-1	6-8	0	5	5	3	13	0	1	1	2	27
14 N'Guessan, Lucas		0-0	0-0	0-1	0	1	1	5	0	0	2	0	1	5
30 Carroll, Jeffrey		7-9	3-3	1-2	3	5	8	3	18	1	2	0	2	23
Team					4	1	5						_	
Totals		28-61	12-20	30-42	13	27	40	30	98	13	12	3	18	200
BFG % 1st Half: 6-10 60.0% FT % 1st Half: 10-15 66.7% JCONN 90 ● 1-3		i half: 6 i half: 20	-10 60.0 )-27 74.1		ne: 1 ne: 3								R	ebound 4,1
		Total	3-Ptr		Rel	ooun	ds							
## Player		FG-FGA	FG-FGA	FT-FTA	Off	Def	Tot	PF	TP	A	то	Blk	Stl	Min
12 FACEY, Kentan	f	0-1	0-0	2-2	0	5	5	4	2	0	1	3	0	22
22 LARRIER, Terry	f	2-3	0-0	0-0	0	3	3	0	4	0	1	0	0	8
BRIMAH, Amida	c	1-1	0-0	2-5	1	5	6	4	4	0	ò	4	0	22
2 ADAMS, Jalen	q	12-18	4-5	6-8	3	3	6	5	34	6	10	0	0	35
15 PURVIS, Rodney	q	5-10	3-5	7-12	1	4	5	4	20	4	1	0	0	35
vi VITAL, Christian	9	1-7	0-4	5-7	1	1	2	4	7	0	1	1	0	28
JACKSON, Vance		3-8	3-6	4-4	1	2	3	4	13	1	3	0	0	26
13 ENOCH, Steven		0-3	0-1	3-4	1	1	2	2	3	1	1	0	1	17
23 DURHAM, Juwan		1-2	1-1	0-0	0	2	2	1	3	0	0	0	0	7
Team					3	2	5			-		-	-	
		25-53	11-22	29-42	11	28		28	90	12	18	8	1	200
	2nc	half: 9		0% Gan	' ne: 1 ne: 1	25-53	50	.0%						Deadbal ebound
Totals FG % 1st Half: 8-26 30.8%	2nc 2nc	i half: 9 i half: 21 n Wells	-15 60.0  -28 75.0	)% Gan )% Gan	11 ne: 1	28 25-53 11-22	39 47 50	.2% .0%	90	12	18	8		Deadb
Score by periods OKLAHOMA STATE	1st 40		otal 98			Poin	ts	In Paint	O T/		2nd Chanc		ist ∋ak	Bench
UCONN	26		<del>78</del> 70			OSU		30	2	3	18		в	36
OCONIN	20	04	,,,			UCO	NN	24	1	1	5		5	26
Last FG - OSU 2nd-00:36, UCONN 2 Largest lead - OSU by 19 2nd-10:30	), UCO	NN None.	tind for 0	1-17						ied - nange				

Last FG - OSU 2nd-00:36, UCONN 2nd-00:19. Largest lead - OSU by 19 2nd-10:30, UCONN None. OSU led for 38:39. UCONN led for 00:00. Game was tied for 01:17.

#### Gm 06 Wednesday, Nov. 23, 2016 Lahaina Civic Center, Maui, Hawai Oregon 79, UConn 69

OR	EGON 79 • 4-2														
			Total	3-Ptr		Reb	oun	ds							
##	Player		FG-FGA	FG-FGA	FT-FTA	Off	Def	Tot	PF	TP	Α	то	Blk	Stl	Min
01	Bell, Jordan	f	5-8	0-1	2-3	3	5	8		12	1	5	0	2	30
25	Boucher, Chris	f	7-11	5-7	2-4	2	3	5	2	21	2	2	3	0	31
03	Pritchard, Payton	g	1-5	1-4	0-1	2	2	4	3	3	1	1	0	0	31
05	Dorsey, Tyler	g	7-11	3-6	2-2	1	4	5	0	19	1	1	0	0	35
31	Ennis, Dylan	g	6-10	0-3	3-3	1	7	8	1	15	6	1	0	2	33
02	Benson, Casey		0-1	0-0	0-1	0	0	0	1	0	2	2	0	0	18
11	Smith, Keith		0-1	0-0	0-0	0	0	0	0	0	0	0	0	0	2
24	Brooks, Dillon		3-6	0-0	3-3	0	1	1	3	9	5	2	0	0	18
35	Bigby-Williams, Kave		0-0	0-0	0-0	0	1	1	1	0	0	2	0	0	2
	Team					0	3	3				1			
	Totals		29-53	9-21	12-17	9	26	35	15	79	18	17	3	4	200
FG	6 % 1st Half: 14-28 50.0%	2nd	half: 15	-25 60.0	1% Gan	ne: 2	9-53	54	.7%					i i	Deadball
				10 50.0			9-21		.9%					F	lebounds
F1	% 1st Half: 7-9 77.8%	2nd	half: 5	-8 62.5	% Gan	ne: 1	2-17	70	0.6%						1
UC	ONN 69 • 2-4														
			Total	2 Dtr		Dok	oun	de							

			Total	3-Ptr		Ret	oun	ids _							
##	Player		FG-FGA	FG-FGA	FT-FTA	Off	Def	Tot	PF	TP	Α	то	Blk	StI	Min
05	JACKSON, Vance	f	2-8	2-8	1-2	1	3	4	4	7	1	2	0	0	37
12	FACEY, Kentan	f	0-0	0-0	0-0	0	2	2	2	0	0	0	0	0	15
35	BRIMAH, Amida	с	4-5	0-0	3-4	3	2	5	3	11	2	2	1	0	26
02	ADAMS, Jalen	g	12-21	1-2	2-3	0	3	3	2	27	5	3	0	3	36
15	PURVIS, Rodney	g	5-13	2-8	1-1	0	2	2	2	13	0	3	0	1	40
01	VITAL, Christian		3-9	1-5	0-0	0	4	4	5	7	2	2	0	1	31
13	ENOCH, Steven		1-1	0-0	0-0	1	1	2	2	2	0	1	0	1	8
23	DURHAM, Juwan		1-1	0-0	0-0	1	0	1	0	2	2	0	0	1	7
	Team					1	2	3							
	Totals		28-58	6-23	7-10	7	19	26	20	69	12	13	1	7	200
3FC	6 % 1st Half: 3-11 27.3% 2	nd	half: 3-	-33 54.5 -12 25.0 -3 66.7	% Gan	ne:	8-58 6-23 7-10	26	8.3% 5.1% 0.0%						eadbal ebound 0

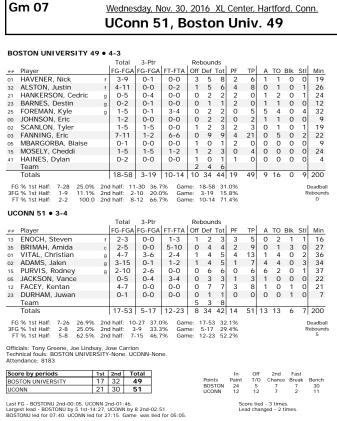
FT % 1st Half: 5-7 71.4% 2nd half: 2-3 66.7% Game: 7-10 70.0% Officials: Jamie Luckie, Tony Chiazza, Kevin Ferguson Technical fouls: OREGON-None. UCONN-None. Attendance: 2400

Score by periods

OREGON UCONN

	1st	2nd	Total
	39	40	79
	28	41	69
ICONN 2	2nd-00	:53.	

Last FG - ORE 2nd-01:39, UCONN 2nd-00:53. Largest lead - ORE by 21 1st-10:54, UCONN None. ORE led for 39:40. UCONN led for 00:00. Game was tied for 00:20.



#### Gm 09 Saturday, Dec. 10, 2016 Value City Arena, Columbus, Ohio Ohio State 64, UConn 60

UC	ONN 60 • 4-5														
			Total	3-Ptr		Rel	ooun	ıds							
##	Player		FG-FGA	FG-FGA	FT-FTA	Off	Def	Tot	PF	TP	Α	то	Blk	Stl	Min
13	ENOCH, Steven	f	0-2	0-0	1-4	1	4	5	3	1	0	3	0	0	22
35	BRIMAH, Amida	с	4-4	0-0	0-0	2	4	6	5	8	0	2	0	0	18
01	VITAL, Christian	g	2-9	0-6	0-0	0	3	3	4	4	2	0	0	1	33
02	ADAMS, Jalen	g	7-16	2-5	3-3	1	1	2	4	19	3	3	0	0	40-
15	PURVIS, Rodney	g	4-14	2-6	0-0	0	6	6	3	10	2	5	0	0	40
05	JACKSON, Vance		4-7	3-5	1-2	0	2	2	3	12	3	2	0	0	26
12	FACEY, Kentan		3-3	0-0	0-0	3	2	5	5	6	0	1	0	0	21
	Team					2	1	3							
	Totals		24-55	7-22	5-9	9	23	32	27	60	10	16	0	1	200
3FG FT	6 % 1st Half: 13-24 54.2% 6 % 1st Half: 4-9 44.4% 7 % 1st Half: 4-6 66.7% io State 64 • 8-2	2nd		-31 35.5 -13 23.1 -3 33.3	% Gar		24-55 7-22 5-9	31	.6% .8% .6%						Deadball lebounds 2
			Total	3-Ptr		Rel	ooun	ıds							
##	Player		FG-FGA	FG-FGA	FT-FTA	Off	Def	Tot	PF	TP	А	то	Blk	Stl	Min
01	Tate, Jae'Sean	f	4-11	0-1	5-8	0	3	3	4	13	0	1	0	1	39
02	Loving, Marc	f	2-7	1-5	4-6	2	1	3	1	9	1	1	0	0	37
00	Potter, Micah	c	0-1	0-0	0-0	1	2	3	2	0	1	2	0	ō	9
13	Lyle, JaQuan	q	5-13	0-3	6-6	1	3	4	2	16	3	1	0	4	36
15	Williams, Kam	q	1-8	1-7	0-0	0	0	0	0	3	0	2	0	0	24
03	Jackson, C.J.		0-1	0-1	0-0	0	0	0	0	0	0	0	0	0	4
24	Wesson, Andre		0-0	0-0	1-2	1	0	1	0	1	0	0	0	0	5
32	Thompson, Trevor		4-8	0-0	9-10	5	12	17	1	17	1	0	0	0	30
33	Bates-Diop, Keita		2-4	0-1	1-2	1	1	2	2	5	0	0	2	0	16
	Team					1	2	3							
	Totals		18-53	2-18	26-34	12	24	36	12	64	6	7	2	5	200
3FG FT Offic	6 % 1st Half: 11-30 36.7% 6 % 1st Half: 2-12 16.7% 7 % 1st Half: 8-12 66.7% 1 tat Half: 8-12 66.7% 1 tats: Terry Wymer, Terry Og 1 nical fouls: UCONN-None. 0	2nd 2nd lesby	d half: C d half: 18 , Chris Be	aver	% Gan	ne: 1 ne: ne: 2	2-18	11	.1%						Deadball lebounds 8
Atte	ndance: 12313	1st	2nd To	otal					In	O		2nd		ast	
UCC	ONN	34		50			Poin UCO		Paint 24	T/ 6		Chanc 11	e Br	eak 8	Bench 18
Ohi	o State	32	32 6	54			OHI		30	1		14		o 4	23
Larg	FG - UCONN 2nd-00:18, OHIOS est lead - UCONN by 8 2nd-17:2	26, OF	IOST by 8							core ti ad ch			es. times	i.	

Largest lead - UCONN by 8 2nd-17:26, OHIOST by 8 1st-15:37. UCONN led for 13:36. OHIOST led for 20:30. Game was tied for 05:54.

#### Gm 08 Monday, Dec. 5, 2016 Madison Square Garden, NYC UConn 52, Syracuse 50

#### SYRACUSE 50

	KAUGSE SU														
			Total	3-Ptr			ooun								
##	Player		FG-FGA	FG-FGA	FT-FTA	Off	Def	Tot	PF	TP	Α	ТО	Blk	Stl	Min
03	WHITE III, ANDREW	f	4-15	3-11	3-4	0	2	2	2	14	1	0	0	2	37
20	LYDON, TYLER	f	1-7	1-4	4-4	1	8	9	3	7	0	1	1	1	40-
32	COLEMAN, DAJUAN	5	4-6	0-0	2-5	6	10	16	3	10	1	5	2	0	28
01	HOWARD, FRANK	,	0-9	0-3	3-4	1	2	3	4	3	3	2	0	1	27
25	BATTLE, TYUS	9	2-6	2-5	1-2	0	1	1	4	7	2	3	0	0	35
04	GILLON, JOHN		0-4	0-3	0-0	0	1	1	1	0	2	0	0	2	16
12	THOMPSON, TAUREAN		1-2	0-0	1-2	0	0	0	0	3	0	0	0	0	4
21	ROBERSON, TYLER		2-5	0-0	2-3	0	2	2	1	6	0	0	0	0	13
	Team					5	3	8				1			
	Totals		14-54	6-26	16-24	13	29	42	18	50	9	12	3	6	200
FG	5 % 1st Half: 6-26 23.1% 2	nd	half: 8	-28 28.6	% Gan	ne: 1	4-54	25	.9%						Deadball
				-13 38.5		ne:			.1%					R	ebounds
FT	% 1st Half: 10-15 66.7% 2	nd	half: 6	-9 66.7	'% Gan	ne: 1	6-24	66	.7%						2
uc	ONN 52														
	0.000		Total	3-Ptr		Rei	ooun	ds							
##	Player			FG-FGA	ET ETA		Def		PF	TP	٨	то	DIL	Stl	Min
		f	0-5	0-0	0-2	2	0	2	3	0	1	10	0	0	11
13			1-3	0-0	0-2	2	3	4	3	2	0	0	4	1	21
35 01		c	0-6	0-0	2-2	1	3	4	4	2	0	2	4	2	21
01		- I	4-11	2-5	6-9	1	6	2	1	16	7	- 2	0	2	40
15	BUBURG B 1	- I	6-15	5-12	4-4	0	7	7	1	21	3	4	0	2	38
05	JACKSON, Vance	3	0-15	0-4	0-0	0	1	1	2	0	0	1	0	0	18
12	FACEY, Kentan	1	3-4	0-4	1-4	4	9	13	3	7	2	1	0	1	29
23	DURHAM, Juwan		2-2	0-0	0-0	1	1	2	2	4	0	1	1	0	15
23	Team	1	2-2	0-0	0-0	0	4	4	2	4	0			0	15
	Totals		16-51	7-25	13-23		32	42	17	52	13	13	5	7	200
	5 % 1st Half: 7-27 25.9% 2		half: 9	-24 37.5	, ,, ,, ,, ,, ,, ,, ,, ,, ,, ,, ,, ,, ,,	' ne: 1		- 21	.4%						
				-24 37.5		ne: i ne:			.4%						Deadball ebounds
			half: 8			ne: 1									7
	cials: Jeff Clark, Roger Ayers, Mil anical fouls: SYRACUSE-None, U														
	ndance: 15347		JININ-INOME	ð.											
	Pros Classic 2016														
500	re by periods 1st	Т	2nd Te	otal					In	0		2nd	Γ.	ast	
	ACUSE 23			50			Poin	ts	Paint	Τ/	o c	hanc	e Bri	eak	Bench
UCC		+		52			SU		8	1		8		2	9
1000	21	-		-			UCO	ININ	12	4		10	'	D	11
Last	FG - SU 2nd-00:09 UCONN 2nd-02	- 6	8						5	ore ti	- hoi	5 tim	20		

Last FG - SU 2nd-00:09, UCONN 2nd-02:58. Largest lead - SU by 11 2nd-13:10, UCONN by 5 2nd-02:58. SU led for 25:54. UCONN led for 09:01. Game was tied for 05:05.

Score tied - 5 times. Lead changed - 6 times.

#### Gm 10 Sunday, Dec. 18, 2016 Gampel Pavilion, Storrs, Conn. UConn 80, North Florida 59

UN	F 59 • 4-10													
		Total	3-Ptr		Ret	ooun	ıds							
##	Player	FG-FGA	FG-FGA	FT-FTA	Off	Def	Tot	PF	TP	Α	то	Blk	StI	Min
02	AMINU, Wajid f	0-6	0-2	0-0	2	2	4	4	0	0	3	0	0	28
33	BANKS, Romelo c	5-11	0-0	1-5	3	0	3	4	11	0	0	1	0	24
11	SAMS, Garrett g	5-11	3-5	3-4	2	6	8	2	16	2	3	0	1	33
12	BODAGER, Aaron g	3-9	3-9	0-1	0	7	7	2	9	2	1	0	1	35
14	MOORE, Dallas g	6-16	5-11	1-2	1	2	3	0	18	5	2	0	2	34
01	ODUM, Karlos	0-3	0-1	2-2	1	1	2	3	2	1	0	1	0	27
05	FISHER, CJ	0-0	0-0	0-1	0	0	0	0	0	0	1	0	0	6
10	BLOUNT, Osborn	0-0	0-0	0-0	0	0	0	1	0	0	0	0	0	1
23	MALONGA, Nick	1-3	1-2	0-0	0	0	0	2	3	0	1	0	0	11
50	HAID, Benedikt	0-1	0-1	0-0	0	0	0	0	0	0	0	0	0	1
	Team				6	2	8				1			
	Totals	20-60	12-31	7-15	15	20	35	18	59	10	12	2	4	200
	% 1st Half: 4-6 66.7% 2nd ONN 80 ● 5-5	i half: 3 Total	-9 33.3 3-Ptr	I% Gan		7-15 2000		.7%						
	Discourse		3-Ptr FG-FGA	CT CTA		boun Def		PF	TP		то	Blk	StI	Mir
## 05	Player JACKSON, Vance f	1-3	0-2	1-2	1	1	2	2	3	A 1	0	<u> DIK</u>	1	19
12	FACEY, Kentan f	7-12	0-2	6-7	3	6	9	2	20	2	1	4	0	31
35	BRIMAH, Amida c	5-5	0-0	1-5	1	5	6	4	11	1	1	4	o	17
02	ADAMS, Jalen g	5-8	0-0	3-3	0	5	5	2	13	10	1	0	0	3
15	PURVIS, Rodney q	3-9	2-4	3-3	1	3	4	2	11	2	3	ŏ	1	30
01	VITAL, Christian	4-6	2-2	3-4	0	2	2	3	13	2	1		3	28
13	ENOCH, Steven	3-7	0-0	1-2	3	4	7	1	7	0	3		2	2:
23	DURHAM, Juwan	1-3	0-0	0-0	1	0	1	0	2	0	0	0	0	(
24	FOXEN, Christian	0-0	0-0	0-0	0	1	1	0	0	0	0	0	0	
31	NOYES, Mike	0-0	0-0	0-0	0	0	0	0	0	0	0	0	0	
33	LOMOTEY, Restinel	0-0	0-0	0-0	0	0	0	0	0	0	0	0	0	
45	AIYEGBUSI, Omotayo	0-1	0-1	0-0	0	0	0	0	0	0	0	0	0	
	Team				0	3	3							
	Totals	29-54	4-9	18-26	10	30	40	16	80	18	10	13	7	200
3FG	% 1st Half: 2-5 40.0% 2nd	half: 2	-26 46.2 -4 50.0 -18 72.2	% Gan	ne: 2 ne: ne: 1	4-9	44	.7% .4% .2%						Deadb tebou 3
Offic Tech	ials: Michael Stephens, Jeff Clark,	John Har	moton											

Score by periods	1st	2nd	Total
UNF	36	23	59
UCONN	41	39	80

 
 In
 Off
 2nd
 Fast

 Points
 Paint
 T/O
 Chance
 Break
 Bench

 UNF
 10
 9
 10
 6
 5

 UCONN
 40
 11
 12
 9
 22
 Score tied - 3 times. Lead changed - 1 time

Last FG - UNF 2nd-05:47, UCONN 2nd-04:28. Largest lead - UNF by 5 1st-18:53, UCONN by 21 2nd-03:18. UNF led for 03:02. UCONN led for 35:45. Game was tied for 01:13.

Gm 11	Friday, Dec. 23, 2016 XL Center, Hartford, Conn.	
	Auburn 70, UConn 67 (OT)	

AU	BURN 70 • 10-2														
			Total	3-Ptr		Reb	ooun	ds							
##	Player		FG-FGA	FG-FGA	FT-FTA	Off	Def	Tot	PF	TP	А	то	Blk	Stl	Min
03	PURIFOY, Danjel	f	1-10	1-6	2-2	2	13	15	2	5	1	1	0	0	44
50	WILEY, Austin	с	3-5	0-0	1-4	3	0	3	1	7	1	0	0	0	20
01	HARPER, Jared	q	8-17	1-5	5-6	0	5	5	1	22	5	3	0	4	33
05	HERON, Mustapha	q	5-22	1-5	4-5	3	5	8	2	15	0	1	0	0	36
23	LANG, TJ	g	1-4	1-3	0-1	2	0	2	1	3	0	0	0	0	24
0	SPENCER, Horace		0-0	0-0	0-0	0	0	0	1	0	0	1	1	0	3
14	DUNANS, T.J.		3-10	1-2	0-0	0	2	2	4	7	0	3	1	0	30
2	SMITH, LaRon		0-1	0-0	0-0	1	0	1	2	0	0	0	0	0	4
4	MCLEMORE, Anfernee		3-4	0-0	3-3	2	3	5	4	9	0	1	2	0	18
1	WADDELL, Devin		0-0	0-0	0-0	0	0	0	0	0	0	0	0	0	2
5	JOHNSON, Ronnie		1-3	0-1	0-0	0	0	0	0	2	0	0	0	0	11
	Team					6	4	10							
	Totals		25-76	5-22	15-21	19	32	51	18	70	7	10	4	4	225
FT															
	ONN 67 • 5-6		Total	3-Ptr			ooun								
JC	ONN 67 • 5-6			3-Ptr FG-FGA	FT-FTA					TP	A		Blk		Min
JC		f			FT-FTA 3-4		Def 7	Tot 9	3	6	<u>A</u>	<u>то</u> 0	Blk 0	1	Min 33
JC #	Player JACKSON, Vance FACEY, Kentan	f	FG-FGA 1-9 6-10	FG-FGA 1-8 0-0	3-4 3-4	Off 2 4	Def 7 10	Tot 9 14	3 3	6 15	1 1	0	0 4	1 0	33 42
JC # 5 2	Player JACKSON, Vance FACEY, Kentan BRIMAH, Amida		FG-FGA 1-9 6-10 2-2	FG-FGA 1-8 0-0 0-0	3-4 3-4 2-4	Off 2 4 0	Def 7 10 2	Tot 9 14 2	3 3 4	6 15 6	1 1 0	0 0 2	0 4 3	1 0 1	33 42 27
JC # 5 2 5	Player JACKSON, Vance FACEY, Kentan BRIMAH, Amida ADAMS, Jalen	f	FG-FGA 1-9 6-10 2-2 4-8	FG-FGA 1-8 0-0 0-0 1-2	3-4 3-4 2-4 0-0	Off 2 4 0	Def 7 10 2 0	Tot 9 14 2 0	3 3 4 3	6 15 6 9	1 1 0 2	0 0 2 1	0 4 3 0	1 0 1	33 42 27 19
JC # 5 2 5 2	Player JACKSON, Vance FACEY, Kentan BRIMAH, Amida ADAMS, Jalen PURVIS, Rodney	f	FG-FGA 1-9 6-10 2-2 4-8 5-22	FG-FGA 1-8 0-0 0-0 1-2 1-13	3-4 3-4 2-4 0-0 9-10	Off 2 4 0 0 2	Def 7 10 2 0 5	Tot 9 14 2 0 7	3 3 4 3 2	6 15 6 9 20	1 1 0 2 3	0 2 1 5	0 4 3 0 0	1 0 1 1	33 42 27 19 43
JC # 5 2 5 2 5 1	Player JACKSON, Vance FACEY, Kentan BRIMAH, Amida ADAMS, Jalen PURVIS, Rodney VITAL, Christian	f c g	FG-FGA 1-9 6-10 2-2 4-8 5-22 1-6	FG-FGA 1-8 0-0 0-0 1-2 1-13 1-5	3-4 3-4 2-4 0-0 9-10 0-0	Off 2 4 0 0 2 0	Def 7 10 2 0 5 4	Tot 9 14 2 0 7 4	3 4 3 2 5	6 15 6 9 20 3	1 1 0 2 3 4	0 2 1 5 2	0 4 3 0 0 2	1 0 1 1 1 0	33 42 27 19 43 35
JC *# 15 2 5 12 5 11 3	Player JACKSON, Vance FACEY, Kentan BRIMAH, Amida ADAMS, Jalen PURVIS, Rodney VITAL, Christian ENOCH, Steven	f c g	FG-FGA 1-9 6-10 2-2 4-8 5-22 1-6 4-7	FG-FGA 1-8 0-0 0-0 1-2 1-13 1-5 0-0	3-4 3-4 2-4 0-0 9-10 0-0 0-1	Off 2 4 0 2 0 2 0 2	Def 7 10 2 0 5 4 4	Tot 9 14 2 0 7 4 6	3 4 3 2 5 3	6 15 6 9 20 3 8	1 1 2 3 4 0	0 2 1 5 2 1	0 4 3 0 0 2 1	1 1 1 1 0 0	33 42 27 19 43 35 18
JC # 5 2 5 2 5 1 3	Player JACKSON, Vance FACEY, Kentan BRIMAH, Amida ADAMS, Jalen PURVIS, Rodney VITAL, Christian ENOCH, Steven DURHAM, Juwan	f c g	FG-FGA 1-9 6-10 2-2 4-8 5-22 1-6	FG-FGA 1-8 0-0 0-0 1-2 1-13 1-5	3-4 3-4 2-4 0-0 9-10 0-0	Off 2 4 0 2 0 2 0 2 1	Def 7 10 2 0 5 4 4 4 0	Tot 9 14 2 0 7 4 6 1	3 4 3 2 5	6 15 6 9 20 3	1 1 0 2 3 4	0 2 1 5 2	0 4 3 0 0 2	1 0 1 1 1 0	33 42 27 19 43 35
JC *# 15 2 5 12 5 11 3	Player JACKSON, Vance FACEY, Kentan BRIMAH, Amida ADAMS, Jalen PURVIS, Rodney VITAL, Christian ENOCH, Steven DURHAM, Juwan Team	f c g	FG-FGA 1-9 6-10 2-2 4-8 5-22 1-6 4-7 0-1	FG-FGA 1-8 0-0 0-0 1-2 1-13 1-5 0-0 0-0 0-0	3-4 3-4 2-4 0-0 9-10 0-0 0-1 0-2	Off 2 4 0 2 0 2 0 2 1 2	Def 7 10 2 0 5 4 4 4 0 1	Tot 9 14 2 0 7 4 6 1 3	3 4 3 2 5 3 1	6 15 6 9 20 3 8 0	1 0 2 3 4 0 0	0 2 1 5 2 1 0	0 4 3 0 0 2 1 0	1 0 1 1 0 0 0	33 42 27 19 43 35 18 8
JC *# 05 12 85 02 15 01 13	Player JACKSON, Vance FACEY, Kentan BRIMAH, Amida ADAMS, Jalen PURVIS, Rodney VITAL, Christian ENOCH, Steven DURHAM, Juwan	f c g	FG-FGA 1-9 6-10 2-2 4-8 5-22 1-6 4-7	FG-FGA 1-8 0-0 0-0 1-2 1-13 1-5 0-0	3-4 3-4 2-4 0-0 9-10 0-0 0-1	Off 2 4 0 2 0 2 0 2 1	Def 7 10 2 0 5 4 4 4 0	Tot 9 14 2 0 7 4 6 1	3 4 3 2 5 3 1	6 15 6 9 20 3 8	1 0 2 3 4 0 0	0 2 1 5 2 1	0 4 3 0 0 2 1 0	1 1 1 1 0 0	33 42 27 19 43 35 18
## 05 12 35 02 15 01 13 23 FG 3FG FT 0ffic ech	Player JACKSON, Vance FACEY, Kentan BRIMAH, Amida ADAMS, Jalen PURVIS, Rodney VITAL, Christian ENOCH, Steven DURHAM, Juwan Team Totals % 1st Half: 1-11 9,1% % 1st Half: 1-11 9,1% % 1st Half: 4-9 44.4%	f c g g 2nd 2nd 2nd 2nd 2nd	FG-FGA 1-9 6-10 2-2 4-8 5-22 1-6 4-7 0-1 23-65 1 half: 9- 9 half: 2- 1 half: 9- 9 half:	FG-FGA 1-8 0-0 0-0 1-2 1-13 1-5 0-0 0-0 4-28 24 37.5 13 15.4 10 90.0	3-4 3-4 2-4 0-0 9-10 0-0 0-1 0-2 17-25 % 0T: % 0T:	Off 2 4 0 2 0 2 0 2 1 2	Def 7 10 2 0 5 4 4 4 0 1 33 3 2 2	Tot 9 14 2 0 7 4 6 1 3	3 4 3 2 5 3 1 24 6 6 6 6	6 15 6 9 20 3 8 0	1 0 2 3 4 0 0 11 23- 4-2	0 2 1 5 2 1 0 11 65	0 4 3 0 2 1 0 10 35.49	1 1 1 0 0 0 4 % ℝ	33 42 27 19 43 35 18 8
JC *# 05 12 13 13 13 13 13 13 13 13 13 13	Player JACKSON, Vance FACEY, Kentan BRIMAH, Amida ADAMS, Jalen PURVIS, Rodney VITAL, Christian ENOCH, Steven DURHAM, Juwan Team Totals 3% 1st Haif: 13-36 36.1% 3% 1st Haif: 1-11 9.1% 5% 1st Haif: 4-9 44.4% ials: Michael Stephens, Doug	f c g g 2nd 2nd 2nd 2nd 2nd	FG-FGA 1-9 6-10 2-2 4-8 5-22 1-6 4-7 0-1 23-65 1 half: 9- 9 half: 2- 1 half: 9- 9 half:	FG-FGA 1-8 0-0 0-0 1-2 1-13 1-5 0-0 0-0 4-28 24 37.5 13 15.4 10 90.0	3-4 3-4 2-4 0-0 9-10 0-0 0-1 0-2 17-25 % 0T: % 0T:	Off 2 4 0 2 0 2 1 2 13 1-5 1-4	Def 7 10 2 0 5 4 4 4 0 1 33 3 2 2	Tot 9 14 2 0 7 4 6 1 3 46 0.0% 5.0%	3 4 3 2 5 3 1 24 6 6 6 6	6 15 6 9 20 3 8 0 0 67 ame: ame:	1 0 2 3 4 0 0 11 23- 4-2	0 2 1 5 2 1 0 11 65	0 4 3 0 2 1 0 10 35.49	1 1 1 0 0 0 4 % ℝ	33 42 27 19 43 35 18 8 225 Deadball ebounds
JC ## 05 12 35 12 35 12 35 12 35 12 35 12 35 12 35 12 35 12 35 12 35 12 13 23 FG 35FG FG 57FG 12 13 15 10 10 10 10 10 10 10 10 10 10	Player JACKSON, Vance FACEY, Kentan BRIMAH, Amida ADAMS, Jalen PURVIS, Rodney VITAL, Christian ENOCH, Steven DURHAM, Juwan Team Totals 3% 1st Half: 13-36 36.1% 3% 1st Half: 1-11 9.1% 5% 1st Half: 4-9 44.4% 1als: Michael Stephens, Doug nical fouls: AUBURN-None. U ndare:: 12051	f c g g 2nd 2nd 2nd 2nd 2nd 2nd 1st	FG-FGA 1-9 6-10 2-2 4-8 5-22 1-6 4-7 0-1 23-65 half: 9- half: 2- half: 9- ws, Joe Li N-None. 2nd OT	FG-FGA 1-8 0-0 1-2 1-13 1-5 0-0 0-0 4-28 -24 37.5 -13 15.4 -10 90.0 ndsay Total	3-4 3-4 2-4 0-0 9-10 0-0 0-1 0-2 17-25 % 0T: % 0T:	Off 2 4 0 2 0 2 1 2 13 1-5 1-4	Def 7 10 2 0 5 4 4 0 1 33 5 20 6	Tot 9 14 2 0 7 4 6 1 3 46 0.0% 5.0% 6.7%	3 3 4 3 2 5 3 1 2 4 6 6 6 6 6 6 6	6 15 6 9 20 3 8 0 67 67 ame: ame:	1 0 2 3 4 0 0 111 23 17 17 f	0 0 2 1 5 2 1 0 11 65 2 8 2 2 2 2 2 2 2 2 2 2 2 2 2	0 4 3 0 2 1 1 0 35.49 14.39 558.09	1 0 1 1 1 1 0 0 0 4 4 % R %	33 42 27 19 43 35 18 8 225 Deadball ebounds 5
FC 35 02 12 35 02 15 01 13 23 FC 35 6 7 7 7 7 7 7 7 7 7 7 7 7 7 7 7 7 7 7	Player JACKSON, Vance FACEY, Kentan BRIMAH, Amida ADAMS, Jalen PURVIS, Rodney VITAL, Christian ENOCH, Steven DURHAM, Juwan Team Totals 3% 1st Half: 13-36 36.1% 3% 1st Half: 1-11 9.1% 5% 1st Half: 4-9 44.4% 1als: Michael Stephens, Doug nical fouls: AUBURN-None. U ndare:: 12051	f c g g 2nd 2nd 2nd 2nd CON	FG-FGA 1-9 6-10 2-2 4-8 5-22 1-6 4-7 0-1 23-65 half: 9- half: 9- half: 9- ws, Joe Li N-None.	FG-FGA 1-8 0-0 1-2 1-13 1-5 0-0 0-0 4-28 -24 37.5 -15 -4-28 -24 37.5 -15 -0 -0 -0 -0 -0 -0 -0 -0 -0 -0	3-4 3-4 2-4 0-0 9-10 0-0 0-1 0-2 17-25 % 0T: % 0T:	Off 2 4 0 2 0 2 1 2 13 1-5 1-4	Def 7 10 2 0 5 4 4 4 0 1 33 3 2 2	Tot 9 14 2 0 7 4 6 1 3 46 0.0% 5.0% 6.7%	3 4 3 2 5 3 1 24 6 6 6 6 6 6 6	6 15 6 9 20 3 8 0 67 67 ame: ame:	1 0 2 3 4 0 0 11 23 4-2 17	0 0 2 1 5 2 1 0 11 65 2 8 2 2 2 2 2 2 2 2 2 2 2 2 2	0 4 3 0 2 1 1 0 35.49 14.39 58.09 Fate Brot	1 0 1 1 1 1 0 0 0 4 4 % R %	33 42 27 19 43 35 18 8 225 Deadball ebounds

Last FG - AU OT-00:27, UCONN OT-03:30. Largest lead - AU by 6 2nd-04:49, UCONN by 7 1st-11:57. AU led for 12:23. UCONN led for 30:05. Game was tied for 02:32.

Score tied - 5 times. Lead changed - 13 times.

#### Gm 13 Saturday, Dec. 31, 2016 Reynolds Center, Tulsa, Okla. Tulsa 61, UConn 59 (OT)

# UCONN 59 • 5-8 (0-2 AAC) Total 3-Ptr

υc	UNIN 59 • 5-8 (U-2 AA	~													
			Total	3-Ptr		Reb	oun	ds .							
+#	Player		FG-FGA	FG-FGA	FT-FTA	Off	Def	Tot	PF	TP	Α	то	Blk	Stl	Min
12	FACEY, Kentan	f	3-5	0-0	0-3	2	5	7	1	6	1	2	3	1	40
15	BRIMAH, Amida	с	3-8	0-0	2-3	4	5	9	3	8	0	4	6	0	37
01	VITAL, Christian	g	4-8	1-3	0-0	0	3	3	3	9	0	2	0	0	31
)2	ADAMS, Jalen	g	7-17	2-5	2-2	2	5	7	3	18	6	3	0	2	45
5	PURVIS, Rodney	g	4-13	3-8	1-1	0	4	4	1	12	1	2	0	1	42
)5	JACKSON, Vance		1-4	0-3	2-2	0	2	2	1	4	0	1	0	0	17
3	ENOCH, Steven		1-2	0-0	0-0	0	2	2	4	2	0	2	1	0	7
23	DURHAM, Juwan		0-0	0-0	0-0	0	0	0	2	0	0	0	0	0	6
	Team					3	2	5				1			
	Totals		23-57	6-19	7-11	11	28	39	18	59	8	17	10	4	225
FG	% 1st Half: 12-23 52.2%	2nc	half: 10	-27 37.0	% OT:	1-7	1	4.39	6 0	Same:	23-	57	40.49	6 E	Deadba
3FG	% 1st Half: 4-6 66.7%	2nc	i half: 1	-9 11.1	% OT:	1-4		5.0%		Same:	6-1	9	31.69	6 R	eboun
FT	% 1st Half: 0-0 0.0%	2nc	i half: 7	-9 77.8	1% OT:	0-2		0.0%	6 0	Same:	7-1	1	63.69	6	1

Rebounds

Total 3-Ptr

Tulsa 61 • 7-6 (1-0 AAC)

			Total	. 3-10			Jour	ius .							
##	Player		FG-FGA	FG-FGA	FT-FTA	Off	Def	Tot	PF	TP	Α	то	Blk	Stl	Min
00	ETOU, Junior	f	4-12	1-3	0-0	3	2	5	3	9	0	4	0	2	34
12	MAGNAY, Will	f	2-3	0-1	1-2	1	4	5	1	5	1	3	1	0	28
04	TAPLIN, Sterling	g	4-10	1-5	4-4	1	3	4	2	13	6	2	0	2	38
11	BIRT, Pat	g	4-12	2-10	3-4	0	1	1	2	13	1	1	0	2	39
13	WHEELER, Jaleel	g	2-9	0-1	2-3	0	5	5	0	6	0	0	0	1	30
01	IGBANU, Martins		3-5	0-0	2-2	3	4	7	2	8	0	1	0	0	22
02	HAITH, Corey		0-0	0-0	0-0	0	0	0	0	0	0	0	0	0	1
05	KORITA, Lawson		1-3	1-3	0-0	0	0	0	1	3	0	0	0	0	14
14	EDOGI, TK		0-0	0-0	0-0	0	0	0	1	0	0	0	0	0	4
32	HENDERSON, Corey		2-7	0-3	0-0	0	2	2	2	4	1	0	0	0	15
	Team					4	5	9							
	Totals		22-61	5-26	12-15	12	26	38	14	61	9	11	1	7	225
FC	6 % 1st Half: 10-27 37.0%	2nc	half: 10	-29 34.5	5% OT:	2-5	5 4	0.0%	6 0	iame:	22-	61	36.19	6 E	Deadba
3FC	6 % 1st Half: 3-14 21.4%	2nc	half: 2	10 20.0		0-2	2	0.0%	6 0	iame:	5-2	26	19.29	6 R	ebound
F1	6 % 1st Half: 4-4 100.0	2nc	i half: 7	-9 77.8	3% OT:	1-2	2 5	0.0%	6 6	iame:	12-	15	80.0%	6	2
Offic	cials: Gary Maxwell, Peter Juze	nas	, Kipp Kis	singer											

issinge Technical fouls: UCONN-None. Tulsa-None.

Score by periods	1st	2nd	ОТ	Total		In	Off	2nd	Fast	
UCONN	28	28	3	59	Points	Paint	T/O	Chance	Break	Bench
Tulsa	27	29	5	61	UCONN TLS	24 28	16	8	4	6 15
Last FG - UCONN OT-02:45, TLS O Largest lead - UCONN by 7 2nd-16 UCONN led for 25:53 TLS led for 1	:11, TI	S by 5						l - 10 tim iged - 13		

Largest lead - UCONN by 7 2nd-16:11, TLS by 5 2nd-07:53. UCONN led for 25:53. TLS led for 11:17. Game was tied for 07:46.

#### Gm 12 Wednesday, Dec. 28 2016 XL Center, Hartford, Conn. Houston 62, UConn 46

#### HOUSTON 62 • 10-3, 1-0 AAC

##			Total	3-Ptr		Ret	oun	ds							
	Player		FG-FGA	FG-FGA	FT-FTA	Off	Def	Tot	PF	TP	А	то	Blk	Stl	Min
00		F	4-7	0-2	2-2	0	2	2	2	10	1	1	1	0	35
33	MEYER, Kyle		1-1	0-0	0-0	0	2	2	2	2	0	0	1	2	21
21	DOTSON, Damyean		3-7	1-5	3-4	1	5	6	0	10	2	0	Ó	2	29
25	ROBINSON, Jr., Galen		4-7	1-3	0-0	1	4	5	1	9	3	2	0	0	31
32	GRAY, Rob	<u> </u>	9-15	2-6	0-1	1	2	3	4	20	1	3	0	2	31
01	DUPREE, Xavier	1	0-1	0-0	0-0	0	0	0	1	0	1	0	0	0	3
03	BROOKS, Armoni	Т	0-1	0-1	0-0	Ő	1	1	0	0	0	1	Ő	0	3
05	DUNNIGAN, Morris		0-0	0-0	0-0	0	1	1	1	0	0	0	0	0	3
12	VANBECK, Wes	Т	3-7	1-3	0-0	0	0	0	1	7	1	Ő	Ő	0	28
13	NKALI, Bertrand		0-0	0-0	4-4	0	1	1	1	4	0	0	1	1	16
10	Team	Т	00	00		1	3	4			0	1			10
	Totals	+	24-46	5-20	9-11	4	21	25	13	62	9	8	3	7	200
	T % 1st Half: 4-4 100.0 2r	nd		-7 71.4	% Gan		9-11		.8%						1
			Total	3-Ptr			oun								
##	Player			FG-FGA			Def	_		TP		TO	Blk	Stl	Min
05		F	4-8	3-6	1-2	1	1	2	2	12	5	2	0	0	37
12		F	1-7	0-0	2-2	4	3	7	2	4	0	2	0	0	36
35	BRIMAH, Amida	:	1-4	0-0	1-2	1	2	3	4	3	0	1	0	0	14
01	VITAL, Christian	1	5-11	4-8	1-2	1	4	5	1	15	4	3	0	3	40
15	PURVIS, Rodney	1	5-16	1-7	1-1	0	5	5	2	12	3	2	0	0	40
13	ENOCH, Steven		0-1	0-0	0-0	1	3	4	2	0	0	3	0	0	22
23	DURHAM, Juwan		0-1	0-0	0-0	0	0	0	0	0	0	0	0	0	11
							1								
	Totals		16-48												
Totals         16-48         8-21         6-9         11         19         30         13         46         12         13         0         3         200           FG % 1st Half:         3-21         14.3%         2nd half:         13-27         48.1%         Game:         16-48         33.3%         Deadball           FG % 1st Half:         1-6         16.7%         2nd half:         7.15         46.7%         Game:         6-48         33.3%         Deadball         Deadball           FG % 1st Half:         1-6         7.14%         2nd half:         7.15         46.7%         Game:         6-9         66.7%         3															
3F0 F Offi	G % 1st Half: 1-6 16.7% 2r T % 1st Half: 5-7 71.4% 2r cials: Rick Crawford, Olandis Poo	nd nd le,	half: 13 half: 7- half: 1 Bill Jaco	-27 48.1 -15 46.7 -2 50.0 bson	% Gan % Gan	ne: 1 ne: 1	6-48 8-21	33 38	.3%	46	12	13	0		Deadball ebounds
3F0 F Offi Tec Atte	3 % 1st Half:       1-6       16.7%       2r         T % 1st Half:       5-7       71.4%       2r         cials:       Rick Crawford, Olandis Poo       None. UC         hnical fouls:       HOUSTON-None. UC         andance:       11538	nd Ie,	half: 13 half: 7- half: 1 Bill Jaco	-27 48.1 -15 46.7 -2 50.0 bson	% Gan % Gan	ne: 1 ne: 1	6-48 8-21	33 38	.3% .1% .7%				-	R	Deadball ebounds
3F0 F Offi Tec Atte	3 % 1st Half:         1-6         16.7%         2r           T % 1st Half:         5-7         71.4%         2r           clals:         Rick Crawford, Olandis Poo         Nnical fouls:         HOUSTON-None. UC           endance:         11538         1538         1538	nd le, Of	half: 13 half: 7- half: 1 Bill Jaco	-27 48.1 -15 46.7 -2 50.0 bson	% Gan % Gan	ne: 1 ne: 1	6-48 8-21 6-9 Point	33 38 66	.3% .1% .7% In Paint	01 T/	ff C	2nd	Fa e Bro	I R Ist	Deadball ebounds 3 Bench
3F0 F Offi Tec Atte	3 % 1st Half:       1-6       16.7%       2r         T % 1st Half:       5-7       71.4%       2r         cials:       Rick Crawford, Olandis Poo       None. UC         hnical fouls:       HOUSTON-None. UC         andance:       11538	nd nd le,	half: 13 half: 7- half: 1 Bill Jaco NN-None: 2nd To 26 <b>6</b>	-27 48.1 -15 46.7 -2 50.0 bson	% Gan % Gan	ne: 1 ne: 1	6-48 8-21 6-9	33 38 66	.3% .1% .7%	0	ff O C	2nd	Fa Bro	I R	Deadball tebounds 3

Last FG - HOU 2nd-00:34, UCONN 2nd-01:01. Largest lead - HOU by 26 2nd-19:35, UCONN None. HOU led for 38:16. UCONN led for 00:00. Game was tied for 01:44.

#### Gm 14 Thursday, Jan. 5, 2017 FedExForum, Memphis, Tenn. Memphis 70, UConn 61

#### UCONN 61 • 5-9 0-3 America

UC	CONN 61 ● 5-9, 0-3 An	neri	ca												
			Total	3-Ptr		Rel	bour	ds							
##	Player		FG-FGA	FG-FGA	FT-FTA	Off	Def	Tot	PF	TP	Α	то	Blk	Stl	Min
12	FACEY, Kentan	f	4-6	0-0	0-0	2	7	9	2	8	1	4	1	1	33
35	BRIMAH, Amida	с	4-7	0-0	1-2	5	10	15	2	9	0	1	2	0	28
01	VITAL, Christian	g	0-5	0-3	2-2	0	4	4	2	2	1	3	0	0	19
02	ADAMS, Jalen	g	3-14	0-4	0-0	0	3	3	3	6	8	4	0	1	40
15	PURVIS, Rodney	g	5-19	2-9	2-3	2	4	6	1	14	2	1	0	1	40
05	JACKSON, Vance		5-8	2-4	2-3	3	1	4	1	14	0	1	0	0	22
13	ENOCH, Steven		2-4	0-0	0-0	1	1	2	2	4	0	0	0	0	6
23	DURHAM, Juwan		2-3	0-0	0-0	4	1	5	1	4	0	1	1	0	12
	Team					1	0	1							
	Totals		25-66	4-20	7-10	18	31	49	14	61	12	15	4	3	200
F	3 % 1st Half: 1-8 12.5% T % 1st Half: 3-4 75.0%	2nd	d half: 4	-12 25.0 -6 66.7			4-20 7-10		.0% .0%					F	ebound 1
Me	emphis 70 • 11-4, 1-1	Am													
			Total	3-Ptr			bour								
##	Player		-	FG-FGA		-	Def			TP			Blk		
01	Lawson, Dedric	f	6-15	0-3	3-5	2	9	11	1	15	6	1	1	3	36
02	Rivers, Jimario	f	7-9	0-1	2-3	2	0	2	4	16	0	0	0	0	24
00	Lawson, K.J.	g	3-13	1-2	2-2	1	2	3	2	9	4	1	0	1	39
03	Martin, Jeremiah	g	1-5	1-3	0-2	0	2	2	2	3	5	0	0	3	39
05	Crawford, Markel	g	9-12	1-1	0-0	1	7	8	1	19	2	2	0	2	36
04	Clergeot, Keon		0-0	0-0	0-0	0	1	1	0	0	1	0	0	1	5
12	Randall,Craig		3-7	2-6	0-0	0	1	1	2	8	0	0	0	1	21
	Team				- 10	0	0	0		-	10				
	Totals		29-61	5-16	7-12	6	22	28	12	70	18	4	1	11	200
3FC F1	3 % 1st Half: 14-29 48.3% 3 % 1st Half: 3-10 30.0% 7 % 1st Half: 1-2 50.0% clals: John Higgins, Tony Gree	2nd 2nd	d half: 2 d half: 6	i-32 46.9 1-6 33.3 -10 60.0	3% Gan		29-61 5-16 7-12	31	.5% .3% .3%						Deadba tebound 0,3
Tecl Atte	hnical fouls: UCONN-None. M endance: 10227	empt	nis-None.												
		1st		otal			Poin	te	In Paint	0 T/		2nd Chanc		ast eak	Bench
		24		51			UCO	NN	36	7	- ·	17		lo 0	22
Mer	mphis	32	38	70			MEN		40	1	2	8	1	6	8

wemp	115			32	30	70	
Last FG	- UCONN 2	2nd-00:07	7, MEM :	2nd-01	:05.		
	lead - UCC						
UCONN	led for 05:	14. MEM	led for 3	30:28.	Game	was tied	for 04:18.

# Points Paint T/O Charce Break Bench UCONN 36 7 17 10 22 MEM 40 12 8 16 8 Score tied - 6 times. Lead changed - 4 times.

Score tied - 1 time. Lead changed - 0 times

	Sm 15			Jan. 8 <b>n 64</b>					r, Ha	artfo	ord,	Co	nn.		
		_	0011		, 00		•								
uc	F 49 ● 12-4, 3-1 AAC														
			Total	3-Ptr		Reb	oun	ds							
Ŧ#	Player			FG-FGA	FT-FTA	Off			PF	тр	А	то	Blk	Stl	Min
00	EFIANAYI, Tank	f	0-3	0-1	0-0	2	2	4	1	0	2	1	0	0	24
3	DAVIS, A.J.	f	1-7	0-2	0-2	0	2	2	3	2	1	1	0	1	25
24	FALL, Tacko	c	0-1	0-0	0-0	1	2	3	2	0	0	4	4	0	25
01	TAYLOR, B.J.	q	7-17	2-4	2-5	0	3	3	0	18	1	0	0	2	38
12	WILLIAMS, Matt	g	3-11	3-9	2-4	1	6	7	2	11	1	1	0	0	39
05	MUMIN, Djordjije		2-2	2-2	0-0	0	0	0	0	6	0	0	0	0	1
14	BANYARD, Nick		3-7	2-3	0-0	2	0	2	3	8	1	4	0	0	28
21	BROWN, Chad		1-3	0-0	2-6	3	5	8	1	4	0	3	1	0	18
51	LAING, Nathan		0-0	0-0	0-0	0	0	0	0	0	2	0	0	0	2
	Team					4	1	5							
	Totals		17-51	9-21	6-17	13	21	34	12	49	8	14	5	3	200
3F0	G % 1st Half:         6-28         21.4%           G % 1st Half:         3-11         27.3%           T % 1st Half:         3-9         33.3%	2nc	half: 6-	-23 47.8 -10 60.0 I-8 37.5	% Gan		7-51 9-21 5-17	42	.3% .9% .3%						Deadball Sebounds 3
υc	ONN 64 • 6-9, 1-3 AA	С													
			Total	3-Ptr		Reb	oun								
								as							
1.#	Player		FG-FGA	FG-FGA	FT-FTA				PF	тр	А	то	Blk	StI	Min
	Player JACKSON, Vance	f	FG-FGA 4-6	FG-FGA 2-2	FT-FTA 1-2	Off 1	Def		PF 2	TP 11	A 2	<u>то</u> 0		Stl 0	Min 31
05	JACKSON, Vance	f				Off	Def 3	Tot	2	11	2	0	0	0	Min 31 37
05 12		f f c	4-6	2-2	1-2	Off 1	Def	Tot 4							31
05 12 35	JACKSON, Vance FACEY, Kentan	f c	4-6 4-9	2-2 0-0	1-2 0-0	Off 1 4	Def 3 5	Tot 4 9	2 1	11 8	2 2	0 2	0 1	0	31 37
05 12 35 02	JACKSON, Vance FACEY, Kentan BRIMAH, Amida ADAMS, Jalen	f c g	4-6 4-9 3-5	2-2 0-0 0-0	1-2 0-0 3-4	Off 1 4 1	Def 3 5 5	Tot 4 9 6	2 1 3	11 8 9	2 2 0	0 2 0	0 1 5	0 0 0	31 37 29
05 12 35 02 15	JACKSON, Vance FACEY, Kentan BRIMAH, Amida	f c	4-6 4-9 3-5 5-13	2-2 0-0 0-0 0-3	1-2 0-0 3-4 0-0	Off 1 4 1 0	Def 3 5 5 5	Tot 4 9 6 5	2 1 3 2	11 8 9 10	2 2 0 7	0 2 0 6	0 1 5 0	0 0 0 3	31 37 29 33
05 12 35 02 15 01	JACKSON, Vance FACEY, Kentan BRIMAH, Amida ADAMS, Jalen PURVIS, Rodney	f c g	4-6 4-9 3-5 5-13 7-13	2-2 0-0 0-0 0-3 3-7	1-2 0-0 3-4 0-0 0-0	Off 1 4 1 0 0	Def 3 5 5 5 5 4	Tot 4 9 6 5 4	2 1 3 2 5	11 8 9 10 17	2 2 0 7 2	0 2 0 6 0	0 1 5 0 0	0 0 3 1	31 37 29 33 33
05 12 35 02 15 01 13	JACKSON, Vance FACEY, Kentan BRIMAH, Amida ADAMS, Jalen PURVIS, Rodney VITAL, Christian	f c g	4-6 4-9 3-5 5-13 7-13 2-6	2-2 0-0 0-0 0-3 3-7 1-4	1-2 0-0 3-4 0-0 0-0 0-0	Off 1 4 1 0 0 0	Def 3 5 5 5 4 1	Tot 4 9 6 5 4 1	2 1 3 2 5 3	11 8 9 10 17 5	2 2 0 7 2 1	0 2 0 6 0 0	0 1 5 0 0 0	0 0 3 1	31 37 29 33 33 18
05 12 35 02 15 01 13 23	JACKSON, Vance FACEY, Kentan BRIMAH, Amida ADAMS, Jalen PURVIS, Rodney VITAL, Christian ENOCH, Steven	f c g	4-6 4-9 3-5 5-13 7-13 2-6 0-0	2-2 0-0 0-0 3-7 1-4 0-0	1-2 0-0 3-4 0-0 0-0 0-0 0-0	Off 1 4 1 0 0 0 0	Def 3 5 5 5 4 1	Tot 4 9 6 5 4 1	2 1 3 2 5 3 2	11 8 9 10 17 5 0	2 2 0 7 2 1 0	0 2 0 6 0 0 0	0 1 5 0 0 0 0	0 0 3 1 1 0	31 37 29 33 33 18 3
05 12 35 02 15 01 13 23 24	JACKSON, Vance FACEV, Kentan BRIMAH, Amida ADAMS, Jalen PURVIS, Rodney VITAL, Christian ENOCH, Steven DURHAM, Juwan	f c g	4-6 4-9 3-5 5-13 7-13 2-6 0-0 2-3	2-2 0-0 0-0 0-3 3-7 1-4 0-0 0-0	1-2 0-0 3-4 0-0 0-0 0-0 0-0 0-0	Off 1 4 1 0 0 0 0 0 2	Def 3 5 5 4 1 1 2	Tot 4 9 6 5 4 1 1 4	2 1 3 2 5 3 2 2	11 8 9 10 17 5 0 4	2 2 7 2 1 0 1	0 2 0 6 0 0 0 0 1	0 1 5 0 0 0 0 0 0	0 0 3 1 1 0	31 37 29 33 33 18 3 8
05 12 35 02 15 01 13 23 24 31	JACKSON, Vance FACEY, Kentan BRIMAH, Amida ADAMS, Jalen PURVIS, Rodney VITAL, Christian ENOCH, Steven DURHAM, Juwan FOXEN, Christian	f c g	4-6 4-9 3-5 5-13 7-13 2-6 0-0 2-3 0-1	2-2 0-0 0-0 0-3 3-7 1-4 0-0 0-0 0-1	1-2 0-0 3-4 0-0 0-0 0-0 0-0 0-0 0-0	Off 1 4 1 0 0 0 0 0 2 0	Def 3 5 5 5 4 1 1 2 0	Tot 4 9 6 5 4 1 1 4 0	2 1 3 2 5 3 2 2 2 0	11 8 9 10 17 5 0 4 0	2 2 7 2 1 0 1 0	0 2 0 6 0 0 0 1 0	0 1 5 0 0 0 0 0 0 0	0 0 3 1 1 0 1 0	31 37 29 33 33 18 3 8 2
05 12 35 02 15 01 13 23 24 31 33	JACKSON, Vance FACEY, Kentan BRIMAH, Amida ADAMS, Jalen PURVIS, Rodney VITAL, Christian ENOCH, Steven DURHAM, Juwan FOXEN, Christian NOYES, Mike	f c g	4-6 4-9 3-5 5-13 7-13 2-6 0-0 2-3 0-1 0-0	2-2 0-0 0-3 3-7 1-4 0-0 0-0 0-1 0-0	1-2 0-0 3-4 0-0 0-0 0-0 0-0 0-0 0-0 0-0	Off 1 4 1 0 0 0 0 2 0 0 0	Def 3 5 5 4 1 1 2 0 0 1 0	Tot 4 9 6 5 4 1 1 4 0 0	2 1 3 2 5 3 2 2 0 0	11 8 9 10 17 5 0 4 0 0	2 2 7 2 1 0 1 0 0	0 2 0 6 0 0 0 1 0 0	0 1 5 0 0 0 0 0 0 0 0 0	0 0 3 1 1 0 1 0 0	31 37 29 33 33 18 3 8 2 2 2
05 12 35 02 15 01 13 23 24 31 33	JACKSON, Vance FACEY, Kentan BRIMAH, Amida ADAMS, Jalen PURVIS, Rodney VITAL, Christian ENOCH, Steven DURHAM, Juwan FOXEN, Christian NOYES, Mike LOMOTEY, Restinel	f c g	4-6 4-9 3-5 5-13 7-13 2-6 0-0 2-3 0-1 0-0 0-0	2-2 0-0 0-3 3-7 1-4 0-0 0-0 0-1 0-0 0-0	1-2 0-0 3-4 0-0 0-0 0-0 0-0 0-0 0-0 0-0 0-0 0-0	Off 1 4 1 0 0 0 0 2 0 0 0 0 0 0 0 0 1	Def 3 5 5 4 1 1 2 0 0 1	Tot 4 9 6 5 4 1 1 4 0 0 1	2 1 3 2 5 3 2 2 0 0 0	11 8 9 10 17 5 0 4 0 0 0	2 2 7 2 1 0 1 0 0 0 0	0 2 0 6 0 0 0 1 0 0 0	0 1 5 0 0 0 0 0 0 0 0 0 0 0	0 0 3 1 1 0 1 0 0 0	31 37 29 33 33 18 3 8 2 2 2 2
D5 12 35 D2 15 D1 13 23 24 31 33	JACKSON, Vance FACEY, Kentan BRIMAH, Amida ADAMS, Jalen PURVIS, Rodney VITAL, Christian ENOCH, Steven DURHAM, Juwan FOXEN, Christian NOYES, Mike LOMOTEY, Restinel AIYEGBUSI, Omotayo	f c g	4-6 4-9 3-5 5-13 7-13 2-6 0-0 2-3 0-1 0-0 0-0	2-2 0-0 0-3 3-7 1-4 0-0 0-0 0-1 0-0 0-0	1-2 0-0 3-4 0-0 0-0 0-0 0-0 0-0 0-0 0-0 0-0	Off 1 4 1 0 0 0 0 0 2 0 0 0 0 0 0 0 0	Def 3 5 5 4 1 1 2 0 0 1 0	Tot 4 9 6 5 4 1 1 4 0 0 1 0	2 1 3 2 5 3 2 2 0 0 0	11 8 9 10 17 5 0 4 0 0 0	2 2 7 2 1 0 1 0 0 0 0	0 2 0 6 0 0 1 0 0 0 0 0 0	0 1 5 0 0 0 0 0 0 0 0 0 0 0	0 0 3 1 1 0 1 0 0 0	31 37 29 33 33 18 3 8 2 2 2 2
3F0 F Offi Tec	JACKSON, Vance FACEY, Kentan BRIMAH, Amida ADAMS, Jalen PURVIS, Rodney VITAL, Christian ENOCH, Steven DURHAM, Juwan FOXEN, Christian NOYES, Mike LOMOTEY, Restinel AIYEGBUSI, Omotayo Team Totals 3% tst Half: 15-32 46.9% 3% tst Half: 15-9 55.6% 7% 1st Half: 0-0 0.0% class: Olandis Poole, Lee Cass	f c g g g 2nc 2nc 2nc 2nc	4-6 4-9 3-5 5-13 7-13 2-6 0-0 2-3 0-1 2-3 0-0 0-0 0-0 0-0 0-1 27-57 Half: 12 Half: 12 Half: 12 Half: 4 eff Clark	2-2 0-0 0-3 3-7 1-4 0-0 0-0 0-1 0-0 0-1 0-0 0-1 6-18	1-2 0-0 3-4 0-0 0-0 0-0 0-0 0-0 0-0 0-0 0-0 0-0 4-6	Off 1 4 1 0 0 0 0 0 0 0 0 0 0 0 0 0	Def 3 5 5 5 4 1 1 2 0 0 1 0 2 29 7-57	Tot 4 9 6 5 4 1 1 1 4 0 0 1 0 3 3 8 7 47 33	2 1 3 2 5 3 2 2 0 0 0 0	11 8 9 10 17 5 0 4 0 0 0 0	2 2 7 2 1 0 1 0 0 0 0	0 2 0 6 0 0 0 1 0 0 0 0 2	0 1 5 0 0 0 0 0 0 0 0 0 0	0 0 3 1 1 0 0 0 0 0 0 0	31 37 29 33 33 18 3 8 2 2 2 2 2 2 2
05 12 35 02 15 01 13 23 24 31 33 45 F( 3F( F Offi Tec	JACKSON, Vance FACEY, Kentan BRIMAH, Amida ADAMS, Jalen PURVIS, Rodney VITAL, Christian ENOCH, Steven DURHAM, Juwan FOXEN, Christian NOYES, Mike LOMOTEY, Restinel AIYEGBUSI, Omotayo Team Totals 3% 1st Haft: 15-32 46.9% 3% 1st Haft: 5-9 55.6% 5% 1st Haft: 0-0 0.0%	f c g g g 2nc 2nc 2nc 2nc	4-6 4-9 3-5 5-13 7-13 2-6 0-0 2-3 0-1 2-3 0-0 0-0 0-0 0-0 0-1 27-57 Half: 12 Half: 12 Half: 12 Half: 4 eff Clark	2-2 0-0 0-3 3-7 1-4 0-0 0-1 0-0 0-1 0-0 0-1 0-1 0-1 8-25 48.0 -9 11.1	1-2 0-0 3-4 0-0 0-0 0-0 0-0 0-0 0-0 0-0 0-0 0-0 4-6	Off 1 4 1 0 0 0 0 0 0 0 0 0 0 0 0 0	Def 3 5 5 5 4 1 1 2 0 0 1 0 2 29 7-57 5-18	Tot 4 9 6 5 4 1 1 1 4 0 0 1 0 3 3 8 7 47 33	2 1 3 2 5 3 2 2 0 0 0 0 0 0 20 .4% .3%	11 8 9 10 17 5 0 4 0 0 0 0	2 2 7 2 1 0 1 0 0 0 0	0 2 0 6 0 0 0 1 0 0 0 0 2	0 1 5 0 0 0 0 0 0 0 0 0 0	0 0 3 1 1 0 0 0 0 0 0 0	31 37 29 33 33 18 3 8 2 2 2 2 2 2 2 2 2 2 2 00 Decadball ebounds
05 12 35 02 15 01 13 23 24 31 33 45 F( 3F( F) Offi Tec Atte	JACKSON, Vance FACEY, Kentan BRIMAH, Amida ADAMS, Jalen PURVIS, Rodney VITAL, Christian ENOCH, Steven DURHAM, Juwan FOXEN, Christian NOYES, Mike LOMOTEY, Restinel AIYEGBUSI, Omotayo Team Totals 3 % 1st Half: 15-32 46.9% 3 % 1st Half: 5-9 55.6% 7 % 1st Half: 0-0 0.0% 1 \$ % 1st Half: 0-0 0.0%	f c g g g 2nc 2nc 2nc 2nc ell, Jr	4-6 4-9 3-5 5-13 7-13 2-6 0-0 2-3 0-1 0-0 0-1 0-0 0-1 27-57 Half: 12 Half: 1 half: 4 half: 4 half: 4 half: 4	2-2 0-0 0-3 3-7 1-4 0-0 0-1 0-0 0-1 0-0 0-1 0-1 6-18 2-25 48.0 -9 11.1 -6 66.7	1-2 0-0 3-4 0-0 0-0 0-0 0-0 0-0 0-0 0-0 0-0 0-0 4-6	Off 1 4 1 0 0 0 0 0 0 0 0 0 0 0 0 0	Def 3 5 5 5 4 1 1 2 0 0 1 0 2 29 7-57 5-18	Tot 4 9 6 5 4 1 1 1 4 0 0 1 0 3 3 8 7 47 33	2 1 3 2 5 3 2 2 0 0 0 0 0 0 0 0 20 .4% .3% .7%	11 8 9 10 17 5 0 4 0 0 0 0 0 64	2 2 0 7 2 1 0 0 0 0 0 0	0 2 0 6 0 0 0 1 0 0 0 2 11	0 1 5 0 0 0 0 0 0 0 0 0 0 6	0 0 3 1 1 0 0 0 0 0 0 0 0	31 37 29 33 33 18 3 8 2 2 2 2 2 2 2 2 2 2 2 00 Decadball ebounds
05 12 35 02 15 01 13 23 24 31 33 45 45 F( 3F( F) Offi Teck	JACKSON, Vance FACEY, Kentan BRIMAH, Amida ADAMS, Jalen PURVIS, Rodney VITAL, Christian ENOCH, Steven DURHAM, Juwan FOXEN, Christian NOYES, Mike LOMOTEY, Restinel AIYEGBUSI, Omotayo Team Totals 3% 1st Half: 15-32 46.9% 3% 1st Half: 5-9 55.6% 1% 1st Half: 5-9 0.0% ciais: Olandis Poole, Lee Cass hnical fouls: UCF-None. UCON indance: 8163	f c g g g 2nc 2nc 2nc 2nc	4-6 4-9 3-5 5-13 7-13 2-6 0-0 2-3 0-1 0-0 0-1 27-57 1 half: 12 1 half: 12 1 half: 4 eff Clark one.	2-2 0-0 0-3 3-7 1-4 0-0 0-1 0-0 0-1 0-0 0-1 0-1 0-1 8-25 48.0 -9 11.1	1-2 0-0 3-4 0-0 0-0 0-0 0-0 0-0 0-0 0-0 0-0 0-0 4-6	Off 1 4 1 0 0 0 0 0 0 0 0 0 0 0 0 0	Def 3 5 5 5 4 1 1 2 0 0 1 0 2 9 7-57 5-18 4-6 Point	Tot 4 9 6 5 4 1 1 1 4 0 0 1 1 0 3 3 8 47 33 66	2 1 3 2 5 3 2 2 0 0 0 0 0 0 0 0 200 .4% .3% .7%	11 8 9 10 17 5 0 4 0 0 0 0 64	2 2 7 2 1 0 1 0 0 0 0 0 15	0 2 0 6 0 0 0 0 1 0 0 0 2 11	0 1 5 0 0 0 0 0 0 0 0 0 0 0 0 0 0 0 0 0	0 0 3 1 1 0 0 0 0 0 0 0 0 0 0 0 0 0 0 0	31 37 29 33 33 18 3 3 2 2 2 2 2 2 2 2 2 2 2 2 2 2 2 2 2
05 12 35 02 15 01 13 23 24 31 33 45 F( 3F( F) Offi Tecl Atte Sco	JACKSON, Vance FACEY, Kentan BRIMAH, Amida ADAMS, Jalen PURVIS, Rodney VITAL, Christian ENOCH, Steven DURHAM, Juwan FOXEN, Christian NOYES, Mike LOMOTEY, Restinel AIYEGBUSI, Ormotayo Team Totals 5% Ist Half: 15-32 46.9% 3% Ist Half: 5-9 55.6% 7% Ist Half: 0-0 0.0% cials: Olandis Poole, Lee Casss Innical fous: UCF-None. UCON Indiance: 8163 F	f c g g 2nc 2nc 2nc 2nc ell, Jr N-Nc	4-6 4-9 3-5 5-13 7-13 2-6 0-0 2-3 0-1 0-0 0-0 0-1 27-57 4 half: 12 1 half: 12 1 half: 14 half: 4 eff Clark one. 2nd Tc 31	2-2 0-0 0-0 0-3 3-7 1-4 0-0 0-1 0-0 0-1 0-0 0-1 6-18 2-25 48.0 -9 11.1 -6 66.7	1-2 0-0 3-4 0-0 0-0 0-0 0-0 0-0 0-0 0-0 0-0 0-0 4-6	Off 1 4 1 0 0 0 0 0 0 0 0 0 0 0 0 0	Def 3 5 5 5 4 1 1 2 0 1 0 2 29 7-57 5-18 4-6	Tot 4 9 6 5 4 1 1 4 0 0 1 0 3 38 47 338 66	2 1 3 2 5 3 2 2 2 0 0 0 0 0 0 0 0 0 0 20 .4% .3% .7%	11 8 9 10 17 5 0 4 0 0 0 64	2 2 7 2 1 0 0 0 0 0 0 15	0 2 6 0 0 0 1 0 0 0 2 11	0 1 5 0 0 0 0 0 0 0 0 0 0 6	0 0 3 1 1 0 0 0 0 0 0 0 0 0 0 0 0 0 0 0	31 37 29 33 33 18 3 3 18 2 2 2 2 2 2 2 2 2 2 2 2 2 0 0 0 0 0 0

Gm 17 Saturday. Jan. 14, 2017 Verizon Center, Washington, D.C. Georgetown 72, UConn 69

UCONN 69 • 7-10													
	Total	3-Ptr		Ret	oun	ds							
## Player	FG-FGA	FG-FGA	FT-FTA	Off	Def	Tot	PF	TP	Α	то	Blk	Stl	Min
05 JACKSON, Vance f	5-9	3-5	0-0	1	0	1	4	13	3	1	0	1	36
12 FACEY, Kentan f	3-4	0-0	4-5	1	5	6	3	10	2	1	1	1	34
35 BRIMAH, Amida c	0-1	0-0	3-4	0	3	3	5	3	0	1	1	0	6
02 ADAMS, Jalen g	7-14	3-5	5-6	0	4	4	1	22	9	3	1	0	40-
15 PURVIS, Rodney g	4-12	1-5	0-0	0	2	2	3	9	1	2	0	0	32
01 VITAL, Christian	2-5	1-3	0-0	0	3	3	1	5	0	0	0	0	17
13 ENOCH, Steven	2-6	0-0	3-4	0	1	1	2	7	0	1	2	1	27
23 DURHAM, Juwan	0-0	0-0	0-0	0	3	3	0	0	0	0	1	0	8
Team				3	0	3							
Totals	23-51	8-18	15-19	5	21	26	19	69	15	9	6	3	200
3FG % 1st Half: 6-12 50.0% 2n	d half: 11 d half: 2 d half: 12	-6 33.3	3% Gan		3-51 8-18 5-19	44	.1% .4% .9%						Deadball ebounds 2
Georgetown 72 • 10-8													
	Total	3-Ptr		Ret	oun	ds							
## Player	FG-FGA	FG-FGA	FT-FTA	Off	Def	Tot	PF	TP	Α	TO	Blk	Stl	Min
24 DERRICKSON, Marcus f	3-10	1-7	1-2	2	4	6	4	8	6	2	0	0	31
42 HAYES, Bradley c	0-0	0-0	0-0	0	1	1	1	0	0	0	0	0	6

##	Player		FG-FGA	FG-FGA	FI-FIA	Off	Der	101	PF	IP	A	10	BIK	Sti	IVIIN
24	DERRICKSON, Marcus	f	3-10	1-7	1-2	2	4	6	4	8	6	2	0	0	31
42	HAYES, Bradley	с	0-0	0-0	0-0	0	1	1	1	0	0	0	0	0	6
00	PEAK, LJ	g	7-15	2-5	5-5	2	5	7	2	21	4	2	0	1	37
04	MOSELY, Jagan	g	2-5	1-1	2-2	0	1	1	3	7	2	0	0	1	20
23	PRYOR, Rodney	g	6-11	2-4	0-2	1	3	4	1	14	1	1	2	0	37
01	CAMPBELL, Tre		0-0	0-0	0-0	0	1	1	0	0	0	0	0	0	5
02	MULMORE, Jonathan		1-4	1-3	0-0	1	0	1	3	3	1	0	0	1	15
15	GOVAN, Jessie		5-8	1-2	4-5	0	7	7	1	15	1	3	1	1	28
22	AGAU, Akoy		0-1	0-0	4-4	4	2	6	3	4	1	1	1	0	15
32	JOHNSON, Kaleb		0-1	0-1	0-0	0	0	0	0	0	0	0	0	0	6
	Team					1	1	2				1			
	Totals		24-55	8-23	16-20	11	25	36	18	72	16	10	4	4	200
3FG	% 1st Half: 2-11 18.2%	2nc	i half: 14 i half: 6- i half: 11	12 50.0	9% Gan	ne: 2 ne: 1 ne: 1	8-23	34	.6% .8% .0%						Deadball Debounds 3

Officials: Doug Shows, Jeff Clark, Mike Nance Technical fouls: UCONN-None. Georgetown-None. Attendance: 12164

ore by periods	1st	2nd	Total		In	Off	2nd	Fast	
JCONN	33	36	69	Points	Paint	T/O	Chance	Break	Be
Georgetown	27	45	72	UCONN GU	24 26	14	2	4	

Largest lead - UCONN by 14 2nd-16:36, GU by 6 2nd-03:36. UCONN led for 27:49. GU led for 10:49. Game was tied for 01:22.

#### Gm 16 Wednesday, Jan. 11, 2017 Gampel Pavilion, Storrs, Conn. UConn 73, Temple 59

### TEMPLE 59 • 10-8, 1-4 AAC

		Total	3-Ptr		Ret	boun	ds							
## Player		FG-FGA	FG-FGA	FT-FTA	Off	Def	Tot	PF	TP	А	то	Blk	StI	Min
00 ENECHIONYIA, Obi	f	3-17	1-10	0-0	1	3	4	3	7	1	0	1	0	30
04 DINGLE, Daniel	f	3-9	2-4	2-4	3	6	9	1	10	5	0	0	2	38
24 AFLAKPUI, Ernest	с	3-5	0-0	0-0	2	2	4	3	6	1	0	0	0	17
02 MOORE II, Alani	q	2-9	2-7	0-0	2	2	4	3	6	2	2	0	0	31
03 ALSTON, JR., Shizz	q	5-10	3-8	0-0	0	2	2	1	13	6	2	0	0	36
10 WILLIAMS, Mark	3	4-6	2-3	0-0	Ō	2	2	3	10	0	2	0	2	20
13 ROSE, Quinton		0-5	0-2	1-4	1	1	2	1	1	3	1	0	1	21
23 MOORE, Damion		3-3	0-0	0-0	0	0	0	0	6	0	1	0	0	7
Team					3	1	4		-		1			
Totals		23-64	10-34	3-8	12	19	31	15	59	18	9	1	5	200
					· .									
FG % 1st Half: 11-34 32.4% 3FG % 1st Half: 5-16 31.3%		d half: 12 d half: 5	-30 40.0		ne: 2 ne: 1			.9%						eadball ebounds
FT % 1st Half: 5-16 31.3%			-18 27.8			3-8		.4%					ĸ	abounds 3
11 /0 13(110). 1-4 23.0 /	5 211	2 Hall. 2	-4 50.0	//o Gai	ne.	5-0	57	. 570						
UCONN 73 • 7-9, 2-3 A	AC													
		Total	3-Ptr		Ret	boun	ds							
## Player		FG-FGA	FG-FGA	FT-FTA	Off	Def	Tot	PF	TP	А	то	Blk	StI	Min
05 JACKSON, Vance	f	4-7	2-3	0-1	1	4	5	1	10	0	1	1	0	27
12 FACEY, Kentan	f	9-11	0-0	5-7	3	7	10	2	23	0	0	2	1	33
35 BRIMAH, Amida	c	6-8	0-0	1-1	1	2	3	2	13	1	2	6	0	26
02 ADAMS, Jalen	q	4-11	1-4	2-2	0	7	7	1	11	12	4	0	0	37
15 PURVIS, Rodney	q	3-8	1-3	2-2	1	7	8	1	9	2	3	0	ŏ	40-
01 VITAL, Christian	g	1-4	0-2	2-2	1	2	3	1	4	3	1	0	0	21
13 ENOCH, Steven		1-3	0-0	1-2	1	0	1	0	3	0	0	0	ŏ	10
23 DURHAM, Juwan		0-1	0-0	0-0	0	0	0	0	0	0	0	0	0	2
24 FOXEN, Christian		0-0	0-0	0-0	0	0	0	0	0	0	0	0	0	1
31 NOYES, Mike		0-0	0-0	0-0	0	0	0	0	0	0	0	0	0	1
33 LOMOTEY, Restinel		0-0	0-0	0-0	0	0	0	0	0	0	0	0	0	1
45 AIYEGBUSI, Omotayo		0-0	0-0	0-0	0	0	0	0	0	0	0	0	0	1
		0-0	0-0	0-0	1	2	3	0	0	0	1	0	0	1
Team Totals		28-53	4-12	13-17	9	31	40	8	70	18	12	9	1	200
Totals		28-53	4-12	13-17	9	31	40	8	/3	18	12	9	1	200
FG % 1st Half: 15-27 55.6%		d half: 13			ne: 2			.8%						eadball
3FG % 1st Half: 4-8 50.0%			-4 0.0			4-12		.3%					R	ebounds
FT % 1st Half: 5-5 100.0	) 2n	d half: 8	12 66.7	% Gan	ne: 1	13-17	76	.5%						1
Officials: Doug Shows, Ray Nati	li. Alfr	ed Smith												
Technical fouls: TEMPLE-None. I														
Attendance: 6582														
									-			-		
Score by periods	1st 28		otal			Point	s	In Paint	0 T/		2nd Chanc		ist ∋ak	Bench
TEMPLE	28		59			TU		20	ε		7		5	17
UCONN	39	34	73			UCO	NN	42	1	2	15		5	7
Last FG - TU 2nd-02:38, UCONN 2n	d-00-1	0						S	ore ti	iod -	2 time	05		
Largest lead - TU by 1 1st-19:29, U			18:29.								d - 2			
TU led for 00:34. UCONN led for 36				35.										

#### Gm 18 Thursday, Jan. 19, 2017 Moody Coliseum, Dallas, Texas SMU 69, UConn 49

UCONN 49 • 7-11, 2-4 AAC Total 3-Ptr Rebounds #Player  FG-FGA FG-FGA FT-FTA Off Def Tot  PF TP  A TO BIK Stil Min															
	Player	I			ET ETA				PF	TP		то	DIL	C+1	Min
##	JACKSON, Vance f	+	5-12	5-10	2-2	1	5	6	PF 1	17	2	2	0	2	35
05 12	FACEY, Kentan f	-1	6-9	0-0	1-1	4	6	10	3	13	0	4	1	0	38
35	BRIMAH, Amida	1	1-4	0-0	0-0	2	3	5	4	2	0	2	0	0	15
35 02			1-4	0-0	1-2	0	4	4	0	2	8	2	0	0	35
J2 15	ADAMS, Jalen g PURVIS, Rodney g	-	0-4	0-4	2-2	0	2	2	2	2	3	2	0	0	30
01	VITAL, Christian	ł	3-9	2-5	0-0	1	0	1	3	8	1	0	0	1	23
23	DURHAM, Juwan	T	2-5	0-0	0-0	0	5	5	2	4	0	1	0	0	23
2.5	Team	ł	2-5	0-0	0-0	1	2	3	~	-	0		0	0	24
_	Totals	+	18-53	7-22	6-7	9	27	36	15	49	14	16	1	3	200
зN	「% 1st Half: 2-2 100.0 2r IU 69 ● 16-4, 6-1 AAC		half: 4 Total	3-Ptr		Rel	oour	ids							
##	Player	1		FG-FGA	FT-FTA			Tot	PF	TP	A	то	Blk	Stl	Min
0	MOORE, Ben f	+	7-11	0-0	0-0	3	10	13	2	14	2	1	2	3	35
33	OJELEYE, Semi f	1	6-10	2-4	3-4	1	5	6	2	17	2	0	0	0	34
01	MILTON, Shake	I	8-16	5-9	2-2	1	4	5	1	23	6	1	0	1	38
03	BROWN, Sterling		3-12	1-3	0-1	2	4	6	1	7	8	0	2	1	33
0	FOSTER, Jarrey		2-6	0-3	1-4	2	2	4	1	5	3	0	1	1	24
15	McDOWELL, Dashawn		0-0	0-0	0-0	1	0	1	1	0	0	0	0	0	5
15	KONTOPOULOS, Leo		0-0	0-0	0-0	0	0	0	0	0	0	0	0	0	2
21	EMELOGU, Ben		1-5	1-4	0-0	0	2	2	2	3	1	1	0	0	25
22	WILFONG, Jonathan	1	0-2	0-1	0-0	0	0	0	0	0	0	1	0	0	4
	Team					1	0	1				1			
	Totals	I	27-62	9-24	6-11	11	27	38	10	69	22	5	5	6	200
3FG	6 % 1st Half: 5-16 31.3% 2n	ıd	half: 4	-30 46.7 -8 50.0 -5 20.0	% Gan		27-62 9-24 6-11	37	.5% .5% .5%						Deadba ebound 2
OFFL	cials: Gerry Pollard, Olandis Poole	s.	Ray Natil	i											

Score by periods UCONN SMU 
 1st
 2nd
 Total

 15
 34
 49

 36
 33
 69
 Last FG - UCONN 2nd-00:12, SMU 2nd-02:02. Largest lead - UCONN by 2 1st-18:27, SMU by 29 2nd-04:59. UCONN led for 01:51. SMU led for 35:51. Game was tied for 02:18.

	In	Off	2nd	Fast	
Points	Paint	T/O	Chance	Break	Bench
UCONN	20	4	7	10	12
SMU	24	18	8	4	3
			- 1 time. ged - 3 tir	mes.	

Gm 19	_		<sub>y, Jan.</sub> n 72					nter,	Ha	rtfo	rd,	Cor	<u>ın.</u>	
East Carolina 65 • 9-11,	1-6	AAC												
		Total	3-Ptr			boun								
# Player			FG-FGA						TP		ТО			
<ul> <li>RIAK, Deng</li> </ul>	f	2-6	0-0	0-0	2	4	6	0	4	0	2	1	0	28
2 WHITE, Caleb	f	5-12	2-8	1-2	1	1	2	2	13	1	1	0	1	34
5 BARKLEY, Kentrell	f	7-16	2-5	2-4	3	4	7	2	18	2	1	0	2	34
1 WASHINGTON, Andre	с	2-5	0-0	0-0	1	1	2	4	4	1	0	2	0	21
4 HUGHES, Elijah	g	6-14	2-6	0-0	2	4	6	1	14	4	1	1	1	26
1 SHEPPARD, Jeremy		3-9	3-7	0-0	1	1	2	1	9	2	3	0	0	27
3 NZEGE, Michel		1-2	0-0	0-0	1	1	2	3	2	1	0	0	0	8
2 WILKINS, Raquan		0-2	0-1	1-2	2	0	2	1	1	1	0	0	1	6
5 CRAIG, Jabari		0-3	0-0	0-0	2	1	3	2	0	0	0	0	0	16
Team					1	1	2							
FG % 1st Half: 2-7 28.6%	2nc		20 35.0	% Gan	16 ne: 2 ne:	9-27	33	16 .7% .3%	65	12	8	4		Deadba
FG % 1st Half:         12-32         37.5%           IFG % 1st Half:         2-7         28.6%           FT % 1st Half:         2-4         50.0%	2nc 2nc	i half: 14 i half: 7- i half: 2	-37 37.8 -20 35.0 -4 50.0	% Gan % Gan	16 ne: 2 ne: ne:	26-69 9-27 4-8	37 33 50	.7%	65	12	8	4	[	Deadba
FG % 1st Half: 12-32 37.5% FG % 1st Half: 2-7 28.6% FT % 1st Half: 2-4 50.0% JCONN 72 • 8-11, 3-4 A	2nc 2nc	i half: 14 i half: 7- i half: 2 Total	-37 37.8 -20 35.0 -4 50.0 3-Ptr	% Gan % Gan % Gan	16 ne: 2 ne: ne: Ret	26-69 9-27 4-8	37 33 50 ds	.7% .3% .0%			-	·	I R	Deadba ebound 1
FG % 1st Half: 12-32 37.5% FG % 1st Half: 2-7 28.6% FT % 1st Half: 2-4 50.0% JCONN 72 • 8-11, 3-4 A.	2nd 2nd AC	half: 14 half: 7- half: 2 Total FG-FGA	-37 37.8 -20 35.0 -4 50.0 3-Ptr FG-FGA	% Gan % Gan % Gan	16 ne: 2 ne: ne: Ret	26-69 9-27 4-8 boun <u>Def</u>	37 33 50 ds Tot	.7% .3% .0% PF	TP	A	то	Blk	I R Stl	Deadba Debourn 1 Min
FG % 1st Half: 12-32 37.5% FG % 1st Half: 2-7 28.6% FT % 1st Half: 2-4 50.0% JCONN 72 ● 8-11, 3-4 A. # Player 5 JACKSON, Vance	2nd 2nd AC	half: 14 half: 7- half: 2 Total FG-FGA 1-3	-37 37.8 20 35.0 -4 50.0 3-Ptr FG-FGA 1-1	% Gan % Gan % Gan <u>FT-FTA</u> 0-2	16 ne: 2 ne: Ret Off	26-69 9-27 4-8 boun <u>Def</u> 7	37 33 50 ds Tot 8	.7% .3% .0% PF 1	TP 3	<u>A</u>	<u>TO</u>	Blk 1	Stl	Deadba lebourn 1 Min 30
FG % 1st Half: 12-32 37.5% FG % 1st Half: 2-7 28.6% FT % 1st Half: 2-4 50.0% JCONN 72 • 8-11, 3-4 A. # Player 5 JACKSON, Vance 2 FACEY, Kentan	2nd 2nd AC f	half: 14 half: 7- half: 2 Total FG-FGA 1-3 4-10	-37 37.8 -20 35.0 -4 50.0 3-Ptr FG-FGA 1-1 0-0	% Gan % Gan % Gan <u>FT-FTA</u> 0-2 5-5	16 ne: 2 ne: ne: Ret Off 1 3	26-69 9-27 4-8 boun <u>Def</u> 7	37 33 50 ds Tot 8 10	.7% .3% .0% PF 1 0	TP 3 13	A 1 0	TO 3 2	Blk 1 4	Stl 0	Min 30
FG % 1st Half: 12-32 37.5% FG % 1st Half: 2-7 28.6% FT % 1st Half: 2-4 50.6% FC ONN 72 • 8-11, 3-4 A Player 5 JACKSON, Vance 2 FACEY, Kentan 5 BRIMAH, Amida	2nd 2nd AC f f	Total FG-FGA 1-3 4-10 5-9	-37 37.8 -20 35.0 -4 50.0 S-Ptr FG-FGA 1-1 0-0 0-0	% Gan % Gan % Gan % Gan 0-2 5-5 3-5	16 ne: 2 ne: 7 ne: 0ff 1 3 0	26-69 9-27 4-8 boun <u>Def</u> 7 3	37 33 50 ds Tot 8 10 3	.7% .3% .0% PF 1 0 3	TP 3 13 13	A 1 0 0	TO 3 2 1	Blk 1 4 3	Stl 0 0	Min 30 38 30
FG % 1st Half: 12-32 37.5% FG % 1st Half: 2-7 28.6% FT % 1st Half: 2-4 50.0% JCCONN 72 • 8-11, 3-4 A. # Player 5 JACKSON, Vance 2 FACEY, Kentan 5 BRIMAH, Amida 2 ADAMS, Jalen	2nd 2nd AC f f c g	half:         14           half:         7-           half:         2           Total         FG-FGA           1-3         4-10           5-9         8-11	-37 37.8 -20 35.0 -4 50.0 FG-FGA 1-1 0-0 0-0 1-2	% Gan % Gan % Gan 0-2 5-5 3-5 2-2	16 ne: 2 ne: ne: Ret Off 1 3	26-69 9-27 4-8 boun <u>Def</u> 7 3 4	37 33 50 ds Tot 8 10 3 5	.7% .3% .0% PF 1 0 3 3	TP 3 13 13 13	A 1 0 5	TO 3 2 1 3	Blk 1 4 3 0	Stl 0 0 0	Min 30 38 30
FG % 1st Half: 12-32 37.5% FG % 1st Half: 2-7 28.6% FT % 1st Half: 2-4 50.6% JCONN 72 • 8-11, 3-4 A. Player 5 JACKSON, Vance 2 FACEY, Kentan 5 BRIMAH, Amida 2 ADAMS, Jalen 5 PURVIS, Rodney	2nd 2nd AC f f	half: 14 half: 7- half: 2 Total FG-FGA 1-3 4-10 5-9 8-11 6-12	-37 37.8 20 35.0 -4 50.0 3-Ptr FG-FGA 1-1 0-0 0-0 1-2 1-5	% Gan % Gan % Gan 0-2 5-5 3-5 2-2 3-4	16 ne: 2 ne: Pe: Off 1 3 0 1 0	26-69 9-27 4-8 boun <u>Def</u> 7 3 4 2	37 33 50 ds Tot 8 10 3 5 2	.7% .3% .0% PF 1 0 3 3 1	TP 3 13 13 19 16	A 1 0 5 3	TO 3 2 1 3 0	Blk 1 4 3 0	Stl 0 0 0 3	Min 30 38 30 36 39
FG % 1st Half: 12-32 37.5% FG % 1st Half: 2-7 28.6% FT % 1st Half: 2-4 50.6% JCONN 72 • 8-11, 3-4 A. # Player 5 JACKSON, Vance 2 FACEY, Kentan 5 BRIMAH, Amida 2 ADAMS, Jalen 5 PURVIS, Rodney 1 VITAL, Christian	2nd 2nd AC f f c g	Half: 14 Half: 7- Half: 2 Total FG-FGA 1-3 4-10 5-9 8-11 6-12 3-5	-37 37.8 20 35.0 -4 50.0 3-Ptr FG-FGA 1-1 0-0 0-0 1-2 1-5 0-1	% Gan % Gan % Gan 0-2 5-5 3-5 2-2 3-4 2-2	16 ne: 2 ne: Ret Off 1 3 0 1 0 1	26-69 9-27 4-8 Def 7 7 3 4 2 6	37 33 50 ds Tot 8 10 3 5 2 7	.7% .3% .0% PF 1 0 3 3 1 3	TP 3 13 13 19 16 8	A 1 0 5 3 4	TO 3 2 1 3 0 3	Blk 1 4 3 0 0	Stl 0 0 0 0 3 0	Min 30 38 30 36 39 23
FG % 1st Half: 12-32 37.5% FG % 1st Half: 2-7 28.6% FT % 1st Half: 2-4 50.0% JCONN 72 • 8-11, 3-4 A. Player 5 JACKSON, Vance 2 FACEY, Kentan 15 BRIMAH, Amida 2 ADAMS, Jalen 5 PURVIS, Rodney 1 VITAL, Christian 4 FOXEN, Christian	2nd 2nd AC f f c g	half: 14 half: 7- half: 2 Total FG-FGA 1-3 4-10 5-9 8-11 6-12	-37 37.8 20 35.0 -4 50.0 3-Ptr FG-FGA 1-1 0-0 0-0 1-2 1-5	% Gan % Gan % Gan 0-2 5-5 3-5 2-2 3-4	16 ne: 2 ne: Pe: Off 1 3 0 1 0	26-69 9-27 4-8 boun <u>Def</u> 7 3 4 2	ds Tot 8 10 3 5 2 7 0	.7% .3% .0% PF 1 0 3 3 1 3 0	TP 3 13 13 19 16 8 0	A 1 0 5 3	TO 3 2 1 3 0	Blk 1 4 3 0	Stl 0 0 0 0 0 0 0 0 0 0 0	Min 30 38 30 36 39
FG % 1st Half: 12-32 37.5% FG % 1st Half: 2-7 28.6% FT % 1st Half: 2-4 50.6% JUCONN 72 • 8-11, 3-4 A. Player 5 JACKSON, Vance 2 FACEY, Kentan 16 BRIMAH, Amida 20 ADAMS, Jalen 5 PURVIS, Rodney 11 VITAL, Christian 4 FOXEN, Christian 1 NOYES, Mike	2nd 2nd AC f f c g	Half: 14 Half: 7- Half: 2 Total FG-FGA 1-3 4-10 5-9 8-11 6-12 3-5 0-0	-37 37.8 20 35.0 -4 50.0 FG-FGA 1-1 0-0 0-0 1-2 1-5 0-1 0-0	%         Gan           %         Gan	16 ne: 2 ne: 2 n 1 1 1 1 1 1 1 1 1 1	26-69 9-27 4-8 Doun Def 7 3 4 2 6 0	37 33 50 ds Tot 8 10 3 5 2 7	.7% .3% .0% PF 1 0 3 3 1 3	TP 3 13 13 19 16 8	A 1 0 5 3 4 0	TO 3 2 1 3 0 3 0	Blk 1 4 3 0 0 1 0	Stl 0 0 0 0 3 0	Min 30 38 30 36 39 23 1
FG % 1st Half: 12-32 37.5% FG % 1st Half: 2-7 28.6% FT % 1st Half: 2-4 50.0% JCONN 72 • 8-11, 3-4 A. Player 5 JACKSON, Vance 2 FACEY, Kentan 5 BRIMAH, Amida 2 ADAMS, Jalen 5 PURVIS, Rodney 10 VITAL, Christian 11 NOYES, Mike 3 LOMOTEY, Restinel	2nd 2nd AC f f c g	thalf: 14 thalf: 7: thalf: 2 Total FG-FGA 1-3 4-10 5-9 8-11 6-12 3-5 0-0 0-0	-37 37.8 20 35.0 -4 50.0 FG-FGA 1-1 0-0 0-0 1-2 1-5 0-1 0-0 0-0 1-2 1-5 0-1 0-0	%         Gan           %         Gan	Ret           Off           1           3           0           1           0           1           0           0           0           0	26-69 9-27 4-8 boun <u>Def</u> 7 7 7 3 4 2 6 0 0	ds Tot 8 10 3 5 2 7 0 0	.7% .3% .0% PF 1 0 3 3 1 3 0 0 0	TP 3 13 13 19 16 8 0 0	A 1 0 5 3 4 0 0	TO 3 2 1 3 0 3 0 0 0	Blk 1 4 3 0 0 1 0 0	Stil 0 0 0 0 0 0 0 0 0 0 0 0 0 0	Min 30 38 30 36 39 23 1 1
FG % 1st Half: 12-32 37.5% FG % 1st Half: 2-7 28.6% FT % 1st Half: 2-4 50.0% JCONN 72 • 8-11, 3-4 A. # Player 5 JACKSON, Vance 2 FACEY, Kentan 5 BRIMAH, Amida 2 ADAMS, Jalen 5 PURVIS, Rodney 1 VITAL, Christian 4 FOXEN, Christian 1 NOYES, Mike 3 LOMOTEY, Restinel	2nd 2nd AC f f c g	Half: 14 half: 7- half: 2 FG-FGA 1-3 4-10 5-9 8-11 6-12 3-5 0-0 0-0 0-0 0-0	-37 37.8 20 35.0 -4 50.0 -4 50.0 -4 50.0 -4 50.0 -4 -4 50.0 -4 -4 -5 0-0 0-0 1-2 1-5 0-1 0-0 0-0 0-0 0-0 0-0	% Gan % Gan % Gan 0-2 5-5 3-5 2-2 3-4 2-2 0-0 0-0 0-0 0-0	Ret Off 1 3 0 1 0 1 0 0 0 0 0 0	26-69 9-27 4-8 boun <u>Def</u> 7 7 3 4 2 6 0 0 0	ds Tot 8 10 3 5 2 7 0 0 0 0	.7% .3% .0% PF 1 0 3 1 3 1 3 0 0 0 0	TP 3 13 13 19 16 8 0 0 0	A 1 0 5 3 4 0 0 0	TO 3 2 1 3 0 3 0 0 0 0 0	Blk 1 4 3 0 0 1 0 0 0 0 0	Stil 0 0 0 0 0 0 0 0 0 0 0 0 0 0 0	Min 30 38 30 38 30 36 39 23 1 1 1
FG % 1st Half: 12-32 37.5% 3FG % 1st Half: 2-7 28.6% FT % 1st Half: 2-4 50.6% FT % 1st Half: 2-4 50.6% UCONN 72 • 8-11, 3-4 A Player 5 ACKSON, Vance 12 FACEY, Kentan 5 BRIMAH, Amida 2 ADAMS, Jalen 15 PURVIS, Rodney 10 VITAL, Christian 31 NOYES, Mike 33 LOMOTEY, Restinel 15 AIYEGBUSI, Omotayo	2nd 2nd AC f f c g	Half: 14 half: 7- half: 2 FG-FGA 1-3 4-10 5-9 8-11 6-12 3-5 0-0 0-0 0-0 0-0	-37 37.8 20 35.0 -4 50.0 -4 50.0 -4 50.0 -4 50.0 -4 -4 50.0 -4 -4 -5 0-0 0-0 1-2 1-5 0-1 0-0 0-0 0-0 0-0 0-0	% Gan % Gan % Gan 0-2 5-5 3-5 2-2 3-4 2-2 0-0 0-0 0-0 0-0	Ret Off 1 3 0 1 0 1 0 0 0 0 0 0 0 0	26-69 9-27 4-8 boun <u>Def</u> 7 7 3 4 2 6 0 0 0 0 0	ds Tot 8 10 3 5 2 7 0 0 0 0 0	.7% .3% .0% PF 1 0 3 1 3 1 3 0 0 0 0	TP 3 13 13 19 16 8 0 0 0	A 1 0 5 3 4 0 0 0	TO 3 2 1 3 0 3 0 0 0 0 0	Blk 1 4 3 0 0 1 0 0 0 0 0	Stil 0 0 0 0 0 0 0 0 0 0 0 0 0 0 0	Min 30 38 30 36 39 23 1 1 1 1

Officials: Kelly Self, Andrew Walton, Bill Covington Technical fouls: East Carolina-None. UCONN-None. Attendance: 5676

ore by periods	1st	2nd	Total
ast Carolina	28	37	65
UCONN	38	34	72
.ast FG - ECU 2nd-00:02, L .argest lead - ECU by 3 1st			0 1st-06:00

Largest lead - ECU by 3 1st-15:51, UCONN by 20 1st-06:00. ECU led for 03:28. UCONN led for 34:41. Game was tied for 01:51.

Gm 21	Saturday, Jan. 28, 2017 Gampel Pavilion, Storrs, Conn.
	UConn 78, Tulane 68

TULA	NE 68 • 4-17, 1-8 AA	٩C													
			Total	3-Ptr		1	boun			1					
	yer	_	FG-FGA	FG-FGA	FT-FTA	Off	Def	Tot		TP	Α	TO	Blk	Stl	Min
15 SN	1ITH, Ryan	с	4-11	0-0	2-2	0	1	1	5	10	2	2	2	1	28
03 ON	IA EMBO, Ray	g	5-11	0-2	2-5	0	3	3	2	12	1	2	0	0	36
05 RE	YNOLDS, Cameron	g	4-14	2-8	3-3	1	3	4	2	13	0	0	0	2	34
13 MC	ORGAN, Malik	g	4-9	0-3	3-4	1	6	7	4	11	4	2	0	0	38
35 FR	AZIER, Melvin	g	5-9	2-4	2-6	1	3	4	3	14	1	0	0	4	28
11 HA	RRIS, Kain		2-8	1-4	1-2	1	5	6	1	6	0	0	0	0	16
12 RE	YES, Sammis		0-1	0-0	0-0	1	0	1	2	0	0	0	0	0	5
14 SL	ATER, Colin		1-3	0-2	0-0	0	2	2	1	2	1	1	0	0	6
23 PA	UL, Blake		0-3	0-0	0-0	0	3	3	3	0	0	2	1	0	9
Te	am					2	3	5							
To	tals		25-69	5-23	13-22	7	29	36	23	68	9	9	3	7	200
FG %		2nc	I half: 11	-36 30.6	% Gar		25-69	36	.2%						Deadball
				14 14.3			5-23		.7%					R	ebounds
FT %	1st Half: 5-8 62.5%	2nc	I half: 8	14 57.1	% Gar	ne: 1	13-22	: 59	.1%						6
UCON	N 78 • 10-11, 5-4 A	AC	;												
			Total	3-Ptr		Rel	boun	ds							

			TOLA	. 3=ru		. КС	boui	ius							
##	Player		FG-FGA	FG-FGA	FT-FTA	Off	Def	Tot	PF	TP	Α	то	Blk	Stl	Min
12	FACEY, Kentan	f	8-15	0-0	4-5	6	6	12	5	20	0	2	1	0	34
35	BRIMAH, Amida	с	4-7	0-0	10-12	3	5	8	5	18	0	3	5	0	21
02	ADAMS, Jalen	g	3-15	0-3	2-2	0	4	4	3	8	6	4	1	1	37
05	JACKSON, Vance	g	0-3	0-3	3-4	0	6	6	1	3	1	3	1	0	33
15	PURVIS, Rodney	g	4-9	2-5	4-4	0	6	6	1	14	3	1	1	1	35
01	VITAL, Christian		3-8	2-6	6-6	0	10	10	1	14	5	0	0	1	34
24	FOXEN, Christian		0-0	0-0	0-0	0	0	0	0	0	0	0	0	0	1
31	NOYES, Mike		0-1	0-0	1-2	0	0	0	3	1	0	1	0	0	3
33	LOMOTEY, Restinel		0-0	0-0	0-0	0	0	0	0	0	0	0	0	0	1
45	AIYEGBUSI, Omotayo		0-0	0-0	0-0	0	0	0	0	0	0	0	0	0	1
	Team					1	3	4							
	Totals		22-58	4-17	30-35	10	40	50	19	78	15	14	9	3	200
3FC	5 % 1st Half: 10-32 31.3% 5 % 1st Half: 3-9 33.3% 7 % 1st Half: 11-12 91.7%	2nd	i half: 12 i half: 1 i half: 19	-8 12.5	% Gar	ne:	22-58 4-17 30-35	23	.9% .5% .7%						eadbal ebound 2

Officials: Lamar Simpson, Zelton Steed, John St. Clair Technical fouls: TULANE-None. UCONN-None.

Attendance: 9207			
Score by periods	1st	2nd	Total
TULANE	36	32	68
UCONN	34	44	78

1st 2nd	otal		In	Off	2nd	Fast	
36 32		Points	Paint	T/O	Chance	Break	E
34 44		TLN UCONN	30 34	17 10	10 13	9 15	

Last FG - TLN 2nd-00:24, UCONN 2nd-03:46. Largest lead - TLN by 13 1st-10:13, UCONN by 17 2nd-01:09. TLN led for 29:29, UCONN led for 08:02. Game was tied for 02:29.

#### Gm 20 Wednesday, Jan. 25, 2017 Sun Dome, Tampa, Fla. UConn 81, USF 60

#### UCONN 81 • 9-11 (4-4)

##         Player         FG-FGA				Total	3-Ptr		Ret	ooun	ds							
Bit JACKSON, Vance         r         3-6         2-4         4-4         0         4         1         12         3         2         0         0         31           12< FACEY, Kentan	##	Player				FT-FTA				PF	тр	А	то	Blk	StI	Min
12       FACEY, Kentan       f       4-12       0-0       4-6       3       2       5       1       12       1       4       1       0       33         35       BRIMAH, Amida       c       3-6       0-0       0-0       4       4       8       1       16       0       3       1       0       37         35       BRIMAH, Amida       c       6-14       2-4       6-6       3       2       5       1       20       12       2       0       3       35       1       1       6       3       2       5       1       20       12       2       0       3       35       1       1       0       0       3       35       1       20       12       2       0       3       35       1       1       1       1       4       1       0       3       35       1       1       1       1       0       3       3       3       1 <td< td=""><td>05</td><td></td><td>f</td><td></td><td></td><td></td><td></td><td></td><td></td><td></td><td></td><td></td><td></td><td></td><td></td><td>_</td></td<>	05		f													_
as       BRIMAH, Amida       c       3-6       0-0       0-0       4       4       8       1       6       0       3       1       0       3       1       0       3       1       0       3       1       0       3       1       0       3       1       0       3       1       0       3       1       0       3       3       1       0       1       2       3       1       0       0       0       3       3       3       1       0	12			4-12		4-6		2	5	1	12	1	4	1	0	33
Dot ADMS, Jalen         g         6-14         2-4         6-6         3         2         5         1         20         12         2         0         2         3         3         5         0         2         2         3         14         2         0         0         3         3         5         0         2         2         3         14         2         0         0         3         3         5         0         2         2         3         14         2         0         0         3         3         3         14         2         0         0         3         3         3         14         2         0	35		c	3-6	0-0	0-0				1	6	0	3	1	0	37
15       PURVIS, Rodney       a       4-7       3-5       3-5       0       2       2       3       14       2       0       0       3         2       FOXEN, Christian       0-0       0-0       0-0       0 <td< td=""><td>02</td><td></td><td>a</td><td>6-14</td><td>2-4</td><td>6-6</td><td>3</td><td>2</td><td>5</td><td>1</td><td>20</td><td>12</td><td>2</td><td>0</td><td>2</td><td>37</td></td<>	02		a	6-14	2-4	6-6	3	2	5	1	20	12	2	0	2	37
$\begin{array}{c c c c c c c c c c c c c c c c c c c $	15	PURVIS, Rodney		4-7	3-5	3-5	0	2	2	3	14	2	0	0	3	35
INOYES, Mike         0-0 <t< td=""><td>01</td><td>VITAL, Christian</td><td></td><td>6-8</td><td>5-7</td><td>0-0</td><td>0</td><td>2</td><td>2</td><td>3</td><td>17</td><td>1</td><td>0</td><td>0</td><td>5</td><td>24</td></t<>	01	VITAL, Christian		6-8	5-7	0-0	0	2	2	3	17	1	0	0	5	24
33         LOMOTEV, Restinel         0-0         0-0         0-0         0	24	FOXEN, Christian		0-0	0-0	0-0	0	0	0	0	0	0	0	0	0	1
Team         26         2         4         2         6         7         1         1         2         1         0         1         1         2         1         0         1 <td>31</td> <td>NOYES, Mike</td> <td></td> <td>0-0</td> <td>0-0</td> <td>0-0</td> <td>0</td> <td>0</td> <td>0</td> <td>0</td> <td>0</td> <td>0</td> <td>0</td> <td>0</td> <td>0</td> <td>1</td>	31	NOYES, Mike		0-0	0-0	0-0	0	0	0	0	0	0	0	0	0	1
$ \begin{array}{ c c c c c c c c c c c c c c c c c c c$	33	LOMOTEY, Restinel		0-0	0-0	0-0	0	0	0	0	0	0	0	0	0	1
FG % 1st Half: 13-25       52.0%       2nd half: 13-28       46.4%       Game: 26-53       49.1%       Deadbal         3FG % 1st Half: 13-28       52.0%       2nd half: 13-28       46.4%       Game: 12-20       60.0%       Bebound       3         3FG % 1st Half: 5-8       62.5%       2nd half: 8-12       66.7%       Game: 17-21       81.0%       3         USF 60 • 6-13 (0-8)         Total 3-Ptr Rebounds         FG-FGA FG-FGA FT-FTA Off Def Tot PF TP A TO Bik Sti Min.         2-2       0-0       2-3       1       4       5       2       1       1       1       4       2       3       1       1       1       4       2       1       1       1       1       2       3       0       1       5       2       1       2       3       0       1       0       1       1       4       2       1       1       2       2       1       1       2       2       1       <		Team					4	2	6							
3FG % ISI Half:       4.8       50.0%       2nd half:       8.12       6.6       7%       Game:       12-20       60.0%       3         PT % ISI Half:       5.8       62.5%       2nd half:       8.12       6.6       7%       Game:       17-21       81.0%       3         USF 60 + 6-13 (O-8)       FG-FGA       FG-FGA       FG-FGA       FT-FTA       Off Def Tot       PF       TP       A       TO       BIk       Sti       Min         21       DA SILVA, Tulio       f       5-9       0-0       0-2       2       1       1       5       2       1       2       3       1       3         33       GUERRERO, Ruben       c       0-1       0-0       0       0       1       0       1       1       1       2       2       0       1       32       2       1       1       1       2       0       1       32       2       1 <t< td=""><td></td><td>Totals</td><td></td><td>26-53</td><td>12-20</td><td>17-21</td><td>14</td><td>18</td><td>32</td><td>10</td><td>81</td><td>19</td><td>11</td><td>2</td><td>10</td><td>200</td></t<>		Totals		26-53	12-20	17-21	14	18	32	10	81	19	11	2	10	200
3FG % ISI Half:       4.8       50.0%       2nd half:       8.12       6.6       7%       Game:       12-20       60.0%       3         PT % ISI Half:       5.8       62.5%       2nd half:       8.12       6.6       7%       Game:       17-21       81.0%       3         USF 60 + 6-13 (O-8)       FG-FGA       FG-FGA       FG-FGA       FT-FTA       Off Def Tot       PF       TP       A       TO       BIk       Sti       Min         21       DA SILVA, Tulio       f       5-9       0-0       0-2       2       1       1       5       2       1       2       3       1       3         33       GUERRERO, Ruben       c       0-1       0-0       0       0       1       0       1       1       1       2       2       0       1       32       2       1       1       1       2       0       1       32       2       1 <t< td=""><td></td><td>0/ 1-1 1-16 10 05 50 000</td><td>2</td><td></td><td>20 47</td><td></td><td></td><td></td><td></td><td>10/</td><td></td><td></td><td></td><td></td><td></td><td></td></t<>		0/ 1-1 1-16 10 05 50 000	2		20 47					10/						
$ \begin{array}{c c c c c c c c c c c c c c c c c c c $																
USF 60 + 6-13 (0-8)         Total       3-Ptr       Rebounds         #*       Player       Total       3-Ptr       Rebounds         #*       Total       3-Ptr       Rebounds         #*       Total       3-Ptr       Rebounds         #*       Total       10       Dtotal       Total       10       Total       10       Total       10       Colspan="6">Total       10       0															R	
$\begin{array}{c c c c c c c c c c c c c c c c c c c $		76 TSCTIAIT. 5-6 62.570	211	a nan. 12	-13 72.0	J O Oan	iie. i	/-21	01	.070						
##         Player         FG-FGA         FG-FGA         FG-FGA         FF-FTA         Off Def Tot         PF         TP         A         TO         Bik         Sti         Min           21         DA SILVA, Tulio         r         5-9         0-0         2-3         1         4         5         2         12         2         3         0         1         3         4         5         2         12         2         3         0         1         1         4         2         5         1         1         2         3         0         0         1         1         4         2         5         1         1         2         0         1         3         4         5         1         2         0         0         1         1         4         2         5         1         1         0         1         1         2         5         1         1         0         1         1         2         0         0         1         1         0         1         1         0         1         1         2         1         1         0         1         1         0         1         1 <t< td=""><td>US</td><td>F 60 • 6-13 (0-8)</td><td></td><td></td><td></td><td></td><td></td><td></td><td></td><td></td><td></td><td></td><td></td><td></td><td></td><td></td></t<>	US	F 60 • 6-13 (0-8)														
##         Player         FG-FGA         FG-FGA         FG-FGA         FT-FTA         Off         Def         To         PF         TP         A         TO         Bik         Still         Min.           21         DA SILVA, Tulio         r         5-9         0-0         2-3         1         4         5         2         12         2         3         0         1         1         4         2         5         1         1         2         3         0         0         1         1         4         2         5         1         1         2         3         0         0         1         1         4         2         5         1         1         2         0         1         2         0         1         1         2         0         1         3         0         0         1         3         2         0         1         3         2         0         1         1         2         2         0         0         1         1         2         1         1         0         2         1         1         1         1         1         1         1         1         1         1				Total	3-Ptr		Ret	ooun	ds							
21         DA SILVA, Tulio         f         5-9         0-0         2-3         1         4         5         2         12         2         3         0         1         35           35         ZEIGLER, BO         r         2-2         0-0         0-0         1         0         1         1         4         2         5         1         1         20         3         0         1         35         35         35         35         36         1         20         2         2         1         1         2         2         3         0         1         1         1         4         2         5         1         1         0         0         1         0         1         0         1         0         1         0         1         1         1         1         0         0         1         0         1         1         1         0         0         1	##	Player		FG-FGA	FG-FGA	FT-FTA	Off	Def	Tot	PF	TP	А	то	Blk	StI	Min
$\begin{array}{c c c c c c c c c c c c c c c c c c c $			f													
33       GUERRERO, Ruben       c       0-1       0-0       0-0       0       0       0       0       1       0       1       19         33       THORPE, Geno       9       2-8       1       1-2       2       0       2       2       6       9       2       0       1       39         25       HOLSTON, Troy       9       6-14       3-9       0-0       0       2       2       15       0       2       0       1       13         10       BIBBY, Michael       4-6       4-6       2-2       0       1       1       2       14       1       2       0       0       1       1       2       14       1       2       0       0       1 <td></td>																
13     THORPE, Geno     9     2-8     1-5     1-2     2     0     2     2     6     9     2     0     1     32       25     HOLSTON, Troy     9     6-14     3-9     0-0     0     2     2     1     1     2     0     1     32       25     HOLSTON, Troy     9     6-14     3-9     0-0     0     2     2     15     0     2     0     1     32       24     FITTS, Malik     1-7     1-3     0-0     1     1     2     3     2     0     1     1     2     1     1     0     0     1     1     2     1     1     0     1     1     2     1     1     1     0     1     1     2     1 <td< td=""><td>33</td><td></td><td></td><td></td><td></td><td></td><td></td><td></td><td></td><td></td><td></td><td></td><td></td><td></td><td></td><td></td></td<>	33															
25       HOLSTON, Troy       9       6-14       3-9       0-0       0       2       2       1       5       0       2       0       1       1       2       0       1       31         10       BIBBY, Michael       4-6       4-6       2-2       0       1       1       2       1       1       2       0       1       1       2       0       1 <td1< td=""><td>13</td><td></td><td></td><td></td><td></td><td></td><td>-</td><td>-</td><td></td><td></td><td></td><td></td><td></td><td>-</td><td></td><td></td></td1<>	13						-	-						-		
BIBBY, Michael     4-6     4-6     2-2     0     1     1     2     14     1     2     0     2       24     FITTS, Malik     1-7     1-3     0-0     1     1     2     3     2     0     1     1     2     14     1     2     0     0     21       24     FITTS, Malik     1-7     1-3     0-0     1     1     2     3     2     0     1     1     2       Team     3-5     0-1     0-0     5     4     9     4     6     1     1     0     21       Totals     2.3.52     9.24     5-7     12     14     26     18     60     16     17     3     6     200       FG % 1st Half:     13-31     1.9%     2nd half:     1-9     4.4%     Game:     9-25     4.2%     7.5%     Deadbal       2FG % 1st Half:     2-4     0.0     0.0     Game:     5-7     7.1.4%     1     1     0     0     0     1       20ficlais:     Karl Hess, Byron Jarrett, Tony Henderson     Fer     1     70     Charlos Break     Beach     1       UCONN     35     46     81     UCONN							-									
24         FITTS, Malik         1-7         1-3         0-0         1         1         2         3         2         0         1         1         2         3         2         0         1         1         2         3         2         0         1         1         2         3         2         0         1         1         2         3         2         0         1         1         2         1	10		9				-									
Image: SANTOS, Luis         3-5         0-1         0-0         5         4         9         4         6         0         1         1         0         21           Team         Totals         23-52         9-24         5-7         12         14         20         18         0         16         17         3         6         200           FG % 1st Half:         3-31         10-21         47.6%         Game:         23-52         44.2%         Badbal         Beadbal         Rebound         Rebound         1         0         21         1         0         21         1         0         200         1         1         0         200         1         1         0         200         1         1         0         200         1         1         0         200         1         1         0         200         1         1         0         200         1         1         0         200         1         1         0         200         1         1         0         200         1         1         1         1         1         1         1         1         1         1         1         1         1	24															
Team         2         2         4         1         2         2         4         1         2         1         1         2         1 <th1< th=""> <th1< th=""> <th1< th=""> <th1< th=""></th1<></th1<></th1<></th1<>	42											_				
Totals         23-52         9-24         5-7         12         14         26         18         60         16         17         3         6         200           FG % Ist Half:         13-31         41.9%         2nd half:         10-21         47.6%         Game:         23-52         44.2%         Deadbal           FG % Ist Half:         5-15         33.3%         2nd half:         4-9         44.4%         Game:         5-7         71.4%         Deadbal           FG % Ist Half:         5-4         50.0%         2nd half:         3-3         100.0         Game:         5-7         71.4%         Deadbal           Thicks:         Karl Hess, Byron Jarrett, Tony Henderson         Fechnical fouls:         UCONN-None.         1           Score by periods         1st         2nd         Total         Deadbal         1         70         Chance         Break           UCONN         35         46         81         UCONN         24         22         11         4         17           USF         33         27         60         23         23         23         23         24         22         11         4         17         34         23         <	42			5-5	0-1	0-0	-			-	0	0			0	21
FG % 1st Half:         13-31         41.9%         2nd half:         10-21         47.6%         Game:         23-52         44.2%         Deadbal           3FG % 1st Half:         5-15         33.3%         2nd half:         4-9         44.4%         Game:         9-24         37.5%         Rebound           7F % 1st Half:         2-45         0.0%         2nd half:         4-9         44.4%         Game:         9-24         37.5%         1           Dfficials:         Karl Hess, Byron Jarrett,         Tony         Henderson         6         1         1           Score by periods         1st         2nd         Total         UCONN         35         46         81         UCONN         24         22         11         6         Hait         170         Charlos Break         Beack         1 </td <td></td> <td></td> <td></td> <td>23-52</td> <td>9-24</td> <td>5-7</td> <td></td> <td></td> <td></td> <td>18</td> <td>60</td> <td>16</td> <td></td> <td>3</td> <td>6</td> <td>200</td>				23-52	9-24	5-7				18	60	16		3	6	200
3FG % 151 Half:     5-15     33.3%     2nd half:     4-9     44.4%     Game:     9-24     37.5%     Rebound       7T % 151 Half:     2-4     50.0%     2nd half:     3-3     100.0     Game:     5-7     71.4%     1       Officials:     Karl Hess, Byron Jarrett, Tony Henderson     6chnical fouls:     UCONN-None.     USF     1     0       Score by periods     1st     2nd     Total     Points     Paint     7/0     Cance Brack Bench       USF     33     27     60     USF     20     7     6     4     23       ast FG - UCONN 2nd-01:14, USF 2nd-00:54.     Score tied - 1 time.														-		
FT % 1st Half:         2-4         50.0%         2nd half:         3-3         100.0         Game:         5-7         71.4%         1           0fficials:         Karl Hess, Byron Jarrett, Tony Henderson fechnical fouls:         Image: Some Sympositic Conversions         Imag																
Store by periods         1st         Znd         Total           UCONN         35         46         81         Points         Points         Point         70         Fast           USF         33         27         60         USF         20         76         4         32           ast FG - UCONN 2nd-01:14, USF 2nd-00:54.         Score tied - 1 time.         Score tied - 1 time.         Score tied - 1 time.															R	
In         Off         2nd         Fast           Score by periods         1st         2nd         Total           UCONN         35         46         81           USF         33         27         60           ast FG - UCONN 2nd-01: 14, USF 2nd-00: 54.         Score by periods         1         4	FI	78 ISL Hall. 2-4 50.076	211	u Hall. a	-3 100	J.U Gain	ne.	5-7		.4 70						
Ist         Ist         In         Off         2nd         Fast           UCONN         35         46         81         Points         Paint         T/O         Chance         Break         Bench           USF         33         27         60         USF         20         7         6         4         23           ast FG - UCONN 2nd-01:14, USF 2nd-00:54.         Score tied - 1 time.         Score tied - 1 time.         Score tied - 1 time.					son											
Score by periods         1st         2nd         Total           UCONN         35         4.6         81         Points         Paint         T/O         Chance Break         Bench           USF         33         2.7         60         USF         2.0         7         6.4         23           ast FG - UCONN 2nd-01: 14, USF 2nd-00: 54.         Score tired - 1 time.         Score tired - 1 time.         Score tired - 1 time.			ISF-N	one.												
UCONN         35         46         81         Points         Paint         T/O         Chance         Break         Bench           USF         33         27         60         USF         20         7         6         23           ast FG - UCONN 2nd-01: 14, USF         2nd-00: 54.         Score tied - 1 time.         Score tied - 1 time.	Atte	ndance: 3238														
UCONN         35         46         81         Points         Paint         T/O         Chance         Break         Bench           USF         33         27         60         USF         20         7         6         23           ast FG - UCONN 2nd-01: 14, USF         2nd-00: 54.         Score tied - 1 time.         Score tied - 1 time.	Sco	re by periods	1st	2nd Te	otal					In	0	ff	2nd	Fa	ist	
USF         33         27         60         UCONN         24         22         11         4         17           usf FG - UCONN 2nd-01: 14, USF 2nd-00: 54.         USF         20         7         6         4         23										Paint	Т/	0 0	hanc	e Bre	ak	
ast FG - UCONN 2nd-01:14, USF 2nd-00:54. Score tied - 1 time.									NN							
	LOSP		55	2/ 0				USF		20	7		6		4	23
	Last	FG - UCONN 2nd-01:14. USF 2	nd-00	54.						S	ore ti	ied - '	1 tim	е.		
					d-16:34.											

Last FG - UCONN 2nd-01:14, USF 2nd-00:54. Largest lead - UCONN by 23 2nd-01:14, USF by 1 2nd-16:34. UCONN led for 38:53. USF led for 00:47. Game was tied for 00:20.

Gm 22	Saturday, Feb. 4, 2017 Fifth Third Arena, Cincinnati, Ohio
	Cincinnati 82, UConn 68

#### UCONN 68 • 10-12, 5-5

			Total	3-Ptr		Ret	oun	ds							
##	Player		FG-FGA	FG-FGA	FT-FTA	Off	Def	Tot	PF	TP	Α	TO	Blk	Stl	Min
05	JACKSON, Vance	f	3-5	2-2	1-2	0	4	4	4	9	3	2	0	0	29
12	FACEY, Kentan	f	1-8	0-0	0-0	1	3	4	1	2	1	1	0	0	31
35	BRIMAH, Amida	с	6-12	0-0	4-6	3	2	5	1	16	0	2	2	0	34
02	ADAMS, Jalen	g	3-9	0-1	2-2	1	3	4	2	8	5	1	0	1	31
15	PURVIS, Rodney	g	8-14	4-7	0-0	0	6	6	2	20	2	1	0	2	39
01	VITAL, Christian		3-9	3-8	4-4	1	3	4	2	13	2	2	0	1	26
13	ENOCH, Steven		0-0	0-0	0-0	0	0	0	1	0	0	2	0	0	6
23	DURHAM, Juwan		0-0	0-0	0-0	0	0	0	1	0	1	0	0	0	4
	Team					1	1	2							
	Totals		24-57	9-18	11-14	7	22	29	14	68	14	11	2	4	200
3FC	5 % 1st Half: 10-24 41.7% 5 % 1st Half: 3-6 50.0% F % 1st Half: 3-4 75.0%	2nc		-33 42.4 12 50.0	0% Gan	ne: 2 ne: 1 ne: 1	9-18	50	.1% .0% .6%						Deadball Rebounds 2

#### Cincinnati 82 • 21-2, 10-0

			Total	3-Ptr		Reb	oun	ds							
##	Player		FG-FGA	FG-FGA	FT-FTA	Off	Def	Tot	PF	TP	Α	то	Blk	Stl	Min
11	CLARK, Gary	f	8-14	2-4	2-2	4	7	11	0	20	3	0	2	0	29
24	WASHINGTON, Kyle	f	11-18	3-5	2-2	0	8	8	4	27	2	3	0	0	30
01	EVANS, Jacob	g	0-3	0-1	0-0	1	4	5	1	0	4	1	1	0	30
10	CAUPAIN, Troy	g	3-8	1-3	0-0	1	1	2	1	7	6	1	1	1	27
25	JOHNSON, Kevin	g	2-5	2-4	0-0	0	2	2	0	6	1	1	0	0	29
00	MOORE, Quadri		1-2	1-1	2-2	0	0	0	1	5	1	1	0	0	9
03	JENIFER, Justin		0-1	0-1	0-0	0	1	1	2	0	2	0	0	0	15
13	SCOTT, Tre		0-0	0-0	2-4	1	1	2	0	2	2	0	0	0	10
34	CUMBERLAND, Jarron		5-9	3-7	2-2	0	2	2	2	15	1	1	0	4	21
	Team					1	1	2							
	Totals		30-60	12-26	10-12	8	27	35	11	82	22	8	4	5	200
3F	G % 1st Half: 4-15 26.7%	2nc	half: 8	-29 58.6 11 72.7 -8 75.0	% Gan	ne: 1	2-26	0 50 5 46 2 83	.2%						Deadball ebounds 2

Fast Break Bench 7 13 2 22

Officials: Tom Eades, Keith Kimble, Byron Jarrett Technical fouls: UCONN-None. Cincinnati-None. Attendance: 13428

Score by periods	1st	2nd	Total		In	Off	2nd	Fas
UCONN	26	42	68	Points	Paint	T/O	Chance	Bre
Cincinnati	34	48	82	UCONN CIN	18 26	9 16	3 8	7
ast FG - UCONN 2nd-02:0	9 CIN 2nd-01	11			Sec	vro tiod	- 1 time	

(	Gm 23		Wedne	esday, I	Feb. 8,	20	17	Ga	mpe	l Pa	vilic	on, S	Stor	rs,	Conn.
		ι	JCor	า <mark>ท</mark> 9	7, U	SF	5	51							
us	F 51 • 6-17, 0-12 AAG	0													
			Total	3-Ptr			ooun								
+#	Player		FG-FGA	FG-FGA	FT-FTA	Off	Def	Tot	PF	TP	A	TO	Blk	Stl	Min
1	DA SILVA, Tulio	f	0-6	0-1	2-2	0	1	1	4	2	1	1	0	1	19
4	FITTS, Malik	f	3-7	1-2	1-2	1	4	5	0	8	0	0	0	2	27
2	SANTOS, Luis	f	1-3	0-0	2-2	0	0	0	5	4	0	3	0	0	15
3	THORPE, Geno	g	2-8	1-3	6-6	0	0	0	2	11	3	3	0	1	28
25	HOLSTON, Troy	g	4-11	2-6	0-0	0	2	2	0	10	1	1	0	1	29
0	BIBBY, Michael		3-5	3-4	0-0	0	2	2	1	9	1	1	0	2	34
1	BODWAY, Jake		0-3	0-2	0-0	0	0	0	0	0	2	1	0	0	8
4	BEARD, Henry		0-0	0-0	0-0	1	0	1	0	0	0	1	0	0	2
33	GUERRERO, Ruben		1-3	0-0	1-2	1	2	3	1	3	Ō	Ó	2	0	18
35	ZEIGLER, Bo		2-4	0-0	0-1	2	1	3	1	4	0	0	0	0	20
	Team					2	1	3			-	1	-	-	
	Totals		16-50	7-18	12-15	7	13	20	14	51	8	12	2	7	200
	% 1st Half: 9-24 37.5% % 1st Half: 3-7 42.9%			-26 26.9		ne: 1 ne:	6-50		2.0%						Deadball ebounds
	% 1st Half: 9-11 81.8%			-4 75.0		ne: 1									1
*# 05	Player JACKSON, Vance	f	FG-FGA 0-2	FG-FGA 0-1	FT-FTA 0-0	Off 0	Def 7	Tot 7	PF 4	TP 0	A 3	то 1	Blk 0	Stl 0	Min 18
12	FACEY, Kentan	f	3-7	0-0	1-2	1	2	3	0	7	1	1	1	0	25
35	BRIMAH, Amida	с	4-4	0-0	4-4	3	5	8	1	12	0	2	4	1	25
02	ADAMS, Jalen	g	6-9	6-8	0-0	0	3	3	0	18	10	2	1	0	30
15	PURVIS, Rodney	g	8-13	6-9	1-1	0	3	3	1	23	5	4	0	2	32
01	VITAL, Christian		4-8	4-6	0-0	0	3	3	3	12	5	0	0	2	29
13	ENOCH, Steven		6-6	0-0	3-4	1	2	3	2	15	1	1	0	0	13
23	DURHAM, Juwan		3-4	0-0	2-3	2	2	4	1	8	2	0	0	0	16
24	FOXEN, Christian		0-1	0-0	0-0	0	0	0	1	0	0	0	0	0	2
31	NOYES, Mike		1-1	0-0	0-0	1	0	1	0	2	0	0	0	0	6
33	LOMOTEY, Restinel		0-1	0-0	0-0	Ó	Ō	0	0	0	0	ō	Ō	0	2
45	AIYEGBUSI, Omotayo		0-0	0-0	0-0	0	0	0	0	0	1	0	0	0	2
	Team					3	2	5		5		-	-	-	
	Totals		35-56	16-24	11-14	11	29	40	13	97	28	11	6	5	200
FG	6 % 1st Half: 14-27 51.9%	2nd	i half: 21	-29 72.4	1% Gar	ne: 3	85-56	5 62	2.5%					(	Deadball
3FG	% 1st Half: 6-12 50.0%	2nc	half: 10	-12 83.3	3% Gar	ne: 1	6-24	1 66	.7%						ebounds
FT	% 1st Half: 6-7 85.7%	2nc	i half: 5	5-7 71.4	1% Gar	ne: 1	1-14	1 78	8.6%						0
Offic	ials: Joe DeRosa, Olandis Po	ole. 4	Andrew W	alton											
Tech	nnical fouls: USF-None. UCON														
tte	ndance: 6114														
		1st		otal					In	0		2nd	Fa		B
USF		30		51			Poin	ts	Paint 16	T/ 1		hance 2	Bre 7		Bench 16
UCC	NN	40	57 9	97			UCO	NN	28	1		23	4		37
	FG - USF 2nd-00:28, UCONN 2n											0 time			
	est lead - USF None, UCONN by led for 00:00. UCONN led for 39			tied for 00	):24.				Le	ad ch	nange	d - 0 t	imes.		
sF	led for U0:00. UCONN led for 39	:36. (	same was	tied for 00	):24.										

#### Gm 25 Thursday, Feb. 16, 2017 XL Center, Hartford, Conn. UConn 65, Memphis 62

Me	mphis 62 • 18-9, 8-0	5 AA													
			Total	3-Ptr			ooun								
##	Player		FG-FGA	FG-FGA	FT-FTA	Off	Def		PF	TP			Blk		
01	Lawson, Dedric	f	4-12	1-3	3-4	1	6	7	4	12	2	2	2	0	36
02	Rivers, Jimario	f	2-3	0-0	0-0	4	1	5	2	4	0	2	1	1	25
00	Lawson, K.J.	g	1-7	1-2	4-4	1	6	7	2	7	4	2	0	0	35
03	Martin, Jeremiah	g	3-11	0-5	5-5	1	2	3	2	11	2	3	1	1	35
05	Crawford,Markel	g	6-9	1-4	0-2	2	5	7	1	13	2	1	1	2	39
04	Clergeot, Keon		0-0	0-0	0-0	0	1	1	0	0	0	1	0	0	2
10	Kessee, Christian		0-0	0-0	2-2	0	0	0	0	2	0	0	0	0	2
12	Randall,Craig		5-9	3-7	0-0	1	1	2	2	13	1	2	0	0	26
	Team					0	2	2				4			
	Totals		21-51	6-21	14-17	10	24	34	13	62	11	17	5	4	200
FG	5 % 1st Half: 13-27 48.1%	6 2nd	half: 8	24 33.3	% Gan	ne: 2	1-51	41	.2%						Deadball
	5 % 1st Half: 4-9 44.4%			12 16.7			6-21		1.6%					R	ebounds
FT	% 1st Half: 10-11 90.9%	6 2nd	d half: 4	-6 66.7	'% Gan	ne: 1	4-17	82	.4%						5
UC	ONN 65 • 13-12, 8-5		:												
			Total	3-Ptr		Ret	ooun	ds							
##	Player		FG-FGA	FG-FGA	FT-FTA	Off	Def	Tot	PF	TP	Α	то	Blk	StI	Min
05	JACKSON, Vance	f	1-7	1-4	0-0	2	5	7	2	3	3	2	0	3	30
12	FACEY, Kentan	f	2-5	0-0	4-6	3	7	10	2	8	0	0	3	1	36
35	BRIMAH, Amida	c	4-4	0-0	3-6	1	2	3	3	11	0	2	1	2	21
02	ADAMS, Jalen	q	8-16	2-4	1-2	0	2	2	3	19	6	2	0	2	38
15	PURVIS, Rodney	q	4-13	2-8	0-0	0	1	1	1	10	3	1	0	0	37
01	VITAL, Christian		5-10	2-5	1-1	0	0	0	0	13	4	1	0	1	30
13	ENOCH, Steven		0-0	0-0	1-2	Ő	õ	0	1	1	0	0	õ	0	5
23	DURHAM, Juwan		0-0	0-0	0-0	0	1	1	1	0	0	0	0	0	3
	Team					2	0	2		-	-	-	-	-	-
	Totals		24-55	7-21	10-17	8	18	26	13	65	16	8	4	9	200
FC	6 % 1st Half: 10-30 33.3%	200	half: 14	-25 56.0	1% Can	ne: 2	4.55	13	6%						Deadball
	6 % 1st Half: 2-12 16.7%			-9 55.6			7-21		.3%						ebounds
FT	% 1st Half: 4-7 57.1%	6 2nd	half: 6	10 60.0	% Gan	ne: 1	0-17	58	.8%						6
06	deles Keel Here Des Metilis														
	ials: Karl Hess, Ray Natili, Annical fouls: Memphis-None.														
	ndance: 9631	0000													
Sco	re by periods	1st	2nd Te	otal					In	0	ff	2nd	E-	ist	
	nphis	40		52			Poin		Paint	Т/	o c	hanc	e Bre	ak	Bench
UCC		26		55			MEN UCO		30 30	1		10 6		1	15 14
							500		30	2	-	0		~	1.4

Score tied - 1 time. Lead changed - 2 times.

#### Gm 24 Saturday, Feb. 11, 2017 CFE Arena, Orlando, Fla. UConn 66, UCF 63

#### UCONN 66 • 12-12, 7-5 AAC

## Player														
		Total	3-Ptr			oun								
- IACKCON Van		FG-FGA	FG-FGA	FT-FTA	Off	Def	Tot	PF	TP	Α	TO	Blk	Stl	Min
05 JACKSON, Vance	f	1-4	1-2	0-1	0	2	2	1	3	2	1	0	1	25
12 FACEY, Kentan	f	5-9	0-0	2-2	3	1	4	4	12	0	2	0	0	23
BRIMAH, Amida	с	1-3	0-0	1-3	4	8	12	2	3	0	2	1	0	34
2 ADAMS, Jalen	g	6-11	0-1	2-2	0	3	3	2	14	7	3	2	0	39
5 PURVIS, Rodney	g	5-12	5-6	3-4	0	4	4	2	18	4	1	0	1	39
vITAL, Christian		4-9	3-4	3-5	2	4	6	4	14	0	2	0	0	25
3 ENOCH, Steven		0-0	0-0	0-0	0	0	0	2	0	0	1	1	0	5
23 DURHAM, Juwan		1-4	0-0	0-0	2	1	3	0	2	1	0	0	0	10
Team					1	2	3				2			
Totals		23-52	9-13	11-17	12	25	37	17	66	14	14	4	2	200
JCF 63 ● 15-10, 6-7 A	AC	Total	3-Ptr		Ret	oun	sh							
## Player			FG-FGA	FT-FTA				PF	TP	А	то	Blk	Sti	Min
DAVIS, A.J.	f	2-8	0-2	1-2	2	4	6	4	5	1	2	2	1	29
BROWN, Chad	f	0-0	0-0	1-2	1	2	3	2	1	2	2	2	0	20
4 FALL, Tacko	c	3-4	0-0	0-1	7	4	11	3	6	0	3	1	1	
	q	6-19	0-5	8-11	1	2	3	2	20	3	3	0	0	18
1 TAYLOR, B.J.		0.47												
	q	3-17	2-11	0-0	1	2	3	4	8	2	0	0	1	39
2 WILLIAMS, Matt	g	3-17	2-11 2-3	0-0 2-2	1	2 0	3	4						39 37
2 WILLIAMS, Matt 0 EFIANAYI, Tank	g								8	2	0	0	1	39 37
12 WILLIAMS, Matt 20 EFIANAYI, Tank	g	3-5	2-3	2-2	0	0	0	0	8 10	2 0	0	0	1 1	39 37 17 1
2 WILLIAMS, Matt 20 EFIANAYI, Tank 25 MUMIN, Djordjije	g	3-5 0-0	2-3 0-0	2-2 0-0	0	0	0	0	8 10 0	2 0 0	0	000000000000000000000000000000000000000	1 1 0	17
2 WILLIAMS, Matt 0 EFIANAYI, Tank 05 MUMIN, Djordjije 4 BANYARD, Nick	g	3-5 0-0 5-9	2-3 0-0 3-5	2-2 0-0 0-0	0 0 5 0 3	0 0 3 1 1	0 0 8 1 4	0 0 4 1	8 10 0 13	2 0 0	0 0 0	0 0 0 2	1 1 0 1	39 37 17 1 35
2 WILLIAMS, Matt 0 EFIANAYI, Tank 5 MUMIN, Djordjije 4 BANYARD, Nick 1 LAING, Nathan	g	3-5 0-0 5-9	2-3 0-0 3-5	2-2 0-0 0-0	00503	0 0 3 1	0 0 8 1	0 0 4 1	8 10 0 13	2 0 0 0	0 0 0	0 0 0 2	1 1 0 1	39 37 17 1 35

Attendance: 5215

Score by periods	1st	2nd	Total
UCONN	35	31	66
UCF	23	40	63

Largest lead - UCONN by 18 2nd-13:42, UCF by 7 1st-08:39. UCONN led for 29:28. UCF led for 04:43. Game was tied for 05:48.

Points UCONN UCF	In Paint 16 30	Off T/O 6 13	2nd Chance 13 20	Fast Break 0 6	Bench 16 23
			- 4 times ged - 4 ti		

Gm 26	Sunday, Feb. 19, 2017 Liacouras Center, Philadelphia, Pa.
	UConn 64, Temple 63

#### UCONN 64 • 14-12, 9-5 Total 3-Ptr Rebounds A TO Blk Stl Min 0 3 1 1 26 0 2 1 0 30 0 0 1 0 18 5 3 0 1 38 5 2 0 0 39 1 0 0 2 30 0 1 0 1 38 5 2 0 0 39 1 0 0 1 10 0 1 0 0 1 9 ## Player05 JACKSON, Vance12 FACEY, Kentan 35 BRIMAH, Amida ADAMS, Jalen PURVIS, Rodney VITAL, Christian 13 ENOCH Steven 23 DURHAM, Juwan Team 23-49 8-18 10-14 8 21 29 16 64 11 12 5 200 3 Totals FG % 1st Half: 10-25 40.0% 2nd half: 13-24 54.2% Game: 23-49 46.9% 3FG % 1st Half: 3-10 30.0% 2nd half: 5-8 62.5% Game: 8-18 44.4% FT % 1st Half: 6-10 60.0% 2nd half: 4-4 100.0 Game: 10-14 71.4% Deadball Rebounds 3 TEMPLE 63 • 14-14, 5-10 Total 3-Ptr Rebounds Rebounds Off Def Tot PF TP A TO Bit Min 0 1 1 2 2 0 1 0 1 1 9 0 2 2 2 11 0 0 0 2 2 2 3 5 2 11 6 4 0 1 3 2 4 6 0 17 6 1 1 40 1 1 2 6 4 0 1 3 29 1 1 2 1 1 0 1 3 29 1 1 2 1 0 1 0 1 2 2 0 1 1 2 1 1 2 1 1 1 1 1 1 1 1 1 1 1 1 1 1 <t Player ENECHIONYIA, Obi MOORE, Damion ALSTON, JR., Shizz DINGLE, Daniel FG-FGA FG-FGA FT-FTA Off Def Tot PF 0-2 5-5 5-16 6-11 2-2 1-1 0-0 0-1 0-1 0-0 1-9 2-4 1-3 3-3 0-1 0-0 3-4 13 ROSE, Quinton 02 MOORE II, Alani 10 WILLIAMS, Mark 24 AFLAKPUI, Ernest 2-8 4-5 0-3 1-2 1-3 0-0 1-2 2-2 Team Totals 0 2 2 7 19 26 14 \_\_\_\_ 23-52 7-21 10-14 7 200 63 19 10 3 FG % 1st Half: 11-25 44.0% 2nd half: 12-27 44.4% Game: 23-52 44.2% 3FG % 1st Half: 5-9 55.6% 2nd half: 2-12 16.7% Game: 7-21 33.3% FT % 1st Half: 8-11 72.7% 2nd half: 2-3 66.7% Game: 10-14 71.4% Deadball Rebounds 5 Officials: Doug Sirmons, Pat Adams, Roger Ayers Technical fouls: UCONN-None. TEMPLE-None. Attendance: 8702 Score by periods 1st 2nd Total UCONN 29 35 64 TEMPLE 35 28 63 Points UCONN TU

Last FG - UCONN 2nd-00:03, TU 2nd-02:32. Largest lead - UCONN by 2 1st-17:40, TU by 10 2nd-08:29. UCONN led for 01:01. TU led for 35:55. Game was tied for 02:59.

In Off 2nd Fast Paint T/O Chance Break Bench 26 16 8 4 13 16 11 8 2 16 Score tied - 5 times. Lead changed - 7 times.

Last FG - MEM 2nd-00:01, UCONN 2nd-00:00. Largest lead - MEM by 17 1st-03:10, UCONN by 5 1st-16:51. MEM led for 33:23, UCONN led for 05:40. Game was tied for 00:57.

#### Gm 27 Wednesday, Feb. 22, 2017 Hofheinz Pavilion, Houston, TX Houston 75, UConn 70

	ONN 70 • 14-13, 9-6														
			Total	3-Ptr		Reb	oun	ds							
##	Player	1	FG-FGA	FG-FGA	FT-FTA	Off I	Def	Tot	PF	TP	А	то	Blk	Stl	Min
05	JACKSON, Vance	f	5-10	3-7	3-5	0	2	2	2	16	0	0	0	0	31
12	FACEY, Kentan	f	4-10	0-0	1-3	6	5	11	5	9	1	3	1	0	25
35	BRIMAH, Amida	с	1-2	0-0	2-2	2	6	8	3	4	0	2	1	0	24
02	ADAMS, Jalen	g	5-14	1-4	7-8	1	3	4	4	18	5	2	0	2	37
15	PURVIS, Rodney	g	3-8	2-5	3-4	0	5	5	5	11	2	0	0	1	38
01	VITAL, Christian		2-12	0-5	2-2	2	1	3	2	6	1	2	0	0	23
13	ENOCH, Steven		3-3	0-0	0-0	0	1	1	1	6	0	1	0	1	16
23	DURHAM, Juwan		0-0	0-0	0-0	0	1	1	1	0	0	0	0	0	6
31	NOYES, Mike		0-0	0-0	0-0	0	0	0	0	0	0	0	0	0	0+
	Team					2	3	5							
	Totals		23-59	6-21	18-24	13	27	40	23	70	9	10	2	4	200
3FG FT	% 1st Half: 2-8 25.0% 2	nd nd	half: 4-	29 31.0 13 30.8 13 69.2	% Gan	ne: 2 ne: 6 ne: 1	5-21	28	.0% .6% .0%						Deadball ebound: 4
по	03101 /3 • 19-8, 10-5		Total	3-Ptr		Reb	oun	de							
##	Player	Ŀ		FG-FGA	ET ETA				PF	TP	•	то	Blk	C+1	Min
<i>""</i>	DAVIS, Devin	f	4-12	0-0	3-4	3	2	5	1	11	0	0	0	0	23
33		c	3-5	1-1	2-3	6	5	11	3	9	0	0	1	1	31
21		q	9-19	3-9	4-4	2	7	9	2	25	õ	0	ò	ò	38
25		a	1-8	1-3	1-2	0	2	2	2	4	7	1	0	2	33
32		q	3-10	1-3	1-2	0	~								55
		9			9-10	0	6	6	2	16	4	3	0	1	40-
00	KNOWLES Danrad				9-10 2-2	0	6	6	2	16	4	3	0	1	40- 21
	KNOWLES, Danrad VANBECK, Wes		2-5 0-4	0-0	2-2	0 3 0	6 2 0	6 5 0	2 3 1	6	4	3 1 0	0	1 1 0	40- 21 9
12	VANBECK, Wes		2-5			3	2	5	3		0	1	0	1	21
12	VANBECK, Wes		2-5 0-4	0-0 0-3	2-2 2-2	3	2 0	5 0	3	6 2	0	1 0	0	1	21 9
12	VANBECK, Wes NKALI, Bertrand		2-5 0-4	0-0 0-3	2-2 2-2	3 0 2 1	2 0 0	5 0 2	3 1 3	6 2	0 0 0	1 0	0	1	21 9 5
3FG FT Offic Tech	VANBECK, Wes NKALI, Bertrand Team Totals 5% 1st Half: 10-33 30.3% 2 5% 1st Half: 2-9 22.2% 2	nd nd nd sor	2-5 0-4 0-1 22-64 half: 12 half: 4- half: 18 n (U1), B	0-0 0-3 0-0 6-19 -31 38.7 10 40.0 -21 85.7 yron Jarre	2-2 2-2 2-2 25-29 % Gan % Gan	3 0 2 1	2 0 1 25 2-64	5 0 2 2 42 34 31	3 1 3 17 .4%	6 2 2	0 0 0	1 0 0	0 0 0	1 0 0 5	21 9 5 200
12 13 FC 3FC FT Offic Tech Atte	VANBECK, Wes NKALI, Bertrand Team Totals 5% tst Half: 10-33 30.3% 2 5% tst Half: 2-9 22.2% 2 5% tst Half: 7-8 87.5% 2 ials: Antinio Petty (R), Steve 0 nical fouls: UCONN-TEAM. HOU	nd nd nd sor ST(	2-5 0-4 0-1 22-64 half: 12 half: 4- half: 18 n (U1), B DN-None	0-0 0-3 0-0 6-19 -31 38.7 10 40.0 -21 85.7 yron Jarre	2-2 2-2 2-2 25-29 % Gan % Gan	3 0 2 1 17 ne: 2 ne: 6	2 0 1 25 2-64	5 0 2 2 42 34 31	3 1 3 17 .4%	6 2 2	000	1 0 0	000	1 0 0 5	21 9 5 200 Deadball ebounds
12 13 FC 3FC FT Offic Tech Atte	VANBECK, Wes NKALI, Bertrand Team Totals 5% tst Half: 10-33 30.3% 2 5% tst Half: 2-9 22.2% 2 5% tst Half: 7-8 87.5% 2 class: Antinio Petty (R), Steve O nnical fouls: UCONN-TEAM. HOU ndance: 4131	nd nd sor STC	2-5 0-4 0-1 22-64 half: 12 half: 4- half: 18 n (U1), B DN-None	0-0 0-3 0-0 6-19 -31 38.7 10 40.0 -21 85.7 yron Jarre	2-2 2-2 2-2 25-29 % Gan % Gan	3 0 2 1 17 ne: 2 ne: 6 ne: 2	2 0 1 25 2-64	5 0 2 2 42 34 31 86	3 1 3 17 .4% .6% .2%	6 2 2 75	0 0 11	1 0 5 2nd	0 0 0 1	1 0 5 R	21 9 5 200 Deadball ebounds

#### Gm 28 Saturday, Feb. 25, 2017 XL Center, Hartford, Conn. SMU 69, UConn 61

#### SMU 69 • 25-4, 15-1 AAC

SIVIU 65	7 • 25-4, 15-1 AA	ic i													
			Total	3-Ptr			ound	ds .							
## Play	er		FG-FGA	FG-FGA	FT-FTA	Off	Def	Tot	PF	TP	Α	TO	Blk	Stl	Min
00 MO	ORE, Ben	f	6-9	0-0	3-6	2	7	9	3	15	2	0	2	1	39
33 OJE	LEYE, Semi	f	4-12	1-4	7-9	1	4	5	2	16	2	0	0	1	30
	TON, Shake	g	7-14	6-11	0-1	0	8	8	4	20	2	1	0	0	36
	WN, Sterling	g	4-7	2-2	1-2	0	2	2	2	11	2	1	0	1	28
	TER, Jarrey	g	1-4	1-2	1-2	2	2	4	1	4	3	1	0	0	33
	OWELL, Dashawn		0-0	0-0	0-0	1	0	1	1	0	0	0	0	0	10
	TOPOULOS, Leo		0-0	0-0	0-0	0	0	0	1	0	0	0	0	0	1
	LOGU, Ben		1-5	0-2	1-4	1	1	2	0	3	0	1	0	0	23
Tea						3	2	5				1			
Tota	als		23-51	10-21	13-24	10	26	36	14	69	11	5	2	3	200
FG % 1s	st Half: 13-26 50.0%	2nd	half: 10	-25 40 0	)% Gan	ne: 2	3-51	45	1%					ſ	Deadball
3FG % 1s				-8 12.5		ne: 1								R	ebounds
FT % 1s	st Half: 6-11 54.5%	2nc	half: 7-	13 53.8	3% Gan	ne: 1	3-24	54	.2%						4
	61 • 14-14, 9-7														
OCONIN	101 • 14-14, 3-7	~~	Total	3-Ptr		Dek	oun	do							
Disc					FT-FTA		Def		PF	тр		то	Blk	~~!	Min
## Play			5-9	2-4	2-2			101		14	2				
	KSON, Vance	f	7-12	2-4	2-2	0	1 5	9	5 4	14	2	1	0	0	33 38
	EY, Kentan MAH, Amida		0-3	0-1	1-1	4		11	4	15	1	0	4	0	38
	MAH, Amida MS. Jalen	с	1-6	0-0	2-2	0	2	2	2	4	2	1	4	0	34 16
	VIS, Rodnev	g	4-18	2-12	1-1	1	2	4	2	11	2	1	0	1	39
	AL. Christian	g	5-9	3-6	1-1	1	3	4	2	14	1	2	0	0	39
	CH, Steven		0-0	0-0	0-0	0	0	0	1	0	0	0	0	0	7
	RHAM, Juwan		1-1	0-0	0-0	0	0	0	2	2	0	0	0	0	2
Tea			1-1	0-0	0-0	5	1	6	2	2	0	0	0	0	2
Tota			23-58	7-24	8-11	12		37	19	61	9	6	4	1	200
										1		-			
FG % 1s 3FG % 1s	st Half: 11-32 34.4% st Half: 2-10 20.0%		half: 12 half: 5	-26 46.2		ne: 2	3-58 7-24		.7% .2%						Deadball ebounds
5FG % 15				-2 100			7-24 8-11		.2%					N.	0
							5								
	Jamie Luckie, Clarence				non										
Attendanc	fouls: SMU-BROWN, S e: 13553	teriinę	g. UCONN	-None.											
/ ccondunia															
Score by	periods	1st		otal					In	Of		2nd		ast	
SMU		41		59			Point SMU	s	Paint 24	T/0 10		Chanc 15		eak 4	Bench 3
UCONN		30	31 6	51			UCON	٨N	28	7		16		4	16
Lact EC S	MU 2nd-02:51, UCONN 2	nd 00	-02						c,	ore ti	od.	1 tim			
	d - SMU by 16 1st-08:04			t-18:57.						ad ch					
	r 37:59. UCONN led for 0				1:02.										

Last FG - SMU 2nd-02:51, UCONN 2nd-00:03. Largest lead - SMU by 16 1st-08:04, UCONN by 3 1st-18:57. SMU led for 37:59. UCONN led for 00:59. Game was tied for 01:02.

ciii 2 /	ECU 66, UConn 62
Gm 29	Wednesday, March 1, 2017 Minges Coliseum, Greenville, NC

Score tied - 0 times. Lead changed - 1 time.

UCONN	62 .	14 15	0.0	A A C

Last FG - UCONN 2nd-00:00, HOU 2nd-02:44. Largest lead - UCONN by 12 1st-00:38, HOU by 9 2nd-09:52. UCONN led for 25:35. HOU led for 13:57. Game was tied for 00:28.

			Total	3-Ptr		Ret	oun	ds							
##	Player			FG-FGA	FT-FTA				PF	TP	А	то	Blk	Stl	Min
05	JACKSON, Vance	f	3-4	2-3	2-4	1	4	5	4	10	0	4	0	0	36
12	FACEY, Kentan	f	2-7	0-0	8-14	4	7	11	3	12	0	1	1	1	40-
35	BRIMAH, Amida	с	2-4	0-0	4-4	1	8	9	5	8	0	2	3	0	23
02	ADAMS, Jalen	g	5-15	1-5	1-1	0	3	3	1	12	6	6	0	3	40
15	PURVIS, Rodney	g	3-15	3-9	3-3	0	3	3	3	12	3	0	1	3	40
13	ENOCH, Steven		1-3	0-0	4-4	3	2	5	3	6	0	1	1	0	12
23	DURHAM, Juwan		1-2	0-0	0-0	0	1	1	1	2	0	0	1	0	9
	Team					0	1	1				1			
	Totals		17-50	6-17	22-30	9	29	38	20	62	9	15	7	7	200
3FG	6 % 1st Half:         11-24         45.8%           6 % 1st Half:         3-6         50.0%           7 % 1st Half:         7-7         100.0	2nc	half: 3	26 23.1 11 27.3 -23 65.2	6% Gan	ne: 1 ne: ( ne: 2	5-17	35	.3%						Deadball tebounds 5

East Carolina 66 • 14-16, 6-11 AAC

	Total	3-Ptr
 Blavor	LEC ECA	EC ECALET

			Total	3-Ptr		Ret	oun	ds							
##	Player		FG-FGA	FG-FGA	FT-FTA	Off	Def	Tot	PF	TP	Α	то	Blk	Stl	Min
02	WHITE, Caleb	f	8-16	7-13	5-5	1	3	4	0	28	2	0	0	0	38
13	NZEGE, Michel	f	0-2	0-1	2-2	2	3	5	4	2	0	0	0	0	17
31	WASHINGTON, Andre	с	0-3	0-0	4-8	3	3	6	4	4	1	2	2	0	22
01	SHEPPARD, Jeremy	g	3-10	1-5	1-2	0	3	3	3	8	5	3	0	3	32
15	BARKLEY, Kentrell	g	6-11	3-4	3-4	2	6	8	3	18	2	2	0	1	36
00	RIAK, Deng		0-3	0-0	0-1	1	7	8	3	0	0	2	2	0	27
04	HUGHES, Elijah		1-3	1-3	1-2	0	2	2	3	4	2	2	0	0	16
21	TYSON, B.J.		1-5	0-2	0-0	0	0	0	0	2	1	2	0	2	12
	Team					0	0	0				1			
	Totals		19-53	12-28	16-24	9	27	36	20	66	13	14	4	6	200
3FC	6 % 1st Half:         9-28         32.1%           6 % 1st Half:         6-17         35.3%           7 % 1st Half:         4-5         80.0%	2nc	l half: 10 l half: 6- l half: 12	11 54.5	% Gan	ne: 1 ne: 1 ne: 1	2-28	3 42	.8% .9% .7%						Deadball ebounds 4

Officials: Pat Adams, Steve Olson, Rick Crawford Technical fouls: UCONN-None. East Carolina-None. Attendance: 4354

core by periods	1st	2nd	Total		In	Off	2nd	Fast	
JCONN	32	30	62	Points	Paint	T/O	Chance	Break	E
East Carolina	28	38	66	UCONN ECU	14 14	12 10	7	2	

Largest lead - UCONN by 10 1st-06:33, ECU by 9 2nd-11:15. UCONN led for 22:50. ECU led for 13:01. Game was tied for 04:09.

Gm 30	Sunday, March 5, 2017 Gampel Pavilion, Storrs, Conn.
	Cincinnati 67, UConn 47

#### Cincinnati 67 • 27-4, 16-2 AAC

			Total	3-Ptr											
##	Player		FG-FGA	FG-FGA	FT-FTA	Off	Def	Tot	PF	TP	А	то	Blk	Stl	Min
01	EVANS, Jacob	f	4-13	2-5	2-2	4	2	6	3	12	1	0	0	0	34
11	CLARK, Gary	f	7-14	1-4	2-5	5	9	14	2	17	0	1	0	3	25
24	WASHINGTON, Kyle	f	2-6	0-1	3-4	2	4	6	4	7	2	1	0	1	21
10	CAUPAIN, Troy	g	2-7	2-5	0-1	0	3	3	2	6	2	1	0	0	28
25	JOHNSON, Kevin	g	1-6	1-5	2-2	0	1	1	1	5	1	0	0	0	22
00	MOORE, Quadri		1-5	0-3	0-0	1	2	3	1	2	1	0	0	1	13
03	JENIFER, Justin		1-2	1-1	0-0	0	1	1	0	3	1	0	0	1	20
13	SCOTT, Tre		0-3	0-0	0-0	0	1	1	0	0	0	0	0	0	5
33	BROOKS, Nysier		0-1	0-0	0-0	0	0	0	2	0	0	0	1	0	7
34	CUMBERLAND, Jarron		6-9	0-2	3-3	2	1	3	1	15	1	1	1	0	25
	Team					3	3	6				2			
	Totals		24-66	7-26	12-17	17	27	44	16	67	9	6	2	6	200
3FC	6 % 1st Half: 4-16 25.0%	2nc	half: 3-	-26 42.3 10 30.0 11 81.8	% Gan	ne:	4-66 7-26 2-17	26	.4% .9% .6%						Deadball ebounds 5

# UCONN 47 • 14-16, 9-9 AAC Total 3-Ptr

UC	ONN 47 • 14-16, 9-9 /	AA	;												
			Total	3-Ptr		Ret	ooun	ds							
##	Player		FG-FGA	FG-FGA	FT-FTA	Off	Def	Tot	PF	TP	Α	ТО	Blk	Stl	Min
12	FACEY, Kentan	f	1-9	0-1	6-6	2	8	10	4	8	0	2	0	0	30
35	BRIMAH, Amida	с	5-6	0-0	1-4	2	4	6	3	11	1	1	1	0	36
01	VITAL, Christian	g	1-8	1-6	1-2	1	3	4	2	4	3	2	0	0	35
02	ADAMS, Jalen	g	2-7	0-3	0-0	2	3	5	3	4	4	4	1	0	29
15	PURVIS, Rodney	g	4-11	1-6	6-6	0	2	2	1	15	1	1	2	0	36
13	ENOCH, Steven		1-5	0-0	0-0	0	2	2	0	2	1	0	1	0	17
23	DURHAM, Juwan		1-1	1-1	0-0	0	0	0	2	3	0	1	0	0	13
24	FOXEN, Christian		0-0	0-0	0-0	0	0	0	0	0	0	0	0	0	2
31	NOYES, Mike		0-1	0-1	0-0	0	0	0	0	0	0	0	0	0	2
	Team					1	3	4							
	Totals		15-48	3-18	14-18	8	25	33	15	47	10	11	5	0	200
FC	% 1st Half: 8-30 26.7%	200	half: 7	18 38 9	9% Gan		E 40	3 31	20/						Deadball
	6 % 1st Half: 1-11 9.1%			-7 28.6			3-18		.7%						ebounds
	% 1st Half: 6-8 75.0%			10 80.0			4-18		.8%						2
			-												
	Jole, Doug Shows, Michael Str														

Officials: Doug Shows, Michael Stephens, Clarence Armstrong Technical fouls: Cincinnati-None. UCONN-None.

Attendance:	9331

re by periods	1st	2nd	Total		In	Off	2nd	Fast	
ncinnati	33	34	67	Points	Paint	T/O	Chance	Break	B
CONN	23	24	47	CIN UCONN	24 12	8 2	17 7	4	
ast FG - CIN 2nd-03:05, U0 argest lead - CIN by 23 2nd			ne				I - 0 times aed - 0 ti		

Last FG - CIN 2nd-03:05, UCONN 2nd-02:51. Largest lead - CIN by 23 2nd-07:15, UCONN None. CIN led for 37:08. UCONN led for 00:00. Game was tied for 02:52.

Gm 31	Thu	irsday,	March	9, 201	<u>7 X</u>	LC	ent	er, F	larti	forc	1, C	onn	<u>.</u>	
	UC	onn	77,	USF	6	6								
USF 66 • 7-23		Tetel	2.01-		Dut									
		Total	3-Ptr			oun			-		-			
## Player				FT-FTA		Def		PF	TP		TO			Min
35 ZEIGLER, Bo	f	2-6	0-1	0-0	0	4	4	4	4	3	0	1	1	25
42 SANTOS, Luis	f	1-1	0-0	4-4	0	3	3	3	6	0	3	0	0	12
33 GUERRERO, Ruben	с	3-8	0-0	1-2	2	2	4	2	7	0	1	2	0	32
10 BIBBY, Michael	g	4-8	2-5	3-4	0	4	4	4	13	2	2	0	3	39
13 THORPE, Geno	g	9-15	4-6	1-1	0	1	1	5	23	6	8	0	2	34
11 BODWAY, Jake		0-0	0-0	0-0	0	0	0	1	0	0	1	0	0	2
21 DA SILVA, Tulio		4-10	0-0	2-3	0	7	7	2	10	1	3	0	2	28
25 HOLSTON, Troy		1-10	1-7	0-2	0	3	3	2	3	3	2	1	1	28
Team					6	3	9				1			
Totals		24-58	7-19	11-16	8	27	35		66	15	21	4	9	200
FG % 1st Half: 10-26 38.5 3FG % 1st Half: 3-9 33.3 FT % 1st Half: 6-9 66.7	% 2nd		-32 43.8 -10 40.0 5-7 71.4	0% Gar	ne: 2 ne: 1 ne: 1	7-19	36	.4% .8% .8%						Deadball ebounds 2
UCONN 77 • 15-16														
		Total	3-Ptr		Ret	oun	ds							
## Player		FG-FGA	FG-FGA	FT-FTA	Off	Def	Tot	PF	TP	Α	TO	Blk	Stl	Min
12 FACEY, Kentan	f	0-6	0-0	2-2	0	3	3	4	2	1	4	0	0	19
35 BRIMAH, Amida	с	4-9	0-0	5-6	4	3	7	3	13	0	0	2	0	29
01 VITAL, Christian	g	4-8	2-3	1-5	0	4	4	2	11	2	3	0	4	39
02 ADAMS, Jalen	g	3-6	0-0	2-2	1	4	5	3	8	4	4	1	2	39
15 PURVIS, Rodney	g	9-17	3-6	9-10	2	4	6	1	30	0	0	2	3	39
05 JACKSON, Vance		2-6	1-4	2-2	1	5	6	1	7	2	4	0	0	21
13 ENOCH, Steven		0-1	0-0	6-6	0	2	2	2	6	0	0	1	0	13
23 DURHAM, Juwan		0-1	0-0	0-0	0	0	0	0	0	0	0	0	0	1
Team		• •		00	1	4	5	0	Ŭ	0	1	0	0	
Totals		22-54	6-13	27-33	9	29	38	16	77	9	16	6	9	200
FG % 1st Half:         11-26         42.3           3FG % 1st Half:         3-7         42.9           FT % 1st Half:         17-18         94.4	% 2nd	d half: 11 d half: 3 d half: 10	-6 50.0	0% Gar	ne: 2 ne: 0 ne: 2	6-13	46	.2%						Deadball ebounds 2
Officials: Mike Nance, Peter Ju Technical fouls: USF-None. UC Attendance: 4874 2017 Frontier Communications First Round game: No. 6-seed UConn advances to play No. 3 at 9:00 p.m.	ONN-Ne Amerie UConn	one. can Men's against N	Basketba o. 11-see	d USF		р								
Score by periods	1st		otal					In	Of		2nd	Fa		D t
USF	29		56			Point	IS	Paint 26	T/ 19		hance 7		eak 6	Bench 13
UCONN	42	35	77			UCO	NN	30	2		9		3	13
Last FG - USF 2nd-02:48, UCONN Largest lead - USF by 1 1st-14:11 USF led for 01:58. UCONN led for	, UCONI	V by 15 2n							core ti ead ch					

#### Gm 33 Saturday, March 11, 2017 XL Center, Hartford, Conn. Cincinnati 81, UConn 71

#### UCONN 71 • 16-17

Total 3-Ptr Rebounds															
			Total	3-Ptr		Rel	ooun	ds							
+#	Player		FG-FGA	FG-FGA	FT-FTA	Off	Def	Tot	PF	TP	Α	TO	Blk	Stl	Min
12	FACEY, Kentan	f	3-4	0-0	1-1	1	1	2	5	7	0	0	0	0	13
35	BRIMAH, Amida	с	1-5	0-0	2-2	6	2	8	4	4	1	3	3	0	31
01	VITAL, Christian	g	6-10	2-4	4-6	2	7	9	4	18	1	2	0	0	40
02	ADAMS, Jalen	g	7-17	1-4	5-5	1	2	3	4	20	3	1	0	1	29
15	PURVIS, Rodney	g	3-11	3-8	1-2	1	3	4	5	10	1	1	0	2	35
05	JACKSON, Vance		1-5	1-3	4-5	0	3	3	4	7	1	0	0	0	27
13	ENOCH, Steven		0-2	0-0	2-2	0	1	1	2	2	0	0	0	0	13
23	DURHAM, Juwan		1-2	0-0	1-2	4	0	4	4	3	0	0	1	0	11
24	FOXEN, Christian		0-0	0-0	0-0	0	0	0	0	0	0	0	0	0	0+
31	NOYES, Mike		0-0	0-0	0-0	0	0	0	0	0	0	0	0	0	1
	Team					0	2	2				1			
	Totals		22-56	7-19	20-25	15	21	36	32	71	7	8	4	3	200
FG % 1st Half:         8-26         30.8%         20 half:         14-30         46.7%         Game:         22-56         39.3%         Deadt           3FG % 1st Half:         3-39         3.3%         Cnd half:         4-10         40.0%         Game:         7.19         36.8%         Rebou           F1%         s1st Half:         10-17         8.3.3%         Canden:         7.19         36.8%         Rebou															

#### Cincinnati 81 • 29-4

Cincinnati 81 • 29-4 Total 3-Ptr Rebounds														
		Total	3-Ptr		Ret	oun	ids .							
## Player		FG-FGA	FG-FGA	FT-FTA	Off	Def	Tot	PF	TP	Α	то	Blk	StI	Min
11 CLARK, Gary	f	5-9	0-0	15-16	2	7	9	2	25	0	1	0	0	34
24 WASHINGTON,	Kyle f	0-5	0-1	0-0	0	1	1	4	0	0	0	0	0	15
01 EVANS, Jacob	g	5-7	3-3	8-10	0	4	4	3	21	1	0	0	2	29
10 CAUPAIN, Troy	g	4-12	3-7	7-8	1	3	4	2	18	5	1	1	0	38
25 JOHNSON, Kevi	ר g	0-2	0-2	0-0	1	0	1	1	0	1	0	0	0	26
00 MOORE, Quadri		1-6	1-6 0-3		2	1	3	4	3	0	1	0	0	13
03 JENIFER, Justin		0-0	0-0	0-0	0	0	0	2	0	0	1	0	0	2
13 SCOTT, Tre		0-0	0-0	0-0	0	0	0	0	0	0	0	0	0	3
33 BROOKS, Nysie		0-1	0-0	3-4	2	3	5	4	3	0	0	0	0	13
34 CUMBERLAND,	larron	3-5	1-3	4-6	1	1	2	2	11	1	1	0	2	27
Team					4	2	6				1			
Totals		18-47	7-19	38-46	13	22	35	24	81	8	6	1	4	200
FG % 1st Half:         13-26         50.0%         2nd half:         5-21         23.8%         Game:         18-47         38.3%         Deadball           3FG % 1st Half:         5-10         50.0%         2nd half:         2-9         22.2%         Game:         7-19         36.8%         Rebounds           FT % 1st Half:         10-15         66.7%         2nd half:         28-31         90.3%         Game:         38-46         82.6%         3														

Officials: Karl Hess, Mike Nance, Ron Groover Technical fouls: UCONN-PURVIS, Rodney. Cincinnati-BROOKS, Nysier. Attendance: 8117 2017 Frontier Communications American Men's Basketball Championship Semifinal Round game: No. 2-seed Cincinnati against No. 6-seed UConn Cincy advances to play SMU in Sunday's final at 3:15 pm.

Score by periods	1st	2nd	Total
UCONN	29	42	71
Cincinnati	41	40	81
ast FG - UCONN 2nd-00:	E CIN 2md 02	- 24	

Largest lead - UCONN None, CIN by 14 1st-03:34. UCONN led for 00:00. CIN led for 39:05. Game was tied for 00:55.

Lead changed - 0 times.

#### Gm 32 Friday, March 10, 2017 XL Center, Hartford, Conn. UConn 74, Houston 65

#### UCONN 74 • 16-16

		Total	3-Ptr		Ret	ooun	ds							
##	Player	FG-FGA	FG-FGA	FT-FTA	Off	Def	Tot	PF	TP	Α	то	Blk	Stl	Min
12	FACEY, Kentan f	1-3	0-0	1-2	1	4	5	2	3	1	3	1	0	31
35	BRIMAH, Amida c	2-3	0-0	0-0	1	2	3	4	4	1	2	2	0	13
01	VITAL, Christian g	5-9	2-4	0-1	1	3	4	3	12	2	0	0	1	38
02	ADAMS, Jalen g	6-12	2-4	9-10	0	4	4	2	23	5	3	0	2	40
15	PURVIS, Rodney g	6-11	2-6	4-5	1	5	6	3	18	2	3	1	0	35
05	JACKSON, Vance	4-5	2-3	2-2	0	3	3	2	12	1	0	0	0	25
13	ENOCH, Steven	0-1	0-0	2-2	0	2	2	1	2	0	3	2	0	18
23	DURHAM, Juwan	0-0	0-0	0-0	0	0	0	0	0	0	0	0	0	0+
	Team				2	5	7							
	Totals	24-44	8-17	18-22	6	28	34	17	74	12	14	6	3	200
FI		d half: 11			ne: 1		81	.1% .8%					R	ebounds 0
		Total	3-Ptr			ooun								
##	Player		FG-FGA		Off	Def		PF	TP	Α		Blk		Min
15	DAVIS, Devin f	3-7	0-0	0-2	1	2	3	4	6	1	2	0	2	32
33	MEYER, Kyle c	0-1	0-0	0-0	1	2	3	3	0	1	0	0	1	17
21	DOTSON, Damyean g	4-14	3-7	4-4	0	3	3	1	15	0	0	0	1	38
25	ROBINSON, Jr., Galen g	8-15	1-3	0-0	1	4	5	3	17	5	2	0	1	37
32	GRAY, Rob g	10-22	2-9	3-4	2	5	7	1	25	3	0	0	0	40
00	KNOWLES, Danrad	0-3	0-0	0-0	1	1	2	0	0	0	0	1	0	12
03	BROOKS, Armoni	0-0	0-0	0-0	0	1	1	1	0	0	0	0	1	6
12	VANBECK, Wes	0-0	0-0	0-0	0	0	0	4	0	0	0	0	0	11
13	NKALI, Bertrand	1-1	0-0	0-0	0	0	0	1	2	0	1	0	0	7
	Team				4	0	4							
	Totals	26-63	6-19	7-10	10	18	28	18	65	10	5	1	6	200

UConn advances to play in Saturday's Semifinals at 5:00 p.m. against Cincinnati

Score by periods

UCONN HOUSTON

nd Tota
39 74
65

Last FG - UCONN 2nd-00:14, HOU 2nd-01:16. Largest lead - UCONN by 11 2nd-00:48, HOU by 11 1st-10:31. UCONN led for 27:34. HOU led for 09:43. Game was tied for 02:42.

Score tied - 2 times. Lead changed - 2 times



# 2016-17 **UConn Huskies**





CHRISTIAN VITAL Fr. G 6-2 178 Queens Village, N.Y.



STEVEN ENOCH So. F 6-11 258 Norwalk, Conn.

**CHRISTIAN FOXEN** 

Jr. F 6-8 227

Rocky Hill, Conn.

**KEVIN OLLIE** 

Head Coach



JALEN ADAMS So. G 6-3 195 Roxbury, Mass.



RODNEY PURVIS R-Sr. G 6-4 205 Raleigh, N.C.



MICHAEL NOYES Sr. G 6-0 186 Granby, Conn.



GLEN MILLER Associate Head Coach



ALTERIQUE GILBERT Fr. G 6-0 175 Richmond, Va.



MAMADOU DIARRA Fr. F 6-8 215 Queens, N.Y.




**RESTINEL LOMOTEY** Jr. G 6-3 198 Branford, Conn.



**RICKY MOORE** Assistant Coach



VANCE JACKSON Fr. F 6-8 229 Los Angeles, Calif.



TERRY LARRIER R-So. G/F 6-8 192 Bronx, N.Y.



AMIDA BRIMAH Sr. C 7-0 230 Accra, Ghana



**DWAYNE KILLINGS** Assistant Coach



KENTAN FACEY Sr. F 6-10 227 Trelawny, Jamaica



JUWAN DURHAM Fr. F 6-11 207 Tampa, Fla.



**OMOTAYO AIYEGBUSI** Fr. G 6-4 200 Philadelphia, Pa.



**KEVIN FREEMAN** Director of Basketball Administration



# **Rodney PURVIS**

# #15 Redshirt Senior • Guard 6-4 • 205 • Raleigh, N.C.

While at UConn: Has appeared in 102 games, starting 77, in three years at UConn after transferring from N.C. State... Has scored 1,300 points (12.7 ppg) and grabbed 324 rebounds (3.2 rpg) at UConn, to total 1,593 points (11.6 ppg) and 407 rebounds (3.0 rpg) for his college career... Averaged career-high 13.8 points per game as a redshirt senior, leading team in three-pointers made (77) and minutes played (36.9)...Led team in scoring (12.8 ppg) in 2015-16 and was second in three-pointers made (70)... Led all UConn players with 17.8 points per game in the postseason as a redshirt sophomore, and tallied a career-high 29 points in the 2015 AAC Championship All-Tournament Team... Underwent left shoulder surgery to repair a torn labrium during his sit-out season of 2013-14... Summer, 2013: Invited to tryouts for USA Basketball U19 World Championship Team.

As a Redshirt Senior in 2016-17: Shot 40-percent (8-of-20) from three in AAC Tournament...Posted new career-high of 30 points vs. USF in opening round of AAC Tournament...Scored 18 points on 7-of-14 shooting in comeback win at Temple on Feb. 19...Named to AAC Honor Roll on Feb. 13...Game-high 23 points on career-high six three-pointers vs. USF on Feb. 8...Scored team-high 20 points vs. Cincinnati on Feb. 4...Named to AAC Honor Roll on Jan. 9...Game-high 17 points in win over UCF on Jan. 5...Poured in 20 points and snagged seven rebounds in overtime loss to Auburn on Dec. 23...Netted a game-high 21 points on 6-of-15 shooting in a thrilling 52-50 win over Syracuse in Madison Square Garden on Dec. 5...Recorded first 20-point performance of the season when shooting 5-of-10 against Oklahoma State on Nov. 21.

As a Redshirt Junior in 2015-16: Played in all 36 games for the Huskies, starting 21, and was team's top scorer (12.8 ppg)... Led team in scoring in eight games and reached double figures 27 times...Poured in a game-high 19 points on 7-of-13 shooting against Sacred Heart on Dec. 2... Scored a team-best 16 points in UConn's five-point win over Texas on Dec. 29... Dropped a game-best 20 points in the Huskies' win over Tulane on Jan. 2...Tallied 34 points in UConn's three wins at the 2016 American Athletic Conference championship....Scored a team-best 36 points in the Huskies' two-game NCAA Tournament run, including a team-best 19 in a win over Colorado (March 17).

**As a Redshirt Sophomore in 2014-15:** Saw time in 33 games for UConn, starting 24 of them... Ranked second on the team in points per game (11.6) and 3-pointers (54) and grabbed 2.4 rebounds per contest... Earned a spot on the Conference All-Tournament Team after averaging a team-best 17.5 points per game during the tournament... Averaged a team-high 17.8 points per game in the postseason... Scored a career-high 29 points in the American Athletic Championship game against No. 20 SMU (3/15), connecting a career-best 11 field goals and five 3-pointers...Named the American Athletic Conference Player of the Week (3/2) after scoring 28 points against the Mustangs.

As a Redshirt Freshman in 2013-14: Sat out season due to NCAA transfer rule.

As a Freshman at N.C. State in 2012-13: Appeared in 35 games as a freshman for the Wolfpack, starting 23 and averaged 25.5 minutes, 8.3 points, 2.4 rebounds per game, shooting 44.2 percent overall and 38.5 percent from three-point range. Named ACC Rookie of the Week on Nov. 12. Scored a season-high 21 against Boston College (2/27/13). Scored 7 points and grabbed 2 rebounds against UConn in the Jimmy V Classic at Madison Square Garden (12/4/12).

**Before College:** Attended Upper Room Christian Academy, playing under coach Avie Lester... Named 2012 North Carolina Gatorade Player of the Year, McDonald's All-American (15 points, 3 assists in McD's All-American Game), AP North Carolina Men's Prep Player of the Year... Member of USA Basketball U18 team that won gold at FIBA Americas Championships.

**Personal Information:** Rodney Purvis... Born Feb. 14, 1994... Son of Shanda McNair... Wears No. 15 in honor of close friend Tyrek Coger, who passed away prematurely.

#### **RODNEY PURVIS CAREER STATISTICS** (1 season at North Carolina State University)

			Total		3-Point				Rebs								
YEAR	GP-GS	MIN/AVG	FG-FGA	PCT	FG-FGA	PCT	FT-FTA	PCT	OFF-DEF	тот	AVG	PF-F0	AST	TO E	BLK	STL	PTS/AVG
2012-13*	35-23	894/25.5	110-249	.442	30-78	.385	42-82	.512	23-61	84	2.4	63-2	45	51	2	20	292/8.3
2014-15	33-24	947/28.7	144-336	.429	54-150	.360	42-78	.538	10-68	78	2.4	60-0	40	62	5	27	384/11.6
2015-16	36-21	1038/28.8	163-376	.434	70-182	.385	65-99	.657	16-91	107	3.0	71-2	74	55	4	32	461/12.8
2016-17	33-32	1217/36.9	151-406	.372	77-226	.341	77-95	.811	13-126	139	4.2	71-3	84	59	8	34	456/13.8
TOTAL	137-100	4071/29.7	560-1367	.410	231-636	.363	227-354	.641	62-346	407	3.0	263-7	243	227	19	112	1593/11.6
* At	N.C. Sta	te															

#### **Conference Only**

			Total		3-Point		Rebs										
YEAR	GP-GS	MIN/AVG	FG-FGA	PCT	FG-FGA	PCT	FT-FTA	PCT (	OFF-DEF	тот	AVG	PF-F0	AST	TO 1	BLK	STL	PTS/AVG
2012-13%	18-12	472/26.2	60-131	.458	17-43	.395	25-46	.543	8-31	39	2.2	31-1	19	23	0	10	162/9.0
2014-15^	18-12	526/29.2	70-180	.389	22-76	.289	29-57	.509	7-33	40	2.2	34-0	22	33	3	16	191/10.6
2015-16^	18-4	482/26.8	68-179	.380	30-88	.341	25-36	.694	9-37	46	2.6	33-1	30	30	2	17	191/10.6
2016-17	18-18	673/37.4	84-219	.384	45-122	.369	35-41	.854	4-64	68	3.8	37-2	48	22	4	20	247/13.7
TOTAL	72-46	2153/29.9	282-709	. 398	114-329	.347	114-180	.633	28-165	193	2.7	135-4	119	108	9	63	792/11.0



S			Season All Games		on AMERICAN ar Season Games
	Points	30	USF (3/9/17)	23	USF (2/8/17)
	FG Made	9	USF (3/9/17)	8	Twice (Cin./USF)
	FG Atts.	22	Auburn (12/23/16)	19	Memphis (1/5/17)
	3-Pt. FG	6	USF (2/8/17)	6	USF (2/8/17)
	3-Pt. FGA	13	Auburn (12/23/16)	12	SMU (2/25/17)
	FT	9	Twice (Auburn/USF)	6	Cincinnati (3/5/17)
	FT Att.	12	OK State (11/21/16)	6	Cincinnati (3/5/17)
	Off. Reb.	2	Three Times	2	Memphis (1/5/17)
	Def. Reb.	7	Twice (Syra /Temple)	7	Temple (1/11/17)
	Total Reb.	8	Temple (1/11/17)	8	Temple (1/11/17)
	Assists	6	BU (11/30/16)	5	Twice (USF/Temple)
RC SI	TO	5	Twice (Ohio Śt./Auburn)	4	USF (2/8/17)
	Blocks	2	Twice (Cin./USF)	2	Cincinnati (3/5/17)
	Steals	3	Four Times	3	Three Times
	Minutes	43	Auburn (12/23/16)	42	Tulsa (12/31/16)

S			Career All Games		er AMERICAN r Season Games
RODNEY PURVIS CAREER BEST PERFORMANCES	Points FG Made FG Atts. 3-Pt. FG 3-Pt. FGA FT FT Att. Off. Reb. Def. Reb. Total Reb. Assists TO Blocks	30 11 22 6 13 9 12 3 7 8 7 5 2	USF (3/9/17) SMU (3/15/15) Twice USF (2/8/17) Twice Twice Two Times Syracuse (12/5/16) Temple (1/11/17) Furman (11/21/15) Three Times Twice	28 9 19 6 12 8 12 2 7 8 5 4 2	SMU (3/1/15) SMU (3/1/15) Memphis (1/5/17) USF (2/8/17) USF (1/25/15) USF (1/25/15) Four Times Temple (1/11/17) Three Times Three Times Cincinnati (3/5/17)
-	Steals Minutes	5 49	ASU (3/18/15) Cincinnati (3/11/16)	4 42	Three Times Tulsa (12/31/16)

# RODNEY PURVIS GAME-BY-GAME STATISTICS

2014-15 Bryant vs. CofC (s) vs. Dayton (s) vs. Dayton (s) Vs. Dayton (s) Texas Vs. Duke (s) Coppin State vs. Duke (s) COU (s) Temple (s) at USF (s) Cincinnati (s) at Tulsa (s) at Tulsa (s) at Stanford UCF USF at Cincinnati at Houston ECU at Tulane Tulsa (s) at SNU (s) At SMU (s) Memphis (s) at Temple (s) vs. Cincinnati (s) vs. Tulsa (s) At Temple (s) vs. Tulsa (s) At Tulsa (s) SMU (s) At Tulsa (s)	2016-17 Wagner Northeastern Loyola Marymount Oklahoma State Chaminade Oregon Boston University Syracuse Ohio State North Florida Auburn Houston Tulsa Wemphis UCF Temple Georgetown SMU East Carolina USF Trulane Cincinnati USF UCF Memphis Temple Houston SMU East Carolina Cincinnati USF (AAC) Houston (AAC)
$ \begin{array}{cccccccccccccccccccccccccccccccccccc$	$\begin{array}{cccccccccccccccccccccccccccccccccccc$
$\begin{array}{cccccccccccccccccccccccccccccccccccc$	$\begin{array}{c ccccccccccccccccccccccccccccccccccc$
$ \begin{array}{cccccccccccccccccccccccccccccccccccc$	$ \begin{array}{cccccccccccccccccccccccccccccccccccc$
2012-13 (at N.C. State Miami (Ohio) (s) vs. Penn State (s) vs. Massachusetts (s) vs. Oklahoma State (s) UNC Asheville (s) at Michigan vs. Connecticut Cleveland State (s) Norfolk State (s) Stanford (s) St. Bonaventure (s) Western Michigan (s) UNCG (s) at Boston College (s) Georgia Tech (s) Duke (s) at Maryland (s) Clemson (s) at Wake Forest (s) North Carolina (s) at Virginia (s) Miami (s) at Clemson (s) virginia Tech (s) Florida State at North Carolina Boston College at Georgia Tech Wake Forest at Florida State vs. Virginia Tech vs. Virginia Yok vs. Temple	2015-16 Maine (s) New Hampshire (s) Furman (s) Michigan (s) Syracuse (s) Gonzaga (s) Sacred Heart (s) Maryland (s) Ohio St. (s) UMass Lowell (s) CCSU (s) Texas (s) Tulane (s) Temple (s) Memphis (s) Tulane Georgetown Cincinnati UCF Memphis ECU Temple Tulsa SMU Cincinnati USF Houston SMU Cincinnati (s) Temple (s) Memphis (s) Cincinnati (s) Temple (s) Memplis (s) Cincinnati (s) Temple (s) Memplis (s) Colorado (s) Kansas (s)
FG-A 3FG-A FT-A 6-11 3-5 1-1 4-7 3-3 1-3 3-7 2-2 0-0	$\begin{array}{cccccccccccccccccccccccccccccccccccc$
$\begin{array}{cccccccccccccccccccccccccccccccccccc$	$\begin{array}{c} \text{REBS} \\ \text{OF DE TOT} & \text{PF} & \text{TP} \\ 1 & 2 & 3 & 2 & 1 \\ 1 & 3 & 4 & 1 & 200 \\ 1 & 2 & 3 & 2 & 131 \\ 1 & 5 & 6 & 2 & 133 \\ 0 & 0 & 0 & 4 & 122 \\ 1 & 1 & 2 & 2 & 122 \\ 0 & 4 & 4 & 1 & 19 \\ 0 & 2 & 2 & 3 & 11 \\ 0 & 6 & 6 & 3 & 133 \\ 0 & 1 & 1 & 1 & 28 \\ 1 & 0 & 1 & 1 & 1 & 28 \\ 1 & 0 & 1 & 1 & 1 & 28 \\ 1 & 0 & 1 & 1 & 1 & 28 \\ 1 & 0 & 1 & 1 & 1 & 28 \\ 1 & 0 & 1 & 1 & 1 & 28 \\ 1 & 0 & 1 & 1 & 1 & 28 \\ 1 & 0 & 1 & 1 & 1 & 28 \\ 1 & 0 & 1 & 1 & 1 & 28 \\ 1 & 0 & 1 & 1 & 1 & 28 \\ 1 & 0 & 1 & 1 & 1 & 28 \\ 1 & 0 & 1 & 1 & 1 & 28 \\ 1 & 0 & 1 & 1 & 1 & 28 \\ 1 & 0 & 1 & 1 & 1 & 3 \\ 0 & 1 & 1 & 1 & 3 & 11 \\ 0 & 4 & 4 & 3 & 3 & 13 \\ 0 & 3 & 3 & 0 & 5 \\ 2 & 1 & 3 & 3 & 17 \\ 1 & 2 & 3 & 0 & 12 \\ 1 & 1 & 1 & 1 & 16 \\ 1 & 3 & 4 & 4 & 12 \\ 1 & 1 & 1 & 1 & 16 \\ 1 & 2 & 2 & 2 & 2 & 18 \\ 0 & 1 & 1 & 1 & 1 & 16 \\ 1 & 2 & 2 & 3 & 5 & 9 \\ 1 & 6 & 7 & 0 & 7 \\ 1 & 4 & 5 & 5 & 14 \\ 0 & 2 & 2 & 3 & 8 \\ 0 & 4 & 4 & 0 & 12 \\ 0 & 5 & 5 & 2 & 19 \\ 0 & 3 & 3 & 3 & 17 \\ \end{array}$
$ \begin{array}{cccccccccccccccccccccccccccccccccccc$	$ \begin{array}{cccccccccccccccccccccccccccccccccccc$

# Amida BRIMAH

# #35 Senior • Center 7-0 • 230 • Accra, Ghana

While at UConn: Has appeared in 133 games at UConn, starting 102, scoring 895 points (6.7 ppg) grabbing 592 rebounds (4.5 rpg), blocking 367 shots (2.8 bpg) and shooting a UConn record .637 overall.... Set the UConn single-season field goal percentage record as a sophomore, shooting .674 overall.... Has served as team co-captain in 2014-15 and 2015-16... Ranks third on UConn's all-time blocked shot list... Named the American Athletic Conference Defensive Player of the Year in 2014-15... Was an All-Conference Honorable Mention pick in 2014-15... Led Connecticut with 92 blocks as a freshman, and ranked third among Division I players in blocks per game (3.4) as a sophomore...Named to the American Athletic Conference All-Rookie Team as a freshman... Became the 11th UConn player ever to score 40 points in a game in 2014-15 season against Coppin State (12/14), and his 13-13 effort from the floor marked the best shooting percentage for any Connecticut player ever in a game.

As a Senior in 2016-17: Grabbed 12 rebounds in win over UCF on Feb. 11...Recorded 12 points and eight rebounds vs. USF on Feb. 8...Season-best performance of 18 points, eight rebounds and five blocks vs. Tulane on Jan. 28...Added 13 points and six blocks in win over Temple on Jan. 11...Grabbed career-high 15 rebounds vs. Memphis on Jan. 5...Scored 11 points on a perfect 5-of-5 from the field vs. North Florida (Dec. 18)...Nearly matched a career-high with eight blocks against Northeastern (Nov. 14).

**As a Junior in 2015-16:** Missed 11 games while recovering from surgery to repair a broken middle finger on his right hand, and injury suffered in practice on Dec. 21 ... Tallied 18 points and rejected nine shots in UConn' season opening win over Maine (Nov. 13)... Named to AAC Weekly Honor Roll on Nov. 16...Tallied 10 blocks and 18 rebounds in UConn's 3-0 run at The American Championship (March 11-13)...Pulled down seven rebounds and blocked five shots in UConn's 74-67 win over Colorado in the NCAA Tournament First Round (March 17).

As a Sophomore in 2014-15: Started all 34 of UConn's games, tallying double-figures in 15 contests after reaching double-digits in just four games last season... Ranked fourth on the team in scoring (9.1) and third in rebounds (4.4)... Was an All-Conference Honorable Mention after leading all conference players with 4.0 blocks a game in league play... His 13-13 shooting performance against the Eagles was the best shooting percentage for any Husky player in a game in program history, and he also grabbed a career-high 12 rebounds to record his first-ever double-double...Tallied a eight blocks against Tulane (2/7)...His 67.4 field goal percentage was the best mark on the team...Named the American Athletic Conference Player of the Week following his performance against Coppin State.

**As a Freshman in 2013-14:** Appeared in all 40 games for UConn, starting 17, averaging 4.1 points, 3.0 rebounds and a team-leading 2.3 blocks (44th in the country)... Named to the American Athletic Conference All-Rookie Team...Led the Huskies with two blocks in UConn's Final Four game against Florida (4/5).

**Before UConn:** Attended Archbishop Coleman Carroll High School in Miami, playing under coach Juan Hernandez... Averaged 15.7 points, 11.6 rebounds, 7.2 blocks per game last season, leading Archbishop Carroll to a 26-5 record and the Class 4A regional semfinals.

**Personal Information:** Amida Abiola Brimah... Born February 11, 1994... Son of Barikisu and Rashat Peregrino Brimah... Has three sisters... Originally from Accra, Ghana, but currently resides in Miami, Fla... In addition to English, speaks French and African languages Twi, Ga, Hausa, and Yaroba.



# AMIDA BRIMAH CAREER STATISTICS

			Total	Total 3-		3-Point		F-Throws		Rebounds									Scorii	ng
Season	gp-gs	min/avg	fg-fga	pct	fg-fga	pct	ft-fta	pct	off	def	tot	avg	pf	fo	ast	to	blk	stl	pts	avg
2013-14	40-17	649/16.2	64-100	.640	0-0	.000	35-61	.574	53	67	120	3.0	116	3	11	28	92	4	163	4.1
2014-15	35-35	920/26.3	126-187	.674	0-0	.000	67-103	.650	69	86	155	4.4	99	5	7	36	121	7	319	9.1
2015-16	25-17	526/21.0	67-101	.663	0-0	.000	28-34	.824	46	69	115	4.6	64	1	3	20	67	6	162	6.5
2016-17	33-33	814/24.7	90-157	.573	0-0	.000	71-114	.623	67	135	202	6.1	105	4	8	50	87	7	251	7.6
TOTAL	133-102	2909/21.9	347-545	.637	0-0	.000	201-312	.644	235	357	592	4.5	384	13	29	134	367	24	895	6.7

Confere	Conference Only		Total		3-Point		F-Throw	/S		Rebo	ounds								Scori	ng
Season	gp-gs	min/avg	fg-fga	pct	fg-fga	pct	ft-fta	pct	off	def	tot	avg	pf	fo	ast	to	blk	stl	pts	avg
2013-14	18-15	296/16.4	34-51	.667	0-0	.000	24-41	.585	26	35	61	3.4	49	1	2	14	40	2	92	5.1
2014-15	18-18	498/27.7	65-93	.699	0-0	.000	38-63	.603	45	44	89	4.9	54	3	5	22	72	2	168	9.3
2015-16	11-8	217/19.7	26-44	.591	0-0	.000	14-17	.824	22	19	41	3.7	27	1	1	8	22	3	66	6.0
2016-17	18-18	486/27.0	54-98	.551	0-0	.000	43-63	.683	39	84	123	6.8	50	2	3	30	46	3	151	8.4
TOTAL	65-59	1497/23.0	179-286	.626	0-0	.000	119-184	.647	132	182	314	4.8	180	7	11	74	180	10	477	7.3

S	Season All Games	Season AMERICAN Regular Season Games	S	Career All Games	Career AMERICAN Regular Season Games
HEWING AND	18         Tulane (1/28/17)           6         Twice (Tem./Cin.)           12         Cincinnati (2/4/17)               10         Tulane (1/28/17)           12         Tulane (1/28/17)           12         Tulane (1/28/17)           12         Tulane (1/28/17)           10         Twice (Memphis/SMU)           15         Memphis (1/5/17)           2         Oregon (11/23/16)           4         Tulsa (12/31/16)           8         Northeastern (11/14/16)           1         Four Times           37         Twice (Tulsa/USF)	Tulane (1/28/17)           6         Twice (Tem./Cin.)           12         Cincinnati (2/4/17)           -         -           10         Tulane (1/28/17)           12         Tulane (1/28/17)           12         Tulane (1/28/17)           12         Tulane (1/28/17)           12         Tulane (1/28/17)           10         Tulane (1/28/17)           10         Twice (1/5/17)           10         Twice (Temple/Cin.)           1         Twice (Tulsa/Temple)           1         USF (2/8/17)           37         Twice (Tulsa/USF)	HERE A CONTROLUCTURE HERE A CONTROLUCTURE HERE A CONTROL HERE A CONTROL HE	40         Coppin St. (12/14/14)           13         Coppin St. (12/14/14)           13         Coppin St. (12/14/14)           14         Coppin St. (12/14/14)           16         Coppin St. (12/14/14)           17         Train           14         Coppin St. (12/14/14)           16         Coppin St. (12/14/14)           17         Twice           15         Memphis (2/19/15)           10         Twice           15         Memphis (3/13/14)           4         Twice           9         Maine (11/13/15)           1         19 Times           47         Cincinnati (3/11/16)	20         UCF (1/11/14)           8         Two Times           12         Cincinnati (2/4/17)               10         Tulane (1/28/17)           12         Tulane (1/28/17)           13         Memphis (2/19/15)           10         Twice           15         Memphis (1/5/17)           1         Eight Times           4         Twice           8         Tulane (2/7/15)           1         Eight Times           38         Memphis (2/19/15)

## AMIDA BRIMAH GAME-BY-GAME STATISTICS

2016-17 Wagner Northeastern Loyola Marymount Oklahoma State Chaminade Oregon Boston University Syracuse Ohio State North Florida Auburn Houston Tulsa Memphis UCF Temple Georgetown SMU East Carolina USF Tulane Cincinnati USF	$ \begin{array}{cccccccccccccccccccccccccccccccccccc$	$\begin{array}{cccccccccccccccccccccccccccccccccccc$
Memphis Temple Houston SMU East Carolina Cincinnati USF (AAC) Houston (AAC) Cincinnati (AAC)	$ \begin{array}{cccccccccccccccccccccccccccccccccccc$	Cincinnati (S)       0-2       0-0       2-2       2       4       6       3       2       1       0       3       0       22         USF (S)       5-6       0-0       0-1       4       5       3       10       0       0       2       1       20         Houston (S)       4-7       0-0       2-2       2       5       7       3       10       0       1       2       0       30       22       1         SMU (S)       0-3       0-0       1-2       3       1       4       2       1       0       0       2       0       1       2       0       30       22       1       1       1       0       0       2       1       2       1       0       0       2       0       1       2       0       30       0       2       2       1       1       1       0       0       2       0       1       2       0       1       3       0       2       0       1       3       0       0       0       1       3       0       0       0       1       1       0       0       0       1 </td
2014-15 Bryant (s) vs. CofC (s) vs. Dayton (s) vs. West Virginia (s) Texas (s) Yale (s) Columbia (s) CCUMDia (s) CCUMDia (s) at Florida (s) at USF (s) Cincinnati (s) at USF (s) Cincinnati (s) at Stanford (s) UCF (s) UCF (s) UCF (s) UCF (s) at Cincinnati (s) at Stanford (s) UCF (s) at Tulane (s) Tulsa (s) at MU (s) at SMU (s) Memphis (s) Tulane (s) vs. USF (s) vs. USF (s) vs. Cincinnati (s) vs. Tulsa (s) at Tulane (s) Tulane (s) At Tulane (s) Tulane (s) SMU (s) Memphis (s) vs. USF (s) vs. Cincinnati (s) vs. Tulsa (s) vs. Tulsa (s) vs. SMU (s) Arizona State (s)	$ \begin{array}{cccccccccccccccccccccccccccccccccccc$	$ \begin{array}{cccccccccccccccccccccccccccccccccccc$

# Kentan FACEY

#12

LICONN

# #12 Senior • Forward 6-10 • 227 • Trelawny, Jamaica

While At UConn: Has appeared in 122 games, making 55 starts during his time at Connecticut, and has scored 560 points (4.6 ppg) and grabbed 565 rebounds (4.6 rpg), while shooting .515 percent overall...Averaged career-highs in points (8.5) and rebounds (7.1) in 2016-17...Led team with six double-doubles as a senior...Top offensive rebounder on the team... Recorded his first career double-double in 2014-15 season against Central Connecticut (12/28)...Finished second on the team with a career-high 5.2 rebounds as a sophomore.

**As a Senior in 2016-17:** Double-double of 12 points, 11 boards vs. ECU on March 1...Posted 15-point, nine-rebound effort vs. SMU on Feb. 25...Fifth double-double of the season, scoring 20 points and grabbing 12 boards vs. Tulane on Jan. 28...13-point, 10-rebound double-double in win over ECU on Jan. 22...Double-double of 13 points and 10 rebounds vs. SMU on Jan. 19...Second double-double of season with career-high 23 points and 10 rebounds vs. Temple on Jan.11...Two straight nods to the AAC Honor Roll on Dec. 19 and 26...Recorded double-double of 15 points and 14 rebounds against Auburn on Dec. 23...Scored career-high 20 points, while adding nine rebounds, vs. North Florida on Dec. 18...Grabbed a career-high 13 rebounds in a thrilling 52-50 win over Syracuse in Madison Square Garden on Dec. 5.

**As a Junior in 2015-16:** Played 22 minutes, scoring eight points and grabbing five rebounds in the Huskies' three-point setback to Syracuse on Thanksgiving.... Pulled down a career-best 12 rebounds on his way to a double-double vs. CCSU on Dec. 23... Chipped in seven points, five rebounds, and a career-best five blocks in a win over Memphis on Jan. 9....Played 26 minutes with six rebounds during UConn's 3-0 weekend at The American Championship (March 11-13)... Pulled down three offensive rebounds and blocked a shot in the Huskies' NCAA Tournament win over Colorado (March 17).

As a Sophomore in 2014-15: Appeared in 31 of UConn's 35 games, making 22 starts and averaging a career-high 4.4 points... Was second on the team with 5.2 rebounds per game... Scored 15 points against Coppin State (12/14), connecting on a career-best seven field goals... Recorded his first career double-double against Central Connecticut (12/28), finishing the game with 12 points and a career-high 12 rebounds.

**As a Freshman in 2013-14:** Appeared in 23 games, averaging 1.5 points and 1.8 rebounds per contest for the Huskies... Scored 10 points against South Florida (2/12)... Grabbed a season-high and team-best nine rebounds against Maine (12/6)...Saw time in UConn's NCAA Tournament Third Round game against Villanova (3/22)... Made two of his three 3-point attempts on the season and went six of nine from the line.

**Before UConn:** Attended Long Island Lutheran High School (Brookville, N.Y.) playing under coach John Buck... Was named N.Y. State Gatorade Player of the Year after averaging 14.8 points, 13.0 rebounds and 4.5 blocks per game in 2012-13... Nominee for the McDonald's All-American Game.

**Personal Information:** Kentan Caulsworth Facey... Born July 14, 1993... Son of Norma Reid-Jones and Kenneth Facey... Has two brothers and four sisters... Born and raised in Trelawny, Jamaica. Came to the United States just over five years ago and resides in Baldwin, N.Y.... Played soccer and cricket growing up... Started playing basketball at age 15.

# KENTAN FACEY CAREER STATISTICS

			Total 3-Point		t	F-Throws			Rebounds									Scoring		
Season	gp-gs	min/avg	fg-fga	pct	fg-fga	pct	ft-fta	pct	off	def	tot	avg	pf	fo	ast	to	blk	stl	pts	avg
2013-14	23-0	121/5.3	13-27	.481	2-3	.667	6-9	.667	15	26	41	1.8	30	1	4	3	7	2	34	1.5
2014-15	31-22	665/21.5	57-105	.543	1-1	1.000	21-29	.724	60	102	162	5.2	67	0	12	19	12	7	136	4.4
2015-16	35-5	444/12.7	47-82	.573	0-0	.000	15-23	.652	60	67	127	3.6	74	1	10	27	30	8	109	3.1
2016-17	33-28	941/28.5	105-217	.484	0-2	.000	71-101	.703	82	153	235	7.1	84	4	20	50	38	7	281	8.5
TOTAL	122-55	2171/17.8	222-431	.515	3-6	.500	113-162	.698	217	348	565	4.6	255	6	46	99	87	24	560	4.6

Conference Only			Total		3-Point		F-Throws		Rebounds										ng	
Season	gp-gs	min/avg	fg-fga	pct	fg-fga	pct	ft-fta	pct	off	def	tot	avg	pf	fo	ast	to	blk	stl	pts	avg
2013-14	13-0	67/5.2	9-16	.563	2-3	.667	4-4	1.000	8	13	21	1.6	16	1	3	2	5	2	24	1.8
2014-15	18-10	365/20.3	23-49	.469	1-1	1.000	11-17	.647	31	55	86	4.8	37	0	8	9	6	4	58	3.2
2015-16	17-4	198/11.6	19-34	.559	0-0	.000	8-12	.667	28	26	54	3.2	34	1	4	10	18	2	46	2.7
2016-17	18-18	600/33.3	71-156	.455	0-2	.000	46-67	.687	57	90	147	8.2	42	2	9	35	21	5	188	10.4
TOTAL	66-32	1230/18.6	122-255	.478	3-6	.500	69-100	.690	124	184	308	4.7	129	4	24	56	50	13	316	4.8

s	Season All Games	Season AMERICAN Regular Season Games	S	Career All Games	<u>Career AMERICAN</u> Regular Season Games
Y Points FG Made FG Atts. 3-Pt. FGA 3-Pt. FGA TT Att. Off. Reb. Def. Reb. Total Reb. Total Reb. Total Reb. Total Reb. Total Reb. Total Reb. Steals Minutes	23         Temple (1/11/17)           9         Temple (1/11/17)           15         Tulane (1/28/17)           -         -           1         SMU (2/25/17)           8         ECU (3/1/17)           14         ECU (3/1/17)           16         Twice (Tulane/Hou.)           10         Auburn (12/23/16)           2         Four Times           4         Four Times           4         Four Times           1         Five Times           1         Five Times           2         Auburn (12/23/16)	23         Temple (1/11/17)           9         Temple (1/11/17)           15         Tulane (1/28/17)           -         -           1         SMU (2/25/17)           8         ECU (3/1/17)           14         ECU (3/1/17)           15         Twice (Tulane/Hou.)           16         Twice (Tulane/Hou.)           17         Tulane (1/28/17)           18         ECU (1/8/17)           2         UCF (1/8/17)           4         Four Times           4         ECU (1/22/17)           1         Four Times           40         Tulsa (12/31/16)	A B C C C C C C C C C C C C C C C C C C	23         Temple (1/11/17)           9         Temple (1/11/17)           15         Tulane (1/28/17)           1         Three Times           2         USF (2/12/14)           8         ECU (3/1/17)           14         Three Times           7         WVU (11/23/14)           10         Four Times           14         Auburn (12/23/16)           3         UNH (11/17/15)           4         Four Times           5         Memphis (1/9/16)           1         Times           42         Auburn (12/23/16)	23         Temple (1/11/17)           9         Temple (1/11/17)           15         Tulane (1/28/17)           1         Three Times           2         USF (2/12/14)           8         ECU (3/1/17)           14         ECU (3/1/17)           15         Twice           16         Twice           17         Twice           18         ECU (3/1/17)           14         ECU (3/1/17)           15         Twice           10         Twice           12         Tulane (1/28/17)           2         Twice           4         Four Times           5         Memphis (1/9/16)           1         11 Times           40         Tulsa (12/31/16)

### **KENTAN FACEY GAME-BY-GAME STATISTICS**

2016-17 Wagner Northeastern Loyola Marymount Oklahoma State Chaminade Oregon Boston University Syracuse Ohio State North Florida Auburn Houston Tulsa Memphis UCF Temple Georgetown SMU East Carolina USF Tulane Cincinnati USF Tulane Cincinnati USF UCF Memphis Temple Houston SMU East Carolina Cincinnati USF (AAC) Houston (AAC)	$\begin{array}{cccccccccccccccccccccccccccccccccccc$	<pre>&gt; New Hampshire Furman Michigan Syracuse Gonzaga Sacred Heart Maryland Ohio St. UMass Lowell CCSU Tratas (s) Tulane (s) Tulane (s) Tulsa (s) Tulsa (s) Houston Tulsa (s) Houston Cincinnati UCF Memphis ECU Temple Tulsa SMU CF Houston SMU SF Houston SMU CCF Houston SMU CCF Houston SMU CCF Houston SMU CCF Houston SMU CCF Houston SMU CCF Houston SMU CCF Cincinnati CCF Houston SMU CCF Cincinnati CCF Houston SMU CCF Cincinnati CCF Cincinnati CCF Cincinnati CCF Cincinnati CCF Cincinnati CCF CCCC CCCC CCCC CCCC CCCC CCCC CCC</pre>	$\begin{array}{cccccccccccccccccccccccccccccccccccc$	M 13 22 11 12 22 14 10 3 18 12 21 21 22 12 22 12 22 12 22 12 22 12 22 11 22 9 8 10 9 8 10 9 8 10 9 12 11 22 12 1
2014-15 Bryant (s) vs. CofC (s) vs. Dayton (s) vs. West Virginia (s) Texas (s) Yale (s) Columbia (s) CCUmbia (s) CCUmbia (s) at Florida (s) at USF (s) Cincinnati (s) at Tulsa (s) at Tulsa (s) at SWG (s) USF (s) at Cincinnati (s) at Cincinnati (s) at Cincinnati (s) at Tulane (s) Tulsa at SWU at Memphis Tulane at ECU SMU Memphis at Temple vs. USF vs. Cincinnati vs. SMU Arizona State	$\begin{array}{cccccccccccccccccccccccccccccccccccc$	<ul> <li>at South Florida</li> <li>Cincinnati</li> <li>Rutgers</li> <li>at Louisville</li> <li>vs. Memphis</li> <li>vs. Cincinnati</li> <li>vs. Louisville</li> <li>vs. Saint Joseph's</li> </ul>	$ \begin{array}{cccccccccccccccccccccccccccccccccccc$	M 6 12 2 4 3 18 4 3 2 6 16 2 1 3 6 2 1 3 6 2 1

# **Jalen ADAMS**

## Sophomore • Guard 6-3 • 195 • Roxbury, Mass.

While at UConn: Appeared in 68 games for the Huskies, starting 43, and scored 725 points (10.7 ppg), grabbed 228 rebounds (3.4 rpg) and handed out 282 assists (4.1 apg)... Named to the American Athletic Conference Championship All-Tournament Team as a freshman and sophomore...Selected First Team All-American Athletic Conference as a sophomore...Named AAC Player of the Week on Feb. 20, 2017...Led team in scoring (14.4 points), free throw percentage (82.8) and assists (6.1)...Ranked 13th in all of Division I with 6.1 assists per game in 2016-17 season...Hit one of the most memorable shots in UConn history, canning a 65-foot jumper to send the AAC Championship quarterfinal game against Cincinnati to a fourth overtime...Named the AAC Rookie of the Week on Feb. 8.

As a Sophomore in 2016-17: Named to American Athletic Conference Championship All-Tournament Team...Averaged 17 points, four rebounds and four assists per game in AAC Tournament...Scored 23 points, 18 in second half, vs. Houston in AAC quarterfinals...Named AAC Player of the Week on Feb. 20...Game-winning layup with 2.9 seconds left vs. Temple on Feb. 19...Recorded 17 of his 19 points in second half vs. Memphis on Feb. 16...Posted 18 points and 10 assists in win over USF on Feb. 8...Double-double of 20 points and 12 assists in 81-60 win over USF on Jan. 25...Earned spot on AAC Honor Roll on Jan. 16...Posted 22 points and nine assists in 72-69 loss at Georgetown on Jan. 14...Third double-double of season with 11 points and career-high 12 assists vs. Temple on Jan. 11...Double-double of 13 points and 10 assists against North Florida on Dec. 18...Recorded game-high 19 points in loss to Ohio State on Dec. 10...Instrumental in 52-50 win over Syracuse on Dec. 5, recording 16 points, seven rebounds and seven assists...Named to AAC Honor Roll on Nov. 28...Recorded a near triple-double of 25 points, 11 assists and nine rebounds in win over Chaminade on Nov. 22...Scored career-high 34 points in 98-90 loss to Oklahoma State on 12-of-18 shooting (4-of-5 3FG).

As a Freshman in 2015-16: Had a career-high 22 points and 8 rebounds in the four-overtime win over Cincinnati in the AAC Championship quarterfinal game... Opened his UConn career with a six-point showing against Maine (Nov. 13)... Added 14 points and dished out a career-best six assists against Furman (Nov. 21)... Exploded for 19 points on 7-of-12 shooting in a setback to Cincinnati on Feb. 20... Scored nine points and dished out a game-best three assists in the Huskies' 74-67 win over Colorado in the NCAA Tournament First Round (March 17).

Before UConn: Ranked among the nation's Top 25 recruits by virtually every recruiting rating service... Attended Brewster Academy (Wolfeboro, N.H.) last year as a prep year and played under Coach Jason Smith, helping Brewster to a 34-1 record, the NEPSAC Class AAA Championship and the National Prep Championship... Was a First Team All-NEPSAC Class AAA selection and was named MVP of the NEPSAC Class AAA Tournament... Served as team captain and averaged 16.0 points, 5.0 rebounds, and 4.5 assists per game at Brewster...Named MVP of the Jordan Brand Classic Regional Game after scoring 27 points, with 4 rebounds, 5 assists, and 2 steals, leading his team to a 125-112 victory...Prior to his time at Brewster Academy, graduated cum laude from Cushing Academy (Ashburnham, Mass.) after attending for two years and helping Cushing win back-to-back NEPSAC championships under Coach Barry Connors... Began his high school career at Melrose (Mass.) High School.

Personal Information: Jalen R. Adams ... Born December 11, 1995... Son of Sylvia Bell and Shawn Adams... Has two brothers, Shawn Adams Jr., Keith Pinson.

# #

### JALEN ADAMS CAREER STATISTICS

			Total		3-Point		F-Throw	s		Rebo	unds								Scori	ng
Season	gp-gs	min/avg	fg-fga	pct	fg-fga	pct	ft-fta	pct	off	def	tot	avg	pf	fo	ast	to	blk	stl	pts	avg
2015-16	36-11	839/23.3	104-244	.426	12-44	.273	44-51	.863	28	64	92	2.6	64	0	87	61	15	39	264	7.3
2016-17	32-32	1137/35.5	174-404	.431	36-103	.350	77-93	.828	23	113	136	4.3	68	1	195	99	7	35	461	14.4
TOTAL	68-43	1976/29.1	278-648	.429	48-147	.327	121-144	.840	51	177	228	3.4	132	1	282	160	22	74	725	10.7

Conference	Only
Conference	Only

#2

Conferen	ce Only	<b>y</b>	Total		3-Point		F-Throw	s		Rebo	unds								Scori	ng
Season	gp-gs	min/avg	fg-fga	pct	fg-fga	pct	ft-fta	pct	off	def	tot	avg	pf	fo	ast	to	blk	stl	pts	avg
2015-16	18-10	445/24.7	54-124	.435	3-19	.158	24-28	.857	15	30	45	2.5	28	0	40	30	8	21	135	7.5
2016-17	17-17	598/35.2	78-205	.380	17-60	.283	32-35	.914	11	60	71	4.2	32	0	114	55	5	18	205	12.1
TOTAL	35-27	1043/29.8	132-329	.401	20-79	.253	56-63	.889	26	90	116	3.3	60	0	154	85	13	39	340	9.7

SHOP A CONTROL OF CONT	Season All Games           34         OK State (11/21/16)           12         Three Times           21         Oregon (11/23/16)           6         USF (2/8/17)           9         HOUSton (3/10/17)           10         Houston (3/10/17)           11         Houston (3/10/17)           12         Twice (OK St./USF)           7         Twice (Cham./Temple)           9         Chaminade (11/22/16)           12         Twice (Temple/USF)           10         OK State (11/21/16)           2         UCF (2/11/17)           3         Four Times           45         Tulsa (12/31/16)	Season         AMERICAN           Regular Season Games         20         USF (1/26/17)           8         Twice (ECU/Memphis)           17         Tulsa (12/31/16)         6           6         USF (2/8/17)         7           9         USF (2/8/17)         7           7         Houston (2/22/17)         3           10         USF (1/26/17)         7           7         Temple (1/11/17)         7           7         Twice (Tulsa/Temple)         12           12         Twice (Temple/USF)         6           6         Twice (UCF/ECU)         2         UCF (2/11/17)           3         Twice (UCF/ECU)         2           45         Tulsa (12/31/16)         12/31/16)	Arrowski start for the start s	Career All Games           34         OK State (11/21/16)           12         Three Times           21         Oregon (11/23/16)           6         USF (2/8/17)           9         HOUSTO (3/10/17)           10         Houston (3/10/17)           10         Houston (3/10/17)           10         Houston (3/10/17)           10         Houston (3/10/17)           11         Houston (3/10/17)           12         Twice           12         Twice           10         OK State (11/22/16)           2         Four Times           4         Twice           4         Twice           45         Tulsa (12/31/16)	Career AMERICAN Regular Season Games           20         USF (1/26/17)           8         Twice           17         Tulsa (12/31/16)           6         USF (2/8/17)           9         USF (2/8/17)           7         Houston (2/22/17)           8         Houston (2/22/17)           3         USF (1/26/17)           7         Temple (1/11/17)           7         Three Times           12         Twice           6         Twice (UCF/ECU)           2         Twice           4         Twice           45         Tulsa (12/31/16)
--	--	---	--	--	--

Γ

### JALEN ADAMS GAME-BY-GAME STATISTICS

2016-17 Wagner Northeastern Loyola Marymount Oklahoma State Chaminade Oregon Boston University Syracuse Ohio State North Florida Auburn Houston Tulsa Memphis UCF Temple Georgetown SMU East Carolina USF UCF Memphis Temple Houston SMU East Carolina Cincinnati USF (AAC) Houston (AAC) Cincinnati (AAC)	$\begin{array}{cccccccccccccccccccccccccccccccccccc$	$\begin{array}{cccccccccccccccccccccccccccccccccccc$	$ \begin{array}{cccccccccccccccccccccccccccccccccccc$	2015-16 Maine New Hampshire Furman Michigan Syracuse Gonzaga Sacred Heart Maryland Ohio St. UMass Lowell (s) CCSU Texas Tulane Temple Memphis Tulsa Houston (s) Tulane (s) Georgetown Cincinnati (s) UCF (s) Memphis (s) ECU (s) Temple (s) Tulsa SMU Cincinnati USF (s) Houston (s) SMU Cincinnati USF (s) Houston (s) SMU Cincinnati Temple Memphis Colorado Kansas	$\begin{array}{cccccccccccccccccccccccccccccccccccc$
--	--	--	---	--	--

# **Steven ENOCH**

## Sophomore • Forward 6-11 • 258 • Norwalk, Conn. #1

While at UConn: Appeared in 56 games for the Huskies, scoring 142 points (2.5 ppg), grabbing 106 rebounds (1.9 rpg). and shooting .449 overall...Doubled his scoring from freshman to sophomore year, averaging 3.4 points per game in 2016-17...Showed flashes of outstanding offensive potential around the hoop.

As a Sophomore in 2016-17: Career-high 15 points on 6-of-6 shooting vs. USF on Feb. 8...Seven points and two blocks in loss at Georgetown on Jan. 14...Recorded eight points and six rebounds vs. Auburn on Dec. 23...Scored career-high eight points in win over Chaminade on Nov. 22.

**As a Freshman in 2015-16:** Scored a pair of points with three rebounds in UConn's 100-56 win over Nov. 13... Tallied two points with three rebounds in 11 minutes off the bench vs. Gonzaga (Nov. 27)... Put up a season-best six points vs. Sacred Heart on Dec. 2... Pulled down a season-best six rebounds in 21 minutes of action at Tulane (Jan. 2).

Before UConn: Named Gatorade Connecticut Boys Basketball Player of the Year after spending the 2014-15 season as a senior at St. Thomas More (Uncasville, Conn.) under Coach Jere Quinn. Averaged 15.0 points and 11.0 rebounds as St. Thomas More posted a 29-9 record and reached the New England Prep School Athletic Council Class AAA semifinals... Named Second Team All-NEPSAC Class AAA... Ranked among the Top 75 recruits nationally by most recruiting ranking services... Picked to play in Jordan Brand Classic Regional game, scoring 15 points, grabbing 9 rebounds, and blocking 1 shot... Spent first three years of high school at Norwalk (Conn.) High, playing under Coach Tom Keyes. Averaged 14.4 points, 11.4 rebounds, 3.4 blocks as a junior at Norwalk... Has shown rapid improvement after not even making his high school varsity team as a sophomore. Started gaining attention at the Pitt Jam Fest in Spring, 2014, which earned him an invitation to the prestigious Pangos All-American Camp in Long Beach, Calif., where his outstanding play moved him way up on the recruiting lists and brought numerous scholarship offers from big-time college programs. Also earned an invitation to the NBPA Top 100 Camp in Charlotesville, Va., but could not play because of a thigh injury.

**Personal Information:** Steven Coy Enoch ... Born September 18, 1997... Son of Beatrice Easton and Broderick Enoch... Has three brothers, Terrance



### **STEVEN ENOCH CAREER STATISTICS**

Season	gp-gs	min/avg	Total fg-fga	pct	3-Point fg-fga	pct	F-Throw ft-fta	s pct	off	Rebo def	unds tot	avg	pf	fo	ast	to	blk	stl	Scorii pts	ng avg
2015-16 2016-17 TOTAL	27-0 29-3 56-3	187/6.9 352/12.1 539/9.6	19-35 34-83 53-118	.543 .410 .449	0-0 0-1 0-1	.000 .000 .000	6-14 30-44 36-58	.429 .682 .621	13 26 39	27 40 67	40 66 106	1.5 2.3 1.9	34 54 88	1 0 1	1 4 5	6 32 38	3 16 19	1 7 8	44 98 142	1.6 3.4 2.5
<b>Conferer</b> Season	nce Only	min/avg	Total fg-fga	pct	3-Point fg-fga	pct	F-Throw ft-fta	s pct	off	Rebo def	unds tot	avg	pf	fo	ast	to	blk	stl	Scorii pts	ng avg

STEVEN ENOCH SEASON BEST PERFORMANCES	Points FG Made FG Atts. 3-Pt. FG 3-Pt. FGA FT Att. Off. Reb. Total Reb. Total Reb. Total Reb. Total Reb. Blocks Steals	15 6 7 - 1 6 3 4 7 1 3 4 2	Season All Games USF (2/8/17) USF (2/8/17) Twice (UNF/Auburn)  OK State (11/21/16) USF (3/9/17) USF (3/9/17) Three Times Three Times N. Florida (12/18/16) Four Times N. Florida (12/18/16) N. Florida (12/18/16)		AMERICAN Season Games USF (2/8/17) USF (2/8/17) USF (2/8/17)  USF (3/9/17) USF (3/9/17) USF (3/9/17) ECU (3/1/17) Houston (12/28/16) ECU (3/1/17) Twice (USF/Cin.) Houston (2/28/16) Five Times Houston (2/22/17)	STEVEN ENOCH CAREER BEST PERFORMANCES	Points FG Made FG Atts. 3-Pt. FG 3-Pt. FGA FT FT Att. Off. Reb. Def. Reb. Total Reb. Assists TO Blocks Steals	15 6 7 N/A 1 6 3 6 7 1 3 4 2	Career All Games USF (2/8/17) USF (2/8/17) Twice OK State (11/21/16) USF (3/9/17) Twice Three Times Tulane (1/2/16) N. Florida (12/18/16) Five Times Four Times N. Florida (12/18/16) N. Florida (12/18/16)	Regular S 15 6 6 8 8 8 6 6 6 1 3 1 3 1 1	A USF (3/9/17) ECU (3/1/17) Tulane (1/2/16) Tulane (1/2/16) Three Times Houston (12/28/16) Six Times Houston (2/22/17)
		2 27		1 22		_ <u></u>		2 27		1 22	

### STEVEN ENOCH GAME-BY-GAME STATISTICS

l

2016-17 Represent         FO-A 3FC-A FT-A OFERS 0-5 0-0 0-0 2         PERS D D D T D D D D D T D D D D T D D D D D T D D D D D D T D D D D D D T D D D D
--

# **Terry LARRIER**

#22

Redshirt-Sophomore • Guard/Forward 6-8 • 192 • Bronx, N.Y.

**While at UConn:** Appeared in four games for the Huskies, including four starts...Averaged 13.5 points per game...Scored in double-figures in first three games, before suffering season-ending injury early in the 2016-17 season.

As a Sophomore in 2016-17: Season-ending injury sustained against Oklahoma State on Nov. 21...Scored in double-figures in each of his first three games as a Husky.

**As a Freshman in 2014-15 (at VCU):** Played in 36 games for VCU, starting six, and averaging 18.5 minutes per game. ... Averaged 6.6 points and 3.0 rebounds per game, shooting .343 from the floor and .709 from the foul line ... Hit 32 three-pointers, fourth on the team. ... Scored in double figures (11) vs. Tennessee in his first collegiate game... Had 11 double-figure games, including a season-high 21 points against Maryland-Eastern Shore.

**Before UConn:** Came to UConn as a transfer student from Virgnia Commonwealth and sat out the 2015-16 season as per NCAA transfer rules... Practiced with the Huskies throughout the season and displayed outstanding potential to be a major contributor in 2016-17... Will have three season of eligibility remaining, starting in 2016-17... Cites his relationship with UConn head coach Kevin Ollie as the reason he chose to transfer to UConn... Versatile, athletic player who can easily move between shooting guard and either forward position... Named to the 2014-15 Atlantic 10 Preseason All-Rookie Team... Was a Top 50 recruit while attending The Phelps School (Malvern, Pa.)... Attended John F. Kennedy High School in the Bronx for two years before transferring to The Phelps School... One of just three players in the country invited to attend the Kevin Durant, LeBron James, and Chris Paul Academies in the summer following his senior year.

**Personal Information:** Terry Elijah Larrier... Born August 15, 1995... Son of Tamara Alvarez and Terry Larrier.



### **TERRY LARRIER CAREER STATISTICS**

YEAR *2014-15 2015-16 2016-17 TOTALS * at	GP-GS 36-6 SAT OUT 4-4 40-10 Virginia	- TRANSFER 106/26.5	21-43 94-256	PCT .343 .488 .367 rsity	3-Point FG-FGA 32-122 4-13 36-135	PCT . 262 . 308 . 267	<b>FT-FTA</b> 61-86 8-13 <b>69-99</b>	.709	Rebs OFF-DEF 33-75 6-14 39-89	<b>TOT</b> 108 20 <b>128</b>	AVG 3.0 5.0 3.2	<b>PF-F0</b> 49-0 6-0 <b>55-0</b>	21 7	38	2 7	5TL 17 1 18	PTS/AVG 239/6.6 54/13.5 293/7.3
Conference YEAR #2014-15 2015-16 2016-17 TOTALS # Atl	GP-GS 18-2 SAT OUT 18-2	MIN/AVG 340/18.9 - TRANSFEF 340/18.9 ) Conference	39-110	PCT .355 .355	3-Point FG-FGA 14-64 14-64	PCT .219 .219	FT-FTA 28-44 28-44	PCT .636 .636	Rebs OFF-DEF 11-40 11-40	<b>TOT</b> 51 <b>51</b>	AVG 2.8 2.8	22-0	12		_	7	PTS/AVG 120/6.7 120/6.7

<b>S</b> <b>S</b> <b>S</b> <b>S</b> <b>S</b> <b>S</b> <b>S</b> <b>S</b>	Season All Games           19         Wagner (11/11/16)           7         Northeastern (11/14/16)           16         Northeastern (11/11/16)           3         Wagner (11/11/16)           4         Wagner (11/11/16)           5         Wagner (11/11/16)           6         Wagner (11/11/16)           3         LMU (11/17/16)           6         Wagner (11/11/16)           7         Wagner (11/11/16)           8         Wagner (11/11/16)           9         Wagner (11/11/16)           10         Twice (NU/LMU)           3         Wagner (11/11/16)           2         Northeastern (11/14/16)           3         LMU (11/17/16)	<u>Season AMERICAN</u> Regular Season Games	TERRY LARRIER CAREER HIGH PERFORMANCES	Points FG Made FG Atts. 3-Pt. FG 3-Pt. FGA FT FT Att. Off. Reb. Def. Reb. Total Reb. Assists TO Blocks Steals Minutes	21 7 16 4 7 8 3 6 7 3 3 2 2 2 36	Career All Games UMES (11/20/14)* Twice Northeastern (11/14/16) UMES (11/20/14)* Four Times vs. Fordham (3/12/15)* vs. Fordham (3/12/15)* Four Times Wagner (11/11/16) Three Times Twice Six Times Northeastern (11/14/16) Four Times LMU (11/17/16)	* Performances while at Virginia Commonwealth University
--	--	--	--	---	--	---	---

### **TERRY LARRIER GAME-BY-GAME STATISTICS**

Cincinnati (AAC) DID NOT PLAY vs. Davidson (s) 3-7 1-3 4-4 1 4 5 1 11 0 0 0 1 31 vs. Davidson (s) 2-9 2-5 4-4 2 3 5 2 10 0 0 0 0 27 vs. Ohio State (s) 1-4 0-0 2-3 2 2 4 0 4 1 3 0 2 19	2016-17 Wagner Northeastern Loyola Marymount Oklahoma State Chaminade Oregon Boston University Syracuse Ohio State North Florida Auburn Houston Tulsa Memphis UCF Temple Georgetown SMU East Carolina USF Tulane Cincinnati USF UCF Memphis Temple Houston SMU East Carolina Cincinnati USF (AAC) Houston (AAC) Cincinnati (AAC)	$ \begin{array}{cccccccccccccccccccccccccccccccccccc$	REBS OF DE TOT 1 6 7 2 2 4 3 3 6 0 3 3	PF TP 3 19 2 17 1 14 0 4	A TO BLK 1 3 0 3 2 2 3 2 0 0 1 0 1 0	S M 0 30 1 32 0 36 0 8	vs. Dayton (s)	3-12 0-2 7-10 3-7 1-3 0-4 2-6 4-7 1-4 4-7 3-8 4-7 1-4 4-8 2-8 4-8 2-8 4-8 2-8 1-4 4-7 1-4 4-8 2-8 1-4 4-7 1-7 2-9 1-2 2-9	2-5 4-4	2 3 5	$\begin{array}{cccccccccccccccccccccccccccccccccccc$	1 1 2 1 1 0 1 1 1 0 1 0 1 1 1 0 1 0 0 1 0 1 1 1 0 0 0 0 1 0 1 0 0 0 1 0 0 0 0 0 0 0 0 0 0 0 0 0 0 0 0	$ \begin{array}{cccccccccccccccccccccccccccccccccccc$	27
--	---	---	---	--------------------------------------	---	------------------------------------	----------------	--	---------	-------	--	--	---	----

# Mamadou DIARRA

#2

#21

Freshman • Forward 6-8 • 215 • Queens, N.Y.

While at UConn: Did not play during the 2016-17 season due to a lingering injury.

As a Freshman in 2016-17: Did not play due to injury...Will redshirt next season.

Before UConn: A concensus Top 100 recruit with a reputation as a tenacious rebounder... Played last 2 1/2 years at Putnam Science Academy under Coach Tom Espinosa, last season as a post-graduate... Averaged 10.0 points and 7.5 rebounds last season, helping PSA to a 27-8 record and the national semifinals, where it lost to St. Thomas More.. As a senior, he averaged 9.9 points, 8.0 rebounds and 2.0 blocks... Left Putnam Science as the school's second all-time rebounder, second in blocked shots, and in the top five in scoring... Selected to play in Jordan Brand Classic Regional Game, scoring 19 points on 9-of-10 shooting, and grabbing 3 rebounds to help Team New York to a 148-128 win... Began high school at Thomas Edison High in Queens, N.Y., making the varsity basketball team as a freshman and sophomore. Started junior year at prep school in South Carolina, but transferred to Putnam Science at mid-year. Played 14 games in that abbreviated season, averaging 5.0 points and 5.0 rebounds... Played AAU ball for the New York Jayhawks.

**Personal Information:** Mamadou Diarra... Born June 28, 1997... Son of Kadija Kone and Fosseny Diarra. Mother is from Senegal, father is from Mali .. Has two brothers, Hassan and Cherif, and two sisters, Fanta and Ouleymatou... National Honor Society member at Putnam Science Academy.



### MAMADOU DIARRA CAREER STATISTICS

Season All Games Season All Games Season All Games Season All Games Season All Games Season AMERICAN Regular Season Games	S       Career All Games         Points       FG Made         FG Atts.       3-Pt. FG         J J J FG Atts.       3-Pt. FG         J J J J FG       3-Pt. FG         J J J J J G       FT         FT       FT.         FT Att.       Off. Reb.         D D ef. Reb.       Total Reb.         Assists       T0         Blocks       Steals         Minutes       Steals
--	---

### MAMADOU DIARRA GAME-BY-GAME STATISTICS

2016-17 Magner Northeastern Loyola Marymount Oklahoma State Chaminade Dregon Boston University Syracuse Ohio State North Florida Auburn Houston Tulsa Memphis UCF Tulsa Beorgetown SMU East Carolina USF Tulane Cincinnati USF UCF Memphis Temple Houston SMU East Carolina Cincinnati USF (AAC) Cincinnati USF (AAC)

# **Juwan DURHAM**

Freshman • Forward 6-11 • 207 • Tampa, Fla.

#23

#23

A

While at UConn: Appeared in 28 games, averaging 1.6 points and 1.5 rebounds per contest...Shooting percentage of .488 from the field.

**As a Freshman in 2016-17:** Eight points on 3-of-4 shooting, with four rebounds vs. USF on Feb. 8...Four points and five rebounds vs. SMU on Jan. 19...Four points and four rebounds in win over UCF on Jan. 5...Recorded four points and five rebounds against Memphis on Jan. 5...Scored first-career points against Oklahoma State in the Maui Invitational on Nov. 21.

**Before UConn:** Following a stellar junior season at Tampa Prep, was a consensus Top 75 recruit and rising, as well as a McDonald's All-American nominee. Then suffered a torn ACL in his left knee last fall and missed his entire senior season... Averaged 22.9 points, 10.2 rebounds, and 4.7 blocks during his junior season before tearing the ACL in his right knee during a regional semifinal game in February. Spent the spring and summer in rehab, but likely tried to come back too early and suffered the injury to the other knee... Has not played competitively since February, 2015... Played three seasons at Tampa Prep under coach Joe Fenlon... Was Florida 3A Player of the Year as a sophomore and junior... Played AAU ball for Team Breakdown Elite out of North Lauderdale, Fla.

**Personal Information:** Juwan Josiah Larry Durham... Born Dec. 22, 1997... Son of Charisse Hargrett and Larry Durham... Has four younger sisters and a younger brother... Named to the Headmaster's Honor Roll at Tampa Prep.

### JUWAN DURHAM CAREER STATISTICS

Season	ap-as	min/avq	Total fq-fqa	pct	3-Point fg-fga pct	F-Throw ft-fta	s pct	off	Rebo def	unds tot	avo	pf	fo	ast	to	blk	stl	Scori pts	ng avq
2016-17 TOTAL	28-0 28-0	233/8.3 233/8.3	20-41 20-41	.488 .488	2-2 1.000 2-2 1.000	3-8 3-8	.375 .375	18 18	25 25	43 43	1.5 1.5	27 27	0 0	7 7	7 7 7	9 9	3	45 45	1.6 1.6
Conferen	ice Only	′	Total		3-Point	F-Throw	S		Rebo	unds								Scori	ng
Conferen Season	gp-gs	min/avg	Total fg-fga	pct	3-Point fg-fga pct	F-Throw ft-fta	s pct	off	Rebo def	unds tot	avg	pf	fo	ast	to	blk	stl	Scori pts	0

(A)	Season All Games	<u>Season AMERICAN</u> Regular Season Games	s	<u>Career All Games</u>	Career AMERICAN Regular Season Games
S Points FG Made FG Atts. 3-Pt. FG 3-Pt. FGA TAtt. Off. Reb. Def. Reb. Total Reb.	Season All Games           8         USF (2/8/17)           3         USF (2/8/17)           5         SMU (1/19/17)           1         Twice (OK St./Cin.)           1         Twice (OK St./Cin.)           2         USF (2/8/17)           3         USF (2/8/17)           3         USF (2/8/17)           4         Twice (Mem./Cin.)           5         SMU (1/19/17)           5         SMU (1/19/17)	8 USF (2/8/17) 3 USF (2/8/17) 5 SMU (1/19/17) 1 Cincinnati (3/5/17) 1 Cincinnati (3/5/17) 2 USF (2/8/17) 3 USF (2/8/17) 4 Memphis (1/5/17) 5 SMU (1/19/17) 5 Twice (Mem./SMU)	S Points FG Made FG Atts. 3-Pt. FG 3-Pt. FG 3-Pt. FGA TT Att. Off. Reb. Def. Reb. Def. Reb. Def. Reb. Def. Reb.	8 USF (2/8/17) 3 USF (2/8/17) 5 SMU (1/19/17) 1 Twice (OK St./Cin.) 1 Twice (OK St./Cin.) 2 USF (2/8/17) 3 USF (2/8/17) 4 Twice 5 SMU (1/19/17) 5 Twice (Mem./SMU)	8 USF (2/8/17) 3 USF (2/8/17) 5 SMU (1/19/17) 1 Cincinnati (3/5/17) 2 USF (2/8/17) 3 USF (2/8/17) 4 Memphis (1/5/17) 5 SMU (1/19/17) 5 Twice (Mem./SMU)
Assists TO Blocks Steals Minutes	2 Twice (Ore./USF) 1 Seven Times 3 Chaminade (11/22/16) 1 Three Times 25 Chaminade (11/22/16)	2 USF (2/8/17) 1 Five Times 1 Twice (Mem./ECU) 1 Twice (UCF/Temple) 24 SMU (1/19/17)	Assists TO Blocks Steals Minutes	2 Twice 1 Seven Times 3 Chaminade (11/22/16) 1 Three Times 25 Chaminade (11/22/16)	2 USF (2/8/17) 1 Five Times 1 Twice (Mem./ECU) 1 Twice (UCF/Temple) 24 SMU (1/19/17)

### JUWAN DURHAM GAME-BY-GAME STATISTICS

2016-17 Wagner Northeastern Loyola Marymount Oklahoma State Chaminade Oregon Boston University Syracuse Ohio State North Florida Auburn Houston Tulsa Memphis UCF Temple Georgetown SMU East Carolina USF Tulane Cincinnati USF UCF Huane Cincinnati USF Houston	$ \begin{array}{cccccccccccccccccccccccccccccccccccc$	$ \begin{smallmatrix} 0 & 0 & 0 & 1 \\ 0 & 0 & 0 & 0 \\ 0 & 2 & 2 & 1 \\ 0 & 2 & 2 & 2 \\ 1 & 0 & 1 & 0 & 1 \\ 0 & 1 & 1 & 2 & 2 \\ 1 & 0 & 1 & 0 & 1 \\ 1 & 1 & 2 & 2 \\ 1 & 0 & 1 & 0 & 1 \\ 1 & 0 & 1 & 1 \\ 0 & 0 & 0 & 0 & 0 \\ 1 & 0 & 1 & 1 \\ 2 & 2 & 4 & 2 \\ 0 & 0 & 0 & 0 & 2 \\ 4 & 1 & 5 & 1 \\ 2 & 2 & 4 & 2 \\ 0 & 0 & 0 & 0 \\ 2 & 2 & 4 & 2 \\ 0 & 0 & 3 & 3 & 0 \\ 0 & 5 & 5 & 2 \\ 0 & 0 & 0 & 1 \\ 2 & 2 & 4 & 3 & 0 \\ 0 & 1 & 1 & 3 & 0 \\ 0 & 1 & 1 & 3 & 0 \\ 0 & 1 & 1 & 1 \\ 2 & 2 & 0 \\ 0 & 0 & 1 & 1 \\ 2 & 2 & 0 \\ 0 & 1 & 1 & 1 \\ 0 & 2 & 2 & 0 \\ \end{array} $	$ \begin{array}{cccccccccccccccccccccccccccccccccccc$	
Yulsa Hemphis ICF Yemple Beorgetown SMU Last Carolina ISF Yulane Jincinnati ISF ICF Hemphis	$\begin{array}{cccccccccccccccccccccccccccccccccccc$	$\begin{array}{cccccccccccccccccccccccccccccccccccc$	$\begin{array}{cccccccccccccccccccccccccccccccccccc$	

# **Alterique GILBERT**

# #3

Freshman • Guard 6-0 • 175 • Richmond, Va.

#3

While at UConn: Appeared in three games, earning two starts... Scored an average of 10.3 points per game and shooting .500 from the field...Season-ending injury against Loyola Marymount on Nov. 17.

As a Freshman in 2016-17: Season-ending injury sustained against Loyola Marymount...Scored 14 points in UConn debut against Wagner... Netted 10 points in just 16 minutes against Loyola Marymount.

Before UConn: Electrifying point guard who becomes the 12th McDonald's All-American to join the UConn program... Consensus Top 30 recruit, named Mr. Georgia Basketball and Georgia Gatorade State Player of the Year in 2015-16... As a senior, averaged 20.1 points, 5.8 assists, 5.5 rebounds and 4.3 steals at Miller Grove High School (Lithonia, Ga.), leading Miller Grove to a 31-3 record, the Georgia 5A State Championship and the semifinals of the Dick's Sporting Goods High School Nationals before bowing to Oak Hill Academy by one point... Played four years at Miller Grove, winning three state championships and averaging 16.5 points, 5.6 assists, 4.5 rebounds, and 4.5 steals in 121 games under Coach Sharman White... Played for the winning Boys West Team in the 2016 McDonald's All-American Game, scoring 7 points, grabbing 5 rebounds and handing out 4 assists... Selected to play in the Jordan Brand Classic game, and scored 2 points with 5 assists and 3 steals in 10 minutes, but dislocated his left shoulder midway through the first half and missed the rest of the game. Had surgery to repair the damage and spent the summer of 2016 rehabbing the shoulder... Played AAU ball for Team CP3 in North Carolina.

**Personal Information:** Alterique Lamont Gilbert... Born Oct. 6, 1997... Son of Tamonica Alexander... Has one older brother, Tyrique Alexander, two younger brothers, Malique Alexander and Antonio Walters, and a younger sister, Amari Gilbert... Named to the President's List for academic achievement at Miller Grove High School.



### ALTERIQUE GILBERT CAREER STATISTICS

			Total		3-Point		F-Throw	/S		Rebo	unds								Scoring
Season	gp-gs	min/avg	fg-fga	pct	fg-fga	pct	ft-fta	pct	off	def	tot	avg	pf	fo	ast	to	blk	stl	pts avg
2016-17 TOTAL	3-2 3-2	87/29.0 87/29.0	11-22 11-22	.500 .500	2-9 2-9	.222 .222	7-10 7-10	.700 .700		9 9		3.3 3.3	2 2				0 0		

Assists Handler S J S J S J S J S J S J S J S J			HOINS FG Made FG Made FG Mts. 3-Pt. FG 3-Pt. FG T HUNDE FT FT Att. Off. Reb. Def. Reb. Def. Reb. Total Ret Assists TO Blocks	4 Wagner (11/11/16) 5 Wagner (11/11/16) 1 Wagner (11/11/16) 6 Northeastern (11/14/16)
--	--	--	--	--

### ALTERIQUE GILBERT GAME-BY-GAME STATISTICS

Northeastern         3-10         1-6         0-2         0         6         0         7         3         1         0         4         36           Loyola Marymount         3-4         1-2         3-3         0         1         1         0         10         2         3         0         1         16           Oklahoma State         DID NOT PLAY         DID NOT PLAY         0         1         1         0         10         2         3         0         1         16           Oklaste         DID NOT PLAY         0         1         1         0         10         2         3         0         1         16           Oklaste         DID NOT PLAY         0         1         1         0         10         2         3         0         1         16           Oklaste         DID NOT PLAY         DID NOT PLAY         0         1         16         10         1         16         16         16         17         18         17         16         16         17         18         17         18         16         16         16         16         16         16         16         16         16
---

# Vance JACKSON

Freshman • Forward 6-8 • 229 • Los Angeles, Calif.

While at UConn: Made 21 starts in 32 appearances as a Husky...Averaging 8.1 points and 3.8 rebounds per game...Named to the American Athletic Conference All-Rookie Team...His three-point percentage of 48.4 in league play was ranked first in the conference...Two-time AAC Rookie of the Week recipient.

**As a Freshman in 2016-17:** Netted 12 points on 4-of-5 shooting in win vs. Houston in AAC quarterfinals...Nearly matched career-high with 16 points vs. Houston on Feb. 22...Scored 17 points on 5-of-12 shooting with six rebounds vs. SMU on Jan. 19...Selected AAC Rookie of the Week on Jan. 16 and Jan. 23, his first collegiate awards...Scored 13 points on 5-of-9 shooting in loss at Georgetown on Jan. 14...Recorded sixth game in double-figures vs. UCF on Jan. 5 with 11 points...Scored 14 points on 5-of-8 shooting, with 12 points in the second half, against Memphis on Jan. 5...Scored 16 points on 5-of-9 shooting in win over Chaminade on Nov. 22.

**Before UConn:** Versatile performer who is known as a deadly long range shooter with guard skills in a big man's body... Consensus Top 60 recruit... Played last season at Prolific Prep (Napa, Calif.) under Coach Billy McKnight... Averaged 21.7 points, 6.8 rebounds to help Prolific Prep post a 25-7 record and reach the semifinals of the Grind Session National Championships in Lawrence, Kan... Attended St. John Bosco (Bellflower, Calif.) the previous two years, averaging 19.4 points, 7.1 rebounds as a junior and as a sophomore, teaming with former UConn Husky Daniel Hamilton to capture the Division II State Championship... Began his high school career at La Salle HS in Pasadena... Played AAU ball for Dream Vision, averaging 16.0 points per game and shooting 55.4 percent from three-point range during the Adidas Summer Championships.

**Personal Information:** Vance Jackson... Born Aug. 20, 1997... Son of Desiree Temple and Vance Jackson Sr... Has a younger sister, Aluara Jackson, 12... Named an Academic Leader at St. John Bosco as sophomore and junior.



### VANCE JACKSON CAREER STATISTICS

			Total		3-Point		F-Throw	'S		Rebo	unds								Scorii	ng
Season	gp-gs	min/avg	fg-fga	pct	fg-fga	pct	ft-fta	pct	off	def	tot	avg	pf	fo	ast	to	blk	stl	pts	avg
2016-17 TOTAL	32-21 32-21	835/26.1 835/26.1	79-193 79-193	.409 .409	50-126 50-126	.397 .397		.676 .676	22 22	101 101	123 123	3.8 3.8	74 74	2 2	44 44	42 42	5 5	10 10	258 258	8.1 8.1
Conference	e Only		Total		3-Point		F-Throw	s		Rebo	unds								Scorii	ng
Conference Season	<b>e Only</b> gp-gs	min/avg	Total fg-fga	pct	3-Point fg-fga	pct	F-Throw ft-fta	s pct	off	Rebo def	unds tot	avg	pf	fo	ast	to	blk	stl	Scorii pts	ng avg

ANCE JACKS AND A Constraint of the second system of	Season All Games           17         SMU (1/19/17)           5         Six Times           12         SMU (1/19/17)           5         Six U (1/19/17)           10         SMU (1/19/17)           10         SMU (1/19/17)           4         Four Times           9         Chaminade (11/22/16)           3         Memphis (1/517)           7         Three Times           9         Auburn (12/23/16)           5         Houston (12/28/16)           4         Five Times           3         Memphis (2/16/17)           37         Twice (Oregon/Houston)	Season         AMERICAN           Regular Season Games         17           17         SMU (1/19/17)           5         Four Times           12         SMU (1/19/17)           5         SMU (1/19/17)           10         SMU (1/19/17)           4         USF (1/26/17)           5         Houston (2/22/17)           3         Memphis (1/5/17)           7         Twice (ECU/USF)           8         ECU (1/22/17)           5         Houston (12/28/16)           4         Twice           1         Four Times           3         Memphis (2/16/17)           5         Houston (12/28/16)	ANCE States ANCE	Career All Games           17         SMU (1/19/17)           5         Six Times           12         Four Times           5         SMU (1/19/17)           10         SMU (1/19/17)           4         Four Times           9         Chaminade (11/22/16)           3         Memphis (1/5/17)           7         Three Times           9         Auburn (12/23/16)           5         Houston (12/28/16)           4         Five Times           3         Memphis (2/16/17)           37         Twice (Oregon/Houston)	Career AMERICAN           Regular Season Games           17         SMU (1/19/17)           5         Four Times           12         SMU (1/19/17)           5         SMU (1/19/17)           10         SMU (1/19/17)           10         SMU (1/19/17)           10         SMU (1/19/17)           4         USF (1/26/17)           5         Houston (2/22/17)           3         Memphis (1/5/17)           7         Twice           8         ECU (1/22/17)           5         Houston (12/28/16)           4         Twice           1         Four Times           3         Memphis (2/16/17)           5         Houston (12/28/16)
--	--	---	---	---	--

### VANCE JACKSON GAME-BY-GAME STATISTICS

2016-17 Wagner Northeastern Loyola Marymount Oklahoma State Chaminade Oregon Boston University Syracuse Ohio State North Florida Auburn Houston Tulsa Memphis UCF Temple Georgetown SMU East Carolina USF Tulane Cincinnati USF UCF Memphis Temple Houston SMU East Carolina Cincinnati USF UCF Memphis Temple Houston SMU East Carolina Cincinnati USF UCF Memphis Temple Houston SMU East Carolina Cincinnati USF (AAC) Houston (AAC)	PG-A       3FG-A       PT       OF       DF       TP       A       TO       BLK       S       M $0-2$ 0-1       2-2       1       0       0       0       0       9 $3-7$ 2-5       0-0       1       3       4       1       8       0       0       0       0       9 $3-8$ $3-6$ $4+4$ 1       2       3       4       13       1       3       0       0       2 $2-9$ 2-5       4-9       2       3       5       5       16       1       0       0       0       12 $2-5$ 0-4       3       3       1       0       0       0       12 $0-5$ 0-4       0-0       0       1       1       0       0       12       12       3       0       14       13       13       1       0       0       12       12       12       13       14       1       14       13       13       1       0       11       19       14       13       14       14       1       0       17       15	
---	--	--

# **Christian VITAL**

### 1 Freshman • Guard 6-2 • 178 • Queens Village, N.Y.

While at UConn: Appeared in 31 games, making 10 starts... Averaged 9.1 points per game in 2016-17, the most among UConn freshmen...Selected AAC Rookie of the Week on Jan. 30.

As a Freshman in 2016-17: Posted 18 points and nine rebounds vs. Cincinnati in AAC semifinals...Scored 12 points on 5-of-9 shooting in win vs. Houston in AAC quarterfinals...Selected AAC Rookie of the Week on Jan. 30...Netted 13 points on 5-of-10 shooting vs. Memphis on Feb. 16...Scored 14 points and grabbed six rebounds vs. UCF on Feb. 11...First career double-double of 14 points and 10 rebounds in win over Tulane on Jan. 28...Career-high 17 points on 5-of-7 shooting from long range and five steals vs. USF on Jan. 25...Poured in 15 points on 5-of-11 shooting with five rebounds and four assists vs. Houston on Dec. 28...Scored 13 points with three steals off the bench vs. North Florida on Dec. 18...Recorded his first double-digit performance with 13 points vs. Boston University on Nov. 30.

**Before UConn:** Comes to UConn as a combination guard, equally comfortable as either a point or shooting guard. Outstanding defensive player with three-point shooting range and solid ballhandling skills...Top 100 recruit... Attended St. Thomas More for past two years, playing under Coach Jere Quinn... Averaged 16.8 ppg, 7.0 rebounds, and 2.2 assists last year, leading the Chancellors to a 31-7 record and the National Prep Championship finals... Named to the NEPSAC Class AAA first team... Selected to play in the Jordan Brand Classic regional game and recorded 13 points, 7 assists, and 4 steals to help Team New York to a 148-128 win... Was a teammate at St. Thomas More of current UConn sophomore Steven Enoch, and played AAU ball with current UConn redshirt sophomore Terry Larrier... Before St. Thomas More, spent a year at Vermont Academy (Saxtons River, Vt.)... Played AAU ball with New York's PSA Cardinals.

**Personal Information:** Christian Lucien Vital... Born March 21, 1997... Son of Rose Vital Williams... Has one younger sister and four younger brothers... Dean's List student at St. Thomas More and



### **CHRISTIAN VITAL CAREER STATISTICS**

Season	gp-gs	min/avg	Total fg-fga	pct	3-Point fg-fga	pct	F-Throw ft-fta	s pct	off	Rebo def	unds tot	avg	pf	fo	ast	to	blk	stl	Scorii pts	ng av <u>g</u>
2016-17 TOTAL	31-10 31-10	882/28.5 882/28.5	92-235 92-235	.391 .391	52-142 52-142	.366 .366	46-65 46-65	.708 .708	18 18	92 92	110 110	3.5 3.5	80 80	2 2	56 56	41 41	5 5	35 35	282 282	9.1 9.1
		•																		
Conference	e Only		Total	Í	3-Point		F-Throw	S		Rebo	unds								Scorii	ng
Conference Season	ce Only	min/avg	Total fg-fga	pct	3-Point fg-fga	pct	F-Throw ft-fta	s pct	off	Rebo def	unds tot	avg	pf	fo	ast	to	blk	stl	Scorii pts	ng avg

Points FG Made FG Atts. 3-Pt. FG SEQSON BEST SEASON BEST FT FT Att. Off. Reb. Total Reb. Total Reb. Total Reb. To Blocks Steals Minutes	Season All Games           17         USF (1/26/17)           6         Twice (USF/cin.)           12         Houston (2/22/17)           5         USF (1/26/17)           8         Three Times           6         Tulane (1/28/17)           7         OK State (11/21/16)           2         Three Times           10         Tulane (1/28/17)           10         Tulane (1/28/17)           10         Tulane (1/28/17)           2         Auburn (12/23/16)           2         Auburn (12/23/16)           5         USF (1/26/17)           40         Twice (Hou./Cin.)	Season AMERICAN           Regular Season Games           17         USF (1/26/17)           6         USF (1/26/17)           12         Houston (2/22/17)           5         USF (1/26/17)           8         Twice (Hou./Cin.)           6         Tulane (1/28/17)           6         Tulane (1/28/17)           6         Tulane (1/28/17)           2         Twice (UCF/Houston)           10         Tulane (1/28/17)           5         Twice (Tulane/USF)           3         Three Times           1         ECU (1/22/17)           5         USF (1/26/17)           40         Houston (12/28/16)	CHRISTIAN VITAL Representation Service Service	Career All Games           17         USF (1/26/17)           6         USF (1/26/17)           12         Houston (2/22/17)           5         USF (1/26/17)           8         Three Times           6         Tulane (1/28/17)           7         OK State (11/21/16)           2         Three Times           10         Tulane (1/28/17)           10         Tulane (1/28/17)           10         Tulane (1/28/17)           5         Twice           4         BU (11/30/16)           2         Auburn (12/23/16)           5         USF (1/26/17)           40         Twice	Career         AMERICAN           Regular Season Games         17         USF (1/26/17)           6         USF (1/26/17)           12         Houston (2/22/17)           5         USF (1/26/17)           8         Twice           6         Tulane (1/28/17)           6         Tulane (1/28/17)           7         Twice           10         Tulane (1/28/17)           10         Tulane (1/28/17)           5         Twice           3         Three Times           1         ECU (1/22/17)           5         USF (1/26/17)           40         Houston (1/2/8/16)
--	---	--	--	--	--

### CHRISTIAN VITAL GAME-BY-GAME STATISTICS

_
---

# **Michael NOYES**

# #31

2015-16

2016-17

TOTAL

3-0

8-0

11-0

3/1.0

16/2.0

19/1.7

0-0

1-3

1-3

.000

.333

.333

0-0

0-1

0-1

.000

.000

.000

### Senior • Guard 6-0 • 186 • Granby, Conn.

#31

A

UCONN

CON

While at UConn: Walk-on guard who spent sophomore season as a valuable practice player, but appeared in 10 games as a junior, scoring four points and grabbing a rebound... Scored three points in 10 appearances as a senior in 2016-17...Dressed for nearly every game and was a member of the UConn traveling squad...Made sure the UConn backcourt players were tested every day in practice, especially defensively.

As a Senior in 2016-17: Saw playing time in AAC semifinal vs. Cincinnati...Scored first basket of the season against USF on Feb. 8, finishing with two points...Saw playing time against North Florida on Dec. 18, UCF on Jan. 5, Temple on Jan. 11, ECU on Jan. 22, USF on Jan. 25, Houston on Feb. 22, and Cincinnati on March 5...Scored his first point of the season vs. Tulane on Jan. 28.

As a Junior in 2015-16: Scored a bucket in UConn's 100-56 win over Maine on Nov. 13... Scored another hoop in UConn's 99-52 win over Central Connecticut (Dec. 23)... Appeared in eight other games, including the American Conference Championship game against Memphis (March 13)...Named to 2015-16 American Athletic Conference All-Academic Team.

Personal Information: Michael Francis Noyes...Born Dec. 18, 1994 ... Son of William and Natalie Noyes... Has younger brother, Joseph (19)... Played at Granby Memorial High School under Coach Walter Hansen and was named All-Conference in 2012 and 2013. Academic All-State selection in 2013... Team co-captain in 2012-13, as he helped Granby win the Class S State Championship... Earned 10 varsity letters in high school, including four in track and three in soccer. All-Conference in both soccer and track as a senior and the long jump conference champion in 2013.

### Total 3-Point F-Throws Rebounds Scoring min/avc fg-fga fg-fga ft-fta def pts avg Season qp-qs pct tot avo fo blk DC DC 2015-16 10-0 13/1.3 2-4 .500 0-0 .000 0-0 .000 0 1 1 0.1 2 0 0 1 0 0 0 0 4 0.4 3 2016-17 10-0 18/1.8 .500 0.1 0 0 0 3 0.3 1-3 .333 0-1 .000 1-2 1 0 1 1 5 0 2 2 7 0.4 TOTAL 20-0 31/1.6 3-7 .429 0-1 .000 1-2 .500 1 1 0.1 0 0 **Conference Only** Total 3-Point F-Throws Rebounds Scoring min/avg fg-fga fg-fga ft-fta off def fo Season gp-gs pct DC DC tot avo nf to blk st pts avg ast

0-0

1-2

1-2

.000

.500

.500

0 0

1 0

1

0

0

1

1

0.0

0.1

0.1

1 0 0 0 0 0

3 0 0 1 0

4 0 0

0 0.0

3 0.4

3 0.3

0 0

0

1

### **MICHAEL NOYES CAREER STATIS**TICS

MIKE NOYES SEASON BEST ERFORMANCE	oints G Made G Atts. -Pt. FG -Pt. FGA T Att. ff. Reb. ef. Reb. otal Reb. otal Reb. ssists O locks	<b>Sea:</b> 2 1 1 - 1 2 1 - 1 - 1 -	son All Games USF (2/8/17) Three Times  Cincinnati (3/5/17) Tulane (1/28/17) Tulane (1/28/17) USF (2/8/17)  USF (2/8/17)  Tulane (1/28/17)		n AMERICAN r Season Games USF (2/8/17) USF (2/8/17) Three Times Cincinnati (3/5/17) Tulane (1/28/17) TUSF (2/8/17) USF (2/8/17) Tulane (1/28/17)	MICHAEL NOYES Level 1 MICHAEL NOYES Level 1 MICHAEL NOYES CAREER BEST Solution Level 1 MICHAEL NOYES CAREER BEST MICHAEL NOYES MICHAEL NOYES MI	ade 1 ts. 2 FG - FGA 1 t. 2 t. 2 t. 2 t. 2 t. 2 t. 2 t. 2 t. 2	Career All Games           2         Three Times           1         Three Times (11/13/15)               1         Cincinnati (3/5/17)           1         Tulane (1/28/17)           2         Ualane (1/28/17)           1         USF (2/8/17)           1         Maine (11/13/15)           1         Twice		reer AMERICAN Ilar Season Games USF (2/8/17) Twice  Cincinnati (3/5/17) Tulane (1/28/17) Tulane (1/28/17) USF (2/8/17)  USF (2/8/17)  Tulane (1/28/17)  Tulane (1/28/17) 
		1 - - 6	Tulane (1/28/17)   USF (2/8/17)	1	Tulane (1/28/17) USF (2/8/17)		1 S - S -		1 - - 6	Tulane (1/28/17)  USF (2/8/17)

### MICHAEL NOYES GAME-BY-GAME STATISTICS

٦

I

Г

016-17	FG-A 3FG-A FT-A	OF	REBS DE 7	гот	PF	TP	A	TO	BLK	S	М				S TOT	PF	TP			BLK	
agner ortheastern	DID NOT PLAY DID NOT PLAY											Maine 1-2 New Hampshire	0-0 0-0 ( DID NOT PLA		1	1	2	0	0	0	0
oyola Marymount	DID NOT PLAY											Furman 0-0	0-0 0-0 (		0	0	0	0	0	0	0
klahoma State	DID NOT PLAY											Michigan	DID NOT PLA		-	-	-	-	-	-	•
naminade	DID NOT PLAY											Syracuse	DID NOT PLA								
regon	DID NOT PLAY											Gonzaga	DID NOT PLA								
ston University	DID NOT PLAY											Sacred Heart 0-1			0	0	0	0	0	0	0
racuse	DID NOT PLAY											Maryland	DID NOT PLA		•	~	•	~	~	~	~
io State	DID NOT PLAY 0-0 0-0 0-0	0	0	0	0	0	0	0	0	0	1	Ohio St. 0-0	0-0 0-0 ( DID NOT PLA		0	0	0	0	0	0	0
rth Florida burn	0-0 0-0 0-0 DID NOT PLAY	0	0	0	U	U	U	U	0	0	1	UMass Lowell CCSU 1-1			0	0	2	0	1	0	0
uston	DID NOT PLAY											Texas I-1	DID NOT PLA		0	U	4	U	T	U	U
lsa	DID NOT PLAY											Tulane	DID NOT PLA	v							
mphis	DID NOT PLAY											Temple	DID NOT PLA								
F	0-0 0-0 0-0	0	0	0	0	0	0	0	0	0	2	Memphis	DID NOT PLA	Ŷ							
mple	0-0 0-0 0-0	0	0	0	0	0	0	0	0	0	1	Tulŝa	DID NOT PLA	Y							
orgetown	DID NOT PLAY											Houston	DID NOT PLA								
U	DID NOT PLAY											Tulane 0-0			0	0	0	0	0	0	0
st Carolina	0-0 0-0 0-0	0	0	0	0	0	0	0	0	0	1	Georgetown	DID NOT PLA								
F	0-0 0-0 0-0	0	0	0	0	0	0	0	0	0	1	Cincinnati	DID NOT PLA								
lane	0-1 0-0 1-2	0	0	0	3	1	0	1	0	0	3	UCF	DID NOT PLA								
ncinnati	DID NOT PLAY 1-1 0-0 0-0	1	0	1	0	2	0	0	0	0	б	Memphis ECU 0-0	DID NOT PLA 0-0 0-0 (		0	0	0	0	0	0	0
SF IF	DID NOT PLAY	T	0	T	U	2	U	U	U	U	0	Temple 0-0	DID NOT PLA		0	0	U	U	U	U	U
mphis	DID NOT PLAY											Tulsa	DID NOT PLA								
emple	DID NOT PLAY											SMU	DID NOT PLA								
ouston	0-0 0-0 0-0	0	0	0	0	0	0	0	0	0	0+	Cincinnati	DID NOT PLA								
10	DID NOT PLAY	-	-	•	-	•	-	-	-	-	•	USF	DID NOT PLA								
st Carolina	DID NOT PLAY											Houston	DID NOT PLA	Y							
ncinnati	0-1 0-1 0-0	0	0	0	0	0	0	0	0	0	2	SMU	DID NOT PLA								
F (AAC)	DID NOT PLAY											UCF 0-0	0-0 0-0 0		0	1	0	0	0	0	0
uston (AAC)	DID NOT PLAY											Cincinnati	DID NOT PLA								
incinnati (AAC)	0-0 0-0 0-0	0	0	0	0	0	0	0	0	0	1	Temple 0-0	0-0 0-0 0		0	0	0	0	0	0	0
												Memphis 0-0 Colorado	0-0 0-0 ( DID NOT PLA		0	0	0	0	0	0	0
												Kansas	DID NOT PLA								
												Nalisas	DID NOI PLF	I							
												Kalisas	DID NOI PLF	Ĩ							

# **Christian FOXEN**

### Junior • Forward 6-8 • 227 • Rocky Hill, Conn.

While at UConn: Talented walk-on who spent freshman season as a practice player...Appeared in nine games as a junior in 2016-17...Appeared in 10 games as a sophomore, scoring four points and grabbing a rebound...Dressed for nearly every game and was a valuable member of the UConn traveling squad... Pushed the Husky frontcourt players each day in practice.

#24

**As a Junior in 2016-17:** Got on the court at the end of the AAC semifinal vs. Cincinnati...Saw playing time against North Florida on Dec. 18, UCF on Jan. 5, Temple on Jan. 11, ECU on Jan. 22, USF on Jan. 25, Tulane on Jan. 28, and USF on Feb. 8.

As a Sophomore in 2015-16: Played a pair of minutes in UConn's 100-56 win over Maine on Nov. 13... Scored four points on 2-of-3 shooting off the bench against CCSU (Dec. 23).

**Personal Information:** Born Sept. 15, 1995 ... Son of Peter and Brenda Foxen... Has older brother, Peter (25) and older sister, Abbey (22)... Played at Rocky Hill High School before prep year at South Kent. All-conference pick as a junior and senior at Rocky Hill and captain his senior year. Also won two varsity letters in track & field, setting a school record with a 6'2" high jump.



### CHRISTIAN FOXEN CAREER STATISTICS

0-1

.000

.000

0-2

13/1.3

10-0

TOTAL

			Total		3-Point		F-Throw	ſS		Rebo	unds								Scorii	ng
Season	gp-gs	min/avg	fg-fga	pct	fg-fga	pct	ft-fta	pct	off	def	tot	avg	pf	fo	ast	to	blk	stl	pts	avg
2015-16	10-0	13/1.3	2-5	.400	0-3	.000	0-0	.000	0	1	1	0.1	4	0	0	0	0	0	4	0.4
2016-17	9-0	11/1.2	0-2	.000	0-1	.000	0-0	.000	0	1	1	0.1	1	0	0	0	0	0	0	0.0
TOTAL	19-0	24/1.3	2-7	.286	0-4	.000	0-0	.000	0	2	2	0.1	5	0	0	0	0	0	4	0.2
Conferer	nce Only	,																		
			Total		3-Point		F-Throw	/S		Rebo	unds								Scorii	ng
Season	gp-gs	min/avg	fg-fga	pct	fg-fga	pct	ft-fta	pct	off	def	tot	avg	pf	fo	ast	to	blk	stl	pts	avg
2015-16	3-0	3/1.0	0-0	.000	0-0	.000	0-0	.000	0	0	0	0.0	1	0	0	0	0	0	0	0.0
2016-17	7-0	10/1.4	0-2	.000	0-1	.000	0-0	.000	0	0	0	0.0	1	0	0	0	0	0	0	0.0

0-0

.000

0 0

0

0.0

0

0

0

0

0 0.0

NumberSeasonSeaso	N/A N/A 1 Twice (UCF/USF) N/A (17) 1 UCF (1/8/17) N/A N/A (12/18/16) 1 N. Florida (12/18/16) N/A N/A N/A N/A N/A N/A N/A	3-Pt. FGA FT FT Att. Off. Reb. Def. Reb. Total Reb. Assists TO Blocks Steals	Career All Games           4         CCSU (12/23/15)           2         CCSU (12/23/15)           3         CCSU (12/23/15)           N/A         I           1         Four Times           N/A         N/A           N/A         I           1         CCSU (12/23/15)           N/A         N/A           N/A         I           1         CCSU (12/23/15)           N/A         N/A           N/A         N/A           N/A         N/A           N/A         N/A           N/A         CCSU (12/23/15)	Career AMERICAN Regular Season Games N/A N/A 1 Twice N/A 1 UCF (1/8/17) N/A N/A N/A N/A N/A N/A N/A N/A N/A N/A
---	--	---	---	---

### CHRISTIAN FOXEN GAME-BY-GAME STATISTICS

2016-17	FG-A 3FG-A FT-A		EBS DE 7		PF	TP		TO	BLK		М	2015-16 FG-	1 7	3FG-A	REBS FT-A OF DE TOT	PF	TP		TO	BLK		м
lagner	DID NOT PLAY	OF	DE.	101	PF	IP	A	10	BUV	5	IM	Maine 0-		0-1		0	0	A 0	0	0 0	S 0	м 2
Jortheastern Joyola Marymount Dklahoma State	DID NOT PLAY DID NOT PLAY DID NOT PLAY											New Hampshire Furman 0- Michigan	-1	0-1	DID NOT PLAY	0	0	0	0	0	0	1
haminade Pregon Joston University	DID NOT PLAY DID NOT PLAY DID NOT PLAY											Syracuse GONZAGA Sacred Heart 0-	-0	0-0	DID NOT PLAY DID NOT PLAY 0-0 0 0 0	0	0	0	0	0	0	1
Syracuse Dhio State	DID NOT PLAY DID NOT PLAY											Maryland Ohio St. 0-	-0	0-0	DID NOT PLAY 0-0 0 0 0	0	0	0	0	0	0	1
North Florida Auburn Houston	0-0 0-0 0-0 DID NOT PLAY DID NOT PLAY	0	1	1	0	0	0	0	0	0	1	UMass Lowell CCSU 2- Texas	-3	0-1	DID NOT PLAY	3	4	0	0	0	0	4
Tulsa Memphis UCF Temple	DID NOT PLAY DID NOT PLAY 0-1 0-1 0-0 DID NOT PLAY	0	0	0	0	0	0	0	0	0	2	Tulane Temple Memphis Tulsa			DID NOT PLAY DID NOT PLAY DID NOT PLAY DID NOT PLAY							
Georgetown SMU East Carolina JSF	DID NOT PLAY DID NOT PLAY 0-0 0-0 0-0 0-0 0-0 0-0	0	0	0	0	0 0	0	0 0	0 0	0	1	Houston Tulane 0- Georgetown Cincinnati	-0	0-0	DID NOT PLAY 0-0 0 0 0 DID NOT PLAY DID NOT PLAY	0	0	0	0	0	0	1
Tulane Cincinnati	0-0 0-0 0-0 DID NOT PLAY	Ō		Ō	Ō	Õ	Ō	Ō	Ō	Ō	ī	UCF Memphis			DID NOT PLAY DID NOT PLAY							
JSF JCF Memphis Temple Houston	0-1 0-0 0-0 DID NOT PLAY DID NOT PLAY DID NOT PLAY DID NOT PLAY	0	0	0	1	0	0	0	0	0	2	ECU 0- Temple Tulsa SMU Cincinnati	-0	0-0	0-0 0 0 0 DID NOT PLAY DID NOT PLAY DID NOT PLAY DID NOT PLAY DID NOT PLAY	0	0	0	0	0	0	1
SMU East Carolina Cincinnati JSF (AAC)	DID NOT PLAY DID NOT PLAY 0-0 0-0 0-0 DID NOT PLAY	0	0	0	0	0	0	0	0	0	2	USF Houston SMU UCF 0-	-0	0-0	DID NOT PLAY DID NOT PLAY DID NOT PLAY 0-0 0 0 0	1	0	0	0	0	0	1
Houston (AAC)	DID NOT PLAY											Cincinnati	-		DID NOT PLAY	-			-	-		
Cincinnati (AAC)	0-0 0-0 0-0	0	0	0	0	0	0	0	0	0	0+	Temple 0- Memphis 0- Colorado Kansas		0-0 0-0	0-0 0 0 0 0-0 0 0 0 DID NOT PLAY DID NOT PLAY	0 0	0 0	0 0	0 0	0 0	0 0	1 1