

# Florida Atlantic University Men's Basketball 2012-13 Record Book Table of Contents

Tubic of contonic	
Coaches Bios	4-8
Returner Bios	9-13
Newcomer Bios	14-15
All-Time Roster	16-17
1,000 Point/500 Rebound Club	17
Three-Point Field Goals	18
Team Records	19-20
Assists	21
Field Goals	22
Scoring	23
Free Throws	24
Rebounding	25
All-Time Series	26-33
Blocked Shots	33
All-Time Results	34-43
FAU Arena Records	44
Head Coaching Records	44

45

Table Of Contents







The First African-American father-son coaching duo in Division I history.





2002 Atlantic Sun Champions, 2011 Sun Belt Regular Season Champions • 2 Postseason Appearances



# MIKE JARVIS Head Coach (5th season) 371-274 Overall Record (52-72 at FAU)

Northeastern '68

Twitter: @coachmikejarvis

## NCAA Head Coaching Experience

1985-90 Boston University 1990-98 George Washington

1998-2003 St. Johns

2008-pres. Florida Atlantic University

Mike Jarvis is entering his 24rd season as a Division I men's basketball head coach and his fifth as coach of the Florida Atlantic University Owls. Jarvis' long record of success places him among the nation's elite basketball coaches. He has taken three universities, Boston University (1985-90), George Washington University (1990-98) and St. John's University (1998-04) to the Big Dance. Boston University (BU) offered Coach Jarvis the opportunity to begin a collegiate head coaching career in 1985. Immediate success ensued when Jarvis guided the Terriers to a 21-10 record and a berth into the National Invitation Tournament (NIT) in his first season. He won two ECAC North Atlantic Conference Championships (1988 and '90) and made three postseason tournament appearances at BU.

In 1990, Jarvis accepted his first coaching position outside the state of Massachusetts, taking over at George Washington University (GW) in Washington D.C. Jarvis immediately transformed GW into one of the nation' best teams, finishing 19-12 in his first season (1990-91) and earning an invitation into the NIT. In his third season at GW, Jarvis led the Colonials to its first 21-win season in 38 years. That 1992-93 team qualified for the first of four NCAA Tournament appearances during Jarvis' tenure at GW and went on to advance into the tournament's Sweet 16. It was also the first year that Mike Jarvis Sr and Jr. Would coach together. In fact it was the first time an African American father and son would coach together in Division I.

Jarvis compiled a 152-90 record in eight consecutive winning seasons at GW, leading the Colonials to seven post-season tournament appearances and three 20-win seasons. He became just the second men's basketball coach in the program's history to be elected to the George Washington University Athletic Hall of Fame. After outstanding tenures at BU and GW, the 13-year coaching veteran accepted the challenge of coaching a storied St. John's University program in Queens, New York that had enjoyed just one winning season in the five years prior to his appointment. That same season, Jarvis was elected president of the National Association of Basketball Coaches (NABC).

Again success was immediate as Jarvis led the Red Storm to a 28-9 record in his first season at St. John's and his first appearance in an NCAA Regional Final - just one basket away from the Final Four. His coaching efforts were rewarded when the Black Coaches Association(BCA) presented him with the National Coach of the Year Award. FAU offered Coach Jarvis head fourth Division I coaching stop. Despite not taking over the FAU program until May 2008, Jarvis was able to sign a class that included Shavar Richardson, who led all Sun Belt freshmen in scoring and Alex Tucker, who set the school record for career assists. For his second season, Jarvis signed a seven-player class that included Raymond Taylor, who broke Tucker's school record for assists in a season and Greg Gantt, who was among the league leaders in scoring and three-point percentage. Both players were named Third-Team All-Sun Belt at the season's end.

In his third season at FAU, Jarvis continued his remarkable turnaround of the program. FAU garnered national attention with a 61-59 win over Mississippi State, the first win over an SEC team in school history and followed that up with a 50-42 win over USF of the Big East. Prior to the season, FAU had just three wins over teams from the "Big Six" conferences in its history, Jarvis led the team to two such victories in less than a week. Over the course of the season, the Owls had their best conference start in school history (8-0), and tied the school record for the longest winning streak (eight). The Owls had their most wins in a season at the Division I level (21). The Owls also won the Sun Belt regular season title and appeared in the postseason NIT, just the second time in school history that the team made a postseason appearance. For his efforts, Jarvis won the Sun Belt and NABC District 24 Coach of the Year Awards and was named a finalist for the Ben Jobe Award, given to the best minority coach in the na-

Jarvis and his wife, Connie live in Boca Raton and have two adult children, Mike II, his Associate Head Coach, and his daughter Dana Shaiyen, along with three grandchildren, Geoffrey, Ian and Delaney.

		FAU Y	ear-By	y-Year	Unde	r Mik	e Jarvi	i <u>s</u>			
		Over	all	Home		Away	•	Neutra	1	Confer	ence
YEAR	CONF.	W-L	Pct.	W-L	Pct.	W-L	Pct.	W-L	Pct.	W-L	Pct.
2008-09	Sun Belt	6-26	.188	5-7	.417	0-18	.000	1-1	.500	2-16	.111
2009-10	Sun Belt	14-16	.467	9-4	.692	5-10	.333	0-2	.000	10-8	.556
2010-11	Sun Belt	21-11	.656	10-3	.769	9-7	.563	2-1	.667	13-3	.813
2011-12	Sun Belt	11-18	.379	6-5	.545	4-11	.267	1-2	.333	7-9	.438

9 NCAA Tournaments

6 National Invitational Tournaments (NIT) 22 Conference Tournaments

2. Conference Tournaments

3 Conference Tournament Championships 1987-88 ECAC-North Atlantic Champions (BU) 1989-90 ECAC-North Atlantic Champions (BU)

1992-93 NCAA Sweet 16 (GW)

1994-98 Five straight berths into NIT or NCAAs (GW)

1998-99 NCAA Elite 8 (SJU)

1999-00 BIG EAST Champions (SJU)

2002-03 NIT Champions (SJU)

2010-11 Sun Belt Regular Season Champions 2010-11 NIT

7 NCAA Tournament wins

5 NIT victories

25 conference tournament wins



#### NOTABLE JARVIS' ACCOMPLISHMENTS & HONORS

Hall of Fame Inductee, George Washington University

Hall of Fame Inductee, New England Basketball Coaches Association

Hall of Fame Inductee, Massachusetts High School Hall of Fame

Hall of Fame Inductee, Cambridge Rindge & Latin High School

2011 Sun Belt Coach of the Year

2011 NABC District 24 Coach of the Year

No. 6 BIG EAST all-time winningest coach by winning percentage

2007 International Basketball Federation (FIBA), 3rd place William Jones Cup

2007 International Basketball Federation (FIBA), William Jones Cup Championship

2005 Martin Luther King, Jr. Award, Jewish Community Relations Council of NY

2003 Urban Dove Award of New York, Urban Dove, Inc.

2002 John V. Mara Sports Award, CYO of New York

2002 Outstanding Father Award, Ebony Magazine

2002 William C. French Coaching Achievement Award, Boston University

2002 Youth Inspiration Award, Tourette Syndrome Association

2000 USA Olympics, Head Coach, USA College Basketball Select Team

1998 and 1999 Coach of the Year, Metropolitan Basketball Writers of America

1999 Coach of the Year, NCAA District One, Eastern Region

1999 Coach of the Year, Basketball Coaches of New York

1998 USA Basketball, Assistant Coach, USA World Championship Team

1998 Coach of the Year, Black Coaches Association

1998 Best of Boston Award, Boston Magazine

1997 Dr. Edward C. Mazique Memorial Award, Greater Washington Boys & Girls Club

1997 Thomas G. Cocoran Award, University of Washington, D.C.

1993 USA Olympics, Silver Medal: Head Coach, East Squad

1993 USA Basketball, Silver Medal: Assistant Coach, USA Basketball Men's 22 & Under

1993 USA Basketball, Gold Medal: Head Coach, USA Basketball Men's 22 & Under

1990 Coach of the Year, America East Conference, Boston U.

1980 and 1988) USA Olympics, Assistant Trials Coach

(1979, '80, '81, '85) Coach of the Year, Massachusetts High School

1981 McDonald's High School All-America Team, Head Coach, East Squad

1980 Man of the Year, Rindge Technical High School



# MIKE JARVIS II Associate Head Coach (5th season) Boston '92

### NCAA Coaching Experience

1992-95 George Washington

1995-96 Drexel

1996-98 George Washington

1998-04 St. Johns

2004-06 Duke (Director of Player Development)

2008-pres. Florida Atlantic University

Mike Jarvis II was named Florida Atlantic University's associate men's basketball coach prior to the Owls' 2008-09 season. A veteran of eight NCAA Tournaments, his impressive resume includes coaching tenures at George Washington University, Drexel University, St. John's University and Duke University.

As a coach, Jarvis II has reached the NCAA Tournament's Sweet 16 four times. He owns three conference championship rings and was essential in St. John's National Invitational Tournament (NIT) Championship title in 2003 and the Red Storm's run into the NCAA Tournament's South Regional Final (Elite 8) in 1999.

A proven recruiter and leader, Jarvis II began his collegiate coaching career as a first-year assistant in 1992-93 working with his father, Mike Jarvis, at GWU. Jarvis II immediately made an impact, helping the Colonials to the school's most successful season in history. GWU made its first appearance in the NCAA Tournament's Sweet 16 in 1999, facing the University of Michigan and its famed "Fab 5" squad before finishing the season 21-9. Jarvis II spent a total of five seasons on the coaching staff at GWU from 1992-98, taking a one-year hiatus to work as an assistant coach under Bill Herrion at Drexel in 1995-96.

At Drexel, Jarvis II helped the Dragons convincingly win the North Atlantic Conference postseason tournament and compile a program-best 27-4 record by season's end. His year at Drexel still stands as the program's most successful campaign in university history, which was culminated by the Dragons stunning the nation by knocking off fifth-seeded Memphis, 75-63, in the NCAA Tournament's West Regional in Albuquerque, New Mexico.

Returning to GWU in 1996-97, Jarvis II again would help the Colonials advance into postseason tournament play. In each of the five seasons he spent on the GWU staff, Jarvis II helped the Colonials to compete on college basketball's national stage, qualifying for three NCAA Tournaments and twice playing in the NIT. In 1997-98, during Jarvis II's sixth season as an assistant coach and his last at GWU, the Colonials went 24-9 and won the Atlantic 10 Conference West Division Championship.

Before moving on to work with his father at St. John's, Jarvis II had compiled a 123-62 record in six years as a Division I assistant coach, finishing each and every season with an invitation to play in either the NCAA Tournament or the NIT.

Jarvis II directed all scouting and game-preparation efforts for a storied St. John's program as the team's top assistant coach from 1998-2004. Success was immediate and remarkable with Jarvis II helping the Red Storm to a 28-9 record and an Elite Eight appearance in his first season, getting St. John's to within one game of the Final Four.

St. John's would return to postseason play four times in Jarvis II's five seasons as an assistant coach. The Red Storm went on to capture the Big East Tournament Championship in 2000 and the NIT title in 2003. Following his tenure at St. John's, Jarvis II was appointed to director of player development at Duke in 2004. His contributions for the four-time national champion Blue Devils included in-depth scouting reports emphasizing offensive sets, defensive strategies and player tendencies, helping the Blue Devils capture consecutive ACC Championship titles in 2005 and 2006.

Jarvis II reunited with his father at FAU and the duo looked to help establish yet another burgeoning basketball program. Jarvis II even served as head coach for a game, leading the Owls on the road vs. Arkansas State. In his second season in Boca Raton, he was a key figure in helping FAU to an eight win improvement over the previous year. In his third season at FAU, Coach Jarvis II was instrumental in helping the Owls to the postseason for just the second time in their history. Prior to his fourth season, Coach Jarvis was named one of the top assistants in the Sun Belt Conference by the websirt RecruitDirt.com. Coach Jarvis II helps oversee the day-today activities of the men's basketball program, in addition to opponent scouting and the development and implementation of in-game strategy. The 2012-13 season will be their 20th as a father-son coaching duo. Jarvis II continues to be an active member of the National Association Basketball Coaches and Black Coaches Association. He is a graduate of Boston University, where he earned a bachelor's degree in communications in 1992. Coach Jarvis II and his wife Jen have one daughter, Delaney.





TIM KAINE
Assistant Coach (5th season)
Winthrop '02

Twitter: @coachtkaine

## NCAA Coaching Experience

**2002-03** Austin Peay **2003-04** Guilford

**2004-07** Newberry

2007-08 Winthrop

2008-pres. Florida Atlantic University

Tim Kaine was added to the FAU men's basketball staff before the 2008-09 season after helping Winthrop University, his alma mater, win its fourth-straight Big South Conference Championship in 2008.

Serving as Winthrop's director of basketball operations in 2007-08, Kaine was able to build on previous coaching experience gained from stops at Austin Peay State University, Newberry College, Guilford College and Northwestern High School. While completing his bachelor's degree in Sport Management at Winthrop in 2002, Kaine was the head ninth grade coach at Northwestern High School. One year later, as a graduate assistant coach at Austin Peay, Kaine obtained a master's degree in Sports Administration and contributed to the Governors' 2003 Ohio Valley Conference Championship and appearance in the 2003 NCAA Tournament. Following his year at Austin Peay, Kaine became the top assistant coach at Guilford College in North Carolina. He helped lead the Quakers to its best record in the Old Dominion Athletic Conference since joining the league. In addition, Kaine was instrumental in landing the 2006-2007 Division III National Player of the Year, Ben Strong.

After one season with the Quakers, Kaine joined former Winthrop assistant coach Shaun Golden at Newberry College in South Carolina. Kaine directed all scouting and recruiting efforts for the Indians from 2004-2007. While at Newberry, Kaine brought in several recruits that went on to earn all-conference honors. Kaine served as head coach at Newberry for one game during the 2006-2007 season, defeating conference rival Mars Hill.

Kaine played soccer at Winthrop four years after transferring from Tennessee-Martin where he also played basketball for one season. As a high school soccer player, he was selected to the NSCAA All-American team and was voted the Tennessee Player of the Year in 1997. While attending Winthrop, Kaine was a recipient of Big South Conference Presidential Scholar recognition in both 2001 and 2002.

Coach Kaine has been instrumental in the recruiting of several student-athletes since coming to FAU. He is responsible for coaching the Owls' post players, including two-time Sun Belt Defensive Player of the Year Brett Royster and Jordan McCoy, who won the team's Most Improved Award as a sophomore. Coach Kaine duties focus on opponent scouting, coaching the FAU post players and tracking in-game trends. He also helps coordinate the Owls' various summer camps..

Kaine is the godson of Duke University head men's basketball coach Mike Krzyzewski. He is married to Jenny Ashworth Kaine and the couple is expecting their first child, a daughter, in February.





PETE GASH
Assistant Coach (2nd season)
Lynn '07

## NCAA Coaching Experience

2004-07 Lynn (Student Assistant)

2007-08 LaSalle

2008-09 Indiana

2009-11 Florida Atlantic University (Dir. Of BB

Operations)

2011-pres. Florida Atlantic University

Head Coach Mike Jarvis named Peter Gash an assistant coach in the summer of 2011. Gash originally joined the Florida Atlantic University coaching staff in the Fall of 2009, when he was hired as Director of Basketball Operations. Prior to coming to FAU, Gash served as a graduate assistant under Tom Crean at Indiana where he was responsible for numerous duties, including video editing and exchange, underclassmen recruiting and on-court player development.

Gash was hired by LaSalle in 2007 as video coordinator, making him the youngest person in the country to hold that position. In addition to his video editing, exchange and player development responsibilities, Gash was in charge of opponent scouting and running the scout team for head coach Dr. John Giannini.

While working towards his bachelor's degree in Sports Management, Gash spent three years as the first ever student assistant at Lynn University. His duties included on-court instruction, recruiting, scouting and organizing official visits to campus. He was a key part of the 2004-2005 Lynn University Final Four Team, which set the school record for most wins in a season, finishing with a 29-6 record.

Gash played high School basketball at The Solebury Prep School in Solebury, PA, where he was a four- year starter. Gash played with over 11 Division I players in High School and was a teammate of two-time NBA Champion Andrew Bynum.

Gash has worked prestigious camps like Eastern Invitational, 5-Star Basketball Camp. Clay Dade Jr. All-American Camp. Gash brings extensive recruiting ties from the Metropolitan Philadelphia Area to Boca Raton. Gash currently lives with his fiance, former FAU cheerleader Alexa Anicola in Boynton Beach.





# **#22** GREG GANTT

# Guard | Senior | 6'2" Hometown—Gainesville, FL

Previous School—Gainesville HS

#### [ GANTT CAREER HIGHS ]

**Points:** 29... 1/21/10 vs. UALR **Mins:** 47... 12/10/09 vs. Warner

**Rebs:** 9, 2/19/11 at FIU

Off: 4... 11/13/09 vs. Florida Tech

Assists: 5... 12/14/09 at New Orleans

Blocks: 1... 3x, last vs. ULM

**Steals:** 3... 3x, last 1/11/11 vs, Manhattan **FG Made:** 11... 1/21/10 vs. UALR

Att: 21... 1/28/10 at South Alabama

**% (5+ att):** 9-12, 2x, last 12/10/11

vs. Warner

**3-PT Made:** 7... 1/21/10 vs. UALR **Att:** 14, 11/12/11 @Portland **% (3+ att):** 5-6... 1/14/10 at WKU **FT Made:** 8, 11/13/10 vs. UWM **Att:** 10, 11/13/10 vs. UWM **% (4+ att):** 6-6, 1/22/11 vs. UALR

#### [ GANTT NOTES ]

- \* Led Gainesville HS to 5A state title as a senior
- \* Three-time Gainesville Sun Player of the Year, two-time all -state selection
- \* Named to Gainesville Sun "All-Decade" team
- \* Scored a career-high 29 points against UALR (1/21/10)
- \* Leading Freshman in Sun Belt (5th overall) in scoring in 2009-10
- \* Freshman record holder for three-pointers made in a season (85)
- \* Third Team All-Sun Belt, NABC District 24 Second Team and College Insider.com Mid-Major Freshman All-American Selection in 2009-10
- \* Pulled down a career high nine rebounds in OT win over FIU.
- \* Scored a team high 17 points vs. Miami in NIT (3/16/11).
- \*Named Second Team All-Sun Belt as a sophomore.
- \*Preseason First Team All-Sun Belt selection as a junior
- \*Named to the World Vision Classic All-Tournament Team
- \* Scored his 1,000th career point at Hofstra (11/22/11)
- \* Hit game winning free throws in 66-64 win at FIU (1/21/12)
- \* Scored season high 28 vs. Troy (2/25/12)

# [ GANTT CAREER BOX ]

I			IOCAL		3-POINC				ebounds								
Year	GP-GS	Min/Avg	FG-FGA	Pct	FG-FGA	Pct	FT-FTA	Pct	Off-Def	Tot	Avg	PF-FO	Ast	TO	Blk S	Stl	Pts/Avg
2009-10	30-26	929/31.0	166-390	.426	85-218	.390	51-72	.708	31-42	73	2.4	39-1	31	24	3	20	468/15.6
2010-11	32-32	967/30.2	166-362	.459	58-182	.319	58-83	.699	27-97	124	3.9	54-0	29	38	0	23	448/14.0
2011-12	27-24	728/27.0	140-323	.433	60-157	.382	39-50	.780	33-55	88	3.3	38-0	21	29	3	22	379/14.0
TOTAL	89-82	2624/29.5	472-1075	.439	203-557	.364	148-205	.722	91-194	285	3.2	131-1	81	91	6	65	1295/14.6





# #4 ANDRE MATTISON

Forward | Senior | 6'7" Hometown—Washington D.C. Previous School—Coolidge HS

## [ MATTISON CAREER HIGHS ]

**Points:** 10, 12/22/11 at Harvard **Mins:** 25, 12/22/11 at Harvard **Rebs:** 9, 1/14/12 vs. Middle Tenn.

**Off:** 4, 1/14/12 vs. Middle Tenn. **Assists:** 1, 11/26/11 at USF

**Blocks:** 1, 7x, last, 1/14/12 vs. Middle

Tenn.

Steals: 1, 7x, last, 1/14/12 vs. Middle

Tenn.

**FG Made**: 4, 12/22/11 at Harvard **Att:** 4, 4x, last, 1/14/12 vs. Middle Tenn.

% (5+ att) N/A

**FT Made:** 4, 1/14/12 vs. Middle

Tenn.

Att: 7, 1/14/12 vs. Middle Tenn. **% (4+ att):** 3-4...12/12/09 at Louisiana-Lafayette

#### [MATTISON NOTES]

- \* Led Coolidge High 48-18 record and back-to-back DCIAA Final Fours in two seasons.
- \* Participated in the Capital Classic All-Star Game
- \* McDonald's All-American Nominee
- \* Got first career start at New Orleans (12/14/09)
- \* Scored eight points and six rebounds vs. DePaul (12/22/10)
- \* Provided energetic presence off the bench vs. George Mason (11/19/11)
- \* Scored a career high 10 points at #25 Harvard (12/22/11)
- \* Grabbed career high nine rebounds vs. Middle Tennessee (1/14/12)

#### [ MATTISON CAREER BOX ]

ı				100	aı	3-PO	Inc			Rebouil	as							
ı	Year	GP-GS	Min/Avg	FG-FGA	Pct	FG-FGA	Pct	FT-FTA	Pct	Off-Def	Tot	Avg	PF-FO	Ast	TO	Blk	stl	Pts/Avg
ı	2009-10	22-2	127/5.8	5-13	.385	0-0	.000	5-7	.714	7-15	22	1.0	18-0	0	8	2	2	15/0.7
ı	2010-11	20-0	105/5.3	8-14	.571	0-0	.000	5-9	.556	8-11	19	1.0	8-0	0	2	3	2	21/1.1
ı	2011-12	27-2	224/8.3	14-32	.438	0-0	.000	19-32	.594	26-29	55	2.0	27-0	2	12	10	6	47/1.7
	TOTAL	69-4	456/6.6	27-59	.458	0-0	.000	29-48	.604	41-55	96	1.4	53-0	2	22	15	10	83/1.2





# #21 JORDAN MCCOY

Forward | Senior | 6'6" Hometown—Orlando, FL Previous School—Olympia HS

## [ MCCOY CAREER HIGHS ]

**Points:** 19, 2/19/11 at FIU **Mins:** 38, 2x, last 2/19/11 at FIU

**Rebs:** 11, 2x, last, 1/21/12 at FIU

**Off:** 6, 1/21/12 at FIU **Assists:** 1... 6x, last vs. Siena

**Blocks:** 3, 2x, last 2/19/11 at FIU

Steals: 2, 1/13/11 @MTSU
FG Made: 8, 1/21/12 at FIU

Att: 13, 1/21/12 at FIU

**% (5+ att):** 4-5... 12/29/09 vs. Hofstra

**FT Made:** 7, 2/19/11 at FIU **Att:** 10, 2/19/11 at FIU


% (4+ att): 4-4, 1/15/10 @WKU

#### [ MCCOY NOTES ]

- \* Helped team to 6A championship game as a senior
- \* Named top-30 senior by Orlando Sentinel
- \* All-Region selection as a senior
- \* Named top-50 prospect by FloridaProspects.com
- \* Had 14 points vs. UW-Milwaukee
- \* Pulled down a career-high 11 rebounds vs. Warner (11/17/10)
- \* Scored 10 points vs. Manhattan
- \* Scored 10 points and grabbed six rebounds at Middle Tennessee (1/13/11)
- \* Had a career high 19 points in OT win at FIU (2/19/11)
- \* Had first career double-double (18 pts, 11 rebs) at FIU (1/21/12)
- \* Scored game winning layup vs. Western Kentucky

#### [ MCCOY CAREER BOX ]

I			100	aı	3-10	THE			Rebouil	as							
Year	GP-GS	Min/Avg	FG-FGA	Pct	FG-FGA	Pct	FT-FTA	Pct	Off-Def	Tot	Avg	PF-FO	Ast	TO	Blk	stl	Pts/Avg
2009-10	30-4	457/15.2	46-101	.455	0-0	.000	27-44	.614	55-62	117	3.9	49-0	5	13	13	6	119/4.0
2010-11	32-5	602/18.8	64-107	.598	0-1	.000	41-64	.641	54-64	118	3.7	70-1	2	20	16	17	169/5.3
2011-12	29-5	552/19.0	55-97	.567	0-0	.000	27-46	.587	52-76	128	4.4	69-1	5	14	12	5	137/4.7
TOTAL	91-14	1611/17.7	165-305	.541	0-1	.000	95-154	.617	161-202	363	4.0	188-2	12	47	41	28	425/4.7





# #25 PABLO BERTONE

# Guard | Junior | 6'2"

Hometown—Arroyito, Argentina Previous School—RISE Academy

#### BERTONE CAREER HIGHS ]

Points: 20, 2/25/12 vs. Troy Mins: 42, 12/17/11 vs. Miami Rebs: 12, 11/30/11 at Kansas Off: 4, 2x, last, 11/30/11 vs. Kansas

**Assists:** 5, 2/25/12 vs. Troy **Blocks:** 3, 11/30/11 at Kansas **Steals:** 2, 3x, last, 12/13/11 at Mis-

sissippi State

**FG Made**: 7, 2x, last, 2/25/12 vs.

Troy

Att 15, 11/30/11 at Kansas % (5+ att): 5-7, 1/19/12 at Troy 3-PT Made: 3, 2/25/12 vs. Troy Att: 6, 12/10/11 vs. Warner % (3+ att) 2-3, 2x, last, vs. George Mason FT Made: 5, 1/14/12 vs. Middle Tennessee Att: 6, 11/30/11 at Kansas

% (4+ att): 6, 2x, last, 1/14/12 vs.

Middle Tennessee

#### [ BERTONE NOTES ]

- \* Averaged 16.4 points, 8.7 rebounds, and 5.5 assists per game at RISE Academy.
- \* Noted for his ability as both a dribble penetrator and a passer
- \* Played on the U-18 Argentinean National team.
- \* Named to All-Tournament Team at AAU events in Las Vegas and Maryland
- \* Provided key three-point play in 50-42 win over USF
- \* Scored 10 points, grabbed four rebounds, and dished out two assists in win over Florida Memorial on 1/3/11 (all career highs)
- \* Got first career start vs. South Alabama (1/6/11)
- \* Scored 10 points vs. Florida Memorial
- \* Scored a career high 17 points, had 12 rebounds and blocked three shots vs. #14 Kansas

#### [ BERTONE CAREER BOX ]

			TOU	aı	3-PO	ınt			Reboun	as							
Year	GP-GS	Min/Avg	FG-FGA	Pct	FG-FGA	Pct	FT-FTA	Pct	Off-Def	Tot	Avg	PF-FO	Ast	TO	Blk	Stl	Pts/Avg
2010-11	29-9	262/9.0	34-69	.493	7-15	.467	7-13	.538	17-25	42	1.4	35-0	20	17	3	4	82/2.8
2011-12	30-14	589/19.6	81-193	.420	25-70	.357	33-49	.673	35-75	110	3.7	62-2	32	34	11	21	220/7.3
TOTAL	59-23	851/14.4	115-262	.439	32-85	.376	40-62	.645	52-100	152	2.6	97-2	52	51	14	25	302/5.1





# #44 KELVIN PENN

# Forward | Sophomore | 6'6"

Hometown—Steilacoom, WA

Previous School—Massahutten Military

#### [ PENN SEASON HIGHS ]

**Points:** 6, 4x, last, 2/2/12 at USA **Mins:** 37, 2x, last, 1/9/12 at Ark.

**Rebs:** 9, 12/31/11 @ ULL **Off:** 4, 2x, last, 2/2/12 at USA

Assists: N/A

**Blocks:** 5, 1/26/12 vs. Western

Kentucky

**Steals:** 4, 12/31/11 @ ULL **FG Made**: 3, 3x, last 1/7/12 at

**UALR** 

**Att:** 4, 3x, last, 1/14/12 vs. Middle Tennessee

% (5+ att)

FT Made: 2, 1/26/12 vs. Western

Kentucky

**Att:** 4, 11/19/11 vs. George Mason **% (4+ att):**0-4, 11/19/11 vs.

George Mason

#### [ PENN NOTES ]

- \* Averaged a double-double (12 points, 10 rebounds) at Massahutten Military Academy
- \* 1st Team all-state selection and two-time Nisqually League MVP at Steilacoom High School
- \* Singled out by coaching staff for work ethic and dedication
- \* Appeared on FAU's radar after an opposing coach called the coaching staff to promote his tenacity on the court
- \* Made first career start vs. Washington (11/13/11)
- \* Scored six points and grabbed nine rebounds off the bench at Louisiana-Lafayette (12/31/11)
- \* Sealed win vs. Western Kentucky (1/16/12) with block at the buzzer

#### [ PENN CAREER BOX ]

Year	GP-GS	Min/Avg	FG-FGA	Pct	FG-FGA	Pct	FT-FTA	Pct	Off-Def	Tot	Avg	PF-FO	Ast	TO	Blk	stl	Pts/Avg
2011-12	28-22	548/19.6	27-53	.509	0-0	.000	10-28	.357	40-55	95	3.4	61-3	0	20	42	18	64/2.3
TOTAL	28-22	548/19.6	27-53	.509	0-0	.000	10-28	.357	40-55	95	3.4	61-3	0	20	42	18	64/2.3



# **NEWCOMERS**



#1 CAVON BAKER
Guard | Freshman | 6'1"
Hometown—Queens, NY
Previous School—New Hope Academy (MD)



#2 DEVONTE THORNTON
Forward | Freshman | 6'7"
Hometown—Marietta, GA
Previous School—Osborne HS



#3 DRAGAN SEKELJA
Center | R-Junior | 7'0"
Hometown—Zagreb, Croatia
Previous School—Baylor



#5 JAVIER LACUNZA
Forward | Freshman | 6'7"
Hometown—Pamplona, Spain
Previous School—Vincent HS

# **NEWCOMERS**



#11 JUSTIN RAFFINGTON
Center | Junior | 6'9"
Hometown—Freiburg, Germany
Previous School—University of San Francisco



#12 JACKSON TRAPP
Guard | Freshman | 6'4"
Hometown—Orlando, FL
Previous School—Fishburne Military School



#20 AUSTIN HUNT
Guard | R-Freshman | 6'2"
Hometown—Miami, FL
Previous School—Palmetto HS



#24 CHRIS BRYANT
Forward | Freshman | 6'8"
Hometown—Tallahassee, FL
Previous School—Fishburne Military School



#42 STEFAN MOODY
Guard | Freshman | 5'10"
Hometown—Kissimmee, FL
Previous School—Poinciana HS

# **All-Time Roster**

A		l F		Li	
Sean Alarcon	(2006-08)	,	(1991-92)	Todd LaPace	(1990-91)
David Anderson	(2005-06)	Ennis Flowers	(1993-94)	Fric Lawson	(1997-98)
Damon Arnette	(1996-98)		(2011-12)		• •
		Jelani Floyd		Tony Lee	(1999)
В		Clay Fuller	(2000)	Michael Livingston	(1991)
Ashley Baumgardner	(1998)			Andrew Lomand	(2004)
Frank Baxley	(1999)	G	(0000 00)	Gavin Ludgood	(2004)
Wayne Baxley	(1991)	Eddie Gainer	(2007-08)		
Mike Bell	(2003-04)	Nick Gagel	(2008-09)	M	
Mark Bellan	(1990-92)	Floyd Gardner	(1990)	Lorenzo Manning	(1988-89)
David Benjamin	(1988-89)	Andre Garner	(2001)	Fred Marshall	(2004-05)
Pablo Bertone	(2010-pres.)	Greg Gantt	(2009-pres.)	Andre Mattison	(2009-pres.)
Matt Best	(2007-08)	Jevon Glenn	(1998)	Dennis Mavin	(2010-12)
Rino Bevis	(1998)	Paul Graham III	(2005-09)	Jordan McCoy	(2009-pres.)
		Kevin Green	(2005)	Mike McGinty	(1993-94)
Trevor Bing	(2004)	Omari Grier	(2011-12)	Ron McLin	(1988-89)
Jimmy Bishop	(2002-04)	Tim Griesser	(1999)	Ty McTyer	(2004-05)
John Brandt	(1997)	Scott Gusler	(1990-91)	Jimmie Metcalfe	(1996)
Ray Brannon	(1989)			T.J. Minch	(1988)
Greg Brown	(1990-93)	Н		Carlos Monroe	(2005-09)
Raheim Brown	(2000-02)	Jeff Hamilton	(2000-03)	Lamar Moore	(2004-05)
Craig Buchanan	(1993-96)	Michael Harvey	(1992-95)	Emmett Murphy	(1999)
		Joe Hatton	(2000)	Emmett mar pmy	(1000)
C		Elvin Hazell	(1991-92)	l <sub>N</sub>	
David Cargill	(1990-92)	Avery Headley	(2001-02)	Nick Neumann	(2000-02)
Chris Clemons	(1994-98)	Ryan Hercek	(1996-99)	Carderro Nwoji	(2007-09)
Chris Coleman	(2008-09)	Sammy Hernandez	(2006-09)	Dai aci i u iiwaji	(2007 00)
Akbar Cook	(1996-97)	Darrin Herrick	(1989-90)	0	
Brandon Cournoyer	(2004)	Dexter Hill	(1990-91)	l =	(2003)
Jeff Cowans	(2000-03)	Avery Holley	(2006-08)	lyke Okafor Dvlan O'Sullivan	(2003 <i>)</i> (2009-11)
Dan Cox	(1990)	, ,	(1992-95)	<i>'</i>	• •
Brent Crews	(2005-06)	Kelly Harfard	•	Jamal Owens	(2007-08)
Earnest Crumbley	(2000-03)	Sanchez Hughley	(2006-10)	_	
Eni Cuka	(2006-08)	Tremayne Hunter	(1995-97)	<b>P</b>	(0000 00)
		Jason Hursey	(1992)	Jeff Parmer	(2006-08)
D		Philip Huyler	(1994-96)	Kelvin Penn	(2011-pres.)
Justin Davis	(2009-11)			Cedric Peoples	(1993-96)
Darren Dickerson	(2003)	<b>J</b>	((00/ 05)	Xavier Perkins	(2006-09)
Ray Dillman	(2004)	Derek Jackson	(1994-95)	Robert Peterkin	(1999)
Daryl Dingle	(2000-01)	Marlon Jemerson	(1993-94)	Cedric Powell	(1998)
Scott Disch	(1995)	Deron Johnson	(1988)		
Pierre Downing	(2000-01)	Morshee Jones	(1988-89)		
Gary Durrant	(1997-98)				
oary parrant	(1001 00)	K			
E		Daryl Kanning	(1988-89)		
Khris Edden	(1992-93)	David Kell	(1997)		
Wes Edwards	(2002-03)	Otis Kitchen	(1996-97)		
Jude Ezelio	(1989)	Seydou Kone	(2006-08)		
JUUE LZEIIU	(1000)				

# **All-Time Roster (cont.)**

R	
Motiejus Reimeris	(1999-00)
DeAndre Rice	(2005-06)
Dave Richardson	(2000)
Emanuel Richardson	(1991)
Shavar Richardson	(2008-12)
Rob Ritter	(1992-95)
Enrique Rodriguez	(2006-08)
Steve Rohan	(1988)
Tavares Rolle	(1995)
Rob Rollins	(1996-97)
Brett Royster	(2007-11)
_	
S	
Ron Sabb	(1990-92)
Rav Schultz	(1988)

2	
Ron Sabb	(1990-92)
Ray Schultz	(1988)
Doug Silk	(2000)
Derrick Simmons	(2004-08)
DeMonte Simpson	(2009-10)
Bjorn Sjolund	(1993-96)
Darius Skeete	(1999)
Drew Skeeter	(2002-03, 2005)
Anthony Slater	(2001)
John Smart	(2000-01)
Donald Smith	(1989-90)
James Staten	(2007-08)
Antoine Stevens	(2001-02)
Darren Stewart	(2009-10)

T	
Raymond Taylor	(2009-12)
Shane Taylor	(1989-90)
Chris Thomas	(2002-03)
Alex Tucker	(2008-12)
Pierre Tucker	(2003-04)
James Turner	(1997-98)

W	
Matt Wangerin	(1989-91)
Chris Watson	(2008-10)
Kahleaf Watson	(2003-04)
Radney Webb	(2004-05)
Kore White	(2010-12)
Leonard Whyte	(1988-89)
Tom Wilcox	(1992)
Marques Williams	(1999)

Robert Williams	(2000-04)
Scott Williams	(1988-89)
Kevin Wills	(1991)
Ingo Wolf	(1988-89)

Υ	
Ceasar Yeadon	(1990-94)
Eric Yeadon	(1994)
Quinton Young	(2004-05)

Z Tyler Zornes (2000)

# 1,000 Point Club

Player	Points	Years	Games
Earnest Crumbley	1,559	2000-04	118
Paul Graham III	1,521	2005-09	112
Craig Buchanan	1,501	1993-97	105
Jeff Cowans	1,388	2000-04	115
Carlos Monroe	1,316	2005-09	88
Greg Gantt	1,295	2009-12	89
Damon Arnette	1,246	1996-99	75
Raymond Taylor	1,037	2009-12	89
Shavar Richardson	1,018	2008-11	120
Mike Bell	1,001	2003-05	54

# 500 Rebound Club

Player	Reb.	Years	Games
Carlos Monroe	717	2005-09	88
Brett Royster	684	2007-11	125
Robert Williams	575	2000-05	122
Damon Arnette	551	1996-99	75
Mike Bell	514	2003-05	54

# Three Point Field Goals

## INDIVIDUAL

## Most Three-Pointers in a Game

11 Earnest Crumbley .vs Campbell (2/26/04)

10 DeAndre Rice .vs Troy (2/3/07)

# Most Three-Pointers Made in a Conference Regular Season Game

11 Earnest Crumbley vs. Campbell (2/26/04)

10 DeAndre Rice at Troy (2/3/07)

# Most Three-Pointers in a Conference Tournament Game

7 Kevin Sheppard vs. Jacksonville (2/28/02)

## Most Three-Pointers in a Season

97	Ryan Hercek, 1999-2000 (29 games)
88	Earnest Crumbley, 2002-03 (28 games)
85	Greg Gantt, 2009-10, (30 games)
82	Earnest Crumbley, 2003-04 (28 games)
76	Quinton Young, 2004-05 (27 games)
68	DeAndre Rice, 2006-07 (21 games)
66	Paul Graham III, 2008-09 (31 games)
66	DeAndre Rice, 2005-06 (27 games)
63	Jeff Cowans, 2000-01 (31 games)
63	Earnest Crumbley, 2001-02 (31 games)

# Most Three-Pointers in a Season (by class)

## Freshman 85 by Greg Gantt, 2009-10

Sophomore 63 by Earnest Crumbley, 2001-02 Junior 88 by Earnest Crumbley, 2002-03 Senior 97 by Ryan Hercek, 1999-00

#### Most Three-Pointers in a Career

286 <b>203</b>	Earnest Crumbley, 2000-03 Greg Gantt, 2009-pres.
187	Jeff Cowans, 2000-03
166	Ryan Hercek, 1996-99
163	Raymond Taylor, 2009-12
157	Shavar Richardson, 2008-12
144	Paul Graham III, 2005-09
140	Rob Ritter, 1992-95
134	DeAndre Rice, 2005-06
129	Quinton Young, 2004-05

## Most Three-Pointers Attempted in a Game

18 Earnest Crumbley vs. Campbell (2/26/04) 16 Rob Ritter at Mercer (2/13/95) 16 DeAndre Rice at Troy (2/3/07)

# Most Three-Pointers Attempted in a Conference Regular Season Game

18 Earnest Crumbley vs. Campbell (2/26/04)

16 Rob Ritter at Mercer (2/13/95) 16 DeAndre Rice at Troy (2/3/07)

# Most Three-Pointers Attempted in a Conference Tournament Game

12 Ryan Hercek vs. Georgia State (3/2/00), Greg Gantt vs. South Alabama (3/6/10)

## Most Three-Pointers Attempted in a Season

238 Ryan Hercek, 1999-00 (29 games) 238 Earnest Crumbley, 2002-03 (28 games) 218 Greg Gantt, 2009-10 (30 games) 204 Earnest Crumbley, 2003-04 (28 games) 197 Paul Graham III, 2008-09 (31 games) 185 Raymond Taylor, 2010-11 (31 games) 183 Quinton Young, 2004-05 (27 games) 182 Greg Gantt, 2010-11 (32 games) 180 Jeff Cowans, 2001-02 (31 games)



Earnest Crumbley leads FAU in career 3-pointers

# Most-Three Pointers Attempted in a Career

782	Earnest Crumbley, 2000-03
561	Jeff Cowans, 2000-03
557	Greg Gantt, 2009-pres.
485	Raymond Taylor, 2009-12
463	Shavar Richardson 2008-12
449	Ryan Hercek, 1996-99
430	Rob Ritter, 1992-95
417	Paul Graham III, 2005-09
309	DeAndre Rice, 2005-06
296	Quinton Young, 2004-05

# Three-Point Field-Goal Percentage Highest Three-Point Field-Goal Percentage in a Game (min. 5 made)

.875 DeAndre Rice, 7-for-8 vs. Florida International (2/10/07)

.857 Two Times – Damon Arnette, 6-for-7 vs. Jacksonville (1/16/99)

# Highest Three-Point Field-Goal Percentage in a Season (min. 50 made)

,
DeAndre Rice, 2006-07 (68-for-142)
Quinton Young, 2005-06 (53-for-113)
Quinton Young, 2004-05 (76-for-183)
Ryan Hercek, 1999-00 (97-for-238)
Earnest Crumbley, 2003-04 (82-for-204)

# Highest Three-Point Field Goal Percentage in a Career (min. 75 made)

.436	Quinton Young, 2004-05
.434	DeAndre Rice, 2005-06
.381	Michael Harvey, 1992-95
.374	Gary Durrant, 1997-98
.370	Ryan Hercek, 1996-99

# Team Records

## Most Points Scored

2.367 in 2007-08

2,321 in 2006-07

2.303 in 2001-02

2,260 in 1989-90

2.258 in 1988-89

# Highest Scoring Average per Game

82.9 in 1990-91 (2,237 points in 27 games) 80.7 in 1989-90 (2,260 points in 28 games)

80.6 in 1988-89 (2,258 points in 28 games)

77.0 in 2003-04 (2,157 points in 28 games)

76.8 in 2004-05 (2,073 points in 27 games)

# Highest Average Scoring Margin

+8.0 in 1989-90

#### **Most Points Allowed**

2.519 in 2000-01

2.446 in 2007-08

2.419 in 2006-07

2.411 in 1999-00

2.352 in 1988-89

# Highest Scoring Average per Game Allowed

86.7 in 1993-94 (2,341 points in 27 games)

84.0 in 1988-89 (2,352 points in 28 games)

82.4 in 1998-99 (2,143 points in 26 games)

81.5 in 1992-93 (2,283 points in 28 games)

81.3 in 2000-01 (2,519 points in 31 games)

#### Most Field Goals Made

886 in 1989-90

859 in 1990-91

859 in 2001-02

840 in 1988-89

834 in 2006-07

## **Most Field Goals Attempted**

2.011 in 2001-02

1,928 in 2000-01

1,834 in 2003-04

1.824 in 2009-10

1,801 in 1988-89

## Highest Field Goal Percentage

.515 in 1989-90 (886-for-1,720)

.504 in 1990-91 (859-for-1.706)

.489 in 2006-07 (834-for-1,706)

.475 in 2005-06 (746-for-1,572)

.471 in 1996-97 (684-for-1,453)

## Most Three-Point Field Goals Made

220 in 2009-10

216 in 2005-06

210 in 2003-04

2018 in 2011-12

206 in 2000-01

# Most Three-Point Field Goals Attempted

613 in 2011-12

611 in 2000-01

605 in 1999-00

604 in 2003-04

592 in 1998-99

# Highest Three-Point Field Goal Percentage

.399 in 2005-06

.396 in 1988-89

.381 in 2009-10

.373 in 2007-08

.368 in 2006-07

## Most Free Throws Made

615 in 2007-08

494 in 1988-89

469 in 2006-07

457 in 1989-90

456 in 2010-11

## Most Free Throws Attempted

913 in 2007-08

701 in 1988-89

692 in 2010-11

690 in 1991-92

682 in 1996-97

#### Most Blocked Shots

158 in 2010-11

137 in 2009-10

128 in 2011-12

117 in 2004-05

113 in 1996-97

# Highest Free Throw Percentage

.739 in 2008-09 (434-for-587)

.711 in 1999-00 (383-for-539)

.707 in 1990-91 (430-for-608)

.705 in 1988-89 (494-for-701)

.701 in 1989-90 (457-for-652)

## Most Rebounds

1.150 in 2007-08

1,222 in 1989-90

1.212 in 2001-02

1,164 in 2000-01

1.152 in 1988-89

# Highest Rebounding Average per Game

43.6 in 1989-90 (1,222 rebounds in 28 games)

41.1 in 1988-89 (1,152 rebounds in 28 games)

40.3 in 1991-92 (1,129 rebounds in 28 games)

39.1 in 2004-05 (1,056 rebounds in 27 games)

39.1 in 2001-02 (1,212 rebounds in 31 games)

# **Most Assists**

483 in 1989-90

483 in 2001-02

475 in 2006-07

464 in 1988-89

441 in 2005-06

## Highest Assist Average per Game

17.3 in 1989-90 (483 assists in 28 games)

16.6 in 1988-89 (464 assists in 28 games)

15.9 in 1990-91 (429 assists in 27 games)

15.8 in 2005-06 (441 assists in 28 games)

15.6 in 2001-02 (483 assists in 31 games)

## **Most Steals**

294 in 2001-02

278 in 1989-90

272 in 1998-99

267 in 1990-91

263 in 2002-03

## **Most Victories**

21 in 1989-90

21 in 2010-11

19 in 2001-02

# Team Records

# Single Game Most Points Scored

III vs. Palm Beach Atlantic, III-62 (II/18/88) IIO vs. Webber, IIO-77 (2/25/89) IO7 vs. Jacksonville, IO7-104 (12/4/05)

# Largest Margin of Victory

51 at Nova Southeastern, 105-54 (1/22/91) 49 vs. Palm Beach Atlantic, 111-62 (11/18/88) 43 vs. Southeastern College, 98-55 (12/05/89)

# Largest Margin of Defeat

58 at Florida, 100-42 (11/27/00) 54 at St. Leo, 136-82 (2/9/91) 53 at North Carolina, 105-52 (12/19/06)

# Most Points Scored by an Opponent

122 at Troy, 122-97 (2/13/93) 121 vs. Troy, 121-93 (1/6/93) 118 vs. Southern, 118-92 (12/7/91)

## **Fewest Points Scored**

35 at Virginia Tech (2/4/95) 40 vs. Akron (12/29/92) 42 at Florida (11/27/00)

# Fewest Points Scored by an Opponent

30 vs. ULM (1/5/12) 32 vs. Palm Beach Atlantic (11/23/91) 43 vs. Mercy (1/10/91) 44 vs. Embry-Riddle (11/18/89) 44 vs. North Florida (11/22/06)

## Most Points Scored, Both Teams

219 at Troy, 122-97 Loss (2/13/93)

## Fewest Points Scored, Both Teams

88 vs. ULM (50-38) W. 1/5/12

#### Most Field Goals Made

48 vs. St Mary's (11/20/01) 47 vs. Trinity Baptist (11/27/89) 45 vs. Palm Beach Atlantic (11/18/88)

# **Most Field Goal Attempts**

86 at Mercer (1/3/05) 86 at Gardner-Webb (2/26/05) 85 vs. Webber (2/25/89)

# Highest Field Goal Percentage

.696 vs. Kennesaw State, 32-for-46 (2/18/06) .678 vs. St. Leo, 40-for-59 (11/20/89) .661 vs. Florida Memorial, 37-for-56 (11/28/06)

# Highest Three-Point Field Goal Percentage (min. 5 made)

.706 vs. Kennesaw State, 12-for-17 (2/18/06) .667 vs. Florida International 12-of-18 (3/5/08) .652 at Campbell, 15-for-23 (1/17/06) .647 at Centenary College, 11-for-17 (2/21/98)

## Most Free Throws Made

44 vs. Warner (12/20/10) 38 vs. Florida International (1/24/98) 37 vs. Rosary (12/30/89) 36 vs. Middle Tennessee State (2/23/08)

35 vs. Georgia State (1/2/99)

# **Most Free Throw Attempts**

58 vs. Warner (12/20/10) 52 vs. Jacksonville (12/4/05) 51 vs. Lehigh (12/28/96) 49 vs. Georgia State (1/2/99) 49 vs. Barry (12/04/91)

#### Most Rebounds

60 vs. Palm Beach Atlantic (11/18/88) 58 vs. Hannibal-Lagrange College (12/17/91) 56 at Miami (11/16/97) 56 vs. St. Mary's (11/20/01)

# Most Assists

33 vs. Webber (2/25/89) 31 vs. Mary Washington (12/29/03) 28 three times – at New Orleans (1/4/07)

#### Most Steals

23 vs. Embry-Riddle (11/18/89) 18 at Centenary College (1/25/99) 18 vs. Nova Southeastern (11/27/02)

#### Most Blocked Shots

12 at Campbell (2/24/05) 12 vs. Warner (11/17/10) 12 vs. Miami (12/19/09) 11 vs. Miami (12/03/02) 10 vs. Nova Southeastern (2/17/97) 10 vs. St. Mary's (11/20/01)

## **Most Turnovers**

47 vs. St. Leo (12/3/88) 35 at North Carolina State (11/22/96)

#### Fewest Turnovers

4 at Mississippi St. (11/30/10) 5 at Portland (11/14/10) 5 vs. Portland (11/12/11) 5 vs. UALR (1/22/11) 5 vs. USF (1/21/95) 5 at Colgate (11/18/05)

# **Assists**

# Single Game

# **Most Assists**

16	Alex Tucker vs. FIU (1/30/10)
13	Raymond Taylor vs. South Alabama (1/2/10
12	Alex Tucker at Western Kentucky (1/15/11)
12	Raymond Taylor vs. Warner (11/17/10)
11	Alex Tucker vs. ULM (1/22/09)
11	Alex Tucker at New Orleans (2/5/09)
11	Phillip Huyler at Centenary College (1/2/97)
11	Earnest Crumbley at Jacksonville (1/9/04)
11	Brent Crews vs. FIU (2/28/07)

## Most Assists in a Conference Tournament Game

11	Brent Crews vs. FIU (2/28/07)
7	Emmett Murphy vs. Georgia State (3/2/00)
7	Earnest Crumbley vs. Troy (3/4/04)

# Season **Most Assists**

177	Raymond Taylor, 2009-10 (30 games)
145	Earnest Crumbley, 2003-04 (28 games)
141	Alex Tucker, 2009-10 (30 games)
140	Brent Crews, 2006-07 (30 games)
139	Alex Tucker, 2008-09 (29 games)
136	Alex Tucker, 2010-11 (32 games)
133	Earnest Crumbley, 2002-03 (27 games)
133	Brent Crews, 2005-06 (27 games)
127	Raymond Taylor, 2011-12 (30 games)
122	Carderro Nwoji, 2007-08 (33 games)

# Highest Assist Average per Game (Min. 15 games)

5.9	Raymond Taylor, 2009-10
5.2	Earnest Crumbley, 2003-04
4.9	Brent Crews, 2005-06
4.8	Alex Tucker, 2008-09
4.8	Earnest Crumbley, 2002-03
4.7	Alex Tucker, 2009-10
4.7	Brent Crews, 2006-07
4.5	Donald Smith, 1990-91
4.5	Kahleaf Watson, 2004-05
4.5	Raymond Taylor, 2011-12

# Most Assists (by class)

Freshman	177 by Raymond Taylor, 2009-10
Sophomore	141 by Alex Tucker, 2009-10
Junior	136 by Alex Tucker, 2010-11
Senior	145 by Earnest Crumbley, 2003-04

#### Highest Assist/Turnover Ratio (min. 50 assists) 7 74 Alex Tucker 2009-10 (136/61)

L.LT	AIGN TUGNGT, 2000 TO (1007 OT)
2.23	Alex Tucker, 2010-11 (141/63)
2.07	Alex Tucker, 2011-12 (122/59)
1.90	Raymond Taylor, 2009-10 (177/93)
1.90	Carderro Nwoji, 2008-09 (63/34)
1.81	Raymond Taylor, 2011-12 (127/70)
1.75	Raymond Taylor, 2010-11 (121/69)
1.71	John Smart, 2000-01 (120/70)
1.71	Anthony Slater, 2001-02 (106/62)
1.67	Earnest Crumbley, 2003-04 (145/87)

### Career

# **Most Assists**

538	Alex Tucker, 2008-12
505	Earnest Crumbley, 2000-03
425	Raymond Taylor, 2009-12
273	Brent Crews, 2005-06
239	Donald Smith, 1989-90
230	Paul Graham III, 2005-09
202	Phillip Huyler, 1994-96
199	Kahleaf Watson, 2003-04
191	Jeff Cowans, 2000-03
185	Carderro Nwoji, 2007-09
175	Derek Jackson, 1994-95
163	Ryan Hercek, 1996-99
158	John Smart, 2000-01
157	Damon Arnette, 1996-98
156	Craig Buchanan, 1993-96

# Highest Assists Average per Game (min. 40 games)

4.8	Raymond Taylor, 2009-12
4.8	Brent Crews, 2005-06
4.5	Alex Tucker, 2008-12
4.4	Donald Smith, 1989-90
4.3	Earnest Crumbley, 2000-03
3.5	Kahleaf Watson, 2003-04
3.7	Derek Jackson, 1994-95

# Highest Assist/Turnover Ratio (min. 125 assists) 197

1.97	Alex Tucker, 2008-12 (538/273)
1.83	Raymond Taylor, 2009-12 (425/232)
1.74	John Smart, 2000-01 (157/90)
1.66	Carderro Nwoji, 2007-09 (185/111)
1.62	Brent Crews, 2005-06 (273/169)
1.48	Ty McTyer, 2004-05 (127/86)
1.37	Derek Jackson, 1994-95 (163//119)
1.36	Earnest Crumbley, 2000-03
(505/370	1)



Alex Tucker's 538 career assists is the most in FAU history. His 1.97 career assist/turnover ratio Is also first in school history.

# Field Goals

## Most Field Goals Made in a Game

17 Ron McLin vs. Florida Memorial College (2/23/89)

Darrin Herrick vs. Florida Memorial (II/30/89)
 6 times - Paul Graham III at Kentucky (12/27/08)

## Most Field Goals Made in a Conference Game

13	Mike Bell vs. Lipscomb (1/19/04)
13	DeAndre Rice vs. Arkansas State (1/31/07)
13	Carlos Monroe at South Alabama (1/6/07)

## Most Field Goals Made in a Season

216	Ron McLin, 1988-89 (28 games)
213	Raheim Brown, 2001-02 (31 games)
208	Shane Taylor, 1990-91 (27 games)
204	Mike Bell, 2004-05 (27 games)
200	Carlos Monroe, 2006-07 (27 games)
196	Paul Graham III, 2008-09 (31 games)
193	Mike Bell, 2003-04 (27 games)
188	Carlos Monroe, 2007-08 (33 games)
176	Dexter Hill, 1990-91 (27 games)
176	Damon Arnette, 1998-99 (24 games)

# Most Field Goals Made in a Season (by Class) Freshman 166 by Greg Gantt, 2009-10

Sophomore 200 by Carlos Monroe, 2006-07
Junior 216 by Ron McLin, 1988-89
Senior 213 by Raheim Brown, 2001-02

### Most Field Goals Made in a Career

582	Craig Buchanan, 1993-96
519	Paul Graham III, 2005-09
513	Carlos Monroe, 2005-09
503	Earnest Crumbley, 2000-03
494	Jeff Cowans, 2000-03
472	Greg Gantt, 2009-pres.
<b>472</b> 426	Greg Gantt, 2009-pres. Damon Arnette, 1996-98
426	Damon Arnette, 1996-98
426 397	Damon Arnette, 1996-98 Mike Bell, 2003-04

# Field Goals Attempted Most Field Goals Attempted in a Season

503	Paul Graham III, 2008-09 (31 games)
435	Ron McLin, 1988-89 (28 games)
421	Mike Bell, 2004-05 (27 games)
419	Mike Bell, 2003-04 (27 games)
409	Earnest Crumbley, 2002-03 (28 games)
400	Raheim Brown, 2001-02 (31 games)
390	Greg Gantt, 2009-10 (30 games)
386	Craig Buchanan, 1995-96 (27 games)
373	Damon Arnette, 1998-99 (24 games)
372	Jeff Cowans, 2000-01 (31 games)

# Most Field Goals Attempted in a Career

1358	Earnest Crumbley, 2000-03
1292	Jeff Cowans, 2000-03
1274	Craig Buchanan, 1993-96
1211	Paul Graham III, 2005-09
1075	Greg Gantt, 2009-pres.
964	Raymond Taylor, 2009-12
945	Damon Arnette, 1996-98
941	Carlos Monroe, 2005-09
931	Shavar Richardson, 2008-12
84П	Mike Rell. 7003-04

# Field-Goal Percentage Highest Field-Goal Percentage in a Game (min. 9 made)

1.000 Raheim Brown, 9-for-9 vs. Campbell (2/28/01)

.909 Rodney Webb, 10-for-11 vs. Kennesaw State (2/18/06)

.909 DeAndre Rice, 10-for-11 vs. FIU(2/10/07)


# Highest Field-Goal Percentage in a Season (min. 100 made)

.667	Daryl Kanning, 1989-90 (169-for-274)
.597	Carlos Monroe, 2006-07 (200-for-335)
.580	Shane Taylor, 1989-90 (142-for-245)
.568	Shane Taylor, 1990-91 (208-for-366)
.563	Cedric Peoples, 1996-97 (107-for-190)

# Highest Field-Goal Percentage in a Career (min. 200 made)

.579	Darryl Kanning, 1988-89
.573	Shane Taylor, 1989-90
.545	Carlos Monroe, 2005-09
.517	Dexter Hill, 1990-91
.512	Raheim Brown, 2000-01
.511	Ron McLin, 1988-89
.511	Cedric Peoples, 1993-96
.511	Elvin Hazell, 1991-92

Ron McLin (below) holds FAU records for most field goals made in a game (17) and a season (286).



# Scoring

# Single-Game

## **Most Points Scored**

39	DeAndre Rice at Troy (2/3/07)
39	Earnest Crumbley vs. Campbell(2/26/04)
38	Ray Schultz at Florida Memorial (2/23/89)
35	Marlon Jemerson vs. Centenary College
(1/8/94)	
35	Mike Bell vs. Lipscomb (1/19/04)
<b>n</b> /	O

35	Mike Bell vs. Lipscomb (1/19/U4)
34	Quinton Young at Campbell (2/24/05)
34	Ron McLin vs. Flagler (2/17/89)
34	Shane Taylor vs. SMU (1/3/91)
33	Paul Graham III vs. Troy (2/7/09)
33	Shane Taylor vs. St. Thomas (1/29/91)

# Most Points Scored in a Regular Season Conference Game


39	Earnest Crumbley vs. Campbell (2/26/04)
39	DeAndre Rice at Troy (2/3/07)

# Most Points Scored in a Conference **Tournament Game**

30 DeAndre Rice vs. Western Kentucky (3/4/07)

# Most Points Scored by a Freshman

35 Marlon Jemerson vs. Centenary College (1/8/94)



**Shane Taylor** 

## Season

## Most Points Scored

575	Paul Graham III, 2008-09 (31 games)
544	Ron McLin, 1988-89 (28 games)
540	Shane Taylor, 1990-91 (27 games)
525	Damon Arnette, 1998-99 (24 games)
516	Mike Bell, 2004-05 (27 games)
508	Carlos Monroe, 2007-08 (33 games)
508	Raheim Brown, 2001-02 (31 games)
496	Carlos Monroe, 2006-07 (27 games)
485	Mike Bell, 2003-04 (27 games)
481	Dexter Hill, 1990-91 (27 games)

# Highest Scoring Average

21.9	Damon Arnette, 1998-99 (24 games)
20.5	DeAndre Rice, 2006-07 (21 games)
20.0	Shane Taylor, 1990-91 (27 games)
19.4	Ron McLin, 1989-90 (28 games)
19.1	Mike Bell, 2004-05 (27 games)
18.5	Paul Graham III 2008-09 (31 names)

# Most Points in a Season (by class)

Freshman	468 by Greg Gantt, 2009-10
Sophomore	496 by Carlos Monroe, 2006-07
Junior	544 by Ron McLin, 1988-89
Senior	575 by Paul Graham III, 2008-09

# Most Points by Two Players (same season)

1.021 Shane Taylor/Dexter Hill, 1990-91

# Most Points by Three Players (same season)

Shane Taylor/Dexter Hill /Darrin Her-1.400 rick, 1990-91

# Highest Scoring Average by Two Players (same season)

38.9 DeAndre Rice (20.5)/Carlos Monroe (18.4), 2006-07

# Highest Scoring Average by Three Players (same season)

DeAndre Rice (20.5)/Carlos Monroe (18.4)/Paul Graham III (14.1), 2006-07

#### Most Double-Doubles

14	Mike Bell, 2004-05
13	Carlos Monroe, 2007-08
11	Three times - Carlos Monroe, 2006-07

#### Career

# **Most Points Scored**

1,559	Earnest Crumbley, 2000-03
1,521	Paul Graham III, 2005-09
1,501	Craig Buchanan, 1993-96
1,388	Jeff Cowans, 2000-03
1,316	Carlos Monroe, 2005-09
1,295	Greg Gantt, 2009-pres.
1,246	Damon Arnette, 1996-98
1,037	Raymond Taylor, 2009-12
1,018	Shavar Richardson, 2008-12
1,001	Mike Bell, 2003-04
919	Michael Harvey, 1992-95
914	Brett Royster, 2007-11
912	Shane Taylor, 1989-90
902	Phillip Huyler, 1994-96

# **Highest Scoring Average** (min. 40 games)

18.5	Mike Bell, 2003-04
17.2	Shane Taylor, 1989-90
16.6	Damon Arnette, 1996-98
15.4	Dexter Hill, 1990-91
15.0	Carlos Monroe, 2005-09
15 N	Ron Mclin 1988-89

## Career Double-Doubles

25	Carlos Monroe, 2005-09
75	Mike Rell. 2003-05

## Consecutive Games with a Double-Double

Mike Bell. 2003-05

# Free Throws

#### Most Free Throws Made in a Game

James Turner vs. FIU (1/24/98)/ Raymond Taylor vs. Warner (12/10/09)

# Most Free Throws Made in a Conference Regular Season Game

16 James Turner vs. FIU (1/24/98)

# Most Free Throws Made in a **Conference Tournament Game**

Paul Graham III vs. UALR (3/9/08) Emmett Murphy vs. Stetson University (3/1/00)

## Most Free Throws Made in a Season

141	Phillip Huyler, 1996-97 (27 games)
128	Carlos Monroe, 2007-08 (33 games)
128	Phillip Huyler, 1995-96 (27 games)
127	Damon Arnette, 1998-99 (24 games)
117	Paul Graham III, 2008-09 (31 games)
112	Dexter Hill, 1990-91 (27 games)
107	Ron McLin, 1988-89 (28 games)
106	Shane Taylor, 1990-91 (27 games)
106	Cedric Powell, 1998-99 (26 games)
106	Marques Williams, 1999-00 (30 games)

Most Free Thr	ows Made in a Season (by class)
Freshman	106 by Cedric Powell, 1998-99
	106 by Marques Williams, 1999-00
Sophomore	96 by Carlos Monroe, 2006-07
Junior	128 by Carlos Monroe, 2007-08
	128 by Philip Huyler, 1995-96
Senior	141 by Philip Huyler, 1996-97

## Most Free Throws Made in a Career

339	Paul Graham III, 2005-09
322	Phillip Huyler, 1994-96
312	Damon Arnette, 1996-98
285	Carlos Monroe, 2005-09
274	Craig Buchanan, 1993-96
267	Earnest Crumbley, 2000-03
764	Alex Tucker 2008-12

# Most Free Throws Attempted in a Game

James Turner vs. FIU (1/24/98) 7П

# Most Free Throws Attempted in a Conference Regular Season Game

20 James Turner vs. FIU (1/24/98)

# Most Free Throws Attempted in a Conference Tournament Game

Emmett Murphy vs. Stetson University (3/1/00)

#### Most Free Throws Attempted in a Season

۷۵۵	Larios Monroe, ZUU/-U8 (33 games)
182	Damon Arnette, 1998-99 (24 games)
178	Phillip Huyler, 1996-97 (27 games)
172	Phillip Huyler, 1995-96 (27 games)
160	Carlos Monroe, 2006-07 (27 games)
153	Dexter Hill, 1990-91 (27 games)
149	Marques Williams, 1999-00 (30 games)
149	Ron McLin, 1988-89 (28 games)
145	Paul Graham III, 2007-08 (33 games)
144	Damon Arnette, 1997-98 (26 games)

# Most Free Throws Attempted in a Career

484	Carlos Monroe, 2005-09
455	Damon Arnette, 1996-96
452	Paul Graham III, 2005-09
424	Phillip Huyler, 1994-96
393	Brett Royster, 2007-11
364	Alex Tucker, 2008-12
357	Craig Buchanan, 1993-96
337	Earnest Crumbley, 2000-03
304	Cedric Peoples, 1993-96
768	Dexter Hill. 1990-91

# Highest Free-Throw Percentage in a Game (min. 10 made)

<b>,</b>	
1.000	Ryan Hercek, 13-for-13 vs. FIU
(1/24/9	8)
1.000	Phillip Huyler, 12-for-12 vs. Georgia
State (1)	/11/97)
1.000	Paul Graham III, 11-for-11 vs. UALR
(3/9/0	8)
1.000	Marques Williams, 10-for-10 at Jack-
sonville	(1/22/00)
1.000	Earnest Crumbley, 10-for-10 vs. Jack-

sonville State (2/14/02)

#### Highest Free-Throw Percentage in a Season (min. 50 made) Wayne Raxley 1991-97 (58-for-66) 879

.070	114 y 116 64 X 16 Y , 16 61 62 (66 161 66)
.874	Carderro Nwoji, 2007-08 (76-for-87)
.857	Clay Fuller, 2000-01 (54-for-63)
.851	Ryan Hercek, 1999-00 (57-for-67)
.835	Khris Edden, 1993-94 (66-for-79)
.830	Paul Graham III, 2008-09 (117-for-141)
.829	James Turner, 1997-98 (68-for-82)
.826	Ray Schultz, 1988-89 (57-for-69)
.817	Earnest Crumbley, 2003-04 (58-for-71)
.815	Jeff Cowans, 2001-02 (53-for-65)

#### Highest Free-Throw Percentage in a Career (min. 100 made) Ryan Harral 1996-99 QQQ

.003	ryan nercek, 1556-55
.840	Carderro Nwoji, 2007-09
.820	Shavar Richardson, 2008-12
.804	Jeff Cowans, 2000-03
.792	Earnest Crumbley, 2000-03
.792	Khris Edden, 1992-93
.779	Cedric Powell, 1998
.775	DeAndre Rice, 2005-06
.774	David Benjamin, 1988-89
.768	Craig Buchanan, 1993-96
.766	Shane Taylor, 1989-90
.759	Phillip Huyler, 1994-96



Ryan Hercek was a .889 career free-throw shooter.

# Rebounding

#### Most Rebounds in a Game

73 Mike Bell vs. Stetson (2/12/04) 21 Darvl Kanning vs. Methodist (1/8/90)

# Most Rebounds in a Conference Regular Season Game

73 Mike Bell vs. Stetson (2/12/04)

17 Carlos Monroe vs. Middle Tennessee (2/23/08) 17 Avery Headley at Gardner Webb (12/16/02)

# Most Rebounds in a Conference **Tournament Game**

Brett Royster vs. South Alabama 15

(3/6/10)

14 Carlos Monroe vs. FIU (3/5/08)

# Season

## Most Offensive Rebounds

1П7 Raheim Brown, 2001-02 (31 games) 91 Daryl Kanning, 1988-89 (28 games) 90 Mike Bell, 2003-04 (27 games) 86 Elvin Hazell, 1992-93 (28 games) 83 Mike Bell, 2004-05 (27 games) 83 Rodney Webb, 2005-06 (28 games)

#### Most Defensive Rebounds

254 Carlos Monroe, 2007-08 (33 games) 183 Carlos Monroe, 2006-07 (27 games) 172 Mike Bell, 2003-04 (27 games) 169 Mike Bell, 2004-05 (27 games) 161 Raheim Brown, 2001-02 (31 games) 148 Brett Royster, 2009-10 (30 games)

## Most Total Rebounds

312	Carlos Monroe, 2007-08 (33 games)
263	Raheim Brown, 2001-02 (31 games)
262	Mike Bell, 2003-04 (27 games)
262	Daryl Kanning, 1989-90 (28 games)
254	Carlos Monroe, 2006-07 (27 games)
252	Mike Bell, 2004-05 (27 games)
233	Daryl Kanning, 1988-89 (28 games)
228	Dexter Hill, 1990-91 (27 games)
223	Brett Royster, 2009-10 (30 games)
219	Rodney Webb, 2005-06 (28 games)
215	Inao Wolf, 1989-90 (28 aames)

# Highest Rebounding Average per Game (min. 20 games)

Mike Bell. 2003-04 9.7 9.5 Carlos Monroe, 2007-08 9.4 Carlos Monroe, 2006-07 9.4 Darvl Kanning, 1989-90 9.3 Mike Bell. 2004-05 8.5 Raheim Brown, 2001-02 8.4 Dexter Hill, 1990-91 8.3 Daryl Kanning, 1988-89 8.2 Damon Arnette, 1998-99 7.8 Rodnev Webb, 2005-06 7.7 Ingo Wolf, 1989-90

# Most Rebounds in a Season (by class)

Freshman 159 by Marques Williams (1999-00) Sophomore 254 by Carlos Monroe (2006-07) Junior 312 by Carlos Monroe (2007-08) Senior 263 by Raheim Brown (2002-03)



Carlos Monroe's 717 career rebounds are best in FAU history.

# Career

#### Most Offensive Rebounds

77П Robert Williams, 2000-04 236 Brett Royster, 2007-11 193 Cedric Peoples, 1993-96 197 Damon Arnette, 1996-98 187 Carlos Monroe, 2005-09 173 Mike Bell. 2003-04 169 Craig Buchanan, 1993-96

# Most Defensive Rebounds

535 Carlos Monroe, 2005-09 **44**R Brett Royster, 2007-11 359 Damon Arnette, 1996-98 341 Mike Bell, 2003-04 309 Jeff Cowans, 2000-03 305 Robert Williams, 2000-04 789 Cedric Peoples, 1993-96

# Most Total Rebounds

717 Carlos Monroe, 2005-09 684 Brett Royster, 2007-11 575 Robert Williams, 2000-04 551 Damon Arnette, 1996-98 514 Mike Bell. 2003-04 482 Cedric Peoples, 1993-96 454 Jeff Cowans, 2000-03 422 Craig Buchanan, 1993-96 383 Raheim Brown, 2000-01 379 Phillip Huvler, 1994-96 372 Rodney Webb, 2004-05 366 Bjorn Sjolund, 1993-96 363 Jordan McCoy, 2009-pres. 361 Michael Harvey, 1992-95

# Highest Rebounding Average per Game (min. 40 games)

Earnest Crumbley, 2000-03

347

Mike Bell. 2003-04 9.5 **R.1** Carlos Monroe, 2005-09 7.3 Damon Arnette, 1996-98 7.2 Raheim Brown, 2000-01 6.8 Rodney Webb, 2004-05 5.4 Brett Royster, 2007-11 5.4 Daryl Dingle, 2000-01 5.1 Elvin Hazell. 1991-92 4.8 Cedric Peoples, 1993-96 4.8 Marlon Jemerson, 1993-94 4.8 Kore White. 2010-12

A I I I . (4 S)											
Adelphi (1-0)				Armstrong Sta	to (1-3)			Bradley (0-3)			
01/17/91	Н	W	86-78			1	rn rn			ı	F/ 7/
				11/22/89	H	L	58-59	01/04/93	Н	L	54-74
Al (TI 1)				02/15/90	A	L	67-81	12/18/93	A	L	46-71
Akron (0-1)				12/08/90	Н	1	81-93	12/17/94	A	1	45-76
12/29/92	N	L	40-60	02/13/91	A	W	78-76	127 177 51	,,	-	10 70
				02/10/01	А	YY	/ u - / u	B (( ) (( B)			
Alabama (0-1)								Buffalo (1-0)			
= =	!N		78-86	Auburn (0-1)				01/20/90	Н	W	77-65
03/14/02	!IN	L	/0-00	02/04/94	Α	L	78-91				
								UC-Davis (1-0)			
Alabama-Birmii	ıgham (l	]-1)		A	/1 <b>П</b> \			1	M	14/	70 00
12/22/08	_ A	1	43-76	Augustana (IL)		111		11/12/10	N	W	70-63
12, 22, 33		_	15 75	01/04/90	Н	W	66-58				
AII (AIV)								UC-Irvine (0-1)			
Albany (NY)				Barry (6-5)				12/30/02	A	L	70-87
11/30/09	Н	W	81-65	12/13/88	A	1	69-77	127 007 02	Л	L	10 01
						L					
American (DC)	(1-3)			01/30/89	Н	W	82-77	Campbell (12-10)			
		1	חח פד	12/11/89	Н	$W(\Box T)$	70-63	01/20/96	*H	L	69-75
12/18/90	A	L	72-80	01/29/90	Α	L	72-74	02/15/96	*A		66-68
11/21/09	A	W	81-69	12/06/90	A	W	92-70	01/18/97	*A	Ī	55-61
11/20/10	Н	L	72-82	01/18/91		W	67-62			L \#/	
11/16/11	Α		56-62		A			01/13/97	*H	W	52-50
, 12,		_	55 52	12/04/91	Н	W	85-82	01/15/98	*A	W	70-63
A . (DD)	/B /\			12/19/91	A	L	59-85	02/14/98	*H	W	83-73
American (PR)				12/05/92	Н	1	80-82	01/04/99	*H	ı	70-72
12/22/00	A	L	60-77	02/08/93	A	Ī	54-89	01/09/99	*A	Ī	70-86
						L \//				L	
Arizona (0-1)				12/06/03	Н	W	76-73	01/13/00	*H	L	61-72
= =	٨	1	רים יזר					02/26/00	*A	L	62-75
12/17/08	A	L	62-75	Belmont (4-5)				01/13/01	*A	L	70-72
				01/19/02	*H	W	69-66	02/22/01	*H	ı	80-83
Arkansas-Little	Rock (3	-4)		01/28/02	*A	W	80-78	02/28/01	^N	W	70-65
01/27/07	*H	W	75-71			YY .					
01/27/08	*Å	i	76-80	02/01/03	*H	L	69-76	01/07/02	*H	W	77-60
		1		01/17/04	*H	L	68-71	02/07/02	*A	L	87-92
03/09/08	\$N	L	60-66	02/07/04	*A	L (20T)	54-57	02/07/03	*H	W	83-56
1/29/09	*H	L	59-66	01/25/05	*A	W	76-68	12/17/03	*A	W	99-86
1/21/10	*H	W	77-74	01/31/05	*H	 L (OT)	100-103	02/26/04	*H	W	95-80
1/22/11	*H	W	88-71								
1/7/12	*A	i	38-40	01/22/06	*H	W	66-59	12/14/04	*H	W	82-59
1/ // 12	А	L	JU-40	01/27/06	*A	L	82-92	02/24/05	*A	W	89-83
								01/17/06	*A	W	97-88
Arkansas State	(3-4)			Bethune-Cookn	non (1_1)			02/02/06	*H	W	95-90
01/31/07	*A	L	77-84			\A/	00.70	02/02/00	11	YY	99-90
12/20/07	*A	1	77-79	12/12/98	H	W	90-78				
2/08/08	*H	\W	87-81	11/24/99	A	L	60-90	Carnegie Mellon	(1-0)		
		W						01/02/95	Н	W	68-66
1/24/09	*A	L	60-62	Birmingham-Sc	outhern (	П-7)		Centenary (2-5)			
1/23/10	*H	W	78-63	12/18/00	H	- <b>-,</b>	68-95	I -		1	סן חר
1/8/11	*H	W	61-57			L		01/08/94	H	L	81-96
1/9/12	*A	W	58-50	01/16/02	Α	L	59-65	02/03/94	A	L	77-88
		¥¥ I		1				01/04/96	*A	L (20T)	75-76
3/3/12	N	L	55-70	Boston College	(0-2)			01/02/97	*H	W	85-65
				11/19/97	A	ı	53-71	02/21/98	*A	i.	68-76
						L I		1		L	
				11/12/07	A	L	62-68	01/25/99	*A	L	65-67
				1				02/13/99	*H	W	56-55

Central Florida	(7-21)			I nn //n /nn	*11		/0.70	I as (sg (ss		147	F / F
12/08/92	A	L	62-79	02/12/98	*H	L	49-72	03/07/92	Н	W	74-71
02/06/93	Н	L	80-91	12/20/05	N	L	73-90				
12/15/93	A	Ī	74-100					Drake (1-1)			
01/19/94	H	Ī	59-79	Clemson (0-2)				12/27/01	H	W	79-71
01/09/95	A	ī	62-68	12/21/90	N	L	89-99	11/22/02	Α	L	62-74
02/22/95	Ĥ	Ī	64-75	12/20/00	N	L	81-94				
01/26/96	*A	Ī	68-79					Duquesne (0-2	)		
02/24/96	*H	W	88-71	Cleveland State	e (1-1)			02/15/94	Α	L	71-82
01/23/97	*H	W	78-55	11/16/02	N	W	71-66	02/26/95	Α	L	47-74
01/23/3/	*A	W	76-33 81-66	11/18/07	N	L	66-76				
		VV I						East Carolina (	<b>D-1</b> )		
01/31/98	*H	L	72-81	Colgate (0-2)				01/21/93	A	L	60-74
02/05/98	*A	L	67-88	12/30/04	Н	L	75-81				
01/20/99	*H	L	72-82	11/18/05	Å	Ī	74-78	East Tennesser	e State (1	l-1)	
02/20/99	*A	L	57-84	117 107 00		_	, , , , ,	01/04/06	*A	' <b>',</b>	61-63
01/26/00	*H	L	68-84	Colorado State	(II-1)			02/16/06	*H	W	93-87
02/05/00	*A	L	59-86	11/18/02	A	L	56-81	02/10/00	11	**	JU-U/
01/23/01	*A	L	79-89	11/10/02	А	L	וט־טט	Eastern Monta	(N 7)		
02/03/01	*H	W	62-55	Columbia (1-0)				12/16/88	· ·		ro oo
12/01/01	*H	W	78-66		П	W	70-58	1	A	L	68-88
01/22/02	*A	L	56-62	01/02/96	Н	VV	/U-36	12/17/88	A	L	69-103
01/04/03	*A	L	69-80		\ (D D)				(B. ()		
03/01/03	*H	L	75-82	Concordia (NY)		14/	07 70	Edward Waters			D / DD
01/14/04	*H	L	52-70	01/09/89	H	W	97-70	12/10/88	N	L	74-77
01/28/04	*A	Ī	66-75	01/06/90	Н	W	107-89				
01/13/05	*H	Ī	70-73	l				Embry-Riddle (			
01/20/05	*A	W	73-61	Creighton (0-1)				11/18/89	Н	W	85-44
12/13/05	Н	W	59-54	12/21/99	N	L	46-66				
12/09/06	Ä	ï	65-87					Flagler (1-1)			
12/ 03/ 00	A	L	00-07	Davidson (0-1)				02/04/89	Α	L	73-96
Central Oklaho	(∏ 1\			11/24/08	A	L	60-76	02/17/89	Н	W	105-80
01/09/93		1	79-86								
UI/ U3/ 33	N	L	/3-00	Denver (2-5)				Florida (0-3)			
	4.15			01/18/07	*A	L	85-90	11/27/00	Α	L	42-100
Central State (			E1 00	01/24/08	*H	W (OT)70		11/23/04	A	Ī	47-90
02/08/92	H	L	71-82	12/16/08	*A		55-66	11/23/10	A	Ī	66-79
02/15/93	Н	W	73-66	02/12/09	*H	W	67-61	117 207 10	,,	-	00 70
				02/06/10	*A	ï	63-73	Florida A&M (O	_1)		
Central Wesley	an (1-0)			2/10/11	*A	l	42-69	12/06/91	N-1 <b>/</b>	1	69-80
02/20/92	Α	W	68-64	2/9/12	*A	W	72-71	12/00/31	IN	L	03-00
				2/3/12	А	VV	12-11		. // 1		
College of Char	leston (C	l-9)		D-01/0 ()				Florida Gulf Co		14/	00.55
01/25/92	Α	L	65-77	<b>DePaul (0-1)</b>	* 1		00 71	12/08/07	H	W	69-55
01/23/93	Α	L	46-87	12/22/10	*A	L	62-71	12/01/08	A	L	55-60
01/18/96	*H	L	58-61	1	<b></b>						
02/17/96	*A	1	50-72	Detroit Mercy (				Florida Interna			
01/16/97	*A	Ĺ	64-72	12/20/93	A	L	73-83	12/20/90	Α	W	79-77
02/15/97	*H	Ĺ	60-64		_	_		02/10/92	Α	L	59-79
01/17/98	*A	Ī	56-74	District of Colu		=		01/30/93	Α	L	51-67
UI/ II/ UU	и	L	UU /T	02/23/91	Н	W	103-82	01/11/94	Н	L	70-72
				I				I			

01/14/94	A	L	70-91	11/28/90	Н	1	89-102	01/07/00	* 1	1	70 07
01/24/95	Н		48-61			L		01/07/99	*A	L	70-87
02/20/95	A	Ĺ	60-63	12/15/90	Α	L	77-90	01/15/00	*H	L	67-89
				01/09/92	Н	L	58-71	02/24/00	*A	L	62-86
02/01/96	*H	W	84-61	02/05/92	Α	1	69-87	03/02/00	^N	1	54-77
02/10/96	*A	L	64-76			L I				L	
01/30/97	*H	W	91-88	12/12/92	H	L	74-85	01/11/01	*A	L	77-96
02/08/97	*A	.'' I	63-73	01/08/93	Α	W	64-53	02/24/01	*H	L	79-88
		L		11/13/09	Н	W	86-63	03/01/01	^A	1	57-96
01/24/98	*H	L	84-116					01/05/02	*H	W	90-77
02/16/98	*A	L	73-98	F 11 (1)						VV .	
11/25/00	Α	W	86-81	Fordham (1-1)				02/09/02	*A	L	71-76
12/01/03	H	W	89-87	12/30/96	Н	W	69-65	03/02/02	^N	W	76-75
		VV		12/11/97	Α	L	58-69	01/23/02	*A	1	64-66
11/19/04	A	L	62-65			_		01/05/04	*H	Ī	76-79
12/28/06	*A	W	68-66	F.V.,	// E\					L	
02/10/07	*H	W	85-78	Fort Valley Stat				02/19/04	*A	L	76-90
			91-88	12/16/89	Н	W	85-81	01/05/05	*A	L	73-75
02/28/07	\$H	W (OT)						02/17/05	*H	1	76-80
01/05/08	*A	L	58-69	Fresno State (O	_1\			11/14/11	N	Ī	84-77
02/20/08	*H	L	66-72	_	-		00.00	11/ 14/ 11	IN	L	04-77
03/05/08	\$H	W	91-64	12/16/99	A	L	80-98				
	Ψ'' *H		53-58					Hannibal-LaGrar	1ge (1-0)		
01/15/09		L		Gardner-Webb (	4-3)			12/17/91	H	W	94-59
02/28/09	*A	L	53-80	02/04/03	*A	W	59-57	127 177 01			0.00
01/30/10	*H	W	106-88								
02/18/10	*A	W	77-74	12/15/03	*A	W	95-75	Harvard (0-1)			
02/05/11	*H	W	73-72	02/28/04	*H	L	65-67	12/22/11	A	L	51-63
				12/04/04	*H	1	69-76				
02/19/11	*A	W	80-78 (at)	02/26/05	*A	ī	76-91	Hawaii (0-1)			
01/21/12	*A	W	66-64			L W			٨		00 07
02/04/12	*H	L	56-76	01/15/06	*A	W	72-51	12/20/99	A	L	60-87
52, 5 1, 12	••	_	55 75	02/04/06	*H	W	77-63				
FL .I M	I (F D)							Hofstra (2-5)			
Florida Memoria	• •			George Mason (	I_1 <b>)</b>			11/27/96	Н	1	61-65
11/19/88	Н	L	90-96	_		1	בו פפ			L	
02/23/89	A	L	92-108	11/27/10	Α	L	51-66	12/13/98	A	L	62-71
11/30/89	H	W	65-55	11/19/11	Н	W	80-75 (at)	11/21/00	H	L	67-87
								11/17/01	A	L	65-67
11/16/90	H	W	96-93	Georgetown (O-	1)			12/29/09	Н	1	63-67
01/28/92	H	W	77-66	01/19/95		1	55-70			W	
11/28/06	Н	W	94-60	רפ /פו /וח	A	L	77-/0	12/11/10	A	W	63-59
1/3/11	H	W	94-76					11/22/11	A	W	62-60
1/ 11/ 11	11	***	טו דט								
				Georgia (0-2)							
				<b>Georgia (0-2)</b> 11/74/N3	Δ	ı	84-99	Idaho State (N-1	)		
Florida State (O	-4)			11/24/03	A	L	84-99 en <i>77</i>	Idaho State (0-1	-	1	C7 71
=	- <b>4)</b> A	L	59-110		A A	L L	84-99 60-77	<b>Idaho State (0-1</b> 12/18/04	<b>)</b> N	L	67-71
12/01/93	Å	L		11/24/03		L L		· ·	-	L	67-71
12/01/93 12/03/94	A A	L	63-101	11/24/03 12/23/09	A	L L		· ·	-	L	67-71
12/01/93 12/03/94 12/02/96	A A A	L L	63-101 56-93	11/24/03 12/23/09 <b>Georgia State (</b> 7	A 7-18)	L L	60-77	12/18/04 <b>IPFW (1-0)</b>	N	L W (NT)	
12/01/93 12/03/94	A A	L	63-101	11/24/03 12/23/09 <b>Georgia State (</b> 7 02/17/93	A <b>7-18)</b> A	L L	60-77 70-89	12/18/04	-	L W (DT)	67-71 93-86
12/01/93 12/03/94 12/02/96	A A A	L L	63-101 56-93	11/24/03 12/23/09 <b>Georgia State (</b> 7 02/17/93 01/22/94	A <b>7-18)</b> A A	L L L	60-77 70-89 57-92	12/18/04 <b>IPFW (1-0)</b> 11/19/02	N	L W (OT)	
12/01/93 12/03/94 12/02/96 12/02/97	A A A A	L L	63-101 56-93	11/24/03 12/23/09 <b>Georgia State (</b> 2 02/17/93 01/22/94 02/20/94	A 7 <b>-18)</b> A A H	L L L W	60-77 70-89 57-92 78-76	12/18/04  IPFW (1-0) 11/19/02  IUPUI (0-2)	N N	L W (OT)	93-86
12/01/93 12/03/94 12/02/96 12/02/97 Florida Tech (2-	A A A A	L L	63-101 56-93 52-90	11/24/03 12/23/09 <b>Georgia State (</b> 7 02/17/93 01/22/94	A <b>7-18)</b> A A	L L L W	60-77 70-89 57-92	12/18/04 <b>IPFW (1-0)</b> 11/19/02	N	L W (OT) L	
12/01/93 12/03/94 12/02/96 12/02/97 Florida Tech (2-12/02/88	A A A A IO)	L L	63-101 56-93 52-90 72-90	11/24/03 12/23/09 <b>Georgia State (7</b> 02/17/93 01/22/94 02/20/94 01/04/95	A 7 <b>-18)</b> A A H H		60-77 70-89 57-92 78-76 65-61	12/18/04  IPFW (1-0) 11/19/02  IUPUI (0-2) 02/28/98	N N H	L W (OT) L I	93-86 65-85
12/01/93 12/03/94 12/02/96 12/02/97 Florida Tech (2-12/02/88 01/16/89	A A A A	L L	63-101 56-93 52-90 72-90 62-67	11/24/03 12/23/09 <b>Georgia State (</b> 7 02/17/93 01/22/94 02/20/94 01/04/95 01/30/95	A 7- <b>18)</b> A A H H		60-77 70-89 57-92 78-76 65-61 63-82	12/18/04  IPFW (1-0) 11/19/02  IUPUI (0-2)	N N	L W (OT) L L	93-86
12/01/93 12/03/94 12/02/96 12/02/97 Florida Tech (2-12/02/88	A A A A IO)	L L	63-101 56-93 52-90 72-90	11/24/03 12/23/09 <b>Georgia State (7</b> 02/17/93 01/22/94 02/20/94 01/04/95 01/30/95 01/15/96	A 7- <b>18)</b> A A H H A *A	W L L	60-77 70-89 57-92 78-76 65-61 63-82 60-62	12/18/04  IPFW (1-0) 11/19/02  IUPUI (0-2) 02/28/98 12/19/98	N N H	L W (OT) L L	93-86 65-85
12/01/93 12/03/94 12/02/96 12/02/97 <b>Florida Tech (2-</b> 12/02/88 01/16/89 02/06/89	A A A A 10) N H A	L L	63-101 56-93 52-90 72-90 62-67 79-99	11/24/03 12/23/09 <b>Georgia State (</b> 7 02/17/93 01/22/94 02/20/94 01/04/95 01/30/95 01/15/96 01/11/97	A 7- <b>18)</b> A A H H A *A		60-77 70-89 57-92 78-76 65-61 63-82 60-62 81-67	12/18/04  IPFW (1-0) 11/19/02  IUPUI (0-2) 02/28/98 12/19/98  lona (0-1)	N N H A	L L	93-86 65-85 86-98
12/01/93 12/03/94 12/02/96 12/02/97 Florida Tech (2- 12/02/88 01/16/89 02/06/89 01/13/90	A A A A A III) N H A H	L L	63-101 56-93 52-90 72-90 62-67 79-99 77-80	11/24/03 12/23/09 <b>Georgia State (7</b> 02/17/93 01/22/94 02/20/94 01/04/95 01/30/95 01/15/96	A 7- <b>18)</b> A A H H A *A	W L L	60-77 70-89 57-92 78-76 65-61 63-82 60-62	12/18/04  IPFW (1-0) 11/19/02  IUPUI (0-2) 02/28/98 12/19/98	N N H	L W (OT) L L	93-86 65-85
12/01/93 12/03/94 12/02/96 12/02/97 <b>Florida Tech (2-</b> 12/02/88 01/16/89 02/06/89	A A A A 10) N H A	L L	63-101 56-93 52-90 72-90 62-67 79-99	11/24/03 12/23/09 <b>Georgia State (</b> 7 02/17/93 01/22/94 02/20/94 01/04/95 01/30/95 01/15/96 01/11/97	A 7- <b>18)</b> A A H H A *A	W L L	60-77 70-89 57-92 78-76 65-61 63-82 60-62 81-67	12/18/04  IPFW (1-0) 11/19/02  IUPUI (0-2) 02/28/98 12/19/98  lona (0-1)	N N H A	L L	93-86 65-85 86-98

I (N 1)											
lowa (0-1)	٨	1	52-79	Kansas (0-2)				Manhattan (1-1)	)		
11/24/02	A	L	JZ-/5	11/28/07	Α	L	49-87	11/23/09	Α	L	66-73
	<b></b>			11/30/11	Α	L	54-77	1/11/11	Н	W	57-50
lowa State (0-	- ·		/D DD								
2/24/93	A	L	46-89	Kennesaw Stat	e (2-0)			Mankato State	(0-1)		
1/26/94	Α	L	54-86	01/02/06	*A	W	73-67	12/15/92	H	1	59-76
				02/18/06	*H	W	81-62	127 137 32		_	00 70
Jacksonville (							2. 22	Marist (0-2)			
12/11/93	A	L	73-105	Kentucky (0-1)				12/29/05	Н	L	75-84
02/10/95	Н	L	59-81	12/27/08	A	L	69-76	11/19/06	Ä	Ī	67-83
11/30/95	A	L	70-88	12/ 2// 00	Λ.	-	00 70	117 107 00	Л	L	07 00
01/16/99	*H	W	88-80	Kentucky State	(1 <u>-</u> Π)			Maryland (0-1)			
02/10/99	*A	L	46-57	12/20/89	N	W	75-73	12/27/09	Α	L	59-72
01/22/00	*A	L	63-82	12/ 20/ 03	IN	**	/0-/0	12/21/00	А	L	JJ-12
01/31/00	*H	L	60-75	Lehigh (1-0)				M Wki	/1 D\		
01/18/01	*H	W	71-62	12/28/96	Н	W	96-72	Mary Washingt		W	101 01
01/27/01	*A	L	55-71	12/20/30	П	VV	30-72	12/29/03	Н	W	101-61
01/02/02	*H	L	58-73							- A	
02/21/02	*A	W	76-72	Liberty (1-1)		147	04.00	Massachusetts		Ш-1)	70 70
02/28/02	^N	W	59-50	12/04/01	A	W	91-80	01/02/89	Н	L	70-76
01/18/03	*H	Ï	63-74	12/20/02	A	L	79-84	l			
02/15/03	*A	Ī	54-89	1				McNeese State			
01/09/04	*A	W	87-67	Lipscomb (2-4				12/01/07	Н	L	59-64
02/14/04	*H	ï	69-70	01/19/04	*H	W	90-69	11/28/08	Α	L	68-72
01/11/05	*H	ĺ	81-82	02/05/04	*A	L	67-75				
02/10/05	*A	W	100-73	01/23/05	*A	L	66-68	Memphis (0-1)			
12/04/05	*H	W (20T)	107-104	01/29/05	*H	W	84-67	02/03/93	Α	L	46-96
02/25/06	*A	W (201)	85-76	01/24/06	*H	L	50-66				
02/23/00	А	YY	07-10	01/29/06	*A	L	71-88	Mercer (10-10)	)		
Jacksonville S	toto (7 E	:\						02/02/95	Н	W	69-66
02/03/96		W	91-72	Longwood (2-0	<b>)</b>			02/13/95	Α	L	58-95
				02/06/07	Α	W	81-63	01/11/96	*A	W	67-59
01/01/97	*A *!!	W	63-56	02/11/08	Н	W	93-69	01/09/97	*H	W	81-64
01/05/98	*H	W	77-71					01/07/98	*A	W	56-55
02/01/99	*A	L	73-84	Louisiana-Lafa	vette (3-	4)		02/06/99	*H	L	83-92
01/08/00	*A	L	46-68	01/24/07	*H	W	75-72	12/04/99	*H	Ī	73-92
02/19/00	*H	L	61-71	12/29/07	*A	1	52-71	02/12/00	*A	Ī	57-58
01/08/01	*H	W	102-89	01/31/09	*H	W	63-47	01/03/01	*A	W	78-77
02/15/01	*A	L	70-79	12/12/09	*A	ï	74-81	02/08/01	*H	ï	69-70
12/19/01	*A	W	74-71	2/11/10	*H	W	76-72	01/10/02	*A	W	94-73
02/14/02	*H	W	78-68	02/12/11	*H	ï	64-72	02/04/02	*H	W	72-71
03/01/02	^N	W	55-47	12/31/11	*A	ī	55-67	01/11/03	*A	, , , , , , , , , , , , , , , , , , ,	79-86
01/25/03	*A	L	77-83	Louisiana-Mon		L	00 07	02/20/03	*H	L	72-87
				01/13/07	*H	W	73-62	01/03/04	*H	W	90-72
James Madiso	n (0-3)			02/06/08	*A	W	70-02 77-72	02/21/04	*A	YY I	79-85
12/16/02	A	L	57-71	01/22/09	*H	I I	88-94	01/03/05	*A	L W (פחד)	
12/20/03	Н	L	70-73	1/9/10	п *Н	W	00-34 74-61	02/19/05	А *Н	W (30T)	104-101 88-107
11/25/08	N	L	64-81	12/19/10	П *А	W	74-01 60-58		п *Н	L \ <i>\\</i> /	
				1/5/12	А *Н	W	58-30	01/07/06		W	91-80
				1/ J/ IZ	П	VV	חס-חח	02/07/06	*A	L	73-74
				•				-			

Mercy (2-0)											
01/11/90	Н	W	86-76	Minnesota (0-	.1)			North Carolin	a (O-1)		
01/10/91	H	W	56-43	12/28/97	A	L	45-95	12/19/06	Α	L	52-105
ום /טו /וט	П	VV	JD-4J								
Merrimack (1-0	`			Mississippi (🛭	l <b>-1)</b>			North Carolin	a-Greensl	oro (0-1)	
Merrimack (1-0 01/2/90		W	90-81	01/16/95	A	L	49-77	01/07/89	Н	L	78-86
UI/ Z/ 3U	Н	VV	30-01								
M-16-J:-1 /1 O\				Mississippi St	ate (1-1)			North Carolin	a-Wilming	ton (0-1)	
Methodist (1-0)		\A/	00 00	11/30/10	Α	W	61-59	03/01/94	Α -	Ĺ	66-84
01/8/90	Н	W	93-90	12/13/11	A	L	68-75				
M /FL\ // B/	13.							North Carolin	a State (1-	-1)	
Miami (FL) (1-21			7/70	Missouri-Kans	sas City (	2-2)		02/28/94	Α	W	75-71
02/14/89	A	L	74-79	11/13/06	Α,	Ĺ	70-85	11/22/97	A	Ĺ	53-68
11/25/91	A	L	53-83	12/23/06	Н	W	70-61	==. = .		_	
12/19/92	A	L	61-84	11/26/07	A	Ï	66-76	North Florida	(4-П)		
11/26/93	A	L	53-85	11/22/08	H	W	77-59	11/30/05	*H	W	77-75
01/04/94	Н	L	62-79	11, 22, 00		••	77 00	02/23/06	*A	W	74-53
11/28/94	A	L	59-76	Monmouth (2-	.п\			11/22/06	Ä	W	59-44
03/02/95	Н	L	70-80	12/23/07	A	W	62-57	12/19/07	Н	W	70-64
11/27/95	Н	L	56-76	11/14/08	H	W	72-69	12/13/0/	11	YY	/ U-U4
12/20/95	Α	L	51-61	11/ 14/ 00	11	VV	17-07	North Texas (	7 E1		
11/24/96	A	L	74-83	   Morris Brown	. /1 Π\			01/20/07	-	1	59-76
11/16/97	A	L	47-69	12/14/91	i (i-u <i>)</i> ∦	W	94-93		*A *!!	L	
11/13/98	Н	L	73-97	12/14/31	П	VV	54-53	01/19/08	*H	W	86-81
12/27/99	A	L	52-89	N (B.B)				01/17/09	*A	L	60-69
11/18/00	Н	L	59-76	Navy (0-2)			70 05	03/03/09	\$A	Ĺ	73-79
11/26/01	Α	L	48-74	12/30/93	H	Ĺ	72-85	2/4/10	*A	L	69-86
12/03/02	Н	W (□T)	74-73	12/21/94	Α	L	66-83	02/03/11	*A	W	72-55
12/27/03	A		51-76	l				03/06/11	#N	L	64-78
11/29/04	A	Ī	68-84	Nevada (0-1)				02/11/12	*H	W(20T)	86-81
01/05/09	Ä	Ī	69-85	12/17/04	A	L	46-60				
12/19/09	N	Ī	69-87					Northwestern	(0-1)		
3/16/11	!A	Ī	62-85	Nevada-Las V	egas (0-2	2)		11/21/05	A	L	59-69
12/17/11	N	l l	93-90 (20T)	02/22/00	A	L	60-81				
127 177 11	IN	L	00 00 (201)	12/22/04	A	L	66-83	Nova Southea	stern (13-	1)	
Middle Tenness	nn C+ //	_0\						01/23/89	A	W	86-79
12/21/05	ee Ji. (4 N	,- <b></b>	76-90	New Hampshi	re (0-1)			02/21/89	Н	$W(\Box T)$	94-89
01/10/07	*H	L	68-72	01/05/89	Н	L	70-86	02/21/90	Н	W	73-62
		L						12/13/90	Н	W	93-72
02/24/07	*A * A	L	59-79	New Orleans (	(4-1)			01/22/91	A	W	105-54
01/09/08	*A *!!	L	57-61	01/04/07	*A	W	93-86	11/26/91	Н	W	75-71
02/23/08	*H	W	75-67	02/17/07	*H	W	98-77	12/10/91	Α	W	65-59
01/08/09	*A	L	57-59	01/30/08	*H	W	82-72	12/13/92	H	W	87-74
02/21/09	*H	L	68-74	02/05/09	*A	Ī	75-68	11/29/93	H	Ë	75-82
1/16/10	*A	W	61-60	12/14/09	*A	W	66-48	02/16/95	 H	W	75-53
2/27/10	*H	L	57-66	,	, 1	••	20 10	12/06/95	H	W	80-47
1/13/11	*A	W	71-61	Norfolk State	<i>(</i> 1₋∏)			02/17/97	H	W	68-57
1/27/11	*A	W	62-51	12/02/06	(ı-u <i>)</i> ∦	W	77-64	12/01/99	Н	W	67-63
1/14/12	*H	L	54-67	12/ 02/ 00	П	**	<i>i I⁻</i> ⊔ <del>†</del>	11/27/02	Н	W	86-60
2/18/12	*A	L	59-72					"/ 2// UZ	П	**	UU-UU
				1				1			
				-							

Ohio State (O-1)			ı	_			ı	l			
12/17/98	A	1	70-99	Rosary (1-0)				Savannah State	(1-2)		
12/1// 00	П	_	70 00	12/30/89	Н	W	107-91	12/09/88	N	L	62-79
Oklahoma (O-1)								02/02/08	Н	W	94-68
12/20/97	٨	1	65-91	St. Anselm (1-0)				02/18/09	A	L	66-79
12/20/3/	A	L	07-91	01/05/90	Н	W	77-65				
	74 AS										
Oklahoma State (				St. Leo (4-3)				Shepherd (0-1)			
12/01/98	A	W	83-81	12/03/88	N	1	58-104	12/29/90	Н	1	94-98
11/10/06	A	L	50-95	11/20/89	H	W	97-76	127 207 00		<b>L</b>	0.00
				02/24/90	A	W	76-69	Siena (0-1)			
Old Dominion (O-	1)			11/19/90	H	W	76 36 89-76	12/13/10	A	1	69-72
11/17/06	A	L	55-70	02/09/91	A	W	82-68	12/13/10	H	L	60-67
						YY I		12/ 20/ 11	П	L	00-07
Pace (1-1)				01/14/92	A	L W	78-80		/ E\		
12/19/89	N	W	72-71	03/01/92	H	W	99-91	South Alabama (	-		ED 101
01/04/92	Н	1	52-65	5. 1 . (5.0)				01/06/07	*A	L	76-101
		_		St. Louis (0-1)				02/21/07	*H	W	79-69
Palm Beach Atlar	ıtic (5_N	١		02/13/96	A	L	55-65	01/02/08	*H	L	55-66
11/18/88	(o-o ∦	W	111-62					02/16/08	*A	L	74-91
11/25/88	H	W	91-51	St. Mary's-MD (1-	-0)			01/01/09	*H	L	69-74
			90-72	11/20/01	H	W	107-73	02/14/09	*A	L	70-91
03/02/90	H	W						1/2/10	*H	L(OT)	93-96
12/01/90	H	W	94-57	St. Thomas (FL)	(3-3)			1/28/10	*A	W	70-59
11/23/91	Н	W	70-32	11/29/88	A	L	83-99	3/6/10	N	L	51-52
				01/25/89	Н	W	76-74	01/06/11	*H	W	65-57
Portland (0-2)				01/29/91	H	W	78-76	02/27/11	*A	W	74-64
11/14/10	A	L	75-89	02/04/92	H	ï	69-77	02/02/12	*A	ï	56-65
11/12/11	N	L	65-70	12/01/92	H	l	60-64	02/23/12	*H	L(OT)	76-79
				11/16/98	H	W	88-80	UZ/ ZU/ IZ	11	L(U1)	10-10
Queens College (	0-2)			חר /חו /וו	11	**	00-00	Caush Canalina C	·	/N 9\	
11/21/90	Н	L	65-67	Ct1 (1 10)				South Carolina S 11/26/88	-	nr.ā (n-9)	66-76
02/22/92	A	L	70-89	Samford (1-10)	*H	1	PP 70		H	L	68-70
				02/05/96		L	66-70	12/31/89	H	L	
Quincy (1-0)				02/03/97	*A	L	64-72	02/17/90	A	L	43-73
01/08/91	Н	W	76-69	01/03/98	*H	W	60-54				
5.7 557 51		.,	, , , , ,	01/30/99	*A	L (OT)	73-80	South Florida (1-			
Rensselaer Tech	(1-N)			01/10/00	*A	L	46-90	12/03/93	A	L	69-89
01/02/92	H	W	68-63	02/17/00	*H	L	56-75	01/21/95	A	L	70-84
UI/ UZ/ JZ	11	**	00-00	01/06/01	*H	L	43-66	12/16/95	A	L	55-56
	11			02/17/01	*A	L	53-86	12/04/96	A	L	68-76
Rhode Island (0-1		1	00 00	12/17/01	*A	L (OT)	66-68	11/22/97	Н	L	61-81
11/9/07	A	L	63-90	02/16/02	*H	L	50-68	12/05/98	A	L	50-86
				01/30/03	*H	L	53-73	12/13/99	Н	L	80-109
Richmond (0-2)								11/23/03	A	Ī	66-79
11/24/97	H	L	50-81	San Diego State	(N-7)			12/15/05	A	Ī	44-62
12/28/98	A	L	65-76	11/30/00	Α	1	57-90	11/17/07	Ä	Ī	69-100
				12/28/02	Ā	Ī	75-91	11/27/09	A	Ī	58-78
Robert Morris (2	!-O)			12/ 20/ 02	^	L	, 0 01	12/04/10	H	W	50-70 50-42
12/04/95	Н	W	71-68	Santa Clara (1-0)	\			11/26/11	A	'' 	55-68
12/14/96	Α	W	59-58	11/18/09		W	65-61	II/ ZU/ II	н	L	77-00
				11/ 10/ 03	N	VV	00-01				
							•				

<b>Southeastern (1</b> 12/05/89	F <b>L) (1-0)</b> H	W	98-55	02/23/02 01/20/03	*A *H	W W	77-74 71-64	12/13/06 02/03/07	*H *A	W L (OT)	91-87 87-92
Southeastern L	nuisiana (	(2-2)		02/13/03	*A	L (DT)	78-83	01/12/08	*H	W	93-88
01/06/96	*H	, 	69-72	01/11/04	*A	L (0T)	89-91	02/27/08	*A	W	99-93
		L \\/		02/12/04	*H	L (20T)	72-76	12/18/08	*A	L	87-94
01/04/97	*A	W	76-62	01/09/05	*H	$W(\Box T)$	81-69	02/07/09	*H	L	63-78
12/13/08	Н	W	72-58	02/12/05	*A	W	81-75	1/7/10	*H	W	83-69
11/16/09	Α	L	77-90	01/09/06	*H	W	77-62	2/20/10	*A	1	80-86
					*A	1				L \// (П.T.)	
Southern (0-1)				02/12/06		L	49-56	12/16/10	*A	W(OT)	82-77
12/07/91	N	L	92-118	03/02/06	^N	L	44-54	2/24/11	*H	W	77-60
127 077 01	.,	_	02 110	11/16/07	N	W	68-62	01/19/12	*A	W	88-67
C41	!_ /D 1\							02/25/12	*H	L	82-83
Southern Califo		'	FO 00	Syracuse (0-1)							
12/26/92	N	L	56-82	11/22/99	Α	L	79-105	Tulane (0-4)			
				==, ==		_		02/20/93	A	1	62-87
Southern Illinois	s-Carbon	dale (0-1)		Tampa (2-2)				01/27/94	H	L	62-80
12/10/95	A	L	64-66	•	٨		07 107			L	
				02/11/89	A	L	97-107	01/07/95	A	L	74-86
Southern Illinois	e-Edward	evilla (1_C	1)	02/02/91	A	L	74-92	02/20/96	Н	L	64-79
02/26/90		M 241116 (1-1	=	02/18/92	H	W	87-81				
UZ/ ZD/ 3U	Н	VV	94-89	03/03/92	Н	W	69-68	Valdosta State (	<b>(</b> 0-1)		
								02/15/91	A	1	78-95
Southern Maine				Texas-Pan Amei	rican (1-C	1)			••	_	
01/03/90	Н	W	80-78	02/15/92	Α	W+	66-67	VCU (0-3)			
				02/10/02	A	11 .	00 07	12/09/00	٨	1	57-70
Southern Metho	dist (0-2	)		-, -, -, -	/1 D)				A	L (00T)	
11/29/97	H .		54-62	Thomas College		144	04.00	12/08/01	H	L (20T)	84-88
11/29/98	A	Ī	61-91	11/30/96	Н	W	91-67	12/05/02	Α	L	72-90
117 207 00	**	-	51 51	l							
Stetson (14-16)				Trinity Baptist (				Virginia Tech (0	-3)		
	٨	1	פין חין	11/27/89	Н	W	101-72	01/19/93	A	L	55-80
01/11/93	A	L	60-63					12/28/93	Н	L	87-115
12/14/93	A	L	78-94	Troy (10-19)				02/04/95	Α	1	35-79
02/07/94	Н	W	82-78	01/06/93	Н	1	93-121		••	_	
01/12/95H	W	73-66		02/13/93	Ä	Ī	97-122	Warner (Southe	\ /7 N		
02/08/95	Α	W	65-63		*A	L	64-92				/ <b>ППТ</b> \
01/27/96	*A		76-84	02/19/98		L (OT)		12/10/09H	W	106-99	(101)
02/22/96	*H	W	83-72	02/08/99	*H	L (OT)	86-93	11/17/10 H	W	88-58	
01/25/97	*H	W	72-55	01/04/00	*H	L	51-77	12/10/11 H	W	98-70	
				02/10/00	*A	L	66-88				
02/20/97	*A	W	62-60	12/02/00	*A	W	85-82	Washington (O-1	)		
01/29/98	*H	L	57-60	02/10/01	*H	1	76-96	11/13/11 A	Ĺ	71-77	
02/07/98	*A	L	61-81	01/12/02	*A	L (20T)	100-107		_		
01/14/99	*H	L	57-73	02/02/02	*H	W (201)	67-66	W-LL (7 1)			
02/18/99	*A	L	61-87			1		<b>Webber (2-1)</b>	11	14/	UO 77
01/20/00	*A		56-76	01/09/03	*A	L	72-77	02/25/89	H	W	110-77
01/29/00	*H	Ī	62-73	02/22/03	*H	L	66-76	01/16/90	Н	W	107-92
03/01/00	^N	W	66-56	01/25/04	*A	L	81-93	01/28/93	Н	L	73-75
		YY I		02/02/04	*H	L	68-73				
01/20/01	*H	L	73-85	03/04/04	^N	L	82-85	West Virginia (C	1-1)		
01/29/01	*A	L	80-92	01/18/05	*H	L	93-99	02/14/94	, A	L	62-77
11/29/01	*H	W	82-71	02/06/05	*A	W	82-80	JZ/11/UT	Л	L	UL 11
				02/00/00	М	"	07 00				
				-							

# All-Time Series/Blocked Shots Records

Western Illinois	s (0-1)			Blocked Shots
12/22/99	N	L	53-73	
				Single Game Most Blocked Shots
Western Kentu	cky (3-10	l)		
12/30/06	*H	L	83-93	
02/14/07	*A	W	78-73	(11/27/02)
03/04/07	<b>\$</b> N	L	81-86	8 Mike Bell at Campbell (2/24/05)
01/16/08	*A	L	62-80	
03/01/08	*H	L	78-88	Most Blocked Shots in a Conference Regular
01/10/09	*H	L	57-68	Season Game
02/26/09	*A	L	67-87	8 Mike Bell at Campbell (2/24/05)
1/14/10	*A	L	72-79	6 Cedric Peoples vs. Campbell (2/13/97)
2/25/10	*H	L	69-78 (OT)	6 Nick Neumann at Mercer (1/11/03)
01/15/11	*A	W	78-73	
01/29/11	*H	L	53-57	Most Blocked Shots in a Conference Tourna-
01/26/12	*H	W	67-66	ment Game
02/16/12	*A	L	57-64	6 Brett Royster vs. South Alabama
				(3/6/10)
Wichita State (	<b>D-1)</b>			
11/18/98	Å	L	85-88	Season
				Most Blocked Shots
Winston-Salem	ı (1-0)			97 Brett Royster, 2010-11 (32 games)
12/15/91	Н	W	87-85	90 Brett Royster, 2009-10 (30 games)
				73 Brett Royster, 2008-09 (31 games)
Winthrop (3-1)				59 Raheim Brown, 2001-02 (31 games)
11/25/94	Н	W	92-67	56 Mike Bell, 2003-04 (27 games)
01/14/95	Α	W	80-72	51 Mike Bell, 2004-05 (27 games)
12/18/95	Н	W	95-73	42 Nick Neumann, 2002-03 (28 games)
01/06/97	Α	L	72-79	42 Kelvin Penn, 2011-12 (30 games)
				41 Brett Royster, 2007-08 (33 games)
Wisconsin-Milv	vaukee (2	<b>?-1)</b>		41 Bjorn Sjolund, 1996-97 (27 games)
03/04/95	Н	W	68-59	M . M   L L M   . /L L   .
11/24/00	N	L	60-78	Most Blocked Shots (by class)
11/13/10	N	W	85-76	Freshman 42 by Kelvin Penn, 2011-12
				Sophomore 73 by Brett Royster, 2008-
Wisconsin-Osh	kosh (0-1	<b>)</b>		09
12/28/90	Н	L	82-93	Junior 90 by Brett Royster, 2009-10
				Senior 97 by Brett Royster, 2010-11
Youngstown St	ate (0-1)			
12/21/00	N	L	53-72	
				1

# Career Most Blocked Shots

301	Brett Royster, 2007-11
119	Cedric Peoples, 1993-96
107	Mike Bell, 2003-04
93	Bjorn Sjolund, 1993-96
73	David Cargill, 1990-92
73	Raheim Brown, 2000-02
71	Robert Williams, 2000-04
69	Kore White, 2010-12
62	Nick Neumann, 2000-02
61	Ingo Wolf, 1988-89

				u	- uit						
				Date	Opponent	L	PF		W/L		
1988-89 (9-19)	)					01/02/90	Merrimack	H	90	81	W
Date	Opponent	L	PF	PA	W/L	01/04/90	Augustana (IL)	H	66	58	W
11/18/88	PB Atlantic	Н	111	62	W	01/06/90	Concordia (NY)	Н	107	89	W
11/19/88	Florida Memorial	Н	90	96	L	01/08/90	Methodist	Н	93	90	W
11/25/88	PB Atlantic%	H	91	51	W	01/11/90	Mercy	Н	86	76	W
11/26/88	USC-Spartanburg %	Н	66	76	L	01/13/90	Florida Tech	Н	77	80	L
11/29/88	St. Thomas (FL)	Α	83	99	L	01/16/90	Webber	Н	107	92	W
12/02/88	Florida Tech #	N	72	90	L	01/20/90	Buffalo	Н	77	65	W
12/03/88	St. Leo #	N	58	104	L	01/26/90	Florida Tech	Α	61	75	L
12/09/88	Savannah State \$	N	62	79	L	01/29/90	Barry	Α	72	74	L
12/10/88	Edward Waters \$	N	74	77	L	02/15/90	Armstrong State	Α	67	81	L
12/13/88	Barry	A	69	77	Ī	02/17/90	USC-Spartanburg	Α	43	73	L
12/16/88	Eastern Montana	A	68	88	Ī	02/21/90	Nova Southeasteri		73	62	W
12/17/88	Eastern Montana	A	69	103	Ī	02/24/90	St. Leo	A	76	69	W
01/02/89	Lowell	H	70	76	Ī	02/26/90	SIU-Edwardsville	H	94	89	W
01/05/89	New Hampshire	H	70 70	86	Ī	03/02/90	P. B. Atlantic	H	90	72	W
01/07/89	UNC-Greensboro	Η	78	86	Ĺ		Tournament (Gree				
01/09/89	Concordia (NY)	 H	97	70	W	1990-91 (17-1	· ·		۵,		
01/16/89	Florida Tech	H	62	67	Ľ	Date	Opponent	1	PF	PA	W/L
01/23/89			86	79	W	11/16/90	Florida Memorial	H	96	93	W
01/25/89	St. Thomas (FL)	Ĥ	76	74	W	11/19/90	St. Leo	H	89	76	W
01/30/89	Barry	H	82	77	W	11/21/90	Queens College	H	65	67	Ľ
02/04/89	Flagler	A	73	96	'' 	11/28/90	Florida Tech	H	89	102	Ĺ
02/06/89	Florida Tech	A	79 79	99	L I	12/01/90P	alm Beach Atlantic		94	57	W
02/11/89	Tampa	A	97	107	Ĺ	12/06/90	Barry	A	92	70	W
02/11/03	Miami	A	74	79	L	12/08/90	Armstrong State	Н	81	93	L
02/14/65		Н	7 <del>4</del> 105	73 80	W	12/13/90	Nova Southeaster		93	72	W
02/11/65	Flagler Nova Southeastern (D		94	89	W	12/13/30	Florida Tech		อง 77	90	vv L
02/23/89	Florida Memorial	A	92	03 108	YY I	12/13/30	American (DC)	A A	72	80 80	L
02/25/89	Webber	H	32 110	77	W	12/10/30	Fl. International %		72 79	77	W
			Ш	11	VV						VV I
•	itout (Boca Raton, F					12/21/90	Clemson %	N	89	99	L
_	Invitational (Savan					12/28/90	UW-Oshkosh #	H	82 94	73 98	L
Probling invitation	nal (Tallahassee, FL)	)				12/29/90	Shepherd #	H			L
4000 00 /24 7						01/03/91	Southern Maine	H	80 77	78 65	W
1989-90 (21-7)	_		пг	П	W /I	01/05/91	St. Anselm	H	7 <i>1</i> 76	69	W
Date	Opponent	L	PF nr	PA	W/L	01/08/91	Quincy M	H			W
11/18/89	Embry-Riddle	H	85 07	44 70	W	01/10/91	Mercy	H	56	43 70	W
11/20/89	St. Leo	H	97	76 50	W	01/17/91	Adelphi	H	86	78 54	W
11/22/89	Armstrong State	H	58	59	L	01/22/91	Nova Southeasterr		105	54	W
11/27/89	Trinity Baptist	H	101	72	W	01/29/91	St. Thomas (FL)	H	78	76	W
11/30/89		H	65	55	W	02/02/91	Tampa	A	74	92	L
12/05/89	Southeastern College		98	55	W	02/09/91	St. Leo	A	82	68	W
12/11/89	Barry (OT)	H	70	63	W	02/13/91	Armstrong State	A	78	76	W
12/16/89	Fort Valley State	H	85	81	W	02/15/91	Valdosta State	A	78	95	L
12/19/89	Pace #	N	72	71	W	02/18/91	Barry	A	67	62	W
12/20/89	_ '	N	75	73	W	02/23/91	District of Columbia	Н	103	82	W
12/30/89	Rosary	H	107	91	W	0/5111.51	. 51)				
12/31/89	USC-Spartanburg	H	68	70	L	%FIU Classic (Mia	· ·				
						#FAU Shootout (B	oca Katon, FL)				

All Timo Rocalto											
						Date	Opponent	L	PF	PA	W/L1
Date	Opponent	L	PF	PA	W/L	12/13/92	Nova Southeastern	Н	87	74	W
02/18/91	Barry	Α	67	62	W	12/15/92	Mankato State	H	59	76	L
02/23/91	Dist. Of Columbia	H	103	82	W	12/19/92	Miami	A	61	84	L
						12/26/92	USC ~	N	56	82	L
%FIU Classic (Mia	ımi. FL)					12/28/92	Iona %	A	72	88	L
#FAU Shootout (B						12/29/92	Akron %	N	40	60	Ī
,,,,,,,,,,,,,,,,,,,,,,,,,,,,,,,,,,,,,,	,000 Nato.,, 12,					01/04/93	Bradley	H	54	74	Ī
1991-92 (15-1	13)					01/06/93	Troy	 H	93	121	Ī
Date 02 (13 1	Opponent	Ĺ	PF	PA	W/L	01/08/93	Florida Tech #	A	64	53	W
11/23/91	P. B. Atlantic	H	70	32	W	01/09/93	Central Oklahoma #	N	79	86	ï
11/25/91	Miami	A	53	83	'' 	01/11/93	Stetson	A	60	63	ī
11/26/91	Nova Southeastern		75	71	W	01/19/93	Virginia Tech	A	55	80	l
12/04/91		H	73 85	71 82	W	01/21/93	East Carolina	A	60	74	L I
12/04/31 12/06/91	Barry Florida A&M %	N	69	02 80	YY I	01/23/93			46	87	L
					L	01/28/93	College of Charleston		73	6 <i>1</i> 75	L
12/07/91	Southern %	N	92	118	L		Webber (OT)	H			L
12/10/91	Nova Southeastern		65	59	W	01/30/93	Fl. International	A	51	67	L
12/14/91	Morris Brown #	H	94	93	W	02/03/93	Memphis	A	46	96	L
12/15/91	Winston-Salem(DT) #		87	85	W	02/06/93	Central Florida	H	80	91	L
12/17/91	Hannibal-LaGrange	H	94	59	W	02/08/93	Barry	A	54	89	L
12/19/91	Barry	Α	59	85	L	02/13/93	Troy	A	97	122	L
01/02/92	Rensselaer Tech S	ß H	68	63	W	02/15/93	Central State	Н	73	66	W
01/04/92	Pace \$	Н	52	65	L	02/17/93	Georgia State	A	70	89	L
01/09/92	Florida Tech	Н	58	71	L	02/20/93	Tulane	A	62	87	L
01/14/92	St. Leo	A	78	80	L	02/24/93	Iowa State	A	46	89	L
01/25/92	College of Charleston	Α	65	77	L						
01/28/92	Florida Memorial	Н	77	66	W	~W. Palm Beach A	uditorum (W. Palm I	Beach, FL)	)		
02/04/92	St. Thomas (FL)	Н	69	77	L	%lona Holiday Tou	ırnament (New Rocl	nelle, NY)			
02/05/92	Florida Tech	Α	69	87	L	•	day Classic (Melbou				
02/08/92	Central State	Н	71	82	Ī		,	. ,			
02/10/92	Fl. International	A	59	79	Ī	1993-94 (3-2	24\				
02/15/92	UT-Pan American		66	67	W+	Date 0 2	•	ı	PF	PA	W/L
02/18/92	Tampa	H	87	81	W	11/26/93	Opponent Miami	L A	53	85	W/L
02/20/92	Central Wesleyan		68	64	W			A			L
02/22/92	Queens College	A	70	89	'' 	11/29/93	Nova Southeastern	H	75 50	82	L
03/01/92	St. Leo	H	99	91	W	12/01/93	Florida State	A	59	110	L
03/03/92	_	H	69	68	W	12/03/93	South Florida	A	69	89	L
	Tampa					12/11/93	Jacksonville	A	73	105	L
03/07/92	Dist. Of Columbia	П	74	71	W	12/14/93	Stetson	A	78	94	Ļ
0/0	. /T II I					12/15/93	Central Florida	A	74	100	L
	ssic (Tallahassee, F		FL\			12/18/93	Bradley	A	46	71	L
	ıwl Tournament (Bo		FL)			12/20/93	Detroit Mercy	A	73	83	L
\$FAU Holiday Tour	rnament (Boca Rato	ın, FL)				12/28/93	Virginia Tech	H	87	115	L
						12/30/93	Navy	Н	72	85	L
1992-93 (3-25	5)					01/04/94	Miami	Н	62	79	L
Date	Opponent	L	PF	PA	W/L	01/08/94	Centenary	Н	81	96	L
12/01/92	St. Thomas (FL)	Н	60	64	L	01/11/94	Fl. International	Н	70	72	L
12/05/92	Barry	Н	80	82	L	01/14/94	Fl. International	A	70	91	L
12/08/92	Central Florida	Α	62	79	L	01/19/94	Central Florida	Н	59	79	L
12/12/92	Florida Tech	Н	74	85	L	01/22/94	Georgia State	A	57	92	L
						, <del>_</del> .		-			_

Date	Opponent	L	PF	PA	W/L	Date	Opponent	L	PF	PA	W/L
01/26/94	lowa State	A	54	86	L	12/10/95	SIU-Carbondale	Α	64	66	1
01/27/94	Tulane	Н	62	80	Ī	12/16/95	South Florida	A	55	56	Ĺ
02/03/94	Centenary	A	77	88	Ī	12/18/95	Winthrop	H	95	73	W
02/04/94	Auburn	A	78	91	Ī	12/20/95	Miami	A	51	61	Ĺ
02/07/94	Stetson (OT)	H	82	78	W	01/02/96	Columbia	H	70	58	W
02/14/94	West Virginia	A	62	77	i'	01/04/96	Centenary (20T) *		75 75	76	ï
02/15/94	Duquesne	Ä	71	82	Ī	01/06/96	SE Louisiana *	H	69	72	Ī
02/20/94	Georgia State	Ĥ	78	76	W	01/11/96	Mercer *	A	67	59	W
02/28/94	N. Carolina St.	A	75 75	71 71	W	01/15/96	Georgia State *	A	60	62	"
03/01/94	UNC-Wilmington	A	66	84	Ľ	01/18/96	Coll. Of Charleston*		58	61	L I
00/01/04	unc-willington	н	ш	U <del>"I</del>	L	01/20/96	Campbell *	H	69	75	Ī
1994-95 (9-	12)					01/26/96	Central Florida *	A	68	79	ī
Date	Opponent	1	PF	PA	W/L	01/27/96	Stetson *	A	76	84	Ĺ
11/25/94	Winthrop	Н	92	67	W	02/01/96	Fl. International *	Н	84	61	W
11/28/94	Williami Miami	A	52 59	76	YY I	02/03/96	Jacksonville St. *	H	91	72	W
	Miailii Florida State		63	70 101	L	02/05/96	Samford (OT) *	H	66	70	ï
12/03/94		A		101 76	L	02/10/96	Fl. International *	A	64	76	Ī
12/17/94	Bradley	A	45 CC		L	02/13/96	St. Louis	Ā	55	65	l
12/21/94	Navy	A	66 co	83	L	02/15/96	Campbell *	A	66	68	Ī
01/02/95	Carnegie Mellon	H	68	66 84	W	02/17/96	Coll. Of Charleston	A	50	72	L I
01/04/95	Georgia State	H	65 77	61	W	02/1// 30	Tulane	H	64	72 79	Ĺ
01/07/95	Tulane	A	74	86	L	02/20/30	Stetson *	H	83	73 72	W
01/09/95	Central Florida	A	62	68	L	02/24/96	Stetson Central Florida *	H	88 oo	72 71	W
01/12/95	Stetson	H	73	66	W	UZ/ Z4/ 30	Ceutral Lincina	П	00	/1	VV
01/14/95	Winthrop	A	80	72	W	** □ □					
01/16/95	Mississippi	A	49	77	L	*A-Sun regular sı	28SON				
01/19/95	Georgetown	A	55	70	Ĺ						
01/21/95	South Florida	A	70	84	Ĺ	1996-97 (16	5-11, 11-5/3rd	d E)			
01/24/95	Fl. International	Н	48	61	Ĺ	Date	Opponent	L	PF	PA	W/L
01/30/95	Georgia State	A	63	82	L	11/22/96	N.C. State	Α	53	68	L
02/02/95	Mercer	Н	69	66	W	11/24/96	Miami	Α	74	83	L
02/04/95	Virginia Tech	A	35	79	L	11/27/96	Hofstra	Н	61	65	L
02/08/95	Stetson	A	65	63	W	11/30/96	Thomas College	Н	91	67	W
02/10/95	Jacksonville	Н	59	81	L	12/02/96	Florida State	A	56	93	Ï
02/13/95	Mercer	A	58	95	L	12/04/96	South Florida	A	68	76	Ī
02/16/95	Nova Southeastern	H	75	53	W	12/14/96	Robert Morris	A	59	58	W
02/20/95	Fl. International	A	60	63	L	12/28/96	Lehigh	H	96	72	W
02/22/95	Central Florida	Н	64	75	L	12/30/96	Fordham	H	69	65	W
02/26/95	Duquesne	A	47	74	L	01/02/97	Centenary *	H	85	65	W
03/02/95	Miami	Н	70	80	L	01/04/97	SE Louisiana *	A	76	62	W
03/04/95	WiscMilwaukee	Н	68	59	W	01/06/97	Winthrop	Λ	72	79	,, 
						01/09/97	Mercer *	Ĥ	81	64	W
1995-96 (9-	18, 5-11/6th	E)				01/11/97	Georgia State *	H	81	67	W
Date Date	Opponent	<b>-,</b>	PF	PA	W/L	01/16/97	Coll. Of Charleston *		64	72	'' 
11/27/95	Miami	Н	56	76		01/18/97	Campbell *	Ā	55	61	Ī
11/30/95	Jacksonville	٨	70	88	Ī	01/23/97	Central Florida *	H	78	55	W
12/04/95	Robert Morris	H	70 71	68	W	01/25/97	Stetson *	H	70 72	55	W
12/04/33	Nova Southeaster		71 80	47	W	01/30/97	Stetson Fl. International*	H	72 91	88	W
17/ 00/ 37	was gonnueazter	Ш	OU	4/	YY	חוי סחי בו	ri. mternational	11	ום	00	VV

						Date	Opponent	L	PF	PA	W/L
Date	Opponent	L	PF	PA	W/L	11/18/98	Wichita State	A	85	88	L
02/01/97	Jacksonville St. *	Α	63	56	W	11/29/98	ZMU	A	61	91	L
02/03/97	Samford *	A	64	72	Ĺ	12/01/98	Oklahoma State	A	83	81	W
02/08/97	Fl. International *	A	63	73	Ī	12/05/98	South Florida	A	50	86	Ĺ
02/13/97	Campbell *	H	52	50	W	12/12/98	Bethune-Cookman		90	78	W
02/15/97	Coll. Of Charleston		60	64	Ü.	12/17/98	Ohio State	A	70	99	Ĺ
02/17/97	Nova Southeastern		68	57	W	12/19/98	IUPU-Indianapolis		86	98	Ĺ
02/20/97	Stetson *	A	62	60	W	12/28/98	Richmond	A	65	76	Ī
02/22/97	Central Florida *	A	81	56	W	01/02/99	Georgia State (OT) *		97	90	W
UZ/ ZZ/ U/		^	UI	00	"	01/04/99	Campbell *	H	70	72	Ľ
*A-Sun regular s	rosenn					01/07/99	Georgia State *	A	70 70	87	Ĺ
A dull regular s	202011					01/09/99	Campbell *	A	70 70	86	Ĺ
1007.09/5	22 E 11/E+b	<b>E</b> \				01/14/99	Stetson *	H	57	73	Ī
-	-22, 5-11/5th	<b>-</b> )	пг	ПА	W /I	01/16/99	Jacksonville *	H	88	80	W
Date	Opponent	L	PF	PA	W/L	01/20/99	Central Florida *	H	72	82	L
11/16/97	Miami	A	47	69	L	01/25/99		A	65	67	L
11/19/97	Boston College	A	53	71	L	01/30/99	Centenary * Samford (OT) *		73	80	L
11/22/97	South Florida	H	61	81	L			A	73 73		L
11/24/97	Richmond	Н	50	81	L	02/01/99	Jacksonville State *			84	L
11/29/97	ZMU	H	54	62	L	02/06/99	Mercer *	H	83	92	L
12/02/97	Florida State	A	52	90	L	02/08/99	Tray (OT) *	H	86	93	L
12/11/97	Fordham	A	58	69	L	02/10/99	Jacksonville *	A	46	57	L
12/13/97	Hofstra	A	62	71	L	02/13/99	Centenary *	H	56	55	W
12/20/97	Oklahoma	A	65	91	L	02/18/99	Stetson *	A	61	87	L
12/28/97	Minnesota	A	45	95	L	02/20/99	Central Florida *	A	57	84	L
01/03/98	Samford *	Н	60	54	W						
01/05/98	Jacksonville St*	Н	77	71	W	*A-Sun regular se	eason				
01/07/98	Mercer *	A	56	55	W	1999-00 (2-	28, 0-18/10tł	۱)			
01/10/98	Georgia State *	Н	54	77	L	Date	Opponent	L	PF	PA	W/L
01/15/98	Campbell *	A	70	63	W	11/22/99	Syracuse	A	79	105	L
01/17/98	Coll. Of Charleston*	· A	56	74	L	11/24/99	Bethune-Cookman	A	60	90	L
01/24/98	Fl. International *	Н	84	116	L	12/01/99	Nova Southeastern	Н	67	63	W
01/29/98	Stetson *	Н	57	60	Ĺ	12/04/99	Mercer *	Н	73	92	L
01/31/98	Central Florida *	Н	72	81	L	12/13/99	South Florida	Н	80	109	L
02/05/98	Central Florida *	A	67	88	L	12/16/99	Fresno State	A	80	98	L
02/07/98	Stetson *	A	61	81	L	12/20/99	Hawaii %	A	60	87	L
02/12/98	Coll. Of Charleston*		49	72	L	12/21/99	Creighton %	N	46	66	L
02/14/98	Campbell *	Н	83	73	W	12/22/99	Western Illinois %		53	73	L
02/16/98	Fl. International *	A	73	98	Ï	12/27/99	Miami	A	52	89	Ī
02/19/98	Troy *	A	64	92	Ī	01/04/00	Troy *	Н	51	77	Ī
02/21/98	Centenary *	A	76	88	Ī	01/08/00	Jacksonville St. *	A	46	68	Ī
02/28/98	IUPU-Indianapolis		65	85	-	01/10/00	Samford *	A	46	90	Ī
02/20/00	ioi o ilidialiapolio		00	00	<b>L</b>	01/13/00	Campbell *	H	61	72	ī
*A-Sun regular s	noscor					01/15/00	Georgia State *	H	67	89	Ī
A GAILLEYUIDI S	1040011					01/20/00	Stetson *	A	56	76	Ī
								Λ			L
1000_00 / C 7	N 2-12/11+L1					N1/77/NN	.larkennvilla *	٨	63	27	1
	20, <b>3-13/11th)</b>	ı	NE	ПЛ	W /I	01/22/00 01/26/00	Jacksonville * Central Florida *	A H	63 68	82 84	L
Date	Opponent	L	PF	PA	W/L	01/26/00	Central Florida *	Н	68	84	L L
	_	L H H	PF 73 88	PA 97 80	W/L L W						L L L

						Date	Opponent	L	PF	PA	W/L
Date	Opponent	L	PF	PA	W/L	03/01/01	Georgia State ^	Α	57	96	L
02/05/00	Central Florida *	A	59	86	L						
02/10/00	Tray *	A	66	88	L	%FIU Thanksgi	ving Shootout (Miami,	FL)			
02/12/00	Mercer *	A	57	58	L	_	Holiday Shootout (San		PR)		
02/17/00	Samford *	Н	56	75	L	*A-Sun regulai	•		•		
02/19/00	Jacksonville St. *	Н	61	71	1	_	ament (Atlanta, GA)				
02/22/00	UNLV	A	60	81	Ĺ		(=,,				
02/24/00	Georgia State *	A	62	86	Ī	2001-02 (	19-12, 13-7/3r	۹)			
02/26/00	Campbell *	A	62	75	Ĺ	2001-02 <b>(</b> Date	Opponent	u,	PF	PA	W/L
03/01/00	Stetson ^	N	66	56	W	11/17/01	uppuneni Hofstra	L A	65	67	
03/02/00	Georgia State ^	N	54	77	Ü.			A		73	L
00/ 02/ 00	ocoi gia otate	11	т	11	L	11/20/01	St. Mary's (MD)	Н	107		W
%Nike Festival	(Hanalulu HI)					11/26/01	Miami	A	48	74	L
*A-Sun regular						11/29/01	Stetson *	Н	82	71	W
	r season ment (Jacksonville, FL	١				12/01/01	Central Florida *	H	78	66	W
A-9011 LOULIIG	IIIIEIIL (Jäcksullville, FL	.)				12/04/01	Liberty	A	91	80	W
						12/08/01	VCU (20T)	H	84	88	L
-	7-24, 5-13/9th	)				12/17/01	Samford * (OT)	A	66	68	L
Date	Opponent	L	PF	PA	W/L	12/19/01	Jacksonville St.*	A	74	71	W
11/18/00	Miami	Н	59	76	L	12/27/01	Drake	H	79	71	W
11/21/00	Hofstra	H	67	87	L	01/02/02	Jacksonville *	Н	58	73	L
11/24/00	UW-Milwaukee %	N	60	78	L	01/05/02	Georgia State *	Н	90	77	W
11/25/00	Fl. International 9	ńΑ	86	81	W	01/07/02	Campbell *	Н	77	60	W
11/27/00	Florida	A	42	100	L	01/10/02	Mercer *	Α	94	73	W
11/30/00	San Diego State	A	57	90	L	01/12/02	Tray * (20T)	Α	100	107	L
12/02/00	Troy *	A	85	82	W	01/16/02	Birmingham-Souther	n A	59	65	L
12/09/00	VCÚ	Α	57	70	L	01/19/02	Belmont *	Н	69	66	W
12/18/00	Birmingham-Souther	n H	68	95	L	01/22/02	Central Florida *	Α	56	62	L
12/20/00	Clemson #	N	81	94	Ī	01/28/02	Belmont *	A	80	78	W
12/21/00	Youngstown State 7		53	72	Ī	02/02/02	Troy *	H	67	66	W
12/22/00	American (PR) #	A	60	77	Ī	02/04/02	Mercer *	H	72	71	W
01/03/01	Mercer *	A	78	77	W	02/07/02	Campbell *	A	87	92	Ï
01/06/01	Samford *	H	43	66	i'	02/09/02	Georgia State *	Ä	71	76	Ĺ
01/08/01	Jacksonville St.*	H	102	89	W	02/14/02	Jacksonville St.*	Ĥ	71 78	68	W
01/11/01	Georgia State *	A	77	96	ı'	02/16/02	Samford *	H	50	68	Ľ
01/13/01	Campbell *	A	70	72	L I	02/21/02	Jacksonville *	A	76	72	W
01/18/01	Jacksonville *	H	71	62	W	02/23/02	Stetson *	A	70 77	74	W
01/20/01	Stetson *	H	73	85	ı,	02/28/02	Jacksonville ^	N	59	50	W
01/23/01	Central Florida *	A	73 79	89 0J	L	03/01/02	Jacksonville St.^	N	55	47	W
			75 55	00 71	L				76		
01/27/01	Jacksonville *	A			L	03/02/02	Georgia State ^	N		75	W
01/29/01	Stetson *	A	80	92	L	03/14/02	Alabama !	N	78	86	L
02/03/01	Central Florida *	H	62	55 70	W	** "					
02/08/01	Mercer *	H	69	70	L	*A-Sun regular					
02/10/01	Troy *	H	76	96	L		ment (Orlando, FL)				
02/15/01	Jacksonville St.*	A	70	79	L	!NCAA Tournan	nent (Greenville, SC)				
02/17/01	Samford *	A	53	86	L						
02/22/01	Campbell *	Н	80	83	L						
02/24/01	Georgia State *	Н	79	88	L						
וח/ספ/פח	PL_II ^	M	70	CE	W						

Campbell ^

02/28/01

70

N

2002-03 (7-	21, 3-13/6th	S)				Date	Opponent	L	PF	PA	W/L
Date	Opponent	Ĺ	PF	PA	W/L	01/14/04	Central Florida *	Н	52	70	L
11/16/02	Cleveland State %	ίN	71	66	W	01/17/04	Belmont	Н	68	71	L
11/18/02	Colorado State %	Α	56	81	L	01/19/04	Lipscomb	Н	90	69	W
11/19/02	IPFW %	N	93	86	W	01/25/04	Troy *	A	81	93	L
11/22/02	Drake	A	62	74	Ĺ	01/28/04	Central Florida *	A	66	75	L
11/24/02	lowa	A	52	79	Ĺ	02/02/04	Troy *	Н	68	73	L
11/27/02	Nova Southeastern		86	60	W	02/05/04	Lipscomb *	A	67	75	L
12/03/02	Miami	H	74	73	W	02/07/04	Belmont (20T) *	Α	54	57	L
12/05/02	VCU	A	72	90	Ï	02/12/04	Stetson (20T) *	Н	72	76	L
12/16/02	James Madison	A	57	71	Ī	02/14/04	Jacksonville *	Н	69	70	L
12/20/02	Liberty	A	79	84	Ī	02/19/04	Georgia State *	Α	76	90	L
12/28/02	San Diego State	A	75	91	Ī	02/21/04	Mercer *	Α	79	85	L
12/30/02	UC-Irvine	A	70	87	Ī	02/26/04	Campbell *	Н	95	80	W
01/04/03	Central Florida *	A	69	80	Ī	02/28/04	Gardner-Webb *	Н	65	67	L
01/09/03	Troy *	A	72	77	Ĺ	03/04/04	Tray ^	N	82	85	L
01/11/03	Mercer *	A	79	86	Ĺ	*A-Sun regular	season				
01/18/03	Jacksonville *	Н	63	74	Ĺ	^A-Sun Tournan	nent (Nashville, TN)				
01/20/03	Stetson *	H	71	64	W						
01/23/03	Georgia State *	Α	64	66	L	2004-05 (1	0-17, 10-10/9	th)			
01/25/03	Jacksonville St.*	Α	77	83	L	Date	Opponent	Ĺ	PF	PA	W/L
01/30/03	Samford *	Н	53	73	L	11/19/04	Fl. International	Α	62	65	L
02/01/03	Belmont *	Н	69	76	L	11/23/04	Florida	Α	47	90	L
02/04/03	Gardner-Webb *	Α	59	57	W	11/29/04	Miami (FL)	Α	68	84	L
02/07/03	Campbell *	Н	83	56	W	12/04/04	Gardner-Webb *	Н	69	76	L
02/13/03	Stetson *	Α	78	83	L	12/14/04	Campbell *	Н	82	59	W
02/15/03	Jacksonville *	Α	54	89	L	12/17/04	Nevada %	Α	46	60	L
02/20/03	Mercer *	Н	72	87	L	12/18/04	Idaho State %	N	67	71	L
02/22/03	Troy *	Н	66	76	L	12/22/04	Nevada-Las Vegas	Α	66	83	L
03/01/03	Central Florida *	Н	75	82	L	12/30/04	Colgate	Н	75	81	L
%BCA Invitationa	l					01/03/05	Mercer *	Α	104	101	W
*A-Sun regular s	eason					01/05/05	Georgia State *	Α	73	75	L
						01/09/05	Stetson *	Н	81	69	W
2003-04 (9-	19, 6-14/8th	)				01/11/05	Jacksonville *	Н	81	82	L
) Date	Opponent .	Ī	PF	PA	W/L	01/13/05	UCF *	Н	70	73	L
11/21/03	South Florida	Ā	66	79	L	01/18/05	Troy *	Н	93	99	L
11/25/03	Georgia	Α	84	99	L	01/20/05	UCF *	A	73	61	W
12/01/03	Fl. International	Н	89	87	W	01/23/05	Lipscomb *	A	66	68	L
12/06/03	Barry	Н	76	73	W	01/25/05	Belmont *	A	76	68	W
12/15/03	Gardner-Webb *	Α	95	75	W	01/29/05	Lipscomb *	Н	84	67	W
12/17/03	Campbell *	Α	99	86	W	01/31/05	Belmont *	Н	100	103	L
12/20/03	James Madison	Н	70	73	L	02/06/05	Troy *	A	82	80	W
12/27/03	Miami	Α	51	76	L	02/10/05	Jacksonville *	A	100	73	W
12/29/03	Mary Washington		101	61	W	02/12/05	Stetson *	A	81	75	W
01/03/04	Mercer *	H	90	72	W	02/17/05	Georgia State *	Н	76	80	L
01/05/04	Georgia State *	Н	76	79	L	02/19/05	Mercer *	Н	88	107	L
01/09/04	Jacksonville *	A	87	67	W	02/24/05	Campbell *	A	89	83	W
01/11/04	Stetson (OT) *	A	89	91	L	02/26/05	Gardner-Webb *	A	76	91	L
							y Classic (Reno, NV)				
						*A-Sun regular	season				

Date	Opponent	L	PF	PA	W/L	Date	Opponent	L	PF	PA	W/L
02/24/05	Campbell *	A	89	83	W	11/22/06	North Florida	A	59	44	W
02/26/05	Gardner-Webb *	A	76	91	L	11/28/06	Florida Memorial	H	94	60	W
N/ D	DI · /D NI/\					12/02/06	Norfolk State	H	77 CC	64 07	W
	Classic (Reno, NV)					12/09/06	UCF T *	A	65 01	87 07	L
*A-Sun regular s	38920N					12/13/06	Troy *	H	91	87	W
						12/19/06	North Carolina	A	52	105	L
	5-13, 14-6/3r	d)				12/23/06	Missouri-KC	H	70	61	W
Date	Opponent	L	PF	PA	W/L	12/28/06	Fl. International *	A	68	66	W
11/18/05	Colgate	A	74	78	L	12/30/06	Western Kentucky *		83	93	L
11/21/05	Northwestern	Α	59	69	L	01/04/07	New Orleans *	A	93	86	W
11/30/05	North Florida *	H	77	75	W	01/06/07	South Alabama *	A	76	101	L
12/04/05	Jacksonville (20T)		107	104	W	01/10/07	Middle Tennessee *	H	68	72	L
12/13/05	UCF	H	59	54	W	01/13/07	∐LM *	H	73	62	W
12/15/05	South Florida	A	44	62	L	01/18/07	Denver *	A	85	90	L
12/20/05	Coll. of Charleston %	N	73	90	L	01/20/07	North Texas *	A	59	76	L
12/21/05	Middle Tennessee %	N	76	90	L	01/24/07	Louisiana-Lafayette		75 75	72	W
12/29/05	Marist	H	75	84	L	01/27/07	UALR *	H	75	71	W
01/02/06	Kennesaw *	Α	73	67	W	01/31/07	Arkansas State *	A	77	84	L
01/04/06	East Tennessee *	A	61	63	L	02/03/07	Troy * (OT)	A	87	92	L
01/07/06	Mercer *	Н	91	80	W	02/06/07	Longwood	A	81	63	W
01/09/06	Stetson *	Н	77	62	W	02/10/07	FIU *	H	85	78	W
01/15/06	Gardner-Webb *	A	72	51	W	02/14/07	Western Kentucky *		78	73	W
01/17/06	Campbell *	Α	97	88	W	02/17/07	New Orleans *	Н	98	77	W
01/22/06	Belmont *	Н	66	59	W	02/21/07	South Alabama *	Н	79	69	W
01/24/06	Lipscomb *	Н	50	66	L	02/24/07	Middle Tennessee *		59	79	L
01/27/06	Belmont *	A	82	92	L	02/28/07	FIU (OT)\$	Н	91	88	W
01/29/06	Lipscomb *	Α	71	88	L	03/04/07	Western Kentucky \$	N	81	86	L
02/02/06	Campbell *	Н	95	90	W						
02/04/06	Gardner-Webb *	H	77	63	W	* Sun Belt regu					
02/07/06	Mercer *	Α	73	74	L	\$ Sun Be.t Toui	rnament (Lafayette, LA	)			
02/12/06	Stetson *	A	49	56	L						
02/16/06	East Tennessee *	Н	93	87	W						
02/18/06	Kennesaw *	Н	81	62	W						
02/23/06	North Florida *	A	74	53	W						
02/25/06	Jacksonville *	A	85	76	W						
03/02/06	Stetson ^	N	44	54	L						

<sup>\*</sup> A-Sun regular season

# 2006-07 (16-15, 10-8/3rd E)

Date	Opponent	L	PF	PA	W/L
11/10/06	Oklahoma State	Α	50	95	L
11/13/06	Missouri-KC	Α	70	85	L
11/17/06	Old Dominion	Α	55	70	L
11/19/06	Marist	Α	67	83	- 1

<sup>%</sup> Billy Minardi Classic (Louisville, KY)

<sup>\$</sup> A-Sun Tournament (Johnson City, TN)

Date 02/24/05	Opponent Campbell *	L A	PF 89	PA 83	W/L W	Date 11/22/06	Opponent North Florida	L A	PF 59	PA 44	W/L W
02/26/05	Gardner-Webb *	A	76	91	L	11/28/06 12/02/06	Florida Memorial Norfolk State	H H	94 77	60 64	W W
% Dodge Holiday	Classic (Reno, NV)					12/09/06	UCF	A	65	87	Ľ
*A-Sun regular s						12/13/06	Troy *	H	91	87	W
						12/19/06	North Carolina	A	52	105	L
2005-06 (15	5-13, 14-6/3r	d)				12/23/06	Missouri-KC	Н	70	61	W
Date	Opponent	L	PF	PA	W/L	12/28/06	Fl. International *	A	68	66	W
11/18/05	Colgate	Α	74	78	L	12/30/06	Western Kentucky *	' H	83	93	L
11/21/05	Northwestern	Α	59	69	L	01/04/07	New Orleans *	A	93	86	W
11/30/05	North Florida *	Н	77	75	W	01/06/07	South Alabama *	A	76	101	Ļ
12/04/05	Jacksonville (20T)	* H	107	104	W	01/10/07	Middle Tennessee *		68	72	L
12/13/05	UCF	Н	59	54	W	01/13/07	ULM *	H	73	62	W
12/15/05	South Florida	A	44	62	L	01/18/07	Denver *	A	85	90	L
12/20/05	Coll. of Charleston %	N	73	90	L	01/20/07	North Texas *	A	59	76	L
12/21/05	Middle Tennessee %	N	76	90	L	01/24/07	Louisiana-Lafayette		75 75	72	W
12/29/05	Marist	Н	75	84	L	01/27/07	UALR *	H	75 77	71	W
01/02/06	Kennesaw *	A	73	67	W	01/31/07	Arkansas State *	A	77	84	Ĺ
01/04/06	East Tennessee *	A	61	63	L	02/03/07	Troy * (0T)	A	87	92	L
01/07/06	Mercer *	H	91	80	W	02/06/07	Longwood	A	81 nc	63 70	W
01/09/06	Stetson *	H	77	62	W	02/10/07	FIU*	H : A	85 70	78 73	W
01/15/06	Gardner-Webb *	A	72	51	W	02/14/07	Western Kentucky *		78 98	73 77	W
01/17/06	Campbell *	A	97	88	W	02/17/07 02/21/07	New Orleans *	H H	56 79	7 <i>1</i> 69	W W
01/22/06	Belmont *	H	66	59	W		South Alabama *		79 59	79	
01/24/06	Lipscomb *	H	50	66	L	02/24/07 02/28/07	Middle Tennessee * FIU (OT)\$		33 91	75 88	L W
01/27/06	Belmont *	A	82	92	L	03/04/07		H	31 81	oo 86	VV I
01/29/06	Lipscomb *	A	71	88	<u></u>	U3/ U4/ U/	Western Kentucky \$	ı IV	ΔΙ	00	L
02/02/06	Campbell *	H	95	90	W	* Sun Belt regular					
02/04/06	Gardner-Webb *	Н	77	63	W		r season ament (Lafayette, LA	.)			
02/07/06	Mercer *	A	73	74	L	ֆ ՉՈՍ DEIT IONIJIE	illelli (Lalayelle, LF	1)			
02/12/06	Stetson *	A	49	56	L						
02/16/06	East Tennessee *	H	93	87	W	2007 00/15 0	ר"ב/ טוי ם ו				
02/18/06	Kennesaw *	H	81	62	W	2007-08(15-8			пг	ПА	W /I
02/23/06	North Florida *	A	74	53	W	Date	Opponent	L	PF CO	PA	W/L
02/25/06	Jacksonville *	A	85 44	76 54	W	11/09/07	Rhode Island	A	63 62	90 co	L
03/02/06	Stetson ^	N	44	54	L	11/12/07	Boston College	A N	62 68	68 62	L W
* / С						11/16/07 11/17/07	Stetson South Florida	N N	69	02 100	W L
* A-Sun regular s		`\				11/18/07	South Florida Cleveland State	N N	66	76	L
•	assic (Louisville, KY					11/26/07	NWKC		66	70 77	L
Φ A-9nu inni.uam	ent (Johnson City, 1	N)				11/28/07	umku Kansas	A A	49	87	L
2006 07 /4/	. 45 40 0/2	-I\				12/01/07	McNeese State	Н	43 64	67 59	L
-	5-15, 10-8/3r	a E)	D.C.		W 71	12/01/07	Fl. Gulf Coast	H	69	55	W
Date u vo voc	Opponent	L	PF CD	PA	W/L	12/06/07	North Florida	H	70	64	W
11/10/06	Oklahoma State	A	50	95 or	L	12/10/07	Arkansas State	A	70 90	93	L
11/13/06	Missouri-KC	A	70	85 70	L	12/23/07	Monmouth	A	62	57	W
11/17/06	Old Dominion	A	55 C7	70	L	12/23/07	LaLafayette	A	52	71	L
11/19/06	Marist	A	67	83	L	1L/ LJ/ U/	LaLaidyelle	н	uL	/1	L

Date	Opponent	L	PF	PA	W/L	Date	Opponent	L	PF	PA	W/L
01/02/08	S. Alabama*	Н	66	55	L	1/24/09	Arkansas State*	A	60	62	L
01/05/08	FIU*	Α	58	69	L	1/29/09	UALR*	Α	59	66	L
01/09/08	Middle Tennessee	* A	57	61	L	1/31/09	Louisiana-Lafayette*	Н	63	47	W
01/12/08	Troy*	Н	93	88	W	2/5/09	New Orleans*	Α	68	75	L
01/16/08	Western Kentucky	* A	62	80	L	2/7/09	Troy*	Н	63	78	L
01/19/08	North Texas*	Н	86	81	W	2/12/09	Denver*	Н	67	61	W
01/24/08	Denver* (OT)	Н	70	68	W	2/14/09	South Alabama*	A	70	91	L
01/27/08	UALR*	A	76	80	L	2/18/09	Savannah State	Α	66	79	L
01/30/08	New Orleans*	Н	82	72	W	2/21/09	Middle Tennessee'	* H	68	74	L
02/02/08	Savannah State	Н	94	68	W	2/26/09	Western Kentucky		67	87	L
02/06/08	ULM*	A	77	72	W	2/28/09	FIU*	A	53	80	Ī
02/09/08	Arkansas State*	H	87	81	W	3/4/09	North Texas!	A	73	79	Ī
02/11/08	Longwood	H	93	69	W						
02/16/08	South Alabama*	A	74	91	Ï	# Pre-Season	NIT				
02/20/08	FIU*	H	66	72	Ī	* Sun Belt regi					
02/23/08	Middle Tennessee		75	67	W	_	rnament (Denton, TX)				
02/27/08	Troy*	A	99	93	W	. Jan Jon Tou	mamone (Banton, 17.)				
03/01/08	Western Kentucky		78	88	ï	2009-10(1	14-16, 10-8/4th	1			
03/05/08	FIU!	H	91	64	W	Date	Opponent	' <b>/</b>	PF	PA	W/L
03/09/08	UALR&	N	60	66	ï	11/13/09	Florida Tech	Н	86	69	W/L
	Exempt Tournamen				_	11/16/09	SE Louisiana	A	77	90	Ľ
* Sun Belt regula		. (6161111	Wilkob bii	20010/		11/21/09	American		81	69	W
_	iment (Boca Raton,	Fla )				11/23/09	Manhattan	A	66	03 73	VV I
	ament (Mobile, Ala.)	,				11/23/03	USF	Α	58	73 78	L
	inicite (Mobile, Ma.)							A	30 81	76 65	W
2008-00/6	26, 2-16/6th	١				11/30/09 12/10/09	Albany W (201)	H H	oi 106	99	W
2008-09 (0- Date	Opponent	/ 	PF	PA	W/L	12/10/03	Warner (30T)		74	33 81	YY I
11/14/08	upponent Monmouth	H	72	69	W/L	12/14/09	Louisiana-Lafayette* New Orleans*	A	66	48	W
11/17/08	Arizona#	A	62	75	YY I	12/19/09	Miami#	A N	69	40 87	VV I
11/18/08	Arizulia# Santa Clara#	A N	65	73 61	W	12/13/03	_		60	07 77	L
11/22/08	NWKC 291119 C191.9#	H	77	59		12/23/03	Georgia Manuland	A	59	77 72	L
		Π	60	76	W		Maryland	A H	63		L
11/24/08	Davidson#	A N			L	12/29/09	Hofstra			67 oc	L
11/25/08	James Madison#	N	64 CD	81 70	L	01/02/10	S. Alabama* (OT)	Н	93 83	96 co	L
11/28/08	McNeese State	A A	68 68	72	L	01/07/10	Troy*	H		69 C1	L \\/
12/01/08	Fl. Gulf Coast	A	55	60	L W	01/09/10	ULM*	A	74	61 70	W
12/13/08	SE Louisiana *	H	72 FF	58 cc	W	01/14/10	W. Kentucky*	A	72 C1	79 CD	L \\/
12/16/08	Denver*	H	55 07	66 04	L	01/16/10	Mid. Tennessee*	A	61 77	60	W
12/18/08	Troy*	A	87	94	L	01/21/10	UALR*	H	77 70	74	W
12/22/08	UAB	A	43	76	L	01/23/10	Arkansas State*	H	78 70	63	L
12/27/08	Kentucky	A	69	76	L	01/28/10	S. Alabama*	A	70	59	W
1/1/09	S. Alabama*	Н	69	74	L	01/30/10	FIU*	H	106	88	W
1/5/09	Miami	A * A	69	85	L	02/04/10	N.Texas*	A	69	86	L
1/8/09	Middle Tennessee		57 57	59	L	02/06/10	Denver*	A	53	63	L
1/10/09	Western Kentucky		57 50	78 50	L	02/11/10	Louisiana-Lafayette*	Н	76	72	W
1/15/09	FIU*	H	53	58	L	02/18/10	FIU*	A	77	71	W
1/17/09	North Texas*	A	60	69 07	L	02/20/10	Troy*	A	80	86	L
1/22/09	ULM*	Н	88	94	L	02/25/10	Western Kentucky*	Н	69	78	L

Date	Opponent	L	PF	PA	W/L	2011-12 (	11-19, 7-9 Sun	Belt)	ı		
02/27/10	Mid. Tennessee*	A	57	66	L	Date	Opponent	L	PF	PA	W/L
03/06/10	S. Alabama!	N	51	52	L	11/12/11	Portland!	N	65	70	L
						11/13/11	Washington!	A	71	77	L
_	llassic (Sunrise, FL)					11/14/11	Georgia St.!	N	84	77	W
* Sun Belt regula						11/16/11	American	A	56	62	L
! Sun Belt Tourn	ament (Hot Springs,	Ark.)				11/19/11	George Mason(OT)	) H	80	75	W
						11/22/11	Hofstra	A	62	60	W
2010-11 (2	1-11, 13-3/1s	t)				11/26/11	USF	A	55	68	L
Date	Opponent	L	PF	PA	W/L	11/30/11	Kansas	A	54	77	L
11/12/10	UC-Davis!	N	70	63	W	12/10/11	Warner	Н	98	70	W
11/13/10	UW-Milwaukee!	N	85	76	W	12/13/11	Mississippi St.	A	68	75	L
11/14/10	Portland!	A	75	89	L	12/17/11	Miami# (20T)	N	90	93	L
11/17/10	Warner	Н	88	58	W	12/22/11	Harvard	A	51	63	L
11/20/10	American	Н	72	82	L	12/28/11	Siena	Н	60	67	L
11/23/10	Florida	A	66	79	L	12/31/11	Louisiana-Lafayette*	A	55	67	L
11/27/10	George Mason	A	51	66	L	1/5/12	∐LM*	Н	58	30	W
11/30/10	Mississippi St.	A	61	59	W	1/7/12	UALR*	A	38	40	L
12/4/10	USF	Н	50	42	W	1/9/12	Arkansas St.*	A	58	50	W
12/11/10	Hofstra	A	63	59	W	1/14/12	Middle Tenn.*	Н	54	67	L
12/13/10	Siena	A	69	72	L	1/19/12	Troy*	A	88	67	W
12/16/10	Troy (OT)	A	82	77	W	1/21/12	FIU*	A	66	64	W
12/19/10	∐LM*	A	60	58	W	1/26/12	Western Kentucky*	Н	67	66	W
12/22/10	DePaul	A	62	71	L	2/2/12	South Alabama*	A	56	65	L
1/3/11	Fl. Memorial	Н	94	76	W	2/4/12	FIU*	Н	56	76	L
1/6/11	S. Alabama*	Н	65	57	W	2/9/12	Denver*	Н	72	71	W
1/8/11	Arkansas St*	Н	61	57	W	2/11/12	North Texas*(20T	) H	86	81	W
1/11/11	Manhattan	Н	57	50	W	2/16/12	Western Kentucky*	A	57	64	L
1/13/11	Mid. Tennessee*	A	71	61	W	2/18/12	Middle Tenn.*	A	59	72	L
1/15/11	W. Kentucky*	A	78	73	W	2/23/12	South Alabama*(OT)	Н	76	79	L
1/22/11	UALR*	Н	88	71	W	2/25/12	Tray*	Н	82	83	L
1/27/11	Mid. Tennessee*	Н	62	51	W	3/3/12	Arkansas State*	N	55	70	L
1/29/11	W. Kentucky*	Н	53	57	L						
2/3/11	N. Texas*	A	72	55	W		Classic (Seattle, WA)				
2/5/11	FIU*	Н	73	72	W	_	l Classic (Sunrise, FL)				
2/10/11	Denver*	A	42	69	L	@Sun Belt Cor	rference (Hot Springs, .	AR)			
2/12/11	LaLafayette*	Н	64	72	L						
2/19/11	FIU*(OT)	A	80	78	W						
2/24/11	Tray*	H	77	60	W						
2/27/11	S. Alabama*	A	74	64	W						
3/6/11	North Texas®	N	64	78	L						
3/16/11	Miami#	N	62	85	L						

<sup>!</sup>Athletes in Action Classic (Portland, OR) @Sun Belt Conference (Hot Springs, AR) # Postseason NIT (Coral Gables, FL)

# **FAU Arena Records**

#### Team

#### **Points**

FAU – 107 (2x) vs. Jacksonville (12/4/05) Opponent – 116 vs. Florida International (1/24/98)

#### Field Goals Made

FAU - 48 vs. St. Mary's (11/20/01) Opponent - 39 vs. USF (12/13/99)

# Field Goal Attempts

FAU - 82 vs. St. Mary's (11/20/01) Opponent - 89 Warner (12/10/09)

## Three-Point Field Goals Made

FAU - 18 vs. Campbell (2/26/04) Opponent - 16 (2x) , last Troy (3/4/04)

## Three-Point Field Goal Attempts

FAU - 39 vs. Campbell (2/26/04) Opponent - 43, Troy (1/12/08)

#### Free Throws Made

FAU - 44 vs. Warner (12/10/09) Opponent - 45, ULM (1/22/09), S. Alabama (1/2/09)

#### Free Throw Attempts

FAU - 58 vs. Warner (12/10/09) Opponent - 45 vs. ULM (1/22/09)/ South Alabama (1/2/10)

#### Rebounds

FAU - 56 vs. St. Mary's (11/20/01) Opponent - 61 Warner (12/10/09)

#### Assists

FAU - 31 vs. Mary Washington (12/29/03) Opponent - 29, USF (12/13/99)

#### Steals

FAU - 18 vs. Nova Southeastern (11/27/02) Opponent - 23, USF (12/13/99)

#### **Blocks**

FAU - 12 vs. Florida Memorial (1/3/11) Opponent - 10, Miami (11/18/00)

#### Individual

#### **Pnints**

FAU – 39 by Earnest Crumbley vs. Cambpell (2/26/04)

Opponent - 35 by Carlos Knox, IUPUI (2/28/98)

#### Field Goals Made

FAU – 13 (3x) by Carlos Monroe vs. Florida Memorial (11/28/06)

Opponent – 12 by Marvin Augustin, Jacksonville (1/31/00)

## Field Goal Attempts

FAU - 23 (2x) by Jeff Cowans vs. Troy (2/22/03)

Opponent – 24 by Dorell Henderson, Warner (12/10/09)

#### Three-Point Field Goals Made

FAU – 8 by Paul Graham III vs. Troy (2/7/09) 8 by Earnest Crumbley vs. Miami (12/3/02) Opponent – 9 by Adam Fellers, Campbell (1/13/00)

## **Three-Point Field Goal Attempts**

FAU - 18 by Earnest Crumbley vs. Campbell (2/26/04)

Opponent - 16 by Eric Smith, Campbell (2/2/06)

#### Free Throws Made

FAU – 16 by James Turner vs. Florida International (1/24/98)/ Raymond Taylor vs. Warner (12/10/09)

Opponent – 15 by Dorell Henderson Warner (12/10/09)

# Free Throw Attempts

FAU – 20 by James Turner vs. Florida International (1/24/98)

Opponent – 19 by Dorell Henderson Warner (12/10/09)

#### Rebounds

FAU – 23 by Mike Bell vs. Stetson (2/12/04) Opponent – 22 by Rashad Jones-Jennings, UALR (1/27/07)

#### **Assists**

FAU – 16 by Alex Tucker vs. FIU (1/30/10) 13 by Raymond Taylor vs. South Alabama (1/2/10)

Opponent – 12 by Kevin Kanaskie, Middle Tennessee (1/10/07)

#### Steals

FAU – 7 by Kahleaf Watson vs. Georgia State (2/17/05)

Opponent – 9 by Kotkenya Cullins, St. Thomas (11/16/98)

#### **Blocks**

FAU - 8 by Wes Edwards vs. Nova Southeastern (11/27/02)

Opponent – 8 by Kleon Penn, McNeese State (12/1/07)

# Largest Crowds (since 2008-09)

2,961 2/5/11 vs. FIU
2,916 1/30/10 vs. FIU
2,854 11/19/11 vs. George Mason
2,854 2/4/12 vs. FIU
2,804 2/25/12 vs. Troy
2,743 1/29/11 vs. Western Kentucky
2,590 1/14/12 vs. Middle Tennessee
2,334 1/22/11 vs. UALR
2,143 2/12/11 vs. Louisiana-Lafayette

# **HEAD COACH RECORDS**

Lonnie Williams (1988-89)

9-19

Tim Loomis (1989-94)

68-97

Kevin Billerman (1995-99)

36-71

Sidney Green (1999-2005)

54-171

Matt Doherty (2005-06)

15-13

Rex Walters (2006-08)

31-33

Mike Jarvis (2009-pres.)

52-72

# Florida Atlantic Men's Basketball Yearly Leaders

(at least Year 1988-89 1988-90 1990-91 1991-92 1992-93 1993-94 1994-95 1995-96 1996-97 1997-98 1999-00 2000-01 2001-02 2002-03 2003-04 2004-05 2005-06 2006-07 2007-08 2008-09 2000-11 2010-11	Shane Taylor Dexter Hill Elvin Hazell Michael Harvey Craig Buchanan Craig Buchanan Cedric Peoples Damon Arnette Damon Arnette Marques Williams	e) Pct. .534 .617 .568 .500 .519 .456 .474 .446 .563 .424 .472 .459 .470 .533 .429 .497 .485 .532 .597 .519 .565 .493
Free Thi	ow Percentage	
(at least Year 1988-89 1988-90 1990-91 1991-92 1992-93 1993-94 1994-95 1995-96 1996-97 1997-98 1999-00 2000-01 2001-02 2003-04 2004-05 2005-06 2006-07 2007-08 2008-09 2010-11 2011-12	50 free throws ma Player Ray Schultz Ingo Wolf Shane Taylor Wayne Baxley Khris Edden Khris Edden Craig Buchanan. Derek Jackson Phillip Huyler James Turner Cedric Powell Ryan Hercek Clay Fuller Jeff Cowans Jeff Cowans Earnest Crumbley Rodney Webb Fred Marshall DeAndre Rice Carderro Nwoji Paul Graham III Raymond Taylor Alex Tucker N/A	de) Pct826 .756 .809 .879 .743 .835 .770 .797 .792 .829 .779 .851 .857 .815 .808 .817 .731 .761 .792 .874 .820 .732 .793
(played in games) Year 1988-89	Daryl Kanning	PPG 19.4 15.0 20.0 12.8

LIUI	ILIG MI	211 D
1993-94 1994-95 1995-96 1995-97 1997-98 1998-99 1999-00 2001-02 2002-03 2003-04 2004-05 2005-06 2006-07 2007-08 2008-09 2009-10 2010-11	Craig Buchanan Craig Buchanan Damon Arnette Damon Arnette Ryan Hercek Jeff Cowans Raheim Brown Earnest Crumbley Mike Bell	14.6 14.1 14.2 16.4 16.8 16.1 21.9 14.6 13.7 16.4 16.2 18.0 19.1 16.1 20.5 15.4 18.5 15.6 14.0
(played in Year 1988-89 1988-90 1990-91 1991-92 1992-93 1993-94 1994-95 1995-96 1996-97 1997-98 1999-00 2000-01 2001-02 2002-03 2003-04 2004-05 2005-06 2006-07 2007-08 2008-09	Dexter Hill David Cargill Elvin Hazell Marlon Jemerson Craig Buchanan Phillip Huyler Damon Arnette Damon Arnette Damon Arnette Tony Lee Daryl Dingle Raheim Brown Avery Headley Mike Bell	eam's games) RPG 8.3 9.4 8.4 7.5 6.8 5.4 4.9 6.2 7.3 6.6 8.2 5.6 5.7 8.5 6.3 9.7 9.3 7.8 9.4 9.5 5.3 7.4 6.0 4.5
Blocked Year 1988-89 1989-90 1990-91 1991-92 1992-93 1993-94 1994-95 1995-96 1996-97	Shots Player Ray Schultz/Ingo Wolf Ingo Wolf David Cargill David Cargill David Cargill Cedric Peoples	Blocks 22 39 32 25 16 22 22 36

 1997-98
 David Kell
 12

 1998-99
 Ashley Baumgardner
 8

 1999-00
 Marques Williams
 24

 2000-01
 Robert Williams
 16

2002-03 2003-04 2004-05 2005-06 2006-07 2007-08 2008-09	Raheim Brown Nick Neumann Mike Bell Mike Bell Rodney Webb Jeff Parmer Brett Royster Brett Royster Brett Royster Brett Royster Kelvin Penn	59 42 56 51 19 24 41 73 90 97 42	
1999-00 2000-01 2001-02 2002-03 2003-04 2004-05 2005-06 2006-07 2007-08	Donald Smith Donald Smith Emanuel Richardson Michael Harvey Marlon Jemerson/Mich Derek Jackson Phillip Huyler Phillip Huyler James Turner Cedric Powell Emett Murphy John Smart Earnest Crumbley Earnest Crumbley Earnest Crumbley Farnest Crumbley Earnest Crumbley Earnest Crumbley Carderro Nwoji Alex Tucker	85 81 94 65 96 99 120 120	}
2000-01 2001-02 2002-03 2003-04 2004-05 2005-06 2006-07 2007-08	Tony Lee John Smart/Earnest Cr Earnest Crumbley Earnest Crumbley Kahleaf Watson Kahleaf Watson Brent Crews Brent Crews Carlos Monroe Alex Tucker	62 86 56 76 51	35

2011-12	Raymond Taylor	39
Steals		
Year	Player	Steals
1988-89	Ron McLin	43
1989-90	Donald Smith	52
1990-91	Shane Taylor	63
1991-92	Emanuel Richardson	43
1992-93	Khris Edden	42
1993-94	Michael Harvey	53
1994-95	C.Buchanan/Phillip Huyler	-31
1995-96	Phillip Huyler	62
1996-97	Phillip Huyler	86
1997-98	Damon Arnette	56
1998-99	Damon Arnette	76
1999-00	Tony Lee	51
2000-01	John Smart/Earnest Crumble	
	Earnest Crumbley	51
	Earnest Crumbley	55
2000 0 1	Kahleaf Watson	58
2004-05	Kahleaf Watson	63
2005-06	Brent Crews	43
2006-07	Brent Crews	44
2007-08	Carlos Monroe	37
2008-09	Alex Tucker	29
2009-10	Raymond Taylor	43
2010-11	Raymond Taylor	46
2011-12	Raymond Taylor	39
	. ,	