

Selecting a university and basketball program that fit the individual is not an easy choice to make. This is a decision that will have a great impact on you, both as a student and an athlete. At Florida Atlantic University, student-athletes get the opportunity to grow in the classroom, on the basketball court and, most importantly, in life.

FAU is a young university that has much to offer you educationally, including more than 175 bachelor's, master's, specialist's and doctoral degree programs. The University is also building an outstanding reputation in a number of scientific and technological areas, such as biomedicine, biotechnology, ocean engineering and computer science. It is growing rapidly on a host of fronts under the leadership of President Frank T. Brogan, a 1981 graduate.

On the basketball court, FAU is continuing to build a program that is competitive at the highest levels. Last year, the team set a school record with its best conference record ever, taking a giant step forward. Moving to the Sun Belt Conference raises the bar for all aspects of the program and gives members of the FAU team the opportunity to face tougher opponents and become better athletically.

At FAU, student-athletes find a quality of life that is second to none. The beautiful city of Boca Raton, located directly on the ocean, has warm weather all year long. On campus and in the greater South Florida community, you will find a broad array of social activities and an interesting mix of cultures that is unmatched anywhere in the United States. Team members live on campus in Indian River Towers, a recently built, state-of-the-art student residence facility.

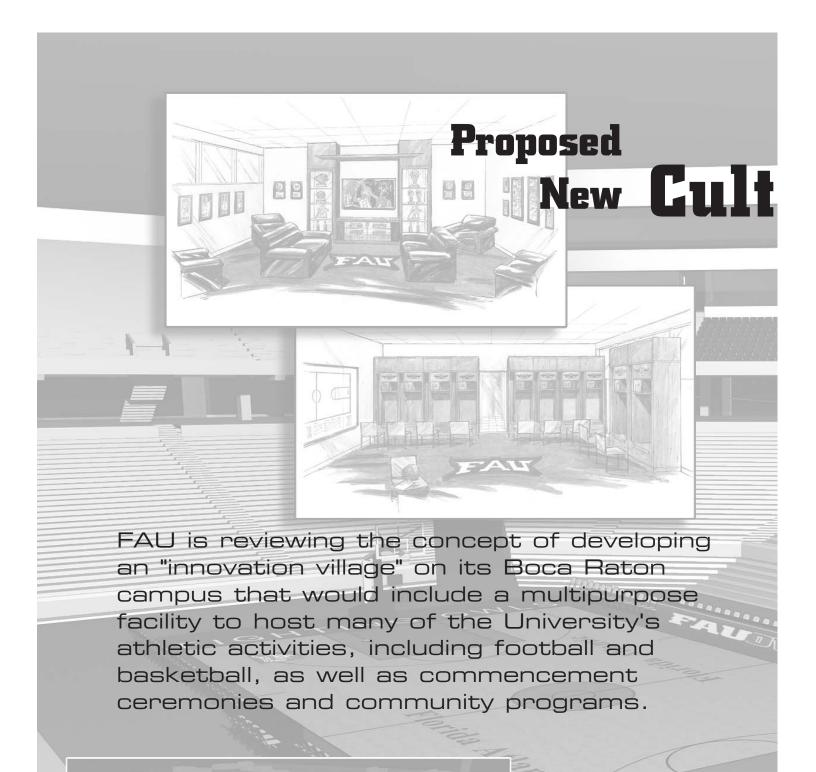
All of this makes FAU one of the best universities in the country for student-athletes. Our basketball program will continue to take on tough opponents as we compete for championships. I hope you will give strong consideration to all that FAU has to offer and envision what it would mean to you to be a member of the championship-caliber basketball program we are building.

It is my goal to see our student-athletes graduate from Florida Atlantic University and go on to establish satisfying careers. Above all, I want them to be productive and successful citizens in the game of life. I believe that you can accomplish these goals and more by becoming part of the Florida Atlantic University basketball program.

Here is the best of luck to you as a student and an athlete! I look forward to getting to know you!

Sincerely, Rex Walters Head Coach, Florida Atlantic University





ural Event Center

The Owls will transition its entire athletic department into the Sun Belt Conference in 2006-07. FAU has approved a master plan to improve its current home, FAU Arena. The plan calls for FAU Arena, also known as "The Burrow," to have several major upgrades, including improved seating on the lower levels and renovated locker rooms.

INSIDE

FLORIDA ATLANTIC BASKETBALL 2006-07

Media Services . Media Directory . 2006-07 Preview . 2006-07 Roster . 2006-07 Personnel .	. 8 . 9 11
	18 20 24 25 26 28 29
This Date in FAU History	31
COACHES Rex Walters, Head Coach Mike Balado, Asst. Coach Jeff Guin, Asst. Coach Wendell Moore, Asst. Coach Justin Bauman, Dir. Basketball Ops Support Staff	34 38 39 40 41
HISTORY 2002 NCAA Tournament 2006 Team Awards Team Records Scoring. Field Goals Three-Point Field Goals Free Throws Rebounds Assists Steals/Blocked Shots Yearly Leaders All-Time Roster Year-by-Year Results	4467012345678 5555555
2006-07 OPPONENTS	59
2005-06 Results	67 68 75
THE LINIVERSITY	81

CREDITS

This media guide is a collaborative effort. Written by Mike Boseak, FAU's assistant director of Athletic Media Relations, assisted by Katrina McCormack, FAU's assistant AD for Athletic Media Relations, Dawn Elston, FAU's assistant director of Athletic Media Relations and Michael Partee. Graphic design by Laurie Donahue, FAU Creative Services Department. Photography by Mardie Banks, Bill Plate, FAU's Photography Department; J.C. Ridley, Paul Chapman, Bill Ryan, Peter Lorber, Barbara McCormick, Todd Drexler, Jim Wilson, Gus Botta, Robin Sherman, and Ralph Notaro. Printing by Franklin Trade Graphics.

FAUsports.com



Quick Facts

GENERAL INFORMATION
School Florida Atlantic University
City/Zip Boca Raton, FL 33431
Founded
Enrollment
Nickname
Colors Blue and Red
Arena FAU Arena (5,000)
Conference
President Frank T. Brogan
Alma mater
Athletic director Craig Angelos
Alma mater
Athletic department phone (561) 297-3710
HISTORY
First year of basketball 1988-89
Overall all-time record
NCAA Tournament appearances 1 (2002)
NCAA opponent Alabama
Result L, 78-86 (2002 - First Round)
COACHING STAFF
Head coach Rex Walters
Alma mater
Record at school First year
Career record First Year
Basketball office(561) 297-0097
Fax(561) 297-0097
Best time to reach coach Contact SID
Assistant coaches Mike Balado (St. Thomas 1998)
Jeff Guin (Florida 1995)
Director of operations Justin Bauman, (Kansas 2004)
Athletic trainer Randy Warren (UNC 1998)
TEAM INFORMATION
2005-06 record
2005-06 Atlantic Sun record 14-6 (3rd)
Final 2005-06 ranking
Letterwinners returning/lost5/5
- ,
SPORTS INFORMATION
Director Katrina McCormack
Office phone (561) 297-3163
Cell phone (561) 251-5588
E-mail kmccormi@fau.edu
Basketball contact Mike Boseak
Office phone
Cell phone (561) 756-0653
E-mailmboseak@fau.edu
Fax
Press row
SID mailing address
Boca Raton, FL 33431
Overnight address same
Web site www.fausports.com
MEDIA INFORMATION
Radio station
City West Palm Beach, FL
Radio contact Mike Boseak

Phone.....(561) 297-3063

Play-by-play announcer Evan Cohen

MEDIA SERVICES

FLORIDA ATLANTIC BASKETBALL 2006-07

MEDIA CREDENTIALS

Media credentials are issued to members of the working media only. Working space at the media tables is assigned on a first-come, first-served basis. Please call in advance to allow phone lines to be assigned. There is no charge for parking.

Requests for credentials should be made either in writing or by phone to the Athletic Media Relations Office, Florida Atlantic University, 777 Glades Road, Boca Raton, FL 33431, (561) 297-3163.

Working members of the media are asked to present press credentials at the main entrance where they will be directed to seating.

PHOTOGRAPHERS

Per NCAA guidelines, still photographers and videographers will be allowed to shoot from designated areas only. Photographers must sit or kneel while shooting. To ensure proper lighting, strobe lights are recommended. Photographers are advised to consult with the FAU Athletic Media Relations Office at least three weeks prior to set-up.

MEDIA SERVICES

The media entrance to all FAU athletic events at FAU Arena is at the main entrance. It opens 60 minutes prior to the scheduled start time. The media room is located to the right of the main entrance. Programs, media guides and game notes are available prior to the game, and complete statistical packages are distributed in the media room and at courtside. Drinks, telephones and a fax are also available in the media room.

PHONE LINES

For opponents, there will be one courtesy line and a \$100 charge for additional lines. All requests for phone lines must be made at least one month in advance and should be directed to the Athletic Media Relations Office.

For interviews during the season with the coach, staff members or players, contact the media relations office. Mornings are the best times for interviews.

Practice times change and are open to the media if advance arrangements are made through the Athletic Media Relations Office. Please make arrangements at least one day prior to attending practice. Post-game interviews with the home and visiting coach will take place in the media room.

Before the end of the game, all media covering the game should make their requests for post-game player interviews with a member of the FAU Athletic Media Relations staff. Then, with the coach's approval, they will be brought to the media room following the interview session with the coaches.

FILING REPORTS: PRINT MEDIA/ PHOTOGRAPHERS

All members of the print media will have access to phone lines after the game to file reports.

PHONE INTERVIEWS

Contact the respective Athletic Media Relations personnel to arrange phone interviews with coaches or players. All interviews will be arranged according to players' class, study and practice schedules. Players will be asked to return all phone calls. The Athletic Media Relations Office will not release player telephone numbers.

FAU ON THE WEB

All team information can be accessed by logging on to the official FAU Atheltics Website. The address is www.fausports.com. Team statistics, rosters, schedules and results can be accessed using the site.

MEDIA DIRECTORY

FLORIDA ATLANTIC BASKETBALL 2006-07

AREA DAILY NEWSPAPERS

(Please contact the AMR Office for heat writers)

Boca Raton News

5801 N. Congress Ave. Boca Raton, FL 33487 (o) 561.549-0834

(f) 561.893.6677

Miami Herald One Herald Plaza

Miami, FL 33132

(o) 305.376.2387

305.376.2295

(f) 305.376.2295 (game stats)

Palm Beach Post

2751 S. Dixie Hwy. West Palm Beach, FL 33405

(t) 800.432.7595 x4440

(o) 561.820.4440

(f) 561.820.4481

South Dade News Leader

P.O. Box 900340 Homestead, FL 33090

(o) 305.245.2311

(f) 305.248.0596

Sun-Sentinel

200 E. Las Olas Blvd. Ft. Lauderdale, FL 33301

(t) 800.776.6979

(o) 954.356.4635

(f) 954.356.4676

STATE DAILY NEWSPAPERS

Bradenton Herald

102 Manatee Ave. West Bradenton, FL 34205 (o) 941.748.0411

(f) 941.745.7097

Daytona Beach News-Journal

P.O. Box 2831 Daytona Beach, FL 32831

(o) 904.252.1511

(f) 904.253.8433

Florida Times Union

P.O. Box 1949 Jacksonville, FL 32231

(o) 904.359.4246

(f) 904.359.4147

Ft. Myers News-Press

2442 Dr. Martin Luther King Jr. Blvd. Ft. Myers, FL 33901-3987

(o) 800.633.8449

(f) 321.242.0760

Lakeland Ledger

P.O. Box 408 Lakeland, FL 33802 (o) 863.802.7551

(f) 863.802.7812

Naples Daily News 1075 Central Ave.

Naples, FL 34102 (0) 941.263.4790 (f) 941.263.4816

Orlando Sentinel

633 N. Orange Ave. Orlando, FL 32801 (o) 407.420.5668

(f) 407.420.5069

Sarasota Herald-Tribune

P.O. Box 1719 Sarasota, FL 34230

(o) 941.957.5172 (f) 941.957.5276

St. Petersburg Times

P.O. Box 1121

St. Petersburg, FL 33731

(o) 727.893.8123

727.893.8784

Stuart News

P.O. Box 9009 Stuart, FL 34995

(o) 561.221.4233 (f) 561.221.4246

Tampa Tribune

P.O. Box 191 Tampa, FL 33601

(o) 813.259.7655

(f) 813.259.8148

CAMPUS NEWSPAPERS

University Press

777 Glades Rd. Boca Raton, FL 33431

(o) 561.297.3766

(f) 561.297.2106

College Sports and

Entertainment

(o) 954.570.5726

AREA TELEVISION

WPTV Channel 5 (NBC)

1100 Banyan Blvd. West Palm Beach, FL 33410

(o) 561.653.5729

(f) 561.653.5719

WPBF Channel 25 (ABC)

3970 RCA Blvd., #7007 Palm Beach Gardens, FL 33410

(o) 561.694.2525 561.624.1089

WPEC Channel 12 (CBS)

Fairfield Dr. West Palm Beach, FL 33407

(o) 561.881.0818 (f) 561.881.0731

WAMI TV-SportsTown (Channel 69)

605 Lincoln Rd., 2nd Fl Miami Beach, FL 33139

(o) 305.604.6288 (f) 305.604.0406

WFOR Channel 4 (CBS)

8900 NW 18 Ter. Miami, FL 33172

(o) 305.639.4516 (f) 305.639.4688

WPLG Channel 10 (ABC)

3900 Biscayne Blvd. Miami, FL 33137

(o) 305.325.2485 (f) 305.325.2480

WSVN Channel 7 (Fox)

1401 79th St. Causeway Miami, FL 33141

(o) 305.795.2719

(f) 305.795.2746

WTVJ Channel 6 (NBC)

15000 SW 27th St. Miramar, FL 33027

(0) 954.622.6353

954.622.6107

STATE TELEVISION

Sun Sports Network

1000 Legion Pl., Ste. 1600 Orlando, FL 32801 (o) 407.245.2500

(f) 407.245.2554

Fox Sports Net Florida

1550 Sawgrass Corporate Pkwy., Ste. 350 Sunrise, FL 33323 (o) 407.648.1150

LOCAL RADIO

ESPN (760 AM)

(f) 407.245.2571

2090 Palm Beach Blvd., Ste. 701 West Palm Beach, FL 33409 561-697-8353 888-760-ESPN

ESPN (1400 AM)

6600 N. Andrews Blvd., Suite 160 Fort Lauderdale, FL 33309 954-315-1515 888-760-ESPN

ESPN (790 AM) 20450 NW 2nd Ave. Miami, FL 33169 (t) 877,790,1015 (f) 305.521.1416

800.782.0790

WJN0 (1230 AM)

1540 Latham Rd. West Palm Beach, FL 33407 (o) 561.838.4338

WJNA (640 AM)

6600 N. Andrews Ave., Suite 160 Fort Lauderdale, FL 33309 954.315.1515 (f) 954.315.1555

WMBM (1490 AM)

814 First St. Miami Beach, FL 33139 (o) 305.672.1100

(f) 305.673.1194 305-532-1490

WQAM (560 AM)

20295 NW 2nd Ave. Miami, FL 33169 (o) 305.653.6796

(f) 305.650.0181 305-567-0560

WSBR (740 AM)

888-721-0074

699 N. Federal Hwy. Boca Raton, FL 33487 (o) 561.997.0074 (f) 561.997.0476

NATIONAL **MEDIA OUTLETS**

CBS SportsLine.com

2200 W. Cypress Creek Rd. Ft. Lauderdale, FL 33309

College Insider 594 New Paltz Rd.

Highland, NY 12528 (o) 914.691.9091 (f) 914.691.9092

ESPN Sports Center ESPN Plaza Bristol, CT 06010

(o) 860.585.2000 (f) 860.766.2422

ESPN Regional 11001 Rushmore Dr. Charlotte, NC 28277

(o) 704.973.5000 (f) 704.973.5090

ESPN - The Magazine 19 East 34th St. New York, NY 10016

(o) 212.515.1008 (f) 212.525.1290

Sport Magazine Petersen Publishing 110 5th Ave.

New York, NY 10011

(o) 212.935.9150 (f) 212.229.4838

The Sporting News

10176 Corporate Square Dr., Ste. 200 St. Louis, MO 63132

(0) 314.993.7711

(f) 314.997.0765

Sports Illustrated

Time & Life Bldg. Rockefeller Center New York, NY 10020 (o) 212,522,1212

(f) 212.522.4543

USA Today 1000 Wilson Blvd. Arlington, VA 22229 (o) 703.276.3761 (f) 703.276.5505

WIRE SERVICE

Associated Press 9100 N.W. 36th St. Miami, FL 33178

(o) 305. 594.5825 (f) 305. 594.9265



Bob Emanuel



Ted Hutton



Marcus Nelson



Mario Sarmento Boca Raton News

2006-07 PREVIEW

FLORIDA ATLANTIC BASKETBALL 2006-07



Paul Graham

lorida Atlantic University men's basketball begins two new eras in the 2006-07 season, with head coach Rex Walters in his first year at the helm of the Owls as they make the move to the Sun Belt


Conference. Walters was promoted in April after one year as associate head coach and finds himself positioned well in hopes of contending for a conference title this season, his first as a head coach at any level.

Florida Atlantic returns five letterwinners from last season's 15-13 squad, a team that had the best Atlantic Sun record in program history at 14-6. FAU set program records in conference games for assists (17.2 apg), field goal percentage (50.0%) and three-point percentage (43.3%).

The Owls also broke three single-season marks for overall three-point shooting: total makes (216), makes per game (7.7) and percentage (39.9%). The 2005-06 squad led the A-Sun with an assist on 59.1% of its field goals

2006-07 PREVIEW

FLORIDA ATLANTIC BASKETBALL 2006-07



while having a +19 assist-to-turnover margin on the season and eight games of 20 or more assists, both the best marks in more than a decade.

The five returning owls averaged between 4.3 and 16.1 points per game and accounted for 51.9% of the team's points in 2005-06. Leading the way among the returnees will be senior DeAndre Rice (Flint, MI) and sophomore Carlos Monroe (Philadelphia, PA).

In his first season at Florida Atlantic, Rice topped the team in scoring (16.1 ppg) and connected on 66 three-pointers, the fifth-best FAU total in a single season. The 6'3" guard shot 50.0% (46-of-92) from three-point range during his first 14 games as an Owl, including a stretch in which he went 14-of-20 in consecutive wins against Stetson, Gardner-Webb and Campbell in mid-January.

Monroe, a 6'8", 245-pound forward, proved to be a very important addition. In earning A-Sun All-Freshmen honors, he averaged 11.0 points and 4.6 rebounds in 17 games while shooting 54.5% from the field, second on the team.

Also back for his second season is senior Brent Crews, who was fourth in the A-Sun with a 1.66 assist-to-turnover ratio. A 6'3" guard, Crews ran the point for much of 2005-06, setting a school record with 5.4 assists per conference game and totaling 133 assists overall, the second-best figure in team history.

Sophomore Paul Graham, a 6'4" guard from Philadelphia, PA, was the team's top freshman with 188 points in 2005-06 and was fifth overall in

scoring at 7.0 points per game. His growth as a rookie became clear in the season's final eight games, when he recorded 25 assists to nine turnovers.

Junior Derrick Simmons (Lake Wales, FL) led the team in field goal percentage at 55.6% while averaging 4.3 points and 2.1 rebounds per game. A 6'6", 200-pound forward, Simmons leads the Owls with two years of Division I experience.

The five returnees will be joined by seven newcomers - three junior college transfers, two freshman transfers and three faces fresh from high school. The group has enough talent to allow Coach Walters to go 12 deep in his rotation.

The class is balanced, with three players 6'8" or taller, three point guards and three wings who can contribute in all areas. Such talent and depth will be important as the Owls challenge the Sun Belt Conference, which ranked 18th in the RPI in 2005-06, 11 spots higher than the Atlantic Sun, FAU's previous conference.

Florida Atlantic lost seven players in total from last season, including First Team All-Conference performer Rodney Webb, who averaged 15.5 points and 7.8 rebounds per game; Quinton Young, who shot a single-season record 46.9% from the three-point range; and starters Fred Marshall and Kevin Green.



FLORIDA ATLANTIC UNIVERSITY

2006-07 ROSTER

FLORIDA ATLANTIC BASKETBALL 2006-07

NUMERICAL

NO	NAME	POS	HGT	WT	CLS	HOMETOWN (PREVIOUS SCHOOL)	MAJOR
00	Derrick Simmons	F	6-6	210	Jr	Lake Wales, FL (Lake Wales HS)	Social Science
1	Eni Cuka	G	6-2	180	Fr	Weston, FL (Niagara Univ.)	Undecided
2	DeAndre Rice	G	6-3	200	Sr	Flint, MI (Frank Phillips College)	Sociology
4	Sean Alarcon	G	6-3	195	Jr	Boca Raton, FL (Indian River CC)	Sociology
10	Avery Holley	G	6-0	175	Fr	Pompano Beach, FL (Blanche Ely HS)	Undecided
11	Seydou Kone	F	6-9	250	Jr	Paris, France (Broward CC)	International Business
21	Jeff Parmer	F	6-8	235	Jr	Niagara Falls, NY (Palm Beach CC)	Social Science
23	Sanchez Hughley	G	6-4	205	Fr	Orlando, FL (Lyman HS)	Undecided
24	Xavier Perkins	G	6-4	225	Fr	Delray Beach, FL (Saint Andrews School)	Undecided
25	Paul Graham III	G	6-5	190	So	Philadelphia, PA (Philadelphia Lutheran)	Undecided
30	Brent Crews	G	6-3	215	Sr	Chipley, FL (Chipola College)	Social Science
32	Carlos Monroe	F	6-8	245	So	Philadelphia, PA (Cape Coral HS)	Undecided

ALPHABETICAL

NO	NAME	POS	HGT	WT	CLS	HOMETOWN (PREVIOUS SCHOOL)	MAJOR
4	Sean Alarcon	G	6-3	195	Jr	Boca Raton, FL (Indian River CC)	Sociology
30	Brent Crews	G	6-3	215	Sr	Chipley, FL (Chipola College)	Social Science
1	Eni Cuka	G	6-2	180	Fr	Weston, FL (Niagara Univ.)	Undecided
25	Paul Graham III	G	6-5	190	So	Philadelphia, PA (Philadelphia Lutheran)	Undecided
10	Avery Holley	G	6-0	175	Fr	Pompano Beach, FL (Blanche Ely HS)	Undecided
23	Sanchez Hughley	G	6-4	205	Fr	Orlando, FL (Lyman HS)	Undecided
11	Seydou Kone	F	6-9	250	Jr	Paris, France (Broward CC)	International Business
32	Carlos Monroe	F	6-8	245	So	Philadelphia, PA (Cape Coral HS)	Undecided
21	Jeff Parmer	F	6-8	235	Jr	Niagara Falls, NY (Palm Beach CC)	Social Science
24	Xavier Perkins	G	6-4	225	Fr	Delray Beach, FL (Saint Andrews School)	Undecided
2	DeAndre Rice	G	6-3	200	Sr	Flint, MI (Frank Phillips College)	Sociology
00	Derrick Simmons	F	6-6	210	Jr	Lake Wales, FL (Lake Wales HS)	Social Science

Head Coach: Rex Walters (Kansas '93)

Assistant Coaches: Mike Balado (St. Thomas '98), Jeff Guin (Florida '95), Wendell Moore (Georgia Southern '93)

Director of Operations: Justin Bauman (Kansas '04)

Athletic Trainer: Randy Warren

FAU BASKETBALL 2006-07

2006-07 PERSONNEL

FLORIDA ATLANTIC BASKETBALL 2006-07

NO.	PLAYER	POS	нт	WT	CL	GP/GS	PPG	RPG	OTHER
30	Brent Crews	G	6-3	210	Sr	27/26	5.1	3.6	133 asts, 43 stls
2	DeAndre Rice	G	6-3	200	Sr	27/18	16.1	2.7	(66) 3-pt FGM

STARTERS LOST

NO.	PLAYER	POS	HT	WT	GP/GS	PPG	RPG	OTHER	
3	Kevin Green	G	5-11	180	27/15	5.7	1.3	88% FT, 43% 3-pt FG	
12	Fred Marshall	F	6-6	210	28/18	4.7	4.7	76% FT	
22	Rodney Webb	F	6-7	220	28/27	15.5	7.8	First Team All-A-Sun	

OTHER RETURNEES

NO.	PLAYER	POS	HT	WT	CL	GP/GS	PPG	RPG	OTHER
25	Paul Graham III	G	6-4	185	So	27/1	7.0	1.3	
32	Carlos Monroe	F	6-8	245	So	17/1	11.0	4.6	A-Sun All-Freshmen
00	Derrick Simmons	F	6-6	200	Jr	28/8	4.3	2.1	56% FG

OTHER LOSSES

NO.	PLAYER	POS	нт	WT	GP/GS	PPG	RPG	OTHER
24	David Anderson	G	6-6	210	17/1	1.5	1.2	
22	Ty McTyer	G	6-0	185	22/9	1.5	1.0	
1	Lamar Moore	G	6-0	175	9/1	1.0	0.4	
21	Quinton Young	G	6-3	170	28/14	7.2	1.3	47% 3-pt FG

NEWCOMERS


NO.	PLAYER	POS	HT	WT	CL	HOMETOWN (LAST SCHOOL)
4	Sean Alarcon	G	6-3	195	Jr	Boca Raton, FL (Indian River CC)
1	Eni Cuka	G	6-2	180	Fr	Weston, FL (Niagara Univ.)
10	Avery Holley	G	6-0	175	Fr	Pompano Beach, FL (Ely HS)
23	Sanchez Hughley	G	6-4	205	Fr	Orlando, FL (Lyman HS)
11	Seydou Kone	F	6-9	250	Jr	Paris, France (Broward CC)
21	Jeff Parmer	F	6-8	235	Jr	Niagara Falls, NY (Palm Beach CC)
24	Xavier Perkins	G	6-4	225	Fr	Delray Beach, FL (Saint Andrews School)

FLORIDA ATLANTIC UNIVERSITY



BRENT CREWS

FLORIDA ATLANTIC BASKETBALL 2006-07



j			CAREER HIGHS
١	Minutes	44	12/04/05 vs. Jacksonville (20T)
	Points	13	12/13/05 vs. Central Florida
	Rebounds	9	12/15/05 at South Florida
	Offensive	6	12/15/05 at South Florida
	Assists	10	02/02/06 vs. Campbell
	Blocks	2	02/25/06 at Jacksonville
	Steals	4	02/02/06 vs. Campbell
	Field Goals Made	6	12/13/05 vs. Central Florida
	Attempted	13	11/18/05 at Colgate
	3-Pointers Made	1	Three times (last - 01/04/06 at ETSU)
	Attempted	2	11/21/05 at Northwestern
	Free Throws Made	4	12/04/05 vs. Jacksonville (20T)
	Attempted	6	12/04/05 vs. Jacksonville (20T)

Junior (2005-06): One of three Owls nominated for Atlantic Sun All-Conference honors (DeAndre Rice, Rodney Webb)...averaged 5.1 points and 3.6 rebounds in 27 games including 26 starts...led the team in assists (133), steals (43) and assist-to-turnover ratio (1.66)...matched Earnest Crumbley's 2002-03 record for total assists by a junior (133)...133 total assists and 4.9 assists per game were second in a single season to Crumbley's 2003-04 records (145 and 5.2)... finished fourth in program history for single-season assist-to-TO ratio...set the program record for assists per game in A-Sun games (5.4 apg)...averaged 6.8 assists in final eight regular season A-Sun games...had at least one assist in each of his first 26 games, a string broken in the opening round of the A-Sun Tournament vs. Stetson...had or shared team-high honors for assists in a game 20 times...had multiple steals in 13 games and four or more assists in 19 games, both team bests...one of four Owls with a positive assistto-turnover ratio (Paul Graham, Kevin Green, Ty McTyer)...finished


fourth in A-Sun in assist-toturnover ratio...among A-Sun leaders for assists (fifth, 4.93) and steals (12th, 1.59)...one of two Owls to start more than 18 games (26, Webb 27)...second on team in minutes per game, blocks (11) and offensive rebounds (42)...scored in double figures in four of the first five games...posted 11 points, six assists, four rebounds and three steals in FAU debut at Colgate (11/8)...played a single-game high 44 minutes while scoring 10 points, seven rebounds, eight assists and three steals and the game-tying jumper with:04 remaining to force a second overtime vs. Jacksonville (12/4)... drained a career-high 13 points vs. UCF (12/13)...grabbed a careerhigh nine rebounds and six offensive boards at USF (12/15)... assisted on eight buckets in the second half (nine total) vs. Kennesaw State (1/2)...shot a career best 80% (4-of-5) from the field and dished six assists at Campbell (1/17)...tallied eight assists at Belmont (1/27)...careerhigh and FAU season-high 10 assists — one short of the singlegame record — in a 95-90 win vs.

Campbell (2/2)... delivered eight assists at Mercer (2/7) and ETSU (2/16)...registered eight points, nine assists and careerhigh two blocks in the regularseason finale at Jacksonville (2/25).

Attended Chipola College in Marianna, FL... coached by Greg Heiar...part of one of the most successful stretches in Chipola basketball history...helped

lead Indians to consecutive state and NJCAA Region VIII championships... team finished 32-5 (no. 6) as a freshman and 33-4 as a sophomore (no. 4)

High School: Attended Chipley High School in Chipley, FL.



Personal: Social science major...born Dec. 17, 1984, in Marianna, FL...son of Renee Crews and Zannie Looper.

						(CREWS' CA	REER STATS	5								
YEAR	GP-GS	FGM-A	PCT	3FGM-A	PCT	FTM-A	PCT	OFF	DEF	REB	AVG	Α	TO	В	S	PTS	AVG
2005/06	27-26	60-129	.465	3-13	.231	15-27	.556	42	55	97	3.6	133	80	11	43	138	5.1
Totals	27-26	60-129	.465	3-13	.231	15-27	.556	42	55	97	3.6	133	80	11	43	138	5.1
						CREWS'	CAREER C	ONFERENC	E STATS								
YEAR	GP-GS	FGM-A	PCT	3FGM-A	PCT	FTM-A	PCT	OFF	DEF	REB	AVG	Α	TO	В	S	PTS	AVG
2005/06	20-19	39-79	.494	2-7	.286	8-15	.533	27	36	63	3.2	107	65	9	32	88	4.4
Totals	20-19	39-79	.494	2-7	.286	8-15	.533	27	36	63	3.2	107	65	0	32	88	4.4

ENT CREWS

			2	2005-	-06	GAME	E-BY-GA	ME							
				FG	3P	FT	Rebound	ds							
O PPONENT	DATE	GS	MIN	M-A	M-A	M-A	O-D-T	Avg	F	Α	To	BL	St	Рт	Avg
at Colgate	11/18/05	*	34	5-13	0-1	1-2	1-3-4	4.0	4	6	0	0	3	11	11.0
at Northwestern	11/21/05	*	38	4-8	0-2	1-2	1-6-7	5.5	5	4	1	1	0	9	10.0
North Florida	11/30/05	*	29	4-10	0-1	3-3	4-1-5	5.3	3	1	0	1	3	11	10.3
Jacksonville	12/04/05	*	44	3-8	0-0	4-6	3-4-7	5.8	2	8	7	1	3	10	10.3
Central Florida	12/13/05	*	35	6-9	1-1	0-0	1-2-3	5.2	2	1	3	1	1	13	10.8
at South Florida	12/15/05	*	34	0-8	0-1	2-4	6-3-9	5.8	3	4	4	0	2	2	9.3
vs. C. of Charleston	12/20/05	*	36	2-4	0-0	0-0	4-2-6	5.9	4	6	2	0	1	4	8.6
vs. Middle Tennessee	12/21/05	*	26	2-3	0-0	3-4	1-2-3	5.5	3	5	2	0	2	7	8.4
Marist	12/29/05		dnp	-	- 7	-	-	5.5	-/	- 1	-	- /	-	-	8.4
at Kennesaw State	01/02/06	*	37	3-9	1-1	0-0	3-2-5	5.4	3	9	2	0	3	7	8.2
at East Tennessee	01/04/06	*	32	4-5	1-1	0-0	2-2-4	5.3	0	1	2	1	0	9	8.3
Mercer	01/07/06	*	32	3-4	0-1	0-0	4-2-6	5.4	4	5	3	1	2	6	8.1
Stetson	01/09/06	*	26	1-2	0-0	0-3	1-0-1	5.0	2	3	0	0	1	2	7.6
at Gardner-Webb	01/15/06	*	31	2-3	0-0	0-0	2-1-3	4.8	3	4	4	0	0	4	7.3
at Campbell	01/17/06	*	32	4-5	0-1	0-0	2-0-2	4.6	3	6	1	0	1	8	7.4
Belmont	01/22/06	*	25	1-4	0-0	1-2	1-3-4	4.6	4	4	2	1	1	3	7.1
Lipscomb	01/24/06	*	34	0-3	0-1	0-0	0-2-2	4.4	4	3	3	0	2	0	6.6
at Belmont	01/27/06	*	31	2-4	0-0	0-0	0-4-4	4.4	5	8	7	1	1	4	6.5
at Lipscomb	01/29/06		11	0-0	0-0	0-0	0-0-0	4.2	2	1	3	0	0	0	6.1
Campbell	02/02/06	*	31	1-2	0-0	0-0	0-2-2	4.1	4	10	4	0	4	2	5.9
Gardner-Webb	02/04/06	*	16	1-2	0-0	0-0	0-0-0	3.9	3	3	3	0	1	2	5.7
at Mercer	02/07/06	*	33	1-4	0-0	0-0	2-3-5	3.9	4	8	5	0	1	2	5.5
at Stetson	02/12/06	*	33	0-2	0-0	0-0	2-3-5	4.0	4	6	5	0	1	0	5.3
East Tennessee	02/16/06	*	27	2-3	0-0	0-1	1-3-4	4.0	3	8	2	1	2	4	5.2
Kennesaw State	02/18/06	*	22	1-1	0-0	0-0	0-1-1	3.8	5	6	6	0	1	2	5.1
at North Florida	02/23/06	*	32	2-2	0-0	0-0	0-0-0	3.7	2	4	2	0	3	4	5.0
at Jacksonville	02/25/06	*	33	4-6	0-1	0-0	0-3-3	3.7	1	9	4	2	2	8	5.2
vs. Stetson	03/01/06	*	26	2-5	0-1	0-0	1-1-2	3.6	3	0	3	0	2	4	5.1



PERSONALITY PROFILE

Favorite video game:

Madden 95

Favorite TV show:

The Jamie Foxx Show

Favorite movie:

Aladdin

Favorite musician:

Ray Charles

Favorite athlete:

Kobe Bryant and Michael Jordan

Favorite team:

Los Angeles Lakers

Favorite read:

Bible

Favorite food:

Chinese

Favorite class/subject:

Math

Favorite pre-game ritual: Sleep and watch old basketball movies

I want to meet:

Oprah Winfrey

I most admire:

My mom and grandma

Dream date:

Sanaa Lathan or Jennifer Aniston

Dream job:

Owner of an NBA franchise

Career goal:

Own my own business

Arena I want to play in:

United Center or Staples Center

I want to defend against:

Dwyane Wade

I want to vacation in:

Brazil

DEANDRE RICE

FLORIDA ATLANTIC BASKETBALL 2006-07

Assists

Blocks Steals



Junior (2005-06): One of three Owls nominated for All-Atlantic Sun honors (Brent Crews, Rodney Webb)...averaged 16.1 points and 2.7 rebounds in 27 games, starting 18...led the team in scoring (16.1), threepointers made (66) and attempted (167), total points (435) and field goals attempted (332)...posted the fifth best total in program history for three-pointers made in a single season (66)...made three or more treys in 13 of FAU's 27 games...led the team in scoring 14 times...scored in double figures 23 times, including 16 consecutive games from Dec. 20 to Feb.7...scored 10 or more points in the second half on 10 occasions...seventh in A-Sun in scoring (16.1), 13th in assists (2.70) and fifth in threepointers made (66)...one of four Owls in A-Sun top 12 for threepoint percentage (12th)... second on the team in assists (73), steals (32) and minutes/ game (30.4)...had 12 games with three or more assists...led the team in assists eight times and steals 11 times...shot 20of-30 (66.7%) overall and 14-of-20 (70.0%) from three-point range in consecutive wins over Stetson (1/9), Gardner-Webb (1/15) and Campbell (1/17)... FAU was 6-3 in games in which

he scored 20 or more points... made his Owl debut vs. Northwestern dropping in 19 points, four assists and two steals, hitting seven-of-11 from the field, (11/21)...scored 22 points and hit four-of-six from three-point range vs. North Florida (11/30)...set career highs for points (29), steals (five), free-throws made (10) and attempted (15) — the last three being FAU season highs vs. Jacksonville (12/4)...first of three games on the season with career-high six assists vs. UCF (12/13)...set career highs for minutes (37), second-half points (20) and free throw shooting (seven-for-seven) vs. Marist (12/29)...closed a string of six consecutive games with double-digit points in the second half by scoring 14 points after the break, including nineof-11 free throws in the last seven minutes vs. Mercer (1/7)...concluded a stretch of five consecutive games and sixof-seven outings with 20-plus points by scoring 21 points and hitting career-best percentages from the field (seven-for-10) and three-point range (five-ofsix) vs. Stetson (1/9)...despite playing on a sprained ankle, he posted a three-game stretch in which he went 20-of-30 (66.7%) from the field and 14-of-20

(70.0%) from behind the arc by hitting career-best sevenof-10 from the field and going four-for-six on three-pointers vs. Campbell (1/17) threegame stretch included games vs. Stetson (1/9), at Gardner Webb (1/15), and at Campbell (1/17)...netted 17 points, including seven-of-eight free throws, and career-high six rebounds vs. Lipscomb (1/24)... matched career high with six assists vs. Campbell (2/2)... scored 12 points, five assists and matched career high with six rebounds vs. Gardner-Webb (2/4)...dropped in 23 points and matched career high with six assists vs. ETSU (2/16).

Junior College: Attended Frank Phillips College in Borger, TX... averaged 22.1 points per game as a sophomore...named National Junior College Athletic Association (NJCAA) Region V First Team...shot 41 percent from beyond the arc while averaging nearly four rebounds and three assists per game... posted 17.1 points and five rebounds per game as a freshman, shooting over 40 percent from three-point range.

CAREER HIGHS

37 12/29/05 vs. Marist Minutes Points 29 12/04/05 vs. Jacksonville (20T)

Rebounds Two times (last - 02/04/06 vs. Gardner-Webb) Four times (last - 02/12/06 at Stetson) Offensive

Three times (last - 2/16/06 vs. ETSU)

Four times (last - 03/02/06 vs. Stetson, neutral)

12/04/05 vs. Jacksonville (20T)

01/04/06 at ETSU

Field Goals Made Attempted 20 03/02/06 vs. Stetson (neutral)

5 Two times (last - 01/09/06 vs. Stetson) 3-Pointers Made

10 Three times (last - 02/16/06 vs. ETSU) Attempted Free Throws Made 10 12/04/05 vs. Jacksonville (20T) Attempted

15 12/04/05 vs. Jacksonville (20T)



High School: Attended Flint Central High School in Flint, MI...did not play organized basketball.

Personal: Sociology major... born Aug. 21, 1985, in Flint, MI...son of Regina Rice.

							RICE'S CAF	REER STATS									
YEAR	GP-GS	FGM-A	PCT	3FGM-A	PCT	FTM-A	PCT	OFF	DEF	REB	AVG	Α	TO	В	S	PTS	AVG
2005/06	27-18	144-332	.434	66-167	.395	81-107	.757	14	58	72	2.7	73	74	4	32	435	16.1
Totals	27-18	144-332	.434	66-167	.395	81-107	.757	14	58	72	2.7	73	74	4	32	435	16.1
						RICE'S	CAREER CO	ONFERENCE	STATS								
YEAR	GP-GS	FGM-A	PCT	3FGM-A	PCT	FTM-A	PCT	OFF	DEF	REB	AVG	Α	TO	В	S	PTS	AVG
2005/06	20-13	104-233	.446	52-124	.419	69-89	.775	9	49	58	2.9	55	44	3	25	329	16.5
Totals	20-13	104-233	.446	52-124	.419	69-89	.775	9	49	58	2.9	55	44	3	25	329	16.5

DEANDRE RICE

FLORIDA ATLANTIC BASKETBALL 2006-07

			2	2005-	06 (SAME	-BY-GA	ME							
				FG	3P	FT	Reboun	ds							
O PPONENT	DATE	GS	MIN	M-A	M-A	M-A	0-D-T	Avg	F	Α	To	BL	St	Рт	Avg
at Colgate	11/18/05		dnp	-	-	-	-	-	-	-	-	-	-	-	-
at Northwestern	11/21/05	*	34	7-11	3-5	2-4	0-1-1	1.0	2	4	4	0	2	19	19.0
North Florida	11/30/05		33	7-14	4-6	4-6	0-2-2	1.5	2	1	2	0	1	22	20.5
Jacksonville	12/04/05		32	8-17	3-7	10-15	0-3-3	2.0	4	2	2	0	5	29	23.3
Central Florida	12/13/05		29	2-10	0-4	0-0	0-2-2	2.0	2	6	4	0	2	4	18.5
at South Florida	12/15/05		25	4-13	1-5	0-0	1-2-3	2.2	3	1	4	0	0	9	16.6
vs. C. of Charleston	12/20/05	*	22	8-15	3-7	2-4	2-2-4	2.5	3	0	4	0	1	21	17.3
vs. Middle Tennessee	12/21/05	*	33	7-14	2-4	1-3	2-0-2	2.4	2	4	4	0	0	17	17.3
Marist	12/29/05	*	37	6-16	4-10	7-7	0-2-2	2.4	3	2	5	0	1	23	18.0
at Kennesaw State	01/02/06	*	35	8-13	4-8	3-4	0-5-5	2.7	2	2	3	0	2	23	18.6
at East Tennessee	01/04/06	*	35	9-18	5-10	0-0	0-1-1	2.5	1	5	1	0	0	23	19.0
Mercer	01/07/06	*	34	4-9	3-6	9-11	0-2-2	2.5	3	5	4	1	0	20	19.1
Stetson	01/09/06	*	28	7-10	5-6	2-2	0-2-2	2.4	2	2	1	0	1	21	19.3
at Gardner-Webb	01/15/06	*	29	6-10	4-6	2-2	0-2-2	2.4	3	4	2	0	1	18	19.2
at Campbell	01/17/06	*	32	7-10	5-8	0-0	1-3-4	2.5	2	4	5	0	1	19	19.1
Belmont	01/22/06	*	32	4-11	2-5	2-2	0-5-5	2.7	2	3	3	1	2	12	18.7
Lipscomb	01/24/06	*	35	4-12	2-5	7-8	2-4-6	2.9	4	1	6	0	1	17	18.6
at Belmont	01/27/06	*	32	5-11	1-4	1-2	1-0-1	2.8	0	1	2	0	0	12	18.2
at Lipscomb	01/29/06		28	5-10	1-1	6-6	1-3-4	2.8	4	5	2	0	3	17	18.1
Campbell	02/02/06		27	2-5	1-3	5-8	0-0-0	2.7	3	6	1	0	0	10	17.7
Gardner-Webb	02/04/06		21	5-9	1-3	1-2	0-6-6	2.9	1	5	2	0	2	12	17.4
at Mercer	02/07/06		30	5-12	2-8	3-3	0-4-4	2.9	2	0	2	1	1	15	17.3
at Stetson	02/12/06	*	36	2-16	1-9	3-7	2-0-2	2.9	3	0	3	0	1	8	16.9
East Tennessee	02/16/06	*	36	8-17	4-10	3-3	1-0-1	2.8	1	6	1	0	1	23	17.1
Kennesaw State	02/18/06		18	2-4	1-3	0-0	0-2-2	2.8	2	2	1	0	1	5	16.6
at North Florida	02/23/06	*	32	4-12	3-8	2-2	0-5-5	2.8	1	1	0	0	1	13	16.5
at Jacksonville	02/25/06	*	28	2-13	0-8	6-6	1-0-1	2.8	1	0	1	0	1	10	16.2
vs. Stetson	03/01/06	*	29	6-20	1-8	0-0	0-0-0	2.7	3	1	5	1	1	13	16.1



PERSONALITY PROFILE

Favorite TV show:

The Simpsons

Favorite movie:

Juice

Favorite musician:

Jay-Z

Favorite athlete:

Kobe Bryant

Favorite team:

Los Angeles Lakers

Favorite food:

Chicken

Favorite pre-game ritual:

Prayer

I want to meet:

God

I most admire:

My mother

Dream date:

Alicia Keys

Career goal:

Sports agent

Arena I want to play in:

Cameron Indoor Stadium

I want to defend against:

Michael Jordan

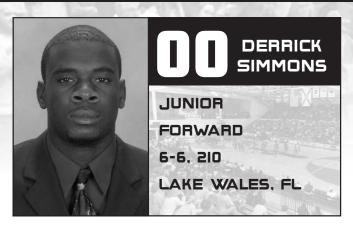
I want to vacation in:

Cancun

FAU BASKETBALL 2006-07

DERRICK SIMMONS

FLORIDA ATLANTIC BASKETBALL 2006-07




	CA	REER HIGHS
Minutes	31	12/04/05 vs. Jacksonville (20T)
Points	14	Two times (last - 12/29/05 vs. Marist)
Rebounds	7	01/31/05 vs. Belmont (OT)
Offensive	5	01/31/05 vs. Belmont (OT)
Assists	4	12/14/05 vs. Jacksonville (20T)
Blocks	2	11/19/04 at Florida International
Steals	5	02/07/06 at Mercer
Field Goals Made	6	Three times (last - 12/29/05 vs. Marist)
Attempted	11	01/29/05 vs. Lipscomb
3-Pointers Made	2	Two times (last - 12/29/05 vs. Marist)
Attempted	3	Two times (last - 12/29/05 vs. Marist)
Free Throws Made	6	02/06/05 at Troy
Attempted	10	02/06/05 at Troy
Steals Field Goals Made Attempted 3-Pointers Made Attempted Free Throws Made	5 6 11 2 3 6	02/07/06 at Mercer Three times (last - 12/29/05 vs. M 01/29/05 vs. Lipscomb Two times (last - 12/29/05 vs. Mar Two times (last - 12/29/05 vs. Mar 02/06/05 at Troy

Sophomore (2005-06): Averaged 4.3 points and 2.1 rebounds in 23 games, starting eight...led the team in field goal percentage (55.6%)...averaged 8.1 points, 3.4 rebounds and shot 60.0% from the field in games he started... drained 12 points on five-of-seven shooting with two steals at Northwestern (11/21)...set career highs for minutes (31) and assists (four) and rebounds (five) vs. Jacksonville (12/4)...matched careers highs for points (14), field goals made (six), three-pointers made (two) and attempted (three) and rebounds (five) vs. Marist (12/29)...swiped a career-high five steals with four rebounds at Mercer (2/7).

Freshman (2004-05): Averaged 5.4 points and 3.1 rebounds in 13 games...saw action in the first two games before being sidelined for 14 contests due to injury...posted 12 points vs. Lipscomb (1/29)...hauled in careerhigh seven rebounds vs. Belmont (1/31)...scored a career-high 14 points at Jacksonville (2/10).

High School: Attended Lake Wales High School in Lake Wales, FL...coached by Jimmy Johnson...averaged 20.8 points and 9.8 rebounds as a senior...named First Team All-County three times... named Third Team All-State (4A) by the Florida Sports Writers Association (FSWA)...played in Nike All-America Camp in 2003...MVP of the Florida Athletic Coaches Association (FACA) All-Star Game...graduated with honors.

Personal: Social science major...born Oct. 6, 1985, in Lake Wales, FL...son of Barbara Ann Paul and Roy Simmons.




						SI	MMONS' C	AREER STA	TS								
YEAR	GP-GS	FGM-A	PCT	3FGM-A	PCT	FTM-A	PCT	OFF	DEF	REB	AVG	Α	TO	В	S	PTS	AVG
2004/05	13-0	25-56	.446	3-10	.300	17-30	.567	19	21	40	3.1	6	17	4	6	70	5.4
2005/06	28-8	55-99	.556	4-10	.400	5-12	.417	30	30	60	2.1	11	21	4	16	119	4.3
Totals	41-8	80-155	.516	7-20	.350	22-42	.524	49	51	100	2.44	17	38	8	22	189	4.61
						SIMMON:	S' CAREER	CONFEREN	CE STATS								
YEAR	GP-GS	FGM-A	PCT	3FGM-A	PCT	FTM-A	PCT	0FF	DEF	REB	AVG	Α	TO	В	S	PTS	AVG
2004/05	11-0	24-48	.500	3-10	.300	16-28	.571	16	21	37	3.4	4	13	2	4	67	6.1
2005/06	20-3	25-50	.500	1-4	.250	1-4	.250	17	15	32	1.6	8	15	2	10	52	2.6
Totals	31-3	49-98	.500	4-14	.286	17-32	.531	33	36	69	2.23	12	28	4	14	119	3.84

DERRICK SIMMONS

FLORIDA ATLANTIC BASKETBALL 2006-07

				FG	3P	FT	Reboun	ds							
O PPONENT	DATE	GS	MIN	M-A	M-A	M-A	0-D-T	Avg	F	Α	To	BL	ST	Рт	Avg
at Colgate	11/18/05		16	4-6	0-0	1-3	3-0-3	3.0	5	0	0	0	1	9	9.0
at Northwestern	11/21/05		17	5-7	0-0	2-2	0-4-4	3.5	3	0	1	1	2	12	10.5
North Florida	11/30/05	*	10	3-5	0-0	0-0	1-1-2	3.0	1	0	2	1	0	6	9.0
Jacksonville	12/04/05	*	31	4-7	0-1	1-2	2-3-5	3.5	3	4	3	0	1	9	9.0
Central Florida	12/13/05	*	28	5-8	0-1	1-3	1-2-3	3.4	3	2	2	0	0	11	9.4
at South Florida	12/15/05	*	26	3-7	1-2	0-0	3-2-5	3.7	3	0	1	0	1	7	9.0
vs. C. of Charleston	12/20/05	*	21	2-3	0-0	0-0	2-1-3	3.6	5	1	1	1	1	4	8.3
vs. Middle Tennessee	12/21/05	*	20	5-8	0-0	0-0	1-1-2	3.4	3	0	0	0	0	10	8.5
Marist	12/29/05	*	21	6-9	2-3	0-0	2-3-5	3.6	4	0	1	0	1	14	9.1
at Kennesaw State	01/02/06		17	1-3	0-0	0-2	1-1-2	3.4	1	1	1	1	0	2	8.4
at East Tennessee	01/04/06		12	0-5	0-0	0-0	1-1-2	3.3	1	0	0	0	1	0	7.6
Mercer	01/07/06		5	0-2	0-1	0-0	0-1-1	3.1	0	1	0	0	1	0	7.0
Stetson	01/09/06		7	1-3	0-0	0-0	2-0-2	3.0	1	1	2	0	0	2	6.6
at Gardner-Webb	01/15/06		6	1-2	0-1	0-0	0-1-1	2.9	0	0	0	0	1	2	6.3
at Campbell	01/17/06		3	0-0	0-0	0-0	0-0-0	2.7	0	0	0	0	0	0	5.9
Belmont	01/22/06	*	8	2-3	0-0	0-0	1-1-2	2.6	1	0	1	0	0	4	5.8
Lipscomb	01/24/06		3	0-0	0-0	0-0	1-0-1	2.5	0	0	0	0	0	0	5.4
at Belmont	01/27/06		2	0-0	0-0	0-0	0-0-0	2.4	1	0	0	0	0	0	5.1
at Lipscomb	01/29/06		9	2-2	1-1	0-0	0-0-0	2.3	1	0	2	0	0	5	5.1
Campbell	02/02/06		9	3-3	0-0	0-0	2-1-3	2.3	1	0	1	0	0	6	5.2
Gardner-Webb	02/04/06		12	3-5	0-0	0-0	2-0-2	2.3	4	0	1	0	0	6	5.2
at Mercer	02/07/06		13	2-4	0-0	0-0	2-2-4	2.4	1	1	0	0	5	4	5.1
at Stetson	02/12/06		3	0-0	0-0	0-0	0-1-1	2.3	1	0	0	0	0	0	4.9
East Tennessee	02/16/06		2	0-0	0-0	0-0	0-1-1	2.3	1	0	1	0	0	0	4.7
Kennesaw State	02/18/06		6	1-2	0-0	0-0	1-1-2	2.2	0	0	1	0	0	2	4.6
at North Florida	02/23/06		12	2-3	0-0	0-0	1-0-1	2.2	1	0	0	0	1	4	4.6
at Jacksonville	02/25/06		5	0-1	0-0	0-0	0-0-0	2.1	0	0	0	0	0	0	4.4
vs. Stetson	03/01/06		12	0-1	0-0	0-0	1-2-3	2.1	2	0	0	0	0	0	4.3



PERSONALITY PROFILE

Favorite video game: NBA Live 2007

Favorite TV show: *B.E.T.*

Favorite movie: Player's Club

Favorite musician: T.I.

Favorite team: Orlando Magic

Favorite read: Slam magazine

Favorite food: Neck bones

Favorite class/subject: Public speaking

Favorite pre-game ritual: Music and push-ups

I want to meet: Lisa Raye

I most admire: My dad

Dream date: Lisa Raye

Dream job:Working for the NBA

Arena I want to play in: Staples Center

Away from the gym, I: Spend time with my parents

I want to defend against: LeBron James

I want to vacation in: Cancun

I drive a: Crown Victoria

PAUL GRAHAM III

FLORIDA ATLANTIC BASKETBALL 2006-07




	CA	REER HIGHS
Minutes	28	12/04/05 vs. Jacksonville (20T)
Points	20	12/04/05 vs. Jacksonville (20T)
Rebounds	4	02/18/06 vs. Kennesaw State
Offensive	2	12/29/05 vs. Marist
Assists	7	02/18/06 vs. Kennesaw State
Blocks	1	01/22/06 vs. Belmont
Steals	3	Two times (last - 02/12/06 at Stetson)
Field Goals Made	7	12/04/05 vs. Jacksonville (20T)
Attempted	14	12/04/05 vs. Jacksonville (20T)
3-Pointers Made	3	12/15/05 at South Florida
Attempted	6	12/15/05 at South Florida
Free Throws Made	5	01/27/06 at Belmont
Attempted	6	Two times (last - 01/27/06 at Belmont)

Freshman (2005-06): One of two Owls nominated for Atlantic Sun All-Freshmen honors (Carlos Monroe)...averaged 7.0 points and 1.3 rebounds in 27 games, starting one...scored double-figure points eight times...posted 25 assists in his final eight games...one of four Owls with a positive assist-to-TO ratio (Brent Crews, Kevin Green, Ty McTyer)...had nine points, a careerbest three steals and shot four-ofeight from the field in his collegiate debut at Colgate (11/18)...posted 10 points at Northwestern (11/21)... scored eight points in the second overtime and had career-high 20 points in a double-overtime win vs. Jacksonville (11/21)...set career highs for three-pointers made (three) and attempted (six) at USF (12/15)...fiveof-five from the field with 11 points at Gardner-Webb (1/15)...first career block vs. Belmont (1/22)...set career marks for free throws made (five) and attempted (six) while scoring 16

points at Belmont (1/27)...made first career start at Lipscomb (1/29)...was four-of-six from the field with nine points and career-high three steals at Stetson (2/12)...poured in 12 points, five assists and two steals vs. ETSU (2/16)...raised his career bests for assists (seven) and rebounds (four) vs. Kennesaw State (2/18)...assisted on five buckets at Jacksonville (2/25).

High School: Attended Lutheran Christian Academy in Philadelphia, PA...coached by Darryl Schofield... nationally ranked among top-100 prep players by The Hoopscoop Online.

Personal: Undecided in major...born Dec. 2, 1985, in Philadelphia, PA... son of Rosa Marie Gonzales and Paul Graham, Sr., who played for the NBA's Atlanta Hawks from 1991-94.



						GI	RAHAM'S C	AREER STA	TS								
YEAR	GP-GS	FGM-A	PCT	3FGM-A	PCT	FTM-A	PCT	OFF	DEF	REB	AVG	Α	TO	В	S	PTS	AVG
2005/06	27-1	71-162	.438	15-51	.294	31-47	.660	10	24	34	1.3	37	27	1	16	188	7.0
Totals	27-1	71-162	.438	15-51	.294	31-47	.660	10	24	34	1.3	37	27	1	16	188	7.0
						GRAHAM	'S CAREER	CONFEREN	CE STATS								
YEAR	GP-GS	FGM-A	PCT	3FGM-A	PCT	FTM-A	PCT	OFF	DEF	REB	AVG	Α	TO	В	S	PTS	AVG
2005/06	19-1	48-102	.471	8-27	.296	21-29	.724	8	21	29	1.5	31	17	1	10	125	6.6
				8-27	.296	21-29	.724	8	21	29	1.5	31			10	125	6.6

PAUL GRAHAM III

FLORIDA ATLANTIC BASKETBALL 2006-07

PARTIC SON TO 1	750,000,000		Dark.					Mark A			17				
			2	2005-	-06 (GAME	-BY-GA	ME							
				FG	3P	FT	Reboun	ds							
OPPONENT	DATE	GS	MIN	M-A	M-A	M-A	0-D-T	Avg	F	Α	To	BL	St	Рт	Avg
at Colgate	11/18/05		24	4-8	1-2	0-0	0-0-0	0.0	2	1	1	0	3	9	9.0
at Northwestern	11/21/05		16	4-6	0-1	2-3	0-1-1	0.5	1	1	0	0	0	10	9.5
North Florida	11/30/05		16	4-9	1-4	1-3	1-1-2	1.0	2	1	2	0	0	10	9.7
Jacksonville	12/04/05		28	7-14	2-5	4-5	0-3-3	1.5	1	0	1	0	1	20	12.3
Central Florida	12/13/05		17	3-7	0-4	0-0	0-0-0	1.2	2	1	2	0	2	6	11.0
at South Florida	12/15/05		19	3-9	3-6	1-2	0-0-0	1.0	1	0	2	0	0	10	10.8
vs. C. of Charleston	12/20/05		12	1-4	0-1	1-2	0-0-0	0.9	4	1	3	0	1	3	9.7
vs. Middle Tennessee	12/21/05		24	5-13	1-4	1-3	0-0-0	0.8	2	0	1	0	0	12	10.0
Marist	12/29/05		17	2-7	1-4	4-6	2-1-3	1.0	3	1	0	0	0	9	9.9
at Kennesaw State	01/02/06		8	1-1	0-0	0-0	0-0-0	0.9	0	1	0	0	0	2	9.1
at East Tennessee	01/04/06		7	0-2	0-1	0-0	0-1-1	0.9	0	0	0	0	0	0	8.3
Mercer	01/07/06		8	0-1	0-1	0-0	0-0-0	0.8	0	3	0	0	0	0	7.6
Stetson	01/09/06		13	2-5	0-1	0-0	1-0-1	0.8	3	1	0	0	0	4	7.3
at Gardner-Webb	01/15/06		10	5-5	1-1	0-0	0-0-0	0.8	1	0	0	0	0	11	7.6
at Campbell	01/17/06		8	1-2	0-0	0-0	1-2-3	0.9	0	1	1	0	0	2	7.2
Belmont	01/22/06		15	1-2	1-2	0-0	0-2-2	1.0	0	0	2	1	0	3	6.9
Lipscomb	01/24/06		11	2-6	0-1	1-1	1-1-2	1.1	1	0	1	0	1	5	6.8
at Belmont	01/27/06		24	5-10	1-1	5-6	1-1-2	1.1	2	0	0	0	1	16	7.3
at Lipscomb	01/29/06	*	5	0-1	0-0	0-0	0-0-0	1.1	1	0	2	0	0	0	6.9
Campbell	02/02/06		dnp	-	-	-	-	1.1	-	-	-	-	-	-	6.9
Gardner-Webb	02/04/06		24	3-6	0-0	3-5	0-2-2	1.1	0	3	0	0	0	9	7.1
at Mercer	02/07/06		12	2-5	0-2	0-0	0-1-1	1.1	3	1	1	0	0	4	6.9
at Stetson	02/12/06		22	4-6	0-2	1-2	0-1-1	1.1	1	1	1	0	3	9	7.0
East Tennessee	02/16/06		18	4-10	0-2	4-4	1-2-3	1.2	0	5	3	0	2	12	7.2
Kennesaw State	02/18/06		19	1-4	0-0	2-2	1-3-4	1.3	0	7	2	0	0	4	7.1
at North Florida	02/23/06		18	3-8	1-2	0-1	0-1-1	1.3	2	2	0	0	2	7	7.1
at Jacksonville	02/25/06		18	3-5	1-2	.0-0	1-0-1	1.3	1	5	1	0	0	7	7.1
vs. Stetson	03/01/06		16	1-6	1-2	1-2	0-1-1	1.3	2	1	1	0	0	4	7.0



PERSONALITY PROFILE

Favorite video game: NBA Live

Favorite TV show: SportsCenter

Favorite movie: He Got Game

Favorite musician: Jadakiss

Favorite athlete: Baron Davis

Favorite team: Philadelphia 76ers

Favorite read: Slam magazine

Favorite food: Cheesesteak

Favorite class/subject: Public speaking

Favorite pre-game ritual:Not wearing my jersey during warm-ups

I want to meet: Dwyane Wade

I most admire: Kobe Bryant

Dream date: Halle Berry

Career goal:

To be the best I can be in life and make money doing it

Arena I want to play in: American Airlines Arena (Miami, FL)

Away from the gym, I: Play video games

I want to defend against: Allen Iverson

I want to vacation in: St. Tropez

I drive a: 1999 Pontiac Bonneville

CARLOS MONROE


FLORIDA ATLANTIC BASKETBALL 2006-07



Freshman (2005-06): Named to the Atlantic Sun All-Freshmen Team... averaged 11.0 points and 4.6 rebounds in 17 games...second on the team in shooting (54.5%)...scored in double figures in 11 games...four or more rebounds in 11 games...three or more offensive rebounds in seven games...finished the season 28th in conference scoring (11.6) and 10th in field goal percentage (54.9%)...shot 60.0% or better from the field in 10 of 17 games...team went 5-0, shot 55.7% from the field and had +5.6 rebounding margin in his first five games, a stretch in which he shot 61.9% and averaged 13.4 points and 5.4 rebounds...FAU was 11-6 overall in his 17 games played...made his collegiate debut, scoring 14 points including 10 points (four-of-four from the field and two-of-two at the free throw line) in first 5:47 of playing time - vs. Mercer (1/7)...scored 15 points as FAU built a 39-26 lead at halftime and totaled season highs for points (21) and rebounds (nine) vs. Stetson (1/9)...chipped in 11 points, five rebounds and career-high three assists at Campbell (1/17)... contributed 13 points and four rebounds in the second half at

Belmont (1/27)... made his first career start at Lipscomb (1/29), totaling 12 points in a season-high 30 minutes...tallied 19 points, seven rebounds and a career-best two steals vs. Campbell (2/2)...five-of-six from the field to break a four-for-19 slump and matched his season-high with three assists at Stetson (2/12)...fourof-six from the field and a seasonbest two steals vs. ETSU (2/16).

High School: Attended Cape Coral High School in Cape Coral, FL... coached by Dave Funk...averaged 21 points, 12 rebounds and three blocks per game as a senior...named Second Team All-State (5A) by the Florida Sports Writers Association (FSWA)... also received all-conference honors... All-Southwest Florida McDonald's All-American nominee...named team MVP.



CAREER HIGHS

30 01/29/06 at Lipscomb Minutes Points 21 01/09/06 vs. Stetson Rebounds 01/09/06 vs. Stetson Two times (last - 02/02/06 vs. Campbell) Offensive Assists Three times (last - 02/23/06 at North Florida) Three times (last - 02/25/06 at Jacksonville) Blocks Steals Two times (last - 02/16/06 vs. ETSU) Field Goals Made Three times (last - 02/02/06 vs. Campbell) Attempted 13 02/02/06 vs. Campbell 3-Pointers Made 0 1 01/22/06 vs. Belmont Attempted Free Throws Made 01/09/06 vs. Stetson 8 01/15/06 at Gardner-Webb Attempted



						М	ONROE'S C	AREER STA	TS								
YEAR	GP-GS	FGM-A	PCT	3FGM-A	PCT	FTM-A	PCT	OFF	DEF	REB	AVG	Α	TO	В	S	PTS	AVG
2005/06	17-1	78-143	.545	0-1	.000	31-53	.585	35	43	78	4.6	21	25	3	12	187	11.0
TOTALS	17-1	78-143	.545	0-1	.000	31-53	.585	35	43	78	4.6	21	25	3	12	187	11.0
						MONROE	'S CAREER	CONFEREN	CE STATS								
YEAR	GP-GS	FGM-A	PCT	3FGM-A	PCT	FTM-A	PCT	OFF	DEF	REB	AVG	Α	TO	В	S	PTS	AVG
2005/06	16-1	78-142	.549	0-1	.000	30-51	.588	35	42	77	4.8	21	25	3	12	186	11.6
TOTALS	16-1	78-142	.549	0-1	.000	30-51	.588	35	42	77	4.8	21	25	3	12	186	11.6

CARLOS MONROE

FLORIDA ATLANTIC BASKETBALL 2006-07

ACC 4 (100 to 2)			2	005	-06	GAME	-BY-GA	ME							
				FG	3P	FT	Reboun	ds							
OPPONENT	DATE	GS	MIN	M-A	M-A	M-A	O-D-T	Avg	F	Α	To	BL	ST	PT	Avg
at Colgate	11/18/05		dnp	-	-	-	-	-	-	-	-	-	-	-	-
at Northwestern	11/21/05		dnp	-	-	-	-	-	-	-	-	-	-	-	-
North Florida	11/30/05		dnp	-	-	-	-	-	-	-	-	-	-	-	-
Jacksonville	12/04/05		dnp	-	-	-	-	-	-	-	-	-	-	-	-
Central Florida	12/13/05		dnp	-	-	-	-	-	-	-	-	-	-	-	-
at South Florida	12/15/05		dnp	-	-	-	-	-	-	-	-	-	-	-	-
vs. C. of Charleston	12/20/05		dnp	-	-	-	-	-	-	-	-	-	-	-	-
vs. Middle Tennessee	12/21/05		dnp	-	-	-	-	-	-	-	-	-	-	-	-
Marist	12/29/05		dnp	-	-	-	-	-	-	-	-	-	-	-	-
at Kennesaw State	01/02/06		dnp	-	-	-	-	-	-	-	-	-	-	-	-
at East Tennessee	01/04/06		dnp	-	-	-	-	-	-	-	-	-	-	-	-
Mercer	01/07/06		18	6-9	0-0	2-2	1-3-4	4.0	2	0	1	0	1	14	14.0
Stetson	01/09/06		16	8-12	0-0	5-7	4-5-9	6.5	1	0	0	0	1	21	17.5
at Gardner-Webb	01/15/06		18	3-4	0-0	4-8	2-4-6	6.3	0	1	2	1	0	10	15.0
at Campbell	01/17/06		20	6-8	0-0	4-5	1-5-6	6.3	3	3	4	0	0	16	15.3
Belmont	01/22/06		16	3-9	0-1	0-1	0-2-2	5.4	2	2	3	0	1	6	13.4
Lipscomb	01/24/06		14	1-5	0-0	1-2	1-0-1	4.7	0	0	1	0	1	3	11.7
at Belmont	01/27/06		17	8-12	0-0	2-3	3-2-5	4.7	4	0	1	0	0	18	12.6
at Lipscomb	01/29/06	*	30	5-9	0-0	2-6	1-2-3	4.5	2	2	0	0	1	12	12.5
Campbell	02/02/06		23	8-13	0-0	3-5	4-3-7	4.8	1	1	1	0	2	19	13.2
Gardner-Webb	02/04/06		24	2-9	0-0	1-2	2-3-5	4.8	1	2	2	0	1	5	12.4
at Mercer	02/07/06		20	2-10	0-0	0-0	2-6-8	5.1	0	2	1	0	0	4	11.6
at Stetson	02/12/06		23	5-6	0-0	1-2	3-0-3	4.9	2	3	3	0	1	11	11.6
East Tennessee	02/16/06		18	4-6	0-0	1-2	2-3-5	4.9	0	1	1	0	2	9	11.4
Kennesaw State	02/18/06		17	6-10	0-0	1-1	3-3-6	5.0	2	1	2	1	0	13	11.5
at North Florida	02/23/06		21	6-12	0-0	2-2	3-1-4	4.9	2	3	1	0	0	14	11.7
at Jacksonville	02/25/06		12	5-8	0-0	1-3	3-0-3	4.8	3	0	2	1	1	11	11.6
vs. Stetson	03/01/06		16	0-1	0-0	1-2	0-1-1	4.6	0	0	0	0	0	1	11.0



PERSONALITY PROFILE

Favorite video game: NBA Live 95

Favorite TV show: Livin' Single

Favorite movie: Paid In Full

Favorite musician: Jay-Z

Favorite athlete: Kevin Garnett

Favorite team: Los Angeles Lakers

Favorite read:
To Kill A Mockingbird

Favorite food: Chicken

Favorite pre-game ritual: Talk to my dad

I want to meet: Martin Luther King, Jr.

I most admire: My parents

Dream date: Cyiea Moore

Dream job:SportsCenter anchor

Career goal: Sportscenter anchor

Arena I want to play in: Dean Smith Center

I want to defend against: Shaquille O'Neal

I want to vacation in: Brazil

SEAN ALARCON

FLORIDA ATLANTIC BASKETBALL 2006-07




Junior College (2005-06): Played at Indian River Community College...coached by Mike Leatherwood and Chris Maxon... named to the All-Southern Conference team...team finished 21-4 and reached the state seminfinals before losing to eventual national runner-up Tallahassee CC.

Armstrong Atlantic University (2004-05): Played in 29 games, starting four under head coach Jeff Burkhamer.

High School: Attended Olympic Heights High School...coached by Joe Dawson...first player to score 1,000 points in school history (1,300) in three years...drained a school-record 133 three-point field goals in his senior season... broke his own record set during his junior season with 117 made three pointers...led his team to its first district and regional championship in 2004...named First-Team All-County selection... Second-Team All-State selection.

Personal: Sociology major...born April 3, 1986, in Miami, FL...son of Ron and Kathy Alarcon.



PERSONALITY PROFILE

Favorite TV show: Entourage and Rescue Me

Favorite movie: Ace Ventura

Favorite musician: Jagged Edge

Favorite athlete: Lance Armstrong

Favorite team: Miami Heat

Favorite read:Michael Jordan's *I Can't Accept Not Trying*

Favorite food: Italian

Favorite class/subject: History

Favorite pre-game ritual: Prayer

I want to meet: Jim Carrey and Will Ferrell

I most admire: My parents

Dream date:Carmen Electra

Career goal: Basketball coach

Arena I want to play in:Boston Garden or Staples Center

I want to defend against: Ray Allen

I want to vacation in: Europe

I drive a: Lexus IS300

SEYDOU KONÉ

FLORIDA ATLANTIC BASKETBALL 2006-07



11 SEYDOU KONÉ

JUNIOR
FORWARD
6-9, 250
PARIS, FRANCE

Junior College: Played for Bob Starkman at Broward Community College.

High School: Attended Cholet Basket in Cholet, France...played for Jean Francois Martin... averaged 17.3 points and 7.5 rebounds per game in 2002-03.

Personal: International business major...born May 28, 1983, in Ermont, France...son of Issa and Aissata Koné.





PERSONALITY PROFILE

Favorite video game: NBA Live

Favorite TV show: Chappelle's Show

Favorite movie: Four Brothers

Favorite musician: Jay-Z

Favorite athlete: Michael Jordan

Favorite team: 1996 Chicago Bulls

Favorite read: When Nothing Else Matters

Favorite food: African food

Favorite class/subject: Math

Favorite pre-game ritual: Listening to music

I want to meet: Michael Jordan

I most admire: My parents

Dream date:Beyonce Knowles

Arena I want to play in: United Center

I want to defend against: Chris Webber

I want to vacation in: Mali

JEFF PARMER

FLORIDA ATLANTIC BASKETBALL 2006-07




Junior College (2005-06):Played for Brian Mullican at Palm
Beach Community College.

Providence College (2004-05): Played for Tim Welsh at Providence College...played in 21 games while starting nine... averaged 2.0 points and 1.7 rebounds per game.

High School: Attended Niagara Falls High School in Niagara Falls, NY...played for Dan Bazzani... earned first-team all-conference honors in 2001, 2002 and 2003...nominated for the McDonald's All-American team in 2003.

Personal: Undecided in major...born April 27, 1985, in Niagara Falls, NY...son of Lisa McGrady...cousin is Tracy McGrady.



PERSONALITY PROFILE

Favorite video game: Madden 2006

Favorite TV show: The Jamie Foxx Show

Favorite movie: Love & Basketball

Favorite musician: Lil Wayne

Favorite athlete: Kevin Garnett

Favorite team: Boston Celtics

Favorite read: Hoop Dreams

Favorite food: Fried chicken

I want to meet: Kevin Garnett

I most admire: My mother

Dream date:Gabrielle Union

Dream job:Getting paid to do what I love

Arena I want to play in: Staples Center

I want to defend against: Kobe Bryant

I want to vacation in: Hawaii

ENI CUKA

FLORIDA ATLANTIC BASKETBALL 2006-07



ENICUKA

FRESHMAN
GUARD
6-2, 180
WESTON, FL

Niagara (2005-06): Did not play.

High School: Attended Cypress Bay High School in Weston, FL... coached by Jason Looky...closed career as program's all-time leader in points (1,102), assists (382) and steals (170)...three-year starter and three-time team MVP...team was 66-37 in his three seasons... averaged 22.7 points, 3.5 rebounds, 3.6 assists and 2.1 steals in five games as a senior despite missing much of the season with injury...ranked the 37th-best senior in the state by Floridahoops.com...named to the Broward County Athletic Association (BCAA) Five Fab... named to the First Team Big 8 after reaching the finals of the BCAA Big 8 Tournament... nominated for McDonald's All-American honors...averaged 18.5 points as a junior while being named honorable mention allstate and First Team All-County...played in the 2003-04 Dade vs. Broward All-Star game...averaged 6.8 assists as a sophomore.

Personal: Undecided in major... born Aug. 12, 1986, in Tiran, Albania...son of Fatmir and Miranda Cuka.



PERSONALITY PROFILE

Favorite video game: NBA Live

Favorite TV show: MTV Cribs

Favorite movie: He Got Game

Favorite musician: Jay-Z, 50 Cent

Favorite athlete: Kobe Bryant and Dwyane Wade

Favorite team: Miami Heat

Favorite read: Jordan Rules

Favorite food: Chicken alfredo

I want to meet: Michael Jordan

I most admire: Michael Jordan

Dream date:Jessica Alba

Arena I want to play in: American Airlines Arena (Miami, FL)

Away from the gym, I: Go to the movies or hang out with friends

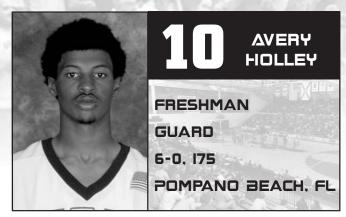
I want to vacation in: Europe

I drive a: 1997 Nissan Maxima

FAU BASKETBALL 2006-07


AVERY HOLLEY

FLORIDA ATLANTIC BASKETBALL 2006-07



High School: Attended Ely High School in Pompano Beach, FL... coached by Melvin Randall... averaged 20.9 points, 4.3 rebounds and 8.2 assists per game while shooting nearly 48% from the field and 75% from the free throw line as a senior...ranked the 21st-best senior in the state by Galaxy of Stars Basketball...named Second Team All-State (6A) by the Florida Sports Writers Association (FSWA)...6A Broward County Male Athlete of the Year...as a junior, averaged 19.4 points, 4.2 rebounds and 5.6 assists while being named Third Team All-State (6A) by the FSWA...team reached the 2005 state semifinals...chose Florida Atlantic University to play both basketball and football... received scholarship at FAU as an all-state wide receiver and defensive back.

Personal: Undecided in major... born Oct. 31, 1987, in Pompano Beach, FL...son of David Holley and Cherry Key.



PERSONALITY PROFILE

Favorite video game: NCAA Football

Favorite TV show: 106 & Park

Favorite movie:Blue Hill Avenue and New Jack City

Favorite athlete: Michael Jordan

Favorite team: Chicago Bulls

Favorite food:

Favorite class/subject: Math

I want to meet: Hip-hop artist Jay-Z

I most admire: Michael Jordan

Dream date:Beyonce Knowles

Dream job: Play in the NFL or NBA

Career goal: Play in the NFL or NBA

I want to defend against: Anyone

I want to vacation in: New York City

I drive a: 2005 Ford F-150


SANCHEZ HUGHLEY

FLORIDA ATLANTIC BASKETBALL 2006-07



High School: Attended Lyman High School in Longwood, FL...coached by Norman Ready...averaged 23.7 points per game, 7.4 rebounds per game, 4.6 assists per game, and two steals per game his senior season...named Second-Team All-State...Second-Team All-Seminole County...nominated for McDonald's All-American honors...Lymann High School Student-Athlete of the Year...student government vice-president...Rotary Club Student of the Year...performed over 1,000 hours of community service.

Personal: Undecided in major... born Sept. 3, 1987, in Orlando, FL...son of Kenneth and Jacqueline



PERSONALITY PROFILE

Favorite movie:

Bad Boys II

Favorite musician:

Young Jeezy

Favorite athlete:

Muhammad Ali

Favorite read:

Story of Martin Luther King, Jr.

Favorite food:

Shrimp pasta

Favorite class/subject:

Spanish

Favorite pre-game ritual:

Prayer

I want to meet:

Martin Luther King, Jr.

I most admire:

My mother

Dream job:

President

Career goal:

Successful businessman

Arena I want to play in:

Cameron Indoor Stadium

Away from the gym, I:

Work out

I want to defend against:

Kobe Bryant

I want to vacation in:


Australia

I drive a:

2004 Tahoe

XAVIER PERKINS

FLORIDA ATLANTIC BASKETBALL 2006-07




24 XAVIER PERKINS

FRESHMAN
GUARD
6-4, 225
DELRAY BEACH, FL

High School: Attended Saint Andrews School in Boca Raton, FL... coached by John O'Connell...set the school record with more than 2,000 career points...averaged 18.6 points, 7.1 rebounds and 3.8 assists as a senior...ranked the 12th-best senior in the state by Floridahoops.com and 16th by Galaxy of Stars Basketball... named First Team All-State (3A) by the Florida Sports Writers Association (FSWA)...named Player of the Year by the Boca Raton News, The Palm Beach Post and Sun-Sentinel... named MVP of the Florida Athletic Coaches Association (FACA) All-Star game...team was 29-2 and reached the state finals... named Third Team All-State (2A) by the FSWA as a junior.

Personal: Undecided in major...born March 17, 1988, in Boynton Beach, FL...son of Xavier, Sr., and Sharlene Perkins.



PERSONALITY PROFILE

Favorite video game: *Madden*

Favorite TV show: The Cosby Show

Favorite movie: Cars

Favorite musician: Robert Randolph

Favorite athlete: Vince Young

Favorite team: Miami Heat

Favorite read: The Odyssey

Favorite food: Corn

Favorite class/subject: English

I want to meet: Jesus

I most admire: My father

Arena I want to play in: American Airlines Arena (Miami, FL)

I want to defend against: LeBron James

THIS DATE IN FAU HISTORY

FLORIDA ATLANTIC BASKETBALL 2006-07

THIS DATE IN FAU HISTORY

NOVEMBER 18, 1988	Florida Atlantic, at the Division II level, plays its first men's basketball game and defeats Palm Beach Atlantic, 111-62.
FEBRUARY 28, 1994	In the second to last game of its first season at the Division I level, Florida Atlantic upsets North Carolina State, 75-71, in Raleigh, NC.
DECEMBER 1, 1998	Florida Atlantic pulls off the biggest upset in school history when it defeats Oklahoma State, 83-81, in Stillwater, OK. The Cowboys enter the game undefeated, ranked in the top-10 and 87 straight non-conference wins at home. The clinching bucket comes with four seconds left when Gary Durant steals an inbounds pass and scores to break an 81-81 tie.
MARCH 1, 2002	Robert Williams, a sophomore, makes a free throw with six seconds left in the championship game of the Atlantic Sun Tournament to break a 75-75 tie. The Owls hold on and win 76-75 to claim the school's first A-Sun title. The win gives Florida Atlantic an automatic bid to the NCAA Tournament, the team's first such appearance.
MARCH 14, 2002	As a no. 15 seed in the Southeast Region, Florida Atlantic plays its first-ever NCAA Tournament game. Taking on Alabama, the Owls run off 15 straight points in the first half and lead at the break. The Crimson Tide holds off the Owls' upset bid with an 86-78 victory.
DECEMBER 3, 2002	Florida Atlantic defeats the University of Miami, 74-73, in overtime at FAU Arena. The victory is the first for FAU against the Hurricanes, snapping a 15-game winless streak.
FEBRUARY 26, 2004	Earnest Crumbley sets a trio of team records. He scores 39 points and connects on 11 three-pointers to set game records. He also becomes FAU's all-time leading scorer in the process. Crumbley, who played from 2000-04, still holds all three records.
FEBRUARY 26, 2005	In his final game as an Owl, Mike Bell scores 18 points to become the fifth player in team history to score 1,000 points. His career total of 1,001 points makes him just the second player in FAU history with 1,000 points and 500 rebounds (514).
APRIL 18, 2005	Matt Doherty, the 2001 Associated Press Coach of the Year, is named the fifth men's basketball head coach in Florida Atlantic's history. Rex Walters is named associate head coach shortly afterward on April 20, 2005.
APRIL 28, 2006	Rex Walters becomes the sixth men's basketball head coach at Florida Atlantic, earning a promotion from associate head coach after just one season.

ALL-CONFERENCE HONOREES

FIRST TEAM

Mike Bell, 2004-05 Raheim Brown, 2001-02 Damon Arnette, 1998-99 Rodney Webb, 2005-06

SECOND TEAM

Mike Bell, 2003-04 Craig Buchanan, 1996-97 Phillip Huyler, 1996-97

ALL-FRESHMAN TEAM

Ty McTyer, 2004-05

Radio/Television Roster



Derrick Simmons

LAKE WALES, FL • SOCIAL SCIENCE



JUNIOR FORWARD 6-6, 210

Eni Cuka WESTON, FL • UNDECIDED

Avery Holley

POMPANO BEACH, FL • UNDECIDED



FRESHMAN GUARD 6-2,180

DeAndre Rice

FLINT, MI • SOCIOLOGY



SENIOR GUARD 6-3, 200

Sean Alarcon

BOCA RATON, FL • SOCIOLOGY



JUNIOR GUARD 6-3,195

FRESHMAN GUARD 6-0,175

Seydou Koné

PARIS, FRANCE • INTERNATIONAL BUSINESS



JUNIOR FORWARD 6-9, 250

Jeff Parmer

NIAGARA FALLS, NY • SOCIAL SCIENCE



JUNIOR FORWARD 6-8, 235

Sanchez Hughley ORLANDO, FL • UNDECIDED



FRESHMAN GUARD 6-4, 205

Xavier Perkins

DELRAY BEACH, FL • UNDECIDED



FRESHMAN GUARD 6-4, 225

Paul Graham III

PHILADELPHIA, PA • UNDECIDED



SOPHOMORE GUARD 6-5,190

Brent Crews

CHIPLEY, FL • SOCIAL SCIENCE



SENIOR GUARD 6-3, 215

Carlos Monroe

PHILADELPHIA, PA • UNDECIDED



SOPHOMORE FORWARD 6-8, 245





Rex Walters HEAD COACH



Mike Balado ASSISTANT COACH




Jeff Guin ASSISTANT COACH



Wendell Moore ASSISTANT COACH



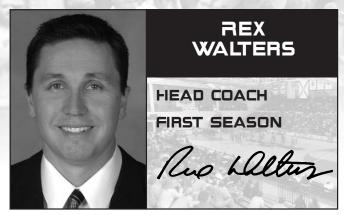
Justin Bauman DIRECTOR OF BASKETBALL OPS.



2006-07 COACHES

REX WALTERS

FLORIDA ATLANTIC BASKETBALL 2006-07



Rex Walters was named the sixth head men's basketball coach at Florida Atlantic University on April 28, 2006. The promotion from associate head coach came after one season of working side-by-side with

Matt Doherty in laying a foundation for college basketball in Boca Raton.

Walters joined the FAU staff on April 20, 2005. One year and eight days later, he became a head coach for the first time in his coaching career. He will lead an Owls' roster of 14 student-athletes—including 13 players recruited since his original hire date—into the

program's first season in the
Sun Belt Conference. He
returns five regulars who
averaged 4.3 points per
game or more last
season, including
leading scorer
DeAndre Rice (16.1
ppg) and A-Sun AllFreshmen honoree Carlos
Monroe (11.0 ppg).

With Walters on the sidelines in 2005-06, Florida Atlantic closed its tenure in the Atlantic Sun Conference with a 15-13 record overall and the program's best conference record at 14-6. The 15 victories were a fivewin improvement over 2004-05, when the Owls went 10-17 overall.

Prior to Florida Atlantic, Walters' first collegiate coaching job came at Valparaiso, a two-year stint as an assistant under Homer Drew. The 2003-04 Hornets were 18-13 overall and finished first in the Mid-Continent Conference with a record of 11-5.

The following season, Walters' second on the bench, Valparaiso went 15-16, earning third place in the MCC with a 10-6 mark. His coaching career began in 2002-03 in Overland Park, KS, where he served as an assistant coach for a Blue Valley Northwest High School team that reached the Kansas Class 6A State Tournament.



Walters' pedigree for coaching began as a player, receiving tutelage from some of the game's legendary coaches. Roy Williams at the University of Kansas and the NBA's Chuck Daly, Larry Brown and Pat Riley all mentored Walters during his years as a player.

He first made his name known in college, starring for two seasons at Kansas. In 68 starts under Williams, he averaged 15.6 points per game, leading the Jayhawks in scoring during both his junior and senior campaigns.



KU combined to go 56-12 overall in 1991-92 and 1992-93, winning back-to-back Big Eight titles and reaching the 1993 Final Four. Walters was named to the All-Big Eight team both seasons and won Big Eight Male Athlete of the Year as a senior in 1993.

As a junior, Walters averaged 16.0 points per game as the Jayhawks went 27-5. In his senior season, KU had a record of 29-7, with Walters scoring at a clip of 15.3 points per game.

Walters was an outstanding scorer from all areas of the

REX WALTERS

FLORIDA ATLANTIC BASKETBALL 2006-07

HEAT'

WALTER'S FILE

Birthplace: Omaha, NE

Education: University of Kansas (B.S. Education, 1993)

Coaching Experience: 2002-2003 Blue Valley Northwest (KS) HS, Assistant Coach

2003-2005 Valparaiso University, Assistant Coach

2005-2006 Florida Atlantic University, Associate Head Coach

2006-present Florida Atlantic University, Head Coach

Pro Playing Experience: 1993-1995 New Jersey Nets (traded Nov. 1995)

1995-1998 Philadelphia 76ers (waived Jan. 1998) 1998-2000 Miami Heat (signed Jan. 1998)

2000-2002 Internationally and in the ABA



Coach Walters with his wife, Deanna, and their four children (from L-R): Riley, Drew, Addison and Gunner.

court at Kansas, shooting nearly 51% from the field, 42% from three-point range and 85% at the free throw line. His college career originally began at Northwestern University, where he earned honorable mention from the Big 10 in 1989-90 after leading the team in scoring (17.6 ppg), three-point shooting (47.3%), free throw shooting (79.4%) and assists (125) as a sophomore. It was during his senior season at Kansas that Walters made his first connection



with Doherty, who joined the team as an assistant coach. The two reunited again for Doherty's single season at FAU, opening the door for Walters' move to the top.

After graduating from Kansas in 1993 with a B.S. in education, Walters was taken by New Jersey as the 16th overall pick in the 1993 NBA Draft. He went on to play seven seasons in total with the Nets, Philadelphia 76ers and Miami Heat, averaging 4.6 points and 1.7 assists per game in 13.7 minutes.

Walters averaged a career-best 6.8 points per game for Philadelphia in 1996-97, and made 67 career starts in 335 games. His career assist-to-turnover ratio was nearly two-to-one.

He was New Jersey's top three-point shooter in 1994-95 (36.2%) and Philadelphia's top long-range marksman in 1996-97 (38.5%). A constant competitor who is always ready for the game, he averaged 12.8 points and 7.3 assists per game in eight starts for the 76ers to end the 1995-96 season.

Walters' professional career spanned nine seasons in total, ending in 2002 after playing internationally for two years and also winning an American Basketball Association title with the Kansas City Knights.

A native of Omaha, NE, Walters and his wife, Deanna, have four children: Addison (9), Drew (7), Riley (4) and Gunner (2).


REX WALTERS

FLORIDA ATLANTIC BASKETBALL 2006-07

WHAT THEY ARE SAYING...

PAT RILEY HEAD COACH MIAMI HEAT

"I believe that Florida Atlantic University has picked one of the best young coaches in college basketball, if not all of basketball. Rex had a great career, not only as a high school, college and professional player, but he had the passion of a person who wanted to be a coach. That is what has led him to this opportunity. He will do a great job for Florida Atlantic."



MATT DOHERTY HEAD COACH SOUTHERN METHODIST UNIVERSITY

On Walters as a player: "He was one of my favorite players because he was so focused on being a great player and helping his team win. One of the best competitors I've been around."

On Walters as an assistant: "Rex was an excellent assistant because he could recruit and coach. He has such a bright basketball mind, plus he was highly organized. When I put my head on the pillow each night, I knew Rex had the program in order. He gave me peace of mind."

On Walters as the next head coach at FAU: "Rex will bring continuity to FAU basketball and build on the foundation we laid in year one. FAU basketball is in good hands and I am confident that the Owls will soar to new heights under his leadership."

On Walters' resume to be a head coach:

"Rex has experiences that no other college coach in the country has: Final Four participant, played in the NBA and in Europe and was exposed to the coaching expertise of Hall of Fame coaches Roy Williams, Pat Riley, Larry Brown and Chuck Daly. He has a resume that is unmatched in college basketball."



REX WALTERS

FLORIDA ATLANTIC BASKETBALL 2006-07

STAN VAN GUNDY FORMER HEAD COACH MIAMI HEAT

"I'm really excited for Rex. Florida Atlantic is a great situation. It is a great institution in a beautiful city and a great opportunity for Rex. I think Rex is one of the hardest working players that I had the good fortune to coach in the NBA. Any player playing for him will be playing for a guy that knows what it takes to be the best player possible. If any player wants to improve as a basketball player, Rex is the coach they want to play for."



"Rex is a wonderful person and will do a great job as head coach. He is one of the top four competitors I've coached in 33 years. This competitiveness and his work ethic is something the Florida Atlantic players and fans will really love. He will be outstanding."

MARK TURGEON HEAD COACH WICHITA STATE UNIVERSITY

"I think Rex is truly one of the best young coaches in America. Rex has a tremendous work ethic and a strong knowledge of the game. He will do a great job of building the FAU program."

HOMER DREW HEAD COACH VALPARAISO UNIVERSITY

"His knowledge of the game from both his collegiate and professional career and his ability to relate with young people give him a distinct advantage as a coach. Florida Atlantic is getting both a wonderful coach and a quality family man."



MIKE BALADO

FLORIDA ATLANTIC BASKETBALL 2006-07





Coach Balado and his fiancée, Alicia.

Mike Balado came to Florida Atlantic University in the summer of 2005 as a coach with in-depth knowledge of junior college and South Florida prep basketball. After one season, he was the first assistant hired by first-year head coach Rex Walters.

Balado's background has paid significant dividends for FAU, with all eight newcomers for 2006-07 having a prior connection to Florida, including seven who have attended South Florida high schools and/or junior colleges. In addition, his ability to speak fluent Spanish makes him a valuable resource when recruiting internationally.


From 2003 to 2005, Balado coached at Miami Dade College, where he helped lead the Sharks to consecutive winning seasons. Among his responsibilities were coordinating recruiting, scouting, travel and academic maturation. He also assisted with scheduling and budgeting.

In 2003-04, MDC posted a 17-13 record and then went 27-5 in 2004-05 on its way to winning the Southern Conference Championship. That 27-5 mark was the best in school history.

MDC was ranked among the topthree teams in the state throughout the 2004-05 campaign. Balado recruited four of MDC's 2004-05 all-conference selections, including the conference player of the year. Prior to MDC, Balado was an assistant coach at Nova Southeastern University for the 2002-03 season. From 2000 to 2002, Balado was an assistant coach and health instructor at Miami Southridge High School. The 2000-01 team advanced to its first regional final and represented MSHS in the Florida High School Athletic Association (FHSAA) State Tournament. In 2001-02, Southridge won the district regular-season championship.

Balado's collegiate coaching experience began at Augusta (GA) State University, where he served as a graduate assistant from 1998 to 2000.

The native of Miami played collegiate basketball at St. Thomas University in Miami, where he was a two-year starter and captain and earned a bachelor's degree in Psychology in 1998. He received a master's of education in exercise and sport science from Augusta State in 2000.



BALADO FILE

Birthplace: Miami, F

Education: St. Thomas University (B.S. Psychology, 1998)

Augusta State University (M.Ed. Exercise and Sport Science, 2000)

Coaching Experience:


1998-2000Augusta State University, Graduate Assistant Coach2000-2002Miami Southridge High School, Assistant Coach2002-2003Nova Southeastern University, Assistant Coach

2003-2005 Miami Dade College, Assistant Coach
2005-present Florida Atlantic University, Assistant Coach

JEFF GUIN

FLORIDA ATLANTIC BASKETBALL 2006-07





Coach Guin, Betsy, and twins Ellee Jane and Troy Michael

Jeff Guin begins his first season as an assistant coach at Florida Atlantic University and was the first new staff member hired by first-year head coach Rex Walters. He will focus on recruiting in Florida and the Midwest and be responsible for scheduling.

Prior to joining the FAU staff in May 2006, Guin spent three seasons as an assistant coach at Western Illinois, where the 2004-05 team improved by eight wins over his rookie season. His primary duties at WIU were recruiting, individual instruction, scouting, team travel and academic advisor.

Guin served in an administrative role with the University of Illinois from 1997 to 2003, where he concentrated his efforts on scouting, tape exchange and directing the Illini summer basketball camps.

He helped Illinois to five NCAA Tournament appearances, three Big Ten titles (1998, 2001, 2002) and a Big Ten Tournament title in 2003. The Illini's five NCAA Tournament appearances included both Elite Eight and Sweet 16 berths.

Prior to beginning his coaching career at Illinois, Guin served as a student manager at the University of Florida for both Lon Kruger (1993-96) and Billy Donovan (1996-97). Under Kruger, Guin helped the Gators to a Final Four trip in 1994 and an NCAA Tournament berth in 1995.

Guin also gained valuable experience working for two summers with USA Basketball. In 1995 he was a member of the support staff for the World University Games team trials and training camp, and in 1996 he was on the support staff for the Olympic Team Exhibition Tour and the Olympic Games.

Guin completed three degrees during his time at Florida - a

bachelor's degree in education in 1995, a master's in education in 1996 and a master's in sport management in 1997. Prior to attending Florida he played two years at Okaloosa-Walton Community College in Niceville, FL, where he earned Academic All-America NJCAA Region 8 honors in 1992 and 1993.

Originally from Fort Walton Beach, FL, Guin and his wife, Betsy, are the parents of twins, Troy Michael and Ellee Jane, born Dec. 27, 2005.

GUIN FILE

Birthplace: Fort Walton Beach, FL

Education: University of Florida (B.A. Education, 1995) University of Florida (M.A. Education, 1996)

University of Florida (M.S. Sport Management, 1997)

Coaching Experience:


1993-1997 University of Florida, Student Manager

1997-2003 University of Illinois, Administrative Assistant Coach

2003-2006 Western Illinois University, Assistant Coach 2006-present Florida Atlantic University, Assistant Coach

WENDELL MOORE

FLORIDA ATLANTIC BASKETBALL 2006-07





Coach Moore with his wife, Tamelia, and their three children (from L-R): Aunni, Noah and Peydan.

Wendell Moore is in his first year as an assistant at Florida Atlantic. He brings a background of success at multiple levels as both a player and as a coach.

Moore served as an assistant coach at Redlands Community College in El Reno, OK, from 2004 to 2006. RCC led the nation in team grade-point average (3.43) and finished with a two-year combined record of 50-10.

He also coached for five seasons at Wyandotte High School, competing against the top prep teams in Kansas City, KS. From 1999 to 2001, he taught English and served as an associate head coach in the USD 500 district.

From 2001 to 2004, Moore was a para-educator and head coach at Wyandotte. His varsity teams improved each season, totaling 37 wins in three years, with all five members of his 2004 senior class receiving scholarships to play college basketball.

Moore played collegiate ball for two seasons at Georgia Southern, where he helped lead the 1991-92 GSU squad to the NCAA Tournament with a school-record 25 wins. His senior campaign also included school records for three-point percentage and steals in a season.

His first college exposure as a player came at Hutchinson (KS) Community College, where he started on the nation's preseason no. 1 team as a sophomore in 1989-90. Moore's success as a player began at Wichita (KS) South High School, where he earned all-state honors after helping his team to an undefeated season while winning the 1988 6A state championship.

A native of Wichita, Moore completed his associate's degree in business administration at Hutchinson in 1990, and then graduated from Georgia Southern in 1993 with a bachelor's in communications. He and his wife, Tamelia, have three children: two sons, Noah (9) and Peydan (6), and a daughter, Aunni (3).

MOORE FILE

Birthplace: Wichita, KS

Education: Hutchinson Community College (A.A. Business Administration, 1990)

Georgia Southern University (B.S. Communications, 1993)

Coaching Experience:


1999-2001 USD 500, Associate Head Coach/Head JV Coach

2001-2004 Wyandotte High School, Head Coach

2004-2006 Redlands Community College, Assistant Coach
2006-present Florida Atlantic University, Assistant Coach

JUSTIN BAUMAN

FLORIDA ATLANTIC BASKETBALL 2006-07



Justin Bauman joined Florida Atlantic University's basketball staff in May of 2006 as Director of Basketball Operations for firstyear head coach Rex Walters. His responsibilities include coordinating travel, managing the program's day-to-day operations, film, scouting and recruiting, as well as camp director.

Bauman brings hands-on experience with student-athletes at the major Division I level. Prior to joining the FAU staff, he worked at the University of Kansas from 2000 to 2006, serving as a student manager for three seasons before being promoted to head manager and student assistant coach for the next three seasons.

As head manager under Bill Self from 2003 to 2006, he assisted with on-campus recruiting, practices, scouting reports and team travel. He oversaw the student support staff and all aspects of the team's equipment and apparel needs.

From 2000 to 2003, Bauman assisted Roy Williams' staff with gameday and practice operations. While at Kansas, Bauman was part of four Big XII regular-season championships, one postseason Big XII championship, two Final Fours and six-consecutive NCAA Tournament appearances. He also coached and directed summer camps.



Justin Bauman and his dog, Tater.

Bauman played collegiate basketball for one season at Lincoln (IL) College, where he earned honors as a scholarathlete. A native of Canton, IL, Bauman graduated from Kansas with a bachelor's degree in sports management & fitness in 2004 and a master's degree in sports studies in 2006.

BAUMAN FILE

Birthplace: Canton, IL

Education: University of Kansas (B.S. Sports Management & Fitness, 2004)

University of Kansas (M.S. Sports Studies, 2006)

Coaching Experience:

2000-2003 University of Kansas, Student Manager

2003-2006 University of Kansas, Head Manager/Student Assistant Coach
2006-present Florida Atlantic University, Director of Basketball Operations

FAU BASKETBALL 2006-07

SUPPORT STAFF

FLORIDA ATLANTIC BASKETBALL 2006-07



Sara Mahoney joined FAU in the fall of 2006 as the director of the tutoring program and the academic advisor for men's basketball, as well as assisting with the Champs/Life Skills course.

Sara Mahoney

MEN'S BASKETBALL ACADEMIC ADVISOR

Prior to FAU, Mahoney worked as a graduate assistant at the University of Connecticut in the school's counseling program for intercollegiate athletes beginning in the fall of 2004. She worked with baseball, softball and football student-athletes to organize their schedules and progress toward degree requirements.

Mahoney received her master's degree in sports management from the University of Connecticut, where she also completed bachelor's degree in business administration with a concentration in marketing.

While completing her undergraduate degree at Connecticut, Mahoney was a member of the Huskies' Division I women's ice hockey team from 2001-04. She transferred to Connecticut from Northeastern University, where she spent the 2000-01 school year.

Awards received during her playing career include being named to the All-Academic Hockey East Team from 2002-04.



Leah WahlgrenAdministrative Assistant
to Rex Walters



Randy Warren Head Athletic Trainer



Mike Boseak Assistant Director of Athletic Media Relations



Juan Carlos Santana Men's Basketball Strength Coach



Hunter Hinkle
Assistant Equipment
Manager



Danielle DanielDirector of Operations



David HessMassage Therapist



Jarrod Gravatt


Manager



Eric Yesner Manager



Josh Yesner Manager



 FAU made its first appearance in the NCAA Tournament in 2002

 The Owls were placed in the Southeast Regional and nearly upset No. 2 seed Alabama in the first round

ALABAMA

PERIOD ;

VILLE, SOUTH



2006 TEAM AWARDS

FLORIDA ATLANTIC BASKETBALL 2006-07

Florida Atlantic University Male Student-Athlete of the Year

Fred Marshall

Team MVP

Rodney Webb

Most Improved

Quinton Young

Coaches' Award

Lamar Moore

Defensive Award

Brent Crews

Assists Leader

Brent Crews

Top Screen Setter

Fred Marshall

Most Charges Drawn

Rodney Webb

Free Throw Percentage Award

Kevin Green


Team Captains

Fred Marshall

Lamar Moore

Rodney Webb

Quinton Young



TEAM RECORDS

FLORIDA ATLANTIC BASKETBALL 2006-07

1,000 POINTS

Player	Points	Years	Games
Earnest Crumbley	1,559	2000-04	118
Craig Buchanan	1,501	1993-97	105
Jeff Cowans	1,388	2000-04	115
Damon Arnette	1,246	1996-99	75
Mike Bell	1,001	2003-05	54




Player	Reb.	Years	Games
Robert Williams	575	2000-05	122
Damon Arnette	551	1996-99	75
Mike Bell	514	2003-05	54



Robert Williams, 2000-05




Earnest Crumbley, 2000-04



Craig Buchanan, 1993-97



Mike Bell, 2003-05



Damon Arnette, 1996-99

SEASON RECORDS

MOST POINTS SCORED

2,303 in 2001-02

2,260 in 1989-90

2,258 in 1988-89 2,237 in 1990-91

2,157 in 2003-04

HIGHEST SCORING AVERAGE PER GAME

82.9 in 1990-91 (2,237 points in 27 games)

80.7 in 1989-90 (2,260 points in 28 games)

80.6 in 1988-89 (2,258 points in 28 games) 77.0 in 2003-04 (2,157 points in 28 games)

76.8 in 2004-05 (2,073 points in 27 games)

HIGHEST AVERAGE SCORING MARGIN

8.0 in 1989-90

MOST POINTS ALLOWED

2,519 in 2000-01

2 411 in 1999-00

2,352 in 1988-89

2 341 in 1993-94 2,283 in 1992-93

HIGHEST SCORING AVERAGE PER GAME ALLOWED

86.7 in 1993-94 (2,341 points in 27 games)

84.0 in 1988-89 (2,352 points in 28 games)

82.4 in 1998-99 (2,143 points in 26 games)

81.5 in 1992-93 (2,283 points in 28 games)

81.3 in 2000-01 (2,519 points in 31 games)

MOST FIELD GOALS MADE

886 in 1989-90

859 in 1990-91

859 in 2001-02

840 in 1988-89

800 in 2003-04



Damon Arnette helped FAU set the school record for highest free throw percentage in 1999-2000.



The 1990-91 team, featuring Shane Taylor and Dexter Hill, posted the highest scoring average per game in FAU history.

MOST FIELD GOALS ATTEMPTED

2,011 in 2001-02

1,928 in 2000-01

1,834 in 2003-04

1,801 in 1988-89 1,785 in 2002-03

HIGHEST FIELD GOAL PERCENTAGE

.515 in 1989-90 (886-for-1,720)

.504 in 1990-91 (859-for-1,706)

.475 in 2005-06 (746-for-1,572) .471 in 1996-97 (684-for-1,453)

.466 in 1988-89 (840-for-1,801)

MOST THREE-POINT FIELD GOALS MADE

216 in 2005-06

210 in 2003-04

206 in 2000-01

200 in 1999-00 195 in 1998-99

MOST THREE-POINT FIELD GOALS ATTEMPTED

611 in 2000-01

605 in 1999-00 604 in 2003-04

592 in 1998-99

549 in 2004-05

HIGHEST THREE-POINT FIELD GOAL PERCENTAGE

.399 in 2005-06

.396 in 1988-89

.365 in 1990-91

.357 in 1995-96 .352 in 2004-05

MOST FREE THROWS MADE

494 in 1988-89

457 in 1989-90

454 in 1996-97 452 in 1991-92

436 in 1995-96

MOST FREE THROWS ATTEMPTED

701 in 1988-89

690 in 1991-92 682 in 1996-97

652 in 1989-90 630 in 1995-96

HIGHEST FREE THROW PERCENTAGE

.711 in 1999-00 (383-for-539)

.707 in 1990-91 (430-for-608) .705 in 1988-89 (494-for-701)

.701 in 1989-90 (457-for-652) .692 in 1995-96 (436-for-460)

MOST REBOUNDS 1.222 in 1989-90

1,212 in 2001-02

1,164 in 2000-01

1,152 in 1988-89

1,129 in 1991-92

HIGHEST REBOUNDING AVERAGE PER GAME

43.6 in 1989-90 (1,222 rebounds in 28 games)

41.1 in 1988-89 (1,152 rebounds in 28 games)

40.3 in 1991-92 (1,129 rebounds in 28 games)

39.1 in 2004-05 (1,056 rebounds in 27 games)

39.1 in 2001-02 (1,212 rebounds in 31 games)

39.1 in 1996-97 (1,055 rebounds in 27 games)

MOST ASSISTS

483 in 1989-90

483 in 2001-02

464 in 1988-89 441 in 2005-06

429 in 1990-91

HIGHEST ASSIST AVERAGE PER GAME

17.3 in 1989-90 (483 assists in 28 games)

16.6 in 1988-89 (464 assists in 28 games)

15.9 in 1990-91 (429 assists in 27 games)

15.8 in 2005-06 (441 assists in 28 games) 15.6 in 2001-02 (483 assists in 31 games)

TEAM RECORDS

FLORIDA ATLANTIC BASKETBALL 2006-07



FAU's all-time leading rebounder Robert Williams helped the team post two of its top three rebounding seasons.

MOST BLOCKED SHOTS

117 in 2004-05

113 in 1996-97

108 in 2001-02

104 in 1995-96

104 in 1994-95

MOST STEALS

294 in 2001-02 278 in 1989-90

272 in 1998-99

267 in 1990-91

263 in 2002-03

MOST VICTORIES

21 in 1989-90 19 in 2001-02

MOST CONSECUTIVE VICTORIES

8 in 1989-90

MOST CONSECUTIVE LOSSES

25 in 1999-00

SINGLE GAME

MOST POINTS SCORED

111 vs. Palm Beach Atlantic, 111-62 (11/18/88)

110 vs. Webber, 110-77 (2/25/89)

107 vs. Jacksonville, 107-104 (12/4/05)

LARGEST MARGIN OF VICTORY

51 at Nova Southeastern, 105-54 (1/22/91)

49 vs. Palm Beach Atlantic, 111-62 (11/18/88)

43 vs. Southeastern College, 98-55 (12/05/89)

LARGEST MARGIN OF DEFEAT

58 at Florida, 100-42 (11/27/00)

54 at St. Leo, 136-82 (2/9/91) 51 at Florida State, 110-59 (12/1/93)

MOST POINTS SCORED BY AN OPPONENT

122 at Troy, 122-97 (2/13/93)

121 vs. Troy, 121-93 (1/6/93)

118 vs. Southern, 118-92 (12/7/91)

FEWEST POINTS SCORED

35 at Virginia Tech (2/4/95)

40 vs. Akron (12/29/92) 42 at Florida (11/27/00)

FEWEST POINTS SCORED BY AN OPPONENT

32 vs. Palm Beach Atlantic (11/23/91)

43 vs. Mercy (1/10/91)

44 vs. Embry-Riddle (11/18/89)

MOST POINTS SCORED, BOTH TEAMS

219 at Troy, 122-97 Loss (2/13/93)

FEWEST POINTS SCORED, BOTH TEAMS

99 vs. Mercy, 56-43 Win (1/10/91)

MOST FIELD GOALS MADE

48 vs. St Mary's (11/20/01)

47 vs. Trinity Baptist (11/27/89)

45 vs. Palm Beach Atlantic (11/18/88)

MOST FIELD GOAL ATTEMPTS

86 at Mercer (1/3/05) 86 at Gardner-Webb (2/26/05)

85 vs. Webber (2/25/89)

HIGHEST FIELD GOAL PERCENTAGE

.696 vs. Kennesaw State, 32-for-46 (2/18/06)

.678 vs. St. Leo, 40-for-59 (11/20/89)

.660 at Campbell, 33-for-50 (1/17/06)

MOST THREE-POINT FIELD GOALS MADE

18 vs. Campbell (2/26/04)

15 Three times

MOST THREE-POINT FIELD GOAL ATTEMPTS

39 vs. Campbell (2/26/04)

38 vs. Troy (2/10/01)

37 at Ohio State (12/17/98)

HIGHEST THREE-POINT FIELD GOAL PERCENTAGE (Min. 5 made)

.706 vs. Kennesaw State, 12-for-17 (2/18/06)

.652 at Campbell, 15-for-23 (1/17/06)

.647 at Centenary College, 11-for-17 (2/21/98)

MOST FREE THROWS MADE

38 vs. Florida International (1/24/98)

37 vs. Rosary (12/30/89)

35 vs. Georgia State (1/2/99)

MOST FREE THROW ATTEMPTS

52 vs. Jacksonville (12/4/05)

51 vs. Lehigh (12/28/96)

49 vs. Georgia State (1/2/99)

49 vs. Barry (12/04/91)

MOST REBOUNDS

60 vs. Palm Beach Atlantic (11/18/88)

58 vs. Hannibal-Lagrange College (12/17/91)

56 at Miami (11/16/97)

56 vs. St. Mary's (11/20/01)

MOST ASSISTS

33 vs. Webber (2/25/89)

31 vs. Mary Washington (12/29/03)

28 vs. Trinity Baptist (11/27/89)

MOST STEALS

23 vs. Embry-Riddle (11/18/89)

18 at Centenary College (1/25/99)

18 vs. Nova Southeastern (11/27/02)

MOST BLOCKED SHOTS

12 at Campbell (2/24/05)

11 vs. Miami (12/03/02)

10 vs. Nova Southeastern (2/17/97)

10 vs. St. Mary's (11/20/01)

MOST TURNOVERS

47 vs. St. Leo (12/3/88)

35 at North Carolina State (11/22/96)

FEWEST TURNOVERS

5 vs. USF (1/21/95)

5 at Colgate (11/18/05)

6 Three times



The 2002 team scored the most points in FAU history on its way to an Atlantic Sun Championship and the school's only NCAA Tournament berth.

FLORIDA ATLANTIC BASKETBALL 2006-07

SINGLE-GAME

MOST POINTS SCORED

39	Earnest Crumbley vs. Campbell (2/26/04)
38	Ray Schultz at Florida Memorial (2/23/89)
35	Marlon Jemerson vs. Centenary College (1/8/94
35	Mike Bell vs. Lipscomb (1/19/04)

Quinton Young at Campbell (2/24/05) Ron McLin vs. Flagler (2/17/89)

Shane Taylor vs. Southern Methodist (1/3/91) 34 33 Shane Taylor vs. St. Thomas (1/29/91)

32 Damon Arnette vs. Bethune-Cookman (12/12/98) 31 Damon Arnette vs. Georgia State (1/2/99) Raheim Brown vs. Virginia Commonwealth (12/8/01) 31


Earnest Crumbley vs. Jacksonville State (12/1/98) 31 Gary Durrant at Oklahoma State (12/01/98) Shane Taylor vs. Webber (1/16/90) 31 31

Damon Arnette vs. Mercer (2/6/99) 30

Jeff Cowans at Troy (12/2/00) 30 James Turner vs. Florida International (1/24/98) 30

30 Rodney Webb vs. ETSU (2/16/06) 30 Ron McLin at Tampa (2/11/89)

30 Shane Taylor at Florida Tech (12/15/90) Shane Taylor vs. Florida Tech (11/28/90) Elvin Hazell at East Carolina (1/21/93)



Shane Taylor averaged 20.0 points in 1990-91.

MOST POINTS SCORED IN A REGULAR SEASON CONFERENCE GAME

Earnest Crumbley vs. Campbell (2/26/04)

MOST POINTS SCORED IN A CONFERENCE TOURNAMENT GAME

Ryan Hercek vs. Stetson (3/1/00)

MOST POINTS SCORED BY A FRESHMAN

Marlon Jemerson vs. Centenary College (1/8/94)

SEASON

MOST POINTS SCORED

544	Ron McLin, 1988-89 (28 games)
540	Shane Taylor, 1990-91 (27 games)
525	Damon Arnette, 1998-99 (24 games)
516	Mike Bell, 2004-05 (27 games)
508	Raheim Brown, 2001-02 (31 games)
485	Mike Bell, 2003-04 (27 games)
481	Dexter Hill, 1990-91 (27 games)
453	Earnest Crumbley, 2002-03 (28 games)

442	Craig Buchanan, 1995-96 (27 games)
435	DeAndre Rice, 2005-06 (27 games)
433	Rodney Webb, 2005-06 (28 games)
425	Jeff Cowans, 2001-02 (31 games)
422	Ryan Hercek, 1999-00 (29 games)
421	Daryl Kanning, 1989-90 (28 games)
418	Damon Arnette, 1997-98 (26 games)
408	Elvin Hazel, 1992-93 (28 games)
408	Jeff Cowans, 2002-03 (28 games)
404	Craig Buchanan, 1996-97 (24 games)

UIGUES! 3C	OKING AVERAGE
21.9	Damon Arnette, 1998-99 (24 games)
20.0	Shane Taylor, 1990-91 (27 games)
19.4	Ron McLin, 1989-90 (28 games)
19.1	Mike Bell, 2004-05 (27 games)
18.0	Mike Bell, 2003-04 (27 games)

MOST POINTS IN A SEASON (BY CLASS)

Freshman	425 by Jeff Cowans, 2000-01
Sophomore	383 by Craig Buchanan, 1994-95
Junior	544 by Ron McLin, 1988-89
Senior	540 by Shane Taylor, 1990-91

MOST POINTS BY TWO PLAYERS (SAME SEASON) 1.021 Shane Taylor/Dexter Hill, 1990-91



Mike Bell posted the highest scoring average in FAU history, scoring 18.5 points per game.

MOST POINTS BY THREE PLAYERS (SAME SEASON)

Shane Taylor/Dexter Hill /Darrin Herrick, 1990-91

HIGHEST SCORING AVERAGE BY TWO PLAYERS (same season)

Shane Taylor/Dexter Hill, 1990-91

HIGHEST SCORING AVERAGE BY THREE PLAYERS (same season)

51.8 Shane Taylor/Dexter Hill /Darrin Herrick, 1990-91

CAREER

MOST POINTS SCORED

1,559	Earnest Crumbley, 2000-0
1,501	Craig Buchanan, 1993-96
1,388	Jeff Cowans, 2000-03
1,246	Damon Arnette, 1996-98
1,001	Mike Bell, 2003-04
919	Michael Harvey, 1992-95
912	Shane Taylor, 1989-90
902	Phillip Huyler, 1994-96
841	Ron McLin, 1988-89
807	Robert Williams, 2000-04
787	Dexter Hill, 1990-91
777	Rob Ritter, 1992-95
770	Ryan Hercek, 1996-99
756	Daryl Kanning, 1988-89
751	Darrin Herrick, 1989-90

HIGHEST SCORING AVERAGE (Min 40 games)

HITOHIESI	SCOULING WELLIAGE (MILL 40
18.5	Mike Bell, 2003-04
17.2	Shane Taylor, 1989-90
16.6	Damon Arnette, 1996-98
15.4	Dexter Hill, 1990-91
15.0	Ron McLin, 1988-89

MOST DOUBLE-DOUBLES

SEASON

14	Mike Bell, 2004-05
11	Mike Bell, 2003-04
11	Raheim Brown, 2001-02

CAREER

Mike Bell, 2003-04

CONSECUTIVE GAMES WITH A DOUBLE-DOUBLE

Mike Bell, 2003-04



Phillip Huyler's 902 career points are eighth all-time in FAU history.

FIELD GOALS MADE

MOST FIELD GOALS MADE IN A GAME

Ron McLin vs. Florida Memorial College (2/23/89) Darrin Herrick vs. Florida Memorial (11/30/89) Raheim Brown vs. Virginia Commonwealth (12/8/01)

13 Mike Bell vs. Lipscomb (1/19/04)

MOST FIELD GOALS MADE IN A CONFERENCE GAME

Mike Bell vs. Lipscomb (1/19/04) Earnest Crumbley vs. Campbell (2/26/04) Mike Bell at Mercer (1/3/05) 12

MOST FIELD GOALS MADE IN A SEASON


216	Ron McLin, 1988-89 (28 games)
213	Raheim Brown, 2001-02 (31 games)
208	Shane Taylor, 1990-91 (27 games)
204	Mike Bell, 2004-05 (27 games)
193	Mike Bell, 2003-04 (27 games)
176	Dexter Hill, 1990-91 (27 games)
176	Damon Arnette, 1998-99 (24 games)
172	Craig Buchanan, 1995-96 (27 games)
170	Darrin Herrick, 1989-90 (28 games)
169	Daryl Kanning, 1989-90 (28 games)

MOST FIELD GOALS MADE IN A SEASON (BY CLASS)

Freshman 151 by Jeff Cowans, 2000-01 Sophomore 144 by Craig Buchanan, 1994-95 Junior 216 by Ron McLin, 1988-89 Senior 213 by Raheim Brown, 2001-02

MOST FIFLD GOALS MADE IN A CAREER

MOSI	FIELD GUALS MADE IN A CAREE
582	Craig Buchanan, 1993-96
503	Earnest Crumbley, 2000-03
494	Jeff Cowans, 2000-03
426	Damon Arnette, 1996-98
397	Mike Bell, 2003-04
350	Shane Taylor, 1989-90
346	Michael Harvey, 1992-95
341	Ron McLin, 1988-89
333	Robert Williams, 2000-04
326	Darrin Herrick, 1989-90



Daryl Kanning posted the highest single-season field goal percentage in FAU history at .667 in 1989-90.



Ron McLin made a record 216 field goals in 1988-89.

FIELD GOALS ATTEMPTED

MOST FIELD	GOALS ATTEMPTED IN A SEASON
435	Ron McLin, 1988-89 (28 games)
421	Mike Bell, 2004-05 (27 games)
419	Mike Bell, 2003-04 (27 games)
409	Earnest Crumbley, 2002-03 (28 games)
400	Raheim Brown, 2001-02 (31 games)
386	Craig Buchanan, 1995-96 (27 games)
373	Damon Arnette, 1998-99 (24 games)
372	Jeff Cowans, 2000-01 (31 games)
370	Jeff Cowans, 2002-03 (28 games)
366	Shane Taylor, 1990-91 (27 games)

MOST FIELD GOALS ATTEMPTED IN A CAREER

MOSI TILL	D GOVES WHEN HED IN W CH
1358	Earnest Crumbley, 2000-03
1292	Jeff Cowans, 2000-03
1274	Craig Buchanan, 1993-96
945	Damon Arnette, 1996-98
840	Mike Bell, 2003-04
830	Michael Harvey, 1992-95
788	Rob Ritter, 1992-95
684	Robert Williams, 2000-04
678	Darrin Herrick, 1989-90
667	Ron McLin. 1988-89

FIELD GOAL PERCENTAGE

HIGHEST FIELD GOAL PERCENTAGE IN A GAME (MIN. 9 MADE)

1.000	Raheim Brown, 9-for-9 vs. Campbell (2/28/01)
0.909	Rodney Webb, 10-for-11 vs. Kennesaw State (2/18/06)
0.900	Kahleaf Watson, 9-for-10 vs. Mercer (1/3/04)

HIGHEST FIELD GOAL PERCENTAGE IN A SEASON (MIN. 100 MADE)

.667	Daryl Kanning, 1989-90 (169-for-274)
.580	Shane Taylor, 1989-90 (142-for-245)
.568	Shane Taylor, 1990-91 (208-for-366)
.563	Cedric Peoples, 1996-97 (107-for-190)
530	Ron Mclin 1989-90 (125-for-232)

HIGHEST FIELD GOAL PERCENTAGE IN A CAREER (MIN. 200 MADE)

.579	Darryl Kanning, 1988-89
.573	Shane Taylor, 1989-90
.517	Dexter Hill, 1990-91
.512	Raheim Brown, 2000-01
.511	Ron McLin, 1988-89
.511	Cedric Peoples, 1993-96
.511	Elvin Hazell, 1991-92
.499	Rodney Webb, 2004-05

FAU BASKETBALL 2006-07

THREE-POINT FIELD GOALS

FLORIDA ATLANTIC BASKETBALL 2006-07

THREE-POINT FIELD GOALS MADE

MOST THREE-POINTERS MADE IN A GAME

Earnest Crumbley vs. Campbell (2/26/04)

Jeff Cowans at Troy State (12/2/00)

Earnest Crumbley vs. Miami (FL) (12/3/02)

MOST THREE POINTERS MADE IN A CONFERENCE REGULAR-SEASON GAME

Earnest Crumbley vs. Campbell (2/26/04)
Jeff Cowans at Troy State (12/2/00)

MOST THREE-POINTERS IN A CONFERENCE TOURNAMENT GAME

7 Kevin Sheppard vs. Jacksonville (2/28/02)

MOST THREE-POINTERS IN A SEASON

Ryan Hercek, 1999-2000 (29 games) Earnest Crumbley, 2002-03 (28 games) 88 Earnest Crumbley, 2002-03 (28 games) Earnest Crumbley, 2003-04 (28 games) Quinton Young, 2004-05 (27 games) DeAndre Rice, 2005-06 (27 games) 82 76 66 63 Jeff Cowans, 2000-01 (31 games) Earnest Crumbley, 2001-02 (31 games) 63 58 Jeff Cowans, 2000-01 (31 games) 53 Gary Durrant, 1998-99 (26 games) 53 Earnest Crumbley, 2000-01 (31 games) 53 Quinton Young, 2005-06 (28 games)

MOST THREE-POINTERS IN A SEASON (BY CLASS)

Freshman 63 by Jeff Cowans, 2000-01 Sophomore 63 by Earnest Crumbley, 2001-02 Junior 88 by Earnest Crumbley, 2002-03 Senior 97 by Ryan Hercek, 1999-00

MOST THREE-POINTERS IN A CAREER

Earnest Crumbley, 2000-03 286 Jeff Cowans, 2000-03 187 Ryan Hercek, 1996-99 166 140 Rob Ritter, 1992-95 129 Quinton Young, 2004-05 98 Michael Harvey, 1992-95 92 Gary Durrant, 1997-98 91 Mike Bell, 2003-04 Damon Arnette, 1996-98 82 79 James Turner, 1997-98



Quinton Young's career three-point percentage of .436 is tops in FAU history.



Jeff Cowans' 63 three-pointers as a freshman are the highest by an FAU rookie.

THREE-POINT FIELD GOALS ATTEMPTED

MOST THREE-POINTERS ATTEMPTED IN A GAME

18 Earnest Crumbley vs. Campbell (2/26/04) 16 Rob Ritter at Mercer (2/13/95)

MOST THREE-POINTERS ATTEMPTED IN A CONFERENCE REGULAR SEASON GAME

18 Earnest Crumbley vs. Campbell (2/26/04) 16 Rob Ritter at Mercer (2/13/95)

MOST THREE-POINTERS ATTEMPTED IN A CONFERENCE TOURNAMENT GAME

12 Ryan Hercek vs. Georgia State (3/2/00)

MOST THREE-POINTERS ATTEMPTED IN A SEASON

238 Ryan Hercek, 1999-00 (29 games) Earnest Crumbley, 2002-03 (28 games) 204 Earnest Crumbley, 2003-04 (28 games) 183 Quinton Young, 2004-05 (27 games) 180 Jeff Cowans, 2001-02 (31 games) Earnest Crumbley, 2000-01 (31 games) 171 Earnest Crumbley, 2001-02 (31 games) DeAndre Rice, 2005-06 (27 games) 169 167 Jeff Cowans, 2000-01 (31 games) 165 Mike Bell, 2004-05 (27 games) 143

MOST-THREE POINTERS ATTEMPTED IN A CAREER

Earnest Crumbley, 2000-03 Jeff Cowans, 2000-03 561 Ryan Hercek, 1996-99 449 430 Rob Ritter, 1992-95 296 Quinton Young, 2004-05 284 Mike Bell, 2003-04 265 James Turner, 1997-98 257 Michael Harvey, 1992-95 246 Gary Durrant, 1997-98 Damon Arnette, 1996-98 232

THREE-POINT FIELD GOAL PERCENTAGE

HIGEHST THREE-POINT FIELD GOAL PERCENTAGE IN A GAME (MIN. 5 MADE) .857 Damon Arnette, 6-for-7 vs. Jacksonville (1/16/99)

.857 Damon Arnette, 6-for-7 vs. Jacksonville (1/16, .857 Greg Brown, 6-for-7 vs. Stetson (2/7/94)

HIGHEST THREE-POINT FIELD GOAL PERCENTAGE IN A SEASON (MIN. 50 MADE)

.469 Quinton Young, 2005-06 (53-for-113) .415 Quinton Young, 2004-05 (76-for-183) .408 Ryan Hercek, 1999-00 (97-for-238) .402 Earnest Crumbley, 2003-04 (82-for-204) .395 DeAndre Rice, 2005-06 (66-for-167)

HIGHEST THREE-POINT FIELD GOAL PERCENTAGE IN A CAREER (MIN. 75 MADE) .436 Quinton Young, 2004-05

.381 Michael Harvey, 1992-95 .374 Gary Durrant, 1997-98 .370 Ryan Hercek, 1996-99 .366 Earnest Crumbley, 2000-03

FREE THROWS

FLORIDA ATLANTIC BASKETBALL 2006-07

FREE THROWS MADE

MOST FREE THROWS MADE IN A GAME

James Turner vs. Florida International (1/24/98)

MOST FREE THROWS MADE IN A CONFERENCE REGULAR SEASON GAME

James Turner vs. Florida International (1/24/98)

MOST FREE THROWS MADE IN A CONFERENCE TOURNAMENT GAME

Emmett Murphy vs. Stetson University (3/1/00)

MOST FREE THROWS MADE IN A SEASON

141	Phillip Huyler, 1996-97 (27 games)
128	Phillip Huyler, 1995-96 (27 games)
127	Damon Arnette, 1998-99 (24 games)
112	Dexter Hill, 1990-91 (27 games)
107	Ron McLin, 1988-89 (28 games)
106	Shane Taylor, 1990-91 (27 games)
106	Cedric Powell, 1998-99 (26 games)
106	Marques Williams, 1999-00 (30 games)
97	Damon Arnette, 1996-97 (25 games)
88	David Benjamin, 1988-89 (28 games)
88	Damon Arnette, 1996-97 (25 games)

MOST FREE THROWS MADE IN A SEASON (BY CLASS)

Freshman	106 by Cedric Powell, 1998-99
	106 by Marques Williams, 1999-00
Sophomore	77 by Craig Buchanan, 1994-95
Junior	128 by Philip Huyler, 1995-96
Senior	141 by Philip Huyler, 1996-97

MOST FREE THROWS MADE IN A CAREER

322	Phillip Huyler, 1994-96
312	Damon Arnette, 1996-98
274	Craig Buchanan, 1993-96
267	Earnest Crumbley, 2000-0
213	Jeff Cowans, 2000-03
194	Dexter Hill, 1990-91
193	Shane Taylor, 1989-90
164	Daryl Kanning, 1988-89
164	Cedric Peoples, 1993-96
163	Rodney Webb, 2004-05
153	Ron McLin, 1988-89

FREE THROWS ATTEMPTED

MOST FREE THROWS ATTEMPTED IN A GAME

James Turner vs. Florida International (1/24/98)

MOST FREE THROWS ATTEMPTED IN A CONFERENCE REGULAR SEASON GAME

20 James Turner vs. Florida International (1/24/98)

MOST FREE THROWS ATTEMPTED IN A CONFERENCE TOURNAMENT GAME

12 Emmett Murphy vs. Stetson University (3/1/00)

MOST FREE THROWS ATTEMPTED IN A SEASON


182	Damon Arnette, 1998-99 (24 games)
178	Phillip Huyler, 1996-97 (27 games)
172	Phillip Huyler, 1995-96 (27 games)
153	Dexter Hill, 1990-91 (27 games)
149	Marques Williams, 1999-00 (30 games
149	Ron McLin, 1988-89 (28 games)
144	Damon Arnette, 1997-98 (26 games)
136	Cedric Powell, 1998-99 (28 games)
136	Avery Headley, 2002-03 (28 games)
131	Shane Taylor, 1990-91 (27 games)

MOST FREE THROWS ATTEMPTED IN A CAREER

MOST FREE	THROWS ATTEMPTED IN A CA
455	Damon Arnette, 1996-96
424	Phillip Huyler, 1994-96
357	Craig Buchanan, 1993-96
337	Earnest Crumbley, 2000-03
304	Cedric Peoples, 1993-96
268	Dexter Hill, 1990-91
265	Jeff Cowans, 2000-03
256	Robert Williams, 2000-04
252	Shane Taylor, 1989-90
230	Rodney Webb, 2004-05



Ryan Hercek finished his career with a school-best .889 free throw percentage.



Phillip Huyler made 322 free throws in his career.

FREE THROWS PERCENTAGE

HIGHEST FREE THROW	PERCENTAGE IN	A GAME	(Min.	10 made)
--------------------	---------------	--------	-------	----------

1.000	Ryan Hercek, 13-for-13 vs. Florida International (1/24/98)
1.000	Phillip Huyler, 12-for-12 vs. Georgia State (1/11/97)
1.000	Marques Williams, 10-for-10 at Jacksonville (1/22/00)
1.000	Earnest Crumbley, 10-for-10 vs. Jacksonville State (2/14/02)

HIGHEST FREE THROW PERCENTAGE IN A SEASON (Min. 50 made)

.879	wayne Baxley, 1991-92 (58-for-66)
.857	Clay Fuller, 2000-01 (54-for-63)
.851	Ryan Hercek, 1999-00 (57-for-67)
.835	Khris Edden, 1993-94 (66-for-79)
.829	James Turner, 1997-98 (68-for-82)
.826	Ray Schultz, 1988-89 (57-for-69)
.817	Earnest Crumbley, 2003-04 (58-for-71)
.815	Jeff Cowans, 2001-02 (53-for-65)
.809	Shane Taylor, 1990-91 (106-for-131)
.808	Jeff Cowans, 2002-03 (63-for-78)

HIGHEST FREE THROW PERCENTAGE IN A CAREER (Min. 100 made)

889	Ryan Hercek, 1996-99
804	Jeff Cowans, 2000-03
792	Earnest Crumbley, 2000-03
792	Khris Edden, 1992-93
779	Cedric Powell, 1998
774	David Benjamin, 1988-89
768	Craig Buchanan, 1993-96
766	Shane Taylor, 1989-90
759	Phillip Huyler, 1994-96
747	Donald Smith 1989-90

FAU BASKETBALL 2006-07

REBOUNDS

FLORIDA ATLANTIC BASKETBALL 2006-07

SINGLE GAME

MOST REBOUNDS IN A GAME

23 Mike Bell vs. Stetson (2/12/04)

21 Daryl Kanning vs. Methodist (1/8/90)

Most Rebounds in a Conference Regular-Season Game

23 Mike Bell vs. Stetson (2/12/04)

Avery Headley at Gardner Webb (12/16/02)

MOST REBOUNDS IN A CONFERENCE TOURNAMENT GAME

11 Calvin Warner vs. Jacksonville (2/28/02)

SEASON

MOST OFFENSIVE REBOUNDS

102 Raheim Brown, 2001-02 (31 games) 91 Daryl Kanning, 1988-89 (28 games) 90 Mike Bell, 2003-04 (27 games) 86 Elvin Hazell, 1992-93 (28 games) 83 Mike Bell, 2004-05 (27 games) 83 Rodney Webb, 2005-06 (28 games)

MOST DEFENSIVE REBOUNDS

 172
 Mike Bell, 2003-04 (27 games)

 169
 Mike Bell, 2004-05 (27 games)

 161
 Raheim Brown, 2001-02 (31 games)

 142
 Daryl Kanning, 1988-89 (28 games)

 136
 Rodney Webb, 2005-06 (27 games)


 136
 David Cargill, 1991-92 (27 games)

MOST TOTAL REBOUNDS

Raheim Brown, 2001-02 (31 games) Mike Bell, 2003-04 (27 games) 262 Daryl Kanning, 1989-90 (28 games) 252 Mike Bell, 2004-05 (27 games) Daryl Kanning, 1988-89 (28 games) 233 Dexter Hill, 1990-91 (27 games) 228 Rodney Webb, 2005-06 (28 games) 219 Ingo Wolf, 1989-90 (28 games) 215 David Cargill, 1991-92 (27 games) 202 Damon Arnette, 1998-99 (24 games) 197

HIGHEST REBOUNDING AVERAGE PER GAME (Min. 20 games)

9.7 Mike Bell, 2003-04 9.4 Daryl Kanning, 1989-90 9.3 Mike Bell, 2004-05 8.5 Raheim Brown, 2001-02 8.4 Dexter Hill, 1990-91 8.3 Daryl Kanning, 1988-89



Robert Williams grabbed the most offensive and total rebounds in FAU history.



Mike Bell's 23 rebounds are a FAU single-game high.

8.2	Damon Arnette, 1998-99
7.8	Rodney Webb, 2005-06
7.7	Ingo Wolf, 1989-90
7.5	David Cargill, 1991-92

MOST REBOUNDS IN A SEASON (by Class)

Freshman 159 by Marques Williams Sophomore 183 by Damon Arnette Junior 262 by Mike Bell Senior 263 by Raheim Brown

CAREER

MOST OFFENSIVE REBOUNDS

270 Robert Williams, 2000-04
 193 Cedric Peoples, 1993-96
 192 Damon Arnette, 1996-98
 173 Mike Bell, 2003-04
 176 Craig Buchanan, 1993-96

MOST DEFENSIVE REBOUNDS

11031	DELENSIAE KEROOMAS
359	Damon Arnette, 1996-98
341	Mike Bell, 2003-04
309	Jeff Cowans, 2000-03
305	Robert Williams, 2000-04
289	Cedric Peoples, 1993-96

MOST TOTAL REBOUNDS

575	Robert Williams, 2000-04
551	Damon Arnette, 1996-98
514	Mike Bell, 2003-04
482	Cedric Peoples, 1993-96
454	Jeff Cowans, 2000-03
422	Craig Buchanan, 1993-96
383	Raheim Brown, 2000-01
379	Phillip Huyler, 1994-96
372	Rodney Webb, 2004-05
366	Bjorn Sjolund, 1993-96
361	Michael Harvey, 1992-95
347	Earnest Crumbley, 2000-03
339	Nick Neumann, 2000-02
332	Daryl Dingle, 2000-01
313	Elvin Hazell, 1991-92
288	Ceasar Yeadon, 1990-94

HIGHEST REBOUNDING AVERAGE PER GAME (Min. 40 games)

9.5	Mike Bell, 2003-04
7.3	Damon Arnette, 1996-98
7.2	Raheim Brown, 2000-01
5.8	Rodney Webb, 2004-05
5.4	Daryl Dingle, 2000-01
5.1	Elvin Hazell, 1991-92
4.8	Cedric Peoples, 1993-96
4 Q	Marlon Jamarcon 1003-0

4.7

4.7

Robert Williams, 2000-04

Phillip Huyler, 1994-96

FLORIDA ATLANTIC UNIVERSITY

ASSISTS

FLORIDA ATLANTIC BASKETBALL 2006-07



With 505 career assists, Earnest Crumbley is FAU's most prolific passer.

SINGLE GAME

MOST ASSISTS

Phillip Huyler at Centenary College (1/2/97) Earnest Crumbley at Jacksonville (1/9/04) 11

MOST ASSISTS IN A CONFERENCE REGULAR SEASON GAME

11 Phillip Huyler at Centenary College (1/2/97) 11 Earnest Crumbley at Jacksonville (1/9/04)

MOST ASSISTS IN A CONFERENCE TOURNAMENT GAME

Emmett Murphy vs. Georgia State (3/2/00) Earnest Crumbley vs. Troy (3/4/04)

SEASON

MOST ASSISTS

145	Earnest Crumbley, 2003-04 (28 games)
133	Earnest Crumbley, 2002-03 (27 games
133	Brent Crews, 2005-06 (27 games)
121	Kahleaf Watson, 2004-05 (27 games)
121	Donald Smith, 1989-90 (28 games)
120	Earnest Crumbley, 2001-02 (31 games)
120	John Smart, 2000-01 (31 games)
118	Donald Smith, 1990-91 (26 games)
107	Earnest Crumbley, 2000-01 (31 games)
106	Anthony Slater, 2001-02 (29 games)

HIGHEST ASSIST AVERAGE PER GAME (Min. 15 games)

HIGHESI	ASSIST AVERAGE PER GAME (
5.2	Earnest Crumbley, 2003-04
4.9	Brent Crews, 2005-06
4.8	Earnest Crumbley, 2002-03
4.5	Donald Smith, 1990-91
4.5	Kahleaf Watson, 2004-05
4.3	Donald Smith, 1989-90
4.1	Emmett Murphy, 1999-00
3.9	Earnest Crumbley, 2001-02
3.9	John Smart, 2000-01
3.7	Cedric Powell, 1998-99
3.7	Anthony Slater, 2001-02

HIGHEST ASSIST/TURNOVER RATIO (Min. 50 Assists)

птопезі	MOSIS TORNOVER RATTO (MIII. 30 MSSIS
1.71	John Smart, 2000-01 (120/70)
1.71	Anthony Slater, 2001-02 (106/62)
1.67	Earnest Crumbley, 2003-04 (145/87)
1.66	Brent Crews, 2005-06 (133/80)
1.55	Derek Jackson, 1994-95 (85/55)

MOST ASSISTS (by Class)
Freshman 107 by Earnest Crumbley, 2000-01 Sophomore 120 by Earnest Crumbley, 2001-02 133 by Brent Crews, 2005-06 133 by Earnest Crumbley, 2002-03 145 by Earnest Crumbley, 2003-04

CAREER

MOST ASSISTS

505	Earnest Crumbley, 2000-03
239	Donald Smith, 1989-90
202	Phillip Huyler, 1994-96
199	Kahleaf Watson, 2003-04
191	Jeff Cowans, 2000-03
175	Derek Jackson, 1994-95
163	Ryan Hercek, 1996-99
158	John Smart, 2000-01
157	Damon Arnette, 1996-98
156	Craig Buchanan, 1993-96

HIGHEST ASSISTS AVERAGE PER GAME (Min. 40 Games)

4.4	Donald Smith, 1989-90
4.3	Earnest Crumbley, 2000-03
3.5	Kahleaf Watson, 2003-04
3.2	Derek Jackson, 1994-95
2.7	John Smart, 2000-01

HIGHEST ASSIST/TURNOVER RATIO (Min. 125 Assists)

1./4	JUIIII JIIIait, 2000-01 (157/90)
1.66	Brent Crews, 2005 (133/80)
1.48	Ty McTyer, 2004-05 (127/86)
1.37	Derek Jackson, 1994-95 (163//119)
1.36	Earnest Crumbley, 2000-03 (505/370)



In his first season at FAU, Brent Crews posted the second-highest single-season assist total in program history.

STEALS/BLOCKED SHOTS

FLORIDA ATLANTIC BASKETBALL 2006-07

SINGLE GAME

MOST STEALS IN A GAME

11 Phillip Huyler at Campbell (1/18/97)

MOST STEALS IN A CONFERENCE REGULAR SEASON GAME

11 Phillip Huyler at Campbell (1/18/97)

MOST STEALS IN A CONFERENCE TOURNAMENT GAME

5 Earnest Crumbley vs. Jacksonville State (3/1/02) 5 Anthony Slater vs. Georgia State (3/2/02)

SEASON

MOST STEALS

86 76 Phillip Huyler, 1996-97 (27 games) Damon Arnette, 1998-99 (24 games) Cedric Powell, 1998-99 (26 games) 71 63 Shane Taylor, 1990-91 (27 games) Kahleaf Watson, 2004-05 (27 games) 63 62 Phillip Huyler, 1995-96 (27 games) 58 Kahleaf Watson, 2003-04 (28 games) 56 Damon Arnette, 1997-98 (26 games) 55 Earnest Crumbley, 2002-03 (28 games) 53 Michael Harvey, 1993-94 (27 games)


MOST STEALS (by Class)

Freshman 71 by Cedric Powell, 1998-99
Sophomore 58 by Kahleaf Watson, 2003-04
Junior 63 by Kahleaf Watson, 2004-05
Senior 86 by Philip Huyler, 1996-97

CAREER

MOST STEALS

Earnest Crumbley, 2000-03 181 179 Phillip Huyler, 1994-96 163 Damon Arnette, 1996-98 154 Michael Harvey, 1992-95 135 Craig Buchanan, 1993-96 121 Kahleaf Watson, 2003-04 112 Jeff Cowans, 2000-03 99 Shane Taylor, 1989-90 Donald Smith, 1989-90 93 Dexter Hill, 1990-91 74



Kahleaf Watson's 121 swipes is sixth-best in FAU history.



Raheim Brown swatted a program-best 59 shots in 2001-02.

SINGLE GAME

MOST BLOCKED SHOTS

8 Wes Edwards vs. Nova Southeastern (11/27/02)

8 Mike Bell at Campbell (2/24/05)

MOST BLOCKED SHOTS IN A CONFERENCE REGULAR-SEASON GAME

8 Mike Bell at Campbell (2/24/05)
6 Cedric Peoples vs. Campbell (2/13/97)
6 Nick Neumann at Mercer (1/11/03)

Most Blocked Shots in a Conference Tournament Game

4 Raheim Brown vs. Georgia State (3/2/02)

SEASON

MOST BLOCKED SHOTS

59	Raheim Brown, 2001-02 (31 games)
56	Mike Bell, 2003-04 (27 games)
51	Mike Bell, 2004-05 (27 games)
42	Nick Neumann, 2002-03 (28 games)
41	Bjorn Sjolund, 1996-97 (27 games)
39	Ingo Wolf, 1989-90 (28 games)
39	Cedric Peoples, 1996-97 (27 games)
36	Cedric Peoples, 1995-96 (26 games)
33	Bjorn Sjolund, 1995-96 (27 games)
32	David Cargill, 1990-91 (27 games)

MOST BLOCKED SHOTS (by Class) Freshman 24 by Marques Williams, 1999-00

Freshman 24 by Marques Williams, 1999-00 Sophomore 32 by David Cargill, 1990-91 Junior 56 by Mike Bell, 2003-04 Senior 59 by Raheim Brown, 2001-02

SEASON

MOST BLOCKED SHOTS

119	Cedric Peoples, 1993-96
107	Mike Bell, 2003-04
93	Bjorn Sjolund, 1993-96
73	David Cargill, 1990-92
73	Raheim Brown, 2000-01
71	Robert Williams, 2000-04
62	Nick Neumann, 2000-02
61	Ingo Wolf, 1988-89
49	Kelly Horford, 1992-95
34	Wes Edwards, 2002-03

YEARLY LEADERS

FLORIDA ATLANTIC BASKETBALL 2006-07

	AL PERCENTAGE	- \		
	85 field goals mad PLAYER	e) FGM	FGA	DCT
YEAR 1988-89	Daryl Kanning			PCT 534
1989-90	Daryl Kanning			
1990-91	Shane Taylor	208	. 366	 .568
1991-92	Dexter Hill			
1992-93	Elvin Hazell	163	. 314	 .519
1993-94	Michael Harvey			
1994-95	Craig Buchanan .			
1995-96	Craig Buchanan .			
1996-97 1997-98	Cedric Peoples Damon Arnette			
1997-98	Damon Arnette	176	373	 472
1999-00	Marques Williams			
2000-01	Daryl Dingle	102	. 217	 .470
2001-02	Raheim Brown	213	. 400	 .533
2002-03	Avery Headley			
2003-04	Robert Williams .			
2004-05	Mike Bell			
2005-06	Rodney Webb	159	. 299	 .532
FREE THE	OW PERCENTAGE			
	50 free throws ma	de)		
YEAR	PLAYER	FTM	FTA	PCT
1988-89	Ray Schultz			
1989-90	Ingo Wolf			
1990-91	Shane Taylor			
1991-92 1992-93	Wayne Baxley Khris Edden			
1992-93	Khris Edden			
1994-95	Craig Buchanan .			
1995-96	Derek Jackson			
1996-97	Phillip Huyler			
1997-98	James Turner			
1998-99	Cedric Powell			
1999-00 2000-01	Ryan Hercek			
2000-01	Clay Fuller Jeff Cowans			
2001-02	Jeff Cowans			
2003-04	Earnest Crumbley			
2004-05	Rodney Webb			
2005-06	Fred Marshall	51	. 67	 .761
TUDEE_D	DINT FIELD GOAL	DEDCENT	A.G.E	
	to ruitee-bount tier			PCT
YEAR	10 three-point fiel PLAYER	FGM	FGA	1 (1
YEAR 1988-89	PLAYER David Benjamin .	FGM 32	. 74	.432
YEAR 1988-89 1989-90	PLAYER David Benjamin . Donald Smith	FGM 32	. 74 . 28	 .432 .357
YEAR 1988-89 1989-90 1990-91	PLAYER David Benjamin Donald Smith Dexter Hill	FGM 32 10	. 74 . 28 . 39	 .432 .357 .436
YEAR 1988-89 1989-90 1990-91 1991-92	PLAYER David Benjamin Donald Smith Dexter Hill Kevin Willis	FGM 32 10 17	. 74 . 28 . 39 . 61	 .432 .357 .436 .295
YEAR 1988-89 1989-90 1990-91 1991-92 1992-93	PLAYER David Benjamin . Donald Smith Dexter Hill Kevin Willis Michael Harvey	FGM 32 10 17 18	. 74	 .432 .357 .436 .295
YEAR 1988-89 1989-90 1990-91 1991-92	PLAYER David Benjamin Donald Smith Dexter Hill Kevin Willis	FGM 32 10 17 18 15	. 74	 .432 .357 .436 .295 .366 .436
YEAR 1988-89 1989-90 1990-91 1991-92 1992-93 1993-94	PLAYER David Benjamin . Donald Smith . Dexter Hill Kevin Willis Michael Harvey . Marlon Jemerson Craig Buchanan . Michael Harvey .	FGM 32 10 17 18 15 13 43	. 74 28 39 61 41 36 45 104	 .432 .357 .436 .295 .366 .436 .400
YEAR 1988-89 1989-90 1990-91 1991-92 1992-93 1993-94 1994-95 1995-96 1996-97	PLAYER David Benjamin . Donald Smith . Dexter Hill . Kevin Willis . Michael Harvey . Marlon Jemerson Craig Buchanan Michael Harvey . Bjorn Sjolund	FGM 32 10 17 18 15 13 18 43 12	. 74	.432 .357 .436 .295 .366 .436 .400 .413
YEAR 1988-89 1989-90 1990-91 1991-92 1992-93 1993-94 1994-95 1995-96 1996-97 1997-98	PLAYER David Benjamin Donald Smith Dexter Hill Kevin Willis Michael Harvey Marlon Jemerson Craig Buchanan Michael Harvey Bjorn Sjolund Gary Durrant	FGM 32 10 17 18 15 13 18 43 39	. 74	.432 .357 .436 .295 .366 .436 .400 .413 .387
YEAR 1988-89 1989-90 1990-91 1991-92 1992-93 1993-94 1994-95 1995-96 1996-97 1997-98 1998-99	PLAYER David Benjamin . Donald Smith . Dexter Hill Kevin Willis . Michael Harvey . Marton Jemerson Craig Buchanan . Michael Harvey . Bjorn Sjolund . Gary Durrant . Damon Arnette .	FGM 32 10 17 18 15 13 18 43 12 39 44	. 74	.432 .357 .436 .295 .366 .436 .400 .413 .387 .371
YEAR 1988-89 1989-90 1990-91 1991-92 1992-93 1993-94 1994-95 1995-96 1996-97 1997-98 1998-99 1999-00	PLAYER David Benjamin . Donald Smith Dexter Hill Kevin Willis Michael Harvey . Marlon Jemerson Craig Buchanan Michael Harvey . Bjorn Sjolund . Gary Durrant Damon Arnette . Ryan Hercek	FGM 32 10 17 18 15 13 18 43 12 39 44 97	. 74 28	.432 .357 .436 .295 .366 .436 .400 .413 .387 .371 .397
YEAR 1988-89 1989-90 1990-91 1991-92 1992-93 1993-94 1994-95 1995-96 1996-97 1997-98 1998-99 1999-00 2000-01	PLAYER David Benjamin . Donald Smith . Dexter Hill . Kevin Willis . Michael Harvey . Marlon Jemerson Craig Buchanan Michael Harvey . Bjorn Sjolund . Gary Durrant . Damon Arnette . Ryan Hercek . John Smart	FGM 32 10 17 18 15 13 18 43 12 39 44 97 35	. 74	.432 .357 .436 .295 .366 .436 .400 .413 .387 .371 .397 .408
YEAR 1988-89 1989-90 1990-91 1991-92 1992-93 1993-94 1994-95 1995-96 1996-97 1997-98 1998-99 1999-00	PLAYER David Benjamin . Donald Smith . Dexter Hill . Kevin Willis . Michael Harvey . Marlon Jemerson Craig Buchanan Michael Harvey . Bjorn Sjolund . Gary Durrant . Damon Arnette . Ryan Hercek . John Smart . Earnest Crumbley	FGM 32 10 17 18 15 13 18 43 12 39 44 97 35 63	. 74	.432 .357 .436 .295 .366 .436 .400 .413 .387 .371 .397 .408 .389 .373
YEAR 1988-89 1989-90 1990-91 1991-92 1993-94 1994-95 1995-96 1996-97 1997-98 1998-99 1999-00 2000-01 2001-02	PLAYER David Benjamin . Donald Smith . Dexter Hill . Kevin Willis . Michael Harvey . Marlon Jemerson Craig Buchanan Michael Harvey . Bjorn Sjolund . Gary Durrant . Damon Arnette . Ryan Hercek . John Smart	FGM 32 10 17 18 15 18 18 12 39 44 97 35 63 88	. 74	.432 .357 .436 .295 .366 .436 .400 .413 .387 .371 .397 .408 .389 .373
YEAR 1988-89 1989-91 1990-91 1991-92 1992-93 1993-94 1994-95 1995-96 1996-97 1997-98 1998-99 1999-00 2000-01 2001-02 2002-03 2003-04 2004-05	PLAYER David Benjamin . Donald Smith . Dexter Hill . Kevin Willis . Michael Harvey . Marlon Jemerson Craig Buchanan . Michael Harvey . Bjorn Sjolund . Gary Durrant . Damon Arnette . Ryan Hercek . John Smart . Earnest Crumbley Earnest Crumbley Earnest Crumbley Quinton Young .	FGM 32 10 17 15 18 18 18 19.	. 74	.432 .357 .436 .295 .366 .436 .400 .413 .387 .371 .397 .408 .389 .373 .370 .402
YEAR 1988-89 1989-91 1990-91 1991-92 1992-93 1993-94 1994-95 1995-96 1996-97 1997-98 1998-99 1999-00 2000-01 2001-02 2002-03 2003-04	PLAYER David Benjamin . Donald Smith Dexter Hill Kevin Willis Michael Harvey Marlon Jemerson Craig Buchanan . Michael Harvey Bjorn Sjolund Gary Durrant Damon Arnette . Ryan Hercek John Smart Earnest Crumbley Earnest Crumbley Earnest Crumbley	FGM 32 10 17 15 18 18 18 12 39 44 97 35 63 88 82 76 76	. 74	.432 .357 .436 .295 .366 .436 .400 .413 .387 .371 .397 .408 .389 .373 .370 .402
YEAR 1988-89 1989-90 1990-91 1991-92 1992-93 1993-94 1994-95 1995-96 1996-97 1997-98 1998-99 1999-00 2000-01 2001-02 2002-03 2003-04 2004-05 2005-06	PLAYER David Benjamin . Donald Smith . Dexter Hill . Kevin Willis . Michael Harvey . Marton Jemerson Craig Buchanan . Michael Harvey . Bjorn Sjolund . Gary Durrant . Damon Arnette . Ryan Hercek . John Smart . Earnest Crumbley Earnest Crumbley Earnest Crumbley Guinton Young . Quinton Young .	FGM 32 10 17 15 18 18 18 12 39 44 97 35 63 88 82 76 76	. 74	.432 .357 .436 .295 .366 .436 .400 .413 .387 .371 .397 .408 .389 .373 .370 .402
YEAR 1988-89 1989-90 1990-91 1991-92 1992-93 1993-94 1994-95 1995-96 1996-97 1997-99 1999-00 2000-01 2001-02 2002-03 2003-04 2004-05 2005-06	PLAYER David Benjamin . Donald Smith . Dexter Hill . Kevin Willis . Michael Harvey . Marlon Jemerson Craig Buchanan . Michael Harvey . Bjorn Sjolund . Gary Durrant . Damon Arnette . Ryan Hercek . John Smart . Earnest Crumbley Earnest Crumbley Earnest Crumbley Quinton Young .	FGM 32 10 17 18 15 13 18 43 12 39 44 97 35 63 88 82 76 53	. 74	.432 .357 .436 .295 .366 .436 .400 .413 .387 .371 .397 .408 .389 .373 .370 .402
YEAR 1988-89 1989-90 1990-91 1991-92 1992-93 1993-94 1994-95 1995-96 1996-97 1997-99 1999-00 2000-01 2001-02 2002-03 2003-04 2004-05 2005-06	PLAYER David Benjamin . Donald Smith . Dexter Hill	FGM 32 10 17 18 15 13 18 43 12 39 44 97 35 63 88 82 76 53	. 74	.432 .357 .436 .295 .366 .436 .400 .413 .387 .371 .397 .408 .389 .373 .370 .402
YEAR 1988-89 1989-90 1990-91 1991-92 1992-93 1993-94 1994-95 1995-96 1996-97 1997-98 1998-99 1999-00 2000-01 2001-02 2002-03 2003-04 2004-05 SCORING (Played i YEAR 1988-89	PLAYER David Benjamin . Donald Smith . Dexter Hill	FGM 32 10 17 18 15 13 18 43 12 39 44 97 35 63 88 82 76 53 eeam's ga	. 74	.432 .357 .436 .295 .366 .436 .436 .436 .436 .437 .371 .397 .408 .373 .370 .402 .415 .469
YEAR 1988-89 1989-90 1990-91 1991-92 1992-93 1993-94 1994-95 1995-96 1996-97 1997-99 1999-00 2000-01 2001-02 2002-03 2003-04 2004-05 2005-06 SCORING (Played i YEAR 1988-89	PLAYER David Benjamin	FGM 32 10 17 18 15 13 12 39 44 97 35 63 88 82 76 53 6aeam's ga	. 74	.432 .357 .436 .295 .366 .400 .413 .387 .371 .397 .408 .389 .373 .373 .409 .405 .409
YEAR 1988-89 1989-90 1990-91 1991-92 1992-93 1993-94 1994-95 1995-96 1996-97 1997-98 1999-00 2000-01 2001-02 2002-03 2003-04 2004-05 2005-06 SCORING (Played i YEAR 1988-89 1998-90 1990-91	PLAYER David Benjamin . Donald Smith . Dexter Hill	FGM 32 10 17 18 15 13 12 39 44 97 35 63 88 82 76 53 eam's ga	. 74	.432 .357 .436 .295 .366 .436 .400 .413 .387 .387 .408 .389 .402 .415 .469
YEAR 1988-89 1989-90 1990-91 1991-92 1992-93 1993-94 1994-95 1995-96 1996-97 1997-98 1998-99 1999-00 2000-01 2001-02 2002-03 2003-04 2004-05 2005-06 SCORING (Played i YEAR 1988-89 1989-90 1990-91	PLAYER David Benjamin . Donald Smith . Dexter Hill	FGM 32 10 17 18 15 18 15 18 12 39 44 97 35 63 88 82 76 53 18 18 19 1	. 74	.432 .357 .436 .295 .366 .436 .400 .413 .387 .387 .408 .389 .402 .415 .469
YEAR 1988-89 1989-90 1990-91 1991-92 1992-93 1993-94 1994-95 1995-96 1996-97 1997-98 1998-99 1999-00 2000-01 2001-02 2002-03 2003-04 2004-05 2005-06 (Played i YEAR 1988-89 1989-90 1990-91	PLAYER David Benjamin Donald Smith Dexter Hill Kevin Willis Michael Harvey Bignn Sjolund Gary Durrant Damon Arnette Ryan Hercek John Smart Earnest Crumbley Earnest Crumbley Earnest Crumbley Cuinton Young Quinton Young AVERAGE n at least 50% of t PLAYER Ron McLin Daryl Kanning Dexter Hill Dexter Hill Elvin Hazell	FGM 32 10 17 18 15 13 18 43 12 39 44 97 35 63 88 82 76 53 exeam's ga	. 74	.432 .357 .436 .295 .366 .436 .436 .400 .413 .371 .371 .408 .373 .370 .402 .415 .469 .415 .000 .415 .415 .415 .415 .415 .415 .415 .415
YEAR 1988-89 1989-90 1990-91 1991-92 1992-93 1993-94 1994-95 1995-96 1996-97 1997-98 1998-99 1999-00 2000-01 2001-02 2002-03 2003-04 2004-05 2005-06 SCORING (Played i YEAR 1988-89 1989-90 1990-91	PLAYER David Benjamin . Donald Smith . Dexter Hill	FGM 32 10 17 18 17 18 15 13 12 39 44 97 35 63 88 82 76 53 63 83 6	. 74	.432 .357 .436 .295 .366 .436 .436 .436 .400 .413 .371 .371 .371 .408 .373 .370 .402 .415 .469
YEAR 1988-89 1989-90 1990-91 1991-92 1992-93 1993-94 1994-95 1995-96 1996-97 1997-98 1999-00 2000-01 2001-02 2002-03 2003-04 2004-05 2005-06 SCORING (Played i YEAR 1988-89 1989-90 1990-91 1991-92 1991-92 1992-93	PLAYER David Benjamin Donald Smith Dexter Hill Kevin Willis Michael Harvey Bignn Sjolund Gary Durrant Damon Arnette Ryan Hercek John Smart Earnest Crumbley Earnest Crumbley Earnest Crumbley Cuinton Young Quinton Young AVERAGE n at least 50% of t PLAYER Ron McLin Daryl Kanning Dexter Hill Dexter Hill Elvin Hazell	FGM 32 10 17 18 15 18 143 12 39 44 97 35 63 88 82 76 53 ream's ga	. 74	.432 .357 .436 .295 .366 .436 .400 .413 .387 .371 .397 .408 .389 .373 .373 .370 .409 .415 .469

co	AL	
	15	

Cedric Peoples led FAU in field goal percentage in 1996-97.

Damon Arnette16.1

Damon Arnette21.9

2000-01	Jeff Cowans
2001-02	Raheim Brown16.4
2002-03	Earnest Crumbley
2003-04	Mike Bell
2004-05	Mike Bell
2005-06	DeAndre Rice
	NG AVERAGE
(Played in	at least 50% of team's games)
YEAR	PLAYER RPG
1988-89	Daryl Kanning
1989-90	Daryl Kanning
1990-91	Dexter Hill
1991-92	David Cargill
1992-93	Elvin Hazell6.8
1993-94	Marlon Jemerson
1994-95	Craig Buchanan
1995-96	Phillip Huyler
1996-97	Damon Arnette
1997-98	Damon Arnette
1998-99	Damon Arnette8.2
1999-00	Tony Lee
2000-01	Daryl Dingle5.7
2001-02	Raheim Brown8.5
2002-03	Avery Headley6.3

BLOCKED SHOTS

2003-04

2004-05

2005-06

1997-98

1998-99

1999-00

TEAK	PLATER	
1988-89	Ray Schultz/Ingo Wolf	2
1989-90	Ingo Wolf	3
1990-91	David Cargill	3
1991-92	David Cargill	2
1992-93	David Cargill	1
1993-94	Cedric Peoples	2
1994-95	Cedric Peoples	2
1995-96	Cedric Peoples	3
1996-97	Bjorn Sjolund	4
1997-98	David Kell	12
1998-99	Ashley Baumgardner	

1999-00	Marques Williams24
2000-01	Robert Williams16
2001-02	Raheim Brown59
2002-03	Nick Neumann42
2003-04	Mike Bell56
2004-05	Mike Bell51
2005-06	Rodney Webb19

ASSISTS	
YEAR	PLAYER ASSIST
1988-89	Ron McLin
1989-90	Donald Smith
1990-91	Donald Smith
1991-92	Emanuel Richardson
1992-93	Michael Harvey
1993-94	Marlon Jemerson/Michael Harvey5
1994-95	Derek Jackson
1995-96	Phillip Huyler
1996-97	Phillip Huyler
1997-98	James Turner
1998-99	Cedric Powell
1999-00	Emett Murphy9
2000-01	John Smart
2001-02	Earnest Crumbley12
2002-03	Earnest Crumbley13
2003-04	Earnest Crumbley14
2004-05	Kahleaf Watson12
2005-06	Brent Crews

STEALS YEAR PLAYER 1988-89 1989-90 1990-91 1991-92 1992-93 1993-94 Michael Harvey53 1994-95 C.Buchanan /Phillip Huyler31 1995-96 Phillip Huyler62 1996-97 Phillip Huyler86 Damon Arnette56 1997-98 1998-99 1999-00 John Smart/Earnest Crumbley35 2000-01 2001-02 2002-03 2003-04 2004-05

2005-06



Quinton Young twice led FAU in three-point field goal

	AL		F. G.		SIMIS	司在河南	s
Damon Arnette	(1996-98)	Jeff Faile	(1991-92)	Todd LaPace	(1990-91)	Ron Sabb	(1990-92)
David Anderson	(2005)	Ennis Flowers	(1993-94)	Eric Lawson	(1997-98)	Ray Schultz	(1988)
	3	Clay Fuller	(2000)	Tony Lee	(1999)	Doug Silk	(2000)
Ashley Baumgardner	(1998)		G	Michael Livingston	(1991)	Derrick Simmons	(2004-Pres.)
Frank Baxley	(1999)	Floyd Gardner	(1990)	Andrew Lomond	(2004)	Bjorn Sjolund	(1993-96)
Wayne Baxley	(1991)	Andre Garner	(2001)	Gavin Ludgood	(2004)	Darius Skeete	(1999)
Mike Bell	(2003-04)	Jevon Glenn	(1998)	n	1	Drew Skeeter	(2002-03, 2005)
Mark Bellan	(1990-92)	Paul Graham III	(2005-Pres.)	Lorenzo Manning	(1988-89)	Anthony Slater	(2001)
David Benjamin	(1988-89)	Kevin Green	(2005)	Fred Marshall	(2004-05)	John Smart	(2000-01)
Rino Bevis	(1998)	Tim Griesser	(1999)	Mike McGinty	(1993-94)	Donald Smith	(1989-90)
Trevor Bing	(2004)	Scott Gusler	(1990-91)	Ron McLin	(1988-89)	Antoine Stevens	(2001-02)
Jimmy Bishop	(2002-04)		H	Ty McTyer	(2004-05)		T
John Brandt	(1997)		-	Jimmie Metcalfe	(1996)	Shane Taylor	(1989-90)
Ray Brannon	(1989)	Jeff Hamilton	(2000-03)	T.J. Minch	(1988)	Chris Thomas	(2002-03)
Greg Brown	(1990-93)	Michael Harvey	(1992-95)	Carlos Monroe	(2005-Pres.)	Pierre Tucker	(2003-04)
Raheim Brown	(2000-01)	Joe Hatton	(2000)	Lamar Moore	(2004-05)	James Turner	(1997-98)
Craig Buchanan	(1993-96)	Elvin Hazell	(1991-92)	Emmett Murphy	(1999)		X /
Ciary Buchanan	,	Avery Headley	(2001-02)	- Commette Marphy	. ,		••
_	_	Ryan Hercek	(1996-99)	_	-	Matt Wangerin	(1989-91)
David Cargill	(1990-92)	Darrin Herrick	(1989-90)	Nick Neumann	(2000-02)	Kahleaf Watson	(2003-04)
Chris Clemons	(1994-98)	Dexter Hill	(1990-91))	Rodney Webb	(2004-05)
Akbar Cook	(1996-97)	Kelly Horford	(1992-95)	Iyke Okafor	(2003)	Leonard Whyte	(1988-89)
Brandon Cournoyer	(2004)	Tremayne Hunter	(1995-97)			Tom Wilcox	(1992)
Jeff Cowans	(2000-03)	Jason Hursey	(1992)	Cedric Peoples	(1993-96)	Marques Williams	(1999)
Dan Cox	(1990)	Philip Huyler	(1994-96)	Robert Peterkin	(1999)	Robert Williams	(2000-04)
Brent Crews	(2005-Pres.)		J	Cedric Powell	(1998)	Scott Williams	(1988-89)
Earnest Crumbley	(2000-03)	Derek Jackson	(1994-95)	Cedite Towell	` '	Kevin Wills	(1991)
)	Marlon Jemerson	(1993-94)	_	-	Ingo Wolf	(1988-89)
Darren Dickerson	(2003)	Deron Johnson	(1988)	Motiejus Reimeris	(1999-2000)		Ÿ
Ray Dillman	(2004)	Morshee Jones	(1988-89)	DeAndre Rice	(2005-Pres.)	Ceasar Yeadon	(1990-94)
Daryl Dingle	(2000-01)		K	Dave Richardson	(2000)	Eric Yeadon	(1994)
Scott Disch	(1995)	Daryl Kanning	(1988-89)	Emanuel Richardson	(1991)	Quinton Young	(2004-05)
Pierre Downing	(2000-01)	David Kell	(1900-09)	Rob Ritter	(1992-95)	Tyler Zornes	(2000)
Gary Durrant	(1997-98)	Otis Kitchen	(1996-97)	Steve Rohan	(1988)		
E		Ocis Kitchen	(1330 31)	Tavares Rolle	(1995)		
Khris Edden	(1992-93)			Rob Rollins	(1996-97)		
Wes Edwards	(2002-03)					Years signify seasor	
Jude Ezelio	(1989)					Active players in bo	ld
	(2505)	•		•		•	

YEAR-BY-YEAR RESULTS

		Overall			Home			Away			Neutral	l	Conference			
Year	Head Coach	W	L	PCT	W	L	PCT	W	L	PCT	W	L	PCT	W	L	PCT
1988-89	Lonnie Williams	9	19	.321	8	6	.571	1	9	.071	0	4	.000	-	-	
1989-90	Tim Loomis	21	7	.750	18	3	.857	2	3	.429	2	0	1.000	-	-	
1990-91	Tim Loomis	17	10	.593	11	5	.688	5	5	.455	0	1	.000	-	-	
1991-92	Tim Loomis	15	13	.536	12	4	.750	3	7	.250	0	2	.000	-	-	
1992-93	Tim Loomis	3	25	.107	2	8	.200	1	15	.056	0	2	.000	-	-	
1993-94	Tim Loomis	3	24	.111	2	8	.200	1	16	.059	-	-		-	-	
1994-95	Tim Loomis	9	18	.333	7	4	.636	2	14	.125	-	-		-	-	
1995-96	Kevin Billerman	9	18	.333	8	6	.571	1	12	.077	-	-		5	11	.313
1996-97	Kevin Billerman	16	11	.593	11	2	.846	5	9	.357	-	-		11	5	.688
1997-98	Kevin Billerman	5	22	.185	3	9	.250	2	13	.133	-	-		5	11	.313
1998-99	Kevin Billerman	6	20	.231	5	6	.455	1	14	.067	-	-		3	13	.188
1999-00	Sidney Green	2	28	.067	1	10	.091	0	15	.053	1	3	.250	0	18	.000
2000-01	Sidney Green	7	24	.226	3	9	.250	3	11	.211	1	4	.200	5	13	.278
2001-02	Sidney Green	19	12	.613	10	3	.769	6	8	.429	3	1	.750	13	7	.650
2002-03	Sidney Green	7	21	.250	4	6	.400	1	15	.063	2	0	1.000	3	13	.188
2003-04	Sidney Green	9	19	.321	6	8	.429	3	10	.231	0	1	.000	6	14	.300
2004-05	Sidney Green	10	17	.370	3	8	.273	7	8	.467	0	1	.000	10	10	.500
2005-06	Matt Doherty	15	13	.536	10	2	.833	5	8	.385	0	3	.000	14	6	.700
Div II *		65	74	.468	51	26	.662	12	39	.235	2	9	.182	-	-	
Div I **		117	247	.321	73	81	.474	37	153	.195	7	13	.350	75	121	.383
Totals		182	321	.362	124	107	.537	49	192	.203	9	22	.290	75	121	.383

- * 1988-89 through 1992-93 (5 seasons)
 ** 1993-94 through present (12 seasons)
 *** Florida Atlantic was a member of the Atlantic Sun Conerence from 1995-2006

2006-07 OPPONENTS FLORIDA ATLANTIC VS NORTH CAROLINA December 19, 2006 7 p.m. Chapel Hill, NC Roy Williams, Kansas Head Coach, 1988-2003 North Carolina Head Coach, 2003-Present Rex Walters, Kansas student-athlete, 1991-93 Florida Atlantic Head Coach, 2006-present

FLORIDA ATLANTIC BASKETBALL



OKLAHOMA STATE

NOV. 10 - STILLWATER, OK



MISSOURI-KANSAS CITY

NOV. 13 — KANSAS CITY, MO DEC. 23 — BOCA RATON, FL

GENERAL INFORMATION

COACHING STAFF

Head Coach Sean S	Sutton
Record at OKSUFirs	t year
Career Record	.Same
Assistant CoachesJames I	Dickey
	illiams
Basketball Office(405) 744	-5845

TEAM INFORMATION

Record
2005-06 Record
Conference Record 6-10
Starters Returning/Lost 5/0
Lettermen Returning/Lost8/4

MEDIA INFORMATION

MBB Contact.	Mike Noteware
Office Phone .	(405) 744-7756
Emailm	ike.noteware@okstate.edu
Web Site	OKstate.com
Press Row Phor	ie(405) 744-5757

TOP RETURNERS	YR	PPG	RPG
Mario Boggan	Sr	14.8	5.7
Jameson Curry	Jr	13.5	2.8

GENERAL INFORMATION

Location Kansas City, MO
Enrollment
ConferenceMid-Continent
Chancellor Dr. Guy H. Bailey
Founded
Nickname
Colors
ArenaMunicipal Aud. (9,827)
Athletics Director Bob Thomas
Series History First meeting
0-377

COACHING STAFF

Head Coach	Rich Zvosec
Record at UMKC	72-71(5 yrs.)
Career Record	.175-219 (14 yrs.)
Assoc. Head Coach	Ken Dempsey
Assistant Coach	Jason Ivey
Basketball Office	(816) 235-1036

GENERAL INFORMATION

Location Poughkeepsie, NY ConferenceMetro Atlantic Athletic President Dr. Dennis J. Murray Founded1929

ArenaMcCann Center (3,200) Athletics Director Tim Murray Series HistoryMarist leads, 1-0

Head CoachMatt Brady Assistant CoachesRob O'Driscoll Orlando Ranson Basketball Office (845) 575-2324

COACHING STAFF

TEAM INFORMATION

Record241-293
2005-06 Record
Conference Record
Starters Returning/Lost4/1
Lettermen Returning/Lost12/2

MEDIA INFORMATION

MBB Contact	James Allan
Office Phone	(816) 235-1034
Email	allanjc@umkc.edu
Web Site	.UMKCkangaroos.com
Press Row Phone	(816) 513-5217

TOP RETURNERS	YR	PPG	RPG
Quinton Day	Sr	20.3	3.6
Dee Ayuba	Sr	14.3	6.7



OLD DOMINION

NOV. 17 — NORFOLK, VA

MARIST

NOV. 19 — POUGHKEEPSIE, NY

GENERAL INFORMATION

LocationNorfolk, VA
Enrollment
Conference Colonial Athletic Assoc
President Dr. Roseann Runte
Founded1930
Nickname
Colors Slate Blue, Silver, Lt. Blue
Arena T. Constant Conv. Ctr. (8,650)
Athletics Director Dr. Jim Jarreti
Series History First meeting

COACHING STAFF

Head Coach	Blaine Taylo
Record at ODU	
Career Record	236-124 (12 yrs.
Assistant Coaches .	Jim Corrigan
Rob	Wilkes, Travis DeCuire
Baskethall Office	(757) 683-3363

TEAM INFORMATION

MEDIA INFORMATION MRR Contact Carel Hudson In
Conference Record .13-5 Starters Returning/Lost .3/2 Lettermen Returning/Lost .6/2
2005-06 Record

MBB Contact	Carol Hudson,Jr.
Office Phone	(757) 683-3372
Email	.chudson@odu.edu
Web Site	ODUsports.com
Press Row Phone	(757) 683-5596

TOP RETURNERS	YR	PPG	RPG
Arnaud Dahi	Sr	11.9	4.8
Drow Williamson	C٠	7 2	. 0

TEAM INFORMATION

Record
2005-06 Record
Conference Record
Starters Returning/Lost5/10
Letterman Returning/Lost2/3

MEDIA INFORMATION

MBB Contact	Jason Corriher
Office Phone	(845) 575-3321
Email	corriher@marist.edu
Web Site	
Press Row Ph	one (845) 454-2486

TOP RETURNERS	YR	PPG	RPG
Jared Jordan	Sr	16.1	4.8
Will Whittington	Sr	15.4	2.7

FLORIDA ATLANTIC UNIVERSITY

FLORIDA ATLANTIC BASKETBALL 2006-07



NORTH FLORIDA

NOV. 22 - JACKSONVILLE, FL

FLORIDA MEMORIAL

NOV. 28 - BOCA RATON, FL

GENERAL INFORMATION

Location Jacksonville, FL
Enrollment
Conference Atlantic Sun
President John Delaney
Founded1965
Nickname Ospreys
Colors Navy Blue and Gray
Arena UNF Arena (5,800)
Athletics DirectorDr. Richard Gropper
Series History FAU leads, 2-0

COACHING STAFF

Matt Kilculler
205-259 (17 yrs.)
Mike Summey
(904) 620-2494

TEAM INFORMATION

Record
2005-06 Record6-22
Conference Record
Starters Returning/Lost2/3
Lettermen Returning/Lost6/8
Visit in the second sec

MEDIA INFORMATION

MBB Contact	Tom Strother
Office Phone	(904) 620-4026
Email	.tstrothe@unf.edu
Web Site	UNFospreys.com
Press Row Phone	(904) 620-1902

TOP RETURNERS	YR	PPG	RPG
Chris Timberlake	Jr	10.2	2.3
Rashad Williams	Sr	15.6	6.3

GENERAL INFORMATION

Location Miami, FL	_
Enrollment)
Conference Florida Sun	ı
President Dr. Karl S. Wright	Ĺ
Founded	į
NicknameLions	Ġ
Colors Royal Blue and Orange	4
ArenaA. Chester Robinson Arena	i
Athletics DirectorRobert Smith	ı
Series HistoryFAU leads, 3-2	1

COACHING STAFF

Head Coach Ke	enny Bellinger
Record at FMU	n/a
Career Record	n/a
Assistant Coaches	Chris Garcia
Reggie Thoma	is, Pete Taylor
Basketball Office(3	05) 626-3165

TEAM INFORMATION

MEDIA INICORMATIONI	
Lettermen Returning/Lost	n/a
Starters Returning/Lost	,
Conference Record	n/a
2005-06 Record	n/a
Record	II/d

MEDIA INFORMATION

⁄a
/a
/a
/a
/a

TOP RETURNERS YR PPG RPG n/a



NORFOLK STATE

DEC. 2 - BOCA RATON, FL

CENTRAL FLORIDA

DEC. 9 - ORLANDO, FL

GENERAL INFORMATION

Location Norfolk, VA
Enrollment
Conference Mid-Eastern Athletic
President Dr. Carolyn Winstead Myers
Founded1935
NicknameSpartans
Colors
ArenaEchols Hall (7,000)
Athletics DirectorMarty L. Miller
Series History First meeting

COACHING STAFF

Head Coach	Dwight Freeman
Record at NSU	52-64 (4 yrs.)
Career Record	98-129 (8 yrs.)
Assistant Coaches	Lonnie Blow
	Anthony Evans
Baskethall Office	(757) 823-9192

TEAM INFORMATION

Conference Record
Starters Returning/Lost3/2
Lettermen Returning/Lost9/4
TO TO
MEDIA INFORMATION
MEDIA INFORMATION MBB ContactMatt Michalec

Web SiteNSU.edu/athletics

TOP RETURNERS YR PPG RPG

Jr 15.6 Tony Murphy 3.5 Calvin Brown Sr 9.5 5.6

GENERAL INFORMATION

Location Orlando, FL Conference USA PresidentDr. John C. Hitt Founded 1963 Nickname Golden Knights ColorsBlack & Gold ArenaUCF Arena (5,100) Athletic DirectorKeith R. Tribble Series History UCF leads 20-7

COACHING STAFF

Head Coach	Kirk Speraw
Record at UCF2	09-178 (13 yrs.)
Career Record2	91-199 (16 yrs.)
Assistant Coaches	.Mike Jaskulski
	n, Dwight Evans
Basketball Office	.(407) 823-5805

TEAM INFORMATION

Record	79-447
2005-06 Record	.14-15
Conference Record7-	7 (5th)
Starters R/L	3/2
Lettermen R/L	8/4

MEDIA INFORMATION

MBB Contact	Doug Richards
Office Phone	(407) 823-2142
Email	.dorichar@mail.ucf.edu
Web Site	UCFathletics.com
Press Row Phone	(407) 823-2477
D. 10	

TOP RETURNERS	YR	PPG	RPG
Josh Peppers	Sr	13.7	4.0
Mike O'Donnell	Jr	8.3	2.4

FAU BASKETBALL 2006-07

FLORIDA ATLANTIC BASKETBALL 2006-07



TROY

DEC. 13 — BOCA RATON, FL FEB. 3 — TROY, AL

GENERAL INFORMATION

Location Troy, AL Enrollment .27,103 Conference .Sun Belt Chancellor .Jack Hawkins, L Founded .1887 Nickname .Trojans

ColorsCardinal, Silver, and Black ArenaTrojan Arena (4,000) Athletic DirectorSteve Dennis Series HistoryTroy leads 14-3

COACHING STAFF

Head Coach Don Maes	tri
Record at Troy	77
Career Record	ne
Assistant Coaches David Fel	ix
Ben Fletcher, Michael Cur	ry
Basketball Office (334) 670-348	80

TEAM INFORMATION

Record
2005-06 Record
Conference Record 6-9
Starters Returning/Lost3/2
Lettermen Returning/Lost4/7

MEDIA INFORMATION

MBB Contact	 	Jin	1 Stepl	ıan
Office Phone	 	.(334)	670-56	555
Email	 .jst	ephan(@troy.e	edu
Web Site	 	.(334)	670-32	229
Press Row Phone	 	.TroyTro	ojans.c	om

TOP RETURNERS	YR	PPG	RPG
Cedric Jackson	Sr	13.3	5.0
Sammy Sharp	Sr	10.7	6.3

NORTH CAROLINA

DEC. 19 — CHAPEL HILL, NC

GENERAL INFORMATION

Location	Chapel Hill, NC
Enrollment	
Conference	Atlantic Coast
Chancellor	Dr. James Moeser
Founded	
Nickname	
Colors	.Carolina Blue & White
ArenaDean	Smith Center (21,800)
Athletic Director .	Dick Baddour
Series History	First meeting

COACHING STAFF

Head Coach	Rov Williams
Record at UNC	,
Career Record 4	
Assistant Coaches	Joe Holladay
Steve Robinso	on, C.B. McGrath
Basketball Office	(919) 962-1154

TEAM INFORMATION

Record
2005-06 Record23-8
Conference Record
Starters Returning/Lost4/1
Lettermen Returning/Lost10/4

MEDIA INFORMATION

MBB Contact	Steve Kirschner
Office Phone	(919) 962-7258
Email	stevekirschner@unc.edu
Web Site	TarHeelBlue.com
Press Row Phone	(919) 962-8815

TOP RETURNERS	YR	PPG	RPG
Tyler Hansbrough	So	18.9	7.8
Revshawn Terry	Sr	14.3	6.2



FLORIDA INTERNATIONAL

DEC. 28 — MIAMI, FL

WESTERN KENTUCKY

DEC. 30 — BOCA RATON, FL FEB. 14 — BOWLING GREEN, KY

GENERAL INFORMATION

LUCALIUII	Midili, FL
Enrollment	
Conference	Sun Belt
PresidentDr.	Modesto A. Miadique
Founded	
Nickname	Golden Panthers
Colors	Blue and Gold
Arena	narmed Arena (5,000)
Athletic Director	Rick Mello
Series History	FIU leads 11-5

COACHING STAFF

Head Coach	Sergio Rouco
Record at FIU	21-37 (2 yrs.)
Career Record	
Assistant Coaches	Ken Huber
	Bill Wuczynski
Basketball Office .	(305) 348-2756

TEAM INFORMATION

Record	.300-403
2005-06 Record	8-20
Conference Record	4-10
Starters Returning/Lost	1/4
Lettermen Returning/Lost	5/8

MEDIA INFORMATION

Rich Kelch
(305) 348-3164
kelchr@fiu.edu
FIUSports.com
(305) 348-2084

TOP RETURNERS	YR	PPG	RPG
Ivan Almonte	Sr	14.7	11.2
Johwen Villegas	Sr	10.4	2.9

GENERAL INFORMATION

LocationBowling Green, KY
Enrollment
Conference
President Dr. Gary Ransdell
Founded1906
Nickname
Colors
ArenaE.A. Diddle Arena (7,326)
Athletics Director .Dr. Camden Wood Selig
Series History First meeting

COACHING STAFF

Head Coach	Darrin Horn
Record at WKU	60-30 (3 yrs.)
Career Record	Same
Assistant Coaches	Paul Sanderford
Jeff Strohm,	Cypheus Bunton
Basketball Office	(270) 745-2131

TEAM INFORMATION

ecord
005-06 Record23-8
onference Record
tarters Returning/Lost3/2
ettermen Returning/Lost10/3

MEDIA INFORMATION

MBB Contact	Brian Fremund
Office Phone	(270) 745-5045
Email	brian.fremund@wku.edu
Web Site	WKUsports.com
Press Row Phone	(270) 745-6941

,	TOP RETURNERS	YR	PPG	RPG
	Courtney Lee	Jr	17.4	6.3
	Benson Callier	Sr	8.9	3.8

FLORIDA ATLANTIC BASKETBALL 2006-07



NEW ORLEANS

JAN. 4 - NEW ORLEANS, LA FEB. 17 — BOCA RATON, FL

GENERAL INFORMATION

Location New Orleans, LA.
Enrollment11,446
Conference Sun Belt
Chancellor Dr. Tim Ryan
Founded
Nickname
Colors Royal Blue and Silver
ArenaKiefer Lakefront (10,000)
Athletics DirectorJames Miller
Series History First meeting

COACHING STAFF

Head Coach	Buzz Williams
Record at UNO	First season
Career Record	First season
Assistant Coach	Scott Monarch
Kenny C	lark, Lorenzo Watkins
Basketball Office	(504) 280-7025

TEAM INFORMATION

Record	419
2005-06 Record)-19
Conference Record	.6-9
Starters Returning/Lost	3/2
Lettermen Returning/Lost	.8/5

MEDIA INFORMATION

MBB ContactRob	Broussard
Office Phone (504)	280-7027
Emailrbrouss1	@uno.edu
Web Site UNO Priva	teers.com
Press Row Phone(504)	280-3874

TOP RETURNERS	YR	PPG	RPG
Bo McCalebb	Jr	19.0	2.5
James Parlow	Jr	10.6	2.6

SOUTH ALABAMA

JAN. 6 — MOBILE, AL FEB. 21 - BOCA RATON, FL

GENERAL INFORMATION

Location	Mobile, AL
Enrollment	
Conference	Sun Belt
President	Gordon Moulton
Founded	
Nickname	Jaguars
Colors	Blue, Red and White
Arena	Mitchell Center (10,000)
Athletic Director	Joe Gottfried
Series History	First meeting

COACHING STAFF

Head Coach John Pelphrey
Record at UNO 60-55 (4 yrs.)
Career Record Same
Assistant Coach Tom Ostrom
Basketball Office (251) 460-6104

TEAM INFORMATION

Record	.609-459
2005-06 Record	24-7
Conference Record	12-3
Starters Returning/Lost	2/3
Lettermen Returning/Lost	5/6

MEDIA INFORMATION

MBB Contact	Kit Strief
Office Phone	(251) 414-8032
Email	strief@usouthal.edu
Web Site Sout	:hAlabama.edu/athletics
Press Row Phone	(251) 460-7418
X35.0Y	(C) [A]

TOP RETURNERS	YR	PPG	RPG
Carlos Smith	Sr	7.1	1.9
Demetric Bennett	Jr	8.8	3.7



MIDDLE TENNESSEE STATE

JAN. 10 - BOCA RATON, FL FEB. 24 — MURFREESBORO, TN

LOUISIANA-MONROE

JAN. 13 - BOCA RATON, FL

GENERAL INFORMATION

Location	Murtreesboro, TN
Enrollment	
Conference	Sun Belt
President	Dr. Sidney McPhee
Founded	
Nickname	Blue Raiders
Colors	.Royal Blue and White
Arena	Murphy Center (11,520)
Athletics Director	Chris Massaro
Series History	First meeting

COACHING STAFF

Head Coach Kermit Davis
Record at MTSU68-50 (4 yrs.)
Career Record
Assistant Coach Thomas Johnson
Artie Pepelea, Al Pinkins
Basketball Office (615) 898-2916

TEAM INFORMATION Record968-912

2003-00 Necola
Conference Record 8-6
Starters Returning/Lost
Lettermen Returning/Lost7/3
MEDIA INFORMATION
MBB ContactTony Stinnett
Office Phone (615) 904-8209
Email stinnett@goblueraiders.com
Web Site GoBlueRaiders.com

TOP RETURNERS YR PPG RPG

Adam Vogelsberg Sr 12.4 2.4 Kyle Young Sr 8.7 5.4 Kyle Young

Press Row Phone(615) 898-2117

GENERAL INFORMATION Location Monroe, LA Enrollment ...9,275 Conference ...Sun Belt President Dr. James E. Cofer

Founded	1931
Nickname	Warhawks
Colors	Maroon & Gold
Arena Fant-Ewing	Coliseum (8,000)
Athletic Director	Bobby Staub
Series History	First meeting

COACHING STAFF

Head Coach	.Orlando Early
Record at ULM	.10-18 (1 yr.)
Career Record	Same
Assistant Coach	Steve Snell
Nate Dixon,	Harold Juluke
Basketball Office (3	318) 342-5400

TEAM INFORMATION

Record836-649
2005-06 Record
Conference RecordN/A
Starters Returning/Lost3/2
Lettermen Returning/Lost8/6

MEDIA INFORMATION

MBB Contact	John Holinka
Office Phone	(318) 342-5462
Email	holinka@ulm.edu
Web Site	ULMAthletics.com
Press Row Phone	(318) 342-6920
1 1	

TOP RETURNERS	YR	PPG	RPG
Tony Hooper	So	10.6	3.4
Lance Brasher	Jr	7.3	3.8

FAU BASKETBALL 2006-07

FLORIDA ATLANTIC BASKETBALL 2006-07



DENVER

JAN. 18 - DENVER, CO

GENERAL INFORMATION

Lucation
Enrollment
Conference Sun Belt
Chancellor Robert D. Coombe
Founded
NicknamePioneers
Colors
Arena Magness Arena (7,200)
Athletic Director Peg Bradley-Doppes
Series History First meeting

COACHING STAFF

Head Loach .	lerry Carroll
Record at UD	
Career Record	344-123 (14 yrs.)
Assistant Coac	hesKevin Reynolds
	.Marcus Mason, Matt Garner
Basketball Offi	ce(303) 871-4248

TEAM INFORMATION

Record	.1,098-1,111
2005-06 Record	16-15
Conference Record	
Starters Returning/Lost	3/2
Lettermen Returning/Lost .	6/5

MEDIA INFORMATION

MBB Contact Josh Waldman
Office Phone(303) 871-7555
Emailjwaldman@du.edu
Web Site DenverPioneers.com
Press Row Phone (303) 871-3922

TOP RETURNERS	YR	PPG	RPG
DaShawn Walker	Sr	13.4	4.4
Antonio Porch	Sr	7.8	4.2

NORTH TEXAS

JAN. 20 — DENTON, TX



GENERAL INFORMATION

Location	Denton, TX
Enrollment	
Conference	Sun Belt
President	Dr. Norval Pohl
Founded	
Nickname	Mean Green
Colors	Green and White
Arena	The Super Pit (10,032)
Athletic Director	Rick Villarreal
Series History	First meeting

CUALITING STAFF
Head Coach Johnny Jones
Record at UNT63-78 (5 yrs.)
Career Record
Assistant CoachesJai Steadman
Charlie Leonard, Bill Foy
Basketball Office (940) 565-3654

TEAM INFORMATION

Record	1,115
2005-06 Record	14-14
Conference Record	.6-9
Starters Returning/Lost	3/2
Lettermen Returning/Lost	10/4

MEDIA INFORMATION

MBB Contact	Stephen Howard
Office Phone	(940) 369-8548
Email	showard@unt.edu
Web Site	.MeanGreenSports.com
Press Row Phone	(940) 565-2662

TOP RETURNERS	YR	PPG	RPG
Kendrick Davis	Sr	16.8	2.7
Calvin Watson	Sr	9.8	3.1



LOUISIANA-LAFAYETTE

JAN. 24 — BOCA RATON, FL

GENERAL INFORMATION

LUCALIUII	Lalayette, Lr
Enrollment	
Conference	Sun Belt
President	.Dr. Ray P. Authement
Founded	
	Ragin' Cajuns
Colors	.Vermilion and White
	.Cajundome (11,550)
Athletics Director	David L. Walker
Series History	First meeting

COACHING STAFF

Head Coach Robert Lee
Record at ULL33-27 (2 yrs.)
Career Record Same
Assistant Coaches Rennie Bailey
Rick LeBato, Johnny Simmons
Basketball Office (337) 48-CAJUN

TEAM INFORMATION

Record	904
2005-06 Record	3-16
Conference Record	.7-8
Starters Returning/Lost	.2/3
Lettermen Returning/Lost	.6/5

MEDIA INFORMATION

MBB Contact	Matt Herber
Office Phone	(337) 482-6330
Email	.matth@louisianna.edu
Web Site	RaginCajuns.com
Press Row Phone .	(337) 265-2284

TOP RETURNERS	YR	PPG	RPG
Rhett Herbert	Jr	2.1	0.5
Valentino Hart	Sr	1.9	1.8

UALR

JAN. 27 – BOCA RATON, FL

GENERAL INFORMATION

Location
Enrollment
ConferenceSun Belt
Chancellor Dr. Joel Anderson
Founded1927
NicknameTrojans
Colors Maroon, Silver and Black
ArenaJack Stephens Center (5,600)
Athletics Director Chris Peterson
Series History First meeting

COACHING STAFF

Head CoachSteve Shields
Record at UALR49-37 (3 yrs.)
Career Record Same
Assistant Coaches Kevin Fricke
Brad Autry, Wes Flanigan
Basketball Office (501) 569-3304

TEAM INFORMATION

Record	801-837
2005-06 Record	14-15
Conference Record	5-9
Starters Returning/Lost	3/2
Lettermen Returning/Lost	7/3

MEDIA INFORMATION

Joe Angolia
(501) 569-3449
.jaangolia@ualr.edu
UALRTrojans.com
(501) 683-7004

TOP RETURNERS	YR	PPG	RPG
R. Jones-Jennings	Sr	12.2	11.3
L. Malone	So	9.9	3.8

FLORIDA ATLANTIC UNIVERSITY

FLORIDA ATLANTIC BASKETBALL 2006-07



ARKANSAS STATE

JAN. 31 - JONESBORO, AR

GENERAL INFORMATION Location Jonesboro, AR. Enrollment 10,508 Conference Sun Bett President Dr. Les Wyatt Founded 1909 Nickname Indians Colors Scarlet and Black Arena Convocation Ctr. (10,038) Athletics Director Dr. Dean Lee Series History First meeting

Series History First r

Head Coach	Dickey Nutt
Record at ASU	162-155 (11 yrs.)
Career Record	
Assistant Coaches	Tony Madlock
	hawn Forrest, Jay Cook
Basketball Office .	(870) 972-2077

TEAM INFORMATION

Record
2005-06 Record12-18
Conference Record7-7
Starters Returning/Lost3/2
Lettermen Returning/Lost

MEDIA INFORMATION

MBB Contact	Jerry Scott
Office Phone	(870) 972-2541
Email	jscott@astate.edu
Web Site	ASUIndians.com
Press Row Phone	(870) 972-2541

TOP RETURNERS	YR	PPG	RPG
Yual Banks	Jr	14.4	6.8
Jim Jones	Sr	12.4	4.4



LONGWOOD

FEB. 6 — FARMVILLE, VA

GENERAL INFORMATION

Location Farmville, VA
Enrollment
ConferenceIndependent
President Dr. Patricia Cormier
Founded
Nickname Lancers
Colors Blue and White
Arena
Athletics DirectorRick Mazzuto
Series History First meeting
,

COACHING STAFF
Head CoachMike Gillian
Record at LU16-72 (3 yrs.)
Career Record Same
Assistant CoachesBill Reinsor
Doug Thibault, Michael Huge
Basketball Office (434) 395-2838

TEAM INFORMATION

Record410-403
2005-06 Record
Conference RecordN/A
Starters Returning/Lost
Lettermen Returning/Lost11/2

MEDIA INFORMATION

MBB Contact	Greg Prouty
Office Phone	(434) 392-9679
Email pro	utygd@longwood.edu
Web Site	ongwoodLancers.com
Press Row Phone	(//3//) 305-2871

TOP RETURNERS	YR	PPG	RPG
Maurice Sumter	Sr	15.5	5.4
Clayton Morgan	Sr	12.3	8.6



2005-06 RESULTS

RECORD	OVERA		IOME	AWAY	IN	EUTRAL		
ALL GAMES	and the same of th		10-2	5-8		0-3		
CONFERENC			9-1	5-5		0-0		
NON-CONFE	RENCE 1-7		1-1	0-3		0-3		
DATE	OPPONENT	SCORE	W/L	ATT	н	IGH POINTS	ні	GH REBOUNDS
11/18/05	at Colgate	74-78	Ĺ	1,092	(23)	WEBB, Rodney	(7)	WEBB, Rodney
11/21/05	at Northwestern	59-69	L	3,322	(19)	RICE, DeAndre	(7)	CREWS, Brent
					, ,		(7)	WEBB, Rodney
11/30/05	NORTH FLORIDA *	77-75	W	1,113	(22)	RICE, DeAndre	(12)	WEBB, Rodney
12/04/05	JACKSONVILLE *	107-104	4 W (20	T) 633	(29)	RICE, DeAndre	(10)	WEBB, Rodney
12/13/05	UCF	59-54	W	1,343	(13)	CREWS, Brent	(10)	WEBB, Rodney
12/15/05	at USF	44-62	L	2,394	(11)	WEBB, Rodney	(11)	WEBB, Rodney
12/20/05	vs College of Charleston %	73-90	L	18,884	(21)	RICE, DeAndre	(6)	WEBB, Rodney
							(6)	CREWS, Brent
							(6)	ANDERSON, David
12/21/05	vs Middle Tennessee State	% 76-90	L	18,927	(17)	WEBB, Rodney	(6)	WEBB, Rodney
					(17)	RICE, DeAndre		
12/29/05	MARIST COLLEGE	75-84	L	953	(23)	RICE, DeAndre	(5)	SIMMONS, Derrick
01/02/06	at Kennesaw State *	73-67	W	429	(23)	RICE, DeAndre	(9)	WEBB, Rodney
01/04/06	at East Tennessee State *	61-63	L	4,011	(23)	RICE, DeAndre	(11)	MARSHALL, Fred
01/07/06	MERCER *	91-80	W	695	(20)	RICE, DeAndre	(7)	MARSHALL, Fred
01/09/06	STETSON *	77-62	W	1,195	(21)	RICE, DeAndre	(11)	WEBB, Rodney
					(21)	MONROE, Carlos		
01/15/06	at Gardner-Webb *	72-51	W	1,400	(18)	RICE, DeAndre	(10)	WEBB, Rodney
01/17/06	at Campbell *	97-88	W	947	(22)	GREEN, Kevin	(10)	MARSHALL, Fred
01/22/06	BELMONT *	66-59	W	1,077	(23)	WEBB, Rodney	(11)	WEBB, Rodney
01/24/06	LIPSCOMB *	50-66	L	1,343	(17)	RICE, DeAndre	(8)	WEBB, Rodney
01/27/06	at Belmont *	82-92	L	1,227	` '	MONROE, Carlos	(8)	WEBB, Rodney
					(18)	YOUNG, Quinton		
01/29/06	at Lipscomb *	71-88	L	1,170	` '	RICE, DeAndre	(6)	ANDERSON, David
02/02/06	CAMPBELL *	95-90	W	1,009	(20)	YOUNG, Quinton	(9)	WEBB, Rodney
02/04/06	GARDNER-WEBB *	77-63	W	1,294	` '	WEBB, Rodney	(10)	WEBB, Rodney
02/07/06	at Mercer *	73-74	L	1,252	(22)	WEBB, Rodney	(8)	MONROE, Carlos
02/12/06	at Stetson *	49-56	L	1,211	` '	WEBB, Rodney	(10)	WEBB, Rodney
					` '	MONROE, Carlos		
02/16/06	EAST TENNESSEE STATE *	93-87	W	1,348	` '	WEBB, Rodney	(9)	WEBB, Rodney
02/18/06	KENNESAW STATE *	81-62	W	1,338		WEBB, Rodney	(9)	WEBB, Rodney
02/23/06	at North Florida *	74-53	W	983	٠, ,	GREEN, Kevin	(6)	WEBB, Rodney
					` '	MONROE, Carlos	(6)	MARSHALL, Fred
02/25/06	at Jacksonville *	85-76	W	1,020	` '	WEBB, Rodney	` '	MARSHALL, Fred
03/02/06	vs Stetson \$	44-54	L	5,829	(13)	RICE, DeAndre	(11)	WEBB, Rodney

[%] Billy Minardi Classic (Louisville, KY)

^{\$} Atlantic Sun Conference Tournament (Johnson City, TN)

ATTENDANCE SUMMARY	GAMES	TOTALS	AVG/GAME
HOME	12	13,341	1,112
AWAY	13	20,458	1,574
NEUTRAL	3	43,640	14,547
TOTAL	28	77,439	2,766

2005-06 STATS

FLORIDA ATLANTIC BASKETBALL 2006-07

RECORD	720	OVE	RALL	ном	1E	J	AWA	AY	Y	NEUT	RAL	Pr.	X	34	Sia	đ			63		40	C.	
ALL GAMES		15	5-13	10-	2		5-8	8		0-	3												
CONFERENCE		1	4-6	9-1	ı ,		5-!	5		0-	0												
NON-CONFERENCE		1	L-7	1-1	1		0-3	3		0-	3												
				TOTAL		3-P0	INTE	RS					REBOI	UNDS									
<u>Player</u>	GP (S Min	Ave	FG Att.	PCT		Att.		FT	FTA	PCT	0ff	Def		Ave	PF	FO	A	<u>T0</u>	BK	ST	PTS	Ave
2 DeAndre Rice	27 1				.434		167			107		14	58	72	2.7	61	0	73	74	4	32		16.1
A-Sun	20 :	13 613	30.7 1	104 233	.446	52	124	.419	69	89	.775	9	49	58	2.9	43	0	55	44	3	25	329	16.5
22 Rodney Webb	28 2	7 891	31.8 1	.59 299	.532	31	73	.425	84	122	.689	83	136	219	7.8	65	2	26	57	19	31	433	15.5
A-Sun	20 :	19 621	31.1 1	125 222	.563	22	50	.440	60	88	.682	62	95	157	7.9	44	1	18	42	18	21	332	16.6
32 Carlos Monroe	17	1 323	19.0	78 143	.545	0	1	.000	31	53	.585	35	43	78	4.6	25	0	21	25	3	12	187	11.0
A-Sun	16	1 307	19.2	78 142	.549	0	1	.000	30	51	.588	35	42	77	4.8	25	0	21	25	3	12	186	11.6
21 Quinton Young	28 1	4 524	18.7	68 143	.476	53	113	.469	13	25	.520	9	28	37	1.3	23	0	18	19	2	9	202	7.2
A-Sun	20	8 349	17.5	50 95	.526	39	74	.527	9	16	.563	4	19	23	1.2	10	0	12	14	2	6	148	7.4
25 Paul Graham	27 1	.9 559	20.7	75 152	.493	0	0	.000	33	58	.569	56	80	136	5.0	66	3	9	39	21	11	183	6.8
A-Sun	19	1 284	14.9	48 102	.471	8	27	.296	21	29	.724	8	21	29	1.5	18	0	31	17	1	10	125	6.6
3 Kevin Green	27 1	5 513	19.0	47 113	.416	38	88	.432	21	24	.875	3	32	35	1.3	42	0	46	37	0	17	153	5.7
A-Sun	20 1	14 433	21.7	42 96	.438	34	75	.453	21	24	.875	2	28	30	1.5	35	0	39	30	0	13	139	7.0
30 Brent Crews	27 2	6 820	30.4	60 129	.465	3	13	.231	15	27	.556	42	55	97	3.6	85	3	133	80	11	43	138	5.1
A-Sun	20 1	19 591	29.6	39 79	.494	2	7	.286	8	15	.533	27	36	63	3.2	61	2	107	65	9	32	88	4.4
12 Fred Marshall	28 1	.8 589	21.0	40 91	.440	0	0	.000	51	67	.761	42	90	132	4.7	71	1	33	35	5	25	131	4.7
A-Sun			22.1	32 65	.492	0	0	.000	43	56	.768	32	75	107	5.4	57	1	23	26	4	15	107	5.4
00 Derrick Simmon	3 28	8 336	12.0	55 99	.556	4	10	.400	5	12	.417	30	30	60	2.1	47	2	11	21	4	16	119	4.3
A-Sun	20	3 175			.500	1		.250	1	4	.250	17	15			19	0	8	15	2	10	52	2.6
4 Ty McTyer	22				.387	2		.182	8		.533	6	17		1.0	37	1	35	25	0	20	34	1.5
A-Sun	15		10.3		.333	1		.200	7	10	.700	3	10	13	0.9	23	1	24	15	0	9	18	1.2
24 David Anderson	17	1 82			.429	3		.300	5		1.000	5	15		1.2	16	0	7	11	6	4	26	1.5
A-Sun	12	1 49	4.1		.778	2		.500	2		1.000	2	9	11		6	0	5	8	5	4	18	1.5
1 Lamar Moore	9	1 42			.333	1		.250	2		1.000	2	2	4		6	0	1	2	0	1	9	1.0
A-Sun 13 Drew Skeeter	6 1	1 33 1 3	5.5 3.0		.429 .000	1 0		.333	2 0	0	1.000 .000	2 0	2 0	4 0	0.7 0.0	5 0	0 0	1 0	2 0	0 0	1 0	9 0	1.5 0.0
A-Sun	0	0 0	0.0		.000	0		.000	0	0	.000	0	0	0	0.0	0	0	0	0	0	0	0	0.0
Team	U	0 0	0.0	0 0	.000	U	U	.000	U	U	.000	30	57	87	3.1	2	U	U	9	U	U	0	0.0
A-Sun												20	39	59	3.0	1			7				
FAU	28		7	46 1,572	.475	216	541	.399	347	506	.686	311			32.1	_	9	441	422	55	226	2,055	73.4
A-Sun	20			558 1,115								223	440			347	5	344	310			1,551	
Opponents	28		7	41 1,528	.485	198	516	.384	357	500	.714	283	597	880	31.4	496	_	382	461	76	187	2,037	72.8
A-Sun	20		5	535 1,138	.470	151	400	.378	235	328	.716	213	394	607	30.4	369	19	265	323	49	140	1,456	72.8
					_																		
Score by Periods	1st	2nd				otal																	
Florida Atlantic	958	1,073)55																	
Opponents	946	1,070	10) 11	2,0)37																	
Deadball Rebounds	0ff	Def	Tota	ι																			
Florida Atlantic	74	2	76	5																			
Opponents	59	3	62	2																			

FAU BASKETBALL 2006-07

FLORIDA ATLANTIC BASKETBALL 2006-07

GAME 1: Colgate 78, FAU 74

November 18, 2005 || Cotterell Court || Hamilton, NY

FLORIDA ATLANTIC (0 1)	200			DEDC							
## PLAYER	0-1)	FG	3p	FT	REBS O-D-T	PF	TP	A	то	вк	ST	MIN
4 McTyer, Ty	*	3-4	0-1	0-0	0-2-2	3	6	4	1	0	5	27
12 Marshall, Fred	*	1-7	0-0	0-0	0-2-2	4	2	0	0	0	0	17
21 YOUNG OUTNTON	*	4-13		0-0	2-3-5	2	10	0	0	0	0	30
22 WEBB, RODNEY	*	8-15		6-9	2-5-7	4	23	1	2	0	1	34
30 CREW, BRENT	*	5-13		1-2	1-3-4	4	11	6	0	0	3	34
00 SIMMONS, DERRICK		4-6	0-0	1-3	3-0-3	5	9	0	0	0	1	16
3 GREEN, KEVIN		1-1	0-0	0-0	0-1-1	0	2	1	1	0	0	8
24 ANDERSON, DAVID		1-3	0-2	0-0	1-0-1	1	2	0	0	0	0	10
25 GRAHAM, PAUL		4-8	1-2	0-0	0-0-0	2	9	1	1	0	3	24
Теам					1-1-2							
TOTALS		31-70	4-18	8-14	10-17-27	25	74	13	5	0	13	200
Рст.		.443	.222	.571								
COLGATE (1-0)					REBS							
## PLAYER		FG	3р	FT	0-D-T	PF	TP	Α	то	вк	ST	MIN
3 CHONES, KENDALL	*	6-9	0-0	0-1	2-2-4	2	12	1	3	0	0	25
13 ROEMER, KYLE	*	7-12	5-8	2-2	1-5-6	2	21	1	0	1	1	37
33 GENTILE, DAN	*	0-1	0-1	0-0	0-2-2	4	0	0	2	0	2	15
51 REED, ALVIN	*	5-10	0-2	0-1	1-4-5	0	10	3	8	0	0	23
55 DANIELS, MARC	*	1-2	0-0	0-0	1-4-5	4	2	0	2	1	0	13
4 VINSON, TREVARON		0-1	0-0	0-0	0-1-1	0	0	1	0	0	0	5
10 CHECOVICH, TODD		1-1	0-0	1-2	1-0-1	0	3	6	1	1	0	19
14 SIMON, JON		3-5	1-2	15-17	0-3-3	0	22	1	2	0	0	25
30 Foss, Jon		2-3	0-0	2-2	0-4-4	1	6	0	3	0	1	23
42 MINCHELLA, PETER		0-1	0-0	2-4	1-3-4	4	2	1	1	1	0	15
TEAM					0-4-4							
TOTALS		25-45			7-32-39	17	78	14	22	4	4	200
Рст.		.556	.462	.759								
Score by Periods		1sт	2 _{ND}	TOTAL								
FLORIDA ATLANTIC		34	40	74								
COLGATE		48	30	78								

GAME 2: Northwestern 69, FAU 59

November 21, 2005 || Welsh-Ryan Arena || Evanston, IL

FLORIDA ATLANTIC (0-2)			REBS							
## PLAYER		FG	3Р	FT	0-D-T	PF	TP	Α	TO	BK	ST	MIN
22 WEBB, RODNEY	F	2-7	0-2	1-2	1-6-7	5	5	2	2	0	2	33
13 SKEETER, DREW	G	0-0	0-0	0-0	0-0-0	0	0	0	0	0	0	3
2 Rice, DeAndre	G	7-11	3-5	2-4	0-1-1	2	19	4	4	0	2	34
21 Young, QUINTON	G	0-5	0-5	1-3	0-0-0	1	1	1	2	0	0	22
30 CREWS, BRENT	G	4-8	0-2	1-2	1-6-7	5	9	4	1	1	0	38
00 Smmons, Derrick		5-7	0-0	2-2	0-4-4	3	12	0	1	1	2	17
12 Marshall, Fred		0-3	0-0	1-2	0-1-1	1	1	0	0	0	2	18
25 GRAHAM, PAUL		4-6	0-1	2-3	0-1-1	1	10	1	0	0	0	16
3 GREEN, KEVIN		0-1	0-0	0-0	0-0-0	1	0	0	1	0	0	4
4 McTyer, Ty		1-2	0-0	0-2	2-1-3	2	2	1	2	0	1	15
TEAM					1-2-3				2			
TOTALS		23-50	3-15	10-20	5-22-27	21	59	13	15	2	9	200
Рст.		.460	.200	.500								
NORTHWESTERN (3-1	.)				REBS							
## PLAYER		FG	3р	FT	0-D-T	PF	TP	Α	T0	BK	ST	MIN
OO DOYLE, TIM	F	5-7	0-0	3-3	1-3-4	2	13	6	5	1	1	32
11 VUKUSIC, VEDRAN	F	9-12		8-11	1-3-4	4	27	2	0	1	0	35
52 Scott, Vince	C	3-7	0-1	1-2	2-7-9	3	7	2	1	0	0	33
14 HACHAD, MOHAMED	G	2-7	0-2	0-2	1-7-8	3	4	2	3	1	2	32
5 JENKINS, MICHAEL	G	1-2	0-1	0-1	0-3-3	3	2	2	5	0	1	24
12 COTE, BERNARD		1-3	1-2	0-0	0-3-3	0	3	1	1	0	0	14
20 Moore, Craig		3-8	1-6	2-2	0-1-1	0	9	2	1	0	1	23
		2-5	0-1	0-2	1-0-1	2	4	1	1	0	0	7
		2-5			4-0-4	2	·	_	1	·		
32 WILLIAMS, STERLING				0-2 14-23	4-0-4	2 17	4 69	1 18	_	0 3		7 200
32 WILLIAMS, STERLING TEAM		2-5			4-0-4		·	_	1	·		
32 WILLIAMS, STERLING TEAM TOTALS PCT.		2-5 26-5 1	3-15	14-23	4-0-4		·	_	1	·		
32 WILLIAMS, STERLING TEAM TOTALS		2-5 26-51 .510	3-15 .200	14-23 .609	4-0-4		·	_	1	·		

GAME 3: FAU 77, North Florida 75

November 30, 2005 || FAU Arena || Boca Raton, FL

NORTH FLORIDA (2-1	l. 0-	1 A-S	un)		REBS							
## PLAYER	, -	FG	3 _P	FT	0-D-T	PF	TP	Α	то	вк	ST	MIN
1 McNally, Carl	F	4-4	1-1	1-2	2-2-4	4	10	1	0	1	0	22
30 LAROCHE, ALAIN	F	4-11	0-1	7-8	2-5-7	4	15	0	3	0	1	31
40 ASHWELL, DAVID	C	3-4	0-0	0-1	0-2-2	2	6	4	1	0	0	24
5 SCOTT, DERRICK	G	4-10	1-4	1-2	0-0-0	1	10	4	0	0	0	36
13 TIMBERLAKE, CHRIS	G	6-12	3-7	2-2	0-3-3	3	17	5	7	0	5	34
3 GIBSON, IAN		1-1	0-0	0-0	0-0-0	0	2	0	0	0	0	4
4 DIDION, RILEY		0-2	0-0	0-0	2-1-3	1	0	0	0	0	0	14
15 RILEY, CORTEZ		0-0	0-0	0-0	0-0-0	1	0	0	4	0	0	3
23 WILLIAMS, RASHAD		7-10	0-0	1-1	3-5-8	5	15	0	4	0	1	24
34 CARUTHERS, AARON		0-0	0-0	0-0	0-1-1	0	0	0	1	0	0	8
TEAM					1-3-4							
TOTALS		29-54		12-16	10-22-32	21	75	14	20	1	7	200
Рст.		.537	.385	.750								
FI ODIDA 471 411776 /												
FLORIDA ATLANTIC (1-2,				REBS							
## PLAYER		FG	3r	FT	0-D-T	PF	TP	A	TO	ВК	ST	MIN
## PLAYER 00 SIMMONS, DERRICK	F	FG 3-5	3 P	0-0	0-D-T 1-1-2	1	6	0	2	1	0	10
## PLAYER 00 SIMMONS, DERRICK 22 WEBB, RODNEY	F F	FG 3-5 3-8	3p 0-0 0-1	0-0 4-4	0-D-T 1-1-2 5-7-12	1	6 10	0	2	1	0	10 28
## PLAYER 00 SIMMONS, DERRICK 22 WEBB, RODNEY 30 CREWS, BRENT	F F F	3-5 3-8 4-10	3p 0-0 0-1 0-1	0-0 4-4 3-3	0-D-T 1-1-2 5-7-12 4-1-5	1 3 3	6 10 11	0 0 1	2 2 0	1 1 1	0 0 3	10 28 29
## PLAYER 00 SIMMONS, DERRICK 22 WEBB, RODNEY 30 CREWS, BRENT 4 MCTYER, TY	F F F G	3-5 3-8 4-10 1-3	3P 0-0 0-1 0-1 1-2	0-0 4-4 3-3 0-0	0-D-T 1-1-2 5-7-12 4-1-5 1-0-1	1 3 3 4	6 10 11 3	0 0 1 4	2 2 0 2	1 1 1 0	0 0 3 1	10 28 29 21
## PLAYER 00 SIMMONS, DERRICK 22 WEBB, RODNEY 30 CREWS, BRENT 4 McTyer, Ty 21 YOUNG, QUINTON	F F F	3-5 3-8 4-10 1-3 2-6	3P 0-0 0-1 0-1 1-2 2-5	0-0 4-4 3-3 0-0 1-2	0-D-T 1-1-2 5-7-12 4-1-5 1-0-1 0-2-2	1 3 3 4 0	6 10 11 3 7	0 0 1 4 2	2 2 0 2 2	1 1 1 0 0	0 0 3 1 0	10 28 29 21 26
## PLAYER 00 SIMMONS, DERRICK 22 WEBB, RODNEY 30 CREWS, BRENT 4 MCTYER, TY 21 YOUNG, QUINTON 2 RICE, DEANDRE	F F F G	3-5 3-8 4-10 1-3 2-6 7-14	3P 0-0 0-1 0-1 1-2 2-5 4-6	0-0 4-4 3-3 0-0 1-2 4-6	0-D-T 1-1-2 5-7-12 4-1-5 1-0-1 0-2-2 0-2-2	1 3 3 4 0 2	6 10 11 3 7 22	0 0 1 4 2	2 2 0 2 2 2	1 1 1 0 0	0 0 3 1 0	10 28 29 21 26 33
## PLAYER 00 SIMMONS, DERRICK 22 WEBB, RODNEY 30 CREWS, BRENT 4 MCTYER, TY 21 YOUNG, QUINTON 2 RICE, DEANORE 3 GREEN, KEVIN	F F F G	3-5 3-8 4-10 1-3 2-6 7-14 2-6	3P 0-0 0-1 0-1 1-2 2-5 4-6 0-3	0-0 4-4 3-3 0-0 1-2 4-6 2-2	0-D-T 1-1-2 5-7-12 4-1-5 1-0-1 0-2-2 0-2-2 0-1-1	1 3 3 4 0 2 2	6 10 11 3 7 22 6	0 0 1 4 2 1 1	2 2 0 2 2 2 2	1 1 1 0 0 0	0 0 3 1 0 1 2	10 28 29 21 26 33 21
## PLAYER OO SIMMONS, DERRICK 22 WEBB, RODNEY 30 CREWS, BRENT 4 MCTYER, TY 21 YOUNG, QUINTON 2 RICE, DEANDRE 3 GREEN, KEVIN 12 MARSHALL, FRED	F F F G	3-5 3-8 4-10 1-3 2-6 7-14 2-6 0-2	3P 0-0 0-1 0-1 1-2 2-5 4-6 0-3 0-0	0-0 4-4 3-3 0-0 1-2 4-6 2-2 2-2	0-D-T 1-1-2 5-7-12 4-1-5 1-0-1 0-2-2 0-2-2 0-1-1 4-2-6	1 3 4 0 2 2 3	6 10 11 3 7 22 6 2	0 0 1 4 2 1 1 4	2 2 0 2 2 2 2 2	1 1 1 0 0 0 0	0 0 3 1 0 1 2 2	10 28 29 21 26 33 21 16
## PLAYER OO SIMMONS, DERRICK 22 WEBB, RODNEY 30 CREWS, BRENT 4 MCTYER, TY 21 YOUNG, QUINTON 2 RICE, DEANDRE 3 GREEN, KEVIN 12 MARSHALL, FRED 25 GRAHAM, PAUL	F F F G	3-5 3-8 4-10 1-3 2-6 7-14 2-6	3P 0-0 0-1 0-1 1-2 2-5 4-6 0-3	0-0 4-4 3-3 0-0 1-2 4-6 2-2	0-D-T 1-1-2 5-7-12 4-1-5 1-0-1 0-2-2 0-2-2 0-1-1 4-2-6 1-1-2	1 3 3 4 0 2 2	6 10 11 3 7 22 6	0 0 1 4 2 1 1	2 2 0 2 2 2 2	1 1 1 0 0 0	0 0 3 1 0 1 2	10 28 29 21 26 33 21
## PLAYER OO SIMMONS, DERRICK 22 WEBB, RODNEY 30 CREWS, BRENT 4 MCTYER, TY 21 YOUNG, QUINTON 2 RICE, DEANDRE 3 GREEN, KEVIN 12 MARSHALL, FRED 25 GRAHAM, PAUL TEAM	F F G G	3-5 3-8 4-10 1-3 2-6 7-14 2-6 0-2 4-9	3P 0-0 0-1 0-1 1-2 2-5 4-6 0-3 0-0 1-4	0-0 4-4 3-3 0-0 1-2 4-6 2-2 2-2 1-3	0-b-T 1-1-2 5-7-12 4-1-5 1-0-1 0-2-2 0-2-2 0-1-1 4-2-6 1-1-2 2-1-3	1 3 3 4 0 2 2 3 2	6 10 11 3 7 22 6 2 10	0 0 1 4 2 1 1 4 1	2 2 0 2 2 2 2 2 2	1 1 0 0 0 0 0	0 0 3 1 0 1 2 2	10 28 29 21 26 33 21 16 16
## PLAYER OO SIMMONS, DERRICK 22 WEBB, RODNEY 30 CREWS, BRENT 4 MCTYER, TY 21 YOUNG, QUINTON 2 RICE, DEANDRE 3 GREEN, KEVIN 12 MARSHALL, FRED 25 GRAHAM, PAUL TEAM TOTALS	F F G G	FG 3-5 3-8 4-10 1-3 2-6 7-14 2-6 0-2 4-9	3P 0-0 0-1 0-1 1-2 2-5 4-6 0-3 0-0 1-4	0-0 4-4 3-3 0-0 1-2 4-6 2-2 2-2 1-3	0-D-T 1-1-2 5-7-12 4-1-5 1-0-1 0-2-2 0-2-2 0-1-1 4-2-6 1-1-2	1 3 4 0 2 2 3	6 10 11 3 7 22 6 2	0 0 1 4 2 1 1 4	2 2 0 2 2 2 2 2	1 1 1 0 0 0 0	0 0 3 1 0 1 2 2	10 28 29 21 26 33 21 16
## PLAYER OO SIMMONS, DERRICK 22 WEBB, RODNEY 30 CREWS, BRENT 4 MCTYER, TY 21 YOUNG, QUINTON 2 RICE, DEANDRE 3 GREEN, KEVIN 12 MARSHALL, FRED 25 GRAHAM, PAUL TEAM	F F G G	3-5 3-8 4-10 1-3 2-6 7-14 2-6 0-2 4-9	3P 0-0 0-1 0-1 1-2 2-5 4-6 0-3 0-0 1-4	0-0 4-4 3-3 0-0 1-2 4-6 2-2 2-2 1-3	0-b-T 1-1-2 5-7-12 4-1-5 1-0-1 0-2-2 0-2-2 0-1-1 4-2-6 1-1-2 2-1-3	1 3 3 4 0 2 2 3 2	6 10 11 3 7 22 6 2 10	0 0 1 4 2 1 1 4 1	2 2 0 2 2 2 2 2 2	1 1 0 0 0 0 0	0 0 3 1 0 1 2 2	10 28 29 21 26 33 21 16 16
## PLAYER OO SIMMONS, DERRICK 22 WEBB, RODNEY 30 CREWS, BRENT 4 McTYER, TY 21 YOUNG, QUINTON 2 RICE, DEANDRE 3 GREEN, KEVIN 12 MARSHALL, FRED 25 GRAHAM, PAUL TEAM TOTALS PCT.	F F G G	7-14 2-6 0-2 4-9 26-63	3P 0-0 0-1 0-1 1-2 2-5 4-6 0-3 0-0 1-4 8-22 .364	0-0 4-4 3-3 0-0 1-2 4-6 2-2 2-2 1-3 17-22	0-b-T 1-1-2 5-7-12 4-1-5 1-0-1 0-2-2 0-2-2 0-1-1 4-2-6 1-1-2 2-1-3	1 3 3 4 0 2 2 3 2	6 10 11 3 7 22 6 2 10	0 0 1 4 2 1 1 4 1	2 2 0 2 2 2 2 2 2	1 1 0 0 0 0 0	0 0 3 1 0 1 2 2	10 28 29 21 26 33 21 16 16
## PLAYER OO SIMMONS, DERRICK 22 WEBB, RODNEY 30 CREWS, BRENT 4 MCTYER, TY 21 YOUNG, QUINTON 2 RICE, DEANORE 3 GREEN, KEVIN 12 MARSHALL, FRED 25 GRAHAM, PAUL TEAM TOTALS PCT. SCORE BY PERIODS	F F G G	FG 3-5 3-8 4-10 1-3 2-6 7-14 2-6 0-2 4-9 26-63 .413	3P 0-0 0-1 0-1 1-2 2-5 4-6 0-3 0-0 1-4 8-22 .364	0-0 4-4 3-3 0-0 1-2 4-6 2-2 2-2 1-3 17-22 .773	0-b-T 1-1-2 5-7-12 4-1-5 1-0-1 0-2-2 0-2-2 0-1-1 4-2-6 1-1-2 2-1-3	1 3 3 4 0 2 2 3 2	6 10 11 3 7 22 6 2 10	0 0 1 4 2 1 1 4 1	2 2 0 2 2 2 2 2 2	1 1 0 0 0 0 0	0 0 3 1 0 1 2 2	10 28 29 21 26 33 21 16 16
## PLAYER OO SIMMONS, DERRICK 22 WEBB, RODNEY 30 CREWS, BRENT 4 MCTYER, TY 21 YOUNG, QUINTON 2 RICE, DEANDRE 3 GREEN, KEVIN 12 MARSHALL, FRED 25 GRAHAM, PAUL TEAM TOTALS PCT.	F F G G	7-14 2-6 0-2 4-9 26-63	3P 0-0 0-1 0-1 1-2 2-5 4-6 0-3 0-0 1-4 8-22 .364	0-0 4-4 3-3 0-0 1-2 4-6 2-2 2-2 1-3 17-22	0-b-T 1-1-2 5-7-12 4-1-5 1-0-1 0-2-2 0-2-2 0-1-1 4-2-6 1-1-2 2-1-3	1 3 3 4 0 2 2 3 2	6 10 11 3 7 22 6 2 10	0 0 1 4 2 1 1 4 1	2 2 0 2 2 2 2 2 2	1 1 0 0 0 0 0	0 0 3 1 0 1 2 2	10 28 29 21 26 33 21 16 16

GAME 4: FAU 107, Jacksonville 104 (20T)

December 3, 2005 || FAU Arena || Boca Raton, FL

JACKSONVILLE (1-3	, 1-1	L A-Su	v)		REBS							
## PLAYER		FG	3p	FT	0-D-T	PF	TP	Α	T0	BK	ST	MIN
30 Brown, Mario	F	1-3	0-0	0-0	0-1-1	5	2	0	1	0	0	12
42 Cool, Antonio	F	8-16	3-8	3-3	0-5-5	2	22	2	3	0	4	26
12 VRCELJ, LJUBISA	C	0-3	0-0	0-0	2-1-3	5	0	0	2	0	0	26
5 KIMBROUGH, JESSE	G	6-12	0-1	1-1	1-2-3	5	13	3	6	0	0	37
11 CONERLY, AUBREY	G	10-18	3-7	9-10	0-3-3	2	32	6	6	0	0	43
1 FINE, DAVID		0-1	0-0	0-0	1-0-1	2	0	0	3	0	0	8
10 KAMPFE, MATTHEW		3-3	1-1	0-0	1-0-1	1	7	0	2	0	0	23
21 OKONMA, PHILLIP		2-4	0-0	0-0	2-4-6	5	4	1	2	0	0	11
22 NEWMAN, JOSEPH		3-5	0-0	1-2	1-1-2	5	7	1	1	0	0	14
34 HIPSHER, BRYAN		1-2	0-1	3-4	1-4-5	4	5	1	2	0	1	35
45 ALLEN, MARCUS		3-5	1-1	5-6	0-3-3	5	12	0	1	1	1	15
TEAM					2-6-8							
TOTALS		37-72	8-19	22-26	11-30-41	41	104	14	29	1	6	250
Рст.		.514	.421	.846								
FLORIDA ATLANTIC ((2-2	. 2-0 A	A-Sun)		REBS							
	·	,	,									
## PLAYER		FG	3r	FT	0-D-T	PF	TP	Α	TO	ВК	ST	MIN
## PLAYER 00 SIMMONS, DERRICK	F	FG 4-7	3 P 0-1	1-2	2-3-5	3	9	4	3	0	1	31
## PLAYER 00 SIMMONS, DERRICK 22 WEBB, RODNEY	F F	FG 4-7 9-12	3p 0-1 1-2	1-2 6-14	2-3-5 5-5-10	3 4	9 25	4 3	3	0 1	1	31 36
## PLAYER 00 SIMMONS, DERRICK 22 WEBB, RODNEY 30 CREWS, BRENT	F F F	FG 4-7 9-12 3-8	3p 0-1 1-2 0-0	1-2 6-14 4-6	2-3-5 5-5-10 3-4-7	3 4 2	9 25 10	4 3 8	3 3 7	0 1 1	1 3 3	31 36 44
## PLAYER OO SIMMONS, DERRICK 22 WEBB, RODNEY 30 CREWS, BRENT 4 MCTYER, TY	F F	FG 4-7 9-12 3-8 1-2	3P 0-1 1-2 0-0 0-1	1-2 6-14 4-6 2-2	2-3-5 5-5-10 3-4-7 1-1-2	3 4 2 5	9 25 10 4	4 3 8 4	3 3 7 2	0 1 1 0	1 3 3 0	31 36 44 32
## Player OO SIMMONS, DERRICK 22 WEBB, RODNEY 30 CREWS, BRENT 4 McTyer, Ty 21 YOUNG, QUINTON	F F F	FG 4-7 9-12 3-8 1-2 2-5	3P 0-1 1-2 0-0 0-1 1-4	1-2 6-14 4-6 2-2 5-8	2-3-5 5-5-10 3-4-7 1-1-2 0-2-2	3 4 2 5 2	9 25 10 4 10	4 3 8 4 0	3 7 2 1	0 1 1 0 0	1 3 3 0 0	31 36 44 32 29
## PLAYER OO SIMMONS, DERRICK 22 WEBB, RODNEY 30 CREWS, BRENT 4 McTyer, Ty 21 Young, QUINTON 2 RICE, DEANDRE	F F F G	FG 4-7 9-12 3-8 1-2 2-5 8-17	3P 0-1 1-2 0-0 0-1 1-4 3-7	1-2 6-14 4-6 2-2 5-8 10-15	2-3-5 5-5-10 3-4-7 1-1-2 0-2-2 0-3-3	3 4 2 5 2 4	9 25 10 4 10 29	4 3 8 4 0 2	3 7 2 1 2	0 1 1 0 0	1 3 3 0 0 5	31 36 44 32 29 32
## PLAYER 00 SIMMONS, DERRICK 22 WEBB, RODNEY 30 CREWS, BRENT 4 MCTYER, TY 21 YOUNG, QUINTON 2 RICE, DEANDRE 3 GREEN, KEVIN	F F F G	FG 4-7 9-12 3-8 1-2 2-5 8-17 0-1	3P 0-1 1-2 0-0 0-1 1-4 3-7 0-1	1-2 6-14 4-6 2-2 5-8 10-15 0-0	2-3-5 5-5-10 3-4-7 1-1-2 0-2-2 0-3-3 0-1-1	3 4 2 5 2 4 2	9 25 10 4 10	4 3 8 4 0 2 0	3 7 2 1 2	0 1 1 0 0 0	1 3 3 0 0	31 36 44 32 29 32 6
## PLAYER 00 SIMMONS, DERRICK 22 WEBB, RODNEY 30 CREWS, BRENT 4 MCTVER, TY 21 YOUNG, QUINTON 2 RICE, DEANDRE 3 GREEN, KEVIN 12 MARSHALL, FRED	F F F G	FG 4-7 9-12 3-8 1-2 2-5 8-17 0-1 0-2	3P 0-1 1-2 0-0 0-1 1-4 3-7 0-1 0-0	1-2 6-14 4-6 2-2 5-8 10-15 0-0	2-3-5 5-5-10 3-4-7 1-1-2 0-2-2 0-3-3 0-1-1 0-2-2	3 4 2 5 2 4 2 3	9 25 10 4 10 29 0	4 3 8 4 0 2 0 0	3 7 2 1 2 1	0 1 1 0 0 0 0	1 3 3 0 0 5 0	31 36 44 32 29 32 6 12
## PLAYER 00 SIMMONS, DERRICK 22 WEBB, RODNEY 30 CREWS, BRENT 4 MCTYER, TY 21 YOUNG, QUINTON 2 RICE, DEANORE 3 GREEN, KEVIN 12 MARSHALL, FRED 25 GRAHAM, PAUL	F F F G	FG 4-7 9-12 3-8 1-2 2-5 8-17 0-1	3P 0-1 1-2 0-0 0-1 1-4 3-7 0-1 0-0	1-2 6-14 4-6 2-2 5-8 10-15 0-0	2-3-5 5-5-10 3-4-7 1-1-2 0-2-2 0-3-3 0-1-1 0-2-2 0-3-3	3 4 2 5 2 4 2	9 25 10 4 10 29 0	4 3 8 4 0 2 0	3 7 2 1 2	0 1 1 0 0 0	1 3 3 0 0 5	31 36 44 32 29 32 6
## PLAYER 00 SIMMONS, DERRICK 22 WEBB, RODNEY 30 CREWS, BRENT 4 MCTYER, TY 21 YOUNG, QUINTON 2 RICE, DEANDRE 3 GREEN, KEVIN 12 MARSHALL, FRED 25 GRAHAM, PAUL TEAM	F F F G	FG 4-7 9-12 3-8 1-2 2-5 8-17 0-1 0-2 7-14	3p 0-1 1-2 0-0 0-1 1-4 3-7 0-1 0-0 2-5	1-2 6-14 4-6 2-2 5-8 10-15 0-0 0-0 4-5	2-3-5 5-5-10 3-4-7 1-1-2 0-2-2 0-3-3 0-1-1 0-2-2 0-3-3 2-2-4	3 4 2 5 2 4 2 3 1	9 25 10 4 10 29 0 0	4 3 8 4 0 2 0 0	3 7 2 1 2 1 1 1	0 1 1 0 0 0 0 0	1 3 0 0 5 0 1	31 36 44 32 29 32 6 12 28
## PLAYER 00 SIMMONS, DERRICK 22 WEBB, RODNEY 30 CREWS, BRENT 4 MCTYER, TY 21 YOUNG, QUINTON 2 RICE, DEANDRE 3 GREEN, KEVIN 12 MARSHALL, FRED 25 GRAHAM, PAUL TEAM TOTALS	F F F G	FG 4-7 9-12 3-8 1-2 2-5 8-17 0-1 0-2 7-14 34-68	3P 0-1 1-2 0-0 0-1 1-4 3-7 0-1 0-0 2-5	1-2 6-14 4-6 2-2 5-8 10-15 0-0 4-5	2-3-5 5-5-10 3-4-7 1-1-2 0-2-2 0-3-3 0-1-1 0-2-2 0-3-3	3 4 2 5 2 4 2 3 1	9 25 10 4 10 29 0	4 3 8 4 0 2 0 0	3 7 2 1 2 1 1	0 1 1 0 0 0 0 0	1 3 0 0 5 0 1	31 36 44 32 29 32 6 12
## PLAYER 00 SIMMONS, DERRICK 22 WEBB, RODNEY 30 CREWS, BRENT 4 MCTYER, TY 21 YOUNG, QUINTON 2 RICE, DEANDRE 3 GREEN, KEVIN 12 MARSHALL, FRED 25 GRAHAM, PAUL TEAM	F F F G	FG 4-7 9-12 3-8 1-2 2-5 8-17 0-1 0-2 7-14	3p 0-1 1-2 0-0 0-1 1-4 3-7 0-1 0-0 2-5	1-2 6-14 4-6 2-2 5-8 10-15 0-0 0-0 4-5	2-3-5 5-5-10 3-4-7 1-1-2 0-2-2 0-3-3 0-1-1 0-2-2 0-3-3 2-2-4	3 4 2 5 2 4 2 3 1	9 25 10 4 10 29 0 0	4 3 8 4 0 2 0 0	3 7 2 1 2 1 1 1	0 1 1 0 0 0 0 0	1 3 0 0 5 0 1	31 36 44 32 29 32 6 12 28
## PLAYER OO SIMMONS, DERRICK 22 WEBB, RODNEY 30 CREWS, BRENT 4 MCTYER, TY 21 YOUNG, QUINTON 2 RICE, DEANDRE 3 GREEN, KEVIN 12 MARSHALL, FRED 25 GRAHAM, PAUL TEAM TOTALS PCT.	F F G G	FG 4-7 9-12 3-8 1-2 2-5 8-17 0-1 0-2 7-14 34-68 .500	3P 0-1 1-2 0-0 0-1 1-4 3-7 0-1 0-0 2-5 7-21 .333	1-2 6-14 4-6 2-2 5-8 10-15 0-0 0-0 4-5 32-52	2-3-5 5-5-10 3-4-7 1-1-2 0-2-2 0-3-3 0-1-1 0-2-2 0-3-3 2-2-4 13-26-39	3 4 2 5 2 4 2 3 1	9 25 10 4 10 29 0 0	4 3 8 4 0 2 0 0	3 7 2 1 2 1 1 1	0 1 1 0 0 0 0 0	1 3 0 0 5 0 1	31 36 44 32 29 32 6 12 28
## PLAYER 00 SIMMONS, DERRICK 22 WEBB, RODNEY 30 CREWS, BRENT 4 MCTYER, TY 21 YOUNG, QUINTON 2 RICE, DEANDRE 3 GREEN, KEVIN 12 MARSHALL, FRED 25 GRAHAM, PAUL TEAM TOTALS PCT. SCORE BY PERIODS	F F G G	FG 4-7 9-12 3-8 1-2 2-5 8-17 0-1 0-2 7-14 34-68 .500	3P 0-1 1-2 0-0 0-1 1-4 3-7 0-1 0-0 2-5 7-21 .333	1-2 6-14 4-6 2-2 5-8 10-15 0-0 0-0 4-5 32-52 .615	2-3-5 5-5-10 3-4-7 1-1-2 0-2-2 0-3-3 0-1-1 0-2-2 0-3-3 2-2-4 13-26-39	3 4 2 5 2 4 2 3 1	9 25 10 4 10 29 0 0	4 3 8 4 0 2 0 0	3 7 2 1 2 1 1 1	0 1 1 0 0 0 0 0	1 3 0 0 5 0 1	31 36 44 32 29 32 6 12 28
## PLAYER OO SIMMONS, DERRICK 22 WEBB, RODNEY 30 CREWS, BRENT 4 MCTYER, TY 21 YOUNG, QUINTON 2 RICE, DEANDRE 3 GREEN, KEVIN 12 MARSHALL, FRED 25 GRAHAM, PAUL TEAM TOTALS PCT.	F F G G	FG 4-7 9-12 3-8 1-2 2-5 8-17 0-1 0-2 7-14 34-68 .500	3P 0-1 1-2 0-0 0-1 1-4 3-7 0-1 0-0 2-5 7-21 .333 2ND 45	1-2 6-14 4-6 2-2 5-8 10-15 0-0 4-5 32-52 .615 OT 0'	2-3-5 5-5-10 3-4-7 1-1-2 0-2-2 0-3-3 0-1-1 0-2-2 0-3-3 2-2-4 13-26-39	3 4 2 5 2 4 2 3 1	9 25 10 4 10 29 0 0	4 3 8 4 0 2 0 0	3 7 2 1 2 1 1 1	0 1 1 0 0 0 0 0	1 3 0 0 5 0 1	31 36 44 32 29 32 6 12 28

FLORIDA ATLANTIC BASKETBALL 2006-07

GAME 5: FAU 59, UCF 54

December 13, 2005 || FAU Arena || Boca Raton, FL

1105 (4.0)												
UCF (4-2)			_		REBS							
## PLAYER		FG	3р	FT	0-D-T	PF	TP	A	T0	BK	ST	MIN
2 PAYNE, LAVELL	F	3-6	0-0	0-0	0-1-1	2	6	0	1	1	1	28
30 Peppers, Josh	F	9-18	4-10	2-4	4-5-9	1	24	2	3	2	2	32
33 WILLIAMS, ANTH.	F	1-2	0-0	0-0	1-0-1	4	2	0	3	0	0	22
4 O'DONNELL, MIKE	G	2-9	2-6	0-0	2-1-3	0	6	2	2	0	2	28
21 Rose, Justin	G	6-10	0-1	1-2	0-3-3	1	13	4	4	1	3	32
1 TAYLOR, JERMAINE		0-2	0-2	0-0	0-2-2	1	0	0	3	0	0	8
3 NOEL, DAVE		0-1	0-1	0-0	0-2-2	2	0	2	3	0	0	12
13 ZONDERVAN, KENRICK		0-0	0-0	0-0	0-0-0	0	0	0	0	0	0	2
20 LINDBECK, TROY		1-2	0-1	0-0	0-1-1	0	2	0	0	0	0	9
22 JOHNSON, MARCUS		0-1	0-0	1-2	2-2-4	3	1	0	0	0	0	15
25 GILL, ADAM		0-1	0-0	0-0	0-2-2	1	0	0	2	1	0	12
TEAM					2-2-4							
TOTALS		22-52	6-21	4-8	11-21-32	15	54	10	21	5	8	200
		22-52 .423	6-21 .286	4-8 .500	11-21-32	15	54	10	21	5	8	200
TOTALS					11-21-32	15	54	10	21	5	8	200
TOTALS		.423			11-21-32 REBS	15	54	10	21	5	8	200
TOTALS PCT.		.423				15 PF	54 TP	A	то	5 вк	8 ST	200 MIN
TOTALS PCT. FLORIDA ATLANTIC (.423	.286	.500	REBS							
TOTALS PCT. FLORIDA ATLANTIC (## PLAYER	3-2)	.423	.286 3p	.500	REBS 0-D-T	PF	TP	A	то	вк	ST	MIN
TOTALS PCT. FLORIDA ATLANTIC (## PLAYER 00 SIMMONS, DERRICK	3-2) F	.423 FG 5-8	.286 3p 0-1	.500 FT 1-3	REBS 0-D-T 1-23	PF 3	тр 11	A 2 1 1	то 2	BK	ST 0	MIN 28
TOTALS PCT. FLORIDA ATLANTIC (## PLAYER 00 SIMMONS, DERRICK 22 WEBB, RODNEY	3-2) F F	.423 FG 5-8 4-9	.286 3p 0-1 1-2	.500 FT 1-3 2-2	REBS 0-D-T 1-23 4-6-10	PF 3 1	тр 11 11	A 2 1	T0 2 1	BK 0 0	ST 0 1	MIN 28 33
TOTALS PCT. FLORIDA ATLANTIC (## PLAYER 00 SIMMONS, DERRICK 22 WEBB, RODNEY 30 CREWS, BRENT	3-2) F F F F	.423 FG 5-8 4-9 6-9	.286 3P 0-1 1-2 1-1	.500 FT 1-3 2-2 0-0	REBS 0-D-T 1-23 4-6-10 1-2-3	PF 3 1 2	тр 11 11 13	A 2 1 1	то 2 1 3	8K 0 0	ST 0 1 1	MIN 28 33 35
TOTALS PCT. FLORIDA ATLANTIC (## PLAYER 00 SIMMONS, DERRICK 22 WEBB, RODNEY 30 CREWS, BRENT 4 MCTYER, TY	3-2) F F F G	.423 FG 5-8 4-9 6-9 2-4	.286 3P 0-1 1-2 1-1 1-3	.500 FT 1-3 2-2 0-0 0-0	REBS 0-D-T 1-23 4-6-10 1-2-3 1-3-4	PF 3 1 2 0	TP 11 11 13 5	A 2 1 1 2	T0 2 1 3 2	0 0 1	5T 0 1 1 2	MIN 28 33 35 19
TOTALS PCT. FLORIDA ATLANTIC (## PLAYER 00 SIMMONS, DERRICK 22 WEBB, RODNEY 30 CREWS, BRENT 4 MCTYER, TY 21 YOUNG, QUINTON	3-2) F F F G	.423 FG 5-8 4-9 6-9 2-4 2-3	.286 3P 0-1 1-2 1-1 1-3 2-3	.500 FT 1-3 2-2 0-0 0-0 3-4	REBS 0-D-T 1-23 4-6-10 1-2-3 1-3-4 0-0-0	PF 3 1 2 0 0	TP 11 11 13 5 9	A 2 1 1 2 1	T0 2 1 3 2 0	0 0 1 0	ST 0 1 1 2 0	MIN 28 33 35 19 14
TOTALS PCT. FLORIDA ATLANTIC (## PLAYER 00 SIMMONS, DERRICK 22 WEBB, RODNEY 30 CREWS, BRENT 4 MCTYER, TY 21 YOUNG, QUINTON 2 RICE, DEANORE	3-2) F F F G	.423 FG 5-8 4-9 6-9 2-4 2-3 2-10	.286 3P 0-1 1-2 1-1 1-3 2-3 0-4	.500 FT 1-3 2-2 0-0 0-0 3-4 0-0	REBS 0-D-T 1-23 4-6-10 1-2-3 1-3-4 0-0-0 0-2-2	PF 3 1 2 0 0 2	TP 11 11 13 5 9 4	A 2 1 1 2 1 6	70 2 1 3 2 0 4	8K 0 0 1 0 0	5T 0 1 1 2 0 2	MIN 28 33 35 19 14 29
TOTALS PCT. FLORIDA ATLANTIC (## PLAYER 00 SIMMONS, DERRICK 22 WEBB, RODNEY 30 CREWS, BRENT 4 MCTYER, TY 21 YOUNG, QUINTON 2 RICE, DEANDRE 3 GREEN, KEVIN	3-2) F F F G	.423 FG 5-8 4-9 6-9 2-4 2-3 2-10 0-1	.286 3P 0-1 1-2 1-1 1-3 2-3 0-4 0-1	.500 FT 1-3 2-2 0-0 0-0 3-4 0-0 0-0	REBS 0-D-T 1-23 4-6-10 1-2-3 1-3-4 0-0-0 0-2-2 0-2-2	PF 3 1 2 0 0 2 2 2	TP 11 11 13 5 9 4 0	A 2 1 1 2 1 6 0	T0 2 1 3 2 0 4 1	8K 0 0 1 0 0 0	ST 0 1 1 2 0 2 0	MIN 28 33 35 19 14 29 9

GAME 6: USF 62, FAU 44

TOTAL

54

59

9-22-31 14 59 14 16 1 8 200

24-52 5-19 6-9

.462 .263 .667

2_{ND}

37

1ST

27 32

TOTALS

Score by Periods

FLORIDA ATLANTIC

Рст.

December 15, 2005 || Sun Dome || Tampa, FL

			.,	- 11								
FLORIDA ATLANTIC ## PLAYER	(3-3) FG	3р	FT	REBS O-D-T	PF	TP	A	то	вк	ST	MIN
00 SIMMONS, DERRICK	F	3-7	1-2	0-0	3-2-5	3	7	0	1	0	1	26
22 WEBB, RODNEY	F.	2-9	1-2	6-6	6-5-11	2	11	0	1	0	0	34
30 CREWS, BRENT	F	0-8	0-1	2-4	6-3-9	3	2	4	4	0	2	34
4 McTyer, Ty	G	1-3	0-1	0-1	0-0-0	1	2	0	1	0	1	14
21 YOUNG, QUINTON	G	1-3	1-3	0-0	2-1-3	2	3	0	1	0	1	18
1 Moore, Lamar		0-1	0-0	0-0	0-0-0	1	0	0	0	0	0	2
2 RICE, DEANDRE		4-13	1-5	0-0	1-2-3	3	9	1	4	0	0	25
3 GREEN, KEVIN		0-2	0-1	0-0	1-1-2	1	0	1	2	0	2	10
2 Marshall, Fred		0-4	0-0	0-0	2-2-4	1	0	1	0	0	1	16
24 ANDERSON, DAVID		0-1	0-0	0-0	0-0-0	2	0	0	0	0	0	2
25 GRAHAM, PAUL		3-9	3-6	1-2	0-0-0	1	10	0	2	0	0	19
Теам					0-3-3							
TOTALS		14-60	7-21	9-13	21-19-40	20	44	7	16	0	8	200
Рст.		.233	.333	.692								
USF (5-3)					REBS							
## PLAYER		FG	ЗР	FT	0-D-T	PF	TP	A	T0	BK	ST	MIN
3 BUCKLEY, MELVIN	F	2-5	2-3	0-0	3-1-4	2	6	0	1	1	0	26
34 CANN, ZARONN	F	0-1	0-0	0-0	0-1-1	0	0	0	0	0	0	5
44 JONES, SOLOMON	C	7-11		3-3	4-11-15	4	17	2	3	6	1	40
10 CAPKO, CHRIS	G	1-6	0-0	5-6	1-4-5	1	7	7	7	0	1	37
25 HOLMES, JAMES	G	3-11	1-4	2-2	0-4-4	1	9	3	4	0	3	37
2 RICHARDSON, MELVYN		5-6	0-1	0-4	1-3-4	4	10	2	2	1	0	29
15 MATTIS, McHugh		4-7	0-0	5-6	1-3-4	2	13	0	1	1	0	24
33 PROPHETE, ROODLY		0-0	0-0	0-0	0-0-0	0	0	0	0	0	0	2
TEAM												
TOTALS		22-47	3-8	15-21	10-27-37	14	62	14	18	9	5	200
Рст.		.468	.375	.714								
Score by Periods		1 st	2ND	TOTAL								
FLOREDA ATLANTIC		27	2ND 17	TOTAL 44								
USF												
		25	37	62								

GAME 7: Coll. of Charleston 90, FAU 73

December 20, 2005 || Freedom Hall || Louisville, KY

				10.0								
FLORIDA ATLANTIC (3-4)				REBS							
## PLAYER	,	FG	3 P	FT	0-D-T	PF	TP	Α	TO	BK	ST	MIN
00 SIMMONS, DERRICK	F	2-3	0-0	0-0	2-1-3	5	4	1	1	1	1	21
22 WEBB, RODNEY	F	5-11	2-5	1-4	2-4-6	2	13	1	3	0	2	35
2 RICE, DEANDRE	G	8-15	3-7	2-4	2-2-4	3	21	0	4	0	1	22
4 McTyer, Ty	G	0-2	0-0	1-2	0-0-0	4	1	0	2	0	1	18
30 CREWS, BRENT	G	2-4	0-0	0-0	4-2-6	4	4	6	2	0	1	36
1 Moore, Lamar		0-0	0-0	0-0	0-0-0	0	0	0	0	0	0	3
3 GREEN, KEVIN		0-1	0-0	0-0	0-0-0	1	0	1	0	0	0	7
12 Marshall, Fred		3-5	0-0	4-4	1-1-2	3	10	3	3	0	1	16
21 YOUNG, QUINTON		5-9	4-7	0-0	0-0-0	3	14	1	1	0	0	20
24 ANDERSON, DAVID		0-4	0-3	3-3	1-5-6	2	3	1	3	0	0	10
25 GRAHAM, PAUL		1-4	0-1	1-2	0-0-0	4	3	1	3	0	1	12
TEAM					1-1-2				1			
TOTALS		26-58	9-23	12-19	13-16-29	32	73	15	22	1	8	200
TOTALS PCT.		26-58 .448	9-23 .391	12-19 .632	13-16-29	32	73	15	22	1	8	200
Рст.		.448				32	73	15	22	1	8	200
Pct. COLLEGE OF CHARLES		.448 (4-3)	.391	.632	REBS					_		
Pct. COLLEGE OF CHARLES ## PLAYER	STON	.448 (4-3) FG	.391 3p	.632	REBS 0-D-T	PF	TP	A	то	вк	ST	MIN
PCT. COLLEGE OF CHARLES ## PLAYER 5 JOHNSON, JERMAINE	STON	.448 (4-3) FG 4-5	.391 3 _P 0-0	.632 FT 3-3	REBS 0-D-T 3-2-5	PF 4	тр 11	A 0	T0	BK	ST 0	MIN 26
PCT. COLLEGE OF CHARLES ## PLAYER 5 JOHNSON, JERMAINE 14 DICKERSON, R.	STON F F	.448 (4-3) FG 4-5 6-9	.391 3 _P 0-0 3-5	.632 FT 3-3 0-0	REBS 0-D-T 3-2-5 2-4-6	PF 4 0	тр 11 15	A 0 2	T0 5 2	вк 0	ST 0 2	MIN 26 29
PCT. COLLEGE OF CHARLES ## PLAYER 5 JOHNSON, JERMAINE 14 DICKERSON, R. 2 McCANDIES, PHIL	F F C	.448 (4-3) FG 4-5 6-9 1-2	.391 3 _P 0-0 3-5 0-0	.632 FT 3-3 0-0 0-0	REBS 0-D-T 3-2-5 2-4-6 0-4-4	PF 4 0 3	TP 11 15 2	0 2 0	T0 5 2 3	8K 0 1	ST 0 2 0	MIN 26 29 20
PCT. COLLEGE OF CHARLES ## PLAYER 5 JOHNSON, JERMAINE 14 DICKERSON, R. 2 McCANDIES, PHIL 1 HALL, DREW	F F C G	.448 (4-3) FG 4-5 6-9 1-2 2-6	3P 0-0 3-5 0-0 1-4	.632 FT 3-3 0-0 0-0 11-13	REBS 0-D-T 3-2-5 2-4-6 0-4-4 0-5-5	PF 4 0 3 1	TP 11 15 2 16	A 0 2 0 7	T0 5 2 3 3	0 1 1 0	ST 0 2 0 1	MIN 26 29 20 35
PCT. COLLEGE OF CHARLES ## PLAYER 5 JOHNSON, JERMAINE 14 DICKERSON, R. 2 MCCANDIES, PHIL 1 HALL, DREW 11 DRAPER, DONTAYE	F F C	.448 (4-3) FG 4-5 6-9 1-2 2-6 5-10	3P 0-0 3-5 0-0 1-4 2-4	.632 FT 3-3 0-0 0-0 11-13 7-8	REBS 0-D-T 3-2-5 2-4-6 0-4-4 0-5-5 0-2-2	PF 4 0 3 1 4	TP 11 15 2 16 19	A 0 2 0 7 0	TO 5 2 3 3 3	0 1 1 0	ST 0 2 0 1 1 1	MIN 26 29 20 35 37
PCT. COLLEGE OF CHARLES ## PLAYER 5 JOHNSON, JERMAINE 14 DICKERSON, R. 2 MCCANDIES, PHIL 1 HALL, DREW 11 DRAPER, DONTAYE 3 SCOTT, RYAN	F F C G	.448 (4-3) FG 4-5 6-9 1-2 2-6 5-10 0-0	3P 0-0 3-5 0-0 1-4 2-4 0-0	.632 FT 3-3 0-0 0-0 11-13 7-8 0-0	REBS 0-D-T 3-2-5 2-4-6 0-4-4 0-5-5 0-2-2 0-0-0	PF 4 0 3 1 4 1	TP 11 15 2 16 19 0	A 0 2 0 7 0	5 2 3 3 3 0	8K 0 1 1 0 1	ST 0 2 0 1 1 0	MIN 26 29 20 35 37 1
PCT. COLLEGE OF CHARLES ## PLAYER 5 JOHNSON, JERNAINE 14 DICKERSON, R. 2 MCCANDIES, PHIL 1 HALL, DREW 11 DRAPER, DONTAYE 3 SCOTT, RYAN 4 JACKSON, JOSH	F F C G	.448 (4-3) FG 4-5 6-9 1-2 2-6 5-10 0-0 4-8	.391 3P 0-0 3-5 0-0 1-4 2-4 0-0 0-0	.632 FT 3-3 0-0 0-0 11-13 7-8 0-0 5-7	REBS 0-D-T 3-2-5 2-4-6 0-4-4 0-5-5 0-2-2 0-0-0 2-2-4	PF 4 0 3 1 4 1 2	TP 11 15 2 16 19 0 13	A 0 2 0 7 0 0 0 0	то 5 2 3 3 3 0 1	8K 0 1 1 0 1 0	ST 0 2 0 1 1 0 0	MIN 26 29 20 35 37 1
PCT. COLLEGE OF CHARLES ## PLAYER 5 JOHNSON, JERMAINE 14 DICKERSON, R. 2 MCCANDIES, PHIL 1 HALL, DREW 11 DRAPER, DONTAYE 3 SCOTT, RYAN 4 JACKSON, JOSH 21 LAWRENCE, DAVID	F F C G	.448 (4-3) FG 4-5 6-9 1-2 2-6 5-10 0-0	3P 0-0 3-5 0-0 1-4 2-4 0-0	.632 FT 3-3 0-0 0-0 11-13 7-8 0-0	REBS 0-D-T 3-2-5 2-4-6 0-4-4 0-5-5 0-2-2 0-0-0 2-2-4 0-2-2	PF 4 0 3 1 4 1 2 3	TP 11 15 2 16 19 0	A 0 2 0 7 0	5 2 3 3 3 0 1 2	8K 0 1 1 0 1	ST 0 2 0 1 1 0	MIN 26 29 20 35 37 1 17 23
PCT. COLLEGE OF CHARLES ## PLAYER 5 JOHNSON, JERNAINE 14 DICKERSON, R. 2 MCCANDIES, PHIL 1 HALL, DREW 11 DRAPER, DONTAYE 3 SCOTT, RYAN 4 JACKSON, JOSH	F F C G	.448 (4-3) FG 4-5 6-9 1-2 2-6 5-10 0-0 4-8	.391 3P 0-0 3-5 0-0 1-4 2-4 0-0 0-0	.632 FT 3-3 0-0 0-0 11-13 7-8 0-0 5-7	REBS 0-D-T 3-2-5 2-4-6 0-4-4 0-5-5 0-2-2 0-0-0 2-2-4	PF 4 0 3 1 4 1 2	TP 11 15 2 16 19 0 13	A 0 2 0 7 0 0 0 0	то 5 2 3 3 3 0 1	8K 0 1 1 0 1 0	ST 0 2 0 1 1 0 0	MIN 26 29 20 35 37 1

 Score by Periods
 1st
 2nd
 Total

 FLORIDA ATLANTIC
 23
 50
 73

 C. of Charleston
 45
 45
 90

TEAM

Рст.

TOTALS

GAME 8: Middle Tennessee State 90, FAU 76

.531 .412 .861

0-1-1

26-49 7-17 31-36 9-22-31 20 90 11 19 3 5 200

December 21, 2005 || Freedom Hall || Louisville, KY

LORIDA ATLANTIC (3-5)				REBS							
# PLAYER		FG	3p	FT	0-D-T	PF	TP	Α	T0	BK	ST	MIN
OO SIMMONS, DERRICK	F	5-8	0-0	0-0	1-1-2	3	10	0	0	0	0	20
22 WEBB, RODNEY	F	6-12	1-2	4-5	1-5-6	2	17	1	2	0	3	35
2 RICE, DEANDRE	G	7-14	2-4	1-3	2-0-2	2	17	4	4	0	0	33
21 Young, QUINTON	G	3-4	3-4	0-0	0-1-1	2	9	0	0	0	0	21
30 CREWS, BRENT	G	2-3	0-0	3-4	1-2-3	3	7	5	2	0	2	26
4 McTyer, Ty		0-0	0-0	0-0	0-0-0	1	0	3	2	0	0	13
12 Marshall, Fred		2-3	0-0	0-0	4-0-4	0	4	3	2	0	4	19
24 Anderson, David		0-2	0-0	0-0	1-1-2	3	0	1	0	1	0	9
25 GRAHAM, PAUL		5-13	1-4	1-3	0-0-0	2	12	0	1	0	0	24
TEAM												
TOTALS		30-59	7-14	9-15	10-10-20	18	76	17	13	1	9	200
Рст.		.508	.500	.600								

MIDDLE TENNESSEE S	TAT	E (6-3))		REBS							
## PLAYER		FG	3Р	FT	0-D-T	PF	TP	Α	TO	BK	ST	MIN
23 Morrison, Marc	F	1-4	0-0	4-4	1-5-6	1	6	5	5	0	1	24
24 BLUE, TIM	F	5-6	0-0	2-2	2-4-6	4	12	1	2	1	0	11
44 Young, Kyle	F	4-7	0-0	1-4	3-3-6	2	9	2	1	0	0	34
1 CUYLER, FATS	G	9-12	5-8	0-0	1-1-2	2	23	8	4	0	2	37
15 VOGELSBERG, A.	G	5-7	5-7	4-4	0-4-4	2	19	2	0	0	0	34
5 KANASKIE, KEVIN		1-3	0-1	0-0	0-0-0	2	2	2	3	0	2	25
10 DURRANT, WES		0-0	0-0	0-0	0-0-0	0	0	0	0	0	0	1
33 LAKE, BRIAN		6-9	3-4	2-2	1-4-5	3	17	1	3	0	2	24
45 HUDSON, THERYN		1-1	0-0	0-2	1-1-2	0	2	0	0	0	0	10
Теам					1-0-1							
TOTALS		32-49	13-20	13-18	10-22-32	16	90	21	18	1	7	200
Рст.		.653	.650	.722								

 Score by Periods
 1st
 2nd
 Total

 Florida Atlantic
 34
 42
 76

 Middle Tennessee
 43
 47
 90

FLORIDA ATLANTIC BASKETBALL 2006-07

GAME 9: Marist 84, FAU 75

December 29, 2005 || FAU Arena || Boca Raton, FL

MARIST (5-4)					REBS							
## PLAYER		FG	3P	FT	0-D-T	PF	TP	Α	TO	BK	ST	MIN
23 Hood, Carl	F	3-3	1-1	0-0	0-1-1	5	7	3	4	0	2	22
32 STILPHEN, RYAN	F	8-9	0-0	2-4	1-10-11	2	18	2	1	0	1	36
40 SMITH, JAMES	C	5-12	0-2	3-5	1-5-6	3	13	1	0	1	0	35
13 WHITTINGTON, WILL	G	6-12	3-7	5-7	0-3-3	0	20	2	1	0	2	29
25 JORDAN, JARED	G	6-12	1-3	0-0	3-2-5	0	13	9	2	0	1	38
5 ORMAN, MILES		0-2	0-0	0-0	0-0-0	1	0	0	0	0	0	2
22 FARMER, BEN		2-2	1-1	0-0	1-2-3	4	5	3	0	0	1	18
31 McNamara, Shae		0-0	0-0	0-0	0-0-0	1	0	0	0	0	0	7
43 CARTER, GERALD		2-2	0-0	4-5	1-1-2	0	8	0	0	0	0	13
TEAM					1-0-1							
TOTALS		32-54	6-14	14-21	8-24-32	16	84	20	8	1	7	200
Рст.		.593	.429	.667								

FLORIDA ATLANTIC (3-6)			REBS							
## PLAYER		FG	3р	FT	0-D-T	PF	TP	Α	TO	BK	ST	MIN
00 SIIMMONS, DERRICK	F	6-9	2-3	0-0	2-3-5	4	14	0	1	0	1	21
22 WEBB, RODNEY	F	4-6	1-2	3-4	1-3-4	2	12	2	2	0	0	37
2 RICE, DEANDRE	G	6-16	4-10	7-7	0-2-2	3	23	2	5	0	1	37
4 McTyer, Ty	G	0-1	0-1	0-0	0-1-1	3	0	1	0	0	1	16
21 Young, QUINTON	G	2-7	2-6	0-2	0-3-3	2	6	2	0	0	1	31
1 Moore, Lamar		0-1	0-1	0-0	0-0-0	0	0	0	0	0	0	4
3 GREEN, KEVIN		2-4	2-4	0-0	0-0-0	0	6	4	1	0	0	16
12 MARSHALL, FRED		1-1	0-0	0-0	1-3-4	2	2	2	2	0	0	19
24 ANDERSON, DAVID		1-2	1-1	0-0	0-0-0	2	3	0	0	0	0	2
25 GRAHAM, PAUL		2-7	1-4	4-6	2-1-3	3	9	1	0	0	0	17
TEAM					1-4-5							
TOTALS		24-54	13-32	14-19	7-20-27	21	75	14	11	0	4	200
Рст.		.444	.406	.737								

Score by Periods	1 st	2ND	TOTAL
Marist	34	50	84
FLORIDA ATLANTIC	33	42	75

GAME 10: FAU 73, Kennesaw State 67

January 2, 2006 || Convocation Center || Kennesaw, GA

FLORIDA ATLANTIC	(4-6	, 3-0			REBS							
## Player		FG	3р	FT	0-D-T	PF	TP	Α	T0	BK	ST	MIN
21 Young, QUINTON	F	1-3	1-2	0-0	0-0-0	2	3	0	0	0	0	9
30 CREWS, BRENT	F	3-9	1-1	0-0	3-2-5	3	7	9	2	0	3	37
22 WEBB, RODNEY	C	7-13	0-0	3-4	1-8-9	3	17	0	3	0	0	29
2 RICE, DEANDRE	G	8-13		3-4	0-5-5	2	23	2	3	0	2	35
4 McTyer, Ty	G	0-0	0-0	0-0	0-1-1	3	0	2	1	0	1	1.
00 SIMMONS, DERRICK		1-3	0-0	0-2	1-1-2	1	2	1	1	1	0	1
3 GREEN, KEVIN		3-6	3-4	1-2	0-1-1	2	10	4	3	0	1	2
12 Marshall, Fred		2-2	0-0	5-6	1-5-6	1	9	1	3	0	1	2
24 Anderson, David		0-0	0-0	0-0	0-0-0	0	0	0	0	1	0	
25 GRAHAM, PAUL		1-1	0-0	0-0	0-0-0	0	2	1	0	0	0	8
TEAM					0-3-3							
TOTALS		26-50	9-15	12-18	6-26-32	17	73	20	16	2	8	200
Рст.		.520	.600	.667								
(ENNESAW STATE (4 ## Player	-,	FG	3 _P	FT	0-D-T	PF	TP	Α	TO	вк	ST	ΜI
5 WOOTEN, RONELL	F	4-9	4-6	3-5	1-2-3	2	15	1	1	1	0	3(
40 RAGSDALE, BRENT	F	5-10	0-2	0-0	0-4-4	4	10	4	3	0	2	3
20 NELSON, RYAN	С	2-2	1-1	0-0	1-1-2	0	5	0	3	0	0	1
23 Morgan, Andre	G	8-15	3-5	3-5	0-6-6	1	22	3	3	1	3	3
43 INGLE, GOLDEN	G	3-12	0-3	2-2	0-1-1	3	8	6	5	0	3	3
12 HERAMB, STEPHEN		0-0	0-0	0-0	0-0-0	1	0	1	0	0	0	1
22 CRUZ, GABY		2-3	1-1	0-0	0-1-1	5	5	0	0	0	0	19
50 Moore, Dusty		1-2	0-1	0-0	0-1-1	2	2	0	0	0	0	10
TEAM					1-2-3							
TOTALS		25-53	9-19	8-12	3-18-21	18	67	15	15	2	8	200
Рст.		.472	.474	.667								
Score by Periods		1sт	2ND	TOTAL								
FLORIDA ATLANTIC		27	46	73								
				c=								
KENNESAW STATE		29	38	67								

GAME 11: East Tennessee State 63, FAU 61

January 4, 2006 || Memorial Center || Johnson City, TN

FLORIDA ATLANTIC	(4-7	, 3-1 A-	Sun)		REBS							
## PLAYER		FG	3P	FT	0-D-T	PF	TP	Α	TO	BK	ST	MIN
12 MARSHALL, FRED	F	3-8	0-0	0-0	5-6-11	3	6	1	1	0	1	33
22 WEBB, RODNEY	F	5-10	0-2	5-5	6-2-8	2	15	0	7	1	1	35
2 RICE, DEANDRE	G	9-18	5-10	0-0	0-1-1	1	23	5	1	0	0	35
4 McTyer, Ty	G	0-0	0-0	0-0	0-1-1	0	0	2	3	0	0	11
30 CREWS, BRENT	F	4-5	1-1	0-0	2-2-4	0	9	1	2	1	0	32
00 SIMMONS, DERRICK		0-5	0-0	0-0	1-1-2	1	0	0	0	0	1	12
3 GREEN, KEVIN		2-5	1-4	0-0	0-4-4	3	5	5	3	0	1	29
21 Young, Quinton		1-1	1-1	0-0	0-0-0	1	3	0	1	0	0	6
25 GRAHAM, PAUL		0-2	0-1	0-0	0-1-1	0	0	0	0	0	0	7
TEAM					2-4-6							
TOTALS		24-54	8-19	5-5	16-22-38	11	61	14	18	2	4	200
Рст.		.444	.421	1.000								
EAST TENNESSEE STA	TE (4-6. 1-	2 A-Sun)	REBS							
EAST TENNESSEE STA	TE (4-6, 1-	2 A-S un 3p) FT	REBS O-D-T	PF	TP	A	то	BK	ST	MIN
	TE (•		PF 2	<u>тр</u> 12	<u>А</u>	то 1	вк	ST 0	MIN 31
## PLAYER	`	FG	3р	FT	0-D-T							
## PLAYER 1 SNEED, DILLION	F	FG 6-6	3 P	7 0-1	0-D-T 2-4-6	2	12	1	1	1	0	31
## PLAYER 1 SNEED, DILLION 51 NUCKLES, BRAD	F F	FG 6-6 3-5	3 P 0-0 2-4	0-1 0-0	0-D-T 2-4-6 1-1-2	2	12 8	1 2	1	1	0	31 33
## PLAYER 1 SNEED, DILLION 51 NUCKLES, BRAD 4 RHODA, BEN	F F G	6-6 3-5 2-6	3P 0-0 2-4 0-1	0-1 0-0 0-0	0-D-T 2-4-6 1-1-2 1-1-2	2 2 0	12 8 4	1 2 4	1 3 3	1 3 0	0 0 1	31 33 31
## PLAYER 1 SNEED, DILLION 51 NUCKLES, BRAD 4 RHODA, BEN 5 SMITH, TIM	F F G	6-6 3-5 2-6 6-14	3P 0-0 2-4 0-1 1-3	0-1 0-0 0-0 2-4	0-D-T 2-4-6 1-1-2 1-1-2 0-0-0	2 2 0 3	12 8 4 15	1 2 4 4	1 3 3 1	1 3 0 0	0 0 1 2	31 33 31 40
## PLAYER 1 SNEED, DILLION 51 NUCKLES, BRAD 4 RHODA, BEN 5 SMITH, TIM 25 STRONG, TRAVIS	F F G	6-6 3-5 2-6 6-14 4-12	3P 0-0 2-4 0-1 1-3 3-9	0-1 0-0 0-0 2-4 1-1	0-D-T 2-4-6 1-1-2 1-1-2 0-0-0 0-1-1	2 2 0 3 3	12 8 4 15 12	1 2 4 4 2	1 3 3 1 2	1 3 0 0	0 0 1 2 2	31 33 31 40 35
## PLAYER 1 SNEED, DILLION 51 NUCKLES, BRAD 4 RHODA, BEN 5 SMITH, TIM 25 STRONG, TRAVIS 3 PIGRAM, COURTNEY	F F G	FG 6-6 3-5 2-6 6-14 4-12 3-8	3P 0-0 2-4 0-1 1-3 3-9 1-5	FT 0-1 0-0 0-0 2-4 1-1 0-0	0-D-T 2-4-6 1-1-2 1-1-2 0-0-0 0-1-1 0-2-2	2 2 0 3 3 0	12 8 4 15 12 7	1 2 4 4 2 0	1 3 3 1 2	1 3 0 0 0	0 0 1 2 2	31 33 31 40 35 13
## PLAYER 1 SNEED, DILLION 51 NUCKLES, BRAD 4 RHODA, BEN 5 SMITH, TIM 25 STRONG, TRAVIS 3 PIGRAM, COURTNEY 20 THOMAS, ERYK	F F G	FG 6-6 3-5 2-6 6-14 4-12 3-8 1-1	3P 0-0 2-4 0-1 1-3 3-9 1-5 0-0	FT 0-1 0-0 0-0 2-4 1-1 0-0 0-0	0-D-T 2-4-6 1-1-2 1-1-2 0-0-0 0-1-1 0-2-2 0-2-2	2 2 0 3 3 0 1	12 8 4 15 12 7 2	1 2 4 4 2 0 0	1 3 3 1 2 1 0	1 3 0 0 0 0	0 0 1 2 2 1 0	31 33 31 40 35 13
## PLAYER 1 SNEED, DILLION 51 NUCKLES, BRAD 4 RHODA, BEN 5 SMITH, TIM 25 STRONG, TRAVIS 3 PIGRAM, COURTNEY 20 THOMAS, ERYK 24 KEATON, SHAUN	F F G	6-6 3-5 2-6 6-14 4-12 3-8 1-1 1-2	3P 0-0 2-4 0-1 1-3 3-9 1-5 0-0 1-2	FT 0-1 0-0 0-0 2-4 1-1 0-0 0-0	0-D-T 2-4-6 1-1-2 1-1-2 0-0-0 0-1-1 0-2-2 0-2-2 0-1-1	2 2 0 3 3 0 1	12 8 4 15 12 7 2 3	1 2 4 4 2 0 0	1 3 3 1 2 1 0 0	1 3 0 0 0 0 1	0 0 1 2 2 1 0	31 33 31 40 35 13 13

Score by Periods	1 st	2ND	TOTAL
FLORIDA ATLANTIC	29	32	61
EAST TENNESSEE	32	31	63

GAME 12: FAU 91, Mercer 80

January 7, 2006 | FAU Arena | Boca Raton, FL

MERCER (3-8, 2-3 A-	Sun)			REBS							
## PLAYER		FG	3р	FT	0-D-T	PF	TP	Α	TO	BK	ST	MIN
32 PFOHL, BRIAN	F	1-1	0-0	0-0	1-0-1	3	2	0	1	0	0	13
34 EMERSON, WILL	F	1-5	0-1	4-4	0-6-6	0	6	0	4	1	0	30
3 Brown, Andrew	G	9-17	5-9	1-2	1-2-3	5	24	3	0	0	1	35
5 WATERS, M.	G	3-10	2-5	2-2	0-2-2	5	10	2	3	0	1	26
14 SKOGEN, JACOB	G	7-14	2-6	8-10	1-2-3	4	24	2	3	0	3	33
4 PERVAN, HRVOJE		0-0	0-0	0-0	0-0-0	1	0	0	1	0	0	11
10 SKOGEN, CALEB		0-0	0-0	0-0	0-0-0	0	0	0	0	0	0	3
11 ALACQUA, ROSS		0-1	0-1	0-0	0-0-0	1	0	0	1	0	0	9
12 SLONAKER, MICHAEL		0-0	0-0	0-0	0-0-0	0	0	0	0	0	0	1
22 AARON, SHADDEAN		3-3	2-2	0-0	1-1-2	3	8	1	3	0	0	19
33 DOLAN, SAM		3-3	0-0	0-1	0-2-2	0	6	1	0	0	0	20
TEAM					4-2-6							
TOTALS		27-54	11-24	15-19	8-17-25	22	80	9	16	1	5	200
Рст.		.500	.458	.789								
FLORIDA ATLANTIC (5-7				REBS							
## PLAYER		FG	3р	FT	0-D-T	PF	TP	Α	TO	BK	ST	MIN
12 Marshall, Fred	F	4-5	0-0	7-8	2-5-7	3	15	0	0	0	0	24
22 WEBB, RODNEY	F	6-11	1-4	3-4	1-2-3	0	16	1	1	2	4	33
30 CREWS, BRENT	F	3-4	0-1	0-0	4-2-6	4	6	5	3	1	2	32
2 RICE, DEANDRE	G	4-9	3-6	9-11							Ω	
3 GREEN, KEVIN	G				0-2-2	3	20	5	4	1	•	34
00 SIMMONS, DERRICK		4-8	4-7	0-0	0-3-3	1	12	3	0	0	0	26
		0-2	0-1	0-0 0-0	0-3-3 0-1-1	1	12 0	3	0	0	0	26 5
4 McTyer, Ty		0-2 2-2	0-1 0-0	0-0 0-0 1-2	0-3-3 0-1-1 0-1-1	1 0 4	12 0 5	3 1 2	0 0 1	0 0	0 1 1	26 5 14
4 McTyer, Ty 21 Young, Quinton		0-2 2-2 1-1	0-1 0-0 1-1	0-0 0-0 1-2 0-0	0-3-3 0-1-1 0-1-1 0-1-1	1 0 4 0	12 0 5 3	3 1 2 0	0 0 1 0	0 0 0	0 1 1 0	26 5 14 6
4 McTyer, Ty 21 Young, Quinton 25 Graham, Paul		0-2 2-2 1-1 0-1	0-1 0-0 1-1 0-1	0-0 0-0 1-2 0-0 0-0	0-3-3 0-1-1 0-1-1 0-1-1 0-0-0	1 0 4 0 0	12 0 5 3 0	3 1 2 0 3	0 0 1 0 0	0 0 0 0 0	0 1 1 0 0	26 5 14 6 8
4 McTyer, Ty 21 Young, Quinton 25 Graham, Paul 32 Monroe, Carlos		0-2 2-2 1-1	0-1 0-0 1-1	0-0 0-0 1-2 0-0	0-3-3 0-1-1 0-1-1 0-1-1	1 0 4 0	12 0 5 3	3 1 2 0	0 0 1 0	0 0 0	0 1 1 0	26 5 14 6
4 McTyer, Ty 21 Young, Quinton 25 Graham, Paul 32 Monroe, Carlos Team		0-2 2-2 1-1 0-1 6-9	0-1 0-0 1-1 0-1 0-0	0-0 0-0 1-2 0-0 0-0 2-2	0-3-3 0-1-1 0-1-1 0-1-1 0-0-0 1-3-4	1 0 4 0 0 2	12 0 5 3 0 14	3 1 2 0 3 0	0 0 1 0 0	0 0 0 0 0	0 1 1 0 0	26 5 14 6 8 18
4 McTyer, Ty 21 Young, Quinton 25 Graham, Paul 32 Monroe, Carlos Team Totals		0-2 2-2 1-1 0-1 6-9	0-1 0-0 1-1 0-1 0-1 0-0	0-0 0-0 1-2 0-0 0-0 2-2	0-3-3 0-1-1 0-1-1 0-1-1 0-0-0	1 0 4 0 0	12 0 5 3 0	3 1 2 0 3	0 0 1 0 0	0 0 0 0 0	0 1 1 0 0	26 5 14 6 8
4 McTyer, Ty 21 Young, Quinton 25 Graham, Paul 32 Monroe, Carlos Team		0-2 2-2 1-1 0-1 6-9	0-1 0-0 1-1 0-1 0-0	0-0 0-0 1-2 0-0 0-0 2-2	0-3-3 0-1-1 0-1-1 0-1-1 0-0-0 1-3-4	1 0 4 0 0 2	12 0 5 3 0 14	3 1 2 0 3 0	0 0 1 0 0	0 0 0 0 0	0 1 1 0 0	26 5 14 6 8 18
4 McTyer, Ty 21 Young, Quinton 25 Graham, Paul 32 Monroe, Carlos Team Totals Pct.		0-2 2-2 1-1 0-1 6-9 30-52	0-1 0-0 1-1 0-1 0-0 9-21	0-0 0-0 1-2 0-0 0-0 2-2 22-27	0-3-3 0-1-1 0-1-1 0-1-1 0-0-0 1-3-4	1 0 4 0 0 2	12 0 5 3 0 14	3 1 2 0 3 0	0 0 1 0 0	0 0 0 0 0	0 1 1 0 0	26 5 14 6 8 18
4 McTyer, Ty 21 YOUNG, QUINTON 25 GRAHAM, PAUL 32 MONROE, CARLOS TEAM TOTALS PCT. SCORE BY PERIODS		0-2 2-2 1-1 0-1 6-9 30-52 .577	0-1 0-0 1-1 0-1 0-0 9-21 .429	0-0 0-0 1-2 0-0 0-0 2-2 22-27 .815	0-3-3 0-1-1 0-1-1 0-1-1 0-0-0 1-3-4	1 0 4 0 0 2	12 0 5 3 0 14	3 1 2 0 3 0	0 0 1 0 0 1	0 0 0 0 0	0 1 1 0 0	26 5 14 6 8 18
4 McTyer, Ty 21 Young, Quinton 25 Graham, Paul 32 Monroe, Carlos Team Totals Pct.		0-2 2-2 1-1 0-1 6-9 30-52	0-1 0-0 1-1 0-1 0-0 9-21	0-0 0-0 1-2 0-0 0-0 2-2 22-27	0-3-3 0-1-1 0-1-1 0-1-1 0-0-0 1-3-4	1 0 4 0 0 2	12 0 5 3 0 14	3 1 2 0 3 0	0 0 1 0 0 1	0 0 0 0 0	0 1 1 0 0	26 5 14 6 8 18

FLORIDA ATLANTIC BASKETBALL 2006-07

GAME 13: FAU 77, Stetson 62

January 9, 2006 || FAU Arena || Boca Raton, FL

STETSON (2-11, 2-3	A-S	UN)			REBS							
## PLAYER		FG	3 P	FT	0-D-T	PF	TP	Α	TO	BK	ST	MIN
4 HOLLINGSWORTH, K.	F	2-4	1-3	0-0	0-1-1	1	5	0	1	0	0	22
42 KICKINGSTALLIONSIMS	C	0-0	0-0	3-4	1-1-2	1	3	0	0	0	1	22
1 McMillen, Gabe	G	2-5	1-2	0-0	0-3-3	1	5	1	1	0	0	25
2 GORDON, E.J.	G	7-15	0-0	1-2	1-2-3	3	15	2	4	0	1	31
3 REGISTER, A.	G	3-8	1-3	1-2	1-1-2	4	8	3	1	0	1	29
00 McIntosh, Trevour		1-2	0-0	0-0	0-0-0	0	2	0	0	0	0	5
12 HOLLOMAN, WILL		4-6	1-3	2-3	0-3-3	1	11	3	2	0	0	18
14 BLAIR, GARFIELD		1-4	0-0	0-0	1-1-2	1	2	0	1	0	0	9
21 DIAZ, ERIC		2-3	2-3	3-4	0-1-1	1	9	0	2	0	0	15
31 THOMAS, KRIS		0-1	0-0	0-0	0-0-0	1	0	0	0	0	0	11
44 HIRST, J.J.		1-1	0-0	0-0	0-0-0	3	2	1	0	0	1	13
TEAM					2-3-5							
TOTALS PCT.		23-49 .469	6-14 .429	10-15 .667	6-16-22	17	62	10	12	0	4	200

FLORIDA ATLANTIC	(6-7,	5-1 A	-Sun)		REBS							
## PLAYER		FG	3р	FT	0-D-T	PF	TP	Α	TO	BK	ST	MIN
12 Marshall, Fred	F	1-2	0-0	1-2	1-5-6	3	3	2	1	0	0	23
22 WEBB, RODNEY	F	5-11	1-3	1-2	2-9-11	1	12	2	3	0	1	33
2 RICE, DEANDRE	G	7-10	5-6	2-2	0-2-2	2	21	2	1	0	1	28
3 GREEN, KEVIN	G	1-4	1-4	5-6	0-1-1	2	8	2	1	0	0	33
30 CREWS, BRENT	G	1-2	0-0	0-3	1-0-1	2	2	3	0	0	1	26
00 SIMMONS, DERRICK		1-3	0-0	0-0	2-0-2	1	2	1	2	0	0	7
4 McTyer, Ty		0-0	0-0	0-0	0-0-0	0	0	2	0	0	1	7
21 YOUNG, QUINTON		0-1	0-1	0-0	0-0-0	0	0	0	0	0	0	12
24 ANDERSON, DAVID		1-1	0-0	2-2	0-1-1	0	4	1	1	0	0	2
25 GRAHAM, PAUL		2-5	0-1	0-0	1-0-1	3	4	1	0	0	0	13
32 Monroe, Carlos		8-12	0-0	5-7	4-5-9	1	21	0	0	0	1	16
TEAM					0-1-1							
TOTALS		27-51	7-15	16-24	11-24-35	15	77	16	9	0	5	200
Рст.		.529	.467	.667								

SCORE BY PERIODS	1 st	2ND	TOTAL
STETSON	26	36	62
FLORIDA ATLANTIC	39	38	77

GAME 14: FAU 72, Gardner-Webb 51

January 15, 2006 || Paul Porter Arena || Boiling Springs, NC

FLORIDA ATLANTIC	(7-7,	6-1 A-	·Sun)		REBS							
## PLAYER		FG	3 P	FT	0-D-T	PF	TP	Α	TO	BK	ST	MIN
12 Marshall, Fred	F	2-4	0-0	1-1	0-2-2	1	5	2	0	0	1	25
22 WEBB, RODNEY	F	7-13	1-1	1-1	3-7-10	3	16	1	2	1	1	29
2 RICE, DEANDRE	G	6-10	4-6	2-2	0-2-2	3	18	4	2	0	1	29
3 GREEN, KEVIN	G	2-6	2-4	0-0	0-1-1	1	6	1	3	0	0	34
30 CREWS, BRENT	G	2-3	0-0	0-0	2-1-3	3	4	4	4	0	0	31
00 SIMMONS, DERRICK		1-2	0-1	0-0	0-1-1	0	2	0	0	0	1	6
4 McTyer, Ty		0-1	0-0	0-0	0-1-1	1	0	0	1	0	0	6
21 Young, QUINTON		0-0	0-0	0-0	0-0-0	0	0	0	0	0	1	9
24 ANDERSON, DAVID		0-0	0-0	0-0	0-0-0	1	0	0	0	0	0	3
25 GRAHAM, PAUL		5-5	1-1	0-0	0-0-0	1	11	0	0	0	0	10
32 Monroe, Carlos		3-4	0-0	4-8	2-4-6	0	10	1	2	1	0	18
Теам					0-3-3				1			
TOTALS		28-48	8-13	8-12	7-22-29	14	72	13	15	2	5	200
Рст.		.583	.615	.667								

1 (1)		.505	.013	.007								
GARDNER-WEBB (6-8	3, 3.	-5 A-S	iun)		REBS							
## PLAYER		FG	3 _P	FT	0-D-T	PF	TP	Α	TO	BK	ST	MIN
32 BENDER, BRIAN	F	3-7	1-2	4-4	1-1-2	2	11	0	1	0	0	27
13 CONN, SIMON	C	2-5	0-0	1-2	4-6-10	2	5	2	4	4	0	29
1 JENNINGS, TIM	G	4-11	2-4	1-2	1-2-3	2	11	1	3	0	1	34
11 McCullough, T.J.	G	2-3	0-0	2-2	1-0-1	0	6	2	1	0	0	16
30 GASH, CHRIS	G	4-9	1-4	2-2	5-4-9	1	11	2	2	0	1	31
2 NOONAN, BRET		1-3	1-3	0-0	0-0-0	1	3	0	2	0	0	7
21 Jones, Mike		0-2	0-1	0-0	0-0-0	5	0	1	2	0	0	13
23 McPhee, Ricky		0-6	0-4	0-0	0-0-0	1	0	0	1	1	0	17
24 SIDDLE, TAKAYO		2-5	0-1	0-0	0-2-2	1	4	0	2	0	1	16
25 HELMS, SEAN		0-1	0-0	0-0	1-0-1	0	0	0	0	0	0	1
45 DIDION, JAKE		0-1	0-0	0-0	0-0-0	1	0	1	0	0	1	9
TEAM					2-0-2							
TOTALS		18-53	5-19	10-12	15-15-30	16	51	9	18	5	4	200
Рст.		.340	.263	.833								
SCORE BY PERIODS		1 st	2ND	TOTAL								
FLORIDA ATLANTIC		46	26	72								
GARDNER-WEBB		31	20	51								

GAME 15: FAU 97, Campbell 88

January 17, 2006 || Carter Gymnasium || Buies Creek, NC

FLORIDA ATLANTIC (8	3-7	, 7-1 A	-Sun)		REBS							
## PLAYER		FG	3p	FT	0-D-T	PF	TP	Α	TO	BK	ST	MIN
12 MARSHALL, FRED	F	2-3	0-0	5-8	3-7-10	3	9	1	1	0	1	23
22 WEBB, RODNEY	F	5-9	2-4	0-0	0-3-3	2	12	2	2	2	1	34
2 RICE, DEANDRE	G	7-10	5-8	0-0	1-3-4	2	19	4	5	0	1	32
3 GREEN, KEVIN	G	5-10	5-7	7-8	0-2-2	3	22	1	2	0	0	32
30 CREWS, BRENT	G	4-5	0-1	0-0	2-0-2	3	8	6	1	0	1	32
00 SIMMONS, DERRICK		0-0	0-0	0-0	0-0-0	0	0	0	0	0	0	3
4 McTyer, Ty		0-0	0-0	0-0	0-0-0	1	0	3	0	0	0	6
21 Young, QUINTON		3-3	3-3	0-0	0-1-1	1	9	1	1	0	0	10
25 GRAHAM, PAUL		1-2	0-0	0-0	1-2-3	0	2	1	1	0	0	8
32 MONROE, CARLOS		6-8	0-0	4-5	1-5-6	3	16	3	4	0	0	20
TEAM					0-1-1				1			
TOTALS		33-50	15-23	16-21	8-24-32	18	97	22	18	2	4	200
Рст.		.660	.652	.762								
CAMPRELL (5-10 4-4	. Λ	-Sum)			DEDC							
CAMPBELL (5-10, 4-4	4 A	•	3 в		REBS	DE	TD	Α.	TO	Dν	ст	MTN
## PLAYER		FG	3p	FT 0-2	0-D-T	PF O	<u>TP</u>	A 0	T0	BK O	ST 0	MIN 29
## PLAYER 21 LATHAM, MAURICE	F	FG 4-10	0-2	0-2	0-D-T 3-4-7	0	8	0	1	0	0	29
## PLAYER		FG			0-D-T							
## PLAYER 21 LATHAM, MAURICE 44 POOLE, COMERLEE	F C	FG 4-10 3-4	0-2 0-0	0-2 0-0	0-D-T 3-4-7 3-1-4	0 1	8 6	0 3	1 2	0	0	29 26
## PLAYER 21 LATHAM, MAURICE 44 POOLE, COMERLEE 2 WOHFELL, JAKE	F C G	4-10 3-4 6-8	0-2 0-0 6-7	0-2 0-0 2-2	0-D-T 3-4-7 3-1-4 1-0-1	0 1 1	8 6 20	0 3 2	1 2 0	0 0 0	0 0	29 26 22
## PLAYER 21 LATHAM, MAURICE 44 POOLE, COMERLEE 2 WOHFEIL, JAKE 11 SMITH, ERIC	F C G	4-10 3-4 6-8 4-12	0-2 0-0 6-7 3-11	0-2 0-0 2-2 1-4	0-D-T 3-4-7 3-1-4 1-0-1 0-1-1	0 1 1 5	8 6 20 12	0 3 2 1	1 2 0 1	0 0 0	0 0 0 1	29 26 22 26
## PLAYER 21 LATHAM, MAURICE 44 POOLE, COMERLEE 2 WOHFEIL, JAKE 11 SMITH, ERIC 12 EACKLES, LEDELL	F C G	FG 4-10 3-4 6-8 4-12 4-13	0-2 0-0 6-7 3-11 0-5	0-2 0-0 2-2 1-4 3-5	0-D-T 3-4-7 3-1-4 1-0-1 0-1-1 1-0-1	0 1 1 5	8 6 20 12 11	0 3 2 1 11	1 2 0 1	0 0 0 0	0 0 0 1 3	29 26 22 26 31
## PLAYER 21 LATHAM, MAURICE 44 POOLE, COMERLEE 2 WOHFEIL, JAKE 11 SMITH, ERIC 12 EACKLES, LEDELL 1 AGUIAR, DIEGO	F C G	FG 4-10 3-4 6-8 4-12 4-13 7-11	0-2 0-0 6-7 3-11 0-5 0-0	0-2 0-0 2-2 1-4 3-5 2-3	0-D-T 3-4-7 3-1-4 1-0-1 0-1-1 1-0-1 5-3-8	0 1 1 5 1 4	8 6 20 12 11 16	0 3 2 1 11 0	1 2 0 1 1	0 0 0 0 0	0 0 0 1 3	29 26 22 26 31 23
## PLAYER 21 LATHAM, MAURICE 44 POOLE, COMERLEE 2 WOHFELL, JAKE 11 SMITH, ERIC 12 EACKLES, LEBELL 1 AGUIAR, DIEGO 4 BISHOP, REGGIE	F C G	FG 4-10 3-4 6-8 4-12 4-13 7-11 3-5	0-2 0-0 6-7 3-11 0-5 0-0	0-2 0-0 2-2 1-4 3-5 2-3 0-0	0-D-T 3-4-7 3-1-4 1-0-1 0-1-1 1-0-1 5-3-8 0-1-1	0 1 1 5 1 4	8 6 20 12 11 16 6	0 3 2 1 11 0 1	1 2 0 1 1 1 2	0 0 0 0 0 1	0 0 0 1 3 1	29 26 22 26 31 23 20
## PLAYER 21 LATHAM, MAURICE 44 POOLE, COMERLEE 2 WOHFEIL, JAKE 11 SMITH, ERIC 12 EACKLES, LEOBLL 1 AGUIAR, DIEGO 4 BISHOP, REGGIE 5 PRINGLE, RUELL	F C G	FG 4-10 3-4 6-8 4-12 4-13 7-11 3-5 3-4	0-2 0-0 6-7 3-11 0-5 0-0 0-2 3-3	0-2 0-0 2-2 1-4 3-5 2-3 0-0 0-0	3-4-7 3-1-4 1-0-1 0-1-1 1-0-1 5-3-8 0-1-1 0-1-1	0 1 1 5 1 4 1 2	8 6 20 12 11 16 6 9	0 3 2 1 11 0 1 2	1 2 0 1 1 1 2 0	0 0 0 0 0 1 0	0 0 0 1 3 1 1	29 26 22 26 31 23 20 22
## PLAYER 21 LATHAM, MAURICE 44 POOLE, COMERLEE 2 WOHFELL, JAKE 11 SMITH, ERIC 12 EACKLES, LEDELL 1 AGUJAR, DIEGO 4 BISHOP, REGGIE 5 PRINGLE, RUELL 30 FAGBENLE, OLADAPO	F C G	FG 4-10 3-4 6-8 4-12 4-13 7-11 3-5 3-4	0-2 0-0 6-7 3-11 0-5 0-0 0-2 3-3	0-2 0-0 2-2 1-4 3-5 2-3 0-0 0-0	0-D-T 3-4-7 3-1-4 1-0-1 0-1-1 1-0-1 5-3-8 0-1-1 0-1-1 0-0-0 1-1-2	0 1 1 5 1 4 1 2	8 6 20 12 11 16 6 9	0 3 2 1 11 0 1 2	1 2 0 1 1 1 2 0	0 0 0 0 0 1 0	0 0 0 1 3 1 1 0	29 26 22 26 31 23 20 22
## PLAYER 21 LATHAM, MAURICE 44 POOLE, COMERLEE 2 WOHFELL, JAKE 11 SMITH, ERIC 12 EACKLES, LEDELL 1 AGUIAR, DIEGO 4 BISHOP, REGGIE 5 PRINGLE, RUELL 30 FAGBENLE, OLADAPO TEAM	F C G	FG 4-10 3-4 6-8 4-12 4-13 7-11 3-5 3-4 0-0	0-2 0-0 6-7 3-11 0-5 0-0 0-2 3-3 0-0	0-2 0-0 2-2 1-4 3-5 2-3 0-0 0-0	0-D-T 3-4-7 3-1-4 1-0-1 0-1-1 1-0-1 5-3-8 0-1-1 0-1-1 0-0-0 1-1-2	0 1 1 5 1 4 1 2	8 6 20 12 11 16 6 9	0 3 2 1 11 0 1 2	1 2 0 1 1 1 2 0	0 0 0 0 0 1 0 0	0 0 0 1 3 1 1 0	29 26 22 26 31 23 20 22

Score by Periods	1 st	2ND	TOTAL
FLORIDA ATLANTIC	57	40	97
CAMPBELL	41	47	88

GAME 16: FAU 66, Belmont 59

January 22, 2006 FAU Arena Boca Katon, FL												
BELMONT (8-9, 6-4	A-Su	ın)			REBS							
## PLAYER		FG	3Р	FT	0-D-T	PF	TP	Α	TO	BK	ST	MIN
11 OLIVER, DAN	F	5-8	3-5	1-1	1-2-3	1	14	1	2	0	1	19
5 HERNDON, BOOMER	C	4-10	0-0	3-5	4-4-8	2	11	0	1	0	0	29
4 Goodwin, Josh	G	1-4	1-3	0-0	0-3-3	1	3	2	0	0	0	35
10 COLLINS, BRIAN	G	4-5	0-1	2-2	1-1-2	2	10	4	5	1	1	20
24 Hare, Justin	G	5-15	1-6	2-4	0-3-3	2	13	1	2	0	1	35
00 Jones, Adrian		0-2	0-1	0-0	0-1-1	1	0	0	0	0	0	8
20 WICKE, ANDY		1-9	0-5	0-0	0-2-2	3	2	2	2	0	2	28
23 HARRIS, HENRY		1-1	0-0	0-0	0-0-0	4	2	1	1	0	0	3
30 Dotson, Matthew		0-2	0-1	0-0	0-1-1	2	0	1	2	0	1	14
45 Preston, Andrew		2-4	0-0	0-0	3-1-4	1	4	0	1	2	0	9
TEAM					2-3-5							
TOTALS		23-60	5-22	8-12	11-21-32	19	59	12	16	3	6	200
Рст.		.383	.227	.667								
FLORIDA ATLANTIC (9-7	8-1 A	-Sun)		REBS							
## PLAYER		FG	3P	FT	0-D-T	PF	TP	Α	TO	вк	ST	MIN
12 MARSHALL, FRED	F	3-4	0-0	3-3	2-4-6	2	9	0	2	0	1	25
30 CREWS, BRENT	F	1-4	0-0	1-2	1-3-4	4	3	4	2	1	1	25
00 SIMMONS, DERRICK	C	2-3	0-0	0-0	1-1-2	1	4	0	1	0	0	8
0 P D-A	_	/ //	0.5	0.0	0 5 5	_	40	2	-	-	_	20

FLORIDA ATLANTIC	RIDA ATLANTIC (9-7, 8-1 A-Sun)											
## PLAYER		FG	3 P	FT	0-D-T	PF	TP	Α	TO	BK	ST	MIN
12 Marshall, Fred	F	3-4	0-0	3-3	2-4-6	2	9	0	2	0	1	25
30 CREWS, BRENT	F	1-4	0-0	1-2	1-3-4	4	3	4	2	1	1	25
00 SIMMONS, DERRICK	C	2-3	0-0	0-0	1-1-2	1	4	0	1	0	0	8
2 RICE, DEANDRE	G	4-11	2-5	2-2	0-5-5	2	12	3	3	1	2	32
3 GREEN, KEVIN	G	1-4	0-2	0-0	0-1-1	2	2	4	3	0	1	29
4 McTyer, Ty		0-1	0-0	4-4	0-1-1	2	4	4	1	0	2	7
21 Young, QUINTON		0-2	0-2	0-0	0-0-0	0	0	0	1	0	0	12
22 WEBB, RODNEY		9-14	1-2	4-6	6-5-11	3	23	1	0	0	0	31
25 GRAHAM, PAUL		1-2	1-2	0-0	0-2-2	0	3	0	2	1	0	15
32 Monroe, Carlos		3-9	0-1	0-1	0-2-2	2	6	2	3	0	1	16
TEAM					1-4-5							
TOTALS		24-54	4-14	14-18	11-28-39	18	66	18	18	3	8	200
Рст.		.444	.286	.778								

SCORE BY PERIODS	1 ST	2nd	TOTAL
BELMONT	27	32	59
FLORTDA ATLANTIC	27	39	66

2005-06 SEASON GAME-BY-GAME REVIEW

FLORIDA ATLANTIC BASKETBALL 2006-07

GAME 17: Lipscomb 66, FAU 50

January 24, 2006 | FAU Arena | Boca Raton, FL

IPSCOMB (12-6, 8-2	. A.	-Sun)			REBS							
## PLAYER		FG	3 P	FT	0-D-T	PF	TP	Α	TO	BK	ST	MIN
14 Ard, Eddie	F	2-6	1-2	0-0	0-3-3	5	5	0	5	0	0	21
00 DURANT, SHAUN	С	3-4	0-0	2-2	5-3-8	4	8	2	4	1	2	37
3 WILLIAMS, TREY	G	0-2	0-1	2-3	0-4-4	3	2	4	2	0	1	28
5 FISK, BRIAN	G	7-11	2-3	6-6	1-7-8	1	22	2	2	0	1	35
42 LUSK, MICHAEL	G	0-3	0-1	1-2	0-1-1	1	1	1	4	0	1	32
2 ROBINSON, CAMERON		4-4	0-0	0-0	1-2-3	0	8	0	1	0	1	15
34 POINDEXTER, JAMES		7-14	4-8	2-2	0-0-0	2	20	0	1	0	1	31
43 ALPERS, KRIS		0-0	0-0	0-0	0-0-0	1	0	0	1	0	0	1
TEAM					0-1-1				1			
TOTALS		23-44	7-15	13-15	7-21-28	17	66	9	21	1	7	200
Рст.		.523	.467	.867								

LORIDA ATLANTIC (9-8,	8-2 A-	·Sun)		REBS							
## PLAYER		FG	3Р	FT	0-D-T	PF	TP	Α	TO	BK	ST	MIN
12 Marshall, Fred	F	2-2	0-0	2-2	2-2-4	2	6	0	1	1	0	21
22 WEBB, RODNEY	F	5-15	0-5	3-5	4-4-8	1	13	0	2	0	0	36
30 CREWS, BRENT	F	0-3	0-1	0-0	0-2-2	4	0	3	3	0	2	34
2 RICE, DEANDRE	G	4-12	2-5	7-8	2-4-6	4	17	1	6	0	1	35
3 GREEN, KEVIN	G	0-2	0-2	0-0	1-0-1	0	0	0	0	0	3	22
00 SIMMONS, DERRICK		0-0	0-0	0-0	1-0-1	0	0	0	0	0	0	3
4 McTyer, Ty		1-2	0-1	0-1	0-1-1	1	2	0	1	0	2	14
21 Young, QUINTON		2-5	0-3	0-0	0-1-1	1	4	0	1	0	0	10
25 GRAHAM, PAUL		2-6	0-1	1-1	1-1-2	1	5	0	1	0	1	11
32 Monroe, Carlos		1-5	0-0	1-2	1-0-1	0	3	0	1	0	1	14
TEAM					4-0-4	1			1			
TOTALS		17-52	2-18	14-19	16-15-31	15	50	4	17	1	10	200
Рст.		.327	.111	.737								

Score by Periods	1 st	2ND	TOTAL
LIPSCOMB	34	32	66
FLORIDA ATLANTIC	21	29	50

GAME 18: Belmont 92, FAU 82

January 27, 2006 || Curb Event Center || Nashville, TN

LORIDA ATLANTIC (## PLAYER		FG	3p	FT	0-D-T	PF	TP	Α	TO	вк	ST	MIN
12 MARSHALL, FRED	F	1-6	0-0	2-2	4-1-5	5	4	2	1	1	1	29
22 WEBB, RODNEY	F	4-9	0-2	2-7	5-3-8	4	10	0	1	0	0	32
2 RICE, DEANDRE	G	5-11	1-4	1-2	1-0-1	0	12	1	2	0	0	32
3 GREEN, KEVIN	G	0-1	0-1	0-0	0-0-0	1	0	0	0	0	0	6
30 CREWS, BRENT	G	2-4	0-0	0-0	0-4-4	5	4	8	7	1	1	31
OO SIMMONS, DERRICK		0-0	0-0	0-0	0-0-0	1	0	0	0	0	0	2
4 McTyer, Ty		0-2	0-1	0-0	1-2-3	2	0	1	0	0	1	6
21 Young, QUINTON		7-10	4-6	0-1	0-2-2	0	18	0	0	0	1	21
25 GRAHAM, PAUL		5-10	1-1	5-6	1-1-2	2	16	0	0	0	1	24
32 Monroe, Carlos		8-12	0-0	2-3	3-2-5	4	18	0	1	0	0	17
TEAM					0-4-4							
TOTALS		32-65	6-15	12-21	15-19-34	24	82	12	12	2	5	200
Рст.		.492	.400	.571								
BELMONT (9-9, 7-4	Δ-ς	N)			REBS							
## PLAYER	. 50	FG	3р	FT	O-D-T	PF	TP	Α	TO	вк	ST	MIN
11 OLIVER, DAN	F	2-3	1-2	0-0	0-3-3	3	5	0	0	0	0	27

BELMONT (9-9, 7-4	A-Su	и)			REBS							
## PLAYER		FG	3 P	FT	0-D-T	PF	TP	Α	TO	BK	ST	MIN
11 OLIVER, DAN	F	2-3	1-2	0-0	0-3-3	3	5	0	0	0	0	27
5 HERNDON, BOOMER	C	6-9	0-0	2-4	3-2-5	4	14	2	2	3	1	20
4 GOODWIN, JOSH	G	4-6	3-5	6-8	1-3-4	2	17	4	2	0	1	31
10 COLLINS, BRIAN	G	6-13	1-2	4-6	2-3-5	3	17	5	4	0	2	27
24 HARE, JUSTIN	G	8-16	3-6	5-5	2-4-6	2	24	4	2	0	1	35
00 Jones, Adrian		0-0	0-0	0-0	0-0-0	0	0	0	0	0	0	1
20 WICKE, ANDY		3-5	1-3	0-0	1-2-3	0	7	1	0	0	0	21
23 HARRIS, HENRY		1-1	0-0	0-0	0-0-0	0	2	1	0	0	0	8
30 Dotson, Matthew		0-2	0-1	2-2	0-2-2	0	2	2	0	0	0	13
35 MODLIN, MICHAEL		0-0	0-0	0-1	1-0-1	1	0	0	2	1	0	6
45 Preston, Andrew		2-3	0-0	0-2	1-3-4	5	4	0	0	1	0	11
TEAM					0-1-1							
TOTALS		32-58	9-19	19-28	11-23-34	20	92	19	12	5	5	200
Рст.		.552	.474	.679								
Score by Periods		1sт	2ND	TOTAL								

82

92

GAME 19: Lipscomb 88, FAU 71

January 29, 2006 | Allen Arena | Nashville, TN

FLORIDA ATLANTIC (9	9-1	0, 8-4	A-Sun)		REBS							
## PLAYER		FG	3 P	FT	0-D-T	PF	TP	Α	TO	BK	ST	MIN
22 WEBB, RODNEY	F	4-10	1-2	2-3	2-3-5	4	11	0	3	3	1	30
32 MONROE, CARLOS	F	5-9	0-0	2-6	1-2-3	2	12	2	0	0	1	30
3 GREEN, KEVIN	G	1-4	1-4	0-0	1-1-2	1	3	2	1	0	0	15
24 ANDERSON, DAVID	G	1-1	0-0	0-0	2-4-6	3	2	2	4	2	3	16
25 GRAHAM, PAUL	G	0-1	0-0	0-0	0-0-0	1	0	0	2	0	0	5
00 SIMMONS, DERRICK		2-2	1-1	0-0	0-0-0	1	5	0	2	0	0	9
1 Moore, Lamar		1-2	0-1	2-2	2-13	1	4	1	1	0	0	9
2 Rice, DeAndre		5-10	1-1	6-6	1-3-4	4	17	5	2	0	3	28
4 McTyer, Ty		0-1	0-0	0-1	0-0-0	0	0	0	0	0	0	5
12 Marshall, Fred		0-1	0-0	2-2	1-1-2	3	2	0	1	0	0	15
21 Young, Quinton		5-10	5-8	0-0	1-2-3	1	15	3	0	0	0	27
30 Crews, Brent		0-0	0-0	0-0	0-0-0	2	0	1	3	0	0	11
TEAM					1-1-2							
TOTALS		24-51	9-17		12-18-30	23	71	16	19	5	8	200
Рст.		.471	.529	.700								
	2 A-				REBS							
LIPSCOMB (13-6, 9-2 ## PLAYER	2 A-		3p	FT	REBS O-D-T	PF	TP	A	то	вк	ST	MIN
LIPSCOMB (13-6, 9-2	2 A-	Sun)	3 P	FT 4-4		PF 2	<u>тр</u> 18	A 1	то 3	вк 1	ST 2	MIN 26
LIPSCOMB (13-6, 9-2 ## PLAYER 14 ARD, EDDIE 42 LUSK, MICHAEL		SUN) FG 6-12 2-4	2-4 1-1	4-4 0-0	0-D-T 1-3-4 2-2-4	2 3	18 5	1 2	3	1 0		26 18
LIPSCOMB (13-6, 9-2 ## PLAYER 14 ARD, EDDIE	F	Sun) FG 6-12	2-4	4-4	0-D-T 1-3-4 2-2-4 3-4-7	2 3 5	18 5 7	1 2 0	3 0 1	1 0 0	2 0 0	26 18 18
LIPSCOMB (13-6, 9-2 ## PLAYER 14 ARD, EDDIE 42 LUSK, MICHAEL	F F	SUN) FG 6-12 2-4 3-3 3-4	2-4 1-1	4-4 0-0	0-D-T 1-3-4 2-2-4	2 3 5 0	18 5 7 8	1 2 0 6	3 0 1 2	1 0 0 0	2 0 0 3	26 18 18 32
LIPSCOMB (13-6, 9-2 ## PLAYER 14 ARD, EDDIE 42 LUSK, MICHAEL 00 DURANT, SHAUN 3 WILLIAMS, TREY 5 FISK, BRIAN	F F C	SUN) FG 6-12 2-4 3-3 3-4 10-18	2-4 1-1 0-0 1-1 4-7	4-4 0-0 1-2 1-1 4-5	0-D-T 1-3-4 2-2-4 3-4-7 0-2-2 0-1-1	2 3 5 0 1	18 5 7 8 28	1 2 0 6 3	3 0 1 2 2	1 0 0 0 1	2 0 0 3 2	26 18 18 32 35
LIPSCOMB (13-6, 9-2 ## PLAYER 14 ARD, EDDIE 42 LUSK, MICHAEL 00 DURANT, SHAUN 3 WILLIAMS, TREY 5 FISK, BRIAN 2 ROBINSON, CAMERON	F F C	SUN) FG 6-12 2-4 3-3 3-4 10-18 1-3	2-4 1-1 0-0 1-1 4-7 0-0	4-4 0-0 1-2 1-1 4-5 0-0	0-D-T 1-3-4 2-2-4 3-4-7 0-2-2 0-1-1 1-3-4	2 3 5 0 1 2	18 5 7 8 28 2	1 2 0 6 3	3 0 1 2 2 3	1 0 0 0 1	2 0 0 3 2 0	26 18 18 32 35 17
LIPSCOMB (13-6, 9-2 ## PLAYER 14 ARD, EDDIE 42 LUSK, MICHAEL 00 DURANT, SHAUN 3 WILLIAMS, TREY 5 FISK, BRIAN 2 ROBINSON, CAMERON 11 PETERS, JOE	F F C	SUN) FG 6-12 2-4 3-3 3-4 10-18 1-3 0-1	2-4 1-1 0-0 1-1 4-7 0-0 0-1	4-4 0-0 1-2 1-1 4-5 0-0 2-4	0-D-T 1-3-4 2-2-4 3-4-7 0-2-2 0-1-1 1-3-4 0-1-1	2 3 5 0 1 2	18 5 7 8 28 2	1 2 0 6 3 1	3 0 1 2 2 3 0	1 0 0 0 1 0	2 0 0 3 2 0	26 18 18 32 35 17 8
LIPSCOMB (13-6, 9-2 ## PLAYER 14 ARD, EDDIE 42 LUSK, MICHAEL 00 DURANT, SHAUN 3 WILLIAMS, TREY 5 FISK, BEIZAN 2 ROBINSON, CAMERON 11 PETERS, JOE 20 DANIELS, LAKORY	F F C	Sun) FG 6-12 2-4 3-3 3-4 10-18 1-3 0-1 1-3	2-4 1-1 0-0 1-1 4-7 0-0 0-1 0-1	4-4 0-0 1-2 1-1 4-5 0-0 2-4 0-0	0-D-T 1-3-4 2-2-4 3-4-7 0-2-2 0-1-1 1-3-4 0-1-1 0-0-0	2 3 5 0 1 2 0	18 5 7 8 28 2 2	1 2 0 6 3 1 0	3 0 1 2 2 3 0	1 0 0 0 1 0 0	2 0 0 3 2 0 0	26 18 18 32 35 17 8 14
LIPSCOMB (13-6, 9-2 ## PLAYER 14 ARD, EDDIE 42 LUSK, MICHAEL 00 DURANT, SHAUN 3 WILLIAMS, TREY 5 FISK, BRIAN 2 ROBINSON, CAMERON 11 PETERS, JOE 24 MANTLO, WILL	F F C	SUN) FG 6-12 2-4 3-3 3-4 10-18 1-3 0-1 1-3 0-1	2-4 1-1 0-0 1-1 4-7 0-0 0-1 0-1 0-0	4-4 0-0 1-2 1-1 4-5 0-0 2-4 0-0 0-0	0-D-T 1-3-4 2-2-4 3-4-7 0-2-2 0-1-1 1-3-4 0-1-1 0-0-0 0-0-0	2 3 5 0 1 2 0 1	18 5 7 8 28 2 2 2	1 2 0 6 3 1 0 1	3 0 1 2 2 3 0 0	1 0 0 0 1 0 0 0	2 0 0 3 2 0 0 0	26 18 18 32 35 17 8 14 2
LIPSCOMB (13-6, 9-2 ## PLAYER 14 ARD, EDDIE 42 LUSK, MICHAEL 00 DURANT, SHAUN 3 WILLIAMS, TREY 5 FISK, BRIAN 2 ROBINSON, CAMERON 11 PETERS, JOE 20 DANIELS, LAKORY 24 MANTLO, WILL 32 GUYETTE, JASON	F F C	SUN) FG 6-12 2-4 3-3 3-4 10-18 1-3 0-1 1-3 0-1 0-0	2-4 1-1 0-0 1-1 4-7 0-0 0-1 0-1 0-0 0-0	4-4 0-0 1-2 1-1 4-5 0-0 2-4 0-0 0-0	0-D-T 1-3-4 2-2-4 3-4-7 0-2-2 0-1-1 1-3-4 0-1-1 0-0-0 0-0-0 1-1-2	2 3 5 0 1 2 0 1 0	18 5 7 8 28 2 2 2 2 0 0	1 2 0 6 3 1 0 1 0	3 0 1 2 2 3 0 0 0	1 0 0 0 1 0 0 0 0	2 0 0 3 2 0 0 0 0	26 18 18 32 35 17 8 14 2 3
LIPSCOMB (13-6, 9-2 ## PLAYER 14 ARD, EDDIE 42 LUSK, MICHAEL 00 DURANT, SHAUN 3 WILLIAMS, TREY 5 FISK, BRIAN 2 ROBINSON, CAMERON 11 PETERS, JOE 20 DANIELS, LAKORY 24 MANTLO, WILL 32 GUYETTE, JASON 34 POTNDEXTER, JAMES	F F C	SUN) FG 6-12 2-4 3-3 3-4 10-18 1-3 0-1 1-3 0-1 0-0 3-6	2-4 1-1 0-0 1-1 4-7 0-0 0-1 0-1 0-0 0-0 3-5	4-4 0-0 1-2 1-1 4-5 0-0 2-4 0-0 0-0 0-0 6-6	0-D-T 1-3-4 2-2-4 3-4-7 0-2-2 0-1-1 1-3-4 0-1-1 0-0-0 0-0-0 1-1-2 0-1-1	2 3 5 0 1 2 0 1 0 0	18 5 7 8 28 2 2 2 2 0 0	1 2 0 6 3 1 0 1 0 0	3 0 1 2 2 3 0 0 0 1 1	1 0 0 0 1 0 0 0 0 0	2 0 0 3 2 0 0 0 0 0	26 18 18 32 35 17 8 14 2 3 15
LIPSCOMB (13-6, 9-2 ## PLAYER 14 ARD, EDDIE 42 LUSK, MICHAEL 00 DURANT, SHAUN 3 WILLIAMS, TREY 5 FISK, BRIAN 2 ROBINSON, CAMERON 11 PETERS, JOE 24 MANTLO, WILL 32 GUYETTE, JASON 34 GUYETTE, JASON 40 PRAFF, THOMAS	F F C	SUN) FG 6-12 2-4 3-3 3-4 10-18 1-3 0-1 1-3 0-1 0-0 3-6 0-0	2-4 1-1 0-0 1-1 4-7 0-0 0-1 0-1 0-0 0-0 3-5 0-0	4-4 0-0 1-2 1-1 4-5 0-0 2-4 0-0 0-0 0-0 6-6 0-0	0-D-T 1-3-4 2-2-4 3-4-7 0-2-2 0-1-1 1-3-4 0-1-1 0-0-0 0-0-0 1-1-2 0-1-1 0-0-0	2 3 5 0 1 2 0 1 0 0 0 2	18 5 7 8 28 2 2 2 0 0 15 0	1 2 0 6 3 1 0 1 0 0 1	3 0 1 2 2 3 0 0 0 1 1 0	1 0 0 0 1 0 0 0 0 0	2 0 0 3 2 0 0 0 0 0	26 18 18 32 35 17 8 14 2 3 15 8
LIPSCOMB (13-6, 9-2 ## PLAYER 14 ARD, EDDIE 42 LUSK, MICHAEL 00 DURANT, SHAUN 3 WILLIAMS, TREY 5 FISK, BRIAN 2 ROBINSON, CAMERON 11 PETERS, JOE 20 DANIELS, LAKORY 24 MANTLO, WILL 32 GUYETTE, JASON 34 POTNDEXTER, JAMES	F F C	SUN) FG 6-12 2-4 3-3 3-4 10-18 1-3 0-1 1-3 0-1 0-0 3-6	2-4 1-1 0-0 1-1 4-7 0-0 0-1 0-1 0-0 0-0 3-5	4-4 0-0 1-2 1-1 4-5 0-0 2-4 0-0 0-0 0-0 6-6	0-D-T 1-3-4 2-2-4 3-4-7 0-2-2 0-1-1 1-3-4 0-1-1 0-0-0 0-0-0 1-1-2 0-1-1	2 3 5 0 1 2 0 1 0 0	18 5 7 8 28 2 2 2 2 0 0	1 2 0 6 3 1 0 1 0 0	3 0 1 2 2 3 0 0 0 1 1	1 0 0 0 1 0 0 0 0 0	2 0 0 3 2 0 0 0 0 0	26 18 18 32 35 17 8 14 2 3

TOTALS PCT.	29-50 .518			13-19-32	18	88	15	14	2	8 200
Score by Periods	1 st	2ND	TOTAL							
FLORIDA ATLANTIC	26	45	71							
LIDCCOMP	7.1	7.7	0.0							

GAME 20: FAU 95, Campbell 90

February 2, 2006 || FAU Arena || Boca Raton, FL

CAMPBELL (8-13, 7-2	7 A-	Sun)			REBS							
## PLAYER		FG	3р	FT	0-D-T	PF	TP	Α	T0	BK	ST	MIN
1 AGUIAR, DIEGO	F	3-5	0-0	1-2	4-2-6	4	7	1	1	1	0	18
21 LATHAM, MAURICE	F	8-12	0-0	1-1	3-7-10	4	17	1	2	1	2	31
5 PRINGLE, RUELL	G	0-5	0-3	0-0	1-1-2	2	0	3	2	0	2	16
11 SMITH, ERIC	G	9-18	8-16	5-6	1-3-4	2	31	4	4	1	0	38
12 EACKLES, LEDELL	G	5-11	3-8	1-4	0-2-2	3	14	5	3	0	2	29
2 WOHLFEIL, JAKE		2-3	2-2	0-0	0-1-1	0	6	1	3	0	3	19
4 BISHOP, REGGIE		3-6	1-2	2-2	1-3-4	2	9	3	3	0	2	17
30 FAGBENLE, OLADAPO		1-1	0-0	0-0	1-3-4	4	2	1	0	1	0	17
44 Poole, Comerlee		2-4	0-0	0-0	1-0-1	3	4	0	0	0	0	10
45 JOHNSON, MATTHEW		0-0	0-0	0-0	0-0-0	1	0	0	0	0	0	5
TEAM					1-1-2							
TOTALS		33-65	14-31	10-15	13-23-36	25	90	19	18	4	11	200
Рст.		.508	.452	.667								

FLORIDA ATLANTIC (10-	10, 9-4	A-Sun)		REBS							
## PLAYER		FG	3р	FT	0-D-T	PF	TP	Α	TO	BK	ST	MIN
12 Marshall, Fred	F	3-5	0-0	3-4	0-0-0	3	9	1	3	0	1	18
22 WEBB, RODNEY	F	6-15	1-2	3-5	3-6-9	1	16	3	2	1	1	29
3 GREEN, KEVIN	G	3-4	3-4	4-4	0-3-3	0	13	3	1	0	0	16
21 Young, QUINTON	G	7-12	6-9	0-2	0-2-2	0	20	1	1	0	2	34
30 CREWS, BRENT	G	1-2	0-0	0-0	0-2-2	4	2	10	4	0	4	31
00 SIMMONS, DERRICK		3-3	0-0	0-0	2-1-3	1	6	0	1	0	0	9
1 Moore, Lamar		0-0	0-0	0-0	0-0-0	2	0	0	0	0	0	4
2 RICE, DEANDRE		2-5	1-3	5-8	0-0-0	3	10	6	1	0	0	27
4 McTyer, Ty		0-0	0-0	0-0	0-1-1	0	0	0	1	0	0	7
24 ANDERSON, DAVID		0-0	0-0	0-0	0-0-0	0	0	0	0	1	0	2
32 Monroe, Carlos		8-13	0-0	3-5	4-3-7	1	19	1	1	0	2	23
Теам					1-2-3							
TOTALS Pct.		33-59 .559	11-18 .611	18-28 .643	10-20-30	15	95	25	15	2	10	200

Score by Periods	1 st	2ND	TOTAL
CAMPBELL	46	44	90
FLORIDA ATLANTIC	48	47	95

BELMONT

FLORIDA ATLANTIC

40 42 48

44

2005-06 SEASON GAME-BY-GAME REVIEW

FLORIDA ATLANTIC BASKETBALL 2006-07

GAME 21: FAU 77, Gardner-Webb 63

February 4, 2006 || FAU Arena || Boca Raton, FL

GARDNER-WEBB (11	1-10,	6-6 A-	Sun)		REBS							
## PLAYER		FG	3ŕ	FT	0-D-T	PF	TP	Α	TO	BK	ST	MIN
30 GASH, CHRIS	F	1-5	0-3	2-2	2-3-5	0	4	1	1	0	0	32
32 BENDER, BRIAN	F	3-10	1-6	0-0	1-3-4	4	7	2	4	0	2	26
13 CONN, SIMON	C	4-9	1-1	0-0	2-4-6	5	9	0	3	2	0	33
1 JENNINGS, TIM	G	6-10	2-5	4-4	0-3-3	2	18	0	3	0	4	27
11 McCullough, T.J.	G	4-9	1-3	5-5	2-3-5	1	14	5	2	0	1	37
2 Noonon, Bret		2-4	2-3	0-0	0-0-0	0	6	1	0	0	1	7
21 JONES, MIKE		2-2	0-0	1-1	0-1-1	1	5	0	1	1	0	13
23 McPhee, Ricky		0-3	0-2	0-0	0-0-0	0	0	2	0	0	1	18
24 SIDDLE, TAKAYO		0-0	0-0	0-0	0-1-1	0	0	0	2	0	0	3
33 GRAHAM, CLINT		0-0	0-0	0-0	0-0-0	0	0	0	0	0	0	4
TEAM					0-2-2							
	To	TALS		22-52	7-23 12	-127	-20-2	713	63	11	16	3
9200												
Рст.		.423	.304	1.000								
	(11-1				DERS							
PCT. FLORIDA ATLANTIC ## PLAYER	(11-1				REBS O-D-T	PF	TP	A	то	ВК	ST	MIN
FLORIDA ATLANTIC ## PLAYER	(11-1	10, 10-	4 A-Su	N)		PF 3	<u>тр</u> О	A	то 1	вк 1	S Т	MIN 18
FLORIDA ATLANTIC	<u> </u>	l 0, 10- FG	4 A-Sui 3p	N) FT	0-D-T							
FLORIDA ATLANTIC ## PLAYER 12 MARSHALL, FRED 22 WEBB, RODNEY	F	1 0, 10- FG 0-3	4 A-Sui 3p 0-0	N) FT 0-0	0-D-T 1-1-2	3 0	0	0	1	1	1	18
FLORIDA ATLANTIC ## PLAYER 12 MARSHALL, FRED 22 WEBB, RODNEY 30 CREWS, BRENT	F F	10, 10- FG 0-3 8-9	4 A-Sui 3P 0-0 1-1	N) FT 0-0 1-3	0-D-T 1-1-2 4-6-10	3	0 18	0 1	1	1 1	1 2	18 24
## PLAYER 12 MARSHALL, FRED 22 WEBB, RODNEY 30 CREWS, BRENT 3 GREEN, KEVIN	F F F	0, 10- FG 0-3 8-9 1-2	4 A-Sui 3p 0-0 1-1 0-0	0-0 1-3 0-0	0-D-T 1-1-2 4-6-10 0-0-0	3 0 3	0 18 2	0 1 3	1 1 3	1 1 0	1 2 1	18 24 16
FLORIDA ATLANTIC ## PLAYER 12 MARSHALL, FRED 22 WEBB, RODNEY 30 CREWS, BRENT	F F F G	0-3 8-9 1-2 3-7	4 A-Sul 3P 0-0 1-1 0-0 2-6	PT 0-0 1-3 0-0 0-0	0-D-T 1-1-2 4-6-10 0-0-0 0-3-3	3 0 3 2	0 18 2 8	0 1 3 1	1 1 3 0	1 1 0 0	1 2 1 2	18 24 16 23
FLORIDA ATLANTIC ## PLAYER 12 MARSHALL, FRED 22 WEBB, RODNEY 30 CREWS, BRENT 3 GREEN, KEVIN 21 YOUNG, QUINTON	F F F G	0-3 8-9 1-2 3-7 5-7	4 A-Sul 3P 0-0 1-1 0-0 2-6 3-4	FT 0-0 1-3 0-0 0-0 0-0 0-0	0-D-T 1-1-2 4-6-10 0-0-0 0-3-3 1-0-1	3 0 3 2 0	0 18 2 8 13	0 1 3 1 0	1 1 3 0 1	1 1 0 0	1 2 1 2 0	18 24 16 23 24
FLORIDA ATLANTIC ## PLAYER 12 MARSHALL, FRED 22 WEBB, RODNEY 30 CREWS, BRENT 3 GREEN, KEVIN 21 YOUNG, QUINTON 00 SIMMONS, DERRICK	F F F G	0-3 8-9 1-2 3-7 5-7 3-5	4 A-Sur 3P 0-0 1-1 0-0 2-6 3-4 0-0	PT 0-0 1-3 0-0 0-0 0-0 0-0	0-D-T 1-1-2 4-6-10 0-0-0 0-3-3 1-0-1 2-0-2	3 0 3 2 0 4	0 18 2 8 13 6	0 1 3 1 0 0	1 1 3 0 1 1	1 1 0 0 0 0	1 2 1 2 0 0	18 24 16 23 24 12
FLORIDA ATLANTIC ## PLAYER 12 MARSHALL, FRED 22 WEBB, RODNEY 30 CREWS, BRENT 3 GREEN, KEVIN 21 YOUNG, QUINTON 00 SIMMONS, DERRICK 1 MOORE, LAMAR	F F F G	0-3 8-9 1-2 3-7 5-7 3-5 1-2	4 A-Sul 3P 0-0 1-1 0-0 2-6 3-4 0-0 0-0	PT 0-0 1-3 0-0 0-0 0-0 0-0 0-0	0-D-T 1-1-2 4-6-10 0-0-0 0-3-3 1-0-1 2-0-2 0-1-1	3 0 3 2 0 4 0	0 18 2 8 13 6 2	0 1 3 1 0 0	1 1 3 0 1 1 0	1 0 0 0 0	1 2 1 2 0 0	18 24 16 23 24 12 7
FLORIDA ATLANTIC ## PLAYER 12 MARSHALL, FRED 22 WEBB, RODNEY 30 CREWS, BRENT 3 GREEN, KEVIN 21 YOUNG, QUINTON 00 SIMMONS, DERRICK 1 MOORE, LAMAR 2 RICE, DEANDRE	F F F G	0-3 8-9 1-2 3-7 5-7 3-5 1-2 5-9	4 A-Sul 3P 0-0 1-1 0-0 2-6 3-4 0-0 0-0 1-3	FT 0-0 1-3 0-0 0-0 0-0 0-0 0-0 0-0 1-2	0-D-T 1-1-2 4-6-10 0-0-0 0-3-3 1-0-1 2-0-2 0-1-1 0-6-6	3 0 3 2 0 4 0	0 18 2 8 13 6 2	0 1 3 1 0 0 0 5	1 1 3 0 1 1 0 2	1 0 0 0 0 0	1 2 1 2 0 0 0 2	18 24 16 23 24 12 7 21
FLORIDA ATLANTIC ## PLAYER 12 MARSHALL, FRED 22 WEBB, RODNEY 30 CREWS, BRENT 3 GREEN, KEVIN 21 YOUNG, QUINTON 00 SIMMONS, DERRICK 1 MOORE, LAMAR 2 RICE, DEANDRE 4 MCTYER, TY	F F F G	0-3 8-9 1-2 3-7 5-7 3-5 1-2 5-9 0-1	4 A-Sui 3P 0-0 1-1 0-0 2-6 3-4 0-0 0-0 1-3 0-0	FT 0-0 1-3 0-0 0-0 0-0 0-0 0-0 1-2 0-0	0-D-T 1-1-2 4-6-10 0-0-0 0-3-3 1-0-1 2-0-2 0-1-1 0-6-6 0-0-0	3 0 3 2 0 4 0 1	0 18 2 8 13 6 2 12 0	0 1 3 1 0 0 0 5	1 1 3 0 1 1 0 2	1 0 0 0 0 0 0	1 2 1 2 0 0 0 2	18 24 16 23 24 12 7 21 3

GAME 22: Mercer 74, FAU 73

TOTAL

February 7, 2006 || University Center || Macon, GA

F F G G	2-3 7-11 2-4 3-7	3P 0-0 2-3 1-2 3-6	0-2 6-7 0-0	0-D-T 0-5-5 0-1-1 0-1-1	3 2 1	4 22 5	3 2 1	2 2 2	0 2	1 1	21 27
F G G	7-11 2-4 3-7	2-3 1-2	6-7 0-0	0-1-1	2	22	2	2	2	1	
G	3-7	1-2			1		1	_			
-		3-6							0	0	1
G			1-1	0-2-2	0	10	0	2	0	0	2
	1-4	0-0	0-0	2-3-5	4	2	8	5	0	1	3
	2-4	0-0	0-0	2-2-4	1	4	1	0	0	5	1
	5-12	2-8	3-3	0-4-4	2	15	0	2	1	1	3
	0-0	0-0	0-0	0-0-0	0	0	0	2	0	0	
	1-1	1-1	0-0	0-0-0	0	3	0	0	0	0	
	2-5	0-2	0-0	0-1-1	3	4	1	1	0	0	1
	2-10	0-0	0-0	2-6-8	0	4	2	1	0	0	2
				1-4-5							
	27-61	9-22	10-13	7-29-36	16	73	18	19	3	9	20
	.443	.409	.769								
_										_	MI
					_		_	-	_	_	2
					_		_		-	_	3
-						-	-	_	-	-	2
-								_	-		3
G								-	-	-	3
					-	-	-	-	-	-	
					_		_	_	-	_	2
					-	-	-	-	-	-	
	1-2	0-0	0-0		0	2	1	_	0	0	1
				4-2-6 14-28-42	15	74	13	1 15	,	.,	200
	20 74							15	3	14	/()(
	29-71	5-15		14-28-42	15	′ ¬	13		-		
	29-71 .408	5-15 .333	.688	14-28-42	13	′ ¬	13				
	.408	.333	.688	14-28-42	13	/-	13				
	.408			14-28-42	13	, -	13	13			
		0-0 1-1 2-5 2-10 27-61 .443 A-Sun) FG F 6-15 F 7-9 C 4-7 G 6-19	0-0 0-0 1-1 1-1 2-5 0-2 2-10 0-0 27-61 9-22 .443 .409 A-Sun) F6 3P F 6-15 1-4 F 7-9 0-0 C 4-7 0-0 G 6-19 3-8 G 4-16 0-0 0-0 0-0 1-3 1-3 0-0 0-0	0-0 0-0 0-0 0-0 1-1 1 1-1 0-0 2-5 0-2 0-0 0-0 0-0 0-0 27-61 9-22 10-13 .443 .409 .769 A-Sun) F 6-15 1-4 2-4 F 7-9 0-0 3-3 C 4-7 0-0 1-2 6 6-19 3-8 2-3 6 4-16 0-0 2-2 0-0 0-0 0-0 1-3 1-3 1-2 0-0 0-0 0-0 0-0	0-0 0-0 0-0 0-0-0 1-1 1-1 0-0 0-0-0 2-5 0-2 0-0 0-1-1 2-10 0-0 0-0 2-6-8 1-4-5 27-61 9-22 10-13 7-29-36 .443 .409 .769 A-Sun) F 6-15 1-4 2-4 0-6-6 F 7-9 0-0 3-3 2-2-4 C 4-7 0-0 1-2 3-5-8 G 6-19 3-8 2-3 3-4-7 G 4-16 0-0 2-2 2-5-7 0-0 0-0 0-0 0-0-0 1-3 1-3 1-2 0-0-0 0-0 0-0 0-0-0	0-0 0-0 0-0 0-0 0-0-0 0 1-1 1-1 1-1 0-0 0-0-0 0 2-5 0-2 0-0 0-1-1 3 2-10 0-0 0-0 0-26-8 0 1-4-5 27-61 9-22 10-13 7-29-36 16 .443 .409 .769 A-Sun) REBS FG 3P FT 0-D-T PF F 6-15 1-4 2-4 0-6-6 2 F 7-9 0-0 3-3 2-2-4 2 C 4-7 0-0 1-2 3-5-8 4 6 6-19 3-8 2-3 3-4-7 2 G 4-16 0-0 2-2 2-5-7 4 0-0 0-0 0-0 0-0 0-0 0 1-3 1-3 1-3 1-2 0-0-0 1 0-0 0-0 0-0 0-0 0-0	0-0 0-0 0-0 0-0-0 0 0 0 1-1 1-1 1-1 0-0 0-0	0-0 0-0 0-0 0-0 0-0 0 0 0 0 0 1-1 1 1-1 1-	0-0 0-0 0-0 0-0 0-0-0 0 0 0 0 2 1-1 1-1 1-1 0-0 0-0-0 0 3 0 0 0 2-5 0-2 0-0 0-1-1 3 4 1 1 2-10 0-0 0-0 2-6-8 0 4 2 1 1-4-5 27-61 9-22 10-13 7-29-36 16 73 18 19 .443 .409 .769 REBS FG 3P FT 0-D-T PF TP A TO F 6-15 1-4 2-4 0-6-6 2 15 2 5 F 7-9 0-0 3-3 2-2-4 2 17 2 1 C 4-7 0-0 1-2 3-5-8 4 9 0 2 6 6-19 3-8 2-3 3-4-7 2 17 2 1 G 4-16 0-0 2-2 2-5-7 4 10 4 3 0-0 0-0 0-0 0-0 0-0 0 0 0 0 1-3 1-3 1-2 0-0-0 1 4 2 1 0-0 0-0 0-0 0-0 0-0 0 0 0 0	0-0 0-0 0-0 0-0 0-0-0 0 0 0 0 2 0 1-1 1-1 1-1 0-0 0-0-0 0 3 0 0 0 2-5 0-2 0-0 0-1-1 3 4 1 1 0 2-10 0-0 0-0 2-6-8 0 4 2 1 0 1-4-5 27-61 9-22 10-13 7-29-36 16 73 18 19 3 .443 .409 .769 REBS F6 3P FT 0-D-T PF TP A TO BK F 6-15 1-4 2-4 0-6-6 2 15 2 5 2 F 7-9 0-0 3-3 2-2-4 2 17 2 1 0 C 4-7 0-0 1-2 3-5-8 4 9 0 2 1 G 6-19 3-8 2-3 3-4-7 2 17 2 1 0 G 4-16 0-0 2-2 2-5-7 4 10 4 3 0 0-0 0-0 0-0 0-0 0-0 0 0 0 0 0 1-3 1-3 1-2 0-0-0 1 4 2 1 0 0-0 0-0 0-0 0-0 0-0 0 0 0 0 0	0-0 0-0 0-0 0-0 0-0-0 0 0 0 0 2 0 0 0 1-1 1 1-1 1-1 0-0 0-0-0 0 3 0 0 0 0 0 0 0 0 0 0 0 0 0

GAME 23: Stetson 56, FAU 49

February 12, 2006 || Edmunds Center || DeLand, FL

A-Sı	FG 4-8 2-16 0-1 1-7 0-2 0-0 0-1 1-2 0-0 4-6 5-6 17-49 .347	3P 1-1 1-9 0-0 1-7 0-0 0-1 1-2 0-0 0-2 0-0 4-22 .182	.579	0-D-T 4-6-10 2-0-2 0-4-4 1-1-2 2-3-5 0-1-1 0-0-0 0-1-1 3-0-3 1-3-4 13-20-33	PF 5 3 3 0 4 1 1 1 1 0 1 2 2 21	11 8 2 3 0 0 0 5 0 9 11	0 0 1 0 6 0 0 0 0 1 3	2 3 1 0 5 0 0 2 0 1 3	0 0 0 1 0 0 0 0 0 0 0 0 0 0	ST 0 1 0 1 1 0 0 0 3 1 1 8	26 36 19 22 33 3 3 111 2 22 23 200 MIN
G G G G	2-16 0-1 1-7 0-2 0-0 0-1 1-2 0-0 4-6 5-6 17-49 .347	1-9 0-0 1-7 0-0 0-0 0-1 1-2 0-0 0-2 0-0 4-22 .182	3-7 2-4 0-0 0-0 0-0 0-0 2-2 0-0 1-2 1-2 11-19 .579	2-0-2 0-4-4 1-1-2 2-3-5 0-1-1 0-0-0 0-0-1 0-1-1 3-0-3 1-3-4 13-20-33	3 3 0 4 1 1 0 1 2	8 2 3 0 0 0 5 0 9 11	0 1 0 6 0 0 0 0 1 3	3 1 0 5 0 0 2 0 1 3	0 0 1 0 0 0 0 0 0 0	1 0 1 1 0 0 0 0 3 1	36 19 22 33 3 3 11 2 22 23
G G G	0-1 1-7 0-2 0-0 0-1 1-2 0-0 4-6 5-6 17-49 .347	0-0 1-7 0-0 0-0 0-1 1-2 0-0 0-2 0-0 4-22 .182	2-4 0-0 0-0 0-0 0-0 2-2 0-0 1-2 1-2 11-19 .579	0-4-4 1-1-2 2-3-5 0-1-1 0-0-0 0-0-0 0-1-1 0-1-1 3-0-3 1-3-4 13-20-33	3 0 4 1 1 1 0 1 2	2 3 0 0 0 5 0 9 11	1 0 6 0 0 0 0 1 3	1 0 5 0 0 2 0 1 3	0 1 0 0 0 0 0 0 0	0 1 1 0 0 1 0 0 3 1	19 22 33 3 11 2 22 23 200
G G	1-7 0-2 0-0 0-1 1-2 0-0 4-6 5-6 17-49 .347	1-7 0-0 0-0 0-1 1-2 0-0 0-2 0-0 4-22 .182	0-0 0-0 0-0 0-0 2-2 0-0 1-2 1-2 11-19 .579	1-1-2 2-3-5 0-1-1 0-0-0 0-0-0 0-1-1 0-1-1 3-0-3 1-3-4 13-20-33	0 4 1 1 0 1 2	3 0 0 0 5 0 9 11	0 6 0 0 0 0 1 3	0 5 0 0 2 0 1 3	1 0 0 0 0 0 0 0	1 1 0 1 0 0 3 1	22 33 3 11 2 22 23 200
G A-Su	0-2 0-0 0-1 1-2 0-0 4-6 5-6 17-49 . 347 UN)	0-0 0-0 0-1 1-2 0-0 0-2 0-0 4-22 .182	0-0 0-0 0-0 2-2 0-0 1-2 1-2 11-19 .579	2-3-5 0-1-1 0-0-0 0-0-0 0-1-1 0-1-1 3-0-3 1-3-4 13-20-33	4 1 1 0 1 2 21	0 0 0 5 0 9 11	6 0 0 0 0 1 3	5 0 0 2 0 1 3	0 0 0 0 0 0 0	1 0 1 0 0 3 1	33 3 11 2 22 23 200
A-Sı	0-0 0-1 1-2 0-0 4-6 5-6 17-49 .347	0-0 0-1 1-2 0-0 0-2 0-0 4-22 .182	0-0 0-0 2-2 0-0 1-2 1-2 11-19 .579	0-1-1 0-0-0 0-0-0 0-1-1 0-1-1 3-0-3 1-3-4 13-20-33	1 1 1 0 1 2	0 0 5 0 9 11 49	0 0 0 0 1 3	0 0 2 0 1 3	0 0 0 0 0 0	0 1 0 0 3 1	3 3 11 2 22 23 200
A-Sı	0-1 1-2 0-0 4-6 5-6 17-49 .347	0-1 1-2 0-0 0-2 0-0 4-22 .182	0-0 2-2 0-0 1-2 1-2 11-19 .579	0-0-0 0-0-0 0-1-1 0-1-1 3-0-3 1-3-4 13-20-33	1 1 0 1 2	5 0 9 11 49	0 0 0 1 3	0 2 0 1 3	0 0 0 0 0	1 0 0 3 1	3 11 2 22 23 200
A-Sı	1-2 0-0 4-6 5-6 17-49 .347	1-2 0-0 0-2 0-0 4-22 .182	2-2 0-0 1-2 1-2 1-7 11-19	0-0-0 0-1-1 0-1-1 3-0-3 1-3-4 13-20-33	1 0 1 2 21	5 0 9 11 49	0 0 1 3	2 0 1 3	0 0 0 0 0	0 0 3 1	11 2 22 23 200
A-Sı	0-0 4-6 5-6 17-49 .347	0-0 0-2 0-0 4-22 .182	0-0 1-2 1-2 11-19 .579	0-1-1 0-1-1 3-0-3 1-3-4 13-20-33	0 1 2 21	0 9 11 49	0 1 3	0 1 3	0 0 0 0	0 3 1 8	2 22 23 200
A-Sı	4-6 5-6 17-49 .347 JN)	0-2 0-0 4-22 .182	1-2 1-2 11-19 .579	0-1-1 3-0-3 1-3-4 13-20-33	1 2 21	11 49	1	3	0 0	3 1 8	22 23 200
A-Sı	5-6 17-49 .347 UN) FG	0-0 4-22 .182	1-2 11-19 .579	3-0-3 1-3-4 13-20-33 REBS	2 21	11 49	3	3	0 1	1 8	23 200
A-Sı	17-49 .347 JN) FG	4-22 .182	11-19 .579	1-3-4 13-20-33	21	49	,	,	1	8	200
A-Sı	.347 JN) FG	.182 3p	.579	13-20-33 REBS			11	17			
A-Sı	.347 JN) FG	.182 3p	.579	REBS				-,			
F	JN) FG	3р	FT		DE					CT.	MTN
F	FG				DE					CT.	MTN
F	FG			0-D-T	DE					ст	MTN
	8-11	0.0				TP	Α	TO	BK		
_		0-0	2-6	1-10-11	2	18	5	4	0	5	37
F	3-6	1-2	3-4	1-0-1	2	10	0	1	0	0	31
C	0-1	0-1	0-0	0-0-0	4	0	0	2	1	1	20
G	3-6	1-3	0-0	0-2-2	4	7	5	5	0	1	31
G	4-9	1-4	6-7	1-2-3	2	15	1	2	0	1	35
	0-0	0-0	0-0	0-1-1	2	0	0	1	0	0	8
	0-2	0-0	0-2	1-4-5	3	0	0	1	0	1	20
	2-5	0-1	2-2	1-1-2	0	6	0	1	0	2	13
	0-0	0-0	0-0	0-0-0	0	0	0	0	2	0	5
				1-3-4							
To	TALS		20-40	3-1113	-216	-23-2	919	56	11	17	3
	.500	.273	.619								
	To	2-5 0-0 Totals	2-5 0-1 0-0 0-0 Totals	2-5 0-1 2-2 0-0 0-0 Totals 20-40	2-5 0-1 2-2 1-1-2 0-0 0-0 0-0 0-0 0-0-4 Totals 20-40 3-1113	2-5 0-1 2-2 1-1-2 0 0-0 0-0 0-0 0-0 0-0 0 1-3-4 TOTALS 20-40 3-1113-216	2-5 0-1 2-2 1-1-2 0 6 0-0 0-0 0-0 0 0 1-3-4 TOTALS 20-40 3-1113-216-23-2	2-5 0-1 2-2 1-1-2 0 6 0 0-0 0-0 0-0 0-0 0-0-0 0 0 0 1-3-4 TOTALS 20-40 3-1113-216-23-2919	2-5 0-1 2-2 1-1-2 0 6 0 1 0-0 0-0 0-0 0 0 0 0 0 0 0 0 0 0 0 0	2-5 0-1 2-2 1-1-2 0 6 0 1 0 0-0 0-0 0-0 0-0 0-0 0 0 0 0 2 1-3-4 TOTALS 20-40 3-1113-216-23-2919 56 11	2-5 0-1 2-2 1-1-2 0 6 0 1 0 2 0-0 0-0 0-0 0-0 0 0 0 0 0 2 0 1-3-4 TOTALS 20-40 3-1113-216-23-2919 56 11 17

GAME 24: FAU 93, East Tennessee State 87

56

34

15 20 36

FLORIDA ATLANTIC

STETSON

February 16, 2006 | FAU Arena | Boca Raton, FL

EAST TENNESSEE STAT	E (1	15-10,	12-6 A-	Sun)	REBS							
## PLAYER	·	FG	3р	FT	0-D-T	PF	TP	Α	TO	BK	ST	MIN
35 REED, ANDREW	F	0-1	0-0	1-2	0-3-3	2	1	0	1	0	0	16
51 NUCKLES, BRAD	F	0-0	0-0	0-0	0-3-3	1	0	1	2	0	1	19
3 PIGRAM, COURTNEY	G	8-18	6-11	0-0	0-2-2	1	22	2	0	0	0	30
5 SMITH, TIM	G	7-21	2-11	1-2	0-2-2	1	17	3	4	0	2	36
25 STRONG, TRAVIS	G	5-9	1-3	0-0	0-1-1	5	11	0	3	0	2	25
1 SNEED, DILLION		9-14	0-0	2-4	10-5-15	3	20	2	2	1	0	27
10 WILLIAMS, DANTE		2-2	2-2	0-0	0-1-1	0	6	0	2	0	0	11
20 THOMAS, ERYK		1-2	0-0	2-2	0-4-4	5	4	0	2	0	0	12
23 TAYLOR, TAYLOE		3-6	0-0	0-0	2-0-2	2	6	4	1	0	1	21
24 KEATON, SHAUN		0-1	0-0	0-0	0-0-0	0	0	0	0	0	0	3
TEAM					6-2-8							
TOTALS		35-74	11-27	6-10	18-23-41	20	87	12	17	1	6	200
Рст.		.473	.407	.600								
FLORIDA ATLANTIC (12-	12. 11	-6 A-Su	u)	REBS							
## PLAYER		FG FG	3 _P	FT	0-D-T	PF	TP	Α	то	вк	ST	MIN
12 Marshall, Fred	F	3-5	0-0	2-2	0-4-4	2	8	0	1	0	2	25
22 WEBB, RODNEY	F	9-12	2-3	10-12	2-7-9	2	30	0	3	1	1	35
2 Rice, DeAndre	G	8-17	4-10	3-3	1-0-1	1	23	6	1	0	1	36
3 GREEN, KEVIN	G	2-7	1-4	0-0	0-1-1	3	5	5	0	0	0	27
30 CREWS, BRENT	G	2-3	0-0	0-1	1-3-4	3	4	8	2	1	2	27
00 SIMMONS, DERRICK		0-0	0-0	0-0	0-1-1	1	0	0	1	0	0	2
21 Young, QUINTON		0-0	0-0	0-0	0-1-1	0	0	0	1	0	0	8
24 ANDERSON, DAVID		1-1	0-0	0-0	0-0-0	1	2	1	1	0	0	4
25 GRAHAM, PAUL		4-10	0-2	4-4	1-2-3	0	12	5	3	0	2	18
32 Monroe, Carlos		4-6	0-0	1-2	2-3-5	0	9	1	1	0	2	18
TEAM					2-1-3							
TOTALS		33-61	7-19	20-24	9-23-32	13	93	26	14	2	10	200
		.541	.368	.833								
Рст.		.541										
			2ND	TOTAL								
PCT. SCORE BY PERIODS EAST TENNESSEE				Total 87								

TEAM

TOTALS Рст. SCORE BY PERIODS

GARDNER-WEBB FLORIDA ATLANTIC

1ST 2_{ND}

35 45

2005-06 SEASON GAME-BY-GAME REVIEW

FLORIDA ATLANTIC BASKETBALL 2006-07

GAME 25: FAU 81, Kennesaw State 62

February 18, 2006 | FAU Arena | Boca Raton, FL

	INESAW STATE (1 PLAYER	2-1:			_	REBS		-					
		_	FG	3 P	FT	0-D-T	PF	TP	A 0	TO	BK O	ST	MIN 20
	NELSON, RYAN	F	0-0	0-0	0-0	0-0-0	1	0	_	_	-	1	
	RAGSDALE, BRENT	F	5-11	1-2	3-6	0-1-1	1	14	4	0	0	3	38
	WOOTEN, RONELL	G	10-17	5-11	6-7	2-0-2	1	31	1	0	0	2	35
	Morgan, Andre	G	3-7	1-4	3-4	1-0-1	2	10	1	0	0	0	27
	INGLE, ISRAEL	G	0-0	0-0	0-0	0-0-0	1	0	1	3	0	0	7
	HERAMB, STEPHEN		0-0	0-0	0-0	0-0-0	1	0	0	0	0	0	10
	CRUZ, GABY		1-4	0-1	0-0	0-1-1	4	2	0	2	0	1	21
	INGLE, GOLDEN		2-12	1-10	0-1	2-2-4	0	5	7	2	0	2	33
	Moore, Dusty		0-0	0-0	0-0	0-1-1	0	0	0	0	0	0	2
	KNIGHT, KENAN		0-1	0-1	0-0	1-0-1	0	0	1	0	0	0	7
	TEAM					3-0-3							
	TOTALS		21-52	8-29	12-18	9-5-14	11	62	15	9	0	9	200
	Рст.		.404	.276	.667								
^	DIDA ATLANTIC	(12	12 12	46 4 6									
	RIDA ATLANTIC ((13-				REBS	DE	TD		TO	Dν	ст	MTN
Ħ	PLAYER	`	FG	3р	́ FT	0-D-T	PF /	TP	A 2	T0	ВК	ST 1	MIN
#	PLAYER MARSHALL, FRED	F	FG 2-2	3 P	7FT 2-2	0-D-T 1-6-7	4	6	2	2	0	1	23
# 2 2	PLAYER MARSHALL, FRED WEBB, RODNEY	F F	FG 2-2 10-11	3P 0-0 4-5	7FT 2-2 0-0	0-D-T 1-6-7 3-6-9	4	6 24	2	2	0	1	23 34
‡ 2 2	PLAYER MARSHALL, FRED WEBB, RODNEY MOORE, LAMAR	F F G	2-2 10-11 1-2	3P 0-0 4-5 1-1	2-2 0-0 0-0	0-D-T 1-6-7 3-6-9 0-0-0	4 0 1	6 24 3	2 2 0	2 1 0	0 0	1 1 0	23 34 8
# 2 2 1	PLAYER MARSHALL, FRED WEBB, RODNEY MOORE, LAMAR YOUNG, QUINTON	F F G	2-2 10-11 1-2 4-6	3P 0-0 4-5 1-1 3-5	2-2 0-0 0-0 0-0	0-D-T 1-6-7 3-6-9 0-0-0 0-1-1	4 0 1 2	6 24 3 11	2 2 0 1	2 1 0 2	0 0 0 1	1 1 0 0	23 34 8 24
#	PLAYER MARSHALL, FRED WEBB, RODNEY MOORE, LAMAR YOUNG, QUINTON CREWS, BRENT	F F G	2-2 10-11 1-2 4-6 1-1	3P 0-0 4-5 1-1 3-5 0-0	2-2 0-0 0-0 0-0 0-0	0-D-T 1-6-7 3-6-9 0-0-0 0-1-1 0-1-1	4 0 1 2 5	6 24 3 11 2	2 2 0 1 6	2 1 0 2 6	0 0 0 1	1 1 0 0 1	23 34 8 24 22
# 2 2 1 0 0	PLAYER MARSHALL, FRED WEBB, RODNEY MOORE, LAMAR YOUNG, QUINTON CREWS, BRENT SIMMONS, DERRICK	F F G	FG 2-2 10-11 1-2 4-6 1-1 1-2	3P 0-0 4-5 1-1 3-5 0-0 0-0	FT 2-2 0-0 0-0 0-0 0-0 0-0	0-D-T 1-6-7 3-6-9 0-0-0 0-1-1 0-1-1 1-1-2	4 0 1 2 5 0	6 24 3 11 2 2	2 2 0 1 6 0	2 1 0 2 6 1	0 0 0 1 0	1 1 0 0 1	23 34 8 24 22 6
# 2 2 1 1 0 2	PLAYER MARSHALL, FRED WEBB, RODNEY MOORE, LAMAR YOUNG, QUINTON CREWS, BRENT SIMMONS, DERRICK RICE, DEANDRE	F F G	FG 2-2 10-11 1-2 4-6 1-1 1-2 2-4	3P 0-0 4-5 1-1 3-5 0-0 0-0 1-3	FT 2-2 0-0 0-0 0-0 0-0 0-0 0-0	0-D-T 1-6-7 3-6-9 0-0-0 0-1-1 0-1-1 1-1-2 0-2-2	4 0 1 2 5 0 2	6 24 3 11 2 2 5	2 2 0 1 6 0 2	2 1 0 2 6 1 1	0 0 0 1 0 0	1 1 0 0 1 0	23 34 8 24 22 6 18
# 2 2 1 1 0 2 3	PLAYER MARSHALL, FRED WEBB, RODNEY MOORE, LAMAR YOUNG, QUINTON CREWS, BRENT SIMMONS, DERRICK RICE, DEANDRE GREEN, KEVIN	F F G	FG 2-2 10-11 1-2 4-6 1-1 1-2 2-4 3-3	3P 0-0 4-5 1-1 3-5 0-0 0-0 1-3 3-3	FT 2-2 0-0 0-0 0-0 0-0 0-0 0-0 0-0 0-0	0-D-T 1-6-7 3-6-9 0-0-0 0-1-1 0-1-1 1-1-2 0-2-2 0-1-1	4 0 1 2 5 0 2 2	6 24 3 11 2 2 5	2 2 0 1 6 0 2 4	2 1 0 2 6 1 1	0 0 0 1 0 0 0	1 1 0 0 1 0 1	23 34 8 24 22 6 18 27
# 2 2 1 1 0 0 2 3 4	PLAYER MARSHALL, FRED WEBB, RODNEY MOORE, LAMAR YOUNG, QUINTON CREWS, BRENT SIMMONS, DERRICK RICE, DEANDRE GREEN, KEVIN ANDERSON, DAVID	F F G	FG 2-2 10-11 1-2 4-6 1-1 1-2 2-4 3-3 1-1	3P 0-0 4-5 1-1 3-5 0-0 0-0 1-3 3-3 0-0	FT 2-2 0-0 0-0 0-0 0-0 0-0 0-0 0-0 0-0 0-0	0-D-T 1-6-7 3-6-9 0-0-0 0-1-1 0-1-1 1-1-2 0-2-2 0-1-1 0-0-0	4 0 1 2 5 0 2 2 0	6 24 3 11 2 2 5 9	2 2 0 1 6 0 2 4	2 1 0 2 6 1 1 1	0 0 0 1 0 0 0 0	1 1 0 0 1 0 1 1 0	23 34 8 24 22 6 18 27 2
#2 2 1 1 0 0 2 3 4 5	PLAYER MARSHALL, FRED WEBB, RODNEY MOORE, LAMAR YOUNG, QUINTON CREWS, BRENT SIMMONS, DERRICK RICE, DEANDRE GREEN, KEVIN ANDERSON, DAVID GRAHAM, PAUL	F F G	2-2 10-11 1-2 4-6 1-1 1-2 2-4 3-3 1-1 1-4	3P 0-0 4-5 1-1 3-5 0-0 0-0 1-3 3-3 0-0 0-0	FT 2-2 0-0 0-0 0-0 0-0 0-0 0-0 2-2	0-D-T 1-6-7 3-6-9 0-0-0 0-1-1 0-1-1 1-1-2 0-2-2 0-1-1 0-0-0 1-3-4	4 0 1 2 5 0 2 2 0 0	6 24 3 11 2 2 5 9 2 4	2 2 0 1 6 0 2 4 0 7	2 1 0 2 6 1 1 1 2	0 0 0 1 0 0 0 0	1 1 0 0 1 0 1 1 0	23 34 8 24 22 6 18 27 2
#2 2 1 1 0 0 2 3 4 5	PLAYER MARSHALL, FRED WEBB, RODNEY MOORE, LAMAR YOUNG, QUINTON CREWS, BRENT SIMMONS, DERRICK RICE, DEANORE GREEN, KEVIN ANDERSON, DAVID GRAHAM, PAUL MONROE, CARLOS	F F G	FG 2-2 10-11 1-2 4-6 1-1 1-2 2-4 3-3 1-1	3P 0-0 4-5 1-1 3-5 0-0 0-0 1-3 3-3 0-0	FT 2-2 0-0 0-0 0-0 0-0 0-0 0-0 0-0 0-0 0-0	0-D-T 1-6-7 3-6-9 0-0-0 0-1-1 0-1-1 1-1-2 0-2-2 0-1-1 0-0-0 1-3-4 3-3-6	4 0 1 2 5 0 2 2 0	6 24 3 11 2 2 5 9	2 2 0 1 6 0 2 4	2 1 0 2 6 1 1 1 2 2	0 0 0 1 0 0 0 0	1 1 0 0 1 0 1 1 0	23 34 24 22 6 18 27 2
# 2211002345	PLAYER MARSHALL, FRED WEBB, RODNEY MOORE, LAMAR YOUNG, QUINTON CREWS, BRENT SIMMONS, DERRICK RICE, DEANDRE GREEN, KEVIN ANDERSON, DAVID GRAHAM, PAUL MONROE, CARLOS TEAM	F F G	2-2 10-11 1-2 4-6 1-1 1-2 2-4 3-3 1-1 1-4 6-10	3P 0-0 4-5 1-1 3-5 0-0 0-0 1-3 3-3 0-0 0-0 0-0	2-2 0-0 0-0 0-0 0-0 0-0 0-0 0-0 0-0 2-2 1-1	0-D-T 1-6-7 3-6-9 0-0-0 0-1-1 0-1-1 1-1-2 0-2-2 0-1-1 0-0-0 1-3-4 3-3-6 0-2-2	4 0 1 2 5 0 2 2 0 0 2	6 24 3 11 2 2 5 9 2 4	2 2 0 1 6 0 2 4 0 7	2 1 0 2 6 1 1 1 2 2 2	0 0 0 1 0 0 0 0 0	1 1 0 0 1 0 1 1 0 0	23 34 8 24 22 6 18 27 2 19
## 12 22 1 21 30 00 2 3 24 25	PLAYER MARSHALL, FRED WEBB, RODNEY MOORE, LAMAR YOUNG, QUINTON CREWS, BRENT SIMMONS, DERRICK RICE, DEANORE GREEN, KEVIN ANDERSON, DAVID GRAHAM, PAUL MONROE, CARLOS	F F G	2-2 10-11 1-2 4-6 1-1 1-2 2-4 3-3 1-1 1-4	3P 0-0 4-5 1-1 3-5 0-0 0-0 1-3 3-3 0-0 0-0	FT 2-2 0-0 0-0 0-0 0-0 0-0 0-0 2-2	0-D-T 1-6-7 3-6-9 0-0-0 0-1-1 0-1-1 1-1-2 0-2-2 0-1-1 0-0-0 1-3-4 3-3-6	4 0 1 2 5 0 2 2 0 0	6 24 3 11 2 2 5 9 2 4	2 2 0 1 6 0 2 4 0 7		2 1 0 2 6 1 1 1 2 2 2	2 0 1 0 0 0 2 1 6 0 1 0 1 0 1 0 2 0 2 1	2 0 1 1 0 1 0 0 0 2 1 0 6 0 1 1 0 0 1 0 1 1 0 1 1 0 0 2 0 0 2 2 0 0 2 1 0

GAME 26: FAU 74, North Florida 53

TOTAL

62 81

1st 2nd

38 24 45 36

February 23, 2006 || UNF Arena || Jacksonville, FL

LORIDA ATLANTIC (## Player		FG	3р	FT	REBS O-D-T	PF	TP	Α	то	вк	ST	MI
12 Marshall, Fred	F	1-3	0-0	0-0	3-3-6	3	2	2	1	0	1	2
22 WEBB, RODNEY	F	4-9	1-2	2-2	3-3-6	2	11	0	1	1	2	2
2 RICE, DEANDRE	G	4-12	3-8	2-2	0-5-5	1	13	1	0	0	1	3
3 GREEN, KEVIN	G	5-8	4-7	0-0	0-0-0	3	14	1	2	0	2	2
30 CREWS, BRENT	6	2-2	0-0	0-0	0-0-0	2	4	4	2	0	3	3
OO SIMMONS, DERRICK	u	2-3	0-0	0-0	1-0-1	1	4	0	0	0	1	1
D1 Moore, Lamar		0-0	0-0	0-0	0-0-0	0	0	0	1	0	0	1
21 YOUNG, QUINTON		2-3	1-2	0-0	0-0-0	0	5	1	0	0	0	1
24 Anderson, David		0-0	0-0	0-0	0-0-0	0	0	0	0	0	0	1
25 GRAHAM, PAUL		3-8	1-2	0-0	0-0-0	2	7	2	0	0	2	1
32 Monroe, Carlos		6-12	0-0	2-2	3-1-4	2	14	3	1	0	0	2
TFAM		0-12	0-0	2-2	0-1-1	_	14	,	1	U	U	-
TOTALS		29-60	10-21	6-7	10-14-24	16	74	14	8	1	12	20
Pct.		.483	.476	.857	10-14-24	10	74	14	٥	1	12	20
	22, :				REBS							
# PLAYER		FG	3p	FT	0-D-T	PF	TP	A	то	ВК	ST	M
## PLAYER 23 WILLIAMS, RASHAD	F	FG 6-10	3 P	5-8	0-D-T 2-5-7	2	17	3	4	0	0	3
# PLAYER 23 WILLIAMS, RASHAD 30 LARCOHE, ALAIN	F F	FG 6-10 6-10	З Р 0-0 1-2	5-8 4-4	0-D-T 2-5-7 5-5-10	2	17 17	3 0	4 8	0	0	3
## PLAYER 23 WILLIAMS, RASHAD 30 LARCOHE, ALAIN 40 ASHWELL, DAVID	F F C	6-10 6-10 2-7	3P 0-0 1-2 0-0	5-8 4-4 0-0	0-D-T 2-5-7 5-5-10 2-5-7	2 2 1	17 17 4	3 0 3	4 8 3	0 2 1	0 1 2	3 3
# PLAYER 23 WILLIAMS, RASHAD 30 LARCOHE, ALAIN 40 ASHWELL, DAVID 4 DIDION, RILEY	F F	6-10 6-10 2-7 0-3	3P 0-0 1-2 0-0 0-1	5-8 4-4 0-0 4-5	0-D-T 2-5-7 5-5-10 2-5-7 0-2-2	2 2 1 4	17 17 4 4	3 0 3 1	4 8 3 0	0 2 1 0	0 1 2 0	3 3 2
## PLAYER 23 WILLIAMS, RASHAD 30 LARCOHE, ALAIN 40 ASHWELL, DAVID 4 DIDION, RILEY L3 TIMBERLAKE, CHRIS	F F C	6-10 6-10 2-7 0-3 4-9	3P 0-0 1-2 0-0 0-1 1-5	5-8 4-4 0-0 4-5 0-0	0-D-T 2-5-7 5-5-10 2-5-7 0-2-2 1-2-3	2 2 1 4 0	17 17 4 4 9	3 0 3 1 2	4 8 3 0 5	0 2 1 0	0 1 2 0 1	3 3 2
## PLAYER 23 WILLIAMS, RASHAD 30 LARCOHE, ALAIN 40 ASHWELL, DAVID 4 DIDION, RILEY 13 TIMBERLAKE, CHRIS 3 GIBSON, IAN	F F C G	FG 6-10 6-10 2-7 0-3 4-9 1-1	3P 0-0 1-2 0-0 0-1 1-5 0-0	5-8 4-4 0-0 4-5 0-0 0-0	0-D-T 2-5-7 5-5-10 2-5-7 0-2-2 1-2-3 0-0-0	2 2 1 4 0	17 17 4 4 9 2	3 0 3 1 2 0	4 8 3 0 5	0 2 1 0 0	0 1 2 0 1 0	3 3 2 4
## PLAYER 23 WILLIAMS, RASHAD 30 LARCOHE, ALAIN 40 ASHWELL, DAVID 4 DIDION, RILEY 13 TIMBERLAKE, CHRIS 3 GIBSON, IAN 15 RILEY, CORTEZ	F F C G	FG 6-10 6-10 2-7 0-3 4-9 1-1 0-0	3P 0-0 1-2 0-0 0-1 1-5 0-0 0-0	5-8 4-4 0-0 4-5 0-0 0-0	0-D-T 2-5-7 5-5-10 2-5-7 0-2-2 1-2-3 0-0-0 0-1-1	2 2 1 4 0 0	17 17 4 4 9 2 0	3 0 3 1 2 0 0	4 8 3 0 5 1 0	0 2 1 0 0 0	0 1 2 0 1 0	3 3 2 4
## PLAYER 23 WILLIAMS, RASHAD 30 LARCOHE, ALAIN 40 ASHWELL, DAVID 4 DIDION, RILEY 13 TIMBERLAKE, CHRIS 3 GIBSON, IAN 15 RILEY, CORTEZ 32 DAUGHTERY, RYAN	F F C G	FG 6-10 6-10 2-7 0-3 4-9 1-1 0-0 0-2	3P 0-0 1-2 0-0 0-1 1-5 0-0 0-0 0-2	5-8 4-4 0-0 4-5 0-0 0-0 0-0	0-D-T 2-5-7 5-5-10 2-5-7 0-2-2 1-2-3 0-0-0 0-1-1 0-1-1	2 2 1 4 0 0 0 3	17 17 4 4 9 2 0	3 0 3 1 2 0 0	4 8 3 0 5 1 0	0 2 1 0 0 0 0	0 1 2 0 1 0 0	3 3 2 4
## PLAYER 23 WILLIAMS, RASHAD 30 LARCOHE, ALAIN 40 ASHWELL, DAVID 4 DIDION, RILEY 13 TIMBERLAKE, CHRIS 3 GIBSON, IAN 15 RILEY, CORTEZ 22 DAUGHTERY, RYAN 34 CARUTHERS, AARON	F F C G	FG 6-10 6-10 2-7 0-3 4-9 1-1 0-0	3P 0-0 1-2 0-0 0-1 1-5 0-0 0-0	5-8 4-4 0-0 4-5 0-0 0-0	0-D-T 2-5-7 5-5-10 2-5-7 0-2-2 1-2-3 0-0-0 0-1-1 0-1-1 0-0-0	2 2 1 4 0 0	17 17 4 4 9 2 0	3 0 3 1 2 0	4 8 3 0 5 1 0	0 2 1 0 0 0	0 1 2 0 1 0	3 3 2 4
## PLAYER 23 WILLIAMS, RASHAD 30 LARCOHE, ALAIN 40 ASHWELL, DAVID 4 DIJOON, RILEY 13 TIMBERLAKE, CHRIS 3 GIBSON, IAN 15 RILEY, CORTEZ 22 DAUGHTERY, RYAN 34 CARUTHERS, AARON TEAM	F F C G	FG 6-10 6-10 2-7 0-3 4-9 1-1 0-0 0-2 0-1	3P 0-0 1-2 0-0 0-1 1-5 0-0 0-0 0-2 0-0	5-8 4-4 0-0 4-5 0-0 0-0 0-0 0-0	0-b-T 2-5-7 5-5-10 2-5-7 0-2-2 1-2-3 0-0-0 0-1-1 0-1-1 0-0-0 2-1-3	2 2 1 4 0 0 0 3 1	17 17 4 4 9 2 0 0	3 0 3 1 2 0 0 1	4 8 3 0 5 1 0 1	0 2 1 0 0 0 0 0	0 1 2 0 1 0 0 0	3 3 3 2 4 0
## Player 23 Williams, Rashad 40 Ashwell, David 4 Diddon, Riley 13 Timberlake, Chris 3 Gibson, Ian 15 Riley, Correz 22 Daughtery, Ryan 34 Caruthers, Aaron Team Totals	F F C G	FG 6-10 6-10 2-7 0-3 4-9 1-1 0-0 0-2 0-1	3P 0-0 1-2 0-0 0-1 1-5 0-0 0-0 0-2 0-0	5-8 4-4 0-0 4-5 0-0 0-0 0-0 0-0 0-0	0-b-T 2-5-7 5-5-10 2-5-7 0-2-2 1-2-3 0-0-0 0-1-1 0-1-1 0-0-0 2-1-3	2 2 1 4 0 0 0 3	17 17 4 4 9 2 0	3 0 3 1 2 0 0	4 8 3 0 5 1 0	0 2 1 0 0 0 0	0 1 2 0 1 0 0 0	3 3 3 2 4
## PLAYER 33 WILLIAMS, RASHAD 50 LARCOHE, ALAIN 60 ASHWELL, DAVID 4 DIDION, RILEY 13 TIMBERLAKE, CHRIS 3 GIBSON, IAN 15 RILEY, CORTEZ 22 DAUGHTERY, RYAN 44 CARUTHERS, AARON TEAM	F F C G	FG 6-10 6-10 2-7 0-3 4-9 1-1 0-0 0-2 0-1	3P 0-0 1-2 0-0 0-1 1-5 0-0 0-0 0-2 0-0	5-8 4-4 0-0 4-5 0-0 0-0 0-0 0-0	0-b-T 2-5-7 5-5-10 2-5-7 0-2-2 1-2-3 0-0-0 0-1-1 0-1-1 0-0-0 2-1-3	2 2 1 4 0 0 0 3 1	17 17 4 4 9 2 0 0	3 0 3 1 2 0 0 1	4 8 3 0 5 1 0 1	0 2 1 0 0 0 0 0	0 1 2 0 1 0 0 0	3 3 2 4 0
## PLAYER 23 WILLIAMS, RASHAD 30 LARCOHE, ALAIN 40 ASHWELL, DAVID 4 DIDION, RILEY 13 TIMBERLAKE, CHRIS 3 GIBSON, IAN 15 RILEY, CORTEZ 22 DAUGHTERY, RYAN 34 CARUITHERS, AARON TEAM TOTALS PCT.	F F C G	6-10 6-10 2-7 0-3 4-9 1-1 0-0 0-2 0-1 19-43	3P 0-0 1-2 0-0 0-1 1-5 0-0 0-0 0-2 0-0	5-8 4-4 0-0 4-5 0-0 0-0 0-0 0-0 0-0	0-b-T 2-5-7 5-5-10 2-5-7 0-2-2 1-2-3 0-0-0 0-1-1 0-1-1 0-0-0 2-1-3	2 2 1 4 0 0 0 3 1	17 17 4 4 9 2 0 0	3 0 3 1 2 0 0 1	4 8 3 0 5 1 0 1	0 2 1 0 0 0 0 0	0 1 2 0 1 0 0 0	3 3 2 4 0
13 TIMBERLAKE, CHRIS 3 GIBSON, IAN 15 RILEY, CORTEZ 32 DAUGHTERY, RYAN 34 CARUTHERS, AARON TEAM TOTALS	F F C G	6-10 6-10 2-7 0-3 4-9 1-1 0-0 0-2 0-1 19-43	3P 0-0 1-2 0-0 0-1 1-5 0-0 0-2 0-0 2-10 .200	5-8 4-4 0-0 4-5 0-0 0-0 0-0 0-0 13-17	0-b-T 2-5-7 5-5-10 2-5-7 0-2-2 1-2-3 0-0-0 0-1-1 0-1-1 0-0-0 2-1-3	2 2 1 4 0 0 0 3 1	17 17 4 4 9 2 0 0	3 0 3 1 2 0 0 1	4 8 3 0 5 1 0 1	0 2 1 0 0 0 0 0	0 1 2 0 1 0 0 0	3 3 3 2 4 0

GAME 27: FAU 85, Jacksonville 76

February 25, 2006 || Swisher Gym || Jacksonville, FL

FLORIDA ATLANTIC	(15-	12, 14	-6 A-Su	N)	REBS							
## PLAYER	`	FG	3P	FT	0-D-T	PF	TP	Α	TO	ВК	ST	MIN
2 RICE, DEANDRE	*	2-13	0-8	6-6	1-0-1	1	10	0	1	0	1	28
3 GREEN, KEVIN	*	2-4	2-4	0-0	0-3-3	3	6	1	3	0	0	17
12 MARSHALL, FRED	*	1-2	0-0	4-6	2-10-12	4	6	1	1	1	0	28
22 WEBB, RODNEY	*	8-12	2-5	2-2	3-2-5	2	20	0	1	1	1	33
30 CREWS, BRENT	*	4-6	0-1	0-0	0-3-3	1	8	9	4	2	2	33
00 SIMMONS, DERRICK		0-1	0-0	0-0	0-0-0	0	0	0	0	0	0	5
21 YOUNG, QUINTON		4-6	4-5	2-2	1-1-2	0	14	3	0	0	1	20
24 ANDERSON, DAVID		1-3	1-3	0-0	0-3-3	1	3	1	0	1	1	6
25 GRAHAM, PAUL		3-5	1-2	0-0	1-0-1	1	7	5	1	0	0	18
32 MONROE, CARLOS		5-8	0-0	1-3	3-0-3	3	11	0	2	1	1	12
TEAM					0-1-1							
TOTALS		30-60	10-28	15-19	11-23-34	16	85	20	13	6	7	200
Рст.		.500	.357	.789								
JACKSONVILLE (1-2	6, 1	-19 A-	Sun)		REBS							
## PLAYER		FG	З́Р	FT	0-D-T	PF	TP	Α	TO	BK	ST	MIN
42 COOL, ANTONIO	F	5-15	3-9	0-0	0-4-4	2	13	3	2	0	0	35
45 ALLEN, MARCUS	F	9-14	0-0	3-3	4-1-5	5	21	0	2	1	0	34
12 VRCELJ, LJUBISA	C	2-8	0-1	0-0	3-3-6	3	4	1	2	2	2	27
10 KAMPFE, MATT	G	1-3	1-3	4-4	2-3-5	2	7	0	3	0	0	20
11 CONERLY, AUBREY	G	8-16	1-3	2-5	1-5-6	2	19	4	3	1	1	34
1 FINE, DAVID		4-5	0-0	0-2	2-1-3	1	8	5	1	0	1	17
21 OKONMA, PHILLIP		1-2	0-0	0-1	0-1-1	1	2	0	1	1	0	12
22 NEWMAN, JOSEPH		0-0	0-0	0-0	0-1-1	0	0	1	1	0	0	8
33 JEFFERSON, EVAN		0-3	0-0	2-2	2-2-4	1	2	1	2	0	0	13
TEAM					1-1-2							
TOTALS				11-17	15-22-37	17	76	15	17	5	4	200
IUIALS		30-66	5-16	11-1/	15-22-57	1,	, ,	13	-,	,	•	
Pct.		.455	.313	.647	15-22-37	1,	, ,	13		,	·	
Рст.					15-22-37		,,	13		,	·	
		.455	.313	.647	15-22-37	1,	,,	13	-,	,		

GAME 28: #6 Stetson 54, #3 FAU 44

March 2, 2006 || Memorial Center || Johnson City, TN

STETSON (14-17)					REBS							
## PLAYER		FG	3 p	FT	0-D-T	PF	TP	Α	TO	BK	ST	MIN
4 HOLLINGSWORTH, K	F	2-7	0-1	0-1	3-2-5	0	4	3	0	0	0	26
42 Kickingstallionsims	C	1-1	0-0	0-0	0-2-2	1	2	0	0	0	0	9
1 McMillen, Gabe	G	2-4	1-1	1-2	0-2-2	2	6	1	7	0	1	34
2 GORDON, E.J.	G	5-12	0-1	4-7	0-9-9	1	14	2	2	0	3	34
3 REGISTER, ANTHONY	G	7-12	2-3	4-4	1-7-8	0	20	1	2	0	0	37
14 BLAIR, GARFIELD		1-3	0-1	0-0	0-1-1	1	2	1	0	0	0	14
21 DIAZ, ERIC		2-2	0-0	0-2	0-3-3	4	4	0	0	1	0	20
31 THOMAS, KRIS		1-2	0-1	0-0	0-1-1	0	2	0	1	0	1	8
44 HIRST, J.J.		0-0	0-0	0-0	1-1-2	3	0	1	1	0	1	18
TEAM									1			
TOTALS		21-43	3-8	9-16	5-28-33	12	54	9	14	1	6	200
Рст.		.488	.375	.563								
FLORIDA ATLANTIC (15-1	L3) (4		N)	REBS							
## PLAYER		FG	3Р	FT	0-D-T	PF	TP	Α	TO	BK	ST	MIN
12 Marshall, Fred	F	1-2	0-0	3-5	2-5-7	1	5	1	1	1	2	27
22 WEBB, RODNEY	F F	3-8	2-4	1-2	4-7-11	3	9	0	2	1	1	29
22 WEBB, RODNEY 2 RICE, DEANDRE		3-8 6-20	2-4 1-8	1-2 0-0	4-7-11 0-0-0	3	9 13	0	2	1	1	29 29
22 WEBB, RODNEY 2 RICE, DEANDRE 3 GREEN, KEVIN	F	3-8 6-20 2-7	2-4 1-8 2-7	1-2 0-0 0-0	4-7-11 0-0-0 0-0-0	3 3 2	9	0	2 5 1	1 1 0	1 1 2	29 29 26
22 WEBB, RODNEY 2 RICE, DEANDRE 3 GREEN, KEVIN 30 CREWS, BRENT	F G	3-8 6-20 2-7 2-5	2-4 1-8 2-7 0-1	1-2 0-0 0-0 0-0	4-7-11 0-0-0 0-0-0 1-1-2	3 3 2 3	9 13 6 4	0 1 0 0	2 5 1 3	1 1 0 0	1 1 2 2	29 29 26 26
22 WEBB, RODNEY 2 RICE, DEANDRE 3 GREEN, KEVIN	F G G	3-8 6-20 2-7	2-4 1-8 2-7	1-2 0-0 0-0	4-7-11 0-0-0 0-0-0	3 2 3 2	9 13 6 4 0	0 1 0	2 5 1	1 1 0	1 1 2	29 29 26 26 12
22 WEBB, RODNEY 2 RICE, DEANDRE 3 GREEN, KEVIN 30 CREWS, BRENT	F G G	3-8 6-20 2-7 2-5	2-4 1-8 2-7 0-1 0-0 0-3	1-2 0-0 0-0 0-0	4-7-11 0-0-0 0-0-0 1-1-2	3 2 3 2 1	9 13 6 4 0 2	0 1 0 0 0	2 5 1 3 0	1 1 0 0 0	1 1 2 2	29 29 26 26 12 19
22 WEBB, RODNEY 2 RICE, DEANDRE 3 GREEN, KEVIN 30 CREWS, BENT 00 SIMMONS, DERRICK 21 YOUNG, QUINTON 25 GRAHAM, PAUL	F G G	3-8 6-20 2-7 2-5 0-1	2-4 1-8 2-7 0-1 0-0 0-3 1-2	1-2 0-0 0-0 0-0 0-0 0-0 1-2	4-7-11 0-0-0 0-0-0 1-1-2 1-2-3 1-1-2 0-1-1	3 2 3 2 1 2	9 13 6 4 0 2 4	0 1 0 0 0 1 1	2 5 1 3 0 1	1 1 0 0 0 0	1 1 2 2 0 1	29 29 26 26 12 19 16
22 WEBB, RODNEY 2 RICE, DEANDRE 3 GREEN, KEVIN 30 CREWS, BRENT 00 SIMMONS, DERRICK 21 YOUNG, QUINTON	F G G	3-8 6-20 2-7 2-5 0-1 1-4	2-4 1-8 2-7 0-1 0-0 0-3	1-2 0-0 0-0 0-0 0-0 0-0	4-7-11 0-0-0 0-0-0 1-1-2 1-2-3 1-1-2	3 2 3 2 1	9 13 6 4 0 2	0 1 0 0 0	2 5 1 3 0	1 1 0 0 0	1 1 2 2 0 1	29 29 26 26 12 19
22 WEBB, RODNEY 2 RICE, DEANDRE 3 GREEN, KEVIN 30 CREWS, BENT 00 SIMMONS, DERRICK 21 YOUNG, QUINTON 25 GRAHAM, PAUL	F G G	3-8 6-20 2-7 2-5 0-1 1-4 1-6 0-1	2-4 1-8 2-7 0-1 0-0 0-3 1-2 0-0	1-2 0-0 0-0 0-0 0-0 0-0 1-2 1-2	4-7-11 0-0-0 0-0-0 1-1-2 1-2-3 1-1-2 0-1-1 0-1-1 4-3-7	3 2 3 2 1 2	9 13 6 4 0 2 4	0 1 0 0 0 1 1	2 5 1 3 0 1	1 1 0 0 0 0 0	1 1 2 2 0 1 0	29 29 26 26 12 19 16 16
22 WEBB, RODNEY 2 RICE, DEANDRE 3 GREEN, KEVIN 30 CREWS, BRENT 00 SIMMONS, DERRICK 21 YOUNG, QUINTON 25 GRAHAM, PAUL 32 MONROE, CARLOS TEAM TOTALS	F G G	3-8 6-20 2-7 2-5 0-1 1-4 1-6 0-1	2-4 1-8 2-7 0-1 0-0 0-3 1-2 0-0	1-2 0-0 0-0 0-0 0-0 0-0 1-2 1-2	4-7-11 0-0-0 0-0-0 1-1-2 1-2-3 1-1-2 0-1-1 0-1-1	3 2 3 2 1 2	9 13 6 4 0 2 4	0 1 0 0 0 1 1	2 5 1 3 0 1	1 1 0 0 0 0	1 1 2 2 0 1 0	29 29 26 26 12 19 16
22 WEBB, RODNEY 2 RICE, DEANORE 3 GREEN, KEVIN 30 CREWS, BRENT 00 SIMMONS, DERRICK 21 YOUNG, QUINTON 25 GRAHAM, PAUL 32 MONROE, CARLOS TEAM	F G G	3-8 6-20 2-7 2-5 0-1 1-4 1-6 0-1	2-4 1-8 2-7 0-1 0-0 0-3 1-2 0-0	1-2 0-0 0-0 0-0 0-0 0-0 1-2 1-2	4-7-11 0-0-0 0-0-0 1-1-2 1-2-3 1-1-2 0-1-1 0-1-1 4-3-7	3 2 3 2 1 2 0	9 13 6 4 0 2 4 1	0 1 0 0 0 1 1	2 5 1 3 0 1 1 0	1 1 0 0 0 0 0	1 1 2 2 0 1 0	29 29 26 26 12 19 16 16
22 WEBB, RODNEY 2 RICE, DEANORE 3 GREEN, KEVIN 30 CREWS, BRENT 00 SIMMONS, DERRICK 21 YOUNG, QUINTON 25 GRAHAM, PAUL 32 MONROE, CARLOS TEAM TOTALS PCT.	F G G	3-8 6-20 2-7 2-5 0-1 1-4 1-6 0-1 16-54	2-4 1-8 2-7 0-1 0-0 0-3 1-2 0-0 6-25	1-2 0-0 0-0 0-0 0-0 1-2 1-2 6-11	4-7-11 0-0-0 0-0-0 1-1-2 1-2-3 1-1-2 0-1-1 0-1-1 4-3-7	3 2 3 2 1 2 0	9 13 6 4 0 2 4 1	0 1 0 0 0 1 1	2 5 1 3 0 1 1 0	1 1 0 0 0 0 0	1 1 2 2 0 1 0	29 29 26 26 12 19 16 16
22 WEBB, RODNEY 2 RICE, DEANORE 3 GREEN, KEVIN 30 CREWS, BRENT 00 SIMMONS, DERRICK 21 YOUNG, QUINTON 25 GRAHAM, PAUL 32 MONROE, CARLOS TEAM TOTALS PCT. SCORE BY PERIODS	F G G	3-8 6-20 2-7 2-5 0-1 1-4 1-6 0-1 16-54 .296	2-4 1-8 2-7 0-1 0-0 0-3 1-2 0-0 6-25 .240	1-2 0-0 0-0 0-0 0-0 0-0 1-2 1-2 6-11 .545	4-7-11 0-0-0 0-0-0 1-1-2 1-2-3 1-1-2 0-1-1 0-1-1 4-3-7	3 2 3 2 1 2 0	9 13 6 4 0 2 4 1	0 1 0 0 0 1 1	2 5 1 3 0 1 1 0	1 1 0 0 0 0 0	1 1 2 2 0 1 0	29 29 26 26 12 19 16 16
22 WEBB, RODNEY 2 RICE, DEANORE 3 GREEN, KEVIN 30 CREWS, BRENT 00 SIMMONS, DERRICK 21 YOUNG, QUINTON 25 GRAHAM, PAUL 32 MONROE, CARLOS TEAM TOTALS PCT. SCORE BY PERIODS STETSON	F G G	3-8 6-20 2-7 2-5 0-1 1-4 1-6 0-1 16-54 .296	2-4 1-8 2-7 0-1 0-0 0-3 1-2 0-0 6-25 .240	1-2 0-0 0-0 0-0 0-0 0-0 1-2 1-2 6-11 .545	4-7-11 0-0-0 0-0-0 1-1-2 1-2-3 1-1-2 0-1-1 0-1-1 4-3-7	3 2 3 2 1 2 0	9 13 6 4 0 2 4 1	0 1 0 0 0 1 1	2 5 1 3 0 1 1 0	1 1 0 0 0 0 0	1 1 2 2 0 1 0	29 29 26 26 12 19 16 16
22 WEBB, RODNEY 2 RICE, DEANORE 3 GREEN, KEVIN 30 CREWS, BRENT 00 SIMMONS, DERRICK 21 YOUNG, QUINTON 25 GRAHAM, PAUL 32 MONROE, CARLOS TEAM TOTALS PCT. SCORE BY PERIODS	F G G	3-8 6-20 2-7 2-5 0-1 1-4 1-6 0-1 16-54 .296	2-4 1-8 2-7 0-1 0-0 0-3 1-2 0-0 6-25 .240	1-2 0-0 0-0 0-0 0-0 0-0 1-2 1-2 6-11 .545	4-7-11 0-0-0 0-0-0 1-1-2 1-2-3 1-1-2 0-1-1 0-1-1 4-3-7	3 2 3 2 1 2 0	9 13 6 4 0 2 4 1	0 1 0 0 0 1 1	2 5 1 3 0 1 1 0	1 1 0 0 0 0 0	1 1 2 2 0 1 0	29 29 26 26 12 19 16 16

SCORE BY PERIODS

KENNESAW STATE FLORIDA ATLANTIC

ALL-TIME RESULTS

FLORIDA ATLANTIC BASKETBALL 2006-07

1988-89 (9-19)

Date	Opponent	L	PF	PA	W/L
11/18/88	Palm Beach Atlantic	Н	111	62	W
11/19/88	Florida Memorial	Н	90	96	L
11/25/88	Palm Beach Atlantic %	Н	91	51	W
11/26/88	USC-Spartanburg %	Н	66	76	L
11/29/88	St. Thomas (FL)	Α	83	99	L
12/02/88	Florida Tech #	N	72	90	L
12/03/88	St. Leo #	N	58	104	L
12/09/88	Savannah State \$	N	62	79	L
12/10/88	Edward Waters \$	N	74	77	L
12/13/88	Barry	Α	69	77	L
12/16/88	Eastern Montana	Α	68	88	L
12/17/88	Eastern Montana	Α	69	103	L
01/02/89	Lowell	Н	70	76	L
01/05/89	New Hampshire	Н	70	86	L
01/07/89	UNC-Greensboro	Н	78	86	L
01/09/89	Concordia (NY)	Н	97	70	W
01/16/89	Florida Tech	Н	62	67	L
01/23/89	Nova Southeastern	Α	86	79	W
01/25/89	St. Thomas (FL)	Н	76	74	W
01/30/89	Barry	Н	82	77	W
02/04/89	Flagler	Α	73	96	L
02/06/89	Florida Tech	Α	79	99	L
02/11/89	Tampa	Α	97	107	L
02/14/89	Miami	Α	74	79	L
02/17/89	Flagler	Н	105	80	W
02/21/89	Nova Southeastern (OT)	Н	94	89	W
02/23/89	Florida Memorial	Α	92	108	L
02/25/89	Webber	Н	110	77	W

%FAU Turkey Shootout (Boca Raton, FL) #Armstrong State Invitational (Savannah, GA) \$Corning Invitational (Tallahassee, FL)

1989-90 (21-7)

Date	Opponent	L	PF	PA	W/L
11/18/89	Embry-Riddle	Н	85	44	W
11/20/89	St. Leo	Н	97	76	W
11/22/89	Armstrong State	Н	58	59	L
11/27/89	Trinity Baptist	Н	101	72	W
11/30/89	Florida Memorial	Н	65	55	W
12/05/89	Southeastern College	Н	98	55	W
12/11/89	Barry (OT)	Н	70	63	W
12/16/89	Fort Valley State	Н	85	81	W
12/19/89	Pace #	N	72	71	W
12/20/89	Kentucky State #	N	75	73	W
12/30/89	Rosary	Н	107	91	W
12/31/89	USC-Spartanburg	Н	68	70	L
01/02/90	Merrimack	Н	90	81	W
01/04/90	Augustana (IL)	Н	66	58	W
01/06/90	Concordia (NY)	Н	107	89	W
01/08/90	Methodist	Н	93	90	W
01/11/90	Mercy	Н	86	76	W
01/13/90	Florida Tech	Н	77	80	L
01/16/90	Webber	Н	107	92	W
01/20/90	Buffalo	Н	77	65	W
01/26/90	Florida Tech	Α	61	75	L
01/29/90	Barry	Α	72	74	L
02/15/90	Armstrong State	Α	67	81	L
02/17/90	USC-Spartanburg	Α	43	73	L
02/21/90	Nova Southeastern	Н	73	62	W
02/24/90	St. Leo	Α	76	69	W
02/26/90	SIU-Edwardsville	Н	94	89	W
03/02/90	Palm Beach Atlantic	Н	90	72	W

#UNC-Greensboro Tournament (Greensboro, NC)

1990-91 (17-10)

Date	Opponent	L	PF	PA	W/L
11/16/90	Florida Memorial	Н	96	93	W
11/19/90	St. Leo	Н	89	76	W
11/21/90	Queens College	Н	65	67	L
11/28/90	Florida Tech	Н	89	102	L
12/01/90	Palm Beach Atlantic	Н	94	57	W
12/06/90	Barry	Α	92	70	W
12/08/90	Armstrong State	Н	81	93	L
12/13/90	Nova Southeastern	Н	93	72	W
12/15/90	Florida Tech	Α	77	90	L
12/18/90	American (DC)	Α	72	80	L
12/20/90	Florida International %	Α	79	77	W
12/21/90	Clemson %	N	89	99	L
12/28/90	UW-0shkosh #	Н	82	73	L
12/29/90	Shepherd #	Н	94	98	L
01/03/91	Southern Maine	Н	80	78	W
01/05/91	St. Anselm	Н	77	65	W
01/08/91	Quincy	Н	76	69	W
01/10/91	Mercy	Н	56	43	W
01/17/91	Adelphi	Н	86	78	W
01/22/91	Nova Southeastern	Α	105	54	W
01/29/91	St. Thomas (FL)	Н	78	76	W
02/02/91	Tampa	Α	74	92	L
02/09/91	St. Leo	Α	82	68	W
02/13/91	Armstrong State	Α	78	76	W
02/15/91	Valdosta State	Α	78	95	L
02/18/91	Barry	Α	67	62	W
02/23/91	District of Columbia	Н	103	82	W

%FIU Classic (Miami, FL) #FAU Shootout (Boca Raton, FL)

1991-92 (15-13)

Date	Opponent	L	PF	PA	W/L	
11/23/91	Palm Beach Atlantic	Н	70	32	W	
11/25/91	Miami	Α	53	83	L	
11/26/91	Nova Southeastern	Н	75	71	W	
12/04/91	Barry	Н	85	82	W	
12/06/91	Florida A&M %	N	69	80	L	
12/07/91	Southern %	N	92	118	L	
12/10/91	Nova Southeastern	Α	65	59	W	
12/14/91	Morris Brown #	Н	94	93	W	
12/15/91	Winston-Salem(OT) #	Н	87	85	W	
12/17/91	Hannibal-LaGrange	Н	94	59	W	
12/19/91	Barry	Α	59	85	L	
01/02/92	Rensselaer Tech \$	Н	68	63	W	
01/04/92	Pace \$	Н	52	65	L	
01/09/92	Florida Tech	Н	58	71	L	
01/14/92	St. Leo	Α	78	80	L	
01/25/92	College of Charleston	Α	65	77	L	
01/28/92	Florida Memorial	Н	77	66	W	
02/04/92	St. Thomas (FL)	Н	69	77	L	
02/05/92	Florida Tech	Α	69	87	L	
02/08/92	Central State	Н	71	82	L	
02/10/92	Florida International	Α	59	79	L	
02/15/92	Texas-Pan American	Α	66	67	W+	
02/18/92	Tampa	Н	87	81	W	
02/20/92	Central Wesleyan	Α	68	64	W	
02/22/92	Queens College	Α	70	89	L	
03/01/92	St. Leo	Н	99	91	W	
03/03/92	Tampa	Н	69	68	W	
03/07/92	District of Columbia	Н	74	71	W	

%Capitol City Classic (Tallahassee, FL) #FAU Heritage Bowl Tournament (Boca Raton, FL) \$FAU Holiday Tournament (Boca Raton, FL) +FAU later awarded victory by forfeit

1992-93 (3-25)

Date	Opponent	L	PF	PA	W/L
12/01/92	St. Thomas (FL)	Н	60	64	L
12/05/92	Barry	Н	80	82	L
12/08/92	Central Florida	Α	62	79	L
12/12/92	Florida Tech	Н	74	85	L
12/13/92	Nova Southeastern	Н	87	74	W
12/15/92	Mankato State	Н	59	76	L
12/19/92	Miami	Α	61	84	L
12/26/92	USC ~	N	56	82	L
12/28/92	Iona %	Α	72	88	L
12/29/92	Akron %	N	40	60	L
01/04/93	Bradley	Н	54	74	L
01/06/93	Troy	Н	93	121	L
01/08/93	Florida Tech #	Α	64	53	W
01/09/93	Central Oklahoma #	N	79	86	L
01/11/93	Stetson	Α	60	63	L
01/19/93	Virginia Tech	Α	55	80	L
01/21/93	East Carolina	Α	60	74	L
01/23/93	College of Charleston	Α	46	87	L
01/28/93	Webber (OT)	Н	73	75	L
01/30/93	Florida International	Α	51	67	L
02/03/93	Memphis	Α	46	96	L
02/06/93	Central Florida	Н	80	91	L
02/08/93	Barry	Α	54	89	L
02/13/93	Troy	Α	97	122	L
02/15/93	Central State	Н	73	66	W
02/17/93	Georgia State	Α	70	89	L
02/20/93	Tulane	Α	62	87	L
02/24/93	Iowa State	Α	46	89	L

~W. Palm Beach Auditorum (W. Palm Beach, FL) %Iona Holiday Tournament (New Rochelle, NY) #Florida Tech Holiday Classic (Melbourne, FL)

1993-94 (3-24)

Date	Opponent	L	PF	PA	W/L
11/26/93	Miami	Α	53	85	Ĺ
11/29/93	Nova Southeastern	Н	75	82	L
12/01/93	Florida State	Α	59	110	L
12/03/93	South Florida	Α	69	89	L
12/11/93	Jacksonville	Α	73	105	L
12/14/93	Stetson	Α	78	94	L
12/15/93	Central Florida	Α	74	100	L
12/18/93	Bradley	Α	46	71	L
12/20/93	Detroit Mercy	Α	73	83	L
12/28/93	Virginia Tech	Н	87	115	L
12/30/93	Navy	Н	72	85	L
01/04/94	Miami	Н	62	79	L
01/08/94	Centenary	Н	81	96	L
01/11/94	Florida International	Н	70	72	L
01/14/94	Florida International	Α	70	91	L
01/19/94	Central Florida	Н	59	79	L
01/22/94	Georgia State	Α	57	92	L
01/26/94	Iowa State	Α	54	86	L
01/27/94	Tulane	Н	62	80	L
02/03/94	Centenary	Α	77	88	L
02/04/94	Auburn	Α	78	91	L
02/07/94	Stetson (OT)	Н	82	78	W
02/14/94	West Virginia	Α	62	77	L
02/15/94	Duquesne	Α	71	82	L
02/20/94	Georgia State	Н	78	76	W
02/28/94	North Carolina State	Α	75	71	W
03/01/94	UNC-Wilmington	Α	66	84	L

FLORIDA ATLANTIC BASKETBALL 2006-07

1994-95 (9-18)

Date	Opponent	L	PF	PA	W/L
11/25/94	Winthrop	Н	92	67	W
11/28/94	Miami	Α	59	76	L
12/03/94	Florida State	Α	63	101	L
12/17/94	Bradley	Α	45	76	L
12/21/94	Navy	Α	66	83	L
01/02/95	Carnegie Mellon	Н	68	66	W
01/04/95	Georgia State	Н	65	61	W
01/07/95	Tulane	Α	74	86	L
01/09/95	Central Florida	Α	62	68	L
01/12/95	Stetson	Н	73	66	W
01/14/95	Winthrop	Α	80	72	W
01/16/95	Mississippi	Α	49	77	L
01/19/95	Georgetown	Α	55	70	L
01/21/95	South Florida	Α	70	84	L
01/24/95	Florida International	Н	48	61	L
01/30/95	Georgia State	Α	63	82	L
02/02/95	Mercer	Н	69	66	W
02/04/95	Virginia Tech	Α	35	79	L
02/08/95	Stetson	Α	65	63	W
02/10/95	Jacksonville	Н	59	81	L
02/13/95	Mercer	Α	58	95	L
02/16/95	Nova Southeastern	Н	75	53	W
02/20/95	Florida International	Α	60	63	L
02/22/95	Central Florida	Н	64	75	L
02/26/95	Duquesne	Α	47	74	L
03/02/95	Miami	Н	70	80	L
03/04/95	Wisconsin-Milwaukee	Н	68	59	W

1995-96 (9-18, 5-11)

100	1000-00 10-10, 0-11)						
Date	Opponent	L	PF	PA	W/L		
11/27/95	Miami	Н	56	76	L		
11/30/95	Jacksonville	Α	70	88	L		
12/04/95	Robert Morris	Н	71	68	W		
12/06/95	Nova Southeastern	Н	80	47	W		
12/10/95	SIU-Carbondale	Α	64	66	L		
12/16/95	South Florida	Α	55	56	L		
12/18/95	Winthrop	Н	95	73	W		
12/20/95	Miami	Α	51	61	L		
01/02/96	Columbia	Н	70	58	W		
01/04/96	Centenary (20T) *	Α	75	76	L		
01/06/96	SE Louisiana *	Н	69	72	L		
01/11/96	Mercer *	Α	67	59	W		
01/15/96	Georgia State *	Α	60	62	L		
01/18/96	College of Charleston *	Н	58	61	L		
01/20/96	Campbell *	Н	69	75	L		
01/26/96	Central Florida *	Α	68	79	L		
01/27/96	Stetson *	Α	76	84	L		
02/01/96	Florida International *	Н	84	61	W		
02/03/96	Jacksonville State *	Н	91	72	W		
02/05/96	Samford (OT) *	Н	66	70	L		
02/10/96	Florida International *	Α	64	76	L		
02/13/96	St. Louis	Α	55	65	L		
02/15/96	Campbell *	Α	66	68	L		
02/17/96	College of Charleston *	Α	50	72	L		
02/20/96	Tulane	Н	64	79	L		
02/22/96	Stetson *	Н	83	72	W		
02/24/96	Central Florida *	Н	88	71	W		

^{*}A-Sun regular season

1996-97 (16-11, 11-5)

Date	Opponent	L	PF	PA	W/L
11/22/96	North Carolina State	Α	53	68	L
11/24/96	Miami	Α	74	83	L
11/27/96	Hofstra	Н	61	65	L
11/30/96	Thomas College	Н	91	67	W
12/02/96	Florida State	Α	56	93	L
12/04/96	South Florida	Α	68	76	L
12/14/96	Robert Morris	Α	59	58	W
12/28/96	Lehigh	Н	96	72	W
12/30/96	Fordham	Н	69	65	W
01/02/97	Centenary *	Н	85	65	W
01/04/97	SE Louisiana *	Α	76	62	W
01/06/97	Winthrop	Α	72	79	L
01/09/97	Mercer *	Н	81	64	W
01/11/97	Georgia State *	Н	81	67	W
01/16/97	College of Charleston *	Α	64	72	L
01/18/97	Campbell *	Α	55	61	L
01/23/97	Central Florida *	Н	78	55	W
01/25/97	Stetson *	Н	72	55	W
01/30/97	Florida International *	Н	91	88	W
02/01/97	Jacksonville State *	Α	63	56	W
02/03/97	Samford *	Α	64	72	L
02/08/97	Florida International *	Α	63	73	L
02/13/97	Campbell *	Н	52	50	W
02/15/97	College of Charleston *	Н	60	64	L
02/17/97	Nova Southeastern	Н	68	57	W
02/20/97	Stetson *	Α	62	60	W
02/22/97	Central Florida *	Α	81	56	W

^{*}A-Sun regular season

1997-98 (5-22, 5-11)

Date	Opponent	L	PF	PA	W/L	
11/16/97	Miami	Α	47	69	L	
11/19/97	Boston College	Α	53	71	L	
11/22/97	South Florida	Н	61	81	L	
11/24/97	Richmond	Н	50	81	L	
11/29/97	SMU	Н	54	62	L	
12/02/97	Florida State	Α	52	90	L	
12/11/97	Fordham	Α	58	69	L	
12/13/97	Hofstra	Α	62	71	L	
12/20/97	Oklahoma	Α	65	91	L	
12/28/97	Minnesota	Α	45	95	L	
01/03/98	Samford *	Н	60	54	W	
01/05/98	Jacksonville State *	Н	77	71	W	
01/07/98	Mercer *	Α	56	55	W	
01/10/98	Georgia State *	Н	54	77	L	
01/15/98	Campbell *	Α	70	63	W	
01/17/98	College of Charleston *	Α	56	74	L	
01/24/98	Florida International *	Н	84	116	L	
01/29/98	Stetson *	Н	57	60	L	
01/31/98	Central Florida *	Н	72	81	L	
02/05/98	Central Florida *	Α	67	88	L	
02/07/98	Stetson *	Α	61	81	L	
02/12/98	College of Charleston *	Н	49	72	L	
02/14/98	Campbell *	Н	83	73	W	
02/16/98	Florida International *	Α	73	98	L	
02/19/98	Troy *	Α	64	92	L	
02/21/98	Centenary *	Α	76	88	L	
02/28/98	IUPU-Indianapolis	Н	65	85	L	

^{*}A-Sun regular season

1998-99 (6-20, 3-13)

Date	Opponent	L	PF	PA	W/L
11/13/98	Miami	Н	73	97	L
11/16/98	St. Thomas (FL)	Н	88	80	W
11/18/98	Wichita State	Α	85	88	L
11/29/98	SMU	Α	61	91	L
12/01/98	Oklahoma State	Α	83	81	W
12/05/98	South Florida	Α	50	86	L
12/12/98	Bethune-Cookman	Н	90	78	W
12/17/98	Ohio State	Α	70	99	L
12/19/98	IUPU-Indianapolis	Α	86	98	L
12/28/98	Richmond	Α	65	76	L
01/02/99	Georgia State (OT) *	Н	97	90	W
01/04/99	Campbell *	Н	70	72	L
01/07/99	Georgia State *	Α	70	87	L
01/09/99	Campbell *	Α	70	86	L
01/14/99	Stetson *	Н	57	73	L
01/16/99	Jacksonville *	Н	88	80	W
01/20/99	Central Florida *	Н	72	82	L
01/25/99	Centenary *	Α	65	67	L
01/30/99	Samford (OT) *	Α	73	80	L
02/01/99	Jacksonville State *	Α	73	84	L
02/06/99	Mercer *	Н	83	92	L
02/08/99	Troy (OT) *	Н	86	93	L
02/10/99	Jacksonville *	Α	46	57	L
02/13/99	Centenary *	Н	56	55	W
02/18/99	Stetson *	Α	61	87	L
02/20/99	Central Florida *	Α	57	84	L

^{*}A-Sun regular season

1999-00 (2-28, 0-18)

	00-00 (2-20	٠, ر		. О.	,
Date	Opponent	L	PF	PA	W/L
11/22/99	Syracuse	Α	79	105	L
11/24/99	Bethune-Cookman	Α	60	90	L
12/01/99	Nova Southeastern	Н	67	63	W
12/04/99	Mercer *	Н	73	92	L
12/13/99	South Florida	Н	80	109	L
12/16/99	Fresno State	Α	80	98	L
12/20/99	Hawaii %	Α	60	87	L
12/21/99	Creighton %	N	46	66	L
12/22/99	Western Illinois %	N	53	73	L
12/27/99	Miami	Α	52	89	L
01/04/00	Troy *	Н	51	77	L
01/08/00	Jacksonville State *	Α	46	68	L
01/10/00	Samford *	Α	46	90	L
01/13/00	Campbell *	Н	61	72	L
01/15/00	Georgia State *	Н	67	89	L
01/20/00	Stetson *	Α	56	76	L
01/22/00	Jacksonville *	Α	63		L
01/26/00	Central Florida *	Н	68	84	L
01/29/00	Stetson *	Н	62	73	L
01/31/00	Jacksonville *	Н	60	75	L
02/05/00	Central Florida *	Α	59	86	L
02/10/00	Troy *	Α	66	88	L
02/12/00	Mercer *	Α	57	58	L
02/17/00	Samford *	Н	56	75	L
02/19/00	Jacksonville State *	Н	61	71	L
02/22/00	UNLV	Α	60	81	L
02/24/00	Georgia State *	Α	62	86	L
02/26/00	Campbell *	Α	62	75	L
03/01/00	Stetson ^	N	66	56	W
03/02/00	Georgia State ^	N	54	77	L

[%]Nike Festival (Honolulu, HI)

^{*}A-Sun regular season
^A-Sun Tournament (Jacksonville, FL)

ALL-TIME RESULTS

FLORIDA ATLANTIC BASKETBALL 2006-07

2000-01 (7-24, 5-13)

7		,			0.00
Date	Opponent	L	PF	PA	W/L
11/18/00	Miami	Н	59	76	L
11/21/00	Hofstra	Н	67	87	L
11/24/00	UW-Milwaukee %	N	60	78	L
11/25/00	Florida International %	Α	86	81	W
11/27/00	Florida	Α	42	100	L
11/30/00	San Diego State	Α	57	90	L
12/02/00	Troy *	Α	85	82	W
12/09/00	VCU	Α	57	70	L
12/18/00	Birmingham-Southern	Н	68	95	L
12/20/00	Clemson #	N	81	94	L
12/21/00	Youngstown State #	N	53	72	L
12/22/00	American (PR) #	Α	60	77	L
01/03/01	Mercer *	Α	78	77	W
01/06/01	Samford *	Н	43	66	L
01/08/01	Jacksonville State *	Н	102	89	W
01/11/01	Georgia State *	Α	77	96	L
01/13/01	Campbell *	Α	70	72	L
01/18/01	Jacksonville *	Н	71	62	W
01/20/01	Stetson *	Н	73	85	L
01/23/01	Central Florida *	Α	79	89	L
01/27/01	Jacksonville *	Α	55	71	L
01/29/01	Stetson *	Α	80	92	L
02/03/01	Central Florida *	Н	62	55	W
02/08/01	Mercer *	Н	69	70	L
02/10/01	Troy *	Н	76	96	L
02/15/01	Jacksonville State *	Α	70	79	L
02/17/01	Samford *	Α	53	86	L
02/22/01	Campbell *	Н	80	83	L
02/24/01	Georgia State *	Н	79	88	L
02/28/01	Campbell ^	N	70	65	W
03/01/01	Georgia State ^	Α	57	96	L

%FIU Thanksgiving Shootout (Miami, FL)

#Puerto Rico Holiday Shootout (San Juan, PR)
*A-Sun regular season

^A-Sun Tournament (Atlanta, GA)

2001-02 (19-12, 13-7)

		. —,		- 1	-
Date	Opponent	L	PF	PA	W/L
11/17/01	Hofstra	Α	65	67	L
11/20/01	St. Mary's (MD)	Н	107	73	W
11/26/01	Miami	Α	48	74	L
11/29/01	Stetson *	Н	82	71	W
12/01/01	Central Florida *	Н	78	66	W
12/04/01	Liberty	Α	91	80	W
12/08/01	VCU (20T)	Н	84	88	L
12/17/01	Samford * (OT)	Α	66	68	L
12/19/01	Jacksonville State *	Α	74	71	W
12/27/01	Drake	Н	79	71	W
01/02/02	Jacksonville *	Н	58	73	L
01/05/02	Georgia State *	Н	90	77	W
01/07/02	Campbell *	Н	77	60	W
01/10/02	Mercer *	Α	94	73	W
01/12/02	Troy * (20T)	Α	100	107	L
01/16/02	Birmingham-Southern	Α	59	65	L
01/19/02	Belmont *	Н	69	66	W
01/22/02	Central Florida *	Α	56	62	L
01/28/02	Belmont *	Α	80	78	W
02/02/02	Troy *	Н	67	66	W
02/04/02	Mercer *	Н	72	71	W
02/07/02	Campbell *	Α	87	92	L
02/09/02	Georgia State *	Α	71	76	L
02/14/02	Jacksonville State *	Н	78	68	W
02/16/02	Samford *	Н	50	68	L
02/21/02	Jacksonville *	Α	76	72	W
02/23/02	Stetson *	Α	77	74	W
02/28/02	Jacksonville ^	N	59	50	W
03/01/02	Jacksonville State ^	N	55	47	W
03/02/02	Georgia State ^	N	76	75	W
03/14/02	Alabama!	N	78	86	L

^{*}A-Sun regular season

2002-03 (7-21, 3-13)

Date	Opponent	L	PF	PA	W/L	
11/16/02	Cleveland State %	N	71	66	W	
11/18/02	Colorado State %	Α	56	81	L	
11/19/02	IPFW %	N	93	86	W	
11/22/02	Drake	Α	62	74	L	
11/24/02	Iowa	Α	52	79	L	
11/27/02	Nova Southeastern	Н	86	60	W	
12/03/02	Miami	Н	74	73	W	
12/05/02	VCU	Α	72	90	L	
12/16/02	James Madison	Α	57	71	L	
12/20/02	Liberty	Α	79	84	L	
12/28/02	San Diego State	Α	75	91	L	
12/30/02	UC-Irvine	Α	70	87	L	
01/04/03	Central Florida *	Α	69	80	L	
01/09/03	Troy *	Α	72	77	L	
01/11/03	Mercer *	Α	79	86	L	
01/18/03	Jacksonville *	Н	63	74	L	
01/20/03	Stetson *	Н	71	64	W	
01/23/03	Georgia State *	Α	64	66	L	
01/25/03	Jacksonville State *	Α	77	83	L	
01/30/03	Samford *	Н	53	73	L	
02/01/03	Belmont *	Н	69	76	L	
02/04/03	Gardner-Webb *	Α	59	57	W	
02/07/03	Campbell *	Н	83	56	W	
02/13/03	Stetson *	Α	78	83	L	
02/15/03	Jacksonville *	Α	54	89	L	
02/20/03	Mercer *	Н	72	87	L	
02/22/03	Troy *	Н	66	76	L	
03/01/03	Central Florida *	Н	75	82	L	

[%]BCA Invitational *A-Sun regular season

2003-04 (9-19, 6-14)

Date	Opponent	L	PF	PA	W/L
11/21/03	South Florida	Α	66	79	L
11/25/03	Georgia	Α	84	99	L
12/01/03	Florida International	Н	89	87	W
12/06/03	Barry	Н	76	73	W
12/15/03	Gardner-Webb *	Α	95	75	W
12/17/03	Campbell *	Α	99	86	W
12/20/03	James Madison	Н	70	73	L
12/27/03	Miami	Α	51	76	L
12/29/03	Mary Washington	Н	101	61	W
01/03/04	Mercer *	Н	90	72	W
01/05/04	Georgia State *	Н	76	79	L
01/09/04	Jacksonville *	Α	87	67	W
01/11/04	Stetson (OT) *	Α	89	91	L
01/14/04	Central Florida *	Н	52	70	L
01/17/04	Belmont	Н	68	71	L
01/19/04	Lipscomb	Н	90	69	W
01/25/04	Troy *	Α	81	93	L
01/28/04	Central Florida *	Α	66	75	L
02/02/04	Troy *	Н	68	73	L
02/05/04	Lipscomb *	Α	67	75	L
02/07/04	Belmont (20T) *	Α	54	57	L
02/12/04	Stetson (20T) *	Н	72	76	L
02/14/04	Jacksonville *	Н	69	70	L
02/19/04	Georgia State *	Α	76	90	L
02/21/04	Mercer *	Α	79	85	L
02/26/04	Campbell *	Н	95	80	W
02/28/04	Gardner-Webb *	Н	65	67	L
03/04/04	Troy ^	N	82	85	L

^{*}A-Sun regular season

2004-05 (10-17, 10-10)

Date	Opponent	L	PF	PA	W/L
11/19/04	Florida International	Α	62	65	L
11/23/04	Florida	Α	47	90	L
11/29/04	Miami (FL)	Α	68	84	L
12/04/04	Gardner-Webb *	Н	69	76	L
12/14/04	Campbell *	Н	82	59	W
12/17/04	Nevada %	Α	46	60	L
12/18/04	Idaho State %	N	67	71	L
12/22/04	Nevada-Las Vegas	Α	66	83	L
12/30/04	Colgate	Н	75	81	L
01/03/05	Mercer *	Α	104	101	W
01/05/05	Georgia State *	Α	73	75	L
01/09/05	Stetson *	Н	81	69	W
01/11/05	Jacksonville *	Н	81	82	L
01/13/05	UCF *	Н	70	73	L
01/18/05	Troy *	Н	93	99	L
01/20/05	UCF *	Α	73	61	W
01/23/05	Lipscomb *	Α	66	68	L
01/25/05	Belmont *	Α	76	68	W
01/29/05	Lipscomb *	Н	84	67	W
01/31/05	Belmont *	Н	100	103	L
02/06/05	Troy *	Α	82	80	W
02/10/05	Jacksonville *	Α	100	73	W
02/12/05	Stetson *	Α	81	75	W
02/17/05	Georgia State *	Н	76	80	L
02/19/05	Mercer *	Н	88	107	L
02/24/05	Campbell *	Α	89	83	W
02/26/05	Gardner-Webb *	Α	76	91	L

[%] Dodge Holiday Classic (Reno, NV)

2005-06 (15-13, 14-6)

Date	Opponent	L	PF	PA	W/L
11/18/05	Colgate	Α	74	78	L
11/21/05	Northwestern	Α	59	69	L
11/30/05	North Florida *	Н	77	75	W
12/04/05	Jacksonville (20T) *	Н	107	104	W
12/13/05	UCF	Н	59	54	W
12/15/05	South Florida	Α	44	62	L
12/20/05	Coll. of Charleston %	Ν	73	90	L
12/21/05	Middle Tennessee %	Ν	76	90	L
12/29/05	Marist	Н	75	84	L
01/02/06	Kennesaw *	Α	73	67	W
01/04/06	East Tennessee *	Α	61	63	L
01/07/06	Mercer *	Н	91	80	W
01/09/06	Stetson *	Н	77	62	W
01/15/06	Gardner-Webb *	Α	72	51	W
01/17/06	Campbell *	Α	97	88	W
01/22/06	Belmont *	Н	66	59	W
01/24/06	Lipscomb *	Н	50	66	L
01/27/06	Belmont *	Α	82	92	L
01/29/06	Lipscomb *	Α	71	88	L
02/02/06	Campbell *	Н	95	90	W
02/04/06	Gardner-Webb *	Н	77	63	W
02/07/06	Mercer *	Α	73	74	L
02/12/06	Stetson *	Α	49	56	L
02/16/06	East Tennessee *	Н	93	87	W
02/18/06	Kennesaw *	Н	81	62	W
02/23/06	North Florida *	Α	74	53	W
02/25/06	Jacksonville *	Α	85	76	W
03/02/06	Stetson ^	N	44	54	L

^{*} A-Sun regular season

[^]A-Sun Tournament (Orlando, FL)

[!]NCAA Tournament (Greenville, SC)

[^]A-Sun Tournament (Nashville, TN)

^{*}A-Sun regular season

[%] Billy Minardi Classic (Louisville, KY)

^{\$} A-Sun Tournament (Johnson City, TN)

ALL-TIME SERIES

FLORIDA ATLANTIC BASKETBALL 2006-07

Adelphi (1-0)		01/13/01 *A L	70-72	Colgate (0-1)		Florida Memorial (3-2)	
01/17/91 H W	86-78	02/22/01 *H L	80-83	12/30/04 H L	75-81	11/19/88 H L	90-96
A CONTRACTOR		02/28/01 N W	70-65	11/18/05 A L	74-78	02/23/89 A L	92-108
Akron (0-1)		01/07/02 *H W	77-60	District Programme		11/30/89 H W	65-55
12/29/92 N L	40-60	02/07/02 *A L	87-92	Colorado State (0-1)		11/16/90 H W	96-93
SECTION AND PARTY OF		02/07/03 *H W	83-56	11/18/02 A L	56-81	01/28/92 H W	77-66
Alabama (0-1)		12/17/03 *A W	99-86			Florida State (0-4)	
03/14/02 N L	78-86	02/26/04 *H W	95-80	Columbia (1-0)		12/01/93 A L	59-110
		12/14/04 *H W	82-59	01/02/96 H W	70-58	12/03/94 A L	63-101
American (DC) (0-1)		02/24/05 *A W	89-83			12/02/96 A L	56-93
12/18/90 A L	72-80	01/17/06 *A W	97-88	Concordia (NY) (2-0)		12/02/97 A L	52-90
		02/02/06 *H W	95-90	01/09/89 H W	97-70		
American (PR) (0-1)	60.77	6		01/06/90 H W	107-89	Florida Tech (1-10)	70.00
12/22/00 A L	60-77	Carnegie Mellon (1-0)	60.66	Surfactory (0.4)		12/02/88 N L	72-90
A		01/02/95 H W	68-66	Creighton (0-1)	16.66	01/16/89 H L	62-67
Armstrong State (1-3)	50.50	S (2.5)		12/21/99 N L	46-66	02/06/89 A L	79-99
11/22/89 H L	58-59	Centenary (2-5)	01.06	Detroit Marry (0.1)		01/13/90 H L	77-80
02/15/90 A L 12/08/90 H L	67-81	01/08/94 H L	81-96	Detroit Mercy (0-1)	72.02	01/26/90 A L 11/28/90 H L	61-75
*. *.	81-93 78-76	02/03/94 A L	77-88	12/20/93 A L	73-83	1 ' '	89-102
02/13/91 A W	76-70	01/04/96 *A L (20T) 01/02/97 *H W	75-76 85-65	District of Columbia (2-0)			77-90 58-71
Auburn (0-1)		01/02/97 *H W 02/21/98 *A L	68-76	District of Columbia (2-0) 02/23/91 H W	103-82	01/09/92 H L 02/05/92 A L	69-87
02/04/94 A L	78-91	01/25/99 *A L	65-67	03/07/92 H W	74-71	12/12/92 H L	74-85
02/04/34 A L	70-31	02/13/99 *H W	56-55	05/07/92 11 W	74-71	01/08/93 A W	64-53
Augustana (IL) (1-0)		02/13/33	30-33	Drake (1-1)		01/00/93 A W	04-33
01/04/90 H W	66-58	UCF (7-20)		12/27/01 H W	79-71	Fordham (1-1)	
-2/01/00 11 11	20 20	12/08/92 A L	62-79	11/22/02 A L	62-74	12/30/96 H W	69-65
Barry (6-5)		02/06/93 H L	80-91	//	02 / T	12/11/97 A L	58-69
12/13/88 A L	69-77	12/15/93 A L	74-100	Duquesne (0-2)		////	55 05
01/30/89 H W	82-77	01/19/94 H L	59-79	02/15/94 A L	71-82	Fort Valley State (1-0)	
12/11/89 H W (OT)	70-63	01/09/95 A L	62-68	02/26/95 A L	47-74	12/16/89 H W	85-81
01/29/90 A L	72-74	02/22/95 H L	64-75	, ,		' '	
12/06/90 A W	92-70	01/26/96 *A L	68-79	East Carolina (0-1)		Fresno State (0-1)	
01/18/91 A W	67-62	02/24/96 *H W	88-71	01/21/93 `A L	60-74	12/16/99 `A L	80-98
12/04/91 H W	85-82	01/23/97 *H W	78-55				
12/19/91 A L	59-85	02/22/97 *A W	81-66	East Tennessee State (1-1)		Gardner-Webb (4-3)	
12/05/92 H L	80-82	01/31/98 *H L	72-81	01/04/06 *A L	61-63	02/04/03 *A W	59-57
02/08/93 A L	54-89	02/05/98 *A L	67-88	02/16/06 *H W	93-87	12/15/03 *A W	95-75
12/06/03 H W	76-73	01/20/99 *H L	72-82			02/28/04 *H L	65-67
		02/20/99 *A L	57-84	Eastern Montana (0-2)		12/04/04 *H L	69-76
Belmont (4-5)		01/26/00 *H L	68-84	12/16/88 A L	68-88	02/26/05 *A L	76-91
01/19/02 *H W	69-66	02/05/00 *A L	59-86	12/17/88 A L	69-103	01/15/06 *A W	72-51
01/28/02 *A W	80-78	01/23/01 *A L	79-89			02/04/06 *H W	77-63
02/01/03 *H L	69-76	02/03/01 *H W	62-55	Edward Waters (0-1)			
01/17/04 *H L	68-71	12/01/01 *H W	78-66	12/10/88 N L	74-77	Georgetown (0-1)	
02/07/04 *A L (20T)	54-57	01/22/02 *A L	56-62			01/19/95 A L	55-70
01/25/05 *A W	76-68	01/04/03 *A L	69-80	Embry-Riddle (1-0)			
01/31/05 *H L (0T)	100-103	03/01/03 *H L	75-82	11/18/89 H W	85-44	Georgia (0-1)	
01/22/06 *H W	66-59	01/14/04 *H L	52-70	FI 1 (4.4)		11/24/03 A L	84-99
01/27/06 *A L	82-92	01/28/04 *A L	66-75	Flagler (1-1)	70.06	5 . 5 . (5 40)	
D-th (4.4)		01/13/05 *H L	70-73	02/04/89 A L	73-96	Georgia State (6-18)	70.00
Bethune-Cookman (1-1)	00.70	01/20/05 *A W	73-61	02/17/89 H W	105-80	02/17/93 A L	70-89
12/12/98 H W	90-78	12/13/05 H W	59-54	Florido (0.2)		01/22/94 A L 02/20/94 H W	57-92
11/24/99 A L	60-90	Control Oklahoma (O.1)		Florida (0-2) 11/27/00 A L	/2 100		78-76
Birmingham-Southern (0-2)		Central Oklahoma (0-1) 01/09/93 N L	79-86	11/27/00 A L 11/23/04 A L	42-100 47-90	01/04/95 H W 01/30/95 A L	65-61 63-82
12/18/00 H L	68-95	01/03/35	73-00	11/25/04	47-30	01/36/95 A L	60-62
01/16/02 A L	59-65	Central State (1-1)		Florida A&M (0-1)		01/11/97 *H W	81-67
01/10/01 A L	33-03	02/08/92 H L	71-82	12/06/91 N L	69-80	01/11/9/ II W 01/10/98 *H L	54-77
Boston College (0-1)		02/15/93 H W	73-66	,,	33 00	01/02/99 *H W (0T)	97-90
11/19/97 A L	53-71	///	.5 00	Florida International (5-11)		01/07/99 *A L	70-87
, -,		Central Wesleyan (1-0)		12/20/90 A W	79-77	01/15/00 *H L	67-89
Bradley (0-3)		02/20/92 A W	68-64	02/10/92 A L	59-79	02/24/00 *A L	62-86
01/04/93 H L	54-74	1 ' '		01/30/93 A L	51-67	03/02/00 N L	54-77
12/18/93 A L	46-71	College of Charleston (0-9)		01/11/94 H L	70-72	01/11/01 *A L	77-96
12/17/94 A L	45-76	01/25/92 A L	65-77	01/14/94 A L	70-91	02/24/01 *H L	79-88
		01/23/93 A L	46-87	01/24/95 H L	48-61	03/01/01 A L	57-96
Buffalo (1-0)		01/18/96 *H L	58-61	02/20/95 A L	60-63	01/05/02 *H W	90-77
01/20/90 H W	77-65	02/17/96 *A L	50-72	02/01/96 *H W	84-61	02/09/02 *A L	71-76
		01/16/97 *A L	64-72	02/10/96 *A L	64-76	03/02/02 N W	76-75
UC-Irvine (0-1)		01/15/97 *H L	60-64	01/30/97 *H W	91-88	01/23/02 *A L	64-66
12/30/02 A L	70-87	01/17/98 *A L	56-74	02/08/97 *A L	63-73	01/05/04 *H L	76-79
		02/12/98 *H L	49-72	01/24/98 *H L	84-116	02/19/04 *A L	76-90
Campbell (12-10)		12/20/05 N L	73-90	02/16/98 *A L	73-98	01/05/05 *A L	73-75
01/20/96 *H L	69-75			11/25/00 A W	86-81	02/17/05 *H L	76-80
02/15/96 *A L	66-68	Clemson (0-2)		12/01/03 H W	89-87	1	
01/18/97 *A L	55-61	12/21/90 N L	89-99	11/19/04 A L	62-65	Hannibal-LaGrange (1-0)	
01/13/97 *H W	52-50	12/20/00 N L	81-94			12/17/91 H W	94-59
01/15/98 *A W	70-63						
02/14/98 *H W	83-73	Cleveland State (1-0)				Hawaii (0-1)	
01/04/99 *H L	70-72	11/16/02 N W	71-66			12/20/99 A L	60-87
01/09/99 *A L	70-86					1	
01/13/00 *H L	61-72						
02/26/00 *A L	62-75	I					

ALL-TIME SERIES

FLORIDA ATLANTIC BASKETBALL 2006-07

CAPACITY STREET, TO PROBE TO	All Alex Made Server				
Hofstra (0-4)	02/05/04 *A L	67-75 Morris Brown (1-0)		Richmond (0-2)	
11/27/96 H L 61		66-68 12/14/91 H W	94-93	11/24/97 H L	50-81
12/13/98 A L 62		84-67		12/28/98 A L	65-76
11/21/00 H L 67		50-66 Navy (0-2)			
11/17/01 A L 65	67 01/29/06 *A L	71-88 12/30/93 H L	72-85	Robert Morris (2-0)	
	THE BUILDING THE STATE OF	12/21/94 A L	66-83	12/04/95 H W	71-68
Idaho State (0-1)	Lowell (0-1)			12/14/96 A W	59-58
12/18/04 N L 67	71 01/02/89 H L	70-76 UNLV (0-2)		100 A 101 THE 1 TO 1	
		02/22/00 A L	60-81	Rosary (1-0)	
IPFW (1-0)	Mankato State (0-1)	12/22/04 A L	66-83	12/30/89 H W	107-91
11/19/02 N W (OT) 93	86 12/15/92 H L	59-76		5: 4 1 (4.0)	
TURUT (O. O.)	w · · · (0.4)	Nevada (0-1)	46.60	St. Anselm (1-0)	77.65
IUPUI (0-2)	Marist (0-1)	12/17/04 A L	46-60	01/05/90 H W	77-65
02/28/98 H L 65		75-84		St. 1 (/ 2)	
12/19/98 A L 86		New Hampshire (0-1)	70.06	St. Leo (4-3)	50.40/
Iona (0.1)	Mary Washington (1-0)	01/05/89 H L	70-86	12/03/88 N L 11/20/89 H W	58-104 97-76
Iona (0-1) 12/28/92 A L 72	12/29/03 H W	101-61 UNC-Greensboro (0-1)			76-69
12/28/92 A L 72		1	70 06	1 ' '	89-76
Iowa (0-1)	Memphis (0-1) 02/03/93 A L	01/07/89 H L 46-96	78-86	11/19/90 H W 02/09/91 A W	82-68
11/24/02 A L 52		UNC-Wilmington (0-1)		01/14/92 A L	78-80
11/24/02 N L 32	Mercer (10-10)	03/01/94 A L	66-84	03/01/92 H W	99-91
Iowa State (0-2)	02/02/95 H W	69-66	00-04	03/01/92 11 W	99-91
2/24/93 A L 46		58-95 North Carolina State (1-1)	St. Louis (0-1)	
1/26/94 A L 54	1 ' '	67-59 02/28/94 A W	, 75-71	02/13/96 A L	55-65
-,,	01/09/97 *H W	81-64 11/22/97 A L	53-68	,,	
Jacksonville State (7-5)	01/07/98 *A W	56-55		St. Mary's-MD (1-0)	
02/03/96 *H W 91		83-92 North Florida (2-0)		11/20/01 H W	107-73
01/01/97 *A W 63		73-92 11/30/05 *H W	77-75	I	
01/05/98 *H W 77	71 02/12/00 *A L	57-58 02/23/06 *A W	74-53	St. Thomas (FL) (3-3)	
02/01/99 *A L 73	84 01/03/01 *A W	78-77		11/29/88 A L	83-99
01/08/00 *A L 46		69-70 Northwestern (0-1)		01/25/89 H W	76-74
02/19/00 *H L 61		94-73 11/21/05 A L	59-69	01/29/91 H W	78-76
01/08/01 *H W 102		72-71		02/04/92 H L	69-77
02/15/01 *A L 70	1 ' '	79-86 Nova Southeastern (13-1)		12/01/92 H L	60-64
12/19/01 *A W 74		72-87 01/23/89 A W	86-79	11/16/98 H W	88-80
02/14/02 *H W 78	1 ' '	90-72 02/21/89 H W (OT)		5 5 1 (4 40)	
03/01/02 N W 55		79-85 02/21/90 H W	73-62	Samford (1-10)	66.70
01/25/03 *A L 77		104-101 12/13/90 H W	93-72	02/05/96 *H L	66-70
Jacksonville (9.42)	02/19/05 *H L	88-107 01/22/91 A W	105-54	02/03/97 *A L	64-72
Jacksonville (8-12) 12/11/93 A L 73	01/07/06 *H W 105 02/07/06 *A L	91-80 11/26/91 H W 73-74 12/10/91 A W	75-71	01/03/98 *H W	60-54
12/11/93 A L 73 02/10/95 H L 59	1 ' '	73-74 12/10/91 A W 12/13/92 H W	65-59 87-74	01/30/99 *A L (0T) 01/10/00 *A L	73-80 46-90
11/30/95 A L 70		11/29/93 H L	75-82	02/17/00 *H L	56-75
01/16/99 *H W 88		86-76 02/16/95 H W	75-52	01/06/01 *H L	43-66
02/10/99 *A L 46	1 ' '	56-43 12/06/95 H W	80-47	02/17/01 *A L	53-86
01/22/00 *A L 63		02/17/97 H W	68-57	12/17/01 *A L (OT)	66-68
01/31/00 *H L 60		12/01/99 H W	67-63	02/16/02 *H L	50-68
01/18/01 *H W 71		90-81 11/27/02 H W	86-60	01/30/03 *H L	53-73
01/27/01 *A L 55		, ,,,		, , , , ,	
01/02/02 *H L 58	73 Methodist (1-0)	Ohio State (0-1)		San Diego State (0-2)	
02/21/02 *A W 76	72 01/8/90 H W	93-90 12/17/98 A L	70-99	11/30/00 A L	57-90
02/28/02 N W 59				12/28/02 A L	75-91
01/18/03 *H L 63		Oklahoma (0-1)			
02/15/03 *A L 54		74-79 12/20/97 A L	65-91	Savannah State (0-1)	
01/09/04 *A W 87		53-83		12/09/88 N L	62-79
02/14/04 *H L 69	1 1 1 1 1 1 1 1 1 1 1 1 1 1 1 1 1 1 1 1	61-84 Oklahoma State (1-0)			
01/11/05 *H L 81		53-85 12/01/98 A W	83-81	Shepherd (0-1)	0/ 00
02/10/05 *A W 100		62-79		12/29/90 H L	94-98
12/04/05 *H W (20T) 107 02/25/06 *A W 85		59-76 Pace (1-1) 70-80 12/19/89 N W	72-71	USC-Spartanburg (0-3)	
02/25/06 *A W 85					66.76
James Madison (0-2)	11/27/95 H L 12/20/95 A L	56-76 01/04/92 H L 51-61	52-65	11/26/88 H L 12/31/89 H L	66-76 68-70
12/16/02 A L 57		74-83 Palm Beach Atlantic (5-0)	١	02/17/90 A L	43-73
12/10/02 A L 37 12/20/03 H L 70		47-69 11/18/88 H W	, 111-62	02/17/90 A L	45-75
12/20/03 II L 70	11/13/98 H L	73-97 11/25/88 H W	91-51	South Florida (0-9)	
Kennesaw State (2-0)	12/27/99 A L	52-89 03/02/90 H W	90-72	12/03/93 A L	69-89
01/02/06 *A W 73		59-76 12/01/90 H W	94-57	01/21/95 A L	70-84
02/18/06 *H W 81		48-74 11/23/91 H W	70-32	12/16/95 A L	55-56
, -, -,	12/03/02 H W (OT)	74-73	** *=	12/04/96 A L	68-76
Kentucky State (1-0)	12/27/03 A L	51-76 Queens College (0-2)		11/22/97 H L	61-81
12/20/89 N W 75		68-84 11/21/90 H L	65-67	12/05/98 A L	50-86
		02/22/92 A L	70-89	12/13/99 H L	80-109
	Middle Tennessee (0-1)	1 ' '		11/23/03 A L	66-79
Lehigh (1-0)	72 12/21/05 N L	76-90 Quincy (1-0)		12/15/05 A L	44-62
Lehigh (1-0) 12/28/96 H W 96		01/08/91 H W	76-69		
12/28/96 H W 96					
12/28/96 H W 96 Liberty (1-1)	Minnesota (0-1)			Southeastern (FL) (1-0)	
12/28/96 H W 96 Liberty (1-1) 12/04/01 A W 91	80 12/28/97 Å L	45-95 Rensselaer Tech (1-0)		Southeastern (FL) (1-0) 12/05/89 H W	98-55
12/28/96 H W 96 Liberty (1-1)	80 12/28/97 Å L 84	45-95 Rensselaer Tech (1-0) 01/02/92 H W	68-63		98-55
12/28/96 H W 96 Liberty (1-1) 12/04/01 A W 91 12/20/02 A L 79	80 12/28/97 Å L 84 Mississippi (0-1)	01/02/92 H W	68-63		98-55
12/28/96 H W 96 Liberty (1-1) 12/04/01 A W 91	80		68-63		98-55

FAU BASKETBALL 2006-07

ALL-TIME SERIES

FLORIDA ATLANTIC BASKETBALL 2006-07

Southeastern Louisiana (1-1)		03/01/00 N	W	66-56	02/10/00	*A	L	66-88	West Virgini	ia (0-1)	
01/06/96 *H L	69-72	01/20/01 *H	L	73-85	12/02/00	*A	W	85-82	02/14/94	,	Ĺ	62-77
01/04/97 *A W	76-62	01/29/01 *A	L	80-92	02/10/01	*H	i s	76-96	,,			
		11/29/01 *H	W	82-71	01/12/02	*A	L (20T)	100-107	Wichita Stat	te (0-1)	
Southern (0-1)	- Y	02/23/02 *A	W	77-74	02/02/02	*H	W W	67-66	11/18/98	,	'L	85-88
12/07/91 N L	92-118	01/20/03 *H	W	71-64	01/09/03	*A	Ü.	72-77	11/10/30			05 00
12/07/31 11 2	32 110	02/13/03 *A	Ü	78-83	02/22/03	*H	Ĺ	66-76	Winston-Sal	om (1.	.0)	
USC (0-1)	- 10.7	01/11/04 *A	L (OT)	89-91	01/25/04	*A	ì	81-93	12/15/91		W	87-85
12/26/92 N L	56-82	02/12/04 *H	L (20T)	72-76	02/02/04	*Ĥ	L	68-73	12/13/91	- ''	VV	07-03
12/20/92 N L	30-62	01/09/05 *H	W (OT)	81-69	03/04/04	N	Ĺ	82-85	Winthrop (3	1)		
SIU-Carbondale (0-1)		02/12/05 *A	W (01)	81-75	03/04/04	*H	L	93-99	11/25/94)-1) H	W	92-67
	61.66	. / /	W			*A	W					80-72
12/10/95 A L	64-66	. , ,		77-62	02/06/05	- A	VV	82-80	01/14/95	A	W	
CTIL Educado dil - (4.0)		02/12/06 *A		49-56	T (0.				12/18/95	H	W	95-73
SIU-Edwardsville (1-0)	0, 00	03/02/06 ^N	L	44-54	Tulane (0-4			60.07	01/06/97	Α	L	72-79
02/26/90 H W	94-89				02/20/93	A	L	62-87	l			
		Syracuse (0-1)			01/27/94	Н	L	62-80	Wisconsin-N			
Southern Maine (1-0)		11/22/99 A	L	79-105	01/07/95	Α	L	74-86	03/04/95	Н	W	68-59
01/03/90 H W	80-78				02/20/96	Н	L	64-79	11/24/00	N	L	60-78
		Tampa (2-2)										
Southern Methodist (0-2)		02/11/89 A		97-107	Valdosta St	ate (0-	·1)		Wisconsin-C		າ (0-1)	
11/29/97 H L	54-62	02/02/91 A		74-92	02/15/91	Α	L	78-95	12/28/90	Н	L	82-93
11/29/98 A L	61-91	02/18/92 H	W	87-81								
		03/03/92 H	W	69-68	VCU (0-3)				Youngstown	State	(0-1)	
Stetson (13-16)					12/09/00	Α	L	57-70	12/21/00	N	L	53-72
01/11/93 Å L	60-63	Texas-Pan Ameri	can (1-0)		12/08/01	Н	L (20T)	84-88				
12/14/93 A L	78-94	02/15/92 A	W+	66-67	12/05/02	Α	L	72-90	*A-Sun regu	lar seas	on	
02/07/94 H W	82-78				' '				^A-Sun Touri	nament		
01/12/95 H W	73-66	Thomas College	(1-0)		Virginia Te	ch (0-3)		!NCAA Divisi	on I To	urnament	
02/08/95 A W	65-63	11/30/96 H	` w	91-67	01/19/93	`A	Ĺ	55-80	+Forfeit			
01/27/96 *A L	76-84	,,			12/28/93	Н	L	87-115				
02/22/96 *H W	83-72	Trinity Baptist (1-0)		02/04/95	Α	L	35-79				
01/25/97 *H W	72-55	11/27/89 H		101-72	,,		_					
02/20/97 *A W	62-60	11/2//05		101 / 2	Webber (2-	-1)						
01/29/98 *H L	57-60	Troy (3-14)			02/25/89	-, H	W	110-77				
02/07/98 *A L	61-81	01/06/93 H	L	93-121	01/16/90	H	W	107-92				
01/14/99 *H L	57-73	02/13/93 A	Ĺ	97-122	01/10/90	H	L	73-75				
02/18/99 *A L	61-87	02/13/93 A 02/19/98 *A		64-92	1 31/20/33		_	15-15				
01/20/00 *A L	56-76	02/19/98 A 02/08/99 *H	L (OT)	86-93	Western Ill	inoic (0_1)					
- , -,	62-73	. , ,	L (01)	51-77		•	,	53-73				
01/29/00 *H L	02-73	01/04/00 *H	L	51-//	12/22/99	IN	L	55-75	1			

FLORIDA ATLANTIC BASKETBALL HEAD COACHES



Lonnie Williams 1988, 9-19



Sidney Green 1999-2004, 54-121



Tim Loomis 1989-94, 68-97




Matt Doherty 2005, 15-13



Kevin Billerman 1995-98, 36-71



Rex Walters 2006-Pres.



The University



This Is...

Florida Atlantic University



Built on Tradition — Focused on the Future

Florida Atlantic University opened its doors in 1964 as the first public university in southeast Florida. Today, it is a comprehensive teaching and research institution serving 26,000 students on seven campuses that stretch from Port St. Lucie to Davie.

FAU is a first choice university for people from every walk of life. Recent high school graduates, community college transfers, working professionals, researchers and scholars all find their place at FAU. Students can choose from more than 170 undergraduate, graduate and doctoral degrees offered through the University's nine colleges.

On the Forefront of Research

Built on a rich tradition as a teaching university with a worldclass faculty, FAU is earning a reputation as a top research institution in areas ranging from biomedicine and biotechnology to ocean engineering and coastline security.

This research will lead to the next generation of medical cures and technological advancements, all of which builds the local economy. With more than \$60 million per year in sponsored research, FAU is providing a solid foundation for the development of a vibrant high-tech industry in South Florida.

Living and Learning

The college experience is different for everyone. Hundreds of student activities — from fraternities and sororities to preprofessional student associations — enrich the learning experience and nurture relationships that last a lifetime.

And while there is no substitute for the dynamic synergy created inside the classroom, FAU faculty and students seek out real-word experiences that enhance this experience, such as internships, hands-on research and study abroad opportunities.

An Enriching Experience

FAU may be considered a progressive institution in the changing landscape of higher education, but it also embraces the timeless traditions that are unique to the university experience.

Eighteen NCAA Division I athletic teams, including baseball, basketball, football and softball, provide scholarships to student athletes and add to the tradition of what it means to be part of a real university.

This heritage is enhanced by the support of more than 95,000 alumni, many of whom are leaders in business, government and the arts not only in South Florida, but around the world.



FLORIDA ATLANTIC UNIVERSITY

Board of Trustees



SHERRY PLYMALE Chair



NORMAN TRIPP Vice Chair



SCOTT ADAMS



NANCY BLOSSER



DR. BILL BRYANT



DAVID FEDER



ARMAND GROSSMAN '67, '70, '77



DR. RAJENDRA P. GUPTA



LALITA M. JANKE



DR. ROY LEVOW



BOB STILLEY



DR. GEORGE ZOLEY '72, '75

NOTE: The Student Government President is also a member of the Board

FRANK T. BROGAN became became the fifth president of Florida Atlantic University in March 2003. Previously, he was lieutenant governor of Florida, the state's commissioner of education, superintendent of schools in Martin County, Florida, and a principal, assistant principal, dean and fifth-grade teacher in Martin County public schools.

President Brogan and his twin brother, John, were born in Cincinnati, Ohio, the youngest of six children. The first member of his family to graduate from college, President Brogan received a bachelor's degree in education magna cum laude from the University of Cincinnati in 1976. Two years later, he moved to Florida to teach at Port Salerno Elementary School on the Treasure Coast. He continued his education at FAU earning a master's degree in education in 1981. In rapid succession, he



President Brogan is a regular at FAU contests.

Frank T. Brogan

PRESIDENT - FLORIDA ATLANTIC UNIVERSITY

became dean of students at Indiantown Middle School, assistant principal and then principal at Murray Middle School, Martin County's elected superintendent of schools, Florida's commissioner of education (the youngest person ever to hold that office), and, in 1999, lieutenant governor on the Bush-Brogan ticket. He had just been elected to a second term as lieutenant governor when he decided to seek the presidency of his alma mater, FAU.

President Brogan has been a champion of public education all his life. He considers his most important achievement as commissioner of education to have been building greater accountability into Florida's public school system, and he is a strong advocate of accountability in higher education as well. His goals for FAU include supporting its continued growth as an important center of teaching, research and public service activities; increasing access to higher education across the University's seven-county service region; encouraging diversity in FAU's student body, faculty and staff; supporting world-class research initiatives; fostering close, mutually supportive relationships with the

communities the University serves; and making FAU an ever-stronger engine of economic development for South Florida.

In addition to championing education, President Brogan has served as a leader for other




Don Shula, President Brogan and Craig Angelos following FAU's third-consecutive Shula Bowl victory.

important causes. During the past few years, he has become especially involved in the fight against cancer — a disease that claimed the life of his first wife, Mary. He has used his remarkable speaking ability to crusade in the fight against breast cancer and he currently serves as statewide chairman of Florida's Dialogue on Cancer. He has received a public service award from the Pioneers in Prostate Cancer.

President Brogan is married to Courtney S. Brogan, who has a law degree from Florida State University. They are the parents of Colby John Brogan, born in 2005.


President Brogan was named to the Sun Belt Conference Executive Committee as the atlarge representative for 2006-07.

(below) President Brogan and Athletics Director Craig Angelos with the FAU Mascot.









Mr. Frank T. Brogan '81 President

Dr. John F. PritchettUniversity Provost and Chief Academic Officer

VICE PRESIDENTS

Dr. Lawrence F. Davenport

Executive Vice President for University Advancement and Executive Director of FAU Foundation Inc.

Dr. Michael Friedland

Vice President for Medical Education Programs and Dean, College of Biomedical Sciences

Ms. Aileen Izquierdo

Vice President for University Communications and Marketing

Dr. Kenneth A. Jessell

Vice President for Financial Affairs

Dr. Larry F. Lemanski

Vice President for Research

Ms. Gerri McPherson '89

Vice President, Treasure Coast Campus

Dr. Kristen O. Murtaugh

Vice President, John D. MacArthur Campus

Dr. Charles L. Brown

Vice President for Student Affairs

Dr. Joyanne Stephens

Vice President, Broward Campuses

TBA

Vice President for Facilities

DEANS

Dr. Gregory F. Aloia

Dean, College of Education

Dr. Anne Boykin

Dean, Christine E. Lynn College of Nursing

Dr. Jeffrey L. Buller

Dean, Harriet L. Wilkes Honors College

Dr. Rosalyn Y. Carter

Dean, College of Architecture, Urban and Public Affairs

Dr. J. Dennis Coates

Dean, College of Business

Dr. Sandra Norman

Interim Dean, Dorothy F. Schmidt College of Arts and Letters

Dr. Anthony Lombardo

Dean, Undergraduate Studies

Dr. William Miller

Director, Libraries

Dr. Gary Perry

Dean, Charles E. Schmidt College of Science

Dr. Karl Stevens

Dean, College of Engineering and Computer Science

Dr. Leslie Terry

Interim Dean, Graduate Studies

PRESIDENT'S DIRECT REPORTS

Mr. Craig Angelos

Athletics Director

Mr. Morley Barnett

Inspector General

Ms. Paula Behul

Director, Equal Opportunity Programs

Mr. David Kian

General Counsel

Dr. Jennifer O'Flannery '05

Chief of Staff, Director of Board Operations

Ms. Patty Singer

Ombudsman



Distinguished Alumni

LEADERS IN EDUCATION AND POLITICS

Frank T. Brogan, MED '81

President, Florida Atlantic University Former Lieutenant Governor, State of Florida

Clarence Anthony, BAA '81, MPA '82 Mayor, Palm Bay, Florida

Past President, National League of Cities and Florida League of Cities

Treasurer, International United Cities and Local

Dr. Rita Bornstein, BA '70, MA '71

Former President, Rollins College - One of two of the nation's first women to serve as college presidents

Chair, CASE (Council for the Advancement and Support of Education) Board of Trustees

Dr. Wilson G. Bradshaw, BA '71, MA '73 President Metropolitan State University

The Honorable Mary Brandenburg, BA '72, MBA '80

Florida State House of Representatives

The Honorable Frederick Brummer, BS '68,

Florida State House of Representatives Delsa Bush, BA '91

Chief, City of West Palm Beach Police Department The Honorable Judge Gary Farmer, BA '70 Chief Judge, 4th District U.S. Court of Appeals Armand Grossman, MED '67, BA '70, MBA '77 President and CEO, Clarity Education, Inc. Member, FAU Board of Trustees

The Honorable Carol W. Hunstein, BS '72 Supreme Court Justice, State of Georgia

The Honorable Ken Jenne, BA '68 Sheriff, Broward County Police Department

Dr. Robert C. Maxson, MED '67 President, California State University-Long Beach

Former President, University of Nevada-Las Vegas Gerri McPherson, EDS '89

Vice President, FAU Treasure Coast Campus The Honorable Daniel Mica, BA '66 President and CEO, Credit Union National

Association Former U.S. Congressman, State of Florida Luis Alberto Moreno, BBA '76

Colombian Ambassador to the United States President, Inter-American Development Bank

The Honorable James Naugle, BBA '75 Mayor, City of Fort Lauderdale

Dr. Eduardo Padron, BA '66 President, Miami-Dade College

The Honorable Pat Patterson, BAE '76, MED '78 Florida State House of Representatives Robert D. Paulison, BA '70

Director, Federal Emergency Management Agency (FEMA)

Dr. Piedad F. Robertson, EDD '77

Former Secretary of Education, State of Massachusetts

Former President, Santa Monica College - One of two of the nation's first women to serve as college presidents

Kerri Ann Walukiewicz, BA '95

2005 Florida Teacher of the Year Teacher, Forest Grove Middle School, Fort Pierce

LEADERS IN BUSINESS, SCIENCE & TECHNOLOGY

Scott H. Adams, BBA '87

Entrepreneur

Founder, Hiway Technologies, Inc. (merged with

Member, FAU Board of Trustees

H. Loy Anderson, BS '70 Chairman, Colonial Bank

Lisbeth R. Barron, BBA '82

Senior Managing Director, Media & Entertainment Bear Stearns

Juan Borges, BA '73

President, Biomedical International Corp.

James R. Border, BBA '78

Vice President - Taxation and Tax Counsel Carnival Corporation

Brent D. Burns, BBA '81

President and Executive Vice President, World Omni Financial Corp.

Leo C. Cadelo, BBA '73

Retired President, Eureka Co.

Dr. Andrew M. Clark, BSOE '80, MSE '83 President, Maritime Communications Section Harris Corporation

Trustee, Florida Institute of Technology Richard C. Cook, BS '71

Senior Advisor, FOCUS Enterprises Inc. Former President and CEO, Mapics, Inc.

Gary W. Clow, BAS '78, MAS '79, MCS '79 Co-Founder and Former Chairman Stac Software, Inc. and Previo, Inc.

Raphael De La Vega, BSME '74

Chief Operating Officer, Cingular Wireless Former President, BellSouth Latin America

Dr. Mark Dean, MSE '82

Co-Developer of the IBM PC Member, National Inventors Hall of Fame Vice President, Systems Group, IBM Research IBM Fellow (IBM's highest technical honor)

Ronald J. Dearing, Jr., BBA '00

President/CEO, South Florida Chapter National Safety Council

Dr. Richard DiMarchi, BS '74

Co-Inventor, Synthesized Artificial Human Insulin (Humalin)

Professor, Jack and Linda Gill Distinguished Chair, Biomolecular Science, Indiana University

Eli Lilly Visiting Scholar Mark Dissette, BHS '89

Director of Physicians, Holy Cross Hospital

Patricia Dittman. MSN '95 Director of Nursing Research and Quality Holy Cross Medical Group

Alberto Dosal, BS '73

President and CEO, Compuquip Technologies

Henry A. Dudley, MBA '71

President, Riggs & Company Executive Vice President, Riggs Bank

Douglas P. Eagon, BA '76, MPA '81 President, Stiles Corporation

George C. Eilers, Jr., MBA '99

Senior Vice President of Store Operations, Walgreen Co.

Dr. Jan D. Galla, BA '72, MS '75

Formerly-Surgeon, Division of Cardiothoracic Surgery Mount Sinai Medical Center

Cheryl A. Gentile, BS '82, BA '90, MBA '92 Joseph A. Gentile BS '82 BS '91 MRA '92

Developed and patented transdermal patches with Noven and Sano Corp.

Michael A. Gordy, BS '69

President, Food Ingredients Division, Sargento Foods

Hamid Hashemi, BS '81

President and CEO, Muvico Theaters

Kevin A. Huckshorn, BSN '83

Director, Technical Assistance Center, National Association of State Mental Health Program Directors

Edgar "Klip" Klueppelberg, Jr., BS '68 Divisional Vice President

AXA Advisors LLC of South Florida Alex Makled MS '00

Senior Vice President, Camp Dresser & McKee, Inc.

Miles A. McGrane III BS '70

President, McGrane & Nosich, P.A. Past President, The Florida Bar

Patricia McKay, BBA '78

Chief Financial Officer, Office Depot

Manuel D. Medina, Sr., BS '74

Chairman and CEO, Terremark Worldwide, Inc. Rev Moré BSFF '75

Senior Vice President and General Manager iDFN Mobile Devices, Network Business, Motorola, Inc.

G. Richard Nisbeth, BS '70

Chairman and CEO, Citrus Bank, N.A.

Timothy P. O'Connor, BBA '76

President, Town & Country Industries David B. O'Maley, BBA '71

Chairman, President & CEO

Ohio National Financial Services Dr. Robert (Skipp) Orr, Jr., BA '76

President, Boeing Japan

Christopher Pollock, BS '78, MBA '81

President and CEO, Fort Lauderdale Chamber of Commerce

Nancy Robin, BBA '84

Regional Market President

BankAtlantic Palm Beach County

Dr. Helga E. Rippen, BSME '81

Director, RAND Science and Technology Policy Institute

Former Director, Medical Informatics

Pfizer Health Solutions Dr. Debra Rolison, BS '75

Head, Advanced Electrochemical Materials Section Naval Research Laboratory

Richard L. Schmidt, MBA '70

President and Chief Executive Officer

Schmidt Companies, Inc.

Chairman, Boca Raton Community Hospital Board

Susan H. Skemp, BSME '81

Executive VP of Civil Engineering Forum

American Society of Civil Engineers Past President, American Society of Mechanical

Cynthia L. Stoddart, BFA '81

Regional Director, Government and Community Affairs

Comcast

G. Wil Trower BHS '77

President and CEO

North Broward Hospital District

Maynard Webb, BA '78

President, eBay Technologies, Inc. Dr. George Zoley, BA '72, MPA '75

President, The Geo Group, Inc.

Member, FAU Board of Trustees

LEADERS IN JOURNALISM

AND ENTERTAINMENT

Ana M. Azcuy, BA '76

Three-Time Emmy Award Winner

First Hispanic Television Anchor in South Florida, WPLG-TV, Channel 10, Miami, FL

Allen Berman, BA '77

Executive Producer, Media Street Productions, New York

Four-Time Emmy Award Winner

Don Brewer, BBA '90

Drummer, Grand Funk Railroad Robert Ferrigno, BA '68

Best-Selling Author, Crime Fiction Thrillers

Robert E. Garcia, BPA '80

Vice President, Entertainment Finance

Radio City Music Hall & Madison Square Garden Charles Ghigna ("Father Goose"), BA '67,

Award-Winning Author, Books and Poems for

Children and Adults Marc Kudisch, BFA '88

Two-Time Tony Award Nominee

Broadway Actor

John M. Lagana, BBA '77

CFO, Dennis Publishing Former CFO, Wenner Media (Rolling Stone

magazine)

Bernadette R. O'Grady, BA '81 Director of Programming & Creative Services NBC Affiliate WPTV News, Channel 5, West Palm

Reach FI

Hollywood, FL

Mirta Ojito, BA '86 Pulitzer Prize-Winning Journalist and Author

Edward Schiff, BFA '73, MFA '92

Veteran Actor and Director

Martha Sugalski, BA '93 South Florida Anchor, WBZL-TV, WB Channel 39,

Scott "Carrot Top" Thompson, BBA '89

Comedian, Actor and Spokesperson



JIM RIORDAN was named Director of the MBA in Sport Management program at Florida Atlantic University on July 1, 2000. Prior to coming to South Florida, Riordan was the founding director of the MS in Sport

Jim Riordan

NCAA FACULTY CO-REPRESENTATIVE

Administration program at Canisius College in Buffalo, NY.

Riordan's extensive background begins in 1983, when he was named Director of Security and Event Services for the Wachovia Spectrum and the Philadelphia Flyers. Other events that he has overseen include the 1987 Stanley Cup Finals and official visits by Hillary Clinton, Nelson Mandela, Margaret Thatcher, and Pope John Paul II.

From 1989 to 1994 he held executive management positions while working for the facilities management giant Spectacor Management Group. In 1994, Riordan served as Director of Training and Quality Control for the NY Mets, and Shea Stadium.

In 1996, Riordan served as Sector Coordinator for the Olympic soccer medal-round site. He has also served as a crowd management and event operations consultant for Super Bowls XXXIII and XXXIV.

Riordan has served on several committees at FAU, including the Director of Athletics search, Athletic Advisory Board, NCAA Self-Study Re-Certification, Strategic Planning subcommittee, and the multi-sport facility feasibility committee.

Riordan, 44, holds a BS and MBA from Saint John's University in New York. He is currently pursuing a PhD in Higher Education Leadership at FAU.



ROBERT P. WATSON, a faculty member in the Department of Political Science at Florida Atlantic University, is the

Robert P. Watson, Ph.D.

NCAA FACULTY CO-REPRESENTATIVE

author or editor of 21 books and has published over 100 scholarly articles and essays on such topics as the presidency, first ladies, civil rights, elections, environmental policy, and bureaucracy. A frequent media commentator, he has been interviewed by CNN, MSNBC, USA Today, and dozens of other televised, print, and radio outlets. Dr. Watson appeared on C-SPAN's Book TV program, directed the first-ever "Report to the First

Lady," which was presented to the White House, and served as a visiting scholar at many universities and presidential sites. Dr. Watson serves on the boards of several presidential foundations and scholarly journals in addition to serving as editor of the journal White House Studies.

As a college student, he was a scholarship athlete, playing on the football and track & field teams at Virginia Tech, and has

been involved in athletics in one capacity or another as a faculty member throughout his career in academia.

Florida Atlantic Athletics



CRAIG ANGELOS was named Director of Athletics at Florida Atlantic University in July 2003, assuming oversight responsibility for the institution's 18-team intercollegiate athletic programs including 450 student-athletes.

When Angelos first arrived, he enthusiastically embraced his multi-faceted role and has since moved at a rapid pace to take the program to the next level, by working with President Brogan, FAU students and staff. His philosophy for running a successful intercollegiate athletic program is built on four fundamental principles: institutional control; academic excellence; fiscal integrity; and winning championships.

Since his arrival, he has been instrumental in Florida Atlantic's rise to Division I-A entrance into the Sun Belt Conference affiliation (one of the 11 I-A conferences) and has orchestrated both transitions. He initiated and chaired the University's brand identity campaign and saw it come to a conclusion with new marks in the spring of 2005. Along the way, a television contract was secured in 2004 that saw ESPN and Fox Sports become regulars at both home and away football contests including the 2005 home season opener, which aired nationally on ESPN2 and was hosted by Kurt Herbstreit and Mike Tirico, against Oklahoma State. The department also became the fourth university

Craig Angelos director of athletics

within the state of Florida to have an all-sports apparel deal with Nike, Inc., joining Florida State, Florida and Miami. The 2005-2006 year was also a pinnacle year for FAU women's athletic teams with seven of the 10 sponsored sports advancing to postseason play. In all, FAU captured five conference women's championships and was one of just eight schools nationally to capture five or more women's championships.

In Angelos' first three years at FAU, the Owls have captured 10 conference titles and FAU has represented the university in postseason competition 15 times. Three individuals earned All-America status while two earned Academic All-America honors. The department's commitment to a holistic approach to studentathlete excellence shows with more than 35% of the studentathletes maintaining a 3.0 G.P.A. and with the National Consortium for Academics and Sports honoring FAU as an Academics and Sports Outreach and Community Service Program Honor Roll member in 2005. This was made possible in part due to the recent creation of a Champs/Lifeskills program that assists the student-athletes development in the areas of academic and athletic excellence, personal and career development and community service.

Perhaps, most significantly, under Angelos' leadership the department has been able to develop a balanced budget plan that culminated with a balanced budget for the first time since the inception of the football program, which will subsequently create the long-term stability of the athletic programs.

Along with balancing the budget, has come a complete renovation of fundraising measures that have resulted this past year of an increase in major gifts of 400%, an Owl Club fund increase of 130% and an increase in special event

revenue of 150%. Angelos' efforts to market the teams, build a fan base and showcase the University on national television have greatly enhanced the overall image of the athletics program. In 2004, football ticket sales rose 30%, attendance was improved by 130% and student attendance rose 906% despite not playing a home game until six games into the schedule. During the 2005 season, he was instrumental in the department selling the most single game tickets in the history of the young football program that allowed the Owls to meet the requirements for becoming a full fledged T-A member.

Angelos has also had the opportunity to hire two new basketball coaches the first came to a conclusion in early April of 2005 with the hiring of Matt Doherty, which emphasized Angelos' commitment to the overall growth of the department. In just one season, men's basketball revenues tripled and attendance more than doubled. That foundation, laid by both Angelos and Doherty will be continued in 2006-2007 by former associate head coach and newly hired head coach Rex Walters who took over the program after the departure of Doherty to SMU.

Almost immediately after his arrival at FAU, Angelos initiated a master plan and review of all athletic facilities. The plan has already begun to be implemented within the recent ground breaking for a state of the art track and field complex and major renovation of the basketball arena. Perhaps the gem of the projects includes exploring the feasibility of building an on-campus football and basketball venue that would solidify the athletic department's position among top-tier institutions. His proposed plan not only includes the "Carrier Dome Like" facility, but more importantly, the entire University

would benefit by his vision of developing an innovation village that would create much needed additional student housing, retail establishments, additional parking, and a hotel and conference center that would all combine with a multi-use dome stadium to make FAU a leader in the country and take FAU to extraordinary heights

Prior to coming to FAU, he was the Deputy Director of Athletics and Chief Operating Officer at Indiana University since January 2002. While there, he supervised many aspects of the athletic department including the football program and was instrumental in negotiating a Nike contract for 23 of its 24 sports. Previously, he was at the University of Miami (FL) for eight years, serving in a variety of positions but mostly in the number two-spot under athletics director Paul Dee. Prior to arriving on campus, he spent three years at the NCAA as a legislative assistant interpreting rules and regulations of the association. He is now entering his 16th year as an administrator in intercollegiate athletics.

A graduate of the Creighton University School of Law in Omaha, NE, Angelos worked for a short time in a mid-size litigation firm in Los Angelos, CA. However, he ultimately decided to combine his legal background and his love for athletics and gravitated towards a career in intercollegiate athletics. During his undergraduate years at Brigham Young University in Provo, UT, Angelos was the starting first baseman on the varsity squad. He later played for one year in the Italian professional baseball league in Udine, Italy.

The 44-year old Angelos and his wife, Kristin, have been married for 21 years and keep busy with their six children, Alayna (17), Alexis (14), Abigail (11), Austin (9), Aaron (6), and Alivia (3).



Athletic Review

BASEBALL...

finished their final season in the Atlantic Sun Conference

(A-Sun) and found themselves without five starters for the majority of the season. The team battled throughout the year ending with the season's first three-game sweep of a conference opponent and earning a no. 4 seed in the

a no. 4 seed in the
A-Sun Tournament. The program
saw its fourth former player reach
the major leagues as Tommy Murphy
debuted with the Los Angeles
Angels of Anaheim.

MEN'S BASKETBALL...ended the season with the best conference record in program history (14-6) and claimed third place in the A-Sun. The Owls, who led the conference in assist-to-turnover ratio, averaged an assist on nearly 60% of their field goals and shot a conference-best 39.9% from three-point range. Rex Walters, who played for seven seasons in the NBA, was promoted to head coach in April.

WOMEN'S BASKETBALL...had tremendous success, winning the A-Sun Championship and receiving a berth to the NCAA Division I Tournament for the first time. The team's 16-4 A-Sun record was the best ever for the Owls, who also had their first 20-win season at the Division I level. First Team All-Conference selection Shontavia Williams set FAU's career scoring mark with 1,466 points.



CHEER TEAM...is a regular at home and away football games, men's and women's basketball games and is a constant at community events. The squad has found a balance between spirit, competition and education. The team finished second in 2001 and 2003 at the NCA competition and owns a national pairs championship.

women's team capture fifth place in the A-Sun Championship, led by All-Freshmen runner Elodie
Mouthan. Three Owls finished in the top 21 for the women, with three competing in the NCAA Regional. Earl Barlow paced the men's squad to a 10th-place finish at the conference meet, taking 43rd individually.

pance...has garnered national recognition at FAU. The dance team, which performs at football and basketball games as well as pep rallies and charitable events, placed second in the nation in 2005 at the National Dance Association competition.

FOOTBALL...faced a tough schedule. Florida Atlantic played Kansas, Oklahoma State, Minnesota and Louisville, one of the nation's most difficult non-conference schedules. The Owls posted a 2-5 Sun Belt record in their first full season of conference play. Willie Hughley, one of 10 letterwinners lost from the squad, was signed by the Cleveland Browns as a free agent and former quarterback Jared Allen ('04) led the Amsterdam Admirals to NFL Europe's World Bowl.

MEN'S GOLF...saw Mike McMillan earn A-Sun All-Freshmen Team honors after finishing 19th in the 2006 A-Sun Championship. The Owls took seventh as a team in the conference and look forward to 2007, losing just one senior among its top five players. The season was also highlighted by a third-place finish at the NSU Spring Classic.

took third place in the A-Sun Conference
Tournament behind the efforts of Praewnapa
Phol-Uaypom, the A-Sun Freshman of the Year.
Phol-Uayporn took third individually, shooting a tournament-best 70 in the final round. Head coach Joan Joyce returns four of her top five players for 2007.


soccer...

MEN'S

place in the A-Sun
Conference and reached
the semifinals in the
A-Sun Championship. Junior
forward Andrew Helm was the
no. 1 overall pick in the Major
League Soccer (MLS) Supplemental Draft

League Soccer (MLS) Supplemental Draft in January. In February, the Owls found a new home, joining the Atlantic Soccer Conference for the 2006 season. The conference champion earns an automatic bid to the NCAA Tournament.

FLORIDA ATLANTIC UNIVERSITY



Conference, winning its ninth conference title in the last 10 years. Taking advantage of their seventh NCAA Tournament berth, the Owls reached the regional final for the first time. FAU finished second in the A-Sun during the regular season, going 15-5, and went 35-25 overall, the 11th consecutive season with 35 or more wins.

earned the University's first Sun Belt Conference championship. Junior Ellie Weberg captured two All-American honors, finishing fourth in both the 100 and 200 breaststrokes. Sophomore Kevin Bartell took 12th in the 100 breaststroke at the NCAA Championships, while the men finished third at the Sun Belt Championships.

MEN'S TENNIS...experienced a transitional season under the direction of first-year head coach David Komie. The Owls turned the corner, landing a top-20 recruiting class scheduled to begin play in 2006-07. Komie's 2006 squad battled teams like Miami, Wisconsin and Tennessee, among others, and shut out Jacksonville 6-0 in regular season A-Sun Conference play.

WOMEN'S TENNIS...won five-consecutive matches in March and earned victories over Toledo, Syracuse, Army and Brown during the season. Sophomore Claudia Kecht was named to the A-Sun Second Team and Danielle Simone was recognized on the All-Freshmen Team all under the direction of head coach Mary Dailey.

WOMEN'S TRACK AND FIELD...

took second place at the A-Sun
Conference Indoor Championship
and third place at the A-Sun
outdoor meet. Freshman Krystena
Castro won the indoor shot
put and outdoor discus
titles. Raynell Hagberg
took two individual indoor
titles while junior Yanique
Booth won the 60-meter

hurdles indoor. Booth,

Castro and the 4x400 relay team all qualified for the NCAA Outdoor Regional. In May the Owls broke ground on a new outdoor varsity track.

VOLLEYBALL...went a perfect 9-0 in the A-Sun Conference and finished an all-time best 29-3 overall, taking the A-Sun tournament and the program's third berth to the NCAA Tournament. Senior Kelly Paiva was named A-Sun Player of the Year and earned both All-Region and All-America honors. Head coach Jody Brown was recognized as A-Sun Coach of the Year.

Year. Head coach Brian Dooley was

recognized as A-Sun Coach of



MELISSA DAVVSON became Florida Atlantic Associate Athletic Director and Senior Woman Administrator June 1, 2001. She is the University's first person to hold the SWA position, in a full-time capacity, demonstrating the University's commitment to the growth and development of women's sports.

Since coming to Florida Atlantic, Dawson placed her finger prints on the quality of game operations, worked to improve facilities and consolidated

Melissa Dawson

ASSOCIATE AD - SENIOR WOMAN ADMINISTRATOR

both the training rooms and the equipment room to encompass the needs of the entire athletic department. She supervises several teams, and monitors student-athlete welfare for the entire department.

Dawson came to FAU from Florida State University. While the title of SWA is new for her, the inner workings of college athletics is not. The Inverness, FL native held various positions at FSU during her 12-year tenure, all of which are an asset as FAU continues to strive towards success.

She was hired in 1990 as an equipment manager for the Seminoles and was promoted in 1991 to an Administrative Assistant position. In that role,

Dawson worked directly with women's volleyball, basketball and softball. She graduated in April of 1992, from Florida State, with a Bachelor of Science in Physical Education.

The following Fall, Dawson's title, but not home, changed once again to Assistant Home Event Manager, a position that provided her the opportunity to coordinate all invitationals, conference championship and NCAA tournaments hosted by FSU.

She was promoted again in August of 1993 to Assistant Director of Athletic Facilities and Operations, a position she held until her departure from FSU for FAU. As FSU's Assistant Director of Facilities, Dawson directly

supervised the daily operations of volleyball, soccer and softball and assisted in the daily game operations for tennis and swimming. She also served as the manager of eight athletic facilities, the liaison between FSU and Nike and supervised an equipment staff of five, all while earning a Master of Science in Athletic Administration in April of 1996. She has served as the tournament director or assistant tournament director for ACC Championships, NCAA Regional Championships and the 1996 NCAA Division I Women's Tennis Championship.



ED HAYWARD came to FAU in March of 1996 with the daunting task of establishing a strong compliance office while preparing and guiding the University through the NCAA Self-Study.

Hayward was rewarded in the winter of 1999 with a promotion to Associate AD at which time he assumed the

Ed Hayward

ASSOCIATE AD - COMPLIANCE

responsibility of overseeing several sports. Hayward came to FAU after serving as Florida International University's Compliance Retention and Academic Support Athletic Coordinator from January 1992 to February 1996.

Hayward, who received his masters of science in sports administration in December of 1991 from St. Thomas University, came to Florida from Tennessee Technological University where he served as Admissions Counselor from the University's Office of Admissions from 1988 to 1990.

Hayward, who received his B.A. with an emphasis in journalism in 1988 from Tennessee Technological University, became involved with the support and advisement of Foot Fraternity Inc (football) while working at Tech and continued his community support upon becoming a resident of Miami. He was a four-year letterman for the Golden Eagles ('83-'85, '87) and in the program's extended history Hayward is one of seven to rush for 1,000 yards (1,021 '85).

He has been a road race coordinator for the Miami

Runners Club and has served on the board of directors. Hayward also volunteers for Boys Town of Florida, Miami division, and was a football coach for the North Miami Parks' Recreation Department.

Hayward resides in Miami with his wife, Lisa, and three children Christian (11) and Myles (8) and daughter Virginia Brya (4).



RANDY LANGEJANS joined the Florida Atlantic staff in June of 2004 with the responsibility of overseeing the fiscal operations of the athletics department.

Since coming to Florida Atlantic, Langejans has been instrumental in

Randy Langejans

ASSOCIATE AD - BUSINESS OPERATIONS

growing and managing a competitive budget for 18 sports along with numerous department support areas. He also assisted with the development of a comprehensive business plan for the department which included a balanced three-year model forecast.

Langejans joined the Owls after spending 20 years in various roles at Northern Arizona University. At NAU, he started as a graduate assistant football coach, moved into the areas of athletic ticketing and event management before his role in business operations, which began in 1990. In that capacity, the Northern Arizona graduate was responsible for the fiscal affairs of the athletic department, which included all sports camp activity. As he developed into his role, Langejans was afforded additional responsibilities, which included event management, football scheduling and travel. During his last two years at NAU, he also oversaw the day-to-day operations of football, men's basketball, and the men's and women's cross country and track and field teams.

He has served as the tournament manager for a number of

conference post-season events and also served a member of the NCAA Division I men's tennis national committee of which he was the national chair during the 2004 season.

A former 20-year high school sports official, he earned his degree in recreational leadership with an emphasis in business administration in 1984.

Langejans and his wife, Bonita, were married in Maui in March of 2006, and reside in Boynton Beach, FL.



TERRY MOHAJIR was named Florida Atlantic University's Associate Athletics Director for Development in December 2004.

Since coming to Florida Atlantic he has been heavily involved in creating a comprehensive fundraising program with a focus on major gifts, annual fund and special events. Since Mohajir arrived, the department has enhanced the major gift program 400 percent, and has increased Owl Club giving 130 percent. In

Terry Mohajir

ASSOCIATE AD - DEVELOPMENT

addition, the special events revenues have increased 150 percent. He also coordinates all fundraising efforts for the proposed 170 million dollars' worth of facilities expansions.

Mohajir joined the staff after serving in a similar role at the University of Missouri-Kansas City. His last appointment at UMKC saw him serve as the assistant athletics director for external relations, a position he held from 1997 to 2004.

As the assistant athletics director for external relations at UMKC, Mohajir oversaw all marketing and promotions, sports information, fundraising, radio and TV contracts, corporate sales, tickets and event operations.

While at UMKC, Mohajir was responsible for a 450 percent

increase in the educational athletics endowment. He oversaw an 80 percent increase in sponsorships and an 89 percent upswing in the athletics fund donor base. There was also a 33 percent increase in ticket revenue under his direction. One of his more visible accomplishments was leading the fundraising and construction efforts for a new training room and strength and conditioning center.

Mohajir organized the bid and successfully pitched to the conference presidents to host the Mid-Continent Conference men's and women's basketball championship tournaments in 2003 and 2004. He directed and hosted an exempt, eight-team Thanksgiving basketball tournament. He also organized UMKC's effort to land the 2005 NCAA Women's Basketball Midwest Regional. Additionally, Mohajir

oversaw the operations of the Hospital Hill Run and the 2002, 2003 and 2004 USA Track and Field Association men's half-marathon national championships.

Prior to working at UMKC, Mohajir was a football ticket sales and promotions account executive for the University of Kansas from 1996-97 and was an assistant offensive line and gameday special team's football coach for the Jayhawks from 1993-96. Mohajir graduated from Arkansas State with a major in sports management and a minor in marketing in 1993 where he was a starter on the football team. He earned a master's degree in Sports Management from the University of Kansas in 1997.

Mohajir and his wife, Julie, have two daughters, Maria (5) and Molly (3).

Assistant Directors



Shelley Binegar
ASSISTANT AD - DIRECTOR
OF THE OWL CLUB



ASSISTANT AD — MARKETING AND LICENSING



Katrina McCormack

ASSISTANT AD
MEDIA RELATIONS



DR. MICHELLE DOMAS BROWN is the Director of the StudentAthlete Center for Academic Excellence.

Reporting to the Dean for Undergraduate Education, Brown oversees the academic counseling and life skills staff, and serves as a liaison between the athletic and academic

Michelle Brown, Ed.D.

DIRECTOR, CENTER FOR ACADEMIC EXCELLENCE

communities at FAU. Brown's objective is to ensure that every student-athlete has the resources and support structure in place to reach their educational goals.

Brown has been at FAU since 1997. Before taking her position with the SACAE in October 2002, she was an Assistant Director for Freshman Programs. Throughout her tenure at FAU, she has worked with students in many capacities focusing on their personal development and academic success.

The balance between academics and athletics has been a very important part of Brown's life.

Brown earned a full athletic scholarship in volleyball at West Virginia University and decided to become a Mountaineer. She had a successful Division I athletic career earning several awards, including being named on the GTE Region-2 All-Conference Academic First Team and the Atlantic-10 All-Conference First Team. She graduated with honors in four years with a Bachelor of Arts in International Studies and Foreign Languages.

Having earned the Atlantic-10 Post Graduate Scholarship and a graduate teaching position, she continued her education by earning a Master of Arts in Foreign Language from West Virginia University. In 1995, Brown married Jody Brown and returned to Boca Raton where her husband became the FAU Head Volleyball Coach. While working full-time at FAU, she earned her Doctorate in Education in Educational Leadership, Higher Education Administration.

Dr. Brown and Coach Brown have one son, Kaja.



QUENTIN BALL joined the Florida Atlantic University academic staff in fall 2005 as the Associate Director of the Student Athlete Center for Academic Excellence.

His primary responsibilities include coordinating the academic efforts for the football team.

Ball comes to FAU from Saint Peter's College in Jersey City, New Jersey, where he was the Academic/Athletic Coordinator. His main role at Saint Peter's was to determine and certify the eligibility of student-athletes.

Quentin Ball

ASSOCIATE DIRECTOR, CENTER FOR ACADEMIC EXCELLENCE

Additionally, he was responsible for the advisement of all student-athletes and the monitoring of every student-athlete's degree progress. He served as the CHAMPS/Life Skills Coordinator and assisted with the SAAC. Outside of his athletic department duties he served on the President's Enrollment Council and was a charter member of the First Year Experience Committee. He joined the Peacocks in the summer of 2004.

Prior to Saint Peter's, Ball worked at USF for nearly two years in a similar role as an academic advisor. There he primarily advised the men's and women's basketball student-athletes. He worked directly under the supervision of Phyllis Labaw and was involved in many of the changes that took place throughout the growth of the athletic academic program during the time the school was selected to join the Big East Conference. Additionally, Ball was the Practice Coordinator and Floor Manager when USF hosted the 1st and 2nd Round NCAA Men's Basketball Tournament.


Ball received his master's degree in human performance with a specialization in sport management in December 2001 from the University of Alabama. While working toward his degree he also completed a graduate assistantship at the school's Center of Athletic Student Services. His primary responsibilities involved working as a graduate academic counselor to the football and men's basketball programs.

The St. Louis, Missouri native graduated from the University of Florida in 2000 with a bachelor's degree in business administration with a concentration in sports management. During his four years at UF he served as a student manager for the men's basketball program. He was a member of the program when the team played for the National Championship in 2000.

He is married to the former Shannon Brubaker of Gainesville, Florida.

FLORIDA ATLANTIC UNIVERSITY

FLORIDA ATLANTIC UNIVERSITY





Keva Anderson-Konsker Academic Counselor



Brian O'Hara Academic Counselor

FLORIDA ATLANTIC UNIVERSITY is committed to each student-athlete as a total person. Participation in athletics is important, but it represents only one aspect of a student-athlete's college experience. Student-athletes at Florida Atlantic University have the opportunity to participate in one of the top athletic programs in the country. More importantly, they have the opportunity to earn a degree from an outstanding academic institution, one that will provide them with the necessary skills and experiences to find success and fulfillment well beyond college.

The University's commitment to the student-athlete is a dual one. Participation in the athletic arena is not viewed as an obstacle to the attainment of one's educational goals, rather it is seen as a complementary activity. Each supports the other. Athletic excellence is stressed,

but academic achievement is never compromised.

The University realizes that student-athletes are required to commit a large percentage of their personal time to University-sponsored athletic activities. For this reason, the University recognizes the need for a support program for its intercollegiate athletes. The Student-Athlete Center for Academic Excellence is designed to assist all student-athletes in achieving their educational goals.

Academic counselors work collaboratively with faculty and campus advising centers to ensure that student-athletes are taking the appropriate classes and making progress toward their degrees. Counselors also work with students on a variety of learning enhancement activities, including study skills and time management strategies. In addition to individualized counseling, a comprehensive

tutorial program is also available to student-athletes through the Academic Center. Tutors come highly recommended by faculty and they are generally available to work with students in all subject areas.

The Student-Athlete Center for Academic Excellence also coordinates community outreach and "life skills" activities for FAU student-athletes. FAU takes considerable pride in the accomplishments



Sara Mahoney Academic Counselor

of our student-athletes in the community. In fact, the FAU Athletic Department was recognized recently by the National Consortium of Academics and Sport as one of the top universities in the country for commitment to community service.



Rebekah Gingras Academic Counselor





Spring 2006 Graduating Class

CHAMPS/Life Skills Program



PERSONAL DEVELOPMENT

The Student-Athlete Center for Academic Excellence offers a variety of personal development programming for studentathletes. In recent years, FAU's personal development programming has been conducted through a series of workshops designed to help students not only make a successful transition to college life, but also to prepare them for success beyond FAU once they graduate. Recent workshops have focused on time management, study skills, drug and alcohol awareness, gambling, financial planning, sport psychology, and health and wellness topics.

FAU's Life Skills program also includes sections of the First Year Experience course (SLS 1501) that are specifically designed for freshmen studentathletes. These classes are required for all freshmen student-athletes. While the curriculum for these classes will follow the traditional SLS model that is currently in place



at FAU, certain topics (e.g., time management, freshmen transitional issues, drug and alcohol education, communicating with the media, etc.) are taught in a manner that will help meet the unique needs of the student-athlete population. Students'

involvement with this class has had a positive impact on their academic performance and helps them build a strong connection to the FAU community.

FLORIDA ATLANTIC UNIVERSITY

STUDENT-ATHLETE ADVISORY COUNCIL (SAAC)

Each athletic team at FAU has at least two representatives on the Student-Athlete Advisory Council (SAAC), a leadership and service organization that exists for the betterment of the student-athlete experience. SAAC meetings provide students with a vehicle to express any concerns they may have with existing practices and to offer suggestions for improvements in the future. The SAAC also organizes a wide variety of community outreach activities each semester. This past year was particularly productive for the SAAC as they organized a holiday party for

and donated gifts to a community of underprivileged youth and held a National Student-Athlete Day event that exposed a group of children to the life of a college student-athlete.



CAREER DEVELOPMENT

The Student-Athlete Center for Academic Excellence strives to provide its student-athletes with opportunities for career exploration, development, and job placement. The center achieves these goals by offering the student-athletes a variety of programs to prepare them for their future careers. These programs include mock interview days, workshops on interviewing skills, networking, and dressing for success, and resume and cover letter information sessions. This past year, the SACAE also developed



several programs to help with job placement. The center developed a Job Bank to assist students with finding summer jobs and internships.

MENTORING PROGRAM



The SACAE also initiated a Student-Athlete Mentor Program. This program is designed to match FAU student-athletes with business people in the greater South Florida community with similar fields of interest. Mentors become off-

campus advisors to students, able to introduce students who are well schooled in theory to the real and practical world of business. The program is also a fine opportunity for students to make friends in the business community and receive advice and help from very successful people.

COMMUNITY SERVICE



Throughout the academic year, FAU's student-athletes continuously interact with several community organizations through clinics, fundraisers, and educational enhancement initiatives in schools, after-school programs, and non-profit organizations. Here are a few organizations that teamed with the Owls in 2005-06.

- YMCA
- Del Prado Elementary School
- Special Olympics
- Boys & Girls Clubs of Broward & Palm Beach Counties
- Broward County Library
- March of Dimes
- At-Risk Programs
- American Cancer Society
- Ronald McDonald House
- Dixie Manor Community Center
- Rape & Incest National Network
- Hammock Pointe Elementary School
- Palm Beach and Boca Raton Chambers of Commerce



Owls in the Community



FAU's student-athletes, coaches, and administrators show a commitment to service as they are involved in a wide range of community outreach activities throughout the year. FAU believes in the importance of interaction between the student-athletes and the community and strives to uphold a broad based program of service to the greater South Florida region. This comprehensive community outreach program helps the student-athletes develop an appreciation for and a life-long commitment to volunteerism.







Ed Hayward Associate AD/Compliance



Brian Warcup Dir. Compliance

Ask Before You Act – Call **561.297.2992** Florida Atlantic University's Athletic Compliance Office functions within the realm of the University's compliance structure, coordinating, monitoring and verifying compliance and meeting all NCAA requirements. FAU is committed and compelled to the principle of institutional control in the operation of its athletics department in a way that is constant within the rules and regulations of the NCAA and the University.

The Athletics Compliance Office commitment is to maintain control of its athletics program through responsible administrators, faculty and institutional bodies; to educate coaches, staff, student-athletes and other individuals involved with the athletics program of their institutional responsibilities under the rules; to develop operating systems within the athletics department and the University that provide guidance in how to work within the rules; and to discover and report any violations of the rules that occur. Each individual involved in intercollegiate athletics is obligated to maintain competency in

knowledge of the rules; to act within his or her realm of responsibility in full compliance with the governing legislation; and to report any violation of NCAA, conference and/or institutional rules of which he or she is aware.

Compliance

As the University strives for excellence on and off the field of competition, the highest regard for ethical conduct must also be sought. In order for the athletic department to exist, outside participation is required and must be emphasized. However, any inappropriate activity outside the rules and regulations of the NCAA could jeopardize the student-athlete's eligibility to compete athletically. Everyone involved inside or outside the University must do his or her part in order to foster an environment that is supportive of the NCAA operating principle of competitive equity. Each person has a role and responsibility and has accountability when it comes to compliance of NCAA rules and regulations.

FIVE RULES OF ATHLETIC COMPLIANCE

- 1 Only coaches and athletic department staff members are permitted to be involved in the recruiting process. Alumni, friends and "other representatives of athletic interest" who are not employed by the University are not permitted to contact a prospect (or members of the prospect's family) by letter, telephone or in-person (on or off campus) for the purpose of soliciting their participation in the athletic program. FAU faculty members are permitted to have contact with the prospects, but only while on the campus.
- 2 A prospect remains a prospect even after he or she signs a Letter of Intent or financial aid agreement to attend the University. The prospect does not lose his/her prospect status until the start of classes at FAU or the beginning of official team practice prior to the start of classes.
- 3 The prohibition of contact with a prospect is intended to relate to unavoidable incidental contacts with a prospect by representatives of a member institution's athletics interest. It is understood that such a contact is not prearranged by the athletics representative or an athletic department staff member; is not made for the purpose of recruitment of the prospect: and involves only normal civility. For example, if you meet a high school student or junior college student-athlete, you can talk with them about anything except FAU athletics. If you are attending a public function and find yourself talking to the parents of a prospect, you can talk about anything that doesn't relate to the athletic department.
- 4 If a student-athlete accepts any benefits or special consideration based on his or her status as an athlete or because of athletic skill, the student-athlete will lose all eligibility for intercollegiate athletic participation. Do not do anything for prospective or enrolled student-athletes without specific authorization from the FAU Athletic Compliance Office.
- 5 Representatives of athletic interest are reminded that NCAA rules regarding enrolled student-athletes remain in effect throughout the entire year, including summer breaks. When student-athletes complete their final season of eligibility, they must abide by NCAA rules until the end of that academic year and/or until they are no longer receiving athletically related financial aid.



Medical Staff



Randy Warren joined the Florida Atlantic University athletic training staff in the fall of 2000 as an assistant athletic trainer. He was named head athletic trainer in the spring of 2002. Warren has over ten years of experience with professional and high school sports teams.

As head athletic trainer, he is responsible for the operation of FAU's sports medicine program. He also supervises and

Randy Warren

HEAD ATHLETIC TRAINER

coordinates medical coverage of four full-time and six part-time certified athletic trainers. Along with those responsibilities, Warren acts as the primary athletic trainer for the men's basketball team.

Warren is certified as an NATABOC athletic trainer, strength and conditioning specialist and American Red Cross CPR instructor. Before coming to FAU, Warren was the head athletic trainer for Norfolk (VA) Public Schools for two years. At the same time, he was completing his graduate work at Old Dominion University, where he received his Master of Education in Sports Medicine in May 2000.

Prior to that, Warren received his undergraduate degree from the University of North Carolina in May 1998, with a B.S. degree in Sports and Exercise Science. While at UNC, he served as head student athletic trainer for softball and also worked with the football, track and field, and gymnastics programs.

Warren also was an intern athletics trainer at the San Francisco 49ers' 1997 training camp, covering practices...both home and exhibition games.



Cleveland Clinic Florida



At Cleveland Clinic Florida everything's included - even the doctors. Cleveland Clinic is South Florida's only complete medical campus offering comprehensive medical services from evaluation and diagnosis through hospitalization and follow-up

care, all in a single convenient South Florida location - an easy 38 minute (or less) drive from any FAU campus in South Palm Beach or Broward counties. With more than 100 in-house doctors, representing over 35 medical specialties, we keep everything you need for your healthcare in one place: your medical records, your doctors, and you. We call it "connected healthcare." Our multi-disciplinary team approach and physician interaction allows us to provide the highest quality of care. So end the medical runaround. When you need specialty care, connect with Cleveland Clinic Florida. From discovery to recovery, it all happens here.

Cleveland Clinic Florida is proud to serve as the official sports medicine team of the FAU Owls. Whether you have a sports injury, a complex medical problem, or need a second opinion, Cleveland Clinic Florida offers specialty treatments and services found in very few healthcare facilities, anywhere - minimally invasive surgery, robotic surgery, spine and failed back surgery, sports medicine with unique therapy equipment, cardiac surgery and much more - performed by some of the leading doctors in South Florida.

Experience connected healthcare.
Connect with Cleveland Clinic
Florida.



Dr. Len Remia M.D. joined Florida Atlantic University in 2005 as medical director and team orthopedic surgeon. He graduated from the Boston

Dr. Len Remia, M.D.

TEAM PHYSICIAN

University School of Medicine Magna Cum Laude and completed his orthopedic surgery residency at Harvard Medical School.

He will work with FAU as part of the Florida Atlantic -Cleveland Clinic Florida partnership. At Cleveland Clinic, Dr. Remia serves as Chairman of the Department of Orthopedic Surgery and Head of Sports Medicine. Dr. Remia completed his fellowship training in sports medicine at the Kerlan-Jobe Clinic in Los Angeles, CA.

He has authored several studies and presentations on various subjects, mostly in the area of joint surgery and sports-related injuries.

Dr. Remia is a current member of the AAOS, AOSSM, and the

American Medical Association. He is certified by the American Board of Orthopedic Surgery and holds licenses in California, Massachusetts and Florida.

He currently resides in Ft. Lauderdale, FL, with his wife, Lauren, and son, Harrison.



Dr. David Westerdahl, M.D. joined Florida Atlantic University in the fall of 2005 as

Dr. David Westerdahl, M.D.

TEAM PHYSICIAN

part of the FAU partnership with the Cleveland Clinic.

Dr. Westerdahl specializes in sports medicine including non-surgical orthopedics, sports injuries, exercise related medical disorders, and neck and back pain.

He received his undergraduate degree from Washington State

University in 1996 and earned his doctorate from Loma Linda University in 2000.

Dr. Westerdahl completed his fellowship with the Cleveland Clinic Foundation and his family practice residency with the Florida Hospital in Orlando, FL.

He holds medical licensure in Florida, Oregon and Ohio. He

belongs to the American Medical Society of Sports Medicine, American College of Sports Medicine, American Association of Family Practice and the Florida Academy Family Practice.



There is an old saying of "put your money where your mouth is." Dr. Richard Staller, Florida Atlantic University's 48th Football Founder, joined in head coach Howard Schnellenberger's efforts to bring football to the FAU

Richard Staller, D.D.S.

TEAM DENTIST

campus and has backed up his efforts by helping with the Owl Club and by working with the athletic training staff. He is the department's first and only team dentist and has totally dedicated himself to making the life experience of student-athletes better, through his efforts to institute a custom mouth guard program for all FAU athletes as well as treating all other dental needs. His devotion to the program and family was also a perfect link when he encouraged the athletic department's Champions Clubto support a scholarship drive by naming a

quarterback scholarship in honor of his father. Dr. Staller also currently serves as president of the Owl Club, the official booster organization of FAU Athletics.

Dr. Staller, who currently practices in Delray Beach with his staff and three dental specialists, is a graduate of Villanova University and Temple University School of Dental Medicine. He is a member and fellow of many national and international organizations including the Academy of General Dentistry, the Academy of Cosmetic Dentistry, the International Congress of Oral

Implantology, and the International Academy for Sports Dentistry. Dr. Staller is on staff at several local hospitals and has lectured extensively all over the United States on various dental topics including cosmetics, implants, reconstruction, and sports dentistry.



Dr. Mitchel Smith SPORTS PSYCHOLOGY CONSULTANT



Dr. Bruce Fischer, D.C., P.A.



Dr. Robert Klein, D.C.



MICHAEL SHORT joined FAU Football in the fall of 2000 and was instrumental in the purchase of all equipment and the layout of the Tom Oxley Center's Equipment Room. Just four years later, Short was recognized by his peers as the South Region Equipment Manager of the Year.

Short first met Coach Schnellenberger after he transferred from

Mike Short


EQUIPMENT MANAGER

the University of Georgia and became a student manager at the University of Miami, where Schnellenberger was coaching.

Short's 23-year relationship with UM (1977-2000) saw him develop professionally from a student manager to the university's equipment manager, a position he held from 1987 to 2000. He is one of a handful who experienced the team's rise from near extinction to the '80's dominance, to the fall of the early 90's and its return to power in 1999. Short was a member of the staff for three National Championship teams at the University of Miami ('83, '89, '91).

Short has published two articles on equipment management in Athletic Business. He has also served as a speaker at three AEMA (Athletic Equipment Managers Association) conventions on shoulder pad fitting. He is a frequent speaker at high schools throughout Miami-Dade and Broward counties. He also serves on the advisory council for Schutt Athletic, Riddell, and World Sporting Goods.

The Miami native has one daughter, Kirsten Leigh (13).



Short and daughter Kirsten



HUNTER HINKLE joined Florida Atlantic University's Athletic Equipment Staff in August of 2003 as

Hunter Hinkle

ASSISTANT EQUIPMENT MANAGER

Assistant Equipment Manager. His responsibilities include assisting with football and overseeing the remaining 16 sports. With his arrival came football's three-a-days and preseason for five teams.

Hinkle came to FAU with football equipment experience at both the collegiate and professional level. He served as a student equipment manger for both football and baseball at Oklahoma State from 1994-2001 while working on his degree in biology, a degree he earned in 2002.

Capitalizing on his collegiate experience, the Owasso, OK native began his professional career as an assistant manager for the New York Jets, a position he served until coming to FAU.



TONY SMITH was named Florida Atlantic University's head strength and conditioning coach in May of 2005.

He came to FAU from the University of Mississippi where he served as the senior strength and conditioning coach since 2001, and where he worked directly with football and men's basketball.

Prior to Ole Miss, Smith served a stint at the University of Findlay where he was the director of strength, speed and conditioning for 26 sports, working directly with football, and both men's and women's basketball.

From 1999-2001 he served as a graduate assistant at Clemson University where he assisted

Tony Smith

HEAD STRENGTH AND CONDITIONING COACH

with 14 intercollegiate athletic teams and worked directly with football. His work at Clemson followed a two-year stop at Gardner-Webb University where he was the director of strength, speed and conditioning.

He has also worked as a defensive line coach at both Gardner-Webb, where he was a student coach from 1997-1998, and at North Greenville College from 1995-97.

Smith served in the military and earned a rank of E-4 and received the Outstanding Achievement Award and Good Conduct Medal.

His professional achievements include working with Ole Miss at the Cotton Bowl as well as the 2002 NCAA men's basketball tournament, the 2000 Gator Bowl and the 1999 Peach Bowl with Clemson, assisting with Gardner-Webb's record NCAA Division II turnaround in 1997 when the team improved from 2-9 to 8-3, and North

Greenville College's five victories as an inaugural program.


Smith is certified by the Collegiate Strength and Conditioning Coaches Association (CSCCa) and is a Specialist in Sports Conditioning (SCC) by International Sports Science Association. He is also a member of the Collegiate Strength and Conditioning Coaches Association.





ASSISTANT STRENGTH AND CONDITIONING COACH







Head Coaches



Jody Brown Volleyball



Kevin Cooney Baseball



Mary Dailey Women's Tennis



Kos Donev Men's Soccer



Brian Dooley Women's Soccer



Chancellor Dugan Women's Basketball




Steve Eckelkamp Men's and Women's Swimming/Diving



Heather Henderson Cheer



Joan Joyce Softball and Women's Golf



David Komie Men's Tennis



Dyanne Loput
Dance



Howard Schnellenberger Football



Alex Smolka Men's and Women's Cross Country/ Indoor and Outdoor Track



Rex Walters Men's Basketball

FLORIDA ATLANTIC UNIVERSITY



Oliver Agh Assist. Swim



Keva Anderson-Konsker Academic Counselor



Michael Balado Assist. Men's Basketball



Quinton Ball Assoc. Dir. Academics



Justin Bauman Men's Basketball Operations



Shelley Binegar Assist. AD Owl Club



Mike Boseak Assist. Media Relations



Michelle Brown Dir. Center Academic Excellence



John Burnside Assist. Trainer



Joe Corozza Assist. Football



Matt Corwin Assist. Cross Country



Steve Cutcher Football Video



Ken Czerniak Sport Turf Manager



Danielle DanielDir. of Operations



Melissa Dawson Assoc. AD-Facilities & Oper.



Dawn Elston Assist. Media Relations



Dr. Bruce Fischer D.C., P.A.



Tony Fossas Assist. Baseball



Johnny Frost Assist. Football



Luis Gajardo Assist. Men's



Chris Gnehm Assist. Women's



Justin Gremillion Assist. Trainer



Jeff Guin Assist. Men's Basketball



Courtney Hawkins Assist. Track



Ed Hayward Assoc. AD-Compliance



Ashley Henyan-DeLeva Dive



Cherese Hinckson Women's Basketball Operations



Hunter Hinkle Assist. Equipment



Jeff Hoerner Assist. Women's Soccer



Kirk Hoza Assist. Football



Niki Jones Assist. Swim



Mollie Kahn Assist. Women's Basketball



Cayse Kaverny Assist.Volleyball



Dr. Robert Klein D.C., P.A



Dexter LaMontAssist. AD-Marketing
and Licensing



Randy Langejeans Assoc. AD-Business



Vanessa Lefton Secretary Center Acad. Excellence



Shannon Litton Assist. Women's Basketball



Lester Lockett Campus Officer Liaison



Norberto Lopez Assist. Baseball



Sara Mahone Academic Counselor



Lynn McClary Adm. Assist. Football





John McCormack Assoc. Baseball



Katrina McCormack Assist. AD-Media Relations



Terry Mohajir Assoc. AD-Development



Wendell Moore Assist. Men's Basketball



Gary Nord Assist. Football



Brian O'Hara Academic Counselor



George Paskov Assist. Grounds



Matthew Pleskovic Assist. Strength



Todd Raasch Assist. Volleyball



Cecilia Ranger Assist. Business Manager



Eli Rasheed Assist. Football



Dr. Len Remia Team Physician



Milorad Risdovic Assist. Grounds



Jackie Robinson Assist. Grounds



Bo Rodriguez Assist. Business Manager



Karri Russ Assist. Trainer



David Serna Assist. Football



Mike Short Head Equipment Manager



Mitchell Smith Sports Psychologist



Tony Smith Head Strength



Dr. Richard Staller Team Dentist Owl Club President



John Stratton Assist, Softball



Betty Surman Office Assistant



Nina Taylor Office Manager Football



Sean Todd Coor. of Football Operations



Maryann Trapani Administrative Asst. Women's Basketball



John Vandevere Assist. Football



VanValkenburgh Assist. HC Football



Tamala Vaugh Assist. Women's Basketball



Thomas Vuicich Assist. Women's Golf



Leah Wahlgren Men's Basketball Admin. Assist.



Chan Walker Assist. Softball



Brian Warcup Dir. of Compliance



Randy Warren Head Trainer



Dr. David Westerdahl Team Physician



Dale Williams Assist. Football



Barkley Wyckoff Assist. Volleyball



Photos not available: Rebekah Gingras — Academic Counselor Monica Maeder — Assist. Cheer Andrew Plenn — Marketing Chris Stewart — Assist. Strength Coach

FLORIDA ATLANTIC UNIVERSITY Facilities



A University-wide ceremony was held to break ground on a new track. Expected completion is Spring 2007.

THE TOM OXLEY ATHLETIC CENTER

Tom Oxley, a local businessman, an FAU alum, and an avid polo enthusiast, stepped forward with a donation that allowed the athletic center to become a reality. The 54,000-square-foot, state-of-art facility houses the football locker room, training room, weight room, meeting rooms and coaches' offices. But, it doesn't stop there. The Oxley Center also opens its doors to individual locker rooms for women's track, soccer, softball and volleyball, as well as the respective coaches' offices. The Athletics Director and administrative staff also call the Oxley Center home. All FAU students are privileged to use the computer study lab and classrooms. The facility overlooks the baseball "B" field, the soccer game field, the softball stadium, the Boca Raton airport, and two football practice fields.



TENNIS COURTS

The men's tennis team, which ended the 2001 regular season with a No. 50 national ranking, an Atlantic Sun Championship, the first in a FAU men's sport, and its second-consecutive trip to the NCAA tournament, makes use of two tennis facilities. The newly renovated FAU courts complete the athletic complex, with six lighted courts nestled between the baseball stadium, behind the aquatics area and next to the soccer game field. The men's and women's tennis teams call Patch Reef Park home, a facility that houses 17 lighted tennis courts and locker rooms for both teams. It is also a practice or tune-up facility for professional tennis players training for one of the many South Florida tour events.



Facilities



BASEBALL STADIUM

FAU's baseball team, ranked as high as no. 8 nationally in 1999, is afforded the opportunity to practice on two full-dimension fields. Field "B" was the original home field for baseball, but with growing fan support, a new field was constructed in 1991. Plans are being considered for a new stadium. The stadium field, which features AAA baseball lighting, is known as the best playing surface in South Florida and recently received an endorsement from Cal Ripken. FAU fans enjoy the beach/picnic atmosphere along both foul lines where beach chairs, coolers and grills are a staple.



FOOTBALL PRACTICE FIELDS

Two full-sized practice fields are flanked by the Tom Oxley Athletic Center, and are used 12 months of the year. Room is available to add a astro-play surface.

SOCCER CHAMPIONSHIP PLAYING FIELD



The completion of what is now called the "Game Field" – better known to the women's soccer team as "Heaven" concluded the 10-year development of five oncampus soccer fields, in conjunction with the Greater Boca Raton Beach Tax District. FAU hosted the Atlantic Sun Conference Women's Soccer Championship in 2000 and 2003. The University has also served as practice site for several international teams, Team USA and the women's soccer professional combines.

FLORIDA ATLANTIC UNIVERSITY



AQUATIC CENTER

The swim team moved just yards away from its 25-yard pool to an Olympic-size meter pool. The meter pool has hosted the Independent Collegiate Conference Swim Meet and has served as the winter training facility for hundreds of collegiate swimmers, as well as the training site for FAU's men's and women's swim teams. The change to a meter pool was vital for the program to continue to attract Olympic swimmers to the teams. The pool also features a diving well for one and three meter events. The dive team also uses the Coral Springs Aquatic Center for platform practice and competition.



FAU ARENA

The FAU Arena opened its doors to women's basketball in 1984; men's basketball and women's volleyball were added in 1988. The facility seats 5,000 for games and houses locker rooms for two varsity teams.



Through the assistance of FAU football, Hooters, Inc. and the State of Florida Title IX fund, the Lady Owls can continue their success in one of the best softball facilities in the country. FAU, which just captured its seventh-consecutive championship and its fifth-consecutive regional appearance, plays on a palm tree-lined field complete with stadium, concession, press box and covered batting cage.



Dan Sheffler Golf 1976-77 Whitney Kraft Tennis 1982-83 Keith Foley Baseball 1983-84 Mike Ryan Baseball 1984-85 Kris Hnat Golf 1984-85 Bob Mucha Golf 1984-85 Karen Gray Golf 1984-86 Andrea Cox Tennis 1984-86 Bev Cox Swimming (100 fly, 500 free) 1985-86 Per Segerstrom Golf 1985-86 Scott Hay Baseball 1986 Scott Hay Baseball 1986 Laurence Bensimon Swimming (500 free, 1650 free, 200 free, 200 butterfly) 1986-87 Carol Gushwa Laurence Bensimon Jamie Herrington Tracey Hughes Tracey Hughes Swimming (Relay) 1986-87 Sabel Lardizabal Laurence Bensimon Carol Gushwa Jamie Herrington Swimming (Relay) 1986-87 Jack Penrod Baseball 1987-88 Karen Kuether Swimming 1988-89 Jamie Herrington Swimming 1988-89 Jamie Herrington Swimming 1989-90 Cynthia Viteri Wendy Safford Karen Brewer Kelly Wilson Neomi Lung Swimming (A00 IM, 200 breast) 1991 Martina Schmidt Tennis 1992 Kelly Wilson Swimming (Relay) 1990-91 Karen Kuether Swimming (A00 yard IM, 200 breast) 1990-91 Karen Kuether Swimming (A00 yard JM, 200 Butterfly, 500 free) 1990-91 Karen Brewer Swimming (100 yard breast) 1990-91 Karen Brewer Swimming (100 yard breast) 1990-91 Karen Brewer Swimming (100 yard breast) 1990-91 Wendy Safford Swimming (200 Yard Relay) 1990-91 Wendy Safford Swimming (100 yard breast) 1990-91 Wendy Safford Swimming (100 yard breast) 1990-91 Wendy Safford Swimming (100 yard Relay) 1990-91 Wendy Safford Swimming (100 yard Relay) 1990-91 Wendy Safford Swimming (100 yard Relay) 1990-91 Wendy Safford Swimming (200 Yard Relay) 1990-91 Wendy Safford Swimming (200 Yard Relay) 1990-91				
Keith Foley Baseball 1983-84 Mike Ryan Baseball 1984-85 Kris Hnat Golf 1984-85 Bob Mucha Golf 1984-85 Karen Gray Golf 1984-86 Andrea Cox Tennis 1984-86 Bev Cox Swimming (100 fly, 500 free) 1985-86 Bev Cox Swimming (500 free) 1985-86 Scott Hay Baseball 1986 Scott Hay Baseball 1986-87 Carol Gushwa Laurence Bensimon Swimming (500 free, 200 butterfly) 1986-87 Tracey Hughes Isabel Lardizabal Laurence Bensimon Carol Gushwa Jamie Herrington Tarcey Hughes Isabel Lardizabal Laurence Bensimon Carol Gushwa Jamie Herrington Swimming (Relay) 1986-87 Jack Penrod Baseball 1987-88 Karen Kuether Swimming 200 IM 1988-89 Jamie Herrington Swimming 1989 Karen Kuether Swimming 400 IM 1989-90 Cynthia Viteri Wendy Safford Swimming (200 Yard Relay) 1990-91 Martina Schmidt Tennis 1992 Kelly Wilson Swimming (Relay) 1992 Martina Schmidt Tennis 1992 Martina Schmidt Tennis 1992 Nadia Kruger Swimming (Relay) 1990-91 Karen Kuether Cheryl Barhydt Noemi Lung Wendy Safford Nadia Kruger Swimming (400 yard IM, 200 breast) 1990-91 Karen Ruether Swimming (400 yard free, 400 IM, 200 yard butterfly, 500 free) 1990-91 Karen Brewer Swimming (1650 free, 400 IM, 200 yard butterfly, 500 free) 1990-91 Karen Ruether Swimming (1650 free, 400 IM, 200 yard butterfly, 500 free) 1990-91 Wendy Safford Swimming (200 yard free, 200 back) 1992 Nadia Kruger Swimming (800 Yard Relay) 1999-90 Wendy Safford Swimming (800 Yard Relay) 1999-90 Wendy Safford Swimming (800 Yard Relay) 1999-90 Wendy Safford Swimming (800 Yard Relay) 1999-90	ı	Dan Sheffler	Golf	1976-77 I
Mike Ryan Kris Hnat Golf Kris Hnat Golf Bob Mucha Golf Golf Golf Golf Golf Golf Golf Golf	ı	Whitney Kraft	Tennis	1982-83
Kris Hnat Golf 1984-85 Bob Mucha Golf 1984-85 Karen Gray Golf 1984-86 Andrea Cox Tennis 1984-85 Suzette Brinkerhoff Diving (1 meter) 1984-86 Bev Cox Swimming (100 fly, 500 free) 1985-86 Per Segerstrom Golf 1985-86 Scott Hay Baseball 1986 Scott Hay Baseball 1986 Laurence Bensimon Jamie Herrington Tracey Hughes Tracey Hughes Sabel Lardizabal Laurence Bensimon Carol Gushwa Jamie Herrington Tracey Hughes Sabel Lardizabal Laurence Bensimon Carol Gushwa Jamie Herrington Swimming (Relay) 1986-87 Jack Penrod Baseball 1987-88 Karen Kuether Swimming 200 IM 1988-89 Jamie Herrington Swimming 1989 Karen Kuether Swimming 200 IM 1989-90 Cynthia Viteri Wendy Safford Karen Brewer Kelly Wilson Neomi Lung Swimming (200 Yard Relay) 1990-91 Martina Schmidt Tennis 1992 Kelly Wilson Swimming (Relay) 1990-91 Martina Schmidt Tennis 1992 Karen Kuether Swimming (Relay) 1990-91 Karen Brewer Swimming (Relay) 1990-91 Karen Brewer Swimming (100 yard IM, 200 breast) 1990-91 Karen Brewer Swimming (100 yard IM, 200 breast) 1990-91 Karen Brewer Swimming (100 yard breast) 1990-91 Karen Brewer Swimming (100 yard breast) 1990-91 Wendy Safford Swimming (200 yard free, 200 back) 1992 Nadia Kruger Noemi Lung Kelther Swimming (200 yard free, 200 back) 1992 Nadia Kruger Swimming (200 yard free, 200 back) 1992 Nadia Kruger Swimming (800 Yard Relay) 1990-91 Wendy Safford Swimming (200 yard free, 200 back) 1990-91	i	Keith Foley	Baseball	1983-84
Bob Mucha Karen Gray Golf Andrea Cox Tennis Suzette Brinkerhoff Bev Cox Swimming (100 fly, 500 free) Per Segerstrom Golf Laurence Bensimon Jamie Herrington Tracey Hughes		Mike Ryan	Baseball	1984-85
Karen Gray Golf 1984-86 Andrea Cox Tennis 1984-85 Suzette Brinkerhoff Diving (1 meter) 1984-86 Bev Cox Swimming (100 fly, 500 free) 1985-86 Per Segerstrom Golf 1985-86 Scott Hay Baseball 1986 Scott Hay Baseball 1986-87 Carol Gushwa Laurence Bensimon Jamie Herrington Tracey Hughes Tracey Hughes Isabel Lardizabal Laurence Bensimon Carol Gushwa Jamie Herrington Jack Penrod Baseball 1987-88 Karen Kuether Swimming (Relay) 1986-87 Jamie Herrington Jamie Herrington Jack Penrod Baseball 1987-88 Karen Kuether Swimming 200 IM 1988-89 Jamie Herrington Karen Kuether Swimming 400 IM 1989-90 Cynthia Viteri Wendy Safford Karen Brewer Kelly Wilson Neomi Lung Swimming (200 Yard Relay) 1990-91 Martina Schmidt Tennis 1992 Kelly Wilson Wendy Safford Noemi Lung Cynthia Viteri Kelly Wilson Karen Kuether Swimming (Relay) 1990-91 Martina Schmidt Tennis 1992 Kelly Rawding Nadia Kruger Noemi Lung Cynthia Viteri Kelly Wilson Karen Kuether Swimming (Relay) 1990-91 Karen Kuether Swimming (Relay) 1992 Wendy Safford Nadia Kruger Swimming (Relay) 1990-91 Karen Brewer Swimming (100 yard Im, 200 Butterfly, 500 free) 1990-91 Karen Brewer Swimming (100 yard breast) 1990-91 Wendy Safford Swimming (200 yard free, 200 back) 1990-91 Wendy Safford Swimming (200 yard free, 200 back) 1990-91 Wendy Safford Swimming (200 yard free, 200 back) 1990-91 Wendy Safford Swimming (200 yard Relay) 1990-91 Wendy Safford Swimming (200 yard free, 200 back) 1990-91	i	Kris Hnat	Golf	1984-85
Andrea Cox Tennis 1984-85 Suzette Brinkerhoff Diving (1 meter) 1984-86 Bev Cox Swimming (100 fty, 500 free) 1985-86 Per Segerstrom Golf 1985-86 Scott Hay Baseball 1986 Laurence Bensimon Swimming (500 free, 1650 free, 200 free, 200 butterfly) 1986-87 Carol Gushwa Laurence Bensimon Jamie Herrington Tracey Hughes Tracey Hughes Tracey Hughes Isabel Lardizabal Laurence Bensimon Carol Gushwa Jamie Herrington Jack Penrod Baseball 1987-88 Karen Kuether Swimming 200 IM 1988-89 Jamie Herrington Swimming 1989 Karen Kuether Swimming 200 IM 1988-89 Jamie Herrington Swimming 1989 Karen Kuether Swimming 400 IM 1989-90 Cynthia Viteri Wendy Safford Karen Brewer Kelly Wilson Neomi Lung Swimming (200 Yard Relay) 1990-91 Martina Schmidt Tennis 1992 Kelly Wilson Wendy Safford Noemi Lung Kelly Rawding Nadia Kruger Noemi Lung Cynthia Viteri Kelly Wilson Karen Kuether Swimming (Relay) 1990-91 Karen Kuether Swimming (Relay) 1992 Nadia Kruger Swimming (Relay) 1992 Karen Kuether Swimming (Relay) 1992 Karen Kuether Swimming (Relay) 1992 Karen Brewer Swimming (100 yard IM, 200 breast) 1990-91 Karen Brewer Swimming (100 yard free, 200 back) 1990-91 Wendy Safford Swimming (200 yard free, 200 back) 1990-91 Wendia Kruger Noemi Lung Karen Kuether Swimming (200 yard free, 200 back) 1990-91 Wendy Safford Swimming (200 yard free, 200 back) 1990-91	ı	Bob Mucha	Golf	1984-85
Suzette Brinkerhoff Bev Cox Swimming (100 fty, 500 free) Bev Cox Swimming (100 fty, 500 free) 1985-86 Per Segerstrom Golf 1985-86 Scott Hay Baseball Laurence Bensimon Jamie Herrington Tracey Hughes Isabel Lardizabal Laurence Bensimon Jamie Herrington Carol Gushwa Jamie Herrington Jack Penrod Baseball Swimming (Relay) 1986-87 Swimming (Relay) 1986-87 Swimming (Relay) 1986-87 Swimming (Relay) 1986-87 Swimming 1986-87 Swimming 1986-87 Swimming 200 IM Jamie Herrington Jack Penrod Baseball Swimming 1988-89 Jamie Herrington Swimming 200 IM Jamie Herrington Swimming 400 IM 1989-90 Swimming (200 Yard Relay) 1990-91 Swimming (200 Yard Relay) 1990-91 Martina Schmidt Fennis 1992 Kelly Wilson Neomi Lung Kelly Wilson Neomi Lung Kelly Rawding Nadia Kruger Noemi Lung Kelly Rawding Nadia Kruger Noemi Lung Wendy Safford Noemi Lung Wendy Safford Noemi Lung Kelly Wilson Karen Kuether Cheryl Barhydt Noemi Lung Wendy Safford Nadia Kruger Swimming (Relay) 1992 Karen Brewer Swimming (400 yard IM, 200 Butterfly, 500 free) 1990-91 Karen Brewer Swimming (100 yard breast) 1990-91 Karen Brewer Swimming (100 yard breast) 1990-91 Karen Brewer Swimming (100 yard breast) 1990-91 Wendy Safford Swimming (200 yard free, 200 back) 1992 Nadia Kruger Noemi Lung Karen Kuether Swimming (200 yard free, 200 back) 1999-90 Nadia Kruger Noemi Lung Kelly Swimming (200 yard free, 200 back) 1999-90 Nadia Kruger Noemi Lung Kelly Swimming (200 yard free, 200 back) 1999-90 Nadia Kruger Noemi Lung Kelly Swimming (200 yard free, 200 back) 1999-90 Nadia Kruger Noemi Lung Kelly Swimming (200 yard free, 200 back) 1999-90	ı	Karen Gray	Golf	1984-86
Bev Cox Swimming (100 fly, 500 free) 1985-86 Per Segerstrom Golf 1985-86 Scott Hay Baseball 1986 Laurence Bensimon Swimming (500 free, 1650 free, 200 free, 200 butterfly) 1986-87 Carol Gushwa Laurence Bensimon Jamie Herrington Tracey Hughes Isabel Lardizabal Laurence Bensimon Carol Gushwa Jamie Herrington Jack Penrod Baseball 1987-88 Karen Kuether Swimming 200 IM 1988-89 Jamie Herrington Swimming 1988-89 Jamie Herrington Swimming 1989-90 Karen Kuether Swimming 400 IM 1989-90 Cynthia Viteri Wendy Safford Karen Brewer Kelly Wilson Neomi Lung Swimming (400 IM, 200 breast) 1991 Martina Schmidt Tennis 1992 Kelly Wilson Swimming (Relay) 1990-91 Kelly Rawding Nadia Kruger Noemi Lung Kelly Roemi Lung Wendy Safford Noemi Lung Wendy Safford Noemi Lung Wendy Safford Noemi Lung Kelly Wilson Karen Kuether Swimming (Relay) 1992 Karen Ruether Swimming (400 yard IM, 200 breast) 1992 Karen Brewer Swimming (400 yard IM, 200 breast) 1992 Karen Brewer Swimming (100 yard breast) 1990-91 Karen Brewer Swimming (100 yard breast) 1990-91 Karen Brewer Swimming (100 yard breast) 1990-91 Karen Ruether Swimming (1650 free, 400 IM, 200 yard butterfly, 500 free) 1990-91 Wendy Safford Swimming (200 yard free, 200 back) 1992 Nadia Kruger Noemi Lung Karen Kuether Swimming (200 yard free, 200 back) 1990-91		Andrea Cox	Tennis	1984-85
Per Segerstrom Scott Hay Baseball Laurence Bensimon Laurence Bensimon Jamie Herrington Tracey Hughes Isabel Lardizabal Laurence Bensimon Jamie Herrington Carol Gushwa Laurence Bensimon Jamie Herrington Tracey Hughes Tracey Hughes Isabel Lardizabal Laurence Bensimon Carol Gushwa Jamie Herrington Swimming (Relay) Jack Penrod Baseball Jane Herrington Swimming Jack Penrod Baseball Swimming 1988-89 Jamie Herrington Swimming 200 IM Jess-89 Jamie Herrington Swimming Swimming Jess-89 Jamie Herrington Swimming Swimming Swimming Jess-89 Jamie Herrington Swimming Mendy Safford Noemi Lung Kelly Wilson Wendy Safford Noemi Lung Kelly Rawding Nadia Kruger Noemi Lung Cynthia Viteri Kely Wilson Karen Kuether Cheryl Barhydt Noemi Lung Wendy Safford Nadia Kruger Swimming Swim	ı	Suzette Brinkerhoff	Diving (1 meter)	1984-86
Scott Hay Laurence Bensimon Laurence Bensimon Jamie Herrington Tracey Hughes Tracey Hughes Tracey Hughes Sabell Laurence Bensimon Jamie Herrington Tracey Hughes Tracey Hughes Tracey Hughes Jabel Lardizabal Laurence Bensimon Carol Gushwa Jamie Herrington Swimming (Relay) Jake Penrod Baseball Swimming 1986-87 Swimming Jack Penrod Baseball Swimming 200 IM J988-89 Jamie Herrington Swimming Swimming Jamie Herrington Jamie Herrington Swimming Jamie Herrington Swimming Jamie Herrington Swimming Swimming Jamie Herrington Swimming Swimming Swimming Swimming Swimming Swimming Swimming Swimming Swimming Mendy Safford Noemi Lung Kelly Wilson Neomi Lung Kelly Rawding Nadia Kruger Noemi Lung Cynthia Viteri Kelly Wilson Karen Kuether Cheryl Barhydt Noemi Lung Wendy Safford Nadia Kruger Swimming Swimal Swi	ı	Bev Cox	Swimming (100 fly, 500 free)	1985-86
Laurence Bensimon Laurence Bensimon Carol Gushwa Laurence Bensimon Jamie Herrington Tracey Hughes Tracey Hughes Isabel Lardizabal Laurence Bensimon Carol Gushwa Jamie Herrington Carol Gushwa Jamie Herrington Swimming (Relay) Jane Herrington Swimming (Relay) Jane Herrington Jack Penrod Baseball Karen Kuether Swimming Jamie Herrington Swimming Jamie Herrington Swimming Swimming Karen Kuether Swimming Swimming Karen Kuether Swimming Swimming Karen Kuether Swimming Karen Kuether Swimming Karen Brewer Kelly Wilson Neomi Lung Wendy Safford Noemi Lung Kelly Rawding Nadia Kruger Noemi Lung Cynthia Viteri Kelly Wilson Karen Kuether Swimming (Relay) Swimming (Relay) Martina Schmidt Tennis Jepse Swimming (Relay) 1992 Swimming (Relay) 1992 Swimming (Relay) 1992 Nadia Kruger Swimming (Relay) 1990-91 Karen Kuether Cheryl Barhydt Noemi Lung Wendy Safford Nadia Kruger Swimming (Relay) 1992 Karen Kuether Swimming (Relay) 1990-91 Karen Brewer Swimming (100 yard IM, 200 Butterfly, 500 free) 1990-91 Karen Kuether Swimming (100 yard breast) 1990-91 Karen Kuether Swimming (200 yard free, 200 back) Nadia Kruger Noemi Lung Karen Kuether Swimming (200 yard Relay) Nadia Kruger Noemi Lung Karen Kuether Swimming (200 yard Relay) Nadia Kruger Noemi Lung Karen Kuether Swimming (200 yard Relay) Nadia Kruger Noemi Lung Karen Kuether Swimming (200 yard Relay) Nadia Kruger Noemi Lung Karen Kuether Swimming (200 yard Relay) Nadia Kruger Noemi Lung Karen Kuether	ı	Per Segerstrom	Golf	1985-86
Carol Gushwa Laurence Bensimon Jamie Herrington Tracey Hughes Isabel Lardizabal Laurence Bensimon Carol Gushwa Jamie Herrington Carol Gushwa Jamie Herrington Swimming (Relay) Jack Penrod Baseball Swimming 1986-87 Jack Penrod Baseball Swimming 200 IM Jamie Herrington Swimming 1989 Karen Kuether Swimming 400 IM Swimming (200 Yard Relay) Cynthia Viteri Wendy Safford Karen Brewer Kelly Wilson Neomi Lung Mendy Safford Noemi Lung Kelly Rawding Nadia Kruger Noemi Lung Kelly Rawding Nadia Kruger Noemi Lung Wendy Safford Noemi Lung Kelly Wilson Karen Kuether Cheryl Barhydt Noemi Lung Wendy Safford Noemi Lung Kelly Wilson Karen Kuether Cheryl Barhydt Noemi Lung Kelly Wilson Karen Kuether Cheryl Barhydt Noemi Lung Wendy Safford Nadia Kruger Swimming (Relay) 1990-91 Karen Brewer Karen Kuether Cheryl Barhydt Noemi Lung Wendy Safford Nadia Kruger Swimming (400 yard IM, 200 Butterfly, 500 free) 1990-91 Karen Brewer Swimming (100 yard breast) Swimming (100 yard breast) Vendy Safford Swimming (200 yard free, 200 back) Nadia Kruger Noemi Lung Karen Kuether Swimming (200 yard Relay) Nadia Kruger Noemi Lung Karen Kuether Swimming (200 yard Relay) Nadia Kruger Noemi Lung Karen Kuether Swimming (200 yard Relay) Nadia Kruger Noemi Lung Karen Kuether Swimming (200 yard Relay) Nadia Kruger Noemi Lung Karen Kuether Swimming (200 yard Relay) Nadia Kruger Noemi Lung Karen Kuether		Scott Hay	Baseball	1986
Laurence Bensimon Jamie Herrington Tracey Hughes Tracey Hughes Isabel Lardizabal Laurence Bensimon Carol Gushwa Jamie Herrington Jack Penrod Baseball Swimming Jamie Herrington Jamie Herrington Swimming Jamie Herrington Jamie Herringto	Į	Laurence Bensimon		
Isabel Lardizabal Laurence Bensimon Carol Gushwa Jamie Herrington Jack Penrod Baseball Jamie Herrington Swimming 200 IM Jamie Herrington Swimming 1988-89 Jamie Herrington Karen Kuether Swimming 400 IM Swimming 1989 Karen Kuether Swimming 400 IM Swimming (200 Yard Relay) Swimming (200 Yard Relay) Swimming (200 Yard Relay) Wendy Safford Karen Brewer Kelly Wilson Neomi Lung Swimming (400 IM, 200 breast) Swimming (Relay) Swimming (Relay) Swimming (Relay) Nadia Kruger Noemi Lung Cynthia Viteri Kelly Wilson Karen Kuether Cheryl Barhydt Noemi Lung Wendy Safford Nadia Kruger Swimming (Relay) Swimming (Relay) Swimming (Relay) Swimming (Relay) 1990-91 Karen Kuether Swimming (400 yard IM, 200 Butterfly, 500 free) 1990-91 Karen Brewer Swimming (100 yard breast) Swimming (1650 free, 400 IM, 200 yard butterfly, 500 free) Swimming (200 yard free, 200 back) Swimming (200 yard Relay) Nadia Kruger Noemi Lung Swimming (200 yard Relay)		Laurence Bensimon Jamie Herrington	Swimming (Relay)	1986-87
Jack Penrod Baseball 1987-88 Karen Kuether Swimming 200 IM 1988-89 Jamie Herrington Swimming 1989 Karen Kuether Swimming 400 IM 1989-90 Cynthia Viteri Wendy Safford Karen Brewer Kelly Wilson Neomi Lung Swimming (400 IM, 200 breast) 1991 Martina Schmidt Tennis 1992 Kelly Wilson Swimming (Relay) 1992 Wendy Safford Noemi Lung Kelly Rawding Nadia Kruger Noemi Lung Cynthia Viteri Kelly Wilson Karen Kuether Cheryl Barhydt Noemi Lung Wendy Safford Nadia Kruger Swimming (Relay) 1992 Wendy Safford Nadia Kruger Swimming (Relay) 1992 Karen Kuether Swimming (400 yard IM, 200 Butterfly, 500 free) 1990-91 Karen Brewer Swimming (100 yard breast) 1990-91 Karen Kuether Swimming (100 yard breast) 1990-91 Wendy Safford Swimming (200 yard free, 200 back) 1992 Nadia Kruger Noemi Lung Karen Kuether Swimming (200 yard Relay) 1989-90 Nadia Kruger Noemi Lung Karen Kuether Swimming (200 yard Relay) 1989-90 Nadia Kruger Noemi Lung Karen Kuether Swimming (800 Yard Relay) 1989-90		Isabel Lardizabal Laurence Bensimon	Swimming (Relay)	1986-87
Karen Kuether Swimming 200 IM 1988-89 Jamie Herrington Swimming 1989 Karen Kuether Swimming 400 IM 1989-90 Cynthia Viteri Wendy Safford Karen Brewer Kelly Wilson Neomi Lung Swimming (400 IM, 200 breast) 1991 Martina Schmidt Tennis 1992 Kelly Wilson Swimming (Relay) 1992 Wendy Safford Noemi Lung Kelly Rawding Nadia Kruger Noemi Lung Cynthia Viteri Kelly Wilson Karen Kuether Cheryl Barhydt Noemi Lung Wendy Safford Nadia Kruger Swimming (Relay) 1992 Wendy Safford Nadia Kruger Swimming (Relay) 1992 Karen Brewer Swimming (400 yard IM, 200 Butterfly, 500 free) 1990-91 Karen Kuether Swimming (100 yard breast) 1990-91 Karen Kuether Swimming (100 yard breast) 1990-91 Wendy Safford Swimming (200 yard free, 200 back) 1992 Nadia Kruger Noemi Lung Karen Kuether Swimming (200 yard Relay) 1989-90 Nadia Kruger Noemi Lung Karen Kuether	ı	Jamie Herrington	Swimming	1986-87
Jamie HerringtonSwimming1989Karen KuetherSwimming 400 IM1989-90Cynthia ViteriSwimming (200 Yard Relay)1990-91Wendy Safford Karen Brewer Kelly WilsonSwimming (400 IM, 200 breast)1991Martina SchmidtTennis1992Kelly Wilson Wendy Safford Noemi Lung Kelly RawdingSwimming (Relay)1992Nadia Kruger Noemi Lung 		Jack Penrod	477700	1987-88
Karen Kuether Cynthia Viteri Wendy Safford Karen Brewer Kelly Wilson Neomi Lung Martina Schmidt Noemi Lung Kelly Wilson Swimming (400 IM, 200 breast) Martina Schmidt Tennis 1992 Kelly Wilson Wendy Safford Noemi Lung Kelly Rawding Nadia Kruger Noemi Lung Cynthia Viteri Kelly Wilson Karen Kuether Cheryl Barhydt Noemi Lung Wendy Safford Nadia Kruger Swimming (Relay) Swimming (Relay) 1990-91 Karen Kuether Cheryl Barhydt Noemi Lung Wendy Safford Nadia Kruger Swimming (400 yard IM, 200 Butterfly, 500 free) Karen Brewer Karen Kuether Swimming (100 yard breast) Swimming (100 yard breast) Swimming (100 yard free, 200 yard butterfly, 500 free) Wendy Safford Nadia Kruger Swimming (200 yard free, 200 back) Nadia Kruger Noemi Lung Karen Kuether Swimming (200 yard Relay) Nadia Kruger Noemi Lung Karen Kuether Swimming (800 Yard Relay) 1989-90 Nadia Kruger Noemi Lung Karen Kuether	5	Karen Kuether	Swimming 200 IM	1988-89
Cynthia Viteri Wendy Safford Karen Brewer Kelly Wilson Neomi Lung Martina Schmidt Noemi Lung Kelly Rawding Nadia Kruger Noemi Lung Cynthia Viteri Kelly Wilson Karen Kuether Cheryl Barhydt Noemi Lung Wendy Safford Noemi Lung Wendy Safford Noemi Lung Cynthia Viteri Kelly Wilson Karen Kuether Cheryl Barhydt Noemi Lung Wendy Safford Nadia Kruger Swimming (Relay) 1990-91 Swimming (Relay) 1990-91 Karen Brewer Swimming (400 yard IM, 200 Butterfly, 500 free) 1990-91 Karen Brewer Swimming (1050 free, 400 IM, 200 yard butterfly, 500 free) Swimming (1050 free, 400 IM, 200 yard butterfly, 500 free) Wendy Safford Swimming (200 yard free, 200 back) Nadia Kruger Noemi Lung Karen Kuether Swimming (800 Yard Relay) 1989-90 Nadia Kruger Noemi Lung Karen Kuether	ľ	Jamie Herrington	Swimming	1989
Wendy Safford Karen Brewer Kelly Wilson Neomi Lung Swimming (400 IM, 200 breast) 1991 Martina Schmidt Tennis 1992 Kelly Wilson Wendy Safford Noemi Lung Kelly Rawding Nadia Kruger Noemi Lung Cynthia Viteri Kelly Wilson Karen Kuether Cheryl Barhydt Noemi Lung Wendy Safford Nadia Kruger Swimming (Relay) 1990-91 Karen Brewer Swimming (Relay) 1992 Swimming (Relay) 1992 Madia Kruger Swimming (400 yard IM, 200 Butterfly, 500 free) 1990-91 Karen Brewer Karen Kuether Swimming (1050 free, 400 IM, 200 yard butterfly, 500 free) 1990-91 Wendy Safford Swimming (200 yard free, 200 back) 1992 Nadia Kruger Noemi Lung Karen Kuether Swimming (200 yard Relay) 1989-90 Nadia Kruger Noemi Lung Karen Kuether		Karen Kuether	Swimming 400 IM	1989-90
Martina Schmidt Tennis 1992 Kelly Wilson Swimming (Relay) 1992 Wendy Safford Noemi Lung Kelly Rawding Nadia Kruger Noemi Lung Cynthia Viteri Kelly Wilson Karen Kuether Cheryl Barhydt Noemi Lung Wendy Safford Nadia Kruger Swimming (Relay) 1992 Karen Brewer Swimming (A00 yard IM, 200 Butterfly, 500 free) 1990-91 Karen Brewer Swimming (100 yard breast) 1990-91 Karen Kuether Swimming (100 yard breast) 1990-91 Karen Kuether Swimming (100 yard free, 200 yard butterfly, 500 free) 1990-91 Wendy Safford Swimming (200 yard free, 200 back) 1992 Nadia Kruger Noemi Lung Karen Kuether Swimming (800 Yard Relay) 1989-90 Nadia Kruger Noemi Lung Karen Kuether		Wendy Safford Karen Brewer	Swimming (200 Yard Relay)	1990-91
Kelly Wilson Wendy Safford Noemi Lung Kelly Rawding Nadia Kruger Noemi Lung Cynthia Viteri Kelly Wilson Karen Kuether Cheryl Barhydt Noemi Lung Wendy Safford Nadia Kruger Swimming (Relay) 1990-91 Karen Ruether Cheryl Barhydt Noemi Lung Wendy Safford Nadia Kruger Swimming (400 yard IM, 200 Butterfly, 500 free) 1990-91 Karen Brewer Swimming (100 yard breast) Swimming (1650 free, 400 IM, 200 yard butterfly, 500 free) Wendy Safford Wendy Safford Swimming (200 yard free, 200 back) Nadia Kruger Noemi Lung Karen Kuether Swimming (800 Yard Relay) 1989-90 Nadia Kruger Noemi Lung Karen Kuether		Neomi Lung	Swimming (400 IM, 200 breast)	1991
Wendy Safford Noemi Lung Kelly Rawding Nadia Kruger Noemi Lung Cynthia Viteri Kelly Wilson Karen Kuether Cheryl Barhydt Noemi Lung Wendy Safford Nadia Kruger Swimming (Relay) 1992 Swimming (Relay) 1992 Swimming (Relay) 1992 Swimming (400 yard IM, 200 Butterfly, 500 free) 1990-91 Karen Brewer Swimming (100 yard breast) Swimming (1650 free, 400 IM, 200 yard butterfly, 500 free) Wendy Safford Swimming (200 yard free, 200 back) Nadia Kruger Noemi Lung Karen Kuether Swimming (800 Yard Relay) 1989-90 Nadia Kruger Noemi Lung Karen Kuether		Martina Schmidt	Tennis	1992
Noemi Lung Cynthia Viteri Kelly Wilson Karen Kuether Cheryl Barhydt Noemi Lung Wendy Safford Nadia Kruger Swimming (400 yard IM, 200 Butterfly, 500 free) Karen Brewer Swimming (100 yard breast) Swimming (1650 free, 400 IM, 200 yard butterfly, 500 free) Wendy Safford Swimming (200 yard free, 200 back) Nadia Kruger Noemi Lung Karen Kuether Swimming (800 Yard Relay) Swimming (800 Yard Relay) Swimming (800 Yard Relay)		Wendy Safford Noemi Lung	Swimming (Relay)	1992
Cheryl Barhydt Noemi Lung Wendy Safford Nadia Kruger Swimming (400 yard IM, 200 Butterfly, 500 free) Karen Brewer Swimming (100 yard breast) Swimming (1650 free, 400 IM, 200 yard butterfly, 500 free) Wendy Safford Swimming (200 yard free, 200 back) 1992 Nadia Kruger Noemi Lung Karen Kuether Swimming (800 Yard Relay) 1989-90 Nadia Kruger Noemi Lung Karen Kuether		Noemi Lung Cynthia Viteri	Swimming (Relay)	1990-91
200 Butterfly, 500 free) 1990-91 Karen Brewer Swimming (100 yard breast) 1990-91 Karen Kuether Swimming (1650 free, 400 IM, 200 yard butterfly, 500 free) 1990-91 Wendy Safford Swimming (200 yard free, 200 back) 1992 Nadia Kruger Noemi Lung Karen Kuether Swimming (800 Yard Relay) 1989-90		Cheryl Barhydt Noemi Lung	Swimming (Relay)	1992
Karen Kuether Swimming (1650 free, 400 IM, 200 yard butterfly, 500 free) 1990-91 Wendy Safford Swimming (200 yard free, 200 back) 1992 Nadia Kruger Swimming (800 Yard Relay) 1989-90 Karen Kuether		Nadia Kruger	Swimming (400 yard IM, 200 Butterfly, 500 free)	1990-91
200 yard butterfly, 500 free) 1990-91 Wendy Safford Swimming (200 yard free, 200 back) 1992 Nadia Kruger Swimming (800 Yard Relay) 1989-90 Noemi Lung Karen Kuether		Karen Brewer	Swimming (100 yard breast)	1990-91
200 back) 1992 Nadia Kruger Swimming (800 Yard Relay) 1989-90 Noemi Lung Karen Kuether		Karen Kuether		1990-91
Noemi Lung Karen Kuether		Wendy Safford		1992
		Noemi Lung Karen Kuether	Swimming (800 Yard Relay)	1989-90

Carol Gushwa Cheryl Barhydt Wendy Safford Karen Kuether	Swimming-	- 800 Yard Relay	1990-91
Nadia Kruger Karen Kuether Noemi Lung Wendy Safford	Swimming	400 Yard Relay	1990-91
Hillary White	Swimming	(100 yard breast)	1989-90
Cheryl Barhydt	-	(400 yard IM)	1990-91
Wendy Safford	Swimming	,	1990-92
Cheryl Barhydt		(1650 yard free 2x)	1990-92
Karen Brewer	Swimming	,	1990-92
Kathryn Yarnall	Swimming		1992
Kelly Rawding	Swimming		1992
Kelly Wilson	Swimming		1992
Catherine Frins	Diving		1993
Michelle Quin	Diving		1993
Jessica Humble	Swimming		1993
Greg Reese	Swimming		1993
Kathryn Yarnall Wendy Safford Alison Lupoli	Swimming	(200 Medley Relay)	1993
Noemi Lung	Margin		
Yolanda Griffith	Basketball	1.000	1992-93
Michael Kjaerulff Casey Bell Greg Reese John Kjaerulff	Swimming	(200 Medley Relay)	1993
Thomas Bisano Greg Reese	Swimming	(Relay)	1993
Michael Kjaerulff John Kjaerulff			
Bridget Bowman	Swimming		1993
Rich Engel	Diving		1993
Greg Reese	Swimming		1993
Kevin Connacher	Baseball		1994
Todd Moser	Baseball		1999
Dan Jackson	Baseball		1999
Dickie Hart	Baseball		1999
Rusty Brown	Baseball		2001
Chris Pillsbury	Baseball		2001
Nikki Myers	Softball		2001
Nikki Myers	Softball		2002
Jeff Fiorentino	Baseball		2002
Derek Hutton	Baseball		2002
Tim Mascia	Baseball		2003
Randy Beam	Baseball		2003
Jeff Fiorentino	Baseball	W	2004
Iana Andonova	Volleyball		2004
Kelly Paiva	Volleyball		2005
Mickey Storey	Baseball		2005







Todd Moser, Baseball



Per Segerstrom, Golf

FLORIDA ATLANTIC UNIVERSIT

Jeff Fiorentino, Baltimore Orioles

Yolanda Griffith, Sacramento Monarchs

ATHLETE

Jared Allen Randy Beam Mike Bell L.J. Biernbaum Denise Brolly Raheem Brown Rusty Brown Carmen Cali Jessica Carefiello Danny Core Jeff Fiorentino Ann Frazier Tim Harikkala Andrew Helm Willie Hughley Rhonda Jones Zuzanna Kamasova Women's Golf '00-'01 Steve LeBrun Trina Maso DeMayo Nick Mattioni Tom McClane Todd Moser Tommy Murphy Nikki Myers Chris Laskowski Cecilia Lungren Travis NeSmith Nick Neuman Matt O'Brien Christian Paiz Matt Pali

Callie Piper

Quentin Swain

Heather Wright

Marja Valkeavuori

Softball '00-'04

Football '02-'03

Volleyball '01

Softball '00-'02

SPORT AND YEAR(S) AT FAU PROFESSIONAL ORGANIZATION Football '01-'04 NFL Europe (Tampa Bay) Baseball '03-'04 Boston Red Sox Men's Basketball '03-'04 International Basketball (Turkey) Baseball '99-'02 Women's Soccer '03-'05 Scotland World Cup Men's Basketball '00-'01 International Basketball Baseball '01-'04 Kansas City Royals Baseball '98-'00 St. Louis Cardinals Women's Golf '02-'05 Torento Blue Jays Baseball '00-'03 Baltimore Orioles (40 man) Baseball '02-'04 Women's Golf '03-'04 Softball '02-'05 Philadelphia Force Women's Basketball '92 Sacramento (WNBA MVP) Baseball '92 International (Korea) Men's Soccer '05 Chivas USA (MLS) Cleveland Browns Baseball '99-'00 Women's Soccer '00-'03 Scotland World Cup European Tour Men's Golf '96-'00 Nation Wide Tour Women's Soccer '02 Philadelphia (League folded) Baseball '98-'00 Philadelphia Phillies Baseball '02 Boston Red Sox Baseball '98-'99 Baseball '98-'00 Los Angles Angels Softball '99-'02 Akron until '06 now with Brakettes Football '01-04 Indianapolis Colts (practice) Women's Golf '94-'97 European Tour Baseball '01-'03 San Francisco Giants Men's Basketball '00-'02 Baseball '01-'04 **Detroit Tigers** Men's Tennis '01-'04 Professional Tennis and 10-0 Davis Cup Baseball '02-'03 Los Angles Angels

Basketball 2006 07

Niki Meyers, Softball

Portugal

Brakettes

NFL Europe (Berlin)

Finland Professional League

Akron until '06 now with Brakettes

Independent

Futures Tour

Futures Tour

Independent



The Sun Belt Conference is one of only 11 NCAA conferences to participate in Division I-A football and enters its 31st season in 2006-2007 with a proud history of athletic and academic success.

The conference sponsors 10 women's sports - basketball, cross country, golf, soccer, softball, swimming and diving, tennis, indoor and outdoor track and field, and volleyball; and nine men's sports - baseball, basketball, cross country, football, golf, swimming and diving, tennis, and indoor and outdoor track and field.

Each of the 19 sports has seen numerous team and individual accomplishments, and 11 Sun Belt Conference schools are currently graduating its student athletes at a rate higher than their school's student body. All Sun Belt schools are committed to excellence in the 21st century, and facility upgrades and expansion are occurring on virtually every campus.

Because of its status as a member of the Division I-A football coalition, the Sun Belt Conference has a permanent seat on the NCAA's 16-

member Board of Directors. As a result, the conference has a crucial voice on some of the most pressing issues in college athletics and will always have a role in the implementation of any future NCAA legislation and guidelines.

The conference continues to utilize television to grow and promote the league. Adding volleyball and baseball to the conference's television package resulted in more national and regional television exposure for the league in 2005-2006 than at any time in its history, while ESPN televised the conference's men's basketball championship game for the 26th straight season in 2006.

The Sun Belt Conference has partnered with XOS Technologies, Inc. to deliver a full-service, customized, public and premium web site to provide fans with a broad range of real-time information and content about the conference's athletic teams.

The Sun Belt was the only conference in the nation in 2005-06 to provide video highlights and features on its web site from each of the



league's respective championships. This technology enables anyone in the world with internet access to view the conference's championship events, and fans in five different countries viewed the 2005 soccer championships.

Prominent Sun Belt alumni include United States Secretary of State Condoleezza Rice (Denver), NFL Hall of Fame football player "Mean" Joe Greene (North Texas), Arizona Diamondbacks All-Star baseball player Luis Gonzalez (South Alabama), former member of the United States Senate and House of Representatives John Breaux (Louisiana-Lafayette), country music superstar Tim McGraw (Louisiana-Monroe), and actor Andy Garcia (Florida International).

The conference's first 30 years have also produced numerous individual national champions along with Olympic track medalists including Earl Bell, Tom Hill and Al Joyner (Arkansas State), Hollis Conway (Louisiana-Lafayette), and Tayna Lawrence (Florida International).

Old Dominion's Anne Donovan received the Naismith Trophy recognizing the nation's top women's basketball player in 1983, helped the United States win the Olympic gold medal in 1984, and helped the Lady Monarchs capture the national championship in 1985 (one of eight women's Final 4 appearances by Sun Belt schools: Old Dominion 1983, 1985; Western Kentucky - 1985, 1986, 1992; Louisiana Tech - 1994, 1998, 1999).

Sun Belt teams have also participated in the men's NCAA Final 4 (UNC-Charlotte in 1977), the College World Series (Louisiana-Lafayette in 2000), the Women's College World Series (Louisiana-Lafayette in 1993, 1995, 1996, 2003), and had 10 players selected in the first round of the NBA Draft.

The Sun Belt Conference is led by Commissioner Wright Waters, who is in his eighth full year as commissioner. He was named the conference's fourth commissioner in December of 1998 following the tenures of Vic Bubas (1976-1990), Jim Lessig (1990-1991), and Craig Thompson (1991-1998). The league's annual all sports champion is awarded the Vic Bubas Cup, named after the conference's first commissioner.

The conference office has been headquartered in downtown New Orleans since 2000, after moving from suburban Metairie, La., where it had been based since 1991. Prior to moving to the "Big Easy," the league was based in Tampa, Fla., from 1977-1991. The original conference office was located in Charlotte, N.C., from 1976-77.

Owls complete last season in the A-Sun with four women's titles.

Florida Atlantic has claimed four Atlantic Sun Conference women's titles in 2005-06 and has accumulated 219 points to capture the A-Sun Sherman Day Trophy, awarded annually to the conference member that excels in all women's sports.

"This has been an exceptional year for Florida Atlantic's women's teams," Athletic Director Craig Angelos said. "You strive each season to see as many teams as possible reach postseason. With seven of the now 10 teams advancing to the playoffs we believe we have a strong foundation for next season and our next challenges."

FAU has knocked on the door with a second place finish in 2002-03, 2003-04, 2004-05 and grabs the trophy in its final season of Atlantic Sun Conference membership.

In total, FAU captured five women's conference tournament championships in 2005-06: soccer, volleyball, basketball, swimming and softball. The five championships are a school record for championships won. The Owls were one of eight universities nationwide to have captured five or more women's conference championships in 2005-06.

The season-ending accomplishment comes on the heels of the NCAA notification that FAU was one of just 19 schools to unconditionally complete the NCAA certification process.

The Owls will make a full transition to the Sun Belt Conference in 2006-07 with the exception of men's soccer which will compete in the Atlantic Soccer Conference. Seventeen teams will compete in the Sun Belt: men's and women's cross country, football, women's soccer, volleyball, men's and women's basketball, men's swimming, women's swimming, which captured the Sun Belt Title in 2006, women's indoor track, baseball, softball, men's and women's golf, men's and women's tennis, and women's outdoor track.

- Volleyball posted the nation's ninth best win-loss percentage (.906 with a 29-3 record) and advanced to its third NCAA Tournament.
- Softball earned its ninth A-Sun Tournament Championship and made its seventh NCAA appearance.
- Women's soccer and basketball made their first NCAA tournament appearances since 1993-94.
- Florida Atlantic University men's and women's teams have won a total of 29 Atlantic Sun titles.



	DAT	E	DAY		OPPONENT	SITE	TIME
	Nov	2	Thu		Florida Tech (exhibition)	Boca Raton, FL	7 p.m.
í	Nov	10	Fri	at	Oklahoma State	Stillwater, OK	9 p.m.
	Nov	13	Mon	at	Missouri-Kansas City	Kansas City, MO	8 p.m.
	Nov	17	Fri	at	Old Dominion	Norfolk, VA	7 p.m.
1	Nov	19	Sun	at	Marist	Poughkeepsie, NY	4 p.m.
	Nov	22	Wed	at	North Florida	Jacksonville, FL	7 p.m.
	Nov	28	Tue		Florida Memorial	Boca Raton, FL	7 p.m.
		. 1					
	Dec	2	Sat		Norfolk State	Boca Raton, FL	2 p.m.
	Dec	9	Sat	at	Central Florida	Orlando, FL	7:30 p.m.
	Dec	13	Wed		Troy *	Boca Raton, FL	7 p.m.
	Dec	19	Tue	at	North Carolina	Chapel Hill, NC	ESPNU 7 p.m.
	Dec	23	Sat		Missouri-Kansas City	Boca Raton, FL	7 p.m.
	Dec	28	Thu	at	Florida International *	Miami, FL	7 p.m.
	Dec	30	Sat		Western Kentucky *	Boca Raton, FL	7 p.m.
١							
	Jan	4	Thu	at	New Orleans *	New Orleans, LA	8 p.m.
	Jan	6	Sat	at	South Alabama *	Mobile, AL	8 p.m.
	Jan	10	Wed		Middle Tennessee State	* Boca Raton, FL	7 p.m.
	Jan	13	Sat		Louisiana-Monroe *	Boca Raton, FL	7 p.m.
	Jan	18	Thu	at	Denver *	Denver, CO	9 p.m.
	Jan	20	Sat	at	North Texas *	Denton, TX	8 p.m.
	Jan	24	Wed		Louisiana-Lafayette *	Boca Raton, FL	7 p.m.
1	Jan	27	Sat		Arkansas-Little Rock *	Boca Raton, FL	7 p.m.
							2 5 1
	Jan	31	Wed	at	Arkansas State *	Jonesboro, AR	8:35 p.m.
	Feb	3	Sat	at	Troy *	Troy, AL	8:30 p.m.
	Feb	6	Tue	at	Longwood University	Farmville, VA	8 p.m.
	Feb	10	Sat		Florida International *	Boca Raton, FL	CSS 8 p.m.
),	Feb	14	Wed	at	Western Kentucky *	Bowling Green, KY	7 p.m.
	Feb	17	Sat		New Orleans *	Boca Raton, FL	7 p.m.
	Feb	21	Wed		South Alabama *	Boca Raton, FL	7 p.m.
	Feb	24	Sat	at	Middle Tennessee State *	Murfreesboro, TN	8 p.m.
١							
٦	SUN	BELT	CHAMPIO	ONSI	HIP (FEB. 28-MAR. 6)		
١	Feb	28	Wed		First Round	Campus Sites	TBA
	Mar	4	Sun		Quarterfinals	Lafayette, LA	TBA
	Mar		Mon		Semifinals	Lafayette, LA	TBA
	Mar	6	Tue		Championship	Lafayette, LA	TBA
			D. I. A. H. S.				
			IRNAMEN'		F: 1 C 1 P	- v	
		15-18			First and Second Rounds	Various Sites	TBA
		22-25			Regional Semifinals and F		TBA
	Mar	31-Ap	or 2		Final Four	Atlanta, GA	TBA

All times eastern Home games in bold * Sun Belt Conference game Times subject to change

2006-07