

ON THE COVER

Left: Rony Tchatchoua Middle: Head Coach Russ Pennell Right: Gaby Ngoundjo

TABLE OF CONTENTS

Quick Facts 3 Media Information/ Media Outlets 4 Director of Athletics 5 Antelope Gymnasium 6-7 GCU New Athletic Facilities 8 Antelope Country In the Community 10 Pacific West Conference 11 2010-11 Schedule 12 Roster 13 GCU Media Roster 14 2010-11 Season Outlook 15-18 Coaching Staff 19 Support Staff 20-29 **Player Profiles** 30 2009-10 Recap 31-33 Records 34-45 Year-by-Year Results 45 2009-10 PacWest Standings/Postseason 46 Grand Canyon's History of Hoops 47-48 All-Time Series 49-51 All-Time Letterwinners 52 Grand Canyon to Grand Stage 53 **GCU Athletic Facilities** 54 **Grand Canyon University** 55 Phoenix 56-57 **GCU** Administration

GRAND CANYON UNIVERSITY

Men's Basketball

Be Purple.

GCU ATHLETICS DIRECTORY

AREA CODE-PREFIX: 602.639.

STAFF

Director of Athletics	x6054
Assistant Athletics Director	x6041
Assistant Athletics Director	x6117
Administrative Assistant	x6053
Head Athletic Trainer	x6038
Assistant Athletic Trainer	x6925
Strength / Conditioning	x6655
Team Orthopedic Physician	x6038
Compliance Coordinator	x6587
Faculty Athletics Representative	x6971
Sports Information Director	x6061
Assistant Sports Information Director	x6514
Assistant Sports Information Director	x7153
FAX NUMBERS	
Athletic Training Room Fax	x7815
Gymnasium Fax	x7824
Clubhouse Fax	x7834
SID Fax 480.2	70.3672
	Assistant Athletics Director Assistant Athletics Director Administrative Assistant Head Athletic Trainer Assistant Athletic Trainer Strength / Conditioning Team Orthopedic Physician Compliance Coordinator Faculty Athletics Representative Sports Information Director Assistant Sports Information Director Assistant Sports Information Director FAX NUMBERS Athletic Training Room Fax Gymnasium Fax Clubhouse Fax

CREDITS

The 2010-11 edition of the Grand Canyon University Men's Basketball Media Guide was compiled and written by Basketball Sports Information Director Steve Heath. Design and layout by Deanna M Fusco (SoHo Southwest). Photo contributions by Tim Koors.

Quick Facts

GRAND CANYON UNIVERSITY

3300 W Camelback Road Phoenix, AZ 85017 602.639.6035 gculopes.com

Enrollment: 44,000

Affiliation: NCAA Division II

Conference: Pacific West Conference

Facility: Antelope Gymnasium

Capacity: 1,600

Colors: Purple/Black/White Nickname: Antelopes ('Lopes)

Executive Chairman: Brent Richardson

CEO: Brian Mueller

Athletic Director: B. Keith Baker

Phone: 602.639.6054

Head Coach: Russ Pennell, 2nd year

Phone: 602.639.6300

Sports Information Director: Joel Horn

Phone: 602.639.6061

Fax: 602.639.7811 or 480.270.3672

Basketball Sports Information Director: Steve Heath

Phone: 602.639.6514

Assistant Sports Information Director: Mike McNally

Phone: 602.639.7153 **Fax:** 602.343.4645

Media Information

To The Media

Any questions or assistance arranging interviews can be obtained by contacting Steve Heath, basketball sports information director, at 602.639.6514. Athletes and coaches typically are available before and after practice. GCU student-athletes are not available for interviews on game days prior to game time. Requests for interviewing a student-athlete at a practice or after a GCU event should be brought to the attention of Steve Heath.

Credentials

Requests for press/photo credentials should be faxed or e-mailed on official letterhead to the GCU Sports Information Office at 602.639.7811 at least 24 hours prior to event. Since space is limited, requests from media that cover GCU Athletics on a regular basis are given priority over those from visiting media. Working media with credentials are provided with a designated seat location at each event.

Event Services

Notes, lineups cards and cumulative statistics are furnished prior to each event. Final game statistics also will be available when complete after each contest. All information can be obtained by contacting the Sports Information staff or visiting the Sports Information Office. Wireless Internet, telephone and fax services are available for each Grand Canyon University event and are located in the Sports Information Office and athletic venues. Media outside of the metro Phoenix area may arrange to receive final statistics, event summaries and postgame quotes transmitted via facsimile.

Photographers

Event access will be available to photographers from media outlets which have received credentials from the GCU Sports Information Office.

Radio and Television

Electronic media (radio and television) must obtain contact with the GCU Sports Information Office at least 48 hours in advance to ensure broadcast locations. A limited amount of radio broadcast lines are available and are assigned on a first-come, first-served basis.

Media Outlets

NEWSPAPERS

The Arizona Republic

200 E. Van Buren St. Phoenix. AZ 85004

Phone: 602.444.8641 - Fax: 602.444.8686

Glendale Star/ Peoria Times

Phone: 623.847.4614 - Fax: 623.842.6017

East Valley Tribune

Phone: 480.898.6525 - Fax: 480.898.5665

RADIO

XTRA AM-910

Phone: 602.260.9191 - Fax: 602.650.5275

The Fan AM 1060

Phone: 480.838.0400



TELEVISION

COX SPORTS-7 Phone: 602.379.2400 – Fax: 602.379.2459

KNXV-15 (ABC) Phone: 602.273.1500 – Fax: 602.685.3000

KPHO-5 (CBS) Phone: 602.264.1000 – Fax: 602.650.0761

KPNX-12 (NBC) Phone: 602.257.1212 – Fax: 602.257.6670

KSAZ-10 (FOX) Phone: 602.262.5124 – Fax: 602.262.0435

KTVK-3 (IND.) Phone: 602.207.3443 – Fax: 602.207.3477

WIRE SERVICE

The Associated Press

500 N. Third Street, Suite 120 Phoenix, AZ 85004

Phone: 602.258.8934 - Fax: 602.254.9573

Director of Athletics





Grand Canyon College, 1982

Grand Canyon University Director of Athletics B. Keith Baker has worn multiple hats at the school he attended, competed for and has been employed by since the early 1980s.


A 1982 graduate of Grand Canyon College, Baker was hired in March 1983 as the school's full-time sports information director. Prior to that, he worked for Grand Canyon as a play-by-play announcer for the Antelopes' basketball broadcasts since his sophomore year at the school.

While working toward his bachelor's degree from Grand Canyon with a double major in business administration and communications, Baker pitched on the school's first three NAIA national championship baseball teams (1980-82). He also holds the distinction of throwing the program's most recent no-hitter against Nebraska Wesleyan University on March 11, 1982.

Baker served as Grand Canyon's SID until 1989 before becoming assistant athletic director. He succeeded former GCU President Dr. Gil Stafford as athletic director in 1994, and continues to hold that position. For six years during his reign as director of athletics, Baker also coached the men's golf team. He guided the Antelopes to three straight NCAA Division II national-championship tournaments from 2006-08, finishing in the top 12 in the nation in each of those seasons. His team finished 10th in the country in 2007 after winning the Pacific West Conference championship and placing second at the NCAA West Regional. In 2008, one of his golfers won the NCAA West Region individual title.

He also coached the women's volleyball team in 1984 and 1986.

During his tenure at Grand Canyon and to this date, Baker continues to offer his exceptional talents as a broadcaster, public-address announcer and photographer. He also served as a part-time faculty member by leading courses in sports broadcasting and golf.



He has been a model representative of the university, upholding its core values as a Christian institution, and has become an excellent spokesperson on behalf of the school, his church and the community in a variety of ways. He is constantly pushing his staff members and coaches to serve the Lord in their daily lives by the way they treat one another, in addition to upholding integrity and strong values as they represent themselves and the school in athletic competitions. He was recognized for his exceptional leadership in 2009 when he was named "Under Armour AD of the Year" for the Division II West Region.

A member of a family that has had numerous relatives attend the school, Baker and his wife, Amber, met and were married during their undergraduate years at Grand Canyon. They reside in Glendale and have two sons, Brian and Brandon, and a daughter, Brooke, who played for the GCU women's volleyball team from 2007 to 2009 and graduated in May 2010.

Antelope Gymnasium

Antelope Gymnasium opened in 1994 and hosts all of Grand Canyon University's NCAA contests in men's and women's basketball, men's and women's volleyball and wrestling, in addition to dozens of amateur tournaments, concerts and other year-round events.

The on-campus facility has a capacity of 1,600, and is a part of a larger facility that encompasses the old Antelope Gymnasium. The newer gym also was the site of a celebrity basketball game headlined by the likes of Magic Johnson and Deion Sanders as part of the Super Bowl XXX festivities in Phoenix in 1996. The Phoenix Suns have used Antelope Gymnasium for private workouts. Former University of Arizona Head Basketball Coach Lute Olson also used the facility for one of his many successful basketball coaching videos.

The facility is located on the northwest corner of campus at 3300 W. Camelback Road, Phoenix.



BEWARE OF THE BANNERS

Grand Canyon University's Antelope Gymnasium boasts four banners recognizing nine national championship teams:

Men's Basketball NAIA national champs (1975, 1978, 1988)

Baseball NAIA national champs (1980, 1981, 1982, 1986)

Men's Soccer NCAA Division II national champs (1996)

Women's Tennis NAIA national champs (1981)



DRIVING DIRECTIONS


Phoenix Sky Harbor International Airport to Grand Canyon University:

Start out going east on E. Sky Harbor Boulevard. Turn right toward Terminal 2/3 West Exit / 24th Street / Downtown Phoenix rental car return. Turn right onto E. Sky Harbor Boulevard. Stay straight to go onto I-10 W. Merge onto I-17 N via Exit 143A toward Flagstaff. Stay straight to go onto N. Black Canyon Hwy. Exit 203 on Camelback Road. Turn slight left onto W. Camelback Road. End at 3300 W. Camelback Road, Phoenix (13 miles).

Grand Canyon University to Crowne Plaza Hotel Phoenix:

Start out going east on Camelback Road. Turn slight left onto N. Black Canyon Hwy. Merge onto I-17 N toward Flagstaff. Take Exit 208 toward Peoria Avenue. Turn right onto W. Peoria Avenue. Go to stop light at top of hill. Turn left into parking lot. End at 2532 W. Peoria Ave., Phoenix (seven miles).

GCU New Athletic Facilities



▲ Events Center

Grand Canyon University's 5,000-seat Events Center promises to fill a void in athletic and performance facilities in the Valley, with a "just-right" capacity for mid-size sporting events, musical performances, speaking engagements and conferences. With its main purpose to host GCU's men's and women's basketball, the Camelback Road location of the 135,000 square-foot venue will be an ideal location for Christian concerts and outside performances. The facility broke ground earlier this summer and is anticipated to be complete by the 2011-12 basketball season.

GCU New Athletic Facilities









▲Student Recreation Center

For the 'wow' factor junior guard Nick Witherill waited until the ribbon-cutting ceremony to see GCU's new Student Recreation Center.

It was worth the wait.

On Oct. 8, Grand Canyon University welcomed media, faculty, staff and students to the place for fitness and fellowship.

Housed with three full-size basketball courts, a large wrestling room, a weight room for athletes, a gym for staff and non-athletes and a dance studio to be used for fitness classes, the rec center – as could be expected – met rave reviews.

"At my old school (Division I Charlotte), we had only one court, and now this team has three courts! It's beautiful!" said senior Gaby Ngoundjo.

"Seeing things like this just lifts your spirits, because it shows that people really care and want you to succeed," said GCU head basketball coach Russ Pennell.

"The courts, in and of themselves, are an incredible recruiting tool," said Bob Machen, GCU's campus development project manager. "This is an NBA-quality court. The Phoenix Suns don't have a better one."

The new 55,000-square foot facility is open from 6 a.m. to 1 a.m. Monday through Friday and 10 a.m. to 1 a.m. Saturday and Sunday.









Antelope Country

















▼ 'Lopes for Literacy



▼FAN-tastic Hoop Party



▼FAN-tastic Hoop Party



In The Community





Grand Canyon is giving 100 percent on the court as well as giving 100 percent back in the community.

Members of the men's basketball team visited Phoenix area elementary schools and read to students, part of the 'Lopes for Literacy program.

At Washington Elementary School in northwest Phoenix, junior Nick Witherill and sophomore Steven Morin (pictured) read, "Oh, the Places You'll Go!" by Dr. Seuss.

"As soon as we walked in, they were attentive," said Morin.

In October, the players and coaching staff visited St. Vincent de Paul, a charity organization that helps the homeless, poor and disenfranchised. The team participated in the "Finding My Shoes" program, distributing shoes and other articles to appreciative families.

Head coach Russ Pennell shared with his players the importance of getting involved in the community. He told them to be successful in life, but to remember to give back in a grateful spirit to those less fortunate.

At the team's opening night FAN-tastic Hoop Party, the players gave back to the fans. Along with participating with fellow students in basketball-related competitions, the players served chili to fans after the event.





ust over four years ago, seven NCAA Division II programs banded together to revive a briefly dormant league, marking the rebirth of the Pacific West Conference.

In a short time the PacWest has been rocketing back to prominence thanks to national-caliber athletic programs, automatic qualifiers, the addition of baseball as a conference sport, and the rise to a nine-team league.

The largest geographic conference in Division II saw its rebirth begin in the fall of 2006 when the league began competition in men's and women's soccer for the first time. Women's basketball also became a league sport, complementing men's golf, women's tennis, men's and women's cross country, men's basketball and softball, which have been a staple of the league for several years.

Grand Canyon University in Arizona, Dixie State College of Utah and Notre Dame de Namur University in California teamed up with longtime Hawai'ian-based PacWest programs Chaminade University of Honolulu, Brigham Young University Hawai'i, the University of Hawai'i at Hilo and Hawai'i Pacific University to re-form a conference that fell silent for one year.

In the fall, the Pacific West crowns champions in men's and women's soccer, women's volleyball, and men's and women's cross country, while the winter season is the domain of men's and women's basketball. In the spring, the league celebrates champions in women's tennis, men's golf, softball and, for the first time in 2009, baseball.

Following the 2004-05 campaign, the Pacific West Conference lost a pair of programs in Western New Mexico and Montana State-Billings to slip below the mandated six-team minimum that comprises an official NCAA Division II league. With it went the automatic qualifiers for post-season play.

However, the four schools off the mainland competed together as an unofficial conference, playing each other in the sport of basketball so many times that game films quickly became obsolete.

Although not officially recognized by the NCAA that year, the perseverance by Chaminade, BYU-Hawai'i, HPU and Hawai'i Hilo

- ★ Grand Canyon University ★ Chaminade University
- ★ Dixie State ★ Dominican
- ★ BYU-Hawai'i ★ Notre Dame de Namur
- ★ Hawai'i Pacific
 ★ Academy of Art
- ★ Hawai'i Hilo

kept the core of a proud tradition intact until the three new schools put the league back on the Division II map.

And it is a big map.

From the Southwest to the Pacific Rim, the PacWest can redeem a lot of frequent-flyer miles, but its travel plans have its teams landing in major metropolitan markets that many established Division II leagues don't match.

The schools in Hawai'i have a natural appeal to the local media and community because they turn out quality athletic programs in a focused market. BYU-Hawai'i tennis along with the Chaminade men's basketball team's prominent appearance in the Maui Invitational are just a couple of the highly-visible programs and, in 2010, Hawai'i Pacific's softball program grabbed the conference's second national title (BYU-Hawai'i won in women's tennis in 2007) since the league's rebirth.

NDNU calls Belmont, Calif. home and is situated midway between the two major media and population centers of San Francisco and San Jose. The addition of the Academy of Art University in San Francisco in 2008-09 and Dominican University of California in 2009-10 gave the PacWest three schools in the Bay Area.


Dixie State is located in the southwest corner of Utah in St. George, not too far across the Nevada border from Las Vegas. The college draws interest from Salt Lake City and Provo as it became the first full-fledged NCAA Division II program in the state.

Grand Canyon University has been in the Division II bracket for a number of years. The Antelopes have a rich tradition of basketball, baseball and men's soccer and have one of the largest markets in the nation with their location in Phoenix.

The PacWest conference is led by Bob Hogue, the former state senator from Hawai'i who is based in the island state. Hogue replaced Woody Hahn, who retired after serving as the commissioner since the early 1990s.



2010-11 Schedule



The 2010-11 Grand Canyon University Men's Basketball Team Includes:

From the left, front row - Manager Mikaela Ward, Nick Witherill, Fletcher Wynn, Micah Fetters, Kyle Speed, Cooper Nelson, Paul Newendyke, Steven Morin, Brad Carroll, Manager Kaitlyn Nelson, Manager Jeananne Dearing; back row - Manager Kyle Castillo, Assistant Coach Anthony Boone, Trainer Geordie Hackett, Assistant Coach Phil Cullen, Rony Tchatchoua, Chris Johnson, Barret Robbins, Braylon Pickrel, Justin Wesolowski, Travis Currier, Gaby Ngoundjo, Head Coach Russ Pennell, Graduate Assistant Coach Matt Brase, Strength and Conditioning Coach Chuck Howard, Assistant Coach Mark Nelson.

NO	/EMBER			JA	NUARY		
2	UNLV (Exhibition)	Las Vegas, NV	7:00 p.m.	8	* Dixie State	St. George, UT	7:30 p.m.
5	Utah State (Exhibition)	Logan, UT	7:05 p.m.	18	* Notre Dame de Namur	Belmont, CA	7:30 p.m.
12	Utah	Salt Lake City, UT	7:00 p.m.	20	* Academy of Art	San Francisco, CA	7:30 p.m.
	GCU/CROWNE PLAZA T	TP-OFF CLASSIC		22	* Dominican	San Rafael, CA	7:30 p.m.
19	Minnesota-Duluth	GCU	7:15 p.m.	27	* Chaminade	GCU	7:15 p.m.
20	St. Cloud State	GCU	7:15 p.m.	29	#* BYU-Hawai'i	GCU	12:00 p.m.
	GCU/CROWNE PLAZA T	HANKSGIVING CLAS	SIC	FE	BRUARY		
26	Washburn	GCU	7:15 p.m.	5	* Dixie State	GCU	5:15 p.m.
27	Seattle Pacific	GCU	7:15 p.m.	10	* Academy of Art	GCU	7:15 p.m.
DFO	CEMBER			12	* Dominican	GCU	3:15 p.m.
<u> </u>				17	* Hawai'i Pacific	GCU	7:15 p.m.
	FALCONS INVITATIONAL	_		19	* Hawai'i at Hilo	GCU	5:15 p.m.
3	Central Washington	Seattle, WA	5:00 p.m.	21	* Notre Dame de Namur	GCU	7:15 p.m.
4	Seattle Pacific	Seattle, WA	7:00 p.m.	26	* Hawai'i at Hilo	Hilo, HI	7:30 p.m.
	GCU/CROWNE PLAZA	CLASSIC		28	* Chaminade	Honolulu, HI	7:30 p.m.
17	Simon Fraser	GCU	6:00 p.m.	M	ARCH		
18	MSU-Billings	GCU	6:00 p.m.	1717	11011		
30	Southwestern College	GCU	6:00 p.m.	2	* BYU-Hawai'i	Laie, HI	7:30 p.m.
				5	* Hawai'i Pacific	Honolulu, HI	2:30 p.m.

Schedules are subject to change | All games local time | *Pacific West Conference games #CBS College Sports Network Division II Game of the Week | Home games in purple | Crowne Plaza Phoenix is the preferred hotel of GCU Athletics.

For ticket and game promotion information, please visit GCULopes.com.



2010-11 GCU Antelopes Numerical

#	Antelopes	YR	нт	Р	Hometown/High School (Previous School)
0	Brad Carroll	SO	6-6	G	Chandler, AZ/Corona del Sol (Milwaukee)
1	Micah Fetters	FR	6-0	G	Chandler, AZ/Hamilton
3	Kyle Speed	JR	6-0	G	Seattle, WA/Lake Washington (Johnson Co. CC)
4	Chris Johnson	FR	6-7	F	Phoenix, AZ/Highland (South Kent Prep)
5	Fletcher Wynn	JR	6-2	G	Orlando, FL/Apopka (Louisburg)
10	Steven Morin	SO	6-5	G	Scottsdale, AZ/Saguaro
11	Braylon Pickrel	SO	6-9	F/C	Mesa, AZ/Red Mountain (Mesa CC)
12	Gaby Ngoundjo	SR	6-7	F/C	Douala, Cameroon/L. Rock (AR) Christian (Charlotte)
15	Rony Tchatchoua	SR	6-5	F	Douala, Cameroon/L. Rock (AR) Christian (UNH)
21	Cooper Nelson	SO	5-8	G	Gilbert, AZ/Mesquite
22	Justin Wesolowski	JR	6-7	F	Mesa, AZ/Mountain View (N. Colorado)
25	Travis Currier	SO	6-6	F/G	Gilbert, AZ/Surrey Garden
33	Barret Robbins	SO	6-7	F/C	Phoenix, AZ/Desert Vista (Chandler-Gilbert CC)
40	Paul Newendyke	FR	6-3	G	Mesa, AZ/Red Mountain
44	Nick Witherill	JR	6-2	G	Phoenix, AZ/Highland (Washington State)

2010-11 GCU Antelopes Alphabetical

#	Antelopes	YR	HT	Р	Hometown/High School (Previous School)
0	Brad Carroll	SO	6-6	G	Chandler, AZ/Corona del Sol (Milwaukee)
25	Travis Currier	SO	6-6	F/G	Gilbert, AZ/Surrey Garden
1	Micah Fetters	FR	6-0	G	Chandler, AZ/Hamilton
4	Chris Johnson	FR	6-7	F	Phoenix, AZ/Highland (South Kent Prep)
10	Steven Morin	SO	6-5	G	Scottsdale, AZ/Saguaro
21	Cooper Nelson	SO	5-8	G	Gilbert, AZ/Mesquite
40	Paul Newendyke	FR	6-3	G	Mesa, AZ/Red Mountain
12	Gaby Ngoundjo	SR	6-7	F/C	Douala, Cameroon/L. Rock (AR) Christian (Charlotte)
11	Braylon Pickrel	SO	6-9	F/C	Mesa, AZ/Red Mountain (Mesa CC)
33	Barret Robbins	SO	6-7	F/C	Phoenix, AZ/Desert Vista (Chandler-Gilbert CC)
3	Kyle Speed	JR	6-0	G	Seattle, WA/Lake Washington (Johnson Co. CC)
15	Rony Tchatchoua	SR	6-5	F	Douala, Cameroon/L. Rock (AR) Christian (UNH)
22	Justin Wesolowski	JR	6-7	F	Mesa, AZ/Mountain View (N. Colorado)
44	Nick Witherill	JR	6-2	G	Phoenix, AZ/Highland (Washington State)
5	Fletcher Wynn	JR	6-2	G	Orlando, FL/Apopka (Louisburg)

HEAD COACH Russ Pennell (2nd year, 16-16 at GCU, 37-30 overall) **ASSISTANT COACHES** Anthony Boone, Phil Cullen, Mark Nelson

GRADUATE ASSISTANT Matt Brase

PRONUNCIATION GUIDE

11 Braylon Pickrel \ Bray - lun\\ PICK-rul\
12 Gaby Ngoundjo \ Gab-bee \ Goon-jo \
15 Rony Tchatchoua \ Ron-e \ Chach - wa \
22 Justin Wesolowski Justin \ Wez-o-lau-skee \

25 Travis Currier Travis \ Curry-er \

40 Paul Newendyke

44 Nick Witherill Russ Pennell Matt Brase Paul \ New-n-dike \
Nick \ Wither-ill \
Russ \ Pen-el \
Matt \ Bra-z \



Media Roster



Brad Carroll G SO Chandler, AZ



Micah Fetters G FR Chandler, AZ



Kyle Speed G JR Seattle, WA



Chris Johnson F FR Phoenix, AZ



Fletcher Wynn G JR Orlando, FĹ



Steven Morin G SO Scottsdale, AZ



Braylon Pickrel F/C SO Mesa, AZ



Gaby Ngoundjo F/C SR Douala, Cameroon



Rony Tchatchoua F SR Douala, Cameroon



Cooper Nelson G SO Gilbert, AZ



Justin Wesolowski F JR Mesa, AZ



Travis Currier F/G SO Gilbert, AZ



Barret Robbins F/C SO Phoenix, AZ



Paul Newendyke G FR Mesa, AZ



Nick Witherill G JR Phoenix, AZ



Russ Pennell Head Coach



Mark Nelson **Assistant Coach**



Anthony Boone **Assistant Coach**



Phil Cullen **Assistant Coach**



Matt Brase Graduate Assistant



2010 - 11 Season Outlook

Be excellent today.

Those three simple words are the "battle cry" of the Grand Canyon University men's basketball team, focusing on the now for the 2010-11 season.

Though the *now* is the focus, the team still wants to pick up where it left off from the 2009-10 season. Winning the final six, 10 of the last 13 and returning six of the top seven scorers, being excellent today should lead to a promising tomorrow.

Eight players return from last season and seven new recruits add optimism for the upcoming year.


With all the experience coming back, there still are only two seniors. The Cameroonian Connection of 6-foot-7 **Gaby Ngoundjo** and 6-5 **Rony Tchatchoua** will wrap up their collegiate careers playing for Russ Pennell. They wrapped up their high school careers in Little Rock, Ark., playing for Russ Pennell's father, Dewey Pennell, where they won a state title in 2006.

The two provide ample experience. Ngoundjo averaged 8.3 points and 6.0 rebounds to go with a team-best 1.2 blocked shots per game. Tchatchoua was the team's top field goal shooter (54.6 percent) and averaged 7.0 points per game and was second in steals.

Ngoundjo, who along with the other seven returnees either transferred from another school or were freshmen, said having a year in the coach's system will benefit the team.

"Our defense will be the key to how we do," said the team's shot-blocking leader.

Like the senior pair, 6-7 junior **Justin Wesolowski** and 6-2 junior **Nick Witherill** bring back experience and productivity. Wesolowski averaged 8.3 points and a GCU-best 6.1 rebounds. Witherill tied a school record when he went 6-for-6 from 3-point range in a win over CSU Dominguez Hills. He averaged 8.5 points.



Sophomore guards **Brad Carroll** (6-6) and **Steven Morin** (6-5) took advantage of their first full seasons on the floor. A transfer from Milwaukee, Carroll was selected to the All-Pacific West Conference second team. He averaged 9.0 points – 11.4 in conference play – and led the team in free-throw percentage (80.9), steals (1.1) and minutes played (32.7). Morin was coach Russ Pennell's first Arizona high school recruit. A 3-point marksman, he made 50 as a frosh and averaged 6.8 points per contest.

"I think we'll be deeper than last year and have a lot of guys competing for minutes," said Carroll. "Being deeper, I think we'll be able to sustain our intensity for the entire game."

With the skill and familiarity returning, Pennell has added a talented group of newcomers, creating depth and a lot of interchangeable parts.

"We improved our basketball team through recruiting," said the secondyear coach. "The way we play, we need versatility and numbers, and I think we have both of those."

Speed and Wynn are what every team wants from a recruiting class and that's just what the Antelopes got. (OK, it's not w-i-n, but you get the point.)

Six-foot guard **Kyle Speed** and 6-2 **Fletcher Wynn** are a pair of junior college transfers with two years of eligibility remaining. Speed is a true point guard who's been a part of a NJCAA national championship team. Wynn, too, comes from a very successful junior college team.

Two more JUCOS, 6-9 **Braylon Pickrel** and 6-7 **Barret Robbins**, will each have three years left in the purple and black. Pickrel is a big man with impressive perimeter skills, while Robbins, the son of former Phoenix Cardinals lineman "Tootie" Robbins, adds more toughness to the inside.

Six-foot-7 freshman **Chris Johnson** is the son of former Arizona State standout Joey Johnson and nephew of former GCU star Craig Johnson, who played on the 1988 national championship team, and late Hall of Famer Dennis Johnson.

Six-foot frosh newcomer **Micah Fetters**, the son of former Arizona Diamondbacks popular reliever Mike Fetters, will likely be redshirted due to an off-season injury.

Travis Currier, a 6-6 sophomore, and **Cooper Nelson**, a 5-8 sophomore, along with 6-3 freshman **Paul Newendyke** are eager to get their opportunities to aide Pennell's second GCU group.

The schedule creates a lot of challenges. GCU opens with exhibitions against two NCAA Division I tournament teams, UNLV and Utah State, then open the regular season at Division I Utah.

The home opening weekend includes a contest against No. 3 St. Cloud State and, of course, the Pacific West Conference provides some of the best Division II competition in the country.

"I think our conference is underrated and doesn't get the respect it deserves," said Pennell.

Both BYU-Hawai'i and Dixie State were tournament teams, while national champ Cal Poly Pomona had its toughest game of the tournament against BYU-Hawai'i.

"Last year, we were all new to the league," said Carroll. "We know what to expect (this year) at difference places. Wherever we go, we know we'll have to bring our 'A' game."



Pittsburg State, 1989 16-16 at GCU, 37-30 Overall

University's head men's basketball coach.

Less than one month after leading the University of Arizona – as its interim head coach – to the Sweet 16 of the 2009 NCAA Division I Basketball Championships, Pennell was named GCU's 12th men's basketball coach, April 9, 2009.

With no returning players from the 2008-09 season, a pre-Pacific West Conference schedule that saw the 'Lopes play 12 of 16 games on the road, Pennell's initial GCU team overcame more than its share of obstacles to finish 16-16, winning 10 of the final 13 games, including the last six.

Pennell took over as Arizona's interim head coach after legendary U of A coach Lute Olson announced his retirement, Oct. 24, 2008. He had been hired in May of 2008 to be a Wildcat assistant coach. Along with leading U of A to the national tournament, Pennell's team went 21-14 overall.

From 1998-2004, Pennell was an assistant coach at Arizona State University under Rob Evans. The Sun Devils went 108-103 during that time with one NCAA bid (2003) and three trips to the National Invitational Tournament.

Pennell was on Evans' staff at the University of Mississippi for six seasons from 1992-98. In that span, Ole Miss went 86-81, including back-to-back trips to the NCAA Tournament in 1997 and 1998. The Rebels won the Southeastern Conference West Division titles in each of those seasons combining to go 42-16 and climbing to No. 10 in the nation. It was the first time Mississippi had posted consecutive 20-win seasons in 60 years.

He began his coaching career at Oklahoma State University from 1990-92. In those two seasons, the Cowboys went 52-16 under head coach Eddie Sutton. During the 1990-91 season, the Cowboys shared the Big Eight Conference championship with a 24-8 overall record and advanced to the NCAA Tournament. The following year, OSU posted a 28-8 mark, and was ranked as high as No. 2 in the

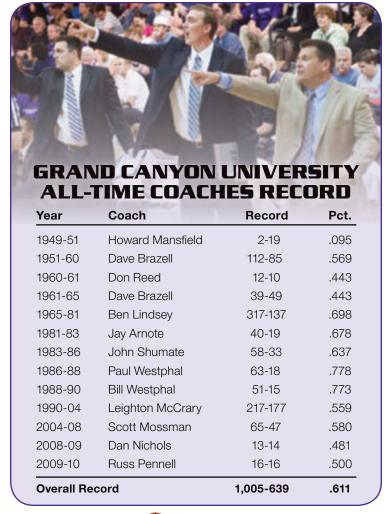
Associated Press Top 25 poll. The Cowboys advanced to the NCAA Tournament's Sweet 16 in both of Pennell's seasons in Stillwater.

He provided color commentary for the Arizona State University radio network during the 2007-08 season. He also ran the Arizona Premier Basketball Academy, offering instruction to high school and youth players in the Phoenix area.

Pennell played collegiately at Arkansas under Eddie Sutton in 1979-80. The Razorbacks finished second in the Southwest Conference that year. Pennell transferred to Central Arkansas in 1981, and was a two-year starter at point guard. As a senior, he led the Arkansas Intercollegiate Conference with 8.2 assists per game. He was a teammate of former Chicago Bulls star Scottie Pippen in 1983-84.

Pennell, 48, earned a bachelor's degree in physical education from Pittsburg State University in 1989. He received his master's in physical education from PSU in 1990. A native of Pittsburg, Kan., he is a 1979 graduate of Pittsburg High School, where he played for his father, Dewey, and was an all-state selection. As a senior, he helped his school maintain the No. 2 ranking in the state throughout the season.

Pennell is a member of the National Association of Basketball Coaches and is extremely active in Fellowship of Christian Athletes. He and his wife, Julie, were married in 1986 and have two daughters, Morgan Rachel and Emily Katherine.





ark Nelson brought 16 years of college and USA Basketball coaching experience to his position as a full-time assistant when hired by Grand Canyon University for the 2009-10 season. In 11 years as a head coach at the junior-college level, he won 243 games at Butler County and Cowley County in Kansas and at Wabash Valley in Illinois. In 2001-02, he guided Wabash Valley to a 32-6 record and a berth in the NJCAA Final Four. In the summer of 2002, he was selected as a coach for the U.S. Junior National Team, which included future NBA stars Carmelo Anthony, Chris Bosh and Deron Williams. He was the junior-college coach of Tony Allen, who also went on to the NBA.

In mid-2005, Nelson and Russ Pennell opened the Arizona Premier Basketball Academy in Gilbert, which quickly became the preeminent basketball training facility in the Southwest. Several of GCU's players are products of the academy and its travel teams, which experienced national success because of their sound fundamentals and unselfish style of play. Because of his abilities as an instructor and trainer, Nelson has been sought out by college and pro players for skill-development workouts in the offseason. At GCU, he works primarily with the team's guards.

Nelson is a native of Pittsburg, KS, who played at Independence Community College and then at Kansas State. During Nelson's two years at K-State playing for Head Coach Lon Kruger, the team won 45 games and twice played in the NCAA tournament, reaching the Elite Eight once. He has a degree in physical education from K-State. Nelson and his wife, Sherry, have three children: 19-year-old twins Cooper and Katie, both part of the GCU program, and 15-year-old Chase.



Anthony Boone is in his second season as a GCU assistant Men's basketball coach. He arrived at GCU as a full-time assistant after 10 years of coaching at the Division-I level and an outstanding playing career at the University of Mississippi. Boone was a graduate assistant coach at Ole Miss, then an assistant coach for three seasons at Murray State and six seasons at Jackson State. As a player for Ole Miss, where Rob Evans was the head coach and Russ Pennell his top assistant, Boone led the Rebels to back-to-back 20-win seasons for the first time in 60 years. He was a senior on the team that lost in the 1998 NCAA tournament to Valparaiso on a memorable last-second shot.

Despite undergoing four knee surgeries, Boone started 79 of 94 games at Ole Miss. Even with relatively modest career averages of 7.2 points and 4.8 rebounds, his inspirational play was recognized by the retirement of his number (41) – only the second student-athlete to be so honored by the school. (Quarterback Archie Manning, the father of NFL quarterback Peyton Manning, was the first.) After his senior season, Boone was one of seven finalists for the Chip Hilton Award, given annually by the Basketball Hall of Fame to a player who demonstrates character on and off the court. He is a member of the Ole Miss Hall of Fame and twice was selected for the Southeastern Conference Academic Honor Roll.

Boone has a bachelor's degree in chemical engineering and a master's in mathematics, both from Ole Miss. He was class salutatorian at Central High School in West Helena, AR, where he was an all-state athlete. At GCU, he works primarily with the team's big men. He and his wife, Jennifer, have two daughters, Rebecca and Lyndsey.



hil Cullen joined the GCU staff as a full-time assistant, in 2009-10, after a distinguished two-sport athletic career. In four years at the University of Utah, he played for Head Coach Rick Majerus on teams that went 90-35, including 28-5 in 1998-99. The 6-foot-9 Cullen, known for his shooting stroke, made seven consecutive three-pointers in a first-round NCAA tournament game against Indiana in 2002, tying a tournament record on the way to a 25-point performance. It came in his final game at Utah. In his junior season, he scored in double figures 12 times and averaged 9.1 points.

Cullen also was a pitcher for five years in the Seattle Mariners organization before his career was cut short by an arm injury. As a high school senior in tiny Chelan, WA, Cullen was named Washington Athlete of the Year by the Associated Press. His father played baseball and football at Eastern Washington, and his 6-foot-3 sister played volleyball at Gonzaga.

Cullen comes from a family of coaches and has been an instructor and coach at the Arizona Premier Basketball Academy in Gilbert. At GCU, he works primarily with the team's big men and coordinates scheduling and travel. He has a degree in civil and environmental engineering, and he passed the Principles and Practice of Engineering (PE) examination in 2008. Cullen and his wife, Tara, have one daughter, Josie.



The Lute Olson coaching tree has a sturdy branch at GCU in Matt Brase, who joined the program as a graduate assistant coach for the 2009-10 season. Brase, who is Olson's grandson, spent the 2008-09 season as an assistant coach at the University of Arizona under Russ Pennell. He previously was the program's administrative assistant and video coordinator for two seasons.

Brase played for his legendary grandfather as a walk-on at the U of A in 2003-04 and 2004-05. Those two Wildcats teams went 50-17 overall and 26-10 in the Pac-10 Conference, reaching the NCAA tournament Elite Eight in 2005 before a heartbreaking overtime loss to Illinois. A graduate of Catalina Foothills High School in Tucson, Brase played at Central Arizona College in Coolidge before transferring to the U of A. He has a degree in business management from the U of A and worked for Hamilton Aerospace Technologies after graduation.

Brase's father, Jon, a Tucson dentist, played baseball at lowa, and his sister Julie, played for the U of A women's basketball team before coaching at Loyola Marymount and with the WNBA's Phoenix Mercury. His mother, Jody, Olson's daughter, is the athletic director at Catalina Foothills High School.



huck Howard has trained thousands of athletes and non-athletes in the area of strength and conditioning for 23 years. He earned a bachelor's degree in exercise science/recreation from Indiana University in 1986, and continued on at the University as a graduate assistant. He then was hired as a sports director for the U.S. Army, for which he developed strength and conditioning programs for the troops. After leaving that position, he worked as a corporate wellness director for Atlantic Mutual in New Jersey.

In October 2002, Howard moved his family to Arizona to start building his business, which inspires people to improve their health and athletic performance through Christian values. Since coming to the Valley of the Sun, he has trained more than 1,000 athletes, including Kayla Petersen (Stanford University women's basketball player), Josh McCown (NFL quarterback) and Ashley Kastl (Arizona State University women's volleyball player).

Howard is in charge of GCU's new 55,000-square foot Student Recreation Center that opened in mid-October.

He believes that "no matter what your current state of health is, if you truly want to honor God you will take the necessary steps to take care of your body."



eordie Hackett, MS, ATC, CSCS started his education at Springfield College in Springfield, MA, where he majored in athletic training and minored in psychology and played for three years on the Pride soccer team. After earning his athletic-training certification, he became the head athletic trainer at The Masters School in Dobbs Ferry, NY. He subsequently accepted the same position at The Kings School in Stamford, CT.

Hackett came to Arizona for his master's degree in sports healthcare at Arizona School of Health Sciences in Mesa. While there, he performed clinical rotations at the Chicago Cubs' minor league facility, Scottsdale Community College, Arizona Rattlers and STI Physical Therapy & Rehabilitation, and volunteered at Arizona State University's spring football practice. After graduate school, he was hired as an athletic trainer by STI, where he worked with the Phoenix Caliente women's professional football team and the Phoenix Talons men's amateur football team.

Hackett was named head athletic trainer at Grand Canyon University in 2005. He started GCU's first organized strength and conditioning program in 2007 and designed year-round programs for many of its athletic teams. As the Athletic Department grew, so did his programs. His staff originally numbered just three, but now it consists of six athletic trainers and two strength and conditioning coaches.

While he no longer plays soccer, Hackett remains competitive by racing mountain bikes. He finished 11th out of 50 racers in the state of Arizona for his age and race category in 2008 and 2009.

Support Staff













GCULopes.com





Previous School: Charlotte
Date of Birth: June 3, 1988
Major: Criminal Justice

Career Highlights: GCU: 2009-10 – Averaged 8.3 points and 6.0 rebounds and team-best 1.2 blocked shots per game... Led team in defensive rebounds (4.4 per game) and total rebounds (192)... Was second on team in free-throw percentage at .734... Went 11-for-11 at the line in win over Hawai'i Pacific... Had season-high 16 points at Seattle Pacific (Dec. 19, 2010)... Had double-double with 13 points, 13 rebounds at Alaska-Fairbanks, also had three assists and two blocked shots in the 77-72 win... Scored in double figures 11 times and had double-digit rebounds twice... Shot a GCU-best 51.7 percent in conference games.

Charlotte: 2008-09 – Played in 29 of 31 games... Had five rebounds in 15 minutes of work against Winthrop.

2007-08 – Tied a school and arena record with six blocked shots in a game in win over Fairleigh-Dickinson, also had six points and eight rebounds in 19 minutes... Made his lone start against Wake Forest.

Little Rock Christian HS: 2005-06 – Rated the No. 1 player in Little Rock Metro... Played with GCU teammate Rony Tchatchoua... Helped lead team to return trip to state championship game... Averaged 14 points, nine rebounds and 3.9 blocked shots per game... Played for coach Russ Pennell's father, Dewey Pennell.

2004-05 - Helped lead team to Class 3A state title.

Personal: Parents are Frederic and Eme Genevieve Ngoundjo. He has two sisters, Annick and Leila.



GCU HIGHS:

Points: 16 (at Seattle Pacific, Dec. 19, 2009)
Field Goals: 7 (at Seattle Pacific, Dec. 19, 2009)

Free throws: 11-11, 1.000 (vs. Hawai'i Pacific, Mar. 4, 2010)

Rebounds: 13 (at Alaska-Fairbanks, Dec. 11, 2009)

Off. Rebounds: 4 (four times, *vs. Hawai'i Pacific, Mar. 4, 2010)

Def. Rebounds: 10 (at Alaska-Fairbanks, Dec. 11, 2009) **Assists:** 3 (twice, *at Alaska-Fairbanks, Dec. 11, 2009) **Blocks:** 3 (twice, *vs. Academy of Art, Feb. 25, 2010)

Steals: 2 (three times, *vs. Notre Dame de Namur, Jan. 23, 2010)

NGOUN	DJO STA	ATS																		
			ITOTA	L—I	I—3-PTS	— —I			 	-REBO	UNDS									
Season	GP-GS	Min – Avg	FG-FGA	Pct	3FG-FGA	Pct	FT-FTA	Pct	Off	Def	Tot	Avg	PF	FO	Α	то	Blk	Stl	Pts	Avg
2009-10	32-32	793 24.8	92-179	.514	0-0	.000	80-109	.734	52	140	192	6.0	113	7	23	74	39	20	264	8.3
TOTALS	32-32	793 24.8	92-179	.514	0-0	.000	80-109	.734	52	140	192	6.0	113	7	23	74	39	20	264	8.3



Previous School: New Hampshire Date of Birth: June 20, 1987

Major: Sociology

Career Highlights: GCU: 2009-10 - Led team in field goal percentage (54.6 percent), free-throw attempts (116) and was second in steals (30) and blocked shots (11)... Averaged 7.0 points per game... Shot 62.1 percent from the field in Pacific West Conference games... Scored 14 points twice and led the team with 12 points in a win at Cal State LA on Dec. 22, 2009... Started seven games and scored in doublefigures 11 times.

New Hampshire: 2008-09 - Had a team-best 17 points in Dec. 27, 2008 contest against Hofstra... Averaged 4.0 points, 3.2 rebounds, and shot 42.9 percent from the field (third best on team)... He was second on team in blocked shots with 13.

2007-08 - Led team in scoring with 17-point performance against Binghamton on Jan. 24, 2008... Had team-best seven rebounds in games against Brown (12-6-07) and Long Island (12-10-07)... Averaged 4.7 points per game, 3.1 rebounds and led team with 56.8 shooting percentage.

Findlay Prep: 2006-07 - Played season at well-recognized prep school before heading to NHU.

Little Rock Christian HS: 2005-06 - Played with GCU teammate Gaby Ngoundjo... Helped lead team to return trip to state championship game... Played for coach Russ Pennell's father, Dewey Pennell.

2004-05 - Helped lead team to Class 3A state title.

Personal: Son of Francois Tchaptchet and Adeline Djeufa. He has one brother, Thierry, and three sisters, Natacha, Sandy and Prisca. Foster parents are Dewey and Marinell Pennell.



GCU HIGHS:

Points: 14 (twice, *at Chaminade, Feb. 18, 2010)

Field Goals: 5 (three times, *vs. Notre Dame de Namur,

Jan. 23, 2010)

Free throws: 7, (in 10 attempts vs. New Mexico Highlands,

Nov. 20, 2009)

Rebounds: 5 (three times, *at Cal State LA, Dec. 22, 2009)

Off. Rebounds: 3 (vs. Dixie State, Jan. 30, 2010)

Def. Rebounds: 5 (vs. New Mexico Highlands, Nov. 20, 2009)

Assists: 3 (vs. Hawai'i Pacific, March 4, 2010) Blocks: 3 (vs. Hawai'i at Hilo, March 6, 2010)

Steals: 4 (vs. New Mexico Highlands, Nov. 20, 2009)

TCHATC	HOUA S	TATS																		
			I—TOTA	AL—I	I—3-PTS	SI				-REBC	UNDS	— —								
Season	GP-GS	Min – Avg	FG-FGA	Pct	3FG-FGA	Pct	FT-FTA	Pct	Off	Def	Tot	Avg	PF	FO	Α	то	Blk	Stl	Pts	Avg
2009-10	32-7	557 17.4	71-130	.546	5-20	.250	76-116	.655	24	36	60	1.9	68	1	16	45	11	30	223	7.0
TOTALS	32-7	557 17.4	71-130	.546	5-20	.250	76-116	.655	24	36	60	1.9	68	1	16	45	11	30	223	7.0



Previous School: Northern Colorado Date of Birth: February 4, 1989

Major: Business

Career Highlights: GCU: 2009-10 - Averaged 8.3 points and teambest 6.1 rebounds... Picked it up in PacWest play, averaging 9.3 points and 6.7 rebounds... Shot 50.3 percent from the field, including 35.5 percent from 3-point range... Was fourth on team in minutes played (26.1)... Had double-double with 16 points and 12 rebounds in victory at Academy of Art (Jan. 8, 2010)... Had a second doubledouble in season finale victory over Hawai'i at Hilo with 10 points and 10 rebounds... Scored in double-digits 12 times, including the final three games... Scored a season-high 16 points three times... Started 29 of 31 games played... Went 5-for-5 from the field and had nine rebounds against Chaminade (Jan. 7, 2010).

Northern Colorado: 2008-09 - Played in eight games, including one start... Had six points and one rebound against Southern (12-23-08)... Played 14 minutes each in games against Johnson and Wales and Montana.

2007-08 - Redshirted.

Mountain View HS: 2006-07 - Team won third straight state championship... Averaged 7.5 points per game... Played with Harper Kamp (California), Brendon Lavender (Arizona) and Kendall Wallace (UNLV).

2005-06 - Teamed with Kamp, Lavender, Wallace and Stephen Rogers (BYU) to win second straight state championship.

2004-05 - Team won state championship.

Personal: He is the son of Pam Geroux and Jack Wesolowski. He has two brothers, D.J. Geroux and Grant Geroux, and one sister, Jaclyn Wesolowski.



GCU HIGHS:

Points: 16 (three times, *at Chaminade, Feb. 18, 2010)

Field Goals: 6 (at Chaminade, Feb. 18, 2010)

3-pointers: 2 (twice, *at Chaminade, Feb. 18, 2010)

Free throws: 6 (vs. Hawai'i at Hilo, March 6, 2010)

Rebounds: 12 (at Academy of Art, Jan. 18, 2010)

Off. Rebounds: 5 (vs. Notre Dame de Namur, Jan. 23, 2010)

Def. Rebounds: 12 (at Academy of Art, Jan. 18, 2010)

Assists: 2 (five times, *vs. Hawai'i Pacific, March 4, 2010)

Blocks: 2 (vs. BYU-Hawai'i, Jan. 9, 2010)

Steals: 2 (four times, *vs. Hawai'i Pacific, March 4, 2010)

WESOL	owski s	STATS																		
			I—TOTA	L—I	I—3-PTS	SI				-REBC	UNDS	S								
Season	GP-GS	Min – Avg	FG-FGA	Pct	3FG-FGA	Pct	FT-FTA	Pct	Off	Def	Tot	Avg	PF	FO	Α	то	Blk	Stl	Pts	Avg
2009-10	31-29	809 26.1	95-189	.503	11-31	.355	56-96	.583	54	135	189	6.1	82	6	23	67	7	19	257	8.3
TOTALS	31-29	809 26.1	95-189	.503	11-31	.355	56-96	.583	54	135	189	6.1	82	6	23	67	7	19	257	8.3



Previous School: Washington State Date of Birth: August 1, 1989 Major: Business Finance

Career Highlights: GCU: 2009-10 - Averaged 8.5 points, 1.1 assists, 1.0 steals and 27.9 minutes per game, ranking third on the team in each category... Started 20 of 30 games played, including the last 10... Scored in double figures 14 times... Scored 22 points on 8-of-9 field goal shooting, including 6-of-6 from 3-point range, in win at CSU Dominguez Hills... Averaged 10.3 points per game over final six contests... Grabbed a season-high eight rebounds in March 4, 2010 victory over Hawai'i Pacific... Had 13 points, six assists and five rebounds in Dec. 4, 2009 victory over Saint Martin's... Had 16 points, four assists and a blocked shot in PacWest road victory at Notre Dame de Namur, Jan. 23, 2010.

Washington State: 2008-09 - Played in six games, including an 11-minute stint in season-opener against Mississippi Valley State... Played in Pac-10 Tournament against Oregon... Scored two points in win over Canisius.

Highland HS: 2006-07 - Scored over 2,000 points for his career... Named Fiesta Region Player of the Year.

Saguaro HS: 2005-06 - Named team MVP... Averaged 24 points, five rebounds, four assists and two steals... Earned first-team All-State honors by both The Arizona Republic and East Valley Tribune... Named Desert Sky Region Player of the year and Arizona Varsity 4A Player of the Year... Advanced to state semifinals and averaged 25 points during playoffs.

2004-05 - Averaged 20.1 points per game and was selected team MVP... Earned second team All-State by the East Valley Tribune and honorable mention All-State by The Arizona Republic... Named Desert Sky First Team All-Region.

2003-04 - Averaged 13.1 points per game and was chosen team MVP... Selected honorable mention all-state by both the East Valley Tribune and Arizona Republic.

Personal: He is the son of Mike and Nancy Witherill. He has two sisters, Brittni and Lauren and one brother, Austin.



GCU HIGHS:

Points: 22 (at CSU Dominguez Hills, Nov. 17, 2009) Field Goals: 8 (at CSU Dominguez Hills, Nov. 17, 2009) 3-pointers: 6 (at CSU Dominguez Hills, Nov. 17, 2009) Free throws: 6-6 (vs. New Mexico Highland, Nov. 20, 2009)

Rebounds: 8 (vs. Hawai'i Pacific, March 4, 2010) Off. Rebounds: 3 (at Alaska-Fairbanks, Dec. 11, 2009) **Def. Rebounds:** 6 (vs. Hawai'i Pacific, March 4, 2010)

Assists: 6 (vs. Saint Martin's, Nov. 27, 2009)

Blocks: 1 (three times *vs. Dominican, Feb. 27, 2010) Steals: 3 (two times, *at Chaminade, Feb. 18, 2010)

WITHER	RILL STA	TS																		
			I—TOTA	L—I	I—3-PTS	S			 	-REBC	UNDS	S								
Season	GP-GS	Min – Avg	FG-FGA	Pct	3FG-FGA	Pct	FT-FTA	Pct	Off	Def	Tot	Avg	PF	FO	Α	TO	Blk	Stl	Pts	Avg
2009-10	30-20	836 27.9	88-240	.367	42-122	.344	37-51	.725	20	49	69	2.3	65	0	49	45	3	29	255	8.5
TOTALS	30-20	836 27.9	88-240	.367	42-122	.344	37-51	.725	20	49	69	2.3	65	0	49	45	3	29	255	8.5



Previous School: Milwaukee Date of Birth: June 14, 1989

Major: Business

Career Highlights: GCU: 2009-10 – Named to second team All-Pacific West Conference... Second leading scorer on team at 9.0 points per game... Led team in free-throw percentage (80.9), steals (1.1) and minutes played (32.7)... Scored a season-high 24 points, including 4-for-5 from 3-point range, in 60-41 victory Jan. 23 over Notre Dame de Namur. It was his first of four straight double-digit scoring games... Had a season-high seven rebounds Nov. 21 at Fort Lewis... Had five assists in a game five times... Had three steals in a game four times... Averaged a team-best 11.4 points in conference games.

Corona del Sol HS: 2006-07 – Named second team all-state for Class 5A... Averaged 14 points and four assists.

2005-06 – Team finished state runner-up and went 28-2... Poured in 30 points in state playoff win over Sierra Vista Buena.

Personal: Parents are Doug Carroll and Carol Poedel.



CAREER HIGHS:

Points: 24 (vs. Notre Dame de Namur, Jan. 23, 2010)
Field Goals: 8 (vs. Notre Dame de Namur, Jan. 23, 2010)
3-pointers: 4 (vs. Notre Dame de Namur, Jan. 23, 2010)
Free throws: 6-6, 1.000 (twice, *vs. BYU-Hawai'i, Jan. 9, 2010)

Rebounds: 7 (at Fort Lewis, Nov. 21, 2009)

Off. Rebounds: 4 (vs. Western Washington, Dec. 5, 2009)
Def. Rebounds: 5 (at Cal State LA, Dec. 22, 2009)
Assists: 5 (five times, *Hawai'i at Hilo, March 6, 2010)
Blocks: 1 (twice, *Hawai'i at Hilo, March 6, 2010)
Steals: 3 (four times, *Academy of Art, Feb. 25, 2010)

CARRO	LL STAT	S																		
			I—TOTA	L—I	I—3-PTS	S				-REBC	UNDS	3 ——I								
Season	GP-GS	Min – Avg	FG-FGA	Pct	3FG-FGA	Pct	FT-FTA	Pct	Off	Def	Tot	Avg	PF	FO	Α	ТО	Blk	Stl	Pts	Avg
2009-10	31-29	1013 32.7	100-231	.433	24-73	.329	55-68	.809	37	68	105	3.4	67	1	84	66	2	35	279	9.0
TOTALS	31-29	1013 32.7	100-231	.433	24-73	.329	55-68	.809	37	68	105	3.4	67	1	84	66	2	35	279	9.0



Date of Birth: November 13, 1990

Major: Psychology

Career Highlights: GCU: 2009-10 - Made 50 3-point field goals, second most on team... Averaged 6.8 points and started 11 games as a frosh... Had a career-high 13 points in a 69-68 upset win over No. 6 Seattle Pacific... Had four 3-pointers three different times, including two of the team's final three games, wins over Dominican (Feb. 27, 2010) and Hawai'i at Hilo (Mar. 6, 2010)... Had at least one 3-pointer in each of the last eight games... Scored in double figures 10 times, including four of the final eight games (9.5 points per game)... Had seven rounds in Dec. 22, 2009 win at Cal State LA.

Saguaro HS: 2008-09 - Scored 56 points and had 14 3-pointers in win over Canyon del Oro... Averaged 18.8 points, 5.5 rebounds, 2.8 assists, 1.6 steals and 1.3 blocks per game... Had eight games of 20plus points or more... Was first Arizona high school player to commit to Russ Pennell at GCU.

Personal: Parents are Mike and Dawn Foreman. He has two brothers, Chad and Chris and one sister, Kelli.



CAREER HIGHS:

Points: 13 (twice, *vs. Seattle Pacific, Jan. 2, 2010) Field Goals: 5 (twice, *at BYU-Hawai'i, Feb. 16, 2010) **3-pointers:** 4 (three times, *vs. Hawai'i at Hilo, Mar. 6, 2010) Free throws: 2-2, 1.000 (four times, *at Hawai'i Pacific,

Feb. 14, 2010)

Rebounds: 7 (at Cal State LA, Dec. 22, 2009)

Off. Rebounds: 2 (twice, *vs. Hawai'i Pacific, Mar. 4, 2010) Def. Rebounds: 6 (at Cal State LA, Dec. 22, 2009) Assists: 2 (five times, *at BYU-Hawai'i, Feb. 16, 2010)

Blocks: 2 (at Seattle Pacific, Dec. 19, 2009) Steals: 2 (at Dixie State, Feb. 6, 2010)

MORIN	STATS																			
			I—TOTA	AL—I	I—3-PTS	SI			 	-REBO	UNDS	— —								
Season	GP-GS	Min – Avg	FG-FGA	Pct	3FG-FGA	Pct	FT-FTA	Pct	Off	Def	Tot	Avg	PF	FO	Α	то	Blk	Stl	Pts	Avg
2009-10	32-11	564 17.6	78-197	.396	50-149	.336	13-22	.591	19	26	45	1.4	29	0	19	42	7	10	219	6.8
TOTALS	32-11	564 17.6	78-197	.396	50-149	.336	13-22	.591	19	26	45	1.4	29	0	19	42	7	10	219	6.8



Date of Birth: March 20, 1990

Major: Business

Career Highlights: GCU: 2009-10 - Made team as walk-on and played in six games... Hit Ione field-goal attempt against Kentucky Wesleyan (Nov. 1, 2009)... Played three minutes at Fort Lewis (Nov. 21, 2009).

Surrey Garden HS: 2007-08 - Named to Arizona Republic 1A-3A All-State Second Team... Was named the 1A West Region Player of the Year and Holiday Hoops Tourney MVP.

2006-07 - Helped lead team to state championship... Named 1A-4A honorable mention All-East Valley Tribune.

Personal: He is the son of Steve and Susanne Currier. He has two brothers, Zac and Dillon.



CURRIE	ER STATS	3																			
				I—TOTA	AL—I	I—3-PTS	S——I			<u> </u>	-REBO	UNDS	SI								
Season	GP-GS	Min	– Avg	FG-FGA	Pct	3FG-FGA	Pct	FT-FTA	Pct	Off	Def	Tot	Avg	PF	FO	Α	TO	Blk	Stl	Pts	Avg
2009-10	6-0	9	1.5	1-1	1.000	0-0	.000	0-0	.000	0	0	0	0.0	1	0	0	0	0	0	2	0.3
TOTALS	6-0	9	1.5	1-1	1.000	0-0	.000	0-0	.000	0	0	0	0.0	1	0	0	0	0	0	2	0.3



Date of Birth: February 27, 1991

Major: Communications

Career Highlights: GCU: 2009-10 - Made team as walk-on and

played in five games.

Personal: He is the son of Mark and Sherry Nelson and has a twin

sister, Kaitlyn, and brother, Chase.

NELSO	N STATS																				
				ITOTA	L—I	I3-PTS	— —I				-REBO	UNDS	SI								
Season	GP-GS	Min	– Avg	FG-FGA	Pct	3FG-FGA	Pct	FT-FTA	Pct	Off	Def	Tot	Avg	PF	FO	Α	TO	Blk	Stl	Pts	Avg
2009-10	5-0	8	1.6	0-0	.000	0-0	.000	0-0	.000	0	0	0	0.0	1	0	0	1	0	0	0	0.0
TOTALS	5-0	8	1.6	0-0	.000	0-0	.000	0-0	.000	0	0	0	0.0	1	0	0	1	0	0	0	0.0



Previous School: Johnson County (KS) CC

Date of Birth: April 8, 1987 Major: Sports Management

Career Highlights: Johnson County CC: 2009-10 - Recovered from 08-09 injury to be named first-team all-region and All-Jayhawk Conference honorable mention... Was selected Preseason NJCAA All-American... Played 36.4 minutes per game and averaged 14.1 points, 4.8 assists, 4.3 rebounds and 2.1 steals... Shot 40 percent from 3-point range... Had 23 points and nine rebounds in win over Penn Valley (11-12-09)... Had career-high 11 assists in win over Fort Scott (1-18-10)... Scored in double figures 23 times... Finished JUCO career with 876 points.

2008-09 - Team won NJCAA National Championship.

2007-08 – Selected first team all-region and All-Jayhawk Conference honorable mention... Averaged 12.9 points, 4.5 assists, 4.0 rebounds and 2.5 steals... Had career-high 31-point game against Allen County (2-9-08)... Had 11 rebounds twice and eight assists three times... Scored in double figures 20 times and had a six-steal game.

Lake Washington HS: 2004-05 - Averaged 10 points and six rebounds per game.

2003-04 - Averaged 10 points per game.

Personal: Parents are Glen and Aileen Speed. He has three sisters, Celisse, Amber and Brianna. Kyle is married to Bree Speed and they have one son, Kyle Jr.





Previous School: Louisburg (NC) College

Date of Birth: March 9, 1986

Major: Criminal Justice

Career Highlights: Louisburg College: 2009-10 – Averaged 13 points and four assists for 29-6 team that finished eighth in the NJCAA Division II Championship.

2008-09 - Led conference in assists.

Apopka HS: 2003-04 - Was team's leading scorer.

Personal: He is the son of William Tucker II and Soundra Bishop. He has one brother, William Tucker III, and four sisters, Saundreka, Brittany, Niyajah and Saphire.





Previous School: Mesa Community College

Date of Birth: August 12, 1988 Major: Finances and Economics

Career Highlights: Mesa CC: 2006-07 - Averaged 8.2 points and

4.0 rebounds per game ... Shot 48.9 percent from the field.

Red Mountain HS: 2005-06 - Named to all-state team and first team all-region.

Personal: Married to Danielle Pickrel. He is the son of Randy and Sheri Pickrel and has two sisters, Shohni and Sheli, and one brother, Brendon.



Previous School: Chandler-Gilbert Community College

Date of Birth: January 27, 1990

Major: Criminal Justice

Career Highlights: Chandler-Gilbert CC: 2009-10 - Came on strong late in season with five double-digit scoring games in February and March... Scored 22 points and grabbed seven rebounds against Eastern Arizona... Scored 14 points and grabbed 10 boards against Cochise (Feb. 6, 2010)... Scored 10 points each in the final two games (Pima CC, March 4, 2010) and Glendale CC (Feb. 26, 2010)... Had 12 points and eight rebounds against Central Arizona (Feb. 17, 2010)... Averaged 5.1 points and 3.7 rebounds... Was second on team in blocked shots with eight.

Desert Vista HS: 2007-08 - Won Class 5A-I state championship... Averaged 6.9 points, shot 51 percent from the field and 4.6 rebounds per game... Played with Josh Lowery (Pepperdine), Mike Proctor (Northern Colorado) and Marcus Lever (Cal State Stanislaus).

2006-07 - Team finished 29-2 and advanced to the state semifinals... Averaged 4.9 points, shot 55 percent from the field and averaged 3.7 rebounds per game... Played with Garrett Lever (Seattle) and Ty Abbott (Arizona State), along with Proctor and Marcus Lever.

Personal: He is the son of James and Shaneeta Robbins.



Date of Birth: October 6, 1990 Major: Health and Exercise Science

Career Highlights: Hamilton HS: 2009-10 - McDonald's All-American nominee... Second team All-Fiesta Region... Averaged 10.1 points and 3.1 assists per game... Scored 22 points each in wins over Mesa Red Mountain, including four 3-pointers and 8-of-8 free throws, and Honolulu Moanalua... Scored in double figures 14 times... Had seven assists and six rebounds in a game three times each.

2008-09 - Named All-State Honorable Mention... Second team All-Fiesta Region.

Personal: Parents are Mike and Tanya Fetters. He has one brother, Bryant, and two sisters, Tyana and Breanna.



Previous School: South Kent Prep Date of Birth: September 9, 1989

Major: Communications

Career Highlights: South Kent (CT) Prep: 2009-10 – Ranked among state's Top 20 prospects, ahead of a number of Division I signees.

Highland HS: 2008-09 - Team was ranked No. 1 in the state and finished as the Class 5A-I state runner-up... Averaged 12 points and eight rebounds... Selected to all-region team... Was a teammate of current GCU guard Nick Witherill.

2007-08 - Team was ranked No. 1 in the state.

Desert Vista HS: 2006-07 - Was a teammate of current GCU forward/center Barret Robbins... Team went to state semifinals and, at one point, ranked No. 13 in the nation.

Personal: He is the son of Joey Johnson and Michelle Mayland. He has two brothers, Nick and Justin, and one sister, Anthony.



Date of Birth: June 20, 1991

Major: Justice Studies

Career Highlights: Red Mountain HS: 2009-10 – Graduated as school's all-time leading scorer with 1,139 points, all-time leader in assists (493), steals (154) and triple-doubles (2)... Is second all-time in rebounding (694)... Averaged a school-record 6.43 assists per game.

Personal: He is the son of Scott Newendyke and KC Jones. He has four brothers, Greg, Zak, Steven and Scott, and one sister, Amanda.



2009-10 Recap

RECORD:	OVERALL	HOME	AWAY	NEUTRAL
ALL MATCHES	(16-16)	(9-3)	(7-7)	(0-6)
CONFERENCE	(10-6)	(6-2)	(4-4)	(O-O)
NON-CONFERENCE	(6-10)	(3-1)	(3-3)	(0-6)



Overall Individual Statistics

				I—_T0T	AL—I	I3-PT	S—I			<u> </u>	-REB	OUNDS	5 <u> </u>								
## Player	GP-GS	Min	–Avg	FG-FGA	Pct	3FG-FGA	Pct	FT-FTA	Pct	Off	Def	Tot	Avg	PF	F0	Α	T0	Blk	StI	Pts	Avg
01 Benson, T.J	32-31	1011	31.6	103-255	.404	68-173	.393	47-74	.635	14	48	62	1.9	86	3	96	74	0	22	321	10.0
00 Carroll, Brad	31-29	1013	32.7	100-231	.433	24-73	.329	55-68	.809	37	68	105	3.4	67	1	84	66	2	35	279	9.0
05 Ngoundjo, Gaby	32-32	793	24.8	92-179	.514	0-0	.000	80-109	.734	52	140	192	6.0	113	7	23	74	39	20	264	8.3
22 Wesolowski, Justin	31-29	809	26.1	95-189	.503	11-31	.355	56-96	.583	54	135	189	6.1	82	6	23	67	7	19	257	8.3
44 Witherill, Nick	30-20	836	27.9	88-240	.367	42-122	.344	37-51	.725	20	49	69	2.3	65	0	49	45	3	29	255	8.5
15 Tchatchoua, Rony	32-7	557	17.4	71-130	.546	5-20	.250	76-116	.655	24	36	60	1.9	68	1	16	45	11	30	223	7.0
10 Morin, Steven	32-11	564	17.6	78-197	.396	50-149	.336	13-22	.591	19	26	45	1.4	29	0	19	42	7	10	219	6.8
32 Ramos, Marco	32-0	511	16.0	70-149	.470	6-19	.316	53-81	.654	43	61	104	3.3	66	1	36	50	4	22	199	6.2
21 Duliakas, Brandon	22-0	96	4.4	11-22	.500	0-1	.000	4-10	.400	7	11	18	0.8	16	0	2	11	6	2	26	1.2
24 Foster, Alyx	28-1	213	7.6	8-33	.242	1-9	.111	6-10	.600	4	19	23	0.8	20	0	9	23	2	6	23	8.0
12 Doughty, Cramer	12-0	27	2.3	8-0	.000	0-2	.000	2-3	.667	3	0	3	0.3	1	0	3	0	0	1	2	0.2
25 Currier, Travis	6-0	9	1.5	1-1	1.000	0-0	.000	0-0	.000	0	0	0	0.0	1	0	0	0	0	0	2	0.3
03 Nelson, Cooper	5-0	8	1.6	0-0	.000	0-0	.000	0-0	.000	0	0	0	0.0	1	0	0	1	0	0	0	0.0
TEAM										59	55	114	3.6	0	15						
Total	32	6447	7	717-1634	.439	207-599	.346	429-640	.670	336	648	984	30.8	615	19	360	513	81	196	2070	64.7
Opponents	32	6459	9	749-1610	.465	163-449	.363	499-704	.709	314	681	995	31.1	599	-	361	482	60	230	2160	67.5
SCORE BY PERIODS:	1st	2n	ıd	от от	2 TO	TAL			DEA	DBALI	REBO	UNDS:	:	0FF	[DEF	TOT	AL			
Grand Canyon	947	109	98	11 14	4 - 20)70			Gran	nd Cany	on/			106		4	11	0			
Opponents	1007	113	37	11 5	- 21	60			Opp	onents				97		3	10	0			
Bold denotes players	on curre	nt rost	ter																		

Game-by-Game Results

DATE	OPPONENT	W/L	SCORE	ATTEND
10/30/09	vs Western Washington	L	70-94	533
10/31/09	vs San Francisco State	L	58-60	401
11/01/09	vs Kentucky Wesleyan	L	49-71	476
11/17/09	at CS Dominguez Hills	W	67-57	427
11/20/09	vs N.M. Highlands	L	74-81	250
11/21/09	at Fort Lewis College	L	52-92	625
11/24/09	CAL BAPTIST	W	53-48	874
11/27/09	vs Saint Martin's	L	67-81	-
11/28/09	at Western Washington	L	55-70	491
12/04/09	SAINT MARTIN'S	W	67-58	495
12/05/09	WESTERN WASHINGTON	L	50-67	386
12/11/09	at Alaska Fairbanks	W	77-72	235
12/12/09	vs Alaska Anchorage	L	38-67	47
12/19/09	at Seattle Pacific	L	57-70	-
12/22/09	at Cal State L.A.	W	47-44	219
01/02/10	SEATTLE PACIFIC	W	69-68	588
* 01/07/10	CHAMINADE	L	62-71	320
* 01/09/10	BYU-HAWAI'I	L	64-69	733
* 01/14/10	at Dominican	Ē	59-68	136
* 01/16/10	at Notre Dame de Namur	W	72-55	145
* 01/18/10	at Academy of Art	W	62-48	100
* 01/23/10	NOTRE DAME DE NAMUR	W	60-41	222
* 01/30/10	DIXIE STATE	W	82-80	937
* 02/06/10	at Dixie State	L	68-78	2836
* 02/14/10	at Hawai'i Pacific	L	71-72	450
* 02/16/10	at BYU-Hawai'i	L	65-99	1345
* 02/18/10	at Chaminade	W	78-58	256
* 02/20/10	at Hawai'i at Hilo	W	67-61	745
* 02/25/10	ACADEMY OF ART	W	73-49	-
* 02/27/10	DOMINICAN	W	67-55	185
* 03/04/10	HAWAI'I PACIFIC	W 02	100-91	1333
	HAWAI'I AT HILO	W	70-65	1007

Individual Records

MOST POINTS SCORED

(Game) 46-Ron Singleton vs. Western New Mexico, 2/3/87

(Season) 747-Chad Briscoe, 1992-93 (Career) 2,195—Bayard Forrest, 1972-76

MOST FIELD GOALS MADE

(Game) 18-Ben Lindsey vs. LaVerne, 2/17/62 (Season) 290-Wayne Bateman, 1966-67 (Career) 911-Bayard Forrest, 1972-76

HIGHEST FIELD GOAL PERCENTAGE

(Game) Minimum of 7 attempts: 1.000— Craig Johnson (10-10) vs. Drury 2/18/89; George Hall (9-9) vs. Northern Arizona, 1/17/78; Horacio Llamas (9-9) vs. Colorado Christian, 11/20/95;

John Janssen (7-7) vs. CS Dominguez Hills, 1/19/01 (Season) .694 (120-173)—Bryan Lee, 2005-06 (Career) .694 (236-385)—Blair Oliphant, 1987-89

MOST 3-POINT FIELD GOALS MADE

(Game) 9-Ron Singleton vs. Western New Mexico, 2/3/87;

Chad Briscoe vs. Chapman, 12/30/92 (Season) 107–Richard Davis, 2005-06 (Career) 197–Richard Davis, 2005-07

HIGHEST 3-POINT FIELD GOAL PCT

(Game) Minimum of 5 attempts: 1.000– Craig Johnson (6-6) vs. Drury, 2/18/89; Richard Davis (5-5) vs. San Francisco St., 2/20/06; Mike Ledbetter (5-5) vs. Southern Nazarene, 1/19/88;

Tyrome Finney (5-5) vs. UC-Riverside, 1/28/95; Nick Witherill (6-6) at CSU Dominguez Hills, 11/17/09

(Season) .536 (67-125)—Rudy Bogan, 2007-08 **(Career)** .496 (106-226)—Ron Akre, 1986-88

MOST FREE THROWS MADE

(Game) 20-Doug Baker vs. St. Joseph's, 1/26/57 (Season) 150-Kevin Warren, 1984-85 (Career) 373-Bayard Forrest, 1972-76

HIGHEST FREE THROW PCT

(Game) Most attempts without a miss (14-14)— Mike Haddow vs. Missouri-Kansas City, 12/19/74 (Season) .903 (84-93)—Chad Briscoe, 1992 (Career) .900 (480-533)—Chad Briscoe, 1991-93

MOST REBOUNDS

(Game) 26–T.C. Dean vs. Phoenix College, 1/14/58 (Season) 420–Bayard Forrest, 1972-73 (Career) 1,544–Bayard Forrest, 1972-76

MOST BLOCKED SHOTS

(Game) 10-Horacio Llamas vs. Clarke, 12/16/95 (Season) 106-Horacio Llamas, 1995-96 (Career) 187-Bryan Lee, 2003-07

MOST ASSISTS

(Game) 20-Ryan Nelson vs. Notre Dame de Namur, 2/25/06

Elbert Meeks vs. Cal State Chico, 3/13/93 & vs. Southern Colorado, 11/27/93

(Season) 263-Ryan Nelson, 2006-07 (Career) 455-Craig Johnson, 1987-89

MOST STEALS

(Game) 10-Jeff Fudge vs. The Master's College, 11/16/85

(Season) 97-Rodney Johns, 1987-88 (Career) 198-Kenny Archbold, 1994-97



Bold denotes player on current roster

Individual Career

SCORING AVERAGE		TOTAL POINTS			TOTAL REBOUNDS	TOTAL REBOUNDS		
Player	AVG GMS Seasons	Player	PTS	Seasons	Player	REB	Seasons	
1. Chad Briscoe	22.6 58 1991-93	1. Bayard Forrest	2,195	1972-76	1. Bayard Forrest	1,544	1972-76	
2. Dana Pope	22.6 29 1992-94	2. Duane Gagnon	1,490	1965-69	2. T.C. Dean	1,063	1956-59	
3. Wayne Bateman	21.1 51 1965-67	3. Jim Irvine	1,420	1970-74	3. Jim Rice	891	1967-71	
4. Kevin Warren	20.0 56 1984-86	4. Doug Baker	1,373	1955-59	4. Bill Price	862	1976-80	
5. Gerry Brewer	19.5 43 1962-64	5. Chad Briscoe	1,313	1991-93	5. Ben Lindsey	827	1959-62	

Individual Season

SCORING AVERAGE		TOTAL POINTS		TOTAL REBOUNDS	TOTAL REBOUNDS		
Player	AVG GMS Season	Player	PTS GMS Season	Player	REB GMS Season		
1. Dana Pope	24.7 26 1993-94	1. Chad Briscoe	747 31 1992-93	1. Bayard Forrest	420 29 1972-73		
2. Wayne Bateman	24.2 27 1966-67	2. Ron Singleton	726 38 1986-87	2. Bayard Forrest	415 33 1974-75		
3. Chad Briscoe	24.1 31 1992-93	3. Wayne Bateman	654 27 1966-67	3. T.C. Dean	402 20 1957-58		
4. Kevin Warren	23.3 23 1985-86	4. Dana Pope	642 26 1993-94	4. Bayard Forrest	385 30 1973-74		
5. Ben Lindsey	23.2 22 1961-62	5. Rodney Johns	640 43 1987-88	5. Ben Lindsey	342 24 1959-60		

Team Records

MOST POINTS SCORED

(Game) 144-vs. Arizona College of the Bible, 11/19/96

(Season) 4,093-1987-88

MOST FIELD GOALS MADE

(Game) 61-vs. West Coast Christian, 1/14/89 (Season) 1,532-1987-88

MOST FIELD GOALS ATTEMPTED

(Game) 116-vs. St. Michael's (Season) 2,934-1987-88

HIGHEST FIELD GOAL PERCENTAGE

(Game) .714 (40-56)-vs. LaVerne, 12/10/94 (Season) .522 (1,532-2,934)-1987-88

MOST 3-POINT FIELD GOALS MADE

(Game) 15-vs. Southern Colorado, 11/27/93; vs. CS San Bernardino, 12/29/05; vs. Haskell College, 12/15/07

(Season) 286-2005-06

HIGHEST 3-POINT FIELD GOAL PERCENTAGE

(Game) .833 (5-6)-vs. Biola, 12/29/90 (Season) .447 (286-640)-2005-06

MOST FREE THROWS MADE

(Game) 44-vs. Texas College, 11/18/85 (Season) 774-1987-88

MOST FREE THROWS ATTEMPTED

(Game) 54-vs. Master's College, 1/28/89 (Season) 1,115-1987-88

HIGHEST FREE THROW PERCENTAGE

(Game) Most attempts without a miss: 24–vs. Biola, 2/12/77

(Season) .774 (499-645)-2005-06

MOST REBOUNDS

(**Game**) 78-vs. California Baptist, 12/17/65 (**Season**) 1,873-1987-88

MOST ASSISTS

(Game) 40-vs. West Coast Christian, 1/14/89 (Season) 801-1987-88

MOST STEALS

(Game) 34-vs. Arizona College of the Bible, 11/19/97

(Season) 368-1987-88

MOST WINS IN A SEASON

37–1987-88 (37-6)

LONGEST WINNING STREAKS

(**Overall**) 26 games-2/12/58 - 12/8/59 (**Home**) 61 games-12/13/74 - 12/30/78

HIGHEST TEAM SCORING AVERAGE

(Season) 96.8 ppg-1988-89

Season Leaders

SCORING (Based on Minimums) (AVG., TOTAL POINTS)

(AVU., 10	IAL I OINTO	
1995-96	Horacio Llamas	(17.5, 508)
1996-97	Kenny Archbold	(16.2, 469)
1997-98	Jerry Allen	(20.1, 542)
1998-99	Prince Edmonds	(13.2, 342)
1999-00	Toure Knighton	(13.1, 353)
2000-01	Toure Knighton	(14.7, 382)
2001-02	Del Somers	(17.8, 428)
2002-03	Del Somers	(16.8, 454)
2003-04	Royce Hall	(16.0, 417)
2004-05	Noe Alonzo	(16.2, 477)
2005-06	Noe Alonzo	(20.5, 553)
2006-07	Richard Davis	(15.9, 461)
2007-08	Rudy Bogan	(14.9, 402)
2008-09	Engen Nurumbi	(15.0, 405)
2009-10	T.J. Benson	(10.0, 321)

ASSISTS

(AVG., TOTAL ASSISTS)

1995-96	Kenny Archbold	(2.9, 84)
1996-97	Larry Reed	(2.5, 64)
1997-98	Jerry Allen	(3.7, 99)
1998-99	Prince Edmonds	(3.9, 102)
1999-00	Zach Miller	(3.0, 86)
2000-01	Toure Knighton	(3.2, 82)
2001-02	Jabari Riggins	(3.2, 82)
2002-03	Will Polk, Jr.	(1.9, 52)
2003-04	Curtis Green	(2.6, 70)
2004-05	Ryan Nelson	(5.0, 124)
2005-06	Ryan Nelson *led NCAA Div.	II (9.7, 263)
2006-07	Ladi Makinde	(2.8, 75)
2007-08	Ladi Makinde	(4.0, 107)
2008-09	Milee Karre	(2.3, 61)
2009-10	T.J. Benson	(3.0, 96)

3-POINT FIELD GOAL PERCENTAGE

1995-96	Larry Reed	(.438)
1996-97	Bill Barquin	(.405)
1997-98	Bill Barquin	(.348)
1998-99	Spencer Inman	(.348)
1999-00	Toure Knighton	(.443)
2000-01	Toure Knighton	(.351)
2001-02	Del Somers	(.351)
2002-03	Will Polk, Jr.	(.382)
2003-04	Curtis Green	(.300)
2004-05	Noe Alonzo	(.437)
2005-06	Rich Davis	(.510)
2006-07	Jason Stromvall	(.463)
2007-08	Rudy Bogan	(.536)
2008-09	Brandon Dempster	(.382)
2009-10	T.J. Benson	(.393)

REBOUNDING

(AVG., TOTAL REBOUNDS)

(* * * * * * * * * * * * * * * * * * *	,,,,,,,,,,,,,,,,,,,,,,,,,,,,,,,,,,,,,,,	
1995-96	Horacio Llamas	(9.2, 268)
1996-97	Tony Gillette	(6.1, 177)
1997-98	Jerry Allen	(5.8, 157)
1998-99	Andre Hall	(6.2, 167)
1999-00	Toure Knighton	(7.3, 199)
2000-01	Toure Knighton	(6.9, 180)
2001-02	Eddie Turner	(5.5, 149)
2002-03	John Janssen	(7.9, 212)
2003-04	Mike Daye	(7.9, 150)
2004-05	Noe Alonzo	(5.1, 147)
2005-06	Bryan Lee	(5.8, 156)
2006-07	Bryan Lee	(6.6, 192)
2007-08	Ty Morrison	(5.7, 148)
2008-09	Engen Nurumbi	(6.7, 180)
2009-10	Justin Wesolowski	(6.1, 189)
2009-10	Gaby Ngoundjo	(6.0, 192)

FIELD GOAL PERCENTAGE

1996-97 Jerry Allen (.58	4)
4007.00 N.I.O.II	7)
1997-98 Nate Scott (.52	9)
1998-99 Andre Hall (.49	8)
1999-00 Eddie Turner (.52	6)
2000-01 Eddie Turner (.54	4)
2001-02 Eddie Turner (.56	5)
2002-03 John Janssen (.53	7)
2003-04 Bryan Lee (.52	0)
2004-05 Bryan Lee (.54	2)
2005-06 Bryan Lee (.69	4)
2006-07 Bryan Lee (.59	2)
2007-08 Andray Glenn (.58	7)
2008-09 Engen Nurumbi (.50	0)
Eric Cuen (.50	0)
2009-10 Rony Tchatchoua (.54	6)

FREE THROW PERCENTAGE

1995-96	Larry Reed	(.797)
1996-97	Larry Reed	(.763)
1997-98	Prince Edmonds	(.726)
1998-99	Enrique Zuniga	(.800)
1999-00	Lee McCowan	(.759)
2000-01	Jovian Dobrzenski	(.809)
2001-02	Jovian Dobrzenski	(.786)
2002-03	Del Somers	(.736)
2003-04	Frank Carranza	(.833)
2004-05	Noe Alonzo	(.794)
2005-06	Rich Davis	(.868)
2006-07	Rich Davis	(.809)
2007-08	Andray Glenn	(.875)
2008-09	Brandon McGruder	(.891)
2009-10	Brad Carroll	(.809)

Bold denotes players on current roster

Honors

1970-71

NAIA All-District VII - Joe Burnside

1971-72

NAIA All-District VII Team - Jim Irvine

1972-73

NAIA All-District VII Team - Bayard Forrest

1973-74

NAIA First Team All-American – Bayard Forrest NAIA All-District VII Team – Bayard Forrest

1974-75

NAIA National Champs

NAIA First Team All-American – Bayard Forrest NAIA National Tournament MVP – Bayard Forrest NAIA All-District VII Team – Bayard Forrest

1975-76

NAIA First Team All-American – Bayard Forrest, David Everett

NAIA All-District VII Team — Bayard Forrest, David Everett

Arizona Coach of the Year - Ben Lindsey

1976-77

NAIA All-District VII Team - George Hall

1977-78

NAIA National Champs

NAIA Third Team All-American - Nate Stokes

1987-88

NAIA National Champions

NAIA Third Team All-American – Rodney Johns NAIA National Tournament MVP – Rodney Johns NAIA National All-Tournament Team – Rodney

Johns, Mike Ledbetter

1988-89

NAIA All-District VII Team – Craig Johnson
NAIA Honorable Mention All-District VII Team –

Mike Ledbetter, Danl Williams

1989-90

NAIA All-District VII Team — David McDaniel

1990-91

NAIA All-District VII Team — Maurice Carter NAIA Honorable Mention All-District VII Team — Joey Allison

Second Team All-Great Northwest Conference – Maurice Carter 1991-92

NCAA Division II Honorable Mention All-American

Chad Briscoe

NCAA West Region All-Tournament Team

- Chad Briscoe

First Team All-Great Northwest Conference

- Chad Briscoe

Second Team All-GNC – Darrell Peoples Great Northwest Coach of the Year

- Leighton McCrary

1992-93

NCAA Division II Bulletin Second Team

All-American — Chad Briscoe

NCAA Division II National Basketball Coaches Association Third Team All-American

- Chad Briscoe

NCAA Division II Basketball Times Third Team

All-American - Chad Briscoe

West Region First Team - Chad Briscoe

Pacific West Conference Player of the Year

Chad Briscoe

First Team All-Pacific West Conference

- Chad Briscoe, Darrell Peoples

GTE Second Team All-Academic Team

- Todd Holthaus

Pacific West Conference All-Academic

- Todd Holthaus

1994-95

CCAA Player of the Year – Eric Langford

CCAA All-Tournament MVP — Horacio Llamas

1995-96

NCAA Division II Player of the Year

- Horacio Llamas

NCAA Division II First Team All-American

- Horacio Llamas

NCAA Division II Honorable Mention All-American

- Eric Langford

First Team All-CCAA - Eric Langford,

Horacio Llamas

Second Team All-CCAA – Kenny Archbold

1996-97

First Team All-CCAA – Kenny Archbold Second Team All-CCAA – Tony Gillette

Honorable Mention All-CCAA – Larry Reed

1997-98

First Team All-CCAA - Jerry Allen

Honorable Mention All-CCAA – Prince Edmonds,

Enrique Zuinga

1998-99

Second Team All-CCAA – Prince Edmonds

Honorable Mention All-CCAA - Enrique Zuniga

1999-00

Second Team All-CCAA - Toure Knighton

2000-01

Honorable Mention All-CCAA – Toure Knighton,

Eddie Turner

2001-02

First Team All-CCAA - Del Somers

2002-03

First Team All-CCAA - Del Somers

Second Team All-CCAA - John Janssen

2004-05

NCAA Division II Independent Player of the Year

- Noe Alonzo

NCAA Division II Independent Defensive Player of

the Year - Prileu Davis

First Team NCAA Division II Independent All-

American - Noe Alonzo, Prileu Davis

2005-06

NCAA Division II Independent Player of the Year

- Noe Alonzo

First Team NCAA Division II Independent All-

American - Noe Alonzo, Rich Davis, Ryan Nelson

Third Team NCAA Division II Independent All-

American - Bryan Lee

NCAA Division II Independent Coach of the Year

- Scott Mossman

2006-07

First Team All-PacWest - Rich Davis, Bryan Lee

Second Team All-PacWest - Rudy Bogan

PacWest Coach of the Year - Scott Mossman

2007-08

First Team All-PacWest - Rudy Bogan

2008-09

First Team All-PacWest - Engen Nurumbi

Second Team All-PacWest - Dave Cuen

PacWest Newcomer of the Year – Engen Nurumbi

2009-10

Second Team All-PacWest - T.J. Benson, Brad Carroll

Bold denotes player on current roster

Team Records

Year	W-L	
1949-50	0-8	
1950-51	2-11	
1951-52	5-15	
1952-53	8-13	
1953-54	9-14	
1954-55	11-11	
1955-56	14-9	
1956-57	15-9	
1957-58	15-5	
1958-59	20-0	
1959-60	15-9	
1960-61	12-10	
1961-62	14-8	
1962-63	9-13	
1963-64	9-12	
1964-65 1965-66	7-16 11-13	
1966-67	14-13	
1967-68	11-13	
1968-69	14-11	
1969-70	21-6	
1970-71	10-17	
1971-72	17-12	
1972-73	19-10	- NAIA 1st Rd
1973-74	28-2	- NAIA 2nd Rd
1974-75	30-3	-*NAIA National Champs
1975-76	27-3	– NAIA 2nd Rd
1976-77	20-9	
1977-78	30-3	-*NAIA National Champs
1978-79	24-4	- NAIA 1st Rd
1979-80	25-5	- NAIA 1st Rd
1980-81	16-13	
1981-82	17-11	
1982-83	23-8	
1983-84	21-9	
1984-85	18-16	
1985-86	19-8	
1986-87	26-12	*NIAIA Niational Champa
1987-88 1988-89	37-6	-*NAIA National Champs - NAIA 1st Rd
1989-90	26-5 25-10	
1990-91	19-11	- NAIA 2110 Nu - NAIA 1st Rd; Great Northwest
1330-31	13-11	Conference co-champs
1991-92	21-7	- NCAA West Region (3rd);
1001 02	-11	GNC Champs
1992-93	21-10	- NCAA West Region (3rd)
1993-94	14-15	
1994-95	17-11	
1995-96	23-6	- NCAA 2nd Rd
1996-97	23-6	- NCAA 2nd Rd
1997-98	17-10	- NCAA 1st Rd
1998-99	16-11	
1999-00	15-14	
2000-01	9-17	
2001-02	10-17	
2002-03	9-18	
2003-04	3-24	
2004-05	13-16	
2005-06	19-8	NOAA O I D. I. V. V. V.
2006-07	21-8	- NCAA 2nd Rd; PacWest champs
2007-08	12-15	
2008-09	13-14	
Overall	989-623	3 (.614)

Overall 989-623 (.614)

Season-by-Season

1949-	50	
12/02	A.S.CFlagstaff (Frosh)	L/35-38
01/26	A.S.CTempe (Frosh)	L/34-72
02/03	Eastern Arizona J.C.	L/32-72
02/04	Eastern Arizona J.C.	L/25-77
02/16	@ Eastern Arizona J.C.	L/31-60
02/17	@ Eastern Arizona J.C.	L/40-71
02/24	@ A.S.CFlagstaff (Frosh)	L/42-64
	@ A.S.CTempe (Frosh)	L/44-82
(Won C), Lost 8)	

1950-51

12/01	@ Eastern Arizona J.C.	L/58-59
12/02	@ Eastern Arizona J.C.	L/45-54
12/08	Phoenix College	L/46-60
12/09	@ A.S.CTempe (Frosh)	L/40-56
01/05	U. of Arizona (Frosh)	L/46-64
01/12	A.S.CTempe (Frosh)	W/61-46
01/	@ Phoenix College	L/52-62
02/02	Eastern Arizona J.C.	L/37-59
02/03	Eastern Arizona J.C.	L/36-55
02/	@ A.S.CFlagstaff (Frosh)	L/43-49
02/	A.S.CFlagstaff (Frosh)	W/39-35
02/24	A.S.CTempe (Frosh)	L/60-65
02/27	@ U. of Arizona (Frosh)	L/41-78
(Won 2	2, Lost 11)	

1951-52

11/29	@ A.S.CFlagstaff (Frosh)	L/38-56
11/30	@ A.S.CFlagstaff (Frosh)	L/39-67
12/14	@ Eastern Arizona J.C.	L/50-57
12/15	@ Eastern Arizona J.C.	L/48-59
01/08	Phoenix College	L/51-70
01/14	@ U. of Arizona (Frosh)	L/55-69
01/15	@ Davis-Monthan A.F.B	L/34-61
01/18	@ A.S.CTempe (Frosh)	L/53-66
01/31	Eastern Arizona J.C.	L/53-61
02/01	Eastern Arizona J.C.	L/56-70
02/04	U. of Arizona (Frosh)	W/64-61
02/08	@ A.S.CTempe (Frosh)	L/67-70
02/11	A.S.CFlagstaff (Frosh)	W/63-62
02/12	A.S.CFlagstaff (Frosh)	L/73-74
02/14	Davis-Monthan A.F.B.	L/58-62
02/18	Williams A.F.B.	W/68-54
02/19	Luke A.F.B.	W/77-48
02/22	A.S.CTempe (Frosh)	W/69-64
02/25	@ Williams A.F.B.	L/43-74
03/06	@ Phoenix College	L/39-65
(Won 5	, Lost 15)	

1952-53

12/05	@ U. of Arizona (Frosh)	W/61-59
12/06	@ Davis-Monthan A.F.B.	L/50-66
12/13	Palo Verde C.C.	W/76-71
01/03	Luke A.F.B.	L/68-73
01/07	@ New Mexico Western	L/48-64

01/08	@ Eastern Arizona J.C.	L/72-91
01/09	@ Eastern Arizona J.C.	L/55-67
01/12	@ Williams A.F.B.	L/53-64
01/14	@ A.S.CTempe (Frosh)	W/77-65
01/23	@ Phoenix College	L/74-75
01/24	Williams A.F.B.	L/61-69
01/27	@ A.S.CTempe (Frosh)	L/60-64
01/31	A.S.CFlagstaff (Frosh)	L/95-100
02/02	Eastern Arizona J.C.	W/63-61
02/07	Davis-Monthan A.F.B.	W/81-65
02/10	Phoenix College	W/67-57
02/14	Eastern Arizona J.C.	W/84-54
02/21	U. of Arizona (Frosh)	L/64-69
02/23	@ Palo Verde J.C.	W/86-57
02/25	@ A.S.CFlagstaff (Frosh)	L/57-60
02/28	A.S.CTempe (Frosh)	L/76-79
03/03	⋆ Davis-Monthan A.F.B.	W/76-68
03/04	★ Williams A.F.B.	W/82-79
03/06	⋆ Harman-McFarland	W/79-74
	⋆ Luke A.F.B.	L/63-70
⋆State	A.A.U. Tournament	
(Won 1	1, Lost 14)	

1953-54

12/01	@ Williams A.F.B.	L/43-57
12/05	Eastern Arizona J.C.	W/55-53
12/07	@ Luke A.F.B.	L/58-69
12/12	Palo Verde J.C.	L/57-59
12/16	@ New Mexico Western	L/58-60
12/17	@ New Mexico Military	W/64-56
12/18	@ Wayland	L/84-81
12/19	@ Walker A.F.B. (NM)	L/47-52
01/08	@ Eastern Arizona J.C.	L/69-79
01/09	@ Eastern Arizona J.C.	L/64-66
01/12	@ A.S.CFlagstaff	L/58-75
01/16	Williams A.F.B.	L/55-69
01/23	Imperial Valley	W/75-63
01/26	@ Phoenix College	W/85-84
01/30	Eastern Arizona J.C.	W/67-56
02/02	New Mexico Western	W/80-74
02/06	Luke A.F.B.	L/79-86
02/13	@ Imperial Valley	W/60-44
02/17	@ Palo Verde J.C.	W/71-69
02/20	Phoenix College	L/65-67
02/22	@ Davis-Monthan A.F.B.	L/56-58
02/23	A.S.CFlagstaff	L/52-75
02/27	Davis-Monthan A.F.B.	W/87-67
(Won 9), Lost 14)	

1954-55

11/13	El Centro Naval Air Sta.	W/87-53
11/30	@ A.S.CFlagstaff	L/46-90
12/04	Eastern Arizona J.C.	L/73-84
12/08	@ New Mexico Western	L/70-80
12/09	@ New Mexico Military	L/64-76
12/10	@ New Mexico Highlands U.	L/70-75
12/11	@ St. Michael's (NM)	L/76-83
12/18	Palo Verde J.C.	W/74-63
01/07	@ Eastern Arizona J.C.	L/64-83

Year-by-Year

01/08 @ Eastern Arizona J.C.	W/88-72	02/02 @ Cal Baptist	W/86-68	12/04 @ San Fernando State	W/73-71
01/10 @ Luke A.F.B.	L/66-69	02/05 Eastern Arizona J.C.	L/56-67	12/05 @ Cal Baptist	W/87-64
01/14 Cal Baptist-Covina	W/70-36	02/09 Cal Baptist	W/73-46	12/08 @ A.S.CFlagstaff	L/70-83
01/15 Cal Baptist-Covina	W/69-41	02/12 Palo Verde	W/74-53	12/12 Luke A.F.B.	W/90-66
01/22 Williams A.F.B.	W/98-64	02/15 LaVerne	W/98-60	12/15 Adams State	W/79-59
01/26 @ Palo Verde J.C.	L/59-68	02/19 @ Palo Verde	W/66-51	12/17 Eastern New Mexico	W/58-56
01/29 Eastern Arizona J.C.	L/74-80	02/23 Cal Polytechnic	W/76-74	01/08 St. Michael's	L/64-73
02/03 @ Davis-Monthan A.F.B.	W/88-79	(Won 15, Lost 9)	*******	01/09 New Mexico Western	L/78-96
02/05 Luke A.F.B.	W/73-71	(11011 10, 2001 0)		01/15 Williams A.F.B.	W/101-77
02/11 @ Cal Baptist-Covina	W/71-44	1957-58		01/22 Cal Baptist	W/85-58
02/12 @ Cal Baptist-Covina	W/100-44	12/04 @ Palo Verde	W/CO FO	01/23 @ New Mexico Western	L/66-69 OT
02/18 Phoenix College	L/57-69	1	W/69-59	01/28 @ St. Michael's	L/62-68
02/19 Davis-Monthan A.F.B.	W/97-95	12/05 @ Cal Baptist-Covina	L/69-74	01/29 @ Adams State	L/67-75
(Won 11, Lost 11)	W/97-93	12/06 @ Cal Polytechnic	W/76-71	01/30 @ St. Joseph's	L/78-80 OT
(WOII 11, LOST 11)		12/07 @ LaVerne	L/72-93	02/01 A.S.CFlagstaff	L/60-91
1955-56		12/10 @ Luke A.F.B.	W/77-61	02/04 Williams A.F.B.	
		12/12 @ Williams A.F.B.	W/68-58		W/86-51
11/30 @ A.S.CFlagstaff	L/60-76	12/17 U. of San Diego	L/69-84	02/09 @ Luke A.F.B.	W/73-62
12/03 Eastern Arizona J.C.	L/68-77	01/04 @ Phoenix College	W/88-77	02/13 LaVerne	W/84-71
12/07 @ Imperial Valley	W/81-57	01/10 Cal Baptist-Covina	W/90-78 OT	02/20 Los Angeles Pacific	W/80-59
12/10 San Bernardina	L/70-88	01/14 Palo Verde	W/85-68	02/26 U. of San Diego	W/83-74
12/14 @ Davis-Monthan A.F.B.	L/63-80	01/16 Williams A.F.B.	W/79-63	02/27 U. Cal-Riverside	W/81-58
12/17 LaVerne	L/81-100	01/25 St. Joseph's NM	W/96-79	02/27 @ Cal Polytechnic	L/77-84 OT
01/07 @ Eastern Arizona J.C.	L/57-91	01/28 Luke A.F.B.	W/93-89	(Won 15, Lost 9)	
01/12 Cal Baptist-Covina	W/74-48	02/01 U. Cal-Riverside	W/90-70	1000 61	
01/14 Cal Baptist-Covina	W/79-56	02/06 @ U. of San Diego	L/84-93 OT	1960-61	
01/21 Luke A.F.B.	W/88-69	02/07 @ U. Cal-Riverside	W/76-61	12/01 @ LaVerne	W/85-58
01/27 Panhandle A & M	W/77-63	02/08 @ Cal Baptist	W/87-45	12/02 @ Cal Baptist	W/98-72
01/28 Palo Verde College	W/93-67	02/15 LaVerne	L/71-75	12/10 Nevada Southern U.	W/83-61
01/30 @ Luke A.F.B.	W/78-76	02/18 Phoenix College	W/69-63	12/13 @ A.S.CFlagstaff	L/70-91
02/03 Yuma A.F.B.	W/77-48	02/22 Cal Baptist	W/93-69	12/15 Adams State	W/89-85
02/04 Davis-Monthan A.F.B.	W/103-89	(Won 15, Lost 5)		12/29 Colorado Western	L/57-68
02/08 @ Cal Baptist	W/93-76			12/30 Fort Huachuca AZ	W/77-66
02/09 @ Cal Polytechnic	L/57-59	1958-59		12/31 A.S.CFlagstaff	W/56-52
02/10 @ LaVerne	L/53-75	12/03 @ LaVerne	W/76-57	01/05 Luke A.F.B.	W/88-71
02/11 @ Cal Baptist-Covina	W/96-73	12/04 @ Occidental	W/73-63	01/10 Luke A.F.B.	L/100-104
02/15 Norton A.F.B.	W/78-63	12/05 @ Pomona	W/63-53	01/19 @ Adams State	L/75-85
02/18 Cal Polytechnic	L/66-70	12/06 @ Claremont	W/49-43	01/20 @ St. Michael's	L/65-74
02/22 @ Palo Verde	W/66-56	12/09 @ A.S.CFlagstaff	W/71-65	01/21 @ St. Joseph's	L/74-78
02/25 Imperial Valley	W/71-41	12/13 Cal Polytechnic	W/97-80	01/24 Cal Baptist	W/93-77
(Won 14, Lost 9)		12/19 Pomona	W/68-60	01/28 New Mexico Western	L/81-84
,		12/20 Claremont	W/74-57	01/31 Orange State	L/76-79
1956-57		01/09 @ Luke A.F.B.	W/90-83	02/02 Westmont	L/69-92
12/06 @ Cal Baptist-Covina	W/63-37	01/13 Luke A.F.B.	W/98-72	02/07 Los Angeles Pacific	W/74-54
12/07 @ Cal Polytechnic		01/10 Luno/1.1.D.		02/14 @ New Mexico Western	L/82-86
10/00 01 1/	W/64-55	01/15 Williams A F.B	W/106-75		
12/08 @ LaVerne	W/64-55 L/71-89	01/15 Williams A.F.B.	W/106-75	1	
12/08 @ Laverne 12/12 @ Luke A.F.B.		01/23 Cal Baptist	W/99-56	02/16 LaVerne	W/86-65
	L/71-89	01/23 Cal Baptist 01/27 @ Williams A.F.B.	W/99-56 W/80-69	02/16 LaVerne 02/21 A.S.CFlagstaff	W/86-65 W/90-68
12/12 @ Luke A.F.B.	L/71-89 L/70-74	01/23 Cal Baptist 01/27 @ Williams A.F.B. 01/31 U. Cal-Riverside	W/99-56 W/80-69 W/85-57	02/16 LaVerne 02/21 A.S.CFlagstaff 02/24 St. Michael's	W/86-65
12/12 @ Luke A.F.B. 12/15 Upland	L/71-89 L/70-74 W/70-47	01/23 Cal Baptist 01/27 @ Williams A.F.B. 01/31 U. Cal-Riverside 02/05 @ Los Angeles Pacific	W/99-56 W/80-69 W/85-57 W/84-74	02/16 LaVerne 02/21 A.S.CFlagstaff	W/86-65 W/90-68
12/12 @ Luke A.F.B. 12/15 Upland 12/18 @ Williams A.F.B.	L/71-89 L/70-74 W/70-47 W/74-56	01/23 Cal Baptist 01/27 @ Williams A.F.B. 01/31 U. Cal-Riverside 02/05 @ Los Angeles Pacific 02/06 @ U. Cal-Riverside	W/99-56 W/80-69 W/85-57 W/84-74 W/97-80	02/16 LaVerne 02/21 A.S.CFlagstaff 02/24 St. Michael's	W/86-65 W/90-68
12/12 @ Luke A.F.B. 12/15 Upland 12/18 @ Williams A.F.B. 12/21 U. of San Diego	L/71-89 L/70-74 W/70-47 W/74-56 L/59-67	01/23 Cal Baptist 01/27 @ Williams A.F.B. 01/31 U. Cal-Riverside 02/05 @ Los Angeles Pacific 02/06 @ U. Cal-Riverside 02/07 @ Cal Baptist	W/99-56 W/80-69 W/85-57 W/84-74 W/97-80 W/82-48	02/16 LaVerne 02/21 A.S.CFlagstaff 02/24 St. Michael's (Won 12, Lost 10)	W/86-65 W/90-68 W/53-45
 12/12 @ Luke A.F.B. 12/15 Upland 12/18 @ Williams A.F.B. 12/21 U. of San Diego 01/07 @ New Mexico Western 	L/71-89 L/70-74 W/70-47 W/74-56 L/59-67 L/70-81	01/23 Cal Baptist 01/27 @ Williams A.F.B. 01/31 U. Cal-Riverside 02/05 @ Los Angeles Pacific 02/06 @ U. Cal-Riverside 02/07 @ Cal Baptist 02/10 A.S.CFlagstaff	W/99-56 W/80-69 W/85-57 W/84-74 W/97-80 W/82-48 W/79-57	02/16 LaVerne 02/21 A.S.CFlagstaff 02/24 St. Michael's (Won 12, Lost 10) 1961-62 11/29 @ Cal Baptist	W/86-65 W/90-68 W/53-45 W/101-65
12/12 @ Luke A.F.B. 12/15 Upland 12/18 @ Williams A.F.B. 12/21 U. of San Diego 01/07 @ New Mexico Western 01/08 @ Eastern Arizona J.C. 01/11 Cal Baptist-Covina	L/71-89 L/70-74 W/70-47 W/74-56 L/59-67 L/70-81 L/51-96 W/79-53	01/23 Cal Baptist 01/27 @ Williams A.F.B. 01/31 U. Cal-Riverside 02/05 @ Los Angeles Pacific 02/06 @ U. Cal-Riverside 02/07 @ Cal Baptist 02/10 A.S.CFlagstaff 02/14 LaVerne	W/99-56 W/80-69 W/85-57 W/84-74 W/97-80 W/82-48 W/79-57 W/81-56	02/16 LaVerne 02/21 A.S.CFlagstaff 02/24 St. Michael's (Won 12, Lost 10) 1961-62 11/29 @ Cal Baptist 11/30 @ LaVerne	W/86-65 W/90-68 W/53-45 W/101-65 W/81-71
12/12 @ Luke A.F.B. 12/15 Upland 12/18 @ Williams A.F.B. 12/21 U. of San Diego 01/07 @ New Mexico Western 01/08 @ Eastern Arizona J.C. 01/11 Cal Baptist-Covina 01/14 @ Luke A.F.B.	L/71-89 L/70-74 W/70-47 W/74-56 L/59-67 L/70-81 L/51-96 W/79-53	01/23 Cal Baptist 01/27 @ Williams A.F.B. 01/31 U. Cal-Riverside 02/05 @ Los Angeles Pacific 02/06 @ U. Cal-Riverside 02/07 @ Cal Baptist 02/10 A.S.CFlagstaff 02/14 LaVerne 02/21 Los Angeles Pacific	W/99-56 W/80-69 W/85-57 W/84-74 W/97-80 W/82-48 W/79-57	02/16 LaVerne 02/21 A.S.CFlagstaff 02/24 St. Michael's (Won 12, Lost 10) 1961-62 11/29 @ Cal Baptist 11/30 @ LaVerne 12/01 @ U. of San Diego	W/86-65 W/90-68 W/53-45 W/101-65 W/81-71 W/70-55
12/12 @ Luke A.F.B. 12/15 Upland 12/18 @ Williams A.F.B. 12/21 U. of San Diego 01/07 @ New Mexico Western 01/08 @ Eastern Arizona J.C. 01/11 Cal Baptist-Covina 01/14 @ Luke A.F.B.	L/71-89 L/70-74 W/70-47 W/74-56 L/59-67 L/70-81 L/51-96 W/79-53	01/23 Cal Baptist 01/27 @ Williams A.F.B. 01/31 U. Cal-Riverside 02/05 @ Los Angeles Pacific 02/06 @ U. Cal-Riverside 02/07 @ Cal Baptist 02/10 A.S.CFlagstaff 02/14 LaVerne	W/99-56 W/80-69 W/85-57 W/84-74 W/97-80 W/82-48 W/79-57 W/81-56	02/16 LaVerne 02/21 A.S.CFlagstaff 02/24 St. Michael's (Won 12, Lost 10) 1961-62 11/29 @ Cal Baptist 11/30 @ LaVerne 12/01 @ U. of San Diego 12/02 @ Pasadena	W/86-65 W/90-68 W/53-45 W/101-65 W/81-71 W/70-55 W/83-82
12/12 @ Luke A.F.B. 12/15 Upland 12/18 @ Williams A.F.B. 12/21 U. of San Diego 01/07 @ New Mexico Western 01/08 @ Eastern Arizona J.C. 01/11 Cal Baptist-Covina 01/14 @ Luke A.F.B. 01/18 Williams A.F.B. 01/25 Panhandle A & M	L/71-89 L/70-74 W/70-47 W/74-56 L/59-67 L/70-81 L/51-96 W/79-53 W/74-69 W/83-63 L/60-77	01/23 Cal Baptist 01/27 @ Williams A.F.B. 01/31 U. Cal-Riverside 02/05 @ Los Angeles Pacific 02/06 @ U. Cal-Riverside 02/07 @ Cal Baptist 02/10 A.S.CFlagstaff 02/14 LaVerne 02/21 Los Angeles Pacific (Won 20, Lost 0)	W/99-56 W/80-69 W/85-57 W/84-74 W/97-80 W/82-48 W/79-57 W/81-56	02/16 LaVerne 02/21 A.S.CFlagstaff 02/24 St. Michael's (Won 12, Lost 10) 1961-62 11/29 @ Cal Baptist 11/30 @ LaVerne 12/01 @ U. of San Diego 12/02 @ Pasadena 12/09 Nevada Southern	W/86-65 W/90-68 W/53-45 W/101-65 W/81-71 W/70-55 W/83-82 W/75-68
12/12 @ Luke A.F.B. 12/15 Upland 12/18 @ Williams A.F.B. 12/21 U. of San Diego 01/07 @ New Mexico Western 01/08 @ Eastern Arizona J.C. 01/11 Cal Baptist-Covina 01/14 @ Luke A.F.B. 01/18 Williams A.F.B. 01/25 Panhandle A & M 01/26 St. Joseph's (NM)	L/71-89 L/70-74 W/70-47 W/74-56 L/59-67 L/70-81 L/51-96 W/79-53 W/74-69 W/83-63 L/60-77	01/23 Cal Baptist 01/27 @ Williams A.F.B. 01/31 U. Cal-Riverside 02/05 @ Los Angeles Pacific 02/06 @ U. Cal-Riverside 02/07 @ Cal Baptist 02/10 A.S.CFlagstaff 02/14 LaVerne 02/21 Los Angeles Pacific	W/99-56 W/80-69 W/85-57 W/84-74 W/97-80 W/82-48 W/79-57 W/81-56 W/96-70	02/16 LaVerne 02/21 A.S.CFlagstaff 02/24 St. Michael's (Won 12, Lost 10) 1961-62 11/29 @ Cal Baptist 11/30 @ LaVerne 12/01 @ U. of San Diego 12/02 @ Pasadena 12/09 Nevada Southern 12/12 @ A.S.CFlagstaff	W/86-65 W/90-68 W/53-45 W/101-65 W/81-71 W/70-55 W/83-82 W/75-68 L/68-84
12/12 @ Luke A.F.B. 12/15 Upland 12/18 @ Williams A.F.B. 12/21 U. of San Diego 01/07 @ New Mexico Western 01/08 @ Eastern Arizona J.C. 01/11 Cal Baptist-Covina 01/14 @ Luke A.F.B. 01/18 Williams A.F.B. 01/25 Panhandle A & M 01/26 St. Joseph's (NM) 01/28 New Mexico Western	L/71-89 L/70-74 W/70-47 W/74-56 L/59-67 L/70-81 L/51-96 W/79-53 W/74-69 W/83-63 L/60-77 W/81-77	01/23 Cal Baptist 01/27 @ Williams A.F.B. 01/31 U. Cal-Riverside 02/05 @ Los Angeles Pacific 02/06 @ U. Cal-Riverside 02/07 @ Cal Baptist 02/10 A.S.CFlagstaff 02/14 LaVerne 02/21 Los Angeles Pacific (Won 20, Lost 0)	W/99-56 W/80-69 W/85-57 W/84-74 W/97-80 W/82-48 W/79-57 W/81-56	02/16 LaVerne 02/21 A.S.CFlagstaff 02/24 St. Michael's (Won 12, Lost 10) 1961-62 11/29 @ Cal Baptist 11/30 @ LaVerne 12/01 @ U. of San Diego 12/02 @ Pasadena 12/09 Nevada Southern 12/12 @ A.S.CFlagstaff 12/15 Occidental	W/86-65 W/90-68 W/53-45 W/101-65 W/81-71 W/70-55 W/83-82 W/75-68 L/68-84 W/52-47
12/12 @ Luke A.F.B. 12/15 Upland 12/18 @ Williams A.F.B. 12/21 U. of San Diego 01/07 @ New Mexico Western 01/08 @ Eastern Arizona J.C. 01/11 Cal Baptist-Covina 01/14 @ Luke A.F.B. 01/18 Williams A.F.B. 01/25 Panhandle A & M 01/26 St. Joseph's (NM)	L/71-89 L/70-74 W/70-47 W/74-56 L/59-67 L/70-81 L/51-96 W/79-53 W/74-69 W/83-63 L/60-77	01/23 Cal Baptist 01/27 @ Williams A.F.B. 01/31 U. Cal-Riverside 02/05 @ Los Angeles Pacific 02/06 @ U. Cal-Riverside 02/07 @ Cal Baptist 02/10 A.S.CFlagstaff 02/14 LaVerne 02/21 Los Angeles Pacific (Won 20, Lost 0)	W/99-56 W/80-69 W/85-57 W/84-74 W/97-80 W/82-48 W/79-57 W/81-56 W/96-70	02/16 LaVerne 02/21 A.S.CFlagstaff 02/24 St. Michael's (Won 12, Lost 10) 1961-62 11/29 @ Cal Baptist 11/30 @ LaVerne 12/01 @ U. of San Diego 12/02 @ Pasadena 12/09 Nevada Southern 12/12 @ A.S.CFlagstaff	W/86-65 W/90-68 W/53-45 W/101-65 W/81-71 W/70-55 W/83-82 W/75-68 L/68-84

Year-by-Year

12/28 CO School of Mines	W/52-51	02/11 California Baptist	W/95-86	1966-67	
01/05 @ Nellis A.F.B.	W/79-73	02/14 College of Southern (UT)	W/84-77	12/02 @ New Mexico Highlands	L/93-94
01/06 @ Nevada Southern	L/42-43	02/18 Western New Mexico	L/92-105	12/03 @ Fort Lewis	W/79-60
01/13 @ New Mexico Western	L/79-93	02/21 Eastern New Mexico	W/93-89	12/09 Western State	W/111-107
01/15 U. of San Diego	W/69-59	(Won 9, Lost 12)		12/10 Adams State	W/92-80
01/25 @ St. Joseph's	W/81-47			12/15 Cal Baptist	W/103-96
01/26 @ New Mexico Highlands	L/74-98	1964-65		12/16 Cal Baptist	W/99-86
01/27 @ St. Michael's	L/75-84	12/04 Adams State	L/79-90	· '	L/92-96
01/30 New Mexico Highlands	W/81-77	12/05 Colorado Western	W/83-77	12/19 @ College of Southern (UT) 12/27 Northwest Oklahoma	L/92-90 L/69-95
02/02 St. Joseph's	W/77-47	12/11 @ New Mexico Highlands	L/69-79		
02/08 A.S.CFlagstaff	L/60-60	12/12 @ Fort Lewis	L/74-80	12/28 @ Adams State 12/29 Minot State ND	W/83-81
02/17 LaVerne	W/85-66	12/18 Cal Baptist	L/71-76		W/100-75
02/19 Pasadena	L/69-73	12/19 Cal Baptist	W/80-70	01/06 College of Southern (UT)	W/78-67
02/23 St. Michael's	W/83-78	12/22 Cal Lutheran	W/89-73	01/07 @ Northern Arizona U.	L/69-88
(Won 14, Lost 8)		01/05 St. Joseph's	L/78-90	01/14 @ Western New Mexico	L/85-103
		01/08 St. Michael's	L/93-96	01/20 @ Azusa Pacific	L/98-107
1962-63		01/12 A.S.CFlagstaff	L/67-84	01/21 @ Pasadena	L/78-97
11/30 @ LaVerne	W/59-55	01/21 @ St. Joseph's	L/79-89	01/26 Western New Mexico	L/85-86
12/01 @ Pasadena	L/57-88	01/22 @ St. Michael's	L/83-96	02/02 @ Cal Lutheran	L/83-88
12/08 @ Nevada Southern	L/64-75	01/23 @ Eastern New Mexico	L/73-99	02/03 @ Cal Baptist	L/70-76
12/11 A.S.CFlagstaff	L/65-72	01/29 LaVerne	W/96-85	02/04 @ LaVerne	W/91-80
12/14 @ Cal Baptist	W/97-69	01/30 LaVerne	W/90-03 W/91-77	02/07 Northern Arizona U.	L/84-93
12/15 @ U. Cal-Riverside	L/67-79	02/04 @ Cal Lutheran	L/71-79	02/11 Fort Lewis	W/83-74
12/18 LaVerne	W/71-51	02/04 @ Car Eutrieran	L/75-81	02/14 Pasadena	L/84-97
01/04 Fort Lewis	W/69-56			02/17 Azusa Pacific	W/95-93
01/05 Nevada Southern	W/79-64	02/06 @ Pacific Christian	W/93-64	02/18 Azusa Pacific	W/106-98
01/08 Cal Baptist	W/111-77	02/09 @ A.S.CFlagstaff	L/73-90	02/24 LaVerne	W/91-79
01/12 @ New Mexico Western	L/88-93	02/15 College of Southern (UT)	L/76-83	02/25 LaVerne	W/106-77
01/15 @ A.S.CFlagstaff	L/71-90	02/19 Eastern New Mexico	W/102-87	(Won 14, Lost 13)	
01/24 @ St. Joseph's	L/87-96	02/20 Western New Mexico	L/99-104	4007.00	
01/25 @ St. Michael's	L/66-76	02/22 @ Western New Mexico	L/92-107	1967-68	W/75 50
01/26 @ Eastern New Mexico	L/74-86	(Won 7, Lost 16)		12/01 New Mexico Highlands	W/75-56
01/28 @ New Mexico Highlands	L/53-65	1965-66		12/02 Fort Lewis	W/91-78
02/02 Pasadena	W/66-65			12/07 @ Fort Lewis	L/72-91
02/04 New Mexico Highlands	L/96-97	12/03 @ Western State	L/71-77	12/08 @ Western State	L/73-83
02/16 St. Joseph's	L/63-77	12/04 @ Adams State	L/78-95	12/09 @ Adams State	L/67-91
02/18 New Mexico Western	W/101-89	12/10 Fort Lewis	L/95-99	12/14 Azusa Pacific	L/99-110
02/21 Eastern New Mexico	L/67-72	12/11 New Mexico Highlands	W/99-92	12/15 Southern California	W/90-83
02/22 St. Michael's	W/59-57	12/17 Cal Baptist	W/120-84	12/16 Fresno Pacific	W/80-67
(Won 9, Lost 13)	, 55 5.	12/18 Cal Baptist	W/105-92	12/18 U. of Albuquerque	L/88-103
(11011 0, 2001 10)		12/20 @ College of Southern (UT)	L/86-96	12/19 Fort Lewis	L/104-89
1963-64		12/27 Southwestern Missouri	L/87-108	01/05 Southern Utah State	L/84-94
12/06 @ LaVerne	L/80-99	12/28 Central Oklahoma	L/60-65	01/09 Northern Arizona U.	L/60-92
		12/29 E Central Oklahoma	W/106-101	01/13 Cal Lutheran	W/65-55
	W/98-79	01/04 Cal Lutheran	L/101-109	01/20 U. of Puget Sound	W/86-78
12/10 @ A.S.CFlagstaff	L/76-87	01/07 @ A.S.CFlagstaff	L/57-103	01/27 @ Azusa Pacific	L/70-90
12/13 @ Pomona	L/80-90	01/08 College of Southern (UT)	W/99-63	01/29 @ Southern Utah State	L/78-82
12/14 LaVerne	W/93-85	01/15 @ Western New Mexico	L/85-113	02/01 Cal Baptist	W/86-58
12/17 St. Michael's	W/79-76	01/21 @ St. Michael's	L/76-91	02/02 Cal Baptist	W/74-69
10/00 California Lart	W/116-83	01/22 @ Eastern New Mexico	L/71-105	02/08 @ Pasadena	L/60-77
	1 /70 05	01/00 LaVarna	W/107-89	02/09 @ Southern California	W/85-60
01/10 @ Fort Lewis	L/72-95	01/28 LaVerne		1 00/10 @ Cal Dantist	141/00 00
01/10 @ Fort Lewis 01/11 @ New Mexico Highlands	L/84-111	01/29 LaVerne	W/95-81	02/10 @ Cal Baptist	W/69-60
01/10 @ Fort Lewis 01/11 @ New Mexico Highlands 01/14 A.S.CFlagstaff	L/84-111 W/76-75		W/95-81 W/109-99	02/10 @ Cai Baptist 02/13 @ Northern Arizona U.	W/69-60 L/70-89
01/10 @ Fort Lewis 01/11 @ New Mexico Highlands 01/14 A.S.CFlagstaff 01/23 @ St. Joseph's	L/84-111 W/76-75 L/73-92	01/29 LaVerne		· '	
01/10 @ Fort Lewis 01/11 @ New Mexico Highlands 01/14 A.S.CFlagstaff	L/84-111 W/76-75 L/73-92 L/82-104	01/29 LaVerne 02/04 @ Cal Baptist 02/05 @ LaVerne	W/109-99 W/97-93	02/13 @ Northern Arizona U.	L/70-89
01/10 @ Fort Lewis 01/11 @ New Mexico Highlands 01/14 A.S.CFlagstaff 01/23 @ St. Joseph's 01/24 @ St. Michael's	L/84-111 W/76-75 L/73-92	01/29 LaVerne 02/04 @ Cal Baptist	W/109-99	02/13 @ Northern Arizona U. 02/16 Azusa Pacific	L/70-89 L/63-66
01/10 @ Fort Lewis 01/11 @ New Mexico Highlands 01/14 A.S.CFlagstaff 01/23 @ St. Joseph's 01/24 @ St. Michael's 01/25 @ Eastern New Mexico	L/84-111 W/76-75 L/73-92 L/82-104	01/29 LaVerne 02/04 @ Cal Baptist 02/05 @ LaVerne 02/08 A.S.CFlagstaff 02/12 St. Michael's	W/109-99 W/97-93 W/84-83 L/92-96	02/13 @ Northern Arizona U. 02/16 Azusa Pacific 02/17 Azusa Pacific	L/70-89 L/63-66
01/10 @ Fort Lewis 01/11 @ New Mexico Highlands 01/14 A.S.CFlagstaff 01/23 @ St. Joseph's 01/24 @ St. Michael's 01/25 @ Eastern New Mexico 01/31 Pacific Christian	L/84-111 W/76-75 L/73-92 L/82-104 L/85-89	01/29 LaVerne 02/04 @ Cal Baptist 02/05 @ LaVerne 02/08 A.S.CFlagstaff 02/12 St. Michael's 02/18 Eastern New Mexico	W/109-99 W/97-93 W/84-83 L/92-96 W/88-83	02/13 @ Northern Arizona U. 02/16 Azusa Pacific 02/17 Azusa Pacific	L/70-89 L/63-66
01/10 @ Fort Lewis 01/11 @ New Mexico Highlands 01/14 A.S.CFlagstaff 01/23 @ St. Joseph's 01/24 @ St. Michael's	L/84-111 W/76-75 L/73-92 L/82-104 L/85-89 W/102-96	01/29 LaVerne 02/04 @ Cal Baptist 02/05 @ LaVerne 02/08 A.S.CFlagstaff 02/12 St. Michael's	W/109-99 W/97-93 W/84-83 L/92-96	02/13 @ Northern Arizona U. 02/16 Azusa Pacific 02/17 Azusa Pacific	L/70-89 L/63-66

L/72-85

02/08 St. Joseph's

1968-69		1970-71		1972-73	
12/05 @ Fort Lewis	L/73-80	12/03 @ Adams State	L/73-96	11/28 @ Northern Arizona U.	L/60-64
12/06 @ Western State	W/72-71	12/04 @ Western State	L/61-64	12/04 Southern Utah State	W/97-77
12/07 @ Adams State	L/59-62	12/05 @ Fort Lewis	L/74-83	12/08 @ College of Santa Fe	W/73-64
12/12 Cal Poly, Pomona	L/78-84	12/12 Cal Lutheran	W/77-68	12/09 @ Fort Lewis	W/82-65
12/13 Claremont-Mudd	W/73-72	12/15 Western New Mexico	L/77-85	12/15 Western New Mexico	W/83-77
12/14 Northwest Nazarene	L/82-83	12/18 Cal Baptist	W/101-82	12/16 Cal Baptist	W/91-80
12/20 Southern California	W/101-60	12/19 Cal Baptist	L/59-60	12/18 Claremont Mudd	W/58-51
12/21 Southern California	W/93-55	12/21 CS Dominguez Hills	W/91-74	12/19 Cal Baptist	L/64-69
01/10 Eastern Michigan	L/71-99	12/22 College of Artesia (CO)	W/101-73	01/04 Cal Lutheran	W/73-65
01/11 Pasadena	W/87-82	12/29 Greenville IL	W/68-53	01/08 New Mexico Highlands	W/92-78
01/14 @ Northern Arizona U.	L/60-79	01/01 @ Pasadena	L/78-85	01/12 College of Santa Fe	W/86-51
01/18 Adams State	L/81-86	01/02 Claremont-Mudd	L/80-90	01/15 @ Southern Utah State	L/54-63
01/23 @ Cal Lutheran	L/74-87	01/04 Biola	L/69-81	01/18 @ Cal Baptist	L/67-7
01/24 @ Cal Baptist	L/70-72	01/09 Western State	W/100-90	01/19 @ Pasadena	L/65-70
01/25 @ Azusa Pacific	L/94-102	01/12 @ Northern Arizona U.	W/84-78	01/20 @ Los Angeles Baptist	W/72-57
01/27 @ Southern Utah State	L/78-87	01/15 College of Santa Fe	L/77-82	01/23 Northern Arizona U.	W/72-62
01/31 Azusa Pacific	W/98-92	01/22 @ Cal Baptist	W/85-78	01/27 @ Biola	L/49-57
02/01 Azusa Pacific	W/93-92	01/23 @ Cal Lutheran	L/67-91	01/29 Southern California	W/73-55
02/04 Cal Baptist	W/98-69	01/25 @ CS Dominguez Hills	L/72-74	02/02 @ New Mexico Highlands	W/94-67
02/07 Southern Utah State	W/101-77	01/30 Adams State	L/81-88	02/03 @ Eastern New Mexico	L/58-59
	W/97-87	02/05 @ College of Santa Fe	L/72-78	02/08 Athletes in Action (Exhib)	L/76-95
02/08 U. of Albuquerque 02/14 Fort Lewis	W/97-67 W/101-72	02/05 @ College of Artesia (CO)	L/85-89	02/12 Fort Lewis	W/72-50
02/14 For Lewis 02/15 Western State			L/65-69 L/67-84	02/12 FOILLEWIS 02/13 @ Western New Mexico	
	W/89-65				W/58-54
02/18 Northern Arizona U.	W/88-80	02/13 @ Pasadena	L/78-95	02/17 Eastern New Mexico	W/66-55 L/71-92
02/21 @ U. of Albuquerque	W/91-83	02/15 College of Artesia	W/80-74	02/22 @ U. of San Diego 02/23 @ Southern California	
(Won 14, Lost 11)		02/16 College of Artesia 02/22 Fort Lewis	W/93-70		L/58-62
1969-70			L/69-82	02/24 @ Cal Lutheran	W/88-58
1000 10		(Won 10, Lost 17)		03/05 New Mexico Highlands	W/91-61
10/04 0 4 1 0 1 1	111/00 00			02/06 Weetmington (UT)	M//70 64
12/04 @ Adams State	W/93-92	1971-72		03/06 Westminster (UT)	W/79-64
12/05 @ Western State	W/78-76	1971-72 12/03 Southern Utah State	W/73-71	03/13 Winona State	W/79-64 L/64-70
12/05 @ Western State 12/06 @ Fort Lewis	W/78-76 L/82-97	12/03 Southern Utah State	W/73-71 W/71-69	1 ' '	
12/05 @ Western State 12/06 @ Fort Lewis 12/12 Cal Baptist	W/78-76 L/82-97 W/86-61	12/03 Southern Utah State 12/04 Cal Baptist		03/13 Winona State (Won 19, Lost 10)	
12/05 @ Western State 12/06 @ Fort Lewis 12/12 Cal Baptist 12/13 Cal Baptist	W/78-76 L/82-97 W/86-61 W/85-73	12/03 Southern Utah State 12/04 Cal Baptist 12/10 @ College of Santa Fe	W/71-69 W/84-64	03/13 Winona State (Won 19, Lost 10) 1973-74	L/64-70
12/05 @ Western State 12/06 @ Fort Lewis 12/12 Cal Baptist 12/13 Cal Baptist 12/20 Fort Lewis	W/78-76 L/82-97 W/86-61 W/85-73 W/106-88	12/03 Southern Utah State 12/04 Cal Baptist 12/10 @ College of Santa Fe 12/11 @ Fort Lewis	W/71-69 W/84-64 W/71-60	03/13 Winona State (Won 19, Lost 10) 1973-74 11/30 Point Loma	L/64-70 W/74-64
12/05 @ Western State 12/06 @ Fort Lewis 12/12 Cal Baptist 12/13 Cal Baptist 12/20 Fort Lewis 12/29 CO School of Mines	W/78-76 L/82-97 W/86-61 W/85-73 W/106-88 W/91-83	12/03 Southern Utah State 12/04 Cal Baptist 12/10 @ College of Santa Fe	W/71-69 W/84-64 W/71-60 W/60-59	03/13 Winona State (Won 19, Lost 10) 1973-74 11/30 Point Loma 12/04 @ Western New Mexico	L/64-70 W/74-64 W/69-54
12/05 @ Western State 12/06 @ Fort Lewis 12/12 Cal Baptist 12/13 Cal Baptist 12/20 Fort Lewis 12/29 CO School of Mines 12/30 Southern Utah State	W/78-76 L/82-97 W/86-61 W/85-73 W/106-88 W/91-83 L/81-88	12/03 Southern Utah State 12/04 Cal Baptist 12/10 @ College of Santa Fe 12/11 @ Fort Lewis 12/17 U.S. International 12/18 Western New Mexico	W/71-69 W/84-64 W/71-60 W/60-59 W/78-71	03/13 Winona State (Won 19, Lost 10) 1973-74 11/30 Point Loma 12/04 @ Western New Mexico 12/08 @ Cal Baptist	W/74-64 W/69-54 W/88-66
12/05 @ Western State 12/06 @ Fort Lewis 12/12 Cal Baptist 12/13 Cal Baptist 12/20 Fort Lewis 12/29 CO School of Mines 12/30 Southern Utah State 01/09 Cal Lutheran	W/78-76 L/82-97 W/86-61 W/85-73 W/106-88 W/91-83 L/81-88 W/104-69	12/03 Southern Utah State 12/04 Cal Baptist 12/10 @ College of Santa Fe 12/11 @ Fort Lewis 12/17 U.S. International 12/18 Western New Mexico 12/20 Fort Lewis	W/71-69 W/84-64 W/71-60 W/60-59 W/78-71 W/48-45	03/13 Winona State (Won 19, Lost 10) 1973-74 11/30 Point Loma 12/04 @ Western New Mexico 12/08 @ Cal Baptist 12/10 @ Southern Utah State	W/74-64 W/69-54 W/88-66 W/59-56
12/05 @ Western State 12/06 @ Fort Lewis 12/12 Cal Baptist 12/13 Cal Baptist 12/20 Fort Lewis 12/29 CO School of Mines 12/30 Southern Utah State 01/09 Cal Lutheran 01/10 @ Northern Arizona U.	W/78-76 L/82-97 W/86-61 W/85-73 W/106-88 W/91-83 L/81-88 W/104-69 L/74-80	12/03 Southern Utah State 12/04 Cal Baptist 12/10 @ College of Santa Fe 12/11 @ Fort Lewis 12/17 U.S. International 12/18 Western New Mexico 12/20 Fort Lewis 12/21 Fort Hays State (KS)	W/71-69 W/84-64 W/71-60 W/60-59 W/78-71 W/48-45 W/75-64	03/13 Winona State (Won 19, Lost 10) 1973-74 11/30 Point Loma 12/04 @ Western New Mexico 12/08 @ Cal Baptist 12/10 @ Southern Utah State 12/14 @ Adams State	W/74-64 W/69-54 W/88-66 W/59-56 W/99-85
12/05 @ Western State 12/06 @ Fort Lewis 12/12 Cal Baptist 12/13 Cal Baptist 12/20 Fort Lewis 12/29 CO School of Mines 12/30 Southern Utah State 01/09 Cal Lutheran 01/10 @ Northern Arizona U. 01/12 College of Santa Fe	W/78-76 L/82-97 W/86-61 W/85-73 W/106-88 W/91-83 L/81-88 W/104-69 L/74-80 W/82-79	12/03 Southern Utah State 12/04 Cal Baptist 12/10 @ College of Santa Fe 12/11 @ Fort Lewis 12/17 U.S. International 12/18 Western New Mexico 12/20 Fort Lewis 12/21 Fort Hays State (KS) 01/03 @ Northern Arizona U.	W/71-69 W/84-64 W/71-60 W/60-59 W/78-71 W/48-45 W/75-64 L/56-73	03/13 Winona State (Won 19, Lost 10) 1973-74 11/30 Point Loma 12/04 @ Western New Mexico 12/08 @ Cal Baptist 12/10 @ Southern Utah State 12/14 @ Adams State 12/15 @ Fort Lewis	W/74-64 W/69-54 W/88-66 W/59-56 W/99-85 W/85-65
12/05 @ Western State 12/06 @ Fort Lewis 12/12 Cal Baptist 12/13 Cal Baptist 12/20 Fort Lewis 12/29 CO School of Mines 12/30 Southern Utah State 01/09 Cal Lutheran 01/10 @ Northern Arizona U. 01/12 College of Santa Fe 01/13 College of Santa Fe	W/78-76 L/82-97 W/86-61 W/85-73 W/106-88 W/91-83 L/81-88 W/104-69 L/74-80 W/82-79	12/03 Southern Utah State 12/04 Cal Baptist 12/10 @ College of Santa Fe 12/11 @ Fort Lewis 12/17 U.S. International 12/18 Western New Mexico 12/20 Fort Lewis 12/21 Fort Hays State (KS) 01/03 @ Northern Arizona U. 01/06 Azusa Pacific	W/71-69 W/84-64 W/71-60 W/60-59 W/78-71 W/48-45 W/75-64 L/56-73 L/81-97	03/13 Winona State (Won 19, Lost 10) 1973-74 11/30 Point Loma 12/04 @ Western New Mexico 12/08 @ Cal Baptist 12/10 @ Southern Utah State 12/14 @ Adams State 12/15 @ Fort Lewis 12/20 College of Idaho	W/74-64 W/69-54 W/88-66 W/59-56 W/99-85 W/85-65 W/75-59
12/05 @ Western State 12/06 @ Fort Lewis 12/12 Cal Baptist 12/13 Cal Baptist 12/20 Fort Lewis 12/29 CO School of Mines 12/30 Southern Utah State 01/09 Cal Lutheran 01/10 @ Northern Arizona U. 01/12 College of Santa Fe 01/13 College of Santa Fe 01/17 Adams State	W/78-76 L/82-97 W/86-61 W/85-73 W/106-88 W/91-83 L/81-88 W/104-69 L/74-80 W/82-79 W/87-82 W/111-100	12/03 Southern Utah State 12/04 Cal Baptist 12/10 @ College of Santa Fe 12/11 @ Fort Lewis 12/17 U.S. International 12/18 Western New Mexico 12/20 Fort Lewis 12/21 Fort Hays State (KS) 01/03 @ Northern Arizona U.	W/71-69 W/84-64 W/71-60 W/60-59 W/78-71 W/48-45 W/75-64 L/56-73	03/13 Winona State (Won 19, Lost 10) 1973-74 11/30 Point Loma 12/04 @ Western New Mexico 12/08 @ Cal Baptist 12/10 @ Southern Utah State 12/14 @ Adams State 12/15 @ Fort Lewis 12/20 College of Idaho 12/21 Cal State-Sonoma	W/74-64 W/69-54 W/88-66 W/59-56 W/99-85 W/85-65 W/75-59
12/05 @ Western State 12/06 @ Fort Lewis 12/12 Cal Baptist 12/13 Cal Baptist 12/20 Fort Lewis 12/29 CO School of Mines 12/30 Southern Utah State 01/09 Cal Lutheran 01/10 @ Northern Arizona U. 01/12 College of Santa Fe 01/13 College of Santa Fe 01/17 Adams State 01/23 @ Cal Baptist	W/78-76 L/82-97 W/86-61 W/85-73 W/106-88 W/91-83 L/81-88 W/104-69 L/74-80 W/82-79 W/87-82 W/111-100 W/93-77	12/03 Southern Utah State 12/04 Cal Baptist 12/10 @ College of Santa Fe 12/11 @ Fort Lewis 12/17 U.S. International 12/18 Western New Mexico 12/20 Fort Lewis 12/21 Fort Hays State (KS) 01/03 @ Northern Arizona U. 01/06 Azusa Pacific 01/07 Southern California 01/08 Northwest Nazarene	W/71-69 W/84-64 W/71-60 W/60-59 W/78-71 W/48-45 W/75-64 L/56-73 L/81-97 W/78-70	03/13 Winona State (Won 19, Lost 10) 1973-74 11/30 Point Loma 12/04 @ Western New Mexico 12/08 @ Cal Baptist 12/10 @ Southern Utah State 12/14 @ Adams State 12/15 @ Fort Lewis 12/20 College of Idaho 12/21 Cal State-Sonoma 01/04 Southern Utah State	W/74-64 W/69-54 W/88-66 W/59-56 W/99-85 W/85-65 W/75-59 W/67-61 OT W/84-74
12/05 @ Western State 12/06 @ Fort Lewis 12/12 Cal Baptist 12/13 Cal Baptist 12/20 Fort Lewis 12/29 CO School of Mines 12/30 Southern Utah State 01/09 Cal Lutheran 01/10 @ Northern Arizona U. 01/12 College of Santa Fe 01/13 College of Santa Fe 01/17 Adams State 01/23 @ Cal Baptist 01/24 @ Pasadena	W/78-76 L/82-97 W/86-61 W/85-73 W/106-88 W/91-83 L/81-88 W/104-69 L/74-80 W/82-79 W/87-82 W/111-100 W/93-77 W/88-72	12/03 Southern Utah State 12/04 Cal Baptist 12/10 @ College of Santa Fe 12/11 @ Fort Lewis 12/17 U.S. International 12/18 Western New Mexico 12/20 Fort Lewis 12/21 Fort Hays State (KS) 01/03 @ Northern Arizona U. 01/06 Azusa Pacific 01/07 Southern California 01/08 Northwest Nazarene 01/14 College of Santa Fe	W/71-69 W/84-64 W/71-60 W/60-59 W/78-71 W/48-45 W/75-64 L/56-73 L/81-97 W/78-70 W/83-70 W/82-78	03/13 Winona State (Won 19, Lost 10) 1973-74 11/30 Point Loma 12/04 @ Western New Mexico 12/08 @ Cal Baptist 12/10 @ Southern Utah State 12/14 @ Adams State 12/15 @ Fort Lewis 12/20 College of Idaho 12/21 Cal State-Sonoma 01/04 Southern Utah State 01/05 New Mexico Highlands	W/74-64 W/69-54 W/88-66 W/59-56 W/99-85 W/85-65 W/75-59 W/67-61 OT W/84-74 W/81-69
12/05 @ Western State 12/06 @ Fort Lewis 12/12 Cal Baptist 12/13 Cal Baptist 12/20 Fort Lewis 12/29 CO School of Mines 12/30 Southern Utah State 01/09 Cal Lutheran 01/10 @ Northern Arizona U. 01/12 College of Santa Fe 01/13 College of Santa Fe 01/17 Adams State 01/23 @ Cal Baptist 01/24 @ Pasadena 01/26 @ Southern Utah State	W/78-76 L/82-97 W/86-61 W/85-73 W/106-88 W/91-83 L/81-88 W/104-69 L/74-80 W/82-79 W/87-82 W/111-100 W/93-77 W/88-72 L/101-109	12/03 Southern Utah State 12/04 Cal Baptist 12/10 @ College of Santa Fe 12/11 @ Fort Lewis 12/17 U.S. International 12/18 Western New Mexico 12/20 Fort Lewis 12/21 Fort Hays State (KS) 01/03 @ Northern Arizona U. 01/06 Azusa Pacific 01/07 Southern California 01/08 Northwest Nazarene 01/14 College of Santa Fe 01/15 Cal Lutheran	W/71-69 W/84-64 W/71-60 W/60-59 W/78-71 W/48-45 W/75-64 L/56-73 L/81-97 W/78-70 W/83-70 W/82-78 W/69-67	03/13 Winona State (Won 19, Lost 10) 1973-74 11/30 Point Loma 12/04 @ Western New Mexico 12/08 @ Cal Baptist 12/10 @ Southern Utah State 12/14 @ Adams State 12/15 @ Fort Lewis 12/20 College of Idaho 12/21 Cal State-Sonoma 01/04 Southern Utah State 01/05 New Mexico Highlands 01/08 Western New Mexico	W/74-64 W/69-54 W/88-66 W/59-56 W/99-85 W/85-65 W/75-59 W/67-61 OT W/84-74 W/81-69 W/71-51
12/05 @ Western State 12/06 @ Fort Lewis 12/12 Cal Baptist 12/13 Cal Baptist 12/20 Fort Lewis 12/29 CO School of Mines 12/30 Southern Utah State 01/09 Cal Lutheran 01/10 @ Northern Arizona U. 01/12 College of Santa Fe 01/13 College of Santa Fe 01/17 Adams State 01/23 @ Cal Baptist 01/24 @ Pasadena 01/26 @ Southern Utah State 01/29 CO School of Mines	W/78-76 L/82-97 W/86-61 W/85-73 W/106-88 W/91-83 L/81-88 W/104-69 L/74-80 W/82-79 W/87-82 W/111-100 W/93-77 W/88-72 L/101-109 W/122-78	12/03 Southern Utah State 12/04 Cal Baptist 12/10 @ College of Santa Fe 12/11 @ Fort Lewis 12/17 U.S. International 12/18 Western New Mexico 12/20 Fort Lewis 12/21 Fort Hays State (KS) 01/03 @ Northern Arizona U. 01/06 Azusa Pacific 01/07 Southern California 01/08 Northwest Nazarene 01/14 College of Santa Fe 01/15 Cal Lutheran 01/17 @ Southern Utah State	W/71-69 W/84-64 W/71-60 W/60-59 W/78-71 W/48-45 W/75-64 L/56-73 L/81-97 W/78-70 W/83-70 W/82-78 W/69-67 L/61-82	03/13 Winona State (Won 19, Lost 10) 1973-74 11/30 Point Loma 12/04 @ Western New Mexico 12/08 @ Cal Baptist 12/10 @ Southern Utah State 12/14 @ Adams State 12/15 @ Fort Lewis 12/20 College of Idaho 12/21 Cal State-Sonoma 01/04 Southern Utah State 01/05 New Mexico Highlands 01/08 Western New Mexico 01/10 @ Cal Baptist	W/74-64 W/69-54 W/88-66 W/59-56 W/99-85 W/85-65 W/75-59 W/67-61 OT W/84-74 W/81-69 W/71-51 W/75-56
12/05 @ Western State 12/06 @ Fort Lewis 12/12 Cal Baptist 12/13 Cal Baptist 12/20 Fort Lewis 12/29 CO School of Mines 12/30 Southern Utah State 01/09 Cal Lutheran 01/10 @ Northern Arizona U. 01/12 College of Santa Fe 01/13 College of Santa Fe 01/17 Adams State 01/23 @ Cal Baptist 01/24 @ Pasadena 01/26 @ Southern Utah State 01/29 CO School of Mines 01/31 Western State	W/78-76 L/82-97 W/86-61 W/85-73 W/106-88 W/91-83 L/81-88 W/104-69 L/74-80 W/82-79 W/87-82 W/111-100 W/93-77 W/88-72 L/101-109 W/122-78 W/92-77	12/03 Southern Utah State 12/04 Cal Baptist 12/10 @ College of Santa Fe 12/11 @ Fort Lewis 12/17 U.S. International 12/18 Western New Mexico 12/20 Fort Lewis 12/21 Fort Hays State (KS) 01/03 @ Northern Arizona U. 01/06 Azusa Pacific 01/07 Southern California 01/08 Northwest Nazarene 01/14 College of Santa Fe 01/15 Cal Lutheran 01/17 @ Southern Utah State 01/21 Pasadena	W/71-69 W/84-64 W/71-60 W/60-59 W/78-71 W/48-45 W/75-64 L/56-73 L/81-97 W/78-70 W/83-70 W/82-78 W/69-67 L/61-82 L/46-56	03/13 Winona State (Won 19, Lost 10) 1973-74 11/30 Point Loma 12/04 @ Western New Mexico 12/08 @ Cal Baptist 12/10 @ Southern Utah State 12/14 @ Adams State 12/15 @ Fort Lewis 12/20 College of Idaho 12/21 Cal State-Sonoma 01/04 Southern Utah State 01/05 New Mexico Highlands 01/08 Western New Mexico 01/10 @ Cal Baptist 01/11 @ Chapman	W/74-64 W/69-54 W/88-66 W/59-56 W/99-85 W/85-65 W/75-59 W/67-61 OT W/84-74 W/81-69 W/71-51 W/75-56 W/77-73
12/05 @ Western State 12/06 @ Fort Lewis 12/12 Cal Baptist 12/13 Cal Baptist 12/20 Fort Lewis 12/29 CO School of Mines 12/30 Southern Utah State 01/09 Cal Lutheran 01/10 @ Northern Arizona U. 01/12 College of Santa Fe 01/13 College of Santa Fe 01/17 Adams State 01/23 @ Cal Baptist 01/24 @ Pasadena 01/26 @ Southern Utah State 01/29 CO School of Mines 01/31 Western State 02/06 Southern Utah State	W/78-76 L/82-97 W/86-61 W/85-73 W/106-88 W/91-83 L/81-88 W/104-69 L/74-80 W/82-79 W/87-82 W/111-100 W/93-77 W/88-72 L/101-109 W/122-78 W/92-77 W/125-86	12/03 Southern Utah State 12/04 Cal Baptist 12/10 @ College of Santa Fe 12/11 @ Fort Lewis 12/17 U.S. International 12/18 Western New Mexico 12/20 Fort Lewis 12/21 Fort Hays State (KS) 01/03 @ Northern Arizona U. 01/06 Azusa Pacific 01/07 Southern California 01/08 Northwest Nazarene 01/14 College of Santa Fe 01/15 Cal Lutheran 01/17 @ Southern Utah State 01/21 Pasadena 01/22 New Mexico Highlands	W/71-69 W/84-64 W/71-60 W/60-59 W/78-71 W/48-45 W/75-64 L/56-73 L/81-97 W/78-70 W/83-70 W/82-78 W/69-67 L/61-82 L/46-56 W/80-75	03/13 Winona State (Won 19, Lost 10) 1973-74 11/30 Point Loma 12/04 @ Western New Mexico 12/08 @ Cal Baptist 12/10 @ Southern Utah State 12/14 @ Adams State 12/15 @ Fort Lewis 12/20 College of Idaho 12/21 Cal State-Sonoma 01/04 Southern Utah State 01/05 New Mexico Highlands 01/08 Western New Mexico 01/10 @ Cal Baptist 01/11 @ Chapman 01/12 @ Cal Lutheran	W/74-64 W/69-54 W/88-66 W/59-56 W/99-85 W/85-65 W/75-59 W/67-61 OT W/84-74 W/81-69 W/71-51 W/75-56 W/77-73
12/05 @ Western State 12/06 @ Fort Lewis 12/12 Cal Baptist 12/13 Cal Baptist 12/20 Fort Lewis 12/29 CO School of Mines 12/30 Southern Utah State 01/09 Cal Lutheran 01/10 @ Northern Arizona U. 01/12 College of Santa Fe 01/13 College of Santa Fe 01/17 Adams State 01/23 @ Cal Baptist 01/24 @ Pasadena 01/26 @ Southern Utah State 01/29 CO School of Mines 01/31 Western State 02/06 Southern Utah State 02/06 Southern Utah State	W/78-76 L/82-97 W/86-61 W/85-73 W/106-88 W/91-83 L/81-88 W/104-69 L/74-80 W/82-79 W/87-82 W/111-100 W/93-77 W/88-72 L/101-109 W/122-78 W/92-77 W/125-86 W/76-66	12/03 Southern Utah State 12/04 Cal Baptist 12/10 @ College of Santa Fe 12/11 @ Fort Lewis 12/17 U.S. International 12/18 Western New Mexico 12/20 Fort Lewis 12/21 Fort Hays State (KS) 01/03 @ Northern Arizona U. 01/06 Azusa Pacific 01/07 Southern California 01/08 Northwest Nazarene 01/14 College of Santa Fe 01/15 Cal Lutheran 01/17 @ Southern Utah State 01/21 Pasadena 01/22 New Mexico Highlands 01/28 @ Cal Baptist	W/71-69 W/84-64 W/71-60 W/60-59 W/78-71 W/48-45 W/75-64 L/56-73 L/81-97 W/78-70 W/83-70 W/82-78 W/69-67 L/61-82 L/46-56 W/80-75 L/69-73	03/13 Winona State (Won 19, Lost 10) 1973-74 11/30 Point Loma 12/04 @ Western New Mexico 12/08 @ Cal Baptist 12/10 @ Southern Utah State 12/14 @ Adams State 12/15 @ Fort Lewis 12/20 College of Idaho 12/21 Cal State-Sonoma 01/04 Southern Utah State 01/05 New Mexico Highlands 01/08 Western New Mexico 01/10 @ Cal Baptist 01/11 @ Chapman 01/12 @ Cal Lutheran 01/15 U. of San Diego	W/74-64 W/69-54 W/88-66 W/59-56 W/99-85 W/85-65 W/75-59 W/67-61 OT W/84-74 W/81-69 W/71-51 W/75-56 W/77-73 W/80-66 W/79-61
12/05 @ Western State 12/06 @ Fort Lewis 12/12 Cal Baptist 12/13 Cal Baptist 12/20 Fort Lewis 12/29 CO School of Mines 12/30 Southern Utah State 01/09 Cal Lutheran 01/10 @ Northern Arizona U. 01/12 College of Santa Fe 01/13 College of Santa Fe 01/17 Adams State 01/23 @ Cal Baptist 01/24 @ Pasadena 01/26 @ Southern Utah State 01/29 CO School of Mines 01/31 Western State 02/06 Southern Utah State 02/07 Pasadena 02/12 CS-Stanislaus	W/78-76 L/82-97 W/86-61 W/85-73 W/106-88 W/91-83 L/81-88 W/104-69 L/74-80 W/82-79 W/87-82 W/111-100 W/93-77 W/88-72 L/101-109 W/122-78 W/92-77 W/125-86 W/76-66	12/03 Southern Utah State 12/04 Cal Baptist 12/10 @ College of Santa Fe 12/11 @ Fort Lewis 12/17 U.S. International 12/18 Western New Mexico 12/20 Fort Lewis 12/21 Fort Hays State (KS) 01/03 @ Northern Arizona U. 01/06 Azusa Pacific 01/07 Southern California 01/08 Northwest Nazarene 01/14 College of Santa Fe 01/15 Cal Lutheran 01/17 @ Southern Utah State 01/21 Pasadena 01/22 New Mexico Highlands 01/28 @ Cal Baptist 01/29 @ Cal Lutheran	W/71-69 W/84-64 W/71-60 W/60-59 W/78-71 W/48-45 W/75-64 L/56-73 L/81-97 W/78-70 W/83-70 W/82-78 W/69-67 L/61-82 L/46-56 W/80-75 L/69-73 L/83-86	03/13 Winona State (Won 19, Lost 10) 1973-74 11/30 Point Loma 12/04 @ Western New Mexico 12/08 @ Cal Baptist 12/10 @ Southern Utah State 12/14 @ Adams State 12/15 @ Fort Lewis 12/20 College of Idaho 12/21 Cal State-Sonoma 01/04 Southern Utah State 01/05 New Mexico Highlands 01/08 Western New Mexico 01/10 @ Cal Baptist 01/11 @ Chapman 01/12 @ Cal Lutheran 01/15 U. of San Diego 01/18 College of Santa Fe	W/74-64 W/69-54 W/88-66 W/59-56 W/99-85 W/85-65 W/75-59 W/67-61 OT W/84-74 W/81-69 W/71-51 W/75-56 W/77-73 W/80-66 W/79-61 W/73-63
12/05 @ Western State 12/06 @ Fort Lewis 12/12 Cal Baptist 12/13 Cal Baptist 12/20 Fort Lewis 12/29 Co School of Mines 12/30 Southern Utah State 01/09 Cal Lutheran 01/10 @ Northern Arizona U. 01/12 College of Santa Fe 01/13 College of Santa Fe 01/17 Adams State 01/23 @ Cal Baptist 01/24 @ Pasadena 01/26 @ Southern Utah State 01/29 Co School of Mines 01/31 Western State 02/06 Southern Utah State 02/07 Pasadena 02/12 CS-Stanislaus 02/14 @ College of Santa Fe	W/78-76 L/82-97 W/86-61 W/85-73 W/106-88 W/91-83 L/81-88 W/104-69 L/74-80 W/82-79 W/87-82 W/111-100 W/93-77 W/88-72 L/101-109 W/122-78 W/92-77 W/125-86 W/76-66 W/79-77 W/76-66	12/03 Southern Utah State 12/04 Cal Baptist 12/10 @ College of Santa Fe 12/11 @ Fort Lewis 12/17 U.S. International 12/18 Western New Mexico 12/20 Fort Lewis 12/21 Fort Hays State (KS) 01/03 @ Northern Arizona U. 01/06 Azusa Pacific 01/07 Southern California 01/08 Northwest Nazarene 01/14 College of Santa Fe 01/15 Cal Lutheran 01/17 @ Southern Utah State 01/21 Pasadena 01/22 New Mexico Highlands 01/28 @ Cal Baptist 01/29 @ Cal Lutheran 02/04 @ Eastern New Mexico	W/71-69 W/84-64 W/71-60 W/60-59 W/78-71 W/48-45 W/75-64 L/56-73 L/81-97 W/78-70 W/83-70 W/83-70 W/82-78 W/69-67 L/61-82 L/46-56 W/80-75 L/69-73 L/83-86 L/69-79	03/13 Winona State (Won 19, Lost 10) 1973-74 11/30 Point Loma 12/04 @ Western New Mexico 12/08 @ Cal Baptist 12/10 @ Southern Utah State 12/14 @ Adams State 12/15 @ Fort Lewis 12/20 College of Idaho 12/21 Cal State-Sonoma 01/04 Southern Utah State 01/05 New Mexico Highlands 01/08 Western New Mexico 01/10 @ Cal Baptist 01/11 @ Chapman 01/12 @ Cal Lutheran 01/15 U. of San Diego 01/18 College of Santa Fe 01/19 Fort Lewis	W/74-64 W/69-54 W/88-66 W/59-56 W/99-85 W/85-65 W/75-59 W/67-61 OT W/84-74 W/81-69 W/71-51 W/75-56 W/77-73 W/80-66 W/79-61 W/73-63 W/74-53
12/05 @ Western State 12/06 @ Fort Lewis 12/12 Cal Baptist 12/13 Cal Baptist 12/20 Fort Lewis 12/29 CO School of Mines 12/30 Southern Utah State 01/09 Cal Lutheran 01/10 @ Northern Arizona U. 01/12 College of Santa Fe 01/13 College of Santa Fe 01/17 Adams State 01/23 @ Cal Baptist 01/24 @ Pasadena 01/26 @ Southern Utah State 01/29 CO School of Mines 01/31 Western State 02/06 Southern Utah State 02/07 Pasadena 02/12 CS-Stanislaus 02/14 @ College of Santa Fe 02/17 Northern Arizona U.	W/78-76 L/82-97 W/86-61 W/85-73 W/106-88 W/91-83 L/81-88 W/104-69 L/74-80 W/82-79 W/87-82 W/111-100 W/93-77 W/88-72 L/101-109 W/122-78 W/92-77 W/125-86 W/76-66 W/79-77 W/76-66 L/67-69	12/03 Southern Utah State 12/04 Cal Baptist 12/10 @ College of Santa Fe 12/11 @ Fort Lewis 12/17 U.S. International 12/18 Western New Mexico 12/20 Fort Lewis 12/21 Fort Hays State (KS) 01/03 @ Northern Arizona U. 01/06 Azusa Pacific 01/07 Southern California 01/08 Northwest Nazarene 01/14 College of Santa Fe 01/15 Cal Lutheran 01/17 @ Southern Utah State 01/21 Pasadena 01/22 New Mexico Highlands 01/28 @ Cal Baptist 01/29 @ Cal Lutheran 02/04 @ Eastern New Mexico 02/05 @ New Mexico Highlands	W/71-69 W/84-64 W/71-60 W/60-59 W/78-71 W/48-45 W/75-64 L/56-73 L/81-97 W/78-70 W/83-70 W/82-78 W/69-67 L/61-82 L/46-56 W/80-75 L/69-73 L/83-86 L/69-79 L/85-88	03/13 Winona State (Won 19, Lost 10) 1973-74 11/30 Point Loma 12/04 @ Western New Mexico 12/08 @ Cal Baptist 12/10 @ Southern Utah State 12/14 @ Adams State 12/15 @ Fort Lewis 12/20 College of Idaho 12/21 Cal State-Sonoma 01/04 Southern Utah State 01/05 New Mexico Highlands 01/08 Western New Mexico 01/10 @ Cal Baptist 01/11 @ Chapman 01/12 @ Cal Lutheran 01/15 U. of San Diego 01/18 College of Santa Fe 01/19 Fort Lewis 01/26 CS Dominguez Hills	W/74-64 W/69-54 W/88-66 W/59-56 W/99-85 W/85-65 W/75-59 W/67-61 OT W/84-74 W/81-69 W/71-51 W/75-56 W/77-73 W/80-66 W/79-61 W/73-63 W/74-53 W/80-58
12/05 @ Western State 12/06 @ Fort Lewis 12/12 Cal Baptist 12/13 Cal Baptist 12/20 Fort Lewis 12/29 CO School of Mines 12/30 Southern Utah State 01/09 Cal Lutheran 01/10 @ Northern Arizona U. 01/12 College of Santa Fe 01/13 College of Santa Fe 01/17 Adams State 01/23 @ Cal Baptist 01/24 @ Pasadena 01/26 @ Southern Utah State 01/29 CO School of Mines 01/29 CO School of Mines 01/31 Western State 02/06 Southern Utah State 02/07 Pasadena 02/12 CS-Stanislaus 02/14 @ College of Santa Fe 02/17 Northern Arizona U. 02/21 LaVerne	W/78-76 L/82-97 W/86-61 W/85-73 W/106-88 W/91-83 L/81-88 W/104-69 L/74-80 W/82-79 W/87-82 W/111-100 W/93-77 W/88-72 L/101-109 W/122-78 W/92-77 W/125-86 W/76-66 W/79-77 W/76-69	12/03 Southern Utah State 12/04 Cal Baptist 12/10 @ College of Santa Fe 12/11 @ Fort Lewis 12/17 U.S. International 12/18 Western New Mexico 12/20 Fort Lewis 12/21 Fort Hays State (KS) 01/03 @ Northern Arizona U. 01/06 Azusa Pacific 01/07 Southern California 01/08 Northwest Nazarene 01/14 College of Santa Fe 01/15 Cal Lutheran 01/17 @ Southern Utah State 01/21 Pasadena 01/22 New Mexico Highlands 01/28 @ Cal Baptist 01/29 @ Cal Lutheran 02/04 @ Eastern New Mexico 02/05 @ New Mexico Highlands 02/10 @ LaVerne	W/71-69 W/84-64 W/71-60 W/60-59 W/78-71 W/48-45 W/75-64 L/56-73 L/81-97 W/78-70 W/83-70 W/82-78 W/69-67 L/61-82 L/46-56 W/80-75 L/69-73 L/83-86 L/69-79 L/85-88 W/94-55	03/13 Winona State (Won 19, Lost 10) 1973-74 11/30 Point Loma 12/04 @ Western New Mexico 12/08 @ Cal Baptist 12/10 @ Southern Utah State 12/14 @ Adams State 12/15 @ Fort Lewis 12/20 College of Idaho 12/21 Cal State-Sonoma 01/04 Southern Utah State 01/05 New Mexico Highlands 01/08 Western New Mexico 01/10 @ Cal Baptist 01/11 @ Chapman 01/12 @ Cal Lutheran 01/15 U. of San Diego 01/18 College of Santa Fe 01/19 Fort Lewis 01/26 CS Dominguez Hills 01/31 @ College of Santa Fe	L/64-70 W/74-64 W/69-54 W/88-66 W/59-56 W/99-85 W/85-65 W/75-59 W/67-61 OT W/84-74 W/81-69 W/71-51 W/75-56 W/77-73 W/80-66 W/79-61 W/73-63 W/74-53 W/80-58 W/53-42
12/05 @ Western State 12/06 @ Fort Lewis 12/12 Cal Baptist 12/13 Cal Baptist 12/20 Fort Lewis 12/29 CO School of Mines 12/30 Southern Utah State 01/09 Cal Lutheran 01/10 @ Northern Arizona U. 01/12 College of Santa Fe 01/13 College of Santa Fe 01/17 Adams State 01/23 @ Cal Baptist 01/24 @ Pasadena 01/26 @ Southern Utah State 01/29 CO School of Mines 01/31 Western State 02/06 Southern Utah State 02/07 Pasadena 02/12 CS-Stanislaus 02/14 @ College of Santa Fe 02/17 Northern Arizona U. 02/21 LaVerne 02/27 @ California Western	W/78-76 L/82-97 W/86-61 W/85-73 W/106-88 W/91-83 L/81-88 W/104-69 L/74-80 W/82-79 W/87-82 W/111-100 W/93-77 W/88-72 L/101-109 W/122-78 W/92-77 W/125-86 W/76-66 W/79-77 W/76-66 L/67-69 W/76-69 W/79-61	12/03 Southern Utah State 12/04 Cal Baptist 12/10 @ College of Santa Fe 12/11 @ Fort Lewis 12/17 U.S. International 12/18 Western New Mexico 12/20 Fort Lewis 12/21 Fort Hays State (KS) 01/03 @ Northern Arizona U. 01/06 Azusa Pacific 01/07 Southern California 01/08 Northwest Nazarene 01/14 College of Santa Fe 01/15 Cal Lutheran 01/17 @ Southern Utah State 01/21 Pasadena 01/22 New Mexico Highlands 01/28 @ Cal Baptist 01/29 @ Cal Lutheran 02/04 @ Eastern New Mexico 02/05 @ New Mexico Highlands 02/10 @ LaVerne 02/19 Eastern New Mexico	W/71-69 W/84-64 W/71-60 W/60-59 W/78-71 W/48-45 W/75-64 L/56-73 L/81-97 W/78-70 W/83-70 W/82-78 W/69-67 L/61-82 L/46-56 W/80-75 L/69-73 L/83-86 L/69-79 L/85-88 W/94-55 W/46-45	03/13 Winona State (Won 19, Lost 10) 1973-74 11/30 Point Loma 12/04 @ Western New Mexico 12/08 @ Cal Baptist 12/10 @ Southern Utah State 12/14 @ Adams State 12/15 @ Fort Lewis 12/20 College of Idaho 12/21 Cal State-Sonoma 01/04 Southern Utah State 01/05 New Mexico Highlands 01/08 Western New Mexico 01/10 @ Cal Baptist 01/11 @ Chapman 01/12 @ Cal Lutheran 01/15 U. of San Diego 01/18 College of Santa Fe 01/26 CS Dominguez Hills 01/31 @ College of Santa Fe 02/01 @ New Mexico Highlands	W/74-64 W/69-54 W/88-66 W/59-56 W/99-85 W/85-65 W/75-59 W/67-61 OT W/84-74 W/81-69 W/71-51 W/75-56 W/77-73 W/80-66 W/79-61 W/73-63 W/74-53 W/80-58 W/53-42 W/94-63
12/05 @ Western State 12/06 @ Fort Lewis 12/12 Cal Baptist 12/13 Cal Baptist 12/20 Fort Lewis 12/29 CO School of Mines 12/30 Southern Utah State 01/09 Cal Lutheran 01/10 @ Northern Arizona U. 01/12 College of Santa Fe 01/13 College of Santa Fe 01/17 Adams State 01/23 @ Cal Baptist 01/24 @ Pasadena 01/26 @ Southern Utah State 01/29 CO School of Mines 01/31 Western State 01/31 Western State 02/06 Southern Utah State 02/07 Pasadena 02/12 CS-Stanislaus 02/14 @ College of Santa Fe 02/17 Northern Arizona U. 02/21 LaVerne 02/27 @ California Western 02/28 @ LaVerne	W/78-76 L/82-97 W/86-61 W/85-73 W/106-88 W/91-83 L/81-88 W/104-69 L/74-80 W/82-79 W/87-82 W/111-100 W/93-77 W/88-72 L/101-109 W/122-78 W/92-77 W/125-86 W/76-66 W/79-77 W/76-69	12/03 Southern Utah State 12/04 Cal Baptist 12/10 @ College of Santa Fe 12/11 @ Fort Lewis 12/17 U.S. International 12/18 Western New Mexico 12/20 Fort Lewis 12/21 Fort Hays State (KS) 01/03 @ Northern Arizona U. 01/06 Azusa Pacific 01/07 Southern California 01/08 Northwest Nazarene 01/14 College of Santa Fe 01/15 Cal Lutheran 01/17 @ Southern Utah State 01/21 Pasadena 01/22 New Mexico Highlands 01/28 @ Cal Baptist 01/29 @ Cal Lutheran 02/04 @ Eastern New Mexico 02/05 @ New Mexico Highlands 02/10 @ LaVerne 02/19 Eastern New Mexico 02/21 Fort Lewis	W/71-69 W/84-64 W/71-60 W/60-59 W/78-71 W/48-45 W/75-64 L/56-73 L/81-97 W/78-70 W/83-70 W/82-78 W/69-67 L/61-82 L/46-56 W/80-75 L/69-73 L/83-86 L/69-79 L/85-88 W/94-55 W/46-45 L/66-73	03/13 Winona State (Won 19, Lost 10) 1973-74 11/30 Point Loma 12/04 @ Western New Mexico 12/08 @ Cal Baptist 12/10 @ Southern Utah State 12/14 @ Adams State 12/15 @ Fort Lewis 12/20 College of Idaho 12/21 Cal State-Sonoma 01/04 Southern Utah State 01/05 New Mexico Highlands 01/08 Western New Mexico 01/10 @ Cal Baptist 01/11 @ Chapman 01/12 @ Cal Lutheran 01/15 U. of San Diego 01/18 College of Santa Fe 01/19 Fort Lewis 01/26 CS Dominguez Hills 01/31 @ College of Santa Fe 02/01 @ New Mexico Highlands 02/02 @ Eastern New Mexico	W/74-64 W/69-54 W/88-66 W/59-56 W/99-85 W/85-65 W/75-59 W/67-61 OT W/84-74 W/81-69 W/71-51 W/75-56 W/77-73 W/80-66 W/79-61 W/73-63 W/74-53 W/80-58 W/53-42 W/94-63 W/66-47
12/05 @ Western State 12/06 @ Fort Lewis 12/12 Cal Baptist 12/13 Cal Baptist 12/20 Fort Lewis 12/29 CO School of Mines 12/30 Southern Utah State 01/09 Cal Lutheran 01/10 @ Northern Arizona U. 01/12 College of Santa Fe 01/13 College of Santa Fe 01/17 Adams State 01/23 @ Cal Baptist 01/24 @ Pasadena 01/26 @ Southern Utah State 01/29 CO School of Mines 01/31 Western State 02/06 Southern Utah State 02/07 Pasadena 02/12 CS-Stanislaus 02/14 @ College of Santa Fe 02/17 Northern Arizona U. 02/21 LaVerne 02/27 @ California Western	W/78-76 L/82-97 W/86-61 W/85-73 W/106-88 W/91-83 L/81-88 W/104-69 L/74-80 W/82-79 W/87-82 W/111-100 W/93-77 W/88-72 L/101-109 W/122-78 W/92-77 W/125-86 W/76-66 W/79-77 W/76-66 L/67-69 W/76-69 W/79-61	12/03 Southern Utah State 12/04 Cal Baptist 12/10 @ College of Santa Fe 12/11 @ Fort Lewis 12/17 U.S. International 12/18 Western New Mexico 12/20 Fort Lewis 12/21 Fort Hays State (KS) 01/03 @ Northern Arizona U. 01/06 Azusa Pacific 01/07 Southern California 01/08 Northwest Nazarene 01/14 College of Santa Fe 01/15 Cal Lutheran 01/17 @ Southern Utah State 01/21 Pasadena 01/22 New Mexico Highlands 01/28 @ Cal Baptist 01/29 @ Cal Lutheran 02/04 @ Eastern New Mexico 02/05 @ New Mexico Highlands 02/10 @ LaVerne 02/19 Eastern New Mexico 02/21 Fort Lewis 02/25 @ Biola	W/71-69 W/84-64 W/71-60 W/60-59 W/78-71 W/48-45 W/75-64 L/56-73 L/81-97 W/78-70 W/83-70 W/82-78 W/69-67 L/61-82 L/46-56 W/80-75 L/69-73 L/83-86 L/69-79 L/85-88 W/94-55 W/46-45 L/66-73 L/65-71	03/13 Winona State (Won 19, Lost 10) 1973-74 11/30 Point Loma 12/04 @ Western New Mexico 12/08 @ Cal Baptist 12/10 @ Southern Utah State 12/14 @ Adams State 12/15 @ Fort Lewis 12/20 College of Idaho 12/21 Cal State-Sonoma 01/04 Southern Utah State 01/05 New Mexico Highlands 01/08 Western New Mexico 01/10 @ Cal Baptist 01/11 @ Chapman 01/12 @ Cal Lutheran 01/15 U. of San Diego 01/18 College of Santa Fe 01/19 Fort Lewis 01/26 CS Dominguez Hills 01/31 @ College of Santa Fe 02/01 @ New Mexico Highlands 02/02 @ Eastern New Mexico 02/08 Los Angeles Baptist	W/74-64 W/69-54 W/88-66 W/59-56 W/99-85 W/85-65 W/75-59 W/67-61 OT W/84-74 W/81-69 W/71-51 W/75-56 W/77-73 W/80-66 W/79-61 W/73-63 W/74-53 W/80-58 W/53-42 W/94-63 W/66-47 W/75-52
12/05 @ Western State 12/06 @ Fort Lewis 12/12 Cal Baptist 12/13 Cal Baptist 12/20 Fort Lewis 12/29 CO School of Mines 12/30 Southern Utah State 01/09 Cal Lutheran 01/10 @ Northern Arizona U. 01/12 College of Santa Fe 01/13 College of Santa Fe 01/17 Adams State 01/23 @ Cal Baptist 01/24 @ Pasadena 01/26 @ Southern Utah State 01/29 CO School of Mines 01/31 Western State 01/31 Western State 02/06 Southern Utah State 02/07 Pasadena 02/12 CS-Stanislaus 02/14 @ College of Santa Fe 02/17 Northern Arizona U. 02/21 LaVerne 02/27 @ California Western 02/28 @ LaVerne	W/78-76 L/82-97 W/86-61 W/85-73 W/106-88 W/91-83 L/81-88 W/104-69 L/74-80 W/82-79 W/87-82 W/111-100 W/93-77 W/88-72 L/101-109 W/122-78 W/92-77 W/125-86 W/76-66 W/79-77 W/76-66 L/67-69 W/76-69 W/79-61	12/03 Southern Utah State 12/04 Cal Baptist 12/10 @ College of Santa Fe 12/11 @ Fort Lewis 12/17 U.S. International 12/18 Western New Mexico 12/20 Fort Lewis 12/21 Fort Hays State (KS) 01/03 @ Northern Arizona U. 01/06 Azusa Pacific 01/07 Southern California 01/08 Northwest Nazarene 01/14 College of Santa Fe 01/15 Cal Lutheran 01/17 @ Southern Utah State 01/21 Pasadena 01/22 New Mexico Highlands 01/28 @ Cal Baptist 01/29 @ Cal Lutheran 02/04 @ Eastern New Mexico 02/05 @ New Mexico Highlands 02/10 @ LaVerne 02/19 Eastern New Mexico 02/21 Fort Lewis 02/25 @ Biola 02/29 @ Western New Mexico	W/71-69 W/84-64 W/71-60 W/60-59 W/78-71 W/48-45 W/75-64 L/56-73 L/81-97 W/78-70 W/83-70 W/82-78 W/69-67 L/61-82 L/46-56 W/80-75 L/69-73 L/83-86 L/69-79 L/85-88 W/94-55 W/46-45 L/66-73 L/65-71 L/73-87	03/13 Winona State (Won 19, Lost 10) 1973-74 11/30 Point Loma 12/04 @ Western New Mexico 12/08 @ Cal Baptist 12/10 @ Southern Utah State 12/14 @ Adams State 12/15 @ Fort Lewis 12/20 College of Idaho 12/21 Cal State-Sonoma 01/04 Southern Utah State 01/05 New Mexico Highlands 01/08 Western New Mexico 01/10 @ Cal Baptist 01/11 @ Chapman 01/12 @ Cal Lutheran 01/12 @ Cal Lutheran 01/15 U. of San Diego 01/18 College of Santa Fe 01/19 Fort Lewis 01/26 CS Dominguez Hills 01/31 @ College of Santa Fe 02/01 @ New Mexico Highlands 02/02 @ Eastern New Mexico 02/08 Los Angeles Baptist 02/09 Adams State	W/74-64 W/69-54 W/88-66 W/59-56 W/99-85 W/85-65 W/75-59 W/67-61 OT W/84-74 W/81-69 W/71-51 W/75-56 W/77-73 W/80-66 W/79-61 W/73-63 W/74-53 W/80-58 W/53-42 W/94-63 W/66-47
12/05 @ Western State 12/06 @ Fort Lewis 12/12 Cal Baptist 12/13 Cal Baptist 12/20 Fort Lewis 12/29 CO School of Mines 12/30 Southern Utah State 01/09 Cal Lutheran 01/10 @ Northern Arizona U. 01/12 College of Santa Fe 01/13 College of Santa Fe 01/17 Adams State 01/23 @ Cal Baptist 01/24 @ Pasadena 01/26 @ Southern Utah State 01/29 CO School of Mines 01/31 Western State 01/31 Western State 02/06 Southern Utah State 02/07 Pasadena 02/12 CS-Stanislaus 02/14 @ College of Santa Fe 02/17 Northern Arizona U. 02/21 LaVerne 02/27 @ California Western 02/28 @ LaVerne	W/78-76 L/82-97 W/86-61 W/85-73 W/106-88 W/91-83 L/81-88 W/104-69 L/74-80 W/82-79 W/87-82 W/111-100 W/93-77 W/88-72 L/101-109 W/122-78 W/92-77 W/125-86 W/76-66 W/79-77 W/76-66 L/67-69 W/76-69 W/79-61	12/03 Southern Utah State 12/04 Cal Baptist 12/10 @ College of Santa Fe 12/11 @ Fort Lewis 12/17 U.S. International 12/18 Western New Mexico 12/20 Fort Lewis 12/21 Fort Hays State (KS) 01/03 @ Northern Arizona U. 01/06 Azusa Pacific 01/07 Southern California 01/08 Northwest Nazarene 01/14 College of Santa Fe 01/15 Cal Lutheran 01/17 @ Southern Utah State 01/21 Pasadena 01/22 New Mexico Highlands 01/28 @ Cal Baptist 01/29 @ Cal Lutheran 02/04 @ Eastern New Mexico 02/05 @ New Mexico Highlands 02/10 @ LaVerne 02/19 Eastern New Mexico 02/21 Fort Lewis 02/25 @ Biola	W/71-69 W/84-64 W/71-60 W/60-59 W/78-71 W/48-45 W/75-64 L/56-73 L/81-97 W/78-70 W/83-70 W/82-78 W/69-67 L/61-82 L/46-56 W/80-75 L/69-73 L/83-86 L/69-79 L/85-88 W/94-55 W/46-45 L/66-73 L/65-71	03/13 Winona State (Won 19, Lost 10) 1973-74 11/30 Point Loma 12/04 @ Western New Mexico 12/08 @ Cal Baptist 12/10 @ Southern Utah State 12/14 @ Adams State 12/15 @ Fort Lewis 12/20 College of Idaho 12/21 Cal State-Sonoma 01/04 Southern Utah State 01/05 New Mexico Highlands 01/08 Western New Mexico 01/10 @ Cal Baptist 01/11 @ Chapman 01/12 @ Cal Lutheran 01/15 U. of San Diego 01/18 College of Santa Fe 01/19 Fort Lewis 01/26 CS Dominguez Hills 01/31 @ College of Santa Fe 02/01 @ New Mexico Highlands 02/02 @ Eastern New Mexico 02/08 Los Angeles Baptist	W/74-64 W/69-54 W/88-66 W/59-56 W/99-85 W/85-65 W/75-59 W/67-61 OT W/84-74 W/81-69 W/71-51 W/75-56 W/77-73 W/80-66 W/79-61 W/73-63 W/74-53 W/80-58 W/53-42 W/94-63 W/66-47 W/75-52

02/22	@ Point Loma	W/80-58			
02/23	@ U. of San Diego	L/68-80			
03/04	Western New Mexico	W/79-60			
03/05	Southern Utah State	W/62-48			
03/11	Virginia State	W/69-65			
03/13	Indiana Penn	L/65-66			
(Won 28, Lost 2)					


1974-75

11/29	Southern Utah State	W/67-57
11/30	U. Cal-Riverside	L/55-64
12/04	@ College of Santa Fe	W/52-51
12/10	@ Western New Mexico	W/62-61
12/13	Point Loma	W/68-57
12/14	Cal Baptist	W/86-73
12/17	Greenville College IL	W/81-59
12/19	U. Missouri-KC	W/70-58
12/20	Occidental	W/70-67
01/04	@ Southern Utah State	W/83-77
01/07	Western New Mexico	W/89-83
01/11	Chapman	W/91-63
01/14	Northern Arizona U.	W/84-74
01/16	@ UC-Irvine	W/70-63
01/17	@ Cal Baptist	W/Forfeit
01/18	@ Westmont	W/85-50
01/24	College of Santa Fe	W/88-64
01/25	Cal Lutheran	W/88-75
01/28	@ Northern Arizona U.	L/73-87
01/31	@ New Mexico Highlands	L/72-73
02/01	@ Eastern New Mexico	W/72-46
02/06	U. of San Diego	W/72-47
02/11	New Mexico Highlands	W/114-67
02/21	@ U. of San Diego	W/68-65
02/22	@ Point Loma	W/64-63
03/03	Southern Utah State	W/83-74
03/04	New Mexico Highlands	W/102-81
03/11	Willamette (OR)	W/83-60
03/12	Illinois Wesleyan	W/66-63
03/13	U. Wisconsin-Parkside	W/70-54
03/14	Alcorn State (MS)	W/88-68
03/15	Midwestern (TX)	W/65-54

1975-76

11/27	Eastern New Mexico	W/69-57
11/29	Biola	W/76-65
12/02	Whittier	W/87-67
12/05	@ College of Santa Fe	W/58-43
12/06	@ Fort Lewis	W/47-43
12/09	@ Southern Utah State	W/89-88
12/12	Cal Baptist	W/96-83
12/13	Western New Mexico	W/53-4
12/19	Western State	W/79-47
12/20	Mesa College (CO)	W/77-61
01/06	@ New Mexico Highlands	W/86-83
01/07	@ Eastern New Mexico	L/65-70
01/10	UC-Irvine	W/83-70
01/13	Northern Arizona U.	W/78-72

(Won 30, Lost 3 - National Champions)



01/16	@ Cal Baptist	L/80-85
01/17	@ UC-Riverside	W/78-76
01/20	@ Western New Mexico	W/61-47
01/23	College of Santa Fe	W/63-43
01/24	U. of San Diego	W/82-68
01/30	New Mexico Highlands	W/98-86
02/07	@ Southern California	W/59-45
02/10	@ Northern Arizona U.	L/63-83
02/14	Point Loma	W/71-60
02/19	@ Point Loma	W/64-58
02/20	@ U. of San Diego	W/49-47
02/28	Southern Utah State	W/72-65
03/02	Westminster (UT)	W/74-57
03/03	Southern Utah State	W/49-47
03/09	Central State (OH)	W/57-52
03/10	Newberry (SC)	L/58-65
(Won 2	27, Lost 3)	

1976-77

11/29	Fort Lewis	W/76-48
12/02	Chapman College	W/81-69
12/04	College of Santa Fe	W/101-76
12/06	@ Southern Utah State	L/66-68
12/11	@ Eastern New Mexico	W/78-61
12/13	@ Western New Mexico	W/74-71
12/17	Fort Hays State (KS)	W/85-72
12/18	Southern Utah State	W/76-69
12/28	Seattle Pacific	W/82-74
12/29	@ Mesa College (CO)	L/75-90
01/06	@ UC-San Diego	W/78-57
01/07	@ Point Loma	W/57-55
01/08	@ Biola	L/65-69
01/11	Southern California	W/77-60
01/14	UC-San Diego	W/71-60
01/18	@ Northern Arizona U.	L/64-78
01/22	Westmont College	W/80-71
01/25	Western New Mexico	W/79-64

01/28	Eastern New Mexico	W/74-73
02/03	@ Point Loma	L/64-73
02/04	@ Chapman	L/53-79
02/05	@ Ambassador	W/73-65
02/07	Northern Arizona U.	W/65-61
02/10	@ Cal Baptist	W/69-68
02/11	@ U. of San Diego	L/76-81
02/12	@ Biola	L/70-76
02/19	Ambassador	W/59-57
02/25	@ College of Santa Fe	W/88-51
03/02	Southern Utah State	L/64-66
(Won 2	(0, Lost 9)	

1977-78

12/02	@ UC-Riverside	W/95-69				
12/07	@ Northern Arizona U.	W/81-72				
12/09	U. Missouri-Kansas City	W/75-70				
12/10	Cal Baptist	W/109-70				
12/16	@ Biola	W/64-54				
12/17	@ Ambassador	W/86-59				
12/22	Wheaton	W/98-80				
12/23	Wayland Baptist TX	W/84-74				
01/06	@ University of Arizona	L/66-78				
01/10	@ Southern Utah State	W/73-71				
01/14	Point Loma	W/78-69				
01/17	Northern Arizona U.	W/96-83				
01/21	U. of San Diego	W/80-69				
01/24	New Mexico Highlands	W/95-83				
01/27	Biola	W/74-63				
01/28	Western New Mexico	W/75-72				
02/02	@ Occidental	W/76-60				
02/03	@ U. of San Diego	L/71-91				
02/11	Eastern New Mexico	W/86-81				
02/16	@ New Mexico Highlands	W/94-78				
02/17	@ College of Santa Fe	W/77-74				
02/18	@ Eastern New Mexico	L/59-63				
2/24	College of Santa Fe	W/92-71				
2/28	Western New Mexico	W/80-65				
03/02	Southern Utah State	W/87-64				
03/04	Southern Utah State	W/82-73				
03/07	Mesa College (CO)	W/86-82				
03/13	Cumberland College (KY)	W/70-64				
03/15	Hawai'i-Hilo	W/83-67				
03/16	Central State (OH)	W/88-88 5 OT				
03/17	East Texas State	W/74-69				
03/18	Kearney State (NE)	W/79-75				
(Won 30, Lost 3 – National Champions)						

1978-79

11/28	Col. of St. Thomas (MN)	W/58-55
12/01	Bethany Nazarene (OK)	W/88-68
12/02	Tabor College	W/85-65
12/08	Drury College (MO)	W/85-58
12/09	SW Missouri State	L/69-75
12/13	@ University of Arizona	L/78-90
12/15	Southern California	W/89-84
12/16	Western New Mexico	W/65-59
12/29	Westminster (LIT)	W/90-74

12/30	Augustana (IL)	L/77-78	l 12/02	Western New Mexico	L/58-76	1982-	83	
	U. Wisconsin-Stevens Pt	W/86-84	12/04	Eastern New Mexico	W/79-67			
01/12	@ U.S. International	W/86-68	12/06	CS Dominguez Hills	L/38-43	11/20	CS Dominguez Hills	W/60-56
01/13	@ Cal Baptist	W/77-76	12/09	@ Southern Utah State	L/78-88	11/26	Fort Lewis	W/58-56
01/20	Biola	W/54-49	12/10	@ Weber State	L/57-72	11/30	Florida International	W/58-55
01/25	@ Southern California	W/76-71	12/13	UC-Riverside	W/56-54	12/03	Col. of St. Thomas (MN)	W/56-55
01/27	@ Point Loma	W/86-71	12/19	Fresno Pacific	W/67-56	12/09	Eastern New Mexico	W/87-80
01/30	New Mexico Highlands	W/84-66	12/20	CS-Stanislaus	W/71-59	12/10	CO School of Mines	W/62-61
02/02	College of Santa Fe	W/109-73	12/30	@ University of Arizona	L/60-74	12/11	@ Western New Mexico Rockmont College (CO)	W/60-52
02/03	Cal Baptist	W/79-69	01/06	Cal Baptist	W/76-65	12/14	CS-Los Angeles	W/86-50 W/79-67
02/06	@ New Mexico Highlands	W/84-66	01/09	Concordia College NE	W/90-61	12/17 12/18	UC-Riverside	W/67-54
02/10	Occidental	W/65-47	01/10	@ Westmont (CA)	W/43-38	12/10	CS Dominguez Hills	L/54-55
02/17	Eastern New Mexico	W/91-70	01/13	@ Biola	L/53-64	12/29	Southern California	W/94-86
02/23	@ College of Santa Fe	W/63-58	01/17	Cal Lutheran	W/90-46	01/04	@ University of New Mexico	L/51-76
02/24	@ Eastern New Mexico	W/91-70	01/22	@ College of Santa Fe	L/54-58	01/07	Los Angeles Baptist	W/93-48
02/27	@ Western New Mexico	W/63-60	01/31	Southern Utah State	W/70-67	01/08	Cal Poly-Pomona	W/79-53
03/03	Fort Lewis	W/74-73	02/03	@ Western New Mexico	L/30-39	01/10	@ Northern Arizona U.	L/47-62
03/06	Southern Utah State	W/86-72	02/06	@ Eastern New Mexico	W/76-66	01/14	@ Point Loma	W/55-41
	Marymount (KS)	L/74-79	02/09	Cameron University (OK)	L/56-74	01/15	@ Cal Baptist	W/76-47
(Won 2	24, Lost 4)		02/12	@ Cal Baptist	W/40-37 OT	01/18	Southern Utah State	W/76-56
1979-	90		02/14	@ Point Loma	W/77-58	01/22	Cal Baptist	W/61-43
1979-	00		02/17	@ Cameron University (OK)	L/67-79	01/29	@ Westmont College	L/59-78
11/27	Southern Utah State	W/57-52	02/21	College of Santa Fe	W/66-53	01/31	@ CS Dominguez Hills	L/67-78
11/30	@ Biola	W/57-51	02/24	@ CS Dominguez Hills	L/55-59	02/05	Eastern New Mexico	W/85-72
12/01	@ CS Dominguez Hills	W/67-64	02/28	@ U of SO Colorado	W/59-55	02/08	Western New Mexico	W/65-47
12/04	@ Western New Mexico	W/62-49	- 1	@ Western New Mexico	L/52-76	02/12	@ Biola	W/91-63
12/07	Col. of St. Thomas (MN)	W/94-64	(won i	6, Lost 13)		02/17	@ Eastern New Mexico	W/91-88 OT
12/08	@ University of Arizona	L/60-69	1981-	82		02/19	@ College of Santa Fe	L/75-90
12/11	@ U. of New Mexico	L/68-78			141/00 00	02/26	@ Occidental	W/85-78
12/15	Cal Baptist	W/75-62	11/27	New Mexico Highlands	W/86-69	03/01	College of Santa Fe	L/69-73
12/21	Occidental	W/73-53	11/28	@ Mesa College (CO)	L/59-61	03/05	Mesa College (CO)	W/63-59
12/22	Western Montana	W/56-46	11/30	@ Southern Utah State	L/59-66		U. of SO Colorado	L/65-67
12/28	St. Xavier (IL)	W/89-76	12/04	Col. of St. Thomas (MN)	L/55-60	(Won 2	23, Lost 8)	
01/05 01/12	CS Dominguez Hills U.S. International	W/80-69 W/69-67 OT	12/05 12/08	CS Dominguez Hills	W/54-52 W/66-57	1002	0.4	
01/12	@ College of Santa Fe	W/69-67-01 W/67-56	12/08	Western New Mexico Mesa College (CO)	W/61-49	<u>1983-</u>	04	
	Eastern New Mexico	W/07-50 W/74-59	12/11	Biola	L/49-51	11/18	CS-Northridge	L/49-66
	@ Arizona State U.	L/68-80	12/12	Point Loma	W/67-59	11/19	Los Angeles Baptist	W/81-54
	@ Eastern New Mexico	W/96-78	12/19	William Jewell (MO)	W/74-64	11/22	Col. of St. Thomas (MN)	W/74-69 OT
	@ Cal Baptist	W/27-26 2 OT	- 1	@ Cal Poly-Pomona	L/58-60	11/25	@ Western State (CO)	W/59-52
	@ Azusa Pacific	L/50-57	1	@ UC-Riverside	W/72-70	11/26	@ Adams State (CO)	L/65-76
	@ Southern California	W/119-98		Los Angeles Baptist	W/74-54	11/28	@ Fort Lewis (CO)	W/68-64
	Point Loma	W/81-79		Cal Baptist	W/79-39	12/02	William Jewell (MO)	L/52-53
	@ Southern Utah State	W/84-69		Westmont College	L/74-78 OT	12/10	@ Southern Utah State	W/80-76
02/16	College of Santa Fe	W/103-62	01/18	@ Eastern New Mexico	L/67-71	12/16	Western Montana	W/57-48
02/22	@ Cal Lutheran	W/79-66	01/20	@ New Mexico Highlands	W/70-64	12/17	CS-Los Angeles	W/74-65
02/23	@ San Diego State	W/86-68	01/21	@ College of Santa Fe	L/66-72	12/19	Northern Montana	W/63-53
02/26	Western New Mexico	W/77-70	01/25	@ CS Dominguez Hills	L/59-61	12/28	Cal Lutheran	W/65-56
03/01	CO School of Mines	W/59-57	01/29	Occidental	W/98-55	12/29 12/30	Point Loma Lewis & Clark (OR)	W/66-49 W/79-57
03/04	Regis College	W/49-45	01/30	Southern Utah State	W/82-64	01/03	Los Angeles Baptist	W/70-56
03/05	Western New Mexico	W/68-55	02/06	New Mexico Highlands	W/101-80	01/03	Chapman College	L/74-78
03/11	Clarion State (PA)	L/75-83	02/08	@ Western New Mexico	L/49-74	01/07	Pomona-Pitzer (CA)	W/66-57
(Won 2	25, Lost 5)		02/12	Eastern New Mexico	W/79-67	01/07	@ New Mexico State	L/60-75
4000	04		02/18	@ Cal Baptist	W/80-40	01/10	Cal Baptist	W/56-46
<u> 1980-</u>	Öl		02/20	0 1	W/61-59	01/14	College of Santa Fe	W/65-64 2 OT
11/26	Col. of St. Thomas (MN)	W/77-66	1	College of Santa Fe	W/64-61	01/28	Westmont College	W/47-46
11/28	@ U. of San Francisco	L/63-78		@ Western New Mexico	L/45-48	01/30	Southern Utah State	W/43-41
12/01	Azusa Pacific	W/65-58	(Won 1	7, Lost 11)		1	@ U.S. International	W/72-68 OT
			I			I		

00/04	CC Dominguez Hillo	W/FO 40	I 10/10	CC Los Angeles	1 /00 01	1 1007	00	
	CS Dominguez Hills @ College of Santa Fe	W/59-49 L/73-81	12/18	CS-Los Angeles	L/89-91 W/71-44	<u>1987-</u>	88	
02/11	ŭ.		12/23	CS Dominguez Hills		11/20	@ U. Southern Colorado	W/96-77
02/13 02/18		L/62-78 W/62-52	12/28 12/29	Texas Lutheran @ Mesa College (CO)	W/134-129 2-0T W/102-101 0T	11/21	@ Fort Lewis (CO)	W/93-83 OT
	Eastern New Mexico	W/63-61	12/29	Sul Ross State	W/88-60	11/24	@ Chapman (CA)	L/76-83
02/28		L/57-73	01/04		W/89-74	11/25	@ CS Dominguez Hills	W/72-67 OT
	Western New Mexico	L/54-66	01/04	Concordia College (NE)	W/101-89	11/27	UC, Santa Cruz	W/105-70
	21, Lost 9)	L/ J4-00	01/07	Pomona-Pitzer	W/90-66	11/28	@ UC, San Diego	W/116-72
(\$ \$ \$ \$ \$ \$ \$ \$ \$ \$ \$ \$ \$ \$ \$ \$ \$ \$ \$	1, LUST 9)		01/10	Col. of Notre Dame (CA)	W/90-68	12/01	College of St. Thomas	W/110-67
1984-	85		01/14	@ CS-Los Angeles	L/71-103	12/04	Occidental (CA)	W/70-60
		L/67-85	01/17	Wassuk (NV)	W/142-64	12/05	Pt. Loma Nazarene	W/121-79
11/03 11/05	@ Wayland Baptist@ Lubbock Christian	W/51-50	01/20	, ,	L/75-77	12/07	Fort Lewis (CO)	W/95-91
11/16	@ Sul Ross State	W/87-59	02/04		L/86-92	12/12	@ Northern Arizona U.	L/81-84
11/17	Concordia Lutheran (TX)	W/95-72	02/05	· ·	W/70-65	12/19	Westmont College (CA)	L/82-92
11/17	Texas College	W/116-91	02/11	· ·	-/Cancelled	12/21	Western New Mexico	W/105-78
11/24	@ Southern Utah State	W/71-70 OT	02/17	, ,	L/77-79	12/22	North Park College (IL)	W/114-106 OT
11/27	Col. of St. Thomas (MN)	W/75-62		College of Santa Fe	W/102-88	12/29	Northwestern College (IA)	W/73-64
12/01	Southern California	L/69-72	1	18, Lost 9)		12/30	@ Mesa College (CO)	W/106-74
12/01	@ Northern Arizona U.	L/44-60	(.0, 20010)		1	CS Dominguez Hills	W/83-75
12/04	Southern Utah State	W/74-68	1986-	·87			Mesa College (CO)	W/96-86
12/08	@ CS-Northridge	L/67-68 OT	11/15	The Master's	W/101-86	1	Southern Nazarene (OK)	W/84-81
12/13	Point Loma	L/70-72	11/21	@ Lubbock Christian	W/99-95	01/08	()	W/88-84 OT
12/13	CS Dominguez Hills	L/58-83	11/21	@ Wayland Baptist	L/81-106	01/09	@ Western New Mexico	W/92-83
12/14	College of Santa Fe	W/76-65	11/25	@ Point Loma	L/64-70	01/12	Nebraska Wesleyan	W/95-80
12/19	@ CS-Bakersfield	L/64-80	11/26	@ CS Dominguez Hills	L/60-74	01/15	@ The Master's	W/89-67
12/13		W/66-65	11/29	@ Fort Hays State (KS)	L/67-90	01/16	@ Christian Heritage	W/95-83
12/28	Abilene Christian	W/80-64	12/01	@ Kansas State	L/57-93	01/19	@ Southern Nazarene (OK)	W/97-95
12/29	@ Mesa College (CO)	W/74-73 OT	12/03	Col. of St. Thomas (MN)	W/76-64	01/21	@ Drury College (MO)	L/72-74
	Los Angeles Baptist	W/79-57	12/05	Doane College (NE)	W/81-78	01/23	@ Southern Utah State	W/121-101
	UC-Riverside	L/59-66	12/06	@ U. of SO Colorado	L/70-71 OT	01/26	U. Southern Colorado	W/94-68
	Occidental	W/77-59	12/11	Texas Wesleyan	W/101-88	1	The Master's	W/115-61
	Lubbock Christian	W/74-48	12/12	Mesa College (CO)	W/76-60	1	@ Western Washington	L/88-99 OT
01/12	@ Westmont College	L/73-89	12/13	U. of SO Colorado	W/61-57	1	@ U. of Puget Sound (WA)	L/85-102
01/19	· ·	W/68-51	12/19	Occidental	W/114-82		@ Seattle Pacific	W/90-86 OT
01/29	· ·	L/66-70	12/20	Fort Lewis	L/82-98	02/13	,	L/86-100
	@ CS-Los Angeles	L/74-83	1	Millikin University (IL)	W/84-76	02/15	Southern Utah State	W/113-92
	@ Point Loma	L/68-77	1	, , ,	W/96-84		Christian Heritage	W/106-96
	@ New Mexico Highlands	L/65-70	12/29	@ Mesa	W/97-71	1	@ Hawai'i Pacific @ BYU-Hawai'i	W/102-93 W/93-87
	@ College of Santa Fe	L/74-79 0T	12/30	Bethany (KS)	W/60-52	1	U. Southern Colorado	W/68-62
02/09	@ Western New Mexico	L/63-75	01/02	Olivet Nazarene	W/112-94	1	CO School of Mines	
02/19	Southwestern College (AZ)	W/Forfeit	01/03	CS Dominguez Hills	W/91-82		Hastings College (NE)	W/113-79 W/103-75
02/25	Fort Lewis	W/69-51	01/05	Lubbock Christian	W/71-60	1	Fort Hays State (KS)	
03/04	Southern Utah State	W/73-64	01/06	Central Methodist	W/105-74	1	College of Idaho	W/101-95 W/99-96 OT
03/06	@ Mesa College (CO)	L/78-95	01/08	New Mexico Highlands	W/89-74	1	Waynesburg (PA)	W/108-106
(Won 1	18, Lost 16)		01/10	@ Westmont	W/71-70 OT	1	Auburn UMontgomery (AL)	
			01/12	@ The Master's	W/97-84	1	37, Lost 6 – National Champ	
<u> 1985-</u>	86		01/17	@ Christian Heritage	W/94-74	((((((((((((((((((((or, Lost o – National Ghamp	nons)
11/16	The Master's	W/88-73	01/19	@ Fort Lewis	L/73-96	1988-	-89	
11/18	@ Lubbock Christian	L/75-79	01/24	Southern Utah State	W/105-91	11/20	Ct Thomas (MN)	W/96 64
11/19	@ Wayland Baptist	L/88-94	01/26	@ New Mexico Highlands	W/83-80 OT	11/29	St. Thomas (MN)	W/86-64
11/23	@ CS Dominguez Hills	L/83-85	01/30	Wayland Baptist	W/86-72	12/02 12/03	St. Mary's (TX) Oklahoma City	W/82-80 W/113-96
11/26	Col. of St. Thomas (MN)	W/89-59	02/03	Western New Mexico	W/93-67	1	*	
12/02	@ Southern Utah State	L/73-75	02/14	@ Southern Utah State	L/97-130	12/09	Colorado Christian	W/124-68
12/05	Southern Utah State	W/77-65	02/19	@ Texas Wesleyan	L/83-86	12/10	Emporia State (KS)	W/91-89 W/91-90
12/07	New Mexico Highlands	W/112-87	02/20	University of Dallas (TX)	W/111-85	12/17	U.C. Riverside	W/91-90
12/12	Northern Montana	W/101-71	02/21	, ,	L/81-84	12/20	Seattle Pacific (WA)	W/104-95
12/13	Western New Mexico	W/91-57	03/03	@ Fort Lewis	W/94-87	12/22	Cal Poly Pomona	W/119-93
12/14	Mesa College (CO)	W/93-84	03/05	@ Western State (CO)	L/69-74	12/30	Chapman College (CA)	W/116-94
			1	26 Lost 12)		1 01/02	Wisconsin-Oshkosh	W/92-85

(Won 26, Lost 12)

01/03	Ottawa (KS)	W/65-60	03/15 USC-Spartanburg	W/69-75	02/15 @ Eastern Montana	W 96-79
01/05	@Cal State Dominguez Hills	L/73-81	(Won 25, Lost 10)	11,00.10	02/20 Alaska Fairbanks	W 107-91
	Southern Cal College	W/96-78	(******==*, ==**************************		02/22 Alaska Anchorage	W 101-82
01/07	@Occidental (CA)	W/88-80	1990-91		02/24 Nebraska-Kearney	W 131-104
01/09	@Cal State San Bernardino	L/66-80	11/17 CS Dominguez Hill	s W/79-73	02/29 @ Eastern Montana	W 96-79
01/10	@UC Riverside	L/78-92	11/23 Southern Cal Colle		03/13 * UC Riverside	L 61-74
01/14	@West Coast Christian	W/141-57	11/24 @ Chapman Colle	•	03/14 * Chico State	W 88-87
01/17	@San Francisco State	W/99-81	•	•	⋆NCAA West Regional	VV 00 01
01/19	@Westmont (CA)	W/81-77	11/27 St Thomas (MN) 12/01 Point Loma Nazare	W/76-60 ene W/75-70	(Won 21, Lost 7)	
01/20	@Biola (CA)	L/87-88			(Great Northwest Conference Ch	amnions)
01/27	Biola (CA)	W/103-85	12/07 @ West Texas Sta		(Third place finish at NCAA West	. ,
01/28	The Master's (CA)	W/87-83	12/08 @ Eastern New M		(Time place initial at iterat trees	riogional,
02/04	Christian Heritage (CA)	W/115-90	12/15 @ Westmont Colle	3	1992-93	
02/17	Langston (OK)	W/112-91	12/17 @ CS Dominguez		11/07 University of Bridgeport	W 110-98
02/18	Drury College (MO)	W/100-74	12/28 CS Los Angeles 12/29 Biola	W/83-79	11/27 University of Bridgeport	
02/10	@The Master's (CA)	W/76-75		W/82-66	11/28 Central Oklahoma	W 110-108
02/25	@ Christian Heritage (CA)	W/1073 W/117-72	01/03 Pacific Lutheran	W/78-64	12/01 University of St. Thomas	W 73-71
	CO School of Mines	W/109-82	01/04 @ Point Loma Naz		12/04 vs Missouri-St. Louis	W 76-58
	Denver University (CO)	W/111-88	01/05 Catabwa College	W/66-64	12/05 @ Southern Indiana	L 74-90
	Mesa State (CO)	W/115-95	01/10 @ Oral Roberts	L/79-88	12/08 @ Southern Utah 12/12 @ CS Bakersfield	W 76-74
	Western Montana	L/65-79	01/12 Christian Heritage	W/87-70		L 81-88
	26, Lost 5)	L/03/73	01/17 Alaska Fairbanks	W/87-69	12/28 vs Emporia State (KS)	L 77-81
(11011 2	.0, 2001 0)		01/19 Alaska Anchorage	W/94-86	12/29 vs Humboldt State 12/30 vs Chapman University	W 106.93
1989-	90		01/22 @ Sacramento Sta 01/26 @ Eastern Montar		12/30 vs Chapman University 01/01 Winona State	W 106-83 W 124-98
11/17	CC Los Angolos	L/78-90	01/31 @ Seattle Pacific	L/55-80	01/02 UC Riverside	W 124-96 W 105-65
11/18	CS Los Angeles Mesa State (CO)	W/98-78	02/02 Chaminade	W/85-84	01/14 @ Seattle Pacific	L 75-77
11/25	Mid America Nazarene	W/94-74	02/04 Western New Mex		01/16 @ Hawai'i-Hilo	W 74-73
11/28	College St. Thomas (MN)	L/47-67	02/09 @ Western New N		01/18 @ Chaminade	L 94-102
12/01	Oklahoma City	W/102-97	02/14 @ Alaska Anchora		01/21 Alaska Anchorage	W 92-88
12/02	Emporia State (KS)	L/71-90	02/16 @ Alaska Fairbank	•	01/23 Alaska Fairbanks	W 110-73
12/04	@ Drury College (MO)	L/64-65	02/19 Sacramento State	W/76-64	01/26 Pacific Christian	W 132-89
12/08	Occidental (CA)	W/84-49	02/23 Seattle Pacific	W/50-44	01/30 @ Eastern Montana	W 83-77
12/09	Fresno Pacific (CA)	W/61-59	02/28 Eastern Montana	W/79-61	02/06 @ West Texas State	L 70-79
12/16	@ Western New Mexico	L/64-72	03/02 Western New Mex		02/11 Seattle Pacific	W 107-102
12/19	CS Dominguez Hills	W/107-78	(Won 19, Lost 11)	2/10/1001	02/13 Hawai'i-Hilo	L 82-84
12/22	Westmont College (CA)	L/81-88	(11011 10, 2001 11)		02/15 Chaminade	L 79-80
	UC Riverside	W/71-64	1991-92		02/18 @ Alaska Fairbanks	W 101-97 20T
12/29	Sonoma State (CA)	W/92-75	11/23 Metropolitan State	W 81-74	02/20 @ Alaska Anchorage	L 74-76
12/30	Chico State (CA)	W/95-93	11/26 @ BYU-Hawai'i	L 82-100	02/23 West Texas State	W 94-84
01/03	@ Cal Poly Pomona	W/83-74	11/29 @ Hawai'i-Hilo	W 87-82	02/27 Eastern Montana	W 94-61
01/06	East Stroudsburg State (PA)	W/82-76	11/30 vs Rider College (I		03/05 @ Seattle Pacific	W 80-73
01/07	Chaminade (HI)	W/76-58	12/01 @ Chaminade	W 100-76	03/06 @ Alaska Anchorage	L 78-86 OT
01/13	Concordia (NE)	W/73-68	12/03 @ CS Stanislaus	W 106-104 OT	03/12 @ CS Bakersfield	L 68-98
01/16	@ Christian Heritage (CA)	L/89-91	12/14 CS Bakersfield	W 87-70	03/13 @ CS Chico	W 103-98
01/18	@ The Master's (CA)	W/82-81	12/16 @ Point Loma Naz		(Won 20-11, 7-5 Pacific West Co	nference)
01/26	Biola (CA)	W/65-50	12/20 @ Metropolitan St			•
01/27	California Baptist	W/93-61	12/21 Alaska Fairbanks	W 93-79	1993-94	
01/30	Oral Roberts (OK)	L/93-97	12/27 CS Dominguez Hill		11/26 CS San Bernardino	L 58-81
02/03	@ Point Loma (CA)	W/60-52	12/28 CS Los Angeles	W 86-68	11/27 Southern Colorado	W 93-73
02/10	@ Biola (CA)	W/69-67	12/31 CS Stanislaus	W 89-78	11/30 BYU-Hawai'i	L 77-81
02/16	Christian Heritage (CA)	L/87-89	01/03 Missouri-Rolla	W 92-74	12/03 vs Western State (CO)	W 104-100
02/17	Langston (OK)	W/107-73	01/04 SIU-Edwardsville	W 95-86	12/04 @ Southern Colorado	L 86-95
02/20	Rockhurst College (MO)	W/89-73	01/16 Seattle Pacific	W 82-77	12/16 Minnesota Duluth	W 79-72
02/23	The Master's (CA)	W/108-71	01/18 Chaminade	W 100-82	12/21 @ CS Dominguez Hills	L 56-74
03/03	Regis College (CO)	W/74-72	01/23 @ Alaska Anchora		12/22 @ CS San Bernardino	L 78-80
03/04	Mesa State (CO)	W/121-95	01/25 @ Alaska Fairbanl	•	12/27 South Dakota	W 98-92 OT
03/05	CO School of Mines	W/99-76	01/30 Eastern Montana	W 90-69	12/30 Drury	W 85-81
03/14	Briar Cliff (IA)	W/73-66	02/08 @ Nebraska-Kear	ney @ 104-100 OT	12/31 Western State (CO)	W 108-73
					I	

01/06	Chaminade	W 115-73
01/08	Hawai'i-Hilo	W 92-86
01/14	@ Alaska Anchorage	L 75-100
01/15	@ Alaska Fairbanks	L 87-102
01/18	Western New Mexico	L 68-92
01/22	@ Eastern Montana	L 90-100
01/29	@ Seattle Pacific	L 55-76
02/04	@ Chaminade	L 89-101
02/05	@ Hawai'i-Hilo	L 73-82
02/10	Alaska Fairbanks	W 98-89
02/12	Alaska Anchorage	W 90-78
02/15	@ CS Northridge	L 84-95
02/19	Eastern Montana	W 87-66
02/22	@ Western New Mexico	L 69-86
02/26	Seattle Pacific	W 89-67
03/04	◆ vs Seattle Pacific	W 67-65
03/05	♣ @ Alaska Anchorage	W 72-67
03/08	⋆ vs San Francisco State	L 79-84 OT
D '('	W 10 (T 1	

- ♣Pacific West Conference Tournament
- ⋆NCAA West Regional

(Won 14, Lost 15, 6-6 Pacific West Conference) (PacWest Tournament Champions)



1994-95

11/18	Missouri-St. Louis	W 74-69
11/19	Jacksonville State	L 73-102
11/24	vs Southern Colorado	L 78-88
11/25	vs Montana State-Billings	L 84-108
11/26	vs Colorado Christian	L 78-89
12/02	vs Jacksonville State	L 79-85
12/03	vs West Georgia	W 79-75
12/10	Laverne	W 93-75
12/14	at Southern Colorado	W 75-72
12/16	@ Metro State	W 87-71
12/17	vs Missouri Western State	L 84-118
01/07	Pacific Christian	W 108-92
01/13	@ CS Los Angeles	W 72-71

01/14	@ CS Bakersfield	L 59-68		
01/19	Cal Poly Pomona	W 84-66		
01/21	CS Dominguez Hills	W 86-74		
01/26	CS San Bernardino	L 81-89		
01/28	UC Riverside	W 90-86		
01/30	@ CS Northridge	W 88-82		
02/04	CS Bakersfield	W 83-75		
02/10	@ Cal Poly Pomona	W 80-71		
02/11	@ CS Dominguez Hills	W 69-52		
02/17	@ CS San Bernardino	L 90-108		
02/18	@ UC Riverside	L 69-76		
02/25	CS Los Angeles	W 77-75		
03/03	◆ CS Bakersfield	W 86-78		
03/04		W 72-62		
03/07	⋆ UC Davis	L 88-92		
◆California Collegiate Athletic Association Tournament				

⋆NCAA West Regional

(Won 17, Lost 11, 8-4 CCAA)

1995-96

11/17	Tarleton State	W 89-71
11/18	North Dakota	W 85-71
11/20	Colorado Christian	W 106-68
11/24	Central Arkansas	W 95-87
11/25	Concordia (CA)	W 76-69
12/09	Black Hills State	W 69-67
12/15	CS Stanislaus	W 87-68
12/16	Clarke	W 106-59
12/20	vs Central Oklahoma	W 102-76
12/21	vs Washburn	L 79-80
12/28	Southwestern (KS)	W 104-73
01/06	The Master's	W 78-69
01/09	@ CS Northridge	W 78-67
01/11	Pacific Christian	W 106-54
01/13	Indiana-Purdue-IN	W 92-83
01/18	CS Los Angeles	W 77-55
01/20	CS Bakersfield	W 68-66
01/25	@ Cal Poly Pomona	W 78-76
01/27	@ CS Dominguez Hills	W 84-74
02/01	@ CS San Bernardino	W 93-88
02/03	@ UC Riverside	L 69-77
02/10	@ CS Bakersfield	W 59-57
02/15	Cal Poly Pomona	L 73-85
02/17	CS Dominguez Hills	L 80-86
02/22	CS San Bernardino	L 97-99
02/24	UC Riverside	W 86-78
03/02	@ CS Los Angeles	W 79-71
03/07	⋆ Alaska Anchorage	W 105-96
03/08	⋆ CS Bakersfield	L 65-71
⋆NCAA	West Regional	
(Won 2	23, Lost 6, 8-4 CCAA)	

1996-97

1/19	Arizona College of Bible	W 144-46
1/22	Western State (CO)	W 84-62
1/23	Southern Colorado	W 76-67
1/29	vs Fort Lewis	W 101-71
1/30	vs Southern Colorado	L 77-94

12/03	St. Thomas (MN)	W 81-55
12/07	, ,	W 79-54
	vs Moorhead St. (MN)	W 84-49
	vs North Dakota	I 71-78
12/27		W 75-59
,		
12/28	UC Davis	W 79-67
12/31		W 84-54
01/04	St. Ambrose (IA)	W 75-59
01/10	Christian Heritage	W 63-47
01/16	CS San Bernardino	W 80-67
01/18	UC Riverside	W 78-67
01/23	@ CS Los Angeles	W 70-55
01/25	@ CS Bakersfield	L 55-57
01/30	@ Cal Poly Pomona	W 73-72
02/01	@ CS Dominguez Hills	W 63-56
02/08	@ UC Riverside	W 64-60
02/13	CS Los Angeles	L 61-63
02/15	CS Bakersfield	W 66-56
02/20	Cal Poly Pomona	L 51-54
02/22	CS Dominguez Hills	W 63-55
02/25	The Master's	W 77-71
03/01	@ CS San Bernardino	W 77-69
030/6	⋆ UC Davis	W 78-66
03/07	⋆ CS Bakersfield	L 70-80
⋆NCA/	A West Regional	
(Won	23, Lost 6, 9-3 CCAA)	

1997-98

11/21	Albertson (ID)	W 75-64
11/22	The Master's	W 61-50
11/28	South Dakota State	L 56-66
11/29	Nebraska-Omaha	W 88-84 OT
12/05	vs North Dakota	W 76-72
12/06	@ UC Davis	L 67-73
12/12	Western Oregon	W 97-74
12/17	vs Missouri Western State	L 62-86
12/18	vs Tarleton State	W 87-85
12/19	Indiana-Purdue-IN	W 87-85
12/21	Western New Mexico	W 94-58
12/29	Western New Mexico	W 100-78
12/30	CS Hayward	W 94-65
01/03	@ Westmont	W 70-69 OT
01/15	CS San Bernardino	W 76-63
01/17	CS Bakersfield	L 70-81
01/22	@ Cal Poly Pomona	W 84-77
01/24	@ CS Dominguez Hills	L 60-70
01/29	@ CS Los Angeles	L 78-81
01/31	@ UC Riverside	L 68-70
02/07	@ CS Bakersfield	W 69-68
02/12	Cal Poly Pomona	L 69-78
02/14	CS Dominguez Hills	W 71-58
02/19	CS Los Angeles	W 67-47
02/21	UC Riverside	W 69-59
02/28	@ CS San Bernardino	L 62-79
03/05	⋆ CS Los Angeles	L 53-58
⋆ NCAA	West Regional	



(Won 17, Lost 10, 6-6 CCAA)

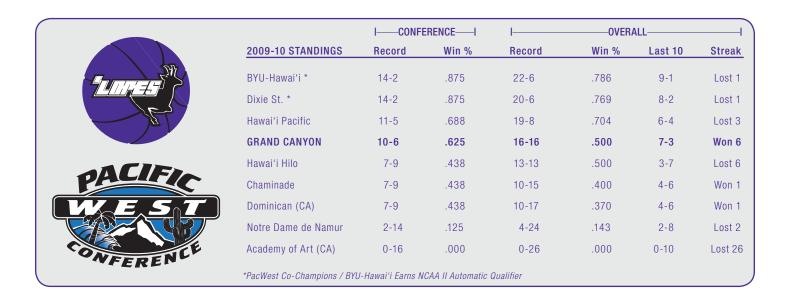
1998-	99		02/25 @ CS Bakersfield	L 54-81	02/23 @ CS San Bernardino	L 73-97
11/20	Christian Heritage	W 83-67 OT	02/26 @ CS Stanislaus	L 85-98	03/01 Chico State	W 108-105 OT
11/21	Regis	W 71-68	(Won 15, Lost 14, 11-11 CCAA)		03/02 UC Davis	W 99-93
12/04	CS Dominguez Hills	W 62-61	0000 04		(Won 10, Lost 17, 8-14 CCAA)	
12/05	CS Los Angeles	L 55-61	2000-01		2000 02	
12/12	@ CS San Bernardino	W 68-65	11/17 Fresno Pacific	L 74-78	2002-03	
12/13	@ UC Riverside	L 58-80	11/18 St. Xavier	L 74-91	11/22 St. Xavier	L 69-75
12/19	Chico State	W 76-65	12/08 @ Chico State	L 65-73	11/23 U. of St. Thomas (MN)	L 70-79
12/21	UC Davis	L 63-67	12/09 @ UC Davis	L 53-77	12/04 @ UC San Diego	L 69-82
12/28	New Hampshire	L 73-78	12/15 Sonoma State	W 70-66	12/07 UC San Diego	W 87-70
12/29	Western New Mexico	W 81-52	12/16 San Francisco State	W 80-71	12/17 Seattle University	W 78-77
12/31	Alaska Anchorage	W 74-64	12/29 Transylvania University	L 79-83 OT	12/28 Caldwell College	W 65-63
01/08	San Francisco State	W 68-35	12/30 University of Findlay	L 77-84	12/30 Concordia (CA)	L 69-74
01/09	Sonoma State	W 82-60	01/05 @ CS Stanislaus	L 67-80	01/03 CS Bakersfield	W 72-70
01/15	@ CS Bakersfield	L 57-85	01/06 @ CS Bakersfield	L 62-67	01/04 CS Stanislaus	W 70-62
01/16	@ CS Stanislaus	L 76-79	01/12 @ CS San Bernardino	L 59-79	01/10 @ CS Los Angeles	W 66-65
01/20	Cal Poly Pomona	W 108-60	01/13 @ Cal Poly Pomona 01/19 CS Dominguez Hills	L 56-80	01/11 @ CS Dominguez Hills	L 71-73 L 56-86
01/23	,	L 61-74	01/20 CS Los Angeles	W 88-50 L 55-70	01/17 Cal Poly Pomona 01/18 CS San Bernardino	L 30-00 L 48-74
01/29	@ CS Dominguez Hills	W 72-66	01/20 UC San Diego	W 84-75	01/24 UC Davis	L 68-79
01/30	9	L 65-67	01/24 OC San Diego	W 74-66	01/25 Chico State	W 74-71
	UC Riverside	L 66-73	02/02 UC Davis	L 78-87 OT	01/31 @ San Francisco State	L 71-75
	CS San Bernardino	L 63-67	02/03 Chico State	L 83-84 OT	02/01 @ Sonoma State	L 80-85 OT
	@ UC Davis	L 49-71	02/09 @ San Francisco State	W 79-60	02/07 @ CS Stanislaus	L 55-63
02/13		W 62-54	02/10 @ Sonoma State	L 60-67	02/08 @ CS Bakersfield	L 63-76
02/19 02/20		W 84-70 W 69-65	02/16 CS Bakersfield	L 67-75	02/14 CS Dominguez Hills	W 56-54
	CS Bakersfield	W 77-68	02/17 CS Stanislaus	W 69-67	02/15 CS Los Angeles	W 58-54
	CS Stanislaus	W 87-80	02/23 @ CS Los Angeles	L 59-69	02/21 @ CS San Bernardino	L 58-86
	16, Lost 11, 12-10 CCAA)	W 07-00	02/24 @ CS Dominguez Hills	W 85-76	02/22 @Cal Poly Pomona	L 56-63
(11011	10, 2001 11, 12 10 00AA)		03/02 Cal Poly Pomona	W 68-64	02/28 @ Chico State	L 79-94
1999-	00		03/03 CS San Bernardino	L 55-79	03/01 @ UC Davis	L 64-67
11/19	@ Alaska Anchorage	L 61-90	(Won 9, Lost 17, 9-13 CCAA)		03/07 Sonoma State	L 75-83
11/20	@ Alaska Anchorage	L 49-64	2001 00		03/08 San Francisco State	L 80-86
11/26	St. Xavier	L 68-75	2001-02		(Won 9, Lost 18, 7-15 CCAA)	
11/27	St. Martin's	W 83-68	11/23 Fort Lewis	W 75-65	2003-04	
12/03	@ CS Los Angeles	L 74-75	11/24 Central Arkansas	W 74-72	2003-04	
12/04	@ CS Dominguez Hills	L 65-74	12/07 Sonoma State	L 84-92	11/28 Westmont College	
12/11	CS San Bernardino				ľ	W 70-50
	GO GAIT DEFTIAI UITO	L 61-62	12/08 San Francisco State	W 85-80 OT	11/29 Fort Lewis	L 58-59
12/13	UC Riverside	L 61-62 W 66-60	12/14 CS Stanislaus	W 85-80 OT L 63-64	11/29 Fort Lewis 12/04 UC San Diego	L 58-59 L 78-82
12/13 12/18			12/14 CS Stanislaus 12/15 CS Bakersfield	W 85-80 OT L 63-64 L 57-81	11/29 Fort Lewis 12/04 UC San Diego 12/11 Northwest Nazarene	L 58-59 L 78-82 L 57-60
	UC Riverside	W 66-60	12/14 CS Stanislaus 12/15 CS Bakersfield 12/27 Ferris State (MI)	W 85-80 0T L 63-64 L 57-81 L 69-71	11/29 Fort Lewis 12/04 UC San Diego 12/11 Northwest Nazarene 12/13 @ UC San Diego	L 58-59 L 78-82 L 57-60 W 62-56
12/18 12/19 12/29	UC Riverside @ Chico State @ UC Davis Briar Cliff	W 66-60 W 89-81 OT W 58-51 W 66-61	12/14 CS Stanislaus 12/15 CS Bakersfield 12/27 Ferris State (MI) 12/28 Mesa State (CO)	W 85-80 0T L 63-64 L 57-81 L 69-71 L 75-82	11/29 Fort Lewis 12/04 UC San Diego 12/11 Northwest Nazarene 12/13 @ UC San Diego 12/28 St. Anselm (NY)	L 58-59 L 78-82 L 57-60 W 62-56 L 71-83
12/18 12/19 12/29 12/30	UC Riverside @ Chico State @ UC Davis Briar Cliff Husson	W 66-60 W 89-81 OT W 58-51 W 66-61 W 65-61	12/14 CS Stanislaus 12/15 CS Bakersfield 12/27 Ferris State (MI) 12/28 Mesa State (CO) 12/31 Walsh	W 85-80 OT L 63-64 L 57-81 L 69-71 L 75-82 L 78-89	11/29 Fort Lewis 12/04 UC San Diego 12/11 Northwest Nazarene 12/13 @ UC San Diego 12/28 St. Anselm (NY) 12/30 Wayne State (NE)	L 58-59 L 78-82 L 57-60 W 62-56 L 71-83 L 63-79
12/18 12/19 12/29 12/30 12/31	UC Riverside @ Chico State @ UC Davis Briar Cliff Husson Assumption	W 66-60 W 89-81 OT W 58-51 W 66-61 W 65-61 W 64-54	12/14 CS Stanislaus 12/15 CS Bakersfield 12/27 Ferris State (MI) 12/28 Mesa State (CO) 12/31 Walsh 01/04 @ CS Dominguez Hills	W 85-80 OT L 63-64 L 57-81 L 69-71 L 75-82 L 78-89 W 72-66	11/29 Fort Lewis 12/04 UC San Diego 12/11 Northwest Nazarene 12/13 @ UC San Diego 12/28 St. Anselm (NY) 12/30 Wayne State (NE) 01/02 @ CS Dominguez Hills	L 58-59 L 78-82 L 57-60 W 62-56 L 71-83 L 63-79 L 58-78
12/18 12/19 12/29 12/30 12/31 01/07	UC Riverside @ Chico State @ UC Davis Briar Cliff Husson Assumption @ Sonoma State	W 66-60 W 89-81 0T W 58-51 W 66-61 W 65-61 W 64-54 W 91-76	12/14 CS Stanislaus 12/15 CS Bakersfield 12/27 Ferris State (MI) 12/28 Mesa State (CO) 12/31 Walsh 01/04 @ CS Dominguez Hills 01/05 @ CS Los Angeles	W 85-80 OT L 63-64 L 57-81 L 69-71 L 75-82 L 78-89 W 72-66 L 57-63	11/29 Fort Lewis 12/04 UC San Diego 12/11 Northwest Nazarene 12/13 @ UC San Diego 12/28 St. Anselm (NY) 12/30 Wayne State (NE) 01/02 @ CS Dominguez Hills 01/03 @ CS Los Angeles	L 58-59 L 78-82 L 57-60 W 62-56 L 71-83 L 63-79 L 58-78 L 43-61
12/18 12/19 12/29 12/30 12/31 01/07 01/08	UC Riverside @ Chico State @ UC Davis Briar Cliff Husson Assumption @ Sonoma State @ San Francisco State	W 66-60 W 89-81 0T W 58-51 W 66-61 W 65-61 W 64-54 W 91-76 W 77-57	12/14 CS Stanislaus 12/15 CS Bakersfield 12/27 Ferris State (MI) 12/28 Mesa State (CO) 12/31 Walsh 01/04 @ CS Dominguez Hills 01/05 @ CS Los Angeles 01/11 CS San Bernardino	W 85-80 OT L 63-64 L 57-81 L 69-71 L 75-82 L 78-89 W 72-66 L 57-63 L 65-68	11/29 Fort Lewis 12/04 UC San Diego 12/11 Northwest Nazarene 12/13 @ UC San Diego 12/28 St. Anselm (NY) 12/30 Wayne State (NE) 01/02 @ CS Dominguez Hills 01/03 @ CS Los Angeles 01/09 CS San Bernardino	L 58-59 L 78-82 L 57-60 W 62-56 L 71-83 L 63-79 L 58-78 L 43-61 L 66-88
12/18 12/19 12/29 12/30 12/31 01/07 01/08 01/14	UC Riverside @ Chico State @ UC Davis Briar Cliff Husson Assumption @ Sonoma State @ San Francisco State CS Stanislaus	W 66-60 W 89-81 0T W 58-51 W 66-61 W 65-61 W 64-54 W 91-76 W 77-57	12/14 CS Stanislaus 12/15 CS Bakersfield 12/27 Ferris State (MI) 12/28 Mesa State (CO) 12/31 Walsh 01/04 @ CS Dominguez Hills 01/05 @ CS Los Angeles 01/11 CS San Bernardino 01/12 Cal Poly Pomona	W 85-80 OT L 63-64 L 57-81 L 69-71 L 75-82 L 78-89 W 72-66 L 57-63 L 65-68 L 66-93	11/29 Fort Lewis 12/04 UC San Diego 12/11 Northwest Nazarene 12/13 @ UC San Diego 12/28 St. Anselm (NY) 12/30 Wayne State (NE) 01/02 @ CS Dominguez Hills 01/03 @ CS Los Angeles 01/09 CS San Bernardino 01/10 Cal Poly Pomona	L 58-59 L 78-82 L 57-60 W 62-56 L 71-83 L 63-79 L 58-78 L 43-61 L 66-88 L 55-74
12/18 12/19 12/29 12/30 12/31 01/07 01/08 01/14 01/15	UC Riverside @ Chico State @ UC Davis Briar Cliff Husson Assumption @ Sonoma State @ San Francisco State CS Stanislaus CS Bakersfield	W 66-60 W 89-81 OT W 58-51 W 66-61 W 65-61 W 64-54 W 91-76 W 77-57 W 75-65 W 70-62 OT	12/14 CS Stanislaus 12/15 CS Bakersfield 12/27 Ferris State (MI) 12/28 Mesa State (CO) 12/31 Walsh 01/04 @ CS Dominguez Hills 01/05 @ CS Los Angeles 01/11 CS San Bernardino 01/12 Cal Poly Pomona 01/18 @ UC Davis	W 85-80 OT L 63-64 L 57-81 L 69-71 L 75-82 L 78-89 W 72-66 L 57-63 L 65-68 L 66-93 L 70-81	11/29 Fort Lewis 12/04 UC San Diego 12/11 Northwest Nazarene 12/13 @ UC San Diego 12/28 St. Anselm (NY) 12/30 Wayne State (NE) 01/02 @ CS Dominguez Hills 01/03 @ CS Los Angeles 01/09 CS San Bernardino 01/10 Cal Poly Pomona 01/16 Chico State	L 58-59 L 78-82 L 57-60 W 62-56 L 71-83 L 63-79 L 58-78 L 43-61 L 66-88 L 55-74 L 72-87
12/18 12/19 12/29 12/30 12/31 01/07 01/08 01/14 01/15 01/19	UC Riverside @ Chico State @ UC Davis Briar Cliff Husson Assumption @ Sonoma State @ San Francisco State CS Stanislaus CS Bakersfield @ Cal Poly Pomona	W 66-60 W 89-81 OT W 58-51 W 66-61 W 65-61 W 64-54 W 91-76 W 77-57 W 75-65 W 70-62 OT L 76-87	12/14 CS Stanislaus 12/15 CS Bakersfield 12/27 Ferris State (MI) 12/28 Mesa State (CO) 12/31 Walsh 01/04 @ CS Dominguez Hills 01/05 @ CS Los Angeles 01/11 CS San Bernardino 01/12 Cal Poly Pomona	W 85-80 OT L 63-64 L 57-81 L 69-71 L 75-82 L 78-89 W 72-66 L 57-63 L 65-68 L 66-93	11/29 Fort Lewis 12/04 UC San Diego 12/11 Northwest Nazarene 12/13 @ UC San Diego 12/28 St. Anselm (NY) 12/30 Wayne State (NE) 01/02 @ CS Dominguez Hills 01/03 @ CS Los Angeles 01/09 CS San Bernardino 01/10 Cal Poly Pomona	L 58-59 L 78-82 L 57-60 W 62-56 L 71-83 L 63-79 L 58-78 L 43-61 L 66-88 L 55-74
12/18 12/19 12/29 12/30 12/31 01/07 01/08 01/14 01/15 01/19	UC Riverside @ Chico State @ UC Davis Briar Cliff Husson Assumption @ Sonoma State @ San Francisco State CS Stanislaus CS Bakersfield @ Cal Poly Pomona Cal Poly Pomona	W 66-60 W 89-81 OT W 58-51 W 66-61 W 65-61 W 64-54 W 91-76 W 77-57 W 75-65 W 70-62 OT L 76-87 W 73-71 OT	12/14 CS Stanislaus 12/15 CS Bakersfield 12/27 Ferris State (MI) 12/28 Mesa State (CO) 12/31 Walsh 01/04 @ CS Dominguez Hills 01/05 @ CS Los Angeles 01/11 CS San Bernardino 01/12 Cal Poly Pomona 01/18 @ UC Davis 01/19 @ Chico State	W 85-80 OT L 63-64 L 57-81 L 69-71 L 75-82 L 78-89 W 72-66 L 57-63 L 65-68 L 66-93 L 70-81	11/29 Fort Lewis 12/04 UC San Diego 12/11 Northwest Nazarene 12/13 @ UC San Diego 12/28 St. Anselm (NY) 12/30 Wayne State (NE) 01/02 @ CS Dominguez Hills 01/03 @ CS Los Angeles 01/09 CS San Bernardino 01/10 Cal Poly Pomona 01/16 Chico State 01/17 UC Davis	L 58-59 L 78-82 L 57-60 W 62-56 L 71-83 L 63-79 L 58-78 L 43-61 L 66-88 L 55-74 L 72-87 L 48-66
12/18 12/19 12/29 12/30 12/31 01/07 01/08 01/14 01/15 01/19 01/22 01/28	UC Riverside @ Chico State @ UC Davis Briar Cliff Husson Assumption @ Sonoma State @ San Francisco State CS Stanislaus CS Bakersfield @ Cal Poly Pomona Cal Poly Pomona CS Dominguez Hills	W 66-60 W 89-81 OT W 58-51 W 66-61 W 65-61 W 64-54 W 91-76 W 77-57 W 75-65 W 70-62 OT L 76-87 W 73-71 OT W 71-55	12/14 CS Stanislaus 12/15 CS Bakersfield 12/27 Ferris State (MI) 12/28 Mesa State (CO) 12/31 Walsh 01/04 @ CS Dominguez Hills 01/05 @ CS Los Angeles 01/11 CS San Bernardino 01/12 Cal Poly Pomona 01/18 @ UC Davis 01/19 @ Chico State 01/23 @ UC San Diego	W 85-80 OT L 63-64 L 57-81 L 69-71 L 75-82 L 78-89 W 72-66 L 57-63 L 65-68 L 66-93 L 70-81 W 85-77 W 78-73	11/29 Fort Lewis 12/04 UC San Diego 12/11 Northwest Nazarene 12/13 @ UC San Diego 12/28 St. Anselm (NY) 12/30 Wayne State (NE) 01/02 @ CS Dominguez Hills 01/03 @ CS Los Angeles 01/09 CS San Bernardino 01/10 Cal Poly Pomona 01/16 Chico State 01/17 UC Davis 01/23 @ CS Bakersfield	L 58-59 L 78-82 L 57-60 W 62-56 L 71-83 L 63-79 L 58-78 L 43-61 L 66-88 L 55-74 L 72-87 L 48-66 L 59-79
12/18 12/19 12/29 12/30 12/31 01/07 01/08 01/14 01/15 01/19 01/22 01/28 01/29	UC Riverside @ Chico State @ UC Davis Briar Cliff Husson Assumption @ Sonoma State @ San Francisco State CS Stanislaus CS Bakersfield @ Cal Poly Pomona Cal Poly Pomona CS Dominguez Hills CS Los Angeles	W 66-60 W 89-81 OT W 58-51 W 66-61 W 65-61 W 64-54 W 91-76 W 77-57 W 75-65 W 70-62 OT L 76-87 W 73-71 OT W 71-55 L 71-73	12/14 CS Stanislaus 12/15 CS Bakersfield 12/27 Ferris State (MI) 12/28 Mesa State (CO) 12/31 Walsh 01/04 @ CS Dominguez Hills 01/05 @ CS Los Angeles 01/11 CS San Bernardino 01/12 Cal Poly Pomona 01/18 @ UC Davis 01/19 @ Chico State 01/23 @ UC San Diego 01/26 UC San Diego	W 85-80 OT L 63-64 L 57-81 L 69-71 L 75-82 L 78-89 W 72-66 L 57-63 L 65-68 L 66-93 L 70-81 W 85-77 W 78-73 L 72-76	11/29 Fort Lewis 12/04 UC San Diego 12/11 Northwest Nazarene 12/13 @ UC San Diego 12/28 St. Anselm (NY) 12/30 Wayne State (NE) 01/02 @ CS Dominguez Hills 01/03 @ CS Los Angeles 01/09 CS San Bernardino 01/10 Cal Poly Pomona 01/16 Chico State 01/17 UC Davis 01/23 @ CS Bakersfield 01/24 @ CS Stanislaus	L 58-59 L 78-82 L 57-60 W 62-56 L 71-83 L 63-79 L 58-78 L 43-61 L 66-88 L 55-74 L 72-87 L 48-66 L 59-79 L 69-76
12/18 12/19 12/29 12/30 12/31 01/07 01/08 01/14 01/15 01/19 01/22 01/28 01/29 02/04	UC Riverside @ Chico State @ UC Davis Briar Cliff Husson Assumption @ Sonoma State @ San Francisco State CS Stanislaus CS Bakersfield @ Cal Poly Pomona Cal Poly Pomona CS Dominguez Hills CS Los Angeles @ UC Riverside	W 66-60 W 89-81 OT W 58-51 W 66-61 W 65-61 W 64-54 W 91-76 W 77-57 W 75-65 W 70-62 OT L 76-87 W 73-71 OT W 71-55 L 71-73 L 67-68	12/14 CS Stanislaus 12/15 CS Bakersfield 12/27 Ferris State (MI) 12/28 Mesa State (CO) 12/31 Walsh 01/04 @ CS Dominguez Hills 01/05 @ CS Los Angeles 01/11 CS San Bernardino 01/12 Cal Poly Pomona 01/18 @ UC Davis 01/19 @ Chico State 01/23 @ UC San Diego 01/26 UC San Diego 02/01 @ Sonoma State	W 85-80 OT L 63-64 L 57-81 L 69-71 L 75-82 L 78-89 W 72-66 L 57-63 L 65-68 L 66-93 L 70-81 W 85-77 W 78-73 L 72-76 W 76-72	11/29 Fort Lewis 12/04 UC San Diego 12/11 Northwest Nazarene 12/13 @ UC San Diego 12/28 St. Anselm (NY) 12/30 Wayne State (NE) 01/02 @ CS Dominguez Hills 01/03 @ CS Los Angeles 01/09 CS San Bernardino 01/10 Cal Poly Pomona 01/16 Chico State 01/17 UC Davis 01/23 @ CS Bakersfield 01/24 @ CS Stanislaus 01/30 San Francisco State	L 58-59 L 78-82 L 57-60 W 62-56 L 71-83 L 63-79 L 58-78 L 43-61 L 66-88 L 55-74 L 72-87 L 48-66 L 59-79 L 69-76 W 61-59
12/18 12/19 12/29 12/30 12/31 01/07 01/08 01/14 01/15 01/19 01/22 01/28 01/29 02/04	UC Riverside @ Chico State @ UC Davis Briar Cliff Husson Assumption @ Sonoma State @ San Francisco State CS Stanislaus CS Bakersfield @ Cal Poly Pomona Cal Poly Pomona CS Dominguez Hills CS Los Angeles @ UC Riverside @ CS San Bernardino	W 66-60 W 89-81 OT W 58-51 W 66-61 W 65-61 W 64-54 W 91-76 W 77-57 W 75-65 W 70-62 OT L 76-87 W 73-71 OT W 71-55 L 71-73 L 67-68 L 69-88	12/14 CS Stanislaus 12/15 CS Bakersfield 12/27 Ferris State (MI) 12/28 Mesa State (CO) 12/31 Walsh 01/04 @ CS Dominguez Hills 01/05 @ CS Los Angeles 01/11 CS San Bernardino 01/12 Cal Poly Pomona 01/18 @ UC Davis 01/19 @ Chico State 01/23 @ UC San Diego 01/26 UC San Diego 02/01 @ Sonoma State 02/02 @ San Francisco State	W 85-80 OT L 63-64 L 57-81 L 69-71 L 75-82 L 78-89 W 72-66 L 57-63 L 65-68 L 66-93 L 70-81 W 85-77 W 78-73 L 72-76 W 76-72 L 73-80	11/29 Fort Lewis 12/04 UC San Diego 12/11 Northwest Nazarene 12/13 @ UC San Diego 12/28 St. Anselm (NY) 12/30 Wayne State (NE) 01/02 @ CS Dominguez Hills 01/03 @ CS Los Angeles 01/09 CS San Bernardino 01/10 Cal Poly Pomona 01/16 Chico State 01/17 UC Davis 01/23 @ CS Bakersfield 01/24 @ CS Stanislaus 01/30 San Francisco State 01/31 Sonoma State	L 58-59 L 78-82 L 57-60 W 62-56 L 71-83 L 63-79 L 58-78 L 43-61 L 66-88 L 55-74 L 72-87 L 48-66 L 59-79 L 69-76 W 61-59 L 52-60
12/18 12/19 12/29 12/30 12/31 01/07 01/08 01/14 01/15 01/19 01/22 01/28 01/29 02/04 02/05 02/11	UC Riverside @ Chico State @ UC Davis Briar Cliff Husson Assumption @ Sonoma State @ San Francisco State CS Stanislaus CS Bakersfield @ Cal Poly Pomona Cal Poly Pomona CS Dominguez Hills CS Los Angeles @ UC Riverside @ CS San Bernardino UC Davis	W 66-60 W 89-81 OT W 58-51 W 66-61 W 65-61 W 64-54 W 91-76 W 77-57 W 75-65 W 70-62 OT L 76-87 W 73-71 OT W 71-55 L 71-73 L 67-68 L 69-88 L 69-76	12/14 CS Stanislaus 12/15 CS Bakersfield 12/27 Ferris State (MI) 12/28 Mesa State (CO) 12/31 Walsh 01/04 @ CS Dominguez Hills 01/05 @ CS Los Angeles 01/11 CS San Bernardino 01/12 Cal Poly Pomona 01/18 @ UC Davis 01/19 @ Chico State 01/23 @ UC San Diego 01/26 UC San Diego 02/01 @ Sonoma State 02/02 @ San Francisco State 02/08 @ CS Bakersfield	W 85-80 OT L 63-64 L 57-81 L 69-71 L 75-82 L 78-89 W 72-66 L 57-63 L 65-68 L 66-93 L 70-81 W 85-77 W 78-73 L 72-76 W 76-72 L 73-80 L 65-77	11/29 Fort Lewis 12/04 UC San Diego 12/11 Northwest Nazarene 12/13 @ UC San Diego 12/28 St. Anselm (NY) 12/30 Wayne State (NE) 01/02 @ CS Dominguez Hills 01/03 @ CS Los Angeles 01/09 CS San Bernardino 01/10 Cal Poly Pomona 01/16 Chico State 01/17 UC Davis 01/23 @ CS Bakersfield 01/24 @ CS Stanislaus 01/30 San Francisco State 01/31 Sonoma State 02/06 @ Sonoma State	L 58-59 L 78-82 L 57-60 W 62-56 L 71-83 L 63-79 L 58-78 L 43-61 L 66-88 L 55-74 L 72-87 L 48-66 L 59-79 L 69-76 W 61-59 L 52-60 L 59-68
12/18 12/19 12/29 12/30 12/31 01/07 01/08 01/14 01/15 01/19 01/22 01/28 01/29 02/04 02/05 02/11	UC Riverside @ Chico State @ UC Davis Briar Cliff Husson Assumption @ Sonoma State @ San Francisco State CS Stanislaus CS Bakersfield @ Cal Poly Pomona Cal Poly Pomona CS Dominguez Hills CS Los Angeles @ UC Riverside @ CS San Bernardino	W 66-60 W 89-81 OT W 58-51 W 66-61 W 65-61 W 64-54 W 91-76 W 77-57 W 75-65 W 70-62 OT L 76-87 W 73-71 OT W 71-55 L 71-73 L 67-68 L 69-88	12/14 CS Stanislaus 12/15 CS Bakersfield 12/27 Ferris State (MI) 12/28 Mesa State (CO) 12/31 Walsh 01/04 @ CS Dominguez Hills 01/05 @ CS Los Angeles 01/11 CS San Bernardino 01/12 Cal Poly Pomona 01/18 @ UC Davis 01/19 @ Chico State 01/23 @ UC San Diego 01/26 UC San Diego 02/01 @ Sonoma State 02/02 @ San Francisco State 02/08 @ CS Bakersfield 02/09 @ CS Stanislaus	W 85-80 OT L 63-64 L 57-81 L 69-71 L 75-82 L 78-89 W 72-66 L 57-63 L 65-68 L 66-93 L 70-81 W 85-77 W 78-73 L 72-76 W 76-72 L 73-80 L 65-77 W 82-81 OT	11/29 Fort Lewis 12/04 UC San Diego 12/11 Northwest Nazarene 12/13 @ UC San Diego 12/28 St. Anselm (NY) 12/30 Wayne State (NE) 01/02 @ CS Dominguez Hills 01/03 @ CS Los Angeles 01/09 CS San Bernardino 01/10 Cal Poly Pomona 01/16 Chico State 01/17 UC Davis 01/23 @ CS Bakersfield 01/24 @ CS Stanislaus 01/30 San Francisco State 01/31 Sonoma State 02/06 @ Sonoma State	L 58-59 L 78-82 L 57-60 W 62-56 L 71-83 L 63-79 L 58-78 L 43-61 L 66-88 L 55-74 L 72-87 L 48-66 L 59-79 L 69-76 W 61-59 L 52-60 L 59-68 L 53-72
12/18 12/19 12/29 12/30 12/31 01/07 01/08 01/14 01/15 01/19 01/22 01/28 01/29 02/04 02/05 02/11 02/12 02/18	UC Riverside @ Chico State @ UC Davis Briar Cliff Husson Assumption @ Sonoma State @ San Francisco State CS Stanislaus CS Bakersfield @ Cal Poly Pomona Cal Poly Pomona CS Dominguez Hills CS Los Angeles @ UC Riverside @ CS San Bernardino UC Davis Chico State	W 66-60 W 89-81 OT W 58-51 W 66-61 W 65-61 W 64-54 W 91-76 W 77-57 W 75-65 W 70-62 OT L 76-87 W 73-71 OT W 71-55 L 71-73 L 67-68 L 69-88 L 69-76 W 80-77	12/14 CS Stanislaus 12/15 CS Bakersfield 12/27 Ferris State (MI) 12/28 Mesa State (CO) 12/31 Walsh 01/04 @ CS Dominguez Hills 01/05 @ CS Los Angeles 01/11 CS San Bernardino 01/12 Cal Poly Pomona 01/18 @ UC Davis 01/19 @ Chico State 01/23 @ UC San Diego 01/26 UC San Diego 02/01 @ Sonoma State 02/02 @ San Francisco State 02/08 @ CS Bakersfield 02/09 @ CS Stanislaus 02/15 CS Los Angeles	W 85-80 OT L 63-64 L 57-81 L 69-71 L 75-82 L 78-89 W 72-66 L 57-63 L 65-68 L 66-93 L 70-81 W 85-77 W 78-73 L 72-76 W 76-72 L 73-80 L 65-77 W 82-81 OT L 74-76 OT	11/29 Fort Lewis 12/04 UC San Diego 12/11 Northwest Nazarene 12/13 @ UC San Diego 12/28 St. Anselm (NY) 12/30 Wayne State (NE) 01/02 @ CS Dominguez Hills 01/03 @ CS Los Angeles 01/09 CS San Bernardino 01/10 Cal Poly Pomona 01/16 Chico State 01/17 UC Davis 01/23 @ CS Bakersfield 01/24 @ CS Stanislaus 01/30 San Francisco State 01/31 Sonoma State 02/06 @ Sonoma State 02/07 @ San Francisco State	L 58-59 L 78-82 L 57-60 W 62-56 L 71-83 L 63-79 L 58-78 L 43-61 L 66-88 L 55-74 L 72-87 L 48-66 L 59-79 L 69-76 W 61-59 L 52-60 L 59-68 L 53-72 L 51-79

02/21	@ Chico State	L 50-93	01/24	@ CS Bakersfield	L 72-76	01/16	@ Chaminade	L 66-70
02/27	CS Los Angeles	L 58-71	01/28	Chaminade	L 92-103	01/18	@ Hawai'i-Hilo	W 77-72
02/28	CS Dominguez Hills	L 70-74	02/02	Western New Mexico	W 100-58	01/19	@ Hawai'i-Hilo	L 82-88
	@ Cal Poly Pomona	L 58-77	02/06	@ Southwestern College (AZ) W 114-57	01/23	Hawai'i-Hilo	W 77-72
03/06	@ CS San Bernardino	L 69-90	02/16	• (L 110-116	01/25	Chaminade	L 73-76
(Won 3	3, Lost 24, 2-22 CCAA)		l	@ Chaminade	L 107-114 OT	01/26	Chaminade	L 63-66
,	, ,		02/20	@ Hawai'i Pacific	L 98-104	01/29	@ UC San Diego	L 52-62
2004-	∙05		l	Notre Dame de Namur	W 110-70	1	Notre Dame de Namur	L 66-77
11/19	@ Alaska Anchorage	W 70-66	02/28	San Francisco State	W 69-60	02/07	Notre Dame de Namur	W 74-67
11/20	vs Caldwell College	W 79-74	l	19, Lost 8, NCAA Independe		02/09	Dixie State College	L 81-86
11/24	@ Chico State	L 70-84			,	02/13	@ Hawai'i Pacific	L 78-85
11/26	@ Simpson University	W 90-60	2006	-07		02/15	@ BYU-Hawai'i	L 78-104
11/27	@ CS Stanislaus	L 64-80	11/15	@ Western New Mexico	L 75-82	02/16	@ BYU-Hawai'i	L 70-74
11/29	@ San Francisco State	W 71-51	11/20	UC San Diego	W 64-62 OT		Southwestern College (AZ)	W 105-66
12/03	@ Fresno State	L 53-63	11/24	vs St. Martin's	W 80-60	02/23	• ,	L 69-81
	vs South Florida	L 52-63	11/24		L 67-77	1	12, Lost 15, 6-12 PacWest)	20001
12/04	CS Stanislaus	L 52-63 W 78-75	12/02	@ Western Washington Western New Mexico	W 79-63	'	,, 0 , doi:000)	
		W 78-75 W 79-61	12/02	@ Dallas Baptist	W 79-63 W 78-64	2008-	-09	
12/14	Central Washington		l			11/15	@ Wastern New Mayica	1 70 00
12/15	Central Washington	L 80-97	12/16	@ CS San Bernardino	L 60-104	11/15	@ Western New Mexico	L 78-80
12/18	Cal Poly Pomona	L 46-59	12/28	CS Dominguez Hills	L 69-70 OT	11/18	@ Azusa Pacific	L 52-93
12/21	Chico State	L 68-73	01/03		W 54-49	11/22	CS Los Angeles	W 68-64
12/28	Christian Brothers	L 64-84	01/04		@ 58-50	11/26	Fort Lewis	L 69-86
12/30	Southern New Hampshire	L 68-75		@ BYU-Hawai'i	L 73-79	11/28	Academy of Art	W 94-57
	Ft. Lewis	L 79-81	01/11	Southwestern College (AZ)	W 123-60	11/29	CS Dominguez Hills	L 56-70
	@ CS Bakersfield	L 75-83		Hawai'i-Hilo	W 73-60	12/06	Western New Mexico	W 69-42
	CS Monterey Bay	L 55-66	l	Hawai'i-Hilo	L 89-91	12/20	vs CS San Bernardino	W 76-71
01/14	Western New Mexico	W 75-67	l	Chaminade	W 86-72	12/21	vs UC San Diego	L 60-78
	San Francisco State	W 77-60	01/26		W 83-77	12/30	@ Adams State	W 76-64
01/20	@ Southwestern College (AZ)	W 90-64	01/27		W 51-49	01/02		W 67-56
	@ UC San Diego	L 64-78	l	Dixie State College	L 81-90	01/03		L 68-69
02/01	@ Hope International	W 67-63		BYU-Hawai'i	W 89-79	01/09		L 89-92 20T
		L 81-89	l	BYU-Hawai'i	W 78-67	01/20		W 84-81
	0 ()	W 101-56		Hawai'i Pacific	W 61-47	01/22	Ŭ	L 59-68
02/15	@ Utah Valley State	L 49-71	02/14		W 56-54	01/23	· ·	W 78-64
	@ Western New Mexico	W 77-64	02/15		W 71-68	01/28	· ·	W 85-79
		L 71-78	02/17		W 72-64	01/31	@ Hawai'i-Hilo	W 82-71
	@ Hawai'i Pacific	W 62-54	l	Dallas Baptist	W 98-61	1	@ Hawai'i Pacific	L 65-78
(Won 1	3, Lost 16, NCAA Independen	it)	l	Notre Dame de Namur	W 82-62	1	@ BYU-Hawai'i	L 81-101
2005-	.06		l	Notre Dame de Namur	W 80-68	1	@ Chaminade	L 65-68
2003-	-00		l	★ Seattle Pacific	W 87-65	1	Hawai'i Pacific	W 66-64
11/15	Colorado-Colorado Springs	W 104-74	l	★ Humboldt State	L 81-95	02/13		W 61-52
11/18	vs Western Oregon	L 87-88	l	A West Regional			Notre Dame de Namur	W 67-63
11/19	@ Central Washington	W 93-88	ı	21, Lost 8)		1	BYU-Hawai'i	L 71-86
11/25	UC San Diego	W 72-60	(13-2	Pacific West Conference Cha	amps)	1	@ Dixie State College	L 63-79
11/26	CS Monterey Bay	W 105-96	2007	-08		1	@ Dixie State College	L 60-69
11/30	@ Colorado-CO Springs	W 100-68	<u>2007</u>	-00		(Won 1	13, Lost 14, 5-7 PacWest)	
12/02	vs Adams State	W 72-61	11/17	@ New Mexico Highlands	W 91-48	2000	10	
12/03	@ Fort Lewis	W 76-73	11/24	UC San Diego	W 72-62	2009	-10	
12/08	@ Western New Mexico	W 101-93	11/28	@ Western New Mexico	L 52-67	10/30	⋆ Western Washington	L 70-94
12/11	Hawai'i Pacific	W 87-77	12/08	@ CS Dominguez Hills	L 59-68	10/31	⋆San Francisco State	L 58-60
12/13	CS Bakersfield	L 74-77	12/15	vs Haskell College	W 105-69	11/01	⋆Kentucky Wesleyan	L 49-71
12/16	Vanguard University	W 103-92	12/22	Western New Mexico	W 82-67	11/17	@ CSU Dominguez Hills	W 67-57
12/29	CS San Bernardino	W 98-97	12/29	Adaams State	W 84-58	11/20	N. M. Highlands	L 74-81
01/03	@ UC San Diego	L 91-94 OT	01/02	Hawai'i Pacific	W 73-68	11/21	@ Fort Lewis	L 52-92
01/08	@ Notre Dame de Namur	W 96-83	01/03	Hawai'i Pacific	W 95-92 OT	11/24	Cal Baptist	W 53-48
01/10	@ San Francisco State	W 75-53	01/05	BYU-Hawai'i	W 90-86	11/27	◆Saint Martin's	L 67-81
01/16	BYU-Hawai'i	W 81-68	01/11	@ Dixie State College	L 66-77	11/28	@ Western Washington	L 55-70
01/21	Southwestern College (AZ)	W 110-65	01/12	@ Dixie State College	L 61-69	12/04	Saint Martin's	W 67-58
	· ,		I	Š		1		



01/02 Seattle Pacific W 69-68	01/23 Notre Dame de Namur W/60-41 01/30 Dixie State W 82-80 02/06 @ Dixie State L 68-78 02/14 @ Hawai'i Pacific L 71-72	03/04 Hawai'i Pacific W 100-91 20T 03/06 Hawai'i at Hilo W 70-65 ★Disney Classic ★@ Fort Lewis
01/02 Seattle Facilit. W 69-68 01/07 Chaminade L 62-71 01/09 BYU-Hawai'i L 64-69 01/14 @ Dominican L 59-68	02/14 @ Hawai'i Pacific L 71-72 02/16 @ BYU-Hawai'i L 65-99 02/18 @ Chaminade W 78-58 02/20 @ Hawai'i at Hilo W 67-61	 ◆@ Fort Lewis ◆@ Western Washington ◆@ Alaska Fairbanks (Won 16, Lost 16, 10-6 PacWest)

2009-10 PacWest Standings



Grand Canyon in the Postseason



Grand Canyon's History of Hoops




Three national championships and 16 national tournament appearances speak volumes of the accomplishments of the Grand Canyon University men's basketball program.

The first team stepped on the floor in 1949 and in nine years (1958-59 season) the program had an undefeated season. Under the tutelage of coach Dr. Dave Brazell, the 1958-59 team went 20-0.

It is still the only basketball team to go unbeaten. It averaged 82.4 points per game and beat opponents by an average of nearly 19 points per game.

Sixteen years later, Grand Canyon won the first of three championships in the National Association of Intercollegiate Athletics. The 1974-75 and 1977-78 clubs were coached by Ben Lindsey. The 1987-88 title team was mentored by Paul Westphal.

The team went to the NAIA tournament 11 times from 1973 to 1991. In 1992, Canyon went to its first NCAA tournament. Its other NCAA tournament bids came in 1996, 1997, 1998 and 2007.





Bayard Forrest, who later went on to play for the Phoenix Suns, led Grand Canyon to the 1975 title, a 65-64 win over Midwestern State. The team won its final 12 games and Forrest was a three-time NAIA first-team All-American. During his time at Grand Canyon, the Antelopes went 104-18.

The 1978 team finished 30-3 (the same record as the first national championship squad), and though it beat Kearney State 79-75 in the final, it was the route that made the title memorable. In the quarterfinals, after five overtimes, Grand Canyon beat Central State 88-82.

In 1988 and in front of an ESPN national broadcast audience, Grand Canyon hoisted its third NAIA banner. An 88-86 win over Auburn University-Montgomery finished off a 37-6 season and senior guard Rodney Johns was named the tournament MVP.





All-Time Series vs. Opponents

Caldwell College, NJ



Abilene Christian University, TX	1-0
Academy of Art, CA	3-0
Adams State College, CO	11-11
Alaska-Anchorage, Univ. of	8-5
Alaska-Fairbanks, Univ. of	5-1
Albertson College, ID	4-0
Albuquerque, University of	2-1
Alcorn State University, MS	1-0
Ambassador College, CA	3-0
Anderson University, IN	1-0
Arizona College of the Bible	1-0
Arizona, University of	0-4
Arizona, University of (Freshmen)	2-4
Arizona State University	0-1
Arizona State University (Freshmen)	3-8
Artesia College, CO	3-1
Assumption College, MA	1-0
Athletes In Action	1-2
Auburn University-Montgomery, AL	1-0
Augustana College, IL	0-1
Azusa Pacific University, CA	5-9
Bethany College, KS	1-0
Biola University, CA	10-8
Black Hills State, SD	1-0
Briar Cliff College, IA	2-0
BYU-Hawai'i	5-10

Caldwell College, No	2-0	Drui y College, MO	3-2
California Baptist College	53-8	East Central University, OK	1-0
California Baptist College, Covina	10-1	East Texas State University	1-0
California Lutheran College	13-7	East Stroudsburg University, PA	1-0
Cal Poly State Univ., Pomona	15-17	Eastern Arizona Community College	5-23
Cal State Univ., Bakersfield	10-19	Eastern Michigan University	0-1
Cal State Univ., Chico	9-7	Eastern New Mexico University	26-11
Cal State Univ., Dominguez Hills	29-23	Emporia State University, KS	2-1
Cal State Univ., Hayward	1-0	Findlay, University of, OH	0-1
Cal State Univ., Los Angeles	14-17	Ferris State, MI	0-1
Cal State Univ., Monterey Bay	1-1	Florida International University	1-0
Cal State Univ., Northridge	2-3	Fort Huachuca, AZ	1-0
Cal State Univ., Sacramento	1-1	Fort Hays State University, KS	3-1
Cal State Univ., Stanislaus	11-8	Fort Lewis College, CO	24-16
Cal State Univ., San Bernardino	7-17	Fresno Pacific University, CA	3-1
California Davis, Univ. of	4-12	Fresno State	0-1
California Irvine, Univ. of	2-0	Greenville College, IL	2-0
California Riverside, Univ. of	18-11	Harmon McFarland, AZ (AAU)	1-0
California San Diego, Univ. of	10-7	Haskell College, AZ	1-0
California Western College	2-0	Hastings College, NE	1-0
Cameron University, OK	0-2	Hawai'i-Hilo, University of	12-3
Catawba College, NC	1-0	Hawai'i Pacific University	10-4
Central Arkansas, University of	2-0	Hope International, CA	1-0
Central Methodist College, MO	1-0	Humboldt State	0-1
Central Oklahoma, University of	1-1	Husson College, ME	1-0
Central State University, OH	2-0	Illinois Wesleyan University	1-0
Central Washington	2-1	Imperial Valley College, CA	4-0
Chaminade University, HI	9-11	Indiana Penn University	0-1
Chapman University, CA	4-4	Indiana UPurdue UIndianapolis	2-0
Christian Brothers	0-1	Jacksonville State University, FL	0-2
Christian Heritage College, CA	8-2	Kansas State University	0-1
Claremont College, CA	3-1	Kentucky Wesleyan	0-1
Claremont-Mudd University, CA	2-0	Langston University, OK	2-1
Clarion University, PA	0-1	LaVerne, University of, CA	24-6
Clarke College, IA	1-0	Lewis and Clark College, OR	1-0
Colorado Christian University	2-1	Litchfield Naval Air Station, AZ	1-0
Colorado-Colorado Springs	2-0	Los Angeles Pacific College	4-0
Colorado School of Mines	8-0	Lubbock Christian University, TX	4-1
Concordia College, NE	3-1	Luke Air Force Base, AZ	12-7
Concordia Lutheran College, TX	1-0	Marymount College, KS	0-1
Concordia University, CA	1-0	The Master's College, CA	20-0
Cumberland College, KY	1-0	Mesa State College, CO	14-4
Dallas Baptist	2-0	Metropolitan State College, CO	2-1
Dallas, University of	1-0	Millikin University, IL	1-0
Davis-Monthan Air Force Base	6-5	Mid-America Nazarene College, KS	1-0
Denver, University of	1-0	Midwestern State University, TX	1-0
Dixie State College	2-8	Minnesota-Duluth, University of	1-0
Doane College, NE	1-0	Minot State University, ND	1-0
Dominican University of California	1-1	Missouri-Kansas City, Univ. of	2-0

2-0

Drury College, MO

All-Time Series vs. Opponents



Missouri-Rolla, Univ. of	1-0
Missouri-St. Louis, Univ. of	1-0
Missouri Western State College	0-2
Montana State UnivBillings	4-2
Moorhead State, MN	1-0
Nebraska Wesleyan University	1-0
Nebraska-Kearney, Univ. of	3-0
Nebraska-Omaha, Univ. of	1-0
Nellis Air Force Base, NV	1-0
Nevada-Las Vegas, Univ. of	3-2
Newberry College, SC	0-1
New Hampshire College	0-1
New Mexico Highlands University	25-11
New Mexico Military Institute	1-1
New Mexico State University	0-1
New Mexico, University of	0-2
North Central College, IL	1-0
North Dakota, University of	2-1
North Park College, IL	1-0
Northern Arizona University	14-30
Northern Arizona Univ. (Freshmen)	2-8
Northern Montana College	2-0
Northwest Nazarene College, ID	1-2
Northwestern Oklahoma State Univ.	0-1
Northwestern University, IA	1-0
Norton Air Force Base, CA	1-0

Notre Dame, College of, CA	1-0	Southern Nazarene University, OK
Notre Dame de Namur	12-3	Southern Utah University
Occidental College, CA	13-0	Southwestern College, AZ
Oklahoma City University	2-0	Southwestern College, KS
Olivet Nazarene College, IL	1-0	Southwestern College, MO
Orange State College, CA	0-1	Southwestern Missouri State Univ.
Oral Roberts University, OK	0-2	Sul Ross State University, TX
Ottawa University, KS	1-0	Tabor College, KS
Pacific Christian College, CA	5-0	Tarleton State University, TX
Pacific Lutheran University, WA	1-0	Texas College
Palo Verde College, CA	10-2	Texas Lutheran College
Panhandle State University, OK	2-1	Texas Wesleyan College
Pasadena College, CA	6-8	Transylvania University, KY
Phoenix College	4-7	U.S. International University, CA
Point Loma Nazarene College, CA	24-13	Upland College, CA
Pomona College, CA	2-1	Utah Valley State
Pomona-Pitzer College, CA	2-0	Virginia State University
Portland Bible College	1-0	Vanguard University
Puget Sound, University of, WA	1-1	Walker Air Force Base
Rider College, NJ	1-0	Walsh College OH
Regis University, CO	2-1	Washburn University, KS
Rockhurst College, MO	1-0	Wassuk College, NV
Rockmont College, CO	1-0	Wayland Baptist University, TX
St. Ambrose University, IA	1-0	Wayne State, NE
St. Anselm, NY	0-1	Waynesburg College, PA
St. Joseph's College, NM	4-9	Weber State College UT
St. Martin's, WA	3-1	West Coast Christian College CA
St. Mary's College, TX	1-0	West Georgia College
St. Thomas, College of, MN	12-3	West Texas A&M University
St. Xavier University, IL	1-3	Western State College, CO
San Bernardino College, CA	0-1	Western Montana College
San Diego State University, CA	1-0	Western New Mexico University
San Diego, University of, CA	10-8	Western Oregon University
San Fernando State College, CA	1-0	Western Washington University
San Francisco, University of	0-1	Westminster College, UT
San Francisco State University	13-6	Westminister Gollege, G1 Westmont College, CA
Santa Fe, College of, NM	32-19	Wheaton College, IL
Seattle University	1-0	Whittier College, CA
Seattle Pacific University	9-4	Willamette University, OR
	1-0	Williams Air Force Base. AZ
Simpson University		
Sonoma State University, CA	7-7	William Jewell College, MO
South Carolina-Spartanburg, Univ. of	0-1	Winona State University, MN
South Dakota, University of	1-0	Wisconsin-Oshkosh, Univ. of
South Dakota State University	0-1	Wisconsin-Parkside, Univ. of
South Florida	0-1	Wisconsin-Stevens Point, Univ. of
Southern California College	14-2	Yuma Air Force Base, AZ
Southern Colorado, University of	8-4	
Southern New Hampshire	0-1	
Southern Illinois UnivEdwardsville	1-0	

3-0 36-15 6-0 1-0

> 0-2 2-0

> 2-0 1-0

0-1

4-0 2-0 0-1 1-0 1-0 0-1 0-1 0-1

0-1 1-0 0-1

1-0 0-1 0-1 13-5 2-1

39-37

0-5 3-0 8-8

1-0

0-1 1-0

1-0 1-0



All-Time Letterwinners

	Α Ι	С	
Acker, Joe	1970-71	Campbell, Joe	1978-79
Adeyemi, Dabi Yato	2006-07	Capriotti, James	1994-95
Akre, Ron	1986-88	Carlile, Jim	1966-67
Alexander, Bobby	1996-97	Carranza, Frank	2002-04
Alexander, T.A.	1981-82	Carroll, Brad	2009-
Allen, Jerry	1996-98	Carter, Billy	1982-84
Allen, Virgil	1980-81	Carter, Jim	1954-57
Allison, Joey	1989-91	Carter, Londen	2007-Present
Alonzo, Noe	2004-06	Carter, Maurice	1990-92
Alvarado, Andy	1973-74	Cathey, Curtis	1994-95
Amoaku, Kwaku	1998-00	Cecil, Dave	1984-85
Anfinson, Dave	1959-61, 62-63	Chambers, Shansan	2006-07, 08-09
Archbold, Kenny	1994-97	Chaney, Tariq	1999-00
Arvisu, Ray	1977-79	Chase, Bob	1969-71
Aycock, Lloyd	1959-62	Chin, Marques	1999-01
	В	Churchill, Jeff	1976-80
Babcock, David	1978-79	Collins, Jim	1969-71
Babcock, Rob	1970-74	Conner, Jerry	1960-62
Bacon, Richard	1975-79	Cordova, Joe	1962-63
Baird, Bill	1958-59	Corley, Bob	1966-67
Baker, Charlie	1952-56	Corley, Guy	1994-96
Baker, Doug	1955-59	Costello, Chris	2000-01
Baker, Kweli	1999-01	Craig, Larry	1982-83
Baker, L.E. "Sharky"	1952-54	Craig, Les	1975-76
Baker, Randy	1954-55	Crain, Johnny	1957-58
Baker, Robin	1978-80	Creech, Dave	1961-62
Barfield, Larry	1964-65	Crow, Jerry	1954-55
Barnes, Daryl	1958-59	Cuen, Dave	2008-09
Barnes, John	1949-50	Cuen, Eric	2008-09
Barnes, Paul	1951-52	Currier, Travis	2009-
Barnes, Richard	1953-54	D	
Barnett, Andre	1991-92	Dahlberg, Jeremy	2003-04
Barquin, Bill	1996-98	DaLessio, Ron	1987-88
Bartzis, Pete	1978-79	Daniels, Arthur	1999-02
Barwick, Tommy	1957-58	Darrington, Craig	1971-73
Bateman, Wayne	1965-67	Daugherty, Kevin	2008-09
Baxter, Rod	1971-73	Davis, Bob	1949-53
Benion, David	1979-80	Davis, Prileu	2004-05
Benson, T.J.	2009-10	Davis, Rich	2005-07
Bisbee, Chuck	1955-59	Davis, Rick	1983-85
Blake, Jack	1959-60	Dawson, Ed	1976-78
Boatright, Mike	1980-84	Daye, Mike	2003-05
Bogan, Rudy	2006-08	Dean, Howard	1954-58
Bonham, Dale	1959-60	Dean, T.C.	1956-59
Bretz, Gary	1971-73	Deines, Bob	1957-59
Brewer, Gerry	1962-64	Dempster, Brandon	2007-09
Briscoe, Chad	1991-93	Dobrzenski, Jovian	2000-02
Brower, Tim	1979-80	Dollar, Lee	1966-67
Brown, Garrett	2002-03	Doughty, Cramer	2009-10
Brown, Phil	1963-65	Duliakas, Brandon	2009-10
Brumback, Everett	1949-50	Duncan, Tony	1979-81
Burdette, Scott	1973-75	Dunse, Steve	1971-74
Burnside, Joe	1968-70	Dyer, Mark	1987-90
Bush, Steve	1963-64	E	
Buzzard, Bob	1961-62	Edmonds, Prince	1997-99
Byron, Rudy	1997-98	Edwards, Andre	1989-90

Ellsworth, Drew	2004-05
Embry, Tom	1960-61
Enge, Robert	1987-89
Ernst, Gary	1968-70
Eshelman, Don	1955-57
Everett, David	1971-76
Eymann, Chris	1992-94
F	
Farmer, Stan	1968-70
Farrell, Charlie	1978-80
Faver, Fred	1961-62
Fearen, Ray	1982-83
Finney, Tyrome	1994-96
Foote, Ernie	1965-68
Forrest, Bayard	1972-76



1950-54

Forrest, Jon	1973-77
Forrest, Nelson	1949-51, 53-55
Forrest, Truett	1972-76
Fossum, John "Dub"	1962-66
Foster, Alyx	2009-10
Frank, Noel	1960-62
Franklin, Jim	1953-55
French, Bill	1963-65
Fudge, Jeff	1985-86
G	
Gagnon, Duane	1965-69
Gaines, Cliff	1989-91
Gallagher, Bob	1985-88
Gantt, Bobby	1985-86
Garcia, Ralph	1950-51
Gardner, Jack	1950-52
Garner, Dante	2001-03
Gast, Keith	1969-71
Geer, Nathan	1994-96
Geerders, Gijs	1989-90
George, Bill	1956-58

Forrest, Dan

All-Time Letterwinners

Gilhert	, Archie	1956-57	I		Lopez, Dave	1967-68
	st, Wayne	1980-82	Inman, Spencer	1998-00	Lopez, Mario	1988-89
Gillette		1992-93, 1996-97	Irvine, Jim	1970-74	Luster, Rick	1972-74
Gilliam		1960-63				
Gillis, E		1982-83	1	J	N	
	Andray	2005-08	Jackson, Olint	1951-52	Makinde, Ladi	2006-08
	er, Michael	2008-09	Jackson, Mickey	1956-57	Manning, Vincent	1991-93
	es, David	2006-08	1 ' '	977-79, 82-83, 84-85	Marks, Ramon	1992-94
	es, Josh	1994-96	Jackson, Roger	1963-65	Martin, Dan	1976-77
	re, Justin	1998-00	Jakes, Dave	1963-64	Martin, Harry	1958-62
Gorraiz		1951-54	James, Darrell	1984-87	Mattson, Gary	1957-61
Gottlie		1999-01	Jannssen, John	2000-03	Mayberry, Rob	1981-82
Graves		1983-84	Johns, Rodney	1986-88	McConnell, Cameron	2007-Present
	, Ricky	1984-85	Johnson, Craig	1987-89	McCormick, Charles	1968-69, 70-71
Gray, E		1956-57	Johnson, Davin	1997-98	McCormick, Charlie	1979-81
Gray, E		1980-82	Johnson, Mike	1989-92	McCowan, Lee	1999-00
Green,		2003-05	Johnson, W. Estevan	1993-94	McDaniel, David	1989-90
	e, Devon	2006-07	Johnston, Jim	1961-62, 63-64	McFerrin, Ted	1980-81
Greene		1986-87	Jones, Carlton	1967-69	McGlothin, Roger	1968-69
Greer,		1950-54	Jones, Derek	1989-91	McGough, Byron	1951-53
Greer,		2003-05	Jones, Dormin	1983-84	McGovern, Sean	1991-92
	tto, Jean-Marc	1983-85	Jones, Elliot "Dinky"	1982-83	McIver, Scott	1980-82
	us, Mike	2004-08	Jones, John	1990-91, 92-93	McKinney, Anthony	1981-83
	ez, Fredy	1993-94	Jones, Steve	1988-90	McKinney, Rhon	1990-91
Gation			Joyce, James	1975-76	Mead, Randy	1982-83, 84-85
	H			K	Meeks, Elbert	1992-94
	w, Mike	1973-75	Kanis, Brad	2007-08	Menefee, Jerry	1950-54
Hall, A		1997-99	Karre, Milee	2005-09	Merkel, Steve	1968-69
Hall, G	•	1976-78	Karuletwa, Jack	1993-94	Miller, Dow	1949-50
Hall, N		1985-86	Kay, Wickey	1954-55	Miller, Evert	1960-61
Hall, R	•	2003-04	Kelley, Mel	1995-96	Miller, Zach	1999-00
	on, Danny	1983-84	Key, Damon	1999-00	Mitchell, Cleveland	1985-86
Hanley	-	1962-66	Kennedy, Kevin	1984-85	Mitchell, Dwain	1970-71
	n, Nathan	1995-98	King, Leland	1985-86	Mohammed, Caliph	2002-04, 2005-06
Harris,		2001-03	Knight, Steve	1960-61	Monteverde, Rodrigo	1984-86
	on, Toby	1981-82	Knighton, Touré	1997-01	Mooney, Anthony	1995-96
	on, Wayne	1974-77	Knox, Al	1953-55	Moore, Blake	2008-09
	Chester	1990-94	Kopke, Jerry	1955-56	Moorer, Chuck	1976-78
Hegler		1956-59	Kovacic, Emilio	1987-88	Mora, Justin	1997-99
	, Eugene	1971-73	Kulovitz, Bob	1982-83	Morgan, Cecil	1951-52
Helton		1965-68	Kyle, Anthony	1992-93	Morin, Steven	2009-
	rson, Reggy	1984-85			Morrison, Kent	1954-55
Henige		1985-88	1	1070.01	Morrison, Ty	2007-08
	gton, Hank	1977-79	Lamb, Terry	1979-81	Moss, Kerry	1991-92
	a, Derek	1995-97	Langford, Eric	1994-96	Moss-Kelly, Steve	1999-00
	, Seneca	1998-99	Lansman, Gary	1972-73	Motsinger, Tom	1985-86
	wer, Rodney	1973-75	Lawal, Abidemi	1977-78	Mullins, Kenny	1999-01
Hill, Bo		1952-56	Lawson, Glen	1950-51	Murphy, Glenn	1949-50
Hill, Da		2008-09	Layne, Charles	1967-68	Murphy, Jim	1966-68
Hines,		1993-94	Leach, Ken	1959-60	Murphy, Mark	1996-97
Hodo,		1983-84	Lebeck, Ken	1985-86	Musser, Skyler	2006-07
	George	1975-77	Ledbetter, Mart	1973-74	I	l .
Holt, D		1966-67	Ledbetter, Mike	1987-89	Neill, Aaron	1993-94
	us, Todd	1991-93	Lee, Bryan	2003-07	Nelson, Cooper	2009-
	ell, Allen	1968-69	Lewis, Ron	1964-68	Nelson, James	1966-68
	nson, Tom	1980-81	Lindsey, Ben	1959-62	Nelson, Ryan	2004-06
	ns, Trent	1992-94	Llamas, Horacio	1994-96	Newman, Ronnie	2001-03
Hunter	, Brian	2002-04	Lloyd, Jackson	1970-71	Newsom, Damien	2001-02

All-Time Letterwinners

Nacundia Cabu	0000	I Danara Danny	1000.01	I Trian Hansar	1075 70
Ngoundjo, Gaby	2009-	Rogers, Denny	1980-81	Tripp, Homer	1975-76
Nichols, Chad	1992-93 1965-66	Ross, Gerald	1978-80	Tucker, Kevin	1983-85
Nikolaus, D.L.		Ross, Joe	1951-52	Turner, Doug	1958-60
Nikolaus, Gerald	1965-67	Rucker, George	1985-86	Turner, Eddie	1999-02 1967-68
Nite, Ted Nix, Paul	1968-70 1960-63	S		Turner, Milt	1907-00
	1993-95	Santa Cruz, Rudy	1971-73	U	
Noble, Bobby Norris, Al	1993-95	Schmidt, Dan	1974-76	Upton, Greg	1968-71
Nurumbi, Engen	2008-09	Scipo, Ron	1983-84	V	
	2000-09	Scott, Nate	1997-99	VanderPloeg, Steve	1972-75
0		Scroggins, Cecil	1985-87	Vaughn, Mike	1988-89
Oates, Jeff	1984-85	Self, Delbert	1957-58	Vinson, Joe	1992-93
Odeh, Maen	2004-05	Seamster, Alvin "Buddy"	1951-55	Vujas, Mike	1969-70
Odhiambo, Joseph	1988-91	Senitza, Rick	1968-70	W	
Offerman, Brent	1956-58	Shannon, Quincy	1998-00		1000.07
O'Guinn, Michael	1995-97	Shikles, Don	1976-77	Wadell, Ron	1966-67
Oliphant, Blair	1987-89	Shipp, Ed	1956-60	Wahlstrom, David	1994-95
Oliver, Mike	1999-00	Shirley, Jim	1962-63	Walker, Tom	1949-50
Ondigo, Joshua	1988-92	Showers, Mark	1983-85	Walton, Michael	1983-84
Osborne, Mike	1974-78	Shuey, Tom	1993-95	Ward, Gary	1985-87
Otis, Kelvin	1997-99	Simmons, Shelton	1994-97	Warren Ba	1987-88 1962-66
P		Singleton, Ron	1986-87	Warren, Bo	1984-86
Pappas, James	1977-79	Slade, George	1977-78, 79-80	Warren, Kevin	1949-50
Pappas, Steve	1974-76	Smith, Sonny	2005-06	Watson, Bob Weaver, Joe	1949-50
Parrish, Brad	1983-84	Somers, Del	2001-03	· ·	2001-02
Payne, Richard	1967-68	Sorrensen, Lew	1955-58	Webb, Brian Welch, Mike	1981-82
Payne, Wayman	1981-82	South, Lynn	1962-66	Wells, Scott	1983-84
Peoples (King), Darrell	1991-93	Speckman, Joel	1991-93	Wesolowski, Justin	2009-
Pettaway, Jason	2004-05	Staples, Cornell	1982-84	Wesson, Jim	1956-57
Pile, Allen	1963-65	Starkey, O.H.	1949-50	Wheeler, Mark	1988-89
Pittman, Carter	1981-83	Stevenson, Kevin	2004-05	White, Darius	1992-93
Pitts, Denford	1949-50	Steward, Anthony	1989-90	Whitmer, Roy	1957-58
Plaisier, Mark	2005-06	Stewart, Murphy	2001-03	Wilcox, Earl	1969-70, 72-73
Polk, Willie	1977-79	Stoglin, James	1984-85	Wildenborg, Ethan	1992-93
Polk, Will, Jr.	2002-03, 06-07	Stokes, Nate	1976-78	Williams, Bryan	1983-84
Poole, Duane	1975-77	Stout, Bob	1974-76	Williams, Chris	1986-87
Pope, Dana	1992-94	Stringer, H.K.	1949-51	Williams, Danl	1987-89
Powell, Carl	1981-83	Stroman, Terrance	2002-03	Williams, Dave	1959-60
Prettyman, Leigh	1969-70	Stromvall, Jason	2005-07	Williams, John	1996-97
Price, Bill	1976-80	Sullivan, Bill	1965-68	Williford, Darryl	1988-90
Prock, Dan	1967-68	Swain, Emil	2004-05	Winters, Bill	1954-55
Pyers, Jim	1979-83	Swenton, Matt Swindle, Larry	2000-01	Witherill, Nick	2009-
Q		Swinford, Mike	1963-64 1968-70	Wolf, Greg	1972-73
Quay, Bob	1951-52	,	1900-70	Woods, Maurice	1985-86
· ·		Т		Wyatt, James	1964-66
R Deminer Toron	0005.00	Tackett, Ron	1958-59	v	
Ramirez, Tareq	2005-06	Tadema, Cliff	1974-75	Yalday Dayyaina	1000.07
Ramos, Marco	2009-10	Taylor, Charlie	1961-62	Yokley, Dawaine	1986-87
Reed, Larry	1995-97	Taylor, Eric	1988-91	Young, Danny	1985-87
Reno, Mike	1970-71	Tchatchoua, Rony	2009-	Youngbloom, Jim	1957-58
Rice, Jim	1967-71	Teague, Bernie	1971-72	Z	
Ricketts, Mike	1979-81	Thomas, Ken	1957-61	Zuniga, Enrique	1997-99
Riggins, Jabari	2000-04	Thompson, Dwaine	1993-94		
Rising, Melvin Rissi, John	1952-56 1979-81	Thompson, Orin	1960-61	Bold denotes current pl	layer
	1955-56	Thompson, Richard	1964-65		
Roberts, Jerry Robinette, Clarence	1950-56	Tidmore, Maynard	1959-62		
Rock, Jim	1957-58	Traylor, Jack	1968-69		
HOUR, UIII	1901-00	Trevino, Rod	1988-89	I	

Grand Canyon to Grand Stage



ayard Forrest became the first Antelope to go from Grand Canyon University to the NBA. He played for the Phoenix Suns from 1977-1979. Forrest played in 139 regular-season games and 15 playoff games before retiring in 1980 with a back injury. He averaged 4.1 points and 4.1 rebounds, logging 15.3 minutes per game in his two seasons with the Suns. The Suns made a playoff appearance each season Forrest was in the NBA.


Forrest was a member of Grand Canyon's team from 1972-1976, and still has his name atop many of the school records. His 2,195 career points and 1,544 career rebounds have been untouchable since his departure from campus in 1976. Forrest also has the career marks in field goals made and free throws made. In addition to his career rebound record, he holds three of the top five rebounding season total high marks, his school-record 420 set in the 1972-73 season when he was a freshman. In 1974-75, Forrest helped lead the 'Lopes to their first of three NAIA National Championships. He was a three-time NAIA First-Team All-American from 1974-76.

The Forrest tradition continued at GCU with his youngest daughter Mandy attending the school on a volleyball scholarship. Mandy was a four-year volleyball letterwinner, and in 2003 earned First Team All-California Collegiate Athletic Association honors.



John Shumate had a five-year career in the NBA with the Buffalo Braves, Phoenix Suns, Detroit Pistons, Houston Rockets, San Antonio Spurs and Seattle SuperSonics. He averaged 12.3 points and 7.5 rebounds in his NBA career. He was named to the NBA all-rookie squad in 1975-76.

A college player at Notre Dame, Shumate coached at Grand Canyon University from 1983-1986, compiling a 58-33 record that included two trips to the postseason. Shumate also served as an assistant coach at Notre Dame for two seasons prior to taking the GCU job and two seasons after leaving GCU. Following his second stint as assistant coach at Notre Dame, Shumate was named head coach at Southern Methodist University in 1988. He then returned to the NBA as an assistant coach with the Toronto Raptors in 1995. In 1998, he joined the Suns' Community Relations staff before being named a Suns' college scout in 2001. In 2003, Shumate coached the Phoenix Mercury of the WNBA. In 2004, he returned to the Suns' staff as a college scout.



oracio Llamas joined Bay Forrest as the second Antelope to jump to the NBA ranks as a player. He was a member of the Phoenix Suns from 1996-1998. Llamas became the First Mexican-born player to play in the NBA. Llamas hailed from El Rosrio Sinaloa, Mexico. He played in 28 games over his two-year NBA career, seeing time in 20 games during the 1997-1998 season.

Llamas was a two-year letterwinner at GCU from 1994-96. During his senior year, Llamas earned *Basketball Times* Division II Player of the Year honors, in addition to being named a First Team All-American. Llamas holds two blocked-shot records at GCU, and had 172 in his two years. His 106 blocks in a season and 10 in a game remain as school bests. Llamas earned First-Team All-CCAA honors twice and was MVP of the CCAA Tournament in 1995.



Paul Westphal enjoyed a 12-year NBA career with the Boston Celtics, Phoenix Suns, New York Knicks and Seattle SuperSonics (he was a five-time All-Star) before joining GCU as the head coach of the basketball program in 1986. In two years as head coach at GCU, Westphal went 63-18 and won the NAIA National Championship in 1988. In 1993, Westphal was named head coach of the Phoenix Suns. The Suns went 62-20 his first season, losing to the Chicago Bulls in the NBA Finals.

Prior to this season, Westphal had coached seven seasons in the NBA, compiling a 267-159 record for a .626 winning percentage with the Suns and SuperSonics. Westphal coached at Pepperdine University from 2001-06, guiding the Waves to an overall 76-72 mark (.514). In 2007, he was named as an assistant coach with the Dallas Mavericks. He currently is the head coach of the Sacramento Kings.



Basketball Olympic Festival West Team in 1978. Lindsey's teams went 317-137 (.698) from 1965-81 at Grand Canyon University. His Antelope teams won two NAIA national championships, going 30-3 each year in 1974-75 and 1977-78. His Grand Canyon team's run to the 1978 national title featured an 88-82, five-overtime win over Central State in the NAIA quarterfinals. In 2010, he was enshrined into the GCU Hall of Fame.



GCU Athletic Facilities

▶GCU Soccer Field is the home of both the men's and women's soccer programs, as well as the men's lacrosse team.





■ Brazell Stadium is the home of the GCU baseball team and is named after legendary coach Dave Brazell, the founder and developer of the program and the head coach for one of the program's NAIA national titles.

▶ Stapleton-Pierson Stadium is the home of the GCU softball program. It is named for then-athletic director John Pierson and head baseball coach Dave Stapleton in honor of their efforts and determination in building the facility.



Grand Canyon University





A Learning Leader Based In Phoenix, Arizona

You'll quickly discover that there's more to the Grand Canyon University experience than classroom learning and campus living. Set in the heart of Phoenix, GCU is next door to all the urban activities and attractions, including cultural and artistic centers, concerts, five major professional sports teams and shopping malls-plus all the outdoor attractions you would expect from a city famous for its year-round sunshine, including golf, hiking, biking, horseback riding and much more. Whether you enjoy the fastpaced city life, the mysteries of nature, or the fiery sunset painted in the sky each evening, you'll find that GCU offers exactly what you want and need in your life. Founded in 1949, Grand Canyon University is Arizona's faith-based university and is recognized as a leader among higher-learning institutions. GCU is a regionallyaccredited, private, non-denominational Christian university that offers online and traditional campus-based bachelor's and master's degree programs while emphasizing individual attention for both traditional undergraduate students as well as working professionals.

The Educational Experience Of A Lifetime

With a 12:1 student-faculty ratio, Grand Canyon University provides the highest level of personal attention from professors who know you by name. The GCU curriculum demands scholarly focus and thorough dedication from students. Although the curriculum is challenging, you will not be alone. The professors will be on your side every step of the way, helping you explore your academic gifts.

Around Campus

Grand Canyon University is equipped with amenities such as an Olympic-sized heated pool, computer lab, library, Wi-Fi, the Student Union, Latté Dah coffee shop, Cooke Health Center, career services, spiritual life, student life and student cafeteria. There often are events such as root beer keggers, lip sync contests, pizza parties, movies on the lawn and skiing excursions. Independent, apartment-style living environments also are available on GCU's campus through the North Rim Apartments, which bridge the gap between dorm living and life off campus. GCU's North Rim Apartments offer one and two bedroom units-perfect for married students, students with families and those who just want more space.

What Happens When You're Not Studying?

Grand Canyon University provides an exciting campus lifestyle that includes an active Student Union, Latté Dah Café, movie nights, a recreational pool, a wide variety of sports, a fully equipped exercise facility and a strong spiritual life that includes chapel, The Gathering (a contemporary evening chapel), community ministries and mission trips.







Phoenix





It's a feeling that can't be conjured, landscaped or kindled with twinkling bulbs. John Ford knew that. So did Frank Lloyd Wright. Come to greater Phoenix and you'll understand, too.







America's fifth-largest city still has real cowboys and rugged mountains and the kind of cactus most people see only in cartoons. Phoenix is the gateway to the Grand Canyon, and its history is a testament to the spirit of puebloans, ranchers, miners and visionaries.

Projected against this rich backdrop is a panorama of urban sophistication: Resorts and spas that drop jaws and soothe souls. Stadiums and arenas worthy of the world's biggest sports spectacles. Restaurants with inspired cuisine and inspiring patio views. Golf courses that beckon players the year round. Shopping centers as stylish and eclectic as the fashions they house.

This is greater Phoenix - Arizona's urban heart and America's sunniest metropolis.

"Photography: Courtesy Greater Phoenix CVB".







Administration



Prent Richardson joined Grand Canyon University in 2004 as CEO and was named to his current position in July 2008. Prior to joining the University, he served as the CEO of Masters Online, LLC, a company that provided online educational programs and marketing services to several regionally- and nationally-accredited universities.

Prior to 2000, Richardson served as director of sales and marketing and later general manager of the Educational Division of Private Networks, a company that produced customized distance-learning curricula for the healthcare and automotive industries. He has more than 20 years of experience in the education industry. He earned his Bachelor of Science degree in finance from Eastern Illinois University.



Brian Mueller has his hand in just about every aspect of this growing organization's success. He joined Grand Canyon University in July 2008 to usher in a new era for the institution – from an entrepreneurial venture to a market-supported public company. Of utmost importance in this transition was maintaining the core of the University – the ground campus – and revitalizing programs that are important to the traditional college experience.

A fixture at GCU athletic events, Mueller's passion for sports (particularly basketball) have driven a renaissance of GCU's sports programs. His experience as a university professor, high school basketball coach, alumni of a private university and his Christian faith help guide his leadership of Grand Canyon. Since he took the helm of the institution, GCU has undergone plans for a major campus expansion including a 5,000-seat performance center, recruited a highly regarded NCAA Division I basketball coach and has re-introduced popular programs such as the College of Fine Arts, a program that was a part of GCU's 60-year heritage.











VADMINISTRATION







Dan Nichols

▼HEAD COACHES







Trent May Head Coach Basketball (W)



Kim Sims Head Coach Cross Country (M/W)



Paul Purtzer Director Golf (M/W)



Jeffrey Guy Head Coach Lacrosse (M)



Petar Draksin Head Coach Soccer (M)



Stevie Gill Head Coach Soccer (W)



Ann Pierson Head Coach Softball



Head Coach Swimming/Aquatics (M/W)



Randy Bellah Director Swimming/Aquatics (M/W)



Tennis (M/W)



Tom Flood Head Coach Track & Field (M/W)



Head Coach Volleyball (M)



Head Coach Volleyball (W)



R.C. LaHaye Head Coach Wrestling

▼SPORTS INFORMATION



Joshua Meyer Compliance Coordinator



Joel Horn Sports Information Director



Steve Heath Assistant Sports Information Director



Mike McNally Assistant Sports Information Director



Brooke Baker Graduate Assistant