

# KENTUCKY

2020-21 MEN'S BASKETBALL



8 NATIONAL CHAMPIONSHIPS | MOST WINS IN COLLEGE BASKETBALL | 49 SEC TITLES | 31 SEC TOURNAMENT CHAMPIONSHIPS | 55 ALL-AMERICANS | 132 NBA DRAFT PICKS



### **KENTUCKY WILDCATS (9-16.8-9)**

@KentuckyMBB 🏏 🕇 🌀



@UKMBBStatsInfo



#### HE MATCHUP



Season Breakdown
Overall: 9-16, 8-9 SEC
Home Record: 5-6
Road Record: 4-6
Neutral Record: 0-4
Longest Winning Streak: 3

#### John Calipari

Overall Record: 784-233\*

Record at UK: 339-93

Overall Seasons: 29

Seasons at UK: 12



#### **UK BY THE NUMBERS**

2.327

All-time wins, NCAA

49

SEC regular-season titles in program history

31

SEC Tournament championships

Blocks per game, third in the country

#### TALE OF THE TAPE

UK	STATISTIC	OPP.
70.4	Points Per Game	70.2
38.0	Rebounds PG	36.2
12.6	Assists PG	12.3
5.9	Blocks PG	3.6
6.3	Steals PG	6.2
14.0	Turnovers PG	12.7
.417	FG Pct.	.413
.335	3-Pt FG Pct.	.312
.729	FT Pct.	.741
0.9	Assist-to-TO Ratio	1.0

#### **UK LEADERS**

PLAYER	#
Boston Jr./Mintz	11.5
Keion Brooks Jr.	6.8
Keion Brooks Jr.	2.5
Isaiah Jackson	4.5
Davion Mintz	3.1
Isaiah Jackson	2.6
Brandon Boston Jr.	1.3
Davion Mintz	30.8
Davion Mintz	56
Isaiah Jackson	.540
Olivier Sarr	.444
Devin Askew	.806
	Boston Jr./Mintz Keion Brooks Jr. Keion Brooks Jr. Isaiah Jackson Davion Mintz Isaiah Jackson Brandon Boston Jr. Davion Mintz Davion Mintz Lisaiah Jackson Olivier Sarr

\*per aame

#### MOST USED STARTING LINEUP





### **DEVIN ASKEW**

6-3 • 198 • GUARD • FRESHMAN SACRAMENTO, CALIF. | MATER DEI HIGH SCHOOL

Transferred to Texas after the season | Second on the team with 73 assists | Led UK in dimes in a team-high 16 games | Averaged 6.5 points, 2.9 assists and 2.6 rebounds per game with 20 starts





#### BRANDON BOSTON JR.

6-7 • 185 • GUARD • FRESHMAN NORCROSS, GA. | SIERRA CANYON HIGH SCHOOL

Forgoing remaining eligibility and declared for the 2021 NBA Draft | Tied for the team lead with an 11.5 scoring average | 17 games in double figures | Made 23 3-pointers over the final 12 games after making seven in the first 13





#### DAVION MINTZ

6-3 • 196 • GUARD • GRADUATE CHARLOTTE, N.C. | CREIGHTON UNIVERSITY

Led the team in points (288), assists (77) and 3-pointers (56) | Averaged 11.5 points and 3.1 assists | Averaged 16.7 points over the final six games with a combined 24 3-pointers | Made multiple 3-pointers in 11 of the last 12 games





#### ISAIAH JACKSON

6-10 • 206 • FORWARD • FRESHMAN PONTIAC, MICH. | WATERFORD MOTT HIGH SCHOOL

Declared for 2021 NBA Draft but has not made a final decision | SEC All-Freshman, All-Defensive teams | Led the SEC and ranked 15th nationally with 2.6 blocks per game | Scored in double figures in six of the final seven games



#### OLIVIER SARR

7-0 • 237 • FORWARD • SENIOR BORDEAUX, FRANCE | WAKE FOREST UNIVERSITY

Forgoing remaining eligibility and declared for the 2021 NBA Draft | Team-high three double-doubles | Scored in double figures in nine of the last 12 games | Averaged 10.8 points, 5.2 rebounds per game | SEC Community Service Team

#### **SEASON IN REVIEW**

With major roster turnover and a unique season due to the COVID-19 pandemic, Kentucky suffered its second losing season since 1927 and missed the NCAA Tournament for only the second time in the 12-season John

Due to injuries to Keion Brooks Jr. and Terrence Clarke, UK played just one game -- the final game of the season -- with its full complement of scholar-

The Wildcats were in just about every game and led in the second half in 12 of their 16 losses

Kentucky outscored its opponents by 65 points over the first 36 minutes of games but was minus-63 in the final four minutes of regulation (does not count any of the overtime periods vs. Mississippi State in the regular-season matchup)

Davion Mintz led UK in total scoring (288 points) and 3-pointers (56) and averaged 16.7 points over the final six games with a combined 24 treys

Isaiah Jackson led the SEC and ranked 15th nationally with 2.6 blocks per game en route to SEC All-Defensive and All-Freshman Team honors

Brandon Boston Jr., Terrence Clarke, Olivier Sarr and Isaiah Jackson declared for the NBA Draft following the season. Jackson has left open the option to return to school after going through the NBA Draft process

UK currently has four newcomers slated to join the team for next season with freshmen Daimion Collins. Nolan Hickman and Bryce Hopkins, plus graduate transfer Kellan Grady, a 2,000-point scorer at Davidson. UK added West Virginia transfer Oscar Tshiebwe in January



12 NOTRE DAME CBS L, 64-63 22/21 vs. North Carolina L, 75-63 19 CBS 26 -/- RV/RV at Louisville L. 62-59 JANUARY

W, 78-73<sup>20</sup>

W, 77-74

-/- at Mississippi State\* SEC **VANDERBILT\*** SEC

RV/RV at Florida<sup>3</sup> W. 76-58 12 -/- RV/24 ALABAMA\* **ESPN** L, 85-65 16 at Auburn\* **ESPN** L, 66-59

20 -/- at Georgia\* SEC L, 63-62 RV/RV LSU\* **ESPN** W, 82-69 26 9/8 at Alahama\* **FSPN** L. 70-59

**FEBRUARY** 

19/20 at Tennessee\*

SCHEDULE

**NOVEMBER** 

-/- 18/17 at Missouri\* ESPN2 L. 75-70 11/10 TENNESSEE\* **FSPN** L, 82-71

**ESPN** 9 RV/RV ARKANSAS\* L, 81-80 AUBURN\* 13 CBS W, 82-80 17 at Vanderbilt\* SEC W, 82-78

27 -/-FLORIDA<sup>3</sup> CBS L. 71-67 MARCH

CBS

**ESPN** 

W, 70-55

L. 80-72

-/- at Ole Miss\*

20

SOUTH CAROLINA\* **FSPN** W. 92-64 L, 74-73 11 vs. Mississippi State<sup>5</sup>

All times Eastern \*SEC conference game HOME GAMES IN CAPS

<sup>1</sup>Bluearass Showcase (Rupp Arena | Lexington, Ky.) <sup>2</sup>Champions Classic (Bankers Life Fieldhouse | Indianapolis) <sup>3</sup>Holiday Hoopsgiving (State Farm Arena | Atlanta) <sup>4</sup>CBS Sports Classic (Rocket Mortgage FieldHouse | Cleveland)

#### **COACH CAL BY THE NUMBERS**

<sup>5</sup>SEC Tournament (Bridgestone Arena | Nashville, Tenn.)

Final Four appearances over the last 12 seasons, most of any coach

Combined SEC regular-season and tournament titles (six each)

Graduates at UK after Zan Payne, Olivier Sarr, Riley Welch graduate by the end of summer

NCAA Tournament wins at Kentucky, more than anyone else in the last 12 seasons

Players drafted during the Calipari era, the most of any coach in that time period



### TV CHART



JACOB TOPPIN

Sophomore **Forward** 6-9 | 194 Brooklyn, N.Y. Rhode Island @Jtoppin0 @jtoppin\_0 (TOPP-in)



DEVIN Askew

Freshman | Guard 6-3 | 198 Sacramento, Calif. Mater Dei @babydev5 @babydev

(ASK-you)



@bboston\_

@ @brandonboston

BRANDON

Boston Jr.



TERRENCE CLARKE

Freshman | Guard 6-7 | 194 Boston Brewster Academy @terrenceclarke\_ @tclarke



10 DAVION MINTZ

Graduate | Guard 6-3 | 196 Charlotte, N.C. Creighton @deemintz1 @ davion (DAY-vee-on) (mints)



DONTAIE ALLEN

R-Freshman Guard 6-6 | 198 Falmouth, Kv. Pendleton County ■ @DontaieAllen11 @dontaieallen11 (DON-tay)



KEION BROOKS JR. Sophomore

Forward 6-7 | 205 Fort Wayne, Ind. La Lumiere School @klbj.xii (KEY-on)



RILEY WELCH

Senior | Guard 6-0 | 185 Littleton, Colo. College of the Desert @Riley\_\_Welch @riley\_\_welch Riley.Welch13



BRENNAN CANADA

Sophomore **Forward** 6-6 | 198 Mount Sterling, Ky. George Rogers Clark @brennanc14 @ @brennanc14



ZAN 20 PAYNE

R-Sophomore **Guard/Forward** 6-4 | 215 Lexington, Ky. Lexington Catholic @young\_payne2321 @alexander.payne23



CAM'RON FLETCHER

Freshman **Forward** 6-6 | 215 St. Louis Vashon @CamRonFletcher1 @camron

(CAM-run)



ISAIAH JACKSON

Freshman **Forward** 6-10 | 206 Pontiac, Mich. Waterford Mott @IJackson22 @@isaiahjackson22



KAREEM WATKINS

Freshman | Guard 5-8 | 145 Camden, N.J. Kingsway Regional @ @stink\_cvp



OLIVIER 30 SARR

Senior | Forward 7-0 | 237 Bordeaux, France Wake Forest @sarr\_olivier @ @olivier\_sarr

(oh-LIV-ee-ay)



Republic of the Congo West Virginia @Oscartshiebwe34 @oscar tshiebwe (SHEE-bway)

OSCAR

**TSHIEBWE** 

Sophomore

**Forward** 



LANCE WARE

Freshman **Forward** 6-9 | 223 Camden, N.J. Camden glanceware12 @lance.ware



**JOHN CALIPARI** 

**Head Coach** 12th Season @UKCoachCalipari @ukcoachcalipari @UKCoachCalipari (cal-uh-PEAR-ee)



**TONY BARBEE** 

Assoc. to the HC Seventh season at UK First season as assoc. to HC @CoachTonvBarbee @abarbee2250



**BRUISER FLINT** 

**Assistant Coach** First season at UK First season as assistant @bruflint14



**JOEL JUSTUS** 

**Assistant Coach** Seventh season at UK Fifth season as assistant @UKCoachJustus @ukcoachjustus



**JAI LUCAS** 

**Assistant Coach/** Recruiting Coord. First season at UK First season as assistant @CoachJLuc @jai.luc



**JOHN ROBIC** Special Asst. to the HC/Basketball Ops.

12th season at UK Fifth season as special asst.

### Alphahotical Postor

	Alphabetical Rostel											
No.	NAME	Pos	. Нт.	WT.	CL.	HOMETOWN (PREVIOUS SCHOOL)						
11	Dontaie Allen	G	6-6	198	R-Fr.	Falmouth, Ky. (Pendleton County)						
2	Devin Askew	G	6-3	198	Fr.	Sacramento, Calif. (Mater Dei)						
3	Brandon Boston Jr.	G	6-7	185	Fr.	Norcross, Ga. (Sierra Canyon)						
12	Keion Brooks Jr.	F	6-7	205	So.	Fort Wayne, Ind. (La Lumiere)						
14	Brennan Canada	F	6-6	198	So.	Mount Sterling, Ky. (George Rogers Clark)						
5	Terrence Clarke	G	6-7	194	Fr.	Boston (Brewester Academy)						
21	Cam'Ron Fletcher	F	6-6	215	Fr.	St. Louis (Vashon)						
23	Isaiah Jackson	F	6-10	206	Fr.	Pontiac, Mich. (Waterford Mott)						
10	Davion Mintz	G	6-3	196	Gr.	Charlotte, N.C. (Creighton)						
21	Zan Payne	G/F	6-4	215	R-So.	Lexington, Ky. (Lexington Catholic)						
30	Olivier Sarr	F	7-0	237	Sr.	Bordeaux, France (Wake Forest)						
0	Jacob Toppin	F	6-9	194	So.	Brooklyn, N.Y. (Rhode Island)						
34	Oscar Tshiebwe	F	6-9	260	So.	Lubumbashi, Democratic Republic of the Congo (West Virginia)						
55	Lance Ware	F	6-9	223	Fr.	Camden, N.J. (Camden)						
25	Kareem Watkins	G	5-8	145	Fr.	Camden, N.J. (Kingsway Regional)						
13	Riley Welch	G	6-0	185	Sr.	Littleton, Colo. (College of the Desert)						

#### (jay) On the Bench

iicaa	-	·u·	 3011	ii cui	"	uii (	Cit	,,,	10	021	
_						_		_	_		

Head Coach: John Calinari (Clarion, 1982)

Associate to the Head Coach: Tony Barbee (UMass, 1993)

Assistant Coaches: James "Bruiser" Flint (St. Joseph's, 1987)

Joel Justus (UNC Wilmington, 2004)

Jai Lucas (Texas, 2011)

Special Assistant to the HC/Basketball Ops.: John Robic (Denison, 1986)

Assoc. AD/Basketball Operations: Chris Woolard (UCLA, 1997)

Director of Basketball Admin.: Will Barton (Kentucky, 2013)

Strength and Conditioning Coach: Robert Harris (Kentucky State, 2009)

Athletic Trainer: Geoffrey Staton (North Carolina, 2007) Equipment Manager: Mark Evans (Kentucky, 2013) Recruiting Analyst: Brady Kennedy (Kentucky, 2016)

# POLLS, STATS, MEDIA INFO

#### CREDENTIAL REQUESTS

Requests for single-game credentials should be made as far in advance as possible and no later than five days prior to game day online at sportssystems.com/Kentucky.

#### CREDENTIAL CRITERIA

The University of Kentucky's decision to issue credentials to a media outlet for the purposes of covering a UK basketball home or away event is determined by a variety of factors. They include the following:

- Amount of coverage given to Kentucky throughout
- Intention/ability to cover all 22 sports at Kentucky
- Distribution/size of publication: free, subscription. sale on newsstands, website traffic, etc.
- Radio or TV station program format and size of audience
- Length of existence of the publication, amount of original copy generated, number of full-time employees of the publication and the journalistic experience of the reporter(s)
- Attendance at Kentucky media sessions, including Olympic sport opportunities
- Space availability
- Professionalism, which includes but is not limited to conduct at games, press conferences, practices, on social media, etc.

The University of Kentucky has the right to revoke credentials under its own discretion

#### INTERVIEW POLICIES-GENERAL

All interviews with University of Kentucky basketball players or staff members must be arranged through the Communications and public relations office. Media should never contact a player or coach directly.

The Wildcat Coal Lodge, dormitories, team locker rooms and other team quarters are private team areas. Media members are not permitted in these areas unless accompanied by appropriate university personnel.

#### PRACTICE/PRESS CONFERENCES

Other than announced exceptions, UK basketball practices are closed to the media. UK will accept requests to attend practice All requests must be made by 10 a.m. the day before the practice. In cases in which practices are open to the media, no cell phones are allowed in the practice facility.

Player interviews are conducted prior to practices the day before a game and will be available to all UK media in the Joe Craft Center lower-level lobby. UK will accept requests for player interviews, but they must be submitted 24 hours prior to the scheduled availability

Coach John Calipari or an assistant coach will meet with members of the media immediately following player interviews in the lower level lobby of the Joe Craft Center.

Game-day shoot-arounds are closed to the media.

#### TELEPHONE PLAYER INTERVIEWS

Telephone interviews are available to the media on a call-back basis. Individual player and coach telephone numbers will not be given to members of the media.

Players are instructed not to conduct interviews when contacted directly by telephone. The communications and public relations office will arrange for telephone interviews at a time most convenient for the student-athlete.

Other special requests are handled on a case-by-case basis.

#### POSTGAME INTERVIEWS

Following each game, there is a cooling-off period, during which time the players shower and dress. Approximately 10 minutes after the game ends, Coach Calipari conducts his postgame press conference while a player is taken to the UK Sports Network.

Following Coach Calipari's press conference and the cooling-off period, selected UK players are brought to the media interview

#### **Associated Press Top 25** March 8

- 1. Gonzaga (61)
- 2. Baylor (2)
- 3. Illinois
- 4. Michigan
- 5. Iowa
- 6. Alabama
- 7. Houston
- 8. Arkansas
- 9. Ohio State
- 10. West Virginia
- 11. Kansas
- 12. Oklahoma State
- 13. Texas
- 14. Villanova
- 15. Florida State
- 16. Virginia
- 17. Creighton
- 18. Loyola Chicago
- 19. San Diego State
- 20. Texas Tech
- Purdue
- 22. Virginia Tech
- 23. Colorado
- 24. Southern Cal
- 25. Oklahoma

Receiving Votes: BYU 93, Oregon 67, UConn 53, Clemson 25, Wisconsin 24, Tennessee 14, Wichita State 13, St. Bonaventure 11, Winthrop 7, VCU 4, LSU 2, UC Santa Barbara 1, San Diego 1, Michigan State 1

### **USA Today Coaches Poll**

- 1. Baylor (32)
- 2. Gonzaga
- 3. Houston
- 4. Michigan
- 5. Alabama 6. Arkansas
- 7. UCLA
- 8. Illinois
- 9. Southern Cal
- 10. Florida State
- 11. Villanova
- 12. Lovola Chicago
- 13. lowa
- 14. Creighton
- 15. Ohio State
- 16. Kansas
- 17. Oregon 18. West Virginia
- 19. Oklahoma State
- 20. Oregon State
- 21. Texas
- 22. Texas Tech
- 23. Colorado
- 24. Virginia
- 25. Syracuse

Receiving Votes: San Diego State 63, Oral Roberts 57, Purdue 54, Oklahoma 48, Wisconsin 27, Virginia Tech 16, BYU 12, Drake 9, Winthrop 8, Florida 8, Maryland 7, UConn 6, Clemson 5, Rutgers 5, LSU 5, Memphis 2, Tennessee 1, Georgia Tech 1

UK Rankings by the Week

KenPom.com

19

36

41

50

50

50

43

55

53

52

57

62

49

52

46

50

49

NET

144

88

97

82

74

80

76

64

65

59

60

Week

Nov. 29

Dec. 6

Dec. 13

Dec. 20

Dec. 27

Jan. 3

Jan. 10

Jan. 17

Jan. 24

Jan. 31

Feb. 7

Feb. 14

Feb. 21

Feb. 28

March 7

March 14

Final

#### **UK in the Rankings Team Rankings**

Category	Stat	SEC [NCAA]
Scoring	70.4	11th [193rd]
Scoring Defense	70.2	6th [175th]
Scoring Margin	+0.3	10th [191st]
Free-Throw %	.729	6th [94th]
Field-Goal %	.417	12th [277th]
Field-Goal % Def.	.413	4th [59th]
3-Point FG %	.335	6th [177th]
3-Point FG % Def.	.312	4th [57th]
Rebounds Per Game	38.0	6th [55th]
Opponent Rebs. Per Game	36.2	9th
Rebounding Margin	+1.8	8th [126th]
Blocks Per Game	5.9	2nd [3rd]
Assists Per Game	12.6	10th [218th]
Steals Per Game	6.3	12th [186th]
Turnover Margin	-1.3	12th [257th]
Assist-to-TO Ratio	0.9	8th [228th]
Off. Rebs. Per Game	12.0	7th [42nd]
Def. Rebs. Per Game	26.0	6th [129th]
Def. Rebound %	.695	9th
Off. Rebound %	.326	6th
3-Point FG Per Game	6.4	11th [255th]

#### **Individual Rankings**

Category/Player	Stat	SEC [NCAA]
3-Point FGs Per Game/Mintz	2.2	6th [153rd]
Assist-to-TO Ratio/Mintz	1.6	3rd [183rd]
Blocks Per Game/Jackson	2.6	1st [15th]
Def. Rebs. Per Game/Jackson	4.5	9th [311th]
Double-Doubles/Sarr	3	T12th [T225th]
Double-Doubles/Brooks Jr.	2	T16th [T333rd]
Double-Doubles/Jackson	2	T16th [T333rd]
Minutes Per Game/Mintz	30.8	18th
Rebounds Per Game/Jackson	6.6	9th [221st]

### SEC Standings

Team	SEC Record	Overall Record
Alabama <sup>^</sup>	16-2 (.889)	26-7 (.788)
Arkansas	13-4 (.765)	25-6 (.807)
LSU	11-6 (.647)	19-10 (.655)
Tennessee	10-7 (.588)	18-9 (.667)
Florida	9-7 (.563)	15-10 (.600)
Ole Miss	10-8 (.556)	16-12 (.571)
Missouri	8-8 (.500)	16-10 (.615)
Kentucky	8-9 (.471)	9-16 (.360)
Mississippi State	8-10 (.444)	18-15 (.546)
Georgia	7-11 (.389)	14-12 (.539)
Auburn	7-11 (.389)	13-14 (.482)
South Carolina	4-12 (.250)	6-15 (.286)
Texas A&M	2-8 (.200)	8-10 (.444)
Vanderbilt	3-13 (.188)	9-16 (.360)

#### Communications & PR Staff



#### **Eric Lindsey** Director

Office - 859.257.8429 Cell - 859.619.0944 eric.lindsey@uky.edu



#### Deb Moore Associate Director Office - 859.559.5781 Cell - 859.559.5781

deb.moore@uky.edu

#### Honoring the Cats

#### **Dontaie Allen**

. SEC Freshman of the Week (Jan. 4)

#### **Brandon Boston Jr.**

- Wooden Award Preseason Top 50
- Bluegrass Showcase All-Tournament Team
- Preseason All-SEC First Team (Media/ Coaches
- Julius Erving Award Preseason Watch List
- CBS Sports Preseason All-America Third Team
- Stadium Preseason All-America Third Team
- Naismith Trophy Preseason Watch List
- NABC Player of the Year Preseason Watch List

#### **Terrence Clarke**

- · Jerry West Award Preseason Watch List
- Naismith Trophy Preseason Watch List

#### Isaiah Jackson

- All-SEC Freshman Team (Coaches)
- All-SEC Defensive Team (Coaches)
- SEC Freshman of the Week (Feb. 22)
- Karl Malone Award Preseason Watch List

#### **Davion Mintz**

• Senior CLASS Award Candidate

#### **Olivier Sarr**

- SEC Community Service Team
- · Senior CLASS Award Candidate
- Wooden Award Preseason Top 50
- Bluegrass Showcase All-Tournament Team
- Preseason All-SEC Second Team (Media/ Coaches)
- Kareem Abdul-Jabbar Award Preseason Watch List
- ESPN's Dick Vitale Preseason All-America First Team

#### Despite Record, Wildcats Showed Signs of Improvement

The winningest program in college basketball does not accept moral victories. After going 9-16, posting the program's second losing record since 1927 and missing the NCAA Tournament, there is no other way to slice the season other than a disappointment.

"At the end of the day, we know this is Kentucky and it was unacceptable what just happened for the season," said John Calipari, who experienced just his second losing campaign in 29 seasons as a college head coach. "We can put it on COVID, no summer. We could do whatever we want to do. New guys, Keion (Brooks Jr.) didn't play, blah, blah. It's still unacceptable."

There were so many could haves (struggling to close out games in the final four minutes), should haves (UK led in the second half in 12 of the 16 losses) and would haves (the Wildcats played just one game, the final one of the season, with its full complement of scholarship players), but ultimately UK simply fell short of every measure the program measures itself up to.

Having said that, Calipari walked away at the end of the season with a sense of pride for the kids and the staff because they never stopped fighting.

"All these kids have been through and they never stopped," Calipari said. "They gave us an effort every night in practice, every game. We were lacking and flawed in different ways as a team, but they fought. I would say disappointed in the record but not disappointed in these kids."

The fight showed over the course of the season, even if it didn't always show in the final results that mattered.

Although it won't make up for the bottom line of a historically down season, the staff and players could take pride in the improvements they showed over the course of 2020-21 season. A snapshot of those:

- The Wildcats averaged 72.6 points over the final 18 games. They averaged 64.9 points in the first seven nonconference games
- UK shot 36.5% from 3 in league play and the Southeastern Conference Tournament. In the first seven games, UK shot 25% from long range
- The Wildcats made 75.3% at the free-throw line over the final 18 games. In the first seven games, they shot 66.2% at the charity stripe
- UK averaged 6.3 rejections per game in league play and the SEC Tournament. In the first seven games, UK averaged 5.0 blocks per contest
- Kentucky held two of seven nonconference foes to 40% or less from the field. UK limited 10 of 18 opponents to 40% or less after that
- The Wildcats scored at least a point per possession in 10 of their final 18 games. They did it just once in the seven nonconference matchups

#### Clarke Dies in Car Accident at 19 Years Old

Terrence Clarke died on April 22 after sustaining fatal injuries from a car accident in Los Angeles. He was 19 years old.

Clarke had recently completed his freshman season at UK and was preparing for the 2021 NBA Draft.

"(Clarke's) heart was overflowing with love for his family, his friends and his teammates," John Calipari said. "He was as caring of a person as I have ever coached. His enthusiasm and energy – not just for basketball, for life – are what we all hope to have in our journey. Terrence had figured that part out – that if you wake up every day with a smile on your face and a joy in everything you do, this life is beautiful. ... I loved Terrence Clarke and I was hard on Terrence Clarke. I made sure he knew both because I would tell him. I wanted what was best for him, and there is no doubt in my mind that he was headed towards greatness."

Clarke announced in March that he was pursuing his dreams of playing professional basketball and had declared for the NBA Draft. Despite missing most of the 2020-21 season with an injury, Clarke remained a talented prospect with a bright future.

"As an adolescent, having the privilege to put on the Kentucky uniform and play in front of the BBN was always a lifelong goal of mine," Clarke said last month when he declared for the NBA Draft. "Although it was hindered due to things out of my own control, the experience is something I will keep with me forever. I have grown a lot with this experience and I will never take it for granted. ... Thank you to Coach Cal, the coaching staff and my teammates. BBN, I hope to make you all proud as a I pursue my dreams."

Clarke was limited to eight games in his lone season with Kentucky in 2020-21 because of a right leg injury. He made six starts and averaged 9.6 points, 2.6 rebounds and 2.0 assists per game.

The 6-foot-7 guard scored in double figures in four of his first five games and was shooting 49.1% prior to the North Carolina game, when he suffered his leg injury. Clarke played through the injury vs. UNC and the next game at Louisville before being sidelined for the conference season. Despite missing more than two months of action, Clarke battled back to provide support and depth for his teammates in the Southeastern

Conference Tournament game vs. Mississippi State.

Clarke's on-court UK highlights included a 22-point, three-assist game vs. Georgia Tech in early December. He was 9 of 14 from the floor with

three 3-pointers. Clarke also scored 15 points and grabbed six rebounds vs. Richmond, posted 14 points with three assists vs. Notre Dame, and made his college debut with 12 points, four assists and three steals in the rout of Morehead State.

Clarke signed with Kentucky out of Boston as one of the top prospects in the 2020 high school class. A consensus five-star prospect, he was

ranked as high as No. 8 in the final Rivals rankings.

The 2020 England Preparatory School Athletic Council AAA Player of the Year led Brewster Academy to the 2019 National Prep Championships

and had his team back in the 2020 finals before the COVID-19 pandemic canceled the rest of the event.

Clarke is survived by his parents, Osmine Clarke and Adrian Briggs, and his three siblings, Tatyana Gray, Gavin Clarke and Madison Adrianne.

#### Wildcats Land Transfers Grady, Tshiebwe

West Virginia transfer Oscar Tshiebwe, a formidable and productive forward with great size, signed with Kentucky in mid-January and joined the team on campus on Feb. 1. He began practicing with the team soon after clearing COVID-19 medical protocols. Then in late March, UK added graduate transfer Kellan Grady, who averaged at least 17.1 points in all four seasons at Davidson. He will join UK this summer after finishing up his degree at Davidson.

A look at the two additions:

#### Kellan Grady

Grady, a 6-foot-5 guard, will join Kentucky after scoring more than 2,000 points in four seasons at Davidson.

Under NCAA graduate transfer rules, Grady will be eligible to play for the Wildcats in the fall after graduating from Davidson with an undergraduate degree in sociology. He is expected to graduate in May.

Grady will be Kentucky's fourth graduate transfer over the last four seasons. UK added Reid Travis from Stanford for the 2018-19 season, Nate Sestina from Bucknell for 2019-20 and Davion Mintz from Creighton this past season. Travis helped anchor a frontcourt that went to the 2019 Elite Eight, Sestina provided valuable depth and timely shooting for the 2020 Southeastern Conference champions, and Mintz was Kentucky's leading scorer and 3-point shooter in 2020-21.

"Kellan has established himself as one of the best players in the country," John Calipari said. "His size, his skills, his scoring ability and his playmaking ability speak volumes to the player that he is. Kellan played in a great program under a terrific coach, Bob McKillop. He is a four-year starter whose toughness and fight will add to our team. His game-to-game consistency – his scoring, his ability to share the ball and his defense – is part of what makes him special, and we are ecstatic to have him join a team that was close last season but needed what he gives us to get over to the top."

Grady was a prolific scorer at Davidson who scored 2,002 career points on 47.2% career shooting. With 240 career 3-pointers, Grady made at least 51 treys in all four seasons and shot a career-best 38.2% from behind the arc in 2020-21. He has 21 games with at least four 3-pointers. Grady reached the 2,000-point milestone in Davidson's final game of 2020-21 and was the sixth player in program history to achieve the mark.



#### **2020-21 Lead-Deficit Comparison**

Opponent	Biggest Lead	Biggest Deficit	Biggest Run	Changes	Ties	Led	Trailed	Result
MOREHEAD ST.	39 (2nd)	N/A	7-0	0	1	38:29	0:00	W, 81-45
RICHMOND	6 (2nd)	16 (2nd)	6-0	14	12	10:36	21:55	L, 76-64
vs. Kansas	13 (1st)	5 (2nd)	15-0	6	8	26:14	8:30	L, 65-62
vs. Georgia Tecl	h 3 (1st)	20 (2nd)	7-0	8	2	5:56	31:12	L, 79-62
NOTRE DAME	4 (1st)	24 (2nd)	16-0	1	1	1:56	37:13	L, 64-63
vs. North Caroli	na 11 (1st)	12 (2nd)	7-0	3	4	24:40	13:02	L, 75-63
at Louisville	4 (1st)	7 (2nd)	6-0	10	6	11:55	24:07	L, 62-59
at Mississippi S	t. 8 (20T)	9 (2nd)	10-0	9	5	13:04	31:06	W, 78-73 <sup>20T</sup>
VANDERBILT	9 (1st)	6 (1st)	9-0	5	14	10:59	17:41	W, 77-74
at Florida	25 (2nd)	5 (1st)	13-0	3	3	32:16	5:02	W, 76-58
ALABAMA	N/A	20 (2nd)	8-0	0	1	0:00	39:17	L, 85-65
at Auburn	7 (1st)	10 (2nd)	9-0	4	5	19:45	13:02	L, 66-59
at Georgia	7 (2nd)	9 (1st)	10-0	10	2	12:56	25:10	L, 63-62
LSU	17 (2nd)	2 (1st)	10-0	2	2	37:44	0:15	W, 82-69
at Alabama	2 (2nd)	11 (2nd)	10-0	6	9	3:06	28:50	L, 70-59
at Missouri	N/A	13 (1st)	8-0	0	1	0:00	39:16	L, 75-70
TENNESSEE	10 (2nd)	11 (2nd)	9-0	8	10	22:17	10:42	L, 82-71
ARKANSAS	6 (1st)	12 (2nd)	8-0	13	6	15:19	22:34	L, 81-80
AUBURN	14 (2nd)	9 (1st)	9-0	1	2	16:30	21:33	W, 82-80
at Vanderbilt	17 (1st)	N/A	10-0	0	1	38:56	0:00	W, 82-78
at Tennessee	21 (2nd)	3 (1st)	15-0	3	2	35:25	3:01	W, 70-55
FLORIDA	10 (1st)	4 (2nd)	11-0	14	9	22:08	13:51	L, 71-67
at Ole Miss	6 (2nd)	10 (1st)	8-0	5	4	7:13	30:27	L, 70-62
SOUTH CAROLIN		2 (1st)	10-0	3	5	36:21	1:48	W, 92-64
vs. Mississippi S		15 (2nd)	9-0	6	4	4:58	32:01	L, 74-73
BIGGEST/MOST		24	16-0	14	14	38:56	39:17	
TOTALS							471:35	

The Boston native was one of the Atlantic 10's best players from the start of his college career. Grady is a four-time All-A-10 selection, including a two-time first-team pick. He won A-10 Player of the Week five times in his Davidson career in addition to five A-10 Rookie of the Week honors in his breakthrough 2017-18 campaign. Grady was named A-10 Rookie of the Year that season.

Grady averaged 17.4 points in his time at Davidson, scoring 18.0 points per game his freshman season, 17.3 as a sophomore, 17.2 as a junior and 17.1 this past season. With an ability to play either guard position, he averaged 4.6 rebounds and 2.4 assists per game in 2020-21.

The scoring consistency of Grady will be a welcomed addition to UK, which posted its lowest scoring average and field-goal percentage in the 12-season Calipari era. Grady has scored in double figures 96 times in his career, 20 or more points 44 times and 30 or more six times. His career high is 39 points, set his freshman season.

Davidson posted a winning record in all four seasons with Grady on the roster, including an NCAA Tournament appearance in 2018 that coincidentally pitted him vs. Kentucky in the first round. He scored 16 points in the 78-73 loss.

Grady was a top-70 prospect (Rivals and 247Sports) out of high school. He was an all-state selection out of Northfield Mount Hermon School.

#### Oscar Tshiebwe

Under NCAA transfer rules, Tshiebwe, a 6-9, 260-pound forward with a 7-5 wingspan, was not eligible for competition for the remainder of the 2020-21 season after transferring to UK.

Tshiebwe made an instant impact at West Virginia, playing and starting in all 31 games as a freshman. He led the Mountaineers in scoring (11.2 points per game), rebounding (9.3 boards per game) and blocks (1.0) in 23.3 minutes per game, helping guide West Virginia to a 21-10 record. He shot 55.2% from the floor and 70.8% from the free-throw line.

"We recruited Oscar two years ago and absolutely fell in love with his effort, his energy and his desire to improve," Calipari said. "Oscar has a rare combination of strength and skill with tremendous length, not to mention he's a wonderful kid. There is no question his time at West Virginia was well spent playing for a terrific coach and friend in Bob Huggins."

Tshiebwe was named to the All-Big 12 Second Team and was a unanimous selection to the Big 12 All-Freshman Team. He also made the Big 12 All-Newcomer Team, the National Association of Basketball Coaches District 8 First Team, the U.S. Basketball Writers Association District II Team and the Academic Big 12 All-Rookie Team.

The Congo native scored in double figures in a team-high 19 games and posted 10 double-doubles in his freshman season. He was first in the Big 12 in offensive rebounds per game with 4.1, second in rebounding and led the country in offensive rebounding percentage (19.0%).

Tshiebwe was off to another solid start this past season, his sophomore season, averaging 8.5 points on 52.3% shooting in addition to 7.8 rebounds. In his last game, on Dec. 29, he recorded 12 points and 15 rebounds in 21 minutes.

Prior to West Virginia, Tshiebwe was considered a five-star prospect by Rivals and 247Sports. He was a McDonald's All American after leading Kennedy Catholic High School (Hermitage, Pennsylvania) to a 27-3 record and the Pennsylvania 6A state title as a senior.

Tshiebwe averaged 23.2 points as a senior and scored 1,480 points during his high school career. He was the 2019 Gatorade Pennsylvania Boys Basketball Player of the Year.

Originally from Lubumbashi, Democratic Republic of the Congo, Tshiebwe is the third undergraduate transfer the Wildcats have welcomed in the last calendar year. Senior forward Olivier Sarr transferred from Wake Forest and sophomore forward Jacob Toppin came from Rhode Island. They both established key roles with the 2020-21 Kentucky team.

#### Boston, Clarke, Sarr Declare; Jackson 'Testing Waters'

Four Wildcats from the 2020-21 team -- Brandon Boston Jr., Terrence Clarke, Isaiah Jackson and Olivier Sarr -- declared for the NBA Draft after the season with one -- Jackson -- leaving open the option of a return.

Boston, Clarke and Sarr announced they were entering the draft and forfeiting their collegiate eligibility.

Jackson's scenario, at this time, is a bit different. When he announced his intentions in March, he indicated he plans to go through the draft evaluation process but is open to the possibility of a return.

Jackson will have some time to explore his options. The NBA recently announced the 2021 NBA Draft will take place July 29 and the NBA Combine will be June 21-27. Under NCAA rules, Jackson will have until July 7 to make a final decision as to whether he wishes to remain in the draft or return to Kentucky. He can sign with an NCAA-certified agent and receive feedback during that process.

Davion Mintz could also enter the draft. Although Mintz was a graduate student this season, he has the option to return to Kentucky with the NCAA's



additional COVID season of eligibility. He has not revealed his plans at this point.

Kentucky's current draft-eligible Wildcats all played key roles in the 2020-21 season.

Boston tied Mintz with a team-best 11.5 scoring average and 17 games in double figures. He led the team in steals and made 23 3-pointers over the final 12 games after making seven in the first 13.

Clarke's season was significantly shortened by a right leg injury that forced him to miss all of the Southeastern Conference regular season. Prior to getting injured, he was one of the Wildcats' leading scorers with double-figure scoring performances in four of his first five games. He died tragically April 22 in a car crash in Los Angeles at the age of 19.

Jackson quickly emerged as one of the best young frontcourt players in the country. The forward ranked 15th in the country and first in the SEC with 2.6 blocks per game. He developed into an offensive threat late in the season and scored in double figures in six straight games to end the regular season. He also grabbed 6.6 rebounds per game.

Sarr played a central part in UK's season both on and off the court. One of three team captains, Sarr averaged 10.8 points, 5.2 rebounds and 1.2 blocks per game and led the team with three double-doubles. He scored in double figures in nine of the final 12 game of the season with three straight performances of 14 points or more to end 2020-21.

Since John Calipari joined the Kentucky program for the 2009-10 season, UK has produced 41 NBA Draft picks over 11 seasons, far and away more than any other school. Included in the 41 are 31 first-rounders, three No. 1 overall picks and 21 lottery selections.

Of the 28 players at UK who have declared for the NBA Draft after their freshman seasons under Calipari, 26 have been first-round picks (and all 28 have played in an NBA game). Calipari is 30 for 32 in that regard when including his players from Memphis.

Of the 66 players who have finished their college careers at Kentucky under Calipari (through the 2019-20 season), 41 were selected in the NBA Draft, a 62.1% success rate. Another six of those made the NBA, and the majority of the rest were walk-ons.

Calipari's players are not only reaching the next level, they are succeeding when they do. Since 2010, eight of his players have garnered 26 All-Star selections. Derrick Rose (from Memphis) was named league MVP in 2011. Five of his players have been tabbed All-NBA (Rose, John Wall, Anthony Davis, DeMarcus Cousins and Karl-Anthony Towns), three have been named NBA Rookie of the Year (Rose, Tyreke Evans and Towns), and 14 players from Calipari's first 10 teams at Kentucky have made the NBA All-Rookie teams.

#### Wildcats Ink Three in Fall Signing Period

In a year where a lot changed, one thing remained a constant; John Calipari and his staff can recruit better than anyone else, singing three of the nation's top players in the early fall signing period. Highly rated prospects Daimion Collins, Bryce Hopkins and Nolan Hickman all inked national letters of intent with UK in November.

All three players are consensus four- or five-star prospects and are ranked in the top 50 by at least one major national service. They will join the program for the 2021-22 season. Collins and Hickman were named 2021 McDonald's All Americans.

"Our fans have heard me talk a lot about what it means to be 'Built Different.' When you talk about this fall class, you've got three kids who are built to play here at Kentucky," Calipari said. "They wanted to be a part of this culture. They wanted to play against other really good players. They didn't need any promises or guarantees – only the promise that this is going to be the hardest thing they've ever done and that we will challenge them to become the best version of themselves.

"This place isn't for everybody and it takes a certain type of player – a 'Built Different' mentality – to come here and be in this competitive environment. These three are ready to take that step.'

With the spring signing period still to go, UK is going to be in the mix for one of the top classes in the nation again. Rivals and 247 Sports ranked UK No. 3 following the fall signing period.

In every season in the Calipari era, the Wildcats have signed a top-three recruiting class according to the Recruiting Services Consensus Index, which tallies major recruiting rankings and plugs them into a formula to calculate a consensus ranking. With the fall additions, Kentucky has signed 62 top-50 recruits, 47 top-25 players and 26 top-10 players (according to Rivals) in what will now be Calipari's 13 recruiting classes at Kentucky.

UK can only comment on prospective student-athletes who have signed official paperwork to play at Kentucky.

- Collins Forward | 6-foot-9 | Atlanta, Texas | Averaged 35.2 points, 14.4 rebounds. 7.0 assists and 6.2 blocks per game as a senior at Atlanta High School | Ranked No. 10 overall player in the 2021 class by Rivals and 247 Sports | Five-star prospect | Wingspan of 7-4 | Explosive athlete | Exceptional shot-blocker and has the athletic ability to defend on the perimeter | McDonald's All American | Selected for Allen Iverson Classic | Sports Illustrated All-America Third Team | Texas 3A All-State Team | Naismith All-American Third Team | MaxPreps Texas Player of the Year | MaxPreps
- Hickman Guard | 6-2 | Seattle | Four-star prospect | Averaged 16.0 points, 3.3 assists and 2.5 rebounds per game for Wasatch Academy as a senior | Led his high school to GEICO Nationals | No. 28 overall player and the No. 4 point guard by ESPN | 6-8 wingspan | Versatile offensive game | McDonald's All American | Selected for Allen Iverson Classic | MaxPreps Utah Player of the Year | All-State First Team selection by Scorebook and a Class 3A Associated Press First Team honoree as a junior
- Hopkins Forward | 6-7 | Oak Park, Illinois | Four-star prospect | Averaged 24.4 points, 12.5 rebounds, 3.0 assists, 1.8 steals and 1.5 blocks per game as a senior | Ranked as high as No. 25 overall by ESPN | Versatile combo-forward who can score on all three levels | Chicago Land Prep Hoops All-State First Team | Chicago Sun Times All-Area Team | MaxPreps Illinois Player of the Year | Selected for Allen Iverson Classic | Twotime Chicago League Lawless Player of the Year | Illinois High School Association 3A All-State First Team pick as a junior

#### Barbee Named Head Coach at Central Michigan

Tony Barbee, a key member of the staff since the 2014-15 season, was named the new head coach of the Central Michigan men's basketball program on April 23.

Barbee departed UK after an impactful seven seasons in Lexington, where he served as a special assistant to the head coach in his first season, assistant coach for the next five years and associate to the head coach this past season.

In every position, Barbee played a major role in the strategy and game planning of an impressive run that included 187 wins, five NCAA Tournament appearances, a Final Four berth, three Elite Eight runs, four Southeastern Conference regular-season championships and four SEC Tournament titles.

The last seven seasons at Kentucky have been incredible," Barbee said. "To have the opportunity to coach at a historic and tradition-rich school like Kentucky has been a dream come true, and I want to thank Coach Cal and Mitch Barnhart for placing their faith in me to be a part of this storied program.

"From the moment I first put on that jersey as a player at UMass through my time at Memphis and most recently at Kentucky as an assistant, Coach Cal has been a mentor to me. I have learned so much from him, and the players-first approach that we have instilled at every place we have been together will carry on with me at Central Michigan. I want to thank Mitch Barnhart for giving me the opportunity to work and grow as a coach.

"I will always cherish the incredible friends and memories we built over the last seven seasons. I enjoyed every second of it. Thank you to the Big Blue Nation for all of your love and support.'

Barbee has been a part of John Calipari's Hall of Fame career both as a player and as a

# Measurables **Olivier Sarr**

#### Wing Span

т

#### **Max Vertical**

#### **Hand Width**

3/4-Court Sprint 185-Pound Bench

1. Olivier Sarr - 7'3.50"	1. Jacob Toppin - 42.5"	1.
2. Dontaie Allen - 7'2.50"	2. Cam'Ron Fletcher - 40.0"	2. K
2. Isaiah Jackson - 7'2.50"	3. Davion Mintz - 39.0"	T3. E
T4. Keion Brooks Jr 7'1"	4. Terrence Clarke - 38.5"	T3.
T4. Lance Ware - 7'1"	5. Isaiah Jackson - 37.5"	T5.

1. Dontaie Allen - 11.5" Brennan Canada - 10.0"

T5. Lance Ware - 9.75'

Devin Askew - 9.75"

1. Isaiah Jackson - 3.21 1. Davion Mintz - 14 reps 3. Jacob Toppin - 3.33

Keion Brooks Jr. - 10.5" 2. Brennan Canada - 3.31 2. Olivier Sarr - 12 reps 3. Lance Ware - 7 reps Isaiah Jackson - 10.0" 4. Cam'Ron Fletcher - 3.35 4. Riley Welch - 6 reps T5. Devin Askew - 3.36 5. Keion Brooks Jr. - 5 reps

T5. Jacob Toppin - 9.75" T5. Brandon Boston Jr. - 3.36

Miscellaneous Stats

#### **Charges Drawn**

Olivier Sarr - 7 Davion Mintz - 4

#### First Sub

Keion Brooks Jr. - 7 Lance Ware - 7 Dontaie Allen - 6 Davion Mintz - 4 Jacob Toppin - 4 Devin Askew - 3 Isaiah Jackson - 3 Terrence Clarke - 1

#### 5-Second Violations

Forced by Kentucky - 2 Forced by Opponent - 0

#### 10-Second Violations

Forced by Kentucky - 1 Forced by Opponent - 0

#### **Shot-Clock Violations**

Forced by Kentucky - 14 Forced by Opponent - 12

#### **Tipoffs (including OT)** Won by Kentucky - 18

Won by Opponent - 9

#### 3-Point Plays

Brandon Boston Jr. - 8 Isaiah Jackson - 4 Davion Mintz - 4 Olivier Sarr - 4 Jacob Toppin - 2 Devin Askew - 1 Keion Brooks Jr. - 1 Terrence Clarke - 1 Lance Ware - 1

#### 4-Point Plays

Devin Askew - 1

coach. Barbee was an important player in the remarkable turnaround at UMass in the early 1990s and served as an assistant in all three of Calipari's college head coaching stops at UMass, Memphis and UK.

"Tony is one of the best coaches I have ever coached with or against," Calipari said. "He has an unbelievable basketball mind. The game plans that he put together for us, especially on defense, were second to none. I have known him since he was 15 and I know how much this game means to him. He is my brother and always will be. I expect big things to happen for Central Michigan and their players under Tony's leadership. He is ready for this and I look forward to watching his success."

Barbee completed his seventh season with the Kentucky men's basketball program and his first as the associate to the head coach in 2020-21. After playing a key role in Kentucky's game management and Xs and Os as an assistant for five seasons, he took on an increased responsibility in game planning, scouting opponents, and helping Calipari formulate the team's approach in practices and in games this past season.

As an assistant coach, Barbee took on the role of UK's defensive specialist on the bench, solidifying Kentucky as one of the best defensive teams in the country on an annual basis. In addition to his coaching and on-court development with players, Barbee helped secure a top-three recruiting class in every season, including the No. 1 hauls in 2016, 2017 and 2020, as designated by the Recruiting Services Consensus Index.

In his five seasons as an assistant coach, UK went to the NCAA Tournament in every season (the 2020 tournament was canceled due to the COVID-19 pandemic) and sent a combined 13 players to the NBA Draft with 10 first-round picks and eight lottery selections.

During the 2014-15 season, Barbee served as the special assistant to the head coach, where he assisted Calipari in a variety of roles, including game-plan preparation, practice plans and administrative duties within everyday basketball operations. With Barbee's help, the Wildcats enjoyed one of the bestseasons in program history, becoming the first team in NCAA history to begin a season 38-0 while claiming the SEC regular-season and tournament crowns, advancing to the program's fourth Final Four in five seasons, and helping six players go in the NBA Draft.

Barbee was previously the head coach at UTEP and at Auburn. During his four-year tenure at the helm of the Miners program, starting with the 2006-07 season, Barbee averaged 20.5 wins per season and exceeded his win total from year to year. His most prolific season at UTEP was his last, in which he led the Miners to a 26-7 overall record, a Conference USA regular-season title and an NCAA Tournament appearance in 2010.

Barbee became Auburn's head coach prior to the start of the 2010-11 season. He spent four seasons as the head coach of the Tigers.

As a head coach, Barbee has a 131-127 record.

#### Justus Accepts Assistant Coach Position at Arizona State

Joel Justus accepted an assistant coach position at Arizona State and departed UK after seven successful seasons on staff.

Justus joined UK for the 2014-15 season and made an immediate impression, first imple-

menting a more analytics-focused approach to the program in his first two seasons and then quickly growing into one of the nation's top young recruiters and on-court teachers as an assistant coach for five seasons.

With Justus on staff, UK totaled 187 wins, five NCAA Tournament appearances, a Final Four berth, three Elite Eight runs, four Southeastern Conference regular-season championships and four SEC Tournament titles over the last seven seasons.

"It is hard for me to believe that my time at Kentucky has come to an end," Justus said. "The memories I have of this place, the players I have been fortunate enough to coach and form lifelong relationships with, and the honor I have had to coach at the winningest program in college basketball is something I will never take for granted. It has been the opportunity of a lifetime.

"With that said, this was a challenge and an opportunity at Arizona State under Bobby Hurley that I felt like was in the best interest of my career as I continue to chase my dreams in the coaching profession. I want to thank Coach Calipari for taking the chance on me seven years ago to work for the greatest tradition in college basketball and learn at the highest level. I also want to thank Mitch Barnhart for entrusting me with playing a part in this program to lead our student-athletes.

"Kentucky will always hold a special place in my heart. To the young men I have had the privilege of coaching at Kentucky, you will always be family."

Justus has solidified himself as one of the top young assistants in the country. The Athletic tabbed Justus as one of the top 40 people in college basketball under 40 and ESPN named him one of the nation's top 40 coaches less than 40 years old in 2020.

"Joel talked to me about this opportunity to be at Arizona State with a terrific coach in Bobby Hurley to be the top assistant," John Calipari said. "He had my blessing, but I want to make sure we all recognize that we are losing someone who was a big, big part of all our success over the last several years. From Shai Gilgeous-Alexander to Keldon Johnson to Immanuel Quickley and others, Joel was not only the point guy with some of our players who became special, he helped develop them, teach them and challenge them. I wish him the best and I will always be a great supporter of his."

Justus joined the staff for the historic 2014-15 season as the director of analytics. Using Justus' analytics, Kentucky's players bought in to a two-platoon system that helped the Wildcats become one of the most efficient teams in the country, including the most dominant defensive team in recent history, as UK became the first team in college basketball history to start a season 38-0.

Justus analyzed player and team performance, utilizing various stats and data to help develop efficient strategies through video. He developed tools that streamlined the decision-making process of the coaching staff using advanced statistical modeling and analysis.

Justus also analyzed large data sets to aid the coaching staff's scouting reports as well as postgame analysis. He assisted in day-to-day operations of the program, which included coordinating with NBA personnel while assisting in many areas of basketball operations.

After successfully integrating analytics into the daily culture of the program, he was ele-

		U	N 5	RE	יוטב	u VE	. AF	' Ka	Inke	ed U	bb	one	nts	an	d ds	an	AP	Ka	nke	a U	ppo	ner	יד ט	nue	ru			
														Op	pone	nt Ra	nk											
Centucky (RK)	1	2	3	4	5	6	7	8	9	10	11	12	13	14	15	16	17	18	19	20	21	22	23	24	25	RV	NR	TOTAL
	-	0-1	0-1	1-0	2-0	2-0	-	2-0	1-0	-	0-1	-	-	-	-	2-0	1-0	1-0	-	1-0	3-0	1-0	-	-	-	6-2	46-3	69-8
!	1-0	-	-	0-1	1-0	0-1	-	-	-	-	-	1-0	1-0	-	1-0	-	1-0	-	0-1	-	-	-	-	-	-	4-0	24-0	34-3
	-	-	-	1-0	-	-	-	-	0-1	-	-	1-0	-	-	-	-	-	-	-	0-1	-	-	-	-	-	1-0	17-0	20-2
	-	0-1	-	-	-	-	0-1	0-1	-	-	-	-	-	1-0	-	-	-	-	-	-	-	-	-	-	1-0	2-0	9-2	13-5
i	1-0	-	-	-	-	0-1	-	-	-	1-0	-	-	-	-	-	-	-	-	0-1	-	-	-	-	1-0	-	1-0	9-0	13-2
i	-	-	-	-	0-1	-	1-0	1-0	-	0-1	-	-	-	-	-	-	-	-	1-0	-	-	-	-	-	-	1-0	9-2	13-4
,	-	-	-	0-1	-	-	-	-	-	-	1-0	-	-	0-1	-	-	-	-	1-0	-	-	-	-	-	-	-	5-1	7-3
;	-	-	-	-	-	-	-	-	1-0	-	-	-	1-0	-	1-0	-	-	-	-	-	-	1-0	-	0-1	-	2-3	13-0	19-4
)	-	-	-	-	-	-	-	-	-	-	-	-	-	-	-	-	-	-	-	-	-	-	-	-	-	-	8-2	8-2
.0	-	-	-	-	-	-	-	-	-	-	-	-	-	0-1	-	-	-	-	-	-	-	-	-	-	-	3-4	11-3	14-7
.1	1-0	-	-	-	-	-	1-0	-	0-1	-	-	-	1-0	-	-	-	-	0-1	-	-	-	2-0	-	-	-	-	6-1	11-3
2	-	-	-	-	-	-	-	-	-	-	-	-	-	1-0	-	1-0	-	-	-	-	-	-	-	-	-	1-0	4-1	7-1
3	-	-	-	-	-	-	-	-	-	-	-	-	-	-	-	-	0-1	-	-	-	-	-	-	-	-	-	7-2	7-3
4	-	-	0-1	-	-	-	-	-	-	-	-	-	-	-	-	-	-	-	-	-	-	-	-	-	-	1-1	9-1	10-3
.5	-	-	-	-	-	-	-	-	-	-	-	1-0	-	-	-	-	-	1-0	-	-	-	-	-	-	-	1-0	6-0	9-0
.6	-	-	-	-	-	-	-	-	-	-	-	-	-	-	-	-	1-0	-	-	-	-	-	-	-	-	2-0	4-1	7-1
.7	-	-	-	-	-	-	-	-	-	-	-	-	-	-	-	-	-	-	-	-	-	-	1-1	-	-	-	4-2	5-3
.8	-	-	-	-	-	-	-	-	-	-	-	-	-	-	-	-	-	-	-	-	-	-	0-1	-	-	3-2	6-1	9-4
.9	-	-	1-0	1-0	-	-	-	-	1-0	-	-	-	-	-	-	-	-	-	-	-	-	-	-	-	-	-	2-0	5-0
0	-	-	-	0-1	-	-	0-1	-	-	-	-	-	-	-	-	-	-	-	-	-	1-0	-	-	-	-	-	3-2	4-4
1	-	-	-	-	-	-	-	-	-	-	-	-	-	-	-	-	-	-	-	-	-	-	-	-	-	1-0	2-1	3-1
2	-	-	-	-	-	-	-	-	-	-	-	-	1-0	-	-	-	-	-	-	-	-	-	-	-	-	1-0	5-1	7-1
3	-	-	-	-	-	-	-	-	-	-	-	-	-	-	-	-	-	-	-	-	-	-	-	-	-	0-1	3-0	3-1
4	-	-	-	-	-	-	-	-	-	-	-	-	-	-	0-1	-	-	-	-	-	-	-	-	-	-	-	0-1	0-2
.5	0-1	-	-	-	-	-	0-1	-	-	-	-	-	-	-	-	-	-	-	-	-	-	-	-	-	-	-	1-1	1-3
<b>V</b>	0-1	1-0	-	-	1-0	-	2-0	-	-	0-1	-	1-0	1-0	-	-	-	-	0-1	-	-	-	-	-	-	-			
IR	-	-	-	0-1	-	-	-	-	0-1	-	1-1	-	-	-	-	1-0	-	0-1	1-0	-	-	0-1	-	-	-			
																											Total	298-70
OTAL	3-2	1-2	1-2	3-4	4-1	2-2	4-3	3-1	3-3	1-2	2-2	4-0	5-0	2-2	2-1	4-0	3-1	2-3	3-2	1-1	4-0	4-1	1-2	1-1	1-0		Total	64-38



#### **Points Per Possession**

Game	Off. PPP	Def. PPP
MOREHEAD STATE	1.19	0.66
RICHMOND	0.83	0.99
vs. Kansas	0.85	0.89
vs. Georgia Tech	0.91	1.16
NOTRE DAME	0.95	0.97
vs. North Carolina	0.90	1.07
at Louisville	0.92	0.97
at Mississippi State*	0.99	0.92
VANDERBILT*	1.15	1.10
at Florida*	1.15	0.88
ALABAMA*	0.89	1.16
at Auburn*	0.87	0.97
at Georgia*	0.93	0.94
LSU*	1.14	0.96
at Alabama*	0.82	0.97
at Missouri*	0.95	1.01
TENNESSEE*	0.93	1.08
ARKANSAS*	1.10	1.11
AUBURN*	1.11	1.08
at Vanderbilt*	1.11	1.05
at Tennessee*	1.04	0.82
FLORIDA*	1.00	1.06
at Ole Miss*	0.95	1.08
SOUTH CAROLINA*	1.14	0.79
vs. Mississippi State	1.11	1.12

#### **Overall**

UK offensive high - 1.19 vs. MOREHEAD STATE
UK offensive low - 0.82 at Alabama
UK SEC offensive high - 1.15 2x, last at Florida
UK SEC offensive low - 0.82 at Alabama
UK postseason high - 1.11 vs. Mississisippi State
UK postseason high - 1.11 vs. Mississisippi State

Opponent offensive high - 1.16, 2x, last ALABAMA Opponent offensive low - 0.66, MOREHEAD STATE Opponent SEC offensive high - 1.16, ALABAMA Opponent SEC offensive low - 0.79, S. CAROLINA UK postseason high - 1.12, Mississisippi State UK postseason high - 1.12, Mississisippi State

#### **Clutch Free Throws**

Free throws during a two-possession game (six points or less) at any point with 3:00 or less to play or overtime:

Player	FTs	Pct.
Brandon Boston Jr.	4-4	1.000
Dontaie Allen	2-2	1.000
Jacob Toppin	7-8	.833
Devin Askew	11-15	.733
Davion Mintz	5-7	.714
Keion Brooks Jr.	2-3	.667
Isaiah Jackson	3-6	.500
Olivier Sarr	0-2	.000
Kentucky	34-47	.723

vated to special assistant to the head coach for the 2015-16 season. With his previous responsibilities remaining an active part of his duties, Justus' role expanded to include scouting future opponents, providing strategies to help advance the program and assisting with special projects assigned by Calipari.

In his first season as an assistant coach, Kentucky won both the SEC regular-season and tournament championships while advancing to the Elite Eight of the NCAA Tournament. He played a key part in securing what the Recruiting Services Consensus Index calculates as the best recruiting class ever in 2017 and the No. 1 class in 2020.

In 2017-18, he was instrumental in the development of Gilgeous-Alexander, who developed from a rather overlooked piece of UK's 2017 signing class into the SEC Tournament's most valuable player as UK won its fourth straight tournament championship.

During the 2018-19 season, as Kentucky advanced to another Elite Eight, Justus played a major role in the development of SEC Co-Defensive Player of the Year Ashton Hagans. He also worked closely with NBA first-round picks Keldon Johnson and Tyler Herro. Justus played a similar role with Quickley, the 2020 SEC Player of this Year, and Tyrese Maxey, both first-round picks.

Justus came to UK after serving as the head coach at Davidson Day High School in Davidson, North Carolina. In both years at the helm, he guided the Patriots to the Elite Eight in the state tournament.

Prior to his time at Davidson Day, Justus served as the head boys' basketball coach at Woodberry Forest School in Woodberry, Virginia, from 2008-12. During his time at Woodberry Forest, he guided his team to the Virginia Prep League regular-season championship in 2010 while advancing to the Virginia Prep League championship game in consecutive years, a first in more than two decades.

Justus also spent time as an assistant coach at Elon University from 2004-08, where he helped guide the Phoenix to a Northern Division title in 2006 and the Southern Conference championship game in 2008.

#### Mr. Jackson Was For Real

The blocked shots standard at Kentucky starts and stops with Anthony Davis.

In 2011-12, en route to nearly every major national player of the year award, the freshman blocked 186 shots, smashing the previous school record held by Andre Riddick and Melvin Turpin and threatening the NCAA Division I mark.

Just a year later, Nerlens Noel was on pace to challenge the record before a knee injury ended his season early. And coincidentally, just a season after that, Willie Cauley-Stein put up formidable numbers. They are the only players in school history with 100 or more blocks in a single season. Since those three players left for the pros, Kentucky hasn't had the type of elite rim protection that those three provided.

Enter Isaiah Jackson. The freshman forward was one of the nation's best rim protectors in 2020-21 -- and by the end of the season he became a pretty good offensive player too.

Jackson swatted 65 shots this season to lead the nation's No. 3 shot-blocking team. He ranked 15th nationally in blocks per game with 2.6 swats per contest and led the Southeastern Conference.

Jackson's block total obviously fell well behind UK's all-time best shot blockers because of fewer games and fewer minutes because of frequent foul trouble (5.2 fouls per 40 minutes and six foul outs), but his block percentage was in line with the Kentucky greats, Davis, Noel and Cauley-Stein.

The Pontiac, Michigan, native finished with a block percentage of 12.7%, ranked eighth in the country. For UK perspective, Davis had a 13.8 block percentage during the 2011-12 season, Noel posted a 13.2 in 2012-13 and Cauley-Stein was at 12.3 during 2013-14. Jackson also posted 5.0 blocks per 40 minutes, not far behind Davis (5.8) and Noel (5.5).

Jackson notched nine games with three or more blocks and led the Wildcats in blocks in 20 of 25 games. He swatted seven shots in just 23 minutes at home vs. Alabama, and in the second game of the season, vs. Kansas, Jackson blocked eight shots, the most for a UK player since Cauley-Stein had nine against Boise State on Dec. 10, 2013. The eight swats are also the most ever by a Wildcat against an Associated Press top-10 opponent in program history.

The bouncy forward did much more than just block shots for the Wildcats however.

Jackson's offensive game really developed throughout the sea-

son and he evolved into one of the Wildcats' best threats late in the year. He scored in double figures in six straight games to conclude the regular season and averaged 14.3 points per game and shot 65.1% in that span.

When he could consistently stay on the floor, Jackson was also an elite rebounder. He pulled in 6.6 rebounds per game in 20.8 minutes of action and averaged 12.7 boards per 40 minutes.

In the second half against LSU, after sitting much of the first with two fouls, he grabbed 13 rebounds alone. He ended up with 15 for the game in just 16 minutes of action, the most rebounds by a Wildcat since Nick Richards hauled in 16 boards vs. Arkansas on Feb. 26, 2019. According to STATS, Jackson became the first player with 15 or more rebounds in fewer than 20 minutes against a major conference opponent since VMI's Eric Mann had 17 boards in 19 minutes at South Carolina on Dec. 28, 2000.

Jackson's value was best represented in the plus/minus metric. Kentucky was plus-103 points with Jackson on the floor this season, far and away the best on the team. The next-closest player was Davion Mintz at plus-35.

Jackson declared for the NBA Draft in March to "test the waters" and go through the draft process. At the time of this notes publication, he had not made a final decision on his future.

Player	Season	Blk %	Blks /40	Fouls/40	Blks (25
Anthony Davis	2011-12		5.8	2.4	120
Nerlens Noel	2012-13		5.5	3.2	106
W. Cauley-Stein	2013-14	12.3	4.8	4.5	76
Isaiah Jackson	2020-21	12.7	5.0	5.2	65

#### Jackson SEC All-Freshman, All-Defensive

Freshman forward Isaiah Jackson was named to the Southeastern Conference All-Freshman and All-Defensive teams after a dominant defensive season and an offensive surge to close league play.

Jackson was one of five players tabbed to the defensive team and one of eight who earned selection to the freshman squad, as picked by the league's head coaches.

Jackson became the 28th freshman under John Calipari to earn All-SEC Freshman Team honors and the 29th first-year player during his tenure to earn an all-league honor overall.

This season did, however, mark the first time since 1989 that neither of the coaches' All-SEC teams included a Wildcat. No UK players were included on the All-SEC media teams.

#### Sarr Named to SEC Community Service Team

Senior Olivier Sarr was named to the Southeastern Conference's Men's Basketball Community Service Team. Sarr was Kentucky's representative on the 14-man team that honors players' exemplary service to their communities.

This season marked the 23rd year for the SEC Community Service Team for men's basketball. All 21 league-sponsored sports have had a Community Service Team since 2004. The team honors student-athletes beyond the court for their on-going efforts in the community.

Sarr engaged in nearly 100 hours of community service throughout his collegiate career at Wake Forest and UK. Some of his favorite projects included: "Project Pumpkin," which was a Halloween-themed carnival for kids, "Hit the Bricks," a run to raise awareness and funds for cancer research, "Campus Kitchens," where he would deliver meals to needy neighborhoods, and his visits to the local children's hospital. The hospital visits are what he listed as the most meaningful to him as he interacted with patients and families of children faced with life-threatening injuries and illnesses.

The COVID-19 pandemic halted a number of traditional Kentucky community service projects, but Sarr and his teammates did participate in the annual Christmas drive where the team — with the support of the Caliparis and local businesses — selected around 10-12 families to provide food, gifts, rent checks and other needs to identified families.

Sarr also has participated in several Zoom sessions to help inspire local elementary school children. He also participated in the team's "Read Across America" day video in which the squad read aloud the book, "Polar Bear, Polar Bear, What do you Hear?"

The Bordeaux, France, native was one of the team's three captains. He was also one of the leaders who helped initiate a players-driven message regarding social injustices in the country. The initiative resulted in the players producing a public message bring-



ing attention to the cause, as well as internal conversations with teammates and the coaching staff about their own experiences.

Sarr appeared in 110 career games with 56 starts. As a Wildcat, Sarr produced a team-best three double-doubles in 2020-21 and averaged 10.8 points and 5.2 rebounds per game. He reached double-figure scoring in nine of the final 12 games.

Prior to his season at Kentucky, Sarr was an All-Atlantic Coast Conference performer at Wake Forest. He was a third-team pick in 2019-20 and the runner-up for the league's Most Improved Player honor. Sarr was a two-time ACC Player of the Week selection and became just the 12th player in school history to win the award multiple times in a single season. He topped double-figure scoring in more than 35 games and has logged 13 career double-doubles.

Sarr is pursuing a degree in communication and is on track to graduate in May. He owns a 3.337 combined grade-point average between his time at Wake Forest and Kentucky, was an All-ACC Academic Team honoree three times and has been a Dean's List member every semester.

Sarr was one of 30 initial candidates for the 2021 Senior CLASS Award, which honors student-athletes of high character for their efforts in the community, classroom and in competition.

The senior is forgoing his extra season of collegiate eligibility to enter the NBA Draft.

#### **Davi-Onions**

Long-time sportscaster Bill Raftery coined the phrase "onions" on Nov. 8, 1995 during a telecast of a New Jersey Nets game. The phrase is defined as, "A nice way of describing the toughness of a person."

There was one player in particular this past season who was called upon and continually stepped up in big moments.

Davion Mintz, a graduate transfer from Creighton who was initially expected to provide depth and experience, ended up becoming Kentucky's most consistent and lethal offensive threat. The 6-foot-3 guard led UK in total points (288, beating Brandon Boston Jr. by one), 3-pointers (56), assists (77) and double-figure scoring games (17).

For a player many envisioned as a complementary piece, he was a vital and indispensable part of the offense.

Mintz got better and better as the season wore on and ended the 2020-21 campaign on a tear. The stretch began when he caught fire from behind the arc. Mintz made multiple 3-pointers in 12 of the final 13 games and 33 over that 13-game span.

But Mintz got it done everywhere down the stretch as he finished the season with six straight games in double figures, including two with 20 or more points, and 23 combined assists in the final three games as he took on an increased role at point guard.

With all that said, Mintz's real value won't show up in a traditional box score. Beyond the leadership attributes he brought, it was his ability to step up and take the tough shot in big situations -- to have "onions" as Raftery would describe or "daggers" as John Calipari likes to call them.

Mintz's run of big shots began when he hit a corner go-ahead 3 with 47 seconds to play against Vanderbilt at home as Kentucky held on to win and go 3-0 to begin Southeastern Conference action. Mintz said the game-winning shot made him think of a similar 3-point shot he missed vs. Xavier during his junior season at Creighton. He said that miss "haunted" him.

"I just knew when I got that opportunity again and I didn't know where it would be at, but I was going to make that corner 3," Mintz said.

It seemed to propel him going forward. After that make, Mintz became Kentucky's go-to option.

Mintz appeared to win the game vs. Arkansas when he drilled the go-ahead 3-pointer with 14 seconds to play. Unfortunately for the Wildcats, the Razorbacks were able to hit two free throws to turn the outcome in their favor.

"Cool Mintz" got another opportunity later that week and drained his most clutch shot of the season vs. Auburn. With 33 seconds to go, Mintz nailed a 3-pointer to break a 77-77 tie and lead UK to an 82-80 victory over the Tigers.

In the next game, Mintz hit two crucial 3s at Vanderbilt during runs by the Commodores to get back into the game. The first came with 13:39 to play on the ensuing possession after Vanderbilt had tied the game for the first time since 0-0. The Charlotte, North Carolina, native also hit one as the Commodores made it a one-possession game again with 1:41 remaining.

Mintz ended the season with a bang with a combined 10 treys over the final two games,

including six vs. South Carolina in the regular-season finale. Providing what was the feel-good moment of the year, Mintz hit five 3-pointers in just over three and a half minutes early in the second half to turn a tight game into a double-digit rout.

Mintz's confidence was aided by a coach who implores his players to shoot whenever they were open.

"(Calipari) has never once told me that I've taken a bad shot," Mintz said. "He's always screaming to shoot the ball. He hasn't, and not just me. He hasn't told anyone on our team and I've never seen that before of any place I've been or watched or experienced playing myself. So, that's authentic and it's real."

At the time of this notes publication, Mintz had not revealed his future plans. Although a graduate this season, he could use the NCAA's extra COVID season of eligibility.

#### UK Really Was THIS Close in 2020-21

In its 16 losses this season, Kentucky led in the second half in 12 of those games. Of those 12 games, seven of the opponents were either ranked or receiving votes at the time of the game and eight of them came away from the friendly confines of Rupp Arena.

The Wildcats were particularly close during the meat of UK's schedule from Jan. 23 to Feb. 9. During that stretch, Kentucky played five teams in the top 40 of the NCAA Evaluation Tool rankings at the time of the game and all five were at least receiving votes in the two major polls. The Wildcats beat LSU but lost their next four. UK had chances to win in each of those four games.

Opponent	Largest Second-Half Lead	Last Lead
RV/RV Richmond	6 (18:40)	18:07
vs. No. 7/5 Kansas	9 (19:30)	4:19
vs. No. 22/21 UNC	6 (13:15)	12:20
at RV/RV Louisville	4 (17:15)	16:55
at Auburn	4 (14:16)	11:19
at Georgia	7 (7:13)	0:33
at No. 9/8 Alabama	2 (4:27)	3:31
No. 11/10 Tennessee	10 (12:00)	7:25
RV/RV Arkansas	1 (0:14)	0:14
Florida	2 (6:30)	3:46
at Ole Miss	6 (13:18)	11:09
vs. Mississippi State	5 (4:30)	1:18

#### Calipari Receives Guardians of the Game Award

John Calipari was one of eight coaches to receive the National Association of Basketball Coaches' Guardians of the Game Pillar Awards this season.

The Guardians of the Game Pillar Awards represent the NABC's core values of advocacy, education, inclusion and leadership. Calipari was one of three coaches, alongside Harvard head coach Tommy Amaker and South Carolina head coach Frank Martin, who received the award for inclusion

Calipari, Amaker and Martin were honored for leading and launching the McLendon Minority Leadership Initiative, a coach-driven initiative to provide minorities a jump-start to their careers through practical experiences, opportunities to build their network, and instilling the values of John McLendon: integrity, education, leadership and mentorship.

Five other coaches received an NABC Guardians of the Game Pillar Award: Colorado head coach Tad Boyle for advocacy, Florida State head coach Leonard Hamilton for education, Michigan associate head coach Phil Martelli for leadership, and Saint Francis University head coach Rob Krimmel, and Georgia Tech assistant coach Eric Reveno for service.

The coaches were honored April 2 during the NABC Guardians of the Game Awards Show. Calipari spearheaded the MLI after watching the nation confront issues of social injustice and racial inequality. In the middle of a Facebook Live series to raise funds for COVID-19 relief, "Coffee with Cal," Calipari paused the show and shifted his attention to the MLI. He recruited Amaker and Martin, both members of the NABC Committee on Racial Reconciliation, to join him to make change on college campuses and present opportunities for minorities. His idea was to recruit minority candidates, known as MLI Future Leaders, and provide access and opportunity with real-world experience and networking platforms designed to elevate talented young women and men of color.

+/- Per 40 Min. +1.28
-10.44
+13.43
+7.69
+7.06
+22.67
+4.47
+12.26
-6.46
-5.82



The initiative has drawn more than 80 coaches nationally from basketball, football and baseball across the country to serve as both MLI Ambassadors and be the primary source of funding. The MLI recently reached \$1.5 million in funding.

A total of 33 Future Leader opportunities have been filled at 23 institutions and organizations less than a year after the program was launched. Additional opportunities will be available this spring as the MLI kicks off its second cohort. The MLI has generated almost 700 applicants to date.

#### John, Ellen Calipari Pledge \$50k for Flood Relief

John Calipari and his wife, Ellen, pledged \$50,000 in matching funds for Kentucky flood relief at the beginning of March during a joint telethon between the American Red Cross and UK Athletics' television partner, WLEX.

Heavy rain to start March caused flash flooding in Eastern Kentucky. Gov. Andy Beshear declared a state of emergency.

Other coaches at UK Athletics participated in the telethon to help those reeling from the historic flooding that caused widespread damage in eastern parts of the state.

Calipari has been a servant leader and played a major part in times of need, not only in the state of Kentucky but across the country and world. In 2010, he used a telethon to raise more than \$1 million for victims of the devastating earthquake in Haiti. He followed that up with telethons in 2012, raising \$1 million for victims of Superstorm Sandy, and in 2017, for victims of Hurricane Harvey.

In 2019, when federal workers were without pay due to a government shutdown, he, his wife and his foundation assisted workers with financial help and grocery gift cards.

Calipari's foundation, the Calipari Foundation, has worked with several key partners, including Samaritan's Feet, 4 Paws for Ability, Team Focus, the Urban League of Lexington-Fayette County, One Parent Scholar House, and the Kentucky Banker's Association, which facilitates a program to teach Kentucky students the importance of financial management. To these groups alone, the foundation has donated more than \$1.5 million, a figure that does not include matching funds that have been contributed from individuals and corporations. Other nonprofits the foundation has supported through the years include the V Foundation, the Starkey Hearing Foundation, the Children's Home of Northern Kentucky, the Louisville Zoo Foundation and the American Red Cross — Bluegrass Chapter.

In 2013, Calipari initiated hosting an annual alumni weekend around his basketball fantasy experience with the intent to raise money for charity. After generating \$350,000 for selected organizations and charities during the inaugural game, the weekend has generated millions of dollars for charity since its inception.

#### Too Close to Call

One thing that was consistent for Kentucky this season was playing in close games. The Wildcats were on the positive side of a few of them, but on the wrong side for far too many of them.

For just the second time in the program's storied history, UK lost three one-point games. The Wildcats also dropped three one-point heartbreakers during the 1957-58 season.

What was worse: The one-point losses were far from the only "could-have-been/should-have-been" wins (more on that below).

Kentucky had three consecutive Southeastern Conference games decided by four points or fewer vs. Arkansas, Auburn and Vanderbilt for the first time since Feb. 13-25, 1984 vs. Florida, Vanderbilt and Georgia.

Historically, the Wildcats have been good in one-possession games under John Calipari. In fact, UK is 32-30 (51.6%) in Calipari's 12 seasons in games decided by three points or less (that includes the 2-6 mark this season). In games decided by just two possessions, or six points or fewer, Kentucky is 66-51 (56.4%) under Calipari.

Only the 2014-15 team -- which won its first 38 games -- finished the season with a perfect record in both forms of the down-to-the-wire games and the 2012 squad's only blemish was the infamous last-second 3-pointer at Indiana.

The 2013-14 team, which made a memorable run to the NCAA national championship, was 2-2 in three-point games and 2-7 in six-point games during the regular season before finishing 4-2 in one-possession games and 6-9 in a two-possession contests after the memorable post-season run.

The Brandon Knight-led 2010-11 group was just 1-5 in one-possession games during the regular-season and 4-6 in two-possession games. That squad made Calipari's first Final Four as Kentucky's head coach winning a pair of one-possession games during the tournament run, while also losing by just two for a chance to play for the title.

UK is 6-1 under Calipari following a one-point loss, including 2-1 this season.

Season	One-Possession Games	Two-Possession Games
2020-21	2-6 (.250)	4-8 (.333)
2019-20	3-3 (.500)	5-4 (.556)
2018-19	1-3 (.250)	6-5 (.545)

Total	32-30 (51.6%)	66-51 (56.4%)
2009-10	5-0 (1.000)	8-1 (.889)
2010-11	3-6 (.333)	6-7 (.462)
2011-12	3-1 (.750)	5-1 (.833)
2012-13	2-2 (.500)	6-3 (.667)
2013-14	4-2 (.667)	6-9 (.400)
2014-15	3-0 (1.000)	4-0 (1.000)
2015-16	1-1 (.500)	3-4 (.429)
2016-17	2-3 (.400)	6-5 (.545)
2017-18	3-3 (.500)	7-4 (.636)

#### **Crunch Time Cost Cats**

Amid a myriad of issues this season, perhaps none stuck out more and cost the Wildcats as dearly as their ability to close out games in the final minutes.

UK outscored its opponents by 65 points over the first 36 minutes of regulation in games this season but was minus-63 in the final four minutes of regulation in games (does not count any of the overtime periods vs. Mississippi State in the regular-season matchup in Starkville, Mississippi).

There are a bunch of games UK would have liked to have gotten back late, but a few stand out.

Against SEC regular-season champion Alabama on the road, Kentucky led 54-52 with 4:27 to play but was outscored 18-5 the rest of the way.

Then, at Missouri, after erasing a 13-point halftime deficit to pull to within one possession on a number of occasions, the Wildcats couldn't get over the hump. Heading out of the final media timeout trailing 68-65, Missouri scored six straight points to take control.

UK also let a late six-point lead at Georgia slip away. The Wildcats had chances to beat Louisville and Notre Dame in the final minutes. Games against Kansas and Auburn were right there for the taking.

The Tennessee game at home wouldn't qualify as a final-minutes situation, but it was another game in which Kentucky had a prime opportunity to win with a 10-point lead midway through the second half.

Leading by one at home vs. Florida with 3:46 to play, the Gators scored seven of the next nine points to end a three-game UK winning streak and halt what appeared to be a late-season run to get back into postseason contention.

It was both fitting and cruel that the season ended in similar fashion. Needing to win the SEC Tournament to get into the NCAA Tournament, the Wildcat made an impressive 15-point second-half comeback vs. Mississippi State in the second round of the league tourney and took a five-point lead with 4:30 to play thanks to a barrage of 3-pointers from Dontaie Allen. But the season ended just how it went so many other times as the Wildcats were outscored 8-2 the rest of the way to put the final nail in the coffin.

#### Even by UK Standards, 2020-21 Was a Major Roster Overhaul

With an unmatched ability to prepare and produce players for the NBA Draft, Kentucky is used to major roster overhauls on an annual basis. But the one the Wildcats faced in 2020-21 was their most challenging yet.

Entering the season, UK said farewell to nine players, five starters and eight of the top nine scorers from the 2019-20 roster. Nick Richards, Immanuel Quickley, Ashton Hagans, EJ Montgomery and Tyrese Maxey all forfeited their remaining eligibility and declared for the NBA Draft, with three of them earning selection in the Nov. 18 draft. Nate Sestina's college eligibility expired, Johnny Juzang transferred, the late Ben Jordan returned to baseball full time and Kahlil Whitney departed for a professional career midseason.

That left the Wildcats with just one scholarship player who played in 2019-20: Keion Brooks Jr., who averaged 4.5 points and 3.2 rebounds in 31 games in his freshman season. And he missed the first nine games of this season with a lingering left leg injury.

UK was tasked with replacing 94% of its scoring from 2019-20, 98.6% of its minutes, 84.4% of its rebounds, 92.0% of its assists and 91.5% of its blocks. It was the highest loss of points and assists production of the John Calipari era, and according to an NCAA survey of communications directors across the country, UK replaced a higher scoring percentage than any other school in the country. Only the 2012-13 Kentucky team, which went to the NIT after the 2011-12 team won the national title, had to replace more minutes.

At season's end, UK's average lineup experience was 1.00 in the KenPom.com rankings, the 13th-most inexperienced team in the nation. Without Brooks for the first nine games and Terrence Clarke for league play, UK's minutes continuity was second to last in the country.

#### The Injury Bug that Kept Biting

Kentucky played just one game -- the final game of the season -- with its full allotment of scholarship players.

Injuries to guard Terrence Clarke and forward Keion Brooks Jr. at different points in the

Wins vs. Losses in 2020-21												
Result	FG%	Opp. FG%	3-Pt. FG%	Opp 3-Pt. FG%	FT%	RPG	APG	TOPG	BPG	SPG	PPG	Opp PPG
Wins	.454	.382	.411	.273	.785	39.6	15.3	12.7	7.3	7.3	80.0	66.2
Losses	.394	.431	.291	.336	.698	36.3	11.0	14.7	5.1	5.7	65.1	72.4



seasons prevented the Wildcats from ever truly playing at full strength.

Clarke missed the entire Southeastern Conference regular-season slate with a right leg injury. Clarke suffered the injury vs. North Carolina and was limited the next game vs. Louisville before he was medically withheld from league play.

Brooks missed the team's first nine games with a left leg injury and did not make his season debut until the road game at Florida. At that point Clarke was out for the foreseeable future. Their first game on the court together was the final game of the season.

#### **Mixing and Matching**

Kentucky used nine different starting lineups in 2020-21. John Calipari continually shook up the lineup to try and find the right combination of players to give the Wildcats the best chance at a good start, as well as finding the lineup that finishes games. The most lineups UK has ever started under Calipari is 10 in both 2019-20 and 2015-16. Keep in mind that this group played fewer games than any other Calipari team because of the COVID-19 shortened scheduled and a lack of a postseason.

According to KenPom.com, UK's minutes continuity at 7.6% was the second-worst mark in the country. Part of that can be attributed to Keion Brooks Jr. missing the first nine games of the season, as well as Terrence Clarke's absence in conference play. Both players averaged more than 23.0 minutes per game when available.

During Calipari's tenure, eight of his teams have ranged from 21.8% continuity to the highest at 49.6% during the 2014-15 season. This past season's rate was the second-lowest in Calipari's 12 seasons, with the 2012-13 team owning the low mark at 5.9%. That is the only other Calipari-led team at Kentucky to miss the NCAA Tournament in addition to this season's squad.

#### 2020-21 Team Relied on the 3 as Much as Any Calipari Team

New rules that moved the 3-point line to the international basketball distance of 22 feet, 1.75 inches have had an impact on college basketball the last two seasons. The Wildcats have not been immune to the lower percentages.

Kentucky ranked in the bottom half nationally in 3-point field goals per game (ranked 255th with 6.4 per game) and 3-point scoring distribution (only 27.3% of UK's points came from 3s, ranked 266th). UK took 49 fewer 3-pointers than the opposition and made five or fewer 3-pointers in 12 of 25 games.

However, UK's perceived 3-point issues were probably a bit overstated (the Wildcats ended up ranking 177th nationally in 3-point shooting percentage) and Kentucky got considerably better shooting the long-range shot as the season wore on.

Kentucky was shooting just 25% from behind the arc (30 of 120) entering Southeastern Conference play, among the worst marks in the country, but the Wildcats shot 36.5% the rest of the way and became more reliant on the long ball during the second half of the season.

Brandon Boston Jr. made 21 over the last 10 games after hitting just 9 of 50 (18.0%) in the first 15 games. Olivier Sarr showed an ability to hit the long-range shot as a 7-footer and made 12 of 26 from long range.

And Kentucky's two best 3-point threats, Davion Mintz and Dontaie Allen, were very dangerous at times. Mintz continually drained "daggers" -- as John Calipari calls them -- over and over again in clutch situations, all from behind the arc. Mintz led the team with 56 3-pointers and made multiple 3-pointers in 11 of the last 12 games. Allen was second on the team with 31 3-pointers and had three games with four or more from long range.

UK's attempts and makes both went up in the back half of the schedule as the Wildcats made nine or more 3-pointers five times in the last 10 games.

The Wildcats hit 11 or more in back-to-back games against Arkansas and Auburn, which marked a first for the program since February 2016 vs. South Carolina and Tennessee, and a combined 25 in two straight, which was the most since making 25 vs. Arkansas and South Carolina in consecutive games in the 1998 SEC Tournament. Kentucky started that run with a

14-of-26 performance from behind the arc vs. Arkansas, tied for the third most of the Calipari era and the most since hitting 15 vs. Georgia on March 1, 2012.

UK nearly matched that run with a combined 24 treys in the final two games. The Wildcats drained 13 of 27 in the regular-season finale vs. South Carolina and then, thanks to six 3-pointers from Allen, made 11 in the SEC Tournament game vs. Mississippi State.

Having said that, if you have followed Calipari's teams over the years, Kentucky has never relied on the 3-point shot. While teams nationally are taking more 3-point shots than ever before, UK has generally bucked the trend and played to the style that's best suited for that particular group.

The highest percentage of 3-point shots taken under Calipari was the 2010-11 Final Four team that lofted 32.4% of its shots from beyond the arc. No surprise, that team consisted of Brandon Knight and Doron Lamb on the perimeter. That team is also Calipari's top 3-point shooting team at Kentucky. The most attempts per game in the Calipari era was the 2016-17 squad that took 19.89 3-point shots per game.

This group nearly topped both of those previous marks, finishing second in the Calipari era in both categories. The 2020-21 team took 32.2 of its shots from 3s and averaged 19.04 3-point attempts per game.

Not relying on the 3 certainly hasn't hurt the Wildcats. UK is 10-3 all-time under Calipari when making one or fewer from long range.

And for as much that was made about Kentucky's ability to hit the long-range shot, it was actually the Wildcats' percentage inside the arc that maybe cost the Wildcats the most this season. UK shot 45.5% on 2-point shots, ranked 312th in the country and the second-worst mark among major-conference schools.

Year	% of Attempts from 3	3-Point FG%
2009-10:	.313	.331 (lowest)
2010-11:	.324 (highest)	.397 (highest)
2011-12:	.265	.378
2012-13:	.293	.346
2013-14:	.276	.332
2014-15:	.271	.349
2015-16:	.310	.366
2016-17:	.316	.353
2017-18:	.258 (lowest)	.357
2018-19:	.296	.354
2019-20	.266	.343
2020-21	.322	.336

#### **Free Points**

In seven nonconference games to begin the season, Kentucky was shooting just 66.2% from the charity stripe, another reason the Wildcats got off to a 1-6 start to the season. The Wildcats rebounded to shoot 75.3% the rest of the way, including 76.1% during Southeastern Conference action, the best mark in the league.

Kentucky finished at 72.9%, which ranks as the third-best clip in John Calipari's 12-year tenure

The Wildcats boasted a 24-for-25 (96.0%) day at Vanderbilt, the best free-throw performance since 1992 and best in program history on the road with a minimum of 25 attempts. UK also knocked down 24 of 25 against Georgia on Jan. 7, 1992, but that game was played inside the friendly confines of Rupp Arena.

Prior to a 15 of 25 (60.0%) day at Ole Miss, UK had made 66 of 74 in the previous three games, an 89.2% mark.

Six players -- all with 39 attempts or more -- shot at least 70% from the charity line, where the Wildcats got 21.1% of their scoring production from.

Efficiency Stats								
Player	Minutes	Assist %	Effective FG %	True Shooting %	Usage %	Def. Reb. %	Off. Reb. %	True Reb. %
Dontaie Allen	309	4.0	.545	.556	19.6	10.1	1.8	6.0
Devin Askew	722	18.7	.398	.481	15.0	8.2	1.4	4.8
Brandon Boston Jr.	759	11.1	.407	.450	23.0	11.2	4.8	8.0
Keion Brooks Jr.	375	15.8	.462	.509	25.3	19.5	11.7	15.7
Brennan Canada	3	0.0	.000	.000	32.9	0.0	0.0	0.0
Terrence Clarke	228	15.0	.454	.461	22.8	7.1	2.9	5.0
Cam'Ron Fletcher	60	10.2	.577	.540	13.9	21.6	5.5	13.6
Isaiah Jackson	519	7.0	.540	.597	20.4	23.3	11.2	17.3
Davion Mintz	769	20.7	.512	.536	20.2	8.4	2.7	5.6
Zan Payne	4	0.0	.500	.500	24.6	26.9	27.5	27.2
Olivier Sarr	628	11.1	.500	.567	22.7	13.4	9.1	11.3
Jacob Toppin	412	7.7	.465	.530	16.4	16.5	5.9	11.2
Lance Ware	253	5.7	.406	.467	12.3	16.6	10.4	13.6
Kareem Watkins	2	0.0	.000	.000	0.0	0.0	0.0	0.0
Riley Welch	7	0.0	.000	.000	7.0	15.4	0.0	7.8



Most importantly, Kentucky made free throws when they counted the most. The Wildcats were 34 of 47 (72.3%) in the clutch, which is a two-possession game at any point with 3:00 minutes to play or less or in overtime. Brandon Boston Jr. shot 100% in that scenario, while Devin Askew, who has had the most attempts with 15, shot 73.3%. Jacob Toppin (87.5%) and Davion Mintz (71.4%) both made 70.0% or better.

#### The Rule of 76?

With the way the defense played this season, Kentucky didn't have to be great offensively to win. It just couldn't be poor.

UK was 8-1 when scoring at least 76 points but only 1-15 when scoring 75 or fewer. It's lone loss was against Mississippi State in the Southeastern Conference Tournament after erasing a 15-point deficit and nearly rallying for the win.

In a bit of a statistical oddity, the Wildcats had not scored between 66 and 75 points until scoring 70 and 71 in back-to-back games at No. 18/16 Missouri and against No. 11/10 Tennessee in early February, both losses.

Kentucky's offense did improve late in the season, scoring at least 80 points in four of the last eight games after reaching that total just twice in the prior 17 games.

#### Brooks Made Major Leap in Year Two

Where would Kentucky have been this season without the experience and leadership of Keion Brooks Jr.? The Wildcats unfortunately found out during the first part of the season.

As the team's lone returning contributor, Keion Brooks Jr. was always going be counted on as a leader by the coaching staff and his teammates entering the season. However, an injury kept him out of practice and out of the team's lineup over the first nine games of the season and the Wildcats subsequently struggled without him, starting 1-6 and ultimately going 3-6 before Brooks made his 2020-21 debut.

When Brooks finally entered the lineup early in Southeastern Conference play, his presence and importance were evident. He averaged 10.3 points per game and scored in double figures in 11 of the 16 games he played. He also led the team with 6.8 rebounds per game and was second on the team with two double-doubles.

Brooks' best performances came against two of Kentucky's rivals: Tennessee and Florida. The sophomore forward nearly willed UK to a victory at home vs. No. 11/10 Tennessee with his first career double-double. He had a career-high 23 points and 11 rebounds. He made 8 of 16 shots. Brooks also recorded 10 points and a career-high 14 rebounds in the rematch upset vs. the No. 19/20 Volunteers.

But Brooks' season debut might have been his most impressive overall performance given the circumstances.

After missing nearly 10 months of game action and on just a couple of days of practice with all new teammates, Brooks scored 12 points on 6-of-8 shooting, grabbed six rebounds and dished out a game-high four assists in 25 efficient minutes in a runaway victory at Florida.

The Wildcats were plus-22 with Brooks on the floor in that victory at Florida. The game took place on the same floor he had played his last game, his breakthrough 2019-20 performance in early March when he scored 12 points in an 18-point second-half comeback victory.

#### UK Named Jan. 11 NCAA March Madness Team of the Week

Kentucky was named the NCAA March Madness Team of the Week on Jan. 11 after wins over Vanderbilt at home and on the road at Florida.

Against Vanderbilt, Kentucky rallied from a nine-point second-half deficit and pulled out a thrilling 77-74 win when graduate guard Davion Mintz hit a game-winning 3-pointer with 47 seconds left. That gave UK its first back-to-back victories of the season.

The Wildcats officially made it a winning streak at Florida with their most complete performance of the season. With sophomore forward Keion Brooks Jr. in the lineup for the first time this season, UK beat Florida 76-58. Brooks was sensational in his return with 12 points (6-of-8 shooting), six rebounds, and (what was then) a game- and career-high four assists in fewer than 25 minutes.

The win in Gainesville, Florida, was UK's biggest margin of victory at Florida since 1998. It also marked UK's first three-game winning streak at Florida since winning three straight in Gainesville from 2002 to 2004.

#### S-E-C! S-E-C! S-E-C!

Kentucky is the Southeastern Conference's gold standard. Since the SEC's inception in 1932-33, the Wildcats are the most dominant team in the league, recording a 1,020-293 mark (77.7%) in regular-season conference play. Only Alabama has won more than 800 regular-season SEC games and no other team owns a better winning percentage.

- UK has averaged 11.6 wins and only 3.3 losses per season in 88 seasons in the SEC
- Kentucky has won 49 SEC regular-season titles and 31 SEC Tournament championships
   The Wildcats have won 16 of the last 29 SEC Tournaments (the 2020 one was not
- played due to the COVID-19 pandemic)

  UK has captured at least a share of six of the last 12 SEC regular-season championships
- UK has captured at least a share of six of the last 12 SEC regular-season championship under John Calipari
- Kentucky has played in the championship game of the SEC Tournament in eight of Calipari's 12 seasons, winning six times
- UK won its 1,000th game in SEC regular-season action vs. Alabama on Jan. 11, 2020.
   Kansas has won 1,000 conference games when combining its records in the Big 6, Big 7,

- Big 8 and Big 12, but no other team in the country had won 1,000 or more regular-season league games in one conference alone
- Six teams made the 2021 NCAA Tournament field with Arkansas reaching the Elite Eight and Alabama making the Sweet 16
- The SEC has had 21 NCAA Tournament selections over the last three tournaments, tied for the second most. Only the Atlantic Coast Conference (23) has had more
- The SEC went 7-6 in NCAA Tournament games in 2021. SEC teams are 73-43 (62.9%) in the NCAA Tournament since 2012
- The league has advanced at least one team to the Elite Eight in nine of the last 11 tournaments and nine different SEC teams have advanced to the Sweet 16 in the last four NCAA Tournaments
- The SEC has held its own in the annual Big 12/SEC Challenge. The SEC leads 25-24 over the last five seasons in the yearly January showdown and won outright in 2021
- Eleven SEC schools ranked in the top 100 and six were in the top 50 in the final NCAA Evaluation Tool rankings The SEC's 101 quadrant 1 and quadrant 2 wins ranked second among all conferences

#### **Cats Deliver the Knockout Punch**

Kentucky is 286-12 (96.0%) in the John Calipari era when leading by at least 10 points at any time in the contest.

UK surrendered four such instances in 2020-21 (in 11 games). The Wildcats yielded a 13-point lead in a loss to No. 7/5 Kansas on Dec. 1, an 11-point advantage was swallowed up by No. 21/22 North Carolina on Dec. 19, the Wildcats couldn't hold on to a 10-point second-half lead vs. Tennessee on Feb. 6 and Florida rallied from 10 down in the first half to defeat UK at home.

Nine of the 12 losses in the Calipari era are to conference opponents.

Perhaps most impressive of all is that 69.1% of games Calipari has coached in at Kentucky have produced 10-point leads at some point during the game for UK. The Wildcats have led by 10 points or more in a whopping 84.4% of Calipari's 339 career wins at Kentucky.

#### Hold Them to 55 Points, 40%

Defense has always been a recipe for success for the Wildcats under John Calipari. The special ingredient: 55 points. Kentucky is a perfect 79-0 under Calipari when holding the opponent to 55 points or fewer, including 2-0 this past season.

The Wildcats are 188-9 (95.4%) under Calipari but just 3-2 this season when limiting the opponent to 63 points or fewer. Five times this season UK lost despite holding teams to 66 points or less. Under Calipari, that had only occurred 12 times in 407 games prior to this season.

Kentucky also fares well when it keeps the competition to 40% or less from the floor. UK is 209-24 (89.7%) vs. opponents under Calipari when its field-goal percentage is 40% or less, but the Wildcats were only 7-5 this season when that occurred. UK held nine of its last 16 opponents to 40% or less to close the season.

#### Three (Transfers) is More

The Wildcats added three high-impact transfers in Wake Forest forward Olivier Sarr, Creighton guard Davion Mintz and Rhode Island forward Jacob Toppin this past season. To say the Wildcats would have been lost without them is an understatement.

The trio of transfers accounted for 38.7% of the points, 30.9% of the rebounds and 39.9% of the assists. Those numbers only tell half the story.

Mintz was arguably Kentucky's most consistent player, especially down the stretch. He averaged a team-high 11.5 points, led UK in scoring a team-best eight times and led the Wildcats with 56 3-pointers.

Mintz scored in double figures in six straight games to close the season, averaging 16.7 points over that stretch. Included in the final six-game run were two 20-point games and two games with five or more 3-pointers (career-high six vs. South Carolina and five at Tennessee). In three straight games (Arkansas, Auburn, Vanderbilt) he drained a clutch 3-pointer with less than a minute to play. He made multiple 3-pointers in 11 of the last 12 games.

Sarr led the team with three double-doubles and a team-high-tying two 20-point scoring efforts. He had 22 points and seven rebounds against Notre Dame and then a 24-point game against Vanderbilt on 14-of-17 shooting at the foul line at home. He logged 13 points and 10 rebounds, including seven offensive, to go along with a career-best three 3-pointers and a career-high-tying four assists against Arkansas. Sarr scored in double figures in nine of the last 12 games.

Toppin was a key reserve and averaged 5.2 points and 3.5 rebounds with double-figure scoring games in two of the last six outings. He made a greater impact as the season wore on, including nine points against Arkansas, a season-high seven rebounds in the win over Auburn, a career-high 16 points at Vanderbilt, six points, four rebounds and two steals in the upset at Tennessee, 11 points at home vs. Florida, and five points, five boards and a career-high three steals in a season-high 30 minutes at Ole Miss.

Sarr, at 7-feet, 255 pounds, enjoyed a breakthrough season in 2019-20 at Wake Forest, averaging 13.7 points, 9.0 rebounds and 1.2 blocks per game. He shot 52.7% from the floor, made the All-Atlantic Coast Conference Third Team and was the runner-up for the 2020 ACC Most Improved Player award.

A 6-3 guard out of Creighton, Mintz played in 97 games with 79 starts for the Bluejays. Mintz redshirted in 2019-20 after battling an ankle injury in the preseason and then re-aggravating it in practice upon his return, but he started all but one game in the previous two



seasons. He started all 35 games for Creighton in 2018-19, averaging 9.7 points, 3.0 assists and 3.0 rebounds in 28.8 minutes per game. Mintz was regarded as the Bluejays' best defender and ranked second on the team with 40 steals.

Toppin, a 6-8 forward, is the brother of Dayton's Obi Toppin, the consensus national player of the year in 2019-20. Jacob Toppin became an immediate contributor for a Rhode Island team that went 21-9 on the season and finished 13-5 in the Atlantic 10. He scored in double figures five times in his freshman season, highlighted by 12 points and eight rebounds vs. Richmond, and 12 points in 11 minutes vs. Saint Joseph's. He also performed well vs. Alabama and LSU, scoring 11 points and 10, respectively, in nonconference play.

#### Top-Ranked Freshman Class Played Major Part

If it's not an annual certainty at this point, it's at least become a yearly expectation for John Calipari to reel in a top-ranked recruiting class every season. He has *only* done it in *every* year at Kentucky.

This year's freshman group was no exception as it shouldered a major load. Led by Brandon Boston Jr., the six true freshman scholarship players accounted for 45.1% of the points, 46.3% of the rebounds, 49.8% of the assists, 58.0% of the steals and 59.5% of the blocks.

All six started at least one game this season and each contributed in a multitude of ways. Until the last game of the season, Devin Askew led the team in assists and dished out three or more a team-high 16 times. He had seven double-figure scoring games, including a 14-point, five-rebound, four-assist game vs. Tennessee at home.

Boston Jr. tied Davion Mintz for the top scoring average on the team and registered double-digit tallies in a team-high-tying 17 games. He scored a career-high 21 points in the final regular-season game vs. South Carolina with six 3-pointers. He also enjoyed back-to-back 18-point scoring games against Georgia and in a win over LSU.

Clarke recorded 22 points in a loss to Georgia Tech and posted four double-figure scoring games before his injury. He appeared in the final game of the season after missing all of league play.

Jackson was a monster defensively and on the boards all season long and became a threat offensively down the stretch. He finished eighth in the nation in block percentage and 15th in blocks per game. He had double-digit rebounds in a team-high seven games and scored in double figures in six straight games to close the regular season.

Lance Ware provided big minutes for UK during Southeastern Conference play. He snared a career-high 13 rebounds and added four assists in the overtime win over Mississippi State. He also nearly notched a double-double with eight points and 10 boards at Missouri.

Cam'Ron Fletcher was a spark off the bench in the team's season-opening win over Morehead State. He logged nine points, five rebounds, three assists and a steal.

#### **Big and Tall**

This Kentucky team certainly passed the eye test.

The 2020-21 group had length at every position. Ten of the 15 eligible players on the roster were 6-foot-6 or taller, including nine of the 12 eligible scholarship players.

The eligible team had an average height of 77.7 inches, just a touch less than 6-6 per player. That's among John Calipari's tallest teams at Kentucky. Only the 2009-10 (79 inches), 2010-11 (78.6), 2017-18 (78.1) and 2019-20 (77.9) squads averaged more height. Remove UK's three walk-ons of Brennan Canada (78 inches), Riley Welch (72) and Kareem Watkins (68) and the average height went up to 78.9 inches, about 6-7 per scholarship player.

Senior forward Olivier Sarr was the 10th 7-footer in UK history and the first since Isaac Humphries in 2016-17.

According to KenPom.com, Kentucky's average used height of 79.0 inches was the fifth-tallest team in the nation.

But length isn't just measured by height. Wingspan is perhaps the most important factor of all, which this team had plenty of. Five players featured a wingspan of seven feet or more, led by Sarr at 87.5 inches. almost 7-4.

Measurable-wise, sophomore forward Jacob Toppin had the best maximum vertical leap on the team at 42.5 inches. Cam'Ron Fletcher checked in at 40.0.

Also of note, 6-9 freshman forward Isaiah Jackson ran the fastest 3/4-court spring at 3.21 seconds, and sharpshooting redshirt freshman guard Dontaie Allen has a hand width of 11.5 inches, tops on the team.

#### **Always Efficient**

According to Ken Pomeroy's calculations on kenpom.com, Kentucky teams under John Calipari have consistently ranked among the most efficient teams in the country per possession.

Season	Offense (Rank)	Defense (Rank)	Overall
2020-21	108.0 (84)	93.1 (35)	49th
2019-20	112.7 (24)	95.1 (52)	29th
2018-19	117.6 (14)	90.1 (8)	8th
2017-18	115.8 (24)	95.4 (22)	17th
2016-17	119.1 (12)	91.4 (7)	4th
2015-16	120.4 (5)	98.0 (53)	6th
2014-15	119.3 (5)	86.5 (2)	1st
2013-14	117.6 (10)	96.9 (41)	11th
2012-13	108.8 (42)	99.1 (129)	42nd
2011-12	122.9 (2)	88.2 (9)	1st

2010-11 118.1 (7) 90.4 (15) 6th 2009-10 116.1 (15) 86.2 (6) 3rd

#### Kentucky's Schedule Among the Best in the Country

Kentucky's schedule is always among the toughest in the country and this last season was certainly no different. The NCAA Evaluation Tool ranked UK's slate as the 13th best in the nation.

The Wildcats' nonconference schedule pitted Kentucky vs. Kansas in the Champions Classic and featured nonconference games against Atlantic Coast Conference foes Georgia Tech, Notre Dame, North Carolina and Louisville.

The Southeastern Conference was once again one of the best leagues in the country. Six teams made the 2021 NCAA Tournament field with Arkansas reaching the Elite Eight and Alabama making the Sweet 16. The league won the SEC/Big 12 Challenge this season, and 11 SEC schools ranked in the top 100 and six finished in the top 50 in the NCAA Evaluation Tool rankings.

Ten of Kentucky's opponents made the NCAA Tournament, and of UK's 25-game schedule, 12 were against NCAA Tournament teams. Three more opponents (Mississippi State, Ole Miss and Richmond) made the NIT, meaning the Wildcats played 16 games against teams featured in the two major postseason tournaments.

In 2020-21, the 19 individual opponents UK played had a record of 312-205 (60.3%) with 15 of the foes posting winning records. All but three of the opponents ranked in the top 100 of KenPom.com and nine were in the top 50.

Despite their 9-16 record, the Wildcats were in virtually every game. UK led in the second half in 12 of its 16 losses. Six of the defeats were one-possession games (results of three points or less).

#### Big-Game Cal, Cats

John Calipari's teams aren't just good against the best teams in the country, they're great. Not only does Kentucky own a 64-38 record (62.7%) vs. Associated Press Top 25 teams under John Calipari, UK is 7-4 when both teams are ranked in the AP top five.

All-time, Calipari is 13-8 when both teams are ranked in the AP top five. When both teams are ranked in the AP Top 25, Calipari's all-time record is 86-58, including a 55-30 mark at Kentucky. When both are ranked in the top 10 he has a 27-19 record, including 16-12 at UK.

By defeating top-ranked Michigan State to start the 2019-20 season, UK knocked off the No. 1 team in consecutive seasons for the first time in school history. Kentucky downed Tennessee on Feb. 19, 2019. With the win over MSU to begin 2019-20, the Wildcats have nine victories over the No. 1 team in 25 tries in program history.

Calipari improved to 6-4 vs. the No. 1 team in his career with the win vs. Michigan State, including 3-2 at Kentucky. According to ESPN, Calipari is the only coach with a winning (.600) percentage against No. 1 ranked teams with a minimum of 10 games faced against the No. 1.

#### **Taking Care of Business**

Kentucky's 64-38 record vs. opponents ranked in the Associated Press Top 25 in John Calipari's tenure is impressive, but the Wildcats' ability to beat all-comers can't be overlooked. Under Calipari, UK is 275-55 vs. unranked competition, an .833 winning percentage.

#### And the Winner is ... Kentucky!

Kentucky has dominated the weekly Southeastern Conference awards under John Calipari. UK has won more SEC honors (110) than any school during the Calipari era, including 85 SEC Freshman of the Week honors and 25 SEC Player of the Week awards.

The Wildcats won two SEC Freshman of the Week awards this season. Dontaie Allen won Jan. 4 honors after a career-high 23-point game at Mississippi State that featured seven 3-pointers. Isaiah Jackson won it Feb. 22 after averaging 15.5 points, 8.0 rebounds and 2.0 blocks per game in wins at Vanderbilt and in an upset at No. 19/20 Tennessee.

This season marked only the second season of the 12-year Calipari era a UK player failed to win SEC Player of the Week. It also happened in 2017-18.

#### **Brooks Leads On and Off the Court**

Keion Brooks Jr. was one of 11 Division I men's basketball student-athletes selected to serve on the newly-formed National Association of Basketball Coaches Player Development Coalition this past season. The group is a diverse collection of players who are tasked with providing valuable perspective and feedback on college basketball-related issues.

In addition to creating a vehicle for student-athletes to address current issues, the Player Development Coalition provides members with numerous professional and personal development experiences. The coalition met quarterly and had regular opportunities to address the NABC Board of Directors and NCAA committees.

"The importance of the coalition is to make sure the players' voices are heard because the players are what make the NCAA go," Brooks said. "I also believe it's important to educate players beyond basketball, with social justice issues and how to carry yourself as a professional."

Members of the initial Player Development Coalition were North Carolina's Armando Bacot, Colorado's Evan Battey, Brooks, Harvard's Kale Catchings, Villanova's Collin Gillespie, Gonzaga's Corey Kispert, Michigan State's Joshua Langford, Duke's Wendell Moore Jr., TCU's RJ Nembhard, Syracuse's Bourama Sidibe and High Point's John-Michael Wright.



#### Best in the Bluegrass

Kentucky is 20-3 against in-state foes with John Calipari at the helm, including an 11-3 mark vs. Louisville.

Two of the victories over the Cardinals were during postseason play. The Wildcats have won all six meetings played inside Rupp Arena, including a 29-point win in 2017-18, the third-largest margin of victory in the history of the series. UofL's three wins are by a combined nine points.

Here is a list of the meetings between the state's two premier programs since Calipari took over at UK:

- Jan. 2, 2010 UK won 71-62 at Rupp Arena
- Dec. 31, 2010 UK won 78-63 at the KFC Yum! Center
- Dec. 31, 2011 UK won 69-62 at Rupp Arena
- March 31, 2012 UK won 69-61 at the Superdome (NCAA Final Four in New Orleans)
- Dec. 29, 2012 Louisville won 80-77 at the KFC Yum! Center
- Dec. 28, 2013 UK won 73-66 at Rupp Arena
- March 28, 2014 UK won 74-69 at Lucas Oil Stadium (NCAA Sweet 16 in Indianapolis)
- Dec. 27, 2014 UK won 58-50 at the KFC Yum! Center
- Dec. 26, 2015 UK won 75-73 at Rupp Arena
- Dec. 21, 2016 Louisville won 73-70 at the KFC Yum! Center
- Dec. 29, 2017 UK won 90-61 at Rupp Arena
- Dec. 29, 2018 UK won 71-58 at the KFC Yum! Center
- Dec. 28, 2019 UK won 78-70 (OT) at Rupp Arena
- Dec. 26, 2020 Louisville won 62-59 at KFC Yum! Center

#### La Familia's Fingerprints All Over the NBA

Amid all the changes to the NBA schedule and the uncertainty over the last year, one thing remains a constant in the professional ranks: No other program prepares its players for the NBA quite like Kentucky.

When the 2020-21 NBA season began in mid-December, 31 players on NBA opening-day rosters (including two-way and inactive lists) played and finished their college basketball careers at UK. Underscoring the fact that no other school in the country can match UK's ability to develop players and put them in the NBA, Kentucky's 31 players were once again the most of any college basketball program, beating the next-closest school (Duke with 26) by five players.

Of the 495 players in the NBA to start the 2020-21 season, 6.3% played and finished their college basketball careers at UK. There were actually fewer teams without a Wildcat (12) than there were NBA teams featuring Wildcats (18) to start the season.

Kentucky's NBA dominance is best represented in Charlotte, Minnesota, New York and Oklahoma City, where a combined 13 Wildcats started the season.

Former UK stars Kevin Knox II (2018), Nerlens Noel (2013), Immanuel Quickley (2019-20) and Julius Randle (2014) call New York their professional home, leading some to nickname the franchise the Kentucky Knicks.

Malik Monk (2017), Nick Richards (2018-20) and PJ Washington (2018-19) are all in Charlotte; Hamidou Diallo (2017-18) [since traded], Shai Gilgeous-Alexander (2018) and Darius Miller (2009-12) [since released] suited up for OKC; and Ashton Hagans (2019-20) [since released], Karl-Anthony Towns (2015) and Jarred Vanderbilt (2018) were with Minnesota to start the season.

Four other franchises – the Houston Rockets (DeMarcus Cousins [2010], John Wall [2010], Miami Heat (Bam Adebayo [2017], Tyler Herro [2019]), the New Orleans Pelicans (Eric Bledsoe [2010], Wenyen Gabriel [2017-18]) and the San Antonio Spurs (Keldon Johnson [2019], Trey Lyles [2015]) – opened the season with at least two Wildcats apiece.

With so many players in the NBA, it was an active offseason for the Wildcats. Several former UK players found new homes. Most notably, Wall and Cousins, the centerpieces of John Calipari's first Kentucky team in 2009-10, were reunited in Houston. Both returned after missing last season with injuries. Cousins has since been released and picked up by the Clippers.

Rajon Rondo (2005-06), now in his 15th season, is the most experienced Kentucky player in the league and landed with the Atlanta Hawks, his seventh different NBA team. He was recently traded to the Los Angeles Clippers to make it eight teams.

Of the 31 Wildcats on an opening-day NBA roster, Calipari coached 30 of them. With Derrick Rose (Detroit Pistons), who played for Calipari during the 2006-07 season at Memphis, Calipari coached 31 players on 2020-21 opening-day rosters.

It's worth noting that approximately 20 more Wildcats are playing in the NBA G League or playing professionally overseas. Former UK video coordinator Frank Vogel and former Kentucky assistant Kenny Payne are in the league as coaches. Vogel is the head coach of the Los Angeles Lakers and won the NBA title last season and Payne is an assistant with the Knicks. Other notable alumni include 1978 national champion Dwane Casey, who is the head coach of the Detroit Pistons, and Pat Riley continues to serve as president of the Heat.

Kentucky has not only put players in the NBA, they have been wildly successful, especially over the last few seasons.

Whether it was Anthony Davis playing a leading role in leading the Lakers to the 2020 NBA title, Adebayo and Herro captivating fans with a run to the NBA Finals, or Jamal Murray's record-setting scoring performances, former UK players had their fingerprints all over the NBA "bubble" when the league restarted last season in Orlando. Before the NBA Finals had even started, Kentucky alumni had already scored more points in the NBA Playoffs run than any other school in NBA postseason history.

Nothing has changed this season. De'Aaron Fox has become one of the best point guards in

the league; Devin Booker has led the Phoenix Suns to one of the best records in the Western Conference; Randle has a case as the league's most improved player and made his first All-Star Game this season, Gilgeous-Alexander continues to shine in Oklahoma City; Quickley is a rookie sensation; and Johnson is leading a youth movement in San Antonio.

Kentucky has enjoyed unprecedented success at putting players in the NBA under Calipari. In the 11 previous seasons of the Calipari era, 41 players have been selected in the NBA Draft, more than any other school. Included in the recent run are 31 first-round picks, three No. 1 overall selections (Davis, Towns and Wall) and 21 lottery selections.

Calipari's players have entered the league NBA-ready. After Booker, Davis and Randle were picked for the 2021 All-Star Game, Calipari's players have garnered 23 All-Star selections, with Davis winning the game's MVP honor in 2017. Rose was named NBA MVP in 2011. Five of his players have been tabbed All-NBA, three have been named NBA Rookie of the Year, and 14 players from Calipari's first 10 teams at Kentucky have made the NBA All-Rookie teams.

Using figures compiled by basketball-reference.com and spotrac.com, Calipari-coached players only (which includes Rose but not Rondo) have amassed nearly \$3 billion (\$2.96) in career NBA contracts. In the 11 seasons Calipari has been the head coach at Kentucky, his players have totaled nearly \$2.6 billion in NBA contracts.

In just the 2020-21 season alone, former UK players were slated to make more than \$295 million. Calipari-coached players only will make just about the same thing.

Calipari and Kentucky have had multiple players selected in the first round of the NBA Draft in 11 straight seasons, the only program since the draft went to two rounds in 1989 to accomplish such a feat. No other school or coach in the country has had a first-round pick in each of the last 11 seasons. Calipari is the only coach in the history of the sport to have four players drafted No. 1 overall (Rose – 2008, Wall – 2010, Davis – 2012, Towns – 2015).

#### Wildcats Give Back for the Holidays

In good times and tough times alike, Kentucky's commitment to servant leadership didn't waver this past holiday season.

Dating back to his time at Memphis, John Calipari has worked with local businesses to partner and help families (usually around 10-12 families) in need for the holidays. Families are identified by local leaders and are uplifted with presents, gift cards, food for the holidays, a new mattress and even rent checks. In a typical year, there is a reception inside the Wildcat Coal Lodge with a holiday meal and Christmas carols sung by the players.

The COVID-19 pandemic forced Calipari and his team to get a little creative this past season, but the event continued on.

To practice social distancing and to continue to mitigate the coronavirus, the families pulled up in their cars and the players delivered bags full of gifts and food to the families. The Christmas carols continued -- from a distance -- as the players sang from the sidewalk as families watched from the front of their cars. Players, with personal protection equipment on, delivered the gifts and food to the trunks of the vehicles.

Local businesses Kroger, Tempur-Pedic, Kentucky Branded, Oneness and Lundy's assisted with the gifts and food this year.

#### Mercer and Turner Selected to UK Athletics Hall of Fame

Kentucky basketball greats Ron Mercer (1996-97) and Wayne Turner (1996-99) are two of six former UK stars in the 2020 Hall of Fame class.

The UK Athletics Hall of Fame was started in 2005 to recognize and honor athletes, coaches and contributors whose participation and achievements enriched and strengthened the University's athletics program. The charter class included 88 individuals who had previously had their jersey retired by UK.

There is a five-year waiting period after leaving UK to be eligible for inclusion into the Hall of Fame. A committee consisting of Hall of Famers, media members, campus representatives and current coaches and administrators elects new inductees each year.

The honorees will be inducted during Hall of Fame Weekend at a date to be determined. Mercer was a member of the 1996 national championship team as well as the 1997 national runner-up team. He was an NCAA Consensus All-America First Team member in 1997 and a two-time NCAA Tournament All-Final Four Team selection.

After making the SEC All-Freshman Team in 1996, he was one of the top players in college basketball in 1997. In that season, he was named the NCAA Tournament West Regional Most Outstanding Player, Southeastern Conference Player of the Year by both the league's coaches and the Associated Press, and the 1997 SEC Tournament MVP. He scored 725 points in his sophomore season, at the time the fifth most in a season in program history

Mercer is a member of Kentucky's 1,000-point club (1,013). He declared for the 1997 NBA Draft after his sophomore season and was drafted sixth overall by the Boston Celtics. He played eight seasons in the NBA.

Turner was a member of the 1996 and 1998 national championship teams as well as the 1997 national runner-up team. He finished his career as UK's and the NCAA's all-time games played leader with 151 games (now ranks second), UK's all-time steals leader with 238, and a member of UK's 1,000-point club (1,170).

During his career, Turner helped the Wildcats to two SEC regular-season championships and three SEC Tournament titles.

Turner was named to the 1997 NCAA Tournament All-West Regional Team, the 1998 NCAA Tournament All-South Region Most Outstanding Player and the 1998 SEC Tournament MVP. He was also selected for the All-SEC Third Team and the SEC All-Tournament Team in 1999. He played one season in the NBA.



#### Three Wildcats Set to Graduate

Three Wildcats from the 2020-21 team are set to graduate this offseason.

Seniors Olivier Sarr and Riley Welch are on track to receive their respective degrees at the May commencement ceremonies and redshirt sophomore Zan Payne will graduate at the conclusion of the summer term.

Sarr will graduate with a degree in communication, Welch will receive a bachelor of liberal studies and Payne's diploma will also be for communication.

Once Sarr, Welch and Payne graduate, all 23 players in the John Calipari era who have been eligible to receive their diploma by the end of their senior years and exhausted their athletic eligibility will have graduated. Of that group, Brad Calipari, Patrick Patterson, Jarrod Polson, Alex Poythress and Payne will have completed their degrees in three years.

#### **Success Rate**

The Wildcats received an NCAA award in the spring of 2020 for placing in the top 10% of all men's basketball teams in the country in the NCAA's annual Academic Progress Rate. UK scored a 994 out of a possible 1,000.

It marked the sixth straight year the men's basketball team has received the award and the seventh time since 2009.

The APR provides a real-time look at a team's academic success by the progress of each student-athlete on scholarship. The APR measures academic eligibility, retention and graduation. The scores are a four-year composite, covering the 2015-16 through 2018-19 school years.

Every Division I sports team across the nation calculates its APR each academic year, similar to a report card. Scholarship student-athletes each semester earn one point for remaining eligible and one point for staying in school or graduating.

UK has received a perfect 1,000 mark in six of the last seven single-year APR rates. Teams scoring below 930 can face consequences intended to direct additional focus on academics. Those penalties can include practice restrictions and playing-season reductions.

The current Wildcats have also performed admirably in the classroom. This group posted a 3.122 grade-point average in the 2020 fall semester.

#### **Anderson Returns for College Degree**

Utilizing UK Athletics' Post-Eligibility Program, former Kentucky men's basketball star Derek Anderson graduated from the University of Kentucky and participated in the December 2020 commencement

Anderson lettered at Kentucky in 1996 and 1997. He was a part of the 1996 national championship team and a key part of the 1997 national runner-up squad, a team many thought would have repeated as national champions had Anderson not injured his knee and missed the second half of the season.

Through the Post-Eligibility Program, UK Athletics pays for tuition and books for scholarship student-athletes who return to school after completing their eligibility. Since its inception in 1989, more than 150 Wildcats have returned to graduate via the program. Several other former men's basketball players, including Nazr Mohammed, Kelenna Azubuike, Jodie Meeks, Gerald Fitch and Erik Daniels, have returned to school to complete their degree in recent years.

Anderson, who transferred from Ohio State scored 674 points in a season in a half at Kentucky. He averaged 9.4 points and 2.4 assists for the Wildcats during the unforgettable 1995-96 season and was averaging 17.7 points, 4.1 rebounds and 3.5 assists before suffering the season-ending knee injury.

The Louisville native made the NCAA All-Regional Team in 1996 and was an All-Southeastern Conference Second Team pick by the league's coaches and an All-SEC Third Team selection by the Associated Press that season.

Anderson was drafted 13th overall in the 1997 NBA Draft and played 11 seasons in the NBA. He won an NBA Championship with the Miami Head in 2006.

#### **Rupp Arena Renovations Continue**

Originally announced when UK agreed to a new lease in December 2016 and formalized the agreement last year, upper-level chair-back seating and new club areas were installed to Rupp Arena for the 2019-20 season with construction ongoing for club areas.

Two clubs for season ticket holders opened this past season with a third scheduled to open in 2021-22. Fans in these new clubs will be able to enjoy first-class amenities before, during and after games. These new clubs are crucial to providing the funds necessary for both the new lease agreement and the ongoing renovation of Rupp Arena.

Club membership does not include a ticketed seat and club members may have seats throughout Rupp Arena. Season ticket holders may purchase club memberships to accompany their season ticket package. Club membership pricing and amenities will be announced as soon as details are finalized, and sales will begin shortly thereafter. Memberships will initially be offered to season ticket holders based on K Fund priority ranking.

This latest phase of Rupp renovations comes on the heels of the addition of a new center-hung scoreboard, ribbon boards, new sound system and lighting that have created a more dynamic game experience in Rupp.

The chair-back seating that was installed last season was undertaken in response to years of feedback from fans asking for more comfortable seating in the upper level. The seating was installed in sections 211-217 and 228-234.

After the seat renovations, Rupp Arena now seats 20,500.



# **KENTUCKY BY THE NUMBERS**

Date	Opponent	Result	Points	Rebounds	Assists	Steals	Blocks
N. 25	MOREHEAD STATE <sup>1</sup>	W, 81-45	Boston Jr 15 <sup>^</sup>	Boston Jr 7 <sup>^</sup>	Two tied - 4 <sup>^</sup>	Clarke - 3 <sup>^</sup>	Three tied - 2 <sup>^</sup>
N. 29	RICHMOND <sup>1</sup>	L, 76-64	Boston Jr 20 <sup>^</sup>	Jackson - 14 <sup>^</sup>	Two tied - 2	Four tied - 1	Jackson - 2 <sup>^</sup>
D. 1	vs. Kansas²	L, 65-62	Two tied - 12	Jackson - 12	Two tied - 2	Two tied - 2	Jackson - 8 <sup>^</sup>
D. 6	vs. Georgia Tech <sup>3</sup>	L, 79-62	Clarke - 22 <sup>^</sup>	Jackson - 12 <sup>^</sup>	Mintz - 6 <sup>^</sup>	Four tied - 1	Jackson - 1
D. 12	NOTRE DAME	L, 64-63	Sarr - 22 <sup>^</sup>	Sarr - 7	Mintz - 4 <sup>^</sup>	Boston Jr 3 <sup>^</sup>	Sarr - 3 <sup>^</sup>
D. 19	vs. North Carolina <sup>4</sup>	L, 75-63	Mintz - 17 <sup>^</sup>	Mintz - 8	Askew - 3	Ware - 2 <sup>^</sup>	Four tied - 1
D. 26	at Louisville	L, 62-59	Mintz - 19	Three tied - 7	Askew - 3	Three tied - 2 <sup>^</sup>	Jackson - 3 <sup>^</sup>
J. 2	at Mississippi State*	W, 78-73 <sup>20T</sup>	Allen - 23 <sup>^</sup>	Ware - 13 <sup>^</sup>	Askew - 7 <sup>^</sup>	Jackson - 3 <sup>^</sup>	Jackson - 4 <sup>^</sup>
J. 5	VANDERBILT*	W, 77-74	Sarr - 24 <sup>^</sup>	Sarr - 7	Askew - 3	Askew - 3 <sup>^</sup>	Three tied - 2 <sup>^</sup>
J. 9	at Florida*	W, 76-58	Two tied - 13	Two tied - 6	Two tied - 4	Boston Jr 4 <sup>^</sup>	Jackson - 4 <sup>^</sup>
J. 12	ALABAMA*	L, 85-65	Jackson - 14	Three tied - 6 <sup>^</sup>	Two tied - 2	Jackson - 2	Jackson 7 <sup>^</sup>
J. 16	at Auburn*	L, 66-59	Mintz - 11	Two tied - 6 <sup>^</sup>	Askew - 3	Boston Jr 3 <sup>^</sup>	Two tied - 2 <sup>^</sup>
J. 20	at Georgia*	L, 63-62	Boston Jr 18 <sup>^</sup>	Sarr - 13 <sup>^</sup>	Askew - 4	Askew - 2	Jackson - 4 <sup>^</sup>
J. 23	LSU*	W, 82-69	Boston Jr 18	Jackson - 15 <sup>^</sup>	Askew - 4 <sup>^</sup>	Three tied - 1	Brooks Jr 2 <sup>^</sup>
J. 26	at Alabama*	L, 70-59	Three tied - 12	Boston Jr 6	Mintz - 4	Two tied - 2 <sup>^</sup>	Jackson - 2 <sup>^</sup>
F. 3	at Missouri*	L, 75-70	Mintz - 18	Two tied - 10	Askew - 4	Jackson - 3 <sup>^</sup>	Jackson - 4 <sup>^</sup>
F. 6	TENNESSEE*	L, 82-71	Brooks Jr 23	Brooks Jr 11 <sup>^</sup>	Askew - 4	Askew - 2 <sup>^</sup>	Four tied - 1
F. 9	ARKANSAS*	L, 81-80	Boston Jr 17 <sup>^</sup>	Sarr - 10 <sup>^</sup>	Askew - 6 <sup>^</sup>	Mintz - 1	Jackson - 2 <sup>^</sup>
F. 13	AUBURN*	W, 82-80	Jackson - 18	Jackson - 11 <sup>^</sup>	Two tied - 4	Boston Jr 4 <sup>^</sup>	Sarr - 4 <sup>^</sup>
F. 17	at Vanderbilt*	W, 87-78	Mintz - 18	Two tied - 9	Brooks Jr 5 <sup>^</sup>	Two tied - 3 <sup>^</sup>	Two tied - 4 <sup>^</sup>
F. 20	at Tennessee*	W, 70-55	Jackson - 16	Brooks Jr 14 <sup>^</sup>	Askew - 4	Boston Jr 3 <sup>^</sup>	Jackson - 2
F. 27	FLORIDA*	L, 71-67	Mintz - 21 <sup>^</sup>	Jackson - 5	Askew - 3	Mintz - 3 <sup>^</sup>	Jackson - 3 <sup>^</sup>
M. 2	at Ole Miss*	L, 70-62	Brooks Jr 16	Brooks Jr 8	Mintz - 8 <sup>^</sup>	Toppin - 3 <sup>^</sup>	Jackson - 3 <sup>^</sup>
M. 6	SOUTH CAROLINA*	W, 92-64	Boston Jr 21 <sup>^</sup>	Jackson - 10 <sup>^</sup>	Mintz - 7 <sup>^</sup>	Two tied - 2^	Five tied - 1
M. 11	vs. Mississippi State <sup>5</sup>	L, 74-73	Allen - 23 <sup>^</sup>	Two with - 5	Mintz - 8	Allen - 2 <sup>^</sup>	Jackson - 2 <sup>^</sup>

۸ ۱۱	h a ma a	~~~~	:	DOI.	_	CARC	
AΠ	nome	games	ш	DUL	·U	CAPS	

\*SEC game, ^game high

- 1 Bluegrass Showcase (Rupp Arena | Lexington, Ky.)
- 2 Champions Classic (Bankers Life Fieldhouse | Indianapolis)
- 3 Holiday Hoopsgiving (State Farm Arena | Atlanta)
- 4 CBS Sports Classic (Rocket Mortgage FieldHouse | Cleveland, Ohio)
- 5 SEC Tournament (Bridgestone Arena | Nashville, Tenn.)

Times Led	Times Led	Times Led	Times Led	Times Led
Mintz - 9 Boston Jr 8 Allen - 3 Jackson - 3 Sarr - 3 Brooks Jr 2 Clarke - 1	Jackson - 12 Brooks Jr 7 Sarr - 5 Boston Jr 3 Mintz - 2 Toppin - 2 Ware - 2 Allen - 1	Askew - 16 Mintz - 8 Brooks Jr 3 Clarke - 2 Boston Jr 1 Sarr - 1	Boston Jr 9 Mintz - 7 Askew - 6 Jackson - 6 Allen - 4 Clarke - 2 Fletcher - 2 Sarr - 1 Toppin - 1	Jackson - 20 Sarr - 8 Brooks Jr 4 Askew - 2 Ware - 2 Toppin - 2 Allen - 1 Boston Jr 1 Mintz - 1

Ware- 1

	Comparing the Calipari Era											
A look at t	A look at the statistics throughout the John Calipari era at the conclusion of the season											
Year	FG%	Opp. FG%	3-Pt. FG%	FT%	RPG	Assists	TOs.	Blocks	Steals	Points	PPG	Recor
2020-21	.417	.413	.335	.729	38.0	314	349	148	157	1,761	70.4	9-16
2019-20	.461	.394	.343	.797	36.6	415	387	153	162	2,307	74.4	25-6
2018-19	.477	.400	.354	.739	38.5	501	466	176	220	2,806	75.8	30-7
2017-18	.472	.404	.357	.698	38.6	489	481	176	208	2,840	76.8	26-11
2016-17	.473	.424	.353	.703	39.8	585	443	201	229	3,225	84.9	32-6
2015-16	.478	.397	.366	.690	38.8	512	402	209	206	2,861	79.5	27-9
2014-15	.468	.354	.349	.726	38.0	553	408	268	253	2,900	74.4	38-1
2013-14	.453	.411	.332	.682	40.2	446	481	236	189	2,992	74.8	29-11
2012-13	.475	.392	.346	.642	37.8	441	430	217	185	2,396	72.6	21-12
2011-12	.488	.374	.378	.723	38.9	531	453	344	242	3,095	77.4	38-2
2010-11	.459	.394	.397	.710	37.4	482	406	239	211	2,845	74.9	29-9
2009-10	.478	.378	.331	.668	41.7	573	547	273	279	3,012	79.3	35-3



# **MISCELLANEOUS STATS**

		Game L	.eaders							Game	s With .			
No.	Name	Points	Rebounds	Blocks	Assists	Steals	10+ Pts	20+ Pts	10+ Rebs	3+ Assts	3+ Blks	3+ Stls	3+ 3s	Double-Double
0	Jacob Toppin*	0 (0)	2 (2)	2 (5)	0 (2)	1(1)	4 (9)	0 (0)	0 (0)	0 (1)	0 (0)	1 (1)	0 (1)	0 (0)
2	Devin Askew	0 (0)	0 (0)	2 (2)	16 (16)	6 (6)	7 (7)	0 (0)	0 (0)	16 (16)	0 (0)	2 (2)	0 (0)	0 (0)
3	Brandon Boston Jr.	8 (8)	3 (3)	1(1)	1(1)	9 (9)	17 (17)	2 (2)	1 (1)	6 (6)	0 (0)	6 (6)	4 (4)	1 (1)
5	Terrence Clarke	1 (1)	0 (0)	0 (0)	2 (2)	2 (2)	4 (4)	1 (1)	0 (0)	4 (4)	0 (0)	1 (1)	1 (1)	0 (0)
10	Davion Mintz*	9 (10)	2 (4)	1 (7)	8 (29)	7 (24)	17 (41)	2 (3)	0 (0)	12 (52)	0 (0)	1 (4)	9 (14)	0 (0)
11	Dontaie Allen	3 (3)	1 (1)	1 (1)	0 (0)	4 (4)	4 (4)	2 (2)	0 (0)	0 (0)	0 (0)	0 (0)	3 (3)	0 (0)
12	Keion Brooks Jr.	2 (2)	7 (9)	4 (6)	3 (3)	0 (2)	11 (16)	1 (1)	2 (2)	4 (4)	1(1)	0 (0)	0 (0)	2 (2)
13	Riley Welch*	0 (0)	0 (0)	0 (0)	0 (1)	0 (0)	0 (0)	0 (0)	0 (0)	0 (2)	0 (0)	0 (0)	0 (0)	0 (0)
14	Brennan Canada	0 (0)	0 (0)	0 (0)	0 (0)	0 (0)	0 (0)	0 (0)	0 (0)	0 (0)	0 (0)	0 (0)	0 (0)	0 (0)
20	Zan Payne	0 (0)	0 (0)	0 (0)	0 (0)	0 (0)	0 (0)	0 (0)	0 (0)	0 (0)	0 (0)	0 (0)	0 (0)	0 (0)
21	Cam'Ron Fletcher	0 (0)	0 (0)	0 (0)	0 (0)	2 (2)	0 (0)	0 (0)	0 (0)	1(1)	0 (0)	0 (0)	0 (0)	0 (0)
23	Isaiah Jackson	3 (3)	12 (12)	20 (20)	0 (0)	6 (6)	8 (8)	0 (0)	7 (7)	1 (1)	9 (9)	2 (2)	0 (0)	2 (2)
25	Kareem Watkins	0 (0)	0 (0)	0 (0)	0 (0)	0 (0)	0 (0)	0 (0)	0 (0)	0 (0)	0 (0)	0 (0)	0 (0)	0 (0)
30	Olivier Sarr*	3 (12)	5 (34)	8 (47)	1 (3)	1 (9)	14 (41)	2 (7)	4 (18)	2 (7)	3 (8)	0 (1)	1 (1)	3 (14)
55	Lance Ware	0 (0)	2 (2)	2 (2)	0 (0)	1 (1)	0 (0)	0 (0)	2 (2)	1 (1)	1 (1)	0 (0)	0 (0)	0 (0)

Career total in (parentheses); \*includes pre-UK career

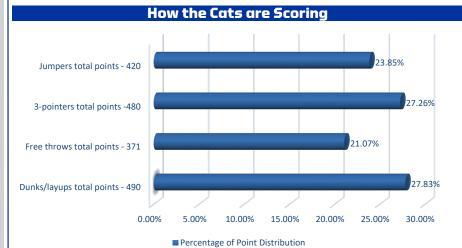
		Starti	ng Lin	eups		
Guard Askew Askew Askew Askew Mintz Mintz Askew Askew Welch	Guard Mintz Boston Jr. Mintz Mintz Boston Jr. Boston Jr. Boston Jr. Mintz Mintz	G/F Boston Jr. Clarke Boston Jr. Boston Jr. Clarke Toppin Clarke Allen Boston Jr.	Forward Jackson Jackson Brooks Ware Jackson Jackson Fletcher Ware Jackson	Forward Sarr Sarr Sarr Sarr Sarr Sarr Sarr S	Games 10 3 3 2 2 1 1 1	W-L 4-6 1-2 1-2 2-0 0-2 1-1 0-1 0-1
Starter Sarr Boston Jr. Mintz Askew Jackson Clarke Ware Brooks Jr. Toppin Fletcher Allen Welch		Games Starte 25 24 21 20 18 6 3 2 1 1 1	ed	Wins 9 9 8 8 6 1 2 1 0 0	Losses 16 15 13 12 12 12 12 12 1 1 1 1	

Welch 1		0	1	
Streaks		Win <sup>.</sup>	·Loss M	argins
Overall	Lost 1	Margin	Games Won	Games Lost
Unranked AP teams anywhere	Lost 1			
Ranked AP teams anywhere	Won 1	1		4
Home	Won 1	-		
Home AP ranked teams	Lost 1	2	1	
Home AP unranked teams	Won 1			
Home SEC	Won 1	3	1	2
Home nonconference	Lost 2			
Home AP ranked SEC	Lost 1	4	1	1
Home AP unranked SEC	Won 1			
Home AP ranked nonconference	Won 2	5	1	1
Home AP unranked nonconference	Lost 2	-		
Road	Lost 1	6		
Road AP ranked teams	Won 1			_
Road AP unranked teams	Lost 1	7		1
Road SEC	Lost 1	- 8		1
Road nonconference	Lost 1	8		1
Road AP ranked SEC	Won 1	- 9		
Road AP unranked SEC	Lost 1	. 9		
Road AP ranked nonconference	Won 2	10		
Road AP unranked nonconference	Lost 1	- 10		
Neutral	Lost 6	- 11		2
Neutral AP ranked teams	Lost 3	- 11		_
Neutral AP unranked teams	Lost 3	12		2
Neutral SEC	Lost 3			-
Neutral nonconference	Lost 5	13	1	
Neutral AP ranked SEC	Lost 2	- 20	-	
Neutral AP unranked SEC	Lost 1	- 14		
Neutral AP ranked nonconference	Lost 3			
Neutral AP unranked nonconference	Lost 2	- 15	1	
Active Consecutive Made Starts		16		
Olivier Sarr	30	-		
Davion Mintz	21	- 17		1
Brandon Boston Jr.	12	-		
Isaiah Jackson	10	- 18	1	
Jacob Toppin	2	-		
Active Consecutive Made Free Throws		19		
Devin Askew	5	20		1
Keion Brooks Jr.	5			
Olivier Sarr	5	21		
Jacob Toppin	2			
Active Consecutive Games with a 3-Pointer		22		
Davion Mintz	8	23		
Olivier Sarr	3	_ 23		
Dontaie Allen	1	24		
Donale Allen		2-7		
		25+	2	

Dunk Tracker	
During IT delices	
Dunks in 2020-21	Dunks in Career
14	64
9	23
22	22
11	20
5	12
10	10
3	3
1	1
1	1
1	1
	14 9 22 11 5

	Kentu	cky's I
KENTUCKY RECORD	ALL	SEC
Leading at halftime:	6-6	5-3
Tied at the half:	0-0	0-0
Trailing at halftime:	3-10	3-6
Shoot 50% or better:	2-0	1-0
Shoot less than 50%:	7-16	7-9
Shoot higher % than opp.:	8-4	7-3
Shoot lower % than opp.:	1-12	1-6
Opp. shoot worse than 50%:	9-14	8-8
Opp. shoot 50% or higher:	0-2	0-1
Score less than 60 points:	0-3	0-2
Score 60-69 points:	0-9	0-4
Score 70-79 points:	4-3	4-2
Score 80-89 points:	4-1	3-1
Score 90-99 points:	1-0	1-0
Score 100+ points:	0-0	0-0
Opp. score less than 60 pts.:	3-0	2-0
Opp. score 60-69 pts.:	2-5	2-2
Opp. score 70-79 pts.:	3-8	3-4
Opp. score 80-89 points:	1-3	1-3
Opp. score 90-99 points:	0-0	0-0
Opp. score 100+ points:	0-0	0-0
Outrebounded opponent:	7-8	6-4
Outrebounded by opponent:	2-7	2-4
Equal number of rebounds:	0-1	0-1
Fewer turnovers than opp.:	4-5	3-2
Same turnovers as opp.:	0-0	0-0
More turnovers than opp.:	5-11	5-7
Make 8 or more 3-pointers:	4-4	4-2
Make 7 or fewer 3-pointers:	5-12	4-7
Games decided by 5 or fewer:	4-8	4-4
Overtime games:	1-0	1-0

cord When		
KENTUCKY RECORD	ALL	SEC
On CBS:	2-3	2-1
On TBS:	0-0	0-0
On ESPN/ESPN2/ESPNU:	3-11	3-7
On FOX:	0-0	0-0
On SEC Network/(+):	4-2	3-1
vs. SEC at home:	4-4	4-4
vs. SEC on road:	4-5	4-5
Games vs. AP ranked opp.:	1-5	1-3
Games following a loss:	4-11	4-6
Games following a win:	4-5	4-3
More points in the paint:	4-4	3-2
Fewer/Same points in the paint:	5-12	5-7
More bench points than opp.:	8-10	7-7
Fewer or same bench pts.:	1-6	1-2
More 2nd-chance points:	5-13	4-8
Fewer or same 2nd-chance pts.:	4-3	4-1
More or same points off TOs:	6-5	5-4
Fewer points off TOs:	3-11	3-5
On Monday:	0-0	0-0
On Tuesday:	1-5	1-4
On Wednesday	2-2	1-2
On Thursday:	0-1	0-0
On Friday:	0-0	0-0
On Saturday:	6-6	6-3
On Sunday:	0-2	0-0
In November	1-1	0-0
In December	0-5	0-0
In January	4-4	4-4
In February	3-4	3-4
In March	1-2	1-1
In April	0-0	0-0



Fast F	acts
Shooting Percentage	.417
Avg. Assists Per Game	12.6
Points Off Turnovers	13.5
Second-Chance Points	11.9
Points in the Paint	27.6
Fast Break Points	10.8
Bench Points	22.2
Points Per Possession	99.7
Avg. Time of Possession	17.1

	First Po	oints of t	the Gar	ne	
Player		Dunk/Layup	Jumper	3PT	FT
Allen		1			
Askew			4		
Boston		1	1	1	
Clarke		1	1		
Jackson		3	1		1
Mintz		1		1	
Sarr		1	5	1	1



### THE LAST TIME UK ...

#### **INDIVIDUALS**

#### **SCORING**

Scored 25 points: Immanuel Quickley (30) at Texas A&M, 2/25/20

Scored 30 points: Immanuel Quickley (30) at Texas A&M, 2/25/20

Scored 35 Points: De'Aaron Fox (39) vs. UCLA, 3/24/17 Scored 40 points: Malik Monk (47) vs. North Carolina, 12/17/16

Scored 45 points: Malik Monk (47) vs. North Carolina, 12/17/16

Scored 50 points: Jodie Meeks (54) at Tennessee, 1/13/09 Scored 55 points: Never Two players had 20 points: Brandon Boston Jr. (21) and Da-

vion Mintz (20) vs. SOUTH CAROLINA, 3/6/21 Three players had 20 points: DeMarcus Cousins (27), John Wall (21), Patrick Patterson (20) vs. SAM HOUSTON

STATE, 11/19/09 Two players had 30 points: Patrick Patterson (33) and Jodie Meeks (32) vs. TENNESSEE STATE, 12/22/08

Scored 20 points in two straight games: Immanuel Quickley (3), 2/18/20 - 2/25/20

Scored 20 points in three straight games: Immanuel Quickley (3), 2/18/20 - 2/25/20

Scored 20 points in four straight games: PJ Washington (4), 2/5/19 - 2/16/19

Scored 20 points in five straight games: Jamal Murray (12), 2/2/16 - 3/12/16

Scored 20 points in six straight games: Jamal Murray (12), 2/2/16 - 3/12/16

Scored 20 points in seven straight games: Jamal Murray (12), 2/2/16 - 3/12/16

Scored 20 points in eight straight games: Jamal Murray (12), 2/2/16 - 3/12/16

Scored 20 points in nine straight games: Jamal Murray (12), 2/2/16 - 3/12/16

Scored 20 points in 10 straight games: Jamal Murray (12), 2/2/16 - 3/12/16

Scored 20 points in 11 straight games: Jamal Murray (12), 2/2/16 - 3/12/16

Scored 20 points in 12 straight games: Jamal Murray (12), 2/2/16 - 3/12/16

Scored 20 points in 15 straight games: Dan Issel (18), 12/1/69

Scored 25 points in two straight games: Immanuel Quickley (2), 2/22/20-2/25/20

Scored 25 points in three straight games: Tayshaun Prince (3), 3/11/01-3/17/01

Scored 30 points in two straight games: Jodie Meeks vs. Appalachian State (46), 12/20/08; vs. TENNESSEE STATE (32), 12/22/08

Scored 30 points in three straight games: Dan Issel (6) 2/14/70 - 3/2/70

Scored in double figures in 10 straight games: Immanuel Quickley (20), 12/28/19-3/7/20

Scored in double figures in 15 straight games: Immanuel Quickley (20), 12/28/19-3/7/20

Scored in double figures in 20 straight games: Immanuel Quickley (20), 12/28/19-3/7/20

Scored in double figures in 25 straight games: Malik Monk (30), 11/11/16-2/28/17

Scored in double figures in 30 straight games: Malik Monk (30), 11/11/16-2/28/17

Scored in double figures in 33 straight games: Jamal Murray (34), 11/17/15 - 3/19/16

Scored in double figures in 34 straight games: Jamal Murray (34), 11/17/15 - 3/19/16

Scored in double figures in 35 straight games: Kenny Walker (36), 11/14/85 - 3/22/86

Five players scored in double figures: Davion Mintz (18), Jacob Toppin (16), Isaiah Jackson (15), Brandon Boston Jr. (12), Olivier Sarr (10) at Vanderbilt, 2/17/21

Six players scored in double figures: Nick Richards (21), Immanuel Quickley (16), Nate Sestina (12), Keion Brooks Jr. (11), Ashton Hagans (11), Kahlil Whitney (11) vs. EASTERN KENTUCKY, 11/8/19

Seven players scored in double figures: Randolph Morris (17), Kelenna Azubuike (15), Patrick Sparks (14), Chuck Hayes (12), Rajon Rondo (11), Ravi Moss (10) and Ramel Bradley (10) vs. MISSISSIPPI STATE 2/19/05

Four players with 15 or more points: Kevin Knox (22), Quade Green (18), Shai Gilgeous-Alexander (17), Wenyen Gabriel (15) vs. OLE MISS, 2/28/18

#### **DOUBLE-DOUBLES**

Double-double: Isaiah Jackson (13 points, 10 rebounds) vs. SOUTH CAROLINA, 3/6/21

Triple-double: Isaiah Briscoe (19 points, 11 rebounds, 10 assists) at Ole Miss, 12/29/16

20-10 (rebs) game: Keion Brooks Jr. (23 points, 11 rebounds)

20-10 (assts) game: De'Aaron Fox (24 points, 10 assists) vs. North Carolina, 12/17/16

20-15 game: Nick Richards (25 points, 15 rebounds) vs. FORT WAYNE, 11/22/17

30-10 game: Tayshaun Prince (31 points, 11 rebounds) vs. NORTH CAROLINA, 12/9/01

Back-to-back 20-10 games: PJ Washington (20 p, 13 r) vs. KANSAS, 1/26/19; (26 p, 12 r) at Vanderbilt, 1/29/19

Three straight 20-10 games: Julius Randle (23 p, 16 r) vs. UNC ASHEVILLE, 11/8/13; (22 p, 14 r) vs. NORTERN KENTUCKY, 11/10/13; (27 p, 13 r) vs. Michigan State, 11/12/13

Double-double in points and rebs.: Isaiah Jackson (13 points, 10 rebounds) vs. SOUTH CAROLINA, 3/6/21

Double-double in points and assists: Ashton Hagans (11 points, 11 assists) vs. FAIRLEIGH DICKINSON, 12/7/19

Double-double in points and blocks: Never Double-double in points and steals: Never

Double-double in two consecutive games: Nick Richards (25 p, 14 r) at Texas Tech, 1/25/20; (15 p, 11 r) vs. VANDER-BILT, 1/29/20

Double-double in three consecutive games: PJ Washington (20 p, 13 r) vs. Kansas, 1/26/19; (26 p, 12 r) at Vanderbilt, 1/29/19; (15 p, 12 r) at Florida, 2/2/19

Double-double in four consecutive games: Julius Randle (4), 3/12/14 - 3/30/14

Double-double in five consecutive games: Julius Randle (6), 2/27/14 - 3/15/14

Double-double in six consecutive games: Julius Randle (6), 2/27/14 - 3/15/14

Double-double in seven consecutive games: Julius Randle (7), 11/8/13 - 11/27/13 Double-double in 10 consecutive games: Jim Andrews (10),

12/16/72 - 1/27/73 Two players record double-doubles: Brandon Boston Jr. (20

points, 10 rebounds), Olivier Sarr (17 points, 11 rebounds) vs. RICHMOND, 11/29/20 Three players record double-doubles: PJ Washington (20

points, 13 rebounds), Reid Travis (18 points, 12 rebounds), Keldon Johnson (15 points, 10 rebounds) vs. KANSAS, 1/26/19

Four players record double-doubles: Jack Givens (30 pts. 13 rebs), Kyle Macy (16 pts, 10 assts), Mike Phillips (22 pts, 18 rebs), Rick Robey (23 pts, 13 rebs) vs. SMU 11/26/77

Five players record double-doubles: Never

#### FIELD GOALS

Made 12 FG in a game: EJ Montgomery (12) vs. FAIRLEIGH DICKINSON, 12/7/18

Made 15 FG in a game: Malik Monk (18) vs. North Carolina,

Made 16 FG in a game: Malik Monk (18) vs. North Carolina,

Made 17 FG in a game: Malik Monk (18) vs. North Carolina, 12/17/16

Made 18 FG in a game: Malik Monk (18) vs. North Carolina, 12/17/16

Made 19 FG in a game: Dan Issel (19) at Alabama, 2/23/70 Made 20 FG in a game: Dan Issel (23) at Ole Miss, 2/7/70 Made 21 FG in a game: Dan Issel (23) at Ole Miss, 2/7/70

Made 22 FG in a game: Dan Issel (23) at Ole Miss, 2/7/70 Made 23 FG in a game: Dan Issel (23) at Ole Miss, 2/7/70

Made 24 FG in a game: Never Attempted 17 FG in a game: Brandon Boston Jr. (17) vs. LSU,

Attempted 18 FG in a game: Brandon Boston Jr. (20) vs. RICH-MOND, 11/29/20

Attempted 19 FG in a game: Brandon Boston Jr. (20) vs. RICH-MOND, 11/29/20

Attempted 20 FG in a game: Brandon Boston Jr. (20) vs. RICH-MOND, 11/29/20

Attempted 25 FG in a game: Malik Monk (28) vs. North Carolina, 12/17/16

#### **3-POINTERS**

Made 5 3-pointers in a game: Dontaie Allen (6) vs. Mississippi State, 3/11/21

Made 6 3-pointers in a game: Dontaie Allen (6) vs. Mississippi State, 3/11/21

Made 7 3-pointers in a game: Dontaie Allen (7) at Mississippi State, 1/2/21

Made 8 3-pointers in a game: Immanuel Quickley (8) at Texas A&M, 2/25/20 Made 9 3-pointers in a game: Jodie Meeks (10) at Tennessee,

1/13/09 Made 10 3-pointers in a game: Jodie Meeks (10) at Tennes-

see, 1/13/09

Made 11 3-pointers in a game: Never

Two players made at least 5 3-pointers in a game: Davion Mintz (6), Brandon Boston Jr. (6) vs. SOUTH CAROLINA, 3/6/21

Two players made at least 6 3-pointers in a game: Davion Mintz (6), Brandon Boston Jr. (6) vs. SOUTH CAROLINA, 3/6/21

Two players made at least 7 3-pointers in a game: Never Attempted 10 3-pointers in a game: Dontaie Allen (13) vs. Mississippi State, 3/11/21

Attempted 15 3-pointers in a game: Jodie Meeks (15) at Tennessee, 1/13/09

Attempted 16 3-pointers in a game: Derrick Miller (16) vs. LSU 2/15/90 Attempted 17 3-pointers in a game: Derrick Miller (19) at

Kansas 12/9/89 Attempted 18 3-pointers in a game: Derrick Miller (19) at

Kansas 12/9/89 Attempted 19 3-pointers in a game: Derrick Miller (19) at

Kansas 12/9/89

Attempted 20 3-pointers in a game: Never

Made a 3-pointer in 10 straight games: Immanuel Quickley (11), 2/1/20 - 3/7/20

Made a 3-pointer in 15 straight games: Jamal Murray (36), 11/13/15 - 3/19/16; Derek Willis (17), 1/12/16 - 3/17/16 Made a 3-pointer in 20 straight games: Jamal Murray (36),

11/13/15 - 3/19/16 Made a 3-pointer in 30 straight games: Jamal Murray (36),

11/13/15 - 3/19/16 Made two 3-pointers in 10 straight games: Kevin Knox (11),

2/10/16 - 3/11/18 Made three 3-pointers in 10 straight games: Gerald Fitch

(20), 1/14/03 - 3/23/03 Made three 3-pointers in 15 straight games: Gerald Fitch

(20), 1/14/03 - 3/23/03 Made three 3-pointers in 20 straight games: Gerald Fitch (20), 1/14/03 - 3/23/03

Made three 3-pointers in 25 straight games: Keith Bogans (29), 3/14/02 - 2/26/03

#### FREE THROWS

Made 8 FT in a game: Olivier Sarr (8) at Ole Miss, 3/2/21 Made 9 FT in a game: Olivier Sarr (14) vs. VANDERBILT,

Made 10 FT in a game: Olivier Sarr (14) vs. VANDERBILT, 1/5/21

Made 11 FT in a game: Olivier Sarr (14) vs. VANDERBILT, 1/5/21

Made 12 FT in a game: Olivier Sarr (14) vs. VANDERBILT,

Made 13 FT in a game: Olivier Sarr (14) vs. VANDERBILT,

Made 14 FT in a game: Olivier Sarr (14) vs. VANDERBILT, 1/5/21 Made 15 FT in a game: Rodrick Rhodes (16) vs. Ole Miss,

Made 16 FT in a game: Rodrick Rhodes (16) vs. Ole Miss,

1/18/95 Made 17 FT in a game: Dwight Anderson (18) vs. MISSISSIPPI STATE, 2/12/79

Made 18 FT in a game: Dwight Anderson (18) vs. MISSISSIPPI

Made 18 FT in a game: Never

Attempted 10 FT in a game: Olivier Sarr (10) at Ole Miss,

Attempted 15 FT in a game: Olivier Sarr (17) vs. VANDERBILT. 1/2/21

Attempted 20 FT in a game: PJ Washington (20) vs. Kansas State, 3/22/18

Attempted 25 FT in a game: Never

Made 20 Straight FT: Immanuel Quickley (20), 2/22/20 -

Made 30 Straight FT: Tyler Herro (38), 2/16/19 - 3/29/19

#### **REBOUNDS**

15 Rebs: Isaiah Jackson (15) vs. LSU, 1/23/21 16 Rebs: Keldon Johnson (17) vs. AUBURN, 2/23/19

17 Rebs: Keldon Johnson (17) vs. AUBURN, 2/23/19

18 Rebs: PJ Washington (18) vs. VMI, 11/18/18

19 Rebs: Nick Richards (19) vs. SOUTHERN ILLINOIS, 11/9/18

20 Rebs: Jared Prickett (20) vs. ARKANSAS, 2/9/94

25 Rebs: Mike Phillips (28) vs. TENNESSEE, 1/10/76

30 Rebs: Cotton Nash (30) vs. OLE MISS, 2/8/64

34 Rebs: Bob Burrow (34) vs. TEMPLE, 12/10/55

35 Rebs: Never 10+ Rebs in three consecutive games: Isaiah Jackson (3),

11/29/20 - 12/6/20 10+ Rebs in four consecutive games: Julius Randle (4),

3/21/14 - 3/30/14 10+ Rebs in five consecutive games: Julius Randle (10),

2/12/14 - 3/15/14 10+ Rebs in six consecutive games: Julius Randle (10), 2/12/14 - 3/15/14

10+ Rebs in seven consecutive games: Julius Randle (10), 2/12/14 - 3/15/14



## THE LAST TIME UK ...

- 10+ rebs in eight consecutive games: Julius Randle (10) 2/12/14 - 3/15/14
- 10+ rebs in nine consecutive games: Julius Randle (10), 2/12/14 - 3/15/14
- 10+ rebs in 10 consecutive games: Julius Randle (10), 2/12/14 - 3/15/14
- Two players had 10 rebounds: Isaiah Jackson (10), Lance Ware (10) at Missouri, 2/3/21
- Three players had 10 rebounds: Isaiah Jackson (14), Olivier Sarr (11), Brandon Boston Jr. vs. RICHMOND, 11/29/20

#### **ASSISTS**

- 6 assists: Davion Mintz (8) vs. Mississippi State, 3/11/21 7 assists: Davion Mintz (8) vs. Mississippi State, 3/11/21 8 assists: Davion Mintz (8) vs. Mississippi State, 3/11/21 9 assists: Ashton Hagans (9) vs. GEORGIA, 1/21/20 10 assists: Ashton Hagans (11) vs. FAIRLEIGH DICKINSON, 12/7/19
- 11 assists: Ashton Hagans (11) vs. FAIRLEIGH DICKINSON, 12/7/19
- 12 assists: Ashton Hagans (12) vs. UAB, 11/29/19
- 13 assists: Tyler Ulis (14) vs. LSU, 3/5/16
- 14 assists: Tyler Ulis (14) vs. LSU, 3/5/16
- 15 assists: John Wall (16) vs. HARTFORD, 12/29/09
- 16 assists: John Wall (16) vs. HARTFORD, 12/29/09
- 17 assists: Never
- 5+ assists in four consecutive games: Ashton Hagans (17), 11/18/19 - 1/29/20
- 8+ assists in two consecutive games: Ashton Hagans (3), 12/18/19 - 12/28/19

#### **BLOCKS**

- 4 blocks: Olivier Sarr (4), Keion Brooks Jr. (4) at Vanderbilt,
- 5 blocks: Isaiah Jackson (7) vs. ALABAMA, 1/12/21
- 6 blocks: Isaiah Jackson (7) vs. ALABAMA, 1/12/21
- 7 blocks: Isaiah Jackson (7) vs. ALABAMA, 1/12/21
- 8 blocks: Isaiah Jackson (8) vs. Kansas, 12/1/20 9 blocks: Willie Cauley-Stein (9) vs. BOISE STATE, 12/10/13 10 blocks: Nerlens Noel (12) at Ole Miss, 1/29/13
- 11 blocks: Nerlens Noel (12) at Ole Miss, 1/29/13
- 12 blocks: Nerlens Noel (12) at Ole Miss, 1/29/13
- 13 blocks: Never

#### STEALS

- 4 steals: Brandon Boston Jr. (4) vs. AUBURN, 2/13/21 5 steals: Ashton Hagans (5) vs. TEXAS A&M, 1/8/19
- 6 steals: Ashton Hagans (8) vs. North Carolina, 12/22/18 7 steals: Ashton Hagans (8) vs. North Carolina, 12/22/18
- 8 steals: Ashton Hagans (8) vs. North Carolina, 12/22/18 9 steals: Never
- 3+ steals in five consecutive games: Ashton Hagans (7), 12/22/18 - 1/19/19
- 3+ steals in 10 consecutive games: Never

#### **MINUTES**

- Played every minute: Immanuel Quickley (40) at Arkansas, 1/18/20
- Played 40+ minutes: Devin Askew (43), Davion Mintz (41) at Mississippi State, 1/2/21
- Played more than 50 minutes: Patrick Patterson (50) vs. VAN-DERBILT, 1/12/08

#### **FOULS**

- Fouled out: Isaiah Jackson vs. Mississippi State, 3/11/21 Two players fouled out: Isaiah Jackson and Davion Mintz at Vanderbilt, 2/17/21
- Three players fouled out: Terrence Clarke, Isaiah Jackson, Olivier Sarr, Lance Ware vs. North Carolina, 12/19/20
- Four players fouled out: Terrence Clarke, Isaiah Jackson, Olivier Sarr, Lance Ware vs. North Carolina, 12/19/20 Technical foul: UK bench at Vanderbilt 2/17/21

#### TEAM

#### **WINS/LOSSES**

- Won 10 straight games: 10, 1/8/19 2/9/19 Won 20 straight games: 38, 11/14/14 - 3/28/15 Won 30 straight games: 38, 11/14/14 - 3/28/15 Won 40 straight games: Never
- Lost consecutive games: 2, 2/27/21 3/2/21 Lost three straight games: 4, 1/26/21 2/9/21 Lost four straight games: 4, 1/26/21 - 2/9/21 Lost five straight games: 6, 11/29/20 - 12/26/20
- Lost six straight games: 6, 11/29/20 12/26/20 Lost 10 straight games: Never

#### **STARTS**

Started four freshmen: Devin Askew, Brandon Boston Jr., Terrence Clarke, Isaiah Jackson vs. Georgia Tech, 12/6/20

Started five freshmen: Hamidou Diallo, Shai Gilgeous-Alexander, Kevin Knox, Nick Richards, PJ Washington vs. Kansas State, 3/22/18

#### **SCORING**

- Scored 90 or more points: 92 vs. SOUTH CAROLINA, 3/6/21 (W 92-64)
- Scored 90 or more points (SEC game): 92 vs. SOUTH CARO-LINA, 3/6/21 (W, 92-64)
- Scored 100 or more points: 107 vs. UIC, 11/26/17 (W, 107-73) Scored 100 or more points (SEC game): 100 vs. TEXAS A&M, 1/3/17 (W. 100-58)
- Scored 110 or more points: 115 vs. Arizona State, 11/28/16 (W, 115-69)
- Scored 110 or more points (SEC game): 110 vs. AUBURN, 2/21/15 (W, 110-75)
- Scored 120 or more points: 120 at Vanderbilt, 2/7/96 (W, 120-81)
- Scored 120 or more points (SEC game): 120 at Vanderbilt, 2/7/96 (W, 120-81)
- Scored 130 or more points: 143 vs. Georgia, 2/27/56 (W, 143-66)
- Scored 140 or more points: 143 vs. Georgia, 2/27/56 (W, 143-66)
- Scored 150 or more points: Never
- Scored less than 50 points: 48 vs. Vanderbilt, 3/15/13 (L,
- Scored 100 points in two consecutive games: vs. CLEVELAND STATE (11/23/16), vs. UT MARTIN (11/25/16), vs. Arizona State (11/28/16)
- Scored 100 Points in three consecutive games: vs. CLEVE-LAND STATE (11/23/16), vs. UT MARTIN (11/25/16), vs. Arizona State (11/28/16)
- Scored 100 points in consecutive SEC games: 2/27/56 -

#### SHOOTING PERCENTAGES

- Shot 70% from the field: .722 vs. MISSISSIPPI STATE, 2/15/86
- Shot 65% from the field: .667 vs. UIC, 11/26/17
- Shot 30% or less from the field: .281 at Texas A&M (1/10/15) Allowed 50% shooting: .521 vs. FLORIDA, 2/27/21
- Allowed 60% shooting: .640 at Florida, 3/4/07 Allowed 30% or less shooting: .299 vs. Kansas, 12/1/20 (20-
- Allowed 20% or less shooting: .197 vs. MONTANA STATE, 11/23/14 (12-61)

#### **FREE THROWS**

- Shot 90% or better from FT line: 24-25 (.960) at Vanderbilt, 2/17/21
- Shot 100% from FT Line: 10-10 vs. FLORIDA, 2/22/20 Shot 50% or less from FT line: .500 (10-20) at Georgia, 1/7/20 Attempted 40 FT: vs. TENNESSEE STATE (41), 11/23/18 Attempted five or less FT: vs. SOUTH CAROLINA (4), 1/21/06 Made 30 FT: 31 vs. MISSISSIPPI STATE, 2/4/20 (31-36)

#### **3-POINTERS**

- Hit 0 3-pointers: 0 vs. RICHMOND, 11/29/20 (0-10)
- Hit 10 3-pointers: 11 vs. Mississippi State, 3/11/21 (11-28) Hit 11 3-pointers: 11 vs. Mississippi State, 3/11/21 (11-28)
- Hit 12 3-pointers: 13 vs. SOUTH CAROLINA, 3/6/21 (13-27) Hit 13 3-pointers: 13 vs. SOUTH CAROLINA, 3/6/21 (13-27) Hit 14 3-pointers: 14 vs. ARKANSAS, 2/9/21 (14-26)
- Hit 15 3-pointers: 15 vs. GEORGIA, 3/1/12 (15-27)
- Hit 16 3-pointers: 16 vs. UNC ASHEVILLE, 12/23/96 (16-33)
- Hit 17 3-pointers: 20 vs. LSU, 3/4/95 (20-35)
- Hit 18 3-pointers: 20 vs. LSU, 3/4/95 (20-35)
- Hit 19 3-pointers: 20 vs. LSU, 3/4/95 (20-35) Hit 20 3-pointers: 20 vs. LSU, 3/4/95 (20-35)
- Hit 21 3-pointers: 21 vs. North Carolina, 12/27/89 (21-48)
- Hit 22 3-pointers: Never

#### **SCORING MARGINS**

- Won game by 50 points or more: 58 vs. MONTANA STATE (W, 86-28), 11/23/14
- Won game by 60 points or more: 62 vs. VANDERBILT (W, 106-44), 3/5/03
- Won game by 70 points or more: 74 vs. UT MARTIN (W, 124-50), 11/26/94
- Lost game by 20 points or more: 20 vs. ALABAMA (L, 85-65), 1/12/21
- Lost game by 30 points or more: 34 vs. Duke (L, 118-84), 11/6/18 Lost game by 40 points or more: 41 at Vanderbilt (L, 93-52),
- 2/12/08 Lost game by 50 points or more: 55 at Kansas (L, 150-95),
- 12/9/89 Lost game by 60 points or more: 70 at Central (L, 87-17),
- 1/28/1910
- Lost game by 70 points or more: 70 at Central (L, 87-17),

- 1/28/1910
- Game decided by one point: vs. Mississippi State, 3/11/21
- Game decided by two or fewer points: vs. Mississippi State, 3/11/21 (L, 74-73)
- Game decided by three or fewer points: vs. Mississippi State, 3/11/21 (L. 74-73)
- Two consecutive games decided by one point: vs. NORTH CAROLINA (W, 73-72), 12/3/11; at Indiana (L, 73-72),
- Three consecutive games decided by one point: Never Two consecutive games decided by two or fewer points: Arkansas (L, 81-80), 2/9/21; Auburn (W, 82-80), 2/13/21
- Three consecutive games decided by three or fewer points: at Auburn (L, 99-97 OT), 2/11/74, vs. TENNESSEE (W, 61-58), 2/16/74 and at Ole Miss (L, 61-60), 2/18/74

#### **COMEBACKS**

- Came back from 10-point deficit for win: 71-70 at Florida (3/7/20); Trailed by 18 at 59-41 (11:48 in 2nd)
  Came back from 11-point deficit for win: 71-70 at Florida
- (3/7/20); Trailed by 18 at 59-41 (11:48 in 2nd)
- Came back from 12-point deficit for win: 71-70 at Florida (3/7/20); Trailed by 18 at 59-41 (11:48 in 2nd)
- Came back from 13-point deficit for win: 71-70 at Florida (3/7/20); Trailed by 18 at 59-41 (11:48 in 2nd) Came back from 14-point deficit for win: 71-70 at Florida
- (3/7/20); Trailed by 18 at 59-41 (11:48 in 2nd) Came back from 15-point deficit for win: 71-70 at Florida
- (3/7/20); Trailed by 18 at 59-41 (11:48 in 2nd) Came back from 16-point deficit for win: 71-70 at Florida
- (3/7/20); Trailed by 18 at 59-41 (11:48 in 2nd)
  Came back from 17-point deficit for win: 71-70 at Florida (3/7/20); Trailed by 18 at 59-41 (11:48 in 2nd)
- Came back from 18-point deficit for win: 71-70 at Florida (3/7/20); Trailed by 18 at 59-41 (11:48 in 2nd)
- Came back from 19-point deficit for win: 73-67 vs. Vanderbilt (2/28/17); Trailed by 19 at 25-6 (8:03 in 1st) Came back from 20-point deficit for win: 82-79 at Vanderbilt
- (2/22/97); Trailed by 22 at 40-18 (3:51 in 1st) Came back from 30-point deficit for win: 99-95 at LSU
- (2/15/94); Trailed by 31 at 68-37 (15:34 in 2nd) Came back from 31-point deficit for win: 99-95 at LSU (2/15/94); Trailed by 31 at 68-37 (15:34 in 2nd)

#### **REBOUNDS**

- Pulled down 50 rebounds: 54 (21-33) vs. RICHMOND,
- 11/29/20 Pulled down 55 rebounds: 59 (20-39) vs. Arizona State, 11/28/16
- Pulled down 60 rebounds: 62 (19-43) vs. Morehead State. 12/16/95

#### **OVERTIME GAMES**

- Played an overtime game: at Mississippi State, 1/2/21 (W, 78-73 2OT)
- Won an overtime game: at Mississippi State, 1/2/21 (W, 78-73 2OT)
- Lost an overtime game: vs. Auburn, 3/31/19 (L, 77-71 OT) Played an SEC overtime game: at Mississippi State, 1/2/21 (W, 78-73 2OT)
- Won an SEC overtime game: at Mississippi State, 1/2/21 (W, 78-73 2OT)
- Lost an SEC overtime game: at Texas A&M. 2/20/16 (L. 79-77 OT)
- Played an overtime game in SEC Tournament: vs. Texas A&M, 3/13/16 (W, 82-77 OT) Won an overtime game in SEC Tournament: vs. Texas A&M,
- 3/13/16 (W, 82-77 OT) Played an overtime game in NCAA Tournament: vs. Auburn, 3/31/19 (L, 77-71 OT)
- Won an overtime game in NCAA Tournament: vs. St.
- Bonaventure, 3/16/00 (W, 85-80 2OT) Lost an overtime game in NCAA Tournament: vs. Auburn, 3/31/19 (L. 77-71 OT)
- Played two overtimes: at Mississippi State, 1/2/21 (W, 78-73 20T)
- Played three overtimes: vs. TEMPLE 12/7/57 (W, 85-83) Played four or moreovertimes: Never
- Played two consecutive overtime games: 1/6/15 vs. OLE MISS (W, 89-86) and 1/10/15 at Texas A&M (70-64) Played three consecutive overtime games: Never



### THE LAST TIME A UK OPPONENT ...

#### **INDIVIDUALS**

#### **SCORING**

Scored 25 points: Dylan Disu (29), Vanderbilt, 2/17/21 Scored 30 points: Bubba Parham (35), VMI, 11/21/18 Scored 35 Points: Bubba Parham (35), VMI, 11/21/18 Scored 40 points: Elston Turner (40), TEXAS A&M, 1/12/13 Scored 45 points: David Robinson (45), NAVY, 1/25/87 Scored 50 points: Austin Carr (50), Notre Dame, 12/29/79 Scored 60 points: Pete Maravich (64), LSU, 2/21/70 Scored 65 points: Never

Two players had 20 points: Dylan Disu (29), Scotty Pippen Jr. (21), Vanderbilt, 2/17/21

Three players had 20 points: R.J. Barrett, Zion Williamson, Cam Reddish, Duke, 11/6/18

Two players had 30 points: Ronnie Henderson (36) and Claren Ceasar (32), LSU, 2/15/94

Five players scored in double figures: Georgia Tech, 12/6/20

FIELD GOALS

Made 15 FG in a game: David Robinson (17), NAVY, 1/25/87 Made 16 FG in a game: David Robinson (17), NAVY, 1/25/87 Made 17 FG in a game: David Robinson (17), NAVY, 1/25/87 Made 18 FG in a game: Steve Downing (19), Indiana, 12/11/71 Made 19 FG in a game: Steve Downing (19), Indiana, 12/11/71 Made 20 FG in a game: Johnny Neumann (20), Ole Miss,

Made 21 FG in a game: Austin Carr (21), Notre Dame, 12/29/70

Made 22 FG in a game: Austin Carr (22). Notre Dame, 3/12/70 Made 23 FG in a game: Pete Maravich (23), LSU, 2/21/70 Made 24 FG in a game: Never

Attempted 17 FG in a game: Scotty Pippen Jr. (19), Dylan Disu, Vanderbilt (20), 2/17/21

Attempted 18 FG in a game: Scotty Pippen Jr. (19), Dylan Disu, Vanderbilt (20), 2/17/21

Attempted 19 FG in a game: Scotty Pippen Jr. (19), Dylan Disu, Vanderbilt (20), 2/17/21

Attempted 20 FG in a game: Dylan Disu, Vanderbilt (20),

Attempted 25 FG in a game: R.J. Barrett (26), Duke, 11/6/18 Attempted 30 FG in a game: Freeman Williams (40), PORT-LAND STATE, 12/16/77

Attempted 35 FG in a game: Freeman Williams (40), PORT-LAND STATE, 12/16/77

Attempted 40 FG in a game: Freeman Williams (40), PORT-LAND STATE, 12/16/77

Attempted 45 FG in a game: Johnny Neumann (50), Ole Miss,

Attempted 50 FG in a game: Johnny Neumann (50), Ole Miss, 1/2/71

Attempted 53 FG in a game: Pete Maravich (53), LSU, 2/22/69 Attempted 54 FG in a game: Never

#### **3-POINTERS**

Made 5 3-pointers in a game: JT Thor (5), AUBURN, 2/13/21 Made 6 3-pointers in a game: Armoni Brooks (6), Houston,

Made 7 3-pointers in a game: Bubba Parham (10), VMI, 11/18/18

Made 8 3-pointers in a game: Bubba Parham (10), VMI, 11/18/18

Made 9 3-pointers in a game: Bubba Parham (10), VMI, 11/18/18

Made 10 3-pointers in a game: Bubba Parham (10), VMI, 11/18/18

Made 11 3-pointers in a game: Corey Allmond (11), SAM HOUSTON STATE 11/19/2009

Made 12 3-pointers in a game: Never

Attempted 10 3-pointers in a game: Blake Francis (10), RICH-MOND, 11/29/20

Attempted 15 3-pointers in a game: Bubba Parham (16), VMI, 11/18/18

Attempted 16 3-pointers in a game: Bubba Parham (16), VMI, 11/18/18

Attempted 17 3-pointers in a game: Chris Jackson (17), LSU,

Attempted 18 3-pointers in a game: Jeff Boschee (18), Kansas, 3/14/99

Attempted 19 3-pointers in a game: Never

#### **FREE THROWS**

Made 10 FT in a game: Scotty Pippen Jr. (10), Vanderbilt, 2/17/21

Made 11 FT in a game: Dru Smith (12), Missouri, 2/3/21 Made 12 FT in a game: Dru Smith (12), Missouri, 2/3/21 Made 13 FT in a game: Samir Doughty (14), Auburn, 2/1/20 Made 14 FT in a game: Samir Doughty (14), Auburn, 2/1/20

Made 16 FT in a game: Dan Cross (16), FLORIDA, 2/18/95 Made 17 FT in a game: John Mengelt (17), Auburn, 3/2/70 Made 18 FT in a game: Pete Maravich (18), LSU, 2/21/70

Made 19 FT in a game: Never Attempted 15 FT in a game: Samir Doughty (15), Auburn,

Attempted 20 FT in a game: Harding McCaleb (25), Louisville, 2/22/1916

Attempted 25 FT in a game: Harding McCaleb (25), Louisville, 2/22/1916

Attempted 26 FT in a game: Never

#### REBOUNDS

15 Rebs: Dylan Disu (16), Vanderbilt, 2/17/21 16 Rebs: Dylan Disu (16), Vanderbilt, 2/17/21 17 Rebs: Kennedy Meeks (17), North Carolina, 3/26/17 18 Rebs: Sean May (19), North Carolina, 12/4/04 19 Rebs: Sean May (19), North Carolina, 12/4/04 20 Rebs: Andrew DeClercq (20), Florida, 1/18/94 25 Rebs: Leon Douglas (25), ALABAMA, 1/20/75 30 Rebs: Kenneth Stanley (30), USC, 12/4/61 31 Rebs: Never Two players had 10 rebounds: Romello White (10) and KJ

Buffen (10), Ole Miss, 3/2/21 Three players had 10 rebounds: Craig Victor II (12), Tim Quar-

terman (10), Ben Simmons (10), LSU, 1/5/16

#### **ASSISTS**

10 assists: Tonny Trocha-Morelos (10), Texas A&M, 3/4/17 11 assists: Dwyane Wade (11), Marquette, 3/29/03 12 assists: Edgar Padilla (12), UMass, 3/30/96 13 assists: Billy McCaffrey (14), Vanderbilt, 1/13/93 14 assists: Billy McCaffrey (14), Vanderbilt, 1/13/93 15 assists: Eric Richardson (15), Alabama, 2/4/84 16 assists: Never

#### **BLOCKS**

5 blocks: Dylan Disu (5), VANDERBILT, 1/29/20 6 blocks: Sagaba Konate (7), West Virginia, 1/27/18 7 blocks: Sagaba Konate (7), West Virginia, 1/27/18 8 blocks: Jarvis Varnado (10), Mississippi State, 1/15/08 9 blocks: Jarvis Varnado (10), Mississippi State, 1/15/08 10 blocks: Jarvis Varnado (10), Mississippi State, 1/15/08 11 blocks: Samaki Walker (11), Louisville, 1/1/95 12 blocks: Never

#### **STEALS**

5 steals: Justin Kier (5), Georgia, 1/20/21 6 steals: Ben Simmons (7), LSU, 3/5/16 7 steals: Ben Simmons (7), LSU, 3/5/16 8 steals: Never

#### **TEAM**

#### **SCORING**

Scored 90 or more points: 118, Duke, 11/6/18 (L, 118-84) Scored 90 or more points (SEC game): 90, GEORGIA, 3/4/09 (L, 90-85)

Scored 100 or more points: 118, Duke, 11/6/18 (L, 118-84) Scored 100 or more points (SEC game): 101, Arakansas, 2/10/93 (L, 101-94)

Scored 110 or more points: 118, Duke, 11/6/18 (L, 118-84) Scored 110 or more points (SEC game): 110, Vanderbilt, 3/4/67 (L, 110-94)

Scored 120 or more points: 121, North Carolina, 12/27/89 (L, 121-110)

Scored 120 or more points (SEC game): Never

Scored 130 or more points: 150, Kansas, 12/9/89 (L, 150-95) Scored 140 or more points: 150, Kansas, 12/9/89 (L, 150-95)

Scored 150 or more points: 150, Kansas, 12/9/89 (L, 150-95) Scored 160 or more points: Never

Scored less than 50 points: 45, MOREHEAD STATE, 11/25/20 (W, 81-45)

Scored less than 50 points (SEC game): 48, SOUTH CARO-LINA, 2/5/19 (W, 76-48)

Scored less than 40 points: 39, West Virginia, 3/26/15 (W,

Scored less than 40 points (SEC game): 37, MISSOURI, 1/13/15 (W, 86-37)

Scored less than 30 points: 28, MONTANA STATE, 11/23/14 (W. 86-28) Scored less than 30 points (SEC game): 26, GEORGIA TECH,

1/28/46 (W, 86-37) Scored less than 20 points: 18, WESTERN ONTARIO,

12/10/49 (W, 90-21)

Scored less than 20 points (SEC game): 18, ALABAMA, 2/10/40 (W, 46-18)

Scored less than 10 points: 9, TULANE, 12/21/34 (W, 39-9) Scored less than 10 points (SEC game): Never Scored less than 5 points: Neve

#### SHOOTING PERCENTAGES

Shot 70% from the field: Never

Shot 60% from the field: .640, Florida, 3/4/07 Shot 50% from the field: .521, FLORIDA, 2/27/21

Shot 30% or less from the field: .299, Kansas, 12/1/20 (20-67) Shot 20% or less from the field: .197, MONTANA STATE, 11/23/14 (12-61)

Shot 10% or less from the field: Never (shooting percentages not recorded prior to 1947)

#### **3-Pointers**

Made 10 or more 3-pointer: 11, AUBURN, 2/13/21 Made 15 or more 3-pointers: 19, VMI, 11/18/18 Made 20 or more 3-pointers: Never Made zero 3-pointers: 0, Auburn, 1/19/13 (0-15) Attempted 30 or more 3-pointers: 30, AUBURN, 2/13/21

#### FREE THROWS

Shot 90% or better from FT line: 90.0 (9-10), AUBURN, 2/13/21

Shot 100% from FT Line: 5-5, VMI, 11/18/18 Shot 50% or less from FT line: .500 (8-16), MOREHEAD STATE, 11/25/20

Attempted 40 FT: 44, Auburn, 2/1/20 (33-44) Attempted five or less FT: 5, UAB, 11/29/19 (2-5) Made 30 FT: 33, Auburn, 2/1/20 (33-44)

#### **REBOUNDS**

Pulled down 50 rebounds: 54 (17-37), Florida, 2/4/17 Pulled down 20 offensive rebounds: 23, LSU, 2/18/20

#### **COMEBACKS**

Came back from 10-point deficit for win: 71-67, FLORIDA (2/27/21); Trailed by 10 at 26-16 (10:52 in 1st) Came back from 11-point deficit for win: 75-63, North Carolina (12/19/20); Trailed by 11 at 19-8 (13:06 in 1st)

Came back from 12-point deficit for win: 65-62, Kansas

(12/1/20); Trailed by 13 at 26-13 (6:12 in 1st)

Came back from 13-point deficit for win: 65-62, Kansas (12/1/20); Trailed by 13 at 26-13 (6:12 in 1st) Came back from 14-point deficit for win: 81-73, TENNESSEE

(3/3/20); Trailed by 17 at 51-34 (16:54 in 2nd) Came back from 15-point deficit for win: 81-73, TENNESSEE

(3/3/20); Trailed by 17 at 51-34 (16:54 in 2nd)

Came back from 16-point deficit for win: 81-73, TENNESSEE (3/3/20); Trailed by 17 at 51-34 (16:54 in 2nd)

Came back from 17-point deficit for win: 81-73, TENNESSEE (3/3/20); Trailed by 17 at 51-34 (16:54 in 2nd)

Came back from 18-point deficit for win: 74-69 (OT), Mississippi State (1/5/02); Trailed by 20 at 30-10 (6:40 in 1st) Came back from 19-point deficit for win: 74-69 (OT), Mississippi State (1/5/02); Trailed by 20 at 30-10 (6:40 in 1st)

Came back from 20-point deficit for win: 74-69 (OT), Mississippi State (1/5/02); Trailed by 20 at 30-10 (6:40 in 1st)



### **RUPP ARENA AT CENTRAL BANK CENTER**

#### Year-by-Year Records

Year-by-Year Records					
Season	W-L	Percetange			
2020-21	5-6	.455			
2019-20	16-2	.889			
2018-19	17-1	.944			
2017-18	16-2	.889			
2016-17	15-2	.882			
2015-16	17-0	1.000			
2014-15	19-0	1.000			
2013-14	16-2	.889			
2012-13	16-2	.889			
2011-12	18-0	1.000			
2010-11	15-0	1.000			
2009-10	18-0	1.000			
2008-09	12-6	.667			
2007-08	14-4	.778			
2006-07	14-2	.875			
2005-06	10-5	.667			
2004-05	14-1	.933			
2003-04	11-2	.846			
2002-03	12-1	.923			
2001-02	12-3	.800			
2000-01	11-1	.917			
1999-2000	14-0	1.000			
1998-99	12-1	.923			
1997-98	9-3	.750			
1996-97	12-1	.923			
1995-96	13-0	1.000			
1994-95	12-1	.923			
1993-94	13-1	.929			
1992-93	16-0	1.000			
1991-92	15-2	.882			
1990-91	13-0	1.000			
1989-90	13-2	.867			
1988-89	8-6	.571			
1987-88	14-2	.875			
1986-87	13-2	.867			
1985-86	18-0	1.000			
1984-85	11-3	.786			
1983-84	16-0	1.000			
1982-83	14-1	.933			
1981-82	15-1	.938			
1980-81	15-0	1.000			
1979-80	12-3	.800			
1978-79	11-4	.733			
1977-78	16-0	1.000			
1976-77	12-2	.857			
Total	615-77	.889			

Year Opened:
First Game:
All-Time Record:
Record Under Calipari:
Capacity:
Record Crowd:
Longest Win Streak:
Current Win Streak:

Cats Rock at Rupp

The Wildcats are 615-77 (88.9%) in Rupp Arena. Among the most notable marks of dominance as the nation's toughest venue to play include:

- School record 54-game winning streak to begin the John Calipari era
- Kentucky is 336-46 (89.0%) in regular-season SEC games in Rupp
- The Wildcats set a program home record of 19 wins in 2014-15
- UK has gone undefeated at home in five of Calipari's 12 seasons
- Kentucky has a perfect mark in 13 of Rupp Arena's 45 seasons

#### 600 Wins at Rupp in Record Time

With a victory over Fairleigh Dickinson on Dec. 7, 2019, Kentucky reached the 600-win mark at Rupp Arena faster than any other program in NCAA Division I level history. UK needed just 670 games to reach win No. 600 in Rupp Arena.

It took UCLA, which previously owned the fastest pace to 600 wins, 689 games in Pauley Pavilion. Only one other team, Kansas, achieved win No. 600 in fewer than 700 games at its home venue. The Jayhawks reached the significant win in their 699th game.

#### Cal Owns Longest Win Streaks in Rupp

With UK's 2011-12 season-opening victory over Marist, UK head coach John Calipari recorded his 34th consecutive win in Rupp Arena as UK's head coach. It broke former UK head coach Rick Pitino's longest streak of 33 games in the venue.

The winning streak reached as long as 54 games. Calipari didn't suffer his first loss in Rupp Arena until losing to Baylor in his fourth season, in 2012-13. The 54-game run, however, was his longest career home winning streak. He also had the second-longest streak in the arena as the Cats won 42 straight from March 4, 2014 to Nov. 25, 2016.

#### New Chairbacks, Fewer Seats

After receiving a \$16 million upgrade over the 2014-15 and 2015-16 seasons that enhanced the fan experience with the likes of a new Daktronics center-hung scoreboard, ribbons boards, new corner video boards and a new audio system, Rupp Arena is undergoing an additional transformation as a part of UK's new leasing agreement with the Lexington Center.

Chair-back seating in the upper-level sideline was installed in sections 211-217 and 228-234 for the 2019-20 season. Club areas will be available to season ticket holders starting with the 2020-21 season.

The new seating reduced Rupp Arena's capacity to 20,500.

#### Pack the House

Until reducing capacity for the 2019-20 season, Kentucky had led the nation in average home attendance in 20 of 24 seasons. That number included a Rupp Arena record of 24,110 in John Calipari's first season (2009-10) as head coach.

Kentucky averaged 20,160 fans during the 2019-20 season, the first season with a reduced capacity at 20,500. UK averaged 23,000-plus fans in seven of Calipari's first 10 seasons.

After receiving guidelines from state health officials, attendance for this past season at Rupp Arena due to the COVID-19 pandemic was limited to 15% of normal arena capacity (3,075), which included participants, essential personnel, media and a limited number of spectators.

#### The Top-Ranked Team at Home

Kentucky has lost just four times at home as the Associated Press topranked team in the history of the program and just three times in Rupp Arena. Prior to the losses to Evansville (Nov. 12) and UCLA (Dec. 3, 2016), the other two losses came by just one point.

The Wildcats are 54-3 all-time as the AP No. 1 team in Rupp Arena since its opening in 1976. The first loss was to Auburn, 53-52, on Jan. 9, 1988.

#### Coach Cal in Rupp Arena

It's been downright difficult to beat Kentucky in Rupp Arena during the John Calipari era. UK is 188-17 (91.7%) in Rupp Arena under Calipari.

- Kentucky is 22-6 (78.6%) vs. Associated Press Top 25 opponents in Rupp in the Calipari era
- UK is 166-11 (93.8%) vs. unranked teams in Rupp under Calipari
- The Wildcats are 95-6 (94.1%) at home vs. nonconference foes under Calipari
- Calipari notched his 100th career win in Rupp Arena as Kentucky's coach with the Wildcats' 110-75 rout of Auburn on Feb. 21, 2014.
   It took Calipari 104 games to reach the century mark, the fastest of any LIK coach

#### Cal Passes Hall for Rupp Record

With a 101-70 victory over Cleveland State on Nov. 23, 2016, John Calipari passed former UK head coach Joe B. Hall for most wins in Rupp Arena. Calipari currently has 188 wins inside the historic venue. Hall won 122.

#### 2020-21 Opponent Breakdown

#### Morehead State (Nov. 25)

All-time games in Rupp Arena: 9 UK record in Rupp vs. MSU: 9-0 Last time in Rupp Arena: UK, 81-45 (11/25/20)

#### Richmond (Nov. 29)

All-time games in Rupp Arena: 1 UK record in Rupp vs. UR: 0-1 Last time in Rupp Arena: UR, 76-64 (11/29/20)

#### Notre Dame (Dec. 12)

All-time games in Rupp Arena: 6 UK record in Rupp vs. ND: 5-1 Last time in Rupp Arena: ND, 64-63 (12/12/20)

#### Vanderbilt (Jan. 5)

All-time games in Rupp Arena: 43 UK record in Rupp vs. VU: 41-2 Last time in Rupp Arena: UK, 77-74 (1/5/21)

#### Alabama (Jan. 12)

All-time games in Rupp Arena: 33 UK record in Rupp vs. UA: 27-6 Last time in Rupp Arena: UA, 85-65 (1/12/21)

#### LSU (Jan. 23)

All-time games in Rupp Arena: 33 UK record in Rupp vs. LSU: 27-6 Last time in Rupp Arena: UK, 82-69 (1/23/21)

#### Tennessee (Feb. 6)

All-time games in Rupp Arena: 45 UK record in Rupp vs. UT: 38-7 Last time in Rupp Arena: UT, 82-71 (2/6/21)

#### Arkansas (Feb. 9)

All-time games in Rupp Arena: 17 UK record in Rupp vs. UA: 13-4 Last time in Rupp Arena: UA, 81-80 (2/9/21)

#### Auburn (Feb. 13)

All-time games in Rupp Arena: 32 UK record in Rupp vs. AU: 30-2 Last time in Rupp Arena: UK, 82-80 (2/13/21)

#### Florida (Feb. 27)

All-time games in Rupp Arena: 45 UK record in Rupp vs. UF: 36-9 Last time in Rupp Arena: UF, 71-67 (2/27/21)

#### South Carolina (March 6)

All-time games in Rupp Arena: 28 UK record in Rupp vs. USC: 26-2 Last time in Rupp Arena: UK, 92-64 (3/6/21)



Nov. 27, 1976

615-77 (88.9)

188-17 (91.7)

24,479 (1/20/10)

54 (11/9/10-12/1/12)

20.500

Record: 64	-38 (.627)	
at No. 19 Tennessee	Feb. 20, 2021	W, 70-55
vs. No. 11 TENNESSEE at No. 18 Missouri	Feb. 6, 2021 Feb. 3, 2021	L, 82-71 L, 75-70
at No. 9 Alabama	Jan. 26, 2021	L, 70-59 L, 75-63
vs. No. 22 North Carolina (Cleveland) vs. No. 7 Kansas (Indianapolis) vs. No. 15 AUBURN	Feb. 3, 2021 Jan. 26, 2021 Dec. 19, 2020 Dec. 1, 2020 Feb. 29, 2020	L, 75-63 L, 65-62
vs. No. 15 AUBURN	Feb. 29, 2020	W, 73-66 L, 75-66
at No. 17 Auburn at No. 18 Texas Tech	Jan. 25, 2020	W, 78-76
vs. No. 3 LOUISVILLE vs. No. 5 Ohio State (Las Vegas) vs. No. 1 Michigan State (New York) vs. No. 14 Auburn (NCAAT)	Dec. 28, 2019	W, 78-76° W, 78-70° L, 71-65
vs. No. 1 Michigan State (New York)	Nov. 5, 2019	W, 69-62
vs. No. 14 Auburn (NCAAT) vs. No. 11 Houston (NCAAT)	March 31, 2019 March 29, 2019	L ,77-71 <sup>01</sup> W, 62-58
vs. No. 19 Wofford (NCAAT)	March 23, 2019	W, 62-56
vs. No. 8 Tennessee (SECT) at No. 7 Tennessee	March 16, 2019 March 2, 2019	L, 82-78 L, 71-52
vs. No. 1 TENNESSEE	March 2, 2019 Feb. 16, 2019 Feb. 13, 2019 Jan. 26, 2019 Jan. 22, 2019 Jan. 19, 2019 Jan. 19, 2019 Dec. 22, 2018	W. 86-69
vs. No. 19 LSU vs. No. 9 KANSAS	Feb. 13, 2019 Jan. 26, 2019	L, /3-/1 W. 71-63
vs. No. 9 KANSAS vs. No. 22 MISSISSIPPI STATE	Jan. 22, 2019	L, 73-71 W, 71-63 W, 76-55 W, 82-80 W, 80-72
at No. 14 Auburn vs. No. 9 North Carolina (Chicago)	Dec. 22, 2018	W, 82-80 W, 80-72
vs. No. 4 Duke (Indianapolis) vs. No. 13 Tennessee (SECT)	Dec. 22, 2018 Nov. 6, 2018 March 11, 2018	L, 110-04
at No. 10 Auburn	Feb. 14, 2018	W, 77-72 L, 76-66
vs. No. 15 TENNESSEE at No. 7 West Virginia	Feb. 6. 2018	L. 61-59
at No. 23 Tennessee	Jan. 27, 2018 Jan. 6, 2018	W, 83-76 L, 76-65
vs. No. 4 Kansas (Chicago) vs. No. 6 North Carolina (NCAAT)	Nov. 14, 2017 March 26, 2017	L, 65-61 L 75-73
vs. No. 8 UCLA (NCAAT)	Jan. 27, 2018 Jan. 6, 2018 Nov. 14, 2017 March 26, 2017 March 24, 2017 March 19, 2017 Feb. 25, 2017 Feb. 4, 2017	W, 86-75
vs. No. 19 Wichita State (NCAAT)	March 19, 2017	W, 65-62 W, 76-66
vs. No. 13 FLORIDA at No. 24 Florida	Feb. 4, 2017	L, 88-66 L, 79-73
vs. No. 2 KANSAS vs. No. 24 SOUTH CAROLINA	Feb. 4, 2017 Jan. 28, 2017 Jan. 21, 2017 Dec. 21, 2016	L, /5-/3
at No. 10 Louisville	Dec. 21, 2016	W, 85-69 L, 73-70
vs. No. 7 North Carolina (Las Vegas) vs. No. 11 UCLA	Dec. 17, 2016 Dec. 3, 2016	W, 103-10 L, 97-92
vs. No. 13 Michigan State (New York)	Nov. 15. 2016	W, 69-48 L, 73-67
vs. No. 14 Indiana (NCAAT) vs. No. 17 Texas A&M (SECT)	March 19, 2016 March 13, 2016	L, 73-67 W, 82-77
at No. 4 Kansas vs. No. 16 LOUISVILLE	Jan. 30, 2016	L, 90-84
vs. No. 5 Duke (Chicago)	Dec. 27, 2015 Nov. 17, 2015	W, 75-73 W, 74-63 L, 71-64
vs. No. 3 Wisconsin (NCAAT) vs. No. 8 Notre Dame (NCAAT)	April 4, 2015 March 28, 2015	W. 68-66
vs. No. 20 West Virginia (NCAAT)	March 26, 2015	W, 78-39
vs. No. 21 Arkansas (SECT) vs. No. 18 ARKANSAS	March 26, 2015 March 15, 2015 Feb. 28, 2015 Dec. 27, 2014 Dec. 13, 2014	W, 78-39 W, 78-63 W, 84-67 W, 58-50 W, 84-70
at No. 4 Louisville vs. No. 21 NORTH CAROLINA	Dec. 27, 2014	W, 58-50
vs. No. 6 TEXAS	Dec. 5, 2014	W, 63-51 W, 72-40
vs. No. 5 Kansas (Indianapolis) vs. No. 18 UConn (NCAAT)	Nov. 18, 2014 April 7, 2014 April 5, 2014	W, 72-40 L, 60-54
		W, 74-73
vs. No. 7 Michigan (NCAAT) vs. No. 5 Louisville (NCAAT)	March 30, 3014 March 28, 2014	W, 75-72 W, 74-69
vs. No. 2 Wichita State (NCAAT)	March 23, 2014	W, 78-76
vs. No. 1 Florida (SECT) at No. 1 Florida	March 16, 2014 March 8, 2014 Feb. 15, 2014	L, 61-60 L, 84-65
vs. No. 3 FLORIDA	Feb. 15, 2014 Dec. 28, 2013	L, 69-59 W, 73-66
vs. No. 4 LOUISVILLE at No. 18 North Carolina	Dec. 28, 2013 Dec. 14, 2013	L, 82-77
vs. No. 20 Baylor (Dallas) vs. No. 2 Michigan State (Chicago) vs. No. 11 FLORIDA at No. 7 Florida at No. 16 Ole Miss	Nov. 12, 2013	L, 67-62 L, 78-74
vs. No. 11 FLORIDA	March 9, 2013	W, 61-57
at No. 16 Ole Miss	Jan. 29, 2013	L, 69-52 W, 87-74
at No. 4 Louisville vs. No. 9 Duke (Atlanta)	Dec. 29, 2012 Nov. 13, 2012	L, 80-77 L, 75-68
vs. No. 6 Kansas (NCAAT)	April 2, 2012 March 31, 2012	W, 67-59
vs. No. 17 Louisville (NCAAT) vs. No. 9 Baylor (NCAAT)	March 31, 2012 March 25, 2012	W, 69-61 W, 82-70
vs. No. 16 Indiana (NCAAT)	March 23, 2012	W, 87-71
vs. No. 22 Florida (SECT) at No. 16 Florida	March 10, 2012 March 4, 2012	W, 74-71 W, 74-59
vs. No. 8 FLORIDA	Feb. 7, 2012	W, 78-58
vs. No. 4 LOUISVILLE vs. No. 5 NORTH CAROLINA	Dec. 31, 2011 Dec. 3, 2011	W, 78-58 W, 69-62 W, 73-72 W, 75-65 L, 56-55
vs. No. 5 NORTH CAROLINA vs. No. 12 Kansas (New York) vs. No. 9 UConn (NCAAT)	Nov. 15, 2011	W, 75-65
vs. No. 7 North Carolina (NCAAT)	March 4, 2012 Feb. 7, 2012 Dec. 31, 2011 Dec. 3, 2011 Nov. 15, 2011 April 2, 2011 March 27, 2011 March 27, 2011	W, 76-69 W, 62-60
vs. No. 1 Ohio State (NCAAT) vs. No. 22 West Virginia (NCAAT)	March 25, 2011 March 19, 2011	W, 62-60 W, 71-63
vs. No. 12 Florida (SECT)	March 13, 2011	W, 70-54
vs. No. 21 VANDERBILT vs. No. 13 FLORIDA	March 1, 2011 Feb. 26, 2011	W, 68-66 W, 76-68
at No. 21 Vanderbilt	Feb. 12, 2011	L, 81-77
at No. 22 Louisville vs. No. 23 Notre Dame (Louisville)	Dec. 31, 2010 Dec. 8, 2010	W, 78-63 W, 72-58
vs. No. 13 Washington (Maui)	Nov. 23, 2010	W, 72-58 W, 74-67
vs. No. 6 West Virginia (NCAAT) vs. No. 15 Tennessee (SECT) at No. 19 Tennessee at No. 17 Vanderbilt	March 27, 2010 March 13, 2010	L, 73-66 W, 74-45 L, 74-65
at No. 19 Tennessee	Feb. 27, 2010 Feb. 20, 2010	L, 74-65 W 58-56
VS. NO. 12 TENNESSEE	Feb. 27, 2010 Feb. 20, 2010 Feb. 13, 2010	W, 58-56 W, 73-62
vs. No. 25 OLE MISS vs. No. 21 VANDERBILT	Feb. 2, 2010 Jan. 30, 2010	W, 85-75 W, 85-72
vs. No. 14 UConn (New York)	Dec. 9, 2009	W, 64-61
vs. No. 10 NORTH CAROLINA	Dec. 5, 2009	W, 68-66

#### Calipari's Record at UK vs. AP Top 25 ...

vs. No. 1	3-2	vs. Top 25	64-38
vs. Top 3	5-6	Home	22-6
vs. Top 5	12-11	Away	9-15
vs. Top 10	25-22	Neutral	33-17
vs. Top 15	40-27	SEC Tourney	6-2
vs. Top 20	53-34	NCAA Tourney	17-7

#### UK vs. AP Ranked Foes Under Cal Calipari Ahead of the Pack at Kentucky

Through 12 season at Kentucky, John Calipari's time in Lexington has been every bit as successful -- and more -- as fans hoped it would when he agreed to become the head coach at Kentucky in the spring of 2009.

By just about every measure, he is the most successful coach in college basketball during the last decade-plus. Among schools who have been to at least two Elite Eights and a Final Four since 2009-10, Calipari ranks:

- First in NCAA Tournament wins (31)
- First in Final Four appearances (four)
- First in Elite Eight appearances (seven)
- First in Sweet 16 appearances (eight)
- Second in league tournament titles (six)
- Third in wins (330)
- Third in regular-season conference titles (six)
- Fourth in NCAA titles (one)

#### First-Ballot Hall of Famer

Kentucky men's basketball coach John Calipari joined basketball's fraternity of legends in September 2015 after being elected to the Naismith Memorial Basketball Hall of Fame on the first ballot.

Calipari joined an elite group of basketball players and coaches in the Naismith Hall of Fame, considered to be one of the ultimate honors in the sport. The Class of 2015 included Calipari, Dick Bevetta, Wildcat Louie Dampier, Lindsay Gaze, Tom Heinsohn, John Isaacs, Spencer Haywood, Lisa Leslie, Dikembe Mutombo, George Raveling and JoJo White.

Calipari was inducted in Springfield, Massachusetts. Nearly 70 former players joined him on stage during his acceptance speech.

#### Calipari Named Coach of the Decade

Underscored by more victories than any other coach or program in his first 10 seasons at the helm at Kentucky, more Final Four appearances, a record number of NBA Draft picks, and the 2012 national championship, John Calipari was named the College Basketball Coach of the Decade by Sporting News in January 2020.

In a piece penned by national writer Mike DeCourcy, Sporting News credited Calipari for changing the college basketball landscape. Detailing Calipari's success - what DeCourcy described as a "college basketball revolution" - DeCourcy wrote that "no one defined the 2010s in the same way as Calipari ... nor achieved the same degree of consistent success."

In an era where kids can enter the NBA Draft at 19 years old, Calipari masterfully balances the priority of players' long-term professional dreams with individual and team development, leading to on-court success that no other team has matched.

"I knew we were going to make the program — and I said it at the press conference — it was going to be a players-first program," Calipari told Sporting News. "We were going to make decisions based on them and their needs. And it's not just about the name on the front. It'll be about the name on the back. That's how we're going to do this."

#### Calipari Named 2020 SEC, USBWA District IV, NABC District 20 Coach of the Year

Unflinching to early growing pains when his team stumbled out of the gate and resolute in his belief in his players and the annual process of preparing young teams for March, John Calipari was recognized for another stellar coaching job in 2019-20 by winning Southeastern Conference Coach of the Year, U.S. Basketball Writers Association District IV Coach of the Year and National Association of Basketball Coaches District 20 Coach of the Year honors.

It was Calipari's fourth SEC Coach of the Year award at Kentucky and his 10th conference coach of the year honors as a college head coach.

Calipari was also a semifinalist for the Naismith Coach of the Year for a second consecutive season in 2020. He is one of just two coaches to win the Naismith Coach of the Year three times (Duke's Mike Krzyzewski is the other).

#### Moving Up the Kentucky Career Wins, Games Coached List

With an 80-53 victory vs. Auburn on Feb. 23, 2019, John Calipari moved past Joe B. Hall for the second-most wins in program history. Calipari trails only the legendary Adolph Rupp (876 wins) for the most wins at UK and earned win No. 300 at Ole Miss on March 5, 2019. When Calipari tied Hall with his 297th win at Missouri on Feb. 19, 2019, he did so 32 games faster than Hall and just two games slower than Rupp.

Although he's still climbing the charts, he's doing it nearly as fast as anyone else in NCAA history. With the aforementioned win over Ole Miss. Calipari became the fourth-fastest coach to 300 wins (369 games) at one program in NCAA history. Only Bill Self (358 games at Kansas), Claire Bee (359 games at Long Island) and Rupp (366 at UK) got there faster.

Calipari also passed Hall for the second-most coached games at UK. Hall's 13-year career with the Wildcats ended with his 397th game. Calipari and Kentucky's win over Mississippi State on Feb. 4, 2020, marked his 398th career game at the UK helm. Rupp is first in games coached with a 41-season tenure spanning 1,066 career games.

#### Calipari Coaches in 1,000th Career Game

John Calipari coached in his 1,000th career game on Jan. 2, 2021, vs. Mississippi State. He was 777-223 (77.7%) after his 1,000th game with stops at Kentucky, Memphis and UMass. He just completed his 12th season at Kentucky, the longest stop of his 29 seasons as a college head coach.

Calipari remains the only coach in NCAA history with at least 189 victories at three different schools and is the second-winningest coach in school history. Only two Division I coaches posted more wins through their first 1,000 career games than Calipari.

#### Most Wins Through First 1,000 Games

Adolph Rupp - 824 Roy Williams - 790 John Calipari - 777 Dean Smith - 776

#### 700 Victories and Counting

With Kentucky's win over UIC on Nov. 26, 2017, John Calipari reached 700 on-court wins. At the time he was one of just 41 coaches, regardless of NCAA level of classification, to reach that barrier. Only 29 coaches have done it with at least 10 seasons at



#### **UK vs. AP Ranked Foes Under Cal**

#### Record as AP Top-Ranked Coach Since 2009-10

Coach	Schools	Records
<ol> <li>John Calipari</li> </ol>	Kentucky	69-8
2. Mark Few	Gonzaga	55-5
3. Mike Krzyzewski	Duke	53-11
4. Bill Self	Kansas	46-9
5. Jay Wright	Villanova	28-6
6. Jim Boeheim	Syracuse	15-4
7. Tom Crean	Indiana	14-3
8. Thad Matta	Ohio State	13-2
9. Sean Miller	Arizona	12-1
10. Tom Izzo	Michigan State	12-4

#### Record as AP Top-Ranked Coach Active

Coach	Schools	Records
1. Mike Krzyzewski	Duke	219-35
2. John Calipari	UK, Memphis, UMass	110-13
3. Mark Few	Gonzaga	55-5
4. Bill Self	Kansas	48-10
5. Bruce Weber	Illinois	30-2
6. Jay Wright	Villanova	28-6
7. Jim Boeheim	Syracuse	24-5
8. Bob Huggins	Cincinnati	20-4
9. Tom Izzo	Michigan State	15-5
10. Tom Crean	Indiana	14-3

through end of 2020-21 season

#### All-Time Calipari Draft Picks

All-Time Calip	ari Draf	t Picks
Player (School)	Round	Year (Overall)
Bam Adebayo (UK)	First	2017 (14)
Eric Bledsoe (UK)	First	2010 (18)
Devin Booker (UK)	First	2015 (13)
Antonio Burks (MEM)	Second	2004 (36)
Marcus Camby (UMASS)	First	1996 (2)
Rodney Carney (MEM)	First	2006 (16)
DeMarcus Cousins (UK)	First	2010 (5)
Willie Cauley-Stein (UK)	First	2015 (6)
Anthony Davis (UK)	First	2012 (1)
Hamidou Diallo (UK)	Second	2018 (45)
Joey Dorsey (MEM)	Second	2008 (33)
C. Douglas-Roberts (MEM)	Second	2008 (40)
Robert Dozier (MEM)	Second	2009 (60)
Tyreke Evans (MEM)	First	2009 (4)
De'Aaron Fox (UK)	First	2017 (5)
S. Gilgeous-Alexander (UK)	First	2018 (11)
Archie Goodwin (UK)	First	2013 (29)
Josh Harrellson (UK)	Second	2011 (45)
Andrew Harrison (UK)	Second	2015 (44)
Tyler Herro (UK)	First	2019 (13)
Dakari Johnson (UK)	Second	2015 (48)
Keldon Johnson (UK)	First	2019 (29)
Terrence Jones (UK)	First	2012 (18)
Enes Kanter (UK)	First	2011 (3)
Michael Kidd-Gilchrist (UK)	First	2012 (2)
Brandon Knight (UK)	First	2012 (2)
Kevin Knox (UK)	First	2011 (8)
Skal Labissière (UK)	First	2016 (28)
Doron Lamb (UK)	Second	2012 (42)
DeAndre Liggins (UK)	Second	2012 (42)
Trey Lyles (UK)	First	2011 (33)
Tyrese Maxey (UK)	First	2020 (21)
Darius Miller (UK)	Second	2012 (46)
Malik Monk (UK)	First	2017 (11)
		2017 (11)
Jamal Murray (UK)	First First	2018 (7)
Nerlens Noel (UK)		
Daniel Orton (UK)	First	2010 (29)
Patrick Patterson (UK)	First	2010 (14)
Immanuel Quickley (UK)	First	2020 (25)
Julius Randle (UK)	First	2014 (7)
Nick Richards (UK)	Second	2020 (42)
Lou Roe (UMass)	Second	1995 (30)
Derrick Rose (MEM)	First	2008 (1)
Marquis Teague (UK)	First	2012 (29)
Karl-Anthony Towns (UK)	First	2015 (1)
Tyler Ulis (UK)	Second	2016 (34)
Jarred Vanderbilt (UK)	Second	2018 (41)
Dajuan Wagner (MEM)	First	2002 (6)
John Wall (UK)	First	2010 (1)
PJ Washington (UK)	First	2019 (12)
Shawne Williams (MEM)	First	2006 (17)
James Young (UK)	First	2014 (17)

the Division I level

Calipari became the fourth-fastest coach to 700 on-court wins ever at 894 games. Only Adolph Rupp (836 games), Jerry Tarkanian (876 games) and Roy Williams (879 games) did it faster.

#### **Calipari Unrivaled in Conference**

John Calipari has won 16 league regular-season championships (including six Southeastern Conference titles) eight more than the next-closest coach in the SEC (Bruce Pearl, Ben Howland and Kermit Davis have eight). Calipari has won six SEC Tournament championships at Kentucky and owns 15 conference tournament titles in his career, 11 more than his closest competitors (Howland, Davis and Nate Oats).

Calipari has tallied a 367-116 (76.0%) all-time record within conference play as a head coach and owns a 159-50 (76.1%) record since joining the SEC.

Although he's been publicly outspoken against conference tournaments -- only because he doesn't favor playing three or more games on consecutive days to win the tournament -- his teams have gotten up for them. Calipari's teams at UMass, Memphis and Kentucky have been to 19 conference championship games in his career, winning a remarkable 15 of them. Calipari is 57-13 (81.4%) all-time in conference tournaments, including 23-5 (82.1%) at UK. Calipari ranks fourth in SEC Tournament wins.

#### Calipari in Elite Company with Conference Championships

When Kentucky clinched a share of the 2017 Southeastern Conference championship, John Calipari became the first NCAA Division I coach to lead three different programs (UMass, Memphis, Kentucky) to five on-court regular-season league titles five different times. He won the Atlantic 10 at the helm of UMass in 1992, '93, '94, '95 and '96, Memphis claimed the Conference USA crown in 2004, '06, '07, '08 and '09, and Kentucky has captured the SEC six times in 2010, '12, '15, '16, '17 and '20.

Perhaps more impressive is that Calipari has 31 combined regular-season and tournament championships after clinching the SEC regular-season crown in 2020. That trails only Mark Few of Gonzaga (36 titles) among all active coaches. All-time, Calipari trails only the great Adolph Rupp (41) and Few.

#### 30 is the new 20

All-America Honors (NCAA Recognized) DeMarcus Cousins (2010)

AP (1), NABC (2), USBWA (2), SN (2)

AP (1), NABC (1), USBWA (1), SN (1)
Anthony Davis (2012)
AP (1), NABC (1), USBWA (1), SN (1)
Michael Kidd-Gilchrist (2012)
USBWA (2), SN (2), AP (3), NABC (3)

Tyler Ulis (2016) AP (1), SN (1), USBWA (2), NABC (2) Malik Monk (2017) SN (2), USBWA (2), NABC (2), AP (2) PJ Washington (2019) SN (3), USBWA (3), NABC (3), AP (3)

SEC Defensive Player of the Year

Ashton Hagans (shared) 2019 (Coaches)
SEC Freshman(Coaches)/Newcomer (AP) of

SEC Player of the Year John Wall Anthony Davis Tyler Ulis Malik Monk

Immanuel Quickley

Anthony Davis Nerlens Noel Willie Cauley-Stein

the Year DeMarcus Cousins

John Wall Terrence Jones Anthony Davis Nerlens Noel Julius Randle Karl-Anthony Towns

Malik Monk Kevin Knox Tyler Herro Keldon Johnson

Darius Miller Kyle Wiltjer

SEC Sixth Man of the Year

Tyler Illis

John Wall (2010)

Julius Randle (2014)
AP (3), NABC (3)

Willie Cauley-Stein (2015)
AP (1), NABC (1), USBWA (1), SN (1)

Karl-Anthony Towns (2015)
AP (2), NABC (2), SN (3)

Jamal Murray (2016)

John Calipari has 11 seasons with 30 or more on-court wins, including five at Kentucky. Only Duke's Mike Krzyzewski (15) and North Carolina's Roy Williams (12) had more 30-win seasons as an active head coach at the conclusion of the 2020-21 season.

#### **UK Collegiate Awards Under Calipari**

CoSIDA Academic All-America Alex Poythress (2nd) 2016

Alex Poytilless (Zilu)	1010	Jaillai Wiullay	2010
		Bam Adebayo	2017
All-SEC		De'Aaron Fox	2017
DeMarcus Cousins (2010)	1st (Coaches/AP)	Malik Monk	2017
			2018
Patrick Patterson (2010)	1st (Coaches)/2nd (AP)	Shai Gilgeous-Alexander	
John Wall (2010)	1st (Coaches/AP)	Kevin Knox	2018
Terrence Jones (2011)	1st (Coaches/AP)	Tyler Herro	2019
Brandon Knight (2011)	1st (Coaches)/2nd (AP)	Keldon Johnson	2019
Anthony Davis (2012)	1st (Coaches/AP)	Tyrese Maxey	2020
Mike Kidd-Gilchrist (2012)	1st (Coaches/AP)	Isaiah Jackson	2021
Terrence Jones (2012)	2nd (Coaches/AP)		
Doron Lamb (2012)	2nd (Coaches)	NCAA Final Four Team	
			2012
Nerlens Noel (2013)	1st (Coaches/AP)	Anthony Davis (MVP)	
Julius Randle (2014)	1st (Coaches/AP)	Michael Kidd-Gilchrist	2012
James Young (2014)	2nd (Coaches)	Doron Lamb	2012
Devin Booker (2015)	2nd (Coaches)	Julius Randle	2014
Willie Cauley-Stein (2015)	1st (Coaches/AP)	James Young	2014
		James roung	2014
Aaron Harrison (2015)	2nd (Coaches/AP)		
Karl-Anthony Towns (2015	) 1st (Coaches/AP)	NCAA All-Regional	
Jamal Murray (2016)	1st (Coaches/AP)	DeMarcus Cousins	2010
Tyler Ulis (2016)	1st (Coaches/AP)	John Wall	2010
Bam Adebayo (2017)	2nd (Coaches/AP	Josh Harrellson	2011
De'Aaron Fox (2017)	1st (Coaches/AP)	Brandon Knight (MVP)	2011
Malik Monk (2017)	1st (Coaches/AP)	DeAndre Liggins	2011
Shai GAlexander (2018)	2nd (Coaches)	M. Kidd-Gilchrist (MVP)	2012
Kevin Knox (2018)	1st (Coaches)	Anthony Davis	2012
Tyler Herro (2019)	2nd (Coaches)	Doron Lamb	2012
Keldon Johnson (2019)	2nd (Coaches	Aaron Harrison	2014
PJ Washington (2019)	1st (Coaches/AP)	Marcus Lee	2014
Tyrese Maxey (2020)	2nd (Coaches)	Julius Randle (MVP)	2014
		Willie Cauley-Stein	
Nick Richards (2020)	1st (Coaches/AP)		2015
Immanuel Quickley (2020	) 1st (Coaches/AP)	Andrew Harrison	2015
		Karl-Anthony Towns (MVP)	2015
SEC All-Defensive Team		De'Aaron Fox	2017
Patrick Patterson	2010	Isaac Humphries	2017
	2011		2019
DeAndre Liggins		Tyler Herro	
Anthony Davis	2012	PJ Washington	2019
Michael Kidd-Gilchrist	2012		
Nerlens Noel	2013	SEC All-Tournament Team	
Willie Cauley-Stein	2014	John Wall (MVP)	2010
Willie Cauley-Stein	2015	Eric Bledsoe	2010
Tyler Ulis	2016	DeMarcus Cousins	2010
Ashton Hagans	2019	Darius Miller (MVP)	2011
Ashton Hagans	2020	Brandon Knight	2011
Nick Richards	2020	Josh Harrellson	2011
Isaiah Jackson	2021	Anthony Davis	2012
		Terrence Jones	2012
Coaches' SEC All-Freshma	ın Team	Aaron Harrison	2014
Eric Bledsoe	2010	Julius Randle	2014
DeMarcus Cousins	2010	Willie Cauley-Stein (MVP)	2015
John Wall	2010	Aaron Harrison	2015
Brandon Knight	2011	Andrew Harrison	2015
Terrence Jones	2011	Jamal Murray	2016
Doron Lamb	2011	Tyler Ulis (MVP)	2016
Anthony Davis	2012	Bam Adebayo	2017
Michael Kidd-Gilchrist	2012	De'Aaron Fox (MVP)	2017
Willie Cauley-Stein	2013	Dominique Hawkins	2017
Archie Goodwin	2013	Wenyen Gabriel	2018
Nerlens Noel	2013	Shai GAlexander (MVP)	2018
Alex Poythress	2013	Kevin Knox	2018
Julius Randle	2014		
James Voung	2014		

2015



James Young Devin Booker

Trey Lyles Karl-Anthony Towns

2010 (Coaches/AP) 2012 (Coaches/AP) 2016 (Coaches/AP) 2017 (AP)

2020 (Coaches)

2012 (Coaches) 2013 (Coaches) 2015 (Coaches)

2010 (Coaches)

2010 (Coaches) 2010 (AP) 2011 (Coaches/AP) 2012 (Coaches/AP) 2013 (Coaches/AP) 2014 (Coaches/AP) 2015 (Coaches/AP)

2017 (Coaches/AP) 2018 (Coaches) 2019 (AP)

2019 (Coaches)

2012 (Coaches) 2013 (Coaches) 2015 (Coaches) 2014

2015

Calipari is the first coach in NCAA Division I history to record five straight on-court 30-win seasons, notching 30 wins in consecutive seasons from 2005-06 to 2009-10

Calipari's run of consecutive on-court 20-win seasons came to an end with the unique 2020-21 season. The streak ended at 26 seasons, starting with his 1990-91 UMass team and extending all the way through the 2019-20 Kentucky team.

Until the streak ended, Calipari led all active coaches with 26 consecutive seasons of 20 or more on-court wins. Ironically, the coach immediately trailing Calipari, Krzyzewski, also saw his streak come to an end at 24 straight seasons. Kansas' Bill Self now leads the active streak with 23 seasons and Mark Few from Gonzaga is at 22 straight years.

#### There's No Place Like Home

John Calipari-coached teams have posted an all-time record of 427-49 (89.7%) record at home in his stops at UMass, Memphis and Kentucky. At UK, Coach Cal is 188-17 (91.7%) in Rupp Arena.

In five of Calipari's 12 seasons at Kentucky, the Wildcats have posted an undefeated record at home, including a school-record 19-0 mark during the 2014-15 season.

Calipari owns both of UK's longest winning streaks in the arena. He began his career at UK with a 54-game winning streak at Rupp Arena. It was the longest winning streak since the arena opened in 1976. With a win over Georgia on Feb. 9, 2016, he secured the second-longest streak in the storied building at 34 games (which ended at 42).

	Coach	Streak (Yrs)
1.	John Calipari	54 (2010-13)
2.	John Calipari	42 (2014-17)
3.	Rick Pitino	33 (1992-94)
4.	Joe B. Hall	30 (1981-82)
5.	Rick Pitino	27 (1995-97)

#### Life Away From Home Isn't So Bad Either

As good as John Calipari's team's have been at home, they're pretty good in hostile environments on the road. Dating back to the 2005-06 season, Calipari has recorded a 112-53 (67.9%) record on the road. At neutral-site venues, Kentucky is 79-27 (74.5%) under Calipari.

#### Calipari at No. 1

John Calipari is one of just two coaches (Frank McGuire) to lead three programs to a No. 1 ranking in the Associated Press Top 25.

Calipari has led seven of his 12 UK teams to the No. 1 ranking and eight of his last 14 teams to the top (he's done it 10 times overall). When Coach Cal's teams are at the top, they're difficult to knock off:

- Calipari is 110-13 (89.4%) as the top-ranked Associated Press Top 25 coach in the country
- $\bullet~$  He's 69-8 (89.6%) when his team is atop the AP Top 25 as UK's head coach
- Calipari tallied a 32-4 mark at UMass at No. 1 and he was 9-1 at Memphis
- He (110) trails only Duke's Mike Krzyzewski (219) in active coaches with victories at No. 1
- Calipari has coached 123 career games as a No. 1 team, fourth most in NCAA history, trailing Krzyzewski (254), John Wooden (228) and Adolph Rupp (127)
- Among coaches who have owned a No. 1 ranking in at least 119 games, Calipari's winning percentage of 89.4% trails
  only Wooden (95.2%) and is ahead of active coach Krzyzewski (86.2%)
- Calipari is 6-4 vs. the AP top-ranked team in the land, including 3-2 at UK after defeating Michigan State in 2019-20
- · According to ESPN, his 60.0% winning percentage against AP top-ranked teams is the best for any head coach

#### The Success Rate

John Calipari has graduated 100% of the players (20 of 20) who have been eligible to receive their diploma by the end of their senior years and exhausted their athletic eligibility. Of that group, Brad Calipari, Patrick Patterson, Jarrod Polson and Alex Poythress completed their degrees in three years. Zan Payne, Olivier Sarr and Riley Welch are expected to join the graduates in the spring and summer commencement ceremonies.

In the NCAA's Academic Progress Rate, which measures eligibility, retention and graduation, Kentucky has posted a single-year Academic Progress Rate of 977 or higher in every season under Calipari, including a perfect 1,000 in six of the last seven single-year reports. UK's four-year composite score in the most recent report, which was released in May 2020, was a 994 out of 1,000, earning the team an NCAA academic award for the sixth year in a row for finishing in the top 10% of Division I men's basketball programs. The Wildcats posted a 3.122 grade-point average in the 2020 fall term.

#### **Dream Maker**

As someone who prides himself on helping young men reach their dreams, John Calipari has helped 52 players earn selection in the NBA Draft during his college coaching career, including 41 in his first 11 seasons at UK, more than any other coach.

- Four No. 1 overall selections (Derrick Rose, John Wall, Anthony Davis and Karl-Anthony Towns) during the nine drafts from 2008 to 2016. No other coach has more than three No. 1 picks
- In 2010, five of his UK players were selected in the first round for the first time in NBA history
- His six players in the 2012 and 2015 NBA drafts are the most in the two-round era
- Churned out 41 NBA Draft picks, 31 first-rounders (more than the entire Big Ten during the same time span), three No. 1 selections, seven top-five picks and 21 lottery picks at Kentucky
- Of the 66 players who have finished their college careers at Kentucky under Calipari (did not transfer or leave the
  program early), 41 have been selected in the NBA Draft, a 62.1% success rate (through the 2020 NBA Draft). Another
  seven of those made the NBA, and the majority of the rest were walk-ons
- Of the 28 players at UK who have declared for the NBA Draft at the conclusion of their freshman seasons, 26 have been first-round picks (through the 2020 NBA Draft). All previous players have played game in the NBA. He is 30 for 32 when including his players from Memphis
- Only coach to produce the top two picks in the same draft (2012, Davis and Michael Kidd-Gilchrist)
- Produced a top-10 pick in 12 straight drafts from 2008-19, the only school to do so during that time period
- Eight of his former players have been named NBA All-Stars (26 total and all since 2010), five have been tabbed All-NBA

#### **Recruiting Trail**

The Wildcats have signed more top-25 players under John Calipari's leadership than any other school. Nearly a quarter of all Rivals' top-10 prospects nationally over the past 12 classes have signed with Coach Cal and the Cats. The following list does not include transfers (freshman signees only).

Di aven (ve an)					
PLAYER (YEAR) Daimion Collins ('21)	ESPN 17	RIVALS 10	10	MCD Y	JB
Nolan Hickman ('21)	28	39	30	Ý	
Bryce Hopkins ('21)	25	28	38		
Devin Askew ('20)	26	33	37	.,	Υ
Brandon Boston Jr. ('20)	7 10	5 8	6 10	Y	Y Y
Terrence Clarke ('20) Cam'Ron Fletcher ('20)	61	8 49	80	Ť	Ť
Isaiah Jackson ('20)	34	28	34		Υ
Lance Ware ('20)	46	36	43		
Kareem Watkins ('20)	NR@	NR@	NR@		
Dontaie Allen ('19)	NR	68	98		V
Keion Brooks Jr. ('19) Brennan Canada ('19)	36 NR@	29 NR@	14 NR@		Υ
Johnny Juzang ('19)	30	34	31		
Tyrese Maxey ('19)	13	10	10	Υ	Υ
Kahlil Whitney ('19)	12	14	11	Υ	Υ
Ashton Hagans ('18)	20 30	13 36	12 38		Υ
Tyler Herro ('18) Keldon Johnson ('18)	7	15	18	Υ	Y
EJ Montgomery ('18)	14	11	6	Ý	
Zan Payne ('18)	NR	NR	NR		
Immanuel Quickley ('18)	25	22	19	Υ	
Jemarl Baker Jr. ('17)	66 11~	82 10~	90		
Hamidou Diallo ('17) Shai Gilgeous-Alexander ('17)	11~ 35	10~ 34	11 20		
Quade Green ('17)	24	22	33	Υ	Υ
Kevin Knox (17)	10	10	18	Y	Y
Nick Richards ('17)	17	17	15	Υ	Υ
Jarred Vanderbilt ('17)	19	14	12	Υ	Υ
PJ Washington ('17) Bam Adebayo ('16)	12 5	15 7	9 12	Y Y	Y Y
Brad Calipari ('16)	NR	NR	NR		'
De'Aaron Fox ('16)	6	6	6	Υ	Υ
Wenyen Gabriel ('16)	14	13	14		Υ
Sacha Killeya-Jones ('16)	24	24	25	Υ	
Malik Monk ('16)	9 NR	9 NR	10 NR	Υ	Υ
Tai Wynyard ('16) Isaiah Briscoe ('15)	13	10	16	Υ	Υ
Jonny David ('15)	NR@	NR@	NR@		
Isaac Humphries ('15)	49	NR^	62		
Skal Labissière ('15)	2	1	2		Υ
Charles Matthews ('15)	42 NA^	48 9	74 10		Υ
Jamal Murray ('15) Devin Booker ('14)	18	29	22	Υ	Υ
Trey Lyles ('14)	6	13	17	Ý	Ÿ
Karl-Anthony Towns ('14)	9	5	2	Υ	Υ
Tyler Ulis ('14)	25	21	20	Υ	Υ
EJ Floreal ('13)	NR@ 9	NR@ 7	NR@ 5	Υ	Υ
Aaron Harrison ('13) Andrew Harrison ('13)	5	5	3	Y	Y
Dominique Hawkins ('13)	NR	NR	151		•
Dakari Johnson ('13)	7	9	8	Υ	Υ
Marcus Lee ('13)	25	19	14	Υ	Υ
Julius Randle ('13)	3 NR	2 115	2 58	Υ	Υ
Derek Willis ('13) James Young ('13)	8	113	10	Υ	Υ
Archie Goodwin ('12)	15	14	18	Ý	Ÿ
Willie Cauley-Stein ('12)	40	40	47		
Nerlens Noel ('12)	1	2	1	.,	Υ
Alex Poythress ('12)	13 1	8 2	7 1	Y Y	Y Y
Anthony Davis ('11) Michael Kidd-Gilchrist ('11)	4	3	2	Y	Y
Sam Malone ('11)	NR@	NR@	NR@	•	•
Brian Long ('11)	NR@	NR@	NR@		
Marquis Teague ('11)	8	5	6	Υ	Υ
Kyle Wiltjer ('11)	19	22	21 8*	Y	Y
Terrence Jones ('10) Enes Kanter ('10)	9 25	13 3	8* 3*	Υ	Υ
Brandon Knight ('10)	4	6	6*	Υ	Υ
Doron Lamb ('10)	29	21	28*	Y	Y
Jarrod Polson ('10)	NR@	NR@	NR*@		
Stacey Poole, Jr. ('10)	51	33	67*		
Eric Bledsoe ('09) DeMarcus Cousins ('09)	NR 4	23 2	37* 3*	Υ	Υ
Jon Hood ('09)	92	40	46*	ſ	ı
Daniel Orton ('09)	13	22	17*		Υ
John Wall ('09)	5	1	2*		Υ
Ton 10 Blovers	22	26	26		
Top-10 Players Top-25 Players	23 46		26 47		
Top-50 Players	58		59		
McDonald's All-Americans				39	
Jordan Brand Classic All-Americans					44

<sup>\*</sup> Scout.com ranking | ~ final ranking in the 2017 class before early enrollment | ^ reclassified after final rankings were released @ originally joined team as walk-on



(10 times), three were named NBA Rookie of the Year, and 14 players from Calipari's first 10 teams at UK have made the NBA All-Rookie teams. Rose was named NBA MVP in 2011 and Davis won NBA All-Star MVP honors in 2017

#### **Developing Talent**

John Calipari hasn't just signed the best talent in the country while he's been at Kentucky; he's been the best at developing that talent and getting it ready for the next level.

Of the 39 top-25 Rivals.com players Kentucky has signed who did not transfer or leave the program early, 33 were drafted and 26 were selected in the first round. But that's only half the story. Calipari's players don't just make it to the pros, they're better prepared than anyone else. The proof is in the numbers.

Entering the 2020-21 NBA season, Calipari's NBA pros had amassed nearly \$3 billion in career NBA contracts, which doesn't include endorsement deals and overseas contracts. Of his UK players in the NBA, they have nearly \$2.6 billion in career contracts.

There's more: Of UK's 21 lottery picks in the Calipari era, 16 have earned second contracts in the NBA with nine of them cashing in on max contracts. Of the four who haven't earned second contracts, all have been drafted in the last five years and are still on their rookie deal. Over the last 11 years, there have been 27 lottery picks who earned max contracts in the NBA. Nine of them attended Kentucky.

#### **Double-Digit Win Streaks**

John Calipari's teams have posted 19 streaks of 10 or more wins at Kentucky, Memphis and UMass, including six at UK. They have won 15 or more straight games nine times, 20 or more six times, 25 or more five times, and 30 or more once. Of course, the most famous streak was the 38-0 start during the 2014-15 season.

1. 38 Kentucky, 2014-15	6. 24 Kentucky, 2011-12	T10. 14 UMass, 1991-92	T16. 10 Kentucky, 2018-19
2. 27 Memphis, 2008-09	7. 19 Kentucky, 2009-10	T12. 12 Memphis, 2007-08	T16. 10 Kentucky, 2010-11
T3. 26 Memphis, 2007-08	8. 16 UMass, 1994-95	T12. 12 Memphis, 2002-03	T16. 10 Memphis, 2001-02
T3. 26 UMass, 1995-96	9. 15 Memphis, 2005-06	T12. 12 UMass, 1992-93	T16. 10 UMass, 1993-94
5. 25 Memphis, 2006-07	T10. 14 Kentucky, 2016-17	15. 11 Memphis, 2003-04	

#### Calipari Knows Defense

Defense has always been a staple of John Calipari-coached teams. Dating back to complete NCAA records beginning in 2001-02, Calipari's teams have been among national leaders in several critical defensive categories.

Season	FG% Def.	3PT FG% Def.	Rebound Margin	Scoring Margin	Blocks
2001-02 (UM)	13th (39.5)	N/A (29.3)	11th (+6.6)	15th (+11.2)	54th (4.4)
2002-03 (UM)	28th (40.6)	N/A (29.3)	44th (+4.1)	32nd (+8.0)	26th (5.1)
2003-04 (UM)	34th (40.5)	N/A (35.8)	58th (+3.4)	48th (+7.1)	20th (5.0)
2004-05 (UM)	4th (38.4)	N/A (32.7)	75th (+2.9)	62nd (+5.9)	13th (5.4)
2005-06 (UM)	2nd (38.0)	N/A (30.3)	9th (+6.7)	5th (+14.6)	8th (6.4)
2006-07 (UM)	12th (39.0)	N/A (31.3)	28th (+5.3)	5th (+5.8)	12th (5.9)
2007-08 (UM)	12th (39.1)	N/A (30.2)	16th (+6.2)	2nd (+18.0)	8th (6.1)
2008-09 (UM)	1st (37.1)	10th (30.0)	19th (+6.1)	2nd (+16.3)	7th (6.0)
2009-10 (UK)	3rd (37.8)	47th (31.3)	4th (+8.1)	6th (+14.3)	4th (7.2)
2010-11 (UK)	15th (39.4)	59th (32.4)	60th (+3.6)	13th (+11.4)	3rd (6.3)
2011-12 (UK)	1st (37.4)	67th (31.8)	12th (+6.8)	1st (+16.8)	1st (8.6)
2012-13 (UK)	30th (39.2)	104th (32.4)	48th (+4.3)	48th (+8.2)	3rd (6.6)
2013-14 (UK)	59th (41.1)	67th (32.2)	2nd (+9.4)	43rd (+8.2)	13th (5.9)
2014-15 (UK)	1st (35.4)	3rd (27.1)	15th (+6.8)	1st (+20.1)	2nd (6.9)
2015-16 (UK)	24th (39.7)	75th (32.6)	39th (+5.2)	17th (+11.4)	6th (5.8)
2016-17 (UK)	98th (42.4)	12th (30.6)	39th (+4.7)	9th (+13.4)	15th (5.3)
2017-18 (UK)	14th (40.4)	4th (30.1)	40th (+5.1)	68th (+6.5)	31st (4.8)
2018-19 (UK)	19th (40.0)	189th (34.3)	4th (+9.4)	21st (+11.1)	21st (4.8)
2019-20 (UK)	20th (39.4)	58th (30.7)	58th (+4.2)	40th (+8.3)	17th (4.9)
2020-21 (UK)	59th (41.3)	57th (31.2)	126th (+1.8)	191st (+0.3)	3rd (5.9)

#### Calipari Nearly Perfect vs. Former Assistants

John Calipari has made it known that he doesn't enjoy coaching against friends. That hasn't stopped him from winning anyway. Calipari is 17-1 all-time when coaching against former assistants. He suffered his first and only loss to a former assistant against former Memphis assistant Josh Pastner, now the head coach of Georgia Tech, on Dec. 6, 2020.

Orlando Antigua - 1-0	Tony Barbee - 8-0	Bruiser Flint - 2-0	Derek Kellogg - 1-0
Chuck Martin - 2-0	Josh Pastner - 1-1	Steve Roccaforte - 2-0	

Calipari #LaFamilia NBA Awards							
NBA Player of the Year		All-NBA Rookie Team		Marcus Camby (1st)	2008	John Wall	2014
Derrick Rose	2011	Tyler Herro (2nd)	2020	Marcus Camby (1st)	2007	Derrick Rose	2012
		PJ Washington (2nd)	2020	Marcus Camby (2nd)	2006	Derrick Rose	2011
NBA Rookie of the Year		Shai Gilgeous-Alexander (2nd)	2019	Marcus Camby (2nd)	2005	Derrick Rose	2010
Karl-Anthony Towns	2016	Jamal Murray (2nd)	2017				
Tyreke Evans	2010	Karl-Anthony Towns (1st)	2016	NBA All-Star Team		All-Star Game MVP	
Derrick Rose	2009	Devin Booker (1st)	2016	Devin Booker	2021	Anthony Davis	2017
		Willie Cauley-Stein (2nd)	2016	Anthony Davis	2021		
NBA Defensive Player of the Year		Nerlens Noel (1st)	2015	Julius Randle	2021	Rising Stars Challenge MVP	
Marcus Camby	2007	Anthony Davis (1st)	2013	Bam Adebayo	2020	Jamal Murray	2017
		Michael Kidd-Gilchrist (2nd)	2013	Devin Booker	2020	John Wall	2011
NBA Cares Community Assist Award		Brandon Knight (1st)	2012	Anthony Davis	2020	Tyreke Evans	2010
DeMarcus Cousins	2017 Offseason	DeMarcus Cousins (1st)	2011	Anthony Davis	2019		
ohn Wall	2016	John Wall (1st)	2011	Karl-Anthony Towns	2019	Slam Dunk Contest Winner	
		Eric Bledsoe (2nd)	2011	DeMarcus Cousins	2018	Hamidou Diallo	2019
All-NBA Team		Tyreke Evans (1st)	2010	Anthony Davis	2018	John Wall	2014
Anthony Davis (1st)	2020	Derrick Rose (1st)	2010	Karl-Anthony Towns	2018		
Anthony Davis (1st)	2018	Marcus Camby (1st)	1997	John Wall	2018	3-Point Contest Winner	
(arl-Anthony Towns (3rd)	2018			DeMarcus Cousins	2017	Devin Booker	2018
Anthony Davis (1st)	2017	All-NBA Defensive Team		Anthony Davis	2017		
ohn Wall (3rd)	2017	Bam Adebayo (2nd)	2020	John Wall	2017	Skills Challenge Winner	
DeMarcus Cousins (2nd)	2016	Anthony Davis (1st)	2020	DeMarcus Cousins	2016	Bam Adebayo	2020
Anthony Davis (1st)	2015	Eric Bledsoe (2nd)	2020	Anthony Davis	2016	Karl-Antony Towns	2016
DeMarcus Cousins (2nd)	2015	Eric Bledsoe (1st)	2019	John Wall	2016	Derrick Rose	2009
Derrick Rose (1st)	2012	Anthony Davis (1st)	2018	DeMarcus Cousins	2015		
Derrick Rose (1st)	2011	Anthony Davis (2nd)	2017	Anthony Davis	2015		
		Anthony Davis (2nd)	2015	John Wall	2015		
		John Wall (2nd)	2015	Anthony Davis	2014		



A "players-first" coach with a penchant for helping people reach their dreams, John Calipari, a Naismith Memorial Basketball Hall of Famer, has guided six teams to the Final Four, led one to a national championship and helped 52 players earn selection in the NBA Draft during his 29-year college coaching career.

Calipari guided Kentucky to its eighth national championship and his first national title in 2012. In becoming only the second coach in NCAA history to lead three different schools to the Final Four, he has racked up nearly 800 on-court victories, 20 NCAA Tournament on-court appearances, six Final Fours and numerous national coach of the year honors.

From UMass to Memphis and now Kentucky, Calipari's career has been successful throughout, but his most recent run in Lexington has been the best stretch of his career. During Calipari's first 12 seasons at UK, he has led all coaches in NCAA Tournament wins (31), Final Fours (four), Elite Eights (seven) and Sweet 16s (eight). He is in the top three in total wins (339) in that time span.

In 2015, Coach Cal led college basketball's first ever 38-0 team, and became one of just three coaches to make four Final Fours in a five-year span. At the end of the season, Calipari became the 96th coach to join the Naismith Memorial Basketball Hall of Fame.

While building a program out of obscurity at UMass, laying the foundation at Memphis and restoring luster at the sport's greatest program at Kentucky, he totaled the second-most wins in NCAA history in the first 20 years of a college coaching career.

Quite honestly, though, Calipari's on-court success overshadows a much more significant picture.

In his goal to lead a players-first program, he has helped more than 50 young men realize their dreams and reach the NBA level with 52 players earning NBA Draft selections, including a record five first-round draft picks in 2010. Two years later, six Wildcats heard their names called at the 2012 draft, the most in the two-round draft era. UK, with Calipari's help, would tie those six picks again in 2015, including a record-tying four lottery selections. His four No. 1 overall picks are more than any other coach, and he has had 41 players drafted during his first 11 years at Kentucky, including 31 first-round picks, more than the entire Big Ten combined in that time span.

Calipari's players have entered the league NBA-ready. His players have garnered 26 All-Star selections -- all since 2010 -- with Anthony Davis winning the game's MVP honor in 2017. Derrick Rose was named NBA MVP in 2011. Five of his players have been tabbed All-NBA (10 times), three have been named NBA Rookie of the Year and 14 players from Calipari's first 10 teams at Kentucky have made the NBA All-Rookie teams.

Much like he did at UMass, where his players graduated at nearly 80%, Calipari has stressed academics. Fifteen of his last 18 seniors at Memphis earned their bachelor's degrees, and all 20 players at UK who were eligible to graduate by the end of their senior years walked away with a diploma in hand (with three more scheduled to this spring and summer), including four players who earned their degree in just three years. Calipari's teams routinely have posted a combined team grade-point average of 3.0 or better.

Calipari has raised millions of dollars to help the lives of those in need in the Commonwealth and beyond. He has had a particular passion to assist those impacted by natural disasters. For instance, in 2010, he used a telethon to raise more than \$1 million for victims of the devastating earthquake in Haiti. He followed that up with telethons in 2012, raising \$1 million for victims of Superstorm Sandy, and in 2017, for victims of Hurricane Harvey.

Calipari launched his foundation in 2012, and since then the foundation has worked with several key partners and donated more than \$1.5 million, a figure that does not include matching funds that have been contributed from individuals and corporations. In 2013, Calipari initiated hosting an annual alumni weekend around his basketball fantasy experience with the intent to raise money for charity. After generating \$350,000 for selected organizations and charities during the inaugural game, the weekend has generated millions of dollars for charity since its inception.

In 2019, when federal workers were without pay due to a government shutdown, he, his wife and his foundation assisted workers with financial help and grocery gift cards. He and his wife, Ellen, teamed up with Fayette County Public Schools to help families in need during the COVID-19 pandemic.

His latest efforts include spearheading the creation of the John McLendon Minority Leadership Initiative, a nation-wide coach-driven initiative to provide minorities a jump-start to their careers through practical experiences, opportunities to build their network and instilling the values of John McLendon: integrity, education, leadership and mentorship. Participants in the initiative will be known as MLI Future Leaders.

In 2017, Coach Cal was named the head coach of the 2017 USA Basketball Men's U19 World Cup Team, which finished third at the 2017 FIBA U19 World Cup in Cairo.

Author of five books, including the New York Times Best Seller "Players First: Coaching from the Inside Out," Calipari is a master of communication and maximizing talent. He lives by the motto that "it's never a matter of how far you have fallen, but instead it's about how high you bounce back."



#### **BIOGRAPHICAL INFORMATION**

Date of Birth: Feb. 10, 1959 | Wife: Ellen

Children: Erin, Megan, Brad

Education

Clarion State (1982)

#### **Head Coaching Experience**

University of Massachusetts (1989-96) New Jersey Nets (NBA) (1997-99) University of Memphis (2001-09) University of Kentucky (2010-present)

#### COACHING AWARDS

- 2021 NABC Guardians of the Game Pillar Award Inclusion
- NABC District 20 Coach of the Year
- USBWA District IV Coach of the Year
- 2020 SEC Coach of the Year (Coaches)
- 2019 The Sporting News Coach of the Decade
- 2018 Naismith Hall of Fame 'Service Above Self'
- 2018 NABC Metropolitan Award
- 2015 Naismith Memorial Basketball Hall of Fame Inductee
- 2015 AP National Coach of the Year
- 2015 Naismith National Coach of the Year
- 2015 NABC National Coach of the Year
- 2015 The Sporting News National Coach of the Year
- 2015 Adolph Rupp National Coach of the Year
- 2015 SEC Coach of the Year (AP/Coaches)
- 2015 USBWA District IV Coach of the Year
- 2012 Nell & John Wooden Coach of the Year Leadership Award
- 2012 Naismith National Coach of the Year Finalist
- 2012 SEC Coach of the Year (AP/Coaches)
- 2010 Adolph Rupp National Coach of the Year
- 2010 Naismith National Coach of the Year Finalist
- 2010 SEC Coach of the Year (AP)
- 2010 Sporting News SEC Coach of the Year
- 2010 Yahoo! Sports SEC Coach of the Year
- 2010 USBWA District IV Coach of the Year
- 2009 NABC National Co-Coach of the Year
- 2009 Sports Illustrated National Coach of the Year
- 2009 Phelan National Coach of the Year
- 2009 Iba National Coach of the Year Finalist
- 2009 C-USA Coach of the Year
- 2008 Naismith National Coach of the Year
- 2008 C-USA Coach of the Year
- 2008 Iba National Coach of the Year Finalist
- 2008 Phelan National Coach of the Year Finalist
- 2007 Phelan National Coach of the Year Finalist
- 2007 USBWA District IV Coach of the Year
  2007 Basketball Times South Region Coach of the Year
- 2006 C-USA Coach of the Year
- 2004 NABC District 7 Coach of the Year
- 1996 Naismith National Coach of the Year
- 1996 NABC National Coach of the Year
- 1996 The Sporting News National Coach of the Year
- 1996 Atlantic 10 Coach of the Year
- 1995 Naismith National Coach of the Year Finalist
- 1994 Naismith National Coach of the Year Finalist
- 1994 Atlantic 10 Coach of the Year
- 1993 USBWA District I Coach of the Year
- 1993 Atlantic 10 Coach of the Year
- 1992 Eastern Basketball Coach of the Year



### NCAA DIVISION I ACTIVE WINNINGEST COACHES

(On-court by percentage - min. 10 yrs. at Division I level through the end of the 2020-21 season)

NO.	COACH/TEAM	YRS.	PCT.
1.	Mark Few	22	.836
2.	John Calipari	29	.771
3.	Bill Self	28	.766
4.	Mike Krzyzewski	46	.764
5.	Rick Pitino	33	.738

#### **SINCE 2005-06 ...**

Since the 2005-06 season, John Calipari's on-court record ranks him as the winningest coach. Totals through the end of the 2020-21 season.

	СОАСН	RECORD
1.	John Calipari	476-107
2.	Bill Self	475-102
3.	Mark Few	471-88
4.	Mike Krzyzewski	449-115
5.	Roy Williams	433-148

# MISCELLANEOUS ON-COURT RECORDS

Overall On-Court Record:	784-233 (.771)
March/April Record:	164-53 (.756)
NCAAT Record:	56-19 (.747)
Record in Conference Games:	367-116 (.760)
Record in Conference Tournament:	57-13 (.814)

- Calipari owns the NCAA's most single-season wins with 38, tying his own record (Memphis in '08 and UK in '12) in 2015 with 38 wins. He owns the most single-season wins at UMass. Memphis and UK
- Calipari is the winningest coach in NCAA Division I history for a five-year span with 173 victories (2008-12)
- Calipari is the first coach in NCAA Division I history to record five straight on-court 30-win seasons. Memphis hit the 30-win plateau from 2006-09
- Calipari is one of only two coaches (Rick Pitino) to lead three different schools to a Final Four
- Calipari is one of only three coaches (John Wooden, Mike Kzryzewski) to go to four Final Fours in five seasons
- Calipari has advanced to the Sweet 16 in 12 of the last 15 NCAA Tournaments and the Elite Eight in 10 of the last 15
- Calipari started with a 54-0 record in Rupp Arena as head coach of the Wildcats
- Calipari has helped 41 players earn selection in the NBA
   Draft (31 first-round picks) over the last 11 seasons
- Calipari has more wins (327) in a 10-year period (2006-15) than any other coach in college basketball history
- Calipari is the fourth-fastest NCAA Division I men's basketball coach to reach 300 victories at a single school
- Calipari's 31 combined regular season and tournament league titles trail only Mark Few (37) of Gonzaga for the most among active coaches
- Calipari became the fourth-fastest coach to 700 on-court wins, behind Adolph Rupp, Jerry Tarkanian and Roy Wil...
- Calipari has the second-most wins in school history, behind only Adolph Rupp
- Calipari's 31 NCAA Tournament wins are the most in school history. Rupp had 30

### **CAL IN CONFERENCE**

	CONFERENCE	Tournament	Conference
SEC COACHES	CHAMPIONSHIPS	Championships	Coach of the Year
Nate Oats, Alabama	3	4	4
Eric Musselman, Arkansas	3	1	1
Bruce Pearl, Auburn	8	3	7
Michael White, Florida	3	0	3
Tom Crean, Georgia	3	0	3
John Calipari, Kentucky	16	15	10
Will Wade, LSU	2	0	1
Cuonzo Martin, Missouri	1	0	1
Kermit Davis, Ole Miss	8	4	7
Ben Howland, Mississippi State	8	4	3
Frank Martin, South Carolina	0	0	1
Rick Barnes, Tennessee	4	1	6
Buzz Williams, Texas A&M	1	0	2
Jerry Stackhouse, Vanderbilt	0	0	0
TOTALS	60	32	49

#### **CALIPARI VS. ALL OPPONENTS**

Abilene Christian1-0
Alabama17-6
Albany1-0
Arizona1-1
Arizona State2-1
Arkansas13-7
Arkansas-Little Rock3-0
Arkansas-Pine Bluff1-0
Arkansas State4-0
Auburn13-5
Austin Peay6-1
Baylor1-2
Belmont2-0
Boise State1-0
Boston7-1
Boston College2-0
Bradley1-0
Bucknell1-0
Buffalo3-0
BYU1-0
Cal State Northridge1-0
Canisius1-0
Central Conn. St2-0
Charlotte2-3
Chattanooga2-0
Christian Brothers2-0
Cincinnati6-7
Cleveland State4-0
Coastal Carolina1-0
Colorado1-1
Colorado State0-1
Columbia1-0
Connecticut2-5
Coppin State1-0
Cornell1-0
Dartmouth1-0
Davidson1-0
Dayton1-0
DePaul4-2
Detroit1-0
Drexel2-0
Duke1-3
Duquesne 12-4
East Carolina7-0
East Tennessee State4-0
Eastern Kentucky4-0
Eastern Michigan2-0
Evansville0-1
Fairfield1-0
Fairleigh Dickinson1-0
Florida20-9
Florida State1-1
Florida Tech0-1
Fordham 5-0

Fort Wayne .....

Furman1-0
George Mason1-0
George Washington8-9
Georgetown2-1
Georgia19-3
Georgia Tech2-2
Gonzaga4-0
Grand Canyon1-0
Hampton1-0
Hartford2-0
Harvard2-0
Hofstra1-0
Holy Cross4-1
Houston17-3
Howard1-0
Illinois 1-1
Illinois State1-0
Indiana3-2
lowa0-1
Iowa State2-0
Jackson State2-0
Kansas4-7
Kansas State2-1
Keene State1-0
Kentucky2-4
La Salle3-0
Lafayette (Pa.)1-0
Lamar5-0
LIU-Brooklyn1-0
Lipscomb1-0
Long Beach State1-0
Louisiana Tech1-1
Louisville17-8
Loyola1-0
Lowell2-1
LSU13-3
Manhattan2-0
Marist2-0
Marquette3-1
Marshall6-0
Maryland 5-3
Massachusetts1-0
Memphis1-0
Miami (Fla.)0-1
Miami (Ohio)2-0
Michigan1-0
Michigan State3-1
Middle Tennessee3-0
Milwaukee1-0
Mississippi State16-1
Mississippi Valley St1-0
Missouri10-4
Monmouth2-0
Montana State1-0
Morehead State3-0
ivioreneau state

Manust St. Manusla
Mount St. Mary's1-0
Murray State1-0
Nevada1-0
New Hampshire5-0
New Mexico1-0
New Orleans1-0
NJIT1-0
North Carolina7-4
North Carolina State1-0
North Dakota1-0
North Texas1-0
Northeastern3-1
Northern Kentucky2-0
Northwestern State1-0
Notre Dame2-2
Oakland 1-0
Ohio State1-3
Oklahoma5-1
Oklahoma State0-2
Old Dominion2-0
Ole Miss16-5
Oral Roberts1-0
Oregon State1-0
Pennsylvania3-0
Penn State4-4
Pepperdine1-0
Pittsburgh2-1
Portland3-0
Princeton 2-0
Providence3-1
Purdue2-1
Radford1-0
Rhode Island16-2
Rice4-0
Richmond1-1
Rider 1-0
Robert Morris1-1
Rutgers11-4
Saint Louis4-3
Sam Houston State1-0
Samford3-0
Santa Clara1-0
Savannah State1-0
Seton Hall1-1
Siena4-0
SMU7-0
South Carolina15-4
Southern Cal2-0
South Connecticut1-0
Southeastern Louisiana 3-0
Southern Illinois1-0
Southern Miss15-4
Southwest Texas St 1-0
St. Bonaventure17-1
0. 1 1 1

St. Joseph's	
St. Mary's	
St. Peter's	1-0
Stanford	3-2
Stephen F. Austin	1-0
Stony Brook	
Syracuse	
TCU	7-1
Temple1	
Tennessee1	
Tennessee State	
Tennessee State Tennessee Tech	
Texas	
Texas A&M	
Texas Tech	
Towson State	
Troy	
Tulane	.16-0
Tulsa	11-1
UAB	.15-3
UCF	
UCLA	
UIC	
UNC Asheville	
UNC Greensboro	
UNC Wilmington	
USF	10.1
Utah	2-2
Utah Valley	
UTEP	5-0
UT Arlington	
UT Martin	
Valparaiso	
Vanderbilt	
Vermont	
Villanova	2-0
Virginia	0-1
Virginia Tech	3-0
vMI	
Wake Forest	
Washington	
West Virginia	
Western Kentucky	
Wichita State	
Winthrop	3-0
Wisconsin	
Wofford	
Wright State	
Xavier	
Yale	1-0

15-5



St. John's.....1-0

### INDIVIDUAL GAME RECORDS CAL ERA

MOST POINTS			
Pts.	Player vs. Opponent	Date	
47	Malik Monk vs. North Carolina	12/17/16	
39	De'Aaron Fox vs. UCLA	3/24/17	
37	Malik Monk vs. GEORGIA	1/31/17	
35	Jamal Murray vs. FLORIDA	2/6/16	
35	Terrence Jones vs. AUBURN	1/11/11	
34	Kevin Knox at West Virginia	1/27/17	
34	Malik Monk at Ole Miss	12/29/16	
33	Malik Monk vs. FLORIDA	2/25/17	
33	Jamal Murray at Vanderbilt	2/27/16	
33	Jamal Murray vs. Ohio State	12/19/15	

Postseason: 39, De'Aaron Fox vs. UCLA, 3/24/17 SEC Tourney: 30, Tyler Ulis vs. Texas A&M, 3/13/16 NCAA Tourney: 39, De'Aaron Fox vs. UCLA, 3/24/17 Rupp Arena: 37, Malik Monk vs. GEORGIA, 1/31/17 Road: 34, Kevin Knox at West Virginia, 1/27/17 Neutral: 47, Malik Monk vs. North Carolina, 12/17/16 SEC Road: 34, Malik Monk at Ole Miss, 12/29/16 Ranked Opp.: 47, Malik Monk vs. North Carolina, 12/17/16 Freshman: 47, Malik Monk vs. North Carolina, 12/17/16 Sophomore: 30, Immanuel Quickley at Texas A&M, 2/25/20 Junior: 27, Nick Richards vs. MISSISSIPPI STATE, 2/4/20 Senior: 25, Alex Poythress at Alabama, 1/19/16 Graduate: 24, Julius Mays vs. MISSOURI, 2/23/13 Opener: 26, Tyrese Maxey vs. Michigan State, 11/5/19 SEC Opener: 34, Malik Monk at Ole Mis, 12/29/16
\*\*In some cases, the most recent occurrence is listed

SEC: 37, Malik Monk vs. GEORGIA, 1/31/17

MOST	POINTS	S IN AN	SEC	GAME

Pts.	Player vs. Opponent	Date
37	Malik Monk vs. GEORGIA	1/31/17
35	Jamal Murray vs. FLORIDA	2/6/16
35	Terrence Jones vs. AUBURN	1/11/11
34	Malik Monk at Ole Miss	12/29/16
33	Malik Monk vs. FLORIDA	2/25/17
33	Jamal Murray at Vanderbilt	2/27/16
30	Immanuel Quickley at Texas A&M	2/25/20
30	Shai Gilgeous-Alexander vs. VANDERBILT	1/30/18
29	Tyler Herro vs. ARKANSAS	2/26/19
28	Jamal Murray vs. TENNESSEE	2/18/16
28	Anthony Davis vs. VANDERBILT	2/25/12

#### MOST POINTS IN A HALF

Pts.	Player vs. Opponent	Date
30	Malik Monk <sup>2</sup> vs. FLORIDA	2/25/17
27	Malik Monk <sup>1</sup> vs. North Carolina	12/17/16
27	Jamal Murray <sup>2</sup> vs. Ohio State	12/19/15
25	Nick Richards <sup>2</sup> vs. MISSISSIPPI STATE	2/4/20
24	De'Aaron Fox <sup>2</sup> vs. UCLA	3/24/17
24	Malik Monk <sup>1</sup> at Ole Miss	12/29/16
23	Malik Monk <sup>2</sup> vs. GEORGIA	1/31/17
23	Julius Randle <sup>2</sup> vs. Michigan State	11/12/13
22	Immanuel Quickley <sup>2</sup> vs. FLORIDA	2/22/20
22	Terrence Jones <sup>2</sup> vs. AUBURN	1/11/11
22	Eric Bledsoe <sup>2</sup> vs. MOREHEAD STATE	11/13/09
	1 / First Half; 2 / Second Half	

#### MOST POINTS OFF THE BENCH Player vs. Opponent

35	Terrence Jones vs. AUBURN	1/11/11
32	Doron Lamb vs. WINTHROP	12/22/10
28	PJ Washington vs. Auburn	3/31/19
27	Malik Monk vs. VANDERBILT	2/28/17
26	Tyrese Maxey vs. Michigan State	11/5/19
26	Kyle Wiltjer at Ole Miss	1/29/13
24	Shai Gilgeous-Alexander vs. LOUISVILLE	12/29/17
24	Kyle Wiltjer vs. LOYOLA	12/22/11
24	Doron Lamb at North Carolina	12/4/10
23	Dontaie Allen vs. Mississippi State	3/11/21
23	Keion Brooks Jr. vs. TENNESSEE	2/6/21
23	Dontaie Allen at Mississippi State	1/2/21
23	Immanuel Quickley vs. MISSOURI	1/4/20
23	Wenyen Gabriel vs. Alabama	3/10/18
23	Kyle Wiltjer vs. LIPSCOMB	12/15/12

#### MOST 3-POINTERS MADE

3's	Player vs. Opponent	Date
8	Immanuel Quickley at Texas A&M	2/25/20
8	Malik Monk vs. North Carolina	12/17/16
8	Jamal Murray vs. FLORIDA	2/6/16
8	Eric Bledsoe vs. EAST TENNESSEE STATE	3/18/10
7	Dontaie Allen at Mississippi State	1/2/21
7	Wenyen Gabriel vs. Alabama	3/10/18
7	Malik Monk vs. GEORGIA	1/31/17
7	Malik Monk vs. Michigan State	11/15/16
7	Derek Willis vs. TENNESSEE	2/18/16
7	Jamal Murray vs. Ohio State	12/19/15
7	Kyle Wiltjer vs. LIPSCOMB	12/15/12
7	Kyle Wiltjer vs. LAFAYETTE	11/16/12
7	Doron Lamb vs. WINTHROP	12/22/10

#### MOST FREE THROWS

FTs	Player vs. Opponent	Date
14	Olivier Sarr vs. VANDERBILT	1/5/21
14	Immanuel Quickley vs. MISSISSIPPI STATE	2/4/20
14	Tyler Ulis at Arkansas	1/21/16
13	Nick Richards vs. MISSISSIPPI STATE	2/4/20
13	Keldon Johnson vs. TENNESSEE STATE	11/23/18
13	De'Aaron Fox vs. UCLA	3/24/17
13	Julius Randle at Ole Miss	2/18/14
13	Julius Randle vs. BELMONT	12/21/13

Rebs	Player vs. Opponent	Date
19	Nick Richards vs. SOUTHERN ILLINOIS	11/9/18
19	Michael Kidd-Gilchrist vs. LOUISVILLE	12/31/11
18	PJ Washington vs. VMI	11/18/18
18	Bam Adebayo vs. Northern Kentucky	3/17/17
18	Anthony Davis vs. CHATTANOOGA	12/17/11
18	DeMarcus Cousins vs. LOUISVILLE	1/2/10
18	Patrick Patterson vs. RIDER	11/21/09
18	DeMarcus Cousins vs. SAM HOUSTON STATE	11/19/09
17	Keldon Johnson vs. AUBURN	2/23/19
17	Terrence Jones vs. Notre Dame	12/8/10
17	Terrence Jones at Washington	11/23/10
16	Wenyen Gabriel vs. AUBURN	1/14/17
16	Julius Randle vs. LSU	3/14/14
16	Julius Randle vs. UNC ASHEVILLE	11/8/13
16	Nerlens Noel vs. BAYLOR	12/1/12
16	Anthony Davis vs. Kansas	4/2/12
16	Anthony Davis vs. LITTLE ROCK	1/3/12

Sec. 17, Reducin Johnson vs. Augusti, 2/25/19 Postseason: 18, Bam Adebayo vs. NKU, 3/17/17 SEC Tourney: 16, Julius Randle vs. LSU, 3/14/14 NCAA Tourney: 18, Bam Adebayo, vs. NKU, 3/17/17 Rupp Arena: 19, Nick Richards vs. SOUTHERN ILLINOIS, 11/9/18 Road: 17, Terrence Jones at Washington, 11/23/10 SEC Road: 15, Bam Adebayo at Missouri, 2/21/17 Ranked Opp.: 19, Michael Kidd-Gilchrist vs. LOUISVILLE, 12/31/11 Freshman: 19, Michael Kidd-Glichrist vs. LOUISVILLE, 12/31/11
Sophomore: 19, Nick Richards vs. SOUTHERN ILLINOIS, 11/9/18
Junior: 18, Patrick Patterson vs. RIDER, 11/21/09
Senior: 14, Josh Harrellson at Arkansas, 2/23/11
Graduate: 12, Nate Sestina vs. UTAH VALLEY, 11/18/19
Opener: 16, Julius Randle vs. UNC ASHEVILLE, 11/8/13 SEC Opener: 13, Lance Ware at Mississippi State, 1/2/21
\*\*In some cases, the most recent occurrence is listed

SEC: 17 Keldon Johnson vs. ALIBURN 2/23/19

#### MOST OFFENSIVE REBOUNDS

Rebs	Player vs. Opponent	Date
9	Nick Richards vs. SOUTHERN ILLINOIS	11/9/18
9	Willie Cauley-Stein vs. ARKANSAS	2/27/14
9	DeMarcus Cousins vs. OLE MISS	2/2/10
9	Patrick Patterson vs. RIDER	11/21/09
8	Bam Adebayo vs. UT MARTIN	11/25/16
8	Dakari Johnson vs. GRAND CANYON	11/14/14
8	DeMarcus Cousins vs. VANDERBILT	1/30/10
8	Patrick Patterson at Indiana	12/12/09
8	DeMarcus Cousins vs. SAM HOUSTON STATE	11/19/09

DEFENSIVE REBOUNDS	
Player vs. Opponent	Date
Terrence Jones vs. Notre Dame	12/8/10
Keldon Johnson vs. AUBURN	2/23/19
DeMarcus Cousins vs. LOUISVILLE	1/2/10
Anthony Davis vs. LSU	3/9/12
Michael Kidd-Gilchrist vs. LOUISVILLE	12/31/11
Anthony Davis vs. CHATTANOOGA	12/17/11
Terrence Jones vs. Washington	11/23/10
Immanuel Quickley vs. AUBURN	2/29/20
Jarred Vanderbilt vs. MISSOURI	2/24/18
Bam Adebayo vs. Northern Kentucky	3/17/17
Karl-Anthony Towns vs. GEORGIA	2/3/15
Julius Randle vs. Kansas State	3/21/14
Anthony Davis vs. Kansas	4/2/12
Anthony Davis vs. Louisville	3/31/12
Anthony Davis vs. LITTLE ROCK	1/3/12
	Player vs. Opponent Terrence Jones vs. Notre Dame Keldon Johnson vs. AUBURN DeMarcus Cousins vs. LOUISVILLE Anthony Davis vs. LSU Michael Kidd-Gilchrist vs. LOUISVILLE Anthony Davis vs. CHATTANOOGA Terrence Jones vs. Washington Immanuel Quickley vs. AUBURN Jarred Vanderbilt vs. MISSOURI Bam Adebayo vs. Northern Kentucky Karl-Anthony Towns vs. GEORGIA Julius Randle vs. Kansas State Anthony Davis vs. Kansas Anthony Davis vs. Louisville

#### MOST ASSISTS

Assts.	Player vs. Opponent	Date
16	John Wall vs. HARTFORD	12/29/09
14	Tyler Ulis vs. LSU	3/5/16
14	John Wall vs. UNC Asheville	11/30/09
12	Ashton Hagans vs. UAB	11/29/19
12	Ashton Hagans vs. Tennessee	3/16/19
12	De'Aaron Fox vs. STEPHEN F. AUSTIN	11/11/16
12	Tyler Ulis at South Carolina	2/13/16
11	Ashton Hagans vs. FAIRLEIGH DICKINSON	12/7/19
11	Isaiah Briscoe at Ole Miss	12/29/16
11	De'Aaron Fox vs. CLEVELAND STATE	11/23/16
11	Tyler Ulis at Florida	3/1/16
11	Tyler Ulis at Texas A&M	2/20/16
11	Tyler Ulis vs. FLORIDA	2/6/16
11	John Wall vs. East Tennessee State	3/18/10
11	John Wall vs. RIDER	11/21/09

SEC: 14, Tyler Ulis vs. LSU, 3/5/16

Postseason: 12, Ashton Hagans vs. Tennessee, 3/16/19 SEC Tourney: 12, Ashton Hagans vs. Tennessee, 3/16/19 NCAA Tourney: 12, John Wall vs. East Tennessee State, 3/18/10 Rupp Arena: 16, John Wall vs. HARTFORD, 12/29/09 Road: 12, Tyler Ulis, at South Carolina, 2/13/16 SEC Road: 12, Tyler Ulis, at South Carolina, 2/13/16 Ranked Opp.: 12, Ashton Hagans vs. Tennessee, 3/16/19 Freshman: 16, John Wall vs. HARTFORD, 12/29/09 Sophomore: 14, Tyler Ulis vs. LSU, 3/5/16 Junior: 9, DeAndre Liggins vs. WINTHROP, 12/22/10 Senior: 9, Dominque Hawkins vs. UT MARTIN, 11/25/16 Graduate: 10, Julius Mays vs. LAFAYETTE, 11/16/12

Opener: 12, De'Aaron Fox vs. SFA, 11/11/16 SEC Opener: 11, Isaiah Briscoe at Ole Miss, 12/29/16 \*In some cases, the most recent occurrence is listed

10ST	POINTS/	REBO	UN	DS/	'ASS	IST	S
10.10		DI		<b>~</b>			

P/R/A	Player vs. Opponent	Date
49 (47/0/2)	Malik Monk vs. UNC	12/17/16
47 (27/17/3)	Terrence Jones vs. Notre Dame	12/8/10
46 (29/13/4)	PJ Washington vs. Seton Hall	12/8/18
46 (39/3/4)	De'Aaron Fox vs. UCLA	3/24/17
45 (29/13/3)		11/22/10
45 (27/18/0)	DeMarcus Cousins vs. SAM HOUSTON STATE	11/19/09
44 (24/19/1)	Michael Kidd-Gilchrist vs. LOUISVILLE	12/31/11
43 (33/9/2)	Jamal Murray at Vanderbilt	2/27/16
43 (35/8/0)	Terrence Jones vs. AUBURN	1/11/11

#### MOST MINUTES WITHOUT A TURNOVER

Mins.	Player vs. Opponent	Date
44	Reid Travis vs. Auburn	3/3/19
44	Darius Miller at Arkansas	2/23/11
41	Aaron Harrison vs. LSU	2/22/14
40	Tyler Ulis vs. Duke	11/17/15
40	Aaron Harrison vs. OLE MISS	1/6/15
40	Alex Poythress vs. MISSOURI	2/23/13
39	Nick Richards at Texas Tech	1/25/20
39	Nerlens Noel vs. TEXAS A&M	1/12/13
39	Ryan Harrow at Louisville	12/29/12
39	Anthony Davis vs. ALABAMA	1/21/12
39	Michael Kidd-Gilchrist vs. LOUISVILLE	12/31/11

#### MOST BLOCKED SHOTS

Blks.	Player vs. Opponent	Date
12	Nerlens Noel at Ole Miss	1/29/13
9	Willie Cauley-Stein vs. BOISE STATE	12/10/13
9	Willie Cauley-Stein vs. Providence	12/1/13
8	Isaiah Jackson vs. Kansas	12/1/20
8	Nerlens Noel at Alabama	1/22/13
8	Anthony Davis at South Carolina	2/4/12
8	Anthony Davis vs. ST. JOHN'S	12/1/11
7	Isaiah Jackson vs. ALABAMA	1/12/21
7	Nick Richards vs. LAMAR	11/24/19
7	Karl-Anthony Towns vs. VANDERBILT	1/20/15
7	Willie Cauley-Stein vs. EAST MICHIGAN	11/27/13
7	Willie Cauley-Stein vs. MISSOURI	2/23/13
7	Nerlens Noel at Auburn	1/19/13
7	Nerlens Noel vs. TEXAS A&M	1/12/13
7	Nerlens Noel vs. LIPSCOMB	12/15/12
7	Nerlens Noel vs. PORTLAND	12/8/12
7	Anthony Davis vs. Western Kentucky	3/15/12
7	Anthony Davis at Vanderbilt	2/11/12
7	Anthony Davis vs. TENNESSEE	1/31/12
7	Anthony Davis vs. ARKANSAS	1/17/12
7	Anthony Davis vs. SOUTH CAROLINA	1/7/12
7	Anthony Davis vs. Kansas	11/15/11

SEC: 12, Nerlens Noel at Ole Miss, 1/29/13 Sec. 12, Netrens Noel at Ole Milss, 1/29/13
Postseason: 7, A. Davis vs. Western Kentucky, 3/15/12
SEC Tourney: 6, Anthony Davis vs. LSU, 3/11/12
NCAA Tourney: 7, A. Davis vs. Western Kentucky, 3/15/12
Rupp Arena: 9, Willie Cauley-Stein vs. BOISE STATE, 12/10/13
Road: 12, Nerlens Noel at Ole Miss, 1/29/13
SEC Road: 12, Nerlens Noel at Ole Miss, 1/29/13
Ranked Opp.: 12, Nerlens Noel at Ole Miss 1/29/13 Ranked Opp.: 12, Nerlens Noel at Ole Miss, 1/29/13 Freshman: 12, Nerlens Noel at Ole Miss, 1/29/13 Sophomore: 9, Willle Cauley-Stein vs. BOISE STATE, 12/10/13 Junior: 7, Nick Richards vs. LAMAR, 11/24/19 Senior: 6, Josh Harrellson vs. PENN, 1/3/11 Graduate: 3, Nate Sestina at Vanderbilt, 2/11/20 Opener: 5, Anthony Davis vs. MARIST, 11/11/11 SEC Opener: 7, Anthony Davis vs. SOUTH CAROLINA, 1/7/12

\*In some cases, the most recent occurrence is listed MOST STEALS

JILALS	
Player vs. Opponent	Date
Ashton Hagans vs. North Carolina	12/22/18
Tyler Ulis vs. OLE MISS	1/2/16
Willie Cauley-Stein vs. GEORGIA	1/25/14
Nerlens Noel vs. BAYLOR	12/1/12
John Wall vs. UConn	12/9/09
John Wall vs. UNC Asheville	11/30/09
Ashton Hagans vs. TEXAS A&M	1/8/19
Tyler Herro vs. MONMOUTH	11/28/18
Tyler Herro vs. NORTH DAKOTA	11/14/18
Shai Gilgeous-Alexander vs. Davidson	3/15/18
Malik Monk vs. UCLA	12/3/16
Aaron Harrison vs. ARKANSAS	2/28/15
Willie Cauley-Stein vs. Texas	12/5/14
DeAndre Liggins vs. TENNESSEE	2/8/11
Darius Miller at Portland	11/19/10
	Ashton Hagans vs. North Carolina Tyler Ulis vs. OLE MISS Willie Cauley-Stein vs. GEORGIA Nerlens Noel vs. BAYLOR John Wall vs. UConn John Wall vs. UConn John Wall vs. UNC Asheville Ashton Hagans vs. TEXAS A&M Tyler Herro vs. MONMOUTH Tyler Herro vs. MONMOUTH Tyler Herro vs. MORTH DAKOTA Shai Gilgeous-Alexander vs. Davidson Malik Monk vs. UCLA Aaron Harrison vs. ARKANSA Willie Cauley-Stein vs. Texas DeAndre Liggins vs. TENNESSEE

SEC: 6. Tyler Ulis vs. OLE MISS, 1/2/16 SEC: 6, Tyler Ulis vs. OLE MISS, 1/2/16
Postseason: 5, Shai Gilgeous-Alexander vs. Davidson, 3/15/18
SEC Tourney: 5, John Wall vs. Mississippi State, 3/14/10
NCAA Tourney: 5, Shai Gilgeous-Alexander vs. Davidson, 3/15/18
Rupp Arena: 6, Tyler Ulis vs. OLE MISS, 1/2/16
Road: 5, Darius Miller at Portland, 11/19/10
SEC Road: 4, Arbtra Happers of Georgia 1/2/10

SEC Road: 4, Ashton Hagans at Georgia, 1/7/20 Ranked Opp.: 8, Ashton Hagans vs. North Carolina, 12/22/18

Freshman: 8, Ashton Hagans vs. North Carollina, 12/22/18
Sophomore: 6, Tyler Ulis vs. OLE MISS, 1/2/16
Junior: 5, Willie Cauley-Stein vs. TEXAS, 12/5/14
Senior: 4, Dominique Hawkins vs. Arkansas, 3/12/17
Graduate: 3, Davion Mintz, vs. FLORIDA, 2/27/21)
Opener: 4, Knox/Gilgeous-Alexander vs. UTAH VALLEY, 11/10/17

SEC Opener: 6, Tyler Ulis vs. OLE MISS, 1/2/16 \*\*In some cases, the most recent occurrence is listed



# **TEAM GAME RECORDS CAL ERA**

FGs.	Opponent
rus.	Opponent

FGs.	Opponent	Date
46	MARIST	11/11/11
44	vs. Arizona State	11/28/16
44	AUBURN	2/21/15
42	UIC	11/26/17
42	LIU BROOKLYN	11/23/12
41	UT MARTIN	11/25/16
41	HARTFORD	12/29/09
40	vs. North Carolina	12/17/16
40	LAFAYETTE	11/16/12
38	CLEVELAND STATE	11/23/16
38	LSU	3/5/16
38	vs. Wake Forest	3/20/10

#### FEWEST FIELD GOALS

FGs.	Opponent	Date
14	at Tennessee	3/2/19
14	at South Carolina	3/1/14
16	vs. Kansas State	3/22/18
16	ALABAMA	3/4/14
17	GEORGIA	12/31/17
17	LOUISVILLE	12/31/11
17	at Auburn	2/12/14
18	vs. LSU	3/9/12
18	vs. Vanderbilt	3/15/13
18	vs. Florida	3/16/14
18	vs. UConn	4/7/14
18	at Texas A&M	1/10/15
18	at South Carolina	1/24/15

#### **MOST FIELD-GOAL ATTEMPTS**

FGs.	Opponent	Date
84	vs. Arizona State	11/28/16
80	UCLA	12/3/16
77	at Mississippi State	1/2/21
77	ARKANSAS	1/23/10
76	ARKANSAS	2/27/14
75	MARIST	11/11/11
74	at Ole Miss	12/29/16
74	vs. North Carolina	12/17/16
74	UT MARTIN	11/25/16

#### **FEWEST FIELD-GOAL ATTEMPTS**

rus.	Opponent	Date
39	at South Carolina	1/24/15
40	at Robert Morris	3/19/13
41	ALABAMA	1/31/15
41	TENNESSEE	1/31/12
42	ARKANSAS	2/26/19
42	at Missouri	2/19/19
42	vs. Kansas State	3/22/18
42	vs. Alabama	3/10/18
42	FLORIDA	2/15/14
42	vs. Providence	12/1/13
42	vs. LSU	3/9/12
42	vs. Cleveland State	11/24/09

#### **MOST FREE THROWS**

FTs.	Opponent	Date
35	vs. Indiana	3/23/12
33	at South Carolina	3/1/14
32	LOUISVILLE	12/31/11
31	MISSISSIPPI STATE	2/4/20
31	UTAH VALLEY	11/18/19
31	MOREHEAD STATE	11/21/12
31	INDIANA	12/11/10
30	vs. Auburn	3/14/15
30	UNC ASHEVILLE	11/8/13
30	vs. Baylor	3/25/12

#### **FEWEST FREE THROWS**

FTs.	Opponent	Date
3	at Mississippi State	1/2/21
3	East Tennessee State	11/17/17
4	NOTRE DAME	12/12/20
4	vs. UConn	4/2/11
4	VANDERBILT	1/23/16
5	vs. Georgia	3/9/18
6	vs. Michigan	3/30/14

6	at Florida	2/12/13
6	at Alabama	1/22/13
6	vs. Princeton	3/17/11

#### MOST FREE-THROW ATTEMPTS

FTs.	Opponent	Date
48	UNC ASHEVILLE	11/8/13
46	ILLINOIS STATE	11/30/15
44	vs. Baylor	3/25/12
44	INDIANA	12/11/10
43	at North Carolina	12/14/13
43	LOUISVILLE	12/31/11
42	at South Carolina	3/1/14
41	vs. TENNESSEE STATE	11/23/18
41	vs. LSU	3/14/14
41	MOREHEAD STATE	11/21/12

#### **FEWEST FREE-THROW ATTEMPTS**

FTs.	Opponent	Date
6	NOTRE DAME	12/12/20
6	VANDERBILT	1/23/16
8	at Mississippi State	1/2/21
10	FLORIDA	2/22/20
10	vs. Georgia	3/9/18
10	vs. Wisconsin	4/4/15

#### **MOST 3-POINTERS**

3s.	Opponent	Date
15	GEORGIA	3/1/12
15	vs. East Tennessee State	3/18/10
14	ARKANSAS	2/9/21
14	HARTFORD	12/29/09
13	SOUTH CAROLINA	3/6/21
13	TEXAS A&M	1/3/17
13	vs. Alabama	3/11/16
13	EAST TENNESSEE STATE	11/12/10
12	UTAH	12/15/18
12	vs. Alabama	3/10/18
12	FLORIDA	2/6/16
12	vs. UCLA	12/20/14
12	CHATTANOOGA	12/17/11
12	vs. North Carolina	3/27/11
12	WINTHROP	12/22/10
12	VANDERBILT	1/30/10

#### **FEWEST 3-POINTERS**

3s.	Opponent	Date
0	RICHMOND	11/29/20
0	vs. Davidson	3/15/18
1	at Georgia	1/20/21
1	MISSISSIPPI STATE	2/4/20
1	GEORGIA	1/21/20
1	UTAH VALLEY	11/18/19
1	at South Carolina	1/16/18
1	at Vanderbilt	1/10/17
1	Texas	12/5/14
1	LSU	2/22/14
1	vs. LSU	3/9/12
1	Tennessee	1/31/12
1	vs. Alabama	3/12/10

#### **MOST 3-POINT ATTEMPTS**

3s.	Opponent	Date
33	CHATTANOOGA	12/17/11
33	vs. East Tennessee State	3/18/10
33	ARKANSAS	1/23/10
32	vs. West Virginia	3/27/10
28	vs. Arizona State	11/28/16
28	at Texas A&M	1/10/15
28	ALABAMA	3/4/14
28	vs. Vanderbilt	3/11/12
28	HARTFORD	12/29/09
27	vs. Mississippi Staet	3/11/21
27	SOUTH CAROLINA	3/6/21
27	GEORGIA	3/1/12
27	vs. UConn	4/2/11

#### **FEWEST 3-POINT ATTEMPTS**

3s.	Opponent	Date
5	vs. Wisconsin	4/4/15
5	vs. Wisconsin	4/5/14
5	at Tennessee	1/14/12
6	vs. Davidson	3/15/18
6	FLORIDA	3/7/15
6	Vanderbilt	1/20/15
7	FLORIDA	3/10/19
7	at Missouri	1/29/15
7	PROVIDENCE	11/30/14
7	vs. Louisville	3/31/12
7	at Indiana	12/10/11

#### **MOST REBOUNDS**

Rebs.	Opponent	Date
59	vs. Arizona State	11/28/16
59	ARKANSAS	1/23/10
57	LOUISVILLE	12/31/11
56	ROBERT MORRIS	11/17/13
54	RICHMOND	11/29/20
54	EASTERN KENTUCKY	11/8/19
54	NJIT	11/14/15

#### **FEWEST REBOUNDS**

LEVELUI	KEDOOMDS	
Rebs.	Opponent	Date
21	ALABAMA	1/31/15
21	at Tennessee	2/16/13
22	vs. Wisconsin	4/4/15
23	UTAH	12/15/18
24	GEORGIA	2/3/15
24	NORTH CAROLINA	12/13/14
24	TENNESSEE	1/18/14
25	FLORIDA	2/27/21
25	vs. Ohio State	12/21/19
25	vs. Baylor	12/6/13
25	at Robert Morris	3/19/13

#### MOST OFFENSIVE REBOUNDS

Rebs.	Opponent	Date
26	ARKANSAS	2/27/14
24	<b>GRAND CANYON</b>	11/14/14
24	vs. West Virginia	3/27/10
22	NJIT	11/14/15
22	at Auburn	2/2/14
22	ARKANSAS	1/23/10
21	RICHMOND	11/29/20
21	SOUTH CAROLINA	2/5/19
21	at West Virginia	1/27/18
21	VALPARAISO	12/7/16
21	COLUMBIA	12/10/14
21	at South Carolina	3/1/14
21	BAYLOR	12/1/12
21	at Indiana	12/12/09

#### **FEWEST OFFENSIVE REBOUNDS**

Rebs.	Opponent	Date
1	vs. Alabama	3/10/18
3	at South Carolina	1/24/14
4	at Ole Miss	3/5/19
5	VANDERBILT	1/5/21
5	vs. Michigan State	11/5/19
5	GEORGIA	2/3/15
5	ALABAMA	1/31/15
5	MISSISSIPPI STATE	2/15/11
5	GEORGIA	1/29/11

#### MOST DEFENSIVE REPOLINDS

MIOSID	ELENSIAE VEDOO	בטאוי
Rebs.	Opponent	Date
42	EASTERN KENTUCKY	11/8/19
39	vs. Arizona State	11/28/16
39	ROBERT MORRIS	11/17/13
39	EASTERN MICHIGAN	1/2/13
38	TROY	11/20/17
38	vs. Hampton	3/19/15
38	EASTERN KENTUCKY	12/7/14
38	vs. Cleveland State	11/24/09
37	at Texas A&M	1/10/15
37	LOUISVILLE	12/31/11
37	ARKANSAS	1/23/10

#### **FEWEST DEFENSIVE REBOUNDS**

lebs.	Opponent	Date
	at Tennessee	2/16/13
3	NORTH CAROLINA	12/13/14
.5	vs. Baylor	12/6/13
.5	at Alabama	1/18/11
6	FLORIDA	2/27/21
6	at Florida	3/7/20
6	TENNESSEE	3/3/20
6	vs. Ohio State	12/21/19
6	UTAH	12/15/18
6	vs. Wisconsin	4/4/15
6	ALABAMA	1/31/15
6	TEXAS A&M	1/12/13
6	at Auburn	1/11/12
6	vs. UConn	11/24/10

#### **MOST ASSISTS**

Assts.	Opponent	Date
33	vs. Arizona State	11/28/16
30	HARTFORD	12/29/09
28	LIU BROOKLYN	11/23/12
28	vs. UNC Asheville	11/30/09
25	CLEVELAND STATE	11/23/16
25	AUBURN	2/21/15
25	vs. UCLA	12/20/14
24	vs. North Carolina	12/22/18
24	at Ole Miss	12/29/16
24	UT MARTIN	11/25/16
24	BOSTON	11/21/14
24	MARIST	11/11/11
24	vs. East Tennessee State	3/18/10

#### **FEWEST ASSISTS**

LVVLJI	7331313	
ssts.	Opponent	Date
	RICHMOND	11/29/20
	LSU	2/22/14
	at Arkansas	3/2/13
	at Louisville	12/26/20
	EVANSVILLE	11/12/19
	vs. Kansas State	3/22/18
	at Florida	3/3/18
i	vs. Vanderbilt	3/15/13
i	VANDERBILT	3/1/11

#### **MOST TURNOVERS**

TOs.	Opponent	Date
24	MOREHEAD STATE	11/13/09
23	SAM HOUSTON STATE	11/19/09
22	EAST TENNESSEE STATE	11/17/17
21	vs. Georgia Tech	12/6/20
21	RICHMOND	11/29/20
21	LOUISVILLE	12/31/11
21	vs. Old Dominion	11/20/11
21	NORTH CAROLINA	12/5/09
20	at Texas Tech	1/25/20
20	EASTERN MICHIGAN	11/27/13
20	ALBANY	11/13/15
20	vs. Cleveland State	11/24/09

#### **FEWEST TURNOVERS**

Os.	Opponent	Date
	VANDERBILT	1/5/21
	at Georgia	3/3/15
	at South Carolina	2/4/12
	ALABAMA	2/23/16
	COLUMBIA	12/10/14
	vs. Wisconsin	4/5/14
	PORTLAND	11/26/11
	vs. Mississippi State	3/11/21
	vs. Georgia	3/9/18
	vs. Georgia	3/12/16
	at Vanderbilt	2/27/16
	ALABAMA	1/31/15

#### **MOST BLOCKS**

Blks.	Opponent	Date
18	ST. JOHN'S	12/1/11
15	vs. Stony Brook	3/17/16



# **TEAM GAME RECORDS CAL ERA**

14	at Georgia	3/3/10
13	vs. LAMAR	11/24/19
13	vs. UCLA	12/20/14
13	at Ole Miss	1/29/13
13	ARKANSAS	1/17/12
13	vs. Kansas	11/15/11
13	MARIST	11/11/11

#### **FEWEST BLOCKS**

Blks.	Opponent	Date
0	at Florida	3/7/20
1	vs. Georgia Tech	12/6/20
1	vs. Wofford	3/23/19
1	vs. Abilene Christian	3/21/19
1	LSU	2/12/19
1	SOUTH CAROLINA	2/5/19
1	at Alabama	1/5/19
1	vs. Georgia	3/9/18
1	at Vanderbilt	1/10/17
1	vs. Alabama	3/11/16
1	at LSU	1/5/16
1	WRIGHT STATE	11/20/15
1	ALABAMA	1/31/15
1	at Missouri	1/29/15
1	vs. Wisconsin	4/5/14
1	at Florida	3/8/14

#### MOST STEALS

Stls.	Opponent	Date
15	LAFAYETTE	11/16/12
13	OLE MISS	1/2/16
13	vs. UConn	12/9/09
12	vs. North Carolina	12/22/18
12	NORTH DAKOTA	11/14/18
12	STEPHEN F. AUSTIN	11/11/16
12	BOSTON	11/24/15
12	NORTH CAROLINA	12/13/14
12	PROVIDENCE	11/30/14
12	LIPSCOMB	12/15/12
12	PORTLAND	11/26/11
12	vs. Cornell	3/25/10
12	GEORGIA	1/9/10
12	vs. UNC Asheville	11/30/09

#### **FEWEST STEALS**

Stls.	Opponent	Date
0	at Auburn	2/1/20
0	vs. Baylor	12/6/13
1	ARKANSAS	2/9/21
1	vs. Duke	11/7/18
1	at West Virginia	1/27/18
1	vs. Michigan State	11/12/13
1	at Robert Morris	3/19/13
1	vs. West Virginia	3/19/11
1	FLORIDA	2/26/11

#### **MOST PERSONAL FOULS**

Opponent	Date
at Kansas	1/30/16
at South Carolina	1/16/18
at Arkansas	1/14/14
at North Carolina	12/14/13
vs. North Carolina	12/19/20
at Auburn	2/1/20
at Missouri	2/3/18
at South Carolina	3/1/14
VANDERBILT	1/30/10
	at Kansas at South Carolina at Arkansas at North Carolina vs. North Carolina at Auburn at Missouri at South Carolina

#### **FEWEST PERSONAL FOULS**

Fls.	Opponent	Date
7	HARTFORD	12/29/09
8	MONTANA STATE	11/23/14
8	LAFAYETTE	11/16/12
8	vs. Florida	3/10/12
8	vs. Princeton	3/17/11
8	WINTHROP	12/22/10
8	DREXEL	12/21/09
8	vs. UNC Asheville	11/30/09

#### **HIGHEST FIELD-GOAL %**

Pct.	Opponent	Date
.677	LIU BROOKLYN	11/23/12
.667	UIC	11/26/17
.647	AUBURN	2/21/15
.645	LAFAYETTE	11/16/12
.643	vs. Alabama	3/10/18
.643	vs. Providence	12/1/13
.614	SOUTH CAROLINA	2/5/13
.613	MARIST	11/11/11
.603	vs. Wake Forest	3/20/10
.603	HARTFORD	12/29/09

#### **LOWEST FIELD-GOAL %**

Pct.	Opponent	Date
.269	at South Carolina	3/1/14
.281	at Texas A&M	1/10/15
.296	BAYLOR	12/1/12
.298	LOUISVILLE	12/31/11
.309	at Auburn	2/12/14
.313	at Missouri	2/3/18
.315	GEORGIA	12/31/17
.318	at Tennessee	3/2/19
.327	ALABAMA	3/4/14
.339	vs. UConn	4/2/11

#### **HIGHEST FREE-THROW %**

Pct.	Opponent	Date
1.000	FLORIDA	2/22/20
1.000	FLORIDA	2/7/12
1.000	AUSTIN PEAY	12/19/09
.960	at Vanderbilt	2/17/22
.958	TENNESSEE	1/18/14
.955	at Florida	2/7/15
.946	vs. Indiana	3/23/12
.923	at Florida	1/9/21
.923	at Mississippi State	2/25/15
.913	TEXAS A&M	1/8/19
min 10 a	ttempts	

#### **LOWEST FREE-THROW %**

Pct.	Opponent	Date
.200	EAST TENNESSEE STATE	11/17/17
.333	vs. UConn	4/2/11
.391	EAST TENNESSEE STATE	11/12/10
.412	vs. Wake Forest	3/20/10
.435	at Vanderbilt	2/27/16
.471	at Texas A&M	2/10/18
.471	PROVIDENCE	11/30/14
.478	at Louisville	12/29/12
min 10 atte	mpts	

#### HIGHEST 3-POINT %

PCT.	Opponent	Date
.700	at Florida	3/1/16
.692	DREXEL	12/21/09
.667	vs. Alabama	3/10/18
.667	AUSTIN PEAY	12/19/09
.636	vs. Michigan	3/30/14
.625	MISSOURI	2/24/18
.625	BOSTON	11/30/10
.615	at Florida	3/7/20
.600	ALABAMA	1/11/20
.600	FLORIDA	2/6/16
.600	FLORIDA	2/7/12
min 10 a	attempts	

#### **LOWEST 3-POINT %**

PCT.	Opponent	Date
.000	RICHMOND	11/29/20
.000	vs. Davidson	3/15/18
.077	at Georgia	1/20/21
.077	vs. Alabama	3/12/10
.083	UTAH VALLEY	11/18/19
.083	TEXAS	12/5/14
.091	OLE MISS	2/15/20
.091	at South Carolina	1/16/18
.091	at Tennessee	2/27/10
.100	MISSISSIPPI STATE	2/4/20

100	at Missouri	2/3/18	+22 (70-48)	at Alabama	1/17/15
100	TENNESSEE	1/31/12	+22 (75-53)	at Auburn	1/19/13
min 10 d	attempts		+20 (69-49)	at Georgia	1/15/19

#### **HIGHEST REBOUND MARGIN**

Margin	Opponent	Date
+31	NJIT	11/14/15
+30	NORTH DAKOTA	11/14/18
+30	GRAND CANYON	11/14/14
+29	EASTERN KENTUCKY	11/8/19
+29	SOUTHERN ILLINOIS	11/9/18
+28	NORTHERN KENTUCKY	11/10/13
+27	vs. Abilene Christian	3/21/19
+27	vs. Little Rock	1/3/12
+26	vs. Arizona State	11/28/16
+26	LOUISVILLE	12/31/11

#### **LOWEST REBOUND MARGIN**

Margin	Opponent	Date
-25	at Florida	2/4/1 7
-18	at Tennessee	2/16/13
-16	vs. Baylor	12/6/13
-16	vs. Maryland	11/9/12
-15	TENNESSEE	1/18/14
-14	at Ole Miss	3/2/21
-14	at Auburn	2/1/20
-14	at LSU	1/5/16
-13	VANDERBILT	1/5/21

#### **VICTORY MARGIN**

Margin (Score)	Opponent	Date
+58 (86-28)	MONTANA STATE	11/13/14
+52 (101-49)	LAFAYETTE	11/16/12
+50 (108-58)	MARIST	11/11/11
+49 (86-37)	MISSOURI	1/13/15
+48 (92-44)	UT ARLINGTON	11/25/14
+48 (88-40)	RADFORD	11/23/11
+46 (90-44)	MONMOUTH	11/28/18
+46 (115-69)	vs. Arizona State	11/28/16
+44 (88-44)	DREXEL	12/21/09
+43 (104-61)	HARTFORD	12/29/09

#### **VICTORY MARGIN IN RUPP ARENA**

Margin (Score)	Opponent	Date
+58 (86-28)	MONTANA STATE	11/13/14
+52 (101-49)	LAFAYETTE	11/16/12
+50 (108-58)	MARIST	11/11/11
+49 (86-37)	MISSOURI	1/13/15
+48 (92-44)	UT ARLINGTON	11/25/14
+48 (88-40)	RADFORD	11/23/11
+46 (90-44)	MONMOUTH	11/28/18
+44 (88-44)	DREXEL	12/21/09
+43 (104-61)	HARTFORD	12/29/09
+42 (91-49)	EASTERN KENTUCKY	11/8/19
+42 (100-58)	TEXAS A&M	1/3/17

#### **VICTORY MARGIN IN SEC PLAY**

Margin (Score)	Opponent	Date
+49 (86-37)	MISSOURI	1/13/15
+42 (100-58)	TEXAS A&M	1/3/17
+38 (82-44)	LSU	1/15/11
+35 (87-52)	at Vanderbilt	1/29/19
+35 (110-75)	AUBURN	2/21/15
+34 (82-48)	GEORGIA	2/9/16
+34 (88-54)	MISSOURI	1/27/16
+34 (77-43)	SOUTH CAROLINA	2/14/15
+34 (86-52)	at South Carolina	2/4/12
+31 (90-59)	SOUTH CAROLINA	2/19/11
+31 (101-70)	ARKANSAS	1/23/10

#### **VICTORY MARGIN ON THE ROAD**

Margin (Score)	Opponent	Date
+35 (87-52)	at Vanderbilt	1/29/19
+34 (86-52)	at South Carolina	2/4/12
+31 (79-48)	at Portland	11/19/10
+27 (89-62)	at South Carolina	2/13/16
+26 (81-55)	at LSU	2/6/10
+24 (74-50)	at LSU	1/28/12
+23 (99-76)	at Ole Miss	12/29/16

### VICTORY MARGIN AT NEUTRAL SITE

Margin (Score)	Opponent	Date
+46 (115-69)	vs. Arizona State	11/28/16
+39 (78-39)	vs. West Virginia	3/26/15
+39 (83-44)	vs. UCLA	12/20/14
+38 (85-47)	vs. Penn State	11/19/11
+35 (79-44)	vs. Abilene Christia	n 3/21/19
+32 (72-40)	vs. Kansas	11/18/14
+30 (90-60)	vs. Wake Forest	3/20/10
+29 (100-71)	vs. East Tennessee Sta	ate 3/18/10
+29 (74-45)	vs. Tennessee	3/13/10
+28 (85-57)	vs. Stony Brook	3/17/16
+26 (85-59)	vs. Alabama	3/11/16

### VICTORY MARGIN ON THE ROAD IN THE SEC

Margin (Score)	Opponent	Date
+35 (87-52)	at Vanderbilt	1/29/19
+34 (86-52)	at South Carolina	2/4/12
+27 (89-62)	at South Carolina	2/13/16
+26 (81-55)	at LSU	2/6/10
+24 (74-50)	at LSU	1/28/12
+23 )99-76)	at Ole Miss	12/29/16
+22 (70-48)	at Alabama	1/17/15
+22 (75-53)	at Auburn	1/19/13
+20 (69-49)	at Georgia	1/15/19
+18 (76-58)	at Florida	1/9/21
+18 (74-56)	at Mississippi State	2/25/15
+18 (66-48)	at Tennessee	2/17/15

### VICTORY MARGIN IN RUPP ARENA IN THE SEC

Margin (Score)	Opponent	Date		
+49 (86-37)	MISSOURI	1/13/15		
+42 (100-58)	TEXAS A&M	1/3/17		
+38 (82-44)	LSU	1/15/11		
+35 (110-75)	AUBURN	2/21/15		
+34 (82-48)	GEORGIA	2/9/16		
+34 (88-54)	MISSOURI	1/27/16		
+34 (77-43)	SOUTH CAROLINA	2/14/15		
+31 (90-59)	SOUTH CAROLINA	2/19/11		
+31 (101-70)	ARKANSAS	1/23/10		
+30 (85-55)	MISSISSIPPI STATE	2/27/13		
+30 (79-49)	GEORGIA	3/1/12		

### VICTORY MARGIN IN THE SEC TOURNAMENT

Margin (Score)	Opponent	Date
+29 (74-45)	vs. Tennessee	3/13/10
+26 (85-59)	vs. Alabama	3/11/16
+24 (91-67)	vs. Auburn	3/14/15
+23 (86-63)	vs. Alabama	3/10/18
+18 (73-55)	vs. Alabama	3/15/19
+18 (85-67)	vs. LSU	3/14/14
+17 (82-65)	vs. Arkansas	3/12/17
+16 (70-54)	vs. Florida	3/13/11
+15 (78-63)	vs. Arkansas	3/15/15
+15 (64-49)	vs. Florida	3/13/15

### VICTORY MARGIN IN THE NCAA TOURNAMENT

Margin (Score)	Opponent	Date
+39 (78-39)	vs. West Virginia	3/26/15
+35 (79-44)	vs. Abilene Christian	3/21/19
+30 (90-60)	vs. Wake Forest	3/20/10
+29 (100-71)	vs. East Tennessee State	3/18/10
+28 (85-57)	vs. Stony Brook	3/17/16
+23 (79-56)	vs. Hampton	3/19/15
+20 (95-75)	vs. Buffalo	3/17/18
+17 (62-45)	vs. Cornell	3/25/10
+16 (87-71)	vs. Iowa State	3/17/12
+15 (81-66)	VS. Western Kentucky	3/15/12
+13 (64-51)	vs. Cincinnati	3/21/15



# **TEAM GAME RECORDS CAL ERA**

#### **LOSS MARGIN**

Margin (Score)	Opponent	Date
-34 (118-84)	vs. Duke	11/6/18
-30 (85-55)	at Tennessee	2/16/13
-22 (88-66)	at Florida	2/4/17
-20 (85-65)	ALABAMA	1/26/21
-19 (71-52)	at Tennessee	3/2/19
-19 (84-65)	at Florida	3/18/14
-18 (85-67)	at LSU	1/5/16
-17 (79-62)	vs. Georgia Tech	12/6/20
-17 (84-67)	vs. UConn	11/24/17
-17 (69-52)	at Florida	2/12/13

#### LOSS MARGIN IN RUPP ARENA

Margin (Score)	Opponent	Date
-20 (85-65)	ALABAMA	1/26/21
-12 (76-64)	RICHMOND	11/29/20
-12 (83-71)	TEXAS A&M	1/12/13
-11 (82-71)	TENNESSEE	2/6/21
-10 (69-59)	FLORIDA	2/15/14
-9 (64-55)	BAYLOR	12/1/13
-8 (81-73)	TENNESSEE	3/7/20
-6 (79-73)	KANSAS	1/28/17
-5 (97-92)	UCLA	12/3/16
-4 (71-67)	FLORIDA	2/27/21

#### LOSS MARGIN IN SEC PLAY

Margin (Score)	Opponent	Date
-30 (85-55)	at Tennessee	2/16/13
-22 (88-66)	at Florida	2/4/17
-20 (85-65)	ALABAMA	1/26/21
-19 (71-52)	at Tennessee	3/2/19
-19 (84-65)	at Florida	3/18/14
-18 (85-67)	at LSU	1/5/16
-17 (69-52)	at Florida	2/12/13
-13 (80-67)	at Florida	3/3/18
-13 (73-60)	at Arkansas	3/2/13
-12 (74-62)	at Vanderbilt	2/27/16
-12 (83-71)	TEXAS A&M	1/12/13

#### LOSS MARGIN ON THE ROAD

Margin (Score)	Opponent	Date
-30 (85-55)	at Tennessee	2/16/13
-22 (88-66)	at Florida	2/4/17
-19 (71-52)	at Tennessee	3/2/19
-19 (84-65)	at Florida	3/18/14
-18 (85-67)	at LSU	1/5/16
-17 (69-52)	at Florida	2/12/13
-14 (64-50)	at Notre Dame	11/29/12
-13 (80-67)	at Florida	3/3/18
-13 (73-60)	at Arkansas	3/2/13
-12 (74-62)	at Vanderbilt	2/27/16

#### LOSS MARGIN AT NEUTRAL SITE

2000 111/1110111 /11 1120 111/12 0112		
Margin (Score)	Opponent	Date
-34 (118-84)	vs. Duke	11/6/18
-17 (79-62)	vs. Georgia Tech	12/6/20
-17 (84-67)	vs. UConn	11/24/17
-16 (64-48)	vs. Vanderbilt	3/15/13
-12 (75-63)	vs. North Carolina	12/19/20
-8 (83-75)	vs. UCLA	12/23/17
-7 (74-67)	vs. Ohio State	12/19/15
-7 (71-64)	vs. Wisconsin	4/4/15
-7 (75-68)	vs. Duke	11/13/12
-7 (71-64)	vs. Vanderbilt	3/11/12
-7 (73-66)	vs. West Virginia	3/27/10

### LOSS MARGIN ON THE ROAD IN THE SEC

Margin (Score)	Opponent	Date
-22 (88-66)	at Florida	2/4/17
-19 (71-52)	at Tennessee	3/2/19
-19 (84-65)	at Florida	3/18/14
-18 (85-67)	at LSU	1/5/16
-17 (69-52)	at Florida	2/12/13
-13 (80-67)	at Florida	3/3/18
-13 (73-60)	at Arkansas	3/2/13
-12 (74-62)	at Vanderbilt	2/27/16
-11 (70-59)	at Alabama	1/26/21

11 (76-65)	at Tennessee	1/6/18
11 (85-74)	at Texas A&M	2/10/18

### LOSS MARGIN IN RUPP ARENA IN THE SEC

Margin (Score)	Opponent	Date
-20 (85-65)	ALABAMA	1/26/21
-12 (83-71)	TEXAS A&M	1/12/13
-11 (82-71)	TENNESSEE	2/6/21
-10 (69-59)	FLORIDA	2/15/14
-8 (81-73)	TENNESSEE	3/7/20
-4 (71-67)	FLORIDA	2/27/21
-4 (71-67)	ARKANSAS	2/27/14
-2 (73-71)	LSU	2/12/19
-2 (61-59)	TENNESSEE	2/6/18
-2 (66-64)	FLORIDA	1/20/18

### LOSS MARGIN IN THE SEC

#### TOURNAMENT

Margin (Score)	Opponent	Date
-16 (64-48)	vs. Vanderbilt	3/15/13
-7 (71-64)	vs. Vanderbilt	3/11/12
-4 (82-78)	vs. Tennessee	3/16/19
-1 (74-73)	vs. Mississippi State	3/11/21
-1 (61-60)	vs. Florida	3/16/14

### LOSS MARGIN IN THE NCAA TOURNAMENT

Margin (Score)	Opponent	Date
-7 (71-64)	vs. Wisconsin	4/4/15
-7 (73-66)	vs. West Virginia	3/27/10
-6 (77-71)	vs. Auburn	3/31/19
-6 (73-67)	vs. Indiana	3/19/16
-6 (60-54)	vs. UConn	3/7/2014
-3 (61-58)	vs. Kansas State	3/22/18
-3 (65-62)	vs. North Carolina	3/26/17
-1 (56-55)	vs. UConn	4/2/11



# KENTUCKY X



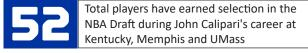








#### Players on a 2020-21 NBA opening-day roster, five more than the next-closest school (Duke)



Players during Calipari's 10 seasons at UK have been selected in the NBA Draft, the most of any coach in that time period

First-round selections during Calipari's tenure at Kentucky, including 21 lottery

Wildcats have been selected No. 1 overall in the Calipari era at UK (John Wall, Anthony Davis and Karl-Anthony Towns)

Billion dollars Calipari's all-time players have earned in NBA contracts alone, including nearly \$2.6 billion at Kentucky

### **BUILT DIFFER**

**DEMARCUS COUSINS** 



















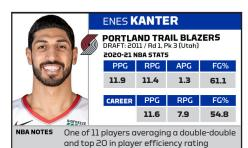




# KENTUCKY X SINBA



39.1











**KEVIN KNOX** 



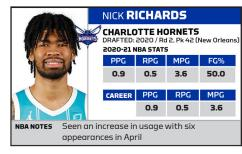






















### JACOB **TOPPIN**

### Sophomore | Forward | 6-9 | 194 lbs | Brooklyn, N.Y. | Rhode Island





### @Jtoppin0

### @ @jtoppin 0

5050	D-21 Season/Career Highs*
Points	
Season	16, at Vanderbilt (2/17/21)
Career	16, at Vanderbilt (2/17/21)
Rebounds	
Season	7, AUBURN (2/13/21)
Career	8, RICHMOND (1/5/20)
Field Goal	s
Season	5, 2x, last at Vanderbilt (2/17/21)
Career	5, 4x, last at Vanderbilt (2/17/21)
Field Goal	s Attempted
Season	9, at Vanderbilt (2/17/21)
Career	11, vs. LSU (11/24/19)
3-Point Fie	eld Goals
Season	2, ARKANSAS (2/9/21)
Career	3, ALABAMA (11/15/19)
3-Point Fie	eld Goals Attempted
Season	2, 4x, last FLORIDA (2/27/21)
Career	4, 3x, last at Fordham (2/26/20)
Free Throv	ws
Season	6, FLORIDA (2/27/21)
Career	6, FLORIDA (2/27/21)
	A

- Free Throws Attempted Season 8, FLORIDA (2/27/21) 8, FLORIDA (2/27/21) Career Assists 2, 3x, last SOUTH CAROLINA (3/6/21) Season
- Career 3, at Fordham (2/26/20) Steals 3, at Ole Miss (3/2/21) Season
- 3, at Ole Miss (3/2/21) Career **Blocked Shots**

Season 1, 6x, last SOUTH CAROLINA (3/6/21) 1, 18x, last SOUTH CAROLINA (3/6/21) Career

Minutes Played

30, at Ole Miss (3/2/21) Season 32, at Fordham (2/26/20) Career

MISCELLANEOUS	2020-21	CAREER*
Dunks	9	23
Double-Figure		
Scoring Games	4	9
Double-Figure		
Rebounding Games	0	0
Games With		
Double-Double	0	0
Games Led UK		
in Scoring	0	0
Games Led UK		
in Rebounding	2	2
Games Led UK		
in Assists	0	2
Games Led UK		
in Steals	1	1
Games Led UK		
in Blocks	2	5
Games With		
3+ Assists	0	1
Games With		
3+ Blocks	0	0
Games With		
3+ Steals	1	1
Games With		
3+ Three-Pointers	0	1
*includes Rhode Island	l statistics	

- Originally planning to redshirt for the 2020-21 season but was granted immediate eligibility, became a key contributor off the bench
- Made a greater impact as the season progressed and averaged 7.7 points and 4.4 rebounds in 23.0 minutes per game over the final seven regular-season games
- Recorded a career-high 16 points at Vanderbilt with a season-high seven boards vs. Auburn
- Had 11 points in 21 minutes at home vs. Florida
- Solid three-game stretch (Dec. 26 Jan. 5) vs. Louisville, Mississippi State and Vanderbilt, where he averaged 7.3 points and 5.3 rebounds over those three games
- Three of his four double-figure scoring games were on the road, at Louisville, Auburn and Vanderbilt
- Transferred from Rhode Island
- Top vertical on the team with at 42.5 inches
- Immediate contributor as a freshman with Rhode Island, helping the team to a 21-9 record and 13-5 mark in the Atlantic 10
  - Appeared in all 30 games as a freshman
  - Averaged 5.1 points and 3.9 rebounds per game
  - Scored in double figures five times and made 13 3-pointers
  - · Started and scored nine points, grabbed six rebounds, had three assists and hit the game-winning free throws with 6.6 seconds left in a 76-75 win at Fordham
  - Made his first career start and posted nine points, four rebounds against Davidson
  - · Scored 12 points with eight rebounds against Richmond
- Averaged 15.6 points and 8.8 rebounds for Woodstock Academy his senior season
- Unranked prospect who received his first offer six months before signing a national letter of intent

KE	NT

#### **BIO BLAST**

Birthday: May 8

Parents: Roni and Obadiah Toppin

Major: Undeclared/exploratory studies in agriculture

Secret talent ...

Can play the piano

Did vou know ... His favorite food is Italian

Need to know ...

Younger brother of 2020 National Player of the Year, Obi Toppin

#### **Game-By-Game Statistics** Min Off-Def-Tot PF то Opponent Date FG-A Pct. 3FG-A Pct. FT-A Pct. Blk **MOREHEAD STATE** 11/25/20 9 1-4 .250 0-0 .000 0-0 .000 0-2-2 0 1 RICHMOND 11/29/20 2 0-0 .000 0-0 .000 0-0 .000 0-1-1 0 0 1 0 0 0 vs. Kansas 12/1/20 11 2-4 .500 0-1 .000 2-3 .667 2-1-3 2 0 1 0 0 vs. Georgia Tech 12/6/20 11 1-1 1.000 0-0 .000 0-0 0-1-1 0 0 0 0 NOTRE DAME 12/12/20 18 1-5 .200 0-2 .000 0-0 .000 1-2-3 2 1 0 0 0 vs. North Carolina 12/19/20 19 1-6 .167 0-0 .000 2-2 1.000 1-1-2 0 0 1 0 1 Δ at Louisville 10 12/26/20 25 5-7 .714 0-0 .000 0-1 .000 1-5-6 0 0 0 0 0 at Mississippi State 1/2/21 11 3-7 .429 0-0 .000 0-0 .000 2-2-4 1 0 0 0 0 6 VANDERBILT 1/5/21 24 3-4 .750 0-0 .000 0-0 .000 1-5-6 0 0 0 at Florida 1/9/21 8 2-4 .500 0-0 .000 0-0 .000 0-1-1 2 0 0 0 Δ 1 ALABAMA 1/12/21 25 2-6 333 0-1 000 1-2 500 1-5-6 3 1 5 at Auburn .750 0-0 3-3-6 2 1/16/21 22 3-4 .000 4-4 1.000 0 3 0 1 10 at Georgia 1/20/21 14 0-1 .000 0-0 .000 4-4 1.000 1-0-1 0 1 0 1/23/21 LSU 9 3-4 .750 0-1 .000 0-0 .000 0-2-2 0 2 1 0 0 6 at Alabama 1/26/21 21 0-1 .000 0-0 .000 0-0 .000 0-5-5 1 0 1 0 1 0 DNP - Illness at Missouri 2/3/21 TENNESSEE 2/6/21 15 1-3 .333 0-0 .000 1-2 .500 0-3-3 1 0 3 1 1 1 ARKANSAS 2/9/21 22 3-5 .600 2-2 1.000 1-2 500 1-5-6 2 0 0 1 1 2-5 **AUBURN** 18 0 0 0 5 2/13/21 .400 0-0 .000 1-2 .500 1-6-7 2 1 at Vanderbilt 2/17/21 23 5-9 556 1-2 500 5-5 1.000 2-2-4 1 2 n 1 Ω 16 at Tennessee 2/20/21 24 2-5 .4000-0 .000 2-2 1.000 0-4-4 1 0 2 6 FLORIDA 2/27/21 21 2-6 .333 .500 6-8 .750 1-2-3 0 0 0 11 1-2 1 1 at Ole Miss 3/2/21 30 1-3 .333 0-1 .000 3-4 .750 2-3-5 3 1 0 0 3 5 SOUTH CAROLINA 3/6/21 23 1-4 .250 0-1 .000 0-0 .000 1-1-2 2 2 2 0 2 vs. Mississippi State 3/11/21 0-0 7 0-1 .000 .000 0-0 .000 1-1-2 1 1 0 0

Career Statistics																
Year	GP-GS	Min-Avg	FG-FGA	Pct	3FG-FGA	Pct	FT-FTA	Pct	Off-Def-Tot-Avg	PF-FO	Ast	то	Blk	Stl	Pts	Avg
2019-20	30-3	556-18.5	55-129	.426	13-53	.245	29-45	.644	42-75-117-3.9	63-0	15	17	12	11	152	5.1
2020-21	24-2	412-17.2	44-99	.444	4-13	.308	32-41	.780	22-63-85-3.5	26-0	16	20	6	11	124	5.2
TOTAL	54-5	968-17.9	99-228	.434	17-66	.258	61-86	.709	64-138-202-3.7	89-0	31	37	18	22	276	5.1

### **DEVIN ASKEW**

### Freshman | Guard | 6-3 | 198 lbs | Sacramento, Calif. | Mater Dei

SOUTH CAROLINA

vs. Mississippi State 3/11/21

3/6/21





### @babydev5

### @ @babydev

#### 2020-21 Season/Career Highs Points Season 14. TENNESSEE (2/6/21) 14, TENNESSEE (2/6/21) Career Rebounds 5. 3x. last AUBURN (2/13/21) Season 5, 3x, last AUBURN (2/13/21) Career Field Goals 5, 3x, last TENNESSEE (2/6/21) Season 5. 3x. last TENNESSEE (2/6/21) Career Field Goals Attempted 12, VANDERBILT (1/5/21) Season 12, VANDERBILT (1/5/21) Career 3-Point Field Goals 2, 2x, last ARKANSAS (2/9/21) Season Career 2, 2x, last ARKANSAS (2/9/21) 3-Point Field Goals Attempted

Career 5, 5x, last at Vanderbilt (2/17/21) Free Throws 6. 2x. last at Vanderbilt (2/17/21) Season

5. 5x. last at Vanderbilt (2/17/21)

Season

- 6, 2x, last at Vanderbilt (2/17/21) Career Free Throws Attempted
- Season 8, vs. North Carolina (12/19/20) Career 8, vs. North Carolina (12/19/20) Assists
- 7, at Mississippi State (1/2/21) Season Career 7, at Mississippi State (1/2/21) Steals
- 3. 2x. last at Vanderbilt (2/17/21) Season 3, 2x, last at Vanderbilt (2/17/21) Career **Blocked Shots**
- Season 1, 7x, last SOUTH CAROLINA (3/6/21) 1, 7x, last SOUTH CAROLINA (3/6/21) Career
- Minutes Played 43, at Mississippi State (1/2/21) 43, at Mississippi State (1/2/21) Career

MISCELLANEOUS	2020-21	CAREER	
Dunks	0	0	
Double-Figure			
Scoring Games	7	7	
Double-Figure			
Rebounding Games	0	0	
Games With			
Double-Double	0	0	
Games Led UK			
in Scoring	0	0	
Games Led UK			
in Rebounding	0	0	
Games Led UK			
in Assists	16	16	
Games Led UK			
in Steals	6	6	
Games Led UK			
in Blocks	2	2	
Games With			
3+ Assists	16	16	
Games With			
3+ Blocks	0	0	
Games With			
3+ Steals	2	2	
Games With			
3+ Three-Pointers	0	0	

- Entered the transfer portal after the season
- Second on the team with 73 assists and led UK in dimes in a team-high 16 games
- Scored nine or more points in four straight games from Feb. 6 to Feb. 17
  - 11 points, six assists (one off his career high) with two 3-pointers vs. Arkansas
  - Best all-around game as a Wildcat vs. Tennessee at home with a career-high 14 points on 5-of-7 shooting, four assists and two steals
- Three or more assists in 15 of 17 games from Dec 19 to Feb. 27
- Responded admirably to early adversity with a solid six-game run, averaging 10.3 points, 3.5 assists, 2.8 rebounds and 1.7 steals per game from Dec. 19 to Jan. 12
  - 12 points to go along with a team-high three assists and four boards against UNC
  - Dished out a career-high seven assists to go along with 11 points (5-of-10 shooting) at Mississippi State
  - Had 11 points, three assists and a career-best three swipes against Vanderbilt
  - "He's never stopped working," assistant coach Bruiser Flint said of the run. "He's one of the hardest workers I've ever been around as a coach, period"
- Five-star prospect by ESPN and tabbed the No. 26 overall player in the 2020 class by ESPN and the consensus No. 1 point guard in the 2021 class prior to reclassifying
- Averaged 16.7 points, 6.3 assists and 4.9 rebounds in his senior season at Mater Dei High School
- Named to the Jordan Brand Classic roster
- Tabbed California Interscholastic Federation First Team as a senior and the Trinity League Player of the Year
- Led his team as a sophomore to the CIF Open Division Southern California Regional
- Directed his team to the Peach Jam finals in the summer of 2019 and averaged 11.6 points, 5.1 assists and 4.8 rebounds per game while shooting 41.4% from 3 in the Nike Elite Youth Basketball League



#### **BIO BLAST**

Birthday: July 26

Parents: Katie and Brian Askew

Major: Finance

Superstition ...

Plays with a \$5 bill in his left sock

Did vou know ...

His father played soccer at Fresno State and professionally

Good works ...

Participated in Anaheim Stadium Buddy Walks, helped serve food to the homeless in Santa Ana and assisted in coaching youth basketball

#### Off-Def-Tot PF Min FG-A Pct. Pct TO Blk Stl **MOREHEAD STATE** 11/25/20 27 5-9 .556 2-3 .667 0-0 .000 0-3-3 Δ 4 0 0 12 RICHMOND 11/29/20 36 0-3 .000 0-2 .000 2-2 1.000 0-3-3 1 2 3 0 0 2 24 0-2 4 0 12/1/20 1-5 .200 .000 5-6 .833 1-1-2 3 1 1 vs. Kansas vs. Georgia Tech 12/6/20 27 1-2 .500 1-1 1.000 0-0 .000 0-1-1 2 0 3 1 1 1 NOTRE DAME 12/12/20 22 1-2 .500 1-2 0-0 .000 0-2-2 1 0 0 0 3 vs. North Carolina 12/19/20 26 3-6 .500 0-1 .000 6-8 .750 1-3-4 2 3 2 1 1 12 2 at Louisville 12/26/20 36 3-9 .333 1-5 .200 0-0 .000 0 - 3 - 33 1 0 at Mississippi State 1/2/21 43 5-10 .500 1-3 .333 0-0 2-2-4 3 0 2 11 .000 VANDERBILT 1/5/21 23 4-12 .333 1-2 .500 2-3 0-0-0 3 3 0 1 3 11 at Florida 1/9/21 31 2-5 400 1-1 1.000 4-4 1.000 0-3-3 3 3 3 1 1 9 ALABAMA 1/12/21 35 4-9 .444 1-5 .200 3-3 1.000 1-2-3 2 2 3 0 1 12 1/16/21 30 .000 2 0 0 5 at Auburn 2-6 .333 0-2 .500 0-3-3 1 3 1-2 1/20/21 30 0-6 .000 0-1 .000 3-5 .600 2-3-5 2 4 5 2 3 at Georgia 1 0 1/23/21 33 0-5 .000 0-5 .000 0-1 .000 0-3-3 2 4 0 0 at Alabama 1/26/21 24 0-2 .000 0-0 000 2-2 1.000 0-1-1 4 2 1 0 1 2 at Missouri 2/3/21 31 2-8 .250 0-1 .000 3-5 .600 0-3-3 2 1 0 TENNESSEE 2 2/6/21 33 5-7 .714 1-2 .500 3-3 1.000 0-5-5 4 0 2 14 ARKANSAS 2/9/21 25 3-8 .375 2-5 .400 .750 0-1-1 11 **AUBURN** 2/13/21 33 3-8 .375 1-1 1.000 2-2 1.000 1-4-5 4 2 1 9 at Vanderbilt 2/17/21 34 1-6 .167 1-5 .200 6-6 1.000 0-2-2 1 3 Δ 0 3 31 3-4 .750 1-1 1.000 0-0 .000 0-1-1 4 0 at Tennessee 2/20/21 4 1 0 30 0 **FLORIDA** 2/27/21 0-5 .000 0-3 .000 1-2 .500 1-1-2 4 3 3 1 at Ole Miss 3/2/21 18 0-1 .000 0-1 .000 0-0 .000 0-1-1 0 0 0 0 0

1.000

.000

0-3-3

0-1-1

2

0 1

2

0 0 0 0 0

6

**Game-By-Game Statistics** 

Career Statistics																
Year	GP-GS	Min-Avg	FG-FGA	Pct	3FG-FGA	Pct	FT-FTA	Pct	Off-Def-Tot-Avg	PF-FO	Ast	то	Blk	Stl	Pts	Avg
2020-21	25-20	722-28.9	49-142	.345	15-54	.278	50-62	.806	9-55-64-2.6	46-0	73	50	7	23	163	6.5
TOTAL	25-20	722-28.9	49-142	.345	15-54	.278	50-62	.806	9-55-64-2.6	46-0	73	50	7	23	163	6.5

19

21

1-3

0-1

.333

.000

0-0

0-0

.000

.000

4-4

0-0

### BRANDON BOSTON JR.

### Freshman | Guard | 6-3 | 185 | Norcross, Ga. | Sierra Canyon





### @bboston\_

### @brandonboston

5050	D-21 Season/Career Highs								
Points									
Season	21, SOUTH CAROLINA (3/6/21)								
Career	21, SOUTH CAROLINA (3/6/21)								
Rebounds									
Season	10, RICHMOND (11/29/20)								
Career	10, RICHMOND (11/29/20)								
Field Goals									
Season	9, at Georgia (1/20/21)								
Career	9, at Georgia (1/20/21)								
Field Goals Attempted									
Season	20, RICHMOND (11/29/20)								
Career	20, RICHMOND (11/29/20)								
3-Point Field Goals									
Season	6, SOUTH CAROLINA (3/6/21)								
Career	6, SOUTH CAROLINA (3/6/21)								
3-Point Fiel	d Goals Attempted								
Season	10, SOUTH CAROLINA (3/6/21)								
Career	10, SOUTH CAROLINA (3/6/21)								
Free Throw	s								
Season	6, 2x, last FLORIDA (2/27/21)								
Career	6, 2x, last FLORIDA (2/27/21)								
Free Throw	s Attempted								
Season	8, vs. North Carolina (12/19/20)								
Career	8, vs. North Carolina (12/19/20)								
Assists									
Season	3, 5x, last SOUTH CAROLINA (3/6/21)								
Career	3, 5x, last SOUTH CAROLINA (3/6/21)								
Steals									
Season	4, 2x, last AUBURN (2/13/21)								
Career	4, 2x, last AUBURN (2/13/21)								
Blocked Sh	ots								

1. 4x. last AUBURN (2/13/21)

1, 4x, last AUBURN (2/13/21)

38, RICHMOND (11/29/20)

38, RICHMOND (11/29/20)

MISCELLANEOUS	2020-21	CAREER	
Dunks	10	10	
Double-Figure			
Scoring Games	17	17	
Double-Figure			
Rebounding Games	1	1	
Games With			
Double-Double	1	1	
Games Led UK			
in Scoring	8	8	
Games Led UK			
in Rebounding	3	3	
Games Led UK			
in Assists	1	1	
Games Led UK			
in Steals	9	9	
Games Led UK			
in Blocks	1	1	
Games With			
3+ Assists	6	6	
Games With			
3+ Blocks	0	0	
Games With			
3+ Steals	6	6	
Games With			
3+ Three-Pointers	4	4	

Season

Career

Season

Career

Minutes Played

- Declared for the NBA Draft after the season and plans to forgo his remaining eligibility
- Tied for the team lead with an 11.5 scoring average and 17 games in double figures
- Career-high 21 points with a career-best six 3-pointers vs. South Carolina
- Scored 17 points in win vs. Auburn, including five 3-pointers; also tied career bests with three assists and four steals
- Made 23 3-pointers over the final 12 games after making seven in the first 13
- · Led the team in steals and recorded three or more swipes in six games
- Scored 17 points on 6-of-10 shooting and four 3-pointers, plus seven rebounds and a career-high-tying three assists vs. Arkansas
- Averaged 18.0 points on 47.1% shooting and 6.5 rebounds in games vs. Georgia and LSU
  - · 18 points and seven rebounds off the bench at Georgia
  - 18 points, three assists and two 3-pointers vs. LSU, including a personal 8-0 run in the second half to help the Wildcats create separation
- · Recorded 15 points and seven rebounds vs. North Carolina
- First career double-double with a game-high 20 points and 10 rebounds vs. Richmond
- Consensus five-star prospect and Kentucky's top-ranked player in the 2020 class
- Ranked as high as No. 5 overall by Rivals
- Averaged 19.7 points and 7.0 rebounds per game in helping lead Sierra Canyon to a 30-4 mark and a No. 2 national ranking as a senior
- Named the California Male Athlete of the Year and the California Basketball Player of the Year by USA Today. Was also tabbed a First Team Naismith All-American, Second Team Sports Illustrated All-American, SLAM Magazine All-American, California Mr. Basketball and the Gold Coast League MVP
- Averaged 22.8 points, 8.1 rebounds, 3.2 assists and 1.9 steals per game in the Nike Elite Youth Basketball League circuit prior to his senior season
- Earned 2018-19 MaxPreps Boys Basketball Junior All-American Team Honorable Mention distinction after averaging 18.4 points, 5.4 rebounds 1.9 steals while leading his previous high school in Norcross, Georgia, to the state semifinals as a junior

#### **BIO BLAST**

Birthday: November 28

Parents: Alissa and Brandon Boston Sr.

Major: Business management

Secret talent ...

Enjoys drawing

Did you know ...

He is interested in film and wants to one day own a production company

Superstitious ...

Eats candy before games and always has a dollar bill in his shoe

Blk

0

0

0 1 12

0 1 11

0

1 2 11

0 1 21

0

Stl

1

3

0 15

1 11

Pts

15

20

14

#### 3FG-A Off-Def-Tot PF то Opponent Date GS Min FG-A Pct Pct. FT-A Pct. Ast MOREHEAD STATE 11/25/20 33 7-14 500 0-4 .000 1.000 2-5-7 1-1 2 1 RICHMOND 11/29/20 38 8-20 400 0-3 .000 4-6 .667 5-5-10 2 vs. Kansas 12/1/20 31 4-13 .308 0-4 .000 4-4 1.000 1-5-6 1 1 3 vs. Georgia Tech 12/6/20 27 4-11 364 3-7 429 0-0 .000 1 - 3 - 40 3 5-15 NOTRE DAME 12/12/20 2-2 29 .333 2-8 .250 1.000 1-3-4 2 vs. North Carolina 12/19/20 35 5-14 .357 0-3 .000 5-8 .625 3-4-7 2 at Louisvsille 12/26/20 29 3-11 273 0-3 .000 5-5 1.000 5-2-7 at Mississippi State 1/2/21 31 4-13 308 0-1 .000 3-5 .600 0-2-2 2 1 1 27 .000 1/5/21 3-9 .333 0-0 0-0 .000 0-2-2 3 1

Game-By-Game Statistics

VANDERBILT 0 0 1 6 at Florida 28 .375 500 1.000 0 0 13 1/9/21 3-8 1-2 6-6 1-3-4 2 4 1 ALABAMA 1/12/21 26 2-7 286 0-1 000 1-2 2-3-5 4 0 0 5 at Auburn 1/16/21 27 .222 1-4 250 .000 2 1 5 0 3 5 0-1 0-5-5 at Georgia 1/20/21 33 9-17 529 0 - 3.000 0-1 .000 4-3-7 0 1 0 1 18 LSU 1/23/21 34 7-17 412 2-7 .286 2-2 1.000 2-4-6 2 3 0 18 1 1 at Alabama 1/26/21 31 2-9 .222 0-0 .000 4-4 1.000 1-5-6 1 0 8 at Missouri 2/3/21 29 4-9 444 2-3 667 1-2-3 2 10 **TENNESSEE** 2/6/21 26 2-11 182 0-2.000 2-2 1.000 2-2-4 3 0 Λ 0 6 1 ARKANSAS 34 600 4-5 800 1-2 2/9/21 6-10 500 0-7-7 2 3 1 Ω O 17 AUBURN 2/13/21 30 5-12 417 5-8 .625 2-2 1.000 0-0-0 17 2 3 0 1 4 at Vanderbilt 2/17/21 28 4-14 286 2-7 286 2-2 1.000 2-2-4 2 0 0 3 12 33 2/20/21 3-11 .273 0-4 .000 0-1 .000 1 3 0 3 6 **FLORIDA** 2/27/21 32 3-10 300 1-4 .250 6-6 1.000 0-3-3 0 0 13 32 3 3/2/21 1-9 1-6 0-0 .000 3 0 at Ole Miss 111 .167 0 - 1 - 11

.600

.000

1-3

0-0

.333

.000

0-4-4

0-3-3

0 3

0 3

	Career Statistics															
Year	GP-GS	Min-Avg	FG-FGA	Pct	3FG-FGA	Pct	FT-FTA	Pct	Off-Def-Tot-Avg	PF-FO	Ast	то	Blk	Stl	Pts	Avg
2020-21	25-24	759-30.4	103-290	.355	30-100	.300	51-65	.785	33-79-112-4.5	49-1	40	36	4	33	287	11.5
TOTAL	25-24	759-30.4	103-290	.355	30-100	.300	51-65	.785	33-79-112-4.5	49-1	40	36	4	33	287	11.5

33

23

7-13

.538

6-10

0-1

SOUTH CAROLINA

vs. Mississippi State 3/11/21

3/6/21

## TERRENCE CLARKE

## Freshman | Guard | 6-7 | 194 lbs | Boston | Brewster Academy

# 5

#### @terrenceclarke\_

#### 

202	20-21 Season/Career Highs
Points	
Season	22, vs. Georgia Tech (12/6/20)
Career	22, vs. Georgia Tech (12/6/20)
Rebounds	5
Season	6, RICHMOND (11/29/20)
Career	6, RICHMOND (11/29/20)
Field Goa	ls
Season	9, vs. Georgia Tech (12/6/20)
Career	9, vs. Georgia Tech (12/6/20)
Field Goa	Is Attempted
Season	14, vs. Georgia Tech (12/6/20)
Career	14, vs. Georgia Tech (12/6/20)
3-Point Fi	eld Goals
Season	3, vs. Georgia Tech (12/6/20)
Career	3, vs. Georgia Tech (12/6/20)
3-Point Fi	eld Goals Attempted
Season	4, 3x, last NOTRE DAME (12/12/20)
Career	4, 3x, last NOTRE DAME (12/12/20)
Free Thro	ws
Season	5, RICHMOND (11/29/20)
Career	5, RICHMOND (11/29/20)
Free Thro	ws Attempted
Season	9, RICHMOND (11/29/20)
Career	9, RICHMOND (11/29/20)
Assists	
Season	4, MOREHEAD STATE (11/25/20)
Career	4, MOREHEAD STATE (11/25/20)
Steals	
Season	3, MOREHEAD STATE (11/25/20)
Career	3, MOREHEAD STATE (11/25/20)
Blocked S	hots
Season	1, vs. Kansas (12/1/20)

MISCELLANEOUS	2020-21	CAREER
Dunks	1	1
Double-Figure		
Scoring Games	4	4
Double-Figure		
Rebounding Games	0	0
Games With		
Double-Double	0	0
Games Led UK		
in Scoring	1	1
Games Led UK		
in Rebounding	0	0
Games Led UK		
in Assists	2	2
Games Led UK		
in Steals	2	2
Games Led UK		
in Blocks	0	0
Games With		
3+ Assists	4	4
Games With		
3+ Blocks	0	0
Games With		
3+ Steals	1	1
Games With		
3+ Three-Pointers	1	1

1, vs. Kansas (12/1/20)

39, NOTRE DAME (12/12/20) 39, NOTRE DAME (12/12/20)

Career 1, v
Minutes Played

Career

- Declared for the NBA Draft after the season
- · Missed all of the SEC regular-season slate with a right leg injury
- Battled back to offer a supporting role in the Wildcats' SEC Tournament game
- Kentucky's second-leading scorer in nonconference play (10.7 points per game) prior to his injury
- Took on an increased role at the point guard position before his injury
- Scored in double figures in four of his first five games prior to getting injured
- · Four of eight games featured three or more assists
- Breakthrough game vs. Georgia Tech with a career-high 22 points on 9-of-14 shooting, including three 3-pointers
- Started the Notre Dame game at point guard and logged 14 points, three assists, two rebounds and a steal in that game
- Solid all-around game with 12 points and a game-high four assists and a game-high three steals in his collegiate debut vs. Morehead State
- Consensus five-star prospect who was ranked as high as No. 8 in the final Rivals rankings
- Tabbed to the Sports Illustrated All-American Third Team, Naismith All-American Honorable Mention, New England Preparatory School Athletic Council AAA Player of the Year and a NEPSAC AAA First Team selection
- Chosen for the McDonald's All American Game, the Allen Iverson Roundball Classic and the Jordan Brand Classic
- Member of the Brewster Academy team that won the 2019 National Prep Championships and led his team back to the 2020 finals with a 34-3 record before the COVID-19 pandemic canceled the rest of the event
- Averaged 16.2 points per game to go along with 5.1 rebounds and 3.7 assists per game in the 2019 Nike Elite Youth Basketball League



#### **BIO BLAST**

Birthday: September 6

**Parents:** Osmine Clarke and Adrian Briggs

Major: Communication

#### Did you know ...

He played Caribbean pan as a kid

#### Few of his favorites ...

The Fast and Furious series are his favorite movies and macaroni and cheese is his favorite food

#### Favorite memory as a hooper ...

Winning the 2019 national championship with Brewster Academy

Opponent	Date	GS	Min	FG-A	Pct.	3FG-A	Pct.	FT-A	Pct.	Off-Def-Tot	PF	Ast	то	Blk	Stl	Pts
MOREHEAD STATE	11/25/20	*	31	5-9	.556	0-2	.000	2-5	.400	1-3-4	1	4	2	0	3	12
RICHMOND	11/29/20	*	35	5-10	.500	0-2	.000	5-9	.556	1-5-6	2	1	4	0	1	15
vs. Kansas	12/1/20	*	35	3-11	.273	0-4	.000	0-0	.000	2-1-3	5	2	3	1	0	6
vs. Georgia Tech	12/6/20	*	38	9-14	.643	3-4	.750	1-2	.500	1-2-3	1	3	4	0	0	22
NOTRE DAME	12/12/20	*	39	6-13	.462	2-4	.500	0-0	.000	2-0-2	2	3	4	0	1	14
vs. North Carolina	12/19/20	*	25	3-11	.273	0-3	.000	0-1	.000	0-3-3	5	0	3	0	0	6
at Louisville	12/26/20		16	0-4	.000	0-3	.000	0-0	.000	0-0-0	0	0	1	0	0	0
at Mississippi State	1/2/21					DNP - R	ight leg	injury								
VANDERBILT	1/5/21					DNP - R	ight leg	injury								
at Florida	1/9/21					DNP - R	ight leg	injury								
ALABAMA	1/12/21															
at Auburn	1/16/21					DNP - R	ight leg	injury								
at Georgia	1/20/21					DNP - R	ight leg	injury								
LSU	1/23/21					DNP - R	ight leg	injury								
at Alabama	1/26/21					DNP - R	ight leg	injury								
at Missouri	2/3/21					DNP - R	ight leg	injury								
TENNESSEE	2/6/21					DNP - R	ight leg	injury								
ARKANSAS	2/9/21					DNP - R	ight leg	injury								
AUBURN	2/13/21	2/13/21 DNP - Right leg injury														
at Vanderbilt	2/17/21					DNP - R	ight leg	injury								
at Tennessee	2/20/21					DNP - R	ight leg	injury								
FLORIDA	2/27/21					DNP - R	ight leg	injury								
at Ole Miss	3/2/21 DNP - Right leg injury															

DNP - Right leg injury

.000

.250

0-1

0-0-0

3

1

0 0

.000

Game-By-Game Statistics

							Career	Statis	itics							
Year	GP-GS	Min-Avg	FG-FGA	Pct	3FG-FGA	Pct	FT-FTA	Pct	Off-Def-Tot-Avg	PF-FO	Ast	то	Blk	Stl	Pts	Avg
2020-21	8-6	228-28.5	32-76	.421	5-23	.217	8-17	.471	6-15-21-2.6	16-2	16	22	1	5	77	9.6
TOTAL	8-6	228-28.5	32-76	.421	5-23	.217	8-17	.471	6-15-21-2.6	16-2	16	22	1	5	77	9.6

SOUTH CAROLINA 3/6/21

vs. Mississippi State 3/11/21

## DAVION MINTZ

## Graduate Student | Guard | 6-3 | 196 lbs | Charlotte, N.C. | Creighton



#### 

202	O-21 Season/Career Highs*
Points	
Season	21, FLORIDA (2/27/21)
Career	21, 2x, last FLORIDA (2/27/21)
Rebounds	5
Season	8, vs. North Carolina (12/19/20)
Career	9, VILLANOVA (2/24/18)
Field Goa	ls
Season	7, 2x, last SOUTH CAROLINA (3/6/21)
Career	8, MARQUETTE (1/9/19)
Field Goa	ls Attempted
Season	14, FLORIDA (2/27/21)
Career	14, 3x, last, FLORIDA (2/27/21)
3-Point Fi	eld Goals
Season	6, SOUTH CAROLINA (3/6/21)
Career	6, SOUTH CAROLINA (3/6/21)
3-Point Fi	eld Goals Attempted
Season	11, SOUTH CAROLINA (3/6/21)

Free Throws 5, 2x, last FLORIDA (2/27/21) Season 7, MARQUETTE (1/21/17) Career

Career

Season Career 11, SOUTH CAROLINA (3/6/21)

- Free Throws Attempted Season 8, LSU (1/23/21) 10, vs. UCLA (11/20/17) Career Assists 8, 2x, last vs. Mississippi St. (3/11/21) Season
- Career 8, 3x, last vs. Mississippi St. (3/11/21) Steals
- 3. FLORIDA (2/27/21) Season Career 6, at Marquette (3/3/19) **Blocked Shots**
- Season 1, 5x, FLORIDA (2/27/21) 2, vs. Loyola Chicago (3/19/19) Career Minutes Played

41, at Mississippi St. (1/2/21)

45, at Villanova (2/6/19)

MISCELLANEOUS 2020-21 CAREER' Dunks Double-Figure Scoring Games Double-Figure Rebounding Games Games With Double-Double Games Led UK in Scoring Games Led UK in Rebounding Games Led UK in Assists Games Led UK in Steals Games Led UK in Blocks Games With 3+ Assists Games With 3+ Blocks Games With 3+ Steals Games With 3+ Three-Pointers

\*includes Creighton statistics

- · One of 30 candidates for Senior CLASS Award, which honors student-athletes who excel in four core areas: character, competition, classroom and community service
- Key leader on the team and one of three captains
- Finished as the team's leading scorer -- by a point -- with 288 points and an 11.5 average
- Led the team in assists with 77 dimes and a 3.1 average
- Also led Kentucky with 56 3-pointers, including 29 of 64 over the last eight games
- Scored in double figures in six straight games to close the season, averaging 16.7 points per game during the stretch with a combined 24 3-pointers
- Dished out a combined 23 assists over the final three games in a more prominent role at the point guard spot, including a career-high-tying eight at Ole Miss and vs. Mississippi State
- Posted 16 points with four 3-pointers, plus eight assists in the SEC Tournament game
- Recorded 20 points vs. South Carolina on a career-high six 3-pointers, including five in a span of less than three and a half minutes to break the game open
- Scored a career-high-tying 21 points in the home game vs. Florida
- Made five 3-pointers en route to 15 points in the upset win at No. 19/20 Tennessee
- Made multiple clutch 3s late in the game, including go-ahead 3 with 34 seconds left in the win vs. Auburn and the game-winning 3 with 47 seconds left in the home win vs. Vanderbilt
- Recorded 19 points with four 3-pointers to go with seven rebounds at Louisville
- Posted 18 points with four 3s in games at No. 18/17 Missouri and at Vanderbilt
- Totaled 17 points, eight rebounds and three 3-pointers, all team highs, vs. No. 22/21 UNC
- Graduate transfer who redshirted for Creighton's 2019-20 Big East championship team that finished 24-7 after battling ankle injuries throughout the season
- Appeared in 97 career games with 79 starts at Creighton
  - In 2018-19, started all 35 games in the backcourt, averaging 9.7 points, 3.0 assists and 3.0 rebounds in 28.8 minutes per game
  - Ranked second on the team with 40 steals, third with 60 free throws and fourth with 43 3s
  - Poured in a career-high 21 points and made 5 of 8 trifectas vs. No. 21 Marquette
  - As a sophomore, started all but one game at point guard and averaged 6.1 points, 3.2 rebounds and a team-high 3.1 assists per game
  - Led the Big East and ranked 15th nationally in assist-to-turnover ratio and also led the Big East in assist-to-turnover ratio in league play only



#### **BIO BLAST**

Birthday: June 30

Parents: Sean and Sandy Mintz

Major: Graduate degree in kinesiology and health promotion

#### Why No. 10 ...

Because it means complete and is one of his favorite numbers

#### Furry friend ...

Adopted a dog in 2020 and named her Kogi after Kobe and Gianna Bryant

#### What's playing pregame ...

Listens to Eric Thomas, a hip-hop motivational preacher, R&B, gospel

Opponent	Date	GS	Min	FG-A	Pct.	3FG-A	Pct.	FT-A	Pct.	Off-Def-Tot	PF	Ast	то	Blk	Stl	Pts
MOREHEAD STATE	11/25/20		17	2-4	.500	2-3	.667	4-4	1.000	0-1-1	1	3	2	0	1	10
RICHMOND	11/29/20		9	0-4	.000	0-2	.000	0-0	.000	1-0-1	1	0	0	0	1	0
vs. Kansas	12/1/20		22	4-11	.364	2-5	.400	2-4	.500	2-0-2	0	2	3	0	2	12
vs. Georgia Tech	12/6/20		28	2-8	.250	1-7	.143	2-2	1.000	0-3-3	1	6	2	0	1	7
NOTRE DAME	12/12/20	*	30	3-9	.333	0-5	.000	1-1	1.000	1-2-3	3	4	2	0	2	7
vs. North Carolina	12/19/20	*	37	6-11	.545	3-6	.500	2-5	.400	3-5-8	3	2	2	0	0	17
at Louisville	12/26/20	*	38	6-12	.500	4-6	.667	3-5	.600	2-5-7	4	2	2	0	2	19
at Mississippi State	1/2/21	*	41	3-10	.300	1-4	.250	0-2	.000	0-4-4	1	4	5	1	1	7
VANDERBILT	1/5/21	*	35	3-8	.375	2-5	.400	3-4	.750	0-3-3	2	2	0	0	0	11
at Florida	1/9/21	*	36	5-7	.714	2-4	.500	1-1	1.000	0-1-1	3	4	2	0	2	13
ALABAMA	1/12/21	*	25	2-10	.200	1-4	.250	0-0	.000	2-3-5	0	1	1	0	0	5
at Auburn	1/16/21	*	24	5-12	.417	1-4	.250	0-2	.000	2-1-3	4	1	3	0	2	11
at Georgia	1/20/21	*	30	2-7	.286	0-4	.000	0-0	.000	0-2-2	2	2	2	0	0	4
LSU	1/23/21	*	34	2-11	.182	2-7	.286	5-8	.625	1-2-3	2	3	2	0	1	11
at Alabama	1/26/21	*	35	5-11	.455	2-5	.400	0-0	.000	2-3-5	3	4	4	1	1	12
at Missouri	2/3/21	*	33	6-12	.500	4-9	.444	2-3	.667	0-2-2	2	2	3	1	2	18
TENNESSEE	2/6/21	*	28	1-8	.125	0-4	.000	2-2	1.000	0-2-2	3	3	1	1	1	4
ARKANSAS	2/9/21	*	34	3-9	.333	3-7	.429	2-2	1.000	0-3-3	2	2	2	0	1	11
AUBURN	2/13/21	*	26	3-8	.375	2-6	.333	1-2	.500	0-0-0	4	1	2	0	1	9
at Vanderbilt	2/17/21	*	36	5-13	.385	4-9	.444	4-4	1.000	0-5-5	5	3	1	0	0	18
at Tennessee	2/20/21	*	34	5-10	.500	5-7	.714	0-0	.000	1-3-4	0	2	1	0	0	15
FLORIDA	2/27/21	*	39	7-14	.500	2-9	.222	5-5	1.000	0-3-3	0	1	2	1	3	21
at Ole Miss	3/2/21	*	37	3-10	.300	3-8	.375	1-4	.250	1-1-2	2	8	1	0	0	10
SOUTH CAROLINA	3/6/21	*	28	7-13	.538	6-11	.545	0-0	.000	1-4-5	0	7	2	0	0	20
vs. Mississippi State	3/11/21	*	33	6-10	.600	4-7	.571	0-1	.000	0-2-2	1	8	0	0	1	16

	Career Statistics															
Year	GP-GS	Min-Avg	FG-FGA	Pct	3FG-FGA	Pct	FT-FTA	Pct	Off-Def-Tot-Avg	PF-FO	Ast	то	Blk	Stl	Pts	Avg
2016-17	29-12	354-12.2	30-78	.385	9-25	.360	26-33	.788	1-31-32-1.1	35-0	52	34	4	15	95	3.3
2017-18	33-32	696-21.1	61-151	.404	19-54	.352	60-82	.732	8-96-104.32	44-1	102	36	3	14	201	6.1
2018-19	35-35	1009-28.8	119-286	.416	43-124	.347	60-83	.723	18-87-105-3.0	70-0	105	76	4	40	341	9.7
2020-21	25-21	769-30.8	96-242	.397	56-148	.378	40-61	.656	19-60-79-3.2	49-1	77	47	5	25	288	11.5
TOTAL	122-100	2828-23.2	306-757	.404	127-351	.362	186-259	.718	46-274-320-2.6	198-2	336	193	16	94	925	7.6

## DONTAIE ALLEN

R-Freshman | Guard | 6-6 | 198 lbs | Falmouth, Ky. | Pendleton County



#### @DontaieAllen11

## o adontaieallen11 atay.allen.3139

## 2020-21 SEASON/CAREER HIGHS

Points

Season 23, 2x, last vs. Mississippi St. (3/11/21) 23, 2x, last vs. Mississippi St. (3/11/21) Career

Rebounds

6, ALABAMA (1/12/21) Season Career 6, ALABAMA (1/12/21)

Field Goals

8. 2x. last vs. Mississippi St. (3/11/21) Season 8, 2x, last vs. Mississippi St. (3/11/21) Career

Field Goals Attempted

Season 15, vs. Mississippi State (3/11/21) Career 15, vs. Mississippi State (3/11/21)

3-Point Field Goals

7, at Mississippi State (1/2/21) Season 7, at Mississippi State (1/2/21) Career

3-Point Field Goals Attempted

Season 13, vs. Mississippi State (3/11/21) Career 13, vs. Mississippi State (3/11/21)

Free Throws

4, VANDERBILT (1/5/21) Season 4, VANDERBILT (1/5/21) Career

Free Throws Attempted

4. VANDERBILT (1/5/21) Season

4, VANDERBILT (1/5/21) Career

Assists

Season 2, 2x, last at Alabama (1/26/21)

Career 2, 2x, last at Alabama (1/26/21)

Steals

2, 3x, last vs. Mississippi St. (3/11/21) Season 2, 3x, last vs. Mississippi St. (3/11/21) Career

**Blocked Shots** 

Season 1, 6x, last SOUTH CAROLINA (3/6/21) Career 1, 6x, last SOUTH CAROLINA (3/6/21)

32. 2x. last VANDERBILT (1/5/21) Season 32, 2x, last VANDERBILT (1/5/21) Career

MISCELLANEOUS	2020-21	CARFER	
Dunks	1	1	
Double-Figure			
Scoring Games	4	4	
Double-Figure			
Rebounding Games	0	0	
Games With			
Double-Double	0	0	
Games Led UK			
in Scoring	3	3	
Games Led UK			
in Rebounding	1	1	
Games Led UK			
in Assists	0	0	
Games Led UK			
in Steals	4	4	
Games Led UK			
in Blocks	1	1	
Games With			
3+ Assists	0	0	
Games With			
3+ Blocks	0	0	
Games With			
3+ Steals	0	0	
Games With			
3+ Three-Pointers	3	3	

- Became a spark off the bench for the Wildcats in key moments, especially in SEC play
- Two most memorable performances came vs. Mississippi State, combining to score 46 points on 16-of-28 shooting with 13 3-pointers, leading UK to a double-overtime victory in the first game and nearly guiding the Wildcats to a double-digit come-from-behind win in the SEC Tournament
- After scoring a combined eight points in his previous nine appearances, recorded a career-high-tying 23 points on 8-of-15 shooting with six 3-pointers in the SEC Tournament loss
  - With UK down by 15 early in the second half, scored 20 points and made five of his six 3-pointers after halftime to put UK in front late in the game
- Named SEC Freshman of the Week on Jan. 4 after he enjoyed one of the all-time breakthrough performances with 23 points on 8-of-13 shooting, including 7 of 11 from 3-point range, to fuel a nine-point comeback at Mississippi State, all career highs
  - Played just one minute over the previous three games and 20 career minutes
  - Just the sixth freshman in school history to make seven or more treys in a game
  - Nearly all of his 3-pointers helped turn the game around, including three during the second-half comeback run, one during the first overtime to take the lead and eventually force overtime, and a dagger in the second overtime
- 14 points and five rebounds in the home win vs. Vanderbilt with two key 3-pointers and two free throws late in the game
- Knocked down a 3 and scored four points in his college debut vs. Morehead State
  - First action in any official game -- high school or college -- since December 2018
- Redshirted his freshman year after suffering a torn ACL in his left knee during his senior high school season, limiting his final year to just 13 games
- Became the first in-state signee for Kentucky since 2013
- 18th player in program history to earn Kentucky Mr. Basketball honors
- Concluded high school career with 3,255 points, 11th all-time in state history
- Averaged 42.9 points and 14.2 boards per game during his senior season
  - Dropped 50 or more points in six of his first 12 games
- Averaged 31.8 points and 11.4 rebounds per game during his junior season.
  - Shot 59.1% from the floor and 39.6% from 3-point range
- Great size and frame, including an 86.5-inch wingspan and a team-high hand width of 11.5



#### **BIO BLAST**

Birthday: November 5

Parents: April and Tony Thomas

Major: Communication

Most prized possession ...

His shoe collection

Why No. 11 ...

Because it's his favorite number,

No. 1, twice

His favorite tattoo is the one of him on his left shoulder sitting on a

Opponent	Date	GS	Min	FG-A	Pct.	3FG-A	Pct.	FT-A	Pct.	Off-Def-Tot	PF	Ast	то	Blk	Stl	Pt
MOREHEAD STATE	11/25/20		6	1-3	.333	1-3	.333	1-2	.500	1-0-1	1	0	1	0	0	4
RICHMOND	11/29/20					DNP - C	Coach's o	decision								
vs. Kansas	12/1/20		9	1-2	.500	1-2	.500	0-0	.000	0-0-0	1	0	0	0	0	3
vs. Georgia Tech	12/6/20		4	0-1	.000	0-1	.000	0-0	.000	0-0-0	1	0	3	0	0	0
NOTRE DAME	12/12/20					DNP - C	Coach's o	decision								
vs. North Carolina	12/19/20		1	0-0	.000	0-0	.000	0-0	.000	0-0-0	1	0	0	0	0	0
at Louisville	12/26/20					DNP - C	Coach's o	decision								
vs. Mississippi State	1/2/21		32	8-13	.615	7-11	.529	0-0	.000	0-4-4	3	0	0	1	0	23
VANDERBILT	1/5/21		32	4-10	.400	2-5	.400	4-4	1.000	0-5-5	1	0	1	1	0	14
at Florida	1/9/21		22	2-5	.400	2-3	.667	0-0	.000	0-2-2	0	0	0	1	0	6
ALABAMA	1/12/21		24	3-8	.375	2-5	.400	0-0	.000	1-5-6	2	0	4	0	0	8
at Auburn	1/16/21		23	3-7	.429	2-6	.333	0-1	.000	0-2-2	0	0	0	0	0	8
at Georgia	1/20/21	*	23	1-3	.333	0-2	.000	1-2	.500	1-2-3	0	1	2	0	1	3
LSU	1/23/21		15	2-6	.333	2-5	.400	0-0	.000	0-1-1	1	2	0	0	1	6
at Alabama	1/26/21		24	4-9	.444	4-7	.571	0-0	.000	1-1-2	2	2	3	1	2	12
at Missouri	2/3/21		7	0-2	.000	0-2	.000	0-0	.000	1-0-1	0	0	1	0	0	0
TENNESSEE	2/6/21		19	1-6	.167	1-5	.200	0-0	.000	0-1-1	2	0	1	0	0	3
ARKANSAS	2/9/21		9	0-2	.000	0-1	.000	0-0	.000	0-0-0	0	0	1	0	0	0
AUBURN	2/13/21		9	1-3	.333	1-2	.500	0-0	.000	0-1-1	0	0	0	1	0	3
at Vanderbilt	2/17/21		2	0-0	.000	0-0	.000	0-0	.000	0-0-0	0	0	0	0	0	0
at Tennessee	2/20/21		2	0-0	.000	0-0	.000	0-0	.000	0-1-1	0	0	0	0	0	0
FLORIDA	2/27/21		4	0-0	.000	0-0	.000	0-0	.000	0-0-0	1	0	0	0	0	0
at Ole Miss	3/2/21		3	0-1	.000	0-1	.000	0-0	.000	0-0-0	0	0	0	0	0	0
SOUTH CAROLINA	3/6/21		10	0-4	.000	0-4	.000	2-2	1.000	0-2-2	0	1	0	1	2	2
vs. Mississippi State	3/11/21		29	8-15	.533	6-13	.462	1-3	.333	0-2-2	0	0	0	0	2	23

							Career !	Statis	tics							
Year	GP-GS	Min-Avg	FG-FGA	Pct	3FG-FGA	Pct	FT-FTA	Pct	Off-Def-Tot-Avg	PF-FO	Ast	то	Blk	Stl	Pts	Avg
2020-21	22-1	309-14.0	39-100	.390	31-78	.397	9-14	.643	5-29-34-1.5	16-0	6	17	6	8	118	5.4
TOTAL	22-1	309-14.0	39-100	.390	31-78	.397	9-14	.643	5-29-34-1.5	16-0	6	17	6	8	118	5.4

## KEION BROOKS JR.

## Sophomore | Forward | 6-7 | 205 lbs | Fort Wayne, Ind. | La Lumiere





#### @KeionB\_12



#### 2020-21 Season/Career Highs

Points

 Season
 23, TENNESSEE (2/6/21)

 Career
 23, TENNESSEE (2/6/21)

Career 23, TEININESSEE (2/0/

Rebounds

Season 14, at Tennessee (2/20/21)

Career 14, at Tennessee (2/20/21)

**Field Goals** 

Season 8, 2x, last at Ole Miss (3/2/21)

Career 8, 2x, last at Ole Miss (3/2/21)

Field Goals Attempted

Season 16, TENNESSEE (2/6/21) Career 16, TENNESSEE (2/6/21)

3-Point Field Goals

Season 2, at Missouri (2/3/21)

Career 2, 2x, last at Missouri (2/3/21)

3-Point Field Goals Attempted

Season 4, 2x, last AUBURN (2/13/21)
Career 4, 2x, last AUBURN (2/13/21)

Free Throws

Season 7, TENNESSEE (2/6/21)

Career 7, TENNESSEE (2/6/21)

Free Throws Attempted

Season 8, TENNESSEE (2/6/21)

Career 8, TENNESSEE (2/6/21)

Assists

Season 5, at Vanderbilt (2/17/21)
Career 5. at Vanderbilt (2/17/21)

Career 5, at Vanderbilt (2/17/21)

Steals

Season Career

2, 2x, last AUBURN (2/13/21) 2, 4x, last AUBURN (2/13/21)

**Blocked Shots** 

Season 4, at Vanderbilt (2/17/21)

Career 4, at Vanderbilt (2/17/21)

Minutes Played

 Season
 35, TENNESSEE (2/6/21)

 Career
 35, TENNESSEE (2/6/21)

MISCELLANEOUS	2020-21	CAREER	
Dunks	11	20	
Double-Figure			
Scoring Games	11	16	
Double-Figure			
Rebounding Games	2	2	
Games With			
Double-Double	2	2	
Games Led UK			
in Scoring	2	2	
Games Led UK			
in Rebounding	7	9	
Games Led UK			
in Assists	3	3	
Games Led UK			
in Steals	0	2	
Games Led UK			
in Blocks	4	6	
Games With			
3+ Assists	4	4	
Games With			
3+ Blocks	1	1	
Games With			
3+ Steals	0	0	
Games With			
3+ Three-Pointers	0	0	

- Key leader on the team and one of three captains
- Served on the NABC's Player Development Coalition, the SEC's Council on Racial Equity and Social Justice, and UK's Student-Athlete Advisory Committee
- Missed the first nine games with a left leg injury but returned to be a key contributor
- Totaled career highs in virtually every major statistical category, including points (10.3) and rebounds (6.8) per game, the latter of which led the team
- Scored in double figures in 11 of 16 games played
- Team-high 16 points and eight rebounds at Ole Miss
- 10 points and career-high 14 rebounds in the upset win at No. 19/20 Tennessee
- Effective game at Vanderbilt with nine boards, plus career highs with five assists and four blocks
- Career day in the home game vs. No. 11/10 Tennessee with 23 points and 11 rebounds for his first career double-double
  - Became the third player in the John Calipari era with at least 23 points and at least 10 rebounds off the bench
- Major impact with 12 points, team-high-tying six boards, and team- and career-high four assists at Florida on just two days of practice after being medically cleared
- Played in all 31 games with six starts and five double-figure scoring games in his freshman season
  - Played a then-career-high 27 minutes in the 18-point comeback at Florida, posting his
    fifth double-figure scoring game of the season with 10 points, and two 3-pointers
  - Emerged as a spark in the games at Arkansas and vs. Georgia, posting 10 points and seven rebounds vs. the Razorbacks and eight points and five rebounds vs. the Bulldogs, igniting game-changing runs in both games
- 85-inch wingspan
- Underrated athlete with a 37-inch vertical and one of the best dunkers on the team
- Averaged 20.1 points and 7.5 rebounds per game for La Lumiere School, which appeared in the GEICO High School Nationals
  - In the semifinals of that tournament scored a team-high 20 points
- Ranked the No. 24 overall player by the Recruiting Services Consensus Index



#### **BIO BLAST**

Birthday: August 7

Parents: Sarita and Keion Brooks Sr.

Major: Communication

#### Did you know ...

His father played basketball at Wright State and Keion wears No. 12 because that was his father's number as well

#### Get involved ...

Member of the 2020-21 NABC Player Development Coalition, the 2020-21 SEC Council on Racial Equality and Social Justice

Opponent	Date	GS	Min	FG-A	Pct.	3FG-A	Pct.	FT-A	Pct.	Off-Def-Tot	PF	Ast	то	Blk	Stl	Pts
MOREHEAD STATE	11/25/20					DNP - L	eft leg Ir	njury								
RICHMOND	11/29/20					DNP - L	eft leg ir	njury								
vs. Kansas	12/1/20					DNP - L	eft leg ir	ijury								
vs. Georgia Tech	12/6/20					DNP - L	eft leg ir	njury								
NOTRE DAME	12/12/20					DNP - L	eft leg ir	njury								
vs. North Carolina	12/19/20					DNP - L	eft leg ir	njury								
at Louisville	12/26/20					DNP - L	eft leg ir	njury								
at Mississippi State	1/2/21					DNP - L	eft leg ir	njury								
VANDERBILT	1/5/21					DNP - L	eft leg ir	njury								
at Florida	1/9/21		25	6-8	.750	0-2	.000	0-0	.000	0-6-6	0	4	2	1	1	12
ALABAMA	1/12/21	*	23	4-12	.333	0-2	.000	2-2	1.000	3-1-4	3	0	3	1	1	10
at Auburn	1/16/21		27	4-7	.571	0-1	.000	0-0	.000	5-1-6	5	1	1	2	2	8
at Georgia	1/20/21		15	3-8	.375	1-2	.500	5-6	.833	2-1-3	2	1	0	0	0	12
LSU	1/23/21	*	30	5-8	.625	1-1	1.000	4-4	1.000	2-7-9	4	1	0	2	0	15
at Alabama	1/26/21	*	17	2-7	.286	0-1	.000	0-0	.000	1-2-3	4	1	1	0	1	4
at Missouri	2/3/21		24	4-8	.500	2-4	.500	0-0	.000	1-5-6	1	1	4	0	0	10
TENNESSEE	2/6/21		35	8-16	.500	0-2	.000	7-8	.875	3-8-11	1	1	2	1	1	23
ARKANSAS	2/9/21		23	3-11	.273	0-1	.000	4-7	.571	2-5-7	5	0	1	0	0	10
AUBURN	2/13/21		26	5-12	.417	1-4	.250	1-2	.500	3-2-5	3	4	3	1	2	12
at Vanderbilt	2/17/21		27	1-6	.167	0-2	.000	0-0	.000	5-4-9	2	5	4	4	1	2
at Tennessee	2/20/21		26	4-10	.400	1-2	.500	1-2	.500	4-10-14	4	2	2	0	1	10
FLORIDA	2/27/21		21	1-5	.200	0-1	.000	2-2	1.000	2-2-4	2	0	3	1	0	4
at Ole Miss	3/2/21		25	8-14	.571	0-1	.000	0-1	.000	3-5-8	2	3	2	0	0	16
SOUTH CAROLINA	3/6/21		13	3-6	.500	0-0	.000	1-1	1.000	2-6-8	3	0	0	0	0	7
vs. Mississippi State	3/11/21		18	3-7	.429	0-2	.000	4-4	1.000	2-3-5	3	2	2	0	0	10

	Career Statistics															
Year	GP-GS	Min-Avg	FG-FGA	Pct	3FG-FGA	Pct	FT-FTA	Pct	Off-Def-Tot-Avg	PF-FO	Ast	то	Blk	Stl	Pts	Avg
2019-20	31-6	470-15.2	58-123	.472	5-19	.263	17-27	.630	31-68-99-3.2	46-0	6	25	13	11	138	4.5
2020-21	16-3	375-23.4	64-145	.441	6-28	.214	31-39	.795	40-68-108-6.8	44-2	26	30	13	10	165	10.3
TOTAL	47-9	845-18.0	122-268	.455	11-47	.234	48-66	.727	71-136-207-4.4	90-2	32	55	26	21	303	6.4

## RILEY WELCH

Senior | Guard | 6-0 | 185 lbs | Littleton, Colo. | College of the Desert



## @Riley Welch @ @riley welch | @Riley.Welch13

#### 2020-21 Season/Career Highs\* Points

Season

Career 5, at Denver (11/12/17)

Rebounds

Season 1, FLORIDA (2/27/21) 4, UC RIVERSIDE (1/24/18) Career

Field Goals Season

1, 4x, last at Hawaii (2/24/18) Career

Field Goals Attempted

Season

Career 3, at Hawaii (2/24/18)

3-Point Field Goals

Season

1, 2x, last CHAPMAN (11/14/17) Career

3-Point Field Goals Attempted

Season

Career 1. 8x. last at Hawaii (2/24/18)

Free Throws

Season

2, 2x, last UC RIVERSIDE (1/24/18) Career

Free Throws Attempted

Season

Career 2, 2x, last UC RIVERSIDE (1/24/18)

Assists Season

4, CHAPMAN (11/14/17) Career

Steals

Season 1, SOUTH CAROLINA (3/6/21) Career 1, 5x, last SOUTH CAROLINA (3/6/21)

Blocked Shots Season

Career

Minutes Played

3, 2x, last SOUTH CAROLINA (3/6/21) Season 14, UC RIVERSIDE (1/24/18) Career

MISCELLANEOUS	2020-21	CAREER*
Dunks	0	0
Double-Figure		
Scoring Games	0	0
Double-Figure		
Rebounding Games	0	0
Games With		
Double-Double	0	0
Games Led UK		
in Scoring	0	0
Games Led UK		
in Rebounding	0	0
Games Led UK		
in Assists	0	2
Games Led UK		
in Steals	0	0
Games Led UK		
in Blocks	0	0
Games With		
3+ Assists	0	2
Games With		
3+ Blocks	0	0
Games With		
3+ Steals	0	0
Games With		
3+ Three-Pointers	0	0
*Division I statistics only		

- Walk-on
- Expected to graduate in May with a degree in liberal studies
- Saw action in three games and made one start in 2020-21
- Made his first career start vs. Florida at home for Senior Day and played three minutes and grabbed a rebound
- Played three minutes in the regular-season finale vs. South Carolina and recorded a steal
- Saw action vs. Morehead State in the last minute
- Participated in the 2020 SEC Career Tour
- Made four appearances with two steals in 2019-20
  - Made first appearance as a Wildcat in regular-season action vs. Eastern Kentucky and recorded a steal
- Saw action in 27 games at the College of the Desert
  - Averaged 8.2 points, 5.0 assists and 3.5 rebounds per game
  - Dished out a team-high 134 assists and sunk 31 shots from beyond the arc
  - Scored a career-high 29 points vs. San Jacinto on 9-of-11 shooting and 10 of 11 from the free-throw line
- Played at UC Irvine his freshman season, appearing in 27 games
  - · Saw double-digit minutes four times
- Scored five points in his collegiate debut at Denver
- · Played for Chatfield High School to conclude his prep career
  - · Won a league or county championship during all four years of his high school
  - 2016 Chauncey Billups regional champion
  - School reached the Colorado High School Activities Association Final Four in 2016
  - Two-time All-Conference performer
  - Academic All-State



#### **BIO BLAST**

Birthday: September 26

Parents: Jean and John Welch

Major: Liberal studies

Why No. 13 ...

Because it was Steve Nash's number

Most famous people he's hooped

Carmelo Anthony, Allen Iverson and Chris Paul

#### Basketball's in the blood ...

Father played basketball at UNLV and has served as a coach in the NBA for 15 years

	Game-By-Game Statistics															
Opponent	Date	GS	Min	FG-A	Pct.	3FG-A	Pct.	FT-A	Pct.	Off-Def-Tot	PF	Ast	то	Blk	Stl	Pt
MOREHEAD STATE	11/25/20		1	0-0	.000	0-0	.000	0-0	.000	0-0-0	0	0	0	0	0	0
RICHMOND	11/29/20					DNP - C	Coach's d	ecision								
vs. Kansas	12/1/20					DNP - C	Coach's d	ecision								
vs. Georgia Tech	12/6/20					DNP - C	Coach's d	ecision								
NOTRE DAME	12/12/20					DNP - C	coach's d	ecision								
vs. North Carolina	12/19/20					DNP - C	coach's d	ecision								
at Louisville	12/26/20					DNP - C	coach's d	ecision								
at Mississippi State	1/2/21					DNP - C	coach's d	ecision								
VANDERBILT	1/5/21					DNP - C	coach's d	ecision								
at Florida	1/9/21					DNP - C	Coach's d	ecision								
ALABAMA	1/12/21					DNP - C	coach's d	ecision								
at Auburn	1/16/21					DNP - C	coach's d	ecision								
at Georgia	1/20/21					DNP - C	coach's d	ecision								
LSU	1/23/21					DNP - C	coach's d	ecision								
at Alabama	1/26/21					DNP - C	coach's d	ecision								
at Missouri	2/3/21					DNP - C	coach's d	ecision								
TENNESSEE	2/6/21					DNP - C	coach's d	ecision								
ARKANSAS	2/9/21					DNP - C	coach's d	ecision								
AUBURN	2/13/21					DNP - C	Coach's d	ecision								
at Vanderbilt	2/17/21					DNP - C	coach's d	ecision								
at Tennessee	2/20/21					DNP - C	coach's d	ecision								
FLORIDA	2/27/21	*	3	0-0	.000	0-0	.000	0-0	.000	0-1-1	1	0	1	0	0	0
at Ole Miss	3/2/21					DNP - C	coach's d	ecision								
SOUTH CAROLINA	3/6/21		3	0-0	.000	0-0	.000	0-0	.000	0-0-0	0	0	0	0	1	0
vs. Mississippi State	3/11/21					DNP - C	Coach's d	ecision								

	Career Statistics															
Year	GP-GS	Min-Avg	FG-FGA	Pct	3FG-FGA	Pct	FT-FTA	Pct	Off-Def-Tot-Avg	PF-FO	Ast	то	Blk	Stl	Pts	Avg
2017-18	27-0	143-5.8	4-13	.308	2-8	.250	4-5	.800	2-12-14-0.5	22-0	15	7	0	2	14	0.5
2019-20	4-0	3-0.8	0-1	.000	0-0	.000	0-0	.000	0-0-0-0.0	0-0	0	0	0	2	0	0.0
2020-21	3-1	7-2.3	0-0	.000	0-0	.000	0-0	.000	0-1-1-0.3	1-0	0	1	0	1	0	0.0
TOTAL	34-1	153-4.5	4-14	.286	2-8	.250	4-5	.800	2-13-15-0.5	23-0	15	8	0	5	14	0.4

## BRENNAN CANADA

Sophomore | Forward | 6-6 | 198 lbs | Mount Sterling, Ky. | George Rogers Clark

Free Throws

Free Throws Attempted

Season Career

Season

Career

Assists

#### @brennanc14 @ @brennanc14

				'	
202	0-21	SEASO	N/CAREI	ER <b>H</b> IGHS	i
Points					
Season	-				
Career	-				
Rebounds	;				
Season	-				
Career	-				
Field Goa	s				
Season	-				
Career	-				
Field Goal	s Atten	npted			
Season	-				
Career	-				
3-Point Fi	eld Goa	ls			
Season	-				
Career	-				
3-Point Fi	eld Goa	Is Atter	npted		
Season	-				
Career	-				

- Walk-on
- Appeared in two games in 2020-21
- Logged two minutes vs. South Carolina and recorded his first career steal
- Saw action vs. Morehead State in the last minute
- · Played in four games in his first season
- Made first appearance as a Wildcat in regular-season action vs. Eastern Kentucky
- Capped his high school career with 1,371 career points and 776 rebounds
  - Two-year captain
  - Named an All-10th Region First Team selection
  - Averaged 15.0 points and 9.5 rebounds per game as a senior
  - Had 13 double-doubles
  - Double-digit scorer over his final three seasons
  - Three-time All-District Team selection and a three-time All-District Tournament Team pick
  - Team claimed two District 40 titles
  - 10th Region runners-up in 2019



#### **BIO BLAST**

Birthday: July 15

Parents: Melissa and Lynn Canada

Major: Communication

I'll be your hero ...

His definition of a hero is someone who you can rely on and follow

Fan of the Wildcats ...

Born in Lexington, Ky., and cheered for the Wildcats growing up. De'Aaron Fox is his favorite former Wildcat

Giving back ...

Participated in Big Brothers, Big

Opponent	Date	GS	Min	FG-A	Pct.	3FG-A	Pct.	FT-A	Pct.	Off-Def-Tot	PF	Ast	то	Blk	Stl	Pts
MOREHEAD STATE	11/25/20		1	0-0	.000	0-0	.000	0-0	.000	0-0-0	0	0	0	0	0	0
RICHMOND	11/29/20					DNP - C	coach's c	lecision								
vs. Kansas	12/1/20					DNP - C	coach's c	lecision								
vs. Georgia Tech	12/6/20					DNP - C	coach's c	lecision								
NOTRE DAME	12/12/20					DNP - C	coach's c	lecision								
vs. North Carolina	12/19/20					DNP - C	coach's c	lecision								
at Louisville	12/26/20					DNP - C	coach's c	lecision								
at Mississippi State	1/2/21					DNP - C	Coach's c	lecision								
VANDERBILT	1/5/21					DNP - C	coach's c	lecision								
at Florida	1/9/21					DNP - C	coach's c	lecision								
ALABAMA	1/12/21					DNP - C	Coach's c	lecision								
at Auburn	1/16/21					DNP - C	coach's c	lecision								
at Georgia	1/20/21					DNP - C	coach's c	lecision								
- LSU	1/23/21					DNP - C	Coach's c	lecision								
at Alabama	1/26/21					DNP - C	Coach's c	lecision								
at Missouri	2/3/21					DNP - C	coach's c	lecision								
TENNESSEE	2/6/21					DNP - C	Coach's c	lecision								
ARKANSAS	2/9/21					DNP - C	Coach's c	lecision								
AUBURN	2/13/21					DNP - C	coach's c	lecision								
at Vanderbilt	2/17/21					DNP - C	Coach's c	lecision								
at Tennessee	2/20/21					DNP - C	Coach's c	lecision								
FLORIDA	2/27/21					DNP - C	Coach's c	lecision								
at Ole Miss	3/2/21					DNP - C	Coach's c	lecision								
SOUTH CAROLINA	3/6/21		2	0-0	.000	0-0	.000	0-0	.000	0-0-0	0	0	2	0	1	0
vs. Mississippi State	3/11/21					DNP - C	Coach's c	lecision								

A331313			
Season -			
Career -			
Steals			
Season 1, S	OUTH CA	ROLINA (3/	6/21)
Career 1, S	OUTH CA	ROLINA (3/	6/21)
Blocked Shots			
Season -			
Career -			
Minutes Played			
Season 2, S	OUTH CA	ROLINA (3/	6/21)
Career 2, S	OUTH CA	ROLINA (3/	6/21)
<b>M</b> ISCELLANEOU	S	2020-21	CAREER
Dunks		0	0
Double-Figure			
Scoring Games		0	0
Double-Figure			
Rebounding Gai	nes	0	0
Games With			
Double-Double		0	0
Games Led UK			
in Scoring		0	0
Games Led UK			
in Rebounding		0	0
Games Led UK			
in Assists		0	0
Games Led UK			
in Steals		0	0
Games Led UK			
in Blocks		0	0
Games With			
3+ Assists		0	0
Games With			
3+ Blocks		0	0
Games With			
3+ Steals		0	0
Games With			
3+ Three-Pointe	rs	0	0

	Career Statistics															
Year	GP-GS	Min-Avg	FG-FGA	Pct	3FG-FGA	Pct	FT-FTA	Pct	Off-Def-Tot-Avg	PF-FO	Ast	то	Blk	Stl	Pts	Avg
2019-20	4-0	3-0.8	0-0	.000	0-0	.000	0-0	.000	0-0-0-0.0	0-0	0	1	0	0	0	0.0
2020-21	2-0	3-1.5	0-0	.000	0-0	.000	0-0	.000	0-0-0-0.0	0-0	0	2	0	1	0	0.0
TOTAL	6-0	6-1.0	0-0	.000	0-0	.000	0-0	.000	0-0-0-0.0	0-0	0	3	0	1	0	0.0

## ZAN **PAYNE**

## R-Sophomore | G/F | 6-4 | 215 lbs | Lexington, Ky. | Lexington Catholic



#### @young\_payne2321

#### 2020-21 Season/Career Highs Points 2, SOUTH CAROLINA (3/6/21) Season 2, SOUTH CAROLINA (3/6/21) Career Rebounds 2, SOUTH CAROLINA (3/6/21) 2, SOUTH CAROLINA (3/6/21) Career Field Goals 1, SOUTH CAROLINA (3/6/21) Season Career 1, SOUTH CAROLINA (3/6/21) Field Goals Attempted 2, SOUTH CAROLINA (3/6/21) Season 2, SOUTH CAROLINA (3/6/21) 3-Point Field Goals Season Career 3-Point Field Goals Attempted Season Career Free Throws Season Career Free Throws Attempted Season Career Assists Season Career Steals Season

Career Blocked Shots Season Career Minutes Played

Season

MISCELLANEOUS	2020-21	CAREER	
Dunks	0	0	_
Double-Figure			
Scoring Games	0	0	_
Double-Figure			
Rebounding Games	0	0	
Games With			
Double-Double	0	0	
Games Led UK			
in Scoring	0	0	
Games Led UK			
in Rebounding	0	0	
Games Led UK			
in Assists	0	0	
Games Led UK			
in Steals	0	0	
Games Led UK			
in Blocks	0	0	
Games With			
3+ Assists	0	0	
Games With			
3+ Blocks	0	0	
Games With			
3+ Steals	0	0	
Games With			
3+ Three-Pointers	0	0	

3, SOUTH CAROLINA (3/6/21)

3, SOUTH CAROLINA (3/6/21)

#### @alexander.payne23

- Expected to graduate in August with a degree in communication
- Appeared in two games in 2020-21 after missing the first two seasons from a knee injury suffered in high school
- Played three minutes vs. South Carolina in the regular-season finale and scored his first points and grabbed his first two rebounds
- Made his collegiate debut with a minute of action against Morehead State
  - First action in any official game -- high school or college -- since February 2018
- Spent his first two seasons as Wildcat rehabbing his knee after suffering an injury during his senior season in high school. Took a medical redshirt in his first season
- Began practicing in early January for the first time in his college career
- A highly-productive player out of Lexington Catholic. Scored 1,282 career points, which ranks 14th all-time in program history
  - · Also collected 934 career rebounds, which ranks fourth all-time in school history
  - Three-year starter in high school
  - Averaged 19.3 points and 8.7 rebounds a game as a senior at Lexington Catholic



#### **BIO BLAST**

Birthday: June 29

Parents: Michelle and Kenny Payne

Major: Communication

Hitting the books ...

Two-time selection to the All-SEC Academic Team and a three-time Dean's List member

Gamer ...

Video game player, favorites are NBA2K and Fortnite

Greatest influence ...

His dad is his greatest influence on his life and in the game of basketball

Opponent	Date	GS	Min	FG-A	Pct.	3FG-A	Pct.	FT-A	Pct.	Off-Def-Tot	PF	Ast	то	Blk	Stl	Pts
MOREHEAD STATE	11/25/20		1	0-0	.000	0-0	.000	0-0	.000	0-0-0	0	0	0	0	0	0
RICHMOND	11/29/20					DNP - C	Coach's o	decision								
vs. Kansas	12/1/20					DNP - C	Coach's o	decision								
vs. Georgia Tech	12/6/20					DNP - C	Coach's o	decision								
NOTRE DAME	12/12/20					DNP - C	Coach's o	decision								
vs. North Carolina	12/19/20					DNP - C	Coach's o	decision								
at Louisville	12/26/20					DNP - C	Coach's o	decision								
at Mississippi State	1/2/21					DNP - C	Coach's o	decision								
VANDERBILT	1/5/21					DNP - C	Coach's o	decision								
at Florida	1/9/21					DNP - C	Coach's o	decision								
ALABAMA	1/12/21					DNP - C	Coach's o	decision								
at Auburn	1/16/21					DNP - C	Coach's o	decision								
at Georgia	1/20/21					DNP - C	Coach's o	decision								
LSU	1/23/21					DNP - C	Coach's o	decision								
at Alabama	1/26/21					DNP - C	Coach's o	decision								
at Missouri	2/3/21					DNP - C	Coach's o	decision								
TENNESSEE	2/6/21					DNP - C	Coach's o	decision								
ARKANSAS	2/9/21					DNP - C	Coach's o	decision								
AUBURN	2/13/21					DNP - C	Coach's o	decision								
at Vanderbilt	2/17/21					DNP - C	Coach's o	decision								
at Tennessee	2/20/21					DNP - C	Coach's o	decision								
FLORIDA	2/27/21					DNP - C	Coach's o	decision								
at Ole Miss	3/2/21					DNP - C	Coach's o	decision								
SOUTH CAROLINA	3/6/21		3	1-2	.500	0-0	.000	0-0	.000	1-1-2	0	0	0	0	0	2
vs. Mississippi State	3/11/21					DNP - C	Coach's o	decision								

	Career Statistics															
Year	GP-GS	Min-Avg	FG-FGA	Pct	3FG-FGA	Pct	FT-FTA	Pct	Off-Def-Tot-Avg	PF-FO	Ast	то	Blk	Stl	Pts	Avg
2020-21	2-0	4-2.0	1-2	.500	0-0	.000	0-0	.000	1-1-2-1.0	0-0	0	0	0	0	2	1.0
TOTAL	2-0	4-2.0	1-2	.500	0-0	.000	0-0	.000	1-1-2-1.0	0-0	0	0	0	0	2	1.0

## CAM'RON FLETCHER

## Freshman | Forward | 6-6 | 215 lbs | St. Louis | Vashon



#### @CamRonFletcer1

#### @ @camron

## 2020-21 SEASON/CAREER HIGHS

Season 9, MOREHEAD STATE (11/25/20)
Career 9, MOREHEAD STATE (11/25/20)

#### Rebounds

Season 6, RICHMOND (11/29/20) Career 6, RICHMOND (11/29/20)

#### **Field Goals**

Season 4, MOREHEAD STATE (11/25/20)
Career 4, MOREHEAD STATE (11/25/20)

#### **Field Goals Attempted**

Season 5, MOREHEAD STATE (11/25/20)
Career 5, MOREHEAD STATE (11/25/20)

#### 3-Point Field Goals

Season 1, MOREHEAD STATE (11/25/20)
Career 1, MOREHEAD STATE (11/25/20)

#### 3-Point Field Goals Attempted

 Season
 2, vs. Kansas (12/1/20)

 Career
 2, vs. Kansas (12/1/20)

#### Free Throws

Season -Career -

#### Free Throws Attempted

Season 2, SOUTH CAROLINA (3/6/21)
Career 2, SOUTH CAROLINA (3/6/21)
Assists

#### ASSISTS

Season 3, MOREHEAD STATE (11/25/20) Career 3, MOREHEAD STATE (11/25/20)

#### Steals

Season 2, vs. Kansas (12/1/20)

## Career 2, vs. Kansas (12/1/20) Blocked Shots

#### Season -

Career -Minutes Played

 Season
 17, MOREHEAD STATE (11/25/20)

 Career
 17, MOREHEAD STATE (11/25/20)

MISCELLANEOUS	2020-21	CAREER
Dunks	1	1
Double-Figure		
Scoring Games	0	0
Double-Figure		
Rebounding Games	0	0
Games With		
Double-Double	0	0
Games Led UK		
in Scoring	0	0
Games Led UK		
in Rebounding	0	0
Games Led UK		
in Assists	0	0
Games Led UK		
in Steals	2	2
Games Led UK		
in Blocks	0	0
Games With		
3+ Assists	1	1
Games With		
3+ Blocks	0	0
Games With		
3+ Steals	0	0
Games With		
3+ Three-Pointers	0	0

- Entered the transfer portal after the season
- Played six minutes vs. South Carolina in the regular-season finale and scored his first points since Nov. 29 vs. Richmond
- · Logged his first career start vs. Richmond
- Did a little bit of everything for the Wildcats in his collegiate debut vs. Morehead State with nine points, five boards, three assists and a steal in an efficient 17 minutes
- Consensus four-star prospect who was ranked as high as No. 49 in the country by Rivals
- Averaged 20.6 points, 9.8 rebounds and 2.7 blocks per game to lead Vashon High School to the Missouri State High School Activities Association Class 4 state semifinals before postseason play was canceled
- Named the Missouri Basketball Coaches Association Class 4 Player of the Year and was a MBCAC CLASS 5 All-State Team selection
- Two-time state champion
- During the 2019 Nike Elite Youth Basketball League, averaged 11.8 points, 6.5 rebounds and 1.4 assists per game
- Climbed the rankings after his surge in the Nike EYBL circuit and a standout performance at the NBPA Top 100 Camp in 2019



#### **BIO BLAST**

Birthday: July 10

**Parents:** Tamika Fletcher and Michael Henderson

**Major:** Undeclared/exploratory studies in agriculture

First flush ...

Dunked for the first time at age 13

Few of his favorites ...

Movie is Boyz n the Hood and favorite food is chicken

Best basketball memory ...

Winning the state championship

				<u>u</u> a	me-t	sy-Gai	me Si	atis	CICS							
Opponent	Date	GS	Min	FG-A	Pct.	3FG-A	Pct.	FT-A	Pct.	Off-Def-Tot	PF	Ast	то	Blk	Stl	P
MOREHEAD STATE	11/25/20		17	4-5	.800	1-1	1.000	0-0	.000	1-4-5	3	3	0	0	1	9
RICHMOND	11/29/20	*	15	2-3	.667	0-0	.000	0-0	.000	2-4-6	2	0	2	0	1	4
vs. Kansas	12/1/20		13	0-2	.000	0-2	.000	0-0	.000	0-2-2	0	0	0	0	2	0
vs. Georgia Tech	12/6/20		1	0-0	.000	0-0	.000	0-0	.000	0-0-0	0	0	0	0	0	0
NOTRE DAME	12/12/20		4	0-1	.000	0-1	.000	0-0	.000	0-0-0	0	0	0	0	0	0
vs. North Carolina	12/19/20		2	0-0	.000	0-0	.000	0-0	.000	0-0-0	1	0	0	0	1	0
at Louisville 12/26/20 DNP - Suspended																
at Mississippi State				DNP - C	oach's d	ecision										
VANDERBILT	1/5/21					DNP - C	oach's d	ecision								
at Florida 1/9/21 DNP - Coach's decision																
ALABAMA	1/12/21					DNP - C	oach's d	ecision								
at Auburn	1/16/21					DNP - C	oach's d	ecision								
at Georgia	1/20/21					DNP - C	oach's d	ecision								
LSU	1/23/21					DNP - C	oach's d	ecision								
at Alabama	1/26/21					DNP - C	oach's d	ecision								
at Missouri	2/3/21		1	0-0	.000	0-0	.000	0-0	.000	0-0-0	0	0	0	0	0	0
TENNESSEE	2/6/21					DNP - C	oach's d	ecision								
ARKANSAS	2/9/21					DNP - C	oach's d	ecision								
AUBURN	2/13/21					DNP - C	oach's d	ecision								
at Vanderbilt	2/17/21					DNP - C	oach's d	ecision								
at Tennessee	2/20/21					DNP - C	oach's d	ecision								
FLORIDA	A 2/27/21 DNP - Coach's decision															
at Ole Miss	3/2/21					DNP - C	oach's d	ecision								
SOUTH CAROLINA	3/6/21		6	1-2	.500	0-0	.000	0-2	.000	0-2-2	2	0	1	0	0	2
vs. Mississippi State	3/11/21		1	0-0	.000	0-0	.000	0-0	.000	0-0-0	0	0	0	0	0	0

							Career	Statis	itics							
Year	GP-GS	Min-Avg	FG-FGA	Pct	3FG-FGA	Pct	FT-FTA	Pct	Off-Def-Tot-Avg	PF-FO	Ast	то	Blk	Stl	Pts	Avg
2020-21	9-1	60-6.7	7-13	.538	1-4	.250	0-2	.000	3-12-15-1.7	10-0	3	3	0	5	15	1.7
TOTAL	9-1	60-6.7	7-13	.538	1-4	.250	0-2	.000	3-12-15-1.7	10-0	3	3	0	5	15	1.7

## ISAIAH **JACKSON**

## Freshman | Forward | 6-10 | 206 lbs | Pontiac, Mich. | Waterford Mott





#### @IJackson22

### @isaiahjackson22

#### 2020-21 SEASON/CAREER HIGHS

Points

18, AUBURN (2/13/21) Season 18, AUBURN (2/13/21) Career

Rebounds

15, LSU (1/23/21) Season Career 15, LSU (1/23/21)

Field Goals

6, at Georgia (1/20/21) Season Career 6, at Georgia (1/20/21)

Field Goals Attempted

Season 10, at Tennessee (2/20/21) Career 10, at Tennessee (2/20/21)

3-Point Field Goals

Season Career

3-Point Field Goals Attempted

Season 1, 2x, last vs. Kansas (12/1/20) Career 1, 2x, last vs. Kansas (12/1/20)

Free Throws

8. 3x. last at Tennessee (2/20/21) Season

Career 8, 3x, last at Tennessee (2/20/21)

Free Throws Attempted

11, AUBURN (2/13/21) Season 11, AUBURN (2/13/21) Career

Assists

Season 4, vs. Georgia Tech (12/6/20)

4, vs. Georgia Tech (12/6/20) Career

Steals

Career

Season 3, 2x, last at Missouri (2/3/21) 3, 2x, last at Missouri (2/3/21) Career

34, at Missouri (2/3/21)

**Blocked Shots** 8, vs. Kansas (12/1/20)

Season

Career 8, vs. Kansas (12/1/20) Minutes Played

34. at Missouri (2/3/21) Season

MISCELLANEOUS	2020-21	CAREER	
Dunks	22	22	
Double-Figure			
Scoring Games	8	8	
Double-Figure			
Rebounding Games	7	7	
Games With			
Double-Double	2	2	
Games Led UK			
in Scoring	3	3	
Games Led UK			
in Rebounding	12	12	
Games Led UK			
in Assists	0	0	
Games Led UK			
in Steals	6	6	
Games Led UK			
in Blocks	20	20	
Games With			
3+ Assists	1	1	
Games With			
3+ Blocks	9	9	
Games With			
3+ Steals	2	2	
Games With			
3+ Three-Pointers	0	0	

- · Declared for the NBA Draft after the season but left open the option to return to school
- Named to the All-SEC Freshman and All-SEC Defensive Team by the league's coaches
- Played his best offensive basketball down the stretch with six of the last seven games in double figures after two in the previous 18
  - Averaged 13.3 points, 6.9 rebounds and shot 63.3% during the seven-game stretch
- Led SEC and ranked 15th nationally in blocks per game (2.6)
- . Block percentage was 12.7%, eighth in the country and in line with UK record-setting shot blockers Anthony Davis (13.8% in 2011-12) and Nerlens Noel (13.2% in 2012-13)
- Led Kentucky with 165 total rebounds
- · Recorded two double-doubles on the season
  - 13 points and 10 rebounds in the regular-season finale vs. South Carolina
  - Career-high 18 points and 11 rebounds in home win vs. Auburn
- Named SEC Freshman of the week after posting 15 points and nine rebounds at Vanderbilt and 16 points and seven boards at Tennessee
- Grabbed 15 rebounds in just 16 minutes vs. LSU, the most rebounds by a Wildcat since Nick Richards hauled in 16 vs. Arkansas on Feb. 26, 2019
- Then-career-high 14 points with six boards, seven blocks and two steals vs. Alabama
- Seven points, 12 rebounds and eight swats vs. Kansas
  - First UK player with eight or more blocks since Willie Cauley-Stein's nine vs. Boise State on Dec. 10, 2013, and the most by a Wildcat vs. an AP top-10 opponent
- Considered a five-star prospect by Rivals and ranked No. 28 overall in the class
- Impressive athletic ability with an 86.5-inch wingspan and clocked the fastest 3/4-court sprint on the team at 3.21 seconds
- Averaged 19.7 points, 13.0 rebounds, 7.7 blocks, 3.3 assists and 2.1 steals per game for Waterford Mott his senior season
- Three-time All-State selection and four-time conference defensive player of the year
- During the Nike Elite Youth Basketball League in 2019, averaged 11.0 points, 6.2 rebounds and 2.7 blocks per game
- Named to the Jordan Brand Classic



#### **BIO BLAST**

Birthday: January 10

Parents: DeUngela and Wesley

Jackson

Major: Undeclared/exploratory studies in agriculture

First flush and favorite memory ...

Considers his favorite basketball memory to be his first dunk, which he did in the eighth grade at a basketball camp in Rochester, Michigan

#### UK bigs ...

Favorite Wildcats are Anthony Davis and Karl-Anthony Towns

Opponent	Date	GS	Min	FG-A	Pct.	3FG-A	Pct.	FT-A	Pct.	Off-Def-Tot	PF	Ast	TO	Blk	Stl	Pts
MOREHEAD STATE	11/25/20	*	17	4-5	.800	0-0	.000	1-2	.500	2-2-4	3	1	1	2	0	9
RICHMOND	11/29/20		25	2-8	.250	0-1	.000	2-5	.400	7-7-14	1	0	3	2	0	6
vs. Kansas	12/1/20	*	30	3-7	.429	0-1	.000	1-1	1.000	3-9-12	4	0	1	8	0	7
vs. Georgia Tech	12/6/20	*	32	4-8	.500	0-0	.000	1-1	1.000	3-9-12	3	4	3	1	1	9
NOTRE DAME	12/12/20	*	16	0-1	.000	0-0	.000	1-2	.500	2-3-5	3	1	0	1	0	1
vs. North Carolina	12/19/20	*	15	1-2	.500	0-0	.000	1-2	.500	1-4-5	5	0	2	1	0	3
at Louisville	12/26/20	*	21	2-6	.333	0-0	.000	3-4	.750	4-3-7	5	0	3	3	2	7
at Mississippi State	1/2/21	*	20	1-4	.250	0-0	.000	0-1	.000	1-1-2	2	1	1	4	3	2
VANDERBILT	1/5/21		16	1-2	.500	0-0	.000	2-2	1.000	2-3-5	2	0	0	2	0	4
at Florida	1/9/21		20	4-7	.571	0-0	.000	1-2	.500	1-5-6	1	2	4	4	1	9
ALABAMA	1/12/21		23	3-5	.600	0-0	.000	8-10	.800	3-3-6	3	0	3	7	2	14
at Auburn	1/16/21	*	11	0-3	.000	0-0	.000	2-2	1.000	0-1-1	0	0	0	2	0	2
at Georgia	1/20/21		21	6-6	1.000	0-0	.000	0-0	.000	2-2-4	0	0	1	4	0	12
LSU	1/23/21		16	2-5	.400	0-0	.000	2-2	1.000	4-11-15	3	0	1	1	0	6
at Alabama	1/26/21		16	2-4	.500	0-0	.000	2-2	1.000	1-4-5	4	1	2	2	1	6
at Missouri	2/3/21	*	34	3-6	.500	0-0	.000	2-4	.500	0-10-10	3	2	2	4	3	8
TENNESSEE	2/6/21	*	12	2-2	1.000	0-0	.000	0-0	.000	1-0-1	2	0	0	0	0	4
ARKANSAS	2/9/21	*	18	3-7	.429	0-0	.000	3-6	.500	0-3-3	5	1	0	2	0	9
AUBURN	2/13/21	*	31	5-8	.625	0-0	.000	8-11	.727	5-6-11	1	0	0	2	0	18
at Vanderbilt	2/17/21	*	21	5-5	1.000	0-0	.000	5-6	.833	2-7-9	5	1	2	2	0	15
at Tennessee	2/20/21	*	20	4-10	.400	0-0	.000	8-9	.889	2-5-7	4	0	2	2	1	16
FLORIDA	2/27/21	*	15	4-4	1.000	0-0	.000	3-4	.750	3-2-5	4	1	2	3	1	11
at Ole Miss	3/2/21	*	24	5-8	.625	0-0	.000	3-6	.500	0-3-3	5	1	1	3	1	13
SOUTH CAROLINA	3/6/21	*	26	5-8	.625	0-0	.000	3-4	.750	4-6-10	2	1	3	1	2	13
vs. Mississippi State	3/11/21	*	19	3-6	.500	0-0	.000	1-2	.500	0-3-3	5	0	1	2	1	7

	Career Statistics															
Year	GP-GS	Min-Avg	FG-FGA	Pct	3FG-FGA	Pct	FT-FTA	Pct	Off-Def-Tot-Avg	PF-FO	Ast	то	Blk	Stl	Pts	Avg
2020-21	25-18	519-20.8	74-137	.540	0-2	.000	63-90	.700	53-112-165-6.6	75-6	17	38	65	19	211	8.4
TOTAL	25-18	519-20.8	74-137	.540	0-2	.000	63-90	.700	53-112-165-6.6	75-6	17	38	65	19	211	8.4

## KAREEM WATKINS

Freshman | Guard | 5-8 | 145 lbs | Camden, N.J. | Kingsway Regional



#### 

EUE	0-21 SEAS	ON/CAREER	HIGHS
Points			
Season	-		
Career	-		
Rebounds			
Season	-		
Career	-		
Field Goal	s		
Season	-		
Career	-		
Field Goal	s Attempted		
Season	-		
Career	-		
3-Point Fie	eld Goals		
Season	-		
Career	-		
3-Point Fie	eld Goals Atte	mpted	
Season	-		
Career	-		
Free Thro	ws		
Season	-		
Career	-		
Free Thro	ws Attempted		
Season	-		
Career	-		
Assists			
Season	-		
Career	-		
Steals			
Season	-		
Career	-		
Blocked SI	nots		
Season	-		
Career	-		
Minutes P	layed		
	2, SOUTH C	٠,	
Caraar	2, SOUTH C	AROLINA (3/6	5/21)

Double-Figure Scoring Games Double-Figure Rebounding Games Games With Double-Double Games Led UK in Scoring Games Led UK in Rebounding Games Led UK in Assists Games Led UK in Steals Games Led UK in Blocks Games With 3+ Assists Games With 3+ Blocks Games With 3+ Steals Games With 3+ Three-Pointers

- Walk-on
- Saw his first and only career action with two minutes vs. South Carolina
- Appeared in all 26 games for Kingsway Regional during his senior season
- Averaged 8.7 points per game and notched 11 double-figure scoring efforts
- Knocked down multiple 3-pointers in 12 games
- Scored a season-high 19 points on six made 3s with four assists against Woodstown
- Also posted 16 points, five rebounds and four assists at Clearview and recorded 15 points, six boards and five dimes vs. Cumberland
- Dished out four or more assists in 14 games
- Produced three or more steals in 10 games
- Helped advance Kingsway to the 2020 NJSIAA Group 4 Championship field of 64
- Stepson of Dajuan Wagner, John Calipari's first one-and-done player at Memphis



#### **BIO BLAST**

Birthday: February 3

Parents: Syreeta Brittingham and

Dajuan Wagner

Major: Finance

Hidden talent ...

Can juggle

Pregame playlist ... Listens to NBA YoungBoy, Polo G

and Lil Durk

Favorites ...

Favorite food is chicken and his favorite movie is Friday

				Ga	me-l	By-Ga	me S	tatis	tics							
Opponent	Date	GS	Min	FG-A	Pct.	3FG-A	Pct.	FT-A	Pct.	Off-Def-To	t PF	Ast	то	Blk	Stl	Р
MOREHEAD STATE	11/25/20					DNP - C	oach's	decision								
RICHMOND	11/29/20					DNP - C	oach's	decision								
vs. Kansas	12/1/20					DNP - C	oach's	decision								
vs. Georgia Tech	12/6/20					DNP - C	oach's	decision								
NOTRE DAME	12/12/20					DNP - C	oach's	decision								
vs. North Carolina	12/19/20					DNP - C	oach's	decision								
at Louisville	12/26/20					DNP - C	oach's	decision								
at Mississippi State	1/2/21					DNP - C	oach's	decision								
VANDERBILT	1/5/21					DNP - C	oach's	decision								
at Florida	1/9/21	/21 DNP - Coach's decision														
ALABAMA	1/12/21	21 DNP - Coach's decision														
at Auburn	1/16/21					DNP - C	oach's	decision								
at Georgia	1/20/21					DNP - C	oach's	decision								
LSU	1/23/21					DNP - C	oach's	decision								
at Alabama	1/26/21					DNP - C	oach's	decision								
at Missouri	2/3/21					DNP - C	oach's	decision								
TENNESSEE	2/6/21					DNP - C	oach's	decision								
ARKANSAS	2/9/21					DNP - C	oach's	decision								
AUBURN	2/13/21					DNP - C	oach's	decision								
at Vanderbilt	2/17/21					DNP - C	oach's	decision								
at Tennessee	2/20/21					DNP - C	oach's	decision								
FLORIDA	2/27/21					DNP - C	oach's	decision								
at Ole Miss	3/2/21					DNP - C	oach's	decision								
SOUTH CAROLINA	3/6/21		2	0-0	.000	0-0	.000	0-0	.000	0-0-0	0	0	0	0	0	0
vs. Mississippi State	3/11/21					DNP - C	oach's	decision								

							Career :	Statis	tics							
Year	GP-GS	Min-Avg	FG-FGA	Pct	3FG-FGA	Pct	FT-FTA	Pct	Off-Def-Tot-Avg	PF-FO	Ast	то	Blk	Stl	Pts	Avg
2020-21	1-0	2-2.0	0-0	.000	0-0	.000	0-0	.000	0-0-0-0.0	0-0	0	0	0	0	0	0.0
TOTAL	1-0	2-2.0	0-0	.000	0-0	.000	0-0	.000	0-0-0-0.0	0-0	0	0	0	0	0	0.0

## OLIVIER **SARR**

## Senior | Forward | 7-0 | 237 lbs | Bordeaux, France | Wake Forest





#### @sarr\_olivier

## @ @olivier\_sarr

#### 2020-21 Season/Career Highs\*

Points

24, VANDERBILT (1/5/21) Season 30, NOTRE DAME (2/20/20) Career

Rebounds

13, at Georgia (1/20/21) Season Career 17, NOTRE DAME (2/20/20)

Field Goals

11. NOTRE DAME (12/12/20) Season 12, NOTRE DAME (2/20/20) Career

**Field Goals Attempted** 

Season 16, 2x, last at Mississippi St. (1/2/21) Career 18, vs. Pittsburgh (3/10/20)

3-Point Field Goals

3, ARKANSAS (2/9/21) Season 3, ARKANSAS (2/9/21) Career 3-Point Field Goals Attempted Season 5, ARKANSAS (2/9/21)

Career 5, ARKANSAS (2/9/21)

Free Throws

14, VANDERBILT (1/5/21) Season Career 14, VANDERBILT (1/5/21)

Free Throws Attempted

17, VANDERBILT (1/5/21) Season Career 17, VANDERBILT (1/5/21)

Assists

Season 4, ARKANSAS (2/9/21) 4, 2x, last ARKANSAS (2/9/21) Career

Steals

Season 2, at Alabama (1/26/21)

4, NORTH CAROLINA A&T (12/21/19) Career

**Blocked Shots** 

Season 4, 2x, last at Vanderbilt (2/17/21)

Career 5, at Charlotte (11/17/19)

Minutes Played

38. RICHMOND (11/29/20) Season Career 38, RICHMOND (11/29/20)

-21 CARE	ER*
64	ļ.
41	L
18	3
14	ļ.
12	2
34	ļ.
3	
9	
47	7
7	
8	
1	
1	
	1

- Declared for the NBA Draft after the season and plans to forgo his remaining eligibility
- One of 30 candidates for the Senior CLASS Award, which honors student-athletes who excel in four core areas: character, competition, classroom and community service
- Key leader on the team and one of three captains
- Expected to graduate in May with a degree in communication
- Named to the SEC Community Service Team
- Scored in double figures in nine of the last 12 games
- Recorded 14 or more points in the team's final three games
- · Team-high three double-doubles this season
  - · 13 points (with a career-high three 3-pointers) and 10 rebounds, plus career-high-tying four assists, vs. Arkansas
  - 17 points and 11 rebounds in a career-high 38 minutes vs. Richmond
  - 14 points, 12 rebounds and a career-high two 3-pointers in the nine-point comeback at Mississippi State, including a key 3-pointer in the second overtime
- Season-high 24 points with a 14-of-17 night at the foul line to go along with two blocks and seven boards in the win over Vanderbilt at home
- Led UK with 22 points, seven boards, three blocks and two assists against Notre Dame
- Granted immediate eligibility to play this season after transferring from Wake Forest
- Top wingspan on the team at 87.5 inches
- All-ACC Third Team selection and runner-up for ACC Most Improved Player in 2019-20
- Appeared in 85 career games with 31 starts for Wake Forest
- Played in 30 games for Wake Forest last season with 15 starts
- · Averaged 13.7 points and 9.0 rebounds per game
  - Led the team with 11 double-doubles and 33 blocks
  - Two-time ACC Player of the Week, becoming the 12th different Demon Deacon to win it twice in a season
  - Ended the season with six straight games in double figures, including 20 points and 13 rebounds vs. Pittsburgh in the finale
  - Tallied eight offensive boards in the game vs. Pitt, tying a school ACC Tournament record
  - Set career highs of 30 points and 17 rebounds vs. Notre Dame to become the third Deacon in the past 50 years to have a 30-and-15 game against an ACC opponent



#### **BIO BLAST**

Birthday: February 20

Parents: Marie and Massar Sarr

Major: Communication

Renaissance Man ...

Hobbies include fishing, yoga, playing cards, reading, cooking

Hidden talent ...

Can play the clarinet

The Dream ...

Favorite basketball player is Hakeem

Opponent	Date	GS	Min	FG-A	Pct.	3FG-A	Pct.	FT-A	Pct.	Off-Def-Tot	PF	Ast	то	Blk	Stl	Pts
MOREHEAD STATE	11/25/20	*	21	4-6	.667	0-0	.000	0-0	.000	2-1-3	3	1	1	2	0	8
RICHMOND	11/29/20	*	38	5-13	.385	0-0	.000	7-11	.636	4-7-11	3	0	5	1	0	17
vs. Kansas	12/1/20	*	15	4-6	.667	0-0	.000	0-0	.000	2-4-6	4	1	0	2	0	8
vs. Georgia Tech	12/6/20	*	30	1-4	.250	0-0	.000	4-4	1.000	0-3-3	4	2	2	0	0	6
NOTRE DAME	12/12/20	*	34	11-16	.688	0-1	.000	0-1	.000	2-5-7	3	2	2	3	0	22
vs. North Carolina	12/19/20	*	19	0-0	.000	0-0	.000	2-4	.500	1-3-4	5	1	3	1	0	2
at Louisville	12/26/20	*	22	0-4	.000	0-0	.000	1-2	.500	0-1-1	3	0	2	1	0	1
at Mississippi State	1/2/21	*	37	6-16	.375	2-2	1.000	0-0	.000	6-6-12	2	1	3	2	1	14
VANDERBILT	1/5/21	*	28	5-10	.500	0-1	.000	14-17	.824	1-6-7	5	2	0	2	1	24
at Florida	1/9/21	*	24	5-8	.625	0-1	.000	0-0	.000	1-1-2	3	2	0	0	1	10
ALABAMA	1/12/21	*	19	1-4	.250	0-0	.000	4-5	.800	2-3-5	1	2	2	0	0	6
at Auburn	1/16/21	*	14	3-5	.600	0-0	.000	0-1	.000	2-3-5	2	0	2	1	1	6
at Georgia	1/20/21	*	30	3-9	.333	0-1	.000	0-0	.000	3-10-13	3	2	2	1	1	6
LSU	1/23/21	*	12	3-5	.600	0-0	.000	7-8	.875	3-2-5	4	0	2	0	0	13
at Alabama	1/26/21	*	25	4-10	.400	0-1	.000	4-5	.800	0-4-4	3	0	1	1	2	12
at Missouri	2/3/21	*	12	4-6	.667	1-1	1.000	0-0	.000	1-1-2	5	2	2	0	1	9
TENNESSEE	2/6/21	*	27	5-9	.556	2-2	1.000	2-2	1.000	1-4-5	4	1	4	1	1	14
ARKANSAS	2/9/21	*	31	4-9	.444	3-5	.600	2-2	1.000	7-3-10	3	4	3	0	0	13
AUBURN	2/13/21	*	23	3-7	.429	1-3	.333	2-4	.500	2-1-3	2	3	4	4	0	9
at Vanderbilt	2/17/21	*	27	4-8	.500	0-1	.000	2-2	1.000	0-1-1	4	1	3	4	0	10
at Tennessee	2/20/21	*	30	2-7	.286	0-0	.000	6-6	1.000	2-5-7	1	2	2	1	0	10
FLORIDA	2/27/21	*	35	2-4	.500	0-1	.000	2-2	1.000	2-1-3	1	1	2	1	1	6
at Ole Miss	3/2/21	*	31	3-10	.300	1-2	.500	8-10	.800	2-1-3	2	0	0	1	0	15
SOUTH CAROLINA	3/6/21	*	21	6-10	.600	1-1	1.000	2-2	1.000	3-0-3	3	1	4	1	0	15
vs. Mississippi State	3/11/21	*	23	5-12	.417	1-3	.333	3-3	1.000	3-2-5	4	1	0	0	0	14

	Career Statistics															
Year	GP-GS	Min-Avg	FG-FGA	Pct	3FG-FGA	Pct	FT-FTA	Pct	Off-Def-Tot-Avg	PF-FO	Ast	TO	Blk	Stl	Pts	Avg
2017-18	30-0	453-15.1	32-92	.348	6-24	.250	27-45	.600	30-59-89-3.0	76-2	11	32	21	10	97	3.2
2018-19	25-16	540-21.6	54-114	.474	4-16	.250	43-61	.705	58-79-137-5.5	72-2	12	37	25	10	155	6.2
2019-20	30-15	802-26.7	137-260	.527	1-7	.143	137-180	.761	80-190-270-9.0	94-4	28	47	35	12	412	13.7
2020-21	25-25	628-25.1	93-198	.470	12-26	.462	72-91	.791	52-78-130-5.2	77-3	32	51	30	10	270	10.8
TOTAL	110-56	2423-22.0	316-664	.476	23-73	.311	279-377	.740	220-406-626-5.7	319-9	83	167	111	42	934	8.5

## OSCAR **TSHIEBWE**

Sophomore Forward 6-9 260 lbs Lubumbashi, Democratic Republic of the Congo Kennedy Catholic



#### @0scartshiebwe34

#### @ @oscar\_tshiebwe

# ## 2020-21 SEASON/CAREER HIGHS\* Points Season 14, vs. Gonzaga (12/2/20) Career 21, BOSTON (11/22/19) Rebounds Season 16, vs. VCU (11/26/20) Career 18, vs. Wichita State (11/27/19) Field Goals Season 6, 2x, last NORTHEASTERN (12/29/20)

Career 10, BOSTON (11/22/19)

Field Goals Attempted

Season 9, 2x, last NORTHEASTERN (12/29/20)

Career 16, at Oklahoma (2/8/20)
3-Point Field Goals

Season -Career -

3-Point Field Goals Attempted

Season -Career -

Free Throws

 Season
 4, vs. Gonzaga (12/2/20)

 Career
 9, vs. Wichita State (11/27/19)

Free Throws Attempted

Season 7, vs. VCU (11/26/20)

<u>Career 13, vs. Wichita State (11/27/19)</u>

Career Assists

Season 3, RICHMOND (12/13/20)
Career 3, RICHMOND (12/13/20)

Steals

Season 1, 4x, last IOWA STATE (12/18/20) Career 3, 2x, last vs. Texas Tech (1/29/20)

Blocked Shots

Season 1, 4x, last IOWA STATE (12/18/20)
Career 4, TEXAS TECH (1/11/20)

Minutes Played

 Season
 29, vs. VCU (11/26/20)

 Career
 36, vs. Wichita State (11/27/19)

MISCELLANEOUS	2020-21	CAREER
Dunks	5	31
Double-Figure		
Scoring Games	5	24
Double-Figure		
Rebounding Games	2	15
Games With		
Double-Double	2	12
Games Led UK		
in Scoring	0	10
Games Led UK		
in Rebounding	2	20
Games Led UK		
in Assists	0	0
Games Led UK		
in Steals	3	18
Games Led UK		
in Blocks	1	11
Games With		
3+ Assists	1	1
Games With		
3+ Blocks	0	3
Games With		
3+ Steals	0	2
Games With		
3+ Three-Pointers	0	0
*includes West Virgini	a statistics	

- Transferred to Kentucky in mid-January after a season and a half at West Virginia
- Joined the team in early February but was not be eligible for competition for the 2020-21 season under NCAA transfer rules; did practice with the team
- Tshiebwe on transferring to UK: "Kentucky just felt like the perfect place for me. I love
  the way they play, the coaches' players-first approach and just how Kentucky felt like
  home to me. I'm looking forward to coming in and helping the team this year in practice and I can't wait to compete for Big Blue Nation"
- Calipari on the addition of Tshiebwe: "We recruited Oscar two years ago and absolutely
  fell in love with his effort, his energy and his desire to improve. Oscar has a rare combination of strength and skill with tremendous length, not to mention he's a wonderful
  kid. There is no question his time at West Virginia was well spent playing for a terrific
  coach and friend in Bob Huggins. Oscar won't be able to play for us this season but
  we're looking forward to getting him here and be a part of this culture. He will really
  help us in practice"
- Named to the 2019-20 All-Big 12 Conference Second Team and Big 12 All-Freshman
- Started all 31 games as a freshman and led the team in scoring (11.2 points per game) and rebounding (9.3 boards per game)
- Led WVU as a freshman with 19 games in double figures and 10 double-doubles
- First in the Big 12 in offensive rebounds per game (4.1) and second in rebounds per game (9.3) as a freshman
- Led the country in offensive rebounding percentage (19.0%) in 2019-20
- Averaged 8.5 points and 7.8 rebounds this season until transferring
- Two double-doubles in 2019-20, including 12 points and 15 rebounds in his final game
- 7-foot-5 wing span
- Selected for McDonald's All American Game and Nike Hoop Summit in 2019
- Two-time Pennsylvania state champion
- 2019 Gatorade Pennsylvania Player of the Year after averaging 23.2 points as a senior



#### **BIO BLAST**

Birthday: November 27

**Parents:** Mbuyi and Kaya Rosalie Tshiebwe

Major: Communication

#### Did vou know ...

He moved to the United States when he was 16 and has not see his parents in person since then

#### He chose 34 because ...

His favorite big man of all-time is Hakeem Olajuwon, who wore No. 34 throughout his Hall of Fame career

#### Game-By-Game Statistics\*

Opponent	Date	GS	Min	FG-A	Pct.	3FG-A	Pct.	FT-A	Pct.	Off-Def-Tot	PF	Ast	то	Blk	Stl	Pts
vs. South Dakota St.	11/25/20	*	14	3-5	.600	0-0	.000	1-2	.500	1-2-3	4	0	0	0	1	7
vs. VCU	11/26/20	*	29	4-9	.444	0-0	.000	3-7	.429	8-8-16	0	0	2	1	0	11
vs. Western Ky.	11/27/20	*	17	2-5	.400	0-0	.000	1-2	.500	2-5-7	3	0	0	0	1	5
vs. Gonzaga	12/2/20	*	21	5-8	.625	0-0	.000	4-4	1.000	3-6-9	5	0	1	1	0	14
vs. Georgetown	12/6/20	*	21	3-6	.500	0-0	.000	3-5	.600	4-2-6	3	1	1	1	0	9
NORTH TEXAS	12/11/20	*	13	0-5	.000	0-0	.000	0-0	.000	5-2-7	2	1	2	0	0	0
RICHMOND	12/13/20	*	24	6-8	.750	0-0	.000	0-0	.000	1-4-5	1	3	1	0	1	12
IOWA STATE	12/18/20	*	21	4-5	.800	0-0	.000	4-5	.800	3-2-5	2	1	1	1	1	12
at Kansas	12/22/20	*	18	1-5	.200	0-0	.000	1-3	.333	4-1-5	3	1	3	0	0	3
NORTHEASTERN	12/29/20	*	21	6-9	.667	0-0	.000	0-0	.000	7-8-15	2	0	1	0	0	12

Ineligible for the rest of the season  $\mid$  \*at West Virginia

	Career Statistics															
Year	GP-GS	Min-Avg	FG-FGA	Pct	3FG-FGA	Pct	FT-FTA	Pct	Off-Def-Tot-Avg	PF-FO	Ast	то	Blk	Stl	Pts	Avg
2019-20	31-31	717-23.1	123-223	.552	0-0	.000	102-144	.708	128-159-287-9.3	85-1	11	53	32	23	348	11.2
2020-21	10-10	200-20.0	34-65	.523	0-0	.000	17-28	.607	38-40-78-7.8	25-1	7	12	4	4	85	8.5
TOTAL	41-41	917-22.4	157-288	.545	0-0	.000	119-172	.692	166-199-365-8.9	110-2	18	65	36	27	433	10.6

## LANCE WARE

## Freshman | Forward | 6-9 | 223 lbs | Camden, N.J. | Camden



#### @lanceware12 @ @lance.ware

#### 2020-21 SEASON/CAREER HIGHS

Points

8, at Missouri (2/3/21) Season Career 8, at Missouri (2/3/21)

Rebounds

13, at Mississippi St. (1/2/21) Season Career 13, at Mississippi St. (1/2/21)

Field Goals

3. 2x. last at Missouri (2/3/21) Season

3, 2x, last at Missouri (2/3/21) Career

**Field Goals Attempted** 

Season 5, at Louisville (12/26/20)

Career 5, at Louisville (12/26/20)

3-Point Field Goals

Season Career

3-Point Field Goals Attempted

Season Career

Free Throws

3. at Alabama (1/26/21) Season

Career 3, at Alabama (1/26/21)

Free Throws Attempted

5, at Louisville (12/26/20) Season 5, at Louisville (12/26/20)

Career **Assists** 

Season 4, at Mississippi State (1/2/21)

4, at Mississippi State (1/2/21) Career

Steals

Season 2, vs. North Carolina (12/19/20)

2, vs. North Carolina (12/19/20) Career

**Blocked Shots** 

Season 3, at Missouri (2/3/21) Career 3, at Missouri (2/3/21)

Minutes Played

35, at Mississippi State (1/2/21) Season Career 35, at Mississippi State (1/2/21)

MISCELLANEOUS	2020-21	CAREER
Dunks	3	3
Double-Figure		
Scoring Games	0	0
Double-Figure		
Rebounding Games	2	2
Games With		
Double-Double	0	0
Games Led UK		
in Scoring	0	0
Games Led UK		
in Rebounding	2	2
Games Led UK		
in Assists	0	0
Games Led UK		
in Steals	1	1
Games Led UK		
in Blocks	2	2
Games With		
3+ Assists	1	1
Games With		
3+ Blocks	1	1
Games With		
3+ Steals	0	0
Games With		
3+ Three-Pointers	0	0

- Key reserve for the Wildcats who added physicality and quality rebounding
- Appeared in 21 games with three starts
- Enjoyed a season-best performance at Missouri with eight points, 10 rebounds and a career-high three blocks in 29 minutes
- Seven points in the win vs. LSU
- Instrumental in the nine-point comeback at Mississippi State with a career-high 13 rebounds, a career-high four assists and four points in a career-high 35 minutes
- Solid breakthrough performance vs. North Carolina, scoring his first field goals in addition to seven rebounds in 21 minutes
- · Four-star prospect ranked as high as No. 36 in the class by Rivals
- · 85-inch wingspan
- Led high school team to a 29-1 record his senior season
- Averaged 11.8 points, 7.9 rebounds, 1.3 assists, 1.4 steals and 1.3 blocks for a team that won its final 25 games
- Squad claimed the South Jersey, Group 2 championship and the No. 1 spot in the final NJ.com Top 50 rankings
- Named the NJ.com Player of the Year and was a NJ.com All-State First Team selection
- Averaged 11.4 points, 6.0 rebounds and 1.3 blocks per game during the Nike Elite Youth Basketball League in 2019
- Also performed well at the Peach Jam finals in 2019, averaging 14.4 points, 6.4 rebounds and 2.4 blocks per game
- Selected to the Allen Iverson Roundball Classic
- Began pursuing basketball as a future career after meeting and training with Louisville great Pervis Ellison in middle school



#### **BIO BLAST**

Birthday: February 8

Parents: Monique Ripka and

Stephen Ware

Major: Undeclared/exploratory studies in agriculture

Why No. 55 ...

Because it is unique

What's playing pregame ...

Favorite memory on the court ... Going 29-1 his final season of high

Opponent	Date	GS	Min	FG-A	Pct.	3FG-A	Pct.	FT-A	Pct.	Off-Def-Tot	PF	Ast	то	Blk	Stl	Pts
MOREHEAD STATE	11/25/20		19	0-0	.000	0-0	.000	0-0	.000	0-5-5	3	0	0	2	1	0
RICHMOND	11/29/20		2	0-0	.000	0-0	.000	0-0	.000	0-0-0	3	0	1	0	0	0
vs. Kansas	12/1/20		10	0-0	.000	0-0	.000	1-2	.500	0-1-1	3	1	0	1	1	1
vs. Georgia Tech	12/6/20		2	0-0	.000	0-0	.000	2-2	1.000	1-0-1	0	0	1	0	0	2
NOTRE DAME	12/12/20		8	0-0	.000	0-0	.000	0-0	.000	0-2-2	1	0	1	0	0	0
vs. North Carolina	12/19/20		21	2-3	.667	0-0	.000	0-0	.000	4-3-7	5	0	1	0	2	4
at Louisville	12/26/20		13	1-5	.200	0-0	.000	2-5	.400	3-1-4	1	0	0	1	0	4
at Mississippi State	1/2/21		35	2-4	.500	0-0	.000	0-0	.000	5-8-13	2	4	3	1	1	4
VANDERBILT	1/5/21	*	15	0-0	.000	0-0	.000	1-2	.500	1-0-1	3	0	1	2	0	1
at Florida	1/9/21	*	6	0-0	.000	0-0	.000	0-0	.000	0-1-1	1	0	1	0	0	0
ALABAMA	1/12/21					DNP - C	Coach's c	decision								
at Auburn	1/16/21		22	1-4	.250	0-0	.000	2-3	.667	1-3-4	4	1	2	1	1	4
at Georgia	1/20/21	*	4	0-0	.000	0-0	.000	0-0	.000	0-1-1	0	0	1	0	0	0
LSU	1/23/21		17	3-3	1.000	0-0	.000	1-1	1.000	1-1-2	2	0	0	0	0	7
at Alabama	1/26/21		7	0-1	.000	0-0	.000	3-4	.750	1-0-1	1	0	1	0	0	3
at Missouri	2/3/21		29	3-4	.750	0-0	.000	2-4	.500	2-8-10	4	0	3	3	0	8
TENNESSEE	2/6/21		5	0-3	.000	0-0	.000	0-0	.000	2-0-2	1	0	1	0	0	0
ARKANSAS	2/9/21		4	0-0	.000	0-0	.000	0-0	.000	0-1-1	0	1	0	0	0	0
AUBURN	2/13/21		4	0-0	.000	0-0	.000	0-0	.000	0-0-0	0	0	1	0	0	0
at Vanderbilt	2/17/21		2	0-0	.000	0-0	.000	0-0	.000	0-0-0	1	0	0	0	0	0
at Tennessee	2/20/21					DNP - C	Coach's c	decision								
FLORIDA	2/27/21					DNP - C	Coach's c	decision								
at Ole Miss	3/2/21					DNP - C	Coach's c	decision								
SOUTH CAROLINA	3/6/21		11	1-2	.500	0-0	.000	0-0	.000	1-2-3	3	0	1	0	0	2
vs. Mississippi State	3/11/21		17	0-3	.000	0-0	.000	1-4	.250	2-2-4	3	1	0	0	0	1

	Career Statistics															
Year	GP-GS	Min-Avg	FG-FGA	Pct	3FG-FGA	Pct	FT-FTA	Pct	Off-Def-Tot-Avg	PF-FO	Ast	то	Blk	Stl	Pts	Avg
2020-21	21-3	253-12.0	13-32	.406	0-0	.000	15-27	.556	24-39-63-3.0	41-1	8	19	11	6	41	2.0
TOTAL	21-3	253-12.0	13-32	.406	0-0	.000	15-27	.556	24-39-63-3.0	41-1	8	19	11	6	41	2.0

## THE STAT CREW SYSTEM Kentucky Combined Team Statistics (as of Apr 07, 2021) All games

HOME

**AWAY** 

**NEUTRAL** 

**OVERALL** 

RECORD:

	CONF	AMES ERENC CONFE		Έ		9-16 8-9 1-7	- <b>L</b>		5-6 4-4 1-2			4-6 4-5 0-1			0	-4  -0  -4	<b></b>	_				
					Total		3-Poir	nt	F-Thro	W		Rebou	ınds									
##	Player	gp-gs	min		fg-fga	fg%	3fg-fga	3fg%	ft-fta	ft%	off	def	tot	avg	pf	dq	а		blk	stl	pts	avg
10	Davion Mintz	25-21	769		96-242	.397		.378	40-61	.656	19	60	79	3.2	49	1	77	47	5	25	288	11.5
03	Brandon Boston Jr.	25-24			103-290		30-100	.300		.785	33	79	112	4.5	49	1	40	36	4	33		11.5
30	Olivier Sarr	25-25		25.1	93-198	.470	12-26	.462	72-91	.791	52	78	130	5.2	77	3	32	51	30	10	270	10.8
12	Keion Brooks Jr.	16-3			64-145	.441	6-28	.214	31-39	.795	40	68	108	6.8	44	2	26	30	13	10	165	10.3
05	Terrence Clarke	8-6		28.5	32-76	.421	5-23	.217	8-17	.471	6	15	21	2.6	16	2	16	22	1	5	77	9.6
23	Isaiah Jackson	25-18			74-137	.540	0-2	.000	63-90	.700	53	112	165	6.6	75	6	17	38		19	211	8.4
02	Devin Askew	25-20		28.9	49-142	.345	15-54	.278	50-62	.806	9	55	64	2.6	46	0	73	50	7	23	163	6.5
11	Dontaie Allen	22-1		14.0	39-100	.390	31-78	.397	9-14	.643	5	29	34	1.5	16	0	6	17	6	8	118	5.4
00	Jacob Toppin	24-2		17.2		.444	4-13	.308	32-41	.780	22	63	85	3.5	26	0	16	20	6	11	124	5.2
55	Lance Ware	21-3		12.0	13-32	.406	0-0	.000	15-27	.556	24	39	63	3.0	41	1	8	19	11	6	41	2.0
21	Cam'Ron Fletcher	9-1	60		7-13	.538	1-4	.250	0-2	.000	3	12	15	1.7	10	0	3	3	0	5	15	1.7
20	Zan Payne	2-0	4		1-2	.500	0-0	.000	0-0	.000	1	1	2	1.0	0	0	0	0	0	0	2	1.0
14	Brennan Canada	2-0	3		0-0	.000	0-0	.000	0-0	.000	0	0	0	0.0	0	0	0	2	0	1	0	0.0
25	Kareerm Watkins	1-0	2		0-0	.000	0-0	.000	0-0	.000	0	0	0	0.0	0	0	0	0	0	0	0	0.0
13	Riley Welch	3-1	7	2.3	0-0	.000	0-0	.000	0-0	.000	0	1	1	0.3	1	0	0	1	0	1	0	0.0
	Team										33	39	72					13				
	Total	25	5050		615-1476		160-476		371-509	.729	300	651		38.0	450	16	314	349				70.4
	Opponents	25	5050		628-1521	.413	164-525	.312	334-451	.741	286	619	905	36.2	456	9	308	317	91	154	1754	70.2
SCC	EAM STATISTICS CORING Points per game Scoring margin ELD GOALS-ATT Field goal pct POINT FG-ATT -point FG pct -pt FG made per game REE THROWS-ATT Free throw pct -Throws made per game REBOUNDS Rebounds per game REBOUNDS Rebounding margin RESISTS RE		371- 3311-3	417 476 336 6.4 509 729 14.8 951 38.0 +1.8 314 12.6 349 14.0 -1.3 0.9 157 6.3 148 5.9 825	3 2213 10-204 4-43 2 Totals	54 .2 .2 .1 .2 .1 .3 .2 .2 .3 .3 .7 .7 .7 .7 .7 .7 .7 .7 .7 .7		1 1 2 3 4 4 * * * * * * * * * * * * * * * * *	Date 11/25/20 11/29/20 12/1/20 12/1/20 12/1/20 12/1/20 12/1/20 12/1/20 12/21 1/5/21 1/12/21 1/12/21 1/20/21 1/23/21 1/26/21 2/3/21 2/3/21 2/13/21 2/17/21 2/20/21 3/11/21 3/11/21 Conferer Elluegras Champic Holiday	M R V V S at at A at at A A at at s S S S how ons Cla	V/RV   s #7/5 s Georo OTRE s Georo OTRE RV/R Missi ANDE RV/R Aubu Georo V/RV   #9/8 #18/1 11/10 OUTH S Miss OUTH OUTH OUTH Nesses OUTH S Since	HEAD RICHN KANSE GIA TE DAMI PAND PAND PAND PAND PAND PAND PAND PAND	MOND as ech E E tth Cai isville State ida MA ma souri ESSE NSAS nesse	rolina E a   Le:	house	Inc	lianap	2	Scor 81-4 64-7 62-6 62-7 63-6 63-7 77-7 76-5 65-8 59-6 82-6 82-6 70-7 70-5 67-7 70-5 73-7	565945234856390521085104	3 3 3 3 3 3 3 3 3 3 3 3 3 3 3 3 3 3 3	Att. 075 075 075 075 075 075 075 075 075 075
Op	ponents	843 89	9	7	5 1754	1		4 =	: CBS Spo : SEC Tou	orts Cla	issic (	Rocke	t Mort	gage	FieldH	louse	e   Cle		d)			

## THE STAT CREW SYSTEM Kentucky Combined Team Statistics (as of Mar 06, 2021) Conference games only

HOME

**AWAY** 

**NEUTRAL** 

**OVERALL** 

7 10

5

1234

1214

586 631

572 630

Kentucky

Opponents

RECORD:

	ALL GA CONFE					8-9 8-9			4-4 4-4			4-5 4-5				-0 -0		_				
	NON-C			F		0-9			0-0			4-5 0-0				-0 -0						
	11011 0	O. 1. L.	12.10	_		0 0						0 0			Ū	Ŭ						
					Total		3-Poir	nt	F-Thro	w		Rebou	ınds									
##	Player	gp-gs	min	avg	fg-fga	fg%	3fg-fga	3fg%	ft-fta	ft%	off	def	tot	avg	pf	dq	а	to	blk	stl	pts	avg
10	Davion Mintz	17-17	555	32.6	67-173	.387	40-107	.374	26-39	.667	10	42	52	3.1	35	1	50	34	5	15	200	11.8
30	Olivier Sarr	17-17	426	25.1	63-137	.460	11-22	.500	55-66	.833	38	52	90	5.3	48	2	24	36	20	10	192	11.3
03	Brandon Boston Jr.	17-16	514	30.2	67-188	.356	25-67	.373	30-39	.769	15	49	64	3.8	36	1	28	20	3	25	189	11.1
12	Keion Brooks Jr.	15-3	357	23.8	61-138	.442	6-26	.231	27-35	.771	38	65	103	6.9	41	2	24	28	13	10	155	10.3
23	Isaiah Jackson	17-11	344	20.2	55-94	.585	0-0	.000	52-71	.732	31	72	103	6.1	46	3	11	24	45	15	162	9.5
02	Devin Askew	17-15	503	29.6	35-105	.333	10-38	.263	37-46	.804	7	38	45	2.6	36	0	58	34	6	17	117	6.9
00	Jacob Toppin	16-1	310	19.4	33-71	.465	4-10	.400	28-35	.800	16	49	65	4.1	21	0	13	14	6	9	98	6.1
11	Dontaie Allen	17-1	260	15.3	29-79	.367	23-59	.390	7-9	.778	4	27	31	1.8	12	0	6	13	6	6	88	5.2
55	Lance Ware	13-3	161	12.4	10-21	.476	0-0	.000	9-14	.643	14	25	39	3.0	22	0	6	15	7	2	29	2.2
20	Zan Payne	1-0	3	3.0	1-2	.500	0-0	.000	0-0	.000	1	1	2	2.0	0	0	0	0	0	0	2	2.0
21	Cam'Ron Fletcher	2-0	7	3.5	1-2	.500	0-0	.000	0-2	.000	0	2	2	1.0	2	0	0	1	0	0	2	1.0
14	Brennan Canada	1-0	2	2.0	0-0	.000	0-0	.000	0-0	.000	0	0	0	0.0	0	0	0	2	0	1	0	0.0
13	Riley Welch	2-1	6	3.0	0-0	.000	0-0	.000	0-0	.000	0	1	1	0.5	1	0	0	1	0	1	0	0.0
25	Kareerm Watkins	1-0	2		0-0	.000	0-0	.000	0-0	.000	0	0	0	0.0	0	0	0	0	0	0	0	0.0
	Team		_								25	25	50		_	-	_	11	-	-	-	
	Total	17	3450		422-1010	.418	119-329	.362	271-356	.761	199	448	647	38.1	300	9	220	233	111	111	1234	72.6
	Opponents	17	3450		430-1051		118-359		236-313	.754	202	424		36.8	313	7	209	217				71.4
	орроположи	.,	0 100		100 1001	. 10 7	110 007	.027	200 010	., 0 1	202		020	00.0	010	•	207	2.17	0,	100		,
TE	AM STATISTICS			UK	OP	Р			Date	0	ppone	ent							Scor	·e		Att.
	ORING			234	121			*	1/2/21		Missi		State				Wo		78-7			000
Р	oints per game			2.6	71.	4		*	1/5/21		ANDE						W		77-7			075
	coring margin			1.2	100 105	-			1/9/21		RV/R						W		76-5			324
	ELD GOALS-ATT		422-10		430-105				1/12/21		V/24 <i>F</i>		MA				L		65-8			075
	ield goal pct POINT FG-ATT		119-3	418 220	.40 118-35			*	1/16/21		Aubu						L		59-6			824
	-point FG pct			362	.32			*	1/20/21 1/23/21		Georg						L W		62-6 82-6			638 075
	-pt FG made per game			7.0	6.			*	1/26/21		#9/8		ma				L VV		59-7			055
	EE THROWS-ATT		271-3		236-31			*	2/3/21		#18/1						L		70-7			033
F	ree throw pct			761	.75			*	2/6/21		11/10			Ε			L		71-8			075
	-Throws made per game			5.9	13.			*	2/9/21	R'	V/RV	ARKA	NSAS				L		80-8			075
	BOUNDS			647	62			*	2/13/21		UBUR						W		82-8			075
	ebounds per game			8.1	36.	8		*	2/17/21		Vand						W		82-7			164
	ebounding margin SISTS			·1.2 220	20	10		*	2/20/21		#19/2		nesse	:e			W		70-5			191 075
	ssists per game			2.9	12.				2/27/21 3/2/21		LORIE : Ole N						L L		67-7 62-7			075 895
	IRNOVERS			233	21				3/6/21		OUTH		OLINIA				W		92-6			075
	urnovers per game			3.7	12.				3/0/21	٥.	00111	0/111	O LII W	•			**		,2 0	•	0	070
	urnover margin			0.9		-		* =	Conferen	ice gan	ne											
	ssist/turnover ratio			0.9	1.				Bluegras													
	EALS			111	10				Champio								lianap	olis)				
	teals per game			6.5	6.				: Holiday I													
	OCKS			111 6.5		7		4 =	: CBS Spo	orts Cla	issic (	Rocke	t Mort	gage	FieldH	ous	e   Cle	velan	d)			
	locks per game TENDANCE			600	3. 1712																	
	ome games-Avg/Game		8-30		9-190																	
	eutral site-Avg/Game		5 5	-	0-																	
	· ·																					
		st 2nd		T OT.																		

#### THE STAT CREW SYSTEM Kentucky Combined Team Statistics (as of Jan 26, 2021) Non-conference games

RECORD:	OVERALL	HOME	AWAY	NEUTRAL
ALL GAMES	1-6	1-2	0-1	0-3
CONFERENCE	0-0	0-0	0-0	0-0
NON-CONFERENCE	1-6	1-2	0-1	0-3

					Total		3-Poir	nt	F-Thro	W		Rebou	ınds									
##	Player	gp-gs	min	avg	fg-fga	fg%	3fg-fga	3fg%	ft-fta	ft%	off	def	tot	avg	pf	dq	a	to	blk	stl	pts	avg
03	Brandon Boston Jr.	7-7	222	31.7	36-98	.367	5-32	.156	21-26	.808	18	27	45	6.4	13	0	9	16	1	8	98	14.0
05	Terrence Clarke	7-6	219	31.3	31-72	.431	5-22	.227	8-17	.471	6	15	21	3.0	16	2	13	21	1	5	75	10.7
10	Davion Mintz	7-3	181	25.9	23-59	.390	12-34	.353	14-21	.667	9	16	25	3.6	13	0	19	13	0	9	72	10.3
30	Olivier Sarr	7-7	179	25.6	25-49	.510	0-1	.000	14-22	.636	11	24	35	5.0	25	1	7	15	10	0	64	9.1
02	Devin Askew	7-5	198	28.3	14-36	.389	5-16	.313	13-16	.813	2	16	18	2.6	10	0	15	16	1	5	46	6.6
23	Isaiah Jackson	7-6	156	22.3	16-37	.432	0-2	.000	10-17	.588	22	37	59	8.4	24	2	6	13	18	3	42	6.0
00	Jacob Toppin	7-0	95	13.6	11-27	.407	0-3	.000	4-6	.667	5	13	18	2.6	4	0	2	5	0	2	26	3.7
21	Cam'Ron Fletcher	6-1	52	8.7	6-11	.545	1-4	.250	0-0	.000	3	10	13	2.2	8	0	3	2	0	5	13	2.2
11	Dontaie Allen	4-0	20	5.0	2-6	.333	2-6	.333	1-2	.500	1	0	1	0.3	4	0	0	4	0	0	7	1.8
55	Lance Ware	7-0	75	10.7	3-8	.375	0-0	.000	5-9	.556	8	12	20	2.9	16	1	1	4	4	4	11	1.6
20	Zan Payne	1-0	1	1.0	0-0	.000	0-0	.000	0-0	.000	0	0	0	0.0	0	0	0	0	0	0	0	0.0
13	Riley Welch	1-0	1	1.0	0-0	.000	0-0	.000	0-0	.000	0	0	0	0.0	0	0	0	0	0	0	0	0.0
14	Brennan Canada	1-0	1	1.0	0-0	.000	0-0	.000	0-0	.000	0	0	0	0.0	0	0	0	0	0	0	0	0.0
	Team										6	13	19					2				
	Total	7	1400		167-403	.414	30-120	.250	90-136	.662	91	183	274	39.1	133	6	75	111	35	41	454	64.9
	Opponents	7	1400		168-409	.411	41-149	.275	89-127	.701	71	162	233	33.3	126	2	83	87	21	49	466	66.6

TEAM STATISTICS	UK	OPP
SCORING	454	466
Points per game	64.9	66.6
Scoring margin	-1.7	-
FIELD ĞOALŠ-ATT	167-403	168-409
Field goal pct	.414	.411
3 POINT FĠ-ATT	30-120	41-149
3-point FG pct	.250	.275
3-pt FG made per game	4.3	5.9
FREE THROWS-ATT	90-136	89-127
Free throw pct	.662	.701
F-Throws made per game	12.9	12.7
REBOUNDS	274	233
Rebounds per game	39.1	33.3
Rebounding margin	+5.9	-
ASSISTS	75	83
Assists per game	10.7	11.9
TURNOVERŠ	111	87
Turnovers per game	15.9	12.4
Turnover margin	-3.4	-
Assist/turnover ratio	0.7	1.0
STEALS	41	49
Steals per game	5.9	7.0
BLOCKS	35	21
Blocks per game	5.0	3.0
ATTENDANCE	9225	3281
Home games-Avg/Game	3-3075	1-3281
Neutral site-Avg/Game	-	3-0

Score by Periods	1st	2nd	Totals
Kentucky	230	224	454
Opponents	227	239	466

	Date	Opponent		Score	Att.
1	11/25/20	MOREHEAD STATE	W	81-45	3075
1	11/29/20	RV/RV RICHMOND	L	64-76	3075
2	12/1/20	vs #7/5 Kansas	L	62-65	0
3	12/6/20	vs Georgia Tech	L	62-79	0
	12/12/20	NOTRE DAME	L	63-64	3075
4	12/19/20	vs #22/21 North Carolina	L	63-75	0
	12/26/20	at RV/RV Louisville	L	59-62	3281

<sup>\* =</sup> Conference game

<sup>1 =</sup> Bluegrass Showcase (Rupp Arena | Lexington, Ky.) 2 = Champions Classic (Bankers Life Fieldhouse | Indianapolis)

<sup>3 =</sup> Holiday Hoopsgiving (State Farm Arena | Atlanta) 4 = CBS Sports Classic (Rocket Mortgage FieldHouse | Cleveland)

# THE STAT CREW SYSTEM Kentucky Team Game-by-Game Comparison (as of Apr 07, 2021) All games

Opponent	1st 2nd	Score	Mar	Total FG	FG Pct	3-Pointers	3FG Pct	Free Throws	FT Pct	Rebo	unds	Assist	T/Over	Block	Steal	Fouls
MOREHEAD STATE	45/26 36/19	81-45	+36	33-59/17-50	.559/.340	6-16/3-21	.375/.143	9-14/8-16	.643/.500	37/25	+12	18/7	15/20	6/1	8/5	18/18
RV/RV RICHMOND	32/28 32/48	64-76	(12)	22-61/29-67	.361/.433	0-10/7-25	.000/.280	20-33/11-14	.606/.786	54/31	+23	5/15	21/10	3/2	4/10	15/24
#7/5 Kansas	35/29 27/36	62-65	(3)	22-61/20-67	.361/.299	3-21/5-21	.143/.238	15-20/20-30	.750/.667	43/47	(4)	8/9	16/11	12/4	7/8	26/16
Georgia Tech	27/34 35/45	62-79	(17)	22-49/31-60	.449/.517	8-20/8-21	.400/.381	10-11/9-11	.909/.818	28/23	+5	16/20	21/6	1/5	4/15	13/14
NOTRE DAME	26/48 37/16	63-64	(1)	27-62/23-52	.435/.442	5-23/7-21	.217/.333	4-6/11-12	.667/.917	30/34	(4)	14/9	11/16	4/4	6/4	16/12
#22/21 North Carolina	38/34 25/41	63-75	(12)	21-53/26-61	.396/.426	3-13/5-20	.231/.250	18-30/18-29	.600/.621	42/38	+4	8/14	16/11	4/3	5/2	30/25
RV/RV Louisville	27/28 32/34	59-62	(3)	20-58/22-52	.345/.423	5-17/6-20	.294/.300	14-22/12-15	.636/.800	40/35	+5	6/9	11/13	5/2	7/5	15/17
Mississippi State	30/35 31/26	78-73	+5	32-77/26-69	.416/.377	11-21/5-15	.524/.333	3-8/16-23	.375/.696	48/46	+2	18/17	18/16	10/7	10/10	15/14
VANDERBILT	33/40 44/34	77-74	+3	23-55/27-64	.418/.422	5-13/10-27	.385/.370	26-32/10-14	.813/.714	29/42	(13)	8/14	2/9	9/2	6/1	19/26
RV/RV Florida	35/29 41/29	76-58	+18	29-52/21-56	.558/.375	6-13/9-20	.462/.450	12-13/7-13	.923/.538	31/30	+1	18/10	14/16	7/4	10/4	14/12
RV/24 ALABAMA	30/42 35/43	65-85	(20)	21-61/31-68	.344/.456	4-18/14-30	.222/.467	19-24/9-13	.792/.692	44/36	+8	7/15	19/11	9/3	5/9	18/23
Auburn	25/21 34/45	59-66	(7)	23-57/23-60	.404/.383	4-17/5-24	.235/.208	9-16/15-21	.563/.714	38/41	(3)	7/11	18/14	6/4	10/7	20/19
Georgia	27/30 35/33	62-63	(1)	24-57/26-67	.421/.388	1-13/4-16	.077/.250	13-18/7-9	.722/.778	41/36	+5	11/12	17/11	6/2	5/10	11/15
RV/RV LSU	49/36 33/33	82-69	+13	27-64/25-65	.422/.385	7-26/4-23	.269/.174	21-26/15-22	.808/.682	46/31	+15	15/6	9/5	4/4	3/3	20/23
#9/8 Alabama	32/35 27/35	59-70	(11)	19-54/20-51	.352/.392	6-14/6-20	.429/.300	15-17/24-28	.882/.857	34/34	-	11/14	17/14	5/5	9/6	25/15
#18/17 Missouri	27/40 43/35	70-75	(5)	26-55/24-61	.473/.393	9-20/9-21	.450/.429	9-16/18-26	.563/.692	39/37	+2	13/13	17/12	9/3	7/8	24/16
#11/10 TENNESSEE	42/34 29/48	71-82	(11)	25-65/32-68	.385/.471	4-17/5-19	.235/.263	17-19/13-15	.895/.867	37/41	(4)	10/10	13/11	4/6	5/5	18/22
RV/RV ARKANSAS	35/36 45/45	80-81	(1)	25-61/27-62	.410/.435	14-26/9-24	.538/.375	16-25/18-23	.640/.783	42/33	+9	18/12	11/6	2/3	1/8	18/19
AUBURN	30/36 52/44	82-80	+2	27-63/30-73	.429/.411	11-24/11-30	.458/.367	17-25/9-10	.680/.900	36/44	(8)	15/12	13/17	10/8	8/5	15/20
Vanderbilt	42/30 40/48	82-78	+4	25-61/26-65	.410/.400	8-26/4-23	.308/.174	24-25/22-28	.960/.786	40/39	+1	17/10	15/14	11/3	7/8	21/22
#19/20 Tennessee	45/30 25/25	70-55	+15	23-57/18-56	.404/.321	7-14/6-22	.500/.273	17-20/13-16	.850/.813	43/31	+12	12/12	11/10	4/5	7/4	15/14
FLORIDA	39/38 28/33	67-71	(4)	19-48/25-48	.396/.521	4-20/7-15	.200/.467	25-29/14-16	.862/.875	25/27	(2)	7/12	15/16	6/0	6/6	15/18
Ole Miss	29/32 33/38	62-70	(8)	21-56/23-50	.375/.460	5-20/8-13	.250/.615	15-25/16-19	.600/.842	28/42	(14)	16/15	7/17	4/4	5/4	15/19
SOUTH CAROLINA	36/28 56/36	92-64	+28	33-67/26-68	.493/.382	13-27/2-17	.481/.118	13-18/10-17	.722/.588	46/36	+10	17/14	17/18	5/4	7/5	17/16
Mississippi State	30/44 43/30	73-74	(1)	26-63/30-61	.413/.492	11-27/5-17	.407/.294	10-17/9-11	.588/.818	30/46	(16)	19/16	5/13	2/3	5/2	17/17

Note: Game totals are displayed in the format TEAM/OPPONENT for each category

## **BOX SCORES**

## GAME ONE #10/9 KENTUCKY 81, MOREHEAD STATE 45



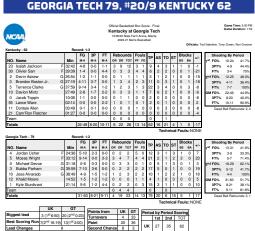
## GAME TWO RV/RV RICHMOND 76, #10/9 KENTUCKY 64

	nond - 76			cord: 24														ily, Vi			
uçnn	1011d = 76		ne	FG.	3P	FT	Re	hou	nds	Foul	ı I				Ric	ocks		1	Shootii	ng By Po	eriod
NO.	Name		Min	M-A	M-A	M-A	OR	DR	TOT	PF FI		AS	то	ST	BS	BA	+/-	12	t FG%	10-35	28.6%
3	Tyler Burton	F	25:55	4-8	1-3	2-2	0	4	4	3 2	11	0	1	0	1	0	12	Ш	3PT%	2-12	16.7%
4	Nathan Cavo	F	35:57	8-13	0-0	2-5	2	4	6	3 4	18	1	4	1	0	3	11	Ш	FT%	6-6	100%
33	Grant Golden	F	20:44	4-9	1-1	4-4	2	5	7	4 3	13	5	1	1	0	0	5	20	nd FG%	19-32	59.4%
00	Jacob Gilyard	G	35:30	3-13	0-8	0-0	0	4	4	3 1	6	6	1	5	0	0	15	Ш	3PT%	5-13	38.5%
1	Blake Francis	G	39:07	6-19	3-10	3-3	1	2	3	2 3	18	2	2	3	0	0	12	Ш	FT%	5-8	62.5%
15	Matt Grace		14:06	1-2	1-2	0-0	0	1	1	5 2		0	0	0	0	0	1	GI	M FG%	29-67	43.3%
22	Andre Gustavson		16:44	3-3	1-1	0-0	0	3	3	0 0	7	1	0	0	0	0	1	Ш	3PT%	7-25	28.0%
21	Isaiah Wilson		05:23	0-0	0-0	0-0	0	0	0	1 0	0	0	0	0	0	0	-3	Ш	FT%	11-14	78.6%
2	Souleymane Koureissi		06:34	0-0	0-0	0-0	0	0	0	3 (	0	0	1	0	1	0	6	_	Dond	Rail Rely	ounds: 2.1
~																					
				00	00		1	2	3		0	Ė	0		_	Ť	-		Dead		
Fota	n			29-67 cord: 1-	7-25		6	2 25	31	24 1	0	15 Te	10	10 ical	2 Foul	3 ls::N	12		Dead		
ota ota entu	n Is ocky - 64			29-67	7-25	11-14 FT	6 Rei	25 bour	31	24 1	76	Te	10 echn	ical		ls::N	12 ONE		Shootii	ng By Pe	eriod
ota ota entu	n Is ocky - 64 Name			29-67 cord: 1- FG M-A	7-25	11-14 FT M-A	6 Rei	25 bout	31 nds	24 1	0 76	AS	10 echn	ical	Foul Blo	ls::N cks BA	12 ONE	,,,	Shootii	ng By Po	eriod 44.0%
ota entu NO.	n Is Is Is Incky - 64 Name Cam'Ron Fletcher	F	Re Min 14:10	29-67 cord: 1- FG M-A 2-3	7-25 1 3P M-A	11-14 FT M-A	Rei on 2	25 bour pr 4	31 nds ror 6	Fouls	0 76 TP	AS 0	10 echn TO	ST 1	Blo Bs	cks BA	12 ONE	1*	Shootii If FG% 3PT%	11-25	44.0%
Fota Fota entu	n Is Seky - 64  Name Cam'Ron Fletcher Olivier Sarr	F	Min 14:10 38:00	29-67 cord: 1- FG M-A 2-3 5-13	7-25 3P M-A 0-0 0-0	FT M-A 0-0 7-11	Re on 2 4	bour on 4 7	31 nds ror 6 11	24 1 Fouls pr ro 2 0 3 1	0 76 <b>TP</b> 4 17	AS 0 0	TO 2 5	ST 1 0	Blo es 0	cks BA 0	12 ONE +/- -7 -6	ľ	Shootii If FG% 3PT% FT%	11-25 0-4 10-17	44.0% 0.0% 58.8%
NO. 21 30 2	n lis  cky - 64  Name Cam'Ron Fletcher Olivier Sarr Devin Askew	F	Min 14:10 38:00 35:23	29-67 FG M-A 2-3 5-13 0-3	7-25 3P M-A 0-0 0-0 0-2	FT M-A 0-0 7-11 2-2	Rei on 2 4 0	bour pr 4 7 3	31 nds ror 6 11 3	24 1 Foul: pr ro 2 0 3 1: 1 2	0 76 TP 4 17 2	AS 0 0 2	TO 2 5 3	ST 1 0 0	Blo es 0 1	cks BA 0 0	12 ONE +/- -7 -6 -5	ľ	Shootii If FG% 3PT%	11-25	44.0%
NO. 21 30 2 3	n lis scky - 64  Name Cam'Ron Fletcher Olivier Sarr Devin Askew Brandon Boston Jr.	F G	Min 14:10 38:00 35:23 37:42	29-67 FG M-A 2-3 5-13 0-3 8-20	7-25 1 3P M-A 0-0 0-0 0-2 0-3	FT M-A 0-0 7-11 2-2 4-6	Rei on 2 4 0 5	25 bour pr 4 7 3 5	31 nds ror 6 11 3 10	24 1 Fouls pr ro 2 0 3 1 1 2 2 3	0 76 TP 4 17 2 20	AS 0 0 2 2 2	10 TO 2 5 3 2	ST 1 0 0	Blo es 0 1 0	cks BA 0 0 0	12 ONE +/- -7 -6 -5 -12	ľ	Shootii FG% 3PT% FT% ad FG% 3PT%	11-25 0-4 10-17 11-36 0-6	44.0% 0.0% 58.8% 30.6% 0.0%
rota rota 21 30 2 3 5	Name Cam'Ron Fletcher Olivier Sarr Devin Askew Brandon Boston Jr. Terrence Clarke	F	Min 14:10 38:00 35:23 37:42 34:59	29-67 FG M-A 2-3 5-13 0-3 8-20 5-10	7-25 1 3P M-A 0-0 0-0 0-2 0-3 0-2	FT M-A 0-0 7-11 2-2 4-6 5-9	Rei on 2 4 0 5	25 bour pn 4 7 3 5	31 nds ror 6 11 3 10 6	24 1 Fouls pr rc 2 0 3 1 1 2 2 3 2 5	0 5 76 TP 4 17 2 20 15	AS 0 0 2 2 1	10 2 5 3 2 4	ST 1 0 0 1 1 1	Blo es 0 1 0 0	0 0 0 0 1	12 ONE -/- -7 -6 -5 -12 -15	2"	Shootii  FG%  3PT%  FT%  d FG%  3PT%  FT%	11-25 0-4 10-17 11-36 0-6 10-16	44.0% 0.0% 58.8% 30.6% 0.0% 62.5%
Feat Fota Sentu 21 30 2 3 5 10	n Is	F G	Min 14:10 38:00 35:23 37:42 34:59 09:55	29-67 FG M-A 2-3 5-13 0-3 8-20 5-10 0-4	7-25 3P M-A 0-0 0-0 0-2 0-3 0-2 0-2	FT M-A 0-0 7-11 2-2 4-6 5-9 0-0	6 Re on 2 4 0 5 1 1	25 bour pr 4 7 3 5 5	31 ads rot 6 11 3 10 6 1	24 1 Foul: pr re 2 0 3 1: 1 2 2 3 2 5 1 0	0 5 76 4 17 2 20 15 0	AS 0 0 2 2 1 0	10 2 5 3 2 4 0	ST 1 0 0 1 1 1 1	Blo es 0 1 0 0 0	0 0 0 1	12 ONE -7 -6 -5 -12 -15 -5	2"	Shootii  FG% 3PT% FT% 4FG% 3PT% FT% MFG%	11-25 0-4 10-17 11-36 0-6 10-16 22-61	44.0% 0.0% 58.8% 30.6% 0.0% 62.5% 36.1%
Fear Fota Sentu 21 30 2 3 5 10 23	n Is Sky - 64  Name Cam'Ron Fletcher Ofwier Sarr Devin Askew Brandon Boston Jr. Terrence Ctarke Davion Mintz Isaiah Jackson	F G	Min 14:10 38:00 35:23 37:42 34:59 09:55 25:50	29-67 FG M-A 2-3 5-13 0-3 8-20 5-10 0-4 2-8	7-25 3P M-A 0-0 0-0 0-2 0-3 0-2 0-2 0-2 0-1	FT M-A 0-0 7-11 2-2 4-6 5-9 0-0 2-5	6 Re on 2 4 0 5 1 1 7	25 bour 4 7 3 5 5 0 7	31 10 6 11 3 10 6 1 14	24 1 Fould pr Fo 2 0 3 1 1 2 2 3 1 0 1 3	0 5 76 4 17 2 20 15 0 6	AS 0 0 2 2 1 0 0 0	10 2 5 3 2 4 0 3	ST 1 0 0 1 1 1 0 0	Bio 88 0 1 0 0 0 0 2	0 0 0 1 1	12 ONE -7 -6 -5 -12 -15 -5 -5	2"	Shootii  *FG%  3PT%  FT%  *FG%  3PT%  FT%  M FG%  3PT%  3PT%	11-25 0-4 10-17 11-36 0-6 10-16 22-61 0-10	44.0% 0.0% 58.8% 30.6% 0.0% 62.5% 36.1% 0.0%
Total Fotal Sentu 21 30 2 3 5 10 23 55	Name Cam'Ron Fletcher Olivier Sarr Devin Askow Brandon Boston Jr. Terrence Clarke Davion Mintz Isaiah Jackson Lance Ware	F G	Min 14:10 38:00 35:23 37:42 34:59 09:55 25:50 02:00	29-67 FG M-A 2-3 5-13 0-3 8-20 5-10 0-4 2-8 0-0	7-25 3P M-A 0-0 0-2 0-3 0-2 0-2 0-1 0-0	FT M-A 0-0 7-11 2-2 4-6 5-9 0-0 2-5 0-0	Rei on 2 4 0 5 1 1 7 0	25 bour pr 4 7 3 5 5	31 ads rot 6 11 3 10 6 1	24 1 Fouls pr re 2 0 3 1 1 2 2 3 2 5 1 0 1 3 3 0	0 76 76 4 17 2 20 15 0 6 0	0 0 2 2 1 0 0 0 0	10 2 5 3 2 4 0 3 1	ST 1 0 0 1 1 1 0 0 0	Blo 85 0 1 0 0 0 0 2 0	0 0 0 0 1 1 0 0	12 ONE -7 -6 -5 -12 -15 -5 -5 -6	2"	Shootin FG% 3PT% FT% d FG% 3PT% FT% M FG% 3PT% FT%	11-25 0-4 10-17 11-36 0-6 10-16 22-61 0-10 20-33	44.0% 0.0% 58.8% 30.6% 0.0% 62.5% 36.1% 0.0% 60.6%
NO. 21 30 5 10 23 55 0	n Is   kky - 64  Name Cam Ron Fletcher Ofivier Sarr Devin Askew Brandon Boston Jr. Terrence Ctarke Davion Mintz. Isaiah Jackson Lance Ware Jacob Toppin	F G	Min 14:10 38:00 35:23 37:42 34:59 09:55 25:50	29-67 FG M-A 2-3 5-13 0-3 8-20 5-10 0-4 2-8	7-25 3P M-A 0-0 0-0 0-2 0-3 0-2 0-2 0-2 0-1	FT M-A 0-0 7-11 2-2 4-6 5-9 0-0 2-5	6 Re on 2 4 0 5 1 1 7 0 0 0	25 bour 4 7 3 5 5 0 7	31 nds tot 6 11 3 10 6 1 14 0 1	24 1 Fould pr Fo 2 0 3 1 1 2 2 3 1 0 1 3	TP 4 17 2 20 15 0 6 0 0	AS 0 0 2 2 1 0 0 0	10 2 5 3 2 4 0 3 1	ST 1 0 0 1 1 1 0 0	Bio 88 0 1 0 0 0 0 2	0 0 0 1 1	12 ONE -7 -6 -5 -12 -15 -5 -5	2"	Shootin FG% 3PT% FT% d FG% 3PT% FT% M FG% 3PT% FT%	11-25 0-4 10-17 11-36 0-6 10-16 22-61 0-10 20-33	44.0% 0.0% 58.8% 30.6% 0.0% 62.5% 36.1% 0.0%
Total Fotal Sentu 21 30 2 3 5 10 23 55	n lis cky - 64  Name Cam'Ron Fletcher Olivier Sarr Devin Askew Brandon Boston Jr. Terrence Carke Davion Mintz Isaiah Jackson Lance Ware Jacob Toppin	F G	Min 14:10 38:00 35:23 37:42 34:59 09:55 25:50 02:00	29-67 FG M-A 2-3 5-13 0-3 8-20 5-10 0-4 2-8 0-0	7-25  1 3P  M-A  0-0  0-0  0-2  0-3  0-2  0-2  0-1  0-0  0-0	FT M-A 0-0 7-11 2-2 4-6 5-9 0-0 2-5 0-0 0-0	Rei on 2 4 0 5 1 1 7 0 0 1 1	25 bour 4 7 3 5 5 0 7	31 10 6 11 3 10 6 1 14	24 1 Fouls pr re 2 0 3 1 1 2 2 3 2 5 1 0 1 3 3 0	TP 4 17 2 20 15 0 6 0 0 0	0 0 2 2 1 0 0 0 0	10 2 5 3 2 4 0 3 1	ST 1 0 0 1 1 1 0 0 0	Blo 85 0 1 0 0 0 0 2 0	0 0 0 0 1 1 0 0	12 ONE -7 -6 -5 -12 -15 -5 -5 -6	2"	Shootin FG% 3PT% FT% d FG% 3PT% FT% M FG% 3PT% FT%	11-25 0-4 10-17 11-36 0-6 10-16 22-61 0-10 20-33	44.0% 0.0% 58.8% 30.6% 0.0% 62.5% 36.1% 0.0% 60.6%

#### GAME THREE #7/5 KANSAS 65, #20/9 KENTUCKY 62

								ansa												Game Du	
						120		ansa larkera					_								
Ų.	44							de Fari					-								
			_												Of	ficials	: Patri	ck Adams, D	loug S	irmons, J	lamie Luck
ansi	as - 65		He	FG	3P	FT	D.	hour	ada .	Fou	la .	_			Blo	alca		She	nollin.	a By Pe	riod
NO	Name		Min	M.A	M.A	M.A		ne 1			T	AS	TO	ST	BR	BA	+/-	181 FGS		11,35	31.4%
10	Jalen Wilson	F		8-16	2-5	5-8	3				7 2	0	3	0	0	0	10	391		2.10	20.09
33	David McCorr		19:21	1-9	0.0	5-6	2	3			6 7	0	2	0	0	3	-7	FT*		5.9	55.69
0	Marcus Garre			4-11	0-0	0-0	1	4			0 8	1	3	1	0	3	7	2 <sup>nd</sup> FG	-	9.32	28.19
2	Christian Brau			2-10	0-4	4-8	6				7 8	0	0	2	2	3	7	3P1		3-11	27.39
	Ochai Agbaji	G	37:00	5-17	3-9	4-6	1	4			4 1	3	2	1	1	1	9	SP I		15.21	71.49
44	Mitch Lightfoor		02:26	0-0	0-0	0-0	0	0			0 0	0	0	0	0	0	-5	GM FGS		20.67	29.99
24	Bryce Thomas		09:04	0.2	0-1	0-0	0	0			0 0	0	0	0	0	1	-12	GM FG		5-21	23.89
	Tristan Enarur		01:41	0-0	0-0	0-0	0	0			0 0	0	0	0	0	0	-2	FT*		20,30	66.79
3	Dajuan Harris		25:04	0-1	0-0	2.2	0	1			2 2	5	0	4	1	0	12		-	all Rebo	
1	Tyon Grant-Fo	oster	01:36	0-1	0-1	0-0	1	0			0 0	0	0	0	0	1	-4	Di	rau b	MII PHOO	iunas: o,
Tear		23701	01.00	0.1	0.1	0.0	5	2	7	_		·	1	٥	-	•	-7				
Tota				20.67	E 01	20-30		_	-	17 2	26 6	9	11	8	4	12	3				
	13			20'07	J.L.	EU 00	10				-				-						
Centu	icky - 62		Re	cord: 1-	2 3P	FT	Re		chnic		de l		_				_	Sho	otin	a By Pe	riod
	ncky - 62 Name		Re			FT M-A		bour	nds	Fou	ıls <sub>T</sub>		_	ST		cks BA	#/·	Sho 1st FG		ig By Pe	
		n F		FG	3P			bour	nds	Fou	ıls <sub>T</sub>		_		Blo	cks	_		%		45.29
NO.	Name	n F	Min	FG M-A	3P M-A	M-A	on	bour	nds TOT	Fou	ils ro	AS	то	ST	Blo	cks BA	4/-	1 <sup>81</sup> FG	% 1%	14-31	45.29 14.39
NO.	Name Isaiah Jackso		Min 30:08	FG M-A 3-7	3P M-A 0-1	M-A 1-1	on 3	bour pre	nds ror	Fou PF 1	ro T	AS 0	TO 1	ST 0	Blo ss	cks BA	+/-	1 <sup>st</sup> FG <sup>c</sup> 3P1	% 1% %	14-31	45.29 14.39 66.79
NO. 23 30	Name Isaiah Jackso Olivier Sarr Devin Askew Brandon Bosto	F G on Jr. G	Min 30:08 13:56 24:16 30:54	FG M-A 3-7 4-6 1-5 4-13	3P M-A 0-1 0-0	M-A 1-1 0-0	3 2 1	bour 9 4 1	12 6 2 6	Fou 4 4 3	3 7 2 8 2 1 2 1	0 1 1	1 0 4 3	ST 0 0 1 1 1	Blo BS 8 2	BA 0 0	+/- -4 6 6 -9	1#1 FG <sup>0</sup> 3P1 FT <sup>0</sup>	% 1% %	14-31 1-7 6-9	45.29 14.39 66.79 26.79
NO. 23 30 2	Name Isaiah Jackso Olivier Sarr Devin Askew Brandon Bosto Terrence Clari	F G on Jr. G	Min 30:08 13:56 24:16 30:54 34:56	FG M-A 3-7 4-6 1-5 4-13 3-11	3P M-A 0-1 0-0 0-2 0-4 0-4	M-A 1-1 0-0 5-6 4-4 0-0	3 2 1 1	9 4 1 5	nds TOT 12 6 2 6 3	Fou 4 4 4 3 1	18 T 3 3 3 2 4 2 3 2 1 0 6	0 1 1 1 2 1 2	1 0 4 3	0 0 1 1	8 2 0 0 1	0 0 1 1	+/- -4 -6 -9 -2	1 <sup>st</sup> FG <sup>s</sup> 3P1 FT <sup>s</sup> 2 <sup>nd</sup> FG <sup>s</sup>	% 1% % %	14-31 1-7 6-9 8-30	45.29 14.39 66.79 26.79 14.39
NO. 23 30 2 3 5	Name Isaiah Jackso Olivier Sarr Devin Askew Brandon Bosto Terrence Clarl Davion Mintz	F G on Jr. G ke G	Min 30:08 13:56 24:16 30:54	FG M-A 3-7 4-6 1-5 4-13	3P M-A 0-1 0-0 0-2 0-4 0-4 2-5	M-A 1-1 0-0 5-6 4-4	3 2 1 1 1 2	9 4 1 5 2	nds ror 12 6 2 6 3 2	Four 4 4 3 1 5	1 1 1 1 1 1 1 1 1 1 1 1 1 1 1 1 1 1 1	0 1 1 1 2 1 2 2	TO 1 0 4 3 3	ST 0 0 1 1 0 2	8 2 0 0	0 0 1 1 1	4/- 6 6 -9 -2 0	1 <sup>st</sup> FG <sup>c</sup> 3P1 FT <sup>c</sup> 2 <sup>nd</sup> FG <sup>c</sup> 3P1	% 1% % % 1% 1%	14-31 1-7 6-9 8-30 2-14	45.25 14.35 66.75 26.75 14.35 81.85
23 30 2 3 5 10 21	Name Isaiah Jackso Olivier Sarr Devin Askew Brandon Bosto Terrence Clarl Davion Mintz Cam'Ron Fleti	F G on Jr. G ke G	Min 30:08 13:56 24:16 30:54 34:56 22:48 13:06	FG M-A 3-7 4-6 1-5 4-13 3-11 4-11 0-2	3P M-A 0-1 0-0 0-2 0-4 0-4 2-5 0-2	M-A 1-1 0-0 5-6 4-4 0-0	3 2 1 1 1 2 0	9 4 1 5	nds TOT 12 6 2 6 3	Fou 9F 1 4 4 3 1 5 0 3	18 T 3 3 3 2 4 2 3 2 1 0 6	0 1 1 1 2 1 2 2 0	1 0 4 3 3 3	ST 0 0 1 1 0 2 2	8 2 0 0 1	0 0 1 1 1 1 0	+/- 6 6 9 -2 0	1** FG* 3P1 FT* 2**d FG* 3P1 FT*	% 17% % 17% %	14-31 1-7 6-9 8-30 2-14 9-11	45.29 14.39 66.79 26.79 14.39 81.89 36.19
NO. 23 30 2 3 5 10 21 55	Name Isaiah Jackso Olivier Sarr Devin Askew Brandon Bosto Terrence Clarl Davion Mintz Cam'Ron Flets Lance Ware	F G on Jr. G ke G	Min 30:08 13:56 24:16 30:54 34:56 22:48 13:06 09:53	FG M-A 3-7 4-6 1-5 4-13 3-11 4-11 0-2 0-0	3P M-A 0-1 0-0 0-2 0-4 0-4 2-5 0-2 0-0	M-A 1-1 0-0 5-6 4-4 0-0 2-4 0-0 1-2	3 2 1 1 1 2 0	9 4 1 5 2 0 2	12 6 2 6 3 2 2	Fou 4 4 3 1 5 0 3	3 : 2 : 2 : 2 : 1 : 0 : 6 : 3 : 1 : 1 : 1	0 1 1 1 2 1 2 2 0 1	TO 1 0 4 3 3 3 0 0	ST 0 0 1 1 0 2 2	8 2 0 0 1 0 0 1	0 0 1 1 1 1 0 0	+/- -4 -6 -9 -2 0 -2 0	1 <sup>81</sup> FG <sup>0</sup> 3P1 FT <sup>0</sup> 2 <sup>94</sup> FG <sup>0</sup> 3P1 FT <sup>0</sup> GM FG <sup>0</sup>	% F% % F% N %	14-31 1-7 6-9 8-30 2-14 9-11 22-61	45.29 14.39 66.79 26.79 14.39 81.89 36.19 14.39
NO. 23 30 2 3 5 10 21 55 11	Name Isaiah Jackso Olivier Sarr Devin Askew Brandon Bosts Terrence Clarl Davion Mintz Cam'Ron Flets Lance Ware Dontaie Allen	F G on Jr. G ke G	Min 30:08 13:56 24:16 30:54 34:56 22:48 13:06 09:53 08:29	FG M-A 3-7 4-6 1-5 4-13 3-11 4-11 0-2 0-0 1-2	3P M-A 0-1 0-0 0-2 0-4 0-4 2-5 0-2 0-0 1-2	M-A 1-1 0-0 5-6 4-4 0-0 2-4 0-0 1-2 0-0	3 2 1 1 1 2 0 0	9 4 1 5 2 0 2	12 6 2 6 3 2 1 0	Four 4 4 3 1 5 0 3 3 1	3 : 2 : 3 : 2 : 1 : 0 : 6 : 3 : 1 : 0 : 1 : 0 : 3 : 0 : 3 : 0 : 3 : 0 : 0 : 3 : 0 : 0	0 1 1 1 2 2 2 0 1 0	TO 1 0 4 3 3 3 0 0	ST 0 0 1 1 0 2 2 1 0	Bio 8 2 0 0 1 0 0 1	0 0 1 1 1 1 0 0	4 6 6 9 2 0 2 0 3	1 <sup>81</sup> FG <sup>0</sup> 3P1 FT <sup>0</sup> 2 <sup>70</sup> FG <sup>0</sup> 3P1 FT <sup>0</sup> GM FG <sup>0</sup> 3P1 FT <sup>0</sup>	% F% % F% % F%	14-31 1-7 6-9 8-30 2-14 9-11 22-61 3-21	45.29 14.39 66.79 26.79 14.39 81.89 36.19 14.39 75.09
NO. 23 30 2 3 5 10 21 55 11 0	Name Isaiah Jackso Olivier Sarr Devin Askew Brandon Bostr Terrence Clari Davion Mintz Cam'Ron Flett Lance Ware Dontaie Allen Jacob Toppin	F G on Jr. G ke G	Min 30:08 13:56 24:16 30:54 34:56 22:48 13:06 09:53	FG M-A 3-7 4-6 1-5 4-13 3-11 4-11 0-2 0-0	3P M-A 0-1 0-0 0-2 0-4 0-4 2-5 0-2 0-0	M-A 1-1 0-0 5-6 4-4 0-0 2-4 0-0 1-2	3 2 1 1 1 2 0 0 0 2	9 4 1 5 2 0 2 1 0	12 6 2 6 3 2 1 0 3	Four 4 4 3 1 5 0 3 3 1	als T   3	0 1 1 1 2 1 2 2 0 1	10 4 3 3 3 0 0 0	ST 0 0 1 1 0 2 2	8 2 0 0 1 0 0 1	0 0 1 1 1 1 0 0	+/- -4 -6 -9 -2 0 -2 0	1 <sup>81</sup> FG <sup>0</sup> 3P1 FT <sup>0</sup> 2 <sup>nd</sup> FG <sup>0</sup> 3P1 FT <sup>0</sup> GM FG <sup>0</sup> 3P1 FT <sup>0</sup>	% F% % F% % F%	14-31 1-7 6-9 8-30 2-14 9-11 22-61 3-21 15-20	45.29 14.39 66.79 26.79 14.39 81.89 36.19 14.39 75.09
NO. 23 30 2 3 5 10 21 55 11 0	Name Isaiah Jackso Olivier Sarr Devin Askew Brandon Bostr Terrence Clarl Davion Mintz Cam 'Ron Flet Lance Ware Dontaie Allen Jacob Toppin	F G on Jr. G ke G	Min 30:08 13:56 24:16 30:54 34:56 22:48 13:06 09:53 08:29	FG M-A 3-7 4-6 1-5 4-13 3-11 4-11 0-2 0-0 1-2 2-4	3P M-A 0-1 0-0 0-2 0-4 0-4 2-5 0-2 0-0 1-2 0-1	M-A 1-1 0-0 5-6 4-4 0-0 2-4 0-0 1-2 0-0 2-3	OR 3 2 1 1 1 2 0 0 0 2	5 2 0 2 1 0 1 5	nds ror 12 6 2 6 3 2 2 1 0 3 6	Four 4 4 3 1 5 0 3 3 1 2	2 1 2 1 0 6 3 1 0 0 1 1 0 1 2 6	0 1 1 1 2 1 2 2 0 1 0 0	TO 1 0 4 3 3 3 0 0 0 0 1 1 1	ST 0 0 1 1 0 2 2 1 0	Bic 88 2 0 0 1 0 0 1 0 0 0	0 0 1 1 1 1 0 0 0	+/4 -6 -9 -2 0 -2 0 -3 -7	1 <sup>81</sup> FG <sup>0</sup> 3P1 FT <sup>0</sup> 2 <sup>nd</sup> FG <sup>0</sup> 3P1 FT <sup>0</sup> GM FG <sup>0</sup> 3P1 FT <sup>0</sup>	% F% % F% % F%	14-31 1-7 6-9 8-30 2-14 9-11 22-61 3-21 15-20	45.29 14.39 66.79 26.79 14.39 81.89 36.19 14.39 75.09
NO. 23 30 2 3 5 10 21 55 11 0	Name Isaiah Jackso Olivier Sarr Devin Askew Brandon Bostr Terrence Clarl Davion Mintz Cam 'Ron Flet Lance Ware Dontaie Allen Jacob Toppin	F G on Jr. G ke G	Min 30:08 13:56 24:16 30:54 34:56 22:48 13:06 09:53 08:29	FG M-A 3-7 4-6 1-5 4-13 3-11 4-11 0-2 0-0 1-2	3P M-A 0-1 0-0 0-2 0-4 0-4 2-5 0-2 0-0 1-2 0-1	M-A 1-1 0-0 5-6 4-4 0-0 2-4 0-0 1-2 0-0	OR 3 2 1 1 1 2 0 0 0 2	5 2 0 2 1 0 1 5	nds ror 12 6 2 6 3 2 2 1 0 3 6	Four 4 4 3 1 5 0 3 3 1	2 1 2 1 0 6 3 1 0 0 1 1 0 0 1 2 6	0 1 1 1 2 1 2 2 0 1 0 0 0 0 0 0 0 0 0 0	TO 1 0 4 3 3 0 0 1 1 1 16	ST 0 0 1 1 1 0 2 2 1 0 0 0	Bic 88 2 0 0 1 0 0 0 1 0 0 0 12	0 0 1 1 1 1 0 0 0	+/4 -6 -9 -2 0 -2 0 -3 -7	1 <sup>81</sup> FG <sup>0</sup> 3P1 FT <sup>0</sup> 2 <sup>nd</sup> FG <sup>0</sup> 3P1 FT <sup>0</sup> GM FG <sup>0</sup> 3P1 FT <sup>0</sup>	% F% % F% % F%	14-31 1-7 6-9 8-30 2-14 9-11 22-61 3-21 15-20	45.29 14.39 66.79 26.79 14.39 81.89 36.19 14.39 75.09
NO. 23 30 2 3 5 10 21 55 11 0	Name Isaiah Jackso Olivier Sarr Devin Askew Brandon Bostr Terrence Clarl Davion Mintz Cam 'Ron Flet Lance Ware Dontaie Allen Jacob Toppin	F G G on Jr. G ke G	Min 30:08 13:56 24:16 30:54 34:56 22:48 13:06 09:53 08:29	FG M-A 3-7 4-6 1-5 4-13 3-11 4-11 0-2 0-0 1-2 2-4	3P M-A 0-1 0-0 0-2 0-4 0-4 2-5 0-2 0-0 1-2 0-1	M-A 1-1 0-0 5-6 4-4 0-0 2-4 0-0 1-2 0-0 2-3	OR 3 2 1 1 1 2 0 0 0 2	5 2 0 2 1 0 1 5	nds ror 12 6 2 6 3 2 2 1 0 3 6	Four 4 4 3 1 5 0 3 3 1 2	2 1 2 1 0 6 3 1 0 0 1 1 0 0 1 2 6	0 1 1 1 2 1 2 2 0 1 0 0 0 0 0 0 0 0 0 0	TO 1 0 4 3 3 0 0 1 1 1 16	ST 0 0 1 1 1 0 2 2 1 0 0 0	Bic 88 2 0 0 1 0 0 1 0 0 0	0 0 1 1 1 1 0 0 0	+/4 -6 -9 -2 0 -2 0 -3 -7	1 <sup>81</sup> FG <sup>0</sup> 3P1 FT <sup>0</sup> 2 <sup>nd</sup> FG <sup>0</sup> 3P1 FT <sup>0</sup> GM FG <sup>0</sup> 3P1 FT <sup>0</sup>	% F% % F% % F%	14-31 1-7 6-9 8-30 2-14 9-11 22-61 3-21 15-20	45.29 14.39 66.79 26.79 14.39 81.89 36.19 14.39 75.09
NO. 23 30 2 3 5 10 21 55 11 0	Name Isaiah Jackso Olivier Sarr Devin Askew Brandon Bostr Terrence Clarl Davion Mintz Cam 'Ron Flet Lance Ware Dontaie Allen Jacob Toppin	F G on Jr. G ke G	Min 30:08 13:56 24:16 30:54 34:56 22:48 13:06 09:53 08:29	FG MA 3-7 4-6 1-5 4-13 3-11 4-11 0-2 0-0 1-2 2-4 22-61	3P M-A 0-1 0-0 0-2 0-4 0-4 2-5 0-2 0-0 1-2 0-1	M-A 1-1 0-0 5-6 4-4 0-0 2-4 0-0 1-2 0-0 2-3	0R 3 2 1 1 1 2 0 0 0 2 1 1 13	9 4 1 5 2 0 2 1 0 1 5 30	12 6 2 6 3 2 2 1 0 3 6 43	Four PF   4 4 3 1 5 0 3 3 1 2 26	3 : 2 : 1 : 2 : 1 : 0 : 6 : 6 : 6 : 6 : 6 : 6 : 6 : 6 : 6	0 1 1 1 2 1 2 2 0 1 1 0 0 0 T	TO 1 0 4 3 3 0 0 1 1 1 16 echn	ST 0 0 1 1 1 0 2 2 1 0 0 0 7	8 2 0 0 1 0 0 0 1 1 0 0 Foul	0 0 0 1 1 1 1 0 0 0 0 4	+/4 -6 -9 -2 0 -2 0 -3 -7	1 <sup>81</sup> FG <sup>0</sup> 3P1 FT <sup>0</sup> 2 <sup>nd</sup> FG <sup>0</sup> 3P1 FT <sup>0</sup> GM FG <sup>0</sup> 3P1 FT <sup>0</sup>	% F% % F% % F%	14-31 1-7 6-9 8-30 2-14 9-11 22-61 3-21 15-20	45.29 14.39 66.79 26.79 14.39 81.89 36.19 14.39 75.09
NO. 23 30 2 3 5 10 21 55 11 0 Tear	Name Isaiah Jackso Olivier Sarr Devin Askew Brandon Bostr Terrence Clarl Davion Mintz Cam 'Ron Flet Lance Ware Dontaie Allen Jacob Toppin	F G G on Jr. G ke G	Min 30:08 13:56 24:16 30:54 34:56 22:48 13:06 09:53 08:29 11:34	FG M-A 3-7 4-6 1-5 4-13 3-11 4-11 0-2 0-0 1-2 2-4 22-61	3P M-A 0-1 0-0 0-2 0-4 0-4 2-5 0-2 0-0 1-2 0-1	M-A 1-1 0-0 5-6 4-4 0-0 2-4 0-0 1-2 0-0 2-3	0R 3 2 1 1 1 2 0 0 0 2 1 1 13	5 2 0 2 1 0 1 5	12 6 2 6 3 2 2 1 0 3 6 43	Four PF   4   4   3   1   5   0   3   3   1   2   26   EN	3 : 2 : 1 : 2 : 1 : 0 : 6 : 6 : 6 : 6 : 6 : 6 : 6 : 6 : 6	AS 0 1 1 1 2 1 2 0 1 0 0 The state of the st	TO 1 0 4 3 3 0 0 1 1 16 echn	ST 0 0 1 1 0 2 2 1 0 0 0 Fical	8 2 0 0 1 0 0 1 1 0 0 Foul	0 0 1 1 1 1 0 0 0 0 4	+/4 -6 -9 -2 0 -2 0 -3 -7	1 <sup>81</sup> FG <sup>0</sup> 3P1 FT <sup>0</sup> 2 <sup>nd</sup> FG <sup>0</sup> 3P1 FT <sup>0</sup> GM FG <sup>0</sup> 3P1 FT <sup>0</sup>	% F% % F% % F%	14-31 1-7 6-9 8-30 2-14 9-11 22-61 3-21 15-20	45.29 14.39 66.79 26.79 14.39 81.89 36.19 14.39 75.09
NO. 23 30 2 3 5 10 21 55 11 0 Tear	Name Isaiah Jackso Olivier Sarr Devin Askew Brandon Bost Terrence Clari Davion Mintz Cam'Ron Flet Lance Ware Dontaie Allen Jacob Toppin n Is	F G G G G G G G G G G G G G G G G G G G	Min 30:08 13:56 24:16 30:54 34:56 22:48 13:06 09:53 08:29 11:34	FG M-A 3-7 4-6 1-5 4-13 3-11 4-11 0-2 0-0 1-2 2-4 22-61 N 6:12)	3P M-A 0-1 0-0 0-2 0-4 0-4 2-5 0-2 0-0 1-2 0-1	M-A 1-1 0-0 5-6 4-4 0-0 2-4 0-0 1-2 0-0 2-3 15-20 ts from	0R 3 2 1 1 1 2 0 0 0 2 1 1 13	9 4 1 5 2 0 2 1 0 1 5 30	12 6 2 6 3 2 2 1 0 0 3 6 43	Four PF   4   4   3   1   5   0   3   3   1   2   26   EN   8	3 : 2 : 2 : 1 : 2 : 1 : 0 : 6 : 6 : 1 : 5 : 6 : 6 : 6 : 6 : 6 : 6 : 6 : 6 : 6	AS 0 1 1 1 2 1 2 2 0 1 0 0 1 Tod by	1 0 4 3 3 3 0 0 0 1 1 16 echn	ST 0 0 1 1 1 0 2 2 1 1 0 0 7 ical	8 2 0 0 1 0 0 0 1 12 Foul TO	0 0 1 1 1 1 0 0 0 0 4 sc:N	+/4 -6 -9 -2 0 -2 0 -3 -7	1 <sup>81</sup> FG <sup>0</sup> 3P1 FT <sup>0</sup> 2 <sup>nd</sup> FG <sup>0</sup> 3P1 FT <sup>0</sup> GM FG <sup>0</sup> 3P1 FT <sup>0</sup>	% F% % F% % F%	14-31 1-7 6-9 8-30 2-14 9-11 22-61 3-21 15-20	45.29 14.39 66.79 26.79 14.39 81.89 36.19 14.39 75.09
NO. 23 30 2 3 5 10 21 55 11 0 Tear Tota	Name Isaiah Jackso Olivier Sarr Devin Askew Brandon Bost Terrence Clari Davion Mintz Cam'Ron Flet Lance Ware Dontaie Allen Jacob Toppin n Is	F G G G G G G G G G G G G G G G G G G G	Min 30:08 13:56 24:16 30:54 34:56 22:48 13:06 09:53 08:29 11:34 KE	FG M-A 3-7 4-6 1-5 4-13 3-11 4-11 0-2 0-0 1-2 2-4 22-61 N 6:12)	3P M-A 0-1 0-0 0-2 0-4 0-4 2-5 0-2 0-0 1-2 0-1 3-21 Poin Turn Pain	M-A 1-1 0-0 5-6 4-4 0-0 2-4 0-0 1-2 0-0 2-3 15-20 ts from	OR 3 2 1 1 1 2 0 0 0 2 1 1 13	9 4 1 5 2 0 2 1 0 1 5 30    KU 18	nds rot 12 6 2 6 3 2 2 1 0 3 6 43	Four PF   4   4   3   1   5   0   3   3   1   2   26   EN   B   0	3 : 2 : 1 : 2 : 1 : 0 : 6 : 6 : 6 : 6 : 6 : 6 : 6 : 6 : 6	AS 0 1 1 1 2 1 2 2 0 1 0 0 1 Tod by	1 0 4 3 3 3 0 0 0 1 1 16 echn	ST 0 0 1 1 0 2 2 1 0 0 0 Fical	8 2 0 0 1 0 0 1 1 0 0 Foul	0 0 1 1 1 1 0 0 0 0 4 sc:N	+/4 -6 -9 -2 0 -2 0 -3 -7	1 <sup>81</sup> FG <sup>0</sup> 3P1 FT <sup>0</sup> 2 <sup>nd</sup> FG <sup>0</sup> 3P1 FT <sup>0</sup> GM FG <sup>0</sup> 3P1 FT <sup>0</sup>	% F% % F% % F%	14-31 1-7 6-9 8-30 2-14 9-11 22-61 3-21 15-20	45.29 14.39 66.79 26.79 14.39 81.89 36.19 14.39 75.09
NO. 23 30 2 3 5 10 21 55 11 0 Tear Tota	Name Isaiah Jackso Olivier Sarr Devin Askew Brandon Boski Terrence Clarl Baylon Mintz Cam Pon Flett Lance Ware Dortaie Allen Jacob Toppin Is Is Isaid Scoring Run Scoring Run	F G G G G G G G G G G G G G G G G G G G	Min 30:08 13:56 24:16 30:54 34:56 22:48 13:06 09:53 08:29 11:34 KE 13 (1 <sup>48</sup>	FG M-A 3-7 4-6 1-5 4-13 3-11 4-11 0-2 0-0 1-2 2-4 22-61 N 6:12)	3P M-A 0-1 0-0 0-2 0-4 0-4 2-5 0-2 0-0 1-2 0-1 3-21 Point Turn Paint Second	M-A 1-1 0-0 5-6 4-4 0-0 2-4 0-0 1-2 0-0 2-3 15-20 ts from	0R 3 2 1 1 1 1 2 0 0 0 2 1 1 13	9 4 1 5 2 0 2 1 0 1 5 30	nds rot 12 6 2 6 3 2 2 1 0 3 6 43	Four PF   4   4   3   1   5   0   3   3   1   2   26   EN   B   0   6	3 : 2 : 2 : 1 : 2 : 1 : 0 : 6 : 6 : 1 : 5 : 6 : 6 : 6 : 6 : 6 : 6 : 6 : 6 : 6	ASS 0 0 1 1 1 2 2 2 0 0 1 0 0 0 0 1 1 1 1 2 2 8 8 T 1 1 1 2 2 1 1 2 2 1 2 1 2 1 2 1 2 1 2	TO 1 0 4 3 3 3 0 0 0 1 1 16 echn	ST 0 0 1 1 1 0 2 2 1 1 0 0 7 ical	8 2 0 0 1 0 0 0 1 12 Foul TO	0 0 1 1 1 1 0 0 0 0 4 s::N	+/4 -6 -9 -2 0 -2 0 -3 -7	1 <sup>81</sup> FG <sup>0</sup> 3P1 FT <sup>0</sup> 2 <sup>nd</sup> FG <sup>0</sup> 3P1 FT <sup>0</sup> GM FG <sup>0</sup> 3P1 FT <sup>0</sup>	% F% % F% % F%	14-31 1-7 6-9 8-30 2-14 9-11 22-61 3-21 15-20	45.29 14.39 66.79 26.79 14.39 81.89 36.19 14.39 75.09

## GAME FOUR GEORGIA TECH 79, #20/9 KENTUCKY 62



#### GAME FIVE NOTRE DAME 64, KENTUCKY 63

							Offici	al Bas	aketba	II Bos	Sco	re - F	inal								Same Tim	
							No	re E	ame	at	Ken	ituc	ky								Game Du	ration: I
MC	44						12		Rupp				1								A-teno	mercal C
								2020	-21 Me	m's B	nket	ball				,	maia			usy. Chuck J	15:0	
	Dame - 64			cord: 2													mea	B: J08 I	Lina	say, unuox a	ones, Mc	1961 110
oure	Dame - 64		ne	FG	3P	FT	D.	shor	ınds	Fo	ule					RI	ocks		П	Shootin	ng By Po	eriod
NO.	Name		Min	M-A	M-A	M-A			TOT	PF		TP	AS	то	ST	BS	BA	+/-	١,	at FG%	16-27	59.3
11	Juwan Durhar	m F	21:58	2-3	0-0	0-0	1	3	4	4	1	4	1	1	0	2	0	8	Ш	3PT%	6-11	54.5
14	Nate Laszews	ski F	38:09	6-10	2-6	7-7	1	8	9	1	7	21	0	4	0	1	0	-2	Ш	FT%	10-11	90.9
3	Prentiss Hubb		37:26	8-17	2-6	0-0	0	1	- 1	4	4	18	1	5	2	0	2	3	,	nd FG%	7-25	28.0
5	Cormac Ryan	1 G	37:43	2-8	1-4	1-1	2	6	8	1	3	6	4	2	1	0	0	3	ľ	3PT%	1-10	10.0
23	Dane Goodwi	n G	38:55	3-8	1-1	2-2	0	3	3	1	1	9	2	1	1	1	1	1	Ш	FT%	1-1	100
13	Nikola Djogo		16:42	1-3	1-3	0-0	0	1	- 1	1	0	3	1	1	0	0	0	-10	G	M FG%	23-52	44.2
25	Matt Zona		06:33	1-3	0-1	1-2	2	0	2	0	0	3	0	0	0	0	1	4	Ш	3PT%	7-21	33.3
12	Tony Sanders	Jr.	02:34	0-0	0-0	0-0	0	0	0	0	0	0	0	0	0	0	0	-2	Ш	FT%	11-12	91.7
Tean	1						2	4	6			0		2					-	Dead I	Ball Rebo	ounds:
Tota	ls			23-52	7-21	11-1	8 2	26	34	12	16	64	9	16	4	4	4	1				
				FG	3P	FT		our		Fou		TP	AS	то	ет		cks	+/-	Г		ng By Po	eriod
	Name		Min	M-A	M-A	M-A	OR				Đ		-	-	-	BS	BA		1	at FG%	11-27	40.7
23	Isaiah Jackso			0-1	0-0	1-2	2	3	5		2	1	1	0	0	1	0	10	Ш	3PT%	1-13	7.7
	Olivier Sarr					0-1	2	5	7			22	2	2	0	3	1	4	ш	FT%	3-4	75
3	Brandon Bost			5-15		2-2	1	3	4			14	2	2	3	0	2	-2	2	nd FG%	16-35	45.7
5	Terrence Clar			6-13		0-0	2	0	2			14	3	4	1	0	1	-1	Ш	3PT%	4-10	40.0
	Davion Mintz Devin Askew		21:40	3-9	0-5	1-1	1	2	3		1	7	4	2	2	0	0	-5	ш	FT%	1-2	50
21	Cam'Ron Flet		04:00	0-1	0-1	0-0	0	0	0		0	3	0	0	0	0	0	-5 -10	G	3PT%	27-62 5-23	43.5
	Cam'Hon Flet Lance Ware	cner	04:00	0-1	0-1	0-0	0	2	2		1	0	0	1	0	0	0	-10	Ш	3PT% FT%	5-23 4-6	21.7
0	Jacob Toppin		18-22	1-5	0-0	0-0	1	2	3		0	2	1	0	0	0	0	-12	L		4-6 Rall Rehr	
Tean			10.22	1.0	0.2	0.0	1	1	2	-	v	0	-	0	U	0	-	0		Dead	sall Hebs	unds:
Tota				27-6	2 5-23	4-6	10	20		16	12		14	11	6	4	4	-1				
							-			-	_			chr		Fou		ONE				
		NDU	UKY	٦.		_				_							_					
Bigg	est lead	24 (14 9:21)	4 (1 <sup>st</sup> 19		Points			NDI 22	UK		Per	riod	by P									
Best	Scoring Run	19(1 <sup>st</sup> 9:21)			Paint	rei S		20	2		_		1st	2r	ıd	TOT	-					
Lead	Changes	1			Secon	d Cha	ince	9	7		NE	DU	48	1	6	64	1					
	s Tied	1			Fast B	reaks	-	8	4		-			١.	- 1		1					
Time	with I ead	37:13	01:56		Rench			8	- 6		U	ΚY	26	3	7	63	1					

#### GAME SIX #22/21 NORTH CAROLINA 75, KENTUCKY 63

COS SI	PORTS						orth Rock	Carc H Mortg 2020 CE	lina :	at Ke	entu	:ky	Ottio				Micial	s: Fric	Ours PM	Game	Time: 2:11 Duration: 2
North	Carolina - 75		Re	ecord: 5														_			
				FG	3P	FT		boun		outs	TP	AS	то	ST		cks	+/-			ng By P	
	. Name		Min	M-A	M-A	M-A	OR		OT P						88	BA		151	FG%	15-30	50.0%
5	Armando Bao			5-8	0-0	4-6	5		B 2		14	1	0	0	2	0	8	1	3PT%	2-10 2-5	20,09
15	Garrison Broo		26:16	5-7	0-1	1-3	2		6 4		11	1	3	1	1	0	12		FG%	11-31	35.59
1	Leaky Black	0		1-7	0-3	4-6	1		В 3		6	0	0	1	0	0	12	2.~	3PT%	3-10	
2	Caleb Love			4-14	0-5	3-3	0		0 4		11	6	2	0	0	-1	16		FT%	16-24	30.09
4	RJ Davis	(		1-6	1-4	0-1	0		0 2		3	1	0	0	0	0	-9		IFG%	26-61	42.69
3	Andrew Platel		23:37	2-6	1-3	1-2	1		4 4		6	2	1	0	0	2	11	GW	3PT%	5-20	25.03
11	Day/Ron Shar		20:31	3-8	0-1	1-4	6		1 3		7	2	2	0	0	1	-1	1	FT%	18-29	62,19
24	Kerwin Walton		14:29	3-3	3-3	4-4	0		0 .		13	1	2	0	0	0	14	_			ounds: 3.
13	Walker Kessk	er	02:29	1-1	0-0	0+0	0		1   1		2	0	0	0	0	0	1		C690	Den Reo	ourids: 3,
14	Puff Johnson		05:20	1-1	0-0	0-0	0		1 .		2	0	0	0	0	0	-4				
25	Creighton Leb	0	00:13	0-0	0-0	0-0	0		0 0		0	0	0	0	0	0	0				
30	K.J. Smith		00:13	0-0	0-0	0-0	0	0	0 0	0	0	0	0	0	0	0	0				
35	Rvan McAdoo		00:13	0-0	0-0	0-0	0	0	0 0	0	0	0	0	0	0	0	0				
					_		0	1	1		0		1		_						
Tear																					
Tota	els			_	_	18-29	15	23 :	8 2	5 30	75	14 T	11 echr	2 nical	Fou	d ds:N	12 ONE				
Tota	els ucky =63			ecord: 1	1-5 3P	FT	Re	boun	is F	ouls	75 TP	Т	echr	nical	Fou	ils: N	ONE			ng By P	
Tota Kenti NO.	ucky 63 Name		Min	FG M-A	3P M-A	FT M-A	Re	boun DR 1	is F	ouls	TР	AS	TO	st	Fou Blo BS	ils: N icks BA	ONE +/-	gst	FG%	14-32	43.83
Cent NO. 23	ucky =63 . Name Isaiah Jackson		Min 15:20	FG M-A	3P M-A	FT M-A 1-2	Re or	boun DR 1	is F	ouls F FD	TP 3	Т	TO 2	ST 0	Fou Bs	cks BA	+/- 2	gst	FG% 3PT%	14-32 3-8	43.89 37.59
NO.	ucky =63  Name Isaiah Jackson Olivier Sarr	F	Min 15:20 18:27	FG M-A 1-2 0-0	3P M-A 0-0 0-0	FT M-A 1-2 2-4	Re OR 1	boun DR 1 4 3	is F	ouls F FD 3	TP 3 2	AS 0	TO 2 3	ST 0	Blo BS 1	cks BA 0	+/- 2 -5	ľ	FG% 3PT% FT%	14-32 3-8 7-10	43.89 37.59 709
ent NO.	ucky =63  Name Isaiah Jackson Othrier Sarr Brandon Bost	on Jr. C	Min 15:20 18:27 34:46	FG M-A 1-2 0-0 5-14	3P M-A 0-0 0-0 0-3	FT M-A 1-2 2-4 5-8	Re OR 1 1 3	boun DR 1 4 3 4	is F or P 5 5 4 5 7 3	0UB F FD 3 1 2	TP 3 2 15	AS 0 1 2	TO 2 3 2	ST 0 0	Blo BS 1 1	ocks BA 0 0	2 -5 -8	ľ	FG% 3PT% FT% FG%	14-32 3-8 7-10 7-21	43.89 37.59 709 33.39
NO.	ucky =63  Name Isaiah Jackson Olivier Sarr	on Jr. C	Min 15:20 18:27 34:46	FG M-A 1-2 0-0	3P M-A 0-0 0-0	FT M-A 1-2 2-4	Re OR 1 1 3 0	boun DR 1 4 3 4 3	is F or F 5 5 4 5 7 3	ouls F FD 3 2 5	TP 3 2	AS 0 1 2 0	TO 2 3 2 3	ST 0	Blo BS 1	cks BA 0	+/- 2 -5	ľ	FG% 3PT% FT% FG% 3PT%	14-32 3-8 7-10 7-21 0-5	43.89 37.59 709 33.39 0.09
NO.	ucky =63  Name Isaiah Jackson Othrier Sarr Brandon Bost	on Jr. C	Min 15:20 18:27 34:46 25:22	FG M-A 1-2 0-0 5-14 3-11 6-11	3P M-A 0-0 0-0 0-3	FT M-A 1-2 2-4 5-8	Re OR 1 1 3	boun 0R 1 4 3 4 3 5	ts F or F 5 5 4 5 7 3 8 3	0US F FD 3 2 5 1 5	TP 3 2 15	AS 0 1 2	TO 2 3 2	ST 0 0 0	Blo BS 1 1	ocks BA 0 0	2 -5 -8	2 <sup>nd</sup>	FG% 3PT% FT% FG% 3PT% FT%	14-32 3-8 7-10 7-21 0-5 11-20	43.89 37.59 709 33.39 0.09 559
NO. 23 30 3 5	ucky -63  Name Isaiah Jacksor Olivier Sarr Brandon Bosto Terrence Clar Davion Mntz	on Jr. C	Min 15:20 18:27 34:46 25:22	FG M-A 1-2 0-0 5-14 3-11	3P M-A 0-0 0-0 0-3 0-3	FT M-A 1-2 2-4 5-8 0-1	Re OR 1 1 3 0	boun 0R 1 4 3 4 3 5 3	16s F 15 5 14 5 17 3 18 3 17 5	0UBS F FD 3 2 5 1 5 1 5	TP 3 2 15 6 17 4	AS 0 1 2 0 2 0	TO 2 3 2 3 2 1	ST 0 0 0	Blo BS 1 1 1	ocks BA 0 0 1	ONE 2 -5 -8 -12	2 <sup>nd</sup>	FG% SPT% FT% SPT% FT% FT%	14-32 3-8 7-10 7-21 0-5 11-20 21-53	43.89 37.59 709 33.39 0.09 559 39.69
NO. 23 30 3 5	ucky -63  Name Isaiah Jacksor Olivier Sarr Brandon Bosto Terrence Clar Davion Mntz	on Jr. C	Min 15:20 18:27 34:46 25:22 36:19	FG M-A 1-2 0-0 5-14 3-11 6-11	3P M-A 0-0 0-0 0-3 0-3 3-6	FT M-A 1-2 2-4 5-8 0-1 2-5	Re OR 1 1 3 0 3	boun 0R 1 4 3 4 3 5 3	ts F or F 5 5 4 5 7 3 8 3	0UBS F FD 3 2 5 1 5 1 5	TP 3 2 15 6 17	AS 0 1 2 0 2	TO 2 3 2 3 2	ST 0 0 0	Blo BS 1 1 1 0 0	ocks BA 0 0 1 0	2 -5 -8 -12	2 <sup>nd</sup>	FG% FT% FG% 3PT% FT% FG% 3PT%	14-32 3-8 7-10 7-21 0-5 11-20 21-63 3-13	43.85 37.55 705 33.35 0.05 553 39.65 23.15
NO. 23 30 3 5 10 55	ucky =63  Name Isaish Jackson Olivier Sarr Brandon Bost Terrence Clar Davion Mintz Lance Ware	on Jr. C	Min 15:20 18:27 34:46 25:22 36:19 20:55	FG M-A 1-2 0-0 5-14 3-11 6-11 2-3	3P M-A 0-0 0-0 0-3 0-3 3-6 0-0	FT M-A 1-2 2-4 5-8 0-1 2-5 0-0	Re OR 1 1 3 0 3 4	boun 0R 1 4 3 4 3 5 3 3	16s F 15 5 14 5 17 3 18 3 17 5	ouls F FD 3 2 5 1 5 2 6	TP 3 2 15 6 17 4	AS 0 1 2 0 2 0	TO 2 3 2 3 2 1	ST 0 0 0 0 0 2	Blo BS 1 1 1 0 0	BA 0 0 1 0 0 0 0	ONE 2 -5 -8 -12 -4 -2	2 <sup>nd</sup>	FG% SPT% FT% SPT% FT% FG% SPT% FF% FF%	14-32 3-8 7-10 7-21 0-6 11-20 21-63 3-13 18-30	43.89 37.59 709 33.39 0.09 559 39.69 23.19 60.09
NO. 23 30 3 5 10 55 2	ucky =63  Name Isaiah Jacksor Olivier Sarr Brandon Boeb Terrence Clar Davion Mintz Lance Ware Devin Askew	on Jr. C	Min 15:20 18:27 34:46 25:22 36:19 20:55 25:43	FG M-A 1-2 0-0 5-14 3-11 6-11 2-3 3-6	#5 M-A 0-0 0-0 0-3 0-3 3-6 0-0 0-1	FT M-A 1-2 2-4 5-8 0-1 2-5 0-0 6-8	Re OR 1 1 3 0 3 4 1	DR 1 4 3 4 3 5 3 1	is F or P 5 5 4 5 7 3 8 3 7 5 4 2	0 U S F FD 3 2 5 1 5 1 5 2 6 1	TP 3 2 15 6 17 4 12	AS 0 1 2 0 2 0 3	TO 2 3 2 3 2 1 2	ST 0 0 0 0 0 2 1	Blo BS 1 1 1 0 0 0 1 1	0 0 1 0 0 1 1	2 -5 -8 -12 -4 -2 -13	2 <sup>nd</sup>	FG% SPT% FT% SPT% FT% FG% SPT% FF% FF%	14-32 3-8 7-10 7-21 0-6 11-20 21-63 3-13 18-30	43.89 37.59 709 33.39 0.09 559 39.69 23.19 60.09
NO. 23 30 3 5 10 55 2 0	Name Isaiah Jacksor Olivier Sarr Brandon Boeb Terrence Clar Davion Mntz Lance Ware Devin Askew Jacob Toppin	on Jr. C	Min 15:20 18:27 34:46 25:22 36:19 20:55 25:43 19:21	FG M-A 1-2 0-0 5-14 3-11 6-11 2-3 3-6 1-6	#5 MA 0-0 0-0 0-3 0-3 3-6 0-0 0-1 0-0	FT M-A 1-2 2-4 5-8 0-1 2-5 0-0 6-8 2-2	Re OR 1 1 3 0 3 4 1 1	DR 1 4 3 4 3 5 3 1 0	ds F or P 5 5 4 5 7 3 8 3 7 5 4 2 2 0	0uls F FD 3 2 5 1 5 2 6	TP 3 2 15 6 17 4 12 4	AS 0 1 2 0 2 0 3 0	TO 2 3 2 3 2 1 2 1	ST 0 0 0 0 0 2 1 1	Blo BS 1 1 1 0 0 0 1 0	0 0 1 0 0 1 1 1	2 -5 -8 -12 -4 -2 -13	2 <sup>nd</sup>	FG% SPT% FT% SPT% FT% FG% SPT% FF% FF%	14-32 3-8 7-10 7-21 0-6 11-20 21-63 3-13 18-30	43.89 37.59 709 33.39 0.09 559 39.69 23.19 60.09
NO. 23 30 5 10 55 2 0 21 11	Jacky - 63  Name Isaiah Jackson Clivier Sarr Brandon Bost Terrence Clar Davion Mntz Lance Ware Devin Askew Jacob Toppin Cam'Ron Flet Dontaie Allen	on Jr. C	Min 15:20 18:27 34:46 25:22 36:19 20:55 25:43 19:21 02:38	FG M-A 1-2 0-0 5-14 3-11 6-11 2-3 3-6 1-6 0-0	3P M-A 0-0 0-0 0-3 0-3 3-6 0-0 0-1 0-0	FT M-A 1-2 2-4 5-8 0-1 2-5 0-0 6-8 2-2 0-0	Re OR 1 1 3 0 3 4 1 1 0	DR 1 4 3 4 3 5 3 1 0 0	is F or F 5 5 4 5 7 3 8 3 7 5 4 2 0	0uls F FD 3 2 5 1 5 2 6	TP 3 2 15 6 17 4 12 4 0	AS 0 1 2 0 2 0 3 0 0	TO 2 3 2 3 2 1 2 1 0	0 0 0 0 2 1 1	Blo BS 1 1 1 0 0 0 1 0 0 0 0 0 0 0 0 0 0 0 0	0 0 1 0 0 1 1 0 0 0 1 1 0 0 0 1 1 0 0 0 1 1 0 0 0 0 1 1 0	ONE 2 -5 -8 -12 -4 -2 -13 -14 -1	2 <sup>nd</sup>	FG% SPT% FT% SPT% FT% FG% SPT% FF% FF%	14-32 3-8 7-10 7-21 0-6 11-20 21-63 3-13 18-30	43.89 37.59 709 33.39 0.09 559 39.69 23.19 60.09
NO. 23 30 3 5 10 55 2 0 21 11	Isaish Jackson Olivier Sarr Brandon Bost Terrence Clar Davion Mrtz Lance Ware Devin Askew Jacob Toppin Cam'Ron Flet Dontale Allen	on Jr. C	Min 15:20 18:27 34:46 25:22 36:19 20:55 25:43 19:21 02:38	FG M-A 1-2 0-0 5-14 3-11 6-11 2-3 3-6 1-6 0-0 0-0	0-0 0-0 0-3 0-3 0-3 3-6 0-0 0-1 0-0 0-0	FT M-A 1-2 2-4 5-8 0-1 2-5 0-0 6-8 2-2 0-0 0-0	Re OR 1 1 3 0 3 4 1 1 0 0 0 0	DR 1 4 3 4 3 5 3 1 0 0 2	dis F 5 5 5 5 4 6 7 3 3 5 8 3 8 3 7 5 4 2 2 0 0 0	0uls F FD 3 2 5 1 5 2 6	TP 3 2 15 6 17 4 12 4 0 0 0 0	AS 0 1 2 0 2 0 3 0 0	TO 2 3 2 3 2 1 2 1 0 0	0 0 0 0 2 1 1	Blo BS 1 1 1 0 0 0 1 0 0 0 0 0 0 0 0 0 0 0 0	0 0 1 0 0 1 1 0 0 0 1 1 0 0 0 1 1 0 0 0 1 1 0 0 0 0 1 1 0	ONE 2 -5 -8 -12 -4 -2 -13 -14 -1	2 <sup>nd</sup>	FG% SPT% FT% SPT% FT% FG% SPT% FF% FF%	14-32 3-8 7-10 7-21 0-6 11-20 21-63 3-13 18-30	43.89 37.59 709 33.39 0.09 559 39.69 23.19 60.09
NO. 23 30 3 5 10 55 2 0 21 11	Isaish Jackson Olivier Sarr Brandon Bost Terrence Clar Davion Mrtz Lance Ware Devin Askew Jacob Toppin Cam'Ron Flet Dontale Allen	on Jr. Coke C	Min 15:20 18:27 34:46 25:22 36:19 20:55 25:43 19:21 02:38 01:09	FG M-A 1-2 0-0 5-14 3-11 6-11 2-3 3-6 1-6 0-0 0-0	0-0 0-0 0-3 0-3 0-3 3-6 0-0 0-1 0-0 0-0	FT M-A 1-2 2-4 5-8 0-1 2-5 0-0 6-8 2-2 0-0	Re OR 1 1 3 0 3 4 1 1 0 0 0 0	DR 1 4 3 4 3 5 3 1 0 0 2	dis F 5 5 5 5 4 6 7 3 3 5 8 3 8 3 7 5 4 2 2 0 0 0	ouls F FD i 3 i 2 i 5 i 1 i 5 i 2 i 6 i 1 0	TP 3 2 15 6 17 4 12 4 0 0 0 0	AS 0 1 2 0 2 0 3 0 0 0 0	TO 2 3 2 1 2 1 0 0 0 0	ST 0 0 0 0 0 2 1 1 1 0 5	Bio BS 1 1 1 0 0 0 1 1 0 0 0 0 0 0 0 0 0 0 0	BA 0 0 0 1 1 0 0 0 1 1 0 0 0 0 1 1 0 0 0 0 0 1 1 0	2 -5 -8 -12 -4 -2 -13 -14 -1 -3	2 <sup>nd</sup>	FG% SPT% FT% SPT% FT% FG% SPT% FF% FF%	14-32 3-8 7-10 7-21 0-6 11-20 21-63 3-13 18-30	43.89 37.59 709 33.39 0.09 559 39.69 23.19 60.09
NO. 23 30 3 5 10 55 2 0 21 11 Tear	ucky -63  Name Isaiah Jackson Ölivier Sarr Brandon Boeb Terrence Cib. Terrence Cib. Davion Mntz Lance Ware Dovin Ankow Jacob Toppin Cam Ron Flet Dontaie Allen m	on Jr. Coke C	Min 15:20 18:27 34:46 25:22 36:19 20:55 25:43 19:21 02:38 01:09	FG M-A 1-2 0-0 5-14 3-11 6-11 2-3 3-6 1-6 0-0 0-0	MA 0-0 0-0 0-3 3-6 0-0 0-0 0-0 0-0 0-0 0-0 0-0 0-0 0-0 0	FT M-A 1-2 2-4 5-8 0-1 2-5 0-0 6-8 2-2 0-0 0-0	Rec OR 1 1 3 0 3 4 1 1 0 0 0 14	boun 0R 1 4 3 4 3 5 3 3 1 0 0 2 28 -	dis F 5 5 5 5 4 6 7 3 3 5 8 3 8 3 7 5 4 2 2 0 0 0	ouls F FD i 3 i 2 i 5 i 1 i 5 i 2 i 6 i 1 0 0	TP 3 2 15 6 17 4 12 4 0 0 63	AS 0 1 2 0 2 0 3 0 0 0 0 8 T	2 3 2 3 2 1 2 1 0 0 0 16	ST 0 0 0 0 0 2 1 1 1 0 5 5 mical	Blo B8 1 1 1 0 0 0 1 0 0 4	0 0 0 1 1 0 0 0 0 1 1 1 0 0 0 0 0 1 1 1 0	0NE 2 -5 -8 -12 -4 -2 -13 -14 -1 -3 ONE	2 <sup>nd</sup>	FG% SPT% FT% SPT% FT% FG% SPT% FF% FF%	14-32 3-8 7-10 7-21 0-6 11-20 21-63 3-13 18-30	43.89 37.59 709 33.39 0.09 559 39.69 23.19 60.09
NO. 23 30 3 5 10 55 2 0 21 11 Tear	Isaish Jackson Olivier Sarr Brandon Bost Terrence Clar Davion Mrtz Lance Ware Devin Askew Jacob Toppin Cam'Ron Flet Dontale Allen	on Jr. Coke C	Min 15:20 18:27 34:46 25:22 36:19 20:55 25:43 19:21 02:38 01:09	FG M-A 1-2 0-0 5-14 3-11 6-11 2-3 3-6 1-6 0-0 0-0	MAA 0-0 0-0 0-3 0-3 0-3 0-0 0-1 0-0 0-0 0-0 0-0	FT M-A 1-2 2-4 5-8 0-1 2-5 0-0 6-8 2-2 0-0 0-0	Re OR 1 1 3 0 3 4 1 1 0 0 0 14 14	boun 0R 1 4 3 4 3 5 3 3 1 0 0 2 28 -	dis F 55 5 44 5 77 3 33 5 48 3 77 5 44 2 22 0 00 2 22 3	ouls F FD i 3 i 2 i 5 i 1 i 5 i 2 i 6 i 1 0 0	TP 3 2 15 6 17 4 12 4 0 0 0 0	AS 0 1 2 0 2 0 3 0 0 0 0 8 T	TO 2 3 2 3 2 1 0 0 0 16 echr	ST 0 0 0 0 0 2 1 1 1 0 5 5 inical	Blo BS 1 1 1 0 0 0 1 0 0 0 0 1 Scot I	BA 0 0 0 1 1 0 0 0 1 1 1 0 0 0 0 1 1 1 0 0 0 0 0 1 1 1 0	0NE 2 -5 -8 -12 -4 -2 -13 -14 -1 -3 ONE	2 <sup>nd</sup>	FG% SPT% FT% SPT% FT% FG% SPT% FF% FF%	14-32 3-8 7-10 7-21 0-6 11-20 21-63 3-13 18-30	43.89 37.59 709 33.39 0.09 559 39.69 23.19 60.09
NO. 23 30 3 5 10 55 2 0 21 11 Team	sis bucky •63  Name Isaiah Jackson Olivier Sarr Berandon Boskon Terrence Clar Davion Mintz Lance Ware Devin Asksw Jacob Toppin Cam'Ron Flet Dordale Allen mils gest lead	on Jr. Coke C	Min 15:20 18:27 34:46 25:22 36:19 20:55 25:43 19:21 02:38 01:09	FG M-A 1-2 0-0 5-14 3-11 6-11 2-3 3-6 1-6 0-0 0-0 21-53	MAA 0-0 0-0 0-3 0-3 0-3 0-0 0-1 0-0 0-0 0-0 0-0	FT M.A 1-2 2-4 5-8 0-1 2-5 0-0 6-8 2-2 0-0 0-0	Re OR 1 1 3 0 3 4 1 1 0 0 0 14 14	boun 0R 1 4 3 4 4 3 5 5 3 3 1 0 0 0 2 28 -	dis F 5 5 5 4 6 7 3 3 6 8 3 7 5 4 2 2 0 0 0 0 0 0 0 0 0 0 0 0 0 0 0 0 0 0	OULS F FD i 3 i 2 i 5 i 1 i 5 i 2 i 6 i 1 0 0	TP 3 2 15 6 17 4 12 4 0 0 63	AS 0 1 2 0 2 0 3 0 0 0 8 T odt	TO 2 3 2 3 2 1 1 0 0 0 16 echr	ST 0 0 0 0 0 2 1 1 1 0 5 mical	Blo BS 1 1 1 0 0 0 0 0 0 0 0 0 0 0 0 0 0 0 0	BA 0 0 1 0 0 1 1 0 0 1 1 0 0 0 1	0NE 2 -5 -8 -12 -4 -2 -13 -14 -1 -3 ONE	2 <sup>nd</sup>	FG% SPT% FT% SPT% FT% FG% SPT% FF% FF%	14-32 3-8 7-10 7-21 0-6 11-20 21-63 3-13 18-30	43.89 37.59 709 33.39 0.09 559 39.69 23.19 60.09
NO. 23 30 3 5 10 55 2 0 21 11 Tear Tota	sis bucky •63  Name Isaiah Jackson Olivier Sarr Berandon Boskon Terrence Clar Davion Mintz Lance Ware Devin Asksw Jacob Toppin Cam'Ron Flet Dordale Allen mils gest lead	on Jr. C ke C C C C C C C C C C C C C C C C C	Min 15:20 18:27 34:46 25:22 36:19 20:55 25:43 19:21 02:38 01:09	FG M-A 1-2 0-0 5-14 3-11 6-11 2-3 3-6 1-6 0-0 0-0 21-53	M-A 0-0 0-0 0-3 0-3 3-6 0-0 0-1 0-0 0-0 0-0 0-0	FT M.A 1-2 2-4 5-8 0-1 2-5 0-0 6-8 2-2 0-0 0-0	Re OR 1 1 3 0 3 4 1 1 0 0 0 14 14	bound 4 3 4 3 5 3 3 1 1 0 0 2 28 -	ds F F 5 5 5 4 6 7 3 3 6 4 2 4 2 2 0 0 -	OULS F RD i 3 i 2 i 5 i 1 5 i 2 i 5 i 1 0 0	TP 3 2 15 6 17 4 12 4 0 0 63	AS 0 1 2 0 2 0 3 0 0 0 8 T odt	TO 2 3 2 3 2 1 0 0 0 16 echr	ST 0 0 0 0 0 2 1 1 1 0 5 5 inical	Blo BS 1 1 1 0 0 0 0 0 0 0 0 0 0 0 0 0 0 0 0	BA 0 0 0 1 1 0 0 0 1 1 1 0 0 0 0 1 1 1 0 0 0 0 0 1 1 1 0	0NE 2 -5 -8 -12 -4 -2 -13 -14 -1 -3 ONE	2 <sup>nd</sup>	FG% SPT% FT% SPT% FT% FG% SPT% FF% FF%	14-32 3-8 7-10 7-21 0-6 11-20 21-63 3-13 18-30	eriod 43.89 37.59 709 33.39 0.09 559 39.69 23.19 60.09 ounds: 6,
NO. 23 30 3 5 10 55 2 0 21 11 Teal Total Bigg	ucky -63  Name Isaiah Jackson Olivier Sarr Brandon Bose Terrence Clar Davion Mntz Lance Ware Dovin Adkon Jacob Toppin Cam'Ron Felt Dontale Allen m gest lead at Scoring Run	on Jr. Coke Cocher  Cher  UNC 12 (2 <sup>nd</sup> 0:27) 9 (1 <sup>81</sup> 10:50)	Min 15:20 18:27 34:46 25:22 36:19 20:55 25:43 19:21 02:38 01:09 KE	FG M-A 1-2 0-0 5-14 3-11 6-11 2-3 3-6 1-6 0-0 0-0 21-53	M-A 0-0 0-0 0-3 3-6 0-0 0-1 0-0 0-0 0-0 1 Tur Pain Sec	FT M-A 1-2 2-4 5-8 0-1 2-5 0-0 0-0 18-30 nnts from novers st	Re OR 1 1 3 0 3 4 1 1 0 0 0 14 14 mm	bound 4 3 4 3 5 3 3 1 1 0 0 2 28 -	ds F F 5 5 5 4 6 7 3 3 6 4 2 4 2 2 0 0 -	OULS F RD i 3 i 2 i 5 i 1 i 5 i 2 i 6 i 1 0 0	TP 3 2 15 6 17 4 12 4 0 0 63	AS 0 1 2 0 2 0 3 0 0 0 0 0 8 T iod t	TO 2 3 2 3 2 1 1 0 0 0 16 echr	ST 0 0 0 0 0 2 1 1 1 0 5 mical	Fou	BA 0 0 0 1 1 0 0 0 1 1 0 0 0 0 1 1 0	0NE 2 -5 -8 -12 -4 -2 -13 -14 -1 -3 ONE	2 <sup>nd</sup>	FG% SPT% FT% SPT% FT% FG% SPT% FF% FF%	14-32 3-8 7-10 7-21 0-6 11-20 21-63 3-13 18-30	43.89 37.59 709 33.39 0.09 559 39.69 23.19 60.09

## GAME SEVEN RV/RV LOUISVILLE 62, KENTUCKY 59

NC	aa						Ke	1 Basks ntucl 20 KFC 2020-2	ky at	t Lo	ouis der, Lo	ville	•				Officia	ala: Fo	n Groover.	Gi	Attend	ration: 2:1 ance: 3,20
Centu	cky - 59		Re	cord: 1-	6																	
				FG	3P	FT		boun		Fot		ΤP	AS	то	ST		cks	+/-			By Po	
	Name		Min	M-A	M-A	M-A		DR 1			FD					BS	BA		1st FG9		11-30	36.7%
23	Isaiah Jackson			2-6	0-0	3-4	4	3	7	5	3	7	0	3	2	3	0	٠	3PT FT9		3-10 2-6	30.0%
30	Olivier Sarr Devin Askew	F	21:21	0-4 3-9	0-0 1-5	1-2	0	1	1 3	3	2	7	0	2	0	1	0	-5				
3	Brandon Bosto		29:28	3-9	0-3	5-5	5	2		1		11	1	2	1	0	0	-4	2 <sup>nd</sup> FG <sup>q</sup>		9-28	32.1%
	Davion Mintz	an Jr. G		6-12	4-6	3-5	2	5	7	4		19	2	2	2	0	1	-1	3PT		2-7	28.6%
	Jacob Toppin	G	24:20	5-7	0-0	0-1	1	5				10	0	0	0	0	0		FT9		12-16	75%
0	Terrence Clark		15:55	0-4	0-0	0-0	0	0		0	0	0	0	1	0	0	0	4	GM FG9		5.17	34.5%
	Lance Ware	ve.	13:15	1-5	0-0	2-5	3	1	4	1	3	4	0	0	0		1	-2	SP1		5-17 14-22	63.6%
Tear			13:15	1-5	0-0	2-0	3	4	5	_	3	0	٥	0	٥			-2				63.6% unds: 3.0
				00.50	Ic 42	14-22	10			15	47	59		11	-	5	2		De	ed be	II Hebs	unds: 3, 0
Tota	15			20.08	5-17	14-22	16	24	40	15	17	99	6		/			-3				
ouis	ville - 62		Re	cord: 6-	1								Te	chn	ical	Foul	ls::N	ONE				
				FG	3P	FT		boun		For		TP	AS		ST	Blo	icks	one			Ву Ро	
NO.	Name		Min	FG M-A	3P M-A	M-A	OR	DR 1	тот	PF	FD	•••	AS	то	ST	Blo	icks BA	+/-	1 <sup>st</sup> FG	6 1	11-26	42.3%
<b>NO</b> .	Name Samuell William		Min 27:01	FG M-A 2-6	3P M-A 0-2	M-A 0-0	OR 1	<b>DR</b> 1	тот	3	FD O	4	AS 0	<b>TO</b>	ST 1	Blo BS	cks BA	+/- -3	1 <sup>st</sup> FG <sup>c</sup> 3PT	6 1 % 5	11-26 5-14	42.3% 35.7%
NO. 10 14	Name Samuell William Dre Davis	F	Min 27:01 30:47	FG M-A 2-6 2-9	3P M-A 0-2 0-5	M-A 0-0 1-2	OR 1	DR 1	тот 6 3	3 2	0 1	4 5	<b>AS</b> 0 2	TO 1 2	ST 1 2	Blo BS 0 0	cks BA 2	+/- -3 0	1 <sup>st</sup> FG <sup>9</sup> 3PT FT <sup>9</sup>	6 1 % 5	11-26 5-14 1-2	42.3% 35.7% 50%
NO. 10 14 24	Name Samuell William Dre Davis Jae'Lyn Wither	rs F	Min 27:01 30:47 29:24	FG M-A 2-6 2-9 3-3	3P M-A 0-2 0-5 0-0	M-A 0-0 1-2 2-2	0R 1 1	DR 1	6 3 9	3 2 4	0 1 3	4 5 8	AS 0 2 1	TO 1 2	ST 1 2 0	Blo BS 0 0	ecks BA 2 1	+/- -3 0 11	1 <sup>st</sup> FG <sup>q</sup> 3P1 FT <sup>q</sup> 2 <sup>nd</sup> FG <sup>q</sup>	6 1 % 5 6	11-26 5-14 1-2 11-26	42.3% 35.7% 50% 42.3%
NO. 10 14 24 1	Name Samuell Willian Dre Davis Jae'Lyn Wither Carlik Jones	rs F	Min 27:01 30:47 29:24 38:10	FG M-A 2-6 2-9 3-3 7-16	3P M-A 0-2 0-5 0-0 1-3	MA 0-0 1-2 2-2 5-6	0R 1 1 2 0	5 2 7 5	6 3 9 5	3 2 4 2	0 1 3 5	4 5 8 20	0 2 1 2	TO 1 2 1 3	ST 1 2 0 0	81c 85 0 0 0	2 1 0	+/- -3 0 11 5	1 <sup>st</sup> FG <sup>9</sup> 3PT FT <sup>9</sup> 2 <sup>nd</sup> FG <sup>9</sup> 3PT	6 1 % 5 6 6 1	11-26 5-14 1-2 11-26 1-6	42.3% 35.7% 50% 42.3% 16.7%
NO. 10 14 24 1	Name Samuell Willian Dre Davis Jae'Lyn Wither Carlik Jones David Johnson	rs F	Min 27:01 30:47 29:24 38:10	FG M-A 2-6 2-9 3-3	3P M-A 0-2 0-5 0-0 1-3 3-4	M-A 0-0 1-2 2-2	0R 1 1	DR 1	6 3 9 5 7	3 2 4 2	0 1 3 5	4 5 8 20	AS 0 2 1	TO 1 2 1 3 4	ST 1 2 0 0 1	0 0 0 0 0	ecks BA 2 1	4/- -3 0 11 5	1 <sup>st</sup> FG <sup>9</sup> 3PT FT <sup>9</sup> 2 <sup>nd</sup> FG <sup>9</sup> 3PT FT <sup>9</sup>	6 1 % 5 6 6 1 % 1	11-26 5-14 1-2 11-26 1-6 11-13	42.3% 35.7% 50% 42.3% 16.7% 84.6%
NO. 10 14 24 1 13 12	Name Samuell Willian Dre Davis Jae'Lyn Wither Carlik Jones David Johnson JJ Traynor	rs F G	Min 27:01 30:47 29:24 38:10 40:00	FG M-A 2-6 2-9 3-3 7-16 5-10	3P M-A 0-2 0-5 0-0 1-3	M-A 0-0 1-2 2-2 5-6 4-5	OR 1 1 2 0 1	5 2 7 5 6	6 3 9 5 7	3 2 4 2	0 1 3 5	4 5 8 20 17 0	0 2 1 2 4	TO 1 2 1 3	1 2 0 0 1 0	81c 85 0 0 0	2 1 0 1	-/- -3 0 11 5 3 -8	1 <sup>st</sup> FG <sup>9</sup> 3PT FT <sup>9</sup> 2 <sup>nd</sup> FG <sup>9</sup> 3PT	6 1 6 1 6 1 6 1	11-26 5-14 1-2 11-26 1-6	42.3% 35.7% 50% 42.3% 16.7% 84.6% 42.3%
NO. 10 14 24 1 13 12 20	Name Samuell Willian Dre Davis Jae'Lyn Wither Carlik Jones David Johnson	rs F G n G	Min 27:01 30:47 29:24 38:10 40:00 10:36	FG M-A 2-6 2-9 3-3 7-16 5-10 0-0	3P M-A 0-2 0-5 0-0 1-3 3-4 0-0	M-A 0-0 1-2 2-2 5-6 4-5 0-0	0R 1 1 2 0 1	5 2 7 5 6 0	101 6 3 9 5 7	3 2 4 2 1 3	0 1 3 5 0	4 5 8 20	0 2 1 2 4	1 2 1 3 4	ST 1 2 0 0 1	Blc 88 0 0 0 0 0	2 1 0 1 0	-4- -3 0 11 5	1st FG9 3PT FT9 2nd FG9 3PT FT9 GM FG9	6 1 % 5 6 1 % 6 1	11-26 5-14 1-2 11-26 1-6 11-13	42.3% 35.7% 50% 42.3% 16.7% 84.6%
NO. 10 14 24 1 13 12 20	Name Samuell Willian Dre Davis Jae'Lyn Wither Carlik Jones David Johnsor JJ Traynor Josh Nickelbe Quinn Slazinsk	rs F G n G	Min 27:01 30:47 29:24 38:10 40:00 10:36 08:52	FG M-A 2-6 2-9 3-3 7-16 5-10 0-0 1-4	3P M-A 0-2 0-5 0-0 1-3 3-4 0-0 1-4	M-A 0-0 1-2 2-2 5-6 4-5 0-0 0-0	OR 1 1 2 0 1 1 1 0	5 2 7 5 6 0 0	6 3 9 5 7	3 2 4 2 1 3	0 1 3 5 0 0	4 5 8 20 17 0 3	0 2 1 2 4 0 0	TO 1 2 1 3 4 1	ST 1 2 0 0 1 0 0 0	Blc 85 0 0 0 0 0 2	2 1 0 1 0 0	+/- -3 0 11 5 3 -8 -3	1 <sup>st</sup> FG <sup>9</sup> 3P1 FT <sup>9</sup> 2nd FG <sup>9</sup> 3P1 FT <sup>9</sup> GM FG <sup>9</sup> 3P1 FT <sup>9</sup>	6 1 % 5 6 1 % 6 1 6 2 % 6	11-26 5-14 1-2 11-26 11-6 11-13 22-52 6-20 12-15	42.3% 35.7% 50% 42.3% 16.7% 84.6% 42.3% 30.0%
NO. 10 14 24 1 13 12 20 11	Name Samuell William Dre Davis Jae'Lyn Wither Carlik Jones David Johnsor JJ Traynor Josh Nickelbe Quinn Slazinsk	rs F G n G	Min 27:01 30:47 29:24 38:10 40:00 10:36 08:52	FG M-A 2-6 2-9 3-3 7-16 5-10 0-0 1-4	3P M-A 0-2 0-5 0-0 1-3 3-4 0-0 1-4 1-2	M-A 0-0 1-2 2-2 5-6 4-5 0-0 0-0	OR 1 1 2 0 1 1 0 1	5 2 7 5 6 0 0 2 0	6 3 9 5 7 1 0 3	3 2 4 2 1 3 1	0 1 3 5 0 0 1	4 5 8 20 17 0 3 5	0 2 1 2 4 0 0	1 2 1 3 4 1 0 0	ST 1 2 0 0 1 0 0 0	Blc 85 0 0 0 0 0 2	2 1 0 1 0 0	+/- -3 0 11 5 3 -8 -3	1 <sup>st</sup> FG <sup>9</sup> 3P1 FT <sup>9</sup> 2nd FG <sup>9</sup> 3P1 FT <sup>9</sup> GM FG <sup>9</sup> 3P1 FT <sup>9</sup>	6 1 % 5 6 1 % 6 1 6 2 % 6	11-26 5-14 1-2 11-26 11-6 11-13 22-52 6-20 12-15	42.3% 35.7% 50% 42.3% 16.7% 84.6% 42.3% 30.0%
NO. 10 14 24 1 13 12 20 11 Tear	Name Samuell William Dre Davis Jae'Lyn Wither Carlik Jones David Johnsor JJ Traynor Josh Nickelbe Quinn Slazinsk	rs F G n G	Min 27:01 30:47 29:24 38:10 40:00 10:36 08:52	FG M-A 2-6 2-9 3-3 7-16 5-10 0-0 1-4 2-4	3P M-A 0-2 0-5 0-0 1-3 3-4 0-0 1-4 1-2	M-A 0-0 1-2 2-2 5-6 4-5 0-0 0-0	OR 1 1 2 0 1 1 0 1 1 1	5 2 7 5 6 0 0 2 0	6 3 9 5 7 1 0 3	3 2 4 2 1 3 1	0 1 3 5 0 0 1	4 5 8 20 17 0 3 5	0 2 1 2 4 0 0 0 0	TO 1 2 1 3 4 1 0 0 1 1 13	ST 1 2 0 0 1 0 0 1 1 5	Blc 85 0 0 0 0 0 2 0	2 1 0 1 0 0 1	+/- -3 0 11 5 3 -8 -3 10	1 <sup>st</sup> FG <sup>9</sup> 3P1 FT <sup>9</sup> 2nd FG <sup>9</sup> 3P1 FT <sup>9</sup> GM FG <sup>9</sup> 3P1 FT <sup>9</sup>	6 1 % 5 6 1 % 6 1 6 2 % 6	11-26 5-14 1-2 11-26 11-6 11-13 22-52 6-20 12-15	42.3% 35.7% 50% 42.3% 16.7% 84.6% 42.3% 30.0%
NO. 10 14 24 1 13 12 20 11 Tear	Name Samuell William Dre Davis Jae'Lyn Wither Carlik Jones David Johnsor JJ Traynor Josh Nickelbe Quinn Slazinsk	rs F G n G	Min 27:01 30:47 29:24 38:10 40:00 10:36 08:52	FG M-A 2-6 2-9 3-3 7-16 5-10 0-0 1-4 2-4 22-52	3P M-A 0-2 0-5 0-0 1-3 3-4 0-0 1-4 1-2	M-A 0-0 1-2 2-2 5-6 4-5 0-0 0-0	OR 1 1 2 0 1 1 0 1 1 1 8	5 2 7 5 6 0 0 2 0 27	6 3 9 5 7 1 0 3 1	3 2 4 2 1 3 1 1	0 1 3 5 0 0 1	4 5 8 20 17 0 3 5 0	AS 0 2 1 2 4 0 0 0 0 9 Te	1 2 1 3 4 1 0 0 1 1 13 echn	ST 1 2 0 0 1 0 0 1 5 ical	8ic 8s 0 0 0 0 0 0 2 0 0 0 0 0 0 0 0 0 0 0 0	2 1 0 1 0 0 1 5	+/- -3 0 11 5 3 -8 -3 10	1 <sup>st</sup> FG <sup>9</sup> 3P1 FT <sup>9</sup> 2nd FG <sup>9</sup> 3P1 FT <sup>9</sup> GM FG <sup>9</sup> 3P1 FT <sup>9</sup>	6 1 % 5 6 1 % 6 1 6 2 % 6	11-26 5-14 1-2 11-26 11-6 11-13 22-52 6-20 12-15	42.3% 35.7% 50% 42.3% 16.7% 84.6% 42.3% 30.0%
NO. 10 14 24 1 13 12 20 11 Tear	Name Samuell William Dre Davis Jae'Lyn Wither Carlik Jones David Johnson David Johnson Johnson Jornan Josh Nickelbe Quinn Slazinsk Is	Frs F G n G	Min 27:01 30:47 29:24 38:10 40:00 10:36 08:52 15:10	FG M-A 2-6 2-9 3-3 7-16 5-10 0-0 1-4 2-4	3P M-A 0-2 0-5 0-0 1-3 3-4 0-0 1-4 1-2 6-20	M-A 0-0 1-2 2-2 5-6 4-5 0-0 0-0 12-15	OR 1 1 2 0 1 1 0 1 1 1 8	5 2 7 5 6 0 0 2 0 27	101 6 3 9 5 7 1 0 3 1 35	3 2 4 2 1 3 1 1	0 1 3 5 0 0 1	4 5 8 20 17 0 3 5 0	0 2 1 2 4 0 0 0 9 Te	1 2 1 3 4 1 0 0 1 1 13 echn	ST 1 2 0 0 1 0 0 1 5 ical	8ic 8s 0 0 0 0 0 0 2 0 0 0 0 0 0 0 0 0 0 0 0	2 1 0 1 0 0 1 5	+/- -3 0 11 5 3 -8 -3 10	1 <sup>st</sup> FG <sup>9</sup> 3P1 FT <sup>9</sup> 2nd FG <sup>9</sup> 3P1 FT <sup>9</sup> GM FG <sup>9</sup> 3P1 FT <sup>9</sup>	6 1 % 5 6 1 % 6 1 6 2 % 6	11-26 5-14 1-2 11-26 11-6 11-13 22-52 6-20 12-15	42.3% 35.7% 50% 42.3% 16.7% 84.6% 42.3% 30.0%
NO. 10 14 1 13 12 20 11 Tear Tota	Name Samuell William Dre Davis Jae'Lyn Wither Carlik Jone David Johnson JJ Traynor JJ Traynor Josh Nickelbe Quinn Slazinsk n ls	F F G G F G F G F G F G F G F G F G F G	Min 27:01 30:47 29:24 38:10 10:36 08:52 15:10 LOU	FG M-A 2-6 2-9 3-3 7-16 5-10 0-0 1-4 2-4 22-52	3P M-A 0-2 0-5 0-0 1-3 3-4 0-0 1-4 1-2	M-A 0-0 1-2 2-2 5-6 4-5 0-0 0-0 12-15	OR 1 1 2 0 1 1 0 1 1 1 8	5 2 7 5 6 0 0 2 0 27	6 3 9 5 7 1 0 3 1	3 2 4 2 1 3 1 1	0 1 3 5 5 0 0 1 1 15	4 5 8 20 17 0 3 5 0 62	0 2 1 2 4 0 0 0 0 Te	1 2 1 3 4 1 0 0 1 13 echn	ST 1 2 0 0 1 0 0 1 5 ical	81c 85 0 0 0 0 0 0 0 2 0 0 0 0 0 0 0 0 0 0 0	2 1 0 1 0 0 1 5	+/- -3 0 11 5 3 -8 -3 10	1 <sup>st</sup> FG <sup>9</sup> 3P1 FT <sup>9</sup> 2nd FG <sup>9</sup> 3P1 FT <sup>9</sup> GM FG <sup>9</sup> 3P1 FT <sup>9</sup>	6 1 % 5 6 1 % 6 1 6 2 % 6	11-26 5-14 1-2 11-26 11-6 11-13 22-52 6-20 12-15	42.3% 35.7% 50% 42.3% 16.7% 84.6% 42.3% 30.0%
NO. 10 14 24 1 13 12 20 11 Tear Tota	Name Samuell William Dre Davis Jae'Lyn Wither Carlik Jone David Johnson JJ Traynor JJ Traynor Josh Nickelbe Quinn Slazinsk n ls	Frs F G G mry ki	Min 27:01 30:47 29:24 38:10 40:00 10:36 08:52 15:10 LOU 7 (2 <sup>nd</sup> 8	FG M-A 2-6 2-9 3-3 7-16 5-10 0-0 1-4 2-4 22-52 22-52	3P M-A 0-2 0-5 0-0 1-3 3-4 0-0 1-4 1-2 6-20 Points	M-A 0-0 1-2 2-2 5-6 4-5 0-0 0-0 12-15	OR 1 1 2 0 1 1 1 0 1 1 1 8	5 2 7 5 6 0 0 2 0 27 UKY 10	6 3 9 5 7 1 0 3 1 35 LOL	3 2 4 2 1 3 1 1	0 1 3 5 0 0 1	4 5 8 20 17 0 3 5 0 62	0 2 1 2 4 0 0 0 9 Te	1 2 1 3 4 1 0 0 1 1 13 echn	ST 1 2 0 0 1 0 0 1 5 ical	8ic 8s 0 0 0 0 0 0 2 0 0 0 0 0 0 0 0 0 0 0 0	2 1 0 1 0 0 1 5	+/- -3 0 11 5 3 -8 -3 10	1 <sup>st</sup> FG <sup>9</sup> 3P1 FT <sup>9</sup> 2nd FG <sup>9</sup> 3P1 FT <sup>9</sup> GM FG <sup>9</sup> 3P1 FT <sup>9</sup>	6 1 % 5 6 1 % 6 1 6 2 % 6	11-26 5-14 1-2 11-26 11-6 11-13 22-52 6-20 12-15	42.3% 35.7% 50% 42.3% 16.7% 84.6% 42.3% 30.0%
NO. 10 14 24 1 13 12 20 11 Tear Tota	Name Samuell William Dre Davis Jae'Lyn Wither Carlik Jones David Johnsor JJ Traynor Josh Nickelbe Oulen Slazinsken Is Jest lead Scoring Run	F F G G F G F G G F G G F G G F G G F G G F G G G F G	Min 27:01 30:47 29:24 38:10 40:00 10:36 08:52 15:10 LOU 7 (2 <sup>nd</sup> 8	FG M-A 2-6 2-9 3-3 7-16 5-10 0-0 1-4 2-4 22-52	3P M-A 0-2 0-5 0-0 1-3 3-4 0-0 1-4 1-2 6-20 Points	MA 0-0 1-2 2-2 5-6 4-5 0-0 0-0 12-15 from vers	OR 1 1 2 0 1 1 1 0 1 1 1 8	5 2 7 5 6 0 0 2 2 0 27 UKY 10 24	707 6 3 9 5 7 1 0 3 1 35 LOU 12	3 2 4 2 1 3 1 1	0 1 3 5 5 0 0 1 1 15	4 5 8 20 17 0 3 5 0 62	0 2 1 2 4 0 0 0 0 Te	1 2 1 3 4 1 0 0 1 13 echn	ST 1 2 0 0 1 0 0 1 5 ical 5 dd	81c 85 0 0 0 0 0 0 0 2 0 0 0 0 0 0 0 0 0 0 0	2 1 0 1 0 0 1 5	+/- -3 0 11 5 3 -8 -3 10	1 <sup>st</sup> FG <sup>9</sup> 3P1 FT <sup>9</sup> 2nd FG <sup>9</sup> 3P1 FT <sup>9</sup> GM FG <sup>9</sup> 3P1 FT <sup>9</sup>	6 1 % 5 6 1 % 6 1 6 2 % 6	11-26 5-14 1-2 11-26 11-6 11-13 22-52 6-20 12-15	42.3% 35.7% 50% 42.3% 16.7% 84.6% 42.3% 30.0%

## GAME EIGHT KENTUCKY 73, MISSISSIPPI STATE 73 (20T)

Official Basketball Box Score - Final Kentucky at Mississippi State

NCAA					01/	02/21		phrey i I-21 Me			Starkv stall	le, MS								
Centucky - 78			ord: 24												•	fficia	a: Ter	rry Oglesby, Byn	on Jarrett,	Owen 5
Centucky - 76		ne	FG.	3P	FT	De.	bou	nde	Eo	ule					Blo	-Ve		Chooti	na By P	orlod
NO. Name		Min	M.A	M.A	M.A		DR		DF.	FD		AS	то	ST	BR	RA	+/-	1 <sup>st</sup> FG%	12-30	40.
23 Isaiah Jacksi	on F		1-4	0-0	0-1	1	1	2	2	2	2	1	1	3	4	1	0	3PT%	4.8	50
30 Olivier Sarr	F	37:03	6-16	2.2	0-0	6	6	12	2	0	14	1	3	1	2	1	9	FT%	2.6	33.
2 Devin Askew	G	43:06	5-10	1-3	0-0	2	2	4	2	1	11	7	3	2	0	2	5	and FG%	13-36	36.
3 Brandon Bos	ton Jr. G		4-13	0-1	3-5	0	2	2	2	5	11	1	1	2	1	0	-7	3PT%	4-10	40.
10 Davion Mintz	G	41:46	3-10	1-4	0-2	0	4	4	1	3	7	4	5	1	1	2	8	FT%	1-2	5
55 Lance Ware		35:16	2-4	0-0	0-0	5	8	13	2	3	4	4	3	1	1	1	4	OT FO%	7.11	63
0 Jacob Toppin		11:05	3-7	0-0	0-0	2	2	4	1	0	6	0	0	0	0	0	-3	3PT%	3-3	100.
11 Dontaie Allen		32:18	8-13	7-11	0-0	0	4	4	3	0	23	0	0	0	1	0	9	FT%	0.0	
Team		•		•	•	3	0	3			0		2					GM FG%	32-77	41.
Totals			32-77	11-21	3-8	19	29	48	17	14	78	18	18	10	10	7	5	3PT%	11-21	52
							7.		iaal.	Ea.	ile:C	anal.	ande	-04/		- 200	0.04	FT%	3-8	37.5
fississippi State - 7	,	Po.	ord: 6-	10.0			10	POIIII	icai	ruc	uis.C	Jacii	2 .	1.040	Juan	12	5.04	Dead	Ball Reb	ounds
manaarppi Olaw - r	-	1	FG	3P	FT	Re	bou	ınds	Fo	uls	L.,	AS			Blo	ks		Shooti	ng By P	eriod
NO. Name		Min	M-A	M-A	M-A	on	DR	TOT	PF	FD	TP	МО	то	51	85	BA	+/-	1st FG%	14-33	42.
NO. Name 24 Abdul Ado	F		M-A 2-3	M-A 0-0	M-A	on 1	DR 4	тот	3	FD 1	5	1	2	3	4	BA 1	4	1 <sup>st</sup> FG% 3PT%	14-33 2-8	
	F													-						25.
24 Abdul Ado	F	34:08	2-3	0-0	1-1	1	4	5 12 2	3 1	1	5 7 14	1 2 2	2	3	4	1 2 0	4 -14 -3	3PT%	2-8	25. 83.
24 Abdul Ado 35 Tolu Smith	n G	34:08 33:48 37:41	2-3 2-11	0-0 0-0	1-1	1	6	5 12 2 5	3	1	5 7 14 17	1 2	2	3	4	1 2	4	3PT% FT%	2-8 5-6	25. 83. 39.
24 Abdul Ado 35 Tolu Smith 0 Jalen Johnso 1 Iverson Molin 3 D.J. Stewart	F n G ar G	34:08 33:48 37:41 44:12 46:32	2-3 2-11 4-6 8-21 5-16	0-0 0-0 3-5 1-3 1-5	1-1 3-5 3-4 0-0 8-10	1 6 1 1 0	4 6 1 4 5	5 12 2 5 5	3 1 2	1 3 0 2 5	5 7 14 17	1 2 2 5 4	2 4 0 4 3	3 0 0 1	4 3 0 0	1 2 0 2	4 -14 -3 -2 -3	3PT% FT% 2nd FG%	2-8 5-6 9-23	25. 83. 39.
24 Abdul Ado 35 Tolu Smith 0 Jalen Johnso 1 Iverson Molin 3 D.J. Stewart 2 Javian Davis	n G ar G Jr. G	34:08 33:48 37:41 44:12 46:32 26:53	2-3 2-11 4-6 8-21 5-16 2-5	0-0 0-0 3-5 1-3 1-5 0-1	1-1 3-5 3-4 0-0 8-10 1-2	1 6 1 1 0 2	4 6 1 4 5 5	5 12 2 5	3 1 2	1 3 0 2	5 7 14 17 19 5	1 2 2 5 4 2	2 4 0 4 3 2	3 0 0 1 2	4 3 0	1 2 0 2	4 14 3 2 3 4	3PT% FT% 2nd FG% 3PT%	2-8 5-6 9-23 1-3	25. 83. 39. 33. 7
24 Abdul Ado 35 Tolu Smith 0 Jalen Johnso 1 Iverson Molin 3 D.J. Stewart 2 Javian Davis 4 Cameron Ma	n G ar G Jr. G	34:08 33:48 37:41 44:12 46:32	2-3 2-11 4-6 8-21 5-16	0-0 0-0 3-5 1-3 1-5	1-1 3-5 3-4 0-0 8-10	1 6 1 1 0 2 2	4 6 1 4 5	5 12 2 5 5 7 4	3 1 2	1 3 0 2 5	5 7 14 17 19 5 2	1 2 2 5 4 2	2 4 0 4 3 2 0	3 0 0 1	4 3 0 0	1 2 0 2	4 14 3 2 3 4 2	3PT% FT% 2nd FG% 3PT% FT%	2-8 5-6 9-23 1-3 7-10	25. 83. 39. 33. 7 23.
24 Abdul Ado 35 Tolu Smith 0 Jalen Johnso 1 Iverson Molin 3 D.J. Stewart 2 Javian Davis 4 Cameron Ma 5 Deivon Smith	n G ar G Jr. G	34:08 33:48 37:41 44:12 46:32 26:53 12:19 09:16	2-3 2-11 4-6 8-21 5-16 2-5 1-2 1-3	0-0 0-0 3-5 1-3 1-5 0-1 0-0 0-1	1-1 3-5 3-4 0-0 8-10 1-2 0-1 0-0	1 6 1 1 0 2 2	4 6 1 4 5 5 2 0	5 12 2 5 5 7 4 0	3 1 2 1	1 3 0 2 5 2 1	5 7 14 17 19 5 2	1 2 2 5 4 2 1	2 4 0 4 3 2	3 0 0 1 2 1 2	4 3 0 0 0 0 0	1 2 0 2 0 2	4 14 3 2 3 4	3PT% FT% 2nd FG% 3PT% FT% :OT FG%	2-8 5-6 9-23 1-3 7-10 3-13	42: 25: 83: 39: 33: 7: 23: 50: 57:
24 Abdul Ado 35 Tolu Smith 0 Jalen Johnso 1 Iverson Molin 3 D.J. Stewart 2 Javian Davis 4 Cameron Ma	n G ar G Jr. G	34:08 33:48 37:41 44:12 46:32 26:53 12:19	2-3 2-11 4-6 8-21 5-16 2-5 1-2	0-0 0-0 3-5 1-3 1-5 0-1	1-1 3-5 3-4 0-0 8-10 1-2 0-1	1 6 1 1 0 2 2 0 2	4 6 1 4 5 5 2 0	5 12 2 5 5 7 4 0 2	3 1 2 1 1	1 3 0 2 5 2	5 7 14 17 19 5 2 2	1 2 2 5 4 2	2 4 0 4 3 2 0 1	3 0 0 1 2 1 2	4 3 0 0 0 0	1 2 0 2 0 2	4 14 3 2 3 4 2	3PT% FT% 2nd FG% 3PT% FT% :OT FG% 3PT% FT% GM FG%	2-8 5-6 9-23 1-3 7-10 3-13 2-4 4-7 26-69	25.1 83.3 39.33.7 23.50.1 57.37.
24 Abdul Ado 35 Tolu Smith 0 Jalen Johnso 1 Iverson Molin 3 D.J. Stewart 2 Javian Davis 4 Cameron Ma 5 Deivon Smith	n G ar G Jr. G	34:08 33:48 37:41 44:12 46:32 26:53 12:19 09:16 05:11	2-3 2-11 4-6 8-21 5-16 2-5 1-2 1-3 1-2	0-0 0-0 3-5 1-3 1-5 0-1 0-0 0-1	1-1 3-5 3-4 0-0 8-10 1-2 0-1 0-0 0-0	1 6 1 1 0 2 2 0 2	4 6 1 4 5 5 2 0 0	5 12 2 5 5 7 4 0 2	3 1 2 1 1 1 1 1	1 3 0 2 5 2 1 1	5 7 14 17 19 5 2 2 2	1 2 2 5 4 2 1 0	2 4 0 4 3 2 0 1	3 0 0 1 2 1 2 1 0	4 3 0 0 0 0 0	1 2 0 2 0 2 1	4 -14 -3 -2 -3 -4 -2 -5 -4	3PT% FT% 2nd FG% 3PT% FT% :OT FG% 3PT% FT% GM FG% 3PT%	2.8 5.6 9.23 1.3 7.10 3.13 2.4 4.7 26.69 5.15	25.0 83.3 39.33.7 723.50.57.37.33.3
35 Tolu Smith 0 Jalen Johnso 1 Iverson Molin 3 D.J. Stewart 2 Javian Davis 4 Cameron Ma 5 Deivon Smith 32 Quinten Post	n G ar G Jr. G	34:08 33:48 37:41 44:12 46:32 26:53 12:19 09:16 05:11	2-3 2-11 4-6 8-21 5-16 2-5 1-2 1-3	0-0 0-0 3-5 1-3 1-5 0-1 0-0 0-1	1-1 3-5 3-4 0-0 8-10 1-2 0-1 0-0 0-0	1 6 1 1 0 2 2 0 2	4 6 1 4 5 5 2 0	5 12 2 5 5 7 4 0 2	3 1 2 1 1 1 1 1	1 3 0 2 5 2 1	5 7 14 17 19 5 2 2 2	1 2 2 5 4 2 1	2 4 0 4 3 2 0 1	3 0 0 1 2 1 2	4 3 0 0 0 0 0	1 2 0 2 0 2 1	4 14 3 2 3 4 2 5	3PT% FT% 2nd FG% 3PT% FT% :OT FG% 3PT% FT% GM FG%	2-8 5-6 9-23 1-3 7-10 3-13 2-4 4-7 26-69	25. 83. 39. 33. 7 23. 50. 57. 37. 33.
24 Abdul Ado 35 Tolu Smith 0 Jalen Johnso 1 Iverson Molin 3 D.J. Stewart 2 Javian Davis 4 Cameron Ma 5 Deivon Smith 32 Quinten Post	n G ar G Jr. G	34:08 33:48 37:41 44:12 46:32 26:53 12:19 09:16 05:11	2-3 2-11 4-6 8-21 5-16 2-5 1-2 1-3 1-2	0-0 0-0 3-5 1-3 1-5 0-1 0-0 0-1	1-1 3-5 3-4 0-0 8-10 1-2 0-1 0-0 0-0	1 6 1 1 0 2 2 0 2	4 6 1 4 5 5 2 0 0	5 12 2 5 5 7 4 0 2	3 1 2 1 1 1 1 1	1 3 0 2 5 2 1 1	5 7 14 17 19 5 2 2 2	1 2 2 5 4 2 1 0	2 4 0 4 3 2 0 0 1	3 0 0 1 2 1 2 1 0	4 3 0 0 0 0 0	1 2 0 2 0 2 1 1 1	4 -14 -3 -2 -3 -4 -2 -5 4	3PT% FT% 2nd FG% 3PT% FT% :OT FG% 3PT% FT% GM FG% 3PT% FT%	2.8 5.6 9.23 1.3 7.10 3.13 2.4 4.7 26.69 5.15	25. 83. 39. 33. 7 23. 50. 57. 37. 33. 69.
24 Abdul Ado 35 Tolu Smith 0 Jalen Johnso 1 Iverson Molin 3 D.J. Stewart. 2 Javian Davis 4 Cameron Mat 5 Deivon Smith 32 Quinten Post Team Totals	n G ar G Jr. G	34:08 33:48 37:41 44:12 46:32 26:53 12:19 09:16 05:11	2-3 2-11 4-6 8-21 5-16 2-5 1-2 1-3 1-2	0-0 0-0 3-5 1-3 1-5 0-1 0-0 0-1 0-0	1-1 3-5 3-4 0-0 8-10 1-2 0-1 0-0 0-0	1 6 1 1 0 2 2 0 2 2 1 7	4 6 1 4 5 5 2 0 0 2 29	5 12 2 5 5 7 4 0 2 4	3 1 2 1 1 1 1 1	1 3 0 2 5 2 1 1 0	5 7 14 17 19 5 2 2 2 2 0 73	1 2 2 5 4 2 1 0 0 Te	2 4 0 4 3 2 0 0 1 0	3 0 0 1 2 1 2 1 0	4 3 0 0 0 0 0 0 7	1 2 0 2 0 2 1 1 1 1 1 1 1 1 1 1 1 1 1 1	4 -14 -3 -2 -3 -4 -2 -5 4	3PT% FT% 2nd FG% 3PT% FT% :OT FG% 3PT% FT% GM FG% 3PT% FT%	2-8 5-6 9-23 1-3 7-10 3-13 2-4 4-7 26-69 5-15 16-23	25. 83. 39. 33. 7 23. 50. 57. 37. 33. 69.
24 Abdul Ado 35 Tolu Smith 0 Jalen Johnso 1 Iverson Molin 3 D.J. Stewart. 2 Javian Davis 4 Cameron Mat 5 Deivon Smith 32 Quinten Post Team Totals	n G aar G Jr. G	34:08 33:48 37:41 44:12 46:32 26:53 12:19 09:16 05:11	2-3 2-11 4-6 8-21 5-16 2-5 1-2 1-3 1-2	0-0 0-0 3-5 1-3 1-5 0-1 0-0 0-1 0-0	1-1 3-5 3-4 0-0 8-10 1-2 0-1 0-0 0-0	1 6 1 1 0 2 2 0 2 2 17	4 6 1 4 5 5 2 0 0 2 29	5 12 2 5 5 7 4 0 2 4	3 3 1 2 1 1 1 1 1 1 1 1 1 1	1 3 0 2 5 2 1 1 0	5 7 14 17 19 5 2 2 2 2 0 73	1 2 2 5 4 2 1 0 0 Te	2 4 0 4 3 2 0 0 1 0 16	3 0 0 1 2 1 2 1 0	4 3 0 0 0 0 0 0 7	1 2 0 2 0 2 1 1 1 1 10 s::N	4 -14 -3 -2 -3 -4 -2 -5 4	3PT% FT% 2nd FG% 3PT% FT% :OT FG% 3PT% FT% GM FG% 3PT% FT%	2-8 5-6 9-23 1-3 7-10 3-13 2-4 4-7 26-69 5-15 16-23	25.1 83.1 39.3 33.1 7 23.50.5 57.37.1 33.1
24 Abdul Ado 35 Tolu Smith O Jalen Johnso 1 Iverson Molin 3 D.J. Stewart 2 Javian Davis 4 Cameron Mat 5 Deivon Smith 32 Quinten Post Team Totals	n G ar G Jr. G tthews	34:08 33:48 37:41 44:12 46:32 26:53 12:19 09:16 05:11	2-3 2-11 4-6 8-21 5-16 2-5 1-2 1-3 1-2 26-69	0-0 0-0 3-5 1-3 1-5 0-1 0-0 0-1 0-0	1-1 3-5 3-4 0-0 8-10 1-2 0-1 0-0 0-0 16-23	1 6 1 1 0 2 2 0 2 2 17	4 6 1 4 5 5 2 0 0 2 29	5 12 2 5 5 7 4 0 2 4	3 3 1 2 1 1 1 1 1 1 1 1 1 1 1 1 1 1 1 1	1 3 0 2 5 2 1 1 0	5 7 14 17 19 5 2 2 2 2 0 0 73	1 2 2 5 4 2 1 0 0 0 17 Te	2 4 0 4 3 2 0 0 1 0 16 ov Pechn	3 0 0 1 2 1 2 1 0	4 3 0 0 0 0 0 0 0 7 Foul	1 2 0 2 0 2 1 1 1 1 10 s::N	4 -14 -3 -2 -3 -4 -2 -5 4	3PT% FT% 2nd FG% 3PT% FT% :OT FG% 3PT% FT% GM FG% 3PT% FT%	2-8 5-6 9-23 1-3 7-10 3-13 2-4 4-7 26-69 5-15 16-23	25. 83. 39. 33. 7 23. 50. 57. 37. 33. 69.
24 Abdul Ado 35 Tolu Smith 35 Tolu Smith 35 Tolu Smith 36 Tolu Smith 36 Valen Johnso 1 Iverson Molin 3 D.J. Steva 4 Cameron Ma 5 Deivon Smith 32 Quinten Post Team Totals  Biggest lead Best Scoring Run	n G ar G Jr. G tthews	34:08 33:48 37:41 44:12 46:32 26:53 12:19 09:16 05:11 MS	2-3 2-11 4-6 8-21 5-16 2-5 1-2 1-3 1-2 26-69	0-0 0-0 3-5 1-3 1-5 0-1 0-0 0-1 0-0 5-15 Poin Turn Pain	1-1 3-5 3-4 0-0 8-10 1-2 0-1 0-0 0-0 16-23	1 6 1 1 0 2 2 2 0 2 2 17 mm	4 6 1 4 5 5 2 0 0 2 29	5 12 2 5 5 7 4 0 2 4 46	3 3 1 2 1 1 1 1 1 1 1 1 1 1 1 1 1 1 1 1	1 3 0 2 5 2 1 1 0	5 7 14 17 19 5 2 2 2 2 0 73	1 2 2 5 4 2 1 0 0 Te	2 4 0 4 3 2 0 0 1 0 16	3 0 0 1 2 1 2 1 0	4 3 0 0 0 0 0 0 7	1 2 0 2 0 2 1 1 1 1 10 s::N	4 -14 -3 -2 -3 -4 -2 -5 4	3PT% FT% 2nd FG% 3PT% FT% :OT FG% 3PT% FT% GM FG% 3PT% FT%	2-8 5-6 9-23 1-3 7-10 3-13 2-4 4-7 26-69 5-15 16-23	25. 83. 39. 33. 7 23. 50. 57. 37. 33. 69.
24 Abdul Ado 35 Tolu Smith 0 Jalen Johnso 1 Iverson Molin 3 D.J. Stewart 2 Javian Davis 4 Cameron Ma 5 Deivon Smith 32 Quinten Post	Fin G ar G Jr. G tthews  UK 8 (2 <sup>nd</sup> O <sup>T</sup> 1,33) 10(2 <sup>nd</sup> 5.08)	34:08 33:48 37:41 44:12 46:32 26:53 12:19 09:16 05:11 MS	2-3 2-11 4-6 8-21 5-16 2-5 1-2 1-3 1-2 26-69	0-0 0-0 3-5 1-3 1-5 0-1 0-0 0-1 0-0 5-15 Poin Turn Pain Seco	1-1 3-5 3-4 0-0 8-10 1-2 0-1 0-0 0-0 16-23	1 6 1 1 0 2 2 2 0 2 2 17	4 6 1 4 5 5 2 0 0 2 29	5 12 2 5 5 7 4 0 2 4 46	3 3 1 2 1 1 1 1 1 1 1 1 1 1 1 1 1 1 1 1	1 3 0 2 5 2 1 1 0	5 7 14 17 19 5 2 2 2 2 0 0 73	1 2 2 5 4 2 1 0 0 0 17 Te	2 4 0 4 3 2 0 0 1 0 16 ov Pechn	3 0 0 1 2 1 2 1 0	4 3 0 0 0 0 0 0 0 7 Foul	1 2 0 2 0 2 1 1 1 1 10 s::N	4 -14 -3 -2 -3 -4 -2 -5 4	3PT% FT% 2nd FG% 3PT% FT% :OT FG% 3PT% FT% GM FG% 3PT% FT%	2-8 5-6 9-23 1-3 7-10 3-13 2-4 4-7 26-69 5-15 16-23	25.1 83.1 39.3 33.1 7 23.50.5 57.37.1 33.1

#### GAME NINE KENTUCKY 77, VANDERBILT 74

	va 10					c	Van	Basket derb	ilt at	Ken	uck	у							Game Ti Game Di Atten	
							2	1020-21	Meris 8	Basket	led									
lande	orbilt - 74		D <sub>0</sub>	oord:	4-4 (0-2)											On	ficials:	Tony Greens, V	All Howard	Mke h
, milion	51 DIN - 74		- 100	FG	3P	FT	Re	houn	ds F	ouls					Rio	cks		Shooti	na By P	eriod
NO.	Name		Min	M-A	M-A	M-A	OR	DR T	OT P	f fD	TP	AS	то	ST	BS	BA	+/-	at FRM	15.31	48
1	Dylan Disu	F	32-56	7-17	3-6	1-1	4	6 :	10 5	5 4	18	0	3	0	2	5	-3	3PT%	8.17	47
10	Myles Stute	F	30:40	4-10	4-9	4-4	2	4	6 4	4 3	16	1	0	0	0	0	-1	FT%	2-5	4
2	Scotty Pippen	.lr G	35:13	8-16	0.3	2-4	1	7	8 4	1 6	18	8	3	0	0	1	-4	and FG%	12,33	36
	Maxwel Evan		25:36	0-1	0-1	0-0	0	3	3 0	0 0	0	1	0	0	0	0	-11	3PT%	2.10	20
5	D.J. Harvey	G	10:20	0-4	0-2	0-0	0	2	2 2	1	0	1	1	0	0	1	-13	FT%	8.9	88.
	Ejike Obinna		03:05	0-0	0-0	0-0	0	0	0 2		0	0	0	0	0	0	-6	GM EG%	27.64	42.
	Trey Thomas		20:30	0-4	0-3	0-0	1	3	4 2		0	3	1	0	0	0	6	3PT%	10.27	37.0
	Jordan Wright		28:24	6-10	3-3	3-4	4	4	8 2		18	0	1	1	0	2	11	FT%	10.14	71
	Quentin Millora	a-Brown	11:53	2.2	0-0	0-0	0	0	0 4	1 0	4	0	0	0	0	0	8	Post	Ball Bah	
	Akeem Odusia		01:23	0-0	0-0	0-1	0	0	0 1	1 1	0	0	0	0	0	0	-2	Dead	Dall Neb	ounds:
Tean		p.c.	01.20	0.0	00		1		1		0		0	•	v		-			
												-								
Tota	uls ucky - 77		Re	27-64 cord: 3	3-6 (2-0)	10-14	13	29 4	12 2	6 18	74	14 Te	9 schn	1 ical	Pou	9 ls::N	-3 IONE			
Tota	ucky - 77			cord:	3-6 (2-0) 3P	10-14	Ret	oounc	ls Fe	ouls		Т	chn	ical	Fou	ls::N	ONE		ng By P	
Tota Kentu NO.	ucky - 77 Name		Min	FG M-A	3-6 (2-0) 3P M-A	FT M-A	Ret	onunc	is Fe	ouls F FD	ΤP	AS	TO	ical	Fou Blo BS	ls::N	e/-	1st FG%	11-29	37.
Tota Kentu NO. 30	Name Olivier Sarr	F	Min 28:20	FG M-A 5-10	36 (2-0) 3P M-A	FT M-A 14-17	Ret on	oounc on to	Is For	ouls F FD	<b>TP</b> 24	AS 2	TO 0	ST 1	Blo ss 2	ls::N cks BA	#/- 9	1st FG% 3PT%	11-29	37.1
NO.	Name Olivier Sarr Lance Ware	F	Min 28:20 15:22	FG M-A 5-10	3-6 (2-0) 3P M-A 0-1 0-0	FT M-A 14-17 1-2	Ret or 1	oounc on to	is Fe	ouls F FD	TP 24 1	AS 2 0	TO 0 1	ST 1 0	Blo BS 2 2	ls::N	#/* 9 0	1*1 FG% 3PT% FT%	11-29	37.1
NO. 30 55 2	Name Olivier Sarr Lance Ware Devin Askew	F	Min 28:20 15:22 23:30	FG M-A 5-10 0-0 4-12	36 (2-0) 3P M-A 1 0-1 0-0	FT M-A 14-17 1-2 2-3	Ret on 1 1	oounc on ro	is Feb.	ouls F FD 11 1 3	TP 24 1	AS 2	TO 0 1 0	ST 1 0 3	Blo BS 2 2 1	ls::N cks BA	+/- 9 0 4	1st FG% 3PT%	11-29	37.1 14.1 76.1
NO. 30 55 2 3	Name Olivier Sarr Lance Ware Devin Askew Brandon Boste	on Jr. G	Min 28:20 15:22 23:30 26:58	FG M-A 5-10 0-0 4-12 3-9	3-6 (2-0) 3P M-A 1 0-1 0-0 1 1-2 0-0	FT M-A 14-17 1-2 2-3 0-0	Ret on 1 1 0	0 0 0 0 2 1	is Fe or Pr 7 5 1 3 2 3	ouls F FD 11 1 3 1 3	TP 24 1 11 6	AS 2 0 3 1	TO 0 1 0 0	ST 1 0 3 1	Blo BS 2 2 1 0	ls::N ecks BA 1 0 0	+/- 9 0 4 3	1*1 FG% 3PT% FT%	11-29 1-7 10-13	37.1 14.1 76.1 46.1
NO. 30 55 2 3 10	Name Olivier Sarr Lance Ware Devin Askew Brandon Boste Davion Mintz	F	Min 28:20 15:22 23:30 26:58 34:37	FG M-A 5-10 0-0 4-12 3-9 3-8	36 (2-0) 3P M-A 0-1 0-0 1-2 0-0 2-5	FT M-A 14-17 1-2 2-3 0-0 3-4	Ret on 1 1 0 0	0 0 0 0 2 1 3 3 3	Is Feb.	ouls F FD 11 3 3 3 4 4	TP 24 1 11 6 11	AS 2 0 3 1 2	TO 0 1 0 0 0	ST 1 0 3 1 0	Blo BS 2 2 1 0	1 0 0 1 0	+/- 9 0 4 3 6	1 <sup>st</sup> FG% 3PT% FT% 2 <sup>nd</sup> FG%	11-29 1-7 10-13 12-26	37.1 14.1 76.1 46.1 66.1
NO. 30 55 2 3 10 11	Name Olivier Sarr Lance Ware Devin Askew Brandon Boste Davion Mintz Dontaie Allen	on Jr. G	Min 28:20 15:22 23:30 26:58 34:37 31:57	FG M-A 5-10 0-0 4-12 3-9 3-8 4-10	36 (2-0) 3P M-A 1 0-1 0-0 1 1-2 0-0 2-5 1 2-5	FT M-A 14-17 1-2 2-3 0-0 3-4 4-4	Ret 0R 1 1 0 0 0 0 0	0 0 0 0 0 0 0 0 0 0 0 0 0 0 0 0 0 0 0	Is Feb.	ouls F F0 11 3 3 3 0 4 4	TP 24 1 11 6 11 14	AS 2 0 3 1 2 0	TO 0 1 0 0 0 1	ST 1 0 3 1 0 0	Blo 85 2 2 1 0 0	1 0 0 1 0 0 0	#/- 9 0 4 3 6	1 <sup>81</sup> FG% 3PT% FT% 2 <sup>nd</sup> FG% 3PT%	11-29 1-7 10-13 12-26 4-6	97.1 14.1 76.1 46.1 66.1 84.1
NO. 30 55 2 3 10 11 23	Name Olivier Sarr Lance Ware Devin Askew Brandon Boste Brandon Boste Davion Mintz Dontaie Allen Isaiah Jackson	on Jr. G	Min 28:20 15:22 23:30 26:58 34:37 31:57 15:23	FG M-A 5-10 0-0 4-12 3-9 3-8 4-10 1-2	36 (2-0) 3P M-A 1 0-1 0-0 1 1-2 0-0 2-5 1 2-5 0-0	FT M-A 14-17 1-2 2-3 0-0 3-4 4-4 2-2	Ret or 1 1 0 0 0 0	0 0 0 0 0 0 0 0 0 0 0 0 0 0 0 0 0 0 0	15 February 7 5 1 3 3 2 3 3 2 5 1 5 2	ouls F FD 3 11 3 3 4 0 4 2 1 3	TP 24 1 11 6 11 14 4	AS 2 0 3 1 2 0 0	TO 0 1 0 0 1 0 0 1 0 0	ST 1 0 3 1 0 0 0	Blo 88 2 2 1 0 0 1 2	1 0 0 0 0 0 0	9 0 4 3 6 -2 5	1 <sup>81</sup> FG% 3PT% FT% 2 <sup>nd</sup> FG% 3PT% FT% GM FG% 3PT%	11-29 1-7 10-13 12-26 4-6 16-19 23-55 5-13	37.1 14.1 76.1 46.1 66.1 84.1 41.1
NO. 30 55 2 3 10 11 23 0	Name Olivier Sarr Lance Ware Devin Askew Brandon Boste Davion Mintz Dontaie Allen Lsaiah Jackso Jacob Toppin	on Jr. G	Min 28:20 15:22 23:30 26:58 34:37 31:57	FG M-A 5-10 0-0 4-12 3-9 3-8 4-10	36 (2-0) 3P M-A 1 0-1 0-0 1 1-2 0-0 2-5 1 2-5	FT M-A 14-17 1-2 2-3 0-0 3-4 4-4	Ret on 1 1 0 0 0 0 2 1	0 0 0 0 0 0 0 0 0 0 0 0 0 0 0 0 0 0 0	1s For pr 7 5 1 3 2 3 2 3 2 3 2 5 1 5 2 6 3 0	ouls F FD 3 11 3 3 4 0 4 2 1 3	TP 24 1 11 6 11 14 4 6	AS 2 0 3 1 2 0	TO 0 1 0 0 1 0 0 0	ST 1 0 3 1 0 0	Blo 85 2 2 1 0 0	1 0 0 1 0 0 0	#/- 9 0 4 3 6	1*1 FG% 3PT% FT% 2*1d FG% 3PT% FT% GM FG% 3PT% FT%	11-29 1-7 10-13 12-26 4-6 16-19 23-55 5-13 26-32	37.1 14.1 76.1 46.1 84.1 38.1 81.1
NO. 30 55 2 3 10 11 23 0 Team	Name Olivier Sarr Lance Ware Devin Askew Brandon Boste Davion Mintz Dontaie Allen Isaiah Jackso Jacob Toppin	on Jr. G	Min 28:20 15:22 23:30 26:58 34:37 31:57 15:23	5-10 0-0 4-12 3-9 3-8 4-10 1-2 3-4	36 (2-0) 3P M-A 0-1 0-0 1-2 0-0 2-5 0-0 0-0	FT M-A 14-17 1-2 2-3 0-0 3-4 4-4 2-2 0-0	Ret 0R 1 1 0 0 0 0 2 1	0 0 0 0 0 0 0 0 0 0 0 0 0 0 0 0 0 0 0	Is Feb.	ouls F FD 11 3 3 3 4 4 2 3 3 0	TP 24 1 11 6 11 14 4 6 0	AS 2 0 3 1 2 0 0 0	TO 0 1 0 0 0 0 0 0 0	ST 1 0 3 1 0 0 0 1	Blo 85 2 2 1 0 0 1 2	1 0 0 1 0 0 0 0 0 0	9 0 4 3 6 -2 5	1*1 FG% 3PT% FT% 2*1d FG% 3PT% FT% GM FG% 3PT% FT%	11-29 1-7 10-13 12-26 4-6 16-19 23-55 5-13	37.1 14.1 76.1 46.1 84.1 38.1 81.1
NO. 30 55 2 3 10 11 23 0	Name Olivier Sarr Lance Ware Devin Askew Brandon Boste Davion Mintz Dontaie Allen Isaiah Jackso Jacob Toppin	on Jr. G	Min 28:20 15:22 23:30 26:58 34:37 31:57 15:23	FG M-A 5-10 0-0 4-12 3-9 3-8 4-10 1-2	36 (2-0) 3P M-A 0-1 0-0 1-2 0-0 2-5 0-0 0-0	FT M-A 14-17 1-2 2-3 0-0 3-4 4-4 2-2	Ret 0R 1 1 0 0 0 0 2 1	0 0 0 0 0 0 0 0 0 0 0 0 0 0 0 0 0 0 0	Is Feb.	ouls F FD 5 11 8 3 8 3 8 0 9 26	TP 24 1 11 6 11 14 4 6 0 77	AS 2 0 3 1 2 0 0 0 0 8	TO 0 1 0 0 0 0 0 2	ST 1 0 3 1 0 0 0 1 1	Blo 85 2 2 1 0 0 1 2 1	ls::N ecks BA 1 0 0 1 0 0 0 0 0	+/- 9 0 4 3 6 -2 5 -10	1*1 FG% 3PT% FT% 2*1d FG% 3PT% FT% GM FG% 3PT% FT%	11-29 1-7 10-13 12-26 4-6 16-19 23-55 5-13 26-32	37. 14. 76. 46. 66. 84. 41. 38.
NO. 30 55 2 3 10 11 23 0 Team	Name Olivier Sarr Lance Ware Devin Askew Brandon Boste Davion Mintz Dontaie Allen Isaiah Jackso Jacob Toppin	on Jr. G	Min 28:20 15:22 23:30 26:58 34:37 31:57 15:23	5-10 0-0 4-12 3-9 3-8 4-10 1-2 3-4	36 (2-0) 3P M-A 0-1 0-0 1-2 0-0 2-5 0-0 0-0	FT M-A 14-17 1-2 2-3 0-0 3-4 4-4 2-2 0-0	Ret 0R 1 1 0 0 0 0 2 1	0 0 0 0 0 0 0 0 0 0 0 0 0 0 0 0 0 0 0	Is Feb.	ouls F FD 5 11 8 3 8 3 8 0 9 26	TP 24 1 11 6 11 14 4 6 0 77	AS 2 0 3 1 2 0 0 0 0 8	TO 0 1 0 0 0 0 0 2	ST 1 0 3 1 0 0 0 1 1	Blo 85 2 2 1 0 0 1 2 1	ls::N ecks BA 1 0 0 1 0 0 0 0 0	9 0 4 3 6 -2 5	1*1 FG% 3PT% FT% 2*1d FG% 3PT% FT% GM FG% 3PT% FT%	11-29 1-7 10-13 12-26 4-6 16-19 23-55 5-13 26-32	37.1 14.1 76.1 46.1 84.1 38.1 81.1
NO. 30 55 2 3 10 11 23 0 Team	Name Olivier Sarr Lance Ware Devin Askew Brandon Boste Davion Mintz Dontaie Allen Isaiah Jackso Jacob Toppin	on Jr. G	Min 28:20 15:22 23:30 26:58 34:37 31:57 15:23	FG M-A 5-10 0-0 4-12 3-9 3-8 4-10 1-2 3-4	3-6 (2-0) 3P M-A 1 0-1 0-0 1-2 0-0 2-5 0-0 0-0 5 5-13	FT MA 14-17 1-2 2-3 0-0 3-4 4-4 2-2 0-0 26-32	Retion 1 1 0 0 0 0 2 1 0 5	0 0 0 0 0 0 0 0 0 0 0 0 0 0 0 0 0 0 0	ds From Pr 77 5 5 3 3 0 3 3 2 2 3 3 2 2 3 3 2 5 5 1 5 5 2 0 0 0 0 0 9 9 15	ouls F FD 5 11 3 3 3 3 0 1 4 2 2 3 1 0 0	TP 24 1 11 6 11 14 6 0 77	AS 2 0 3 1 2 0 0 0 0 8 mica	TO 0 1 0 0 0 0 0 2	ST 1 0 3 1 0 0 0 1 1 6	Blo 88 2 2 1 0 0 1 2 1 1 9 Ware	1 0 0 0 0 0 2 2 1 2 1 d	+/- 9 0 4 3 6 -2 5 -10	1*1 FG% 3PT% FT% 2*1d FG% 3PT% FT% GM FG% 3PT% FT%	11-29 1-7 10-13 12-26 4-6 16-19 23-55 5-13 26-32	37.1 14.1 76.1 46.1 84.1 38.1 81.1
NO. 30 55 2 3 10 11 23 0 Team	Name Olivier Sarr Lance Ware Devin Askew Brandon Bosts Davion Mintz Dontaie Allen Isaiah Jackso Jacob Toppin Tils	on Jr. G	Min 28:20 15:22 23:30 26:58 34:37 31:57 15:23 23:53	FG M-A 5-10 0-0 4-12 3-9 3-8 4-10 1-2 3-4 23-50	3-6 (2-0) 3P M-A 1 0-1 0-0 2-5 0-0 0-0 5 5-13	FT M-A 14-17 1-2 2-3 0-0 3-4 4-4 2-2 0-0 26-32	Retion 1 1 0 0 0 0 2 1 0 5	0 0 0 0 0 0 0 0 0 0 0 0 0 0 0 0 0 0 0	ds From PF F7 5 5 1 1 3 3 2 2 3 3 2 2 3 5 5 1 5 5 2 0 0 0 0 0 0 0 0 0 0 0 0 0 0 0 0 0	ouls F FD 5 11 8 3 8 3 8 0 9 26	11 14 4 6 0 777	AS 2 0 3 1 2 0 0 0 0 8 mnica	TO 0 1 0 0 0 0 2 I For	ST 1 0 3 1 0 0 0 1 1 6 Sco	Blo 85 2 2 1 0 0 1 2 1 1 9 Ware	1 0 0 0 0 0 2 2 1 2 1 d	+/- 9 0 4 3 6 -2 5 -10	1*1 FG% 3PT% FT% 2*1d FG% 3PT% FT% GM FG% 3PT% FT%	11-29 1-7 10-13 12-26 4-6 16-19 23-55 5-13 26-32	37.1 14.1 76.1 46.1 84.1 38.1 81.1
NO. 30 55 2 3 10 11 23 0 Team	Name Olivier Sarr Lance Ware Devin Askew Brandon Bosts Davion Mintz Dontaie Allen Isaiah Jackso Jacob Toppin n lis	on Jr. G  on VAN 9 (1 <sup>st</sup> 1.05) 6	Min 28:20 15:22 23:30 26:58 34:37 31:57 15:23 23:53 UKY	5-10 0-0 4-12 3-9 3-8 4-10 1-2 3-4	3-6 (2-0) 3-P M-A 1 0-1 0-0 2-5 0-0 0-0 5 5-13  Points:	FT M-A 14-17 1-2 2-3 0-0 3-4 4-4 2-2 0-0 26-32	Reb on 1 1 1 0 0 0 0 0 2 1 0 0 5	0 0 0 0 0 0 0 0 0 0 0 0 0 0 0 0 0 0 0	From PF 7 5 3 3 2 3 3 2 2 3 3 2 3 3 2 3 3 2 3 3 2 3 3 3 2 3	ouls F FD 5 11 3 3 3 3 0 1 4 2 2 3 1 0 0	11 14 4 6 0 777	AS 2 0 3 1 2 0 0 0 0 8 mica	TO 0 1 0 0 0 0 0 2	ST 1 0 3 1 0 0 0 1 1 6 Sco	Blo 88 2 2 1 0 0 1 2 1 1 9 Ware	1 0 0 0 0 0 2 2 1 2 1 d	9 0 4 3 6 -2 5 -10 3	1*1 FG% 3PT% FT% 2*1d FG% 3PT% FT% GM FG% 3PT% FT%	11-29 1-7 10-13 12-26 4-6 16-19 23-55 5-13 26-32	37.1 14.1 76.1 46.1 84.1 38.1 81.1
NO. 30 55 2 3 10 11 23 0 Team Tota  Bigg Best	Name Olivier Sarr Lance Ware Devin Askew Brandon Bosto Davion Mintz Dontaie Allen Isaiah Jackso Jacob Toppin The Isaiah Sacco Toppin The Second Sacco Sacc	VAN 9 (1 <sup>st</sup> 1.05) 6 8 (1 <sup>st</sup> 2.14) 9	Min 28:20 15:22 23:30 26:58 34:37 31:57 15:23 23:53	5-10 0-0 4-12 3-9 3-8 4-10 1-2 3-4	3-6 (2-0) 3-P 3-A 0 0-1 0-0 2 1-2 0-0 2-5 0-0 0-0 5 5-13  Points:	FT MA 14-17 1-2 2-3 0-0 3-4 4-4 2-2 0-0 26-32	Reb on 1 1 1 0 0 0 0 2 1 0 5	0 0 0 0 0 0 0 0 0 0 0 0 0 0 0 0 0 0 0	77 5 1 3 3 2 3 3 2 2 3 3 2 2 3 3 2 2 3 3 2 2 3 3 2 2 3 3 2 2 3 3 3 2 3 3 3 2 3	ouls F FD 5 11 3 3 3 3 0 1 4 2 2 3 1 0 0	TP 24 1 11 6 11 14 4 6 0 77 Tech	AS 2 0 3 1 2 0 0 0 0 8 mnica	TO 0 1 0 0 0 0 2 I For	ST 1 0 3 1 0 0 0 1 1 6 Scool	Blo 85 2 2 1 0 0 1 2 1 1 9 Ware	1 0 0 0 0 0 2 2 1 2 1 d	9 0 4 3 6 -2 5 -10 3	1*1 FG% 3PT% FT% 2*1d FG% 3PT% FT% GM FG% 3PT% FT%	11-29 1-7 10-13 12-26 4-6 16-19 23-55 5-13 26-32	37.1 14.1 76.1 46.1 84.1 38.1 81.1
NO. 30 55 2 3 10 11 23 0 Team Tota  Bigg Best Lead	Name Olivier Sarr Lance Ware Devin Askew Brandon Bosts Davion Mintz Dontaie Allen Isaiah Jackso Jacob Toppin n lis	on Jr. G  on VAN 9 (1 <sup>st</sup> 1.05) 6	Min 28:20 15:22 23:30 26:58 34:37 31:57 15:23 23:53 UKY	Cord: : FG M-A 5-10 0-0 4-12 3-9 3-8 4-10 1-2 3-4 23-55 3-7 1	3-6 (2-0) 3-P M-A 1 0-1 0-0 2-5 0-0 0-0 5 5-13  Points:	FT M-A 14-17 1-2 2-3 0-0 3-4 4-4 2-2 0-0 26-32 from ers	Retor 1 1 0 0 0 0 2 1 0 5 1 4 4 3 3 3 3 3 8 6 6 6	0 0 0 0 0 0 0 0 0 0 0 0 0 0 0 0 0 0 0	From PF 7 5 3 3 2 3 3 2 2 3 3 2 3 3 2 3 3 2 3 3 2 3 3 3 2 3	Peri	11 11 6 11 14 4 6 0 777 Tech	AS 2 0 3 1 2 0 0 0 0 8 mnica	TO 0 1 0 0 0 1 0 0 0 2 I For riod 2nd	ST 1 0 3 1 0 0 0 1 1 6 Scool T	Blo 85 2 2 1 0 0 1 2 1 1 9 Ware or ing	1 0 0 0 0 0 2 2 1 2 1 d	9 0 4 3 6 -2 5 -10 3	1*1 FG% 3PT% FT% 2*1d FG% 3PT% FT% GM FG% 3PT% FT%	11-29 1-7 10-13 12-26 4-6 16-19 23-55 5-13 26-32	37.1 14.1 76.1 46.1 84.1 38.1 81.1



## **BOX SCORES**

#### **GAME 10 KENTUCKY 76, RV/RV FLORIDA 58**



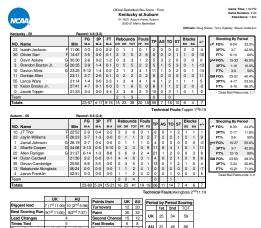
														COIL	lica	POC	115	OIVE			
Florid	la - 58		Re	cord: 5-	3 (2-2)																
				FG	3P	FT	Re	bot	ınds	Fo	uls	70		то	~~	Blo	ocks		Shoot	ing By P	eriod
NO.	Name		Min	M-A	M-A	M-A	on	DR	TOT	PF	FD	IP	AS	10	51	BS	BA	+/-	1st FG%	11-28	39.3%
4	Anthony Duruji	F	28:58	6-13	2-5	1-2	2	1	3	1	1	15	0	1	0	0	1	-21	3PT%	6-11	54.5%
12	Colin Castleton	F	24:19	3-8	0-0	0-0	0	3	3	2	1	6	0	2	1	1	2	-13	FT%	1-2	50%
1	Tre Mann	G	30:44	2-9	2-5	1-2	1	5	6	0	3	7	3	3	1	0	1	-17	2 <sup>nd</sup> FG%	10-28	35.7%
22	Tyree Appleby	G	23:30	4-9	1-3	1-3	1	1	2	2	2	10	1	3	0	0	1	-7	3PT%	3.9	33.3%
23	Scottie Lewis	G	32:23	1-4	0-0	0-0	2	1	3	2	1	2	0	1	1	2	1	-11	FT%	6-11	54.5%
5	Omar Payne		15:41	0-1	0-0	2-4	3	3	6	4	4	2	1	2	0	1	1	-5	GM FG%	21-56	37.5%
10	Noah Locke		23:03	2-7	1-4	0-0	1	0	1	0	0	5	2	0	0	0	0	-5	3PT%	9-20	45.0%
15	Osayi Osifo		04:20	0-2	0-0	0-0	1	1	2	0	0	0	1	1	0	0	0	-5	FT%	7-13	53.8%
44	Niels Lane		01:52	0-0	0-0	0-0	0	0	0	0	0	0	0	0	0	0	0	-4	Dead	Ball Rebo	ounds: 3,
0	Ques Glover		10:13	1-1	1-1	0-0	0	1	1	1	1	3	2	2	1	0	0	-7			
2	Samson Ruzhentsev		04:57	2-2	2-2	2-2	1	0	1	0	1	8	0	1	0	0	0	5			
Tear	n						1	1	2			0		0							

KTY	FLA	Dainte from	VTV	EI A	E			
25 (2nd g-02)	5 (191 19-22)		KII	FLA	Period			
		Turriovers				1st	2nd	TOT
13(2 <sup>nd</sup> 8:03)	7(2 <sup>nd</sup> 2:08)	Paint	34	22				
3	3	Second Chance	6	9	KTY	35	41	76
3	3	Fast Breaks	10	5	ELA	20	20	58
32:16	05:02	Bench	31	18	FLA	25	25	56
	25 (2 <sup>nd</sup> 8:03) 13(2 <sup>nd</sup> 8:03)	25 (2 <sup>nd</sup> 8:03) 5 (1 <sup>st</sup> 18:32) 13(2 <sup>nd</sup> 8:03) 7(2 <sup>nd</sup> 2:08) 3 3	25 (2 <sup>nd</sup> 8.03) 5 (1 <sup>st</sup> 18.32) Turnovers 13(2 <sup>nd</sup> 8.03) 7(2 <sup>nd</sup> 2.08) Paint 3 Paint Second Chance Fast Breaks	25 (2 <sup>nd</sup> 8:03) 5 (1 <sup>st</sup> 18:32) 13(2 <sup>nd</sup> 8:03) 7(2 <sup>nd</sup> 2:08) Turnovers 25 Paint 34 Second Chance 6 Fast Breaks 10	25 (2 <sup>nd</sup> 8:03) 5 (1 <sup>st</sup> 18:32) Turnovers 25 14 13(2 <sup>nd</sup> 8:03) 7(2 <sup>nd</sup> 2:08) Paint 34 22 3 Second Chance 6 9 Fast Breaks 10 5	25 (2 <sup>nd</sup> 8.03) 5 (1 <sup>st</sup> 18.32)   Points from RTY FLA   Period   13(2 <sup>nd</sup> 8.03) 7 (2 <sup>nd</sup> 2.08)   Paint 34 22   Second Chance 6 9 KTY   State   13 (2 <sup>nd</sup> 8.03)   Feat Breaks 10 5   El A   Period   13(2 <sup>nd</sup> 8.03)   Points from RTY FLA   Period   13(2 <sup>nd</sup> 8.03)   Points from RTY FLA   Period   13(2 <sup>nd</sup> 8.03)   Period   13(2 <sup>nd</sup> 8.03)   Points from RTY FLA   Period   13(2 <sup>nd</sup> 8.03)   Period   13(2 <sup>nd</sup> 8.03)	25 (2 <sup>nd</sup> 8.03)   5 (1 <sup>st</sup> 18.32)   13(2 <sup>nd</sup> 8.03)   7(2 <sup>nd</sup> 2.08)   2   14   1st   13(2 <sup>nd</sup> 8.03)   7(2 <sup>nd</sup> 2.08)   2   14   15t   15t	25 (2 <sup>rd</sup> 8:03) 5 (1 <sup>st</sup> 18:32) Points from KTY FLA Period by Period 2 1 13(2 <sup>rd</sup> 8:03) 7(2 <sup>rd</sup> 2:08) Paint 34 22 Second Chance 6 9 Second Chance 6 9 Fast Breaks 10 5 FAST Breaks 10 5 FAST Paint 9:00 9:00 9:00 9:00 9:00 9:00 9:00 9:0

#### **GAME 11** RV/#24 ALABAMA 85, KENTUCKY 65

	ma - 85		Be	cord: 10	-3 (5-0																
				FG	3P	FT	Re	bou	inds	Fo	uls	TP	AS	то	~~	Blo	icks	+/-	Shooti	ng By Po	riod
NO.	Name		Min	M-A	M-A	M-A	on	DR	TOT	PF	FD	IP	AS	10	51	85	BA	+/-	1st FG%	16-37	43.29
2	Jordan Bruner	F	19:28	3-7	2-6	0-0	1	1	2	0	0	8	2	0	0	0	0	5	3PT%	10-22	45.59
1	Herbert Jones	G	08:22	3-6	2-3	0-0	0	1	1	1	0	8	2	0	0	0	1	4	FT%	0.2	09
5	Jaden Shackelford	G	37:32	6-15	2-5	4-5	1	1	2	2	6	18	6	3	0	0	2	19	2 <sup>nd</sup> FG%	15-31	48.49
11	Joshua Primo	G	32:31	4-9	1-3	3-3	1	1	2	3	2	12	1	0	4	1	1	27	3PT%	4-8	50.09
23	John Petty Jr.	G	37:29	9-15	4-7	1-1	0	5	5	3	3	23	2	2	0	0	1	17	FT%	9-11	81.89
3	Alex Reese		13:26	3-5	2-4	0-0	1	1	2	5	1	8	1	1	1	2	0	9	GM FG%	31-68	45.69
14	Keon Ellis		17:31	0-0	0-0	0-0	0	6	6	4	1	0	0	2	2	0	0	-4	3PT%	14-30	46.7
33	James Rojas		19:11	1-4	1-2	0-0	2	4	6	4	3	3	1	2	1	0	1	-1	FT%	9-13	69.2
4	Juwan Gary		12:41	2-7	0-0	0-2	4	1	5	1	1	4	0	0	1	0	3	16	Dead	Ball Rebo	unds: 2
15	Tyler Barnes		01:05	0-0	0-0	1-2	0	1	1	0	1	1	0	0	0	0	0	4			
12	Darius Miles		00:11	0-0	0-0	0-0	0	0	0	0	0	0	0	0	0	0	0	1			
21	Britton Johnson		00:11	0-0	0-0	0-0	0	0	0	0	0	0	0	0	0	0	0	1			
22	Keon Ambrose-Hylton		00:11	0-0	0-0	0-0	0	0	0	0	0	0	0	0	0	0	0	1			
30	Kendall Wall		00:11	0-0	0-0	0-0	0	0	0	0	0	0	0	0	0	0	0	1			
Tear	n					•	3	1	4			0		1							
Tota	ls			31-68	14-30	9-13	13	23	36	23	18	85	15	11	9	3	9	20			
													Te	chn	ical	Foul	s::N	ONE			
Centu	icky - 65		Re	cord: 4-																	
				FG	3P	FT		bou		For		тр	AS	то	ST	Blo		4/-		ng By Po	
	Name		Min	M-A	M-A	M-A		DR		PF					•	BS	BA		1 <sup>st</sup> FG%	10-31	32.3
NO.	Keion Brooks Jr.	F	23:06	4-12	0-2	2-2	3	1	4	3	4	10	0	3	1	1	1	-12	3PT%	3-10	30.0
12																			FT%	7,10	70
	Olivier Sarr	F	18:50	1-4	0-0	4-5	2	3	5	1	5	6	2	2	0	0	1	-17			
12	Devin Askew	F	35:44	4-9	0-0 1-5	3-3	1	2	3	2	2	12	2	3	1	0	0	-21	2 <sup>nd</sup> FG%	11-30	
12 30	Devin Askew Brandon Boston Jr.	F G	35:44 25:19	4-9 2-7		3-3 1-2	1 2	2	3	2		12 5			1	0	0	-21 -23			36.7
12 30 2 3 10	Devin Askew Brandon Boston Jr. Davion Mintz	F	35:44 25:19 25:50	4-9 2-7 2-10	1-5 0-1 1-4	3-3 1-2 0-0	1 2 2	3	5	2 4 0	2 2 1	12 5	2 1 1	3 1 1	1 0	0	0 1 0	-21 -23 -13	2 <sup>nd</sup> FG%	11-30	36.7 12.5
12 30 2 3	Devin Askew Brandon Boston Jr. Davion Mintz Jacob Toppin	F G	35:44 25:19 25:50 24:27	4-9 2-7 2-10 2-6	1-5 0-1 1-4 0-1	3-3 1-2 0-0 1-2	1 2	3 3 5	3 5 5	2 4 0 3	2	12 5 5 5	1 1 1	3	1	0 0 0 1	0 1 0 0	-21 -23 -13 -4	2 <sup>nd</sup> FG% 3PT%	11-30	36.7 12.5 85.7
12 30 2 3 10	Devin Askew Brandon Boston Jr. Davion Mintz	F G	35:44 25:19 25:50 24:27 23:41	4-9 2-7 2-10 2-6 3-8	1-5 0-1 1-4	3-3 1-2 0-0	1 2 2 1	2 3 5 5	3 5 5 6	2 4 0 3 2	2 1 2 1	12 5	2 1 1 0	3 1 1 1 4	1 0 0 1	0 0 1 0	0 1 0 0 0	-21 -23 -13	2 <sup>nd</sup> FG% 3PT% FT%	11-30 1-8 12-14	36.75 12.55 85.75 34.45
12 30 2 3 10 0	Devin Askew Brandon Boston Jr. Davion Mintz Jacob Toppin	F G	35:44 25:19 25:50 24:27	4-9 2-7 2-10 2-6	1-5 0-1 1-4 0-1	3-3 1-2 0-0 1-2	1 2 2 1 1 3	3 3 5	3 5 5	2 4 0 3	2 1 2	12 5 5 5	1 1 1	3 1 1 1	1 0 0	0 0 0 1	0 1 0 0	-21 -23 -13 -4	2 <sup>nd</sup> FG% 3PT% FT% GM FG%	11-30 1-8 12-14 21-61	36.75 12.55 85.75 34.45 22.25 79.25
12 30 2 3 10 0 11	Devin Askew Brandon Boston Jr. Davion Mintz Jacob Toppin Dontaie Allen Isaiah Jackson	F G	35:44 25:19 25:50 24:27 23:41	4-9 2-7 2-10 2-6 3-8 3-5	1-5 0-1 1-4 0-1 2-5 0-0	3-3 1-2 0-0 1-2 0-0	1 2 2 1 1 3	2 3 5 5	3 5 5 6	2 4 0 3 2	2 1 2 1 6	12 5 5 5 8	2 1 1 0	3 1 1 1 4	1 0 0 1	0 0 1 0	0 1 0 0 0	-21 -23 -13 -4 -6	2 <sup>nd</sup> FG% 3PT% FT% GM FG% 3PT% FT%	11-30 1-8 12-14 21-61 4-18	36.75 12.55 85.75 34.45 22.25 79.25

#### **GAME 12 AUBURN 66, KENTUCKY 59**



## **GAME 13**

	ZAA,						К	ent	ucky legem 1-21 M	at an Co	Geo	orgia n, Afr	1			O	fficials	ı: Anth	ony Jordan, Olar	Game Du Attend	me: 7:00 P tration: 2:1 tance: 1,63 Owen Sho
Kentu	icky - 62		Re	FG 44	3P	FT	-		ınds		nds					DI.	icks		Chart	na By Pe	
NO.	Name		Min	M.A	M-A	M-A			Inas		FD	ΤP	AS	то	ST	BIG	RA	+/-	at FG%	11.29	37 9%
30	Olivier Sarr	F	30:38	3.9	0-1	0-0	3	10	13	3	2	6	2	2	1	1	0	-5	3PT%	0.9	0.0%
55	Lance Ware	F	03:51	0-0	0-0	0-0	0	1	1	0	0	0	0	1	0	0	0	-11	FT%	5-6	83.3%
2	Devin Askew	G	29:34	0-6	0-1	3-5	2	3	5	2	4	3	4	5	2	1	2	3	and EGG	13.28	46.4%
10	Davion Mintz	G	30:17	2-7	0-4	0-0	0	2	2	2	0	4	2	2	0	0	0	-7	3PT%	1.4	25.0%
11	Dontaie Allen	G	22:31	1-3	0-2	1-2	1	2	3	0	1	3	1	2	1	0	0	1	ET%	8.12	66.7%
12	Keion Brooks Jr.		14:41	3-8	1-2	5-6	2	1	3	2	3	12	1	0	0	0	0	4	GM EG%	24.57	42 194
0	Jacob Toppin		14:41	0-1	0-0	4-4	1	0	1	0	3	4	1	1	0	0	0	-3	3PT%	1-13	7.7%
3	Brandon Boston Jr.		32:34	9-17	0-3	0-1	4	3	7	2	1	18	0	1	1	0	0	5	FT%	13-18	72.2%
23	Isaiah Jackson		21:13	6-6	0-0	0-0	2	2	4	0	0	12	0	1	0	4	0	8	Dearl	Ball Rebo	nunds: 1 (
Tear	n						0	2	2			0		2							
Tota	ls			24-57	1-13	13-18	15	26	41	11	14	62	11	17	5	6	2	-1			
Georg	qia - 63		Rei	ord: 9-	(2-4)								Т	echr	nical	Fou	ls::N	ONE			
				FG	3P	FT	Rel	bour	nds	Fo	ıls	TP	40	то	от	Blo	ocks	46-	Shooti	ng By Po	eriod
NO.	Name		Min	M-A	M-A	M-A	on	DR	тот	PF	FD	IP	AS	10	51	BS	BA	+/-	1st FG%	13-35	37.1%
24	P.J. Horne	F	24:45	3-6	2-4	0-0	0	1	1	3	0	8	0	0	0	0	0	-3	3PT%	3-9	33.3%
5	Justin Kier	G	30:10	3-12	0-4	1-1	1	4	5	0	2	7	3	0	5	2	2	-6	FT%	1-2	50%
14	Tye Fagan	G	24:31	3-8	0-1	0-0	1	3	4	1	0	6	2	2	0	0	1	8	2 <sup>nd</sup> FG%	13-32	40.6%
2	Sahvir Wheeler		34:05	4-15	0.2	2-2	1	1	2	1	2	10	7	2	0	0	2	-5	3PT%	1-7	14.3%
10	Toumani Camara		28:20	2-4	0-0	2-4	3	6	9	2	3	6	0	3	2	0	0	6	FT%	6-7	85.7%
4	Andrew Garcia		27:06	8-12	0-0	0-0	6	0	6	3	2	16	0	1	1	0	1	2	GM FG%	26-67	38.8%
0	K.D. Johnson		22:21	3-9	2-5	2-2	1	4	5	4	2	10	0	2	1	0	0	3	3PT%	4-16	25.0%
13	Jonathan Ned		02:47	0-1	0-0	0-0	1	0	1	1	0	0	0	0	0	0	0	-6	FT%	7-9	77.8%
23	Mikal Starks		05:55	0-0	0-0	0-0	0	1	1	0	0	0	0	0	1	0	0	6	Dead	Ball Rebo	ounds: 1,
Tear	n						2	0	2			0		1							
Tota				26-67	4-16			20	36		11		12	11	10	2	6	1			

su-	69		Rev	cord: 10																		
-	-			FG	3P	FT	Re	bou	inds	Fo	uls	ΤP		TΩ		Blo	cks			Shootii	ng By Pi	eriod
NO.	Name		Min	M-A	M-A	M-A	on	DR	TOT	PF	FD	ΤP	AS	10	ST	BS	BA	+/-	180	FG%	13-34	38.2
0	Mwani Wilkinson	F	24:07	2-2	0-0	0-0	0	2	2	4	0	4	0	0	0	1	0	-2	Ш	3PT%	3-10	30.0
2	Trendon Watford	F	38:28	10-20	2-5	4-5	3	7	10	2	7	26	2	3	2	1	1	-11	Ш	FT%	7-11	63.1
4	Darius Days	F	28:55	2-6	0-1	0-1	1	3	4	5	3	4	0	1	0	1	0	-16	200	FG%	12-31	38.
1	Javonte Smart	G	35:40	2-11	1-7	1-2	1	3	4	2	1	6	3	1	0	0	2	-5	ш	3PT%	1-13	7.3
24	Cameron Thomas	G	36:11	6-20	1-8	5-8	2	0	2	1	4	18	0	0	0	0	1	-14	Ш	FT%	8-11	72.
11	Josh LeBlanc		13:13	1-1	0-0	1-2	0	2	2	4	3	3	0	0	0	0	0	-19	GN	AFG%	25-65	38.
25	Eric Gaines		13:43	1-3	0-1	4-4	0	1	1	4	2	6	1	0	0	1	0	-6	Ш	3PT%	4-23	17.
32	Shareef O'Neal		09:43	1-2	0-1	0-0	2	0	2	1	0	2	0	0	1	0	0	8	Ш	FT%	15-22	68.
Fean	n			•			0	4	4			0		0					_	Dearl	Ball Reb	ounds:
	is ckv - 82			25-65 cord: 5-		15-22	9	22	31	23	20	69	6 Te	5 echn		4 Foul		-13 ONE				
						15-22 FT			31 inds	23 Fo			Te	chn	ical	Foul		ONE			ng By Pi	eriod
entu				cord: 5-	9 (4-3)		Re	ebou			uls	69 TP	Te		ical	Foul	ls::N		1=	Shootii	ng By Pi	
entu	cky - 82	F	Re	cord: 5-	9 (4-3) 3P	FT	Re	ebou	ınds	Fo	uls		Te	chn	ical	Foul	ls::N	ONE	1 set	Shootii		53.
NO.	cky - 82 Name	F	Re Min	FG M-A	9 (4-3) 3P M-A	FT M-A	Re	bou	inds TOT	Fo	uls FD	ΤP	AS	TO	ST	Blc Bs	s::N	e/-	1 10	Shootii	17-32	53. 35.
NO.	oky - 82 Name Keion Brooks Jr.		Min 29:16	FG MA 5-8	9 (4-3) 3P M-A	FT M-A 4-4	Re on	on 7	inds TOT 9	Fo	ro 3	<b>TP</b>	AS 1	TO 0	ST 0	Blc BS 2	is::N	+/- 6		Shootli FG% 3PT%	17-32 6-17	53. 35. 81.
NO.	cky - 82  Name  Keion Brooks Jr.  Olivier Sarr	F	Min 29:16 12:04	FG M-A 5-8 3-5	9 (4-3) 3P M-A 1-1 0-0	FT M-A 4-4 7-8	Re on 2	pr 7 2	inds TOT 9 5	Fo pr 4 4	ro 3 4	TP 15 13	AS 1 0	TO 0	ST 0 0	Blc BS 2 0	is::N	+/- 6 10		Shootii FG% 3PT% FT%	17-32 6-17 9-11	53. 35. 81.
NO. 12 30 2 3	oky - 82  Name  Keion Brooks Jr.  Olivier Sarr  Devin Askew	F	Min 29:16 12:04 33:22 33:50	FG M-A 5-8 3-5 0-5	9 (4-3) 3P M-A 1-1 0-0 0-5	FT M-A 4-4 7-8 0-1	Re on 2	7 2 3	nds TOT 9 5	Fo pr 4 4 2	ro 3 4 2	TP 15 13 0	AS 1 0 4	TO 0 2 1	ST 0 0	Blc BS 2 0	scks BA 0 0	+/- 6 10 4		Shootii FG% 3PT% FT%	17-32 6-17 9-11 10-32	53. 35. 81. 31.
NO. 12 30 2 3	Name Keion Brooks Jr. Olivier Sarr Devin Askew Brandon Boston Jr.	G G	Min 29:16 12:04 33:22 33:50	FG M-A 5-8 3-5 0-5 7-17	9 (4-3) 3P M-A 1-1 0-0 0-5 2-7	FT M-A 4-4 7-8 0-1 2-2	2 3 0 2	7 2 3 4	1nds 101 9 5 3 6	F0 pr 4 4 2 2	ro 3 4 2	TP 15 13 0 18	AS 1 0 4 3	TO 0 2 1 0	ST 0 0 0	Blc BS 2 0 0	BA 0 0 0 2	+/- 6 10 4	201	Shootii FG% 3PT% FT% 4FG% 3PT%	17-32 6-17 9-11 10-32 1-9	53. 35. 81. 31. 11.
NO. 12 30 2 3 10 23 11	Name Keion Brooks Jr. Olivier Sarr Devin Askew Brandon Boston Jr. Davion Mintz Isa'ah Jackson Dontaie Allen	G G	Min 29:16 12:04 33:22 33:50 33:45 16:12 15:03	FG M-A 5-8 3-5 0-5 7-17 2-11 2-5 2-6	9 (4-3) 3P M-A 1-1 0-0 0-5 2-7 2-7 0-0 2-5	FT M-A 4-4 7-8 0-1 2-2 5-8	2 3 0 2	7 2 3 4 2	9 5 3 6 3 15	4 4 2 2 2 3	3 4 2 5	TP 15 13 0 18 11 6	AS 1 0 4 3 3	TO 0 2 1 0	ST 0 0 0 1 1 0 1	Blc 85 2 0 0 1 0 1	0 0 0 2	+/- 6 10 4 15 18 16 9	201	Shootii FG% 3PT% FT% 4FG% 3PT% FT%	17-32 6-17 9-11 10-32 1-9 12-15	53. 35. 81. 31. 11. 8
NO. 12 30 2 3 10 23 11	Name Keion Brooks Jr. Olivier Sarr Devin Askew Brandon Boston Jr. Davion Mintz Isaiah Jackson	G G	Min 29:16 12:04 33:22 33:50 33:45 16:12 15:03 17:09	5-8 3-5 0-5 7-17 2-11 2-5	9 (4-3) 3P M-A 1-1 0-0 0-5 2-7 0-0	FT M-A 4-4 7-8 0-1 2-2 5-8 2-2 0-0 1-1	Re on 2 3 0 2 1 4	7 2 3 4 2 11 1 1 1	9 5 3 6 3 15 1 2	Fo PF 4 4 2 2 2 3 1 2	3 4 2 5 4 3	TP 15 13 0 18 11 6 6 7	AS 1 0 4 3 3 0 2 0	TO 0 2 1 0 2 1	ST 0 0 0 1 1 0	Blc 88 2 0 0 1 0 1	0 0 0 2 1	+/- 6 10 4 15 18	201	Shootii FG% 3PT% FT% 4FG% 3PT% FT%	17-32 6-17 9-11 10-32 1-9 12-15 27-64	53. 35. 81. 31. 11. 8 42. 26.
NO. 12 30 2 3 10 23 11 55	Name Keion Brooks Jr. Olivier Sarr Devin Askew Brandon Boston Jr. Davion Mintz Isa'ah Jackson Dontaie Allen	G G	Min 29:16 12:04 33:22 33:50 33:45 16:12 15:03	FG M-A 5-8 3-5 0-5 7-17 2-11 2-5 2-6	9 (4-3) 3P M-A 1-1 0-0 0-5 2-7 2-7 0-0 2-5	FT M-A 4-4 7-8 0-1 2-2 5-8 2-2 0-0	Re on 2 3 0 2 1 4	7 2 3 4 2	9 5 3 6 3 15	4 4 2 2 2 3	3 4 2 5 4 3	TP 15 13 0 18 11 6	AS 1 0 4 3 3 0 2	TO 0 2 1 0 2 1 0 0	ST 0 0 0 1 1 0 1	Blc 85 2 0 0 1 0 1	0 0 0 2 1 0	+/- 6 10 4 15 18 16 9	201	Shootii FG% 3PT% FT% 4FG% 3PT% FT% 4FG% 3PT% FF%	17-32 6-17 9-11 10-32 1-9 12-15 27-64 7-26	53. 35. 81. 31. 11. 8 42. 26. 80.
NO. 12 30 2 3 10 23 11 55	Name Keion Brooks Jr. Olivier Sarr Devin Askew Brandon Boston Jr. Davion Mintz Isaiah Jackson Dontaie Allen Lance Ware Jacob Toppin	G G	Min 29:16 12:04 33:22 33:50 33:45 16:12 15:03 17:09	5-8 3-5 0-5 7-17 2-11 2-5 2-6 3-3	9 (4-3) 3P M-A 1-1 0-0 0-5 2-7 2-7 0-0 2-5 0-0	FT M-A 4-4 7-8 0-1 2-2 5-8 2-2 0-0 1-1	2 3 0 2 1 4 0 1	7 2 3 4 2 11 1 1 1	9 5 3 6 3 15 1 2	Fo PF 4 4 2 2 2 3 1 2	3 4 2 5 4 3	TP 15 13 0 18 11 6 6 7	AS 1 0 4 3 3 0 2 0	TO 0 2 1 0 2 1 0 0	ST 0 0 0 1 1 0 1 0 0	Bic 85 2 0 0 1 0 1 0 0 0	0 0 0 2 1 0 1	+/- 6 10 4 15 18 16 9 -7	201	Shootii FG% 3PT% FT% 4FG% 3PT% FT% 4FG% 3PT% FF%	17-32 6-17 9-11 10-32 1-9 12-15 27-64 7-26 21-26	53. 35. 81. 31. 11. 8 42. 26. 80.

**GAME 14** 

**KENTUCKY 82, RV/RV LSU 69** 

•								2020-	21 Me	n B	as keti	all lac										
٠															0	Micial	: Joe	Linds	y, Va	dimir Voyar	rd-Tadal, C	huck Jor
U-	69		Re	cord: 10			_				_	_		_	_	_		_	_			
				FG	3P	FT		bou		Fo		TP	ΔS	то	ST	Blo		4/-	Ш		ng By Po	
	Name		Min	M-A	M-A	M-A		DR		Ł					ï	85	BA		13	FG%	13-34	38.29
	Mwani Wilkins			2-2	0-0	0-0	0	2	2	4	0	4	0	0	0	1	0	-2	Ш	3PT%	3-10	30.09
	Trendon Watfo		38:28	10-20	2-5	4-5	3	7	10	2	7	26	2	3	2	1	1	-11	ш	FT%	7-11	63.69
4	Darius Days	F	28:55	2-6	0-1	0-1	1	3	4	5	3	4	0	1	0	1	0	-16	$2^{t}$	rd FG%	12-31	38.79
	Javonte Smar			2-11	1-7	1-2	1	3	4	2	1	6	3	1	0	0	2	-5		3PT%	1-13	7.7
	Cameron Tho			6-20	1-8	5-8	2	0	2	1	4	18	0	0	0	0	1	-14	Ш	FT%	8-11	72.79
1	Josh LeBlanc		13:13	1-1	0-0	1-2	0	2	2	4	3	3	0	0	0	0	0	-19	G	M FG%	25-65	38.5
5	Eric Gaines		13:43	1-3	0-1	4-4	0	1	1	4	2	6	1	0	0	1	0	-6	Ш	3PT%	4-23	17.4
32	Shareef O'Nea	al	09:43	1-2	0-1	0-0	2	0	2	1	0	2	0	0	1	0	0	8	Ш	FT%	15-22	68.2
ear	n						0	4	4			0		0					Т	Dead	Ball Rebo	runds: 4
ota	is			25-65	4-23	15-22	9	22	31	23	20	69	6	5	3	4	4	-13				
													Te	chn	ical	Foul	s::N	ONE				
ntu	icky - 82		Re	cord: 54	9 (4-3)																	
				FG	3P	FT	Re	bou	nds	Fo	uls					Bk	cks		П	Shootin	ng By Po	riod
ο.	Name		Min	M-A	M-A	M-A	on	DR	TOT	PF	FD	TP	AS	то	ST	BS	BA	+/-	4,	f FG%	17-32	53.19
2	Keion Brooks	Jr. F	29:16	5-8	1-1	4-4	2	7	9	4	3	15	1	0	0	2	0	6	Ш	3PT%	6-17	35.39
30	Olivier Sarr	F	12:04	3-5	0-0	7-8	3	2	5	4	4	13	0	2	0	0	0	10	Ш	FT%	9-11	81.89
,	Devin Askew	G	33:22	0-5	0-5	0-1	0	3	3	2	2	0	4	1	0	0	0	4	20	d FG%	10-32	31.39
			33:50	7-17	2-7	2.2	2	4	6	2	5	18	3	0	1	1	2	15	ш	3PT%	1-9	11.15
3	Brandon Bosto	on Jr. G																				
	Brandon Bosts Davion Mintz	on Jr. G G		2-11	2.7	5-8	1	2	3	2	4	11	3	2	1	0	1	18	Ш	FT%	12-15	809
10		G		2-11	2-7	5-8		2	3		4				1	0	1	18 16	a	FT% M FG%	12-15	
10	Davion Mintz	G	33:45 16:12	2-5	0-0					2	3	11 6	3	2				16	G	M FG%	27-64	42.29
0 3	Davion Mintz Isaiah Jackso	G	33:45			2-2	4	11	15	2		11	3	2	0	1	0		G			42.2° 26.9°
0 3 1 5	Davion Mintz Isaiah Jackso Dontaie Allen	G	33:45 16:12 15:03	2-5 2-6	0-0 2-5	2-2 0-0	4	11 1	15	2 3 1	3	11 6 6	3 0 2	1 0	0	1 0	0	16 9	G	M FG% 3PT% FT%	27-64 7-26	42.25 26.95 80.85
0 3 1 5 0	Davion Mintz Isaiah Jackso Dontaie Allen Lance Ware Jacob Toppin	G	33:45 16:12 15:03 17:09	2-5 2-6 3-3	0-0 2-5 0-0	2-2 0-0 1-1	0	11 1 1	15	2 3 1 2	3 0 1	11 6 6 7	3 0 2 0	2 1 0	0 1 0	1 0	0 1 0	16 9 -7	G	M FG% 3PT% FT%	27-64 7-26 21-26	42.25 26.95 80.85
0 3 1 5 0	Davion Mintz Isaiah Jackso Dontaie Allen Lance Ware Jacob Toppin	G	33:45 16:12 15:03 17:09	2-5 2-6 3-3	0-0 2-5 0-0 0-1	2-2 0-0 1-1 0-0	4 0 1 0	11 1 1 2	15 1 2 2	2 3 1 2 0	3 0 1	11 6 6 7	3 0 2 0	2 1 0 0	0 1 0	1 0	0 1 0	16 9 -7	G	M FG% 3PT% FT%	27-64 7-26 21-26	42.29 26.99 80.89
0 3 1 5 0	Davion Mintz Isaiah Jackso Dontaie Allen Lance Ware Jacob Toppin	G	33:45 16:12 15:03 17:09	2-5 2-6 3-3 3-4	0-0 2-5 0-0 0-1	2-2 0-0 1-1 0-0	4 0 1 0	11 1 1 2	15 1 2 2	2 3 1 2 0	3 0 1	11 6 6 7 6	3 0 2 0 2	2 1 0 0 1 2	0 1 0 0	1 0 0 0	0 1 0 0	16 9 -7 -6	G	M FG% 3PT% FT%	27-64 7-26 21-26	42.29 26.99 80.89
0 3 1 5 0	Davion Mintz Isaiah Jackso Dontaie Allen Lance Ware Jacob Toppin	G	33:45 16:12 15:03 17:09 09:19	2-5 2-6 3-3 3-4 27-64	0-0 2-5 0-0 0-1 7-26	2-2 0-0 1-1 0-0	4 0 1 0	11 1 1 2 0 33	15 1 2 2 0 46	2 3 1 2 0	3 0 1 1 23	11 6 6 7 6 0	3 0 2 0 2	2 1 0 0 1 2 9	0 1 0 0	1 0 0 0	0 1 0 0 4 s::N	16 9 -7 -6	G	M FG% 3PT% FT%	27-64 7-26 21-26	42.25 26.95 80.85
0 13 1 165 0 ear	Davion Mintz Isaiah Jackso Dontaie Allen Lance Ware Jacob Toppin n Is	G in LSU	33:45 16:12 15:03 17:09 09:19	2-5 2-6 3-3 3-4 27-64	0-0 2-5 0-0 0-1 7-26	2-2 0-0 1-1 0-0 21-26	4 0 1 0	11 1 1 2 0 33	15 1 2 2 0 46	2 3 1 2 0	3 0 1 1 23	11 6 6 7 6 0	3 0 2 0 2	2 1 0 0 1 2 9	0 1 0 0	1 0 0 0	0 1 0 0 4 s::N	16 9 -7 -6	G	M FG% 3PT% FT%	27-64 7-26 21-26	42.25 26.95 80.85
0 13 1 15 0 ear	Davion Mintz Isaiah Jackso Dontaie Allen Lance Ware Jacob Toppin n Is	G LSU 2 (1 <sup>st</sup> 18:30) 1	33:45 16:12 15:03 17:09 09:19	2-5 2-6 3-3 3-4 27-64	0-0 2-5 0-0 0-1 7-26 Points	2-2 0-0 1-1 0-0 21-26	4 0 1 0	11 1 2 0 33	15 1 2 2 0 46	2 3 1 2 0	3 0 1 1 23	11 6 6 7 6 0	3 0 2 0 2	2 1 0 0 1 2 9 echn	0 1 0 0 3	1 0 0 0	0 1 0 0 4 s::N	16 9 -7 -6	G	M FG% 3PT% FT%	27-64 7-26 21-26	42.25 26.95 80.85
0 13 1 15 0 99	Davion Mintz Isaiah Jackso Dontaie Allen Lance Ware Jacob Toppin n Is	LSU 2 (1 <sup>81</sup> 18:30) 1 6(2 <sup>nd</sup> 19:12) 1	33:45 16:12 15:03 17:09 09:19	2-5 2-6 3-3 3-4 27-64 (1:58) 3:15)	0-0 2-5 0-0 0-1 7-26 Point: Turno	2-2 0-0 1-1 0-0 21-26 s from	4 0 1 0 0	11 1 2 0 33 LSU 8 40	15 1 2 2 0 46	2 3 1 2 0	3 0 1 1 23	11 6 6 7 6 0 82	3 0 2 0 2 15 Te	2 1 0 0 1 2 9 echn	0 1 0 0 3 ical	1 0 0 0 0 Foul	0 1 0 0 4 s::N	16 9 -7 -6	G	M FG% 3PT% FT%	27-64 7-26 21-26	42.25 26.95 80.85
0 13 1 15 0 ear	Davion Mintz Isaiah Jackso Dontaie Allen Lance Ware Jacob Toppin n Is est lead Scoring Run I Changes	LSU 2 (1 <sup>st</sup> 18:30) 1 6(2 <sup>nd</sup> 19:12) 1 2	33:45 16:12 15:03 17:09 09:19 UKY	2-5 2-6 3-3 3-4 27-64 (1.58) 3:15)	0-0 2-5 0-0 0-1 7-26 Points Turno Paint Secon	2-2 0-0 1-1 0-0 21-26 s from evers	4 0 1 0 0	11 1 2 0 33 LSU 8 40	15 1 2 2 0 46	2 3 1 2 0 20 4	3 0 1 1 23	11 6 6 7 6 0	3 0 2 0 2 15	2 1 0 0 1 2 9 echn	0 1 0 0 3 ical	1 0 0 0	0 1 0 0 4 s::N	16 9 -7 -6	G	M FG% 3PT% FT%	27-64 7-26 21-26	42.2° 26.9° 80.8°
23 11 55 0 ear ota	Davion Mintz Isaiah Jackso Dontaie Allen Lance Ware Jacob Toppin n Is	LSU 2 (1 <sup>81</sup> 18:30) 1 6(2 <sup>nd</sup> 19:12) 1	33:45 16:12 15:03 17:09 09:19 UKY	2-5 2-6 3-3 3-4 27-64 (1:58) 3:15)	0-0 2-5 0-0 0-1 7-26 Points Turno Paint Secon	2-2 0-0 1-1 0-0 21-26 s from overs	4 0 1 0 0	11 1 2 0 33 LSU 8 40	15 1 2 2 0 46	2 3 1 2 0 20 4 9	3 0 1 1 23	11 6 6 7 6 0 82	3 0 2 0 2 15 Te	2 1 0 0 1 2 9 echn	0 1 0 0 3 ical	1 0 0 0 0 Foul	0 1 0 0 4 s::N	16 9 -7 -6	G	M FG% 3PT% FT%	27-64 7-26 21-26	809 42,29 26,99 80,89 sunds: 5,

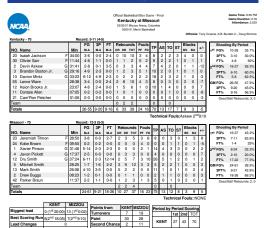
#### **GAME 15 #9/8 ALABAMA 70, KENTUCKY 59**

Official Basketball Box Score - Final

Game Time: 6:00 PM

											llab	ama									Attend	
NC	244					01	1250	1 Cole	man C				oosa								Allena	
•								2020-	21 Mer	13.0	aakett	ball					Off	leiste-	Mike No	anna Bu	ron Jarrett	Len
Kentu	ucky - 59		Re	cord: 5-	10 (4-4	n																
				FG	3P	FT	Re	bou	nds	Fo	uls	TP	ΔS	**	ST	Blo	cks	+/-		Shooti	ng By P	erioc
NO.	Name		Min	M-A	M-A	M-A	on	DR	тот	PF	FD	IP	AS	10	51	85	BA		1 <sup>88</sup>	FG%	9-24	37
	Keion Brooks			2-7	0-1	0-0	1	2	3	4	0	4	1	1	1	0	1	-7		3PT%	3-5	6
30	Olivier Sarr	F		4-10	0-1	4-5	0	4	4	3	7	12	0	1	2	1	0	-12		FT%	11-13	84
2	Devin Askew	G		0-2	0-0	2-2	0	1	1	4	1	2	2	1	1	0	1	-10	2 <sup>md</sup>	FG%	10-30	33
3	Brandon Bosto	on Jr. G	30:55	2-9	0-0	4-4	1	5	6	3	2	8	1	2	0	0	1	-6		3PT%	3-9	33
	Davion Mintz	G		5-11	2-5	0-0	2	3	5	3	2	12	4	4	1	1	1	-6		FT%	4-4	- 1
0	Jacob Toppin		20:57	0-1	0-0	0-0	0	5	5	1	0	0	0	1	1	0	0	-10	GM	FG%	19-54	35
23	Isaiah Jackso	n	15:31	2-4	0-0	2-2	1	4	5	4	1	6	1	2	1	2	1	3		3PT%	6-14	42
11	Dontaie Allen		24:05	4-9	4-7	0-0	1	1	2	2	0	12	2	3	2	1	0	-10		FT%	15-17	88
55	Lance Ware		06:50	0-1	0-0	3-4	1	0	1	1	2	3	0	1	0	0	0	3		Dead	Ball Reb	ound
Tear							0	2	2			0		1								
Tota	ıls			19-54	6-14	15-17	7	27	34	25	15	59	11	17	9	5	5	-11				
													Te	echn	ical	Foul	k::N	ONE				
Alaba	ıma - 70		Re	cord: 14	-3 (9-0	n																
Alaba	ıma - 70		Re	cord: 14	3P	FT	R	bou	nds	Fo	ouls	TO.		**	07	Blo	cks			Shooti	ng By Pi	erio
	ma - 70 Name		Min						nds TOT	Fo		ΤP	AS	то	ST	Blo	cks BA	4/-		Shooti FG%	ng By Pi 14-32	eriod 43
	Name Alex Reese	ı	Min 20:19	FG M-A 1-4	3P M-A 1-3	FT M-A 0-0	ол	DR 3	тот	PF	3	3	0	<b>TO</b>	0	0	BA 0	-1	1 <sup>st</sup>			43
NO.	Name		Min 20:19	FG M-A	3P M-A	FT M-A	OR	DR	тот	PF	FD				ï	BS	BA	-	1 <sup>st</sup>	FG%	14-32	31
NO. 3 1 5	Name Alex Reese Herbert Jones Jaden Shacke	i G	Min 20:19 32:55 36:20	FG M-A 1-4 2-8 5-13	3P M-A 1-3 0-0 1-6	FT M-A 0-0	1 2 1	3 7 4	4 9 5	1 2 1	3 8 8	3 13 21	0 8	0 4 0	0 2	0 2 0	0 2 1	-1 9 14	ţst	FG% 3PT%	14-32 5-16	31
NO. 3 1 5	Name Alex Reese Herbert Jones Jaden Shacke Joshua Primo	elford G	Min 20:19 32:55 36:20 29:16	FG M-A 1-4 2-8 5-13 4-6	3P M-A 1-3 0-0 1-6 2-4	FT M-A 0-0 9-10	1 2 1 0	3 7 4 2	4 9 5	1 2 1 0	3 8 8	3 13 21 10	0 8 1 1	0 4 0 2	0 2	0 2 0 2	0 2 1 0	-1 9 14 7	1 <sup>st</sup> 2 <sup>nd</sup>	FG% 3PT% FT%	14-32 5-16 2-2	31 1 31
NO. 3 1 5 11 23	Name Alex Reese Herbert Jones Jaden Shacke Joshua Primo John Petty Jr.	s G	Min 20:19 32:55 36:20 29:16 32:19	FG M-A 1-4 2-8 5-13 4-6 3-7	3P M-A 1-3 0-0 1-6 2-4 1-3	FT M-A 0-0 9-10 10-10	1 2 1	3 7 4	4 9 5 2 4	1 2 1 0 3	3 8 8 1 2	3 13 21 10 10	0 8 1 1 3	0 4 0 2 2	0 2 1 0 1	0 2 0 2 0	0 2 1 0 0	-1 9 14 7 13	1 <sup>st</sup> 2 <sup>nd</sup>	FG% 3PT% FT% FG%	14-32 5-16 2-2 6-19	31 1 31 25
NO. 3 1 5 11 23	Name Alex Reese Herbert Jones Jaden Shacke Joshua Primo John Petty Jr. Jahvon Quine	s G	Min 20:19 32:55 36:20 29:16 32:19 16:54	FG M-A 1-4 2-8 5-13 4-6 3-7 1-5	3P M-A 1-3 0-0 1-6 2-4 1-3 1-2	FT M-A 0-0 9-10 10-10 0-0	1 2 1 0	3 7 4 2	101 4 9 5 2 4 2	1 2 1 0 3	3 8 8 1 2	3 13 21 10 10	0 8 1 1 3	0 4 0 2 2 3	0 2 1 0	0 2 0 2 0 0	0 2 1 0 0 1	-1 9 14 7	1st 2nd	FG% 3PT% FT% FG% 3PT%	14-32 5-16 2-2 6-19 1-4	
NO. 3 1 5 11 23 13	Name Alex Reese Herbert Jones Jaden Shacke Joshua Primo John Petty Jr. Jahvon Quine Keon Ellis	i G alford G G rly	Min 20:19 32:55 36:20 29:16 32:19 16:54 12:40	FG M-A 1-4 2-8 5-13 4-6 3-7 1-5 1-2	3P M-A 1-3 0-0 1-6 2-4 1-3 1-2 0-1	FT M-A 0-0 9-10 10-10 0-0 3-4 2-2 0-0	0 1 2 1 0 0 1 1 1	3 7 4 2 4 1	TOT 4 9 5 2 4 2 2	1 2 1 0 3 1 3	8 8 1 2 2	3 13 21 10 10 5 2	0 8 1 1 3 1	0 4 0 2 2 3	0 2 1 0 1	0 2 0 2 0 0 0	0 2 1 0 0 1 0 0	-1 9 14 7 13 -4	1st 2nd GM	FG% 3PT% FT% FG% 3PT% FT%	14-32 5-16 2-2 6-19 1-4 22-26	43 31 1 31 28 84
NO. 3 1 5 11 23 13 14 22	Alex Reese Herbert Jones Jaden Shacke Joshua Primo John Petty Jr. Jahvon Quine Keon Ellis Keon Ambrosi	i G alford G G rly	Min 20:19 32:55 36:20 29:16 32:19 16:54 12:40 01:29	FG M-A 1-4 2-8 5-13 4-6 3-7 1-5 1-2 0-0	3P M-A 1-3 0-0 1-6 2-4 1-3 1-2 0-1 0-0	FT M-A 0-0 9-10 10-10 0-0 3-4 2-2 0-0 0-0	1 2 1 0 0	3 7 4 2 4 1 1	707 4 9 5 2 4 2 2	1 2 1 0 3 1 3 0	3 8 8 1 2	3 13 21 10 10 5 2	0 8 1 1 3 1 0	0 4 0 2 2 3	0 2 1 0 1 0	0 2 0 2 0 0	0 2 1 0 0 1	-1 9 14 7 13 -4 10 -2	1 <sup>st</sup> 2 <sup>nd</sup> GM	FG% 3PT% FT% FG% 3PT% FT% FG%	14-32 5-16 2-2 6-19 1-4 22-26 20-51	45 31 1 31 28 84 31
NO. 3 1 5 11 23 13 14 22	Name Alex Reese Herbert Jones Jaden Shacke Joshua Primo John Petty Jr. Jahvon Quine Keon Ellis	i G alford G G rly	Min 20:19 32:55 36:20 29:16 32:19 16:54 12:40	FG M-A 1-4 2-8 5-13 4-6 3-7 1-5 1-2	3P M-A 1-3 0-0 1-6 2-4 1-3 1-2 0-1	FT M-A 0-0 9-10 10-10 0-0 3-4 2-2 0-0	0 1 2 1 0 0 1 1 1	3 7 4 2 4 1	TOT 4 9 5 2 4 2 2	1 2 1 0 3 1 3	8 8 1 2 2	3 13 21 10 10 5 2	0 8 1 1 3 1	0 4 0 2 2 3	0 2 1 0 1	0 2 0 2 0 0 0	0 2 1 0 0 1 0 0	-1 9 14 7 13 -4	1 <sup>st</sup> 2 <sup>nd</sup> GM	FG% 3PT% FT% FG% 3PT% FT% FG% 3PT% FT%	14-32 5-16 2-2 6-19 1-4 22-26 20-51 6-20	43 31 31 32 84 31 31 31 86
NO. 3 1 5 11 23 13 14 22 4	Alex Reese Herbert Jones Jaden Shacke Joshua Primo John Petty Jr. Jahvon Quine Keon Ellis Keon Ambrosi	i G alford G G rly	Min 20:19 32:55 36:20 29:16 32:19 16:54 12:40 01:29	FG M-A 1-4 2-8 5-13 4-6 3-7 1-5 1-2 0-0	3P M-A 1-3 0-0 1-6 2-4 1-3 1-2 0-1 0-0	FT M-A 0-0 9-10 10-10 0-0 3-4 2-2 0-0 0-0	0R 1 2 1 0 0 1 1 1 0 0 0 0 0	3 7 4 2 4 1 1 0 3	9 5 2 4 2 2 0 3 0	1 2 1 0 3 1 3 0	8 8 1 2 2 0	3 13 21 10 10 5 2	0 8 1 1 3 1 0	0 4 0 2 2 3 2	0 2 1 0 1 0	0 2 0 2 0 0 0 0	0 2 1 0 0 1 0 0	-1 9 14 7 13 -4 10 -2	1 <sup>st</sup> 2 <sup>nd</sup> GM	FG% 3PT% FT% FG% 3PT% FT% FG% 3PT% FT%	14-32 5-16 2-2 6-19 1-4 22-26 20-51 6-20 24-28	43 31 31 32 84 31 31 31 86
NO. 3 1 5 11 23 13 14 22 4	Name Alex Reese Herbert Jones Jaden Shacke Joshua Primo John Petty Jr. Jahvon Quine Keon Ellis Keon Ambross Juwan Gary James Rojas	i G alford G G rly	Min 20:19 32:55 36:20 29:16 32:19 16:54 12:40 01:29 15:47	FG M-A 1-4 2-8 5-13 4-6 3-7 1-5 1-2 0-0 3-6	3P M-A 1-3 0-0 1-6 2-4 1-3 1-2 0-1 0-0 0-1	FT M-A 0-0 9-10 10-10 0-0 3-4 2-2 0-0 0-0 0-2	0 n 1 2 1 0 0 1 1 0 0 0	3 7 4 2 4 1 1 0 3	4 9 5 2 4 2 2 0 3	1 2 1 0 3 1 3 0 2	8 8 1 2 2 0 0	3 13 21 10 10 5 2 0 6	0 8 1 1 3 1 0 0	0 4 0 2 2 3 2 0	0 2 1 0 1 0 1	0 2 0 2 0 0 0 0	0 2 1 0 0 1 0 0	-1 9 14 7 13 -4 10 -2 9	1 <sup>st</sup> 2 <sup>nd</sup> GM	FG% 3PT% FT% FG% 3PT% FT% FG% 3PT% FT%	14-32 5-16 2-2 6-19 1-4 22-26 20-51 6-20 24-28	43 31 31 32 84 31 31 31 86
NO. 3 1 5 11 23 13 14 22 4 33	Name Alex Reese Herbert Jones Jaden Shacke Joshua Primo John Petty Jr. Jahvon Quine Keon Elis Keon Ambross James Rojas	i G alford G G rly	Min 20:19 32:55 36:20 29:16 32:19 16:54 12:40 01:29 15:47	FG M-A 1-4 2-8 5-13 4-6 3-7 1-5 1-2 0-0 3-6 0-0	3P M-A 1-3 0-0 1-6 2-4 1-3 1-2 0-1 0-0 0-1 0-0	FT M-A 0-0 9-10 10-10 0-0 3-4 2-2 0-0 0-0 0-2	0R 1 2 1 0 0 1 1 1 0 0 0 0 0	3 7 4 2 4 1 1 0 3	9 5 2 4 2 2 0 3 0	1 2 1 0 3 1 3 0 2	3 8 8 1 2 2 0 0 1	3 13 21 10 10 5 2 0 6	0 8 1 1 3 1 0 0	0 4 0 2 2 3 2 0 1	0 2 1 0 1 0 1	0 2 0 2 0 0 0 0	0 2 1 0 0 1 0 0	-1 9 14 7 13 -4 10 -2 9	1 <sup>st</sup> 2 <sup>nd</sup> GM	FG% 3PT% FT% FG% 3PT% FT% FG% 3PT% FT%	14-32 5-16 2-2 6-19 1-4 22-26 20-51 6-20 24-28	43 31 31 32 84 31 31 31 86
NO. 3 1 5 11 23 13 14 22 4 33 Tear	Name Alex Reese Herbert Jones Jaden Shacke Joshua Primo John Petty Jr. Jahvon Quine Keon Elis Keon Ambross James Rojas	i G alford G G rly	Min 20:19 32:55 36:20 29:16 32:19 16:54 12:40 01:29 15:47	FG M-A 1-4 2-8 5-13 4-6 3-7 1-5 1-2 0-0 3-6 0-0	3P M-A 1-3 0-0 1-6 2-4 1-3 1-2 0-1 0-0 0-1 0-0	FT M-A 0-0 9-10 10-10 0-0 3-4 2-2 0-0 0-0 0-2 0-0	1 2 1 0 0 1 1 1 0 0 0 0 0 0	3 7 4 2 4 1 1 0 3 0 3	9 5 2 4 2 2 0 3 0 3	1 2 1 0 3 1 3 0 2 2	3 8 8 1 2 2 0 0 1	3 13 21 10 10 5 2 0 6 0	0 8 1 1 3 1 0 0 0	0 4 0 2 2 3 2 0 1 0 0	0 2 1 0 1 0 1 0 1 0	0 2 0 2 0 0 0 0 0 1	BA 0 2 1 0 0 0 1 0 0 1 0 0 5	-1 9 14 7 13 -4 10 -2 9	1 <sup>st</sup> 2 <sup>std</sup> GM	FG% 3PT% FT% FG% 3PT% FT% FG% 3PT% FT%	14-32 5-16 2-2 6-19 1-4 22-26 20-51 6-20 24-28	43 31 31 32 84 31 31 31 86
NO. 3 1 5 11 23 13 14 22 4 33 Tear	Name Alex Reese Herbert Jones Jaden Shacke Joshua Primo John Petty Jr. Jahvon Quine Keon Elis Keon Ambross James Rojas	e-Hylton	Min 20:19 32:55 36:20 29:16 32:19 16:54 12:40 01:29 15:47 02:01	FG M-A 1-4 2-8 5-13 4-6 3-7 1-5 1-2 0-0 3-6 0-0	3P M-A 1-3 0-0 1-6 2-4 1-3 1-2 0-1 0-0 0-1 0-0	FT M-A 0-0 9-10 10-10 0-0 3-4 2-2 0-0 0-0 0-2 0-0	1 2 1 0 0 1 1 1 0 0 0 0 0 0	3 7 4 2 4 1 1 0 3 0 3 28	TOT 4 9 5 2 4 2 2 0 3 0 3 34	1 2 1 0 3 1 3 0 2 2	3 8 8 1 2 2 0 0 1	3 13 21 10 10 5 2 0 6 0	0 8 1 1 3 1 0 0 0	0 4 0 2 2 3 2 0 1 0 0	0 2 1 0 1 0 1 0 1 0	0 2 0 2 0 0 0 0 0 1	BA 0 2 1 0 0 0 1 0 0 1 0 0 5	-1 9 14 7 13 -4 10 -2 9 0	1 <sup>st</sup> 2 <sup>std</sup> GM	FG% 3PT% FT% FG% 3PT% FT% FG% 3PT% FT%	14-32 5-16 2-2 6-19 1-4 22-26 20-51 6-20 24-28	43 31 31 32 84 31 31 31 86
NO. 3 1 5 11 23 13 14 22 4 33 Tear	Name Alex Reese Herbert Jones Jaden Shacke Joshua Primo John Petty Jr. Jahvon Quine Keon Ells Keon Ambross Juwan Gary James Rojas	e-Hylton	Min 20:19 32:55 36:20 29:16 32:19 16:54 12:40 01:29 15:47 02:01	FG M-A 1:4 2:8 5:13 4:6 3:7 1:5 1:2 0:0 3:6 0:0	3P M-A 1-3 0-0 1-6 2-4 1-3 1-2 0-1 0-0 0-1 0-0 6-20	FT M-A 0-0 9-10 10-10 0-0 3-4 2-2 0-0 0-2 0-0	0 1 2 1 0 0 0 1 1 1 0 0 0 0 6	3 7 4 2 4 1 1 0 3 0 3 28	101 4 9 5 2 4 2 2 0 3 0 3 3 4	1 2 1 0 3 1 3 0 2 2 2 15	3 8 8 1 2 2 0 0 1 0	3 13 21 10 10 5 2 0 6 0	0 8 1 1 3 1 0 0 0 0	0 4 0 2 2 3 2 0 1 0 0	0 2 1 0 1 0 1 0 1 0	0 2 0 2 0 0 0 0 1 0 5 Foul	8A 0 2 1 0 0 1 0 0 1 0 5 s::N	-1 9 14 7 13 -4 10 -2 9 0	1 <sup>st</sup> 2 <sup>std</sup> GM	FG% 3PT% FT% FG% 3PT% FT% FG% 3PT% FT%	14-32 5-16 2-2 6-19 1-4 22-26 20-51 6-20 24-28	43 31 31 32 84 31 31 31 86
NO. 3 1 5 11 23 13 14 22 4 33 Tear Tota	Name Alex Reese Herbert Jones Jaden Shacke Joshua Primo John Petty Jr. Jahvon Quine Keon Elis Keon Ambrosi Juwan Gary James Rojas n	e-Hylton  UK 2 (2 <sup>rd</sup> 12:48)	Min 20:19 32:55 36:20 29:16 32:19 16:54 12:40 01:29 15:47 02:01 Ban 11 (2 <sup>nd</sup>	FG M-A 1-4 2-8 5-13 4-6 3-7 1-5 1-2 0-0 3-6 0-0 20-51	3P M-A 1-3 0-0 1-6 2-4 1-3 1-2 0-1 0-0 0-1 0-0 0-1 0-0	FT M-A 0-0 9-10 10-10 0-0 3-4 2-2 0-0 0-0 0-2 0-0 124-28	0 1 2 1 0 0 0 1 1 1 0 0 0 0 6	08 7 4 2 4 1 1 0 3 0 3 28	TOT 4 9 5 2 4 4 2 2 0 0 3 0 3 3 3 4	1 2 1 0 3 1 3 0 2 2 2 15	3 8 8 1 2 2 0 0 1 0	3 13 21 10 10 5 2 0 6 0	0 8 1 1 3 1 0 0 0 0 0 14 Te	0 4 0 2 2 3 2 0 1 0 0 14	0 2 1 0 1 0 1 0 1 0	0 2 0 2 0 0 0 0 1 0 Foul	8A 0 2 1 0 0 1 0 0 1 0 5 s::N	-1 9 14 7 13 -4 10 -2 9 0	1 <sup>st</sup> 2 <sup>std</sup> GM	FG% 3PT% FT% FG% 3PT% FT% FG% 3PT% FT%	14-32 5-16 2-2 6-19 1-4 22-26 20-51 6-20 24-28	4 3 1 3 2 8 3 3
NO. 3 1 5 11 23 13 14 22 4 33 Tear Tota	Name Alex Reese Herbert Jones Jaden Shacke Joshua Primo John Petty Jr. Jahvon Quine Keon Elis Keon Ambrosi Juwan Gary James Rojas nis  est lead Scoring Run	uk 2 (2 <sup>nd</sup> 12:48) 8(1 <sup>st</sup> 9:21)	Min 20:19 32:55 36:20 29:16 32:19 16:54 12:40 01:29 15:47 02:01 Ban 11 (2 <sup>nd</sup> 10(2 <sup>nd</sup>	FG M-A 1-4 2-8 5-13 4-6 3-7 1-5 1-2 0-0 3-6 0-0 20-51	3P M-A 1-3 0-0 1-6 2-4 1-3 1-2 0-1 0-0 0-1 0-0 Foint Turn Paint	FT M-A 0-0 9-10 10-10 0-0 3-4 2-2 0-0 0-0 0-2 0-0 124-28	08 1 2 1 0 0 0 1 1 1 0 0 0 0 0 6	08 7 4 2 4 1 1 0 3 0 3 28	101 4 9 5 2 4 2 2 2 0 3 0 3 3 3 4	1 2 1 0 3 1 3 0 2 2 2 15	3 8 8 1 2 2 0 0 1 0	3 13 21 10 10 5 2 0 6 0 70	0 8 1 1 3 1 0 0 0 0	0 4 0 2 2 3 2 0 1 0 0 14 echn	0 2 1 0 1 0 1 0 1 0 6 ical od \$2nd	0 2 0 0 0 0 0 1 0 Foul	8A 0 2 1 0 0 0 1 0 0 1 0 0 1 0 0 5 is::N	-1 9 14 7 13 -4 10 -2 9 0	1 <sup>st</sup> 2 <sup>std</sup> GM	FG% 3PT% FT% FG% 3PT% FT% FG% 3PT% FT%	14-32 5-16 2-2 6-19 1-4 22-26 20-51 6-20 24-28	4 3 1 3 2 8 3 3
NO. 3 1 5 11 23 13 14 22 4 33 Tear Tota Bigg	Name Alex Reese Herbert Jones Jaden Shacke Jacken Shacke Jacken Shacke Jacken Shacke Jacken Shacke Jacken Shacke Keon Ambross Juwan Gany James Rojas To James Rojas To Jest lead I Scoring Run I Changes	Grifford G G Grifford G G G G G G G G G G G G G G G G G G G	Min 20:19 32:55 36:20 29:16 32:19 16:54 10:40 01:29 15:47 02:01 Ban 11 (2 <sup>nd</sup>	FG M-A 1-4 2-8 5-13 4-6 3-7 1-5 1-2 0-0 3-6 0-0 20-51	3P M-A 1-3 0-0 1-6 2-4 1-3 1-2 0-1 0-0 0-1 0-0 Foint Turn Paint	FT M-A 0-0 9-10 10-10 0-0 3-4 2-2 0-0 0-0 0-2 0-0 124-28	08 1 2 1 0 0 0 1 1 1 0 0 0 0 0 6	08 3 7 4 2 4 1 1 0 3 0 3 28	101 4 9 5 2 4 2 2 2 2 0 3 0 3 3 3 4	1 2 1 0 3 1 3 0 2 2 2 15	3 8 8 1 2 2 0 0 1 0	3 13 21 10 10 5 2 0 6 0	0 8 1 1 3 1 0 0 0 0	0 4 0 2 2 3 2 0 1 0 0 14	0 2 1 0 1 0 1 0 1 0 1 0	0 2 0 2 0 0 0 0 1 0 5 Foul	8A 0 2 1 0 0 0 1 0 0 1 0 0 1 0 0 5 is::N	-1 9 14 7 13 -4 10 -2 9 0	1 <sup>st</sup> 2 <sup>std</sup> GM	FG% 3PT% FT% FG% 3PT% FT% FG% 3PT% FT%	14-32 5-16 2-2 6-19 1-4 22-26 20-51 6-20 24-28	4 3 1 3 2 8 3 3
NO. 3 1 5 11 23 13 14 22 4 33 Tear Tota Bigg	Name Alex Reese Herbert Jones Jaden Shacke Joshua Primo John Petty Jr. Jahvon Quine Keon Elis Keon Ambrosi Juwan Gary James Rojas nis  est lead Scoring Run	uk 2 (2 <sup>nd</sup> 12:48) 8(1 <sup>st</sup> 9:21)	Min 20:19 32:55 36:20 29:16 32:19 16:54 10:40 01:29 15:47 02:01 Ban 11 (2 <sup>nd</sup>	FG M-A 1-4 2-8 5-13 4-6 3-7 1-5 1-2 0-0 3-6 0-0 20-51	3P M-A 1-3 0-0 1-6 2-4 1-3 1-2 0-1 0-0 0-1 0-0 0-1 0-0 Foint Turn Paint Seco	FT M-A 0-0 9-10 10-10 0-0 3-4 2-2 0-0 0-0 0-2 0-0 124-28	08 1 2 1 0 0 0 1 1 1 0 0 0 0 0 0 6	08 7 4 2 4 1 1 0 3 0 3 28	101 4 9 5 2 4 2 2 2 2 0 3 0 3 3 3 4	1 2 1 0 3 1 3 0 2 2 2 15	3 8 8 1 2 2 0 0 1 1 0 P	3 13 21 10 10 5 2 0 6 0 70	0 8 1 1 3 1 0 0 0 0 0	0 4 0 2 2 3 2 0 1 0 0 14 echn	0 2 1 0 1 0 1 0 1 0 6 ical od \$2nd	0 2 0 0 0 0 0 1 0 Foul	BA 0 2 1 0 0 0 1 0 0 1 0 0 1 0 0 1 0 0 0 1 0	-1 9 14 7 13 -4 10 -2 9 0	1 <sup>st</sup> 2 <sup>std</sup> GM	FG% 3PT% FT% FG% 3PT% FT% FG% 3PT% FT%	14-32 5-16 2-2 6-19 1-4 22-26 20-51 6-20 24-28	43 31 31 32 84 31 31 31 86

#### **GAME 16** KENTUCKY at #18/17 MISSOURI



#### **GAME 17** #11/10 TENNESSEE 82, KENTUCKY 71

NC	АД						Ter	l Baskets Inessec 05/21 Rupp 2020-21 M	at I	Cen L Les	tuci	cy								ration: 2 lance: 3,0
enn	essee - 82		Re	cord: 13	34 (64	0										Offic	tals: Do	oug Shows, Joe	Lindsey, P	atrick Eva
				FG	3P	FT	Re	bounds	Fo	uls	ΤP	ΔS		ST	Blo	cks		Shooti	ng By Po	riod
NO.	Name		Min	M-A	M-A	M-A	on	DR TOT	PF	FD	ΤP	AS	то	ST	85	BA	+/-	1 <sup>st</sup> FG%	15-34	44.1
10	John Fulkerso	n F	09:47	0-3	0-0	0-0	0	3 3	4	3	0	1	0	0	0	0	7	3PT%	2-13	15.4
35	Yves Pons	F	32:14	3-8	0-3	0-0	2	3 5	2	3	6	0	1	1	1	0	6	FT%	2-3	66.7
11	Jaden Springe	r G	34:36	9-17	1-4	4-4	0	5 5	4	2	23	0	4	1	2	1	15	2 <sup>nd</sup> FG%	17-34	50.0
25	Santiago Vesc	ovi G	24:02	1-3	1-2	0-0	0	2 2	2	2	3	5	3	1	0	1	20	3PT%	3-6	50.0
45	Keon Johnson	G	27:47	9-16	0-1	9-11	0	4 4	3	6	27	3	0	1	1	2	13	FT%	11-12	91.7
12	Victor Bailey J	r.	24:26	4-8	1-3	0-0	1	3 4	1	0	9	1	0	0	0	0	-9	GM FG%	32-68	47.1
13	Olivier Nkamh	oua	02:52	1-2	0-0	0-0	0	0 0	2	1	2	0	0	0	0	0	2	3PT%	5-19	26.3
5	Josiah-Jordan	James	28:48	4-10	2-6	0-0	3	7 10	2	0	10	0	2	1	2	0	16	FT%	13-15	86.7
33	Uros Playsic		03:20	0-0	0-0	0-0	1	0 1	1	0	0	0	0	0	0	0	-3	Dead	Ball Rebo	unrés :
55	E.J. Anosike		12:08	1-1	0-0	0-0	0	0 0	1	1	2	0	1	0	0	0	-12			
ear	n						4	3 7	Ť	_	0	-	0	_	_	_				
Tota				32-68	E 10	13-15	11	30 41		18	82	10	11	5	6	4	11			
	icky - 71		Re	cord: 5-	12 (4-6	)					02			ical	Foul	ls::N				
ent	icky - 71			cord: 5-	12 (4-6 3P	FT	Re	bounds	Fo	uls	TP	Te	chn		Foul	ls::N			ng By Po	
ient.		n F	Min	cord: 5-	12 (4-6	)	Re		Fo		-	Te	chn	ical	Foul	ls::N	ONE	Shooti	ng By Po 13-37 3-9	35.1
NO.	neky - 71 Name Isaiah Jackson		Min 12:22	FG M-A 2-2	12 (4-6 3P M-A 0-0	FT M-A 0-0	Re on	bounds	Fo pr	uls ro	TP 4	AS 0	TO 0	ST 0	Blo BS	cks BA	+/- -8	1st FG%	13-37	35.1
NO.	ucky - 71 Name	n F	Min 12:22 26:57	cord: 5- FG M-A	12 (4-6 3P M-A	FT M-A	Re	bounds	Fo	uls FD	ΤP	AS 0 1	TO 0 4	ST 0 1	Foul Blo BS	cks BA 0	+/- -8 1	1# FG% 3PT% FT%	13-37 3-9 13-15	35.1 33.3 86.7
NO. 23 30 2	Name Isaiah Jacksor Olivier Sarr Devin Askew	F	Min 12:22 26:57 32:40	FG M-A 2-2 5-9 5-7	12 (4-6 3P M-A 0-0 2-2 1-2	FT M-A 0-0 2-2 3-3	Re on 1 1 0	bounds pr ToT 0 1 4 5 5 5	Fo pr 2 4 1	uls FD 0 5	TP 4 14 14	AS 0 1 4	TO 0 4 2	ST 0 1 2	Blo ss 0 1	cks BA 0 0	+/- -8 1 -14	1st FG% 3PT% FT% 2nd FG%	13-37 3-9 13-15 12-28	35.1 33.3 86.7 42.9
NO. 23 30 2 3	Name Isaiah Jacksor Olivier Sarr	F	Min 12:22 26:57 32:40 26:03	FG M-A 2-2 5-9	12 (4-6 3P M-A 0-0 2-2	FT M-A 0-0 2-2	Re on 1 1 0 2	bounds on tot 0 1 4 5	Fo pr 2 4 1	0 5 3	TP 4 14	AS 0 1 4 0	TO 0 4	ST 0 1	Blo Bs 0	cks BA 0	+/- -8 1 -14 -7	1 <sup>st</sup> FG% 3PT% FT% 2 <sup>nd</sup> FG% 3PT%	13-37 3-9 13-15 12-28 1-8	35.1 33.3 86.7 42.9 12.5
NO. 23 30 2 3 10	Name Isaiah Jackson Olivier Sarr Devin Askew Brandon Bosto Davion Mintz	F G on Jr. G	Min 12:22 26:57 32:40 26:03 27:04	cord: 5- FG M-A 2-2 5-9 5-7 2-11 1-8	12 (4-6 3P M-A 0-0 2-2 1-2 0-2 0-4	FT M-A 0-0 2-2 3-3 2-2 2-2	Re on 1 1 0 2 0	bounds  DR TOT  0 1  4 5  5 5  2 4  2 2	Fo pr 2 4 1 3 3	0 5 3 1 3	TP 4 14 14 6 4	AS 0 1 4 0 3	TO 0 4 2 1 1 1	ST 0 1 2 0 1	Blo BS 0 1 0 0	cks BA 0 0 0 2	+/- -8 1 -14 -7 -11	1st FG% 3PT% FT% 2nd FG% 3PT% FT%	13-37 3-9 13-15 12-28 1-8 4-4	35.1 33.3 86.7 42.9 12.5
NO. 23 30 2 3 10	Name Isaiah Jackson Olivier Sarr Devin Askew Brandon Bosto Davion Mintz Keion Brooks	F G on Jr. G	Min 12:22 26:57 32:40 26:03	cord: 5- FG M-A 2-2 5-9 5-7 2-11	12 (4-6 3P M-A 0-0 2-2 1-2 0-2	FT M-A 0-0 2-2 3-3 2-2	Re on 1 1 0 2	bounds  pr Tot  0 1  4 5  5 5  2 4	Fo pr 2 4 1	0 5 3	TP 4 14 14 6	AS 0 1 4 0	TO 0 4 2 1	ST 0 1 2	Blo BS 0 1 0	cks BA 0 0 0 2	-8 1 -14 -7 -11 -7	1st FG% 3PT% FT% 2 <sup>nd</sup> FG% 3PT% FT% GM FG%	13-37 3-9 13-15 12-28 1-8 4-4 25-65	35.1 33.3 86.7 42.9 12.5 100 38.5
23 30 2 3 10 12	Name Isaiah Jackson Olivier Sarr Devin Askew Brandon Bosto Davion Mintz Keion Brooks , Dontaie Allen	F G on Jr. G	Min 12:22 26:57 32:40 26:03 27:04 34:53	5-9 5-7 2-11 1-8 8-16 1-6	12 (4-6 3P M-A 0-0 2-2 1-2 0-2 0-4 0-2 1-5	FT M-A 0-0 2-2 3-3 2-2 2-2 7-8	Re on 1 1 0 2 0 3 0	bounds on ToT 0 1 4 5 5 5 2 4 2 2 8 11 1 1	2 4 1 3 3 1	uls 60 5 3 1 3 7	TP 4 14 14 6 4 23 3	AS 0 1 4 0 3 1 0	TO 0 4 2 1 1 2	ST 0 1 2 0 1 1 0	Blo BS 0 1 0 0 1 1 0 0 0 1 1 0 0 0 1 1 0 0 0 0 1 1 0	0 0 0 2 1 1	+/- -8 1 -14 -7 -11 -7	1st FG% 3PT% FT% 2std FG% 3PT% FT% GM FG% 3PT%	13-37 3-9 13-15 12-28 1-8 4-4 25-65 4-17	35.1 33.3 86.7 42.9 12.5 100 38.5 23.5
NO. 23 30 2 3 10 12 11	Name Isaiah Jacksor Olivier Sarr Devin Askew Brandon Bosto Davion Mintz Keion Brooks	F G on Jr. G	Min 12:22 26:57 32:40 26:03 27:04 34:53 19:11	cord: 5- FG M-A 2-2 5-9 5-7 2-11 1-8 8-16	12 (4-6 3P M-A 0-0 2-2 1-2 0-2 0-4 0-2	FT M-A 0-0 2-2 3-3 2-2 2-2 7-8 0-0	Re on 1 1 0 2 0 3	bounds  pit ToT  0 1  4 5  5 5  2 4  2 2  8 11	Fo pr 2 4 1 3 3	0 5 3 1 3 7	TP 4 14 14 6 4 23	AS 0 1 4 0 3 1	TO 0 4 2 1 1 2	ST 0 1 2 0 1 1 1	Blo BS 0 1 0 0 1	0 0 0 2 1	-8 1 -14 -7 -11 -7	1st FG% 3PT% FT% 2nd FG% 3PT% FT% GM FG% 3PT% FT%	13-37 3-9 13-15 12-28 1-8 4-4 25-65 4-17 17-19	35.1 33.3 86.7 42.5 100 38.5 23.5 89.5
NO. 23 30 2 3 10 12 11 0 55	Name Isaiah Jackson Olivier Sarr Devin Askew Brandon Bosto Davion Mintz Keion Brooks Dontaie Allen Jacob Toglen Jacob Toglen	F G on Jr. G	Min 12:22 26:57 32:40 26:03 27:04 34:53 19:11 15:09	5-9 5-7 2-11 1-8 8-16 1-6 1-3	12 (4-6 3P M-A 0-0 2-2 1-2 0-2 0-4 0-2 1-5 0-0	FT M-A 0-0 2-2 3-3 2-2 2-2 7-8 0-0 1-2	Re on 1 1 0 2 0 3 0 0	bounds bit Tot 0 1 4 5 5 5 2 4 2 2 8 11 1 1 3 3	Fo pr 2 4 1 3 3 1 2	0 5 3 1 3 7 0 1	TP 4 14 14 6 4 23 3 3	AS 0 1 4 0 3 1 0 1	TO 0 4 2 1 1 2 1 1 1	ST 0 1 2 0 1 1 0 0	Blo BS 0 1 0 0 1 1 0 1 1 1 0 1	0 0 0 2 1 1 0	-8 1 -14 -7 -11 -7 -5 4	1st FG% 3PT% FT% 2nd FG% 3PT% FT% GM FG% 3PT% FT%	13-37 3-9 13-15 12-28 1-8 4-4 25-65 4-17	35.1 33.3 86.7 42.9 12.5 100 38.5 23.5 89.5
NO. 23 30 2 3 10 12 11 0 55	Name Isaiah Jacksor Olivier Sarr Devin Askew Brandon Boetc Davion Mintz Keion Brooks , Dontaie Allen Jacob Toppin Lance Ware	F G on Jr. G	Min 12:22 26:57 32:40 26:03 27:04 34:53 19:11 15:09	5-9 5-7 2-11 1-8 8-16 1-6 1-3	12 (4-6 3P M-A 0-0 2-2 1-2 0-2 0-4 0-2 1-5 0-0	FT M-A 0-0 2-2 3-3 2-2 2-2 7-8 0-0 1-2 0-0	Re on 1 1 0 2 0 3 0 0	0 1 4 5 5 5 2 4 2 2 8 11 1 1 3 3 0 2	Fo pr 2 4 1 3 3 1 2 1 1	0 5 3 1 3 7 0 1	TP 4 14 14 6 4 23 3 3 0	AS 0 1 4 0 3 1 0 1	TO 0 4 2 1 1 2 1 1 1 1 1	ST 0 1 2 0 1 1 0 0	Blo BS 0 1 0 0 1 1 0 1 1 1 0 1	0 0 0 2 1 1 0	-8 1 -14 -7 -11 -7 -5 4	1st FG% 3PT% FT% 2nd FG% 3PT% FT% GM FG% 3PT% FT%	13-37 3-9 13-15 12-28 1-8 4-4 25-65 4-17 17-19	35.1 33.3 86.7 42.9 12.5 100 38.5 23.5 89.5
NO. 23 30 2 3 10 12 11 0 55	Name Isaiah Jacksor Olivier Sarr Devin Askew Brandon Boetc Davion Mintz Keion Brooks , Dontaie Allen Jacob Toppin Lance Ware	F G on Jr. G	Min 12:22 26:57 32:40 26:03 27:04 34:53 19:11 15:09	cord: 5- FG M-A 2-2 5-9 5-7 2-11 1-8 8-16 1-6 1-3 0-3	12 (4-6 3P M-A 0-0 2-2 1-2 0-2 0-4 0-2 1-5 0-0	FT M-A 0-0 2-2 3-3 2-2 2-2 7-8 0-0 1-2 0-0	Re on 1 1 0 2 0 3 0 0 2 1	bounds pre tot 0 1 4 5 5 5 2 4 2 2 8 11 1 1 3 3 0 2 2 3	Fo pr 2 4 1 3 3 1 2 1 1	uls ro 0 5 3 1 3 7 0 1 2	TP 4 14 14 6 4 23 3 3 0	AS 0 1 4 0 3 1 0 1 0 1 0	TO 0 4 2 1 1 1 1 1 0 13	ST 0 1 2 0 1 1 0 0 0 0	Blo 85 0 1 0 0 1 1 0 0 1 0 4	cks BA 0 0 0 2 1 1 0 1	-14 -7 -11 -7 -5 4 -8	1st FG% 3PT% FT% 2nd FG% 3PT% FT% GM FG% 3PT% FT%	13-37 3-9 13-15 12-28 1-8 4-4 25-65 4-17 17-19	35.1 33.3 86.7 42.9 12.5 100 38.5 23.5 89.5
NO. 23 30 2 3 10 12 11 0 55	Name Isaiah Jacksor Olivier Sarr Devin Askew Brandon Boetc Davion Mintz Keion Brooks , Dontaie Allen Jacob Toppin Lance Ware	F G on Jr. G	Min 12:22 26:57 32:40 26:03 27:04 34:53 19:11 15:09	cord: 5- FG M-A 2-2 5-9 5-7 2-11 1-8 8-16 1-6 1-3 0-3	12 (4-6 3P M-A 0-0 2-2 1-2 0-2 0-4 0-2 1-5 0-0 0-0	FT M-A 0-0 2-2 3-3 2-2 2-2 7-8 0-0 1-2 0-0 17-19	Re on 1 1 0 2 0 3 0 0 2 1 10	bounds but rot 0 1 4 5 5 5 2 4 2 2 2 8 11 1 1 3 3 0 2 2 3 27 37	Fo pr 2 4 1 3 3 1 2 1 1 1 18	uls ro 0 5 3 1 3 7 0 1 2	TP 4 14 14 6 4 23 3 0 0 71	AS 0 1 4 0 3 1 0 1 0 Te	TO 0 4 2 1 1 1 2 1 1 1 1 0 13 schr	ST 0 1 2 0 1 1 0 0 0 0 5 iical	Blo 85 0 1 0 0 1 1 0 1 0 1 0 Foul	0 0 0 2 1 1 0 1 1 1 6 ls::N	-14 -7 -11 -7 -5 4 -8	1st FG% 3PT% FT% 2nd FG% 3PT% FT% GM FG% 3PT% FT%	13-37 3-9 13-15 12-28 1-8 4-4 25-65 4-17 17-19	35.1 33.3 86.7 42.9 12.5 100 38.5 23.5 89.5
NO. 23 30 2 3 10 12 11 0 55 Team	Name Isaiah Jacksor Olivier Sarr Devin Askew Brandon Boste Davion Mintz Keion Brooks , Dontaie Allen Jacob Toppin Lance Ware The Sarr	F G G on Jr. G G Jr.	Min 12:22 26:57 32:40 26:03 27:04 34:53 19:11 15:09 05:41 UK	Cord: 5- FG M-A 2-2 5-9 5-7 2-11 1-8 8-16 1-6 1-3 0-3 25-65	12 (4-64 A A A A A A A A A A A A A A A A A A A	FT M-A 0-0 2-2 3-3 2-2 2-2 7-8 0-0 1-2 0-0	Re on 1 1 0 2 0 3 0 0 2 1 10	bounds pre tot 0 1 4 5 5 5 2 4 2 2 8 11 1 1 3 3 0 2 2 3	Fo pr 2 4 1 3 3 1 2 1 1	uls ro 0 5 3 1 3 7 0 1 2	TP 4 14 14 6 4 23 3 0 0 71	AS 0 1 4 0 3 1 0 1 0 1 0	TO 0 4 2 1 1 1 2 1 1 1 1 0 13 echn	ST 0 1 2 0 1 1 0 0 0 0 5 iical	Blo BS 0 1 0 0 1 1 0 0 1 1 0 0 1 1 0 0 1 1 0 0 1 1 0 0 1 1 0 0 1 1 0 0 1 1 0 0 1 1 0 0 1 1 0 0 1 1 0 0 1 1 0 1 1 0 1 1 0 1 1 1 0 1 1 1 0 1	0 0 0 2 1 1 0 1 1 1 6 ls::N	-14 -7 -11 -7 -5 4 -8	1st FG% 3PT% FT% 2nd FG% 3PT% FT% GM FG% 3PT% FT%	13-37 3-9 13-15 12-28 1-8 4-4 25-65 4-17 17-19	35.1 33.3 86.7 42.5 100 38.5 23.5 89.5
23 30 2 3 10 12 11 0 55 Team	Name Isaiah Jackson Olivier Sarr Devin Askew Brandon Bosto Davion Mintz Keion Brooks - Dontaie Allo Jacob Toppin Lance Ware The Common	F G G on Jr. G G Jr.	Min 12:22 26:57 32:40 26:03 27:04 34:53 19:11 15:09 05:41	Cord: 5- FG M-A 2-2 5-9 5-7 2-11 1-8 8-16 1-6 1-3 0-3 25-65	12 (4-64 A A A A A A A A A A A A A A A A A A A	FT M-A 0-0 2-2 3-3 2-2 2-2 7-8 0-0 1-2 0-0	Re on 1 1 0 2 0 3 0 0 2 1 10	bounds be for 0 1 4 5 5 5 2 4 2 2 8 11 1 1 3 3 0 2 2 3 27 37	Fo pr 2 4 1 3 3 1 2 1 1 1 18	uls ro 0 5 3 1 3 7 0 1 2	TP 4 14 14 6 4 23 3 0 0 71	AS 0 1 4 0 3 1 0 1 0 Te	TO 0 4 2 1 1 2 1 1 1 0 13 schri	0 1 2 0 1 1 0 0 0 5 ical	Blo   Blo		-14 -7 -11 -7 -5 4 -8	1st FG% 3PT% FT% 2nd FG% 3PT% FT% GM FG% 3PT% FT%	13-37 3-9 13-15 12-28 1-8 4-4 25-65 4-17 17-19	35.1 33.3 86.7 42.5 100 38.5 23.5 89.5
23 30 2 3 10 12 11 0 55 Tear Tota	Name Isaiah Jackson Olivier Sarr Devin Askew Brandon Bosto Davion Mintz Keion Brooks - Dontaie Allo Jacob Toppin Lance Ware The Common	F G G G G G G G G G G G G G G G G G G G	Min 12:22 26:57 32:40 26:03 27:04 34:53 19:11 15:09 05:41 UK	Cord: 5- FG M-A 2-2 5-9 5-7 2-11 1-8 8-16 1-6 1-3 0-3 25-65	12 (446 3P M-A 0-0 2-2 1-2 0-4 0-2 1-5 0-0 0-0 4-17	FT M-A 0-0 2-2 3-3 2-2 2-2 7-8 0-0 1-2 0-0	Record 1 1 0 2 0 3 0 0 2 1 10 m	bounds  DR TOT  0 1  4 5  5 5  2 4  2 2  8 11  1 1  3 3  0 2  2 3  27 37	Fo pr 2 4 1 3 3 1 2 1 1 1 18	uls ro 0 5 3 1 3 7 0 1 2	TP 4 14 14 6 4 23 3 0 0 71	AS 0 1 4 0 3 1 0 1 0 Te	TO 0 4 2 1 1 2 1 1 1 0 13 schri	ST 0 1 2 0 1 1 0 0 0 0 5 ical	Blo   Blo	s::N   cks   BA   0   0   0   2   1   1   1   1   1   1	-14 -7 -11 -7 -5 4 -8	1st FG% 3PT% FT% 2nd FG% 3PT% FT% GM FG% 3PT% FT%	13-37 3-9 13-15 12-28 1-8 4-4 25-65 4-17 17-19	35.1 33.3 86.7 42.9 12.5 100 38.5 23.5 89.5
23 30 2 3 10 12 11 0 55 Tear Tota	veky - 71  Name Isaiah Jackson Isaiah Jackson Isaiah Jackson Isaiah Jackson Devin Askew Brandon Boste Davion Mints Keion Brooks. Dontaie Allen Jacob Toppin Lance Ware n Is Is Isaiah Is	F G G G G G G G G G G G G G G G G G G G	Min 12:22 26:57 32:40 26:03 27:04 34:53 19:11 15:09 05:41 UK 10 (2 <sup>nd</sup> 9(2 <sup>nd</sup> 1	Cord: 5- FG M-A 2-2 5-9 5-7 2-11 1-8 8-16 1-6 1-3 0-3 25-65	12 (44 3P MA 0-0 2-2 1-2 0-2 0-2 1-5 0-0 0-0 4-17 Poli Turn Pair	FT MA 0-0 2-2 3-3 2-2 2-2 7-8 0-0 1-2 0-0 17-19 ints from novers tit	Re on 1 1 0 2 0 3 0 0 2 1 10 m	bounds  DR TOT  0 1  4 5  5 5  2 4  2 2  8 11  1 1  3 3  0 2  2 3  27 37	2 4 1 3 3 1 2 1 1 1 1 1 1 1 1 1 1 1 1 1 1 1	uls ro 0 5 3 1 3 7 0 1 2	TP 4 14 14 6 4 23 3 0 0 71	AS 0 1 4 0 3 1 0 0 1 1 0 Te od by	TO 0 4 2 1 1 2 1 1 1 1 0 13 sechn	0 1 2 0 1 1 0 0 0 5 ical	Blo   Bs   0		-14 -7 -11 -7 -5 4 -8	1st FG% 3PT% FT% 2nd FG% 3PT% FT% GM FG% 3PT% FT%	13-37 3-9 13-15 12-28 1-8 4-4 25-65 4-17 17-19	35.1 33.3 86.7 42.9 12.5 100 38.5 23.5 89.5

#### **GAME 18 RV/RV ARKANSAS 81, KENTUCKY 80**

																				Game D	
										ntuc											dance: 2
NC44								lupp Ar		.exings	on										
								- mellet	- LOSS	OF A CHIL					Of	ficials	c Pat A	dama	s, Steven A	Inderson,	Ron Gro
Arkansas - 81		Re	cord: 1	5-5 (7-4)																	
			FG	3P	FT	Re	bour	ds	Foul	IS TI	Δ.	е т	0	РΤ	Blo	cks	+/-		Shootii	ng By P	eriod
NO. Name		Min	M-A	M-A	M-A	OR	DR '	тот	PF F	ם יי	1"	٠,	٠,	,,	85	BA	***	125	FG%	14-32	43.8
0 Justin Smi		32:33	4-10	0-1	1-2	1	3	4		2 9				2	0	1	1		3PT%	5-11	45.5
23 Connor Va		16:28	4-7	2-4	2-2	0	4	4		1 12				0	2	0	3	Ш	FT%	3-6	50
4 Davonte D			2-5	0-0	0-0	0	2	2		0 4				2	0	0	9	2 <sup>n</sup>	d FG%	13-30	43.3
5 Moses Mo			4-9	4-6	2-2	1	6			1 14			0	1	0	1	-1		3PT%	4-13	30.8
11 Jalen Tate	(	37:08	5-10	0-2	5-5	1	3	4	2 4	4 15		3 .		1	0	0	4		FT%	15-17	88.2
3 Desi Sills		10:17	1-2	0-1	0-2	0	0			1 2			1	0	0	0	-4	GI	M FG%	27-62	43.5
1 JD Notae		25:29	3-11	2-6	3-4	1	1	2	2 4	4 11	1 2	2 1	0	1	0	0	-4	Г	3PT%	9-24	37.5
10 Jaylin Willia		22:53	2-4	0-1	5-6	1	6			4 9			0	0	1	0	-5	1	FT%	18-23	78.3
2 Vance Jac	kson	08:35	2-4	1-3	0-0	0	3	3	0 (	0 5		)	0	1	0	0	2	_	Dead	Ball Ret	ounds:
Team						0	0	0		0			1	_							
			27-62	9-24	18-23	5	28	33	19 1	7 8	1 1	2 1	6	8	3	2	1				
Totals Centucky - 80		Re	cord: 5				_	_			hnic	cal F	oul	s:M	_	/ 2 <sup>nd</sup>	6:39	_			
Sentucky - 80			FG	3P	FT		ebou		Fou	ıls <sub>T</sub>	_	al F	_	_	Blo	cks	6:39 +/-	Ĺ.,	Shootii		
ientucky - 80 NO. Name	em l	Min	FG M-A	3P M-A	M-A	OR	DR	тот	PF I	ils FD	РА	IS 1	0	ST	Blo	cks BA	<b>4</b> /-	120	FG%	10-32	31.3
Sentucky - 80		Min 17:25	FG	3P					P# 1	IIS FD T	P A	1 1	0	ST 0	Blo BS	cks BA	+/- -4	120			31.3 44.4
NO. Name 23 Isaiah Jack		Min 17:25 31:13	FG M-A 3-7	3P M-A 0-0	M-A 3-6	0	DR 3	тот	p# 1	ils FD	P A	1 1 4	0	ST 0 0	Blo	cks BA 1	+/- -4 5	ľ	FG% 3PT% FT%	10-32 4-9 11-17	31.3 44.4 64.7
NO. Name 23 Isaiah Jack 30 Olivier San	w C	Min 17:25 31:13 24:51	FG M-A 3-7 4-9	3P M-A 0-0 3-5	M-A 3-6 2-2	0 7 0	3 3	тот 3 10	5 3 0	5 9 3 1 2 1	P A	1 1 4 6	0 3	0 0 0	Blo 85 2 0 0	cks BA 1 0	+/- -4 5 -2	ľ	FG% 3PT% FT%	10-32 4-9 11-17 15-29	31.3 44.4 64.7 51.7
NO. Name 23 Isaiah Jack 30 Olivier San 2 Devin Aske	w Coston Jr. C	Min 17:25 31:13 24:51	FG M-A 3-7 4-9 3-8	3P M-A 0-0 3-5 2-5	M-A 3-6 2-2 3-4	0 7	3 3 1	3 10 1	5 3 0 2	1 T	P A	1 1 4 6 3	0 3 1	ST 0 0	Blo BS 2 0	cks BA 1	+/- -4 5	ľ	FG% 3PT% FT%	10-32 4-9 11-17	31.3 44.4 64.7 51.7 58.8
NO. Name 23 Isaiah Jack 30 Olivier San 2 Devin Asko 3 Brandon Bo	nw Coston Jr. C	Min 17:25 31:13 24:51 33:50	FG M-A 3-7 4-9 3-8 6-10	3P M-A 0-0 3-5 2-5 4-5	M-A 3-6 2-2 3-4 1-2	0 7 0 0	3 3 1 7	3 10 1 7	5 3 0 2	5 3 1 2 1 2 1 1 1	P A	1 1 4 6 3 2	0 3 1	0 0 0 0	Blo 85 2 0 0 0	0 0 1	+/- -4 5 -2 3 -1	2 <sup>n</sup>	FG% 3PT% FT% d FG% 3PT% FT%	10-32 4-9 11-17 15-29 10-17 5-8	31.3 44.4 64.7 51.7 58.8 62.5
NO. Name  23 Isaiah Jack 30 Olivier San 2 Devin Ask 3 Brandon Br 10 Davion Mir	rw Coston Jr. Coston J	Min 17:25 31:13 24:51 33:50 33:20	FG M-A 3-7 4-9 3-8 6-10 3-9	3P M-A 0-0 3-5 2-5 4-5 3-7	M-A 3-6 2-2 3-4 1-2 2-2	0 7 0	3 3 1 7 3	3 10 1 7 3	5 3 0 2 2	5 9 3 1 2 1 2 1 1 1	P A	1 4 6 3 2 0	0 3 1 1 2	0 0 0	Blo 85 2 0 0	cks BA 1 0 0	4 5 2 3	2 <sup>n</sup>	FG% 3PT% FT% d FG% 3PT% FT%	10-32 4-9 11-17 15-29 10-17	31.3 44.4 64.7 51.7 58.8 62.5 41.0
NO. Name 23 Isaiah Jack 30 Olivier San 2 Devin Askt 3 Brandon Bi 10 Davion Mir 11 Dontaie Ali 12 Keion Broo	rw Coston Jr. Coston J	Min 17:25 31:13 24:51 33:50 33:20 09:04 23:33	FG M-A 3-7 4-9 3-8 6-10 3-9 0-2 3-11	3P M-A 0-0 3-5 2-5 4-5 3-7 0-1 0-1	M-A 3-6 2-2 3-4 1-2 2-2 0-0 4-7	0 7 0 0 0	3 3 1 7 3 0 5	3 10 1 7 3 0 7	5 3 0 2 2 0 5	1 T T T T T T T T T T T T T T T T T T T	P A 3 - 1 - 1 - 1 - 1 - 1 - 1 - 1 - 1 - 1 -	AS 1 4 6 3 2 0	0 3 1 1 2 1	0 0 0 0 1 0	Blo 85 2 0 0 0 0 0	0 0 1 1 0 0 0 0 0 0 0 0 0 0 0 0 0 0 0 0	4 5 2 3 1 3 4	2 <sup>n</sup>	FG% 3PT% FT% FG% 3PT% FT% M FG% 3PT%	10-32 4-9 11-17 15-29 10-17 5-8 25-61 14-26	31.3 44.4 64.7 51.7 58.8 62.5 41.0 53.8
NO. Name 23 Isaiah Jack 30 Olivier San 2 Devin Asko 3 Brandon Bi 10 Davion Mir 11 Dontaie Ali	nw Coston Jr. Coston J	Min 17:25 31:13 24:51 33:50 33:20 09:04	FG M-A 3-7 4-9 3-8 6-10 3-9 0-2	3P M-A 0-0 3-5 2-5 4-5 3-7 0-1	M-A 3-6 2-2 3-4 1-2 2-2 0-0	0 7 0 0 0 0 2	3 3 1 7 3 0	3 10 1 7 3 0	5 3 0 2 2 0 5	5 9 3 1 2 1 1 1 0 0	P A 3 - 1 - 1 - 1 - 1 - 1 - 1 - 1 - 1 - 1 -	1 4 6 3 2 0 0 1	0 3 1 1 2	0 0 0 0 1	Blo 85 2 0 0 0 0	0 0 1 1 0 0	4/- 4 5 2 3 -1 3	2 <sup>n</sup>	FG% SPT% FT% FG% SPT% FT% M FG% SPT% FT%	10-32 4-9 11-17 15-29 10-17 5-8 25-61	31.3 44.4 64.7 51.7 58.8 62.5 41.0 53.8 64.0
NO. Name 23 Isaiah Jach 30 Olivier San 2 Devin Asku 3 Brandon Bi 10 Davion Mir 11 Keion Bro 0 Jacob Top	nw Coston Jr. Coston J	Min 17:25 31:13 24:51 33:50 33:20 09:04 23:33 22:14	FG M-A 3-7 4-9 3-8 6-10 3-9 0-2 3-11 3-5	3P M-A 0-0 3-5 2-5 4-5 3-7 0-1 0-1 2-2	M-A 3-6 2-2 3-4 1-2 2-2 0-0 4-7 1-2	0 7 0 0 0 0 2 1	3 3 1 7 3 0 5	3 10 1 7 3 0 7 6	5 3 0 2 2 0 5	1 1 1 1 1 1 1 1 1 1 1 1 1 1 1 1 1 1 1	P A 3 - 1 - 1 - 1 - 1 - 1 - 1 - 1 - 1 - 1 -	AS 1 4 6 3 2 0 0 1	0 3 1 1 2 1 1 2	0 0 0 0 1 0 0	Blo 85 2 0 0 0 0 0	0 0 1 1 0 0 0 0 0 0 0 0 0 0 0 0 0 0 0 0	** 4 5 2 3 1 3 4 5	2 <sup>n</sup>	FG% SPT% FT% FG% SPT% FT% M FG% SPT% FT%	10:32 49 11:17 15:29 10:17 58 25:61 14:26 16:25	31.3 44.4 64.7 51.7 58.8 62.5 41.0 53.8 64.0
NO. Name 23 Isaish Jack 30 Olivier San 2 Devin Ask 31 Brandon Bi 10 Davion Mir 11 Dontaie Ali 12 Keion Broo 0 Jacob To 55 Lance War	nw Coston Jr. Coston J	Min 17:25 31:13 24:51 33:50 33:20 09:04 23:33 22:14	FG M-A 3-7 4-9 3-8 6-10 3-9 0-2 3-11 3-5	3P M-A 0-0 3-5 2-5 4-5 3-7 0-1 0-1 2-2	M-A 3-6 2-2 3-4 1-2 2-2 0-0 4-7 1-2	0 7 0 0 0 0 2 1 0	3 3 1 7 3 0 5 5	3 10 1 7 3 0 7 6	5 3 0 2 2 0 5	5 3 1 2 1 1 1 0 0 4 1 1 5 0 0	P A 33 - 77 : 11 : : 00   10   10   10   10   10	AS 1 1 4 6 3 2 2 0 0 0 1 1	0 3 1 1 2 1 1 2 0	0 0 0 0 1 0 0	Blo 85 2 0 0 0 0 0 0	0 0 1 1 0 0 0 0 0 0 0 0 0 0 0 0 0 0 0 0	** 4 5 2 3 1 3 4 5	2 <sup>n</sup>	FG% SPT% FT% FG% SPT% FT% M FG% SPT% FT%	10:32 49 11:17 15:29 10:17 58 25:61 14:26 16:25	31.3 44.4 64.7 51.7 58.8 62.5 41.0 53.8 64.0
NO. Name 23 Isaiah Jach 30 Olivier San 2 Devin Ask 3 Brandon Bi 10 Davion Mir 11 Dontaie All 12 Keion Broo 0 Jacob Topp 55 Lance War	nw Coston Jr. Coston J	Min 17:25 31:13 24:51 33:50 33:20 09:04 23:33 22:14	FG M-A 3-7 4-9 3-8 6-10 3-9 0-2 3-11 3-5 0-0	3P M-A 0-0 3-5 2-5 4-5 3-7 0-1 0-1 2-2 0-0	M-A 3-6 2-2 3-4 1-2 2-2 0-0 4-7 1-2 0-0	0 0 0 0 0 0 2 1 0 0 2 1 1 2	3 3 1 7 3 0 5 5 1 2	TOT 3 10 1 7 3 0 7 6 1 4 42	5 3 0 2 2 0 5 1 0	5 3 1 2 1 1 1 0 0 4 1 1 5 0 0	P A 3	1 1 4 4 6 6 3 3 2 2 0 0 1 1 1 1 1 1 8 1 8 1 1 1 1 1 1 1 1 1	0 3 1 1 2 1 1 2 0 0 0 11 1	0 0 0 0 1 0 0 0	Blo es 2 0 0 0 0 0 0 0 0 0 0 0 0 0 0 0 0 0 0	0 0 0 1 1 0 0 0 0 1 1 0 0 0 0 0 0 0 0 0	4/- 4 5 -2 3 -1 -3 -4 5 -4	2 <sup>n</sup>	FG% SPT% FT% FG% SPT% FT% M FG% SPT% FT%	10:32 49 11:17 15:29 10:17 58 25:61 14:26 16:25	31.3 44.4 64.7 51.7 58.8 62.5 41.0 53.8 64.0
NO. Name 23 Isaiah Jach 30 Olivier San 2 Devin Ask 3 Brandon Bi 10 Davion Mir 11 Dontaie All 12 Keion Broo 0 Jacob Topp 55 Lance War	nw Coston Jr. Coston J	Min 17:25 31:13 24:51 33:50 33:20 09:04 23:33 22:14	FG M-A 3-7 4-9 3-8 6-10 3-9 0-2 3-11 3-5 0-0	3P M-A 0-0 3-5 2-5 4-5 3-7 0-1 0-1 2-2 0-0 14-26	M-A 3-6 2-2 3-4 1-2 2-2 0-0 4-7 1-2 0-0	0 0 0 0 0 0 2 1 0 0 2 1 1 2	3 3 1 7 3 0 5 5 1 2 30	3 10 1 7 3 0 7 6 1 4 42 cal F	5 3 0 2 2 0 5 1 0	18 T T T T T T T T T T T T T T T T T T T	P A 33 - 1 1 - 1 77 : 1 1 : 1 0 0 1 0 0 1 0 1 0 1 0 1 0 1 0 1	1 1 4 6 6 3 2 0 0 0 1 1 1 1 1 1 1 1 1 1 1 1 1 1 1 1	0 3 1 1 2 1 1 2 0 0 0 111 and 6:	0 0 0 0 1 0 0 0 0	8io 85 2 0 0 0 0 0 0 0 0 0 0 0 0 0 0 0 0 0 0	0 0 1 1 0 0 0 0 0 0 0 0 0 0 0 0 0 0 0 0	4/- 4 5 -2 3 -1 -3 -4 5 -4	2 <sup>n</sup>	FG% SPT% FT% FG% SPT% FT% M FG% SPT% FT%	10:32 49 11:17 15:29 10:17 58 25:61 14:26 16:25	31.3 44.4 64.7 51.7 58.8 62.5 41.0 53.8 64.0
NO. Name 23 Isaiah Jack 23 Isaiah Jack 23 Olivier San 2 Devier Ask 3 Brandon B 10 Davion Mir 11 Dontaie All 12 Keion Broo 0 Jacob Topp 55 Lance War Team Totals	sw Coston Jr. Cottz Cosn ks Jr. Sin be	Min 17:25 31:13 24:51 33:50 33:20 09:04 23:33 22:14 04:30	FG M-A 3-7 4-9 3-8 6-10 3-9 0-2 3-11 3-5 0-0	3P M-A 0-0 3-5 2-5 4-5 3-7 0-1 0-1 2-2 0-0 14-26	M-A 3-6 2-2 3-4 1-2 2-2 0-0 4-7 1-2 0-0	0 0 0 0 0 0 2 1 0 0 2 1 1 2	3 3 1 7 3 0 5 5 1 2 30 chni	3 10 1 7 3 0 7 6 1 4 42 cal F	5 3 0 2 2 2 0 5 1 0	5 9 3 1 2 1 1 1 0 0 4 1 1 9 0 0 1 1 8 8	P A 3 3 1 1 1 7 1 1 1 1 1 1 1 1 1 1 1 1 1 1	1 1 4 4 6 6 3 2 2 0 0 0 1 1 1 1 1 1 1 1 1 1 1 1 1 1 1	0 3 1 1 2 1 1 2 0 0 0	0 0 0 0 1 0 0 0 0 1 0 0	8io 85 2 0 0 0 0 0 0 0 0 0 0 0 0 0 0 0 0 0 0	0 0 1 1 0 0 0 0 0 0 0 0 0 0 0 0 0 0 0 0	4/- 4 5 -2 3 -1 -3 -4 5 -4	2 <sup>n</sup>	FG% SPT% FT% FG% SPT% FT% M FG% SPT% FT%	10:32 49 11:17 15:29 10:17 58 25:61 14:26 16:25	31.3 44.4 64.7 51.7 58.8 62.5 41.0 53.8 64.0
NO. Name 23 Isaish Jack 23 Isaish Jack 23 Isaish Jack 23 Isaish Jack 2 Devin Ask 3 Brandon Bi 10 Davion Mir 11 Dontaie All 12 Keion Broo 0 Jacob Top 55 Lance War Team Totals  Biggest lead	sw Coston Jr. Coston Jr. Coston Jr. Coston Jr. Coston Jr. Coston Ks Jr. Coston Jr. Costo	Min 17:25 31:13 24:51 33:50 33:20 09:04 23:33 22:14 04:30 UK	FG M-A 3-7 4-9 3-8 6-10 3-9 0-2 3-11 3-5 0-0 25-61	3P M-A 0-0 3-5 2-5 4-5 3-7 0-1 0-1 2-2 0-0 14-26 Points	M-A 3-6 2-2 3-4 1-2 2-2 0-0 4-7 1-2 0-0	0 0 0 0 0 0 2 1 0 0 2 1 1 2	3 3 1 7 3 0 5 5 1 2 30 chni	3 10 1 7 3 0 7 6 1 4 42 ccal F	5 3 0 2 2 0 5 1 0	18 T T T T T T T T T T T T T T T T T T T	P A 33 - 1 77 : 1 11 : 1 10 :	AS 1 1 4 6 3 2 0 0 0 1 1 1 1 1 1 1 1 1 1 1 1 1 1 1 1	0 3 1 1 2 1 1 2 0 0 0 11 1 1 2 0 0	0 0 0 0 1 0 0 0 0 1 39B	8lo es 2 0 0 0 0 0 0 0 0 0 0 0 0 0 0 0 0 0 0	0 0 1 1 0 0 0 0 0 0 0 0 0 0 0 0 0 0 0 0	4/- 4 5 -2 3 -1 -3 -4 5 -4	2 <sup>n</sup>	FG% SPT% FT% FG% SPT% FT% M FG% SPT% FT%	10:32 49 11:17 15:29 10:17 58 25:61 14:26 16:25	31.3 44.4 64.7 51.7 58.8 62.5 41.0 53.8 64.0
Kentucky - 80  NO. Name 23 Isaán Maria 23 Isaán Maria 2 Devin Ask 3 Brandon B 10 Davion Mir 11 Dontaie All 11 Dontaie All 12 Keion Broo 0 Jacob Topp 55 Lance War Totals  Biggest lead Beest Scoring R	w C c c c c c c c c c c c c c c c c c c	Min 17:25 31:13 24:51 33:50 33:20 09:04 23:33 22:14 04:30	FG M-A 3-7 4-9 3-8 6-10 3-9 0-2 3-11 3-5 0-0 25-61	3P M-A 0-0 3-5 2-5 4-5 3-7 0-1 0-1 2-2 0-0 14-26 Points Turno Paint	M-A 3-6 2-2 3-4 1-2 2-2 0-0 4-7 1-2 0-0	0 7 0 0 0 0 0 2 1 0 2 1 7	3 3 1 7 3 0 5 5 1 2 30 chni	3 10 1 7 3 0 7 6 1 4 42 cal F	5 3 0 2 2 0 5 1 0	18 T T T T T T T T T T T T T T T T T T T	P A 33 - 1 77 : 1 11 : 1 10 :	1 1 4 4 6 6 3 2 2 0 0 0 1 1 1 1 1 1 1 1 1 1 1 1 1 1 1	0 3 1 1 2 1 1 2 0 0 0	0 0 0 0 1 0 0 0 0 1 39B	8io 85 2 0 0 0 0 0 0 0 0 0 0 0 0 0 0 0 0 0 0	0 0 1 1 0 0 0 0 0 0 0 0 0 0 0 0 0 0 0 0	4/- 4 5 -2 3 -1 -3 -4 5 -4	2 <sup>n</sup>	FG% SPT% FT% FG% SPT% FT% M FG% SPT% FT%	10:32 49 11:17 15:29 10:17 58 25:61 14:26 16:25	31.3 44.4 64.7 51.7 58.8 62.5 41.0 53.8 64.0
NO. Name 23 Isaiah Jach 30 Olivier San 2 Devin Ask 3 Brandon Bi 10 Davion Mir 11 Dontaie All 12 Keion Broo 0 Jacob Topp 55 Lance War	w C c c c c c c c c c c c c c c c c c c	Min 17:25 31:13 24:51 33:50 33:20 09:04 23:33 22:14 04:30 UK 6 (1st 1 8(2nd 3	FG M-A 3-7 4-9 3-8 6-10 3-9 0-2 3-11 3-5 0-0 25-61	3P M-A 0-0 3-5 2-5 4-5 3-7 0-1 0-1 2-2 0-0 14-26 Points Turno Paint	M-A 3-6 2-2 3-4 1-2 2-2 0-0 4-7 1-2 0-0 16-25	0 7 0 0 0 0 0 2 1 0 2 1 7	3 3 3 1 7 3 0 5 5 1 2 30 echni	7 3 10 1 7 3 0 7 6 1 4 42 cal F	5 3 0 2 2 0 5 1 0	18 T T T T T T T T T T T T T T T T T T T	P A 3 3 1 1 1 7 7 1 1 1 1 1 1 1 1 1 1 1 1 1	AS 1 1 4 6 3 2 0 0 0 1 1 1 1 1 1 1 1 1 1 1 1 1 1 1 1	0 3 1 1 2 1 1 2 0 0 0 11 1 1 2 0 0	ST 0 0 0 0 0 1 0 0 0 0 1 1 Sodd	8lo es 2 0 0 0 0 0 0 0 0 0 0 0 0 0 0 0 0 0 0	0 0 1 1 0 0 0 0 0 0 0 0 0 0 0 0 0 0 0 0	4/- 4 5 -2 3 -1 -3 -4 5 -4	2 <sup>n</sup>	FG% SPT% FT% FG% SPT% FT% M FG% SPT% FT%	10:32 49 11:17 15:29 10:17 58 25:61 14:26 16:25	31.3 44.4 64.7 51.7 58.8 62.5 41.0 53.8 64.0



## **BOX SCORES**

#### GAME 19 KENTUCKY 82, AUBURN 80

# Autom at Kentucky 2013The Review Language William B. Record: 11-11 (5-9) Autom 1 Kentucky 2013The Review Language William B. Record: 11-11 (5-9) Record:

Kenti	icky - 82		Re	cord: 6	13 (5-7)																	
				FG	3P	FT	Re	bot	ınds	Fo	uls	3		то	~~	Blo	cks	4/-	St	ooti	ng By Po	riod
NO.	Name		Min	M-A	M-A	M-A	on	DR	TOT	PF	FD	IP	AS	10	51	BS	BA	+/-	1st FO	9%	11-33	33.3%
23	Isaiah Jackson	F	31:11	5-8	0-0	8-11	5	6	11	1	7	18	0	0	0	2	1	7	3F	Т%	3-11	27.3%
30	Olivier Sarr	F	22:37	3-7	1-3	2-4	2	1	3	2	3	9	3	4	0	4	1	11	FT	%	5-8	62.5%
2	Devin Askew	G	32:50	3-8	1-1	2-2	1	4	5	1	1	9	4	2	1	1	4	-1	2 <sup>nd</sup> F0	196	16-30	53.3%
3	Brandon Boston Jr.	G	29:51	5-12	5-8	2-2	0	0	0	2	1	17	3	0	4	1	0	4	3F	T%	8-13	61.5%
10	Davion Mintz	G	25:50	3-8	2-6	1-2	0	0	0	4	3	9	1	2	1	0	0	10	FI	%	12-17	70.6%
55	Lance Ware		04:05	0-0	0-0	0-0	0	0	0	0	0	0	0	1	0	0	0	-8	GM FC	1%	27-63	42.9%
11	Dontaie Allen		09:35	1-3	1-2	0-0	0	1	1	0	0	3	0	0	0	1	1	-1	3F	T%	11-24	45.8%
12	Keion Brooks Jr.		26:00	5-12	1-4	1-2	3	2	5	3	3	12	4	3	2	1	1	-5	FI	%	17-25	68.0%
0	Jacob Toppin		18:01	2-5	0-0	1-2	1	6	7	2	2	5	0	1	0	0	0	-7		lead	Ball Rebo	unds: 5, 2
Tear	n						3	1	4	П		0		0								
Tota	ls			27-63	11-24	17-25	15	21	36	16	20	82	15	13	8	10	8	2				
					•	•						Tech	nic	l Fo	uls:	Coa	ch 1 <sup>8</sup>	3:21				
	AUF	1	UK	Y				_		_												

#### GAME 20 KENTUCKY 82, VANDERBILT 78

NC	да						Kei	ntud 1 Mer	ketbal ky a norial 0 21 Mer	t Va	nd	erbi Nas	lt				Officia	ās: Do	ug Shi	ows, Antho	Game Du Atter	dance: 10
Centu	icky - 82		Re	cord: 7-	13 (6-7	)																
				FG	3P	FT			ınds	Fo		TP	ΔS	TΩ	ST		cks	+/-			ng By Po	
	Name		Min	M-A	M-A	M-A		DR	TOT		FD			!	ï	85	BA		1*	FG%	14-32	43.8%
23	Isaiah Jackson		20:04	5-5	0-0	5-6	2	7	9	5	4	15	1	2	0	2	0	7	Ш	3PT%	5-16	31.3%
	Olivier Sarr	F	27:19	4-8	0-1	2-2	0	1	1	4	2	10	1	3	0	4	0	4		FT%	9-10	90%
2	Devin Askew	G	34:18	1-6	1-5	6-6	0	2	2	1	4	9	3	4	3	0	0	0	2 <sup>m</sup>	d FG%	11-29	37.9%
3	Brandon Boston		28:04	4-14	2-7	2-2	2	2	4	2	3	12	2	0	3	0	1	2		3PT%	3-10	30.0%
10	Davion Mintz	G	35:36	5-13	4-9	4-4	0	5	5	5	2	18	3	1	0	0	1	-1		FT%	15-15	100%
12	Keion Brooks J	r.	27:48	1-6	0-2	0-0	5	4	9	2	2	2	5	4	1	4	1	0	GF	IFG%	25-61	41.0%
0	Jacob Toppin		22:04	5-9	1-2	5-5	2	2	4	1	5	16	2	0	0	1	0	12	Ш	3PT%	8-26	30.8%
11	Dontaie Allen		02:32	0-0	0-0	0-0	0	0	0	0	0	0	0	0	0	0	0	-2	Ш	FT%	24-25	96.0%
55	Lance Ware		02:15	0-0	0-0	0-0	0	0	0	1	0	0	0	0	0	0	0	-2	_	Dead	Ball Rebo	unds: 0.0
Tear	n		•		•	•	4	2	6			0		1								
Tota	le			25-61	8-26	24-25	15	25	40	22	22	80	17	15	7	11	3	4				
and	erbilt - 78		Re	cord: 6			_			_			nical			_		-	_			
	Name		Min	FG M.A	3P	FT		bou	ınds	Fo		ΤP	AS	то	ST		cks	+/-	Н.	Shooti	10-31	riod 32.3%
1		F	37:34	M-A 10-20	M-A 1-4	M-A 8-10	5	11	16	2	7	29	3	3	2	2	BA 4	0	1*	3PT%	2.13	15.4%
	Dylan Disu Clevon Brown							- 11	16	2			3							391%	2-13	
		. F	17:52	4-5	0-1	0-1	2	2	4	3	2	8	0	2	1	0	0	0	Ш	FT%	8-9	88.9%
2	Scotty Pippen J		35:50	5-19	1-7	10-11	1	2	3	4	7	21	3	5	2	0	2	-5	2 <sup>n</sup>	d FG%	16-34	47.1%
3	Scotty Pippen J Maxwell Evans	G	35:50 31:50	5-19 1-4	1-7	10-11 0-0	1	2	3	4	7	21	3	5	2	0	2	-5 0	2 <sup>n</sup>	FG% 3PT%	16-34 2-10	47.1% 20.0%
3 4	Scotty Pippen J Maxwell Evans Jordan Wright	G G	35:50 31:50 26:24	5-19 1-4 4-6	1-7 0-2 0-1	10-11 0-0 0-2	1 1 2	1 2	3 2 4	1 5	7 0 3	21 2 8	2 2	5 1 2	0	0 0 1	2	-5 0 5	Ī	d FG% 3PT% FT%	16-34 2-10 14-19	47.1% 20.0% 73.7%
2 3 4 42	Scotty Pippen J Maxwell Evans Jordan Wright Quentin Millora	G G	35:50 31:50 26:24 04:11	5-19 1-4 4-6 0-1	1-7 0-2 0-1 0-0	10-11 0-0 0-2 0-0	1 2 0	1 2 0	3 2 4 0	4 1 5 0	7 0 3 0	21 2 8 0	3 2 2 0	5 1 2 0	0 0	0 0 1 0	2 1 0	,5 0 5 8	Ī	FG% 3PT% FT% 4FG%	16-34 2-10 14-19 26-65	47.1% 20.0% 73.7% 40.0%
2 3 4 42 5	Scotty Pippen J Maxwell Evans Jordan Wright Quentin Millora D.J. Harvey	G G	35:50 31:50 26:24 04:11 20:17	5-19 1-4 4-6 0-1 1-4	1-7 0-2 0-1 0-0 1-3	10-11 0-0 0-2 0-0 2-2	1 2 0 1	2 1 2 0 2	3 2 4 0 3	4 1 5 0 5	7 0 3 0	21 2 8 0 5	3 2 2 0 0	5 1 2 0	0 0 0 2	0 0 1 0 0	2 1 0 1	50583	Ī	3PT% FT% FG% 3PT%	16-34 2-10 14-19 26-65 4-23	47.1% 20.0% 73.7% 40.0% 17.4%
2 3 4 42 5 10	Scotty Pippen J Maxwell Evans Jordan Wright Quentin Millora D.J. Harvey Myles Stute	G G	35:50 31:50 26:24 04:11 20:17 07:39	5-19 1-4 4-6 0-1 1-4 0-2	1-7 0-2 0-1 0-0 1-3 0-1	10-11 0-0 0-2 0-0 2-2 0-0	1 1 2 0 1 1	2 1 2 0 2 0	3 2 4 0 3	4 1 5 0 5 0	7 0 3 0 1	21 2 8 0 5 0	3 2 2 0 0 0	5 1 2 0 0	2 0 0 0 2	0 0 1 0 0 0	2 2 1 0 1 1	909899	Ī	FG% 3PT% FT% 4 FG% 3PT% FT%	16-34 2-10 14-19 26-65 4-23 22-28	47.1% 20.0% 73.7% 40.0% 17.4% 78.6%
2 3 4 42 5 10	Scotty Pippen J Maxwell Evans Jordan Wright Quentin Millora D.J. Harvey Myles Stute Trey Thomas	G G	35:50 31:50 26:24 04:11 20:17 07:39 12:47	5-19 1-4 4-6 0-1 1-4 0-2 0-2	1-7 0-2 0-1 0-0 1-3 0-1 0-2	10-11 0-0 0-2 0-0 2-2 0-0 2-2	1 2 0 1 1 1	2 1 2 0 2 0 1	3 2 4 0 3 1	4 1 5 0 5 0	7 0 3 0 1 0	21 2 8 0 5 0 2	3 2 2 0 0 0 0	5 1 2 0 0 0	2 0 0 2 1	0 0 1 0 0 0	2 2 1 0 1 1 0	ဂ် ၀ ၁ က ဘ ဂ ဂ	Ī	FG% 3PT% FT% 4 FG% 3PT% FT%	16-34 2-10 14-19 26-65 4-23	47.1% 20.0% 73.7% 40.0% 17.4% 78.6%
2 3 4 42 5 10 12 13	Scotty Pipper J Maxwell Evans Jordan Wright Quentin Millora D.J. Harvey Myles Stute Trey Thomas Issac McBride	G G	35:50 31:50 26:24 04:11 20:17 07:39 12:47 04:10	5-19 1-4 4-6 0-1 1-4 0-2 0-2 1-2	1-7 0-2 0-1 0-0 1-3 0-1 0-2 1-2	10-11 0-0 0-2 0-0 2-2 0-0 2-2 0-0	1 1 2 0 1 1 1	2 1 2 0 2 0 1	3 2 4 0 3 1 2	4 1 5 0 5 0 1	7 0 3 0 1 0 1	21 2 8 0 5 0 2 3	3 2 2 0 0 0 0 0	5 1 2 0 0 0 0	2 0 0 2 1 0	0 0 1 0 0 0 0 0	2 2 1 0 1 1 0 0	5 0 5 8 3 5 5 1	Ī	FG% 3PT% FT% 4 FG% 3PT% FT%	16-34 2-10 14-19 26-65 4-23 22-28	47.1% 20.0% 73.7% 40.0% 17.4% 78.6%
2 3 4 42 5 10 12 13 11	Scotty Pipper J Maxwell Evans Jordan Wright Quentin Millora D.J. Harvey Myles Stute Trey Thomas Issac McBride Braelee Albert	G G	35:50 31:50 26:24 04:11 20:17 07:39 12:47	5-19 1-4 4-6 0-1 1-4 0-2 0-2	1-7 0-2 0-1 0-0 1-3 0-1 0-2	10-11 0-0 0-2 0-0 2-2 0-0 2-2	1 1 2 0 1 1 1 0 0	2 1 2 0 2 0 1	3 2 4 0 3 1 2 0	4 1 5 0 5 0	7 0 3 0 1 0	21 2 8 0 5 0 2 3 0	3 2 2 0 0 0 0	5 1 2 0 0 0 0 1	2 0 0 2 1	0 0 1 0 0 0	2 2 1 0 1 1 0	ဂ် ၀ ၁ က ဘ ဂ ဂ	Ī	FG% 3PT% FT% 4 FG% 3PT% FT%	16-34 2-10 14-19 26-65 4-23 22-28	47.1% 20.0% 73.7% 40.0% 17.4% 78.6%
2 3 4 42 5 10 12 13 11 Tear	Scotty Pipper J Maxwell Evans Jordan Wright Quentin Milora D.J. Harvey Myles Stute Trey Thomas Issac McBride Braelee Albert	G G	35:50 31:50 26:24 04:11 20:17 07:39 12:47 04:10	5-19 1-4 4-6 0-1 1-4 0-2 0-2 1-2 0-0	1-7 0-2 0-1 0-0 1-3 0-1 0-2 1-2 0-0	10-11 0-0 0-2 0-0 2-2 0-0 2-2 0-0 0-0	1 1 2 0 1 1 1 0 0 3	2 1 2 0 2 0 1 0 0	3 2 4 0 3 1 2 0 0	4 1 5 0 5 0 1 0 1	7 0 3 0 1 0 1 0	21 2 8 0 5 0 2 3 0	3 2 2 0 0 0 0 0 0	5 1 2 0 0 0 0 1	2 0 0 2 1 0 0	0 0 1 0 0 0 0 0	2 2 1 0 1 1 0 0 0	-5 0 5 -8 -3 -5 -5 1 0	Ī	FG% 3PT% FT% 4 FG% 3PT% FT%	16-34 2-10 14-19 26-65 4-23 22-28	47.1% 20.0% 73.7% 40.0% 17.4% 78.6%
2 3 4 42 5 10 12 13	Scotty Pipper J Maxwell Evans Jordan Wright Quentin Milora D.J. Harvey Myles Stute Trey Thomas Issac McBride Braelee Albert	G G	35:50 31:50 26:24 04:11 20:17 07:39 12:47 04:10	5-19 1-4 4-6 0-1 1-4 0-2 0-2 1-2	1-7 0-2 0-1 0-0 1-3 0-1 0-2 1-2 0-0	10-11 0-0 0-2 0-0 2-2 0-0 2-2 0-0	1 1 2 0 1 1 1 0 0	2 1 2 0 2 0 1 0 0	3 2 4 0 3 1 2 0	4 1 5 0 5 0 1	7 0 3 0 1 0 1 0	21 2 8 0 5 0 2 3 0	3 2 2 0 0 0 0 0	5 1 2 0 0 0 0 1	2 0 0 2 1 0	0 0 1 0 0 0 0 0	2 2 1 0 1 1 0 0	5 0 5 8 3 5 5 1	Ī	FG% 3PT% FT% 4 FG% 3PT% FT%	16-34 2-10 14-19 26-65 4-23 22-28	47.1% 20.0% 73.7% 40.0% 17.4% 78.6%
2 3 4 42 5 10 12 13 11 Tear	Scotty Pipper J Maxwell Evans Jordan Wright Quentin Milora D.J. Harvey Myles Stute Trey Thomas Issac McBride Braelee Albert	G G-Brown	35:50 31:50 26:24 04:11 20:17 07:39 12:47 04:10 01:26	5-19 1-4 4-6 0-1 1-4 0-2 0-2 1-2 0-0	1-7 0-2 0-1 0-0 1-3 0-1 0-2 1-2 0-0	10-11 0-0 0-2 0-0 2-2 0-0 2-2 0-0 0-0	1 1 2 0 1 1 1 0 0 3	2 1 2 0 2 0 1 0 0	3 2 4 0 3 1 2 0 0	4 1 5 0 5 0 1 0 1	7 0 3 0 1 0 1 0	21 2 8 0 5 0 2 3 0	3 2 2 0 0 0 0 0	5 1 2 0 0 0 0 1 0	2 0 0 2 1 0 0	0 0 0 0 0 0	2 2 1 0 1 1 0 0 0	-5 0 5 -8 -3 -5 -5 1 0	Ī	FG% 3PT% FT% 4 FG% 3PT% FT%	16-34 2-10 14-19 26-65 4-23 22-28	47.1% 20.0% 73.7% 40.0% 17.4% 78.6%
2 3 4 42 5 10 12 13 11 Tear	Scotty Pipper J Maxwell Evans Jordan Wright Quentin Milora D.J. Harvey Myles Stute Trey Thomas Issac McBride Braelee Albert	G G	35:50 31:50 26:24 04:11 20:17 07:39 12:47 04:10	5-19 1-4 4-6 0-1 1-4 0-2 0-2 1-2 0-0	1-7 0-2 0-1 0-0 1-3 0-1 0-2 1-2 0-0	10-11 0-0 0-2 0-0 2-2 0-0 2-2 0-0 0-0	1 1 2 0 1 1 1 0 0 3	2 1 2 0 2 0 1 0 0 1 2 2 2 2 2 2 2 2 2 2	3 2 4 0 3 1 2 0 0 4 39	4 1 5 0 5 0 1 0 1	7 0 3 0 1 0 1 0 0	21 2 8 0 5 0 2 3 0 78	3 2 2 0 0 0 0 0 0	5 1 2 0 0 0 0 0 1 0	2 0 0 2 1 0 0 0	0 0 1 0 0 0 0 0	2 2 1 0 1 1 0 0 0	-5 0 5 -8 -3 -5 -5 1 0	Ī	FG% 3PT% FT% 4 FG% 3PT% FT%	16-34 2-10 14-19 26-65 4-23 22-28	47.1% 20.0% 73.7% 40.0% 17.4% 78.6%
2 3 4 42 5 10 12 13 11 Tear	Scotty Pippen J Maxwell Evans Jordan Wright Quentin Millora D.J. Harvey Myles Stute Trey Thomas Issac McBride Braelee Albert In	G G-Brown	35:50 31:50 26:24 04:11 20:17 07:39 12:47 04:10 01:26	5-19 1-4 4-6 0-1 1-4 0-2 0-2 1-2 0-0	1-7 0-2 0-1 0-0 1-3 0-1 0-2 1-2 0-0	10-11 0-0 0-2 0-0 2-2 0-0 2-2 0-0 0-0	1 1 2 0 1 1 1 0 0 3	2 1 2 0 2 0 1 0 0	3 2 4 0 3 1 2 0 0 4 39	4 1 5 0 5 0 1 0 1	7 0 3 0 1 0 1 0 0	21 2 8 0 5 0 2 3 0 78	3 2 2 0 0 0 0 0 0	5 1 2 0 0 0 0 0 1 0	2 0 0 2 1 0 0 0	0 0 1 0 0 0 0 0 0	2 2 1 0 1 1 0 0 0 1 1 1s::N	-5 0 5 -8 -3 -5 -5 1 0	Ī	FG% 3PT% FT% 4 FG% 3PT% FT%	16-34 2-10 14-19 26-65 4-23 22-28	47.1% 20.0% 73.7% 40.0% 17.4% 78.6%
2 3 4 42 5 10 12 13 11 Tear	Scotty Pippen J Maxwell Evans Jordan Wright Quentin Milora D.J. Harvey Myles Stute Trey Thomas Issac McBride Braelee Albert In Is	G G G-Brown	35:50 31:50 26:24 04:11 20:17 07:39 12:47 04:10 01:26	5-19 1-4 4-6 0-1 1-4 0-2 0-2 1-2 0-0 26-65 dy	1-7 0-2 0-1 0-0 1-3 0-1 0-2 1-2 0-0 4-23 Point Turns	10-11 0-0 0-2 0-0 2-2 0-0 2-2 0-0 0-0	1 1 2 0 1 1 1 1 0 0 3	2 1 2 0 2 0 1 0 0 1 2 2 0 2 2 0 0 1 2 2 2 0 0 0 0	3 2 4 0 0 3 1 2 0 0 0 4 39 V2	4 1 5 0 5 0 1 0 1 22 ndy	7 0 3 0 1 0 1 0 0	21 2 8 0 5 0 2 3 0 78	3 2 2 0 0 0 0 0 0	5 1 2 0 0 0 0 1 0 14 echn	2 0 0 0 2 1 0 0 0 8 ical	0 0 1 0 0 0 0 0 0 0	2 2 1 0 1 1 0 0 0 0	-5 0 5 -8 -3 -5 -5 1 0	Ī	FG% 3PT% FT% 4 FG% 3PT% FT%	16-34 2-10 14-19 26-65 4-23 22-28	47.1% 20.0% 73.7% 40.0% 17.4% 78.6%
2 3 4 42 5 10 12 13 11 Tear Tota	Scotty Pippen J Maxwell Evans Jordan Wright Quentin Milora D.J. Harvey Myles Stute Trey Thomas Issac McBride Braelee Albert Is Scoring Run , Changes	G   G   G   Rrown	35:50 31:50 26:24 04:11 20:17 07:39 12:47 04:10 01:26 Van	5-19 1-4 4-6 0-1 1-4 0-2 0-2 1-2 0-0 26-65 dy	1-7 0-2 0-1 0-0 1-3 0-1 0-2 1-2 0-0 4-23 Point Turns Paint Secon	10-11 0-0 0-2 0-0 2-2 0-0 2-2 0-0 0-0 22-28 s from	1 1 2 0 1 1 1 1 0 0 3 17	2 1 2 0 2 0 1 0 0 1 22 0 1 2 2 0 1 2 2 2 0 1 1 2 2 2 2	3 2 4 0 0 3 1 1 2 0 0 4 39 m Va	4 1 5 0 5 0 1 0 1 22 ndy	7 0 3 0 1 0 1 0 0	21 2 8 0 5 0 2 3 0 78	3 2 2 0 0 0 0 0 0	5 1 2 0 0 0 0 1 0 14 echn	2 0 0 2 1 0 0 0	0 0 1 0 0 0 0 0 0 0	2 2 1 0 1 1 0 0 0 1 1 1s::N	-5 0 5 -8 -3 -5 -5 1 0	Ī	FG% 3PT% FT% 4 FG% 3PT% FT%	16-34 2-10 14-19 26-65 4-23 22-28	47.1% 20.0% 73.7% 40.0% 17.4% 78.6%
2 3 4 42 5 10 12 13 11 Tear Tota Bigg Best	Scotty Pippen J Maxwell Evans Jordan Wright Quentin Millora D.J. Harvey Myles Stute Trey Thomas Issac McBride Braelee Albert n Iss	G G-Brown Ken 7 (1 <sup>st</sup> 10:15) 10(1 <sup>st</sup> 16:20)	35:50 31:50 26:24 04:11 20:17 07:39 12:47 04:10 01:26 Van	5-19 1-4 4-6 0-1 1-4 0-2 0-2 1-2 0-0 26-65 dy 0:00) 8:20)	1-7 0-2 0-1 0-0 1-3 0-1 0-2 1-2 0-0 4-23 Point Turns Paint Secon	10-11 0-0 0-2 0-0 2-2 0-0 2-2 0-0 0-0	1 1 2 0 1 1 1 1 0 0 3 17	2 1 2 0 2 0 1 0 0 1 2 2 0 2 2 0 0 1 2 2 2 0 0 0 0	3 2 4 0 0 3 1 1 2 0 0 4 39 Va	4 1 5 0 5 0 1 0 1 22 ndy	7 0 3 0 1 0 1 0 0	21 2 8 0 5 0 2 3 0 78	3 2 2 0 0 0 0 0 0 Te	5 1 2 0 0 0 0 1 0 14 echn	2 0 0 0 2 1 0 0 0 8 ical	0 0 1 0 0 0 0 0 0 0 0 Score	2 2 1 0 1 1 0 0 0 0	-5 0 5 -8 -3 -5 -5 1 0	Ī	FG% 3PT% FT% 4 FG% 3PT% FT%	16-34 2-10 14-19 26-65 4-23 22-28	47.1% 20.0% 73.7% 40.0% 17.4% 78.6%

#### GAME 21 KENTUCKY 70, #19/20 TENNESSEE 55

NC	AA,				02/20/	Ker 21 Th	d Basik ntuck ompsor 21 Ten	cy at	Te	nne	esse	e le, Ten	ın.			Micial	ta: Ter	ry Ogi	iesby, Chu	Game Di Atten	me: 1:02 P5 tration: 1:5 lance: 4,19 Jason Bake
Centu	cky - 70	Re		-13 (7-7																	
			FG	3P	FT		bour		For		TP	AS	то	ST	Blo	CKS	4/-	Ш.		ng By P	
23	Name Isaiah Jackson F	Min 20:33	4-10	M-A 0-0	M-A 8-9	OR 2	5	7	4	5	16	0	2	1	2	1 1	10	1**	FG%	17-28	60.7%
	Olivier Sarr F	29:59	2-7	0-0	6-6	2	5	7	1	4	10	2	2	0	1	1	4	Ш	3P1%	5.5	100%
2	Devin Askew G		3-4	1-1	0-0	0	1	1	4	0	7	4	1	0	0	0	4		d FG%	6.29	20.7%
3		33:03	3-4	0-4	0-0	0	1	1	1	2	6	1	3	3	0	2	3	20	3PT%	1.5	20.7%
	Davin Mintz G		5-10	5-7	0-0	1	3	4	0	0	15	2	1	0	0	0	9		3P1%	12.15	20.0%
	Jacob Toppin	24:31	2-5	0-0	2-2	0	4	4	1	1	6	1	0	2	1	0	18	١.	A FG%	23.57	40.4%
	Keinn Brooks Jr	25:11	4-10	1-2	1-2	4		14	4	2	10	2	2	1	0	1	22	G	3PT%	7.14	50.0%
11	Dontaie Allen	01:56	0-0	0-0	0-0	0	1	1	0	0	0	0	0	0	0	0	5	Ш	FT%	17,20	85.0%
ear		01.50	00	0.0	0.0	2	2	4	•	٠	0	٠	0	Ü	•		0	_			ounds: 1. 0
Tota			23-57	7.14	17-20	11			15	14	70	12	11	7	4	5	15		Dead	Dall Neb	ounds: 1, 0
Ota	15		23'07	7-14	17:20	111	oc.	43	10	14	70			ical							
	ssee - 55			5-6 (8-6								10	cnn	icai	roui	5::14	UNE				
enne	1966 - 33	ne	FG.	3P	FT	De	hour	vle	For	le					Blo	cke			Shooti	na By P	holve
NO	Name	Min	M.A	M.A	M.A		DE 1			FD	TP	AS	то	ST	BS	BA	+/-		FG%	11-30	36.7%
	John Fulkerson F		1-7	0-0	2-3	1	6	7	2	4	4	0	0	0	0	0	-9	ш	3PT%	5.10	50.0%
	Yves Pons F	33:55	4-7	1-2	1-1	0	2		2	3	10	0	0	2	3	0	-11	Ш	FT%	3.4	75%
	Jaden Springer G		2-11	0-4	0-0	2	3		1	0	4	1	3	0	0	2	-9	~	d FG%	7,26	26 9%
	Victor Bailey Jr. G		5-10	4-8	4-6	0	3		1	3	18	2	2	1	0	0	-7	-	3PT%	1,12	8.3%
	Keon Johnson G		4-14	1-5	6-6	2	1		3	5	15	5	3	1	1	2	-6		FT%	10.12	83 3%
	Olivier Nkamhoua	10:16	1-1	0-0	0-0	0	2		2	0	2	0	0	0	1	0	-15		A FG%	18.56	32.1%
0	Dayonte Gaines	04:07	0-1	0-0	0-0	0	0		1	0	0	0	1	0	0	0	-7	٠.	3PT%	6.22	27.3%
25	Santiago Vescovi	30:10	1-5	0-3	0-0	0	5	5	2	0	2	4	1	0	0	0	-11	Ш	FT%	13-16	81.3%
Fear	1					2	2	4			0		0	_				_	Dead	Ball Reb	ounds: 2, 1
ota	s		18-56	6-22	13-16	7	24	31	14	15	55	12	10	4	5	4	-15				
_				_							100.00	Te	chn	ical	Foul	e-N	ONE				
	KEN	TEN	N						_												
Rino	est lead 21 (2 <sup>nd</sup> 1:53)				s from		KEN			Pe	eriod	by F									
				Turno	vers		15	18		L		15	st :	2nd	TO	Т					
	15(1 10.14)	6(2 <sup>nd</sup> 0	:28)	Paint	nd Cha		24 7	20		L	KEN	45	5	25	70	)					
			_			nce	14	5		H		+	-	_	_	4					
Time	s Tied 2 with Lead 35-25	03-0	_	Fast E Benci			16	4		т	ENN	30	0	25	55	5					

#### GAME 22 FLORIDA 71, KENTUCKY 67



23	Isaiah Jackson	F	16:05		0-0	3-4	3	2	5	4	2	11	1	2	1	3	0	8	3PT%	3-9	33.3%
30	Olivier Sarr		35:11		0-1	2-2	2	1	3	1	3	6	1	2	1	1	0	-3	FT%	16-17	94.1%
3	Brandon Boston Jr.	G	31:52	3-10	1-4	6-6	0	3	3	1	5	13	1	1	0	0	0	-2	2 <sup>nd</sup> FG%	9-27	33.3%
10	Davion Mintz	G	39:03	7-14	2-9	5-5	0	3	3	0	3	21	1	2	3	1	0	-7	3PT%	1-11	9.1%
13	Riley Welch	G	02:48	0-0	0-0	0-0	0	1	1	1	0	0	0	1	0	0	0	2	FT%	9-12	75%
2	Devin Askew		30:02		0-3	1-2	1	1	2	4	0	1	3	3	1	0	0	4	GM FG%	19-48	39.6%
12	Keion Brooks Jr.		20:36	1-5	0-1	2-2	2	2	4	2	1	4	0	3	0	1	0	-14	3PT%	4-20	20.0%
0	Jacob Toppin		20:46	2-6	1-2	6-8	1	2	3	1	4	11	0	1	0	0	0	-11	FT%	25-29	86.2%
11	Dontaie Allen		03:37	0-0	0-0	0-0	0	0	0	1	0	0	0	0	0	0	0	3	Dead	Ball Rebo	ounds: 3, 0
Tear	n						0	1	1			0		0							
Tota	ls			19-48	4-20	25-29	9	16	25	15	18	67	7	15	6	6	0	-4			
						•							T	echn	ical	Fou	ls::N	ONE			

	FLA	UKY	Points from	EI A	UKY				
Biggest lead	4 (nod to ne)	10 (1st 10:52)				Period	by P	eriod S	
			Turnovers	16	22		1st	2nd	TOT
Best Scoring Run	8(1 <sup>st</sup> 8:00)	11(1 <sup>st</sup> 15:22)	Paint	32	26	FLΔ	00	33	ř
Lead Changes		14	Second Chance	3	5	FLA	38	33	71
Times Tied		9	Fast Breaks	10	15	UKY	39	28	67
Time with Lead	13:51	22:08	Bench	9	16	UKI	35	20	67

#### GAME 23 OLE MISS 70, KENTUCKY 62

MC	'AA						Ke	entu	cky Pavilo	at C	Ne M	Miss								Game 0	ime: 8:05 turation: 2 andance:
•	•							2020-	21 Me	nts Ba	sket	lac					Off	icials:	Joe Lindsay,	Mike Nance	Jason Br
Centu	icky - 62		Re	cord: 8-						_	_	_	_	_	_						
	Name		Min	FG	3P M.A	FT		bou	nds	For	uls FD	TP	AS	то	ST	Blo		4/-	Sho	oting By I	Period 35.7
						M-A								-	_		BA	_			
23	Isaiah Jackso	n F	23:39	5-8	0-0	3-6	0	3	3	5	3	13	1	1	1	3	0	-1	3PT		28.6
30	Olivier Sarr Devin Askew	G	30:31	3-10 0-1	1-2	8-10	2	1	3		7	15	0	0	0		0	-10			
2			17:21		0-1	0-0				0		0	0	1	0	0	0	-19 -7	2 <sup>nd</sup> FG9		39.3
3	Brandon Bosts Davion Mintz	on Jr. G	31:49	1-9	1-6	0-0	0	1	1 2	1	0	10	3	2	1	0	0		3PT		23.1
			37:13	3-10		1-4	1	1		2			8		0	0	2	0	FT%		61.5
	Keion Brooks	Jr.	25:50	8-14	0-1	0-1	3	5	8	2	2	16	3	2	0	0	2	-5	GM FG9		37.5
0	Jacob Toppin		30:41	1-3	0-1	3-4	2	3	5	3	2	5	1	0	3	0	0	1	3PT		25.0
11	Dontaie Allen		02:56	0-1	0-1	0-0	0	0	0	0	0	0	0	0	0	0	0	1	FT%		60.0
Tear	n						2	3	5			0		0					De	ad Ball Rel	ounds:
Tota	is			21-56	5-20	15-25	10	18	28	15	19	62	16	7	5	4	4	ŝ			
Ne N	liss - 70		Re	cord: 14					- de		ote						ls::N				
	Name		Re	FG M-A	4-10 (9- 3P M-A	FT M-A		ebou pr	nds TOT	Fo	uls	TP	AS	то	ST		cks	4/-	Sho	oting By I	
		. F		FG	3P	FT						TP				Blo	ocks	+/- 13		12-26	46.2
NO.	Name	) F	Min	FG M-A	3P M-A	FT M-A	OR	DR	тот	PF	FD		AS	то	ST	Blo	cks BA		1 <sup>81</sup> FG9	12-26 % 3-6	46.2 50.0
<b>NO</b> .	Name Romello White	F	Min 30:58	FG M-A 4-6	3P M-A 0-0	FT M-A 3-3	on 2	DR 8	тот 10	4	FD 4	11	AS 0	то	ST	Blo BS	BA 0	13	1 <sup>st</sup> FG9 3PT	12-26 % 3-6 5-6	46.2 50.0 83.3
NO. 0 5 2	Name Romello White KJ Buffen	ler G	Min 30:58 24:31	FG M-A 4-6 5-8	3P M-A 0-0 0-0	FT M-A 3-3 6-8	on 2 4	8 6	10 10	4 5	FD 4	11 16	<b>AS</b> 0 2	TO 1 4	ST 0 1	Blo BS 0 0	BA 0	13	1 <sup>81</sup> FG9 3PT FT%	12-26 % 3-6 5-6 11-24	46.2 50.0 83.3 45.8
NO. 0 5 2 15	Name Romello White KJ Buffen Devontae Shu	ler G	Min 30:58 24:31 35:42	FG M-A 4-6 5-8 6-10	3P M-A 0-0 0-0 3-3	FT M-A 3-3 6-8 2-2	2 4 2	8 6	10 10 10 3	pr 4 5 1	#D 4 4 2	11 16 17	AS 0 2 7	TO 1 4 2	ST 0 1	Bic 85 0 0	BA 0 1 0	13 2 2	1 <sup>st</sup> FG9 3PT FT% 2 <sup>nd</sup> FG9	12-26 % 3-6 5-6 11-24 % 5-7	46.2 50.0 83.3 45.8 71.4
NO. 0 5 2 15	Name Romello White KJ Buffen Devontae Shu Luis Rodrigue: Jarkel Joiner	F iler G z G	Min 30:58 24:31 35:42 29:48	FG M-A 4-6 5-8 6-10 2-6	3P M-A 0-0 0-0 3-3 0-1	FT M-A 3-3 6-8 2-2 1-2	OR 2 4 2 1	8 6 1 7	10 10 3 8	4 5 1	#D 4 4 2 2	11 16 17 5	0 2 7	10 1 4 2 1	0 1 1	Bic 85 0 0 0	0 1 0 3	13 2 2 -3	1 <sup>81</sup> FG9 3PT FT% 2 <sup>nd</sup> FG9 3PT	12-26 % 3-6 5-6 11-24 % 5-7 11-13	46.2 50.0 83.3 45.8 71.4 84.6
NO. 0 5 2 15 24 21	Name Romello White KJ Buffen Devontae Shu Luis Rodrigue: Jarkel Joiner Robert Allen	ller G z G	Min 30:58 24:31 35:42 29:48 27:31	FG M-A 4-6 5-8 6-10 2-6 2-10	3P M-A 0-0 0-0 3-3 0-1 1-2	FT M-A 3-3 6-8 2-2 1-2 2-2	2 4 2 1	8 6 1 7 3	10 10 3 8 3	4 5 1 1 2	4 4 2 2 2 2	11 16 17 5 7	0 2 7 1 3	1 4 2 1 0	0 1 1 1	0 0 0 1	0 1 0 3	13 2 2 -3 5	1 <sup>81</sup> FG9 3PT FT% 2 <sup>nd</sup> FG9 3PT FT%	12-26 % 3-6 5-6 11-24 % 5-7 11-13 23-50	46.2 50.0 83.3 45.8 71.4 84.6 46.0
NO. 0 5 2 15 24 21	Name Romello White KJ Buffen Devontae Shu Luis Rodrigue: Jarkel Joiner Robert Allen	iler G z G G	Min 30:58 24:31 35:42 29:48 27:31 04:54	FG M-A 4-6 5-8 6-10 2-6 2-10 0-0	3P M-A 0-0 0-0 3-3 0-1 1-2 0-0	FT M-A 3-3 6-8 2-2 1-2 2-2 0-0	2 4 2 1 0	8 6 1 7 3	10 10 3 8 3	4 5 1 1 2 2	4 4 2 2 2 0 0 1	11 16 17 5 7 0 3	0 2 7 1 3 0	1 4 2 1 0 2	ST 0 1 1 1 0 0	Bic 85 0 0 0 1 0 0 1 2	0 1 0 3 0	13 2 2 -3 5 -2 13 3	1 <sup>81</sup> FG? 3PT FT% 2nd FG? 3PT FT% GM FG?	12-26 % 3-6 5-6 11-24 % 5-7 11-13 1 23-50 % 8-13	46.2 50.0 83.3 45.8 71.4 84.6 61.5
NO. 0 5 2 15 24 21	Name Romello White KJ Buffen Devontae Shu Luis Rodrigue: Jarkel Joiner Robert Allen Matthew Murri	ell	Min 30:58 24:31 35:42 29:48 27:31 04:54 21:32	FG M-A 4-6 5-8 6-10 2-6 2-10 0-0 1-5	3P M-A 0-0 0-0 3-3 0-1 1-2 0-0 1-2	FT M-A 3-3 6-8 2-2 1-2 2-2 0-0 0-0	2 4 2 1 0 0	8 6 1 7 3 0	10 10 3 8 3 0 2	5 1 1 2 2	4 4 2 2 2 0 0	11 16 17 5 7 0 3	0 2 7 1 3 0	TO 1 4 2 1 0 2 1	ST 0 1 1 1 1 0 0	Bic 85 0 0 0 1 0 0	0 1 0 3 0 0	13 2 2 -3 5 -2 13	1 <sup>a1</sup> FG9 3PT FT9, 2 <sup>nd</sup> FG9 3PT FT9, GM FG9 3PT FT9,	12-26 % 3-6 5-6 11-24 % 5-7 11-13 1-23-50 % 8-13	46.2 50.0 83.3 45.8 71.4 84.6 61.5 84.2
NO. 0 5 2 15 24 21 11 23 1 Tear	Name Romello White KJ Buffen Devontae Shu Luis Rodrigue: Jarkel Joiner Robert Allen Matthew Murn Sammy Hunte Austin Crowlen	ell	Min 30:58 24:31 35:42 29:48 27:31 04:54 21:32 19:37	FG M-A 4-6 5-8 6-10 2-6 2-10 0-0 1-5 3-5 0-0	3P M-A 0-0 0-0 3-3 0-1 1-2 0-0 1-2 3-5 0-0	FT M-A 3-3 6-8 2-2 1-2 2-2 0-0 0-0 2-2 0-0	OR 2 4 2 1 0 0 1 0 0 1	8 6 1 7 3 0 1 2 0	10 10 3 8 3 0 2 2 0	4 5 1 1 2 2 1 3 0	4 4 2 2 2 0 0 1	11 16 17 5 7 0 3 11 0	0 2 7 1 3 0 1 0 1	TO 1 4 2 1 0 2 1 2 1 3	ST 0 1 1 1 1 0 0 0 0 0	Bic 85 0 0 0 1 0 0 1 2 0	0 1 0 3 0 0 0 0	13 2 2 -3 5 -2 13 3 7	1 <sup>a1</sup> FG9 3PT FT9, 2 <sup>nd</sup> FG9 3PT FT9, GM FG9 3PT FT9,	12-26 3-6 5-6 11-24 5-7 11-13 1-23-50 8-13 1-6-19	46.2 50.0 83.3 45.8 71.4 84.6 61.5 84.2
NO. 0 5 2 15 24 21 11 23 1	Name Romello White KJ Buffen Devontae Shu Luis Rodrigue: Jarkel Joiner Robert Allen Matthew Murn Sammy Hunte Austin Crowlen	ell	Min 30:58 24:31 35:42 29:48 27:31 04:54 21:32 19:37	FG M-A 4-6 5-8 6-10 2-6 2-10 0-0 1-5 3-5 0-0	3P M-A 0-0 0-0 3-3 0-1 1-2 0-0 1-2 3-5 0-0	FT MA 3-3 6-8 2-2 1-2 2-2 0-0 0-0 2-2	OR 2 4 2 1 0 0 1 0 0 1	8 6 1 7 3 0 1 2 0	10 10 3 8 3 0 2 2	4 5 1 1 2 2 1 3 0	4 4 2 2 2 0 0 1	11 16 17 5 7 0 3 11 0	0 2 7 1 3 0 1 0	1 4 2 1 0 2 1 2	ST 0 1 1 1 0 0	Bic 85 0 0 0 1 0 0 1 2	0 1 0 3 0 0 0	13 2 2 -3 5 -2 13 3	1 <sup>a1</sup> FG9 3PT FT9, 2 <sup>nd</sup> FG9 3PT FT9, GM FG9 3PT FT9,	12-26 3-6 5-6 11-24 5-7 11-13 1-23-50 8-13 1-6-19	46.2 50.0 83.3 45.8 71.4 84.6 61.5 84.2
NO. 0 5 2 15 24 21 11 23 1 Tear	Name Romello White KJ Buffen Devontae Shu Luis Rodrigue: Jarkel Joiner Robert Allen Matthew Murn Sammy Hunte Austin Crowlen	ell	Min 30:58 24:31 35:42 29:48 27:31 04:54 21:32 19:37	FG M-A 4-6 5-8 6-10 2-6 2-10 0-0 1-5 3-5 0-0	3P M-A 0-0 0-0 3-3 0-1 1-2 0-0 1-2 3-5 0-0	FT M-A 3-3 6-8 2-2 1-2 2-2 0-0 0-0 2-2 0-0	OR 2 4 2 1 0 0 1 0 0 1	8 6 1 7 3 0 1 2 0	10 10 3 8 3 0 2 2 0	4 5 1 1 2 2 1 3 0	4 4 2 2 2 0 0 1	11 16 17 5 7 0 3 11 0	0 2 7 1 3 0 1 0 1 15	TO  1 4 2 1 0 2 1 2 1 3 17	ST 0 1 1 1 1 0 0 0 0 0 0	Bic 85 0 0 0 1 0 0 1 2 0	0 1 0 3 0 0 0 0	13 2 2 -3 5 -2 13 3 7	1 <sup>a1</sup> FG9 3PT FT9, 2 <sup>nd</sup> FG9 3PT FT9, GM FG9 3PT FT9,	12-26 3-6 5-6 11-24 5-7 11-13 1-23-50 8-13 1-6-19	46.2 50.0 83.3 45.8 71.4 84.6 61.5 84.2
NO. 0 5 2 15 24 21 11 23 1 Tear	Name Romello White KJ Buffen Devontae Shu Luis Rodrigu Jarkel Joiner Robert Allen Matthew Murn Sammy Hunte Austin Crowle Is	ell uK	Min 30:58 24:31 35:42 29:48 27:31 04:54 21:32 19:37 05:27	FG M-A 4-6 5-8 6-10 2-6 2-10 0-0 1-5 3-5 0-0	3P M-A 0-0 0-0 3-3 0-1 1-2 0-0 1-2 3-5 0-0	FT M-A 3-3 6-8 2-2 1-2 2-2 0-0 0-0 2-2 0-0	OR 2 4 2 1 0 0 1 0 0 1	8 6 1 7 3 0 1 2 0	10 10 10 3 8 3 0 2 2 0 4	5 1 1 2 2 1 3 0 19	#D 4 4 2 2 2 0 0 1 0	11 16 17 5 7 0 3 11 0 7	AS 0 2 7 1 3 0 1 0 1 Te	TO  1 4 2 1 0 2 1 2 1 3 17	ST 0 1 1 1 1 0 0 0 0 0 4 ical	Bic 85 0 0 0 1 0 1 2 0	0 1 0 3 0 0 0 0 0	13 2 2 -3 5 -2 13 3 7	1 <sup>a1</sup> FG9 3PT FT9, 2 <sup>nd</sup> FG9 3PT FT9, GM FG9 3PT FT9,	12-26 3-6 5-6 11-24 5-7 11-13 1-23-50 8-13 1-6-19	46.2 50.0 83.3 45.8 71.4 84.6 61.5 84.2
NO. 0 5 2 15 24 21 11 23 1 Tear	Name Romello White KJ Buffen Devontae Shu Luis Rodrigu Jarkel Joiner Robert Allen Matthew Murn Sammy Hunte Austin Crowle Is	ell uK	Min 30:58 24:31 35:42 29:48 27:31 04:54 21:32 19:37 05:27	FG M-A 4-6 5-8 6-10 2-6 2-10 0-0 1-5 3-5 0-0	3P M-A 0-0 0-0 3-3 0-1 1-2 0-0 1-2 3-5 0-0	FT MA 3-3 6-8 2-2 1-2 2-2 0-0 0-0 2-2 0-0 16-19	OR 2 4 2 1 0 0 1 0 0 1	8 6 1 7 3 0 1 2 0 3 3	10 10 10 3 8 3 0 2 2 0 4	4 5 1 1 2 2 1 3 0 19	#D 4 4 2 2 2 0 0 1 0	11 16 17 5 7 0 3 11 0 7	0 2 7 1 3 0 1 0 1 Te	1 4 2 1 0 2 1 2 1 3 17 echn	ST 0 1 1 1 1 0 0 0 0 0 0 0 0 0 0 0 0 0 0	8ic 85 0 0 0 0 1 0 0 1 2 0 0 Four	0 1 0 3 0 0 0 0 0 0	13 2 2 -3 5 -2 13 3 7	1 <sup>a1</sup> FG9 3PT FT9, 2 <sup>nd</sup> FG9 3PT FT9, GM FG9 3PT FT9,	12-26 3-6 5-6 11-24 5-7 11-13 1-23-50 8-13 1-6-19	46.2 50.0 83.3 45.8 71.4 84.6 61.5 84.2
NO. 0 5 2 15 24 21 11 23 1 Tear	Name Romello White KJ Buffen Devontae Shu Luis Rodrigu Jarkel Joiner Robert Allen Matthew Murn Sammy Hunte Austin Crowle Is	Filer G Z G G G G G G G G G G G G G G G G G	Min 30:58 24:31 35:42 29:48 27:31 04:54 21:32 19:37 05:27	FG M-A 4-6 5-8 6-10 2-6 2-10 0-0 1-5 3-5 0-0 23-50	3P M-A 0-0 0-0 3-3 0-1 1-2 0-0 1-2 3-5 0-0 8-13	FT MA 3-3 6-8 2-2 1-2 2-2 0-0 0-0 2-2 0-0 16-19	OR 2 4 2 1 0 0 1 0 0 1	8 6 1 7 3 0 1 2 0 3 31	10 10 10 3 8 3 0 2 2 0 4 42	4 5 1 1 2 2 1 3 0 19	4 4 4 2 2 2 2 0 0 1 0	11 16 17 5 7 0 3 11 0 70	AS 0 2 7 1 3 0 1 0 1 Te	1 4 2 1 0 2 1 2 1 3 17 echn	ST 0 1 1 1 1 1 0 0 0 0 0 ical d Si dd	8ic 85 0 0 0 1 1 0 0 1 2 0 Four	0 1 0 3 0 0 0 0 0 0	13 2 2 -3 5 -2 13 3 7	1 <sup>a1</sup> FG9 3PT FT9, 2 <sup>ad</sup> FG9 3PT FT9, GM FG9 3PT FT9,	12-26 3-6 5-6 11-24 5-7 11-13 1-23-50 8-13 1-6-19	46.2 50.0 83.3 45.8 71.4 84.6 61.5 84.2
NO. 0 5 2 15 24 21 11 23 1 Tear Tota	Name Romello White KJ Buffen Devontae Shu Luis Rodrigue: Jarkel Joiner Robert Allen Matthew Murn Sammy Hunte Austin Crowle n Is	Filer G Z G G G G G G G G G G G G G G G G G	Min 30:58 24:31 35:42 29:48 27:31 04:54 21:32 19:37 05:27	FG M-A 4-6 5-8 6-10 2-6 2-10 0-0 1-5 3-5 0-0 23-50 E 6-02) 2:57)	3P M-A 0-0 0-0 3-3 0-1 1-2 0-0 1-2 3-5 0-0 8-13 Points Turno Paint	FT MA 3-3 6-8 2-2 1-2 2-2 0-0 0-0 2-2 0-0 16-19	0R 2 4 2 1 0 0 1 0 1 1 1	8 6 1 7 3 0 1 2 0 3 31 UK	10 10 10 3 8 3 0 2 2 2 0 4 42	98 4 5 1 1 2 2 1 3 0 19 LE 7 4	4 4 4 2 2 2 2 0 0 1 0	11 16 17 5 7 0 3 11 0 7	0 2 7 1 3 0 1 0 1 Te	1 4 2 1 0 2 1 2 1 3 17 echn	ST 0 1 1 1 1 1 0 0 0 0 0 ical d Si dd	8ic 85 0 0 0 0 1 0 0 1 2 0 0 Four	0 1 0 3 0 0 0 0 0 0	13 2 2 -3 5 -2 13 3 7	1 <sup>a1</sup> FG9 3PT FT9, 2 <sup>ad</sup> FG9 3PT FT9, GM FG9 3PT FT9,	12-26 3-6 5-6 11-24 5-7 11-13 1-23-50 8-13 1-6-19	46.2 50.0 83.3 45.8 71.4 84.6 61.5 84.2
NO. 0 5 2 15 24 21 11 23 1 Tear Tota	Name Romello White KJ Buffen Devontae Shu Luis Rodrigue. Jarkel Joiner Robert Allen Matthew Murr Sammy Hunte Austin Crowle in Is Jest lead Scoring Run	F   F   F   F   F   F   F   F   F   F	Min 30:58 24:31 35:42 29:48 27:31 04:54 21:32 19:37 05:27	FG M-A 4-6 5-8 6-10 2-6 2-10 0-0 1-5 3-5 0-0 23-50 E 6:02)	3P MA 0-0 0-0 3-3 0-1 1-2 0-0 1-2 3-5 0-0 8-13 Points Turno Paint Secon	FT MA 3-3 6-8 2-2 1-2 2-2 0-0 0-0 2-2 0-0 16-19 s from	0R 2 4 2 1 0 0 1 0 1 1 1	8 6 1 7 3 0 1 2 0 3 31 UK	10 10 3 8 3 0 2 2 0 4 42	98 4 5 1 1 2 2 1 3 0 19 19 LE 7	4 4 4 2 2 2 0 0 1 1 0 Per	11 16 17 5 7 0 3 11 0 70	AS 0 2 7 1 3 0 1 0 1 Te	1 4 2 1 0 2 1 2 1 3 17 echn	ST 0 1 1 1 1 0 0 0 0 0 0 0 0 0 0 0 0 0 0	8ic 85 0 0 0 1 1 0 0 1 2 0 Four	0 1 0 3 0 0 0 0 0 0	13 2 2 -3 5 -2 13 3 7	1 <sup>a1</sup> FG9 3PT FT9, 2 <sup>ad</sup> FG9 3PT FT9, GM FG9 3PT FT9,	12-26 3-6 5-6 11-24 5-7 11-13 1-23-50 8-13 1-6-19	46.2 50.0 83.3 45.8 71.4 84.6 61.5 84.2

#### GAME 24 KENTUCKY 92, SOUTH CAROLINA 64

NK	CALL				14 (4-12	So	uth oat	Basio Car 6/21 F 0/20-2	olina Jupp A	at recu.	Ke	ntu					от	icials:	Don		Game Du Attend	ne: 12:00 Pl uration: 2:0 dance: 3,07 Owen Shor
sous	n Carolina - 04	_	ne	FG.	3P			OUID		Fou	. 1	_		_		Blo				Obsert	na By Pe	and and
	. Name		Min	M-A	M-A		ne:			FOU DE		TP	AS	то	ST	BIO	DKS DA	+/-	ш	et FG%		
10		F	25-50	3-5	0-2	0-0	n	2	2		2	6	1	0	0	2	C	-32	1	** FG% 3PT%	12-29	41.4%
	Kevshawn Bryant	F	30:02	6-12	1-3	3-7	0	5				16	2	2	0	0	0	-22	Ш	3P1%	4.6	66.7%
50		C	07:58	1-1	0-0	0-0		1	1		0	2	0	0	0	1	0	-8	ш	nd FG%	14.39	35.9%
		G	30:58	2-10	0-6	2-2		3	4		1	6	0	3	1	0	0	-31	2			
1	T.I Moss	G	28:14	1-11	1-4	1.2	0	2			2	4	4	4	2	0	2	-18	Ш	3PT%	2-12 6-11	16.7% 54.5%
15		G	13:23	4-4	0-0	0-0	1	1			2	8	0	1	0	0	0	-18	Н.			
12	Trae Hannibal		29-48	0.8	0-0	1-2	3	3			2	1	6	4	1	0	1	-15	G	M FG%	26-68	38.2%
4	Jalyn McCreary		13:59	6-9	0-1	2-2	1	2	3	2		14	1	0	0	0	1	-15	Ш	3P1%	10.17	58.8%
23	Seventh Woods		06:47	0.2	0-0	0-0		0	0		1	0	0	1	0	0	0	2	L			
23	Trey Anderson		06:47	2.2	0-0	1-1	1		2		1	5	0	0	1	0	0	3		Dead	Ball Rebo	ounds: 4, 0
14	Nathan Nelson		03:51	1-1	0-0	0-1	1	1			1	2	0	1	0	0	0	4				
13	Mike Green		03:51	0-2	0-0	0-0		0				0	0	1	0	0	1	0				
21	Ja'Von Renson		02:15	0-1	0-1	0-0		0			0	0	0	0	0	1	0	0				
Fear		_	02.15	0-1	0.1	0.0		3	6	U	۰	0	٥	0	U	_	U	٥				
							3				4			1	_	_	_					
Fota	als			26-68	2-17	10-17	12	24	36	16	17	64	14	18	5	4	5	-28				
																		ONE				
enti	ucky - 92		Re	cord: 9		-						_	_		_	-				00	D- D	and a d
				FG	3P	FT		bou		Fo		TP	AS	то	ST		cks	+/-	ı E		ng By Pı	
NO.	. Name	-	Min	FG M-A	3P M-A	M-A	OR	DR	тот	PF	FD				-	DS	DA	+/-	Į,	et FG%	13-33	39.4%
10.	. Name Jacob Toppin	F	Min 22:54	FG M-A	3P M-A 0-1	M-A 0-0	on 1	DR 1	тот	2	0	2	2	2	0	os 1	0	+/- 20	ļ	FG% 3PT%	13-33 5-14	39.4% 35.7%
NO. 0 23	Name Jacob Toppin Isaiah Jackson	F	Min 22:54 26:25	FG M-A 1-4 5-8	3P M-A 0-1 0-0	M-A 0-0 3-4	0R	DR 1 6	2 10	PF 2 2	0 3	2	2	2	0 2	1 1	0	20	ľ	FT%	13-33 5-14 5-6	39.4% 35.7% 83.3%
0 23 30	Name Jacob Toppin Isalah Jackson Olivier Sarr	F	Min 22:54 26:25 20:55	FG M-A 1-4 5-8 6-10	3P M-A 0-1 0-0 1-1	M-A 0-0 3-4 2-2	0R 1 4 3	DR 1 6 0	2 10 3	2 2 3	0 3 3	2 13 15	2 1 1	2 3 4	0 2 0	1 1 1	0 0 2	20 21	ľ	SPT% FT% and FG%	13-33 5-14 5-6 20-34	39.4% 35.7% 83.3% 58.8%
0 23 30 3	Name Jacob Toppin Isaiah Jackson Olivier Sarr Brandon Boston Jr.	F	Min 22:54 26:25 20:55 32:23	FG M-A 1-4 5-8 6-10 7-13	3P M-A 0-1 0-0 1-1 6-10	M-A 0-0 3-4 2-2 1-3	OR 1 4 3 0	1 6 0 4	2 10 3 4	2 2 3 0	0 3 3 4	2 13 15 21	2 1 1 3	2 3 4 2	0 2 0 1	1 1 1 0	0 0 2 0	20 21 27	ľ	3PT% FT% rd FG% 3PT%	13-33 5-14 5-6 20-34 8-13	39.4% 35.7% 83.3% 58.8% 61.5%
0 23 30 3 10	Name Jacob Toppin Isalah Jackson Olivier Sarr Brandon Boston Jr. Davion Mintz	F	Min 22:54 26:25 20:55 32:23 27:47	FG M-A 1-4 5-8 6-10 7-13 7-13	3P M-A 0-1 0-0 1-1 6-10 6-11	M-A 0-0 3-4 2-2 1-3 0-0	0R 1 4 3 0	DR 1 6 0 4 4	10 10 3 4 5	2 2 3 0 0	0 3 3 4 0	2 13 15 21 20	2 1 1 3 7	2 3 4 2 2	0 2 0 1 0	1 1 1 0 0	0 0 2 0 0	20 21 27 33	2	3PT% FT% nd FG% 3PT% FT%	13-33 5-14 5-6 20-34 8-13 8-12	39.4% 35.7% 83.3% 58.8% 61.5% 66.7%
0 23 30 3 10	Name Jacob Toppin Isalah Jackson Olivier Sarr Brandon Boston Jr. Davion Mintz Dontale Allen	F	Min 22:54 26:25 20:55 32:23 27:47 10:03	FG M-A 5-8 6-10 7-13 7-13 0-4	3P M-A 0-1 0-0 1-1 6-10 6-11 0-4	M-A 0-0 3-4 2-2 1-3 0-0 2-2	0R 1 4 3 0 1	DR 1 6 0 4 4 4 2	10 3 4 5	2 2 3 0 0	0 3 3 4 0	2 13 15 21 20 2	2 1 1 3 7	2 3 4 2 2 0	0 2 0 1 0 2	1 1 1 0 0	0 0 2 0 0 0 0 0	20 21 27 33 0	2	97% FT% FT% and FG% SPT% FT%	13-33 5-14 5-6 20-34 8-13 8-12 33-67	39.4% 35.7% 83.3% 58.8% 61.5% 68.7% 49.3%
0 23 30 3 10 11	Name Jacob Toppin Isalah Jackson Olivier Sarr Brandon Boston Jr. Davion Mintz Dontale Allen Keion Brooks Jr.	F	Min 22:54 26:25 20:55 32:23 27:47 10:03 13:42	FG M-A 1-4 5-8 6-10 7-13 7-13 0-4 3-6	3P M-A 0-1 0-0 1-1 6-10 6-11 0-4 0-0	M-A 0-0 3-4 2-2 1-3 0-0 2-2 1-1	0R 1 4 3 0 1 0 2	1 6 0 4 4 2 6	100 100 3 4 5 2 8	2 2 3 0 0 3	0 3 3 4 0 1	2 13 15 21 20 2 7	2 1 1 3 7 1	2 3 4 2 2 0 0	0 2 0 1 0 2	1 1 1 0 0 1	0 0 2 0 0 0	20 21 27 33 0 19	2	97% FT% FT% and FQ% 3PT% FT% SM FQ% 3PT%	13-33 5-14 5-6 20-34 8-13 8-12 33-67 13-27	39.4% 35.7% 83.3% 58.8% 61.5% 66.7% 49.3% 48.1%
0 23 30 3 10 11 12 2	Name Jacob Toppin Isalah Jackson Olivier Sarr Brandon Boston Jr. Davion Mintz Dontale Allen Keion Brooks Jr. Devin Askew	F	Min 22:54 26:25 20:55 32:23 27:47 10:03 13:42 18:47	FG M-A 1-4 5-8 6-10 7-13 7-13 0-4 3-6 1-3	3P M-A 0-1 0-0 1-1 6-10 6-11 0-4 0-0 0-0	M-A 0-0 3-4 2-2 1-3 0-0 2-2 1-1 4-4	0R 1 4 3 0 1 0 2	1 6 0 4 4 2 6 3	100 3 4 5 2 8 3	2230032	0 3 3 4 0 1 1	2 13 15 21 20 2 7 6	2 1 1 3 7 1 0 2	2 3 4 2 2 0 0 0	0 2 0 1 0 2 0	1 1 1 0 0 1 0	0 0 2 0 0 0 0 1	20 21 27 33 0 19	2	## FG% 3PT% FT% and FG% 3PT% FT% 3PT% FT%	13-33 5-14 5-6 20-34 8-13 8-12 33-67 13-27 13-18	39.4% 35.7% 83.3% 58.8% 61.5% 68.7% 49.3% 48.1% 72.2%
0 23 30 3 10 11 12 2 55	Name Jacob Toppin Isalah Jackson Olivier Sarr Brandon Boston Jr. Davion Mintz Dontaia Allen Kelon Brooks Jr. Devin Askew Lance Ware	F	Min 22:54 26:25 20:55 32:23 27:47 10:03 13:42 18:47 10:53	FG M-A 1-4 5-8 6-10 7-13 7-13 0-4 3-6 1-3 1-2	3P M-A 0-1 0-0 1-1 6-10 6-11 0-4 0-0 0-0	M-A 0-0 3-4 2-2 1-3 0-0 2-2 1-1 4-4 0-0	0R 1 4 3 0 1 0 2 0	1 6 0 4 4 2 6 3	TOT 2 10 3 4 5 2 8 3 3 3	2 2 3 0 0 0 3 2 3	0 3 3 4 0 1 1 2 1	2 13 15 21 20 2 7 6 2	2 1 1 3 7 1 0 2	2 3 4 2 2 0 0 1	0 2 0 1 0 2 0 0 0	1 1 1 0 0 1 0 1 0	0 0 2 0 0 0 0 1	20 21 27 33 0 19 11 -3	2	## FG% 3PT% FT% and FG% 3PT% FT% 3PT% FT%	13-33 5-14 5-6 20-34 8-13 8-12 33-67 13-27 13-18	39.4% 35.7% 83.3% 58.8% 61.5% 66.7% 49.3% 48.1%
0 23 30 3 10 11 12 2 55 21	Name Jacob Toppin Isaiah Jackson Olivier Sarr Brandon Boston Jr. Davion Mintz Dontale Allen Keion Brooks Jr. Devin Askew Lance Ware Cam'Ron Fletcher	F	Min 22:54 26:25 20:55 32:23 27:47 10:03 13:42 18:47 10:53 05:50	FG M-A 1-4 5-8 6-10 7-13 7-13 0-4 3-6 1-3 1-2 1-2	3P M-A 0-1 0-0 1-1 6-10 6-11 0-4 0-0 0-0 0-0	M-A 0-0 3-4 2-2 1-3 0-0 2-2 1-1 4-4 0-0 0-2	0R 1 4 3 0 1 0 2 0 1	DR 1 6 0 4 4 2 6 3 2 2	TOT 2 10 3 4 5 2 8 3 3 2	2 2 3 0 0 0 3 2 3 2	0 3 3 4 0 1 1 2 1 1	2 13 15 21 20 2 7 6 2 2	2 1 1 3 7 1 0 2 0	2 3 4 2 0 0 1 1	0 2 0 1 0 2 0 0 0	1 1 1 0 0 1 0 1 0	0 0 2 0 0 0 1 0 0	20 21 27 33 0 19 11 -3	2	## FG% 3PT% FT% and FG% 3PT% FT% 3PT% FT%	13-33 5-14 5-6 20-34 8-13 8-12 33-67 13-27 13-18	39.4% 35.7% 83.3% 58.8% 61.5% 68.7% 49.3% 48.1% 72.2%
0 23 30 3 10 11 12 2 55 21 20	Name Jacob Toppin Isalah Jackson Olivier Sarr Brandon Boston Jr. Davion Mintz Dontais Allen Kelon Brooks Jr. Devin Askew Lance Ware Cam Ron Fletcher Zan Payne	F	Min 22:54 26:25 20:55 32:23 27:47 10:03 13:42 18:47 10:53 05:50 03:32	FG M-A 1-4 5-8 6-10 7-13 7-13 0-4 3-6 1-3 1-2 1-2 1-2	3P M-A 0-1 0-0 1-1 6-10 6-11 0-4 0-0 0-0 0-0 0-0	M-A 0-0 3-4 2-2 1-3 0-0 2-2 1-1 4-4 0-0 0-2 0-0	0R 1 4 3 0 1 0 2 0 1 0 1	DR 1 6 0 4 4 2 6 3 2 2	TOT 2 10 3 4 5 2 8 3 3 2 2 2	2 2 3 0 0 0 3 2 3 2 0	0 3 3 4 0 1 1 2 1 1 0	2 13 15 21 20 2 7 6 2 2 2	2 1 1 3 7 1 0 2 0 0	2 3 4 2 0 0 1 1	0 2 0 1 0 2 0 0 0 0	1 1 1 0 0 1 0 1 0 0	0 0 0 2 0 0 0 1 0 0 0	20 21 27 33 0 19 11 -3 -1	2	## FG% 3PT% FT% and FG% 3PT% FT% 3PT% FT%	13-33 5-14 5-6 20-34 8-13 8-12 33-67 13-27 13-18	39.4% 35.7% 83.3% 58.8% 61.5% 68.7% 49.3% 48.1% 72.2%
0 23 30 3 10 11 12 2 55 21 20 13	Name Jacob Toppin Jacob Toppin Isalah Jackson Olivier Sarr Brandon Boston Jr. Davion Mintz Dontale Allen Keion Brooks Jr. Devin Askew Lance Ware Cam' Ron Fletcher Zan Payne Riley Wolch	F	Min 22:54 26:25 20:55 32:23 27:47 10:03 13:42 18:47 10:53 05:50 03:32 02:56	FG M-A 1-4 5-8 6-10 7-13 7-13 0-4 3-6 1-3 1-2 1-2 1-2 0-0	3P M-A 0-1 0-0 1-1 6-10 6-11 0-4 0-0 0-0 0-0 0-0 0-0	M-A 0-0 3-4 2-2 1-3 0-0 2-2 1-1 4-4 0-0 0-2 0-0	0R 1 4 3 0 1 0 2 0 1 0 1 0 1	DR 1 6 0 4 4 2 6 3 2 2 1 0	TOT 2 10 3 4 5 2 8 3 3 2 2 0	2 2 3 0 0 0 3 2 3 2 0 0	0 3 3 4 0 1 1 2 1 1 0 0	2 13 15 21 20 2 7 6 2 2 2 2	2 1 3 7 1 0 2 0 0	2 3 4 2 2 0 0 1 1 0 0	0 2 0 1 0 2 0 0 0 0 0	1 1 1 0 0 1 0 0 0 0 0 0 0 0	0 0 0 2 0 0 0 1 0 0 0 1 0	20 21 27 33 0 19 11 -3 -1 -3	2	## FG% 3PT% FT% and FG% 3PT% FT% 3PT% FT%	13-33 5-14 5-6 20-34 8-13 8-12 33-67 13-27 13-18	39.4% 35.7% 83.3% 58.8% 61.5% 68.7% 49.3% 48.1% 72.2%
NO. 0 23 30 3 10 11 12 2 55 21 20 13 14	Name Jacob Toppin Jacob Toppin Isalah Jackson Olivier Sarr Brandson Boston Jr. Davion Mintz Dontale Allen Keion Brooks Jr. Devin Askew Lance Ware Cam'Ron Fletcher Zan Payne Rieg Welich Brennan Canada	F	Min 22:54 26:25 20:55 32:23 27:47 10:03 13:42 18:47 10:53 05:50 03:32 02:56 02:15	FG M-A 1-4 5-8 6-10 7-13 7-13 0-4 3-6 1-3 1-2 1-2 1-2 0-0 0-0	3P M-A 0-1 0-0 1-1 6-10 6-11 0-4 0-0 0-0 0-0 0-0 0-0 0-0	M-A 0-0 3-4 2-2 1-3 0-0 2-2 1-1 4-4 0-0 0-2 0-0 0-0	OR 1 4 3 0 1 0 2 0 1 0 0 0 0	DR 1 6 0 4 4 2 6 3 2 2 1 0	101 2 10 3 4 5 2 8 3 3 2 2 0 0	2 2 3 0 0 0 3 2 3 2 0 0 0	0 3 3 4 0 1 1 2 1 1 0 0 0	2 13 15 21 20 2 7 6 2 2 2 0 0	2 1 1 3 7 1 0 2 0 0 0	2 3 4 2 2 0 0 0 1 1 0 0 2	0 2 0 1 0 2 0 0 0 0 0 1 1	1 1 1 0 0 1 0 1 0 0 0 0 0 0 0	BA 0 0 0 2 0 0 0 0 1 0 0 0 1 0 0 0 0	20 21 27 33 0 19 11 -3 -1 -2 0	2	## FG% 3PT% FT% and FG% 3PT% FT% 3PT% FT%	13-33 5-14 5-6 20-34 8-13 8-12 33-67 13-27 13-18	39.4% 35.7% 83.3% 58.8% 61.5% 68.7% 49.3% 48.1% 72.2%
NO. 0 23 30 3 10 11 12 2 55 21 20 13 14 25	Name Jacob Toppin Isalah Jackson Olivier Sarr Brandon Boston Jr. Davion Mintz Dontals Allen Kelon Brooks Jr. Davin Askew Lance Ware Cam'Ron Fletcher Zan Payne Riley Weich Brennan Canada Karaem Watkins	F	Min 22:54 26:25 20:55 32:23 27:47 10:03 13:42 18:47 10:53 05:50 03:32 02:56	FG M-A 1-4 5-8 6-10 7-13 7-13 0-4 3-6 1-3 1-2 1-2 1-2 0-0	3P M-A 0-1 0-0 1-1 6-10 6-11 0-4 0-0 0-0 0-0 0-0 0-0	M-A 0-0 3-4 2-2 1-3 0-0 2-2 1-1 4-4 0-0 0-2 0-0	0R 1 4 3 0 1 0 2 0 1 0 0 0 0	1 6 0 4 4 2 6 3 2 2 1 0 0	2 10 3 4 5 2 8 3 3 2 2 0 0	2 2 3 0 0 0 3 2 3 2 0 0	0 3 3 4 0 1 1 2 1 1 0 0	2 13 15 21 20 2 7 6 2 2 2 0 0	2 1 3 7 1 0 2 0 0	2 3 4 2 2 0 0 0 1 1 0 0 2 0	0 2 0 1 0 2 0 0 0 0 0	1 1 1 0 0 1 0 0 0 0 0 0 0 0	0 0 0 2 0 0 0 1 0 0 0 1 0	20 21 27 33 0 19 11 -3 -1 -3	2	## FG% 3PT% FT% and FG% 3PT% FT% 3PT% FT%	13-33 5-14 5-6 20-34 8-13 8-12 33-67 13-27 13-18	39.4% 35.7% 83.3% 58.8% 61.5% 68.7% 49.3% 48.1% 72.2%
NO. 0 23 30 3 10 11 12 2 55 21 20 13 14 25	Name Jacob Toppin Isalah Jackson Olivier Sarr Brandson Boston Jr. Davion Mintz Dontals Allen Keion Brooks Jr. Devin Askew Lance Ware Cam Ron Fletcher Zan Payre Bley Welch Brennan Canada Kareem Walkins m	F	Min 22:54 26:25 20:55 32:23 27:47 10:03 13:42 18:47 10:53 05:50 03:32 02:56 02:15	FG M-A 1-4 5-8 6-10 7-13 7-13 0-4 3-6 1-3 1-2 1-2 1-2 0-0 0-0	3P M-A 0-1 0-0 1-1 6-10 6-11 0-4 0-0 0-0 0-0 0-0 0-0 0-0 0-0	M-A 0-0 3-4 2-2 1-3 0-0 2-2 1-1 4-4 0-0 0-2 0-0 0-0 0-0	0R 1 4 3 0 1 0 2 0 1 0 0 0 0 0 0	DR 1 6 0 4 4 2 6 3 2 2 1 0 0 0	100 2 100 3 4 5 2 8 3 3 2 2 0 0 0 0	2 2 3 0 0 0 3 2 3 2 0 0 0	0 3 3 4 0 1 1 2 1 1 0 0 0 0	2 13 15 21 20 2 7 6 2 2 2 0 0 0	2 1 1 3 7 1 0 2 0 0 0	2 3 4 2 2 0 0 0 1 1 0 0 0	0 2 0 1 0 2 0 0 0 0 0 0 1 1	1 1 1 0 0 1 0 1 0 0 0 0 0 0 0 0 0 0 0 0	BA 0 0 0 2 0 0 0 0 1 0 0 0 0 0 0 0 0 0 0 0	20 21 27 33 0 19 11 -3 -1 -3 -2 0	2	## FG% 3PT% FT% and FG% 3PT% FT% 3PT% FT%	13-33 5-14 5-6 20-34 8-13 8-12 33-67 13-27 13-18	39.4% 35.7% 83.3% 58.8% 61.5% 68.7% 49.3% 48.1% 72.2%
NO. 0 23 30 3 10 11 12 2 55 21 20 13 14 25	Name Jacob Toppin Isalah Jackson Olivier Sarr Brandson Boston Jr. Davion Mintz Dontals Allen Keion Brooks Jr. Devin Askew Lance Ware Cam Ron Fletcher Zan Payre Bley Welch Brennan Canada Kareem Walkins m	F	Min 22:54 26:25 20:55 32:23 27:47 10:03 13:42 18:47 10:53 05:50 03:32 02:56 02:15	FG M-A 1-4 5-8 6-10 7-13 7-13 0-4 3-6 1-3 1-2 1-2 1-2 0-0 0-0	3P M-A 0-1 0-0 1-1 6-10 6-11 0-4 0-0 0-0 0-0 0-0 0-0 0-0	M-A 0-0 3-4 2-2 1-3 0-0 2-2 1-1 4-4 0-0 0-2 0-0 0-0	0R 1 4 3 0 1 0 2 0 1 0 0 0 0	DR 1 6 0 4 4 2 6 3 2 2 1 0 0 0	2 10 3 4 5 2 8 3 3 2 2 0 0	2 2 3 0 0 0 3 2 3 2 0 0 0	0 3 3 4 0 1 1 2 1 1 0 0 0	2 13 15 21 20 2 7 6 2 2 2 0 0	2 1 1 3 7 1 0 2 0 0 0 0 0 0	2 3 4 2 2 0 0 0 1 1 0 0 2 0 0	0 2 0 1 0 2 0 0 0 0 0 1 1 0 7	1 1 1 0 0 1 1 0 0 0 0 0 0 0 0 5 5	BA 0 0 2 0 0 0 0 1 0 0 0 0 1 0 0 0 0 0 1 0	20 21 27 33 0 19 11 -3 -1 -3 -2 0 -2	2	## FG% 3PT% FT% and FG% 3PT% FT% 3PT% FT%	13-33 5-14 5-6 20-34 8-13 8-12 33-67 13-27 13-18	39.4% 35.7% 83.3% 58.8% 61.5% 68.7% 49.3% 48.1% 72.2%
NO. 0 23 30 3 10 11 12 2 55 21 20 13 14 25	Name Jacob Toppin Isalah Jackson Olivier Sarr Brandson Boston Jr. Davion Mintz Dontals Allen Keion Brooks Jr. Devin Askew Lance Ware Cam Ron Fletcher Zan Payre Bley Welch Brennan Canada Kareem Walkins m	F	Min 22:54 26:25 20:55 32:23 27:47 10:03 13:42 18:47 10:53 05:50 03:32 02:56 02:15	FG B-A 1-4 5-8 6-10 7-13 7-13 0-4 3-6 1-3 1-2 1-2 1-2 0-0 0-0 0-0 33-67	3P M-A 0-1 0-0 1-1 6-10 6-11 0-4 0-0 0-0 0-0 0-0 0-0 0-0 0-0 0-0	M-A 0-0 3-4 2-2 1-3 0-0 2-2 1-1 4-4 0-0 0-2 0-0 0-0 0-0 13-18	0R 1 4 3 0 1 0 2 0 1 0 0 0 0 0 13	DR 1 6 0 4 4 2 6 3 2 2 1 0 0 0 2 2 2 3 3	TOT 2 10 3 4 5 2 8 3 3 2 2 0 0 0 2 46	2 2 3 0 0 0 3 2 3 2 0 0 0 0 0 17	0 3 3 4 0 1 1 2 1 1 0 0 0 0 16	2 13 15 21 20 2 7 6 2 2 2 0 0 0	2 1 1 3 7 1 0 2 0 0 0 0 0	2 3 4 2 2 0 0 0 1 1 0 0 2 0 0 0 1 1 7 7 7 7 7 7 7	0 2 0 1 0 0 0 0 0 1 1 0 0 0 0 0 0 0 0 0	85 1 1 1 0 0 1 0 0 0 0 0 0 0 0 0 0 0 0 0	0 0 0 0 0 0 0 0 0 0 0 0 0 0 0 0 0 0 0	20 21 27 33 0 19 11 -3 -1 -3 -2 0	2	## FG% 3PT% FT% and FG% 3PT% FT% 3PT% FT%	13-33 5-14 5-6 20-34 8-13 8-12 33-67 13-27 13-18	39.4% 35.7% 83.3% 58.8% 61.5% 68.7% 49.3% 48.1% 72.2%
NO. 0 23 30 3 10 11 12 2 55 21 20 13 14 25 Teal	Name Jacob Toppin	FFGG	Min 22:54 26:25 20:55 32:23 13:42 18:47 10:53 05:50 03:32 02:56 02:15 01:38	FG M-A  1-4  5-8  6-10  7-13  7-13  0-4  1-2  1-2  0-0  0-0  33-67	3P M-A 0-1 0-0 1-1 6-10 6-11 0-4 0-0 0-0 0-0 0-0 0-0 0-0 0-0 0-0	M-A 0-0 3-4 2-2 1-3 0-0 2-2 1-1 4-4 0-0 0-2 0-0 0-0 0-0 13-18	0R 1 4 3 0 1 0 2 0 1 0 0 0 0 0 13	DR 1 6 0 4 4 2 6 3 2 2 2 1 0 0 0 2 3 3 3 3 3 1 0 0 0 0 0 0 0 0 0 0 0 0 0 0	100 3 4 5 2 8 3 3 2 2 0 0 0 0 2 46	PF 2 2 3 0 0 0 3 2 3 2 0 0 0 0 17	0 3 3 4 0 1 1 2 1 1 0 0 0 0 16	2 13 15 21 20 2 7 6 2 2 2 0 0 0	2 1 1 3 7 1 0 2 0 0 0 0 0	2 3 4 2 2 0 0 0 1 1 0 0 2 0 0 0 1 1 7 7 7 7 7 7 7	0 2 0 1 0 0 0 0 0 1 1 0 0 0 0 0 0 0 0 0	1 1 1 0 0 1 1 0 0 0 0 0 0 0 0 5 5	0 0 0 0 0 0 0 0 0 0 0 0 0 0 0 0 0 0 0	20 21 27 33 0 19 11 -3 -1 -3 -2 0 -2	2	## FG% 3PT% FT% and FG% 3PT% FT% 3PT% FT%	13-33 5-14 5-6 20-34 8-13 8-12 33-67 13-27 13-18	39.4% 35.7% 83.3% 58.8% 61.5% 68.7% 49.3% 48.1% 72.2%
NO. 0 23 30 3 10 11 12 2 55 21 20 13 14 25 Test	Name Jacob Toppin Isalah Jackson Olivier Sar. Brandon Boston Jr. Davion Mintz Dorata Alten Dorata Alten Dorata Alten Lance Ware Cam'Ron Fletcher Zan Payne Riey Weich Bernnan Carada Kureem Walkins m Isalah	F F G G	Min 22:54 26:25 20:55 20:55 20:55 10:03 13:42 18:47 10:53 05:50 02:56 02:15 01:38	FG M-A 1-4 5-8 6-10 7-13 3-6 1-3 1-2 1-2 1-2 1-2 3-6 0-0 0-0 33-67 7 (	3P M-A 0-1 0-0 1-1 1-1 0-0 0-0 0-0 0-0 0-0 0-0	M-A 0-0 3-4 2-2 1-3 0-0 2-2 1-1 4-4 0-0 0-2 0-0 0-0 0-0 13-18	0R 1 4 3 0 1 0 2 0 1 0 0 0 0 0 13	DR 1 6 0 4 4 2 6 3 2 2 1 0 0 0 2 2 1 0 0 0 0 0 0 0 0 0 0 0	100 100 3 4 5 2 8 3 3 2 2 0 0 0 2 46	PF 2 2 3 0 0 0 3 2 3 2 0 0 0 0 17	0 3 3 4 0 1 1 2 1 1 0 0 0 0 16	2 13 15 21 20 2 7 6 2 2 2 0 0 0	2 1 1 3 7 1 0 2 0 0 0 0 0	2 3 4 2 2 0 0 0 1 1 0 0 2 0 0 0 1 1 7 7 7 7 7 7 7	0 2 0 1 0 2 0 0 0 0 0 0 1 1 0 0 0 0 0 0	85 1 1 1 0 0 1 0 0 0 0 0 0 0 0 0 0 0 0 0	0 0 0 0 0 0 1 0 0 0 0 0 4 4 s::N	20 21 27 33 0 19 11 -3 -1 -3 -2 0 -2	2	## FG% 3PT% FT% and FG% 3PT% FT% 3PT% FT%	13-33 5-14 5-6 20-34 8-13 8-12 33-67 13-27 13-18	39.4% 35.7% 83.3% 58.8% 61.5% 68.7% 49.3% 48.1% 72.2%
NO. 0 23 30 3 10 11 12 2 55 21 20 13 14 25 Feat	Name Jacob Toppin	F F G G	Min 22:54 26:25 20:55 32:23 13:42 18:47 10:53 05:50 03:32 02:56 02:15 01:38	FG M-A 1-4 5-8 6-10 7-13 3-6 1-3 1-2 1-2 1-2 1-2 3-6 0-0 0-0 33-67 7 (	3P M-A 0-1 0-0 1-1 6-10 6-11 0-4 0-0 0-0 0-0 0-0 0-0 0-0 0-0 0-0	M-A 0-0 3-4 2-2 1-3 0-0 2-2 1-1 4-4 0-0 0-2 0-0 0-0 0-0 13-18	0R 1 4 3 0 1 0 2 0 1 0 0 0 0 0 13	DR 1 6 0 4 4 2 6 3 2 2 2 1 0 0 0 2 3 3 3 3 3 1 0 0 0 0 0 0 0 0 0 0 0 0 0 0	100 3 4 5 2 8 3 3 2 2 0 0 0 0 2 46	PF 2 2 3 0 0 0 3 2 3 2 0 0 0 0 17	0 3 3 4 0 1 1 2 1 1 0 0 0 0 0 16	2 13 15 21 20 2 7 6 2 2 2 2 0 0 0 92	2 1 1 3 7 1 0 2 0 0 0 0 0 0 0 To	2 3 4 2 2 0 0 0 1 1 1 0 0 2 0 0 0 1 7 1 7 1 7 1 7	0 2 0 1 0 2 0 0 0 0 0 1 1 0 0 7 ical d Sc	1 1 1 0 0 0 1 1 0 0 0 0 0 0 0 0 TOT	0 0 0 0 0 0 1 0 0 0 0 0 4 4 s::N	20 21 27 33 0 19 11 -3 -1 -3 -2 0 -2	2	## FG% 3PT% FT% and FG% 3PT% FT% 3PT% FT%	13-33 5-14 5-6 20-34 8-13 8-12 33-67 13-27 13-18	39.4% 35.7% 83.3% 58.8% 61.5% 68.7% 49.3% 48.1% 72.2%
0 23 30 3 10 11 12 2 55 21 20 13 14 25 Fear Fotz	Name Jacob Toppin Isalah Jackson Olivier Sar. Brandon Boston Jr. Davion Mintz Dorata Alten Dorata Alten Dorata Alten Lance Ware Cam'Ron Fletcher Zan Payne Riey Weich Bernnan Carada Kureem Walkins m Isalah	F F G G	Min 22:54 26:25 20:55 20:55 20:55 10:03 13:42 18:47 10:53 05:50 02:56 02:15 01:38	FG M-A 1-4 5-8 6-10 7-13 3-6 1-3 1-2 1-2 1-2 1-2 3-6 0-0 0-0 33-67 7 (	3P M-A 0-1 1-1 6-10 6-11 0-4 0-0 0-0 0-0 0-0 0-0 0-0 13-27 Points	M-A 0-0 3-4 2-2 1-3 0-0 2-2 1-1 4-4 0-0 0-2 0-0 0-0 0-0 13-18	0R 1 4 3 0 1 0 2 0 1 0 0 0 0 0 13	DR 1 6 0 4 4 2 6 3 2 2 1 0 0 0 2 2 1 0 0 0 0 0 0 0 0 0 0 0	100 100 3 4 5 2 8 3 3 2 2 0 0 0 2 46	PF 2 2 3 0 0 0 3 2 3 2 0 0 0 0 17	0 3 3 4 0 1 1 2 1 1 0 0 0 0 16	2 13 15 21 20 2 7 6 2 2 2 2 0 0 0 92	2 1 1 3 7 1 0 0 0 0 0 0 0 0 0	2 3 4 2 2 0 0 0 1 1 0 0 2 0 0 0 1 7 7 1 7 1 7	0 2 0 1 0 2 0 0 0 0 0 1 1 0 0 7 ical d Sc	1 1 1 0 0 0 1 0 0 0 0 0 0 Foul	0 0 0 0 0 0 1 0 0 0 0 0 4 4 s::N	20 21 27 33 0 19 11 -3 -1 -3 -2 0 -2	2	## FG% 3PT% FT% and FG% 3PT% FT% 3PT% FT%	13-33 5-14 5-6 20-34 8-13 8-12 33-67 13-27 13-18	39.4% 35.7% 83.3% 58.8% 61.5% 68.7% 49.3% 48.1% 72.2%
0 23 30 3 10 11 12 2 55 21 20 13 14 25 Tota	Name Jacob Toppin Jacob Toppin Jacob Toppin Jacob Toppin Jacob Toppin Jacob Marcaton Mr. Davin Marcaton Mr. Davin Marcaton Mr. Davin Alexew Lanco Ware Lanco Ware Lanco Ware Lanco Ware Reference Marchae Lanco Ware Lanco W	F F G G G	Min 22:54 26:25 20:55 20:55 20:55 10:03 13:42 18:47 10:53 05:50 02:56 02:15 01:38	FG M-A 1-4 5-8 6-10 7-13 3-6 1-3 1-2 1-2 1-2 1-2 3-6 0-0 0-0 33-67 7 (	3P M-A 0-1 1-1 6-10 6-11 0-4 0-0 0-0 0-0 0-0 0-0 0-0 13-27 Points	MA 0-0 3-4 2-2 1-3 0-0 2-2 1-1 4-4 0-0 0-0 0-0 0-0 13-18 from	0R 1 4 3 0 1 0 2 0 1 0 0 0 0 0 13	0R 1 6 0 4 4 4 2 6 3 2 2 2 1 0 0 0 0 0 0 0 0 0 0 0 0 0 0 0 0	TOT 2 10 3 4 5 5 2 8 3 3 2 2 2 0 0 0 2 46 UK	PF 2 2 3 0 0 0 3 2 3 2 0 0 0 0 17	0 3 3 4 0 1 1 2 1 1 0 0 0 0 0 16	2 13 15 21 20 2 7 6 2 2 2 0 0 0 0 92	2 1 1 3 7 1 0 2 0 0 0 0 0 0 0 To	2 3 4 2 2 0 0 0 1 1 1 0 0 2 0 0 0 1 7 1 7 1 7 1 7	0 2 0 1 0 2 0 0 0 0 0 0 1 1 0 0 0 0 0 0	1 1 1 0 0 0 1 1 0 0 0 0 0 0 0 0 TOT	0 0 0 0 0 0 1 0 0 0 0 0 4 4 s::N	20 21 27 33 0 19 11 -3 -1 -3 -2 0 -2	2	## FG% 3PT% FT% and FG% 3PT% FT% 3PT% FT%	13-33 5-14 5-6 20-34 8-13 8-12 33-67 13-27 13-18	39.4% 35.7% 83.3% 58.8% 61.5% 68.7% 49.3% 48.1% 72.2%

GAME 25
MISSISSIPPI STATE 74. KENTUCKY 73

									tebal				inal ucky								aration: 1:
NC													Tenn							Atten	dance: 1,7
W	44								stone ris Bar												
_																	Offici	als: Jo	e Lindsey, Patri	ck Evans,	Chuck Jo
Wissis	ssippi State - 74		Re	cord: 15	5-13																
				FG	3P	FT	Re	bour	nds	Fot	ıls	TP	AS	то	ST	Blo	ocks		Shoot	ing By P	eriod
NO.	Name		Min	M-A	M-A	M-A	on	DR	TOT	PF	FD	IP	AS	10	51	85	BA	+/-	1 <sup>st</sup> FG%	19-33	57.69
20	Derek Fountai	n F	26:23	2-4	1-2	0-0	2	2	4	3	0	5	0	3	1	0	0	-4	3PT%	1.7	14.39
24	Abdul Ado	F	33:04	6-8	0-0	0-0	4	5	9	3	3	12	0	0	1	1	0	9	FT%	5-7	71.4
35	Tolu Smith	F	30:44	5-13	0-0	3-4	3	8	11	1	7	13	1	1	0	0	1	6	2nd FG%	11-28	39.3
1	Iverson Molina	ar G	30:01	8-10	2-4	3-3	0	1	1	2	3	21	2	1	0	0	0	2	3PT%	4-10	40.09
3	D.J. Stewart J	r. G	36:49	4-15	1-5	0-0	0	7	7	1	1	9	10	4	1	0	0	7	FT%	44	100
2	Javian Davis		07:09	2-2	0-0	0-0	2	0	2	3	1	4	0	2	0	0	0	-8	GM FG%	30-61	49.2
32	Quinten Post		09:03	1-5	1-4	2-2	0	3	3	3	1	5	0	1	0	1	1	-5	3PT%	5.17	29.4
5	Deivon Smith		23:29	1-3	0-2	1-2	0	2	2	1	1	3	3	1	0	1	0	4	FT%	9-11	81.8
4	Cameron Mat	thews	03:18	1-1	0-0	0-0	1	1	2	0	0	2	0	0	0	0	0	-6	Dear	Ball Reb	nunds: 0
Tean	n						1	4	5			0		0							
				30-61	5-17	9-11	13	33	46	17	17	74	16	13	3	3	2	1			
Tota													2	2	>		_				
Tota	is											Tec	hnic	al F	ouls	:Sm	ith 15	0:31			
	is icky - 73		Re	cord: 9-								Tec	hnic	al F	ouls	_		0:31			
Kentu	icky - 73			FG	3P	FT		ebou			uls	Tec	AS	TO		Blo	icks	4/-		ing By P	
Kentu NO.	ocky - 73 Name		Min	FG M-A	3P M-A	M-A	01	t DR	тот	PF	FD	TP	AS	то	ST	Blo	cks BA	4/-	1st FG%	11-34	32.45
NO.	ncky - 73 Name Jacob Toppin		Min 07:21	FG M-A 0-1	3P M-A 0-0	M-A 0-0	1	DR 1	тот	pr 1	FD 1	TP 0	AS 1	<b>TO</b>	ST 0	Blo es	cks BA	+/- -9	1st FG% 3PT%	11-34 4-14	32.4° 28.6°
NO.	Name Jacob Toppin Isaiah Jackso		Min 07:21 19:03	FG M-A 0-1 3-6	3P M-A 0-0 0-0	M-A 0-0 1-2	1 0	1 3	2 3	1 5	1 2	<b>TP</b> 0 7	AS 1 0	TO 1 1	ST 0 1	Blo BS 0 2	BA 1 0	+/- -9 12	1st FG% 3PT% FT%	11-34 4-14 4-10	32.4° 28.6° 40°
NO. 0 23 30	Name Jacob Toppin Isaiah Jacksor Olivier Sarr	n F	Min 07:21 19:03 23:22	FG M-A 0-1 3-6 5-12	3P M-A 0-0 0-0 1-4	M-A 0-0 1-2 3-3	01 0 3	1 3 2	2 3 5	1 5 4	1 2 3	TP 0 7 14	1 0 1	TO 1 1 0	ST 0 1 0	Blo es 0 2 0	BA 1 0	+/- -9 12 13	1st FG% 3PT% FT% 2 <sup>nd</sup> FG%	11-34 4-14	32.4° 28.6° 40° 51.7°
NO. 0 23 30 3	Name Jacob Toppin Isaiah Jackso Olivier Sarr Brandon Bosto	n F F on Jr. G	Min 07:21 19:03 23:22 22:37	FG M-A 0-1 3-6 5-12 0-4	3P M-A 0-0 0-0 1-4 0-1	M-A 0-0 1-2 3-3 0-0	1 0 3 0	1 3 2 3	2 3 5	1 5 4 0	1 2 3	TP 0 7 14 0	1 0 1 3	TO 1 1 0 0	0 1 0	Blo 85 0 2 0	0 0 0	+/- -9 12 13	1st FG% 3PT% FT% 2 <sup>nd</sup> FG% 3PT%	11-34 4-14 4-10 15-29 7-14	32.4° 28.6° 40° 51.7° 50.0°
NO. 0 23 30 3	Name Jacob Toppin Isaiah Jackso Olivier Sarr Brandon Bosto Davion Mintz	n F F on Jr. G	Min 07:21 19:03 23:22 22:37 32:50	FG M-A 0-1 3-6 5-12 0-4 6-10	3P M-A 0-0 0-0 1-4 0-1 4-7	M-A 0-0 1-2 3-3 0-0 0-1	1 0 3 0	1 3 2 3 2	2 3 5 3 2	1 5 4 0 1	1 2 3 3	TP 0 7 14 0 16	1 0 1 3 8	1 1 0 0	0 1 0 0	Blo 85 0 2 0 0	0 0 0	+/- -9 12 13 1 -6	1st FG% 3PT% FT% 2 <sup>nd</sup> FG%	11-34 4-14 4-10 15-29	32.4° 28.6° 40° 51.7° 50.0°
NO. 0 23 30 3 10 2	Name Jacob Toppin Isaiah Jackso Olivier Sarr Brandon Bosto Davion Mintz Devin Askew	n F F on Jr. G	Min 07:21 19:03 23:22 22:37 32:50 20:55	FG M-A 0-1 3-6 5-12 0-4 6-10 0-1	3P M-A 0-0 0-0 1-4 0-1 4-7 0-0	M-A 0-0 1-2 3-3 0-0 0-1 0-0	1 0 3 0 0	1 3 2 3 2	2 3 5 3 2 1	1 5 4 0 1	1 2 3 3 1 0	TP 0 7 14 0 16 0	1 0 1 3 8 0	TO 1 1 0 0 0	0 1 0 0 1	Blo 85 0 2 0 0 0	0 0 0 1 0	+/- -9 12 13 1 -6	1st FG% 3PT% FT% 2nd FG% 3PT% FT% GM FG%	11-34 4-14 4-10 15-29 7-14 6-7 26-63	32.4° 28.6° 40° 51.7° 50.0° 85.7° 41.3°
NO. 0 23 30 3 10 2 55	Name Jacob Toppin Isaiah Jacksor Olivier Sarr Brandon Boste Brandon Boste Davion Mintz Devin Askew Lance Ware	n F F on Jr. G G	Min 07:21 19:03 23:22 22:37 32:50 20:55 17:24	FG M-A 0-1 3-6 5-12 0-4 6-10 0-1 0-3	3P M-A 0-0 0-0 1-4 0-1 4-7 0-0 0-0	M-A 0-0 1-2 3-3 0-0 0-1 0-0 1-4	1 0 3 0 0 0	1 3 2 3 2 1 2	2 3 5 3 2 1 4	1 5 4 0 1 0 3	1 2 3 3 1 0 3	TP 0 7 14 0 16 0	1 0 1 3 8 0 1	1 1 0 0 0 0	0 1 0 0 1 1	85 0 2 0 0 0 0	0 0 0 1 0 1	+/- -9 12 13 1 -6 1 -7	1st FG% 3PT% FT% 2 <sup>nd</sup> FG% 3PT% FT%	11:34 4:14 4:10 15:29 7:14 6:7	32.4° 28.6° 40° 51.7° 50.0° 85.7° 41.3° 39.3°
NO. 0 23 30 3 10 2 55	Name Jacob Toppin Isaiah Jacksor Olivier Sarr Brandon Boste Davion Mintz Devin Askew Lance Ware Keion Brooks	n F F on Jr. G G	Min 07-21 19:03 23:22 22:37 32:50 20:55 17:24 17:32	FG M-A 0-1 3-6 5-12 0-4 6-10 0-1 0-3 3-7	3P M-A 0-0 0-0 1-4 0-1 4-7 0-0 0-0 0-2	M-A 0-0 1-2 3-3 0-0 0-1 0-0 1-4 4-4	1 0 3 0 0 0 2 2	1 3 2 3 2 1 2 3 3	2 3 5 3 2 1 4 5	1 5 4 0 1 0 3 3	1 2 3 3 1 0 3 2	TP 0 7 14 0 16 0 1 10	1 0 1 3 8 0 1 2	TO 1 1 0 0 0 0 0	0 1 0 0 1 1 0	0 0 0 0 0 0 0 0	0 0 0 1 0 1 0 1	+/- -9 12 13 1 -6 1 -7 -15	1st FG% 3PT% FT% 2nd FG% 3PT% FT% GM FG%	11-34 4-14 4-10 15-29 7-14 6-7 26-63	32.4° 28.6° 40° 51.7° 50.0° 85.7° 41.3° 39.3°
NO. 0 23 30 3 10 2 55 12 5	Name Jacob Toppin Isaiah Jackson Olivier Sarr Brandon Bosto Davion Mintz Devin Askew Lance Ware Keion Brooks. Terrence Clari	n F F on Jr. G G	Min 07:21 19:03 23:22 22:37 32:50 20:55 17:24 17:32 09:36	FG M-A 0-1 3-6 5-12 0-4 6-10 0-1 0-3 3-7 1-4	3P MA 0-0 0-0 1-4 0-1 4-7 0-0 0-0 0-2 0-1	M-A 0-0 1-2 3-3 0-0 0-1 0-0 1-4 4-4 0-0	1 0 3 0 0 0 2 2	1 3 2 3 2 1 2 1 2	2 3 5 3 2 1 4 5	1 5 4 0 1 0 3 3	1 2 3 3 1 0 3 2 0	TP 0 7 14 0 16 0 1 10 2	1 0 1 3 8 0 1 2 3	TO 1 1 0 0 0 0 2 1	ST 0 1 0 0 1 1 0 0 0 0	0 0 0 0 0 0 0 0 0 0 0 0 0 0 0 0 0 0 0	0 0 0 1 0 1 0 1 0	+/- -9 12 13 1 -6 1 -7 -15	1st FG% 3PT% FT% 2nd FG% 3PT% FT% GM FG% 3PT% FT%	11-34 4-14 4-10 15-29 7-14 6-7 26-63 11-28	32.49 28.69 409 51.79 50.09 85.79 41.39 39.39 58.89
NO. 0 23 30 3 10 2 55 12 5	Name Jacob Toppin Isaiah Jackso Olivier Sarr Brandon Bosts Davion Mintz Devin Askew Lance Ware Keion Brooks Terrence Clari Dontaie Allen	n F F on Jr. G G	Min 07-21 19:03 23:22 22:37 32:50 20:55 17:24 17:32 09:36 28:49	FG M-A 0-1 3-6 5-12 0-4 6-10 0-1 0-3 3-7 1-4 8-15	3P M-A 0-0 0-0 1-4 0-1 4-7 0-0 0-0 0-2 0-1 6-13	M-A 0-0 1-2 3-3 0-0 0-1 0-0 1-4 4-4 0-0 1-3	1 0 3 0 0 2 2 0	1 3 2 3 2 1 2 3 0 2	2 3 5 3 2 1 4 5 0 2	1 5 4 0 1 0 3 3 0	1 2 3 3 1 0 3 2 0 2	TP 0 7 14 0 16 0 1 10 2 23	AS 1 0 1 3 8 0 1 2 3 0	TO 1 1 0 0 0 0 0 2 1 0	0 1 0 0 1 1 0 0 2	Bio 85 0 2 0 0 0 0 0 0	0 0 0 1 0 1 0 0 1 0	+/- -9 12 13 1 -6 1 -7 -15 -1 6	1st FG% 3PT% FT% 2nd FG% 3PT% FT% GM FG% 3PT% FT%	11-34 4-14 4-10 15-29 7-14 6-7 26-63 11-28 10-17	32.49 28.69 409 51.79 50.09 85.79 41.39 39.39 58.89
NO. 0 23 30 3 10 2 55 12 5 11 21	Name Jacob Toppin Isaiah Jackso Olivier Sarr Brandon Bosto Davion Mintz Devin Askew Lance Ware Keion Brooks Terrence Clart Dontaie Allen Cam'Ron Fletr	n F F on Jr. G G	Min 07:21 19:03 23:22 22:37 32:50 20:55 17:24 17:32 09:36	FG M-A 0-1 3-6 5-12 0-4 6-10 0-1 0-3 3-7 1-4	3P MA 0-0 0-0 1-4 0-1 4-7 0-0 0-0 0-2 0-1	M-A 0-0 1-2 3-3 0-0 0-1 0-0 1-4 4-4 0-0	1 0 3 0 0 0 2 2 2 0 0	1 3 2 3 2 1 2 3 0 2	2 3 5 3 2 1 4 5 0 2	1 5 4 0 1 0 3 3	1 2 3 3 1 0 3 2 0	TP 0 7 14 0 16 0 1 10 2 23 0	1 0 1 3 8 0 1 2 3	1 1 0 0 0 0 0 0 2 1 0	ST 0 1 0 0 1 1 0 0 0 0	0 0 0 0 0 0 0 0 0 0 0 0 0 0 0 0 0 0 0	0 0 0 1 0 1 0 1 0	+/- -9 12 13 1 -6 1 -7 -15	1st FG% 3PT% FT% 2nd FG% 3PT% FT% GM FG% 3PT% FT%	11-34 4-14 4-10 15-29 7-14 6-7 26-63 11-28 10-17	32.49 28.69 409 51.79 50.09 85.79 41.39 39.39 58.89
NO. 0 23 30 3 10 2 55 12 5 11 21	Name Jacob Toppin Isaiah Jacksor Olivier Sarr Brandon Bosts Davion Mintz Devin Askew Lance Ware Keion Brooks Terrence Clart Dontaie Allen Cam'Ron Flett	n F F on Jr. G G	Min 07-21 19:03 23:22 22:37 32:50 20:55 17:24 17:32 09:36 28:49	FG M-A 0-1 3-6 5-12 0-4 6-10 0-1 0-3 3-7 1-4 8-15 0-0	3P M-A 0-0 0-0 1-4 0-1 4-7 0-0 0-0 0-2 0-1 6-13 0-0	M-A 0-0 1-2 3-3 0-0 0-1 0-0 1-4 4-4 0-0 1-3 0-0	0# 1 0 3 0 0 0 0 2 2 0 0 0 0 2	1 3 2 3 2 1 2 3 0 2	2 3 5 3 2 1 4 5 0 2 0 3	1 5 4 0 1 0 3 3 0 0 0 0	1 2 3 3 1 0 3 2 0 2 0	TP 0 7 14 0 16 0 1 10 2 23 0 0	AS 1 0 1 3 8 0 1 2 3 0 0	TO 1 1 0 0 0 0 2 1 0 0 0 0	ST 0 1 0 0 1 1 0 0 0 2 0	Bio 85 0 2 0 0 0 0 0 0 0	1 0 0 0 1 0 0 0 0 0 0 0 0 0 0 0 0 0 0 0	+/9 12 13 1 -6 1 -7 -15 -1 6 0	1st FG% 3PT% FT% 2nd FG% 3PT% FT% GM FG% 3PT% FT%	11-34 4-14 4-10 15-29 7-14 6-7 26-63 11-28 10-17	32.49 28.69 409 51.79 50.09 85.79 41.39 39.39 58.89
NO. 0 23 30 3 10 2 55 12 5 11 21	Name Jacob Toppin Isaiah Jacksor Olivier Sarr Brandon Bosts Davion Mintz Devin Askew Lance Ware Keion Brooks Terrence Clart Dontaie Allen Cam'Ron Flett	n F F on Jr. G G	Min 07-21 19:03 23:22 22:37 32:50 20:55 17:24 17:32 09:36 28:49	FG M-A 0-1 3-6 5-12 0-4 6-10 0-1 0-3 3-7 1-4 8-15	3P M-A 0-0 0-0 1-4 0-1 4-7 0-0 0-0 0-2 0-1 6-13 0-0	M-A 0-0 1-2 3-3 0-0 0-1 0-0 1-4 4-4 0-0 1-3 0-0	0# 1 0 3 0 0 0 0 2 2 0 0 0 0 2	1 3 2 3 2 1 2 3 0 2	2 3 5 3 2 1 4 5 0 2	1 5 4 0 1 0 3 3 0	1 2 3 3 1 0 3 2 0 2 0	TP 0 7 14 0 16 0 1 10 2 23 0	AS 1 0 1 3 8 0 1 2 3 0	1 1 0 0 0 0 0 0 2 1 0	0 1 0 0 1 1 0 0 2	Bio 85 0 2 0 0 0 0 0 0	0 0 0 1 0 1 0 0 1 0	+/- -9 12 13 1 -6 1 -7 -15 -1 6	1st FG% 3PT% FT% 2nd FG% 3PT% FT% GM FG% 3PT% FT%	11-34 4-14 4-10 15-29 7-14 6-7 26-63 11-28 10-17	32.49 28.69 409 51.79 50.09 85.79 41.39 39.39 58.89
NO. 0 23 30 3 10 2 55 12 5 11 21	Name Jacob Toppin Isaiah Jacksor Olivier Sarr Brandon Bosts Davion Mintz Devin Askew Lance Ware Keion Brooks Terrence Clart Dontaie Allen Cam'Ron Flett	n F F on Jr. G G	Min 07-21 19:03 23:22 22:37 32:50 20:55 17:24 17:32 09:36 28:49	FG M-A 0-1 3-6 5-12 0-4 6-10 0-1 0-3 3-7 1-4 8-15 0-0	3P M-A 0-0 0-0 1-4 0-1 4-7 0-0 0-0 0-2 0-1 6-13 0-0	M-A 0-0 1-2 3-3 0-0 0-1 0-0 1-4 4-4 0-0 1-3 0-0	0# 1 0 3 0 0 0 0 2 2 0 0 0 0 2	1 3 2 3 2 1 2 3 0 2	2 3 5 3 2 1 4 5 0 2 0 3	1 5 4 0 1 0 3 3 0 0 0 0	1 2 3 3 1 0 3 2 0 2 0	TP 0 7 14 0 16 0 1 10 2 23 0 0	AS 1 0 1 3 8 0 1 2 3 0 0	1 1 0 0 0 0 0 2 1 0 0	ST 0 1 0 0 1 1 0 0 0 2 0	Bio 85 0 2 0 0 0 0 0 0 0 0 0 0	1 0 0 0 1 0 0 0 0 0 0 0 0 0 0 0 0 0 0 0	+/9 12 13 1 -6 1 -7 -15 -1 6 0	1st FG% 3PT% FT% 2nd FG% 3PT% FT% GM FG% 3PT% FT%	11-34 4-14 4-10 15-29 7-14 6-7 26-63 11-28 10-17	32.49 28.69 409 51.79 50.09 85.79 41.39 39.39 58.89
NO. 0 23 30 3 10 2 55 12 5 11 21	Name Jacob Toppin Isaiah Jacksor Olivier Sarr Brandon Bosts Davion Mintz Devin Askew Lance Ware Keion Brooks Terrence Clart Dontaie Allen Cam'Ron Flett	n F F on Jr. G G	Min 07-21 19:03 23:22 22:37 32:50 20:55 17:24 17:32 09:36 28:49	FG M-A 0-1 3-6 5-12 0-4 6-10 0-1 0-3 3-7 1-4 8-15 0-0	3P MA 0-0 0-0 1-4 0-1 4-7 0-0 0-0 0-2 0-1 6-13 0-0	M-A 0-0 1-2 3-3 0-0 0-1 0-0 1-4 4-4 0-0 1-3 0-0	01 0 3 0 0 0 2 2 0 0 0 2 7	1 3 2 3 2 1 2 3 0 2 0 1 1 2 0 1 2 0	101 2 3 5 3 2 1 4 5 0 2 0 3 3 3 3 3 3 3 3 3 3 3 3 3 3 3 3 3	1 5 4 0 1 0 3 3 0 0 0 0	1 2 3 3 1 0 3 2 0 2 0 17	TP 0 7 14 0 16 0 1 10 2 23 0 0 73	AS 1 0 1 3 8 0 1 2 3 0 0 0 Te	1 1 0 0 0 0 0 0 0 0 0 0 5 sechn	0 1 0 0 1 1 0 0 0 2 0	Blo 85 0 2 0 0 0 0 0 0 0 0 0 7	0 0 0 0 0 0 0 0 0 0 0 0 0 0 0 0 0 0 0	+/9 12 13 1 -6 1 -7 -15 -1 6 0	1st FG% 3PT% FT% 2nd FG% 3PT% FT% GM FG% 3PT% FT%	11-34 4-14 4-10 15-29 7-14 6-7 26-63 11-28 10-17	32.49 28.69 409 51.79 50.09 85.79 41.39 39.39 58.89
NO. 0 23 30 3 10 2 55 12 5 11 21 Team	Name Jacob Toppin Isaiah Jackso Olivier Sarr Brandon Bosto Davion Mintz Devin Askew Lance Ware Keion Brooks Terrence Clarl Carri Pon Fleti In	n F F on Jr. G G	Min 07-21 19:03 23:22 22:37 32:50 20:55 17:24 17:32 09:36 28:49 00:31	FG M-A 0-1 3-6 5-12 0-4 6-10 0-1 0-3 3-7 1-4 8-15 0-0	3P M-A 0-0 0-0 1-4 0-1 4-7 0-0 0-0 0-2 0-1 6-13 0-0	M-A 0-0 1-2 3-3 0-0 0-1 0-0 1-4 4-4 0-0 1-3 0-0	01 0 3 0 0 0 2 2 0 0 0 2 7	1 3 2 3 2 1 2 3 0 2	101 2 3 5 3 2 1 4 5 0 2 0 3 3 3 0	1 5 4 0 1 0 3 3 0 0 0 0	1 2 3 3 1 0 3 2 0 2 0 17	TP 0 7 14 0 16 0 1 10 2 23 0 0 73	AS 1 0 1 3 8 0 1 2 3 0 0 0 Te	TO  1 1 0 0 0 0 2 1 0 0 0 5 echn	0 1 0 0 1 1 0 0 0 2 0 ical	Blo 85 0 2 0 0 0 0 0 0 0 0 0 0 0 0 0 0 0 0 0	0 0 0 1 0 0 0 0 0 0 0 0 0 0 0 0 0 0 0 0	+/9 12 13 1 -6 1 -7 -15 -1 6 0	1st FG% 3PT% FT% 2nd FG% 3PT% FT% GM FG% 3PT% FT%	11-34 4-14 4-10 15-29 7-14 6-7 26-63 11-28 10-17	32.49 28.69 409 51.79 50.09 85.79 41.39 39.39 58.89
NO. 0 23 30 3 10 2 55 11 21 Team	Name Jacob Toppin Jacob Olivier Sarr Brandon Bosto Davion Mintz Devin Askew Lance Ware Keion Brooks Terrence Clari Dontaise Allen Cam'i Pon Fleti In	n F F on Jr. G G Jr. ke	Min 07-21 19:03 23:22 22:37 32:50 20:55 17:24 17:32 09:36 28:49 00:31	FG M-A 0-1 3-6 5-12 0-4 6-10 0-1 0-3 3-7 1-4 8-15 0-0 26-63	3P MA 0-0 0-0 1-4 0-1 4-7 0-0 0-2 0-1 6-13 0-0 11-28	M-A 0-0 1-2 3-3 0-0 0-1 0-0 1-4 4-4 0-0 1-3 0-0	01 0 3 0 0 0 2 2 0 0 0 2 7	1 3 2 3 2 1 2 3 0 2 0 1 1 0 20	TOT 2 3 5 5 3 2 1 4 4 5 0 0 2 0 3 3 30	1 5 4 0 1 0 3 3 0 0 0 0 17	1 2 3 3 1 0 3 2 0 2 0 Pe	TP 0 7 14 0 16 0 1 10 2 23 0 73	AS 1 0 1 3 8 0 1 2 3 0 0 Tell by 15	TO 1 1 0 0 0 0 0 2 1 0 0 5 echn	ST 0 1 0 0 1 1 0 0 0 2 0 ical Sod S	Bio 85 0 2 0 0 0 0 0 0 0 0 0 0 0 0 0 0 0 0 0	0 0 0 1 0 0 0 0 0 0 0 0 0 0 0 0 0 0 0 0	+/9 12 13 1 -6 1 -7 -15 -1 6 0	1st FG% 3PT% FT% 2nd FG% 3PT% FT% GM FG% 3PT% FT%	11-34 4-14 4-10 15-29 7-14 6-7 26-63 11-28 10-17	32.49 28.69 409 51.79 50.09 85.79 41.39 39.39 58.89
NO. 0 23 30 3 10 2 55 11 21 Team Tota  Bigg Best Lead	Name Jacob Toppin	Property of the state of the st	Min 07-21 19:03 23:22 22:37 32:50 20:55 17:24 17:32 09:36 28:49 00:31	FG M-A 0-1 3-6 5-12 0-4 6-10 0-1 0-3 3-7 1-4 8-15 0-0 26-63	3P M-A 0-0 0-0 1-4 0-1 4-7 0-0 0-2 0-1 6-13 0-0 11-28 Point Turno Paint Secon	M-A 0-0 1-2 3-3 0-0 0-1 0-0 1-4 4-4 0-0 1-3 0-0 1-10-17 s from overs	07 1 0 3 0 0 0 2 2 0 0 0 0 2 7 1 10	1 3 2 3 2 1 2 3 0 0 2 0 1 1 0 20 MS 4 4 4 4 4 4 4 4 4 4 4 4 4 4 4 4 4 4	101 2 3 5 3 2 1 4 5 0 2 0 3 3 3 2 1 4 5 0 0 1 0 0 0 0 0 0 0 0 0 0 0 0 0 0 0 0	1 5 4 0 1 1 0 3 3 0 0 0 0 17 17 17 17 17 15 15 15 15 15 15 15 15 15 15 15 15 15	1 2 3 3 1 0 3 2 0 2 0 Pe	TP 0 7 14 0 16 0 1 10 2 23 0 0 73	AS 1 0 1 3 8 0 1 2 3 0 0 0 Te	TO 1 1 0 0 0 0 0 2 1 0 0 5 echn	0 1 0 0 1 1 0 0 0 2 0 ical	Blo 85 0 2 0 0 0 0 0 0 0 0 0 0 0 0 0 0 0 0 0	0 0 0 1 0 0 0 0 0 0 0 0 0 0 0 0 0 0 0 0	+/9 12 13 1 -6 1 -7 -15 -1 6 0	1st FG% 3PT% FT% 2nd FG% 3PT% FT% GM FG% 3PT% FT%	11-34 4-14 4-10 15-29 7-14 6-7 26-63 11-28 10-17	32.49 28.69 409 51.79 50.09 85.79 41.39 39.39 58.89
NO. 0 23 30 3 10 2 55 11 21 Team Tota Bigg Best Lead Time	Name Jacob Toppin Isaiah Jackso Toppin Isaiah Jackso Olivier Sarr Brandon Bosts Devin Askew Lance Ware Keion Brooks. Terrence Ctarl Dontaie Allen Cam'Ron Fleti Is Is Isaiah Scoring Run	n F F on Jr. G G Jr. ke ther MSU 15 (2 <sup>nd</sup> 17:44) 6(1 <sup>st</sup> 13:39)	Min 07-21 19:03 23:22 22:37 32:50 20:55 17:24 17:32 09:36 28:49 00:31	FG M-A 0-1 3-6 5-12 0-4 6-10 0-1 0-3 3-7 1-4 8-15 0-0 26-63 K 4:30)	3P M-A 0-0 0-0 1-4 1-4 1-7 0-0 0-0 0-2 0-1 6-13 0-0 11-28 Point Turno Paint	8-A 0-0 1-2 3-3 0-0 0-1 0-0 1-4 4-4 0-0 1-3 0-0 10-15 s from overs	07 1 0 3 0 0 0 2 2 0 0 0 0 2 7 1 10	1 3 2 3 2 1 2 3 0 0 2 0 1 1 0 2 0 MS	101 2 3 5 3 2 1 4 5 0 0 2 0 3 30	1 5 4 0 1 0 3 3 3 0 0 0 0 17	1 2 3 3 1 0 3 2 0 2 0 Pe	TP 0 7 14 0 16 0 1 10 2 23 0 73	AS 1 0 1 3 8 0 1 2 3 0 0 Tell by 15	1 1 0 0 0 0 0 0 0 0 0 0 0 0 0 0 0 0 0 0	ST 0 1 0 0 1 1 0 0 0 2 0 ical Sod S	Bio 85 0 2 0 0 0 0 0 0 0 0 0 0 0 0 0 0 0 0 0	8A 1 0 0 0 0 1 1 0 0 0 0 0 0 0 0 0 0 0 0 0	+/9 12 13 1 -6 1 -7 -15 -1 6 0	1st FG% 3PT% FT% 2nd FG% 3PT% FT% GM FG% 3PT% FT%	11-34 4-14 4-10 15-29 7-14 6-7 26-63 11-28 10-17	32.49 28.69 409 51.79 50.09 85.79 41.39 39.39 58.89

